

2008-09

Schedule

N5

N16

N19

N23

N25

N29

D2

D7

D10

D13

D20

D28

D30

JЗ

J6

J10

J13

J17

J24

J27

J31

F3

F8

F11

F17

F22

F24

F28

M2

M6

M7

M8

M9

M10

M22

M24

M28

M29

12-1 / 1-0 BIG EAST

Gannon (exhibition)

(15/15) Evansville

(16/14) @ LSU (24/22)1-ESPN2

(15/15) @ Boston College

(14/10) Georgia Southern

(14/10) Michigan State (24/rv)

(11/8) @ Eastern Michigan

(8/8) @ Valparaiso ESPN360/FC

(12/6) @ Vanderbilt (20/19)

(13/7) Loyola-Chicago

(12/6) @ CharlotteESPNU

(12/6) • @ Seton Hall

• @ DePaul<sup>CBS CS</sup>

• @ Marquette<sup>CBS CS</sup>

Georgetown

St. John's

@ Villanova

Cincinnati

• Rutgers<sup>CBS CS</sup>

• @ Pittsburgh

· @ South Florida

@ Connecticut<sup>ESPNU</sup>

BIG EAST 1st Round<sup>2</sup>

BIG EAST Final<sup>2-ESPN</sup>

M30 NCAA Regional Final<sup>4-ESPN</sup>

BIG EAST 2nd Round<sup>2-BETV</sup>

BIG EAST Semifinal<sup>2-ESPNU</sup>

NCAA 1st Round<sup>3-ESPN/ESPN2</sup>

NCAA 2nd Round<sup>3-ESPN/ESPN2</sup>

NCAA Regional Semifinal<sup>4-ESPN</sup>

NCAA Regional Semifinal4-ESPN

BIG EAST Quarterfinal<sup>2-ESPNU</sup>

DePaulespnu

Louisville

• Syracuse

• @ Providence

West Virginia

(11/8) Purdue (17/20)

(8/8) @ Michigan<sup>BTN</sup>

W, 96-30

W, 62-53

W, 96-61

W, 102-54

W, 85-36

W, 78-72

W, 83-63

W, 62-51

L, 59-63<sup>OT</sup>

W, 63-55

W, 89-45

W, 68-61

W, 59-57

W, 66-60

8:00 CT

7:00 ET

8:00 CT

2:00 ET

2:00 ET

8:00 ET

2:00 ET

7:00 ET

2:00 ET

7:00 ET

7:00 ET

2:00 ET

7:00 FT

2:00 ET

3:30 ET

6/8:00 ET

7:00 ET

TBA

1

## 2008-09 ND Women's Basketball: Game 14 #12/6 Notre Dame Fighting Irish (12-1 / 1-0 BIG EAST) vs.

DePaul Blue Demons (12-3 / 0-1 BIG EAST)

♦DATE:	January 6, 2009	♦TV:
♦TIME:	8:00 p.m. CT	
♦AT:	Chicago, III.	
	McGrath Arena (3,000)	RADIO:
♦SERIES:	DPU leads 18-12	
♦1ST MTG:	DPU 82-53 (1/30/79)	♦LIVE STATS:
♦LAST MTG:	ND 66-64 (2/24/08)	♦TICKETS:

#### Storylines

- Notre Dame wraps up a four-game road swing, its longest in six years, and looks to win consecutive games at DePaul for the first time since 1986-87.
- In the past three seasons. Notre Dame and DePaul have played seven times, with five games decided by eight points or less.

acked up and ready to head back on the road, No. 12/6 Notre Dame reaches the midpoint of the regular season on Tuesday when it travels to DePaul for an 8 p.m. CT (9 p.m. ET) game at McGrath Arena in Chicago. The contest will be televised live to a national cable audience by CBS College Sports.

The Irish (12-1) extended their current winning streak to five games and opened BIG EAST play on a high note with a 66-60 victory at Seton Hall last Saturday. Notre Dame led from the opening tip to the final horn, turning away several second-half rallies by the Pirates to claim the win.

Junior guard Ashley Barlow scored a team-high 14 points, while freshman forward Erica Solomon came off the bench to chip in 13 points and senior guard Lindsay Schrader added 11 points for the Irish, who shot 54.3 percent from the field in the victory.

#### Rankings

- Notre Dame was ranked 12th in last week's Associated Press poll and sixth in the ESPN/ USA Today coaches' poll (new polls to be released Monday and Tuesday).
- DePaul was receiving votes in both major polls last week.

### Notre Dame's Probable Starting Lineup (c = captain)

No	Name	Pos	Ht	Yr	PPG	RPG	Other	Notes
32	Becca Bruszewski	F	6-1	So.	9.4	4.2	1.8 apg	<ul> <li>Team-high 12 pts at #20/19 Vanderbilt</li> </ul>
52	Erica Williamson	С	6-4	Jr.	4.0	3.8	0.8 bpg	Near double-double vs. Loyola (9p, 8r)
20	Ashley Barlow (C)	G	5-9	Jr.	12.5	5.2	2.5 spg	<ul> <li>15.2 ppg., 5.8 rpg. career vs. DePaul</li> </ul>
23	Melissa Lechlitner (C)	G	5-7	Jr.	10.8	2.0	2.8 apg	<ul> <li>Also owns team-best 1.29 A/TO ratio</li> </ul>
24	Lindsay Schrader (C)	G	6-0	Sr.	12.9	6.6	2.5 apg	• 13.8 ppg., 7.4 rpg., .604 FG% past 5
Off	the Bench For the I	rish						
_1	Erica Solomon	F	6-2	Fr.	7.8	4.5	1.5 bpg	<ul> <li>13p (5-6 FG), season-high 24 min @ SHU</li> </ul>
10	Kellie Watson	F	6-2	Fr.	5.8	3.1	0.8 apg	• .378 3FG% (17-45) t-14th in BIG EAST
12	Fraderica Miller	G	5-10	Fr.	1.6	0.6	1.0 spg	Best gm of year vs. Loyola (7p, 5r, 3s)
14	Devereaux Peters	F	6-2	So.	7.3	4.3	2.0 bpg	Out for season (torn ACL left knee @ BC)
21	Natalie Novosel	G	5-11	Fr.	6.2	2.8	1.5 apg	<ul> <li>8.8 ppg., .542 FG% in past 4 gms</li> </ul>
22	Brittany Mallory	G	5-10	So.	8.1	3.3	2.9 apg	<ul> <li>Out for season (torn ACL left knee @ UM)</li> </ul>
44	Alena Christiansen	G	5-7	Jr.	1.0	1.0	1.0 spg	Walk-on added to roster Dec. 19
Pronu	Pronunciations: Alena (uh-LAY-nuh); Bruszewski (broo-SHEFF-skee); Fraderica (fruh-DARE-uh-kuh); Lechlitner (LECK-light-ner); Novosel (KNOW-vuh-sell)							





#### Web Sites

- ◆ Notre Dame: http://www.UND.com
- ◆ DePaul: http://www.depaulbluedemons.com http://www.bigeast.org
- ♦ BIG EAST:

#### Setting The Standard

Under the guidance of 22nd-year head coach Muffet McGraw, Notre Dame has evolved into one of the country's leading women's basketball powers. The Irish have appeared in 15 NCAA Tournaments (including a current streak of 13 in a row) and advanced to the NCAA Sweet 16 seven times in the past 12 years. Notre Dame also has reached the NCAA Women's Final Four twice, winning college basketball's ultimate prize with the 2001 national championship.

In its history, Notre Dame has developed nine All-Americans, 10 WNBA players (including seven draft picks in the past eight years) and four USA Basketball veterans (eight medals won). Now in their 32nd season in 2008-09, the Irish own an all-time record of 650-288 (.693).

#### Notre Dame Head Coach Muffet McGraw Saint Joseph's '77

- ♦ 22nd season at Notre Dame
- 486-189 (.720) at Notre Dame.

• 574-230 (.714) in 27 years as head coach. NOTES

- 2001 consensus National Coach of the Year
- Four-time Naismith Coach of the Year finalist
- Four-time conference Coach of the Year
- BIG EAST Conference (2001)
  - Midwestern Collegiate Conference (1991)
  - North Star Conference (1988)
  - East Coast Conference (@ Lehigh) (1983)
- NCAA Regional Final<sup>4-ESPN</sup> M31 NCAA National Semifinals5-ESPN A5 NCAA Championship Game<sup>5-ESPN</sup> A7

numbers before opponent name indicate ND rank in AP/ ESPN-USA Today polls; numbers after are opponent rank.

• = BIG EAST Conference game

- 1 = State Farm Tip-Off Classic (Baton Rouge, La.) 2 = BIG EAST Championship (Hartford, Conn.)
- 3 = NCAA First/Second Rounds (Notre Dame, Ind.)
- 4 = Regionals to be played at: Berkeley (Calif.), Oklahoma City, Raleigh (N.C.) and Trenton (N.J.)

5 = NCAA Women's Final Four (St. Louis, Mo.)

ESPN/ESPN2/ESPNU = Game to be televised on ESPN/ESPN2/ESPNU ESPN360/FC = Game televised on ESPN360.com/ESPN Full Court CBS CS = Game to be televised on CBS College Sports BETV = Game to be televised on BIG EAST TV package BTN = Game televised on Big Ten Network NOTE: All regular-season home games not scheduled for commercial TV broadcast will air live on UND.com.

All games will be broadcast live on South Bend's Pulse FM (96.9/92.1) and worldwide on the Internet at UND.com.

All times local to site and subject to change

5

ring

the

Irish

#### A Quick Look At The Fighting Irish

Following two seasons of impressive growth and development, Notre Dame has constructed a firm foundation upon which to build its next championship contender. The Irish enter the 2008-09 season on the heels of a seventh trip to the NCAA Sweet 16 and a highly-competitive effort in that regional semifinal that has players, coaches and followers optimistic that even greater success may be on the horizon.

Notre Dame has three starters and seven monogram winners returning this season from a squad that ranked among the top 10 in the country in scoring offense (8th - 76.2 ppg) and scoring margin (10th - +14.6 ppg) a year ago. The Irish also have many of the pieces back from the '07-08 club that led the BIG EAST in steals for the second consecutive year (school-record 397, 11.68 per game) and forced an opponent-record 737 turnovers.

Perhaps it's no surprise that Notre Dame's present upward mobility has coincided with the arrival of its current junior class, including guards and co-captains Ashley Barlow and Melissa Lechlitner. Barlow earned honorable mention all-BIG EAST status last year and is the team's top returning scorer (12.1 ppg), while also setting the defensive tone with a team-high 68 steals last season. Meanwhile, Lechlitner (5.5 ppg, 2.6 apg) assumes the mantle of leadership from the point quard position after two consistent years as a reliable understudy to Tulyah Gaines.

The Irish also should benefit from the veteran experience and guidance of senior guard and co-captain Lindsay Schrader, who joined Barlow on last year's BIG EAST honorable mention

#### LAST IRISH GAME

#12/6 Notre Dame 66, Seton Hall 60 January 3, 2009 Walsh Gymnasium (South Orange, N.J.)

#### Notre Dame (66)

Player	min	fg-a	3fg-a	ft-a	reb	ast	pf	tp
Bruszewski	30	3-9	0-2	0-0	3	1	3	6
Williamson	13	0-0	0-0	1-2	1	2	1	1
Barlow	35	5-9	0-1	4-4	4	2	2	14
Lechlitner	26	3-6	0-1	3-6	1	2	3	9
Schrader	35	5-8	0-0	1-2	6	2	2	11
Solomon	24	5-6	0-0	3-6	3	1	4	13
Watson	18	1-5	0-3	2-2	4	2	1	4
Miller	2	0-0	0-0	0-0	0	0	0	0
Novosel	17	3-3	0-0	2-2	2	2	4	8
Team					2			
Totals	200	25-46	0-7	16-24	26	14	20	66

Seton Hall (60)

2

Player	min	fg-a	3fg-a	ft-a	reb	ast	pf	tp
Womack	34	<b>4</b> -9	0-0	3-3	13	3	3	11
Emery	29	3-9	0-2	9-12	8	3	3	15
Green	30	2-12	0-0	2-2	5	0	0	6
Booker	6	0-0	0-0	0-0	1	0	1	0
Williams	38	6-14	3-6	3-4	1	0	3	18
Brown	25	0-1	0-0	0-0	2	3	1	0
Joseph	7	1-1	0-0	0-0	3	0	3	2
Heber	16	1-3	0-0	1-2	1	0	3	3
Rhodin	15	2-6	1-3	0-0	1	0	3	5
Team					3			
Totals	200	19-55	4-11	18-23	38	9	20	60
Notre Dame Seton Hall		29 37 23 37		66 60				

FG Pct: Notre Dame 54.3, Seton Hall 34.5. 3-PT FG Pct: Notre Dame 0.0, Seton Hall 36.4. FT Pct: Notre Dame 66.7 Hall 78.3, Turnovers: Notre Dame 18, Seton Hall 23. Blocked Shots: Notre Dame 3 (Solomon 2), Seton Hall 3 (Womack 2). Steals: Notre Dame 6 (Bruszewski 2), Seton Hall 5 (Williams 3). Attendance: 775.

squad after logging 10.3 points and a team-high 6.2 rebounds per game. She earned similar status this fall in preseason voting by the conference coaches and gives Notre Dame a unique blend of toughness and determination that has become the common thread running through the team's recent resurgence.

The Irish sophomore class proved to be an exceptional complement to their predecessors last season, led by forward Devereaux Peters (9.0 ppg, 5.6 rpg, 2.0 bpg), who was a BIG EAST All-Freshman Team choice despite missing the final 11 games of the year with a knee injury. Guard Brittany Mallory (6.3 ppg, 34 3FG) joined Peters on the conference's all-rookie squad. while forward Becca Bruszewski (5.0 ppg, 2.5 rpg) may be the team's most improved player heading into this season after a scintillating three-game NCAA Tournament performance that included a season-high 16 points against both SMU and Tennessee.

Winningest Teams

(1996-97 to present)

Connecticut

Louisiana Tech

Old Dominion

NOTRE DAME

Texas Tech

UC Santa Barbara

Tennessee

Duke

Purdue

### **Potent Notables About The Irish**

Notre Dame	is
among the n	a-
tion's winninge	st
programs durir	ng
the past 12 se	a-
sons (1996-97	to
present), rankir	ng
seventh with 30	04
victories.	

Notre Dame has 293 ranked among the top 20 in the nation

in attendance each of the past eight seasons. This year, the program has averaged 7,268 fans for its first five home games. The Irish also have drawn 5,000-or-more fans to 115 of their last 117 home games, including six Joyce Center sellouts of 11,418 (most recently on Dec. 7, 2008 vs. Purdue).

409

399

356

324

319

313

284

♦304

The Irish have become a regular fixture in the WNBA Draft in recent years, as seven Notre Dame players have been selected in the past eight seasons. Charel Allen was the most recent Irish player to be chosen, going to the Sacramento Monarchs in the third round (43rd overall pick) of the 2008 WNBA Draft. Allen, Megan Duffy (New York) and Ruth Riley (San Antonio) all were active in the league during the '08 season, with all three teams making the playoffs (San Antonio made the WNBA Finals, while New York was the Eastern Conference runner-up). Three of Notre Dame's eight WNBA alums have won a total of four league championships - Riley won a pair of crowns with the Detroit Shock (2003 Finals MVP, 2006), Coquese Washington toiled for the 2000 Houston Comets, while Jacqueline Batteast was Riley's teammate on the '06 title-winning squad in Detroit.

For the third year in a row, the Irish posted a perfect 100-percent Graduation Success Rate (GSR), according to figures released by the NCAA in October 2008. Notre Dame also was one of only four teams with a perfect '07 GSR to advance to the 2008 NCAA Sweet 16 (joining Oklahoma State, Tennessee and Vanderbilt). Furthermore, since Muffet

#### **Notre Dame Sports Information**

C112 Joyce Center, Second Floor Notre Dame, IN 46556 phone (574) 631-7516 // fax (574) 631-7941 Chris Masters, Asst. Sports Information Director (WBB) masters.5@nd.edu // cell (574) 532-4166

#### Media Services

The official Notre Dame athletics web site contains schedules, rosters, updated statistics and some historical information from previous seasons. High-resolution color headshots and action photos of Notre Dame players, coaches and staff are available upon request. Official Notre Dame athletics web site: http://www.UND.com

#### In-Season Interview Policy

All requests for Notre Dame player, coach or staff interviews must be made through Chris Masters and 24 hours' notice is appreciated. Please be aware that student-athletes' academic obligations always take precedence before any interview requests.

Media members also may speak to Irish team personnel before or after practice sessions. While most practices are open to the media, some may be closed at the coaching staff's discretion - contact Chris Masters for the latest practice schedule and availability.

On game days, no interviews will be granted with any Notre Dame player or coach prior to competition.

#### **Credentials / Parking**

Season credentials will be issued to all media covering the Irish on a regular basis. Please note - any Notre Dame men's basketball season credential also offers access to all Irish women's basketball games.

For single-game credentials, contact Chris Masters no later than 24 hours before tipoff. Credential requests may be submitted via phone, fax or e-mail. Passes will be left at the media will call entrance (Gate 1) of the Joyce Center.

Parking is free for all Irish women's basketball games in the large lot south of the Joyce Center. Due to construction in the vicinity of the arena, there are no designated parking lots or specific parking passes for media members.

Credentials remain the property of the University of Notre Dame and may be revoked at any time.

#### Game Notes

Notre Dame's game notes package is completed and made available on-line through the official Irish athletics web site during the season, usually at least one day prior to tipoff. Notre Dame's game notes are in Adobe PDF format and will be distributed via electronic means only (e-mail or web). Fax distribution is by request only.

Please contact Chris Masters if you wish to be added to the e-mail distribution list for Notre Dame's regular women's basketball releases.

#### Gameday Services

Gameday packages containing game notes, programs and other information will be available in the press box prior to all home contests. A pre-game meal also will be served in the arena level media room (exit court via Gate 8 ramp behind visitors' bench, make first right, enter first door on right) beginning 75 minutes before tipoff.

A bank of statistics monitors is located on press row for the media's convenience. Final statistics books include an official NCAA box score and play-by-play. Telephone, copier and fax services are available on a first-come. firstserved basis. The Joyce Center also offers wireless Internet capability - check with Chris Masters for access.

#### Post-Game Interviews

Following each Notre Dame home game, Irish head coach Muffet McGraw and selected players, followed by the visiting head coach and selected players, will be available to speak with the media. Post-game press conferences are held in the Hammes Basketball Auditorium, located between Gates 1 & 2 on the first floor of the Joyce Center (exit floor via Gate 1 ramp to right of press row, go straight and turn right at the Notre Dame women's basketball office: auditorium entrance will be on your left).

Media members should submit player requests for post-game interviews to Chris Masters at the final media timeout of the second half.





## 2008-09 Standings (through Jan. 5)

	BIG	EAST	Overall		
	w	L	w	L	
(10/13) Louisville	1	0	14	1	
St. John's	1	0	13	1	
♦(12/6) NOTRE DAME	1	0	12	1	
(19/22) Pittsburgh	1	0	11	2	
Cincinnati	1	0	11	3	
Georgetown	1	0	11	3	
Marquette	1	0	10	5	
1/1) Connecticut	0	0	13	0	
15/14) Rutgers	0	0	8	3	
South Florida	0	1	13	2	
Seton Hall	0	1	11	2	
DePaul	0	1	12	3	
Syracuse	0	1	11	3	
Vest Virginia	0	1	10	3	
/illanova	0	1	8	6	
Providence	0	1	6	7	

#### **Player of the Week**

	Angel McCoughtry, Louisville
Dec. 1	Renee Montgomery, Connecticut
Dec. 8	Shavonte Zellous, Pittsburgh
Dec. 15	Angel McCoughtry, Louisville
Dec. 22	Shavonte Zellous, Pittsburgh
Dec. 29	Angel Robinson, Marquette

### **Freshman of the Week**

Nov. 24	Kandice Green, Seton Hall
Dec. 1	Kellie Watson, Notre Dame
Dec. 8	Kellie Watson, Notre Dame
Dec. 15	Kandice Green, Seton Hall
Dec. 22	Da'Shena Stevens, St. John's
Dec. 29	Natalie Novosel, Notre Dame

## oming DIC EACT Co

<u>Upcoming BIG EAST Games</u>	
Tuesday, January 6	
<ul> <li>Connecticut at South Florida</li> </ul>	7:00p
<ul> <li>Seton Hall at Louisville</li> </ul>	7:00p
<ul> <li>Rutgers at Syracuse</li> </ul>	7:00p
<ul> <li>Notre Dame at DePaul</li> </ul>	9:00p
Wednesday, January 7	
<ul> <li>Pittsburgh at Providence</li> </ul>	7:00p
<ul> <li>Cincinnati at West Virginia</li> </ul>	8:00p
Saturday, January 10	
<ul> <li>DePaul at Pittsburgh</li> </ul>	2:00p
<ul> <li>Marquette at Seton Hall</li> </ul>	2:00p
<ul> <li>Villanova at Providence</li> </ul>	2:00p
<ul> <li>Georgetown at Notre Dame</li> </ul>	7:00p
<ul> <li>Connecticut at West Virginia</li> </ul>	7:00p
<ul> <li>St. John's at South Florida</li> </ul>	7:00p
<ul> <li>Syracuse at Cincinnati</li> </ul>	8:00p
Sunday, January 11	
<ul> <li>Rutgers at Louisville</li> </ul>	2:00p
Monday, January 12	
Rhode Island at Providence	Noon
Tuesday, January 13	
<ul> <li>Georgetown at St. John's</li> </ul>	7:00p
<ul> <li>Seton Hall at Syracuse</li> </ul>	7:00p
<ul> <li>DePaul at Connecticut</li> </ul>	7:30p
<ul> <li>Notre Dame at Marquette</li> </ul>	9:00p
Wednesday, January 14	
West Virginia vs. Marshall (@Charleston, W.Va.)	5:30p
Louisville at South Florida	7:00p
<ul> <li>Rutgers at Villanova</li> </ul>	7:00p
<ul> <li>- indicates BIG EAST Conference game All times <u>Eastern</u> and subject to change</li> </ul>	



McGraw became the Irish head coach in 1987, every Notre Dame women's basketball player that has completed her athletic and academic eligibility at the University has graduated (a 57-for-57 success rate).

#### A Quick Look At DePaul

DePaul (12-3, 0-1 BIG EAST) comes into Tuesday night's game having won seven of its last eight games and sporting a 7-0 record at home this season. The Irish will be the third ranked opponent for the Blue Demons, who are in the midst of a stretch of four consecutive games against Top 25 teams.

DePaul had its seven-game winning streak snapped last Saturday with a 78-60 loss at No. 10/13 Louisville in the conference opener for both teams. The Blue Demons led by as many as eight points (24-16) in the first half before the host Cardinals rallied to take a one-point lead at halftime. The game remained deadlocked through the first five minutes of the second half before Louisville pulled away for the win.

Junior guard Deirdre Naughton scored a team-high 21 points to pace three DePaul players in double figures, while adding seven rebounds and six assists. Senior forward Natasha Williams chipped in 19 points on 9-of-12 shooting, while freshman forward Keisha Hampton tallied 12 points.

Naughton leads the Blue Demons and ranks among the BIG EAST leaders in scoring (18.3 ppg.), assists (4.9 apg.), assist/turnover ratio (1.49), free throw percentage (.833) and threepoint percentage (.397). Williams is second in scoring (14.6 ppg.) and is challenging for the BIG EAST lead with team-high marks in rebounding (7.0 rpg.) and field goal percentage (.642).

Head coach Doug Bruno is in his 23rd season at his alma mater with a 426-245 (.635) career record, which includes an 11-6 mark against Notre Dame.

#### **The Notre Dame-DePaul Series**

It's a rivalry that dates back to the early days of Notre Dame women's basketball, as the Irish get set to meet DePaul for the 31st time on Tuesday night. The Blue Demons hold an 18-12 series lead on Notre Dame, including a 10-5 edge in Chicago.

The Irish first played DePaul in the 1978-79 season, then faced off almost annually for 14 seasons (1981-82 through 1994-95), due in part to their mutual membership in the North Star Conference from 1983-88.

After a nearly seven-year hiatus, the schools resumed their rivalry with a home-and-home series in 2001-02 and 2002-03 before DePaul joined the BIG EAST Conference in 2005-06. Since then, the teams have met twice a year (as well as a first-round matchup in the 2007 BIG EAST Championship), with the Blue Demons owning a thin 4-3 advantage in that span.

#### The Last Time Notre Dame And DePaul Met

Erica Williamson tied her career high with 16 points and added eight rebounds to help No. 14 Notre Dame beat DePaul 66-64 on Feb. 24, 2008, at McGrath Arena in Chicago.

Charel Allen had 12 points, seven rebounds and five assists for the Irish, while Lindsay

## LAST IRISH GAME vs. DEPAUL

#14 Notre Dame 66, DePaul 64 February 24, 2008 McGrath Arena (Chicago, III.)

7 [] { [ [ ] [ ] ] ] ] ] ] ] ] ] ]

Notre Dam	ne (6	6)						
Player	min	fg-a	3fg-a	ft-a	reb	ast		tp
Williamson	26	6-10	0-0	4-6	8	0		16
Gaines	33	1-3	0-0	2-2	3	2	_	4
Allen	33	4-13	1-2	3-7	7	5		12
Lechlitner	18	2-3	0-0	0-0	2 5	1		4
Schrader	36	4-10	0-0	3-4	5	3		11
Barlow	24	2-5	0-0	6-10	3	2		10
Mallory	18	2-3	1-2	2-2	0	1		7
Bruszewski	7	1-1	0-0	0-0	2	0		2
D'Amico	5	0-0	0-0	0-0	1	0	0	0
Team					2			
Totals	200	22-48	2-4	20-31	37	14	12 6	66
DePaul (64	H)							
Player	min	fg-a	3fg-a	ft-a	reb	ast	pf t	tp
Williams	20	4-5	0-0	0-0	3	0		8
Quigley, A.	35	7-17	4-7	3-3	6	3		21
Johnson	11	0-0	0-0	0-0	2	0		0
Mitidiero	28	1-6	1-4	0-0	0	1		3
Naughton	26	2-6	1-4	1-3	2	6		6
Cattell	2	0-1	0-0	0-0	0	0		0
Threatt	19	1-6	0-1	0-0	2	0		2
Smith	34	3-10	0-2	4-4	8	4		10
Medley	7	0-1	0-0	0-0	2	1		0
Chester	18	6-9	0-0	2-4	7	0	4 1	14
Team					2			
Totals	200	24-61	6-18	10-14	39	15	22 6	64
Notre Dame		39 27	_	66				
DePaul		32 32	-	64				

FG Pct: Notre Dame 45.8, DePaul 39.3. <u>3-PT FG Pct:</u> Notre Dame 50.0, DePaul 33.3. FT Pct: Notre Dame 64.5, DePaul 71.4. Turnovers: Notre Dame 19, DePaul 23. Blocked Shots: Notre Dame 4 (Allen 2), DePaul 4 (A. Quigley, Smith 2). Steals: Notre Dame 7 (Barlow 3), DePaul 6. Attendance: 2,917

Schrader scored 11 while Ashlev Barlow added 10 for Notre Dame, which earned its first win on DePaul's home court since 1991.

Allie Quigley had 21 points, six rebounds and seven turnovers for DePaul (18-8, 7-6), which shot 39.3 percent (24-of-61) after hitting a season-high 60 percent in a 81-80 win over the Irish a month earlier in South Bend.

Felicia Chester had a career-high 14 points and seven rebounds, and Caprice Smith added 10 points, eight rebounds and four steals for the Blue Demons.

Trailing 66-64 after Allen's free throw with 11.5 seconds left, China Threatt passed up a wide-open layup and the Blue Demons were unable to get a shot off.

DePaul was down 64-59 with 1:21 left before Deirdre Naughton hit a three-pointer and a jumper that brought the Blue Demons to 65-64 with 12.6 remaining before Allen made one of two free throws to set up the final sequence.

Notre Dame led 39-32 at the break, but DePaul opened the second half on a 12-2 run to take a 44-41 lead. The Irish answered with an 11-4 spurt to regain a 52-48 lead with 11:22 left.

#### **Other Notre Dame-DePaul Series Tidbits**

Until last season, home court advantage played a prominent role in the series outcome (ND leads 7-6 in South Bend, while DPU is up 10-5 in Chicago and 2-0 at neutral sites. However, last year saw each team win on the other's home court, with DePaul snapping a four-game losing streak at the Joyce Center (first win since February 1992) and the Irish breaking a five-game drought in

National



Chicago (first win since January 1991, back at old Alumni Hall).

- In 10 of the past 11 series games, the win-٠ ning team has scored at least 75 points. The only exception was last year's second matchup, a 66-64 Notre Dame win in Chicago, which also was the first time neither side topped 70 points since DePaul's 1992 win in South Bend (62-49 on Feb. 11).
- The DePaul series is the second-longest in Notre Dame history, with Tuesday's 31st game between the clubs. Only the Marquette rivalry (33 games entering the Jan. 13 matchup in Milwaukee) is longer.
- DePaul's 18 series wins are the third-most by one Irish opponent, exceeded only by Connecticut (21) and Tennessee (20).
- Combining their memberships in the North Star and BIG EAST conferences, Notre Dame is 8-8 all-time against DePaul in regular-season conference games. The Blue Demons did win the only conference tournament game between the programs, shading the Irish, 76-71 in the first round of the 2007 BIG EAST Championship in Hartford, Conn.
- Notre Dame junior guard Melissa Lechlitner was a member of the 2007 USA U19 World Championship Team, coached by DePaul's Doug Bruno and assisted by former Irish aide (and current Northern Illinois head coach) Carol Owens. That squad went a perfect 9-0 and captured the gold medal in Bratislava, Slovakia, with Lechlitner averaging 4.6 points and 1.4 assists during the '07 FIBA U19 World Championships.
- Notre Dame has had 11 players come from the state of Illinois, including 10 from the Chicagoland area, with senior guard Lindsay Schrader (Bartlett/Bartlett HS) and sophomore forward Devereaux Peters (Chicago/ Fenwick HS) the latest additions to a list that includes NCAA career three-point percentage record holder Alicia Ratay (Lake Zurich/ Lake Zurich HS) and 1,000-point scorer/2004 Purple Heart recipient Danielle Green (Chicago/Roosevelt HS). The Irish will add another Chicago-area product to the roster next fall when guard Kaila Turner (Joliet/ Marian Catholic HS) arrives in South Bend.
- Schrader was named Illinois Miss Basketball in 2005, claiming that honor by the sixthlargest margin (374 points) since the award was created in 1986.
- The top three vote-getters for the 2008 Michigan Miss Basketball award will be in the building on Tuesday night. Irish freshman forward Kellie Watson took home the honor, edging out her current teammate, forward Erica Solomon. Meanwhile, DePaul freshman guard Courtney Webb, a native of Benton Harbor, Mich. (40 miles north of the Notre Dame campus), was third in the balloting.
- Both head coaches Notre Dame's Muffet McGraw and DePaul's Doug Bruno - have ties to the old Women's Professional Basketball League (WBL) which existed from 1978-81; McGraw was a point guard for the California Dreams in 1979 (the franchise's only year of existence), while Bruno was the head coach and director of player person-

## Notre Dame In the Polls

#### Associated Press Poll

Associated Press Poll							
			Weeks	s Ranked	Ŏ		
Week	Points	Rank	08-09	All Time	SIIO		
Nov. 1, 2008 (Pre)	374	16	1	160			
Nov. 17, 2008	459	15	2	161			
Nov. 24, 2008	579	14	3	162			
Dec. 1, 2008	669	11	4	163	L		
Dec. 8, 2008	784	8	5	164	$\backslash$		
Dec. 15, 2008	598	13	6	165			
Dec. 22, 2008	609	12	7	166			
Dec. 29, 2008	607	12	8	167			
SEASON HIGHS	784	8					

ESPN/USA	Today/WBCA Coaches' Poll
	Weeks Benk

ESFIN/USA IOUAY/WECA COACHES FOIL				
			Weeks	Ranked
Week	Points	Rank	08-09	All Time
Nov. 5, 2008 (Pre)	294	14	1	152
Nov. 18, 2008	367	15	2	153
Nov. 25, 2008	464	10	3	154
Dec. 2, 2008	539	8	4	155
Dec. 9, 2008	559	8	5	156
Dec. 16, 2008	550	tie-7	6	157
Dec. 23, 2008	581	6	7	158
Dec. 30, 2008	588	6	8	159
SEASON HIGHS	588	6		

nel for the Chicago Hustle throughout its incarnation from 1978-80.

- This year's return game between Notre Dame and DePaul (scheduled for 2 p.m. ET on Feb. 8 at the Joyce Center) has been designated as the Irish "Pink Zone" game, as Notre Dame participates in the national breast cancer awareness initiative created by the Women's Basketball Coaches Association (WBCA).
- The WBCA will have several other ties to Tuesday night's game. McGraw is the Division I legislative chair on the WBCA's Board of Directors, while Bruno is the body's immediate past president. In addition, CBS College Sports television analyst Debbie Antonelli is in her second year as a co-host (with national broadcasting luminary Beth Mowins) of the WBCA's weekly women's basketball podcast called "Shootaround With Beth & Debbie." The 30-minute podcast is available for download each Wednesday during the basketball season by going to the WBCA's official web site, www.wbca.org. For more details, see the sidebar on page 10 of this notes package.

### **Calling Our Travel Agent**

Notre Dame is wrapping up one of its most challenging schedule stretches in recent memory, playing six out of seven games on the road from Dec. 10-Jan. 6. The last time the Irish faced such an extended regular-season road test was Nov. 17-Dec. 5, 1996, when they played seven consecutive games away from the Joyce Center (four road, three neutral), with the first three games coming in the final three rounds of the Preseason WNIT.

This year's stretch includes four consecutive road games beginning Dec. 28-30 with trips to Charlotte (W, 68-61) and No. 20/19 Vanderbilt (W, 59-57), and continuing this past Saturday at Seton Hall (W, 66-60) before concluding Tuesday night at DePaul. The last time Notre Dame played four consecutive road games in

## **Associated Press Poll**

• •	ecember 29, 2008: Poll #8 Team (First-Place Votes)	Rec	Pts	LW
1	◆Connecticut (45)	11-0	1,125	1
2	North Carolina	13-0	1,078	2
3	Texas A&M	10-0	1,002	3
4	Texas	11-0	976	4
5 6 7	Oklahoma	9-2	947	4 5 6 7
6	Duke	10-1	864	6
7	Baylor	11-1	823	
8	Tennessee	9-2	779	8
9	Auburn	12-0	741	9
10	♦Louisville	12-1	729	10
11	Stanford	9-3	701	11
12	NOTRE DAME	10-1	607	12
13	California	8-2	599	13
14	Maryland	10-2	543	14
15	♦Rutgers	7-2	538	15
16	Virginia	11-2	427	16
17	Ohio State	10-2	401	17
18	Florida	11-1	349	18
19	♦Pittsburgh	9-2	300	19
20	♦Vanderbilt	11-2	236	20
21	Oklahoma State	9-2	212	21
22	Kansas State	11-0	200	22
23	Georgia Tech	10-2	159	23
24	South Dakota State	12-1	146	25
25	New Mexico	11-1	31	_
Oth	are Dessiving Vetes, TCLL00	Mariat 10		.1 4 4

Others Receiving Votes: TCU 28, Marist 18, **DePaul 14**, ◆Purdue 11, Oregon State 11, Wisconsin 10, ◆South Florida 6, Wake Forest 6, Mississippi State 3, Old Dominion 2, Nebraska 2, UCLA 2, **St. John's 1**, Xavier 1, San Diego State 1.

#### ESPN/USA Today/WBCA Coaches' Poll ocombor 20, 2008; Boll #9

• D	ecember 30, 2008: Poll #8			
	Team (First-Place Votes)	Rec	Pts	LW
1	Connecticut (31)	11-0	775	1
2	North Carolina	13-0	743	2
3	Texas A&M	10-0	704	
4	Texas	11-0	677	3 4 5
2 3 4 5 6 7 8 9	Oklahoma	9-2	642	5
6	NOTRE DAME	10-1	588	6
7	Baylor	11-1	584	7
8	Stanford	9-3	506	8
9	California	9-2	490	9
10	Auburn	13-0	483	10
11	Duke	10-1	481	11
12	Tennessee	9-2	445	12
13	♦Louisville	12-1	442	13
14	♦Rutgers	8-2	378	14
15	Virginia	11-2	333	15
16	Maryland	10-2	319	16
<u>17</u>	Ohio State	10-2	288	17
18	Kansas State	11-0	249	18
19	♦Vanderbilt	11-2	206	19
20	Florida	12-1	187	20
21	South Dakota State	13-1	165	21
22	♦Pittsburgh	9-2	126	23
23	Oklahoma State	9-2	79	24
24	Georgia Tech	10-2	52	25
25	New Mexico	11-1	25	_
Oth	ers Receiving Votes: Wake	Forest 20	Arizona	State

thers Receiving Votes: Wake 17, Iowa State 10, **DePaul 8**, TCU 8, Xavier 8, Marist 7, Houston 6, Gonzaga 5, Wisconsin 5, **♦Purdue 3**, UCLA 3, Florida 2, Georgia 2, South Alabama 2, **South Florida** 1, Mississippi State 1.

LW = last week

◆ = 2008-09 Notre Dame opponent



**DePaul Series** 



## DePaul Leads Series 18-12

Dei aui	Leaus Jenes	, 10-1	L
Date	Site	Result	Score
1/30/79	Chicago	L	53-82
2/27/82	Notre Dame	L	55-60
2/27/83	Chicago	W	52-50
1/21/84	Chicago	L	46-62
1/30/84	Notre Dame	W	78-62
1/27/85	Chicago	L	64-72
2/24/85	Notre Dame	W	68-57
1/26/86	Notre Dame	W	55-53
2/23/86	Chicago	W	73-58
1/18/87	Notre Dame	L	68-80
2/21/87	Chicago	W	53-44
1/20/88	Chicago	L	77-80
2/28/88	Notre Dame	L	68-69
1/24/89	Chicago	L	62-83
3/24/89	Amarillo, Texas <sup>1</sup>	L	69-77
1/27/90	Notre Dame	L	64-71
1/11/91	Chicago	W	81-66
2/11/92	Notre Dame	L	49-62
1/25/93	Chicago	L	55-71
1/11/94	Notre Dame	W	77-63
1/16/95	Chicago	L	87-96
12/31/01	Notre Dame	W	79-50
12/11/02	Chicago	L	59-75
1/17/06	Notre Dame	W	78-75
2/12/06	Chicago	L	50-79
2/11/07	Notre Dame	W	78-70
2/26/07	Chicago	L	73-87
3/3/07	Hartford, Conn. <sup>2</sup>	L	71-76
1/22/08	Notre Dame	L	80-81
2/24/08	Chicago	W	66-64

1 = National Women's Invitational Tournament (consolation semifinal)

2 = BIG EAST Championship (first round	d	ļ
--	---	---

Series Scoring	Total	Average
Notre Dame	1,988	66.3
DePaul	2,075	69.2

Current Win Streak: Notre Dame - 1 game Muffet McGraw vs. DePaul: 6-13 Doug Bruno vs. Notre Dame: 11-6 McGraw vs. Bruno: Bruno leads 11-6 ND Biggest Win: 29 (79-50 on 12/31/01) DPU Biggest Win: 29, twice (MR: 79-50 on 2/12/06) ND Longest Win Streak: 3 (1985-86) DPU Longest Win Streak: 5 (1988-90)

#### THE TALE OF THE TAPE

	ND	DPU
Overall/BIG EAST record	12-1/1-0	12-3/0-1
AP/ESPN-USA Today rank*	12/6	rv/rv
SCORING		
Points scored per game	74.8	75.7
Points allowed per game	56.2	62.9
Field goal percentage	.467	.443
Three-point percentage	.353	.314
Free throw percentage	.676	.735
REBOUNDING		
Rebounds per game	39.5	42.0
Opponent rebs. per game	35.9	35.4
Rebounding margin	+3.6	+6.6
OTHER		
Assists per game	15.3	18.1
Turnovers per game	17.3	16.4
Assist/turnover ratio	0.88	1.11
Blocked shots per game	4.8	5.2
Steals per game	10.7	9.1



the regular season was Nov. 29-Dec. 11, 2002, when the Irish went 3-1 at USC (69-57 win), Valparaiso (74-68 win), Arizona State (81-52 win) and DePaul (75-59 loss).

#### **Road Warriors**

Notre Dame is 17-5 in true road games during the past two seasons. In addition, the past four road losses for the Irish have been decided by 10 points or fewer, including a 63-59 overtime loss at Michigan on Dec. 10 (the only blemish on Notre Dame's record to date this season).

Last year's 10-4 record in road games also marked the first time the Irish had piled up double-digit victories on the road since the 2004-05 season.

#### A Start We Can Believe In

Notre Dame's 12-1 start matches the secondbest 13-game debut in school history, with the Irish also winning 12 of their first 13 games to begin the 2004-05 and \_\_\_\_\_\_

2007-08 seasons.

The only time a Notre Dame squad started better than this year's club was 2000-01, when the Irish opened the season with a school-record

000-01
008-09
2007-08
2004-05
ur times
-2000)

23 consecutive wins en route to the program's first No. 1 ranking and eventually, its first national championship.

#### Serving Notice

Four of Notre Dame's wins this season have come against ranked opponents, marking the first time in school history the Irish have registered four non-conference Top 25 victories in the regular season. The four ranked wins also currently represent half of the BIG EAST's eight Top 25 wins during the 2008-09 non-conference schedule (no other league school has more than one Top 25 non-conference victory this season).

#### **Born To Run**

Notre Dame has used some impressive scoring streaks to take command in several games this season. In fact, the Irish have fashioned eight game-changing runs during which they have outscored their opponent by at least 12 points.

Furthermore, Notre Dame has manufactured three streaks of at least 16 consecutive points this season.

including	ND Significa	ant Scoring Runs
a 27-0	Georgia Southern	27-0 (15:24-8:05, 2nd)
blitz in the	Loyola-Chicago	31-6 (16:25-5:05, 1st)
second	@ Vanderbilt	22-0 (15:44-7:04, 2nd)
half of its	Georgia Southern	24-5 (13:52-4:25, 1st)
win over	Loyola-Chicago	20-3 (20:00-13:02, 2nd)
	@ Valparaiso	16-0 (11:14-2:55, 1st)
Georgia		'-2 (4:13, 1st-19:13, 2nd)
Southern	Evansville	15-3 (15:27-12:33, 1st)
on Nov.	L	

25. That marked the second-longest run of unanswered points in school history, topped only by a 31-0 run in the first half of a win over Pittsburgh on Jan. 18, 1997, at the Joyce Center.

#### **New Kids On The Block**

It may not be exactly the way Irish head coach

**Muffet McGraw** envisioned it prior to the season, but Notre Dame's freshman class has been getting some valuable on-the-job training this year.

With season-ending knee injuries to sophomores **Devereaux Peters** and **Brittany Mallory**, the Irish bench now basically consists of the fourplayer freshman class — forward **Erica Solomon** and **Kellie Watson** and guards **Natalie Novosel** and **Fraderica Miller**.

Yet, despite their relative lack of experience at the college level, all four players have made solid contributions to Notre Dame's 12-1 start. Three of the four have scored in double figures at least twice (Solomon-5, Novosel-3, Watson-2), with Watson also twice being named the BIG EAST Freshman of the Week (Dec. 1 & 8) and Novosel taking home the honor last week (Dec. 29).

What's more, those three aforementioned players each are averaging at least 16 minutes per night, while the speedy Miller has emerged as Notre Dame's go-to defensive stopper, averaging one steal per game in her eight appearances this season.

Notre Dame's knack for quick player development should come as no surprise — the Irish have developed five BIG EAST All-Freshman Team selections in the past two seasons alone (including Peters and Mallory last year), the most of any team in the conference.

### Piping Hot Turnovers

After forcing an opponent-record 737 turnovers (21.7 per game) last season, Notre Dame is at it again this year, causing 289 turnovers (22.2 per game) through 13 games.

Nearly half of those turnovers have come via Irish steals, with Notre Dame registering 139 thefts (10.7 per game) after leading the BIG EAST Conference in that category each of the past two seasons.

#### Long Distance Defense

One of the focal points of Notre Dame's preseason workouts was improving its three-point defense, after opponents shot .355 from beyond the arc last year. So far, it would appear that emphasis in practice has paid off.

Notre Dame was ranked eighth in the country as of Dec. 22 (and is now third in the BIG EAST) in three-point percentage defense this season, holding opponents to a .249 percentage (44-of-177) from long range. What's more, in the first 13 games, the best any Irish opponent has managed to connect from outside of the 19-9 arc was the 36.1-percent efficiency posted by Seton Hall (4-of-11) last Saturday.

#### **Deep Thoughts**

Notre Dame also has found its shooting eye from the three-point line this season, connecting at a .353 clip from distance (53-of-150) to rank fifth in the BIG EAST and 11th in the country (as of Dec. 22).

Notre Dame was particularly prolific from the arc in a four-game stretch from Nov. 19-29, making 29 treys in that span (seven in wins over Evansville and Boston College, six vs. Georgia Southern and nine vs. Michigan State).

One has to go back seven years to find the last time Notre Dame made more than 29 combined three-pointers in a four-game span. From Nov.



4-0

0-0

3-0

1-1

0-0

0-0

4-0

8-0

4-1

21-Dec. 2, 2001, Notre Dame was lights-out from the arc at Colorado State (7), at Arizona (7), home vs. Army (10) and at a neutral site vs. Michigan (8).

ĨĨĎϦ{ĒĴĨ/ĮĮĮĮ

In addition, the nine three-pointers and 25 attempts against Michigan State on Nov. 29 were the most for Notre Dame in a single game since March 3, 2002, when the Irish went 10-for-26 from beyond the arc in an 84-79 loss to Syracuse in the BIG EAST Championship guarterfinals at Piscataway, N.J.

#### **Spreading The Wealth**

Notre Dame has seen seven different players lead the team in scoring this season, with five of the Irish leading scorers registering a careerscoring high - Becca Bruszewski at Boston College (18), Brittany Mallory vs. Georgia Southern (19), Kellie Watson vs. Michigan State (18). Natalie Novosel at Eastern Michigan (18) and Melissa Lechlitner vs. Purdue (19). The other team-leading scorers this season have been junior guard Ashley Barlow, who has set the pace for the Irish four times, and senior guard Lindsay Schrader, who has posted her first team-high scoring games of the year in three of Notre Dame's last four outings, including a season-high 19 points at Charlotte on Dec. 28.

For the season, 10 of the 12 players on Notre Dame roster have scored in double figures at least once, with freshman guard Fraderica Miller aiming to join that club (along with walkon junior guard Alena Christiansen, who was added to the Irish roster on Dec. 19).

#### **More On The Balance Beam**

Notre Dame was ranked among the top 50 in 13 of a possible 18 NCAA team statistical categories (as of Dec. 22). Included in that count are eight top 25 rankings, paced by a No. 8 rank in field goal percentage (currently .467) and threepoint percentage defense (.249), and No. 10 in scoring offense (74.8 ppg.).

At the same time, only one Irish player is appearing in the top 50 of the 10 NCAA individual statistical rankings - junior guard Ashley Barlow stood 22nd in the nation in steals (as of Dec. 22), now with 2.55 per game.

#### **Nostradamus In High Heels**

With the Irish trailing at No. 20/19 Vanderbilt. 36-24, at halftime on Dec. 30, Notre Dame head coach Muffet McGraw calmly walked into the locker room and assured her team that they were about to pull off one of the greatest comebacks in school history. As it turned out, she was right on the money.

After the Commodores expanded their lead to 18 points on two occasions (the last at 46-28 with 15:56 to play), Notre Dame went to work, blitzing Vanderbilt with a 22-0 run over the next 8:40 to take the lead. VU tied the game at 50-50, but the Irish then went on top for good on a lavup by sophomore forward Becca Bruszewski with 4:06 left, capping the improbable rally.

The previous school-record comeback had been 16 points, which took place on March 30, 2001, at the NCAA Women's Final Four in St. Louis, when Notre Dame erased a 47-31 deficit late in the first half and charged past

Connecticut, 90-75 on the way to the program's first national championship.

## **Polling Station**

Notre Dame was ranked 12th in last we Associated Press poll, holding steady f the previous week's rai

consecutive AP poll appearance for the Irish, who moved into the Top 10 for the ninth time in the past 13 seasons (1996-97 through 2008-09) with their No. 8 ranking on Dec. 8.

Notre Dame has been ranked in the AP poll for 167 weeks during the program's 32-year history, with every one of those appearances coming in the Muffet McGraw era (since 1987-88).

,	110	lang steady	
ar	hkin	g. It was the	28th
	AP	Poll Appearan	ces
	A	ctive D-I Coach	nes
	1.	Summitt (Tenn)	550
	2.	Landers (UGa)	431
	3.	Stringer (RU)	384
	12.	Blair (TAMU)	198
	13.	♦McGraw (ND)	167
	14.	Larry (ODU)	146
	All	-Time D-I Coac	hes
	1.	Summitt (Tenn)	550
	2.	Landers (UGa)	431
	3.	Conradt (Texas)	395
	23.	Sanderford (WKU)	182

**AP Poll Appearances** 

As Player & Coach

(active coaches only)

June Daugherty (Wash. St.)

MaChelle Joseph (Ga. Tech)

Kathy McConnell-Miller (Colo.)

Muffet McGraw (ND)

Dawn Staley (S. Carolina)

Charli Turner Thorne (Ariz, St.)

NOTES: only current teams listed

... all coaches shown have made AP poll with current teams except

Daugherty (did so at Boise State

and Washington), Olivier (UCLA) and Staley (Temple) ... Butler, Larry, Ol-

ivier and Smith are coaching at their

alma maters.

Kim Mulkey (Baylor)

Kathy Olivier (UNIV)

Bev Smith (Oregon)

Amanda Butler (Florida)

Nell Fortner (Auburn)

Wendy Larry (ODU) Joanne McCallie (Duke)

McGraw ranks 13th among all active NC Division I head coaches for weeks in the AP and also stands 25th all-time in that catego

In addition, the Irish earned their 28th cons utive ranking in last week's ESPN/USA Too WBCA coaches' poll, remaing at a season-h sixth for the second consecutive week. It's the highest ranking for Notre Dame in the coaches poll since the week of Jan. 12, 2005, when the Irish also checked in at No. 6. The Irish have appeared in the coaches' poll for 159 weeks during its history (all coming during McGraw's tenure).

### **More Polling Data**

Notre Dame head coach Muffet McGraw is one of 24 people in NCAA Division I women's basketball history who have both played for and coached a team that has appeared in the Associated Press Top 25 poll.

Besides her 167 AP poll appearances while coaching at Notre Dame, McGraw was the starting point guard at Saint Joseph's (Pa.) as a senior in 1977, helping the Hawks rise to No. 3 in the nation. Of the 24 people on this list, 13 currently are NCAA Division I head coaches (see accom-

#### Thirty Deeds

panying chart).

Last year, the Irish tied a school record with 10 wins by 30-or-more points. It would seem Notre Dame is intent on challenging that mark this season, having won four games this season by at least 35 points - a first in school history.

Just prior to the Thanksgiving holiday, the Irish posted two of the larger winning margins in

ne way to the program's hip.	Bay of the Week Sunday Monday Tuesday Wednesday Thursday Friday Saturday
ed 12th in last week's holding steady from nking. It was the 28th	riday Friday Saturday
AP Poll Appearances Active D-I Coaches 1. Summitt (Tenn) 550	Time of Game Day games (before 6 p.m local time) Night games (6 p.m. or later local time) Location
2.         Landers (UGa)         431           3.         Stringer (RU)         384           12.         Blair (TAMU)         198	Home games Road games
12. blair (TAWO)         196           13. ♦McGraw (ND)         167           14. Larry (ODU)         146	Neutral site games Halftime score
All-Time D-I Coaches 1. Summitt (Tenn) 550	Leading at the half Tied at the half Trailing at the half
<ol> <li>Landers (UGa) 431</li> <li>Conradt (Texas) 395</li> <li>Sanderford (WKU) 182</li> </ol>	Individual scoring Two or fewer double-figure scorers Three double-figure scorers
24. Washington (KU) 176 25. ♦McGraw (ND) 167	Four double-figure scorers Five or more double-figure scorers
NOTE: through Dec. 29 AP poll nong all active NCAA for weeks in the AP poll,	Rebounding margin Grab more rebounds than opponents Grab same number of rebounds as opp
-time in that category. arned their 28th consec- ek's ESPN/USA Today/	Grab fewer rebounds than opponents Field goal shooting Higher pct. than opponent Higher pct. than opponent
maing at a season-high nsecutive week. It's the	Lower pct. than opponent Same pct. as opponent Shoot 45% or better

5-0 7-1 0-0 10-1 2-0 0-0 0-1 le-figure scorers 6-0 e scorers 4-0 scorers le-figure scorers 2-0 ds than opponents 7-0 r of rebounds as opponents 1-0 ids than opponents 4-1 ŋg oponent 10-1 ponent 1-0 1-0 onent 6-1 Shoot less than 45% 6-0 Hold opponent under 40% 9-0 Free throw margin Make more free throws 8-0 Make same number of free throws 0-0 4-1 Make fewer free throws Turnovers 7-0 Commit fewer turnovers Commit same number of turnovers 1-1 4-0 Commit more turnovers Miscellaneous Vs. Top 25 (AP or ESPN/USA Today polls) 4-0 3-1 5-0 On television In white jerseys In alternate white jerseys 0-0 In blue jerseys 7-1 0-0 In green jerseys Margin of Victory 1-5 points 1-1 6-10 points 5-0 11-15 points 1-0 16-20 points 1-0 4-0 21+ points In overtime games 0-1 **Conference Affiliation** Atlantic Coast 1-0 Atlantic 10 1-0 BIG EAST 1-0 Big Ten 2-1 Horizon League 2-0

Month	
November	5-0
December	6-1
January	1-0
February	0-0
March	0-0

Mid-American

Missouri Valley

Southeastern

Southern



1-0

1-0

2-0

1-0



Academi

8



Whether measured by the federal government in its Department of Education report (the 18th edition came out this fall) or by the NCAA through its newer Graduation Success Rate (GSR) numbers, graduation rates for Notre Dame student-athletes rank among the national leaders in all major categories among all major football-playing colleges and universities.

Notre Dame led the nation in the GSR ratings for all student-athletes (at 98, tied with the United States Naval Academy), while also ranking first in both the GSR and federal standings for female student-athletes (100 GSR, 93 federal) – as well as first in the federal listing for black student-athletes (84). Both the federal graduation-rate figures and the GSR numbers for Notre Dame student-athletes found the Irish ranked fourth or better nationally in five major categories among the 119 football-playing institutions in the NCAA Football Bowl Subdivision (formerly Division I-A).

Listing all student-athletes in all sports, Notre Dame tied for first among the Bowl Subdivision football schools in the GSR figures, initiated in 2005 by the NCAA. The University's 98 percent GSR for all its student-athletes matched that for the U.S. Naval Academy. Using the federal formula, Notre Dame graduated a four-year average of 89 percent of its student-athletes, second-best in the nation.

Notre Dame graduated 93 percent of all women competing in varsity athletics, to rank first among its peer institutions (tied with Northwestern) based on the federal calculations. Among men, Notre Dame's 87 percent federal rate was second, while the school also graduated 84 percent of its black student-athletes, ranking first based on the federal rate.

In the GSR standings, in addition to its number-one ranking for all student-athletes, Notre Dame tied for first among female student-athletes at 100 (Vanderbilt and the U.S. Naval Academy also finished at 100), second among male studentathletes at 97 percent (behind the Naval Academy at 98), and second among black student-athletes at 96 percent (behind the Naval Academy at 98).

The NCAA also calculated graduation rates over a 10-year period (student-athletes who entered from 1992-93 through 2001-02). During those 10 years, Notre Dame had 627 student-athletes who exhausted their eligibility – and 100 percent of them graduated within the allotted six-year period, a figure only Northwestern can match.

#### **Academic All-Americans**

Entering the 2008-09 academic year, Notre Dame ranks second in the nation with 201 Academic All-America® selections, including 32 in the past three years alone. The Academic All-America® Program is administered by the College Sports Information Directors of America (CoSIDA), whose membership votes on the award winners, and the program is sponsored by *ESPN The Magazine*.

The Notre Dame women's basketball program has produced five Academic All-America® honorees in its 32-year history, with those five players winning a total of seven citations. In addition, two-time first-team Academic All-America® pick **Ruth Riley** was tapped as the 2001 Academic All-America® Women's Basketball Team Member of the Year, as well as the Academic All-America® Team Member of the Year. Riley also is one of only 10 student-athletes in Notre Dame history to earn All-America® and Academic All-America® honors twice in her career.

Megan Duffy was the latest honoree in 2006, when she was named a first-team Academic All-America® selection, becoming the second Irish player ever to attain that distinction. Duffy graduated in May 2006 with a 3.576 grade-point average (GPA) and a degree in psychology and computer applications from Notre Dame's College of Arts and Letters. She also garnered dean's list honors in four of her final five semesters (spring 2004, fall 2004, spring 2005, fall 2005).

#### ND Women's Basketball Academic All-Americans

Megan Duffy	2006 (First Team)
Maggie Lally	1980, 1981 (Second Team)
Shari Matvey	1981 (Second Team)
Ruth Riley	2000, 2001* (First Team)
Mary Beth Schueth	1983 (Second Team)

\* = also Academic All-America® Women's Basketball Team Member of the Year and Academic All-America® Team Member of the Year the program's record books, rolling to a 48-point victory at Boston College (102-54), followed by a 49-point win at home over Georgia Southern (85-36).

In fact, the only time Notre Dame logged a larger combined margin of victory in consecutive games than its Thanksgiving Eve 97-point spread was Nov. 24-25, 1989, at the UCF Rotary Classic in Orlando, Fla., when the Irish downed Liberty (113-35) and host Central Florida (81-61) by a combined 98 points.

#### Game #13 Recap: Seton Hall

Junior guard **Ashley Barlow** scored 14 points, including a clutch jumper with 90 seconds left, leading No. 12/6 Notre Dame to a 66-60 victory over Seton Hall in the BIG EAST opener for both schools Saturday in South Orange, N.J.

The win was the fifth in a row for the Irish (12-1) and the third straight on the road. Seton Hall, off to its best start since the 1994-95 season, dropped to 11-2 overall.

Notre Dame scored the first two points of the game and never trailed, surviving a few late scares to come away with the victory.

After trailing by as many as 12 in the second half, the Pirates managed to cut the lead to 56-55 with 2:28 left on a three-point play from **Ebonie Williams**, who led all scorers with 18 points. However, Seton Hall never got any closer.

With Notre Dame holding a 58-56 lead and the shot clock winding down, Barlow connected on a jumper that pushed the lead to 60-56 with 1:36 remaining. Williams nailed a three-pointer to cut the lead to 60-59 with 1:01 left, but junior guard **Melissa Lechlitner** made a fall-away jumper from beyond the free throw line that gave Notre Dame a 62-59 lead with 46.2 seconds left.

Barlow then added two free throws with 22.5 seconds left, before Lechlitner and senior guard **Lindsay Schrader** each sank a foul shot in the final 15 seconds to seal the victory. Schrader added 11 points and came up with a rebound (one of her team-high six caroms) and steal in the closing minutes.

Besides Barlow and Schrader, Notre Dame got 13 points off the bench from freshman forward **Erica Solomon**.

**Nicole Emery** had 15 points for Seton Hall and **Noteisha Womack**, the nation's leading rebounder at 13.9 per contest, had 11 points and 13 boards for the Pirates, who fell to 8-105 overall against schools ranked in the Top 25.

#### **Noting The Seton Hall Game**

- Notre Dame earns the 650th victory in the 32-year history of Irish women's basketball. Notre Dame now is 650-288 (.693) since the program attained varsity status in 1977-78.
- The Irish now have won 10 of their 14 BIG EAST Conference openers since joining the conference in 1995-96.
- Notre Dame also have won its last three BIG EAST lidlifters, all on the road, including two at Seton Hall (64-61 in 2007 and 66-60 in 2009).
- The Irish improve to 17-4 all-time against Seton Hall and have won five of their last six games against the Pirates.

The close outcome should come as no surprise — six of the past nine series games between Notre Dame and SHU have been decided by six points or fewer; in addition, the past five meetings at Walsh Gymnasium also have had margins of six points or fewer.

(]]];{][]][][]]

- The Irish had three double-figure scorers for the 12th time this season (12-0 record).
- Notre Dame led at halftime for the 11th time this season (10-1 record).
- The Irish shot better than 50 percent from the floor for the third time this season and first since Nov. 25 vs. Georgia Southern (.561).
- Solomon scored in double figures for the fifth time this season and first since Dec. 2 at Eastern Michigan (12 points).
- Barlow returned to double figures for the eighth time this season, but the first since Dec. 13 at Valparaiso.

#### Peters, Mallory Out For Season

Sophomores **Devereaux Peters** and **Brittany Mallory** will miss the remainder of the 2008-09 season after each player suffered a torn anterior cruciate ligament (ACL) in her left knee. Peters' injury occurred in the first half of Notre Dame's win at Boston College on Nov. 23. Meanwhile, Mallory went down in the opening minute of overtime on Dec. 10 at Michigan. Both players are expected to undergo corrective surgery in the coming weeks before beginning their respective rehabilitation programs.

Peters had played in only three games at the time of her injury, while Mallory had seen action in seven games. Thus, both players appear to meet the guidelines for the NCAA's hardship waiver (Rule 14.2.4; sometimes informally referred to as a "medical redshirt") that stipulates a petitioning student-athlete may not have played in more than 30 percent of a team's scheduled number of regular-season games (Notre Dame is slated to play 28 regular-season games in 2008-09).

Both players are expected to petition for the NCAA hardship waiver. If granted, both Peters and Mallory will maintain three years of athletic eligibility beginning with the 2009-10 season.

#### **Christiansen Joins Irish Roster**

With the injuries to **Devereaux Peters** and **Brittany Mallory**, Notre Dame added junior walk-on guard **Alena Christiansen** to its roster on Dec. 19. The Fort Lauderdale, Fla., native made her collegiate debut the following afternoon against Loyola-Chicago, logging one point, one rebound and one steal in five minutes.

A supplemental biographical sketch on Christiansen can be found in the players' section of these game notes.

#### **Half And Half**

During the past nine seasons, Notre Dame has been nearly unbeatable when it has the lead at halftime. The Irish are 156-15 (.912) since the start of the 2000-01 campaign when they go into the dressing room with the lead, including wins in 84 of their last 93 such contests.

This season, Notre Dame is 10-1 when it is ahead at the break, only losing in OT at Michigan



08-

ġ

S

ā

nees

on Dec. 10 after holding a narrow one-point lead.

Last year, the Irish went 22-2 when they led at the break, failing only to do so in their two postseason losses (BIG EAST quarterfinal vs. Pittsburgh, NCAA Oklahoma City Regional semifinal vs. Tennessee), although the UT lead marked the first time Notre Dame was up on the Lady Vols at the half in 20 series games.

#### The Best Offense Is A Good Defense...

During the past 14 seasons (1995-96 to present), Notre Dame has discovered that a solid defensive effort can almost certainly guarantee a victory. In fact, since the beginning of the 1995-96 season (Notre Dame's first in the BIG EAST Conference), the Irish have an amazing 191-12 (.941) record when they hold their opponents below 60 points in a game.

Notre Dame has added seven more wins to that ledger this year with wins over LSU, Boston College, Georgia Southern, Purdue, Valparaiso, Loyola-Chicago and Vanderbilt.

## ...But Sometimes You Have To Score If You Want To Win

Not resting solely on its defensive laurels, Notre Dame also seemingly has found the magic mark when it comes to outscoring its opponents. During the past 14 seasons (since 1995-96), the Irish are 119-4 (.967) when they score at least 80 points in a game. The only blemishes on that record are a pair of overtime losses to Texas A&M (88-84) and Michigan State (87-83) in 1995, a 106-81 loss to Connecticut in 1998, and an 81-80 loss to DePaul in 2008.

Notre Dame has scored at least 80 points in five games this year, winning each time. Last season, the Irish won 14 of 15 games when reaching the 80-point mark.

#### Now That's A Home Court Advantage

One of the hallmarks of Notre Dame's success has been its stellar play at home. In fact, the Irish have been virtually untouchable at home in recent years, winning 167 of their last 188 games (.888) at the 11,418-seat Joyce Center, including winning streaks of 51 and 25 games in that span. Notre Dame also has a 93-15 (.861) record in BIG EAST Conference play at the Joyce Center, sporting a 31-game league winning streak at home before it ended with a 48-45 loss to Villanova in the '02 home finale.

The Irish have been particularly strong when it comes to non-conference games at home, winning 76 of their last 82 non-BIG EAST contests (.927) at the Joyce Center, dating back to the 1994-95 season. Four of the losses in that span came at the hands of Big Ten Conference opponents — Wisconsin in 1996 (81-69), Purdue in 2003 (71-54), Michigan State in 2004 (82-73 OT) and Indiana in 2006 (54-51) — with the other two defeats coming to Tennessee in 2005 (62-51) and 2008 (87-63). The Purdue loss also snapped a 33-game non-conference home winning streak which began after the UW setback.

Since its inaugural season in 1977-78, Notre Dame has played all of its games at the

Joyce Center, posting a 317-82 (.794) record at the venerable facility. Three times (1999-2000, 2000-01 and 2003-04), the Irish went a perfect 15-0 at home, setting a school record for home wins in a season.

#### **Crowded House**

The Dec. 7 home game against No. 17/20 Purdue was officially sold out, representing the sixth women's basketball sellout (11,418 capacity) in school history and the third in the past two seasons. It also was the first time in the 22-game series between the Irish and Boilermakers that an on-campus game has sold out.

Last year, Notre Dame sold out its games against Tennessee and Connecticut, and nearly did the same for the Michigan contest, drawing 10,825 fans for that game.

A full rundown of the top crowds in Joyce Center history can be found in the sidebar on page 9 of this notes package.

#### Irish Have New Home On The Dial

On Aug. 27, 2008, the Notre Dame athletics department announced it had partnered with the LeSEA Broadcasting Network, making Pulse FM (96.9/92.1) the new radio home of Notre Dame women's basketball in the South Bend market.

LeSEA now originates all Notre Dame women's basketball games, with those events carried on Pulse FM (96.9/92.1), marking the first time since the 1998-99 season that the Irish are heard on an FM station. Combined. these two stations blanket the nation's No. 89 media market (South Bend-Elkhart), covering a 21-county area in northern Indiana and southwest Michigan that contains more than 1.35 million listeners (better than 800,000 in the greater South Bend area alone). All told, Notre Dame's new women's basketball network stretches from Kalamazoo, Mich., to the north. North Judson. Ind., to the west. Macv. Ind., (home of former Irish All-America center Ruth Riley) to the south, and LaGrange, Ind., to the east.

Women's basketball game broadcasts also continue to be streamed live and free of charge on Notre Dame's official athletics Web site (*UND.com*) through the Fighting Irish All-Access multimedia package.

The new agreement includes extensive Notre Dame athletics promotion aired on a combination of the LeSEA stations.

**Bob Nagle**, the voice of Notre Dame women's basketball from 1996-97 through 1998-99 (including the program's first NCAA Final Four berth in 1997), returns as the play-by-play voice of the Irish this season.

#### Notre Dame On The Small Screen

Notre Dame will have at least 20 regular-season games televised during the upcoming 2008-09 season. Highlighting this year's broadcast schedule are eight nationally-televised Irish women's basketball contests, including five games on the ESPN family of networks and three others on CBS College Sports (beginning with Tuesday night's game at DePaul). University of Notre Dame head women's basketball coach Muffet McGraw has announced that two talented high school student-athletes have chosen to continue their academic and athletic careers with the Irish, signing a National Letter of Intent to attend Notre Dame beginning in the fall of 2009 **Skylar Diggins**, a 5-9 guard from South Bend, Ind., and a student-athlete at Washington High School, and **Kaila Turner**, a 5-8 guard from Joliet, III., and a student-athlete at Marian Catholic High School in Chicago Heights, III., both made their official commitments to Notre Dame during the early signing period, which ended Nov. 19.

A smooth, high-scoring southpaw who already is one of the top 20 all-time scorers in the storied history of Indiana high school basketball, Diggins is considered by all major recruiting services to be the top guard in this year's high school senior class and is rated as high as No. 2 in the nation (Blue Star Basketball). In addition, All-Star Girls Report, Dan Olson Collegiate Girls Basketball Report and ESPN Hoopgurtz each rank Diggins third in the country, with Hoopgurtz awarding her that outlet's highest marks ever for a point guard.

Meanwhile, Turner is a speedy, athletic player who can fill either guard position. She is ranked among the top 20 players at her position by all major recruiting services and is among the top 100 players in the nation overall, peaking a No. 82 by both Blue Star Basketball and All-Star Girls Report.

The combination of Diggins and Turner has given Notre Dame a Top 25 recruiting class for the 13th consecutive year. All-Star Girls Report rates the incoming Irish duo as the No. 7 class in the country, while Dan Olson Collegiate Girls Basketball Report has the Notre Dame pair rated 13th, ESPN Hoopgurlz positions them at No. 15, and Blue Star Basketball ranks the Irish tandem at No. 18. Only two other schools in the country (Connecticut and Tennessee) came into the 2008-09 early signing period with a 12-year streak like the Irish.

A capsule look at the newest additions to the Notre Dame women's basketball program follows:

#### SKYLAR DIGGINS, 5-9, G (South Bend, Ind./Washington)

Statistics/Records: Entering fourth year as starter at Washington High School (combined record of 76-6, .927) in South Bend, Ind., where she has played for coaches Marilyn Coddens and Maurice Scott ... started 81 of 82 games she played in during in her first three seasons ... helped team reach Indiana Class 4A state championship game each year (won title in her sophomore season of 2006-07) ... career averages (entering senior season) of 24.8 points, 5.6 rebounds, 5.4 assists, 4.1 steals and 1.3 blocks per game ... holds school records for career points (2,036, 19th in state history), single-season points, rebounds, assists, steals and blocks ... career single-game highs of 43 points, 17 rebounds (Indiana Class 4A state championship game record), 11 assists and nine blocks ... enjoyed extensive AAU career playing for South Bend Soldiers and The Family.

USA Basketball: Two-time USA Basketball gold medalist ... started all five games at 2008 FIBA U18 Americas Championship in Buenos Aires, Argentina, leading United States to perfect 5-0 record and gold medal; averaged 10.8 ppg. (second on team), 3.2 rpg., 3.6 apg. (first on team) and 2.0 spg. (tied-first on team).

Awards/Honors: Two-time high school All-American by Parade Magazine (first team 2008; third team 2007) and EA Sports (first team 2008; second team 2007) ... USA Today All-USA Team (2008) ... USA Today All-Underclass Team (2006) ... 2008 Gatorade State Player of the Year ... MaxPreps Indiana Player of the Year/first-team All-American (2008) ... three-time Associated Press all-state selection (first team in 2007, 2008; third team in 2006) and coaches' all-state choice (first team 2007, 2008; second team 2006) ... three-time South Bend Tribune Metro All-Area selection (2006, 2007, 2008).

#### KAILA TURNER, 5-8, G (Joliet, III./Marian Catholic)

Statistics/Records: Three-year starter at Marian Catholic High School (combined record of 75-20, .789) in Chicago Heights, III., where she is coached by Annie Basic ... career averages of 10.0 ppg., 3.2 apg., 2.5 rpg., with .343 3FG% (81-236) ... played AAU ball for Illinois Wolverines 16U Black, where she was coached by Ron Newquist.

Awards/Honors: Second-team Illinois Basketball Coaches Association (IBCA) all-state (2008) ... Times of Northwest Indiana Illinois Player of the Year (2008) ... two-time first-team all-area selection by Times of Northwest Indiana, Illinois Times and Daily Southtown (2007, 2008).

#### Notre Dame Incoming Class of 2009

 Skylar Diggins
 5-9, G, South Bend, Ind. (Washington HS)

 Kaila Turner
 5-8, G, Joliet, III. (Marian Catholic HS)



2008-09

Awards

_

## G Ashley Barlow

Dec. 19	Naismith Trophy Watch List
Nov. 24	BIG EAST Weekly Honor Roll

## G Natalie Novosel

Dec. 29 BIG EAST Freshman of the Week

## <u>G Lindsay Schrader</u>

Oct. 23	Preseason Honorable Mention All-BIG EAST

### E Kallia Watcon

I REINE WALSON	
Dec. 1	BIG EAST Freshman of the Week
Dec. 8	BIG EAST Freshman of the Week

#### **Top Joyce Center Crowds**

Rk.	Date	Opponent	Result	Atten.
T1.	1/15/01	#1 Connecticut	W, 92-76	11,418*
T1.	2/24/01	Georgetown	W, 65-53	11,418*
T1.	12/31/05	#1 Tennessee	L, 51-62	11,418*
T1.	1/5/08	#3 Tennessee	L, 63-87	11,418*
T1.	1/27/08	#1 Connecticut	L, 64-81	11,418*
T1.	12/7/08	#17 Purdue	W, 62-51	11,418*
7.	12/2/07	Michigan	W, 77-46	10,825
8.	2/10/02	#16 Boston College	W, 60-44	9,676
9.	3/19/01	Michigan (NCAA)	W, 88-54	9,597
10.	12/3/06	Indiana	L, 51-54	9,494
11.	1/4/03	#7 Purdue	L, 54-71	9,483
12.	1/26/02	#16 Virginia Tech	W, 64-57	8,878
13.	2/10/08	#15 Pittsburgh	W, 81-66	8,831
14.	2/14/04	Providence	W, 81-51	8,760
15.	1/13/04	#4 Connecticut	W, 66-51	8,574
16.	1/29/02	Syracuse	W, 71-46	8,571
17.	3/17/01	Alcorn St. (NCAA)	W, 98-49	8,553
18.	1/20/03	#3 Connecticut	L, 53-72	8,265
19.	2/19/06	#8 Connecticut	L, 64-79	8,193
20.	1/12/92	#2 Tennessee	L, 82-85	8,134
* 1	dia sha a same	alter an and the seattle and the		

\* = indicates capacity crowd // rankings from AP poll Boldface indicates game played this season

BIG

In addition, Notre Dame continues to expand its broadcast reach globally on the Internet. All 11 Irish regular-season home games not selected for commercial TV coverage will air live on the official Notre Dame athletics web site, *UND.com*, via the site's free multimedia package, Fighting Irish All-Access.

This year's TV slate continues a recent trend that has seen the Irish become a regular fixture on television. Beginning with the NCAA championship season of 2000-01 and continuing through this year, Notre Dame has played in 124 televised games, including 74 that were broadcast nationally.

## Oh Captain, My Captain

Senior guard **Lindsay Schrader** and junior guards **Ashley Barlow** and **Melissa Lechlitner** are team captains for the 2008-09 season. All three players are serving as captains for the first time in their careers, and each received the captain's honor following a vote of their teammates prior to the season.

## Irish In The Pink (Zone) All Season Long

Notre Dame is proud to be a participant in the second annual Pink Zone initiative, created by the Women's Basketball Coaches Association (WBCA) in order to heighten breast cancer awareness and raise money for research towards finding a cure for the disease.

Throughout the 2008-09 season, the Irish will take part in several activities centered around the Pink Zone initiative, including:

- Open Practice/Tip-Off Luncheon On Oct. 19, the Irish open the doors to one of their preseason practice sessions and allowed approximately 600 season ticket holders to watch the team prepare for the upcoming season. A luncheon with the team followed and a total of \$3,311 was raised.
- <u>Three-Point Pledge</u> Fans can pledge an amount to donate for every three-pointer the Irish make this season. Pledge cards are available at the Joyce Center Gate 10 marketing table prior to each home game.
- Beanie Bears/Calendars The Irish are collecting a \$5 donation for every specialedition Notre Dame women's basketball beanie bear and team calendar sold during the season.
- <u>T-Shirt Sales</u> Specially-commissioned "Irish Believe" pink t-shirts are on sale in the Hammes Bookstore and Varsity Shop on the Notre Dame campus. Proceeds from the sales of the t-shirt will go to breast cancer awareness and research.
- Brittany and Becca's Class Sophomores Brittany Mallory and Becca Bruszewski currently are taking a management class in Notre Dame's Mendoza College of Business under the guidance of Chuck Lennon, an Irish women's basketball season ticket holder, as well as Associate Vice President for University Relations and Executive Director of the Notre Dame Alumni Association. This class has been focusing on ways to help promote and enhance the Pink Zone initiative on the Notre Dame campus and rolled out their ideas at the Dec. 7 Purdue game.
- <u>Pink Zone Challenge</u> The Irish women's

basketball program has challenged some of the other top-drawing teams in the country to a friendly fund-raising competition to see which school can raise the most money for breast cancer awareness and research during the WBCA's designated Pink Zone games (Feb. 13-22, 2009). A total of 15 schools from among the top 20 in last year's final NCAA attendance rankings have committed for this inaugural challenge - Baylor, Connecticut, Duke, LSU, Maryland, Minnesota, Missouri State, New Mexico, Notre Dame, Oklahoma, Penn State, Purdue, Tennessee, Texas Tech and Vanderbilt. The school raising the most money during their specific Pink Zone game will earn the first-ever Pink Zone Challenge Trophy, to be commissioned by Notre Dame and awarded during the WBCA National Convention, to be held April 3-7, 2009, at the NCAA Women's Final Four in St. Louis.

フ┌╎╎┤*ᢓ*フ╽<u>/</u>◢

Game Day (Feb. 8 vs. DePaul) - The Irish have selected their Feb. 8 home game against DePaul as Notre Dame's Pink Zone game, presented by Saint Joseph Regional Medical Center. The Irish will take the court in white, pink and navy uniforms, specially-designed by the school's official athletics apparel provider, adidas. The first 2,000 fans in attendance will receive a free pink Irish t-shirt, compliments of Saint Joseph Regional Medical Center, and pink pom-poms, balloons and posters will fill the crowd. In addition, breast cancer survivors will be recognized on the court during a special halftime ceremony. What's more, should Notre Dame sell out this game, the Irish will donate an additional \$10,000 to the Pink Zone initiative.

Proceeds from all of Notre Dame's Pink Zone events this season will go to the Kay Yow/WBCA Cancer Fund, as well as three local charities — Women's Task Force, Young Survivors Group and Secret Sisters Society. For more information on the WBCA's Pink Zone initiative, log on to the WBCA's official web site at www.wbca.org.

## ND To Host NCAA Tourney Games in 2009

Notre Dame's Joyce Center will serve as one of 16 host sites for first- and second-round games in this year's NCAA Championship on March 22 & 24.

All-session tickets for this year's NCAA Championship games at the Joyce Center are available by contacting the Notre Dame athletics ticket office (574-631-7356).

Notre Dame has played in the NCAA Championship on its home floor five times before, most recently defeating Southwest Missouri State (now Missouri State) and Middle Tennessee in 2004 to make the program's sixth NCAA Sweet 16 appearance. All told, the Irish are 6-1 in NCAA tourney play at the Joyce Center, winning six in a row since an 81-76 first-round loss to Minnesota in 1994.

#### Irish Fans Crave Another Big Mac Attack

After a wildly-successful debut last season, Notre Dame is bringing back its "Big Mac" promotion for 2008-09, offering fans a coupon for a free Big Mac from South Bend-area McDonald's restaurants if the Irish score at least 88 points in a home game.

EAST

Teleconference



It hasn't take long for the burger watch to fire back up again this year, as Notre Dame has topped the 88-point mark three times — in its lone exhibition game (96-30 over Gannon on Nov. 5), as well as regular season games against Evansville (96-61 on Nov. 19) and Loyola-Chicago (89-45 on Dec. 20).

Last year, the Irish reached the magic number eight times, doing so in both exhibition wins, along with regular-season victories over Miami (Ohio), Boston College, Canisius, Valparaiso, Marquette and South Florida.

It should come as no surprise that in the short history of the promotion, the Notre Dame

player with the most "Big Mac" baskets shares the same initials with the tasty burger — sophomore guard **Brittany Mallory**, who was sent the crowd home happy (and presumably with full bellies) four times.

This season, it's been the Irish freshmen who have taken on the "Big Mac" ND's "Big Mac Baskets" 2008-09 Novosel FT \*Gannon Evansville Solomon FG Lovola-Chicago Novosel FG 2007-08 \*S. Indiana Williamson FG \*Hillsdale Mallory FT Miami (Ohio) Barlow FG Boston Coll Mallory FG Canisius Mallory 3FG Valparaiso Mallory FT Marquette Allen FG So. Florida Schrader FG exhibition game

mantle of responsibility, with guard **Natalie Novosel** doing the honors in the Gannon exhibition and Loyola-Chicago game, and forward **Erica Solomon** putting Notre Dame over the top against Evansville.

### Joyce Center Arena Renovation Underway

On Sept. 13, 2008, groundbreaking ceremonies for the new Purcell Pavilion, including the Joyce Center arena addition and renovation, were held to kick off the first phase of the two-year project to upgrade the home for Notre Dame basketball and volleyball.

The first phase of the project, that began in September 2008, involves construction of a new three-story structure at the south end of the arena. That structure will include a new threestory lobby, the Notre Dame ticket operations (approximately 4,500 square feet) and a varsity shop to sell apparel and souvenirs (approximately 3,000 square feet), in addition to a new club seating and hospitality area.

Replacement of the existing Joyce Center arena seating, including installation of chairback seating throughout the arena, is expected to take place after the University's Commencement Exercises in May 2009. The entire project is scheduled for completion in January 2010. The arena is expected to re-open by mid-October 2009, in time for the start of the basketball season and the end of the volleyball season.

The University announced in October 2007 that this \$26.3 million project had received a \$12.5 million leadership gift from Notre Dame alumnus and Trustee **Philip J. Purcell III**, the retired chairman and chief executive officer of Morgan Stanley.

Exterior changes to the Joyce Center that began taking shape in September include a new, three-story addition on the south end of the current structure. The third floor area will include the stadium club/hospitality area. The first-floor addition will include almost 4,500 square feet for ticket offices (including four exterior and 10 interior tickets windows), 3,000 square feet for the varsity shop, as well as a completely new main entrance and lobby situated between Gates 8 and 10. The new entrance will feature graphics and theming that highlight Notre Dame's competing athletic programs.

Changes to the interior of the Joyce Center arena include:

- New, blue chair-back seating from top to bottom of the arena, including all-new upperarena sections. All seating will be replaced in the lower bowl (including platform seats), and the wooden bleachers in the upper bowl will be removed and replaced with treads and risers and permanent arena seats. The exchange of the bleacher sections for chair back seats will change the capacity from the current 11,418 to approximately 9,800.
- A stadium club/hospitality area (approximately 16,500 square feet) in the south end of the arena, with a separate, private entry and with premium club seating for nearly 800 fans (that figure is part of the projected 9,800 capacity). Included in this area will be food service and restroom facilities.
- New fixed concession areas, increased numbers of women's restrooms and increased handicapped seating options.
- The interior seating changes provide an opportunity to consider new options for student seating. Students currently sit in both lowerand upper-arena sections behind the basket on the east end of the arena.

#### Next Game: Georgetown

The Irish finally will return to the friendly confines of the Joyce Center on Saturday as they tip off the home portion of their BIG EAST schedule with a 7 p.m. (ET) matchup against Georgetown. The game will be the nightcap in a full day of hoops action in South Bend, with the nationally-ranked Notre Dame men's basketball team slated to welcome Seton Hall to the Joyce Center at 2 p.m.

Georgetown (11-3, 1-0) is enjoying a week off after opening conference play last Saturday with an 80-73 victory over visiting Syracuse.

The BIG EAST Conference women's basketball coaches will hold five media teleconferences during the 2008-09 season. The teleconference schedules features all 16 head coaches speaking <u>every other Thursday</u> during conference play, including the final call, which will occur prior to the BIG EAST Championship. Each head coach will be available for 5-8 minutes in a scheduled format. Media representatives wishing to participate in the teleconference should contact Notre Dame assistant SID **Chris Masters** (574-631-8032) or BIG EAST Director of Communications **Rachel Margolis** (401-453-0660) for the access number.

The teleconferences for this season will begin at 10 a.m. (ET) and will be held on: Jan. 8, Jan. 22, Feb. 5, Feb. 19 and prechampionship (date TBD).

Here is a complete listing of the times when each BIG EAST coach will be available (all times Eastern and subject to change):

10:00 a.m Quentin Hillsman, Syracuse
10:06 a.m Jose Fernandez, South Florida
10:12 a.m Muffet McGraw, Notre Dame
10:18 a.m Phil Seymore, Providence
10:24 a.m Jeff Walz, Louisville
10:30 a.m Kim Barnes Arico, St. John's
10:36 a.m Mike Carey, West Virginia
10:42 a.m Agnus Berenato, Pittsburgh
10:48 a.m Geno Auriemma, Connecticut
10:54 a.m J. Kelley Hall, Cincinnati
11:00 a.m Terri Williams-Flournoy, Georgetown
11:06 a.m Doug Bruno, DePaul
11:12 a.m Phyllis Mangina, Seton Hall
11:18 a.m Harry Perretta, Villanova
11:24 a.m Terri Mitchell, Marquette
11:30 a.m C. Vivian Stringer, Rutgers

Once again this season, the coaches' teleconference will be available on-line via the BIG EAST Conference web site (*www. bigeast.org*). Users can listen to the question and answer session live or replayed — check the BIG EAST web site for details. A special replay number also is available 24 hours a day after the calls are completed. Contact Masters or Margolis for details.

#### Shootaround With Beth & Debbie

For the second consecutive year, the Women's Basketball Coaches Association (WBCA) is featuring a weekly national women's basketball podcast entitled "Shootaround With Beth & Debbie". The 30-minute show, which is available for download each Wednesday during the basketball season through the WBCA web site (www.wbca.org), is hosted by national women's basketball television broadcasters Beth Mowins and Debbie Antonelli. It features in-depth analysis of all the latest happenings in the world of women's college basketball, as well as interviews with some of the game's top coaches - in fact, Notre Dame's Muffet McGraw was a quest on one of the podcast's first airings early last year.





## Notre Dame on the BIG EAST Conference and NCAA statistical leaderboards

Individual Statistics				
	E	BIG EAST - All Games		NCAA Division I
Category	Rank	Leader	Rank	Leader
Scoring (Top 30 BIG EAST / Top 1	00 NCAA)			
Lindsay Schrader 1	2.9 25	23.1, Shavonte Zellouts, PITT	. –	26.4, Gabriela Marginean, Drexel
Ashley Barlow 1	2.5 26	i	_	
Field Goal Percentage (Top 15 BIG	EAST / T	op 100 NCAA)		
Lindsay Schrader .5	526 9	.651, Tina Charles, UCONN	62	.709, Carolyn Swords, Boston College
Becca Bruszewski .5	525 10		_	
Free Throw Percentage (Top 15 Bl	G EAST / '	Top 100 NCAA)		
Ashley Barlow .8	<u>193 2</u>	.900, Jadis Rhodin, SHU	_	1.000, Katie King, Utah
3-Point Field Goal Percentage (Top	o 15 BIG E	AST / Top 100 NCAA)		
Kellie Watson	878 t-14	.520, Xenia Stewart, PITT	_	.517, Shaqwedia Wallace, Temple
Steals (Top 15 BIG EAST / Top 10	) NCAA)			
Ashley Barlow	<b>2.5</b> 6	4.7, Angel McCoughtry, LOU	22	4.7, Angel McCoughtry, Louisville
Blocked Shots (Top 15 BIG EAST	/ Top 100	NCAA)		
Erica Solomon	1.5 7	2.6, Brittany Denson, USF	_	5.6, Louella Tomlinson, Saint Mary's (Calif.)
Defensive Rebounds (Top 15 BIG	EAST)			
Lindsay Schrader	4.7 13	7.6, Noteisha Womack, SHU		not kept
Minutes Played (Top 10 BIG EAST	)			
Ashley Barlow 3	2.5 10	37.1, Kahla Roudebush, CIN		not kept
Conference stats through Jan. 5 // NC	AA stats th	rough Dec. 21	328 Di	ivision I teams

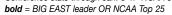
**bold** = BIG EAST leader OR NCAA Top 25

## Team Statistics

BIG EAST - All Games NCAA Division I						
Category			Leader	Bank	Leader	
Scoring Offense	74.8	-	89.9, South Florida	-	92.4, Connecticut	
Scoring Defense	56.2		50.9, Rutgers	31		
Scoring Margin	+18.5	6	+34.4, Connecticut	11	+36.8, Connecticut	
FT Percentage	.676 (177-262)	12	.767, Villanova	145	.837, Air Force	
FG Percentage	.467 (371-794)	2	.548, Connecticut	8	.554, Connecticut	
FG Pct. Defense	.359 (270-753)	6	.337, Louisville	33	.307, Texas A&M	
3-Point FG Pct.	.353 (53-150)	5	.419, Pittsburgh	11	.440, Saint Mary's (Calif.)	
3-Point FG Pct. Def.	.249 (44-177)	3	.237, St. John's	8	.175, Texas A&M	
3-Point FG Made	4.1	14	8.5, South Florida	184	9.5, Fresno State	
Rebounding	39.5	11	46.5, Pittsburgh		not kept	
Opponent Rebounding	35.9	12	29.2, Rutgers		not kept	
Rebounding Margin	+3.6	12	+14.6, Pittsburgh	64	+16.5, Baylor	
Offensive Rebounds	13.5	13	19.2, South Florida		not kept	
Defensive Rebounds	25.9		28.7, Connecticut		not kept	
Blocked Shots	4.8		6.2, Pittsburgh	35	8.0, Mississippi State	
Assists	15.3		23.2, Connecticut	42		
Steals	10.7		14.8, South Florida	21		
Turnover Margin	+4.9	4	+13.3, South Florida	13	+15.6, South Florida	
Turnover Average	17.3		not kept	74		
Assist/Turnover Ratio	0.88	8	1.8, Connecticut	35		
Personal Fouls	16.3		not kept	59		
Won-Loss Percentag	e .923		not kept	17	1.000, eight tied	
Conference stats through	Jan 5 // NCAA	stats thro	wah Dec 21	328 D	ivision I teams	

Conference stats through Jan. 5 // NCAA stats through Dec. 21

328 Division I teams





I DI LA RETURNI E

## **2008-09 University of Notre Dame Women's Basketball Results** Overall Record: 12-1 (Home: 5-0, Away: 7-1, Neutral: 0-0); BIG EAST Conference Record: 1-0

							-		otre Dame High		
Date	ND NR	Opp NR	Opponent	Time/Result	Streak		BEC	Scorer	Rebounder	Assists	Attendanc
Nov. 16	16/14	24/22	at LSU <sup>1-ESPN2</sup>	W 62-53	W1	1-0	Ba	arlow-19	two with 6	Lechlitner-5	7,95
Nov. 19	15/15		EVANSVILLE	W 96-61	W2	2-0		arlow-19	Schrader-7	Mallory-6	5,69
Nov. 23	15/15		at Boston College	W 102-54	W3	3-0	Brus	szewski-18	Williamson-7	Barlow-6	1,56
Nov. 25	14/10		GEORGIA SOUTHERN	W 85-36	W4	4-0	M	allory-19	Barlow-8	two with 4	6,19
Nov. 29	14/10	24/rv	MICHIGAN STATE	W 78-72	W5	5-0	W	atson-18	Watson-6	Barlow-6	6,71
Dec. 2	11/8		at Eastern Michigan	W 83-63	W6	6-0	No	vosel-18	Schrader-10	Novosel-4	64
Dec. 7	11/8	17/20	PURDUE	W 62-51	W7	7-0	Leo	hlitner-19	Schrader-10	two with 4	11,418 (d
Dec. 10	8/8		at Michigan <sup>BTN</sup>	L 59-63 (ot)	L1	7-1	Ba	arlow-14	two with 5	three with 3	1,37
Dec. 13	8/8		at Valparaiso ESPN360/FC	W 63-55	W1	8-1	Leo	hlitner-18	Solomon-7	two with 2	2,04
Dec. 20	13/7		LOYOLA-CHICAGO	W 89-45	W2	9-1	thre	e with 13	two with 8	Schrader-5	6,32
Dec. 28	12/6		at Charlotte ESPNU	W 68-61	W3	10-1	Sc	hrader-19	Schrader-9	Barlow-4	1,58
Dec. 30	12/6	20/19	at Vanderbilt	W 59-57	W4	11-1	tw	o with 12	Barlow-9	Barlow-4	4,37
lan. 3	12/6		<ul> <li>at Seton Hall</li> </ul>	W 66-60	W5	12-1	Ba	arlow-14	Schrader-6	six with 2	77
lan. 6			• at DePaul <sup>CBS CS</sup>	8 p.m. CT							
lan. 10			<ul> <li>GEORGETOWN</li> </ul>	7 p.m. ET							
lan. 13			<ul> <li>at Marguette<sup>CBS CS</sup></li> </ul>	8 p.m. CT							
an. 17			• ST. JOHN'S	2 p.m. ET							
an. 24			at Villanova	2 p.m. ET							
an. 27			• RUTGERS <sup>CBS CS</sup>	8 p.m. ET							
an. 31			CINCINNATI	2 p.m. ET							
eb. 3			at Pittsburgh	7 p.m. ET							
eb. 8				2 p.m. ET							
eb. 11			• LOUISVILLE	7 p.m. ET							
eb. 17			at South Florida	7 p.m. ET 7 p.m. ET							
eb. 17 eb. 22			at Connecticut <sup>ESPNU</sup>	•							
eb. 22 eb. 24			SYRACUSE	2 p.m. ET							
				7 p.m. ET							
eb. 28			at Providence	2 p.m. ET							
March 2			WEST VIRGINIA	3:30 p.m. ET							
BIG EAS	T Champ	ionship (Ha	artford, Conn. – XL Center)								
Aarch 6	-		First Round	TBA							
March 7			Second Round BIG EAST TV	TBA							
Aarch 8			Quarterfinals	TBA							
March 9			Semifinals	6/8 p.m. ET							
March 10	)		Final	7 p.m. ET							
	-	ship — Firs	t & Second Rounds (Notre D		ce Cente	er)					
March 22			First Round ESPN/ESPN2	TBA							
March 24	1		Second Round ESPN/ESPN2	TBA							
	egionals	(Berkelev. (	Calif./Oklahoma City, Okla./I	Raleigh, N.C./Tre	enton. N.J	.)					
March 28	-	(=,,	Regional Semifinals <sup>ESPN</sup>	TBA	,	4					
March 30			Regional Finals	TBA							
			C C								
	lomen's F	inal Four (S	St. Louis, Mo. – Scottrade (								
April 5			National SemifinalsESPN	TBA							
April 7			National Championship <sup>ESPN</sup>	TBA							
= indicat	tes BIG EA	ST Conferenc	e game					2008-	<b>·09 ATTEI</b>	NDANCE	
c) = indica	ates capaci	ty crowd	-					Total	ls Avg.	High	
			sociated Press/ESPN-USA Today)				All Games	,		11,418 (12	
	-wz/espnu		be televised live on ESPN, ESPN2 e on ESPN360.com/ESPN Full Co				Home:	36,33		11,418 (12	,
ESPN/ESF	FC = Gam	e leievisen in									
ESPN/ESF ESPN360/			ve on CBS College Sports				Away: Neutral:	20,32	29 2,541	7,954 (11/	16 - LSU)



## 2008-09 Notre Dame Women's Basketball Statistics — All Games

Overall Record: 12-1 (Home: 5-0, Away: 7-1, Neutral: 0-0)

Player	GP-GS	MinAvg.	FG-A	Pct.	3FG-A	Pct.	FT-A	Pct.	OR	DR	Tot.	Avg.	PF-DQ	Α	т	в	S	Pts.	Avg.
Schrader, Lindsay	13-13	405-31.2	72-137	.526	1-1	1.000	23-35	.657	25	61	86	6.6	20-0	33	33	7	19	168	12.9
Barlow, Ashley	11-10	357-32.5	51-118	.432	11-36	.306	25-28	.893	17	40	57	5.2	18-0	32	30	1	28	138	12.5
Lechlitner, Melissa	i 13-13	405-31.2	57-125	.456	10-23	.435	17-24	.708	8	18	26	2.0	21-0	36	28	2	15	141	10.8
Bruszewski, Becca	a 13-13	320-24.6	52-99	.525	6-15	.400	12-21	.571	13	42	55	4.2	38-2	23	31	6	18	122	9.4
*Mallory, Brittany	7-3	154-22.0	21-45	.467	7-20	.350	8-13	.615	5	18	23	3.3	15-0	20	9	1	11	57	8.1
Solomon, Erica	13-0	231-17.8	35-70	.500	0-0	.000	31-48	.646	26	32	58	4.5	26-0	11	21	20	9	101	7.8
*Peters, Devereau	x 3-1	61-20.3	11-16	.688	0-0	.000	0-3	.000	3	10	13	4.3	6-0	5	4	6	5	22	7.3
Novosel, Natalie	13-0	236-18.2	27-55	.491	1-9	.111	26-34	.765	18	18	36	2.8	19-0	20	27	1	13	81	6.2
Watson, Kellie	13-0	220-16.9	23-72	.319	17-45	.378	13-20	.650	10	30	40	3.1	16-1	11	19	8	8	76	5.8
Williamson, Erica	13-12	185-14.2	16-48	.333	0-0	.000	20-27	.741	18	32	50	3.8	21-0	6	15	10	4	52	4.0
Miller, Fraderica	8-0	46-5.8	6-8	.750	0-0	.000	1-5	.200	3	2	5	0.6	11-0	2	3	0	8	13	1.6
Christiansen, Alen	a 1-0	5-5.0	0-1	.000	0-1	.000	1-4	.250	1	0	1	1.0	1-0	0	0	0	1	1	1.0
Team									29	34	63				5				
Notre Dame	13	2625	371-794	.467	53-150	.353	177-262	.676	176	337	513	39.5	212-3	199	225	62	139	972	74.8
Opponents	13	2625	270-753	.359	44-177	.249	147-194	.758	169	298	467	35.9	233-7	153	289	41	106	731	56.2

Deadball Rebounds: Notre Dame 38, Opponents 20 // \* - out for season (knee injury)

Score by Periods	1st	2nd	ОТ	Total	
Notre Dame	457	512	3	- 972	
Opponents	346	378	7	- 731	

## 2008-09 Notre Dame Women's Basketball Statistics — BIG EAST Games Overall Record: 1-0 (Home: 0-0, Away: 1-0, Neutral: 0-0)

Player	GP-GS	MinAvg.	FG-A	Pct.	3FG-A	Pct.	FT-A	Pct.	OR	DR	Tot.	Avg.	PF-DQ	Α	т	в	s	Pts.	Avg.
Barlow, Ashley	1-1	35-35.0	5-9	.556	0-1	.000	4-4	1.000	0	4	4	4.0	2-0	2	3	0	1	14	14.0
Solomon, Erica	1-0	24-24.0	5-6	.833	0-0	.000	3-6	.500	1	2	3	3.0	4-0	1	4	2	1	13	13.0
Schrader, Lindsay	1-1	35-35.0	5-8	.625	0-0	.000	1-2	.500	1	5	6	6.0	2-0	2	1	1	1	11	11.0
Lechlitner, Melissa	i 1-1	26-26.0	3-6	.500	0-1	.000	3-6	.500	0	1	1	1.0	3-0	2	2	0	0	9	9.0
Novosel, Natalie	1-0	17-17.0	3-3	1.000	0-0	.000	2-2	1.000	1	1	2	2.0	4-0	2	3	0	0	8	8.0
Bruszewski, Becc	a 1-1	30-30.0	3-9	.333	0-2	.000	0-0	.000	0	3	3	3.0	3-0	1	2	0	2	6	6.0
Watson, Kellie	1-0	18-18.0	1-5	.200	0-3	.000	2-2	1.000	1	3	4	4.0	1-0	2	2	0	1	4	4.0
Williamson, Erica	1-1	13-13.0	0-0	.000	0-0	.000	1-2	.500	0	1	1	1.0	1-0	2	1	0	0	1	1.0
Miller, Fraderica	1-0	2-2.0	0-0	.000	0-0	.000	0-0	.000	0	0	0	0.0	0-0	0	0	0	0	0	0.0
Team									1	1	2								
Notre Dame	1	200	25-46	.543	0-7	.000	16-24	.667	5	21	26	26.0	20-0	14	18	3	6	66	66.0
Opponents	1	200	19-55	.345	4-11	.364	18-23	.783	17	21	38	38.0	20-0	9	23	3	5	60	60.0

Deadball Rebounds: Notre Dame 4, Opponents 2

Score by Periods	1st	2nd		Total
Notre Dame	29	37	-	66
Opponents	23	37	-	60



## 2008-09 Notre Dame Women's Basketball Statistics — Home Games Overall Record: 5-0

Player	GP-GS	MinAvg.	FG-A	Pct.	3FG-A	Pct.	FT-A	Pct.	OR	DR	Tot.	Avg.	PF-DQ	Α	т	в	S	Pts.	Avg.
Barlow, Ashley	4-4	117-29.3	18-49	.367	6-18	.333	12-13	.923	9	15	24	6.0	5-0	12	6	0	10	54	13.5
Schrader, Lindsay	5-5	138-27.6	26-51	.510	0-0	.000	9-15	.600	9	24	33	6.6	6-0	18	14	3	7	61	12.2
Lechlitner, Melissa	5-5	141-28.2	22-41	.537	5-11	.455	7-10	.700	2	4	6	1.2	5-0	16	7	1	5	56	11.2
Watson, Kellie	5-0	104-20.8	16-43	.372	12-26	.462	6-8	.750	6	15	21	4.2	6-0	5	8	3	6	50	10.0
Bruszewski, Becca	a 5-5	110-22.0	19-32	.594	5-8	.625	2-3	.667	7	13	20	4.0	11-1	11	12	4	7	45	9.0
*Mallory, Brittany	4-1	90-22.5	13-29	.448	3-12	.250	6-9	.667	3	8	11	2.9	10-0	13	4	0	8	35	8.8
Solomon, Erica	5-0	89-17.8	11-25	.440	0-0	.000	12-17	.706	10	15	25	5.0	11-0	4	4	6	3	34	6.8
Novosel, Natalie	5-0	83-16.6	10-23	.435	0-6	.000	10-11	.909	5	6	11	2.2	5-0	9	7	1	6	30	6.0
*Peters, Devereau	x 1-1	17-17.0	3-5	.600	0-0	.000	0-0	.000	1	3	4	4.0	3-0	1	1	1	0	6	6.0
Williamson, Erica	5-4	75-15.0	7-22	.318	0-0	.000	13-16	.813	8	18	26	5.2	9-0	2	3	4	1	27	5.4
Miller, Fraderica	3-0	31-10.3	5-7	.714	0-0	.000	1-5	.200	3	2	5	1.7	7-0	2	2	0	5	11	3.7
Christiansen, Alen	a 1-0	5-5.0	0-1	.000	0-1	.000	1-4	.250	1	0	1	1.0	1-0	0	0	0	1	1	1.0
Team									10	7	17				1				
Notre Dame	5	1000	150-328	.457	31-82	.378	79-111	.712	74	130	204	40.8	79-1	93	69	23	59	410	82.0
Opponents	5	1000	97-282	.344	15-64	.234	56-75	.747	69	120	189	37.8	97-3	58	128	17	40	265	53.0

Deadball Rebounds: Notre Dame 16, Opponents 5 // \* - out for season (knee injury)

Score by Periods	1st	2nd		Total
Notre Dame	195	215	-	410
Opponents	125	140	-	265

## 2008-09 Notre Dame Women's Basketball Statistics — Road Games Overall Record: 7-1 (Away: 7-1, Neutral: 0-0)

Player	GP-GS	MinAvg.	FG-A	Pct.	3FG-A	Pct.	FT-A	Pct.	OR	DR	Tot.	Avg.	PF-DQ	Α	т	в	S	Pts.	Avg.
Schrader, Lindsay	8-8	267-33.4	46-86	.535	1-1	1.000	14-20	.700	16	37	53	6.6	14-0	15	19	4	12	107	13.4
Barlow, Ashley	7-6	240-34.3	33-69	.478	5-18	.278	13-15	.867	8	25	33	4.7	13-0	20	24	1	18	84	12.0
Lechlitner, Melissa	8-8	264-33.0	35-84	.417	5-12	.417	10-14	.714	6	14	20	2.5	16-0	20	21	1	10	85	10.6
Bruszewski, Becca	a 8-8	210-26.3	33-67	.493	1-7	.143	10-18	.556	6	29	35	4.4	27-1	12	19	2	11	77	9.6
Solomon, Erica	8-0	142-17.8	24-45	.533	0-0	.000	19-31	.613	16	17	33	4.1	15-0	7	17	14	6	67	8.4
*Peters, Devereaux	c 2-0	44-22.0	8-11	.727	0-0	.000	0-3	.000	2	7	9	4.5	3-0	4	3	5	5	16	8.0
*Mallory, Brittany	3-2	64-21.3	8-16	.500	4-8	.500	2-4	.500	2	10	12	4.0	5-0	7	5	1	3	22	7.3
Novosel, Natalie	8-0	153-19.1	17-32	.531	1-3	.333	16-23	.696	13	12	25	3.1	14-0	11	20	0	7	51	6.4
Watson, Kellie	8-0	116-14.5	7-29	.241	5-19	.263	7-12	.583	4	15	19	2.4	10-1	6	11	5	2	26	3.3
Williamson, Erica	8-8	110-13.8	9-26	.346	0-0	.000	7-11	.636	10	14	24	3.0	12-0	4	12	6	3	25	3.1
Miller, Fraderica	5-0	15-3.0	1-1	1.000	0-0	.000	0-0	.000	0	0	0	0.0	4-0	0	1	0	3	2	0.4
Team									19	27	46				4				
Notre Dame	8	1625	221-466	.474	22-68	.324	98-151	.649	102	207	309	38.6	133-2	106	156	39	80	562	70.2
Opponents	8	1625	173-471	.367	29-113	.257	91-119	.765	100	178	278	34.8	136-4	95	161	24	66	466	58.2

Deadball Rebounds: Notre Dame 22, Opponents 15 // \* - out for season (knee injury)

Score by Periods	1st	2nd	ОТ	Total
Notre Dame	262	297	3	- 562
Opponents	221	238	7	- 466



## 2008-09 Notre Dame Women's Basketball Statistics — Past 5 Games

Overall Record: 5-0 (Home: 1-0, Away: 4-0, Neutral: 0-0)

Player	GP-GS	MinAvg.	FG-A	Pct.	3FG-A	Pct.	FT-A	Pct.	OR	DR	Tot.	Avg.	PF-DQ	Α	т	в	s	Pts.	Avg.
Schrader, Lindsay	5-5	158-31.6	29-48	.604	1-1	1.000	10-13	.769	13	24	37	7.4	10-0	11	9	3	6	69	13.8
Lechlitner, Melissa	5-5	158-31.6	27-51	.529	3-9	.333	7-11	.636	2	5	7	1.4	8-0	8	8	0	6	64	12.8
Barlow, Ashley	5-5	165-33.0	17-44	.386	1-11	.091	14-15	.933	6	20	26	5.2	8-0	15	18	0	7	49	9.8
Bruszewski, Becca	a 5-5	136-27.2	22-44	.500	3-9	.333	1-6	.167	4	18	22	4.4	14-0	9	12	1	7	48	9.6
Novosel, Natalie	5-0	93-18.6	13-24	.542	0-2	.000	9-13	.692	8	7	15	3.0	10-0	8	15	0	7	35	7.0
Solomon, Erica	5-0	97-19.4	12-22	.545	0-0	.000	8-12	.667	11	13	24	4.8	11-0	4	11	8	4	32	6.4
Watson, Kellie	5-0	102-20.4	6-34	.176	4-23	.174	8-12	.667	5	12	17	3.4	5-0	6	9	3	3	24	4.8
Williamson, Erica	5-5	63-12.6	5-17	.294	0-0	.000	6-8	.750	6	8	14	2.8	5-0	3	5	5	1	16	3.2
Miller, Fraderica	3-0	23-7.7	3-5	.600	0-0	.000	1-5	.200	3	2	5	1.7	5-0	2	1	0	4	7	2.3
Christiansen, Alen	a 1-0	5-5.0	0-1	.000	0-1	.000	1-4	.250	1	0	1	1.0	1-0	0	0	0	1	1	1.0
Team									10	14	24				2				
Notre Dame	5	1000	134-290	.462	12-56	.214	65-99	.657	69	123	192	38.4	77-0	66	90	20	46	345	69.0
Opponents	5	1000	105-287	.366	21-76	.276	47-66	.712	68	109	177	35.4	85-2	60	107	10	39	278	55.6

Deadball Rebounds: Notre Dame 15, Opponents 7

Score by Periods	1st	2nd		Total
Notre Dame	163	182	_	345
Opponents	133	145	-	278

## 2008-09 Notre Dame Women's Basketball Statistics — Ranked Opponents Overall Record: 4-0 (Home: 2-0, Away: 2-0, Neutral: 0-0)

Player	GP-GS	MinAvg.	FG-A	Pct.	3FG-A	Pct.	FT-A	Pct.	OR	DR	Tot.	Avg.	PF-DQ	Α	т	в	s	Pts.	Avg.
Schrader, Lindsay	4-4	129-32.2	23-50	.460	0-0	.000	7-13	.538	11	15	26	6.5	8-0	9	14	1	5	53	13.3
Barlow, Ashley	3-3	108-36.0	13-40	.325	4-18	.222	9-11	.818	6	13	19	6.3	7-0	10	11	0	5	39	13.0
*Peters, Devereau	x 1-0	28-28.0	6-7	.857	0-0	.000	0-3	.000	2	4	6	6.0	2-0	2	2	3	3	12	12.0
Lechlitner, Melissa	4-4	140-35.0	14-35	.400	3-8	.375	7-10	.700	2	7	9	2.3	3-0	13	10	0	3	38	9.5
Watson, Kellie	4-0	65-16.3	12-23	.522	11-19	.579	2-2	1.000	5	11	16	4.0	1-0	4	3	2	2	37	9.3
Bruszewski, Becca	a 4-4	98-24.5	11-23	.478	2-4	.500	5-8	.625	4	16	20	5.0	16-1	8	9	2	3	29	7.3
Solomon, Erica	4-0	70-17.5	10-22	.455	0-0	.000	6-11	.545	9	12	21	5.3	11-0	4	5	5	2	26	6.5
Williamson, Erica	4-4	66-16.5	4-16	.250	0-0	.000	6-7	.857	6	11	17	4.3	12-0	3	6	3	0	14	3.5
*Mallory, Brittany	2-1	46-23.0	1-9	.111	0-4	.000	3-4	.750	2	5	7	3.5	4-0	4	1	0	4	5	2.5
Novosel, Natalie	4-0	45-11.3	2-10	.200	0-3	.000	4-4	1.000	3	3	6	1.5	2-0	1	9	0	2	8	2.0
Miller, Fraderica	2-0	5-2.5	0-0	.000	0-0	.000	0-0	.000	0	0	0	0.0	1-0	0	0	0	1	0	0.0
Team									9	6	15				3				
Notre Dame	4	800	96-235	.409	20-56	.357	49-73	.671	59	103	162	40.5	67-1	58	73	16	30	261	65.2
Opponents	4	800	90-237	.380	8-41	.195	45-61	.738	54	95	149	37.2	69-2	55	71	13	41	233	58.2

Deadball Rebounds: Notre Dame 9, Opponents 6 // \* - out for season (knee injury)

Score by Periods	1st	2nd		Total
Notre Dame	110	151	_	261
Opponents	116	117	_	233





## 2008-09 Single Game Highs & Lows

## **Team Superlatives**

NOTRE DAME HIGH	NOTRE DAME LOW	CATEGORY	OPPONENT HIGH	OPPONENT LOW
102 at Boston College (11/23/08)	59, twice (MR: at Vanderbilt, 12/30/08)	Points/Game	72 by Michigan State (11/29/08)	36 by Ga. Southern (11/25/08)
53 (2nd) at Boston College (11/23/08)	20 (2nd) at Michigan (12/10/08)	Points/Half	38, twice (MR: 2nd by EMU, 12/2/08)	17 (1st) by Ga. Southern (11/25/08)
42 at Boston College (11/23/08)	21, twice (MR: vs. Purdue, 12/7/08)	Field Goals Made	28 by Michigan State (11/29/08)	12 by Ga. Southern (11/25/08)
79 vs. Evansville (11/19/08)	46 at Seton Hall (1/3/09)	Field Goal Attempts	68 by Eastern Michigan (12/2/08)	50 by Loyola (12/20/08)
.646 at Boston College (11/23/08)	.344 vs. Purdue (12/7/08)	FG Percentage	.444 by Michigan (12/10/08)	.214 by Ga. Southern (11/25/08)
9 vs. Michigan State (11/29/08)	0 at Seton Hall (1/3/09)	3-Point FG Made	6 by Evansville (11/19/08)	0 by LSU (11/16/08)
25 vs. Michigan State (11/29/08)	4 at LSU (11/16/08)	3-Point FG Attempts	22 by Valparaiso (12/13/08)	4 by LSU (11/16/08)
.875 at Boston College (11/23/08)	.000 at Seton Hall (1/3/09)	3-Point FG Percentage	.364 by Seton Hall (1/3/09)	.000 by LSU (11/16/08)
25, twice (MR: vs. Loyola, 12/20/08)	3 at Vanderbilt (12/30/08)	Free Throws Made	22 by Eastern Michigan (12/2/08)	2 by Boston College (11/23/08)
40 at Eastern Michigan (12/2/08)	6, twice (MR: at Vanderbilt, 12/30/08)	Free Throw Attempts	28 by Eastern Michigan (12/2/08)	3 by Boston College (11/23/08)
.917 vs. Evansville (11/19/08)	.500 at Vanderbilt (12/30/08)	FT Percentage	.889 by Charlotte (12/28/08)	.455 by Vanderbilt (12/30/08)
60 at Eastern Michigan (12/2/08)	26 at Seton Hall (1/3/09)	Rebounds	48 by Michigan State (11/29/08)	22 by Boston College (11/23/08)
23, twice (MR: at Boston Coll., 11/23/08)	7 at Valparaiso (12/13/08)	Assists	17 by Charlotte (12/28/08)	7 by Ga. Southern (11/25/08)
17, three times (MR: vs. Loyola, 12/20/08	B) 2 at Vanderbilt (12/30/08)	Steals	11, twice (MR: by Vanderbilt, 12/30/08)	5, twice (MR: by Seton Hall, 1/3/09)
8, twice (MR: at Valparaiso, 12/13/08)	2, twice (MR: vs. Loyola, 12/20/08)	Blocked Shots	6, three times (MR: by Michigan, 12/10/08)	1, twice (MR: by Vanderbilt, 12/30/08)
23 at Michigan (12/10/08)	8 vs. Evansville (11/19/08)	Turnovers	31, twice (MR: by Loyola, 12/20/08)	11 by Vanderbilt (12/30/08)
24 at Eastern Michigan (12/2/08)	11 at Valparaiso (12/13/08)	Fouls	31 by Eastern Michigan (12/2/08)	10 by Michigan (12/10/08)

## **Individual Superlatives**

	NOTRE DAME	OPPONENT
Points Scored	19, five times (MR: by Lindsay Schrader at Charlotte, 12/28/08)	34 by Aisha Jefferson of Michigan State (11/29/08)
Field Goals Made	9 by Becca Bruszewski at Boston College (11/23/08)	14 by Aisha Jefferson of Michigan State (11/29/08)
Field Goal Attempts	18 by Ashley Barlow vs. Evansville (11/19/08)	28 by Aisha Jefferson of Michigan State (11/29/08)
Highest FG Percentage (min. 5 made)	1.000 (6-6) by Melissa Lechlitner vs. Loyola (12/20/08)	.909 (10-11) by Stephany Skrba of Michigan (12/10/08)
3-Point Field Goals Made	6* by Kellie Watson vs. Michigan State (11/29/08)	4, twice (MR: by Christina Wirth of Vanderbilt, 12/30/08)
3-Point Field Goal Attempts	9 by Kellie Watson vs. Michigan State (11/29/08)	12 by Mary Lawson of Eastern Michigan (12/2/08)
3-Point FG Percentage (min. 2 made)	1.000 (3-3) by Brittany Mallory at Boston College (11/23/08)	.667 (2-3), three times (MR: by Traci Ray of Charlotte, 12/28/08
Free Throws Made	6, twice (MR: by Erica Solomon at Eastern Michigan, 12/2/08)	10 by Cassie Schrock of Eastern Michigan (12/2/08)
Free Throw Attempts	10 by Erica Solomon at Eastern Michigan (12/2/08)	14 by Cassie Schrock of Eastern Michigan (12/2/08)
Free Throw Percentage (min. 3 made)	1.000 (4-4), seven times (MR: by Ashley Barlow at Seton Hall, 1/3/09)	1.000 (7-7) by Jessica Minnfield of Michigan (12/10/08)
Rebounds	10, twice (MR: by Lindsay Schrader vs. Purdue, 12/7/08)	15 by Lauren Kenney of Valparaiso (12/13/08)
Assists	6, three times (MR: by Ashley Barlow vs. Michigan St., 11/29/08)	9 by Traci Ray of Charlotte (12/28/08)
Steals	7 by Ashley Barlow at Boston College (11/23/08)	4, four times (MR: by Christina Wirth of Vanderbilt, 12/30/08)
Blocked Shots	4 by Erica Solomon at Eastern Michigan (12/2/08)	4 by Shana McKinney of Eastern Michigan (12/2/08)
Turnovers	5, four times (MR: by Ashley Barlow at Vanderbilt, 12/30/08)	7 by Jessica Minnfield of Michigan (12/10/08)
Minutes Played	40 by Melissa Lechlitner at Valparaiso (12/13/08)	45 by Jessica Minnfield of Michigan (12/10/08)

\* - tied ND Joyce Center record





## 2008-09 Notre Dame Game-By-Game Team Statistics

	Ove	erall	3-P	oint			Rebs.						
Opponent (Attendance)	FG-A	Pct.	FG-A	Pct.	FT-A	Pct.	Off-Def-Tot	PF-DQ	Α	то	В	S	Pts
(1) NOTRE DAME	21-47	.447	2-4	.500	18-27	.667	10-28-38	17-0	9	21	4	12	62
at LSU (7,954)	18-53	.340	0-4	.000	17-21	.810	9-23-32	19-1	10	18	2	11	53
NOTRE DAME (5,696)	39-79	.494	7-19	.368	11-12	.917	14-22-36	17-0	23	8	7	17	96
vs. Evansville	20-54	.370	6-18	.333	15-19	.789	15-27-42	15-0	9	31	2	6	61
NOTRE DAME	42-65	.646	7-8	.875	11-16	.688	12-24-36	12-0	23	18	6	17	102
at Boston College (1,567)	25-59	.424	2-6	.333	2-3	.667	9-13-22	18-0	12	28	3	5	54
NOTRE DAME (6,192)	32-57	.561	6-13	.462	15-22	.682	8-33-41	15-0	16	14	6	9	85
vs. Georgia Southern	12-56	.214	2-14	.143	10-15	.667	14-19-33	17-0	7	24	2	8	36
NOTRE DAME (6,710)	28-66	.424	9-25	.360	13-19	.684	14-18-32	19-0	21	15	6	9	78
vs. Michigan State	28-66	.424	2-13	.154	14-17	.824	22-26-48	19-0	16	24	6	9	72
NOTRE DAME	28-72	.389	2-7	.286	25-40	.625	22-38-60	24-1	16	18	8	10	83
at Eastern Michigan (649)	18-68	.265	5-20	.250	22-28	.786	13-31-44	31-3	12	16	6	9	63
NOTRE DAME (11,418)	21-61	.344	5-12	.417	15-21	.714	17-30-47	14-1	14	18	2	7	62
vs. Purdue	20-56	.357	2-7	.286	9-12	.750	8-27-35	19-1	16	18	4	10	51
Notre Dame	26-57	.456	3-6	.500	4-6	.667	10-21-31	17-1	11	23	3	12	59
at MICHIGAN (1,377)	24-54	.444	4-19	.211	11-13	.846	11-23-34	10-0	11	23	6	9	63
NOTRE DAME	26-59	.441	1-9	.111	10-14	.714	13-26-39	11-0	7	19	8	9	63
at Valparaiso (2,046)	21-63	.333	5-22	.227	8-11	.727	16-23-39	12-0	11	18	2	8	55
NOTRE DAME (6,323)	30-65	.462	4-13	.308	25-37	.676	21-27-48	14-0	19	14	2	17	89
vs. Loyola-Chicago	17-50	.340	3-12	.250	8-12	.667	10-21-31	27-2	10	31	3	7	45
NOTRE DAME	27-59	.458	3-12	.250	11-18	.611	12-22-34	15-0	12	20	3	12	68
at Charlotte (1,587)	24-57	.421	5-14	.357	8-9	.889	10-25-35	14-0	17	24	1	8	61
NOTRE DAME	26-61	.426	4-15	.267	3-6	.500	18-27-45	17-0	14	19	4	2	59
at Vanderbilt (4,374)	24-62	.387	4-17	.235	5-11	.455	15-19-34	12-0	13	11	1	11	57
NOTRE DAME	25-46	.543	0-7	.000	16-24	.667	5-21-26	20-0	14	18	3	6	66
at Seton Hall (775)	19-55	.345	4-11	.364	18-23	.783	17-21-38	20-0	9	23	3	5	60

Winners listed in ALL CAPS // Attendance listed next to home team (where applicable)

• = BIG EAST Conference game // 1 = State Farm Tip-Off Classic (Baton Rouge, La.)

## 2008-09 Notre Dame Points-Rebounds-Assists

Opponent	Solomon	Watson	Miller	Peters*	Barlow	Novosel	Mallory*	Lechlitner	Schrader	Bruszewski	Christiansen^	Williamson
(1) at LSU	6-2-0	0-0-0	0-0-0	12-6-2	19-5-0	2-2-0	DNP	2-5-5	13-6-1	6-3-0		2-4-1
EVANSVILLE	4-3-2	3-2-2	2-0-0	6-4-1	19-6-0	6-3-4	11-2-6	11-2-4	12-7-4	18-4-0		4-1-0
at Boston College	15-1-1	3-3-0	0-0-0	4-3-2	10-2-6	7-2-2	14-4-2	8-3-4	13-4-2	18-2-4		10-7-0
GEORGIA SOUTHERN	12-5-0	7-2-1	2-0-0		13-8-2	7-4-1	19-2-3	7-0-4	8-6-4	6-5-1		4-6-0
MICHIGAN STATE	12-4-2	18-6-2	DNP		14-5-6	0-0-0	2-2-2	6-1-3	15-2-1	5-4-4		6-4-1
at Eastern Michigan	12-9-2	5-3-0	2-0-0		DNP	18-8-4	3-3-2	15-3-3	17-10-3	5-6-2		6-5-0
PURDUE	0-8-0	13-6-0	DNP		DNP	4-1-1	3-5-2	19-3-4	13-10-4	6-6-2		4-7-1
at Michigan	8-2-0	3-1-0	DNP		14-5-3	2-1-0	5-5-3	9-2-1	8-4-3	10-3-1		0-2-0
at Valparaiso	5-7-0	1-2-0	DNP		15-3-1	0-2-1		18-3-2	14-6-1	8-6-2		2-2-0
LOYOLA-CHICAGO	6-5-0	9-5-0	7-5-2		8-5-4	13-3-3		13-0-1	13-8-5	10-1-4	1-1-0	9-8-0
at Charlotte	0-2-1	4-2-2	DNP		6-5-4	12-5-2		13-3-2	19-9-0	12-5-0	DNP	2-1-1
at Vanderbilt	8-7-2	6-4-2	0-0-0		6-9-4	2-3-0		11-0-1	12-8-3	12-7-2	DNP	2-2-0
at Seton Hall	13-3-1	4-4-2	0-0-0		14-4-2	8-2-2		9-1-2	11-6-2	6-3-1	DNP	1-1-2

Home games in ALL CAPS // Games started in **boldface** 

DNP = did not play // \* - out for season (knee injury) // ^ - added to roster Dec. 19

• = BIG EAST Conference game // 1 = State Farm Tip-Off Classic (Baton Rouge, La.)



 $\boxed{DDDRETD}$ 



## **2008-09 Miscellaneous Statistics**

2000	R-na IMIS	scella	ineol	is Statist	lics
	ALL GAMES				vs. BIG EAST OPPONENTS
Most First Half Points Scored Most First Half Points Allowed	49, twice (MR: at 36 by Vanderbilt		lege, 11/23		29 at Seton Hall (1/3) 23 by Seton Hall (1/3)
Most Second Half Points Scored Most Second Half Points Allowed	53 at Boston Col 38, twice (MR: by	0 ( )			37 at Seton Hall (1/3) 37 by Seton Hall (1/3)
Fewest First Half Points Scored Fewest First Half Points Allowed	23 vs. Purdue (12 17 by Georgia Sc		25)		29 by Seton Hall (1/3) 23 by Seton Hall (1/3)
Fewest Second Half Points Scored Fewest Second Half Points Allowed	20 at Michigan (1 19 by Georgia Sc		25)		37 by Seton Hall (1/3) 37 by Seton Hall (1/3)
Largest Leads Notre Dame: 55 - 78-23 (8:05, 2nd) vs. Georgia Opponent: 18, twice - 44-26 (17:41, 2nd) and 44 Largest Deficit Overcome in a Win: 18, twice - 44 Largest Halftime Deficit Overcome in a Win: 12 - Largest Lead Surrendered in a Loss: 5 - 40-35 (18 Largest Halftime Lead Surrendered in a Loss: 1 - Halftime Leads: ND: 11 (ND Record - 10-1; 1-0 vs. B Rebound Advantage: ND: 7 (ND Record - 7-0; 0-0 vs.	6-28 (15:56, 2nd) k -26 (17:41, 2nd) ar 36-24 at Vanderbi 3:07, 2nd) at Michi 36-35 at Michigar IG EAST) // Oppo BIG EAST) // Oppo	by Vanderbili nd 46-28 (15 ilt (ND 59-57 igan (UM 63- n (UM 63-59 onents: 1 (ND ponents: 5 (NI	56, 2nd) a ), 12/30 -59 ot), 12/ ot), 12/10 Record – D Record –	t Vanderbilt (ND 59-{ 10 1-0; 0-0 vs. BIG EAS · 4-1; 1-0 vs. BIG EAS	ST) // Ties: 1 (ND Record — 1-0; 0-0 vs. BIG EAST) ST) // Ties: 1 (ND Record — 1-0; 0-0 vs. BIG EAST)
Bench Scoring Advantage: ND: 11 (ND Record – 1 Notre Dame Margin: +171 points, +13.2 ppg. (N					0-0 vs. BIG EAST)
Point Differential 2 4 6 7 8	0 11 20	25 44	19 10		
Point Differential         2         4         6         7         8           Notre Dame Wins         1         0         2         1         1	<u>9 11 20</u> 1 1 1		<u>48 49</u> 1 1		
Notre Dame Losses 0 1 0 0 0	0 0 0		0 0		
Starting Lineups (F-C-G-G-G) & W-L Marks Bruszewski, Williamson, Barlow, Lechlitner, Schrader Bruszewski, Williamson, Lechlitner, Mallory, Schrader Bruszewski, Peters (F), Barlow, Lechlitner, Schrader		MES v	<u>is. Big ea</u> s	ST OPPONENTS 1-0	
Complete Games Played: 1 (Lechlitner 1) // Oppon Most Minutes: 40 (Melissa Lechlitner at Valparais					
Charges Taken: 11 (Williamson 5, Watson 3, Barlow Most Charges Taken (Game): 1, 11 times (MR: A				Hall, 1/3)	
Shot Clock Violations Forced: 12 // Opponents: 5 Most Shot Clock Violations Forced (Game): 3 a	t Michigan, 12/10				
Scoring Double-Figure Games: 47 (Schrader 11, Barlow 8, 20-29-Point Games: 0 // Opponents: 2 30-39-Point Games: 0 // Opponents: 1 Game-High Honors*: 11 (Lechlitner 3, Barlow 2, Team-High Honors*: 16 (Barlow 4, Schrader 3, L	Novosel 2, Schrac	der 2, Brusze	ewski 1, Ma	allory 1)	Natson 2, Peters 1, Williamson 1) // Opponents: 26
Rebounding Double-Figure Games: 2 (Schrader 2) // Oppon Game-High Honors*: 8 (Schrader 4, Barlow 2, W Team-High Honors*: 16 (Schrader 7, Barlow 3, V	/illiamson 2)	ory 1, Peters	1, Solomo	n 1, Watson 1)	
Assists Double-Figure Games: 0 // Opponents: 0 Game-High Honors*: 8 (Barlow 2, Lechlitner 2, S Team-High Honors*: 23 (Barlow 6, Lechlitner 5, S				wski 1, Watson 1, W	illiamson 1)
Double-Doubles Points/Rebounds: 2 (Schrader 2 - EMU, PUR) //	Opponents: 5				
* = totals may not add up to games played due to ties					





## The Last Time It Happened...

\[[]][];]E][]{[]][][]][]

Notre Dame recorded a... 30-point win ..... was on 12/20/08 - ND 89, Loyola-Chicago 45 (44 points)\* 40-point win ..... was on 12/20/08 - ND 89, Loyola-Chicago 45 (44 points)\* 50-point win ..... was on 11/20/07 - ND 94, Central Michigan 41 (53 points) 30-point loss ..... was on 3/17/02 - Tennessee 89, ND 50 (39 points) (NCAA Mideast Region Second Round at Knoxville, Tenn.) Notre Dame shot... 60% on FGs ..... was on 11/23/08 - 64.6% (42-65) at Boston College (ND 102-54) 65% on FGs ..... was on 2/12/97 - 68.0% (34-50) vs. Boston College (ND 91-64)\* 90% on FTs ..... was on 11/19/08 - 91.7% (11-12) vs. Evansville (ND 96-61)\* Notre Dame... won 10 games in a row ..... was from 11/20/07 thru 1/2/08 - 10 straight won 15 games in a row ..... was from 11/17/00 thru 2/14/01 - 23 straight won 20 games in a row ..... was from 11/17/00 thru 2/14/01 - 23 straight lost 5 games in a row ..... was from 3/21/91 thru 11/24/91 - 5 straight (across two seasons) • lost 5 games in a row (one season) ..... was from 2/16/82 thru 3/6/82 - 5 straight scored 100 points ..... was on 11/23/08 (ND 102, Boston College 54) • scored 100 points at home ..... was on 11/26/02 (ND 107, Cleveland State 65)\* scored 100 points at a neutral site ..... was on 11/24/89 vs. Liberty (ND 113-35) (Rotary Classic at Orlando, Fla.) scored 100 points & lost ..... never allowed 100 points ..... was on 12/8/98 (Connecticut 106, ND 81)\* scored less than 50 points ..... was on 1/27/07 (Connecticut 64, ND 47) allowed less than 50 points ..... was on 12/20/08 (ND 89, Loyola-Chicago 45)\* played an overtime game ..... was on 12/10/08 (Michigan 63, ND 59 - ot) played a multiple-overtime game ..... was on 11/30/97 (ND 93, UCLA 91 - 2ot) rallied from a double-digit deficit to win ..... was on 12/30/08 - 18 points (44-26, 17:41, 2nd/46-28, 15:56, 2nd) at Vanderbilt (ND 59-57) (school record) gave up a double-digit deficit and lost ..... was on 3/9/08 – 12 points (14-2, 11:04, 1st) vs. Pittsburgh (PITT 64-53) (BIG EAST Championship Quarterfinal at Hartford, Conn.) won on a "last second" shot ..... was on 12/5/07 (ND 86, Bowling Green 84 - ot - Charel Allen jumper at 0:00.8 in overtime) lost on a "last second" shot ..... was on 1/12/02 (Villanova 60, ND 59 - Mimi Riley jumper at 0:00.4) had five double-figure scorers ..... was on 11/23/08 (ND 102, Boston College 54) - Becca Bruszewski 18, Erica Solomon 15, Brittany Mallory 14, Lindsay Schrader 13, Ashley Barlow 10. Erica Williamson 10 had six double-figure scorers ..... was on 11/23/08 (ND 102, Boston College 54) - Becca Bruszewski 18, Erica Solomon 15, Brittany Mallory 14, Lindsay Schrader 13, Ashley Barlow 10, Erica Williamson 10 had seven double-figure scorers ..... was on 1/19/08 (ND 104, Georgetown 86) - Ashley Barlow 21, Brittany Mallory 15, Charel Allen 14, Melissa Lechlitner 13, Lindsay Schrader 12, Becca Bruszewski 10, Erica Williamson 10 had no double-figure scorers ..... was on 2/8/04 (Seton Hall 51, ND 45) had two double-figure rebounders ..... was on 3/23/08 (ND 75, SMU 62) - Ashley Barlow 12, Charel Allen 11 (NCAA Oklahoma City Region First Round at West Lafayette, Ind.) had two players with "double-doubles" ..... was on 3/23/08 (ND 75, SMU 62) - Ashley Barlow (20p, 12r) & Charel Allen (14p, 11r) (NCAA Oklahoma City Region First Round at West Lafayette, Ind.) had three players with "double-doubles" ..... was on 1/26/05 (ND 72, St. John's 65) - Crystal Erwin (14p, 10r), Megan Duffy (14p, 10a) & Jacqueline Batteast (10p, 10r)\* had two 20-point scorers ..... was on 12/6/06 (ND 67, Purdue 58) - Breona Gray 22, Tulyah Gaines 20\* had three 20-point scorers ..... was on 1/7/99 (ND 111, West Virginia 90) - Danielle Green 28, Sheila McMillen 26, Ruth Riley 23\* had a "point-a-minute" scorer (min. 10 minutes) ..... was on 11/23/08 (ND 102, Boston College 54) - Erica Solomon 15p/14m made 10 three-point field goals ..... was on 3/3/02 (Syracuse 84, ND 79) - 10-26 (38.5%) on threes (BIG EAST Championship Quarterfinal at Piscataway, N.J.) committed 10 turnovers or less ..... was on 11/19/08 (ND 96, Evansville 61) - 8 turnovers' committed 25 turnovers ..... was on 12/30/06 (Tennessee 78, ND 54) - 29 turnovers forced 25 turnovers ..... was on 12/20/08 (ND 89, Loyola-Chicago 45) - 31 turnovers\* An Irish player had... 25 points ..... was on 3/25/08 - Charel Allen (35) vs. Oklahoma (ND 79-75, ot) (NCAA Oklahoma City Region Second Round at West Lafayette, Ind.) 30 points ..... was on 3/25/08 - Charel Allen (35) vs. Oklahoma (ND 79-75, ot) (NCAA Oklahoma City Region Second Round at West Lafayette, Ind.) 35 points ..... was on 3/25/08 - Charel Allen (35) vs. Oklahoma (ND 79-75, ot) (NCAA Oklahoma City Region Second Round at West Lafayette, Ind.) 40 points ..... was on 1/30/99 - Ruth Riley (41) at Providence (ND 97-59) (school record) 15 rebounds ..... was on 1/13/07 - Erica Williamson (18) at South Florida (USF 87-78 - ot) (school freshman record) 20 rebounds ..... was on 1/20/88 - Heidi Bunek (20) at DePaul (DPU 80-77) 10 assists ..... was on 2/26/05 - Megan Duffy (10) vs. West Virginia (ND 82-57)\* 5 blocks ..... was on 11/9/07 - Devereaux Peters (5) vs. Miami (Ohio) (ND 98-50)\* (Preseason WNIT First Round at Notre Dame, Ind.) 5 steals ..... was on 11/23/08 - Ashley Barlow (7) at Boston College (ND 102-54) a "double-double" ..... was on 12/7/08 - Lindsay Schrader (13p, 10r) vs. Purdue (ND 62-51)\* a "triple-double" ..... was on 2/15/90 - Sara Liebscher (17p, 12r, 10a) vs. Detroit (ND 99-58)\* (only triple-double in school history) 20 pts & 10 rebs ..... was on 3/23/08 - Ashley Barlow (20p, 12r) vs. SMU (ND 75-62) (NCAA Oklahoma City Region First Round at West Lafayette, Ind.) 20 pts & 20 rebs ..... was on 1/20/88 - Heidi Bunek (25p, 20r) at DePaul (DPU 80-77) a 4-point play ..... was on 2/16/03 — Alicia Ratay (2:24, 1st) at Providence (ND 67-61) a halfcourt shot ..... was on 1/2/07 — Breona Gray (0:00, 1st) at Seton Hall (ND 64-61) An opposing player had... 25 points ..... was on 11/29/08 — Aisha Jefferson (34), Michigan State (ND 78-72)\* 30 points ..... was on 11/29/08 - Aisha Jefferson (34), Michigan State (ND 78-72) 35 points ..... was on 1/16/95 - Angela Simpson (37), Northwestern State (La.) (NSU 103-93) (NWIT Semifinal at Amarillo, Texas) 10 rebounds ..... was on 1/3/09 - Noteisha Womack (13), Seton Hall (ND 66-60) 15 rebounds ..... was on 12/13/08 - Lauren Kenney (15), Valparaiso (ND 63-55) 20 rebounds ..... was on 1/8/89 - Wendy Scholtens (20), Vanderbilt (VU 86-64) 10 assists ..... was on 1/27/08 - Ketia Swanier (11), Connecticut (UCONN 81-64)\* 5 blocks ..... was on 3/25/08 - Courtney Paris (5), Oklahoma (ND 79-75, ot) (NCAA Oklahoma City Second Round at West Lafayette, Ind.) 5 steals ..... was on 1/13/08 - Ashley Powell (6), West Virginia (WVU 56-50) a "double-double" ..... was on 1/3/09 - Noteisha Womack (11p, 13r), Seton Hall (ND 66-60) a "triple-double" ..... was on 2/7/06 - Liad Suez-Karni (14p, 10r, 10a), Villanova (VU 69-65 - ot)\*








#16/14 Notre Dame 62, #24/22 LSU 53 State Farm Tip-Off Classic November 16, 2008 Maravich Assembly Ctr. (Baton Rouge, La.)

Notre Dame (62) <u>3fg-a</u> 0-0 Player reb ast pf tp min fg-a ft-a Bruszewski 0-0 2-4 0-3 7-13 2-3 3-4 Williamson 19 4 5 3 2 2 19 ò 35 Barlow Lechlitner 36 1-6 0-0 0-0 5 5 0 2 33 11 5-12 0-0 0-0 3-5 6 2 2 3 13 6 0 Schrader 1 0 0 0 4-6 Solomon 1 - 30 0-0 õ Watson 0-0 0-0 1 Miller 0-0 0-0 0-0 Õ Ō 0-3 2-2 Peters 28 6-7 0-0 6 2 0 2 12 2 Novosel 17 0-0 0-0 2 5 1 Team Totals 200 21-47 2-4 18-27 38 9 17 62 LSU (53) <u>Player</u> min 3fg-a ft-a reb ast fg-a pf tp Morris 0-0 0-0 4-6 14 23 0 0 3 1 6 1-6 4 Barrett 29 9 2 Õ Graham 0-5 0-1 0-0 5 16 0-1 0-0 2 3 0 Hughes 0-1 30 24 1 0-1 1 Hightower 3-12 0-0 3 2 0 3 6 4 0 2-5 0-0 0-0 õ Eason Riley 0-0 0-0 0-0 Ó Ō Kelly 16 2-3 4-9 0-0 6-6 0 0 10 0-0 2-2 Jones 17 3 0-1 2 0 8 2 0-0 0-0 ò Dunning 3-5 2-2 0-0 7 Black 2-2 3 3 0 Turnbow 20 3-6 0-0 1 1 8 Team 17-21 32 200 18-53 0-4 10 19 53 Totals 24 Notre Dame 38 \_ 62 24 29 LSU 53

FG Pct: Notre Dame 44.7, LSU 34.0. <u>3-PT FG Pct</u>: Notre Dame 50.0, LSU 0.0. <u>FT Pct</u>: Notre Dame 66.7, LSU 81.0. <u>Turnovers</u>: Notre Dame 21, LSU 18. <u>Blocked Shots</u>: Notre Dame 4 (Peters 3), LSU 2. <u>Steals</u>: Notre Dame 12 (Schrader, Peters 3), LSU 11 (Hightower 4). <u>Attendance</u>: 7,954.

NOTES: Notre Dame squares its all-time series with LSU at 2-2, while all four games have been decided by 10 points or less 2. In the link of the games inter first-ever win over LSU in Baton Rouge, and avenge their 1999 NCAA Tournament second-round loss to the Lady Tigers (74-64) at the Pete Maravich Assembly Center ... Notre Dame registers its first-ever win over a Southeastern Conference (SEC) opponent on its home floor, and its first victory inside an SEC arena since March 24, 1997, when the Irish downed George Washington, 62-52, in the NCAA East Regional final at South Carolina's former home, the Frank McGuire Center, In Columbia, S.C. ... Notre Dame collects its first victory over an SEC opponent since Nov. 14, 2003, when the Irish oppend that season with a 77-64 win over No. 22/25 Auburn at the WBCA Classic in Boulder, Colo. ... that Auburn victory also marked the last time Notre Dame oppend with a ranked opponent — the Irish have won the past three times they have tipped off the season against a Top 25 foe, having also downed No. 6 UCLA, 99-82, at the Joyce Center to begin the 1998-99 campaign ... overall, Notre Dame is 24-8 (.750) in season openers and now has won 14 consecutive season lidlifters, going a combined 19-3 (.864) in the Muffet McGraw era (1987-88 to present) ... the Irish continue to sparkle in regular-season tournament play, improving to 22-5 (.815) in their last 27 regular-season tourney games, starting with the 1996-97 season ... Notre Dame became the fourth non-conference school to defeat LSU at home in the past 13-plus seasons (1995-96 to present) — the others were Purdue and Michigan (in 2OT) in 2001-02 and Connecticut twice (2006-07 and 2007-08)... what's more, the Irish handed the Lady Tigers their first loss in a home opener since Nov. 23, 1981, when McNeese State shaded LSU, 75-74... Notre Dame picks up its irst win in the state of Louisiana since the first round of the 1999 NCAA Tournament, when it downed Saint Mary's (Calif), 61-57 ... the 53 points allowed by Notre Dame were the fewest they have given up to a ranked opponent since Feb. 15, 2005, when they earned a 54-47 win at No. 25/22 Boston College ...LSU went 0-for-4 from beyond the arc, a first for Notre Dame opponent since Dec. 2, 2007, when IUPUI was 0-for-10 ... Peters enjoyed a successful return to action, a little more than nine months after suffering a torn ACL in her left knee ... Bruszewski made her first career start on Sunday... Lechlitner made her second career start and first as the primary point guard.

#15 Notre Dame 96, Evansville 61 November 19, 2008 Joyce Center (Notre Dame, Ind.)



Notre Dan	ne (9	6)						
Player	min	fg-a	3fg-a	ft-a	reb	ast	pf	tp
Peters	17	3-5	0-0	0-0	4	1	3	6
Bruszewski	19	7-9	2-2	2-2	4	0	2	18
Barlow	31	7-18	3-5	2-2	6	0	1	19
Lechlitner	26	5-9	1-2	0-0	2	4	1	11
Schrader	26	5-8	0-0	2-2	7	4	1	12
Solomon	15	2-3	0-0	0-0	3	2	3	4
Watson	13	1-8	1-4	0-0	2	2	1	3
Miller	4	1-1	0-0	0-0	0	0	0	2
Novosel, N.	21	3-7	0-2	0-0	3	4	1	6
Mallory	20	5-10	0-4	1-2	2	6	3	11
Williamson	8	0-1	0-0	4-4	1	0	1	4
Team					2			
Totals	200	39-79	7-19	11-12	36	23	17	96
Evansville Notre Dame	)	31 30 49 47		61 96				

FG Pct: Evansville 37.0, Notre Dame 49.4. <u>3-PT FG Pct</u>: Evansville 33.3, Notre Dame 36.8. <u>FT Pct</u>: Evansville 78.9, Notre Dame 91.7. <u>Turnovers</u>: Evansville 31, Notre Dame 8. <u>Blocked Shots</u>: Evansville 2 (S. Novosel 2), Notre Dame 7 (Watson 2). <u>Steals</u>: Evansville 6 (Gallagher 3), Notre Dame 17 (Bruszewski, Barlow 4). <u>Attendance</u>: 5,696.

NOTES: Notre Dame wins its home opener for the 14th consecu-tive year (coinciding exactly with its membership in the BIG EAST Conference) and improves to 24-8 (.750) all-time in Joyce Center Idilifiers ... the Irish move to 25-2 (.926) against the current Missouri Valley Conference alignment, including a 12-1 (.923) record at home; the Irish also are 16-1 against current MVC schools in the Muffet McGraw era (1987-88 to present) ... Notre Dame stretches its series lead over Evansville to 19-1 (10-0 at home) in its first game against the Purple Aces since Feb. 12, 1994 (an 89-62 Irish win in Evansville) ... Notre Dame's 96 points also were a series high-water mark, three more than in its 93-48 victory on Jan. 20, 1994, at the Joyce Center ... the Irish added to their ongoing totals when leading at halftime (147-14, .913, since the start of the 2000-01 season) and scoring at least 80 points (115-4, .966, beginning with the 1995-96 campaign) ... Notre Dame now has won 72 of its last 78 non-conference home games (.923) ... the Irish also move to 112-32 (.778) all-time against other in-state opponents, including a 54-11 (.831) record at home; what's more, Notre Dame has won 12 of its last 15 games against Indiana schools ... the Irish connected on 7-of-19 three-point attempts, their highest number of treys made and attempted in a game since Jan. 16, 2007 (7-of-22 against St. John's at the Joyce Center) ... in just her second career start, Bruszewski tossed in a career-high 18 points (7-9 FG), including a pair of first-half three-pointers after going 1-for-2 from distance her entire freshman year ... Mallory dished out a career-high six assists without a turnover in 20 minutes ... the Irish had five double-figure scorers for the first time this season; they were 9-0 in such games last year ... in the sisterly battle between Irish freshman guard Natalie Novosel and UE senior center Shannon Novosel, "big sis" narrowly edged out a lead in the scoring (7-6) and rebounding (5-3) columns, while Natalie held the upper hand in assists (4-1); Shannon played 22 minutes, while Natalie saw 21 minutes of action.



#15 Notre Dame 102, Boston College 54 November 23, 2008

Conte Forum (Chestnut Hill, Mass.)

Notre Dame (102) Player min fg-a

Player	min	fg-a	3fg-a	ft-a	reb	ast	pf	tp
Bruszewski	26	9-13	0-1	0-0	2	4	1	18
Williamson	19	4-8	0-0	2-2	7	0	2	10
Barlow	26	4-5	2-2	0-0	2	6	1	10
Lechlitner	23	3-9	2-2	0-0	3	4	1	8
Schrader	26	6-10	0-0	1-1	4	2	1	13
Solomon	14	5-5	0-0	5-7	1	1	0	15
Watson	12	1-2	0-0	1-2	3	0	1	3
Miller	4	0-0	0-0	0-0	0	0	2	0
Peters	16	2-4	0-0	0-0	3	2	1	4
Novosel	17	3-4	0-0	1-2	2	2	1	7
Mallory	15	5-5	3-3	1-2	4	2	1	14
Team					5			
Totals	200	42-65	7-8	11-16	36	23	12	102

Boston College (54)										
Player	min	fg-a	3fg-a	ft-a	reb	ast	pf	tp		
Rusin	23	5-9	1-2	0-0	1	4	3	11		
Murphy	18	1-5	0-0	0-0	3	1	3	2		
Swords	28	8-14	0-0	0-0	7	1	3	16		
Jones	16	2-4	0-0	0-0	2	1	2	4		
Picco	33	5-9	1-3	1-1	2	0	1	12		
Brown	14	1-4	0-0	0-0	0	0	0	2		
Thoman	15	0-2	0-1	0-0	2	2	2	0		
Pratt	5	0-1	0-0	0-0	1	0	1	0		
Johnson	15	0-3	0-0	0-0	0	1	0	0		
Gill	8	0-4	0-0	1-2	0	0	0	1		
Nickson	5	0-0	0-0	0-0	0	0	1	0		
Whitehurst	17	2-3	0-0	0-0	2	2	1	4		
Wilson	3	1-1	0-0	0-0	0	0	1	2		
Team					2					
Totals	200	25-59	2-6	2-3	22	12	18	54		
Notre Dame Boston Col		19 53 25 29		02 54						

FG Pct: Notre Dame 64.6, Boston College 42.4. <u>3-PT FG Pct</u>: Notre Dame 87.5, Boston College 33.3. <u>FT Pct</u>: Notre Dame 68.8, Boston College 66.7. <u>Jurnovers</u>: Notre Dame 18, Boston College 28. <u>Blocked Shots</u>: Notre Dame 6 (Peters 2), Boston College 3. <u>Steals</u>: Notre Dame 17 (Barlow 7), Boston College 5. <u>Attendance</u>: 1,567.

NOTES: Notre Dame is off to a 3-0 start for the first time since the 2005-06 season ... after going 30 seasons without scoring in triple digits on an opponent's home floor, the Irish have now done it in consecutive seasons, also winning at Georgetown, 104-86, on Jan. 19, 2008 ... Notre Dame's 48-point margin of victory is its largest since a 53-point win (94-41) at Central Michigan on Nov. 20, 2007; it's also the third-largest winning margin ever on an opponent's home floor (second-largest of the 22-year Muffet McGraw era) behind the CMU game and an 84-27 win at Valparaiso on Jan. 21, 1982 ... the Irish post consecutive 95-point games for the first time in school history and back-to-back 90-point games for the first time since Jan. 23, 26 & 30, 1999, when they reeled off a school-record three in a row (99-60 vs. St. John's, 94-61 at Syracuse, 97-59 at Providence); it's also the eighth time in school Syracuse, 97-59 at Providence); it's also the eighth time in school history Notre Dame has posted consecutive 90-point outings, all in the McGraw era ... the combined 198 points in the past two games are the most for the Irish since Jan. 2 & 7, 1999, when they chalked up 204 points in wins at Georgetown (93-61) and home vs. West Virginia (111-90) ... Notre Dame hands Boston College its largest margin of defeat ever at home, eclipsing a 43-point loss to Central Connecticut State on Feb. 26, 1976 (a arme played at BC's original home the Boherts Central', BC's game played at BC's original home, the Roberts Center); BC's previous largest loss at its current home, Silvio O. Conte Forum (which opened in 1988), had come on Dec. 12, 1992, a 104-65 loss to Ohio State ... Notre Dame registers the second-highest loss to Ohio State ... Notre Dame registers the second-highest point total ever by a visitor at Conte Forum, topped only by OSU's 104 points in that 1992 victory ... the six double-figure scorers are the most for the Irish since Jan. 19, 2008, when they had seven reach double digits in that 104-86 win at Georgetown ... the Irish earn their first victory in an Atlantic Coast Conference (ACC) arena since Nov. 30, 1996, when they logged a 76-69 win at Georgia Tech in the title game of the Comfort Inn Downtown Classic ... Notre Dame improves to 12-6 all-time against Boston Classic ... Notre Dame improves to 12-6 all-time against Boston College and earns back-to-back wins at Conte Forum for the first time in series history ... since the teams split the first six games in the series, Notre Dame has won nine of the past 12 ... th 102 points and 48-point victory margin both were series highs ... ... the Bruszewski tied her career high with 18 points, while Barlow set career bests with seven steals and six assists (tied).







#14/10 Notre Dame 85, Georgia Southern 36 November 25, 2008 Joyce Center (Notre Dame, Ind.)

#### Georgia Southern (36)

Player	min	fg-a	3fg-a	ft-a	reb	ast	pf	tp
Ogburn	25	4-8	0-0	0-0	4	0	3	8
Geiger	31	0-7	0-1	2-2	3	0	0	2
Whitney	27	1-7	1-3	3-4	2	4	2	6
Rivens	25	4-7	0-1	0-0	3	1	1	8
Melson	24	2-12	1-4	3-4	4	0	1	8
Navarro	14	0-4	0-1	0-0	3	1	1	0
Nelson	16	0-5	0-3	0-0	3	1	3	0
Tate	19	0-2	0-0	2-3	3	0	3	2
lvy	3	0-0	0-0	0-0	0	0	0	0
Youngblood	2	0-1	0-0	0-0	0	0	0	0
Green	1	0-0	0-0	0-0	0	0	0	0
Williams	10	0-1	0-1	0-0	2	0	2	0
McKenzie	3	1-2	0-0	0-2	3	0	1	2
Team					3			
Totals	200	12-56	2-14	10-15	33	7	17	36

#### Notre Dame (85) Player min fg-a 3fg-a ft-a reb ast pf tp Bruszewski 18 0-0 0-0 0 6 3-4 2-5 0-0 6 ò 4 0-2 2-2 Williamson 13 25 5-9 1-3 2 Ó 13 Barlow 25 25 3-7 4-7 1-2 0-0 Lechlitner 0-0 0 4 4 2 0 7 8 0-0 6 Schrader 19 0 2 Solomon 3-4 0-0 6-9 5 12 7 2 7 Watson 20 3-7 1-2 0-0 2 0 2 3 0-0 5-6 Ó Miller 10 1-1 0-0 0-2 4 Novose 21 1-3 1 3 2 3 24 3-4 2-3 2 19 Mallory 7-10 Team 6-13 15-22 16 Totals 200 32-57 41 15 85 Georgia Southern 17 19 36 \_ 37 48 \_ Notre Dame 85

FG Pct: Georgia Southern 21.4, Notre Dame 56.1. 3-PT FG Pct: Georgia Southern 14.3, Notre Dame 46.2. FT Pct: Georgia Southern 66.7, Notre Dame 68.2. Turnovers: Georgia Southern 24. Notre Dame 14. <u>Blocked Shots</u>: Georgia Southern 2 (Ogburn 2), Notre Dame 6 (Schrader, Solomon 2). <u>Steals</u>: Georgia Southern 8 (Melson 3), Notre Dame 9 (Mallory 2). <u>Attendance</u>: 6,192.

NOTES: The Irish improve to 38-5 (.884) against first-time op-ponents since 1995-96, and stretch their current winning streak against new foes to 13 in a row, dating back to the 2001-02 season ... Notre Dame posts back-to-back wins by at least 48 points for the first time in school history ... the Irish also notch their third consecutive 35-point win, which likewise, is a first in the 32-year history of the program ... the 49-point margin of victory is the largest for Notre Dame in a home game since March 17, 2001, when the Irish defeated Alcorn State at home, 98-49 in the first round of the NCAA Tournament (an event they eventually won to secure the program's first national championship) ... Notre Dame's defense allowed just 36 points, the fewest given up by the Irish in a game since March 1, 2005, when Notre Dame earned a 41-35 win at Seton Hall; it's the fewest opponent points at the Joyce Center since Jan. 2, 2005, when the Irish downed SHU, Joyce Center since Jan. 2, 2005, when the Irish downed SHU, 54-33 ... Notre Dame went on a staggering 27-0 run midway through the second half, the second-longest run of consecutive points in school history — on Jan. 18, 1997 against Pittsburgh at the Joyce Center, the Irish went on a 31-0 run in the first half en route to a 65-49 win ... Note Dame held Georgia Southern to a .214 field goal percentage, the lowest by an Irish opponent since Dec. 22, 2001, when Marquette shot just .185 (10-of-54) in a 60-33 linsh win at the Joyce Center ... Georgia Southern did not have a single player score in double figures, the first time the Natre Dame defines have meaned that foot since Nu .20 the Notre Dame defense has managed that feat since Nov. 20, 2007, when Central Michigan's leading scorer had eight points in a 94-41 lrish win at Mount Pleasant, Mich. ... for the second time in four games this season, every Notre Dame player in uniform got into the scoring column (also vs. Evansville on Nov. 19) ... Mallory scored a career-high 19 points, topping her old high-water mark of 15 set on Jan. 19, 2008, at Georgetown; she had narrowly missed her career-high point total two days earlier at Boston College, finishing with 14 points ... Barlow extended her streak of double-digit scoring games to nine, dating back to last year; she also plucked a season-high eight rebounds against Georgia Southern ... Solomon scored in double figures for the second time in as many games, while adding a season-best five rebounds to her 12 points.



Player

Keane

DeHaan

Thomas

Johnson, M.

Piechowski

Washington

Schiffauer

Aitch Team

Totals

Johnson I

Player Bruszewski

Williamson

Barlow

Lechlitner

Schrader

Solomon

Watson

Novosel

Mallory

Team

Totals

Michigan State

Notre Dame

Jefferson

Michigan State (72)

min fg-a

34

30 4-9

27 37

16

3

22

6 12

13 2-4

200 28-66

min fg-a

24

21

38

31

28

19

20 6-10

3

16

Notre Dame (78)

14-28

2-10

2-2

0-0

0-3

1-1

2-2

2-4

2-4

4-16

1-6

7-14

5-8

0-0

1-4

200 28-66

34 38

39 39

#14/10 Notre Dame 78, #24/rv Michigan State 72 November 29, 2008 Joyce Center (Notre Dame, Ind.)

ft-a

0-0

2-13 14-17 48

2-2

1-2

reb ast

4 2

3

4

9-25 13-19 32 21 19 78

1 4 2 4

24

0 1 27

Õ

0 4 6

reb ast pf tp

pf tp 34 10

1

16 19 72

2 3

6

14

18 0

4

3 0

Ō

3fg-a

1-5 0-4 5-7 2-2 11 2

0-0 0-0 9 4

0-0 2-3

1 - 3

0-0 0-0 Ó 0

0-1 0-0 4 0 6

0-0 0-0 3-3

0-0

0-0 2-2

3fg-a ft-a

1-1 0-0 4

0-0

2-10 4-5 5 6

0-3 0-0 4-6 1 2 3

0-0 2-4 4 ż

6-9 0-0 6 0 2 0 1 0

0-0 0-0

0-2 0-0 2 2 3 2

Ξ

FG Pct: Michigan State 42.4, Notre Dame 42.4. 3-PT FG Pct: Michigan State 15.4, Notre Dame 36.0. <u>FT Pct</u>: Michigan State 82.4, Notre Dame 68.4. <u>Turnovers</u>: Michigan State 24, Notre Dame 15. <u>Blocked Shots</u>: Michigan State 6 (DeHaan 3), Notre Dame 6

(Bruszewski, Williamson, Solomon 2). Steals: Michigan State 9 (Keane 4), Notre Dame 9 (Barlow 3). <u>Technical Fouls</u>: MSU bench, Keane (MSU). <u>Attendance</u>: 6,710.

**NOTES:** Notre Dame picks up its second win over a ranked opponent in five games this season ... the Irish are off to a 5-0 start for the first time since 2005-06, when they opened with a 6-0 record ... Notre Dame earns its first win over Michigan State

since Dec. 11, 1999, when the Irish downed the Spartans, 84-54 at the Joyce Center ... MSU still leads the all-time series 8-5,

although the margin is just 4-3 in South Bend ... seven of the 13 games in the series have been decided by single digits ... Notre

Dame collects its 10th win in its last 14 games against Big Ten Conference opponents, moving to 37-46 (446) all-time against that conference and 16-11 (.593) at home ... the Irish also chalk

up their eighth consecutive win over a Michigan school, rising to 51-19 (.729) all-time and 21-13 (.618) at home against the Great

Lakes State ... Notre Dame jumps to 19-13 (594) all-time in its first game after Thanksgiving with an 8-3 (.727) mark at home ... the Irish have made a combined 29 three-pointers in their last four

games, the most in a four-game stretch for Notre Dame since Nov. 21-Dec. 2, 2001, when they canned 32 treys in games at Colorado

State (7), at Arizona (7), home vs. Army (10) and vs. Michigan at Grand Rapids, Mich. (8) ... Notre Dame's nine three-pointers and

25 three-point attempts against Michigan State are the most for the Irish in a single game since March 3, 2002, when they went 10-for-26 from beyond the arc in an 84-79 loss to Syracuse in the

quarterfinals of the BIG EAST Championship at Piscataway, N.J.... Watson tied the Notre Dame Joyce Center record for three-pointers

in a game, which had been set six times before by four different players (most recently on Dec. 4, 2003, by Megan Duffy on 10 attempts in an 82-64 win over Wisconsin); Duffy's six triples vs.

UW also marked the last time a Notre Dame player hit that many shots from distance in any game ... Watson is the fourth different player to lead the Irish in scoring in as many games; only Barlow has finished with team-high scoring honors more than once this

year ... Barlow tied her career high with six assists, a mark she last set less than a week ago on Nov. 23 at Boston College ... Barlow also extended her streak of double-digit scoring games

to 10 in a row, dating back to last year ... Solomon scored in double figures for the third consecutive game, averaging 13.0 points with a .765 field goal percentage (13-of-17) in that span ... Notre Dame has had at least three double-figure scorers in

all five games this season, with four or more for the third time

... Bruszewski tied her career highs with four assists (last set in last weekend's Boston College game) and two blocks (last set on

March 3, 2008 at St. John's)

72

78



#11/8 Notre Dame 83, Eastern Michigan 63 December 2, 2008 Convocation Center (Ypsilanti, Mich.)

#### Notre Dame (83)

Ttotto Bull		-1						
Player	min	fg-a	3fg-a	ft-a	reb	ast	pf	tp
Bruszewski	27	1-10	0-1	3-4	6	2	4	5
Williamson	17	2-5	0-0	2-4	5	0	2	6
Mallory	15	1-6	0-3	1-2	3	2	2	3
Lechlitner	36	6-13	0-1	3-3	3	3	4	15
Schrader	35	7-17	0-0	3-6	10	3	1	17
Solomon	23	3-9	0-0	6-10	9	2	2	12
Watson	10	1-1	1-1	2-4	3	0	5	5
Miller	4	1-1	0-0	0-0	0	0	1	2
Novosel	33	6-10	1-1	5-7	8	4	3	18
Team					13			
Totals	200	28-72	2-7	25-40	60	16	24	83

#### Eastern Michigan (63)

Player	min	fg-a	3fg-a	ft-a	reb	ast	pf	tp
Johnson	22	Ũ-6	0-0	2-2	4	0	3	Ż
Lawson	27	5-13	4-12	0-0	1	2	5	14
McKinney	11	3-6	0-0	0-0	3	0	5	6
Schrock	38	3-11	0-0	10-14	14	3	2	16
James	28	3-13	1-6	2-2	2	2	0	9
Land	10	0-2	0-0	2-3	3	0	2	2
Simmons	2	0-1	0-0	0-0	0	0	0	0
Huntley-Rogers	s 19	1-7	0-1	4-5	0	3	4	6
Wills	14	2-5	0-1	0-0	2	2	1	4
Davis	16	0-2	0-0	0-0	6	0	2	0
Redditt	10	1-2	0-0	2-2	2	0	5	4
Vantil	2	0-0	0-0	0-0	0	0	1	0
Gibson	1	0-0	0-0	0-0	1	0	1	0
Team					6			
Totals	200	18-68	5-20	22-28	44	12	31	63
Notre Dame Eastern Mich		37 46 25 38		83 63				

FG Pct: Notre Dame 38.9, Eastern Michigan 26.5. 3-PT FG Pat: Note Dame 36.5, Eastern Michigan 25.0. <u>FT Pat</u>: Dame 62.5, Eastern Michigan 78.6. <u>Turnovers</u>: Notre Dame 18, Eastern Michigan 16. <u>Blocked Shots</u>: Notre Dame 8 (Solomon 4), Eastern Michigan 6 (McKinney 4). Steals: Notre Dame 10 (Williamson, Schrader, Novosel 2), Eastern Michigan 9 (Schrock 4). Attendance: 649.

**NOTES:** Notre Dame and Eastern Michigan were playing one another for the first time in more than 24 years (Nov. 30, 1984 - a 70-59 Irish win in Ypsilanti) ... the Irish lead the all-time series with EMU, 3-0, with two of those victories coming on the road ... Notre Dame is off to its best start since a similar 6-0 debut in 2005-06 ... the Irish pick up their 17th consecutive win against current Mid-American Conference schools and are 34-14 (7008).

all-time against the present MAC alignment (19-5, .792, in the 22-year Muffet McGraw era) ... Notre Dame also collects its ninth consecutive win over a Michigan school, rising to 52-19 (.732) all-time against the Great Lakes State and 32-7 (.821) in the McGraw era ... Notre Dame and Eastern Michigan combined for a Convocation Center-record 104 rebounds in the contest ... the Irish pulled down 60 rebounds in the victory, their highest total on the glass since Nov. 26, 2001, when they also grabbed 60 boards in an 89-57 win over Army at the Joyce Center ... Notre Dame's 40 free throw attempts were the most for the linkin in one game since Dec. 4, 2002, when they went 30-for-40 from the stripe in a 74-68 win a Valparaiso ... Notre Dame's +16 rebounding margin was an exact 180-degree turn from its last game against 24th-ranked Michigan State (32-48) ... Novosel became the fifth different high scorer in six games for the Irish this season; she also was the second Notre Dame rookie in as many games to toss in a game-high 18 points (Watson vs. Michigan State on Nov. 29) ... in addition. Novosel became the 10th different Irish Nov. 29 ... In addition, novose became the four uniferent more player to score in double figures at least once this year, with Miller still aiming to reach that mark ... Schrader notched her fifth career double-double and first of the year, with season highs of 17 points and 10 reboulde and nist of the year, will seasof highs of rebounds; it was her first double-double-double since Feb. 27, 2008, when she piled up 17 points and 13 rebounds in a win over South Florida at the Joyce Center ... Lechlither added a season-best 15 points, her best offensive day since late in her freshman season (16 points at Providence on Feb. 17, 2007)... playing in front of a numerous family members and supporters less than one hour from her hometown of Oak Park, Mich., Solomon narrowly missed her first career double-double, "set tling" for 12 points and season highs of nine rebounds and four blocked shots ... collectively, the four lish freshmen accounted for 37 points at Eastern Michigan ... Mallory drew her first career starting assignment, becoming the second lrish player to earn her first career start this year (Bruszewski).







#11/8 Notre Dame 62, #17/20 Purdue 51 December 7, 2008 Joyce Center (Notre Dame, Ind.)

min	fg-a	3fg-a	ft-a	reb	ast	pf	tp
	5-12	0-0	2-2			0	12
	8-19	0-0	2-4	10	3	1	18
21	0-4	0-0	3-4	5	1	4	3
28	2-3	2-3	0-0	2	2	2	6
4	0-0	0-0	0-0	0	0	0	0
16	2-5	0-2	0-0	4	1	3	4
16	1-2	0-0	0-0	2	0	2	2
34	1-7	0-2	2-2	3	6	5	4
7	1-2	0-0	0-0	1	0	1	2
6	0-2	0-0	0-0	2	1	1	0
				3			
200	20-56	2-7	9-12	35	16	19	51
	33 1 35 21 28 4 16 16 34 7 6	$\begin{array}{cccccccccccccccccccccccccccccccccccc$	$\begin{array}{cccccccccccccccccccccccccccccccccccc$	$\begin{array}{cccccccccccccccccccccccccccccccccccc$	$\begin{array}{cccccccccccccccccccccccccccccccccccc$	$\begin{array}{cccccccccccccccccccccccccccccccccccc$	$\begin{array}{cccccccccccccccccccccccccccccccccccc$

Player	min	fg-a	3fg-a	ft-a	reb	ast	pf	tp		
Bruszewski	26	3-7	0-1	0-1	6	2	5	6		
Williamson	15	1-4	0-0	2-2	7	1	4	4		
Mallory	30	0-5	0-2	3-4	5	2	1	3		
Lechlitner	38	7-13	2-3	3-4	3	4	2	19		
Schrader	36	5-14	0-0	3-6	10	4	0	13		
Solomon	19	0-7	0-0	0-0	8	0	2	0		
Watson	24	4-6	3-4	2-2	6	0	0	13		
Novosel	12	1-5	0-2	2-2	1	1	0	4		
Team					1					
Totals	200	21-61	5-12	15-21	47	14	14	62		
<b>_</b> .										
Purdue		22 29		51						
Notre Dame	•	23 39	_	62						

FG Pct: Purdue 35.7, Notre Dame 34.4. <u>3-PT FG Pct</u>: Purdue 28.6, Notre Dame 41.7. <u>FT Pct</u>: Purdue 75.0, Notre Dame 71.4. <u>Turnovers</u>: Purdue 18, Notre Dame 18. <u>Blocked Shots</u>: Purdue 4 (Wisdom-Hylton 2), Notre Dame 2. <u>Steals</u>: Purdue 10 (Malone 4), Notre Dame 7 (Mallory, Novosel 2). <u>Attendance</u>: 11,418 (*capacity*).

**NOTES:** Notre Dame is off to its best start since the 2004-05 season (also 7-0) ... the Irish pick up their third win over a Top 25 team in their first seven games this season, the first time they have done that since 1998-99 ... Notre Dame extends its winning streak over Purdue to a series-long three games and has won four of its last five meetings with the Boilermakers ... in the past three matchups, the Irish have held Purdue to its three lowest point totals in the series ... the Boilermakers still lead the overall series, 14-8, although Notre Dame has taken a 5-4 lead in games played at the Joyce Center ... the sellout crowd of 11,418 was not only the sixth in school history (third in the past two seasons), but also the first in 18 on-campus games between Notre Dame has lead and Qurdue (the 2001 NCAA title game in St. Louis also was sold out) ... the Irish have won 11 of their last 15 games against Big Ten Conference opponents, including both matchups this season (also Michigan State on Nov. 29) ... Notre Dame has lead at the half in its last six games, while the season-opening win at LSU was tied at plus-28 rebound margin in its last two games, following a minus-16 spread against Michigan State ... Schrader notched her second consecutive double-double, becoming the first Irish player to do that in back-to-back games since Dec. 11 & 19, 2004, when Jacqueline Batteast pulled off that feat at tome against Washington and at Marquette ... Lechliters cored a career-high 19 points and became the sixth different player to lead Notre Dame has red and her game of a career at home.

Michigan 63, #8 Notre Dame 59 (OT) December 10, 2008 Crisler Arena (Ann Arbor, Mich.)

Player	min	fg-a	3fg-a	ft-a	reb	ast	pf	tp
Bruszewski	23	4-5	0-0	2-4	3	1	5	10
Williamson	10	0-1	0-0	0-0	2	0	1	0
Mallory	34	2-5	1-2	0-0	5	3	2	5
Lechlitner	32	4-11	1-1	0-0	2	1	3	9
Schrader	38	4-7	0-0	0-0	4	3	1	8
Solomon	14	4-9	0-0	0-0	2	0	0	8
Watson	18	1-4	1-2	0-0	1	0	1	3
Barlow	37	7-13	0-1	0-0	5	3	3	14
Novosel	19	0-2	0-0	2-2	1	0	1	2
Team					6			
Totals	225	26-57	3-6	4-6	31	11	17	59

Michigan (	63)							
Player	min	fg-a	3fg-a	ft-a	reb	ast	pf tr	2
Skrba	31	10-11	0-0	0-0	3	1	1 20	
Benson	34	3-6	1-4	1-2	8	1	08	
Queen	37	0-5	0-2	1-2	3	1	3 1	
Hicks	34	3-10	0-4	2-2	3	2	28	
Minnfield	45	4-13	1-5	7-7	6	5	2 10	6
Boylan	12	1-1	0-0	0-0	0	0	0 2	
Phillips	14	1-5	0-1	0-0	4	1	1 2	
Reynolds	18	2-3	2-3	0-0	1	0	1 6	;
Team					6			
Totals	225	24-54	4-19	11-13	34	11	10 6	3
Notre Dame Michigan		36 20 35 21	3 7	— 59 — 63				

FG Pct: Notre Dame 45.6, Michigan 44.4. <u>3-PT FG Pct</u>: Notre Dame 50.0, Michigan 21.1. <u>FT Pct</u>: Notre Dame 66.7, Michigan 84.6. <u>Turnovers</u>: Notre Dame 23, Michigan 23. <u>Blocked Shots</u>: Notre Dame 3, Michigan 6 (Skrba, Hicks 2), <u>Steals</u>: Notre Dame 12 (Barlow 4), Michigan 9 (Skrba, Hicks 3). <u>Attendance</u>: 1,377.

**NOTES:** Notre Dame played its first overtime game since March 25, 2008, when the Irish downed No. 14/13 Oklahoma, 79-75 in the second round of the NCAA Tournament at West Lafayette, Ind. ... the loss at Michigan is the first for the Irish in OT since Jan. 13, 2007, when they dropped an 87-78 decision at South Florida ... Notre Dame sees its season-opening seven-game winning streak snapped after matching the second-best start in school history ... the Irish fall to 9-7 all-time against Michigan and also had their three-game series win streak come to an end, with the Wolverines earning their first victory over Notre Dame since Dec. 2, 2001 (78-63 at the Women's College Basketball Showcase in Grand Rapids, Mich.) ... UM has historically had the upper hand over the Irish go 8-0 when holding the Wolverines to fewer than 65 points ... It was the second overtime game in the series, along with a 66-60 UM win on Dec. 8, 1979, in South Bend ... the loss also marked just the third time in the past 31 opportunities that Notre Dame has lost after leading at halftime ... the Irish committed a season-high 23 turnovers ... Notre Dame's four free throws were its fewest from the foul line since Nov. 16, 2007, when the Jish also made four foul shots at Maryland ... Notre Dame's six free throw attempts were its fewest in its BIG EAST Conference era (1995-96 to present) — the last time the Irish visited the free throw attempts were its fewest in 195, when they went 5-of-6 in an 87-64 loss at Northern Illinois in the Midwestern Collegiate Conference Tournament semifinals ... Barlow returned to action and scored a team-high 14 points, extending her streak of double-figure scoring games to 11 in a row, going back to last season ... Bruszewski posted her third double-digit scoring night of the year.



#8 Notre Dame 63, Valparaiso 55 December 13, 2008 Athletics-Recreation Ctr. (Valparaiso, Ind.)

#### Notre Dame (63)

nou ban		~/						
Player	min	fg-a	3fg-a	ft-a	reb	ast	pf	tp
Bruszewski	29	4-8	0-1	0-2	6	2	2	8
Williamson	8	1-3	0-0	0-0	2	0	0	2
Barlow	38	6-11	1-3	2-3	3	1	0	15
Lechlitner	40	7-16	0-2	4-4	3	2	2	18
Schrader	36	6-8	0-0	2-2	6	1	2	14
Solomon	23	2-8	0-0	1-1	7	0	2	5
Watson	19	0-5	0-3	1-2	2	0	2	1
Novosel	7	0-0	0-0	0-0	2	1	1	0
Team					8			
Totals	200	26-59	1-9	10-14	39	7	11	63

Valparaiso	o (55)							
Player	min	fg-a	3fg-a	ft-a	reb	ast	pf	tp
Kenney	31	4-9	0-0	3-4	15	4	1	11
Litka	32	3-15	2-10	0-0	4	0	3	8
Zabielewicz	16	3-4	0-0	0-0	2	0	2	6
Kulaga	39	4-13	2-6	2-2	5	3	1	12
Hochstetler, La	ı. 38	3-10	1-5	1-2	5	2	2	8
Adams	4	0-2	0-1	0-0	0	0	0	0
Farris	23	1-5	0-0	1-2	1	2	2	3
Emig	5	0-1	0-0	0-0	1	0	1	0
Varner	12	3-4	0-0	1-1	1	0	0	7
Team					5			
Totals	200	21-63	5-22	8-11	39	11	12	55
Notre Dame Valparaiso	-	32 31 24 31	-	63 55				

FG Pct: Notre Dame 44.1, Valparaiso 33.3. <u>3-PT FG Pct</u>: Notre Dame 11.1, Valparaiso 22.7. <u>FT Pct</u>: Notre Dame 71.4, Valparaiso 72.7. <u>Turnovers</u>: Notre Dame 19, Valparaiso 18. <u>Blocked Shots</u>: Notre Dame 8 (Solomon 3), Valparaiso 2 (Kenney 2). <u>Steals</u>: Notre Dame 9 (Lechlitner, Solomon 3), Valparaiso 8 (Kulaga 4). <u>Attendance</u>: 2,046.

**NOTES:** Notre Dame remains unbeaten in 22 series games against Valparaiso, the most wins against one opporent without a loss in school history ... the lrish also improve to 10-0 all-time at the Atthetics-Recreation Center, with this being the fourth consecutive series game at the ARC that was decided by 10 points or fewer (and six of the past eight series games overall) ... Notre Dame has held Valparaiso to 60 points or fewer in 20 of 22 series games, while the Irish have scored at least 60 points in 15 of 22 games (including 13 of the past 15) ... Notre Dame's 22 wins over the Crusaders are the most against an Indiana opponent in school history ... the Irish move to 102-14 (.879) all-time against current Horizon League members, including a 44-9 (.830) record on the road ... Notre Dame's three-point defense continues to be stout this season, with the Irish holding Valparaiso to a.227 mark (5-of-22) and limiting all nine opponents this season to a combined ... 288 three-point percentage (28-of-123); specifically, the Irish held the Horizon League's top three-point shooter, Valparaiso's Aimee Litka, to 2-of-10 from beyond the arc ... Notre Dame had at least three double-figure scorers for the eighth time in nine games this season, going 8-0 in those contests ... the Irish held their sixth opponent this year to less than 40 percent shooting, moving to 6-0 in those games ... the Irish have led at the half in their last eight games, going 7-1 in that time ... Lechlitner scored in double figures for the third time in four games, finishing one point of the career high (Dec. 7 vs. No. 17/20 Purdue) ... Barlow scored in double digits for the 12th consecutive game, dating back to last year... Schrader posted her seventh double-figure scoring game in nine outings this year, and is shooting .667 (10-of-15) from the floor in her last two games ... Solomon registered a season-high three steals and tied her season best with 23 minutes played, while winding up one block off her personal high (set at Eastern Michigan on Dec. 2







#13/7 Notre Dame 89, Loyola-Chi. 45 December 20, 2008 Joyce Center (Notre Dame, Ind.)

Loyola (45	)							
Player	min	fg-a	3fg-a	ft-a	reb	ast	pf	tp
VanBogaert	25	4-8	0-0	1-1	4	0	0	9
Boeke	15	1-1	0-0	0-0	3	4	5	2
Collins	34	3-11	2-5	3-5	4	1	3	11
McCloskey	29	1-6	1-5	0-0	1	0	1	3
Hylton	14	2-4	0-1	0-0	4	1	1	4
Finnegan	17	2-5	0-0	2-3	0	0	5	6
Marshall	4	0-1	0-0	2-3	1	1	2	2
Randle	5	1-1	0-0	0-0	1	1	1	2
Ayoub	12	1-7	0-1	0-0	2	0	2	2
Samplawski	18	1-3	0-0	0-0	2	0	3	2
Pauley	11	0-0	0-0	0-0	4	2	2	0
Sebetic	6	0-1	0-0	0-0	1	0	1	0
Kortekamp	4	0-0	0-0	0-0	0	0	0	0
Lucas	6	1-2	0-0	0-0	0	0	1	2
Team					4			
Totals	200	17-50	3-12	8-12	31	10	27	45

#### Notre Dame (89)

Player	min	fg	-a	3fg-a	ı ft-a	reb	ast	pf	tp
Bruszewski	23	4-	-8	2-4	0-0	1	4	1	10
Williamson	18	2-	-8	0-0	5-6	8	0	1	9
Barlow	23	2-	-6	0-0	4-4	5	4	1	8
Lechlitner	21	6-	-6	1-1	0-0	0	1	0	13
Schrader	23	5-	-8	0-0	3-5	8	5	1	13
Solomon	17	1-	-3	0-0	4-4	5	0	1	6
Watson	27	2-	12	1-7	4-6	5	0	2	9
Miller	17	3-	-5	0-0	1-5	5	2	4	7
Novosel	26	5-	-8	0-0	3-3	3	3	2	13
Christiansen	5	0-	-1	0-1	1-4	1	0	1	1
Team						7			
Totals	200	30-	-65	4-13	25-37	48	19	14	89
Loyola Notre Dame	•	21 47	24 42	Ξ	45 89				

FG Pct: Loyola 34.0, Notre Dame 46.2. <u>3-PT FG Pct</u>: Loyola 25.0, Notre Dame 30.8. FT Pct: Loyola 66.7, Notre Dame 67.6. <u>Turnovers</u>: Loyola 31, Notre Dame 14. <u>Blocked Shots</u>: Loyola 3 (VanBogaert 3), Notre Dame 2 (Williamson 2). <u>Steals</u>: Loyola 7 (Samplawski 2), Notre Dame 17 (Miller, Novosel 3). <u>Attendance</u>: 6,323.

**NOTES:** Notre Dame is off to a 9-1 start for the fourth time in the past five seasons and the sixth time in school history (others were 1998-99, 2000-01, 2004-05, 2005-06 and 2007-08) ... the lish also now have won 10 consecutive home games ... Notre Dame is 76-6 (927) in its last 82 non-conference home games, dating back to the 1994-95 season ... Notre Dame posts its fourth win by 35+ points this season, extending its own school record ... Notre Dame's 26-point halftime lead was its largest this season ... the lrish win their 13th consecutive game heading into the Christmas break and are 23-9 (719) all-time in their final pre-Yuletide contest... Notre Dame also has won 21 consecutive games coming off the final exam break (no games held between exams and Christmas in 1994 and 1997), with the last loss coming no Dec. 21, 1985 (73-67 vs. UCLA at home) ... Notre Dame improves to 21-3 all-time against Loyola and picks up its 14th consecutive win over the Ramblers, as well as its 20th in the past 21 series wictories tie for the sixth-most against one opponent in Notre Dame women's basketball history ... the 44-point margin of victory and Loyola's 45 points were series high/lows ... Notre Dame moves to 103-14 (.880) all-time against the current Horizon League membership and has won 28 consecutive games against that league's present alignment (13 in a row at the Joyce Center) ... Schrader became the seventh Wisconsin on Dec. 4, 2005; it's also the best by an Irish player at the Joyce Center since Dec. 11, 2004 against Washington, when Crystal Erwin went 9-for-9 en route to a career-high 24 points ... Williamson pulled down a season-high eight rebounds, while Miller had season bests of seven points, five rebounds, three steals and two assists in 17 minutes ... Barlow had her 12-game is abask-104 eight points v... Loyola in a season-low 23 minutes; it was her first single-digit scoring game since March 1, 2008, against Seton Hall at the Joyce remover 1, 2005, we cance reight points v... Loyola in a season-low 23 minute



#12/6 Notre Dame 68, Charlotte 61 December 28, 2008 Halton Arena (Charlotte, N.C.)

Notre Dan	ne (68	3)						
Player	min	fg-a	3fg-a	ft-a	reb	ast	pf	tp
Bruszewski	25	6-10	0-0	0-1	5	0	4	12
Williamson	13	1-1	0-0	0-0	1	1	0	2
Barlow	34	2-7	0-3	2-2	5	4	3	6
Lechlitner	36	6-13	1-3	0-1	3	2	2	13
Schrader	32	7-14	1-1	4-4	9	0	3	19
Solomon	12	0-1	0-0	0-0	2	1	1	0
Watson	18	1-5	1-4	1-2	2	2	0	4
Novosel	30	4-8	0-1	4-8	5	2	2	12
Team					2			
Totals	200	27-59	3-12	11-18	34	12	15	68
Charlatta	(61)							
Charlotte	• •		~	~				
Player	min	fg-a	3fg-a	ft-a	reb	ast	pf	tp
Floyd	35	5-14	1-2	0-0	1	1	1	11
Spriggs	32	4-9	0-0	1-2	8	0	2	9

Notre Dame Charlotte		31 37 29 32		68 61				
Totals	200	24-57	5-14	8-9	35	17	14	61
Burgin Team	19	6-9	0-0	1-1	7 2	I	I	13
Coward	8	0-2	0-1	0-0	2	0	0	0
McAdoo	1	0-0	0-0	0-0	0	0	2	0
Hargraves	2	0-0	0-0	0-0	0	0	0	0
Jones	36	4-9	1-3	6-6	2	3	3	15
Ray	39	3-5	2-3	0-0	4	9	1	8
McCallum	28	2-9	1-5	0-0	9	3	4	5
Spriggs	32	4-9	0-0	1-2	8	Ó	2	9

FG Pct: Notre Dame 45.8, Charlotte 42.1. <u>3-PT FG Pct</u>: Notre Dame 25.0, Charlotte 35.7. <u>FT Pct</u>: Notre Dame 61.1, Charlotte 88.9. <u>Turnovers</u>: Notre Dame 20, Charlotte 24. <u>Blocked Shots</u>: Notre Dame 3 (Solomon 2), Charlotte 1. <u>Steals</u>: Notre Dame 12 (Novosel 4), Charlotte 8 (McCallum 4). <u>Attendance</u>: 1,587.

**NOTES**: Notre Dame is off to a 10-1 start or better for the fourth time in school history and the second consecutive season (also 2000-01 when the Irish started 23-0, 2004-05 when they opened 13-1, and last year when they began 12-1)... this was the first-ever meeting between Notre Dame and Charlotte ... the Irish improve to 39-5 (.886) against first-time opponents since joining the BIG EAST Conference (1995-96 to present), including wins in 19 of 20 games this decade and 14 in a row ... Notre Dame moves to 11-2 (.846) all-time against teams from the state of North Carolina, including a 3-1 record on the road; the Irish were playing their first game in the Tar Heel State since Nov. 22, 1997 (an 80-62 loss at 19th-ranked Duke) ... Notre Dame rises to 65-18 (.783) all-time against the current Atlantic 10 Conference alignment, including vinning streak against the A-10 ... the Irish lift their record in the first game after Christmas to 21-11 (.656), with a 9-5 (.643) all-time against the source the Irish lift their record in the first game after Christmas to 21-11 (.656), with a 9-5 (.643) in 19 agare 1987-88 to present) ... Notre Dame now has led at halftime in its last 10 games, going 9-1 in that stretch ... for the 10th time in 11 games this season, the Irish held their opponent to 63 points or fewer (lone exception was 78-72 win over #24 Michigan State on Nov. 29 at the Joyce Center) ... Notre Dame had at least four eoord juit four other games in which the Irish had three double-digit scores (.4-0 record); however, no Notre Dame player has scored more than 19 points and added a season-high-tying three steals, while narrowly missing her third double-double of onsecutive double-figure scoring game with 12 points, while assaon), while Players score de not the rote and the dub double-double double-digit scoring game in the past six outings (and sixth of the season), while Players week collected her third double-figure game in the past six outing find sixth of the season).



Notre Dame (59)

▋▋▋▓▋₤▋▋ℤℤ⅀ℤℤℴ⅀

#12/6 Notre Dame 59, #20/19 Vanderbilt 57 December 30, 2008 Memorial Gymnasium (Nashville, Tenn.)

Notre Dan	ne (o:	")						
Player	min	fg-a	3fg-a	ft-a	reb	ast	pf	tp
Bruszewski	29	5-9	1-2	1-3	7	2	4	12
Williamson	11	1-5	0-0	0-0	2	0	3	2
Barlow	35	2-11	0-4	2-2	9	4	2	6
Lechlitner	35	5-10	1-2	0-0	0	1	1	11
Schrader	32	6-10	0-0	0-0	8	3	2	12
Solomon	21	4-4	0-0	0-1	7	2	3	8
Watson	20	2-7	2-6	0-0	4	2	0	6
Miller	4	0-0	0-0	0-0	0	0	1	0
Novosel	13	1-5	0-1	0-0	3	0	1	2
Team					5			
Totals	200	26-61	4-15	3-6	45	14	17	59
Vanderbilt	(57)							
Player	min	fg-a	3fg-a	ft-a	reb	ast	pf	tp
Tuomi	29	9-13	0-0	2-4	9	0	2	20
Wirth	40	4-14	4.0					
		4-14	4-9	0-1	6	1	2	12
Risper	40-	4-14 3-4	4-9 0-0	0-1 0-2	6 9	1 5	2 2	12 6
Risper Mooney								
	40-	3-4	0-0	0-2	9	5	2	6
Mooney	40- 20	3-4 3-11	0-0 0-2	0-2 3-4	9 2	5 3	2 0	6 9
Mooney Marsh	40- 20 27	3-4 3-11 1-5	0-0 0-2 0-3	0-2 3-4 0-0	9 2 1 1	5 3 1	2 0 3	6 9 2 2
Mooney Marsh Chisholm	40- 20 27 11	3-4 3-11 1-5 1-4	0-0 0-2 0-3 0-0	0-2 3-4 0-0 0-0	9 2 1	5 3 1 0	2 0 3 2	6 9 2
Mooney Marsh Chisholm Rhoads Gibbs	40- 20 27 11 20	3-4 3-11 1-5 1-4 1-4	0-0 0-2 0-3 0-0 0-0	0-2 3-4 0-0 0-0 0-0	9 2 1 3	5 3 1 0 3	2 0 3 2 1	6 9 2 2 2
Mooney Marsh Chisholm Rhoads	40- 20 27 11 20	3-4 3-11 1-5 1-4 1-4	0-0 0-2 0-3 0-0 0-0	0-2 3-4 0-0 0-0 0-0	9 2 1 3 1	5 3 1 0 3	2 0 3 2 1 0	6 9 2 2 2

#### Notre Dame 24 35 – 59 Vanderbilt 36 21 – 57

FG Pct: Notre Dame 42.6, Vanderbilt 38.7. <u>3-PT FG Pct</u>: Notre Dame 26.7, Vanderbilt 23.5. FT Pct: Notre Dame 50.0, Vanderbilt 45.5. Turnovers: Notre Dame 19, Vanderbilt 11. <u>Blocked Shots</u>: Notre Dame 4, Vanderbilt 1. <u>Steals</u>: Notre Dame 2, Vanderbilt 11 (Wirth 4). <u>Attendance</u>: 4,374.

**NOTES:** Notre Dame set a school record by rallying from 18 points down in the second half to win (trailed 44-26 and 46-28, the latter with 15:56 remaining)... in their previous school-record comeback over Connecticut in the 2001 NCAA Final Four semifinals (March 30, 2001 in St. Louis), the Irish trailed the Huskies, 47-31 with two minutes left in the first half, before outscoring UConn, 59-28 the rest of the way ... Notre Dame used a 22-0 second-half run to highlight its rally at Vanderbilt, but it wasn't even its longest string of unanswered points this season — on Nov. 25, Notre Dame reled off 27 consecutive points in the second half of an 85-36 win over Georgia Southern at the Joyce Center ... the Irish improve to 4-0 against AP Top 25 opponents this season, accounting for half of the BIG EAST's eight wins over ranked teams this season, Notre Dame had never defeated an SEC opponent on its home floor — the Irish now have two victories at SEC schools in the past six weeks, having also downed #24/22. USU, 62-53 in the State Farm Tip-Off Classic on Nov. 16... this marks the second time in school history Notre Dame had seef ademultiple SEC opponents in the same season, having also downed #24/22. Using 200-11 (d. Georgia, 75-73, in Coaches vs. Cancer Challenge final at Madison, Wis.; d. Vanderbilt, 72-64, in NCAA Midwest Regional final at Denver)... the Irish move to 3-1 all-time against of the season (23 vs. Purdue on Dec. 7)... Notre Dame has held to 11 of 12 opponents to 53 points or fewer, including three of four Top 25 opponents to 53 points or fewer, including three of four Top 25 opponents to 53 points or fewer, including three of four Top 25 opponents to 53 points or fewer, including three of four Top 25 opponents to 53 points or fewer, including three of the rases was a 78-72 win over #24 Michigan State on Nov. 29 ... the Irish limited Vanderbilt to a .387 field goal percentage after the Commodores came into the game ranked fifth in the nation in tha tastepory with a .477 percentage at tipoff (they were







#12/6 Notre Dame 66, Seton Hall 60 January 3, 2009 Walsh Gymnasium (South Orange, N.J.)

ſŊŊŸ₹ŢIJŢŧŊŊĮĘ

Notre Dame

Notre Dan	ne (66	5)						
Player	min	fg-a	3fg-a	ft-a	reb	ast	pf	tp
Bruszewski	30	3-9	0-2	0-0	3	1	3	6
Williamson	13	0-0	0-0	1-2	1	2	1	1
Barlow	35	5-9	0-1	4-4	4	2	2	14
Lechlitner	26	3-6	0-1	3-6	1	2	3	9
Schrader	35	5-8	0-0	1-2	6	2	2	11
Solomon	24	5-6	0-0	3-6	3	1	4	13
Watson	18	1-5	0-3	2-2	4	2	1	4
Miller	2	0-0	0-0	0-0	0	0	0	0
Novosel	17	3-3	0-0	2-2	2	2	4	8
Team					2			
Totals	200	25-46	0-7	16-24	26	14	20	66
Seton Hal								
	1 (60)							
		fa-a	3fa-a	ft-a	reh	ast	nf	tn
Player	min	<u>fg-a</u>	3fg-a	<u>ft-a</u>	13	ast	pf 3	<u>tp</u>
Player Womack	<u>min</u> 34	4-9	0-0	3-3	13	3	3	11
Player Womack Emery	<u>min</u> 34 29	4-9 3-9	0-0 0-2	3-3 9-12	13 8	3 3	3 3	11 15
Player Womack Emery Green	<u>min</u> 34 29 30	4-9 3-9 2-12	0-0 0-2 0-0	3-3 9-12 2-2	13 8 5	3 3 0	3 3 0	11 15 6
Player Womack Emery Green Booker	min 34 29 30 6	4-9 3-9 2-12 0-0	0-0 0-2 0-0 0-0	3-3 9-12 2-2 0-0	13 8 5 1	3 3 0 0	3 3 0 1	11 15 6 0
Player Womack Emery Green Booker Williams	min 34 29 30 6 38	4-9 3-9 2-12 0-0 6-14	0-0 0-2 0-0 0-0 3-6	3-3 9-12 2-2 0-0 3-4	13 8 5 1	3 3 0 0 0	3 3 0 1 3	11 15 6 0 18
Player Womack Emery Green Booker Williams Brown	min 34 29 30 6 38 25	4-9 3-9 2-12 0-0	0-0 0-2 0-0 0-0 3-6 0-0	3-3 9-12 2-2 0-0	13 8 5 1 1 2	3 3 0 0 0 3	3 3 0 1 3 1	11 15 6 0 18 0
Player Womack Emery Green Booker Williams	min 34 29 30 6 38 25 7	4-9 3-9 2-12 0-0 6-14 0-1 1-1	0-0 0-2 0-0 0-0 3-6	3-3 9-12 2-2 0-0 3-4 0-0	13 8 5 1	3 0 0 0 3 0	3 3 0 1 3 1 3	11 15 6 0 18 0 2
Player Womack Emery Green Booker Williams Brown Joseph Heber	min 34 29 30 6 38 25 7 16	4-9 3-9 2-12 0-0 6-14 0-1 1-1 1-3	0-0 0-2 0-0 0-0 3-6 0-0 0-0	3-3 9-12 2-2 0-0 3-4 0-0 0-0	13 8 5 1 1 2 3	3 3 0 0 0 3	3 3 0 1 3 1 3 3	11 15 6 0 18 0
Player Womack Emery Green Booker Williams Brown Joseph	min 34 29 30 6 38 25 7	4-9 3-9 2-12 0-0 6-14 0-1 1-1	0-0 0-2 0-0 3-6 0-0 0-0 0-0 0-0	3-3 9-12 2-2 0-0 3-4 0-0 0-0 1-2	13 8 5 1 2 3 1	3 0 0 0 3 0 0	3 3 0 1 3 1 3	11 15 6 0 18 0 2 3

- 66 - 60 29 37 37 Seton Hall 23

FG Pct: Notre Dame 54.3, Seton Hall 34.5. <u>3-PT FG Pct</u>: Notre Dame 0.0, Seton Hall 36.4. FT Pct: Notre Dame 66.7, Seton Hall 78.3. <u>Turnovers</u>: Notre Dame 18, Seton Hall 23. <u>Blocked</u> Shots: Notre Dame 3 (Solomon 2), Seton Hall 3 (Womack 2). <u>Steals</u>: Notre Dame 6 (Bruszewski 2), Seton Hall 5 (Williams 3). <u>Attendance</u>: 775.

NOTES: Notre Dame earns the 650th victory in the 32-year history of Irish women's basketball ... Notre Dame's 12-1 start matches the second-best 13-game debutin school history (also achieved in 2004-05 and last year), exceeded only by a 13-0 start in 2000-01 ... the Irish now have won 10 of their 14 BIG EAST Conference also have won its last three BIG EAST lidlifters, all on the road, including two at Seton Hall (64-61 in 2007 and 66-60 in 2009)... the Irish improve to 17-4 all-time against Seton Hall and have won five of their last six games against the Pirates ... the close outcome should come as no surprise — six of the past nine series games between Notre Dame and SHU have been decided by six points or fewer; in addition, the past five meetings at Walsh Gymnasium also have had margins of six points or fewer ... the Irish had three double-figure scorers for the 12th time this season (12-0 record)

... Notre Dame led at halftime for the 11th time this season (10-1 record) ... the Irish shot better than 50 percent from the floor for the third time this season and first since Nov. 25 vs. Georgia Southern (.561) ... freshman forward Erica Solomon scored in double figures for the fifth time this season and first since Dec. 2 at Eastern Michigan (12 points) ... junior guard Ashley Barlow returned to double figures for the eighth time this season, but the first since Dec. 13 at Valparaiso.



# **\*1 Erica Solomon**

## Forward • 6-2 • Fr.-HS • Oak Park, Mich. (Detroit Country Day School)

## **Did You Know?**

- Nickname is "Rock" after her middle name (Raquel).
- Graduated from same high school that produced NBA standouts Chris Webber and Shane Battier, as well as former Irish All-America women's soccer player/current U.S. National Team member Kate (Sobrero) Markgraf, among others.
- One of six Irish basketball players who also competed in another sport in high school was a successful high jumper, setting school record in the event (5 ft., 6 in.).

## 2008-09 Highlights

- Has appeared in all 13 games this season, averaging 7.8 points and 4.5 rebounds per game (third on team in latter category), along with .500 field goal percentage ... leads team and is seventh in BIG EAST in blocked shots (1.54 bpg.) ... also has attempted team-high 48 free throws.
- Made college debut in State Farm Tip-Off Classic at No. 24/22 LSU, chalking up six points in 11 minutes.
- Turned in "point-a-minute" performance in third collegiate game at Boston College, finishing with season-high 15 points (5-5 FG, 5-7 FT) in just 14 minutes.
- Played 19 minutes vs. Georgia Southern (12 points, season-high 6-9 FT) and five rebounds.
- Tossed in 12 points (5-8 FG) in 19 minutes against #24 Michigan State.
- Extended double-digit scoring streak to four games with 12 points (6-10 FT) at Eastern Michigan, adding season highs of nine rebounds and four blocks.
- Grabbed eight rebounds against #17/20 Purdue.
- Collected five points, seven rebounds, three blocks and season-high three steals at Valparaiso; had layup, two blocks and key steal in final five minutes to help preserve win.
- Picked up six points and five rebounds in win over Loyola-Chicago.
- Played key role in win at #20/19 Vanderbilt with eight points (4-4 FG) and seven rebounds in 21 minutes off the bench; also blocked potential game-tying shot with 49 seconds left and came up with rebound, allowing Irish to come down and hit important insurance bucket.
- Scored 13 points (5-6 FG) in season-high 24 minutes of BIG EAST debut at Seton Hall.



## Career Highs Points

Career.... 15 at Boston College (11/23/08)

Rebounds Career....9 at Eastern Michigan (12/2/08)

Assists Career.....2, four times (MR: at Vanderbilt, 12/30/08)

Field Goals Career.....5, three times (MR: at Seton Hall, 1/3/09)

Field Goal Attempts Career....9, twice (MR: at Michigan (12/10/08)

Three-Point Field Goals Career.....None

Three-Point Field Goal Attempts Career.....None

Free Throws Career....6, twice (MR: at EMU, 12/2/08)

Free Throw Attempts Career....10 at Eastern Michigan (12/2/08)

Steals Career......3 at Valparaiso (12/13/08)

Blocked Shots Career....4 at Eastern Michigan (12/2/08)

Minutes Played Career......24 at Seton Hall (1/3/09)

## Miscellaneous

 Double-doubles
 0/0

 Double-figure scoring games.
 5/5

 20-point games.
 0/0

 Double-figure rebound games.
 0/0

 5-block games.
 0/0

 5-steal games.
 0/0

 (noted in season/career format)
 0/0

## **Solomon's Career Statistics**

Season	GP-GS	MinAvg.	FG-FGA	Pct.	3FG-3FGA	Pct.	FT-FTA	Pct.	Off	Def	Tot	Avg.	PF-DQ	Α	т	в	s	Pts	Avg.
2008-09	13-0	231-17.8	35-70	.500	0-0	.000	31-48	.646	26	32	58	4.5	26-0	11	21	20	9	101	7.8
TOTALS	13-0	231-17.8	35-70	.500	0-0	.000	31-48	.646	26	32	58	4.5	26-0	11	21	20	9	101	7.8

## 2008-09 Game-By-Game Statistics — Erica Solomon

Date Opponent	Min	FG-FGA	3FG-FGA	FT-FTA	Off	Def	Tot	PF	Α	то	Blk	Stl	Pts
N16 @ #24/22 LSU1	11	1-3	0-0	4-6	1	1	2	3	0	1	1	1	6
N19 Evansville	15	2-3	0-0	0-0	1	2	3	3	2	0	1	1	4
N23 @ Boston College	14	5-5	0-0	5-7	0	1	1	0	1	1	1	0	15
N25 Georgia Southern	19	3-4	0-0	6-9	1	4	5	2	0	1	2	1	12
N29 #24/rv Michigan State	19	5-8	0-0	2-4	1	3	4	3	2	0	2	1	12
D2 @ Eastern Michigan	23	3-9	0-0	6-10	5	4	9	2	2	4	4	0	12
D7 #17/20 Purdue	19	0-7	0-0	0-0	4	4	8	2	0	2	1	0	0
D10 @ Michigan	14	4-9	0-0	0-0	2	0	2	0	0	1	0	1	8
D13 @ Valparaiso	23	2-8	0-0	1-1	3	4	7	2	0	3	3	3	5
D20 Loyola-Chicago	17	1-3	0-0	4-4	3	2	5	1	0	1	0	0	6
D28 @ Charlotte	12	0-1	0-0	0-0	1	1	2	1	1	1	2	0	0
D30 @ #20/19 Vanderbilt	21	4-4	0-0	0-1	3	4	7	3	2	2	1	0	8
J3 • @ Seton Hall	24	5-6	0-0	3-6	1	2	3	4	1	4	2	1	13

J6 • @ DePaul • = indicates BIG EAST Conference game // ^ = indicates game started 1 = State Farm Tip-Off Classic (Baton Rouge, La.)

## Solomon in the BIG EAST Conference

Season	GP-GS	MinAvg.	FG-FGA	Pct.	3FG-3FGA	Pct.	FT-FTA	Pct.	Off	Def	Tot	Avg.	PF-DQ	Α	т	в	s	Pts	Avg.
2008-09	1-0	24-24.0	5-6	.833	0-0	.000	3-6	.500	1	2	3	3.0	4-0	1	4	2	1	13	13.0
TOTALS	1-0	24-24.0	5-6	.833	0-0	.000	3-6	.500	1	2	3	3.0	4-0	1	4	2	1	13	13.0

# **\*10 Kellie Watson**

Forward • 6-2 • Fr.-HS • Ionia, Mich. (Ionia HS)

## Awards/Honors

• BIG EAST Freshman of the Week (Dec. 1, Dec. 8)

## **Did You Know?**

- Reigning Michigan Miss Basketball, the first to ever attend Notre Dame although the Irish had 14 Michigan natives on their all-time roster prior to this season, the highest any of them had ever finished in the Miss Basketball balloting (1981-2007) was third by Kathy Barron (1983) and Jeannine Augustin (1992); ironically, Watson's fellow Irish freshman, Erica Solomon finished second in last year's Michigan Miss Basketball voting.
- One of six Irish basketball players who also competed in another sport in high school was two-time all-state softball player who set school single-season records for doubles (86) and triples (27), while leading team to a regional title.

## 2008-09 Highlights

- Has appeared in all 13 games this season, averaging 5.8 points and 3.1 rebounds per game ... tied for 14th in BIG EAST with .378 three-point field goal percentage.
- Saw action in first college game, playing final minute of State Farm Tip-Off Classic victory at No. 24/22 LSU.
- Collected three points and season highs of two assists, two blocks and two steals in home opener vs. Evansville.
- Scored seven points against Georgia Southern.
- Exploded for season-high 18 points (6-9 3FG) in 20 minutes vs. #24 Michigan State, canning first five three-pointers of game (last three in span of 1:32); six three-pointers tied the Notre Dame Joyce Center record (most by an Irish player in five years) and were two off the school record ... also grabbed season-high six rebounds against MSU.
- Registered 13 points (4-6 FG, 3-4 3FG) and season-high-tying six rebounds against #17/20 Purdue ... keyed first-half surge with three triples in 4:17 span to close period.
- Hit three-pointer with 3:24 left in overtime to give Irish lead at Michigan.
- Tallied nine points and five rebounds in season-high 27 minutes vs. Loyola-Chicago.
- Ignited 22-0 second-half run in comeback win at #20/19 Vanderbilt with pair of three-pointers (her only two baskets of the game).



## Career Highs

Points Career....18 vs. Michigan St. (11/29/08)

Rebounds Career....6, twice (MR: vs. Purdue, 12/7/08)

Assists Career....2, five times (MR: at Seton Hall, 1/3/09)

Field Goals Career.....6 vs. Michigan St. (11/29/08)

Field Goal Attempts Career.... 12 vs. Loyola-Chi. (12/20/08)

Three-Point Field Goals Career.....6 vs. Michigan St. (11/29/08) (tied ND Joyce Center record)

Three-Point Field Goal Attempts Career.....9 vs. Michigan St. (11/29/08)

Free Throws Career..... 4 vs. Loyola-Chi. (12/20/08)

Free Throw Attempts Career...... 6 vs. Loyola-Chi. (12/20/08)

Steals Career....2, twice (MR: vs. Loyola-Chi., 12/20/08)

Blocked Shots Career...... 2 vs. Evansville (11/19/08)

Minutes Played Career.... 27 vs. Loyola-Chi. (12/20/08)

## **Miscellaneous**

Double-doubles	0/0
Double-figure scoring games	2/2
20-point games	0/0
Double-figure rebound games	0/0
5-assist games	0/0
5-steal games	0/0
(noted in season/career format)	

## Watson's Career Statistics

Season	GP-GS	MinAvg.	FG-FGA	Pct.	3FG-3FGA	Pct.	FT-FTA	Pct.	Off	Def	Tot	Avg.	PF-DQ	A	т	в	s	Pts	Avg.
2008-09	13-0	220-16.9	23-72	.319	17-45	.378	13-20	.650	10	30	40	3.1	16-1	11	19	8	8	76	5.8
TOTALS	13-0	220-16.9	23-72	.319	17-45	.378	13-20	.650	10	30	40	3.1	16-1	11	19	8	8	76	5.8

## 2008-09 Game-By-Game Statistics — Kellie Watson

Date Opponent	Min	FG-FGA	3FG-FGA	FT-FTA	Off	Def	Tot	PF	Α	то	Blk	Stl	Pts
N16 @ #24/22 LSU1	1	0-0	0-0	0-0	0	0	0	0	0	0	0	0	0
N19 Evansville	13	1-8	1-4	0-0	2	0	2	1	2	1	2	2	3
N23 @ Boston College	12	1-2	0-0	1-2	0	3	3	1	0	1	0	1	3
N25 Georgia Southern	20	3-7	1-2	0-0	0	2	2	2	1	2	0	0	7
N29 #24/rv Michigan State	20	6-10	6-9	0-0	1	5	6	1	2	2	0	1	18
D2 @ Eastern Michigan	10	1-1	1-1	2-4	0	3	3	5	0	0	1	0	5
D7 #17/20 Purdue	24	4-6	3-4	2-2	2	4	6	0	0	0	1	1	13
D10 @ Michigan	18	1-4	1-2	0-0	0	1	1	1	0	4	1	0	3
D13 @ Valparaiso	19	0-5	0-3	1-2	0	2	2	2	0	2	1	0	1
D20 Loyola-Chicago	27	2-12	1-7	4-6	1	4	5	2	0	3	0	2	9
D28 @ Charlotte	18	1-5	1-4	1-2	1	1	2	0	2	1	1	0	4
D30 @ #20/19 Vanderbilt	20	2-7	2-6	0-0	2	2	4	0	2	1	1	0	6
J3 • @ Seton Hall	18	1-5	0-3	2-2	1	3	4	1	2	2	0	1	4

J6 • @ DePaul • = indicates BIG EAST Conference game // ^ = indicates game started 1 = State Farm Tip-Off Classic (Baton Rouge, La.)

## Watson in the BIG EAST Conference

Season	GP-GS	MinAvg.	FG-FGA	Pct.	3FG-3FGA	Pct.	FT-FTA	Pct.	Off	Def	Tot	Avg.	PF-DQ	Α	т	в	s	Pts	Avg.
2008-09	1-0	18-18.0	1-5	.200	0-3	.000	2-2	1.000	1	3	4	4.0	1-0	2	2	0	1	4	4.0
TOTALS	1-0	18-18.0	1-5	.200	0-3	.000	2-2	1.000	1	3	4	4.0	1-0	2	2	0	1	4	4.0

# **\*12 Fraderica Miller**

## Guard • 5-10 • Fr.-HS • Ellenwood, Ga. (The Marist School)

## **Did You Know?**

- First name is pronounced "fruh-DARE-uh-kuh" ... nickname is "Fred".
- Was a rare spring signee, the first for Notre Dame since Breona Gray committed to the Irish in the spring of 2003 out of Las Vegas' Bishop Gorman High School.
- One of six Irish basketball players who also competed in another sport in high school ran track & field, competing primarily in sprints (100m/200m/400m).

## 2008-09 Highlights

- Has appeared in eight games this season, averaging 1.6 points, 0.6 rebounds and 1.0 steals per game.
- Saw limited action in first two road games at #24/22 LSU and Boston College, notching a steal at BC.
- Scored first career points on breakaway layup and added a steal vs. Evansville.
- Played 10 minutes vs. Georgia Southern, chalking up two points and picking up a steal for third consecutive game.
- Had steal and score in win at Eastern Michigan.
- Turned in best effort of season to date against Loyola-Chicago with personal bests of seven points (3-5 FG), five rebounds, three steals and two assists in 17 minutes.
- Gave Irish spark off the bench at #20/19 Vanderbilt with steal late in first half.



## Career Highs

Points Career...... 7 vs. Loyola-Chi. (12/20/08)

Rebounds Career..... 5 vs. Loyola-Chi. (12/20/08)

Assists Career..... 2 vs. Loyola-Chi. (12/20/08)

Field Goals Career..... 3 vs. Loyola-Chi. (12/20/08)

Field Goal Attempts Career......5 vs. Loyola-Chi. (12/20/08)

Three-Point Field Goals Career.....None

Three-Point Field Goal Attempts Career.....None

Free Throws Career.....1 vs. Loyola-Chi. (12/20/08)

Free Throw Attempts Career.....5 vs. Loyola-Chi. (12/20/08)

Steals Career...... 3 vs. Loyola-Chi. (12/20/08)

Blocked Shots

Career.....None

Minutes Played Career.... 17 vs. Loyola-Chi. (12/20/08)

## **Miscellaneous**

Double-doubles	0/0
Double-figure scoring games	0/0
20-point games	0/0
Double-figure assist games	0/0
5-assist games	0/0
5-steal games	0/0
(noted in season/career format)	

## **Miller's Career Statistics**

Season	GP-GS	MinAvg.	FG-FGA	Pct.	3FG-3FGA	Pct.	FT-FTA	Pct.	Off	Def	Tot	Avg.	PF-DQ	Α	т	в	s	Pts	Avg.
2008-09	8-0	46-5.8	6-8	.750	0-0	.000	1-5	.200	3	2	5	0.6	11-0	2	3	0	8	13	1.6
TOTALS	8-0	46-5.8	6-8	.750	0-0	.000	1-5	.200	3	2	5	0.6	11-0	2	3	0	8	13	1.6

## 2008-09 Game-By-Game Statistics — Fraderica Miller

Min	FG-FGA	3FG-FGA	FT-FTA	Off	Def	Tot	PF	Α	то	Blk	Stl	Pts
1	0-0	0-0	0-0	0	0	0	0	0	0	0	0	0
4	1-1	0-0	0-0	0	0	0	0	0	0	0	1	2
4	0-0	0-0	0-0	0	0	0	2	0	1	0	1	0
10	1-1	0-0	0-0	0	0	0	3	0	1	0	1	2
	Did not play	У										
4	1-1	0-0	0-0	0	0	0	1	0	0	0	1	2
	Did not play	У										
	Did not play	У										
	Did not play	у										
17	3-5	0-0	1-5	3	2	5	4	2	1	0	3	7
	Did not play	у										
4	0-0	0-0	0-0	0	0	0	1	0	0	0	1	0
2	0-0	0-0	0-0	0	0	0	0	0	0	0	0	0
	1 4 10 4 17 4	1         0-0           4         1-1           4         0-0           10         1-1           Did not pla           4         1-1           Did not pla           17         3-5           Did not pla           4         0-0	1         0-0         0-0           4         1-1         0-0           4         0-0         0-0           10         1-1         0-0           Did not play         0-0         0-0           10         1-1         0-0           Did not play         0-0         0-0           17         3-5         0-0           Did not play         0-0         0-0	1         0-0         0-0         0-0           4         1-1         0-0         0-0           4         0-0         0-0         0-0           10         1-1         0-0         0-0           Did not play	1         0-0         0-0         0-0         0           4         1-1         0-0         0-0         0           4         0-0         0-0         0-0         0           10         1-1         0-0         0-0         0           Did not play	1       0-0       0-0       0-0       0         4       1-1       0-0       0-0       0       0         4       0-0       0-0       0-0       0       0         10       1-1       0-0       0-0       0       0         Did not play	1       0-0       0-0       0       0       0         4       1-1       0-0       0-0       0       0       0         4       0-0       0-0       0-0       0       0       0         10       1-1       0-0       0-0       0       0       0         Did not play	1       0-0       0-0       0       0       0       0         4       1-1       0-0       0-0       0       0       0       0         4       0-0       0-0       0-0       0       0       0       2         10       1-1       0-0       0-0       0       0       0       3         Did not play	1       0-0       0-0       0       0       0       0       0         4       1-1       0-0       0-0       0       0       0       0       0         4       0-0       0-0       0-0       0       0       0       2       0         10       1-1       0-0       0-0       0       0       0       3       0         Did not play	1       0-0       0-0       0       0       0       0       0       0       0         4       1-1       0-0       0-0       0       0       0       0       0       0       0         4       0-0       0-0       0-0       0       0       0       2       0       1         10       1-1       0-0       0-0       0       0       0       3       0       1         Did not play	1       0-0       0-0       0 <td>1       0-0       0-0       0       0       0       0       0       0       0       0       0       0       0       0       0       0       0       0       1         4       0-0       0-0       0-0       0       0       0       0       0       0       0       1       0       1         4       0-0       0-0       0-0       0       0       0       3       0       1       0       1         10       1-1       0-0       0-0       0       0       0       3       0       1       0       1         Did not play      </td>	1       0-0       0-0       0       0       0       0       0       0       0       0       0       0       0       0       0       0       0       0       1         4       0-0       0-0       0-0       0       0       0       0       0       0       0       1       0       1         4       0-0       0-0       0-0       0       0       0       3       0       1       0       1         10       1-1       0-0       0-0       0       0       0       3       0       1       0       1         Did not play

J6 • @ DePaul • = indicates BIG EAST Conference game // ^ = indicates game started 1 = State Farm Tip-Off Classic (Baton Rouge, La.)

## Miller in the BIG EAST Conference

Season	GP-GS	MinAvg.	FG-FGA	Pct.	3FG-3FGA	Pct.	FT-FTA	Pct.	Off	Def	Tot	Avg.	PF-DQ	Α	т	в	s	Pts	Avg.
2008-09	1-0	2-2.0	0-0	.000	0-0	.000	0-0	.000	0	0	0	0.0	0-0	0	0	0	0	0	0.0
TOTALS	1-0	2-2.0	0-0	.000	0-0	.000	0-0	.000	0	0	0	0.0	0-0	0	0	0	0	0	0.0

## **\*14 Devereaux Peters**

Forward • 6-2 • So.-1V • Chicago, Ill. (Fenwick HS)

## **Did You Know?**

• First name is pronounced "DEV-er-OH" ... nickname is "Dev".

- Has a 77-inch (6-foot-5) wingspan which, if turned vertically, would be taller than any player on Irish roster (junior center Erica Williamson is 6-foot-4); in fact, only one BIG EAST Conference player is taller than Peters' wingspan — Pittsburgh freshman center Shawnice "Pepper" Wilson stands 6-foot-6.
- Peters' alma mater, Fenwick High School in Oak Park, III., holds a special place in Notre Dame athletics history, having produced numerous Irish greats in several sports — the most notable is 1953 Heisman Trophy John Lattner.
- One of two Irish players who had an uncle play professional football Peters' uncle, Tom Seabron, played linebacker at Michigan and was a fifth-round draft pick of the San Francisco 49ers in 1979; Ashley Barlow's uncle, Ron, was a fullback at Kansas State and was selected by the New York Jets in the 1965 American Football League redshirt draft.

## 2008-09 Highlights

- Out for season (torn ACL left knee).
- Appeared in three games (one start) this season, averaging 7.3 points and 4.3 rebounds per game with .688 field goal percentage and six blocks (2.0 per game).
- Made successful return from April 2008 knee surgery (torn ACL) in season opener at No. 24/22 LSU, coming off bench to play 28 minutes, notching 12 points (6-7 FG), team-high six rebounds, three blocks and three steals.
- Earned starting nod for home opener vs. Evansville, registering six points and four rebounds in 17 minutes.
- Collected four points, three rebounds, two blocks and two steals in only 16 minutes at Boston College ...injured left knee at 13:04 of first half (four minutes after entering), but feeling little discomfort, returned to play 12 minutes later in game.
- Upon returning to South Bend, underwent MRI which discovered a torn ACL in her left knee, an injury that will sideline her for the remainder of the 2008-09 season ... she is expected to petition for an NCAA hardship waiver (having played less than 30 percent of her team's regular-season games), and if granted, she would retain three years of eligibility.



## **Career Highs** Points Career...... 15 vs. Villanova (1/16/08) Rebounds Career..... 12 vs. Connecticut (1/27/08) Assists Career....4 vs. Saint Francis-Pa. (12/29/07) Field Goals Career.... 6, three times (MR: at LSU, 11/16/08) **Field Goal Attempts** Career...... 15 at Maryland (11/16/07) **Three-Point Field Goals** Career.....None **Three-Point Field Goal Attempts** Career.....None Free Throws Career......8 at Richmond (1/2/08) Free Throw Attempts Career.....10 at Richmond (1/2/08) Steals Career.....7 vs. Villanova (1/16/08) Blocked Shots Career...... 5 vs. Miami-Ohio (11/9/07) **Minutes Played** Career...... 34 at Maryland (11/16/07) Miscellaneous

Double-doubles	. 0/1
Double-figure scoring games	1/15
20-point games	. 0/0
Double-figure rebound games	0/1
5-block games	. 0/1
5-steal games	0/1
(noted in season/career format)	

## **Peters' Career Statistics**

Season	GP-GS	MinAvg.	FG-FGA	Pct.	3FG-3FGA	Pct.	FT-FTA	Pct.	Off	Def	Tot	Avg.	PF-DQ	Α	т	в	s	Pts	Avg.
2007-08	23-2	468-20.3	82-157	.522	0-0	.000	42-56	.750	57	72	129	5.6	78-5	23	40	45	39	206	9.0
2008-09	3-1	61-20.3	11-16	.688	0-0	.000	0-3	.000	3	10	13	4.3	6-0	5	4	6	5	22	7.3
TOTALS	26-3	529-20.3	93-173	.538	0-0	.000	42-59	.712	60	82	142	5.5	84-5	28	44	51	44	228	8.8

## 2008-09 Game-By-Game Statistics — Devereaux Peters

Date Opponent	Min	FG-FGA	3FG-FGA	FT-FTA	Off	Def	Tot	PF	Α	то	Blk	Stl	Pts
N16 @ #24/22 LSU1	28	6-7	0-0	0-3	2	4	6	2	2	2	3	3	12
N19 Evansville^	17	3-5	0-0	0-0	1	3	4	3	1	1	1	0	6
N23 @ Boston College	16	2-4	0-0	0-0	0	3	3	1	2	1	2	2	4
N25 Georgia Southern	Did	Did not play (injured)											
N29 #24/rv Michigan State	Did	not play (in	ured)										
D2 @ Eastern Michigan	Did	not play (inj	ured)										
D7 #17/20 Purdue	Did	Did not play (injured)											
D10 @ Michigan	Did	not play (in	ured)										
D13 @ Valparaiso	Did	not play (in	ured)										
D20 Loyola-Chicago	Did	not play (in	ured)										
D28 @ Charlotte	Did not play (injured)												
D30 @ #20/19 Vanderbilt	Did	not play (in	ured)										
J3 • @ Seton Hall	Did	not play (in	jured)										

J6 • @ DePaul • = indicates BIG EAST Conference game // ^ = indicates game started 1 = State Farm Tip-Off Classic (Baton Rouge, La.)

Peters	in the	<b>BIG E</b>	AST Co	onference
--------	--------	--------------	--------	-----------

Season 2007-08	<b>GP-GS</b> 9-2	<b>MinAvg.</b> 161-17.9	<b>FG-FGA</b> 30-58	<b>Pct.</b> .517	<b>3FG-3FGA</b> 0-0	<b>Pct.</b> .000	<b>FT-FTA</b> 22-29	<b>Pct.</b> .759	<b>Off</b> 18	<b>Def</b> 34	<b>Tot</b> 52	<b>Avg.</b> 5.8	<b>PF-DQ</b> 37-4	<b>A</b> 8	<b>T</b> 15	<b>B</b> 13	<b>S</b> 16	<b>Pts</b> 82	<b>Avg.</b> 9.1
2007-00	5-2		Vill not play			.000	22-25	.755	10	04	52	5.0	57-4	0	15	10	10	02	5.1
TOTALS	9-2	161-17.9	30-58	.517	0-0	.000	22-29	.759	18	34	52	5.8	37-4	8	15	13	16	82	9.1

# **\*20 Ashley Barlow**

Guard • 5-9 • Jr.-2V • Indianapolis, Ind. (Pike HS)

## **Awards/Honors**


- Naismith Trophy Watch List
- BIG EAST Weekly Honor Roll (Nov. 24)

## **Did You Know?**

- One of three captains for Notre Dame this year (along with Lindsay Schrader and Melissa Lechlitner); all three were selected through a vote of their teammates in the offseason.
- Worked diligently during the summer to sharpen her perimeter shooting skills (more range and quicker release), spending early part of offseason in hometown of Indianapolis ... worked out with several elite-level players from the area including 2008 first-round NBA draft pick George Hill of the San Antonio Spurs (who played his college ball at IUPUI).
- Pictured on Midwest regional cover of Sports Illustrated's 2008-09 College Basketball Preview issue, along with Irish men's basketball sharpshooting senior guard Kyle McAlarney; Notre Dame was one of six schools to have both its teams featured on the regional covers, along with Connecticut, Pittsburgh, North Carolina, Oklahoma and Arizona State.

## 2008-09 Highlights

- Has appeared in 11 games (10 starts) this year, standing second on team in scoring (12.5 ppg.) and rebounding (5.2 rpg.), along with a team-high 2.55 steals per game ... ranks 26th in BIG EAST in scoring, sixth in steals (also 22nd in NCAA as of Dec. 22) and second in free throw percentage (team-best .893).
- Scored game-high 19 points (7-13 FG, 2-4 3FG) in State Farm Tip-Off Classic win at No. 24/22 LSU, including 10 in 14-4 Irish run early in second half.
- Took game-high scoring honors in home opener vs. Evansville, ending up with 19 points (3-5 3FG), six rebounds and four steals.
- Posted balanced effort at Boston College, chalking up 10 points (4-5 FG, 2-2 3FG) and career highs of seven steals and six assists (tied).
- Contributed 13 points and game-high eight rebounds in win over Georgia Southern.
- Stuffed stat sheet against #24 Michigan State to the tune of 14 points, career-high-tying six assists, five rebounds and three steals in career-high-tying 38 minutes ... sidelined in final minute of play after taking knee to head during loose-ball scramble.
- Did not play against Eastern Michigan and #17/20 Purdue while recovering from knock to head vs. Michigan State.
- Returned to action in a reserve role at Michigan, coming off bench to register team highs of 14 points (7-13 FG), five rebounds and four steals.
- Back in starting lineup at Valparaiso, tallying 15 points (6-11 FG) in career-high-tying 38 minutes; put Irish ahead to stay on jumper in lane with 5:18 left and rattled home a three-pointer at 4:31 mark as part of game-ending 13-5 run.
- Able to gain significant rest vs. Loyola-Chicago, playing season-low 23 minutes and collecting eight points, five rebounds and four assists; had 12-game double-figure scoring streak snapped (first single-digit scoring day since March 1, 2008, vs. Seton Hall (six points)).
   Collected conserve high pine rebounds at #20(10 Vanderbilt)
- Collected season-high nine rebounds at #20/19 Vanderbilt.
- Scored team-high 14 points in BIG EAST opener at Seton Hall, including key foul-line jumper with 1:36 left and two free throws with 22.5 seconds left, both with ND up two.



## Career Highs Points

Career......23 vs. DePaul (1/22/08)

Rebounds Career..... 12 vs. SMU (3/23/08)

Assists Career....6, four times (MR: vs. MSU, 11/29/08)

Field Goals Career....8, three times (MR: vs. DePaul, 1/22/08)

Field Goal Attempts Career..... 18 vs. Evansville (11/19/08)

Three-Point Field Goals Career.... 3, eight times (MR: vs. Evansville, 11/19/08)

Three-Point Field Goal Attempts Career....10 vs. Michigan St. (11/29/08)

Free Throws Career.... 13 vs. Prairie View (12/28/06)

Free Throw Attempts Career.... 13 vs. Prairie View (12/28/06)

Steals Career....7 at Boston College (11/23/08)

Blocked Shots Career....1, six times (MR: at Michigan, 12/10/08)

Minutes Played Career.... 38, three times (MR: at Valparaiso, 12/13/08)

## <u>Miscellaneous</u>

Double-doubles	0/4
Double-figure scoring games	. 8/44
20-point games	0/6
Double-figure rebound games	0/5
5-assist games	2/4
5-steal games	1/6
(noted in season/career format)	

## **Barlow's Career Statistics**

	Season	GP-GS	MinAvg.	FG-FGA	Pct.	3FG-3FGA	Pct.	FT-FTA	Pct.	Off	Def	Tot	Avg.	PF-DQ	Α	т	в	S	Pts	Avg.
	2006-07	32-3	810-25.3	110-254	.433	19-58	.328	90-109	.826	79	94	173	5.4	80-3	61	70	3	63	329	10.3
	2007-08	34-32	898-26.4	136-290	.469	27-89	.303	111-138	.804	64	95	159	4.7	86-2	64	60	2	68	410	12.1
	2008-09	11-10	357-32.5	51-118	.432	11-36	.306	25-28	.893	17	40	57	5.2	18-0	32	30	1	28	138	12.5
1	TOTALS	77-45	2065-26.8	297-662	.449	57-183	.311	226-275	.822	160	229	389	5.1	184-5	157	160	6	159	877	11.4

## 2008-09 Game-By-Game Statistics — Ashley Barlow

Date Opponent	Min	FG-FGA	3FG-FGA	FT-FTA	Off	Def	Tot	PF	Α	то	Blk	Stl	Pts
N16 @ #24/22 LSU^1	35	7-13	2-4	3-4	0	5	5	2	0	4	0	2	19
N19 Evansville <sup>^</sup>	31	7-18	3-5	2-2	2	4	6	1	0	1	0	4	19
N23 @ Boston College^	26	4-5	2-2	0-0	1	1	2	1	6	2	0	7	10
N25 Georgia Southern^	25	5-9	1-3	2-2	2	6	8	0	2	1	0	1	13
N29 #24/rv Michigan State^	38	4-16	2-10	4-5	3	2	5	3	6	2	0	3	14
D2 @ Eastern Michigan	Did	not play (inj	ured)										
D7 #17/20 Purdue	Did	not play (inj	ured)										
D10 @ Michigan	37	7-13	0-1	0-0	3	2	5	3	3	2	1	4	14
D13 @ Valparaiso^	38	6-11	1-3	2-3	1	2	3	0	1	4	0	2	15
D20 Loyola-Chicago^	23	2-6	0-0	4-4	2	3	5	1	4	2	0	2	8
D28 @ Charlotte^	34	2-7	0-3	2-2	0	5	5	3	4	4	0	2	6
D30 @ #20/19 Vanderbilt^	35	2-11	0-4	2-2	3	6	9	2	4	5	0	0	6
J3 • @ Seton Hall^	35	5-9	0-1	4-4	0	4	4	2	2	3	0	1	14

J6 • @ DePaul • = indicates BIG EAST Conference game // ^ = indicates game started 1 = State Farm Tip-Off Classic (Baton Rouge, La.)

## **Barlow in the BIG EAST Conference**

Season	GP-GS	MinAvg.	FG-FGA	Pct.	3FG-3FGA	Pct.	FT-FTA	Pct.	Off	Def	Tot	Avg.	PF-DQ	Α	т	в	S	Pts	Avg.
2006-07	16-2	408-25.5	62-137	.453	13-34	.382	35-49	.714	34	44	78	4.9	44-2	29	36	1	26	172	10.8
2007-08	16-14	433-27.1	55-133	.414	10-40	.250	55-69	.797	33	42	75	4.7	44-1	30	35	2	31	175	10.9
2008-09	1-1	35-35.0	5-9	.556	0-1	.000	4-4	1.000	0	4	4	4.0	2-0	2	3	0	1	14	14.0
TOTALS	33-17	876-26.5	122-279	.437	23-75	.307	94-122	.770	67	90	157	4.8	90-3	61	74	3	58	361	10.9

# **\*21 Natalie Novosel**

## Guard • 5-11 • Fr.-HS • Lexington, Ky. (Lexington Catholic HS)

## **Awards/Honors**

BIG EAST Freshman of the Week (Dec. 29)

## **Did You Know?**

- Last name is pronounced "NO-vuh-sell" ... nickname is "Nasty", coined during her high school career, both for her determination and gritty demeanor on the court and her ability to make extraordinary (aka "nasty") plays look routine.
- She is the first Irish women's basketball player ever to come from the state of Kentucky
  ... she shares the same prep alma mater as former Notre Dame men's basketball player
  David Graves (1999-2002).
- Has two siblings who also are currently playing college basketball older sister, Shannon, is a senior all-conference center at the University of Evansville (whom the Irish defeated on Nov. 19), while twin brother, Nathan, is a freshman forward at the University of Rochester (N.Y.).

## 2008-09 Highlights

- Has appeared in all 13 games this season, averaging 6.2 points and 2.8 rebounds per game.
- Made college debut in State Farm Tip-Off Classic at No. 24/22 LSU, playing 17 minutes and notching two points and two rebounds.
- Tallied six points and season-high four assists in season-best 21 minutes of home opener vs. Evansville.
- Tossed in seven points (3-4 FG) at Boston College.
- Added seven points (5-6 FT) and four rebounds against Georgia Southern.
- Led the way to victory at Eastern Michigan with season highs of 18 points (6-10 FG), eight rebounds and four assists in 33 minutes.
- Shared game-high scoring honors against Loyola-Chicago with 13 points (5-8 FG), while adding three assists and three steals.
- Posted second consecutive double-figure scoring game at Charlotte, coming off bench to notch 12 points (4-8 FG) and season-high four steals.
- Registered first perfect shooting game of her career in BIG EAST debut at Seton Hall, dodging foul trouble to score eight points (3-3 FG, 2-2 FT) in 17 minutes.
- Averaging 8.8 points with .542 field goal percentage (13-of-24) in past four games.

## Career Highs

Points Career.... 18 at Eastern Michigan (12/2/08)

Rebounds Career....8 at Eastern Michigan (12/2/08)

Assists Career....4, twice (MR: at EMU, 12/2/08)

Field Goals Career....6 at Eastern Michigan (12/2/08)

Field Goal Attempts Career.... 10 at Eastern Michigan (12/2/08)

Three-Point Field Goals Career....1 at Eastern Michigan (12/2/08)

Three-Point Field Goal Attempts Career....2, three times (MR: vs. Purdue, 12/7/08)

Free Throws Career....5, twice (MR: at EMU, 12/2/08)

Blocked Shots Career...... 1 vs. Evansville (11/19/08)

Minutes Played Career.... 33 at Eastern Michigan (12/2/08)

## **Miscellaneous**

Double-doubles	. 0/0
Double-figure scoring games	. 3/3
20-point games	. 0/0
Double-figure rebound games	. 0/0
5-assist games	. 0/0
5-steal games	. 0/0
(noted in season/career format)	

## **Novosel's Career Statistics**

Season	GP-GS	MinAvg.	FG-FGA	Pct.	3FG-3FGA	Pct.	FT-FTA	Pct.	Off	Def	Tot	Avg.	PF-DQ	Α	т	в	s	Pts	Avg.
2008-09	13-0	236-18.2	27-55	.491	1-9	.111	26-34	.765	18	18	36	2.8	19-0	20	27	1	13	81	6.2
TOTALS	13-0	236-18.2	27-55	.491	1-9	.111	26-34	.765	18	18	36	2.8	19-0	20	27	1	13	81	6.2

## 2008-09 Game-By-Game Statistics — Natalie Novosel

Date Opponent	Min	FG-FGA	3FG-FGA	FT-FTA	Off	Def	Tot	PF	Α	то	Blk	Stl	Pts
N16 @ #24/22 LSU1	17	0-0	0-0	2-2	1	1	2	1	0	3	0	0	2
N19 Evansville	21	3-7	0-2	0-0	2	1	3	1	4	0	1	0	6
N23 @ Boston College	17	3-4	0-0	1-2	0	2	2	1	2	1	0	1	7
N25 Georgia Southern	21	1-3	0-2	5-6	2	2	4	2	1	1	0	1	7
N29 #24/rv Michigan State	3	0-0	0-0	0-0	0	0	0	0	0	1	0	0	0
D2 @ Eastern Michigan	33	6-10	1-1	5-7	5	3	8	3	4	3	0	2	18
D7 #17/20 Purdue	12	1-5	0-2	2-2	0	1	1	0	1	2	0	2	4
D10 @ Michigan	19	0-2	0-0	2-2	0	1	1	1	0	1	0	0	2
D13 @ Valparaiso	7	0-0	0-0	0-0	0	2	2	1	1	1	0	0	0
D20 Loyola-Chicago	26	5-8	0-0	3-3	1	2	3	2	3	3	0	3	13
D28 @ Charlotte	30	4-8	0-1	4-8	4	1	5	2	2	5	0	4	12
D30 @ #20/19 Vanderbilt	13	1-5	0-1	0-0	2	1	3	1	0	3	0	0	2
J3 • @ Seton Hall	17	3-3	0-0	2-2	1	1	2	4	2	3	0	0	8

J6 • @ DePaul

• = indicates BIG EAST Conference game // ^ = indicates game started 1 = State Farm Tip-Off Classic (Baton Rouge, La.)

## **Novosel in the BIG EAST Conference**

Season	GP-GS	MinAvg.	FG-FGA	Pct.	3FG-3FGA	Pct.	FT-FTA	Pct.	Off	Def	Tot	Avg.	PF-DQ	Α	т	в	s	Pts	Avg.
2008-09	1-0	17-17.0	3-3	1.000	0-0	.000	2-2	1.000	1	1	2	2.0	4-0	2	3	0	0	8	8.0
TOTALS	1-0	17-17.0	3-3	1.000	0-0	.000	2-2	1.000	1	1	2	2.0	4-0	2	3	0	0	8	8.0

# **\*22 Brittany Mallory**

Guard • 5-10 • So.-1V • Baltimore, Md. (McDonogh School)

## **Did You Know?**

- Nickname is "Chip", which she gained during summer school prior to her freshman year

   its origin is a bit fuzzy and depends on which of her teammates you're talking to.
- Earned certificate of merit for participation in Notre Dame's Rosenthal Leadership Institute during the 2007-08 academic year.
- One of six Irish basketball players who also competed in another sport in high school was a two-time honorable mention All-America lacrosse midfielder and was named to the 2006 high school All-Tewaaraton Team; in fact, she was actively recruited by several Division I schools to play lacrosse, but chose to focus solely on basketball at Notre Dame.

## 2008-09 Highlights

- Out for season (torn ACL left knee) ... surgery scheduled for Jan. 6.
- Appeared in seven games (three starts, first of her career) this season, averaging 8.1 points, 3.3 rebounds and 2.9 assists per game ... also had 2.22 assist/turnover ratio.
- Delivered 11 points (5-10 FG) and career-high six assists in 20 minutes during home opener vs. Evansville.
- Had nearly perfect shooting day at Boston College (5-5 FG, 3-3 3FG, 1-2 FT), finishing with 14 points in 15 minutes.
- Poured in career-high 19 points (7-10 FG, 3-4 3FG) against Georgia Southern while also posting her third consecutive double-figure scoring game (longest streak of her young career).
- Made first career start at Eastern Michigan, finishing with three points in 15 minutes.
- Started against #17/20 Purdue and played (then) career-high 30 minutes, chalking up three points and five rebounds.
- Remained in starting lineup at Michigan, logging five points and five rebounds in careerbest 34 minutes ... suffered left knee injury 56 seconds into overtime and did not return.
- Upon returning to South Bend, underwent MRI which discovered a torn ACL in her left knee, an injury that will sideline her for the remainder of the 2008-09 season ... she is expected to petition for an NCAA hardship waiver (having played less than 30 percent of her team's regular-season games), and if granted, she would retain three years of eligibility.



## Career Highs

Points Career.... 19 vs. Ga. Southern (11/25/08)

Rebounds Career....7, twice (MR: vs. USF, 2/27/08)

Assists Career...... 6 vs. Evansville (11/19/08)

Field Goals Career....7 vs. Ga. Southern (11/25/08)

Field Goal Attempts Career......12 vs. Canisius (11/27/07)

Three-Point Field Goals Career.....4 vs. South Florida (2/27/08)

Free Throws Career......6 vs. Valparaiso (12/12/07)

Free Throw Attempts Career....6, twice (MR: vs. Providence, 1/30/08)

Steals Career......4 vs. Valparaiso (12/12/07)

Blocked Shots Career.... 1, three times (MR: at BC, 11/23/08)

Minutes Played Career........34 at Michigan (12/10/08)

## **Miscellaneous**

Double-doubles 0/	0
Double-figure scoring games 3/	/9
20-point games0/	0
Double-figure rebound games 0/	0
5-assist games 1/	/1
5-steal games0/	0
(noted in season/career format)	

## **Mallory's Career Statistics**

Season	GP-GS	MinAvg.	FG-FGA	Pct.	3FG-3FGA	Pct.	FT-FTA	Pct.	Off	Def	Tot	Avg.	PF-DQ	Α	т	в	S	Pts	Avg.
2007-08	33-0	533-16.2	64-187	.342	34-122	.279	46-57	.807	26	46	72	2.2	52-0	29	36	3	42	208	6.3
2008-09	7-3	154-22.0	21-45	.467	7-20	.350	8-13	.615	5	18	23	3.3	15-0	20	9	1	11	57	8.1
TOTALS	40-3	687-17.2	85-232	.366	41-142	.289	54-70	.771	31	64	95	2.4	67-0	49	45	4	53	265	6.6

## 2008-09 Game-By-Game Statistics — Brittany Mallory

_			_	-									
Date Opponent	Min	FG-FGA	3FG-FGA	FT-FTA	Off	Def	Tot	PF	Α	то	Blk	Stl	Pts
N16 @ #24/22 LSU1		Did not pla	y										
N19 Evansville	20	5-10	0-4	1-2	1	1	2	3	6	0	0	2	11
N23 @ Boston College	15	5-5	3-3	1-2	1	3	4	1	2	0	1	0	14
N25 Georgia Southern	24	7-10	3-4	2-3	0	2	2	3	3	3	0	2	19
N29 #24/rv Michigan State	16	1-4	0-2	0-0	1	1	2	3	2	0	0	2	2
D2 @ Eastern Michigan^	15	1-6	0-3	1-2	0	3	3	2	2	3	0	1	3
D7 #17/20 Purdue^	30	0-5	0-2	3-4	1	4	5	1	2	1	0	2	3
D10 @ Michigan^	34	2-5	1-2	0-0	1	4	5	2	3	2	0	2	5
D13 @ Valparaiso	Did	l not play (in	jured)										
D20 Loyola-Chicago	Did	l not play (in	jured)										
D28 @ Charlotte	Did	l not play (in	jured)										
D30 @ #20/19 Vanderbilt	Did	l not play (in	jured)										
J3 • @ Seton Hall	Did	l not play (in	jured)										
.l6 • @ DePaul													

<u>J6</u> • @ DePaul • = indicates BIG EAST Conference game // ^ = indicates game started 1 = State Farm Tip-Off Classic (Baton Rouge, La.)

## **Mallory in the BIG EAST Conference**

Season 2007-08	<b>GP-GS</b> 16-0	MinAvg. 246-15.4	<b>FG-FGA</b> 30-73	<b>Pct.</b> .411	<b>3FG-3FGA</b> 21-55	<b>Pct.</b> .382	<b>FT-FTA</b> 24-30	<b>Pct.</b> .800		<b>Def</b> 15	<b>Tot</b> 24	<b>Avg.</b> 1.5	<b>PF-DQ</b> 24-0	<b>A</b> 14	<b>T</b> 20	<b>B</b> 2	<b>S</b> 16	<b>Pts</b> 105	Avg. 6.6
2008-09	10-0		Vill not play			.002	24-00	.000	5	15	24	1.5	24-0	14	20	2	10	105	0.0
TOTALS	16-0	246-15.4	30-73	.411	21-55	.382	24-30	.800	9	15	24	1.5	24-0	14	20	2	16	105	6.6

## **\*23 Melissa Lechlitner**

Guard • 5-7 • Jr.-2V • Mishawaka, Ind. (South Bend St. Joseph's HS)

## **Did You Know?**

- Last name is pronounced "LECK-light-ner" ... nickname is "Lech".
- One of three captains for Notre Dame this year (along with Lindsay Schrader and Ashley Barlow); all three were selected through a vote of their teammates in the offseason.
- Selected to participate in Notre Dame's elite Academic Honors for Student-Athletes program, which pairs qualified student-athletes with faculty mentors in their chosen field of study (Lechlitner maintains a 3.413 cumulative GPA as a psychology major in Notre Dame's College of Arts and Letters).
- Verbally committed to attend Notre Dame midway through her sophomore season of high school (January 2004), a full 22 months before she actually signed her National Letter of Intent and 30 months before she crossed Indiana SR-933 from St. Joseph's High School (located across the southwest corner of the Notre Dame campus) to officially enroll in summer school at the University.

## 2008-09 Highlights

- Has started all 13 games this season, ranking third on team in scoring (10.8 ppg.) with team-high 2.77 assists per game and 1.29 assist/turnover ratio ... also shooting .435 from three-point line.
- Made first career start at point guard (second overall start) in season opener at No. 24/22 LSU, notching five assists and five rebounds.
- Tallied 11 points (5-9 FG) with four assists in home opener vs Evansville.
- Collected 15 points (6-13 FG) at Eastern Michigan.
- Led the way to victory over #17/20 Purdue with career-high 19 points (7-13 FG, 2-3 3FG) and four assists ... scored seven consecutive points in final 4:18 to keep Boilermakers at arm's length.
- Tossed in game-high 18 points at Valparaiso, including 12 in the second half, sparked by three consecutive jumpers in span of 1:20 midway through period; also played career-high 40 minutes, her first career complete game.
- Got some hard-earned rest against Loyola-Chicago, playing season-low 21 minutes, but still sharing game-high scoring honors with 13 points (6-6 FG), all in first half; perfect shooting day was best by Irish player since Dec. 4, 2005 (Lindsay Schrader went 6-6 at Wisconsin) and best at Joyce Center by ND player since Dec. 11, 2004 (Crystal Erwin went arena-record 9-9 against Washington).
- Notched 13 points at Charlotte; also had just one turnover in 36 minutes (came on offensive foul in opening three minutes of game).
- Had 11 points (seven in second half) at #20/19 Vanderbilt and hit critical insurance jumper with 1:53 remaining and Irish up by two.
- Scored nine points in BIG EAST opener at Seton Hall, including pivotal shot with 46.2 seconds left and Irish leading by one.
- Averaging 13.4 points and .500 field goal percentage (44-of-88) in past eight games.



## **Career Highs**

Points Career......19 vs. Purdue (12/7/08)

Rebounds Career.......... 6 vs. Syracuse (1/20/07)

Assists Career......9 vs. St. John's (1/16/07)

Field Goals Career.....7, three times (MR: at Valparaiso, 12/13/08)

Field Goal Attempts Career...... 16 at Valparaiso (12/13/08)

Three-Point Field Goals Career....3, twice (MR: vs. Syracuse, 1/20/07)

Three-Point Field Goal Attempts Career......7 vs. St. John's (1/16/07)

Free Throws Career.........8 at Providence (2/17/07)

Free Throw Attempts Career......9 at Providence (2/17/07)

Steals Career....4, twice (MR: vs. WKU, 11/13/07)

Blocked Shots Career......... 2 vs. Marquette (2/13/08)

Minutes Played Career...... 40 at Valparaiso (12/13/08)

## Miscellaneous

Double-doubles	0/0
Double-figure scoring games	7/23
20-point games	0/0
Double-figure assist games	0/0
5-assist games	1/10
5-steal games	0/0
(noted in season/career format)	

## **Lechlitner's Career Statistics**

Season	GP-GS	MinAvg.	FG-FGA	Pct.	3FG-3FGA	Pct.	FT-FTA	Pct.	Off	Def	Tot	Avg.	PF-DQ	Α	т	в	s	Pts	Avg.
2006-07	31-0	744-24.0	68-198	.343	12-61	.197	47-62	.758	14	49	63	2.0	41-1	83	61	1	40	195	6.3
2007-08	34-1	753-22.1	71-201	.353	8-37	.216	36-47	.766	14	53	67	2.0	40-0	87	68	3	36	186	5.5
2008-09	13-13	405-31.2	57-152	.456	10-23	.435	17-24	.708	8	18	26	2.0	21-0	36	28	2	15	141	10.8
TOTALS	78-14	1902-24.4	196-524	.374	30-121	.248	100-133	.752	36	120	156	2.0	102-1	206	157	6	91	522	6.7

## 2008-09 Game-By-Game Statistics — Melissa Lechlitner

Date Opponent	Min	FG-FGA	3FG-FGA	FT-FTA	Off	Def	Tot	PF	Α	то	Blk	Stl	Pts
N16 @ #24/22 LSU^1	36	1-6	0-0	0-0	1	4	5	0	5	4	0	1	2
N19 Evansville^	26	5-9	1-2	0-0	1	1	2	1	4	1	0	1	11
N23 @ Boston College^	23	3-9	2-2	0-0	2	1	3	1	4	2	0	3	8
N25 Georgia Southern^	25	3-7	1-2	0-0	0	0	0	2	4	0	1	1	7
N29 #24/rv Michigan State^	31	1-6	0-3	4-6	0	1	1	0	3	3	0	1	6
D2 @ Eastern Michigan^	36	6-13	0-1	3-3	1	2	3	4	3	3	1	1	15
D7 #17/20 Purdue^	38	7-13	2-3	3-4	1	2	3	2	4	3	0	1	19
D10 @ Michigan^	32	4-11	1-1	0-0	0	2	2	3	1	4	0	0	9
D13 @ Valparaiso^	40	7-16	0-2	4-4	2	1	3	2	2	5	0	3	18
D20 Loyola-Chicago^	21	6-6	1-1	0-0	0	0	0	0	1	0	0	1	13
D28 @ Charlotte^	36	6-13	1-3	0-1	0	3	3	2	2	1	0	2	13
D30 @ #20/19 Vanderbilt^	35	5-10	1-2	0-0	0	0	0	1	1	0	0	0	11
J3 • @ Seton Hall^	26	3-6	0-1	3-6	0	1	1	3	2	2	0	0	9

J6 • @ DePaul

• = indicates BIG EAST Conference game // ^ = indicates game started 1 = State Farm Tip-Off Classic (Baton Rouge, La.)

## **Lechlitner in the BIG EAST Conference**

Season	GP-GS	MinAvg.	FG-FGA	Pct.	3FG-3FGA	Pct.	FT-FTA	Pct.	Off	Def	Tot	Avg.	PF-DQ	Α	т	в	s	Pts	Avg.
2006-07	15-0	389-25.9	46-114	.404	5-33	.152	22-30	.733	9	22	31	2.1	15-0	48	31	1	18	119	7.9
2007-08	16-1	361-22.6	37-105	.352	2-13	.154	18-23	.783	9	31	40	2.5	18-0	43	30	3	16	94	5.9
2008-09	1-1	26-26.0	3-6	.500	0-1	.000	3-6	.500	0	1	1	1.0	3-0	2	2	0	0	9	9.0
TOTALS	32-2	776-24.3	86-225	.382	7-47	.149	43-59	.729	18	54	72	2.3	36-0	93	63	4	34	222	6.9

# **\*24 Lindsay Schrader**

Guard • 6-0 • Sr.-2V • Bartlett, Ill. (Bartlett HS)

## **Awards/Honors**

Preseason honorable mention all-BIG EAST

## **Did You Know?**

- One of three captains for Notre Dame this year (along with Ashley Barlow and Melissa Lechlitner); all three were selected through a vote of their teammates in the offseason.
- Only senior on this year's roster, but intends to apply for fifth year of eligibility (missed 2006-07 season with torn ACL); fifth-year application process at Notre Dame takes place after first four years are completed and process is generally considered more stringent and involved than NCAA guidelines.
- Lone Irish player who came into the 2008-09 season with significant starting experience, having cracked the lineup 60 times in her first two years at Notre Dame.

## 2008-09 Highlights

- Has started all 13 games this year, leading team in scoring (12.9 ppg.) and rebounding (6.6 rpg.), and is second in steals (1.46 spg.) ... ranks 25th in BIG EAST in scoring and ninth in field goal percentage (team-high .526) ... also has two-double-doubles this year.
- Gathered 13 points, team-high six rebounds and three steals in season-opening win at No. 24/22 LSU in State Farm Tip-Off Classic.
- Chalked up 12 points (5-8 FG), game-high seven rebounds and four steals in home opener vs. Evansville.
- Pitched in 13 points (6-10 FG) at Boston College.
- Had balanced effort vs. Georgia Southern with eight points, six rebounds, game-high four assists and two blocks.
- Scored 15 points (7-14 FG) against #24 Michigan State, including eight in the final eight minutes to preserve victory.
- Notched first double-double of year at Eastern Michigan with 17 points and season-high 10 rebounds.
- Posted second consecutive double-double in win over #17/20 Purdue with 13 points and season-high-tying 10 rebounds ... first ND player with back-to-back double-doubles since Dec. 11 & 19, 2004 (Jacqueline Batteast vs. Washington and at Marquette).
- Tallied 14 points (6-8 FG) and six rebounds in win at Valparaiso.
- Enjoyed significant rest vs. Loyola-Chicago with season-low 23 minutes, but still found time to enjoy the statistical sampler platter with game highs of 13 points, eight rebounds and five assists.
- Scored game-high (and season-high) 19 points and added nine rebounds at Charlotte, including crucial offensive rebound tip-out in final 20 seconds to help preserve win.
- Logged team-high 12 points (6-10 FG) and eight rebounds at #20/19 Vanderbilt; also converted acrobatic baseline layup with 17.3 seconds left and Irish up by two.
- Made first five shots from field in BIG EAST opener at Seton Hall, finishing with 11 points and team-high six rebounds; also had key free throw and offensive rebound off her own missed foul shot in final 15 seconds to preserve win.
- Averaging 13.8 points and 7.4 rebounds with .604 field goal percentage (29-of-48) in past five games.



## Career Highs

Points Career....29 vs. Boston College (3/19/06)

Rebounds Career...... 14 vs. Michigan (11/18/05)

Assists Career...... 6 vs. Connecticut (1/27/08)

Field Goals Career....12 vs. Boston College (3/19/06)

Field Goal Attempts Career....23 vs. Boston College (3/19/06)

Three-Point Field Goals Career.... 1, six times (MR: at Charlotte, 12/28/08)

Free Throws Career.... 6, twice (MR: vs. USF, 3/4/06)

Steals Career......... 4 vs. Marquette (2/13/08)

Blocked Shots Career....... 3 vs. Connecticut (3/5/06)

Minutes Played Career....40, twice (MR: at Bowling Green, 12/5/07)

## **Miscellaneous**

Double-doubles 2/6	5
Double-figure scoring games11/46	5
20-point games0/4	ŀ
Double-figure rebound games 2/9	)
5-assist games 1/5	,
5-steal games 0/0	)
(noted in season/career format)	

## **Schrader's Career Statistics**

<b>Season</b> 2005-06 2006-07	<b>GP-GS</b> 30-27	<b>MinAvg.</b> 858-28.6 D	FG-FGA 127-287 Did not play	.443	<b>3FG-3FGA</b> 4-7	<b>Pct.</b> .571	<b>FT-FTA</b> 58-111	<b>Pct.</b> .523	<b>Off</b> 36	<b>Def</b> 126	<b>Tot</b> 162	<b>Avg.</b> 5.4	<b>PF-DQ</b> 55-1	<b>A</b> 52	<b>T</b> 57	<b>В</b> 11	<b>S</b> 33	<b>Pts</b> 316	<b>Avg.</b> 10.5
2007-08	34-33	955-28.1	148-322	.460	1-2	.500	52-80	.650	71	139	210	6.2	44-1	73	63	4	54	349	10.3
2008-09	13-13	405-31.2	72-137	.526	1-1	1.000	23-35	.657	25	61	86	6.6	20-0	33	33	7	19	168	12.9
TOTALS	77-73	2218-28.8	347-746	.465	6-10	.600	133-226	.588	132	326	458	5.9	119-2	158	153	22	106	833	10.8

## 2008-09 Game-By-Game Statistics — Lindsay Schrader

Date Opponent	Min	FG-FGA	3FG-FGA	FT-FTA	Off	Def	Tot	PF	Α	то	Blk	Stl	Pts
N16 @ #24/22 LSU^1	33	5-12	0-0	3-5	2	4	6	2	1	5	0	3	13
N19 Evansville <sup>^</sup>	26	5-8	0-0	2-2	0	7	7	1	4	2	1	2	12
N23 @ Boston College^	26	6-10	0-0	1-1	1	3	4	1	2	3	1	2	13
N25 Georgia Southern^	25	4-7	0-0	0-0	0	6	6	0	4	2	2	1	8
N29 #24/rv Michigan State^	28	7-14	0-0	1-2	2	0	2	4	1	3	0	1	15
D2 @ Eastern Michigan^	35	7-17	0-0	3-6	3	7	10	1	3	2	0	2	17
D7 #17/20 Purdue^	36	5-14	0-0	3-6	4	6	10	0	4	4	0	1	13
D10 @ Michigan^	38	4-7	0-0	0-0	0	4	4	1	3	3	0	1	8
D13 @ Valparaiso^	36	6-8	0-0	2-2	2	4	6	2	1	2	1	0	14
D20 Loyola-Chicago^	23	5-8	0-0	3-5	3	5	8	1	5	3	0	2	13
D28 @ Charlotte^	32	7-14	1-1	4-4	4	5	9	3	0	1	0	3	19
D30 @ #20/19 Vanderbilt^	32	6-10	0-0	0-0	3	5	8	2	3	2	1	0	12
J3 • @ Seton Hall^	35	5-8	0-0	1-2	1	5	6	2	2	1	1	1	11

J6 • @ DePaul • = indicates BIG EAST Conference game // ^ = indicates game started 1 = State Farm Tip-Off Classic (Baton Rouge, La.)

## **Schrader in the BIG EAST Conference**

Season 2005-06 2006-07	<b>GP-GS</b> 16-13	<b>MinAvg.</b> 442-27.6 D	FG-FGA 63-151 id not play	.417	<b>3FG-3FGA</b> 2-5	<b>Pct.</b> .400	<b>FT-FTA</b> 34-60	<b>Pct.</b> .567	<b>Off</b> 19	<b>Def</b> 64	<b>Tot</b> 83	<b>Avg.</b> 5.2	<b>PF-DQ</b> 25-0	<b>A</b> 28	<b>T</b> 27	<b>B</b> 5	<b>S</b> 16	<b>Pts</b> 162	<b>Avg.</b> 10.1
2007-08	16-15	458-28.6	70-141	.496	0-0	.000	29-39	.744	29	71	100	6.3	22-1	36	31	3	23	169	10.6
2008-09	1-1	35-35.0	5-8	.625	0-0	.000	1-2	.500	1	5	6	6.0	2-0	2	1	1	1	11	11.0
TOTALS	33-29	935-28.3	138-300	.460	2-5	.400	64-101	.634	49	140	189	5.7	49-1	66	59	9	40	342	10.4

## **\*32 Becca Bruszewski**

Forward • 6-1 • So.-1V • Valparaiso, Ind. (Wheeler HS)

## **Did You Know?**

- Last name is pronounced "broo-SHEFF-skee" ... nickname is "Bruiser", due to her fearless, physical style of play and her penchant for leaving teammates and opponents black and blue after a practice or game.
- One of six Irish basketball players who also competed in another sport in high school was a three-time all-state volleyball middle blocker, who still holds school records for career kills (2,042) and blocks (452), as well as single-season kills (657) and blocks (139).

## 2008-09 Highlights

- Has started all 13 games this season (first starts of her career), averaging 9.4 points and 4.2 rebounds per game with .525 field goal percentage (10th in BIG EAST).
- Made first career start in State Farm Tip-Off Classic at No. 24/22 LSU, ending up with six points in 19 minutes.
- Scored career-high 18 points (7-9 FG, 2-2 3FG) and added career-best four steals in home opener vs. Evansville.
- Matched career high with 18 points (9-13 FG) at Boston College, while also notching career-best four assists.
- Tied career highs with four assists and two blocks against #24 Michigan State.
- Collected season-high six rebounds at Eastern Michigan.
- Snared six more rebounds despite foul trouble in win over #17/20 Purdue.
- Returned to double figures at Michigan with 10 points (4-5 FG) and three steals before fouling out in final seconds of overtime.
- Had eight points (4-8 FG) and six rebounds in career-high 29 minutes of homecoming win at Valparaiso.
- Tossed in 10 points (4-8 FG, 2-4 3FG) and added career-high-tying four assists against Loyola-Chicago.
- Tallied 12 points (6-10 FG) and five rebounds at Charlotte; hit critical baseline jumper with 55 seconds remaining (three on shot clock) and Irish protecting five-point lead.
- Registered 12 points (10 in second half) and career-high-tying seven rebounds and 29 minutes at #20/19 Vanderbilt ... gave Irish lead for good on layup with 4:06 to play, followed by huge three-pointer 37 seconds later that helped complete ND's comeback win ... also played pivotal role on defense, helping hold VU's Christina Wirth (returning first-team all-SEC forward and current Wade Trophy candidate) scoreless in second half.

## Career Highs

Points Career.... 18, twice (MR: at BC, 11/23/08)

Rebounds Career.... 7, three times (MR: at Vanderbilt, 12/30/08)

Assists Career.... 4, three times (MR: vs. Loyola, 12/20/08)

Field Goals Career....9 at Boston College (11/23/08)

Field Goal Attempts Career...... 15 vs. Tennessee (3/30/08)

Three-Point Field Goals Career....2, twice (MR: vs. Loyola, 12/20/08)

Three-Point Field Goal Attempts Career......4 vs. Loyola-Chi. (12/20/08)

Free Throw Attempts Career......7 vs. SMU (3/23/08)

Steals Career...... 4 vs. Evansville (11/19/08)

Blocked Shots Career....2, twice (MR: vs. MSU, 11/29/08)

## Miscellaneous

Double-doubles 0/0
Double-figure scoring games 6/12
20-point games 0/0
Double-figure rebound games 0/0
5-block games 0/0
5-assist games 0/0
(noted in season/career format)

## **Bruszewski's Career Statistics**

Season	GP-GS	MinAvg.	FG-FGA	Pct.	3FG-3FGA	Pct.	FT-FTA	Pct.	Off	Def	Tot	Avg.	PF-DQ	Α	т	в	S	Pts	Avg.
2007-08	32-0	423-13.2	58-104	.558	1-2	.500	42-54	.778	37	43	80	2.5	58-0	13	31	10	16	159	5.0
2008-09	13-13	320-24.6	52-99	.525	6-15	.400	12-21	.571	13	42	55	4.2	38-2	23	31	6	18	122	9.4
TOTALS	45-13	743-16.5	110-203	.542	7-17	.412	54-75	.720	50	85	135	3.0	96-2	36	62	16	34	281	6.2

## 2008-09 Game-By-Game Statistics — Becca Bruszewski

Date Opponent	Min	FG-FGA	3FG-FGA	FT-FTA	Off	Def	Tot	PF	Α	то	Blk	Stl	Pts
N16 @ #24/22 LSU^1	19	1-3	0-0	4-4	0	3	3	4	0	0	0	2	6
N19 Evansville^	19	7-9	2-2	2-2	2	2	4	2	0	2	1	4	18
N23 @ Boston College^	28	9-13	0-1	0-0	0	2	2	1	4	1	0	0	18
N25 Georgia Southern^	18	3-4	0-0	0-0	1	4	5	0	1	3	1	1	6
N29 #24/rv Michigan State^	24	2-4	1-1	0-0	1	3	4	3	4	2	2	0	5
D2 @ Eastern Michigan^	27	1-10	0-1	3-4	2	4	6	4	2	3	1	1	5
D7 #17/20 Purdue^	26	3-7	0-1	0-1	2	4	6	5	2	4	0	0	6
D10 @ Michigan^	23	4-5	0-0	2-4	1	2	3	5	1	4	0	3	10
D13 @ Valparaiso^	29	4-8	0-1	0-2	1	5	6	2	2	2	1	1	8
D20 Loyola-Chicago <sup>^</sup>	23	4-8	2-4	0-0	1	0	1	1	4	1	0	2	10
D28 @ Charlotte^	25	6-10	0-0	0-1	1	4	5	4	0	4	0	1	12
D30 @ #20/19 Vanderbilt^	29	5-9	1-2	1-3	1	6	7	4	2	3	0	1	12
J3 • @ Seton Hall^	30	3-9	0-2	0-0	0	3	3	3	1	2	0	2	6

J6 • @ DePaul

• = indicates BIG EAST Conference game // ^ = indicates game started 1 = State Farm Tip-Off Classic (Baton Rouge, La.)

## Bruszewski in the BIG EAST Conference

Season	GP-GS	MinAvg.	FG-FGA	Pct.	3FG-3FGA	Pct.	FT-FTA	Pct.	Off	Def	Tot	Avg.	PF-DQ	Α	т	в	s	Pts	Avg.
2007-08	14-0	171-12.2	21-35	.600	1-2	.500	21-24	.875	14	18	32	2.3	26-0	5	12	5	4	64	4.6
2008-09	1-1	30-30.0	3-9	.333	0-2	.000	0-0	.000	0	3	3	3.0	3-0	1	2	0	2	6	6.0
TOTALS	15-1	201-13.4	24-44	.545	1-4	.250	21-24	.875	14	21	35	2.3	29-0	6	14	5	6	70	4.7

## **\*44 Alena Christiansen**

## Guard • 5-7 • Jr.-SQ • Fort Lauderdale, Fla. (Cardinal Gibbons HS)

### **Overview**

Officially added to roster as a walk-on player on Dec. 19 ... talented perimeter scorer who has kept her game sharp while playing in Notre Dame's renowned Bookstore Basketball tournament the past two years ... led team (named "Supreme Court") to semifinal round in 2007 and finals in 2008, where they fell to eventual champion Anthony Travel, whose lineup included current Irish assistant coach Angie (Potthoff) Barber and Sara Liebscher, a former Notre Dame women's basketball player from 1987-91 and currently the University's director of athletics advancement ... Christiansen also earned the Sportsmanship Award following the '08 tournament.

### **High School**

Four-year starter and two-year captain at Cardinal Gibbons High School in Fort Lauderdale, Fla., from 2002-06 ... two-time all-state selection (first team in 2005, second team in 2006) ... three-time all-Broward County honoree (2004-06) ... named one of top 20 players in state by *School Sports* in 2005 ... averaged 15.0 points, 5.0 rebounds and 4.0 assists per game as a senior in 2005-06, leading the Redskins to the Florida Class 3A regional semifinal ... also took Broward County Athletic Association (BCAA) three-point shooting title in 2006 ... BCAA and Big 8 All-Star Team selection ... averaged 16.0 points and 3.0 steals per game as a junior, pacing CGHS to 3A regional final ... ranked among top 15 scorers in Broward County each of final two seasons ... lead team in scoring each of final three seasons ... one of handful of players in school history to score at least 1,000 career points ... received Division I scholarship offer to play basketball at Colgate University, but elected to accept admission to Notre Dame (which has been her "dream school" since eighth grade) ... National Honor Society.

### **Personal Data**

Born Jan. 14, 1988, in Fort Lauderdale, Fla. ... youngest of three children ... first name pronounced uh-LAY-nuh ... daughter of Lynne and Mike Christiansen ... family has long lineage at Notre Dame and/ or Saint Mary's, with nine different relatives having graduated from one of the two schools ... brother, Eric, is a 2006 ND graduate, while mother, Lynne, matriculated from SMC in 1972 ... grandfather Frank Mastriana was a 1939 ND graduate ... uncle Ron Mastriana (ND '70), aunts Ruth Mastriana (SMC '81) and Denise DeBartolo York (SMC '72), great-uncle Edward J. DeBartolo Sr. (ND '37), and cousins Edward J. DeBartolo, Jr. (ND '68 - also her godfather) and Jed York (ND '03) also graduated from the universities ... the DeBartolo family and the DeBartolo Corporation have been generous contributors to Notre Dame for many years, including funding for several buildings on campus (DeBartolo Performing Arts Center, DeBartolo Hall and DeBartolo Quad) ... the DeBartolo family also owned the NHL's Pittsburgh Penguins when they won Stanley Cup titles in 1991 and 1992, and have owned the NFL's San Francisco 49ers since 1977, helping the franchise to a league-record five Super Bowl titles (Denise DeBartolo York and her husband. John. a 1971 ND graduate. are the franchise's co-chairs. while Jed York is team president) ... eighth Florida resident to join the Irish and the first since Le'Tania Severe (Pembroke Pines/Fort Lauderdale HS) graduated in 2004 ... enrolled in the Mendoza College of Business, where she is a marketing major ... some other Notre Dame players who wore No. 44 include Heidi Bunek, Tootie Jones and Meaghan Leahy.

### 2008-09 Highlights

 Suited up for first time on Dec. 20 vs. Loyola-Chicago and instantly became fan favorite ... played final five minutes, posting first career statistics (one point on 1-4 FT, one rebound, one steal).



## **Career Highs**

Points Career..... 1 vs. Loyola-Chi. (12/20/08)

Rebounds Career..... 1 vs. Loyola-Chi. (12/20/08)

Assists Career.....None

Field Goals Career.....None

Field Goal Attempts Career.....1 vs. Loyola-Chi. (12/20/08)

Three-Point Field Goals Career.....None

Three-Point Field Goal Attempts Career..... 1 vs. Loyola-Chi. (12/20/08)

Free Throws Career..... 1 vs. Loyola-Chi. (12/20/08)

Free Throw Attempts Career.....4 vs. Loyola-Chi. (12/20/08)

Steals Career..... 1 vs. Loyola-Chi. (12/20/08)

Blocked Shots Career.....None

Minutes Played Career...... 5 vs. Lovola-Chi. (12/20/08)

## Miscellaneous

Double-doubles 0/	/0
Double-figure scoring games0/	/0
20-point games0/	/0
Double-figure rebound games 0/	/0
5-assist games 0/	/0
5-steal games0/	/0
(noted in season/career format)	

## **Christiansen's Career Statistics**

Season	GP-GS	MinAvg.	FG-FGA	Pct.	3FG-3FGA	Pct.	FT-FTA	Pct.	Off	Def	Tot	Avg.	PF-DQ	Α	т	в	s	Pts	Avg.
2008-09	1-0	5-5.0	0-1	.000	0-1	.000	1-4	.250	1	0	1	1.0	1-0	0	0	0	1	1	1.0
TOTALS	1-0	5-5.0	0-1	.000	0-1	.000	1-4	.250	1	0	1	1.0	1-0	0	0	0	1	1	1.0

D20         Loyola-Chicago         5         0-1         0-1         1-4         1         0         1         1         0         0         1	V20         Loyola-Chicago         5         0-1         1-4         1         0         1         1         0         0         1         1           V20         Loyola-Chicago         5         0-1         0-1         1-4         1         0         1         1         1         0         0         1	Date Opponent	Min	FG-FGA	3FG-FGA	FT-FTA	Off	Def	Tot	PF	Α	то	Blk	Stl	Pts
D30     @ #20/19 Vanderbilt     Did not play       3     • @ Seton Hall     Did not play       6     • @ DePaul	Did not play       3     • @ Seton Hall       Did not play       6     • @ DePaul	D20 Loyola-Chicago													
D30     @ #20/19 Vanderbilt     Did not play       3     • @ Seton Hall     Did not play       6     • @ DePaul	Did not play       3     • @ Seton Hall       Did not play       6     • @ DePaul				y										
6 • @ DePaul	6 • @ DePaul	030 @ #20/19 Vanderbilt		Did not play	y										
6 • @ DePaul = indicates BIG EAST Conference game // ^ = indicates game started	6 • @ DePaul = indicates BIG EAST Conference game // ^ = indicates game started	13 • @ Seton Hall													
= indicates BIG EAST Conference game // ^= indicates game started	- indicates BIG EAST Conference game // ^ = indicates game started	16 • @ DePaul													

## Christiansen in the BIG EAST Conference

Season	GP-GS MinAvg.	FG-FGA	Pct.	3FG-3FGA	Pct.	FT-FTA	Pct.	Off	Def	Tot	Avg.	PF-DQ	Α	Т	в	S	Pts	Avg.
2008-09	F	las not yet p	olayed															
TOTALS	ŀ	las not yet	played															

# **\*52 Erica Williamson**

## Center • 6-4 • Jr.-2V • Charlotte, N.C. (South Mecklenburg HS)

## **Did You Know?**

- Nickname is "E".
- Hosts monthly video magazine show called "E-TV" on Notre Dame's official athletics web site (*www.UND.com*) that gives behind-the-scenes look at Irish women's basketball program.
- Team representative on Notre Dame's Student-Athlete Advisory Council (SAAC).
- Incredibly dedicated student-athlete who will have amassed enough credit hours at end of spring 2009 term to graduate <u>a full year early</u> if she chooses; in fact, she was on track to graduate in only two and a half years before switching her major last year (from sciencebusiness to a double major in film, television & theater and pre-professional studies).
- One of six Irish basketball players who also competed in another sport in high school (or in Williamson's case, two other sports) — was a goalkeeper in soccer and played first base on softball team at Honeoye Falls-Lima High School in Rochester, N.Y. (family moved to Charlotte prior to senior year when father took job with Bank of America).

## 2008-09 Highlights

- Has appeared in all 13 games this season (starting 12), averaging 4.0 points and 3.8 rebounds per game.
- Posted season-high 10 points (4-8 FG) and added seven rebounds at Boston College.
- Grabbed six rebounds in win over Georgia Southern.
- Had six points and four rebounds against #24 Michigan State, and sank two critical free throws with 1:08 remaining after MSU cut the Irish lead to five points.
- Notched six points and five rebounds at Eastern Michigan.
- Snagged seven rebounds in victory over #17/20 Purdue.
- Flirted with double-double vs. Loyola-Chicago, finishing with nine points and season-high eight rebounds.



## Career Highs

Career.....16, three times (MR: at DePaul, 2/24/08)

Rebounds Career.....18 at South Florida (1/13/07)

Assists Career.....3 vs. South Florida (2/27/08)

Field Goals Career..... 7 vs. Prairie View (12/28/06)

Three-Point Field Goals Career.....None

Three-Point Field Goal Attempts Career.....None

Free Throws Career......8 at Syracuse (2/16/08)

Free Throw Attempts Career..........12 at Syracuse (2/16/08)

Steals Career......3 at Syracuse (2/16/08)

Blocked Shots Career....5 vs. Central Michigan (11/10/06)

## Miscellaneous

## Williamson's Career Statistics

Season	GP-GS	MinAvg.	FG-FGA	Pct.	3FG-3FGA	Pct.	FT-FTA	Pct.	Off	Def	Tot	Avg.	PF-DQ	Α	т	в	s	Pts	Avg.
2006-07	31-0	516-16.6	64-137	.467	0-0	.000	61-95	.642	59	104	163	5.3	79-1	12	40	39	18	189	6.1
2007-08	34-21	569-16.7	74-158	.468	0-0	.000	71-104	.683	75	75	150	4.4	65-0	20	34	38	13	219	6.4
2008-09	13-12	185-14.2	16-48	.333	0-0	.000	20-27	.741	18	32	50	3.8	21-0	6	15	10	4	52	4.0
TOTALS	78-33	1270-16.3	154-343	.449	0-0	.000	152-226	.673	152	211	363	4.7	165-1	38	89	87	35	460	5.9

## 2008-09 Game-By-Game Statistics — Erica Williamson

Date Opponent	Min	FG-FGA	3FG-FGA	FT-FTA	Off	Def	Tot	PF	Α	то	Blk	Stl	Pts
N16 @ #24/22 LSU^1	19	0-3	0-0	2-3	2	2	4	3	1	1	0	0	2
N19 Evansville	8	0-1	0-0	4-4	1	0	1	1	0	0	0	0	4
N23 @ Boston College^	19	4-8	0-0	2-2	3	4	7	2	0	4	1	0	10
N25 Georgia Southern^	13	2-5	0-0	0-2	1	5	6	1	0	0	0	0	4
N29 #24/rv Michigan State^	21	2-4	0-0	2-2	1	3	4	2	1	1	2	0	6
D2 @ Eastern Michigan^	17	2-5	0-0	2-4	2	3	5	2	0	0	1	2	6
D7 #17/20 Purdue^	15	1-4	0-0	2-2	2	5	7	4	1	2	0	0	4
D10 @ Michigan^	10	0-1	0-0	0-0	0	2	2	1	0	2	1	1	0
D13 @ Valparaiso^	8	1-3	0-0	0-0	1	1	2	0	0	0	2	0	2
D20 Loyola-Chicago^	18	2-8	0-0	5-6	3	5	8	1	0	0	2	1	9
D28 @ Charlotte^	13	1-1	0-0	0-0	1	0	1	0	1	2	0	0	2
D30 @ #20/19 Vanderbilt^	11	1-5	0-0	0-0	1	1	2	3	0	2	1	0	2
J3 • @ Seton Hall^	13	0-0	0-0	1-2	0	1	1	1	2	1	0	0	1

J6 • @ DePaul • = indicates BIG EAST Conference game // ^ = indicates game started 1 = State Farm Tip-Off Classic (Baton Rouge, La.)

## Williamson in the BIG EAST Conference

Season	GP-GS	MinAvg.	FG-FGA	Pct.	3FG-3FGA	Pct.	FT-FTA	Pct.	Off	Def	Tot	Avg.	PF-DQ	Α	т	в	s	Pts	Avg.
2006-07	16-0	277-17.3	30-71	.423	0-0	.000	33-48	.688	30	59	89	5.6	40-1	8	18	18	10	93	5.8
2007-08	16-13	312-19.5	37-82	.451	0-0	.000	49-70	.700	43	41	84	5.3	30-0	13	18	21	10	123	7.7
2008-09	1-1	13-13.0	0-0	.000	0-0	.000	1-2	.500	0	1	1	1.0	1-0	2	1	0	0	1	1.0
TOTALS	33-14	602-18.2	67-153	.438	0-0	.000	83-120	.692	73	101	174	5.3	71-1	23	37	39	20	217	6.6