

Notre Dame 2007-08 Men's Basketball

2007-08 Schedule

NOV	<u>EMBER</u>	
2	ST. AMBROSE (IA) - Exhibition	W, 109-53
7	ST. EDWARD'S (TX) - Exhibition	W, 71-56
12	LONG ISLAND	W, 82-50

U.S. VIRGIN ISLANDS PARADISE JAM -

		Univ	ersity o	t Virgin	Islands -	5th plac	е
р	orts	and	Fitness	Center -	Charlotte	Amalie,	St.

(UVI	Sports and Fitness C	enter - Charlotte Amalie,	, St. Thomas)
16	Monmouth		W, 76-33
18	Baylor		L, 64-68
19	Georgia Tech		L ,69-70
24	YOUNGSTOWN	STATE	W, 87-57
26	COLGATE		W, 94-63

DECE	MBER	
1	EASTERN MICHIGAN	W, 76-65
4	Kansas State! (ESPN)	W, 68-59
8	NORTHERN ILLINOIS	W, 108-62
22	SAN FRANCISCO	W, 84-78
29	BROWN	W, 87-54
31	NORTH FLORIDA	1:00 p.m. (EST)

JANUARY

3	WEST VIRGINIA* (ESPN2)	7:00 p.m. (EST)
5	CONNECTICUT* (ESPN)	9:00 p.m. (EST)
12	at Marquette*	2:00 p.m. (EST)
15	CINCINNATI* (ESPNU)	7:00 p.m. (EST)
19	at Georgetown*	12:00 p.m. (EST)
26	at Villanova*	12:00 p.m. (EST)
31	PROVIDENCE* (ESPN/ESPN2)	7:00 p.m. (EST)

FEBRUARY

2	DEPAUL* (ESPNC)	6:00 p.m. (EST)
6	at Seton Hall*	7:30 p.m. (EST)
9	MARQUETTE* (ESPN)	12:00 p.m. (EST)
13	at Connecticut* (ESPNU)	7:00 p.m. (EST)
17	at Rutgers*	12:00 p.m. (EST)
21	PITTSBURGH* (ESPN/ESPN2)	7:00 p.m. (EST)
24	SYRACUSE* (CBS)	2:00 p.m. (EST)
28	at Louisville* (ESPN/ESPN2)	7:00 p.m. (EST)

MARCH

1117 11 10 1	<u>.</u>	
2	at DEPAUL*	1:00 p.m. (EST)
5	ST. JOHN'S*	7:30 p.m. (EST)
8	at USF* (ESPN360)	7:00 p.m. (EST)
12-15	BIG EAST Championship	Madison Square Garder
		(New York, NY)
20-23	NCAA Championship - First	
27-30	NCAA Championship - Regi	ionals

APRIL		
5	NCAA Final Four - Semifinals	Alamo Dome (San Antonio, TX
7	NCAA Championship - Final	(San Antonio, 1A

! - Jimmy V Classic (Madison Square Garden)

* - BIG EAST Conference game

() - indicates Associated Press and ESPN/USA Today poll rankings at time of game

Notre Dame (9-2, 0-0 BIG EAST) North Florida (1-10, 0-0 Atlantic Sun)

Monday, December 31, 2007 • 1:00 p.m. (EST) Joyce Center (11,418) • Notre Dame, Ind.

MEDIA INFORMATION

Television: None

Radio: Jack Nolan (play-by-play analyst) LaPhonso Ellis (color analyst)

Notre Dame Sports Properties originates the Notre Dame Radio Network which includes: WLS 890 AM in Chicago, III. (Chicagoland area and Midwest); WZOW 97.7 FM and 102.3 FM in South Bend, Ind.; ESPN 950 AM in Indianapolis, Ind.; WLYV 1450 AM in Fort Wayne, Ind. and Northeast, Ind.; WLUV 96.7 AM in Rockford and DeKalb, Ill., and Beloit and Janesville, Wis.; WLUV 1520 AM in Rockford and DeKalb, Ill., and Beloit and Janesville, Wis.; WEFM 95.9 FM in Michigan City and Gary, Ind.; ESPN (WRSW) 1480 AM in Warsaw, Ind.; WAMW 107.9 FM and 1580 AM in Washington, Ind., Sirius Satellite Radio Channel 159 and www.und.com.

Real-Time Stats: Live in-game statistics are available for all home games, via the Notre Dame athletic website (www.und.com).

Notre Dame vs. North Florida

- · Notre Dame concludes regular-season play this afternoon when the Irish play host to North Florida. This afternoon's New Year's Eve contest is the fourth of six straight home games for the Irish and the second in less than 48 hours.
- Notre Dame is slated to play three games over the course of the next five six days and four games in the span of eight days.
- · With a win today, Notre Dame will run its home win streak to 28 straight (a school record). After tying the school record of 24 straight victories against Eastern Michigan on December 1, the Irish broke the 30-plus year record with its win over Northern Illinois on December 8. The Irish have not lost at the Joyce Center since February 25, 2006 with an 80-72 loss to Marguette.
- · Following the matchup with the Ospreys, Notre Dame opens up BIG EAST play with home games against West Virginia (January 3) and Connecticut (January
- Notre Dame's first BIG EAST road test will be on Saturday, January 12 when it travels to Milwaukee, Wis., to face Marguette.

Series Record vs. North Florida

• This will mark the first meeting between the two schools.

Irish vs. Atlantic Sun

• Notre Dame is 4-0 all-time versus teams from the Atlantic Sun.

Friend or Foe?

• North Florida head coach Matt Kilcullen is a familiar name to Irish fans. Kilcullen spent six years (1985-91) as an assistant coach on Digger Phelps' staff. During his time





North Florida Series Record First Meeting

Current Streak: –
Brey vs. North Florida: –
ND Biggest Win: –
North Florida Biggest Win: –
ND Biggest Win Streak: –
North Florida Biggest Win Streak: –

at Notre Dame, he helped the Irish to five NCAA appearances and four 20-win seasons.

Now That's Something To Talk About

• Notre Dame's current record-setting 27-game home win streak current spans three seasons — the final two games played during the 2005-06 campaign, the entire 2006-07 season and seven games in 2007-08. Here's a look at the dominance of the Irish during its present win streak:

	Notre Dame	<u>Opponents</u>
FG Percentage	777-1585 (.490)	625-1602 (.390)
3-FG Percentage	244-590 (.414)	175-508 (.344)
Points/Avg.	2,294 (85.0 ppg.)	1,709 (63.3 ppg.)
Margin of Victory	+585 points (+21.7)	

Notes: Notre Dame has shot .500 or better in 14 of 27 games

Notre Dame opponents have shot .500 or better in 3 of 27 games

21 wins by 10-plus points 13 wins by 20-plus points 9 wins by 30-plus points 5 wins by 40-plus points 1 win by 50-plus points

Hot Stuff

• Since returning from the three games in the Virgin Islands where Notre Dame shot 33.9 percent against Baylor and 40.7 percent versus Georgia Tech in its final two games, Notre Dame has shot 212-428 (.495) from the field and 69-154 (.448) from three-point range. Against Northern Illinois, the Irish connected on a season-best 62.1 percent (36-58) from the field and a season-high 56.0 percent (14-25) from three-point range.

Valuing The Basketball

• In its back-to-back wins over Colgate and Eastern Michigan, Notre Dame committed just eight and nine turnovers, respectively, marking the only time this



TONIGHT'S PROBABLE STARTING LINEUP

2007-08 Statistics

No.	Player	Pos	Ht.	Wt.	Yr.	PPG.	RPG	Notes
31	Rob Kurz	F	6-9	232	Sr.	13.3	7.3	Registered third double-double with 15 pts. and 11 rebs. vs. Brown
44	Luke Harnagody	F	6-8	251	Jr.	17.3	9.2	Leads the Irish in both scoring and rebounding
2	Tory Jackson	G	5-11	193	So.	7.1	4.1	19 assists and just five turnovers in last two games
23	Kyle McAlarney	G	6-0	196	Jr.	14.5	2.3	Has scored in double figures in a career-high seven consecutive games
42	Ryan Ayers	G/F	6-8	210	Jr.	8.9	3.5	Fourth-leading scorer and netted double figures in fourgames

OFF THE BENCH

2007-08 Statistics

No.	Player	Pos	Ht.	Wt.	Yr.	PPG.	RPG	Notes
1	Tyrone Nash	G	6-8	220	Fr	1.8	3.0	Has played in six games
5	Tom Kopko	G	6-2	180	Fr.	1.3	0.5	First year walk-on
13	Ty Proffitt	G	6-4	206	Fr.	2.0	8.0	Missed the first four games with a groin injury
20	Jonathan Peoples	G	6-3	215	So.	4.2	1.7	Has played in all 11 games and averaging 15.4 minutes per game
21	Tim Abromaitis	F	6-8	224	Fr.	2.3	1.5	Career-high seven points vs. Nothern Illinois
33	Zach Hillesland	F	6-9	233	Jr.	6.4	5.5	Has grabbed five or more rebounds in 10 of 11 games
34	Carleton Scott	F	6-7	198	Fr.			Has not played in a game this season
40	Luke Zeller	F/C	6-10	239	Jr.	5.6	2.6	Matched career-high with 14 points versus Colgate
41	Tim Andree	F	6-8	210	So.	1.5	1.0	Second-year walk-on; Father Tim played basketball at ND (1979-83)





2007-08 BIG EAST Preseason Coaches' Poll

Pts.
217
217
191
170
153
149
143
141
122
112
79
62
56
52
32
23

First-place votes in parentheses



2007-08 Preseason All-BIG EAST Team

*Roy Hibbert, Georgetown
Jeff Adrien, Connecticut
Jonathan Wallace, Georgetown
David Padgett, Louisville
Terrence Williams, Louisville
Dominic James, Marquette
Jerel McNeal, Marquette
Geoff McDermott, Providence
Kentrell Gransberry, USF
Eric Devendorf, Syracuse
*Scottie Reynolds, Villanova
*unanimous

2007-08 Preseason All-BIG EAST Honorable Mention

Edgar Sosa, Louisville Levance Fields, Pittsburgh

2007-08 BIG EAST Player of the Year

Roy Hibbert, Georgetown

2006-07 Preseason BIG EAST Co-Rookies of the Year

Donte Green, Syracuse Jonny Flynn, Syracuse

season that the Irish had fewer than 10 turnovers in back-to-back contests. In the Irish win over Brown two nights ago, the Irish registered seven turnovers, including just one in the first half. Two of the strengths of Notre Dame basketball teams under head coach Mike Brey have been distributing and taking care of the basketball. The Irish are averaging 19.9 assists per game and 12.4 turnovers for a 1.6 assists-to-turnover ratio. Notre Dame has dished off 20 or more assists in five games this season.

Double The Pleasure

• Luke Harangody posted three consecutive double-doubles for the first time in his career in wins over Kansas State, Northern Illinois and San Francisco and in four of the last seven games. He had 19 points and a career-high 14 boards against Kansas State, netted 14 points and grabbed 12 boards versus Northern Illinois and finished with 23 points and 10 rebounds against San Francisco. Harangody was the first player to record three straight double-doubles since Ryan Humphrey did it in 2001-02 as he ended the campaign with nine consecutive double-double efforts.

Record-Setting Home Performance

• Notre Dame put an exclamation point on its record-setting 25th consecutive win at the Joyce Center on December 8. In the 108-62 win over Northern Illinois, the 108 points were the most points scored by the Irish under head coach Mike Brey in a regulation games (ND scored 116 vs. Georgetown in a four overtime contest in 2002), while the 46-point margin of victory was the third-largest during the Brey era. In addition, Notre Dame shot a blistering 72.0 percent from the field in the first half which marked the best shooting performance by an Irish team in the first half under Brey. The Irish also owned a 52-27 advantage on the boards.

McAlarney Shines On The Big Stage

• Staten Island native **Kyle McAlarney** made his return to New York City and Madison Square Garden a happy one on December 4 as he led his Irish to a 68-59 victory over Kansas State. McAlarney finished with 18 points in the contest on 6-13 shooting from the field (2-5 from three-point range). He scored 14 points in the second, including nine straight in the final 2:10 of the contest. McAlarney nailed a three-pointer with 1:30 to play and converted four key free throws down the stretch.

Unstoppable Luke

• Luke Harangody leads the Irish in scoring and rebounding averaging 17.3 points and 9.2 rebounds. Harangody had a career outing in Notre Dame's 87-75 win against Youngstown State as he netted a personal best 25 points and grabbed 13 rebounds. Harangody was 12-17 from the field in addition to dishing off four assists in 27 minutes. In the last nine games, the 6-8 forward has been averaging 18.6 points (167) and 10.0 boards (90). Harangody netted 20-plus points in three consecutive outings for the first time in his career against Baylor (22 points), Georgia Tech (22 points) and Youngstown State (25 points) and had back-to-back double-doubles for the first time in his career versus Yellow Jackets (22 points, 11 rebounds) and the Penguins (25 points, 13 rebounds). He leads the team with five double-doubles and owns a career-best nine-game double-figure scoring streak.

Twenty Something

- Luke Harangody's string of three consecutive games with 20-plus points ended against Colgate when he finished with 11 points and seven rebounds in 19 minutes of action. Prior to that game, he had registered 20-plus points in three consecutive games Baylor (22), Georgia Tech (22) and Youngstown State (25) for the first time in his career.
- Kyle McAlarney also had a three-game 20-plus point outing streak of his own that came to end against Kansas State. McAlarney registered his first 20-point outing of the



2007-08 Notre Dame Men's Basketball Teleconferences

10:00 a.m. (EST) Phone Number: (317) 263-8800 Passcode: 401575

Wednesday, January 2, 2008 Thursday, January 24, 2008 Tuesday, January 29, 2008 Thursday, February 7, 2008 Wednesday, February 20, 2008 Tuesday, February 26, 2008 Tuesday, March 4, 2008

2007-08 BIG EAST Teleconferences

Call: (913) 381-5533

Jan. 10, Jan. 24, Feb. 7 and Feb. 21
11:00 a.m. Tom Crean (Marquette)
11:08 a.m. Bob Huggins
(West Virginia)
11:16 a.m. Stan Heath (South Florida)

11:16 a.m. Stan Heath (South Florida)
11:24 a.m. Jim Clahoun (Connecticut)
11:32 a.m. Norm Roberts (St. John's)
11:40 a.m. Tim Welch (Providence)

11:48 a.m. Bobby Gonzalez

(Seton Hall)

11:56 a.m. Rick Pitino (Louisville)

Jan. 17, Jan. 31, Feb. 14 and Feb. 28

11:00 a.m.
11:08 a.m.
11:16 a.m.
11:24 a.m.
Jay Wright (Villanova)
Mike Brey (Notre Dame)
Jerry Wainwright (DePaul)
John Thompson, III (Georgetown)

11:32 a.m. Mick Cronin (Cincinnati)11:40 a.m. Jamie Dixon (Cincinnati)11:48 a.m. Jim Boeheim (Syracuse)

11:56 a.m. Fred Hill (Rutgers)

season against Youngstown State when he tallied 23 points (a then career best). He followed that up with another career-high outing for the second time in as many games when tallied 25 points versus Colgate. In the Eastern Michigan outing, McAlarney led the Irish for the second straight game with a 21-point performance.

- The last Irish player to score 20-plus points in three consecutive outings was Russell Carter during the 2006-07 campaign when he netted 27 against Alabama, 21 versus Elon and 28 against Portland.
- The last Irish player to net 20-plus points in four consecutive outings was Chris Thomas in 2003-04 (his junior year) versus Pittsburgh (23 points), Connecticut (31 points), Seton Hall (26 points) and Syracuse (25 points).

McAlarney Finds The Range

• Since returning from St. Thomas, USVI, no Irish player is playing better than **Kyle McAlarney**. In the last seven games, the Irish junior guard is averaging 18.6 points (130 points). He has shot 41-79 (.519) percent from the field and 30-57 (.526) from three-point range. In back-to-back wins over Youngstown State and Colgate, McAlarney recorded back-to-back career-highs. In the 87-75 victory over the Penguins, he connected on 6-13 shots from the field and was 5-10 from three-points en route to a then personal best 23-point performance. He followed that up with a career-high 25-point effort against Colgate in the 94-63 win as he connected on 8-12 shots from the field and was 7-10 from three-point range and then was 8-10 from the field and 5-7 from beyond the stripe in the victory over Eastern Michigan and connected on 6-10 from the field and 5-9 from beyond the arc against Northern Illinois. McAlarney then added 14 points in a 84-76 win over San Francisco, adding two assists while going 2-6 from beyond the three-point arc and 6-7 from the charity stripe.

McAlarney was just 9-31 (.290) from the field and 5-17 (.294) from three-point range in Notre Dame's three games at the Paradise Jam.

One Is A Lonely Number

• Rob Kurz is the lone senior among the 14 players on this year's Irish roster. The last time Notre Dame had only one senior on the roster was during the 1983-84 when Cecil Rucker was the only senior member of that team that consisted of four juniors, five sophomores and three freshmen. The 1988-89 Irish squad featured no seniors on that team and was comprised of five juniors, two sophomores and five freshmen.

Elite Company

• Notre Dame joined an elite group last year when it registered its 1,600th win against Providence on February 15, 2007. In its 103rd season, Notre Dame has 1,612 victories. Only 12 other schools have reached the mark: Kentucky, North Carolina, Kansas, Duke, Syracuse, Temple, St. John's, Pennsylvania, Indiana, Utah and UCLA.

Eight Straight Postseason Appearances

• Notre Dame's appearance in last year's NCAA tournament field marks the fourth NCAA berth for the Irish in seven years. Since 2000, Notre Dame has appeared in either the NCAA or NIT tournaments each of the last eight years. The Irish played in the 2000 NIT and then earned consecutive NCAA tournament berths — 2001, '02, '03 — followed by NIT appearances in '04, '05 and '06. This current postseason streak matches the longest stretch since making eight straight from 1983-90 (NIT in 1983 and '84 and NCAA from 1985-90).

Four 20-Win Seasons Under His Belt

• Notre Dame's 24-8 campaign a year ago marked the fourth time in seven seasons under head coach Mike Brey that the Irish won 20-plus games. The 24 wins also equaled





Notre Dame's Records in 2007-08 when ...

Played at the Joyce Center	
	.7-0
Flaveu on the road	.0-0
Played at a neutral site	
BIG EAST Conference record (all games)	0-0
Non-Conference record	
Leading at halftime	
Trailing at halftime	
Tied at halftime	
Playing an overtime game	
Shoots .500 or better	.5-0
Shoots .500 or less	.4-2
Opponent shoots .500 or less	9-2
Shoots better than opponent	
Shoots worse than opponent	
Shoots same as opponent	
Makes more free throws than opponent	
Makes less free throws than opponent	.1-0
Same number of free throws	
Outrebounds opponents	
Outrebounded by opponents	.0-2
Same number of rebounds	.0-0
Has more turnovers than opponent	2-1
Has fewer turnovers than opponent	
Had same number of turnovers	
Bench outscores opponent's bench	
Outscored by opponent's bench	
Bench points are the same	.1-0
Plays a ranked opponent	
Makes 10 or more three-pointers	.5-0
No Notre Dame player fouls out	.9-2
One Notre Dame player fouls out	
Two or more Notre Dame players foul out	0-0
Wears White Uniforms	
Wears Blue Uniforms	
Wears Gold Uniforms	
Wears Black Uniforms	
Plays in an In-Season Tournament	.1-2
Plays on Television	.0-2
Plays in November	.0-2 .4-2
	.0-2 .4-2
Plays in November	.0-2 .4-2 .5-0
Plays in November	.0-2 .4-2 .5-0 .0-0
Plays in November Plays in December Plays in January Plays in February.	.0-2 .4-2 .5-0 .0-0
Plays in November Plays in December Plays in January Plays in February Plays in March	.0-2 .4-2 .5-0 .0-0 .0-0
Plays in November Plays in December Plays in January Plays in February Plays in March Plays in Day Games	.0-2 .4-2 .5-0 .0-0 .0-0 .0-0
Plays in November Plays in December Plays in January Plays in February Plays in March Plays in Day Games Plays in Night Games	.0-2 .4-2 .5-0 .0-0 .0-0 .0-0 .1-0
Plays in November Plays in December Plays in January Plays in February Plays in March Plays in Day Games Plays in Night Games Plays on Sundays	.0-2 .4-2 .5-0 .0-0 .0-0 .1-0 .8-2
Plays in November Plays in December Plays in January Plays in February Plays in March Plays in Day Games. Plays in Night Games. Plays on Sundays Plays on Mondays	.0-2 .4-2 .5-0 .0-0 .0-0 .1-0 .8-2 .0-1
Plays in November Plays in December Plays in January Plays in February Plays in March Plays in Day Games Plays in Night Games Plays on Sundays Plays on Mondays Plays on Tuesdays	.0-2 .4-2 .5-0 .0-0 .0-0 .1-0 .8-2 .0-1 .2-1
Plays in November Plays in December Plays in January Plays in February Plays in March Plays in Day Games Plays in Night Games Plays on Sundays Plays on Mondays Plays on Tuesdays Plays on Wednesdays	.0-2 .4-2 .5-0 .0-0 .0-0 .1-0 .8-2 .0-1 .2-1 .1-0
Plays in November Plays in December Plays in January Plays in February Plays in March Plays in Day Games Plays in Night Games Plays on Sundays Plays on Tuesdays Plays on Wednesdays Plays on Thursdays	.0-2 .4-2 .5-0 .0-0 .0-0 .1-0 .8-2 .0-1 .2-1 .1-0 .0-0
Plays in November Plays in December Plays in January Plays in February Plays in March Plays in Day Games Plays in Night Games Plays on Sundays Plays on Tuesdays Plays on Wednesdays Plays on Thursdays Plays on Fridays	.0-2 .4-2 .5-0 .0-0 .0-0 .1-0 .8-2 .0-1 .1-0 .0-0 .0-0
Plays in November Plays in December Plays in January Plays in February Plays in March Plays in Day Games Plays in Night Games Plays on Sundays Plays on Tuesdays Plays on Wednesdays Plays on Thursdays Plays on Fridays	.0-2 .4-2 .5-0 .0-0 .0-0 .1-0 .8-2 .0-1 .1-0 .0-0 .0-0
Plays in November Plays in December Plays in January Plays in February. Plays in March Plays in Day Games. Plays in Night Games. Plays on Sundays Plays on Tuesdays Plays on Tuesdays Plays on Thursdays Plays on Fridays. Plays on Fridays. Plays on Saturdays.	.0-2 .4-2 .5-0 .0-0 .0-0 .1-0 .8-2 .0-1 .2-1 .1-0 .0-0 .1-0
Plays in November Plays in December Plays in January Plays in February. Plays in March Plays in Day Games. Plays in Night Games. Plays on Sundays Plays on Tuesdays Plays on Tuesdays Plays on Thursdays Plays on Fridays. Plays on Saturdays. Final Margin is 5 points or less	.0-2 .4-2 .5-0 .0-0 .0-0 .1-0 .8-2 .0-1 .1-0 .0-0 .0-0 .1-0
Plays in November Plays in December Plays in January Plays in February. Plays in March Plays in Day Games. Plays in Night Games. Plays on Sundays. Plays on Tuesdays Plays on Tuesdays Plays on Thursdays Plays on Thursdays Plays on Fridays Plays on Saturdays. Final Margin is 5 points or less Final Margin is 6-10 points	.0-2 .4-2 .5-0 .0-0 .0-0 .0-0 .1-0 .8-2 .0-1 .2-1 .1-0 .0-0 .1-0 .5-0 .0-2
Plays in November Plays in December Plays in January Plays in February. Plays in March Plays in Day Games. Plays in Night Games. Plays on Sundays. Plays on Tuesdays Plays on Tuesdays Plays on Thursdays Plays on Thursdays Plays on Fridays Plays on Saturdays. Final Margin is 5 points or less Final Margin is 6-10 points. Final Margin is 11-20 points	.0-2 .4-2 .5-0 .0-0 .0-0 .0-0 .1-0 .8-2 .0-1 .2-1 .1-0 .0-0 .0-0 .1-0 .5-0 .0-2 .2-0
Plays in November Plays in December Plays in January Plays in February Plays in March Plays in Day Games Plays in Night Games Plays on Sundays Plays on Tuesdays Plays on Tuesdays Plays on Thursdays Plays on Thursdays Plays on Fridays Plays on Saturdays Plays on Saturdays Final Margin is 5 points or less Final Margin is 11-20 points Final Margin is more than 20 points	.0-2 .4-2 .5-0 .0-0 .0-0 .1-0 .8-2 .0-1 .1-0 .0-0 .1-0 .0-2 .2-0 .2-0 .5-0
Plays in November Plays in December Plays in January Plays in February Plays in March Plays in Day Games Plays in Night Games Plays on Sundays Plays on Tuesdays Plays on Tuesdays Plays on Thursdays Plays on Thursdays Plays on Fridays Plays on Saturdays Final Margin is 5 points or less Final Margin is 11-20 points Final Margin is more than 20 points Has a player score 20-plus points	.0-2 .4-2 .5-0 .0-0 .0-0 .1-0 .8-2 .0-1 .1-0 .0-0 .1-0 .5-0 .0-2 .2-0 .2-0 .4-2
Plays in November Plays in December Plays in January Plays in February Plays in March Plays in Day Games Plays in Night Games Plays on Sundays Plays on Tuesdays Plays on Tuesdays Plays on Thursdays Plays on Thursdays Plays on Fridays Plays on Saturdays Final Margin is 5 points or less Final Margin is 11-20 points Final Margin is more than 20 points Has a player score 30-plus points Has a player score 30-plus points	.0-2 .4-2 .5-0 .0-0 .0-0 .1-0 .8-2 .0-1 .1-0 .0-0 .0-0 .1-0 .0-2 .2-0 .2-0 .2-0 .4-2 .0-0
Plays in November Plays in December Plays in January Plays in February Plays in March Plays in Day Games Plays in Night Games Plays on Sundays Plays on Tuesdays Plays on Tuesdays Plays on Thursdays Plays on Thursdays Plays on Fridays Plays on Saturdays Final Margin is 5 points or less Final Margin is 11-20 points Final Margin is more than 20 points Has a player score 30-plus points Scores 59 points or less Scores 59 points or less	.0-2 .4-2 .5-0 .0-0 .0-0 .1-0 .8-2 .0-1 .2-1 .1-0 .0-0 .0-0 .1-0 .5-0 .2-0 .2-0 .5-0 .4-2 .0-0
Plays in November Plays in December Plays in January Plays in February Plays in March Plays in Day Games Plays in Night Games Plays on Sundays Plays on Tuesdays Plays on Tuesdays Plays on Thursdays Plays on Thursdays Plays on Fridays Plays on Saturdays Final Margin is 5 points or less Final Margin is 11-20 points Final Margin is more than 20 points Has a player score 20-plus points Has a player score 30-plus points Scores 59 points or less Scores 60-69 points.	.0-2 .4-2 .5-0 .0-0 .0-0 .0-0 .1-0 .8-2 .0-1 .1-0 .0-0 .1-0 .5-0 .2-0 .2-0 .2-0 .4-2 .0-0 .1-2
Plays in November Plays in December Plays in January Plays in February Plays in March Plays in Day Games Plays in Night Games Plays on Sundays Plays on Tuesdays Plays on Tuesdays Plays on Thursdays Plays on Thursdays Plays on Fridays Plays on Saturdays Final Margin is 5 points or less Final Margin is 6-10 points Final Margin is 11-20 points Final Margin is more than 20 points Has a player score 20-plus points Has a player score 30-plus points Scores 59 points or less Scores 60-69 points Scores 70-79 points	.0-2 .4-2 .5-0 .0-0 .0-0 .0-0 .1-0 .8-2 .0-1 .1-0 .0-0 .1-0 .5-0 .2-0 .2-0 .4-2 .0-0 .1-2 .2-0 .1-2
Plays in November Plays in December Plays in January Plays in February Plays in March Plays in Day Games Plays in Night Games Plays on Sundays Plays on Tuesdays Plays on Tuesdays Plays on Thursdays Plays on Thursdays Plays on Fridays Plays on Saturdays Final Margin is 5 points or less Final Margin is 11-20 points Final Margin is more than 20 points Has a player score 20-plus points Has a player score 30-plus points Scores 59 points or less Scores 60-69 points.	.0-2 .4-2 .5-0 .0-0 .0-0 .0-0 .1-0 .8-2 .0-1 .1-0 .0-0 .1-0 .5-0 .2-0 .2-0 .4-2 .0-0 .1-2 .2-0 .1-2

the most for Notre Dame during the Brey era. Notre Dame's 20-win campaigns under Brey have been in 2000-01 (20-10), 2001-02 (22-11) and 2002-03 (24-10). In the 102-year history of the program, Notre Dame teams have won 20 or more games on 31 occasions.

"D" The Key Against Monmouth

• En route to its 76-33 victory over Monmouth on November 16, Notre Dame held the Hawks without a point in the final 10:31 of the contest and outscored Monmouth 23-0 down the stretch. In fact, the Irish held the Hawks to just eight points in the second half and just 11 points overall in the final 24:52 of the contest. Notre Dame also limited Monmouth to just nine field goal attempts (all misses) in the final 8:17 of the game.

Monmouth Notables

- The 33 points allowed by Notre Dame were the fewest ever under head coach Mike Brey and the eight points in the second half were the fewest ever by an Irish team in a half since the inception of the three-point shot.
- The 33 points allowed were also the fewest given up by a Notre Dame team since January 4, 1950 in a 54-33 win at home against Butler. It also marked the fewest points scored by an Irish opponent in a road or neutral site game since Kentucky's 34-28 win over the Irish on December 29, 1981 in Louisville, Ky.
- The 43-point margin of victory was the matched the seventh-highest for an Irish team under Mike Brey.

Defense Shines In First Two Games ...

• While offense has always been a staple under head coach Mike Brey, Notre Dame's defense keyed Notre Dame's first two wins. The Irish allowed just 41.5 points per game and held opponents to 27.2 percent shooting from the field and 20.5 percent from three-point range. Notre Dame owned a +19.5 advantage on the boards and outscored its first two opponents a combined 82-35 in the second half.

But Defense Struggles Against Baylor And Georgia Tech

• In Notre Dame's last two outings, which resulted in losses to Baylor and Georgia Tech, the Irish allowed 138 points (69.0 ppg.) and allowed the Bears and Yellow Jackets to shoot a combined 51-115 (.443) from the field and 18-39 (.462) from three-point range. The Irish also were outrebounded in both contests.

Irish Offense Struggled Against Bears and Yellow Jackets

- Notre Dame struggled on offense in its two losses versus Baylor and Georgia Tech. Against the Yellow Jackets, the Irish were just 20-59 from the field (.339) and connected on just 7-19 (.368) from three-point range. In the second half, Notre Dame was only 8-28 from the field (.286).
- In the loss to Georgia Tech, the Irish hit on 40.7 percent of its shots (22-54) and were only 5-16 (.313) from three-point range.
- Notre Dame averaged just 12.0 assists in the two games and turned the ball over 29 times (14.5).

Lost Leads Down The Stretch

- In its first two wins of the season, Notre Dame never trailed in either contest. In fact, the Irish have only trailed 7:04 of a possible 400 minutes this season.
- Against Baylor, the Irish led by as many as 14 points in the first half after jumping out to a 8-0 lead. The Bears took their first lead (61-60) of the contest with 3:15 remaining in the contest. It also marked the first time Notre Dame had trailed in a game all season long. The Irish regained the lead briefly at 62-61 with 1:33 left on the clock



Miscellaneous Irish Stats...

Career Games In Double Figures: Rob Kurz 34 Luke Harangody 32 Kyle McAlarney 19 Tory Jackson 12 Zach Hillesland 7 Luke Zeller 6 Ryan Ayers 5
Career Games With 20-Plus Points: Luke Harangody 7 Rob Kurz 4 Kyle McAlarney 4 Tory Jackson 2
Career Games With 10-Plus Rebounds:Rob Kurz
Career Games With 10-Plus Assists: Tory Jackson2
Career Double-Doubles:Rob Kurz14Luke Harangody11Zach Hillesland3
Number of Career Games Led Irish In Rob Kurz
Scoring 10 Rebounds 25 Blocks 35 Steals 11 Assists 7
Luke Zeller Rebounds 3 Blocks 10 Steals 2
Kyle McAlarneyAssists19Scoring5Steals9
Ryan Ayers 5 Steals
Zach Hillesland Rebounds 5 Blocks 7 Steals 3 Assists 1
Luke Harangody 9 Scoring 9 Rebounds 11 Steals 7 Blocks 7 Steals 2
Tory Jackson 25 Assists 25 Steals 23 Rebounds 1 Blocks 1
Jonathan PeoplesSteals2Assists1
Tyrone Nash Steals 1 Blocks 1
Tim Abromaitis

before the Bears closed the game with a 7-2 run to close the game.

- In the loss to Georgia Tech, the Yellow Jackets grabbed a four-point lead early on, but Notre Dame's basket at the 16:54 mark would give the Irish the advantage until the final two seconds of the contest. The Yellow Jackets trailed by nine (62-53) with 5:11 to play before outscoring Notre Dame 17-7 down the stretch.
- In Notre Dame's win over Youngstown State, the Irish led by 25 with 11:41 left in the game, but were outscored 31-18 in the final 11-plus minutes of the contest before holding on for the 87-75 victory.
- In the Irish's win over San Francicso at the Joyce Center, the Irish led by 23 points with 7:24 left in the first half, led by only 14 at halftime, before winning by only eight points.

Quietly Goes About His Business

• Perhaps no player in the Irish lineup is as steady as **Rob Kurz**. The senior forward is the team's third-leading scorer and second-leading rebounder and has scored in double figures in all but three contests. He has recorded three double-doubles and had a season-high 20-point performance against Colgate on 7-10 shooting from the field. In addition, he grabbed 10 boards. Kurz is shooting 52.8 percent (47-89) from the field and 45.5 (10-22) from three-point range.

Gody A Force

• Ten games into the 2007-08 campaign, **Luke Harangody** is averaging a team-leading 17.3 points and 9.2 rebounds (both career bests). He has scored in double figures in 10 of 11 contests. He also is shooting 55.6 percent (80-144) from the field.

Zach Attack Off The Bench

• As he was a year ago, junior forward **Zach Hillesland** has been a spark for the Irish off the bench. He is averaging 6.4 points and 5.5 rebounds and has scored in double figures in two games and grabbed five or more rebounds in nine of 11 contests. He recorded back-to-back double-figure scoring outings for the first time in his career against Georgia Tech (12 points) and Youngstown State (10 points). He had a season-high nine boards in the win over Kansas State. Hillesland is shooting 47.8 percent (22-46) from the field.

'AYERS' Ball

• Junior **Ryan Ayers** is off to the best start in his career shooting 46.1 percent from the field (35-76) and 51.1 percent (24-47) from three-point range. His 8.9 points per game also mark a career best. Last year, he began the season 0-12 from the field before hitting his first field goal in the sixth game of the year. Heading into this season, he owned a 38.5 career field goal percentage and 37.5 percent mark from three-point range. Ayers netted a career-high 13 points against Monmouth and has reached double figures in three games.

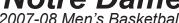
Zeller Matches Career High Against Colgate

• Luke Zeller had his second double-figure scoring outing of the season and the sixth of his career in Notre Dame's win over Colgate on November 26. He matched his career-high with 14 points as he finished 5-8 from the field and 4-5 from three-point range in 16 minutes off the bench. In addition, Zeller grabbed four rebounds in the contest. He is averaging 5.6 points and 2.6 rebounds this season.

Home Cookin'

Notre Dame's 18-0 record at home last season marked just the third time since the opening of the Joyce Center in 1968-69 that an Irish team finished undefeated at home during the regular season. It also marked the most wins ever for a Notre Dame team in a single season. Only two other Notre Dame squads ever completed a season undefeated at home — the 1973-74 and 1985-86 squads both finished their campaigns with identical 15-0 records. The Irish were the only BIG EAST team to finish the season undefeated at home.







Free-Throw Shooting in Final Five Minutes and Overtime:

Tim Andree	2-2 (1.000)
Tim Abromaitis	3-3 (1.000)
Ryan Ayers	0-1 (.000)
Luke Harangody	0-0 (.000)
Zach Hillesland	5-7 (.714)
Tory Jackson	
Rob Kurz	10-11 (.909)
Tom Kopko	0-1 (.000)
Kyle McAlarney	
Tyrone Nash	1-4 (.250)
Jonathan Peoples	
Ty Proffitt	0-0 (.000)
Carleton Scott	0-0 (.000)
Luke Zeller	1-3 (.333)
Total	36-52 (.692)
Opponents	15-26 (.577)

Irish On The Road Under Brey

	<u>Away</u>	<u>Neutral</u>	Overall
2007-08	0-0	2-2	3-2
2006-07	3-5	3-3	6-8
2005-06	4-7	0-2	4-9
2004-05	4-6	0-1	4-7
2003-04	6-5	2-1	8-6
2002-03	4-5	6-3	10-8
2001-02	8-4	5-3	13-7
2000-01	6-4	2-2	8-6
Totals	35-36	20-17	55-53
	(.492)	(.541)	(.509)

Live on UND.Com

During the 2007-08 basketball campaign, 10 men's basketball home games (exhibition and non-conference) will be televised live and free of charge on the school's official athletics web site through its Fighting Irish All-Access multimedia package. Each broadcast will originate from the Joyce Center with the video supplemented by the live radio feed from the Notre Dame Radio Network.

Remaining Games scheduled for und.com:

Dec. 31 North Florida 1:00 p.m.

Dating back to the 2005-06 campaign, Notre Dame has won 27 consecutive games at home following the win over San Francisco on December 22 — an active streak that is third among all Division I teams and is the longest in school history as well as the longest during Mike Brey's tenure.

• Notre Dame's current streak dates back to the final two games of the 2005-06 campaign as Irish defeated DePaul (66-61) in the regular-season finale and Vanderbilt (79-69) in the first round of the NIT. Notre Dame's last loss at home was an 80-72 setback to Marquette on February 25, 2006.

Current NCAA Division I Home Court Win Streaks:

1. BYU	38	9. Georgetown	12
2. Memphis	37	Houston	12
3. NOTRE DAME	27	San Diego State	12
4. Indiana	26	Texas A&M	12
5. Tennessee	23	Valparaiso	12
6. Akron	17	15 Missouri	11
7. Kansas	15	16. New Mexico	10
8. Mississippi	14	Pittsburgh	10
		Tulane	10

Joyce Center Streakin'

• Notre Dame broke the Joyce Center home win streak mark on December 8 with its 108-62 win over Northern Illinois. Here's a look at the Joyce Center streaks:

26 - Began with a 66-61 win over DePaul on 3/4/06 (current streak)

- 24 Began with a 94-68 win over Xavier on 2/3/73 and ended with a 94-84 loss to Indiana on 12/11/74
- 22 Began with an 88-68 win over Pittsburgh on 1/26/77 and ended with a 69-68 overtime loss to DePaul on 2/12/78
- 16 Began with a 92-70 win over Fairfield on 12/9/82 and ended with a 51-47 loss to UCLA on 12/3/83
- 16 Began with an 89-76 win over West Virginia on 2/20/02 and ended with a 87-79 loss to Connecticut on 2/24/03.

What A Difference A Year Makes

• With its 11-5 record in BIG EAST play last season, Notre Dame's win total was five more than the 2005-06 team which finished with a 6-10 conference mark after beginning league play 1-8. Notre Dame's 24 wins also were eight more than its total of 16 the previous season.

The Irish All-Time

• The 2007-08 men's basketball campaign marks the 103rd season of basketball and 13th as a member of the BIG EAST Conference. In 102-plus seasons, Irish teams have posted a 1614-887 record for a .645 winning percentage. In BIG EAST play, Notre Dame owns a 101-99 (.505) record all-time in conference regular-season play.

Always In It

 Since the 2005-06 campaign, Notre Dame's 24 losses have been by a combined 121 points for an average of 5.0 points per game. The 14 setbacks in '05-'06 were by a total of 59 points (4.2 points). The only double-digit loss was to North Carolina State (61-47). The Irish suffered 10 BIG EAST losses during the regular season and those were by a combined 35 points (3.5).

Putting Up The Points And Winning Impressively

• Notre Dame averaged 81.0 points per game last season, the best points per game average ever under Mike Brey. The Irish are just above that points per game game of a year ago as they are averaging 81.4 ppg. Notre Dame has topped 80-plus points on six occasions,



2007-08 BIG EAST STANDINGS

(through games of Dec. 30)

	Overall <u>Record</u>	BIG EAST Record
Pittsburgh	11-1	0-0
Marquette	10-1	0-0
Villanova	10-1	0-0
Georgetown	9-1	0-0
West Virginia	10-2	0-0
Connecticut	9-2	0-0
NOTRE DAME	9-2	0-0
Louisville	9-3	0-0
Syracuse	9-3	0-0
Providence	8-3	0-0
Seton Hall	8-3	0-0
USF	9-4	0-0
Rutgers	8-5	0-0
St. John's	6-5	0-0
Cincinnati	5-7	0-0
DePaul	4-7	0-0

Players of the Week

Nov. 19 - Sam Young (PU) Nov. 26 - Brian Laing (SHU) Dec. 3 - Draelon Burns (DU) Dec. 10 - Dominic James (MU) Dec. 17 - Joe Alexander (WVU) Dec. 24 - Levance Fields (PU)

Rookies of the Week

Nov. 19 - Donte Green (SU) Nov. 26 - Donte Green (SU) Dec. 3 - Dominique Jones (USF) Dec. 10 - Dominique Jones (USF) Dec. 17 - DeJuan Blair (PU) Dec. 24 - DeJuan Blair (PU)

Notre Dame Weekly Honor Roll Honorees

Luke Harangody (Nov. 26) Kyle McAlarney (Dec. 3) Luke Harangody (Dec. 10) 90-plus points twice and the century mark once.

Keeping It Close

• In the 80 losses suffered by Irish teams in Mike Brey's seven seasons, only 19 have been by 10 or more points and have been by a combined 520 for an average of 6.5 points per game. Notre Dame's 18-point loss (66-48) to Georgetown in 2006-07 was the largest ever for an Irish team under Brey.

18-Game BIG EAST Slate

 Notre Dame will play Connecticut, DePaul and Marquette twice as part of its 2007-08 18-game BIG EAST men's basketball conference slate. The league is employing an 18-game schedule this year with all teams playing each other at least once and three opponents twice (home and away). The BIG EAST utilized the 16-game slate since the 1999-00 campaign and has not played an 18-game conference schedule since 1998-99 when the league had 13 members. The format was used for eight years from 1991-99.

BIG EAST Formula For Success Under Brey

• Since his arrival at Notre Dame, Mike Brey has led Notre Dame to a 66-46 (.589) record in BIG EAST regular-season games and a 3-7 mark in tournament play for an overall record of 69-53 (.566) against league foes. In Brey's first season, the Irish posted their first-ever winning record in BIG EAST play and won the BIG EAST West Division title with an 11-5 mark. Prior to Brey's arrival at Notre Dame, Irish teams had a 35-53 (.398) regular-season record since joining the league in 1995-96.

281 And Counting

• Heading into today's game against North Florida, Notre Dame has hit at least one three-pointer in 280 straight games, a mark that dates back to the 1998-99 campaign. The last time an Irish team failed to hit a three-pointer was a 101-70 loss to Connecticut at the Hartford Civic Center on Jan. 12, 1999 as Notre Dame finished 0-7 from beyond the arc in the game. The 2005-06 Irish squad set the single-season record with 288 three-pointers and fell just one field goal short of that mark (287) in 2006-07.

Home Sweet Home

• Since the inaugural season in 1968-69 at the Joyce Center, Notre Dame owns a 481-141 record all-time for a .773 winning percentage. The Irish are 96-27 (.780) at the Joyce Center during Mike Brey's seven-plus seasons, and since the 1996-97 campaign, they own a 142-43 mark for a .768 winning percentage. Notre Dame's 18 wins at home last season marked the ninth time in 10 years that the Irish won 10 or more home games. The Irish played their 600th game at the Joyce Center on Nov. 27, 2006 versus Lehigh.

Over The Century Mark

• Notre Dame topped the 100-point mark for the first time in 2007-08 against Northern Illinois with a 108-62 victory against the Huskies. It marked the ninth time during head coach Mike Brey's tenure that the Irish have reached the 100-point mark.

Road Warriors

• In Mike Brey's seven-plus seasons, his Irish teams have compiled a road record of 55-53 (.509) that includes a 35-36 (.492) in true road games and a 20-17 mark (.541) in neutral site contests.

Team Basketball

• Under Irish head coach Mike Brey, Notre Dame always has done a good job of distributing the basketball and shown great unselfishness as a team. That was again evident against Long Island in the season opener when the Irish dished off 28 assists on 35 baskets (a 0.8 assists-to-basket ratio). Notre Dame also enjoyed a strong assist-to-





Associated Press (Poll 8)

- 1. North Carolina 2. Memphis
- 3. Kansas
- 4. Washington State
- 5. UCLA
- 6. Pittsburgh
- 7. Michigan State
- 8. Georgetown
- 9. Texas
- 10. Duke
- 11. Tennessee
- 12. Marquette
- 13. Indiana
- 14. Texas A&M
- 15. Vanderbilt
- 16. Butler
- 17. Arizona
- 18. Villanova
- 19. Miami (Fla.)
- 20. Brigham Young
- 21. Clemson
- 22. Mississippi
- 23. West Virginia
- 24. USC
- 25. Rhode Island

ESPN/USA Today (Poll 8)

- 1. North Carolina
- 2. Memphis
- 3. Kansas
- 4. Washington State
- 5. UCLA
- 6. Pittsburgh
- 7. Michigan State
- 8. Georgetown
- 9. Texas
- 10. Duke
- 11. Texas A&M
- 12. Tennessee
- 13. Marquette
- 14. Indiana
- 15. Vanderbilt
- 16. Villanova
- 17. Butler
- 18. Arizona
- 19. Miami (Fla.)
- 20. Brigham Young
- 21. Brigham Young
- 22. Stanford
- 23. West Virginia
- 24. Mississppi
- 25. Rhode Island

basket ratio versus Youngstown State (24 assists and 32 baskets), Colgate (25 assists on 32 baskets), Northern Illinois (27 assists on 36 baskets) and Brown (23 assists on 30 baskets). Through 11 games, the Irish are averaging 19.9 assists per game and have dished off 219 assists on 318 baskets for a .69 assist-to-basket ratio.

Zeller Down Under

• For the second straight summer in 2007, forward Luke Zeller played with Athletes In Action, joining them this year for an eight-game Australian tour. During the exhibition tour, he averaged 11.3 points and 6.6 rebounds and scored in double figures in five of those contests. The previous year, he traveled to Taipei City, Taiwan and was a member of the AIA squad that captured the gold medal at the 2006 William Jones Cup.

A BIG EAST Family

• The Kurz family name is family in BIG EAST circles this season. Rob Kurz' younger sister, Laura, is a member of the Villanova women's basketball team. She played for two years (2004-06) at Duke before tranferring to Villanova. After sitting out last season, the junior forward is posting identical numbers as her older brother Rob. Rob is currently the third-leading scorer for the Irish (13.4 ppg.) and second-leading rebounder (7.3), while Laura is the Wildcats' second-leading scorer (14.3 ppg.) and top rebounder (7.2).

A New Addition To The Irish Basketball Family

· Assistant coach Rod Balanis and his wife Liz welcomed their second son, Lukas Lowell, into their family on Tues., November 27 at 11:43 a.m. joining older brother Andrew George (now two years old). The baby was delivered just over 14 hours after the Irish had beaten Colgate 94-63 on Monday night.

Paradise Jam Recap

- Notre Dame finished fifth at the Paradise Jam in the eight-team field and Luke Harangody was named to the all-tournament team after averaging 17.3 points and 8.0 rebounds.
- The Irish opened up tournament play with an impressive 76-33 victory over Monmouth as Notre Dame shot 50.9 percent from the field and limited the Hawks to just 26.5 percent (13-49). Notre Dame also held a 46-18 advantage on the boards. Rob Kurz led all scorers with 15 points, while Kyle McAlarney and Ryan Ayers each added 13. Avers' 13 points marked a career-high as he connected on 5-6 shots from the field and was 3-4 from three-point range.
- Luke Harangody scored a game-high and matched his then-career-high with a 22-point effort against Baylor as he finished 9-14 from the field and grabbed eight rebounds. The only other Irish player in double figures was Rob Kurz as he finished with 13 points and five rebounds. Notre Dame shot just 28.6 percent in the second half and 33.9 percent for the contest, while the Bears connected on 41.4 percent.
- Notre Dame led for all but the first three minutes of the game and the final two seconds when Georgia Tech's three-pointer lifted the Yellow Jackets to the win. Luke Harangody notched the fifth 20-plus point outing of his career and matched his thenpersonal best for the second time in as many nights as he finished with 22 points and 11 rebounds. Harangody was one of four Irish players in double figures. Rob Kurz finished with 15 points and grabbed five rebounds, while Zach Hillesland added 12 points and Tory Jackson finished with 10 points as he netted double figures for the first time in four outings. Notre Dame shot 40.7 percent from the field, but allowed Georgia Tech to connect on 47.4 percent for the game and 58.8 percent (10-17) from threepoint range.

^{*}bold indicates 2007-08 opponents



The Joyce Center Renovation

On October 6, 2006, plans for the renovation of the Joyce Center arena — home to Notre Dame basketball — were announced and are scheduled to begin in September 2008.

The University has selected the architects for the project, and they currently are in the process of completing final design plans.

The first phase of the project, to begin next September, involves construction of a new three-story structure at the south end of the arena. That structure will include a new two-story lobby, the Notre Dame ticket operations (approximately 4,500 square feet) and a varsity shop to sell apparel and souvenirs (approximately 3,000 square feet), in addition to a new club seating and hospitality area.

Replacement of the Joyce Center arena seating, including installation of chair-back seating throughout the arena, is expected to take place after the University's Commencement Exercises in May 2009. The project is scheduled for completion in January 2010. The arena is expected to re-open by mid-October 2009, in time for the start of the basketball season.

The University announced last October that this \$26.3 million project has received a \$12.5 million leadership gift from Notre Dame alumnus and Trustee Philip J. Purcell III. A month later, another major gift of \$5 million came from Notre Dame graduate Vincent J. Naimoli.

The arena will be named Purcell Pavilion at the Joyce Center -- and the new club/hospitality area and two outdoor patios will be named for the Naimoli family.





Head Coach Mike Brey 2007 BIG EAST Coach of the Year

8th season at Notre Dame • 151-80 (.654) 13th season as a head coach • 250-132 (.654)

- Named the 17th head coach at the University of Notre Dame on July 14, 2000
- A 21-year veteran of the college ranks...
 - University of Notre Dame (head coach) 2000-07 (eighth season)
 - University of Delaware (head coach) 1995-2000 (five seasons)
 - Duke University (assistant coach) 1987-95 (eight seasons)

	<u>Overall</u>	BIG EAST (regular season)
2000-01	20-10	11-5 (1st place-West Division)
2001-02	22-11	10-6 (2nd place-West Division)
2002-03	24-10	10-6 (t3rd place-West Division)
2003-04	19-13	9-7 (7th place)
2004-05	17-12	9-7 (6th place)
2005-06	16-14	6-10 (t11th place)
2006-07	24-8	11-5 (4th place)
2007-08	9-2	0-0
	151-80 (.654)	66-46 (.589)

- Has guided six of his 12 teams to NCAA tournament play; 10 of those teams have advanced to the postseason (four NIT appearances)
- In his first season, led Notre Dame to the 2000-01 BIG EAST West Division championship (its first league regular-season title in school history). In 2002-03, guided the Irish to their first Sweet 16 appearance since 1987
- He is only coach in the program's history to lead his teams to three consecutive 20-win seasons and three straight NCAA tournament appearances in his first three seasons
- Spent eight years as an assistant coach under Mike Krzyzewski at Duke and during that time the Blue Devils advanced to the Final Four six times and won national championships in both 1991 and '92. While there, Duke compiled a 216-65 record
- Played at DeMatha High School under legendary coach Morgan Wootten and graduated from there in 1977. Also served as an assistant coach for Wootten from 1982-87
- Received DeMatha High School's Distinguished Alumnus Award in October 2003
- Awarded an honorary monogram by the Notre Dame Monogram Club in December of 2006 and inducted in University of Delaware Athletic Hall of Fame in November of 2007

- Recipient of 2003 Coaches vs. Cancer Champion Award in recognition of his fund-raising efforts for the Coaches vs. Cancer Program and a member of the CVC National Council
- Along with wife Tish received the Distinguised Service Award and the 2007 March of Dimes Franklin D. Roosvelt Award in 2,000. The couple has raised more than \$1 million for the South Bend/Michiana area.

Mike Brey vs. Ranked Opponents:

Overall: 21-43 at Notre Dame: 21-37

(2006-07: 4-2; 2005-06: 1-7; 2004-05: 2-5; 2003-04: 2-8; 2002-03: 5-6;

2001-02: 3-6; 2000-01: 4-3)

at Delaware: 0-6

Mike Brey in Overtime Games at Notre Dame:

Overali: 3-5	
at Georgetown (2/9/02)	116-111 (4 OT)
at Boston College (1/25/03)	101-96
vs. Georgetown (2/1/03)	93-92 (2OT)
at Pittsburgh (1/4/06)	97-100 (2OT)
vs. Georgetown (1/24/06)	82-85 (2OT)
at Louisville (2/4/06)	86-89
at Connecticut (2/21/06)	74-75
at Michigan (3/20/06)	84-87 (2OT)

Mike Brey Among BIG EAST's Best

Since his arrival, Mike Brey has compiled a 69-53 (.566) record in BIG EAST games (66-46 in regular season and 3-7 in tournament contests). Here's how the Irish coach ranks against some of the BIG EAST's best (both past and present)....

Jim Calhoun (UConn: 1986-)	254-141 (.643)
Mick Cronin (UC: 2006-	2-14 (.125)
Jerry Wainwright (DU: 2005-)	14-19 (.424)
John Thompson (GU: 1979-99)	231-123 (.653)
John Thompson III (GU: 2004-)	37-19 (.661)
Rick Pitino (PC: 1985-87 and UL (2005-)	55-50 (.523)
Paul Evans (UP: 1986-94)	76-70 (.524)
Ben Howland (UP: 1999-03)	46-29 (.613)
Jamie Dixon (UP: 2003-)	52-23 (.693)
Tom Crean (MU: 2005-)	21-14 (.600)
Pete Gillen (PC: 1994-98)	38-43 (.469)
Tim Welsh (PC: 1998-)	66-88 (.452)
Fred Hill (RU: 2006-)	3-13 (.188)
Lou Carnesecca (SJU: 1979-92)	139-80 (.635)
Mike Jarvis (SJU: 1998-03)	57-36 (.613)
Norm Roberts (2004-)	15-34 (.306)
P.J. Carlesimo (SH: 1982-94)	90-130 (.409)
Tommy Amaker (SH: 1997-01)	35-39 (.473)
Louis Orr (SH: 2001-06)	39-47 (.453)
Bobby Gonzalez (SH: 2000-	4-12 (.250)
Robert McCullum (USF: 2005-)	4-28 (.125)
Jim Boeheim (SU: 1979-)	333-181 (.648)
Rollie Massimino (VU: 1979-92)	123-92 (.572)
Steve Lappas (VU: 1992-01)	96-79 (.559)
Jay Wright (VU: 2001-)	61-47 (.565)
John Beilien (WVU: 2002-)	40-44 (.476)
Gale Catlett (WVU: 1995-02)	49-78 (.386)







Notre Dame Under Brey ...

-		
	Overall	2007-08
Overall	151-80 (.654)	9-2 (.818)
At Home	96-27 (.780)	7-0 (1.000)
On the Road	35-36 (.493)	0-0 (.000)
Neutral Site	20-17 (.541)	2-2 (.500)
vs. BIG EAST (all games)	68-53 (.561)	0-0 (.000)
BIG EAST GAMES (regular season)	66-46 (.589)	0-0 (.000)
Home	40-16 (.714)	0-0 (.000)
Road	26-30 (.464)	0-0 (.000)
Non-Conference Teams (regular season)	75-20 (.789)	9-2 (.818)
Home	55-9 (.859)	7-0 (1.000)
Road	8-5 (.615)	0-0 (.000)
Neutral	12-6 (.667)	2-2 (.500)
Notre Dame Shoots 50% or better	59-2 (.967)	5-1 (1.000)
Notre Dame Shoots less than 50%	92-78 (.541)	4-1 (.800)
Hold opponent to less than 50%	132-61 (.684)	9-2 (.818)
Hold opponent to less than 40%	85-10 (.894)	5-0 (1.000)
Outrebounds opponent	88-28 (.759)	9-0 (1.000)
Plays an overtime game	3-5 (.375)	0-0 (.000)
Plays a ranked opponent	21-37 (.362)	0-0 (.000)
Plays in November	30-5 (.857)	4-2(.667)
Plays in December	43-10 (.811)	5-0 (1.000)
Plays in January	31-26 (.544)	0-0 (.000)
Plays in February	29-21 (.580)	0-0 (.000)
Plays in March	18-18 (.500)	0-0 (.000)
Scores 50 points or less	0-3 (.000)	0-0 (.000)
Scores 50+ points	148-76 (.661)	9-2(.818)
Scores 60+ points	143-63 (.694)	9-2 (.818)
Scores 70+ points	121-38 (.761)	8-0 (1.000)
Scores 80+ points	75-12 (.862)	6-0 (1.000)
Scores 90+ points	33-1 (.971)	2-0 (1.000)
Scores 100+ points	9-0 (1.000)	1-0 (.000)
Season openers	8-0 (1.000)	1-0 (1.000)
Season openers at the Joyce Center	8-0 (1.000)	1-0 (1.000)
Record in first home game	8-0 (1.000)	1-0 (1.000)
Records in first road game (includes neutral)	• • •	
Records in BIG EAST openers at home	4-4 (.500)	1-0 (1 .000) 0-0 (.000)
•	2-1 (.667)	, ,
Records in BIG EAST openers on the road	1-3 (.250)	0-0 (.000)
Best Record	24-8 (.750) (2006-07)	
Worst Record	16-14 (.533) (2005-06)	
Most BIG EAST wins in a season (regular season and tournament)	12 (2000-01)	
Most BIG EAST losses in a season	11 (2005-06)	
Longest home winning streak	27 (2006-07)	
Longest road winning streak (includes neutral	5 (2000-01)	
Longest home losing streak	3 (2001-02)	
	, ,	
Longest road losing streak (includes neutral)	5 (2005-06)	

Irish Record Under Brey In Games Decided By

1 point	9-8
2 points	4-7
3 points	
4 points	3-7
5 points	3-5
6 points	7-3
7 points	10-5
8 points	
9 points	3-4
10 points	6-4
11-15 points	33-12
16-20 points	16-3
21-30 points	17-0
31-40 points	
41-50 points	
50+points	0-0
Total	151-80

Winning BIG EAST Regular Seasons Since 2000-01

Team	# of Winning Seasons	NCAA Bids
NOTRE DAME	6	4
Pittsburgh	6	6
Syracuse	6	5
Connecticut	5	5
*Marquette	5	4
*Cincinnati	5	5
Georgetown	4	3
*Louisville	4	4
Villanova	3	3
Seton Hall	3	2
Providence	2	2
*DePaul	2	1
West Virginia	2	1
St. John's	1	1
*USF	1	0
Rutgers	0	0

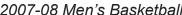
^{*} includes years in Conference USA

10-Win BIG EAST Regular Seasons Since 2000-01

Team	# of Winning Seasons
Pittsburgh	6
Syracuse	5
Connecticut	5
NOTRE DAME	4
Georgetown	3
*Marquette	2
Villanova	2
Providence	2
Seton Hall	2
Louisville	1
West Virginia	1

^{*} joined BIG EAST in 2005-06







Notre Dame Highs and Lows Under Mike Brey

•	•
Notre Dame - Team Game High (1st	Half)
Points	
	24 vs. IPFW (11/10/06)*
Field Goals Made	
F: 110 1 4" 1 1	24 vs. Syracuse (1/30/07)
Field Goals Attempted	
	43 vs. Syracuse (11/30/07)
Field Goal Percentage72.0	0% (18-25) vs. Northern Illinois (12/8/07)*
	10 vs. Louisville (2/4/06)
	10 vs. Rider (12/28/06) *
3 PT Field Goals Attempted	21 vs. Rider (12/28/06)*
3 PT Fleiu Goals Percentage 60.0	0% (8-10) vs. Eastern Michigan (12/1/07)*
Free Inrows Made	
Free Throws Attempted	20 vs. Northern Illinois (12/8/07)*
Free Throw Percentage	100.0% on four occasions
Total Rebounds	28 vs. Northern Illinois (12/8/07)*
Offensive Rebounds	14 vs. Army (12/19/04)*
	14 vs. Providence (2/19/05)
Defensive Pohounds	
	19 vs. Canisius (12/19/00)*
A551515	
Steals	
Fouls	11 vs. Villanova (1/8/05*)
	,
Notre Dame - Team Game High (2nd	Half)
	24 vs. Pittsburgh (1/4/06)
	72.0% vs. Lafayette (11/14/06)
3 PT Field Goals Attempted	24 vs. Pittsburgh (1/4/06)
3 PT Field Goals Percentage	75.0% (6-8) vs. Connecticut (2/21/05)
	27 vs. Seton Hall (2/18/06)
	100.0% (13-13) vs. Villanova (1/8/05)*
Tiee Tillow Fercentage	100.0 /0 (13-13) vs. vilianova (1/0/03)
100.0% (15-15) vs. Winston-Salem St. (11/29/06)*
lotal Rebounds	
	15 vs. Army (12/19/04)*
Defensive Rebounds	
Assists	16 vs. Army (12/19/04)*
Steals	14 vs. New Hampshire (11/16/01)*
	6 vs. Belmont (11/17/02)
	16 vs. Winthrop (3/16/07)*
Notre Dame – Team Game High (Tota	
	42 vs. Canisius (12/19/00)*
Field Goal Percentage	66.7% (34-51) vs. Pittsburgh (1/30/02)*
2 DT Field Cools Made	
	17 vs. Louisville (2/4/06)# 44 vs. Canisius (12/22/00)
3 PT Field Goals Attempted	44 vs. Canisius (12/22/00)
	% (16-22) vs.Loyola-Chicago (11/22/00)*#
Free Throws Made	
	45 vs. Columbia (12/23/05)*
Free Throw Percentage	
1 100 Tillott I Grootlago	100% (19-10) vs. Villanova (1/8/05)**
Total Dahaunda	100% (19-19) vs. Villanova (1/8/05)#* 64 vs. Georgetown (2/9/02)
Ofference Debensel	
	24 vs. Seton Hall (1/8/01)
Detensive Rebounds	
Assists	32 vs. Canisius (12/19/00)*#
Steals	26 vs. New Hampshire (11/16/01)*#
Turnovers	20, on two occasions
Fouls	
1 Oulo	

Notre Dame – Team Game Lows (1st	
Field Goals Made	6 vs. Connecticut (2/21/04)
Field Goals Attempted	21 vs. Canisius College (12/22/01)
Field Goal Percentage	18.8% (6-32) vs. Connecticut (2/21/04)
3 PT Field Goals Made	ó vs. West Virginia (1/7/04)
	5 vs. Virginia Tech (1/20/04)
·	5 vs. IPFW (11/23/04)*
3 PT Field Goals Percentage	0.0% (0-7) vs. West Virginia (1/7/04)*
	0.0% (0-10) vs. Michigan (12-3-05)*
Free Throws Made	0 on six occasions
Free Throws Attempted	0 on five occasions
	0.0% on five occasions
Offensive Rebounds	1 vs. Pittsburgh (2/9/03)*
	1 vs. Rutgers (3/2/05)*
Defensive Rehounds	8 vs. Pittsburgh (2/12/05)
	1 vs. Villanova (1/27/07)*
Steals	1 on three occasions
Blocked Shots	0 on 13 occasions
Turnovers	1 vs. Georgetown (3/4/04)*
Fouls	1 vs. Brown (12/29/07)*0 vs. Samford (12/30/04)*
1 Ouis	vs. Samiora (12/30/04)
Notre Dame – Team Game Lows (2nd	Half)
Points	
	6 vs. Purdue (3/17/04)*
	6 vs. Harvard (11/19/04)*
Field Goals Attempted	19 vs. Georgetown (2/16/05)*
The second secon	19 vs. West Virgnia (1/9/07)*
Field Goal Percentage	21.4% (6-28) vs. Harvard (11/19/04)*
3 PT Field Goals Made	1 on six occasions
	3 vs. Indiana (12/8/04)
3 PT Field Goals Percentage	10.0% (1-10) vs. Seton Hall (1/12/03)*
	0 vs. Pittsburgh (1/12/04)
	2 vs. Pittsburgh (1/12/04)
Tiee Tillows Attempted	2 vs. West Virginia (2/1/06)
Free Throw Percentage	0.0% (0-2) vs. Pittsburgh (1/12/04)
Total Rehounds	7 vs. Rutgers (3/1/03)
Offensive Pehounds	2 vs. Charleston Southern (11/26/04)
Defensive Rehounds	4 vs. Rutgers (3/1/03)
Acciete	0 vs. Harvard (11/19/04)
	0 vs. Harvard (1779/04)
	0 on seven occasions
Fouls	
rouis	
	3 vs. Hofstra (11/22/05)*
Notre Dame – Team Game Lows (Tota	al)
Pointe	48 vs. North Carolina St. (11/26/05)
1 01113	48 vs. Georgetown (1/6/07)
Field Goals Made	
Field Goals Attempted	
Field Goal Percentage	29.7% (19-64) vs. Connecticut (2/21/04)
2 DT Field Coals Made	1 vs. Pittsburgh (2/3/01)
3 DT Field Goals Attempted	1 vs. Pillsburgh (2/3/01)
3 DT Field Goals Persontess	
	2 vs. Syracuse (1/14/02)
	4 vs. Pittsburgh (3/8/01)
	35.6% (6-17) vs. Syracuse (2/5/05)
Offensive Rehounds	21 vs. Rutgers (3/1/03)

Turnovers4 on three occasions



^{*} Indicates game played at the Joyce Center, Notre Dame, Ind. # Indicates school record





Opponent Highs and Lows Under Mike Brey

Opponent – Team Game High (1st Half)	
Points	53, Arizona (3/27/03)
Field Goals Made	
Field Goals Attempted	43, Arizona (3/27/03)
Field Goal Percentage	59.3% (16-27), on three occasions
3 PT Field Goals Made	
3 PT Field Goals Attempted	
3 PT Field Goal Percentage	81.8% (9-11), Lehigh (11/26/06)*
Free Throws Made	14, Sacred Heart (11/18/00)*
Free Throws Attempted	
Free Throw Percentage	100.0%, on seven occasions
Total Rebounds	33, Connecticut (2/21/04)
Offensive Rebounds	
Defensive Rebounds	21, on four occasions
Assists	14, Arizona (3/27/03)
Steals	
Blocked Shots	
Turnovers	, , , , , , , , , , , , , , , , , , , ,
Fouls	16, Rutgers (2/14/01)
Opposed Toom Come High (2nd Hell	n
Opponent – Team Game High (2nd Half Points	
Field Goals Made	
Field Goals Attempted	
Field Goal Percentage	
3 PT Field Goals Made	
3 PT Field Goals Attempted	
3 PT Field Goal Percentage	
Free Throws Made	
Free Throws Attempted	
Free Throw Percentage100.0%	6 (14-14), Morehead State (12/28/03)*
Total Rebounds	
Offensive Rebounds	15, Loyola (Chicago) (11/22/00)*
Defensive Rebounds	
Assists	19, Pittsburgh (2 OT) (1/4/06)
Steals	
Blocked Shots	
Turnovers	
Fouls	20, Seton Hall (2/18/06)
Opponent – Team Game High (Total)	
Points	111, Georgetown (4 OT) (2/9/02)
Field Goals Made	
Field Goals Attempted	79, Vermont (12/21/00)*
Field Goal Percentage	. 63.0% (29-46), American (12/21/03)*
3 PT Field Goals Made	14, Texas (12/7/02)
3 PT Field Goals Attempted	
3 PT Field Goal Percentage	
Free Throws Made	
Free Throws Attempted	
Free Throw Percentage94.1%	
Total Rebounds	
Offensive Rebounds	
Defensive Rebounds	
Assists	
Steals	
Blocked Shots	
Turnovers	30, New Hampsnire (11/16/01)" 31. Columbia (12/23/05)*

Fouls......31, Columbia (12/23/05)*

Opponent – Team Game Lows (1ct Half)
	12, The Citadel (11/19/06)*
	5, The Citadel (11/19/06)*
	2, Georgetown (2/9/02)
	0.0%, on seven occasions
	0, on seven occasions
	0, on seven occasions
	0, Lafayette (11/14/06)
	5, Fordham, (12/28/05)*
	2, on four occasions
	0, on 16 occasions
rouis	1, Pittsburgh (2/12/05)
Opponent – Team Game Lows (2	2nd Half)
	8, Monmouth (11/16/07)
	3, Monmouth (11/16/07)
	20, on four occasions
	0, on seven occasions
	3, on five occasions
	0.0% on seven occasions
	0.0% (0-1), Monmouth (1/25/01)
	7, American (12/21/03)*
	1, Cincinnati (11/24/00)
	2, on six occasions
	0, on four occasions
	0, on 10 occasions
	4, Syracuse (1/14/02)
	, ,
Opponent – Team Game Lows (
Points	33, Monmouth (11/16/07)
	12, Bucknell (11/22/02)*
Field Goals Attempted	35, Rutgers (3/1/03)
Field Goal Percentage	
	1, on three occasions
3 PT Field Goals Attempted	8, St. John's (2/14/01)
	5.9% (1-17), Cincinnati (11/24/00)
Free Throws Made	
	. 0.0% (0-0), Charleston Southern (11/26/04)*
Total Rebounds	
Offensive Rebounds	3, Army (12/19/04) *
	2 \\\\-=\\\\\\\\\\\\\\\\\\\\\\\\\\\\\\\\

Blocked Shots......0, on eight occasions



^{*} Indicates game played at the Joyce Center, Notre Dame, Ind.



Notre Dame Highs and Lows in a BIG EAST Game

Notre Dame – BIG EAST Team Game	High (1st Half)
Field Goal Percentage	67.7% (21-31) vs. Pittsburgh (1/30/02)*
3 PT Field Goals Made	
3 PT Field Goals Attempted	
	70.0% (7-10) vs.West Virginia (2/1/06)
Free Throws Made	11 vs. Connecticut (2/9/04)*
Free Throw Percentage	100.0% (9-9) vs. Rutgers (1/14/03)*
1 100 11110W 1 Groonlago	(6-6) vs. Villanova (1/8/05)*
	23 vs. West Virginia (2/1/06)
	14 vs. Providence (2/19/05)
	19 vs. Georgetown (3/4/04)*
	14 vs. Syracuse (1/11/06)*
	7 on three occasions
	7 vs. Connecticut (2/9/04)*
	7 vs. West Virginia (1/19/05)
Turnovers	12 vs. St. John's (1/23/07)
Fouls	11 vs. Villanova (1/8/05)*
Notre Dame – BIG EAST Team Game	High (2 nd Half)
Points	
	24 vs. Pittsburgh (1/4/06)
Field Goals Attempted	
Field Goal Percentage	53.8% vs. Connecticut (2/21/05)
3 PT Field Goals Attempted	24 vs. Pittsburgh (1/4/06)
	71.4% (6-8) vs. Connecticut (2/21/05)
Free Throws Attempted	
	100.0% (13-13) vs. Villanova (1/8/05)*
Offensive Rebounds	
	6 vs. Villanova (1/17/07)
Placked Chots	4 vs. Connecticut (3/11/04)
	vs. Villanova (1/8/05)*
	9 vs. Marquette (2/25/06)*
Fouls	26 vs. Pittsburgh (1/4/06)
1 0015	20 vs. i ittsburgii (1/4/00)
Notre Dame - BIG EAST Team Game	High (Total)
	116 vs. Georgetown (2/9/02)
Field Goal Percentage	66.7% (34-51) vs. Pittsburgh (1/30/02)*
3 PT Field Goals Made	
3 PT Field Goals Attempted	36 vs. Pittsburgh (1/4/06)
3 PT Field Goals Percentage	.61.9% (13-21) vs. Providence (1/14/06)*
Free Throws Made	
Free Throws Attempted	
Free Throw Percentage	100.0% (19-19) vs. Villanova (1/14/03)#*
Total Rebounds	
	24 vs. Seton Hall (1/8/01)
Defensive Rebounds	30 vs. Syracuse (1/11/06)*
	30 vs. South Florida (1/21/07)*
	20 vs. St. John's (3/6/04)
Steals	10 on three occasions
Turnovers	20 vs. Syracuse (1/2/01)
Fouls	32 vs. Pittsburgh (1/4/06)

	2007-08 Men's Basketball
Notre Dame – BIG EAST Team Gar	ne Lows (1st Half)
	6 vs. Connecticut (2/21/04)
	24 on three occasions
Field Goal Percentage	18.8% (6-32) vs. Connecticut (2/21/04)
3 PT Field Goals Made	0 vs. West Virginia (1/7/04)
	0 vs. Connecticut (1/12/99)
3 PT Field Goals Attempted	5 vs. Virginia Tech (1/20/04)
3 PT Field Goals Percentage	
	0 on five occasions
	0 on five occasions
	0.0% on five occasions
Offensive Rebounds	0 on three occasions
Defensive Rebounds	7 vs. St. John's (1/23/07)
	1 vs. Villanova (1/27/07)*
Steals	0 vs. Pittsburgh (3/5/05)
	0 on eight occasions
	1 vs. Georgetown (3/4/04)*
Fouls	3 vs. DePaul (1/7/06)
Notre Dame – BIG EAST Team Gar	me Levie (2nd Helf)
	23 vs. Georgetown (1/6/07)
	7 vs. Syracuse (1/10/05)
Field Goals Attempted	19 vs. Georgetown (2/16/05)*
Fleid Goals Attempted	19 vs. Georgetown (2/10/03)
Field Goal Percentage	
3 DT Field Goals Made	0 vs. Connecticut (1/12/99)
	7 vs. Pittsburgh (1/12/04)
3 PT Field Goals Percentage	10.0% (1-10) vs. Seton Hall (1/12/03)*
Free Throws Made	0 vs. Pittsburgh (1/12/04)
Free Throws Attempted	2 vs. Pittsburgh (1/12/04)
1 100 Throwo / Mornplou	2 vs. West Virginia (2/1/06)
	0.0% (0-2) vs. Pittsburgh (1/12/04)
Total Rehounds	7 vs. Rutgers (3/1/03)
Offensive Rehounds	
	3 vs. Boston College (2/8/05)*
Defensive Rebounds	4 vs. Rutgers (3/1/03)
Assists	
Steals	0 vs. Georgetown (3/4/04)*
	0 on five occasions

Notre Dame – BIG EAST Team Game Lows (Total)		
Points		
E: 110 1 M 1	40 5 (0/4/00)	

Notice Dainle - Big EAST Team Game Lows (Total)		
Points		
Field Goals Made		
	42 vs. Miami (2/26/00)	
	29.7% (19-64) vs. Connecticut (2/21/04)	
	0 vs. Connecticut (1/12/99)	
	2 vs. Syracuse (1/14/02)	
	4 vs. Pittsburgh (3/8/01)	
	35.3% (6-17) vs. Syracuse (2/5/05)	
	4 vs. Pittsburgh (2/9/03)*	
	7 vs. Rutgers (3/1/03)	
	7 vs. Pittsburgh (3/8/01)	
	2 vs. Cincinnati (2-18-07)	
	0 vs. Georgetown (1/6/07)	
Turnovers	4 vs. Connecticut (2/9/04)*	
	6 vs. West Virginia (1/7/04)*	

*Indicates game played at the Joyce Center, Notre Dame, Ind. #Indicates school record





Opponent Highs and Lows in a BIG EAST Game

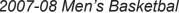
Opponent – BIG EAST Team Game Hig	nh (1st Half)
Points	54. Connecticut (1/12/99)
Field Goals Made	
Field Goals Attempted	
Field Goal Percentage	65.2% (15-23). Providence (2/21/96)*
3 PT Field Goals Made	
3 PT Field Goals Attempted	19 West Virginia (2/2/00)*
	19 Syracuse (1/11/06)*
3 PT Field Goals Percentage	100.0% (5-5). Connecticut (2/8/97)*
Free Throws Made	
Free Throws Attempted	
Free Throw Percentage	100.0% (7-7) Connecticut (3/11/04)
100	0.0% (8-8) Providence (3/2/02)*
Total Rebounds	33 Connecticut (2/21/04)
Offensive Rebounds	
Defensive Rebounds	
Deletisive Rebounds	
Assists	12 Villanova (1/17/07)
Steals	
Blocked Shots	
Turnovers	
Fouls	14, Rutgers (1/31/04)
Opponent – BIG EAST Team Game Hig	nh (2nd Half)
Points	68 Georgetown (2/0/02)
Field Goals Made	
Field Goals Attempted	
Field Goal Percentage	00, Georgetown (2/5/02)
Pield Goal Percentage	00.7 % (20-30), Pillsburgh (3/5/05)
3 PT Field Goals Made	
3 PT Field Goals Attempted	
3 PT Field Goals Percentage	
Free Throws Made	
Free Throws Attempted	39, Pittsburgh (1/4/06)
Free Throw Percentage	100.0% (14-14), Miami (1/28/00)*
Total Rebounds	
Offensive Rebounds	
Defensive Rebounds	
Assists	
Steals	6, West Virginia (1/7/04)*
	6, Pittsburgh (2/9/03)*
Blocked Shots	
Turnovers	10, Rutgers (1/31/04)
Fouls	
	,
Opponent – BIG EAST Team Game Hig	gh (Total)
Points	
Field Goals Made	41, Syracuse (3/4/03)**
Field Goals Attempted	87, Georgetown (1/7/97)
Field Goal Percentage	
3 PT Field Goals Made	14, Syracuse (1/16/00)
3 PT Field Goals Attempted	36, Boston College (1/2/00)*
3 PT Field Goals Percentage	
Free Throws Made	
Free Throws Attempted	
Free Throw Percentage	94.4% (17-18), Miami (1/25/00)*
Total Rebounds	
Offensive Rebounds	32, Georgetown (1/7/97)
Defensive Rebounds	
Assists	
Steals	
Blocked Shots	
Turnovers	
Fouls	33. West Virginia (2/11/97)*

Opponent – BIG EAST Team Game Lows	(1st Half)
Points	
Field Goals Made	
Field Goals Attempted	
Field Goal Percentage	
3 PT Field Goals Made	0 on six occasions
3 PT Field Goals Attempted	
3 PT Field Goals Percentage	
Free Throws Made	
Francisco Attornation	
Free Throws Attempted	
Free Throw Percentage	, ,
Total Rebounds	
Offensive Rebounds	
Defensive Rebounds	7, Seton Hall (1/12/03)*
Assists	2, South Florida (2/15/06)*
Steals	
Blocked Shots	
Turnovers	
Fouls	
Opponent – BIG EAST Team Game Lows	(2 nd Half)
Points	

Points	
Field Goals Made	
Field Goals Attempted	
Field Goal Percentage	
3 PT Field Goals Made	
3 PT Field Goals Attempted	
3 PT Field Goals Percentage	0.0% (0-3), Connecticut (2/26/01)
Free Throws Made	0, Pittsburgh (12/6/97)
	0, St. John's (1/23/07)
Free Throws Attempted	0, Pittsburgh (1/29/97)
	0, St. John's (1/23/07)
Free Throw Percentage	0.0% (0-0), Pittsburgh (1/29/97)
	0.0% (0-0), St. John's (1/23/07)
Total Rebounds	
Offensive Rebounds	
Defensive Rebounds	, 5
Assists	
Steals	, , ,
D	
Blocked Shots	
Turnovers	
Fouls	
Opponent DIC EAST Toom Come Louis	(Total)
Opponent – BIG EAST Team Game Lows	(Total)

Opponent - Bio EAST Team Game Lo	ws (10tal)
Points	48, Georgetown (3/4/04)*
Field Goals Made	
Field Goals Attempted	
Field Goal Percentage	
3 PT Field Goals Made	
	1, South Florida (2/15/06)*
3 PT Field Goals Attempted	7, Seton Hall (2/5/03)
3 PT Field Goals Percentage	9.5% (2-21), Seton Hall (2/6/99)
Free Throws Made	2, Connecticut (2/12/00)*
Free Throws Attempted	
Free Throw Percentage	
Total Rebounds	22, West Virginia (2/1/06)
Offensive Rebounds	4, West Virginia (2/18/03)
Defensive Rebounds	16, Pittsburgh (1/30/02)*
Assists	6, Syracuse (2/5/05)
Steals	
Blocked Shots	0, St. John's (3/6/04)
Turnovers	
Fouls	
	,







The Last Time ...

Notre Dame recorded a	
30-Point win	was on 12/29/07 - ND 87, Brown 54 (33 points)*
	was on 12/28/06 - ND 101, Rider 51 (50 points)
30-Point loss	
Notre Dame shot	
60% on FGs	was on 12/8/07 - 62.1% (36-58) vs. Northern Illinois (ND 108 - Northern Illinois 62)
	was on 1/30/02 - 66.7% (34-51) vs. Pittsburgh (ND 89 - Pittsburgh 76)*was on 1/17/07 – 94.7% (18-19) vs. Winston-Salem St. (ND 90 – Winston-Salem St. 45)
90% 011 F 15	
Notre Dame	
	was from 11/14/06 thru 1/3/07 - 12 straight
Won 15 games in a row	
Lost 5 games in a row	never
Scored 100 points	was on 12/8/07 (ND 108 - Northern Illinois 62)*
	road
	utral site
- Scored 100 points and los	stwas on 3/20/71 (ND 106 - Houston 119) (NCAA Regional Semi-finals at Wichita, KS)
Allowed 100 points	was on 1/17/07 vs. Villanova (ND 87 – Villanova 102)
	was on 1/6/07 vs. Georgetown (ND 48 - Georgetown 66)
	was on 11/16/07 vs. Monmouth (ND 76 - Monmouth 33)
- Played in a Multi-Overtim	e Gamewas on 3/20/06 vs. Michigan (ND 87 – Michigan 84 - 20T)was on 2/9/03 vs. Pittsburgh (ND 66 - Pittsburgh 64 - Torin Francis layup at 00:00.6)*
	was on 2/20/07 vs. DePaul (ND 78 – DePaul 54)* Colin Falls 19, Rob Kurz 15, Luke Harangody 13, Tory Jackson 13, Russell Carter 13
Had 6 double figure scorers	was on 12/14/03 vs. DePaul (ND 82 - DePaul 69) Jordan Cornette 17, Chris Thomas 13, Colin Falls 12, Torin Francis 12, Chris Quinn 12, Rick Cornett 10
	never
Had two double-figure rebounde	rswas on 11/24/07 vs. Youngstown State (ND 87 - Youngtown State 75) Luke Harangody 13. Rob Kurz 11*
Had two players with double-dou	ubles was on 12/22/07 vs. San Francisco (ND 84 - San Francisco 76) Luke Harangody (23 pts, 10 rebs), Tory Jackson (15 pts, 10 asts)*
Had three players with double-d	oublesnever
	was on was on 11/26/07 vs. Colgate (ND 94 - Colgate 63) Kyle McAlarney - 25, Rob Kurz - 20*
	was on 2/21/06 - 4 turnovers vs. Connecticut (ND 74 - Connecticut 75 - OT)
Committed 25 turnovers	
An Irish player had	
25+ points	was on 11/26/07 – Kyle McAlarney (25) vs. Colgate (ND 94 – Colgate 63)*
30+ points	was on 1/23/07 - Russell Carter (32) vs. St. John's (ND 68 - St. John's 71)
40+ points	
a "triple-double	
20 points and 10 rebounds	was on 12/22/07 – Luke Harangody (23 pts, 10 rebs) vs. San Francisco (ND 84 – San Francisco 76)*
20 points and 20 rebounds	
	was on 12/22/07 - Tory Jackson (10) vs. San Francisco (ND 84 - San Francisco 76)*
	was on 11/17/02 - Jordan Cornette (11) vs. Belmont (ND 76 - Belmont 48)*#
10 steals	was on 11/16/01 - Chris Thomas (11) vs. New Hampshire (ND 99, New Hampshire 53)*#
An opposing player had	
25+ points	was on 12/22/07 – Manny Quezada(25), San Francisco (ND 84 – San Francisco 76)*
30+ points	was on 3-9-07 – Jeff Green (30), Georgetown (ND 82 – Georgetown 84)
	was on 2/1/03 - Mike Sweetney (38), Georgetown (ND 93 - Georgetown 92 2OT)
40+ points	
15 rebounds	
a "double-double"	
20 points and 10 rehounds	
20 points and 20 rebounds	was on 2/9/02 - Mike Sweetney (35 pts,20 rebs)Georgetown (ND 116 - Georgetown 111 - 40T)
10 blocks	was on 1/27/73 - Bill Walton (10), UCLA (ND 63 - UCLA 82)*
"Indicates Notre Dame home ga	me; #school record; @Joyce Center record









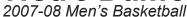
The Last Time In A BIG EAST Game...

Notre Dame Recorded a	The Last Time in A BIG EAST Game
	never
	never
30-Point loss	was on 1/7/99 – ND 62, Villanova 93 (31 points)
Notre Dame Shot	
	was on 1/6/01 – 60.8% (31-51) vs. Rutgers (ND 87 – Rutgers 80)*
90% on FTs	
Notre Dame	0.45107.11010107.45.1.1.1.1
	was from 2/15/07 thru 3/3/07 (5 straight)
	was from 1/20/06 thru 2/4/04 (5 straight) was on 1/30/07 (ND 103 – Syracuse 91
	was on 1/30/07 (ND 103 – Syracuse 91)
	nevel
Allowed 100 points	was on 1/17/07 vs. Villanova (ND 87 – Villanova 102
Scored less than 50 points	was on 1/6/07 vs. Georgetown (ND 48 - Georgetown 66)
Allowed less than 50 points	was on 3/4/04 vs. Georgetown (ND 61 – Georgetown 48)
-Played in a Multi-Overtime Game	
Won on a "last second" shot	was on 2/9/03 vs. Pittsburgh (ND 66 – Pittsburgh 64 – Torin Francis layup at 00:00.6)
	DePaul (ND 78 – DePaul 54)* – Colin Falls 19, Rob Kurz 15, Luke Harangody 13, Tory Jackson 13, Russell Carter 13
	nevel
Had two double figure rehounders	
	1/30/07 vs. Syracuse (ND 103 – Syracuse 91) – Luke Harangody (21 pts, 13 rebs), Zach Hillesland (14 pts, 10 rebs)
Had three players with double-doubleswas on	
Had two 30-point scorers	was on 2/18/06 vs. Seton Hall (ND 102 – Seton Hall 91) – Chris Quinn – 34, Colin Falls - 32
	was on 3-9-07 vs. Georgetown (ND 82 - Georgetown 84) – Russell Crter - 21, Tory Jackson - 20
Had three 20-point scorers	was on 3/8/07 vs. Syracuse (ND 89 - Syracuse 83) - Russell Carter 24, Luke Harangody 20, Colin Falls 23
Made 10 three-point field goals	was on 3/9/07 – 10-26 (38.5%) vs. Georgetown (ND 82 – Georgetown 84
Committed 10 turnovers or less	was on 3/3/07 – 9 turnovers vs. Rutgers (ND 73- Rutgers 66
Committed 5 turnovers or less	was on 2/21/06 – 4 turnovers vs. Connecticut (ND 74 – Connecticut 75 - OT
	was on 2/8/00 – 26 turnovers vs. Villanova (ND 69 – Villanova 86)
Forced 25 turnovers	nevei
An Irish player had	
25+ points	was on 2/3/07 – Colin Falls (26) vs. South Florida (ND 63 – South Florida 69)
30+ points	
40. points	was on 1/4/06 – Chris Quinn (37) vs. Pittsburgh (ND 97 – Pittsburgh 100 - 20Tj
15 or more rehounds	was on 1/20/04 – Torin Francis (16) vs. Virginia Tech (ND 74 – Virginia Tech 63
20 rebounds	
a "double-double	
a "triple-double"	neve
20 points and 10 rebounds	was on 3/8/07 – Luke Harangody (20 pts, 10 rebs) vs. Syracuse (ND 89 – Syracuse 83)
20 points and 20 rebounds	was on 1/8/01 – Troy Murphy (25 pts, 20 rebs) vs. Seton Hall (ND 76 – Seton Hall 78)
	was on 2/3/07 – Tory Jackson (11) vs. South Florida (ND 63 – South Florida 69)
	never
10 steals	nevel
An opposing player had	
30+ points	was on 3-9-07 – Jeff Green (30), Georgetown (ND 82 – Georgetown 84
30+ points	was on 2/1/03 – Mike Sweetney (38), Georgetown (ND 93 – Georgetown 92 - 20T
40+ pullis	
20 rebounds	
a "double-double"	was on 3-9-07 – Jeff Green (30 pts, 12 rebs), Georgetown (ND 82 – Georgetown 84)
a "triple-double"	
20 points and 20 rebounds	
10 assists	
	never
	neve
Note: Notre Dame began playing as a member of the E	RIG FAST Conference in 1995-96

Note: Notre Dame began playing as a member of the BIG EAST Conference in 1995-96.

* indicates Notre Dame home game; @ indicates Joyce Center record; # indicates school record









Rob Kurz #31 Forward • Senior • 6-9 • 232 Lower Gwynedd, Pa. (Penn Charter)

SENIOR SEASON (2007-08):

Has started all 11 contests for the Irish this season and has scored in double figures in eight games ... recorded third double-double of the sea-

son vs. Brown (12/29) as he finished with 15 points and 11 boards ... had team high 17 points against Northern Illinois (12/8) ... netted a season high 20 points against Colgate (11/26) ... also brought down 10 rebounds against the Raiders to mark his second double-double of the season ... grabbed season high 11 rebounds vs. Youngstown State (11/24) ... played season high 31 minutes vs. Georgia Tech (11/19) ... was 3-of-5 behind the arc against the Yellow Jackets ... was perfect from the line (6-6) against Tech ... recorded 15 points against Monmouth in only 24 minutes of play (11/16) ... played 28 minutes vs. Long Island in season opener with a season high 19 points (11/12) ... recorded first double-double of the season (12th of career) ... was 8-of-12 from the field, tying career high eight field goals ... also had season high 10 rebounds vs. the Blackbirds ... recorded four blocked shots against Long Island, another season-high.

		Ca	reer S	tats	vs. Th	ne BIG	EAS	ST			
				3Pt.							
Opponent	G-GS	Min.	FG-	FG-	FT-	Reb.	Α	PF	BS	ST	Pts.
			FGA	FGA	FTA						
Cincinnati	1-1	29/29.0	1-3	0-0	3-5	7/7.0	0	3	0	0	5/5.0
Connecticut	2-0	27/13.5	2-5	2-2	0-2	7/3.5	0	2	0	1	6/6.0
DePaul	4-2	112/28.0	15-24	7-8	5-8	25/6.3	7	7	4	3	42/10.5
Georgetown	5-4	127/25.4	12-29	4-9	15-15	30/6.0	4	10	4	4	40/8.0
Louisville	2-1	47/23.5	2-11	1-4	8-10	13/6.5	7	8	3	0	13/6.5
Marquette	3-2	80/26.7	7-19	0-4	2-3	10/3.3	1	5	3	1	16/5.3
Pittsburgh	1-0	15/15.0	2-2	0-0	2-2	2/2.0	0	3	0	0	6/6.0
Providence	4-2	77/19.3	10-23	0-3	5-12	19/4.8	1	7	5	1	28/7.0
Rutgers	2-1	40/20.0	5-9	1-1	4-5	8/4.0	3	5	1	0	15/7.5
St. John's	1-1	27/27.0	1-8	0-3	5-6	9/9.0	0	3	2	1	7/7.0
Seton Hall	2-1	46/23.0	5-7	1-2	15-19	10/5.0	2	6	3	0	26/13.0
South Florida	3-1	75/25.0	8-16	3-3	12-14	22/7.3	1	7	7	2	31/10.3
Syracuse	2-2	53/26.5	5-17	1-2	12-15	11/5.5	1	2	2	1	17/8.5
Villanova	3-3	67/22.3	7-19	0-3	7-10	21/7.0	0	9	2	3	21/7.0
West Virginia	3-1	42/14.0	2-5	0-0	4-7	12/4.0	1	3	1	0	8/2.7

Ca	reer Highs
Points	25 vs. Lehigh (11-27-06)
Field Goals8 vs.	Lafayette (11-20-05) and Long Island (11-12-07)
Field Goals Attempted	13 vs. Alabama (12-7-06) and DePaul (2-8-07)
Field-Goal Percentage	1.000 on four occasions
Three-Point Field Goals	3 on three occasions
Three-Point Field Goals Attempted	5 vs. Georgia Tech (11-19-07)
Three-Point Field Goal Percentage	1.000 on nine occasions
Free Throws	12 vs. Lehigh (11-27-06)
Free Throws Attempted	13 vs. Lehigh (11-27-06) and Rider (12-28-06)
Free-Throw Percentage	1.000 on 22 occasions
Rebounds	12 on three occasions
Assists	7 vs. Elon (12-16-06)
Blocked Shots	5 vs. Wofford (12-30-05)
	3 on four occasions
Minutes	43 vs. Georgetown (1-24-06)

		Total						Rebo	unds							
Орр.	Min.	FG-FGA	Pct.	3FG-FGA	Pct.	FT-FTA	Pct.	Off.	Def.	Total	PF	Α	TO	BLK	Stl.	Pts.
Long Island (S)	28	8-12	.667	1-3	.333	2-2	1.000	2	8	10	2	3	0	4	0	19
Monmouth (S)	24	5-9	.556	1-1	1.000	4-7	.571	2	3	5	2	3	4	1	0	15
Baylor (S)	27	2-11	.182	2-4	.500	7-8	.875	1	4	5	4	0	2	0	1	13
Georgia Tech (S)	31	3-6	.500	3-5	.600	6-6	1.000	2	3	5	4	4	3	2	1	15
Youngstown State (S)	26	3-5	.600	0-0	.000	2-3	.667	1	10	11	2	4	0	2	0	8
Colgate (S)	28	7-10	.700	0-2	.000	6-6	1.000	5	5	10	2	4	2	1	1	20
Eastern Michigan (S)	27	2-5	.400	0-0	.000	3-7	.429	2	4	6	3	4	2	3	0	7
Kansas State (S)	21	3-5	.600	0-1	.000	0-0	.000	0	3	3	2	0	4	1	1	6
Northern Illinois (S)	19	4-7	.571	2-2	1.000	7-8	.875	1	5	6	3	2	1	0	0	17
San Francisco (S)	29	5-9	.556	1-2	.500	1-1	1.000	2	6	8	2	3	1	0	3	12
Brown (S)	26	5-10	.500	0-2	.000	5-5	1.000	3	8	11	2	1	1	1	1	15

	Career Statistics																
					3-Point				Reb	ounds							
YEAR	G-S	MIN/AVG	FG-FGA	PCT.	FG-FGA	PCT.	FT-FTA	PCT.	0	D	TOT	AVG.	AST.	STL	BLK	PF-D	PTS/AVG
2004-05	14-0	66/4.7	5-14	.357	1-3	.333	8-14	.571	8	8	16	1.1	3	1	2	9-1	19/1.4
BIG EAST	4-0	4/1.0	0-0	.000	0-0	.000	0-0	.000	0	0	0	0.0	0	0	0	0-0	0/0.0
2005-06	30-12	638/21.3	61-131	.466	11-25	.440	58-75	.773	55	97	152	5.1	19	15	26	76-3	191/6.4
BIG EAST	16-5	339/21.2	32-71	.451	6-13	.462	33-44	.750	25	50	75	4.7	6	7	11	37-1	103/6.5
2006-07	31-30	868/28.0	113-226	.500	21-49	.429	145-179	.810	94	154	248	8.0	53	24	46	85-1	392/12.6
BIG EAST	15-14	434/28.9	45-107	.421	10-25	.400	56-77	.727	43	64	107	7.1	19	6	23	41-0	156/10.4
2007-08	11-11	286/26.0	47-89	.528	10-22	.455	43-53	.811	21	59	80	7.3	28	8	15	28-0	147/13.4
BIG EAST	0-0	0/0.0	0-0	.000	0-0	.000	0-0	.000	0	0	0	0.0	0	0	0	0-0	0/0.0.0
TOTALS	86-53	1858/21.6	226-460	.491	43-99	.434	254-321	.791	178	318	496	5.8	103	48	89	198-5	749/8.7
BIG EAST	35-19	777/22.2	77-178	.432	16-38	.421	89-121	.735	68	115	182	5.2	25	13	34	78-1	259/7.4





Ryan Ayers #42 Guard/Forward • Junior • 6-7 • 210 Blue Bell, Pa. (Germantown Academy)

JUNIOR SEASON (2007-08):

Has been in the starting lineup for all 11 games and has scored in double figures in four contests ... registered second double-figure scoring effort of

the season (and third of his career) against Eastern Michigan (12/1) when he finished with 12 points, hitting 4-5 shots from the field, including 3-4 from three-point range ... finished with 11 points against Northern Illinois ... matched career-high with three assists vs. Youngstown State (11/24) ... netted a personal-best 13 points and five field goals against Monmouth (11/16) in addition to grabbing a career-high seven rebounds ... posted season-high 32 minutes against the Hawks ... matched career-high of 13 points against Brown (12/29) and also grabbed six boards ... made first career season-opener start with the Irish against Long Island (11/12) and second of his career ... scored eight or more points in eight games.

		Ca	reer S	tats v	/s. Tl	ne BIG	EAS	ST			
				3Pt.							
Opponent	G-GS	Min.	FG- FGA	FG- FGA	FT- FTA	Reb.	Α	PF	BS	ST	Pts.
Cincinnati	1-0	30/30.0	4-4	4-4	0-0	1/1.0	0	1	1	0	12/12.0
Connecticut	0-0	0/0.0	0-0	0-0	0-0	0/0.0	0	0	0	0	0/0.0
DePaul	3-0	28/9.3	2-4	2-4	0-0	3/3.0	1	0	0	0	3/1.0
Georgetown	2-0	14/7.0	0-1	0-1	0-0	0/0.0	0	0	0	1	0/0.0
Louisville	1-0	3/3.0	0-0	0-0	0-0	0/0.0	0	1	0	0	0/0.0
Marquette	3-0	18/6.0	1-3	0-2	2-2	2/0.7	0	1	0	2	4/1.3
Pittsburgh	1-0	6/6.0	0-0	0-0	0-0	0/0.0	0	1	0	0	0/0.0
Providence	2-1	21/10.5	2-4	1-1	0-0	2/1.0	1	2	0	1	5/2.5
Rutgers	2-0	13/6.5	2-3	2-3	0-0	1/0.5	0	1	0	0	6/3.0
St. John's	0-0	0/0.0	0-0	0-0	0-0	0/0.0	0	0	0	0	0/0.0
Seton Hall	2-0	17/8.5	2-2	2-2	0-0	1/0.5	1	0	0	0	6/3.0
South Florida	2-0	21/10.5	2-6	1-3	0-1	4/2.0	0	0	0	2	5/2.5
Syracuse	2-0	20/10.0	2-5	1-4	2-2	1/0.5	0	3	1	0	7/3.5
Villanova	2-0	18/9.0	2-5	2-5	2-3	1/1.0	0	1	1	0	8/4.0
West Virginia	2-0	5/2 5	1_1	1_1	0-0	በ/በ በ	Λ	Λ	Λ	Λ	3/1.5

Career High	ghs
Points	outh (11-16-07) and Brown (12-29-07)
Field Goals5 vs. Monmo	outh (11-16-07) and Brown (12-29-07)
Field Goals Attempted	11 vs. Brown (12-29-07)
Field-Goal Percentage	1.000 on five occasions
Three-Point Field Goals	4 vs. Cincinnati (2-18-07)
Three-Point Field Goals Attempted	7 vs. San Francisco (12-22-07)
Three-Point Field Goal Percentage	1.000 on seven occasions
Free Throws	3 vs. Stony Brook (12-30-06)
Free Throws Attempted	4 vs. Stony Brook (12-30-06)
Free-Throw Percentage	1.000 on six occasions
Rebounds 7 vs. Winston-Salem St.	(11-29-06) and Monmouth (11-16-07)
Assists	3 on three occasions
Blocked Shots	2 vs. Monmouth (11-16-07)
Steals	5 vs. Winthrop (3-16-07)
Minutes	34 vs. Michigan (3-20-06)

		Total						Rebo	unds							
Орр.	Min.	FG-FGA	Pct.	3FG-FGA	Pct.	FT-FTA	Pct.	Off.	Def.	Total	PF	Α	TO	BLK	Stl.	Pts.
Long Island (S)	24	3-8	.375	2-4	.500	0-0	.000	0	4	4	3	1	0	1	1	8
Monmouth (S)	32	5-6	.833	3-4	.750	0-0	.000	2	5	7	0	3	1	2	0	13
Baylor (S)	27	3-6	.500	3-5	.600	0-0	.000	1	2	3	3	1	1	0	0	9
Georgia Tech (S)	18	1-3	.333	1-2	.500	0-0	.000	1	1	2	0	0	0	0	1	3
Youngstown State (S)	26	2-8	.250	2-5	.400	0-0	.000	2	1	3	1	3	2	0	1	6
Colgate (S)	20	3-7	.429	1-4	.250	2-2	1.000	0	2	2	1	0	1	0	1	9
Eastern Michigan (S)	27	4-5	.800	3-4	.750	1-1	1.000	0	1	1	0	0	0	0	0	12
Kansas State (S)	30	2-8	.250	1-2	.500	0-1	.000	1	2	3	2	2	0	1	2	5
Northern Illinois (S)	19	4-6	.667	2-4	.500	1-3	.333	1	3	4	1	3	0	0	1	11
San Francisco (S)	29	3-8	.375	3-7	.429	0-0	.000	0	3	3	0	0	1	1	0	9
Brown (S)	20	5-11	.455	3-6	.500	0-0	.000	4	2	6	3	2	0	1	0	13

Career Statistics																	
					3-Point				Reb	ounds							
YEAR	G-S	MIN/AVG	FG-FGA	PCT.	FG-FGA	PCT.	FT-FTA	PCT.	0	D	TOT	AVG.	AST.	STL	BLK	PF-D	PTS/AVG
2005-06	18-0	123/6.8	6-22	.273	3-12	.250	4-4	1.000	3	9	12	0.7	3	3	2	11-0	19/1.1
BIG EAST	8-0	27/3.4	2-5	.400	1-2	.500	0-0	.000	0	1	1	0.3	0	3	0	5-0	5/0.6
2006-07	30-1	358/11.9	28-67	.418	18-48	.375	14-18	.778	9	32	41	1.4	13	15	5	29-0	88/2.9
BIG EAST	15-1	175/11.7	18-30	.600	15-25	.600	6-8	.750	2	11	13	.09	3	3	3	12-0	57/3.8
2007-08	11-11	272/24.7	35-76	.461	24-47	.511	4-7	.571	12	26	38	3.5	15	7	6	14-0	98/8.9
BIG EAST	0-0	0/0	0-0	.000	0-0	.000	0-0	.000	0	0	0	0.0	0	0	0	0-0	0/0.0
TOTAL	59-12	753/12.6	69-165	.418	45-107	.421	22-29	.759	24	67	91	1.5	31	25	13	54-0	205/3.5
BIG EAST	23-1	190/8.2	20-35	.5757	15-25	.600	6-8	.750	2	11	13	0.4	3	6	3	17-0	59/2.7





Zach Hillesland #33 Forward • Junior • 6-9 • 233 Toledo, Ohio (St. John's Jesuit)

JUNIOR SEASON (2007-08):

Versatile player that brings spark to the Irish off the bench ... has grabbed five or more rebounds in all 10 of 11 contests ... was 6-of-8 from the line

vs. Northern Illinois, matching a career record six free throws (12/8) ... followed Georgia Tech performance with a 10-point performance vs. Youngtown State (11/24) to record first back-to-back double-figure scoring effort of his career ... netted 12 points for the Irish against Georgia Tech (11/19) while playing a season-high 27 minutes ... finished with nine points and six rebounds in win over Monmouth (11/16) ... grabbed a season-high nine rebounds versus scored eight points and grabbed a season-high seven rebounds vs. Long Island (11/12) ... scored eight points and grabbed four rebounds against San Francisco (12/22) as he matched a career-best six free throws from the line ... matched season-high with four assists vs. Brown (12/29).

	Career Stats vs. The BIG EAST												
Opponent	G-GS	Min.	FG- FGA	3Pt. FG- FGA	FT- FTA	Reb.	Α	PF	BS	ST	Pts.		
Cincinnati	1-0	19/19.0	3-5	0-0	1-2	3/3.0	3	5	0	1	7/7.0		
Connecticut	0-0	0/0.0	0-0	0-0	0-0	0/0.0	0	0	0	0	0/0.0		
DePaul	2-0	32/16.0	2-6	0-0	0-0	4/2.0	5	4	1	2	4/2.0		
Georgetown	2-0	36/18.0	4-6	0-0	1-2	9/4.5	0	3	0	3	9/4.5		
Louisville	1-0	9/9.0	2-2	0-0	2-3	2/2.0	1	0	0	1	6/6.0		
Marquette	2-0	22/11.0	2-3	0-0	1-4	5/2.5	2	4	1	1	5/2.5		
Pittsburgh	1-0	1/1.0	0-0	0-0	0-0	0/0.0	0	0	0	0	0/0.0		
Providence	2-0	36/18.0	7-11	0-0	0-3	8/4.0	3	3	0	2	14/7.0		
Rutgers	2-0	23/11.5	2-4	0-0	0-0	8/4.0	3	4	0	0	4/2.0		
St. John's	1-0	32/32.0	3-8	0-0	0-3	6/6.0	1	2	0	1	6/6.0		
Seton Hall	2-0	25/12.5	6-10	0-0	0-1	10/5.0	8	1	1	2	12/6.0		
South Florida	2-1	40/20.0	5-8	0-0	3-4	6/3.0	6	5	3	1	13/6.5		
Syracuse	2-1	47/23.5	6-10	0-0	6-6	14/7.0	7	6	2	2	18/9.0		
Villanova	2-0	37/18.5	1-7	0-0	6-9	9/4.5	2	7	1	1	8/4.0		
Most Virginia	1.0	1//1/1	1.1	0-0	0-0	3/3 0	2	Λ	Λ	Λ	2/2 0		

	Career Highs
Points	14 vs. Syracuse (1-30-07) and Provdience (2-15-07)
Field Goals	
	11 vs. Providence (2-15-07)
Field-Goal Percentage	1.000 on nine occasions
Three-Point Field Goals Attempte	d—
Three-Point Field Goal Percentag	e—
Free Throws	6 on three occasions
Free Throws Attempted 8 vs.	Northern Illinois (12-8-07) and San Francisco (12-22-07)
Free-Throw Percentage	1.000 on seven occasions
Rebounds	12 vs. IPFW (11-10-06)
Assists	8 vs. Seton Hall (1-14-07)
Blocked Shots	2 vs. South Florida (1-21-07)
Steals3 vs. l	Lafayette (11-14-06) and Northern Illinois (12-8-07)
Minutes	34 vs. Syracuse (1-30-07) and Providence (2-15-07)

		Total				Rebo	unds									
Орр.	Min.	FG-FGA	Pct.	3FG-FGA	Pct.	FT-FTA	Pct.	Off.	Def.	Total	PF	Α	TO	BLK	Stl.	Pts.
Long Island	24	4-9	.444	0-0	.000	0-1	.000	2	5	7	1	3	1	1	1	8
Monmouth	15	3-6	.500	0-0	.000	3-3	1.000	3	3	6	1	0	2	0	2	9
Baylor	16	1-3	.333	0-0	.000	1-2	.500	2	3	5	1	1	1	0	0	3
Georgia Tech	27	4-5	.800	0-0	.000	4-6	.667	1	4	5	4	2	4	0	2	12
Youngstown State	18	4-5	.800	0-0	.000	2-3	.667	3	2	5	3	3	4	2	1	10
Colgate	18	0-3	.000	0-0	.000	4-4	1.000	2	2	4	3	2	2	0	0	4
Eastern Michigan	24	2-3	.667	0-0	.000	0-0	.000	2	4	6	0	1	0	0	0	4
Kansas State	22	0-4	.000	0-0	.000	0-0	.000	5	4	9	1	2	0	1	1	0
Northern Illinois	16	1-3	.333	0-0	.000	6-8	.750	0	5	5	1	4	1	0	3	8
San Francisco	22	1-1	1.000	0-0	.000	6-8	.750	0	4	4	3	1	2	1	2	8
Brown	20	2-4	.500	0-0	.000	0-0	.000	1	4	5	3	4	1	0	0	4

Career Statistics																	
YEAR	G-S	MIN/AVG	FG-FGA	PCT.	3-Point FG-FGA	PCT.	FT-FTA	PCT.	Reb O	ounds D	тот	AVG.	AST.	STL	BLK	PF-D	PTS/AVG
2005-06	13-0	29/2.2	3-6	.500	0-0	.000	2-2	1.000	0	3	3	0.2	3	0	0	5-0	8/0.6
BIG EAST	5-0	7/1.4	1-1	1.000	0-0	.000	0-0	.000	0	0	0	0.0	1	0	0	1-0	2/0.4
2006-07	32-4	628/19.6	70-121	.579	0-0	.000	44-76	.579	41	112	153	4.8	71	33	13	81-1	184/5.8
BIG EAST	16-2	339/21.2	40-76	.526	0-0	.000	20-36	.556	21	60	81	5.1	42	14	8	44-1	100/6.3
2007-08	11-0	222/20.2	22-46	.478	0-0	.000	26-35	.743	21	40	61	5.5	23	12	5	21-0	70/6.4
BIG EAST	0-0	0/0.0	0-0	.000	0-0	.000	0-0	.000	0	0	0	0.0	0	0	0	0-0	0/0.0
TOTALS	56-4	879/15.7	95-173	.549	0-0	.000	72-113	.637	62	155	217	3.9	97	45	18	107-1	262/4.7
BIG EAST	21-2	346/16.8	41-77	.532	0-0	.000	20-36	.555	21	60	81	3.8	45	14	8	41-1	102/4.8





Kyle McAlarney #23 Guard • Junior • 6-0 • 196 Staten Island, N.Y. (Moore Catholic)

JUNIOR SEASON (2007-08):

Scored Notre Dame's final nine points and finished with 18 points against Kansas State (12/4) ... named to the BIG EAST Weekly Honor Roll (12/3)

... recorded third consecutive 20-plus point outing vs. Eastern Michigan (12/1) hitting 8-10 from the field and 5-7 from beyond the arc ... set career-high 25 points, just two days after 23-point contest against Colgate (11/26) ... was 7-of-10 from behind the arc against the Raiders ... scored 23 points on 5-10 shooting from three-point range vs. Youngstown State (11/24) ... played 39 minutes against Baylor, a career high (11/18) ... posted 13 points against Monmouth (11/16) ... reached double figures for the sixth straight game versus San Farncisco (12/22) as he finished with 14 points ... played 30-plus minutes in nine of 10 games ... current serven-game double-figure scoring streak is the longest of his career.

Career Stats vs. The BIG EAST												
				3Pt.								
Opponent	G-GS	Min.	FG- FGA	FG- FGA	FT- FTA	Reb.	Α	PF	BS	ST	Pts.	
Cincinnati	0-0	0/0.0	0-0	0-0	0-0	0/0.0	0	0	0	0	0/0.0	
Connecticut	1-1	10/10.0	1-2	0-1	0-0	1/1.0	2	1	0	0	2/2.0	
DePaul	2-0	32/16.0	3-7	2-5	0-0	3/1.5	2	2	0	0	8/4.0	
Georgetown	2-0	27/13.5	1-7	0-4	0-0	2/1.0	1	0	0	0	2/1.0	
Louisville	1-1	33/33.0	2-7	2-6	2-2	3/3.0	4	3	0	0	8/8.0	
Marquette	2-2	73/36.5	9-19	3-8	1-1	8/4.0	12	6	0	3	22/11.0	
Pittsburgh	1-0	18/18.0	1-2	1-2	0-0	1/1.0	1	5	0	0	3/3.0	
Providence	2-1	59/29.5	7-10	6-7	3-3	5/2.5	6	1	0	0	23/11.5	
Rutgers	1-1	34/34.0	2-6	2-6	0-0	2/2.0	8	1	0	2	6/6.0	
St. John's	0-0	0/0.0	0-0	0-0	0-0	0/0.0	0	0	0	0	0/0.0	
Seton Hall	1-1	15/15.0	0-0	0-0	0-0	2/2.0	4	2	0	0	0/0.0	
South Florida	1-1	26/26.0	1-4	1-3	3-4	1/0.0	2	0	0	1	6/6.0	
Syracuse	1-0	20/20.0	1-3	1-2	0-0	3/3.0	3	0	0	0	3/3.0	
Villanova	1-0	22/22.0	3-7	3-5	4-4	3/3.0	0	2	0	0	13/13.0	
West Virginia	1-0	27/27.0	1-2	1-2	0-0	1/1.0	3	0	0	0	3/3.0	

Career Highs												
Points												
Field Goals8 vs. Colgate (11-	-26-07) and Eastern Michigan (12-1-07)											
Field Goals Attempted13 vs. Youngstown Sta	ate (11-24-07) and Kansas State (12-4-07)											
Field-Goal Percentage	1.000 on three occasions											
Three-Point Field Goals7 vs. R	Rider (12-28-06) and Colgate (11-26-07)											
Three-Point Field Goals Attempted	10 on three occasions											
Three-Point Field Goal Percentage	1.000 on three occasions											
Free Throws	6 on three occasions											
Free Throws Attempted	8 vs. Youngstown State (11-24-07)											
Free-Throw Percentage	1.000 on 15 occasions											
Rebounds	5 vs. Kansas State (12-4-07)											
Assists	12 vs. Lafayette (11-14-06)											
Blocked Shots	1 vs. IPFW (12-18-05)											
Steals3 vs. Vand	erbilt (3-15-06) and Portland (12-19-06)											
Minutes												

		Total				Rebo	unds									
Орр.	Min.	FG-FGA	Pct.	3FG-FGA	Pct.	FT-FTA	Pct.	Off.	Def.	Total	PF	Α	TO	BLK	Stl.	Pts.
Long Island (S)	32	2-5	.400	1-3	.333	2-2	1.000	0	1	1	2	7	2	0	0	7
Monmouth (S)	30	5-12	.417	3-9	.333	0-0	.000	1	3	4	0	3	3	0	1	13
Baylor (S)	39	1-11	.091	1-4	.250	0-1	.000	0	4	4	4	3	2	0	0	3
Georgia Tech (S)	36	3-8	.375	1-4	.250	0-0	.000	1	1	2	1	4	3	0	2	7
Youngstown State (S)	33	6-13	.462	5-10	.500	6-8	.750	0	1	1	1	3	2	0	1	23
Colgate (S)	32	8-12	.667	7-10	.700	2-2	1.000	0	2	2	0	5	0	0	1	25
Eastern Michigan (S)	34	8-10	.800	5-7	.714	0-0	.000	0	1	1	2	4	2	0	1	21
Kansas State (S)	36	6-13	.462	2-5	.400	4-4	1.000	1	4	5	2	2	2	0	2	18
Northern Illinois (S)	27	6-10	.600	5-9	.556	0-0	.000	1	1	2	0	1	0	0	1	17
San Francisco (S)	37	3-10	.300	2-6	.333	6-7	.857	0	2	2	1	2	2	0	2	14
Brown (S)	30	4-11	.363	4-10	.400	0-0	.000	0	1	1	0	3	1	0	2	12

Career Statistics																	
YEAR	G-S	MIN/AVG	FG-FGA	PCT.	3-Point FG-FGA	PCT.	FT-FTA	PCT.	Reb	ounds D	тот	AVG.	AST.	STL	BLK	PF-D	PTS/AVG
2005-06	29-10	649/22.4	61-131	.466	40-93	.430	30-33	.909	11	37	48	1.7	72	16	1	37-1	192/6.6
BIG EAST	16-9	390/24.4	32-75	.427	22-55	.400	13-14	.929	8	27	35	2.2	48	6	0	23-1	99/6.2
2006-07	12-12	358/29.8	42-86	.488	26-56	.464	14-17	.824	7	20	27	2.3	65	13	0	6-0	124/10.3
BIG EAST	0-0	0/0.0	0-0	.000	0-0	.000	0-0	.000	0	0	0	0.0	0	0	0	0-0	0/0.0
2007-08	11-11	366/33.3	52-115	.452	36-77	.468	20-24	.833	4	21	25	2.3	37	13	0	13-0	160/14.5
BIG EAST	0-0	0/0.0	0-0	.000	0-0	.000	0-0	.000	0	0	0	0.0	0	0	0	0-0	0/0.0
TOTALS	53-33	1373/26.4	155-332	.467	102-226	.451	64-74	.865	22	78	100	1.9	174	42	1	56-1	476/9.2
BIG EAST	16-9	390/24.4	32-75	.427	22-55	.400	13-14	.929	8	27	35	2.2	48	6	0	23-1	99/6.2





Luke Zeller #40 Forward/Center • Junior • 6-10 • 239 Washington, Ind. (Washington)

JUNIOR SEASON (2007-08):

Grabbed season-high five rebounds vs. Northern Illinois (12/8) \dots nailed two key three-pointers in second half of win versus Kansas State (12/4) \dots

matched career high 14 points in just 16 minutes of play against Colgate (11/26) ... knocked down four-of-five three point shots vs. the Raiders ... was five-of-six (.833) against Long Island in the season opener, posting 12 points for the Irish (11/12) ... finished with nine points on 3-4 from field and 2-2 from three-point range vs. Brown (12/29) in addition to grabbing four boards.

2 21 7 7 7 7 7 7													
Career Stats vs. The BIG EAST													
				3Pt.									
Opponent	G-GS	Min.	FG- FGA	FG- FGA	FT- FTA	Reb.	Α	PF	BS	ST	Pts.		
Cincinnati	1-0	4/4.0	0-0	0-0	0-0	0/0.0	0	1	0	0	0/0.0		
Connecticut	1-0	6/6.0	2-4	1-3	0-0	2/2.0	0	0	0	0	5/5.0		
DePaul	3-1	39/9.8	0-5	0-4	1-2	10/5.0	2	5	0	3	1/0.3		
Georgetown	4-1	47/11.8	3-11	1-7	1-2	4/1.0	1	8	0	2	8/2.0		
Louisville	2-1	25/12.5	4-8	2-5	0-0	7/3.5	2	5	0	0	10/5.0		
Marquette	3-0	12/4.0	1-3	1-2	0-0	3/1.0	0	2	0	0	0/0.0		
Pittsburgh	1-1	38/38.0	4-12	3-10	0-0	5/5.0	3	3	1	0	11/11.0		
Providence	2-0	16/8.0	0-2	0-1	0-0	1/0.5	3	2	0	0	0/0.0		
Rutgers	2-0	8/4.0	1-1	0-0	0-0	2/1.0	0	2	0	0	2/1.0		
St. John's	1-0	9/9.0	0-1	0-1	0-0	1/1.0	0	3	0	0	0/0.0		
Seton Hall	2-0	6/3.0	1-2	0-1	0-0	0/0.0	1	1	0	0	2/0.5		
South Florida	3-0	32/10.7	3-8	1-6	0-0	8/2.7	1	0	1	0	7/2.3		
Syracuse	3-0	43/14.3	4-11	5-8	0-0	12/4.0	2	6	3	0	13/4.3		
Villanova	3-0	29/9.7	5-12	3-9	1-2	3/1.0	0	5	0	0	14/4.7		
West Virginia	2-2	18/9.0	1-2	0-1	0-0	2/1.0	2	1	1	0	2/1.0		

Career Hi	ghs
Points	Elon (12-16-06) and Colgate (11-26-07)
Field Goals	5 on four occasions
Field Goals Attempted	
Field-Goal Percentage	1.000 on seven occasions
Three-Point Field Goals	
Three-Point Field Goals Attempted	10 vs. Pittsburgh (1-4-06)
Three-Point Field Goal Percentage	1.000 on eight occasions
Free Throws	4 vs. Florida International (12-10-05)
Free Throws Attempted4 vs. Florida Interna	ational (12-10-05) and Lehigh (11-27-06)
Free-Throw Percentage	1.000 on five occasions
Rebounds	9 on three occasions
Assists	3 on four occasions
Blocked Shots	2 on three occasions
Steals	2 on three occasions
Minutes	

		Total				Rebo	unds									
Орр.	Min.	FG-FGA	Pct.	3FG-FGA	Pct.	FT-FTA	Pct.	Off.	Def.	Total	PF	Α	TO	BLK	Stl.	Pts.
Long Island	17	5-6	.833	2-3	.667	0-0	.000	0	3	3	0	1	0	0	1	12
Monmouth	19	1-4	.250	0-1	.000	0-0	.000	1	3	4	2	2	1	0	0	2
Baylor	15	2-4	.500	1-1	1.000	1-2	.500	1	2	3	0	0	0	0	0	6
Georgia Tech	8	0-1	.000	0-1	.000	0-0	.000	0	0	0	0	0	0	0	0	0
Youngstown State	15	2-4	.500	0-1	.000	0-0	.000	0	2	2	3	0	0	1	0	4
Colgate	16	5-8	.625	4-5	.800	0-0	.000	3	1	4	2	0	0	0	2	14
Eastern Michigan	13	1-2	.500	1-1	1.000	0-0	.000	0	2	2	2	0	1	0	0	3
Kansas State	9	2-4	.500	2-4	.500	0-0	.000	1	0	1	0	0	0	0	0	6
Northern Illinois	15	2-4	.500	1-3	.333	1-2	.500	1	4	5	1	2	0	0	0	6
San Francisco	12	0-2	.000	0-1	.000	0-2	.000	0	1	1	2	0	0	0	0	0
Brown	16	3-4	.750	2-2	1.000	1-1	1.000	2	2	4	1	0	0	0	0	9

Career Statistics																	
YEAR	G-S	MIN/AVG	FG-FGA	PCT.	3-Point FG-FGA	PCT.	FT-FTA	PCT.	Rebo	ounds D	тот	AVG.	AST.	STL	BLK	PF-D	PTS/AVG
2005-06	27-9	371/13.7	32-88	.364	20-59	.339	8-17	.471	22	63	85	3.1	28	3	7	40-1	92/3.4
BIG EAST	14-3	165/11.8	13-42	.310	8-30	.267	2-4	.500	11	21	32	2.3	13	1	3	20-0	36/2.6
2006-07	32-16	398/12.4	46-94	.489	17-43	.395	12-18	.667	24	45	69	2.2	16	8	12	67-1	121/3.8
BIG EAST	16-3	150/9.4	14-33	.424	6-22	.273	1-2	.500	6	20	26	1.6	4	3	3	22-0	35/2.2
2007-08	11-0	155/14.1	23-43	.535	13-23	.565	3-7	.429	9	20	29	2.6	5	3	1	15-0	62/5.3
BIG EAST	0-0	0/0.0	0-0	.000	0-0	.000	0-0	.000	0	0	0	0.0	0	0	0	0-0	0/0.0
TOTALS	70-25	924/13.2	101-225	.449	50-125	.400	23-42	.548	55	128	183	2.6	49	14	20	122-2	275/3.9
BIG EAST	30-6	315/10.5	27-75	.360	14-52	.269	3-6	.500	17	41	58	1.9	17	4	6	42-0	71/2.4



2007-08 Men's Basketball





Luke Harangody #44 Forward • Sophomore • 6-8 • 251 Schererville, Ind. (Andrean)

SOPHOMORE SEASON (2007-08):

Leads team in scoring (17.3) and rebounding (9.2) ... despite suffering a torn ligament in his right thumb at the beginning of the season, has

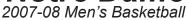
been strong force inside for Notre Dame ... currently has an nine-game double-figure scoring streak and has scored in double figures in 10 of 11 contests ... posted third consecutive double-double (a first in his career) with 23 points and 10 rebounds against San Francisco (12/22) ... recorded fourth rdouble-double of the season vs. Northern Illinois with 14 points and 12 rebounds (12/8) ... finished with third double-double of season as he finished with 19 points and career-high 14 rebounds vs. Kansas State (12/4) ... tallied 18 points and grabbed seven rebounds against Eastern Michigan (12/1) ... recorded third consecutive 20-plus point outing vs. Youngstown State (11/24) ... with a career-high 25 points and registered second consecutive double-double with 13 boards vs. the Penguins ... scored 22 points in backto-back outings against Baylor (11/18) and Georgia Tech (11/19) at the Paradise Jam ... recorded first double-double of the season against the Yellow Jackets with 11 rebounds ... also played 35 minutes for a career high against Georgia Tech ... led the Irish in points (22), rebounds (11), steals (3) and blocked shots (3) vs. the Yellow Jackets ... started first career home-opener against Long Island, posting 15 points ... named to all-tournament team at Paradise Jam ... two-time member of BIG EAST Weekly Honor Roll (11/26) and (12/10).

Career Stats vs. The BIG EAST													
				3Pt.									
Opponent	G-GS	Min.	FG-	FG-	FT-	Reb.	Α	PF	BS	ST	Pts.		
			FGA	FGA	FTA								
Cincinnati	1-1	27/27.0	5-8	0-0	1-2	8/8.0	4	2	0	1	11/11.0		
Connecticut	0-0	0/0.0	0-0	0-0	0-0	0/0.0	0	0	0	0	0/0.0		
DePaul	2-2	43/21.5	7-22	0-0	4-6	16/8.0	3	2	0	3	18/9.0		
Georgetown	2-1	36/18.0	4-12	0-0	8-10	5/2.5	3	9	0	2	16/8.0		
Louisville	1-0	21/21.0	7-11	0-0	1-1	6/6.0	0	1	0	0	15/15.0		
Marquette	1-1	29/29.0	6-12	1-1	8-11	7/7.0	7	2	0	2	21/21.0		
Pittsburgh	0-0	0/0.0	0-0	0-0	0-0	0/0.0	0	0	0	0	0/0.0		
Providence	1-1	12/12.0	3-5	0-0	0-0	2/2.0	1	4	0	0	6/6.0		
Rutgers	1-1	28/28.0	4-13	0-0	2-3	7/7.0	1	4	1	2	10/10.0		
St. John's	1-1	12/12.0	0-2	0-0	1-2	3/3.0	0	3	0	0	1/1.0		
Seton Hall	1-1	22/22.0	5-11	0-0	2-4	5/5.0	1	3	1	0	12/12.0		
South Florida	2-2	41/20.5	5-13	0-0	4-5	14/7.0	1	7	1	0	14/7.0		
Syracuse	2-2	63/31.5	15-33	0-0	11-12	24/12.0	0	7	1	1	41/20.5		
Villanova	2-2	56/28.0	6-14	0-0	5-6	11/5.5	1	6	2	2	17/8.5		
West Virginia	1-0	19/19.0	4-7	0-0	3-4	5/5.0	1	0	0	0	11/11.0		

	Career Highs
Points	25 vs. Youngtown State (11-24-07)
Field Goals	12 vs. Youngstown State (11-24-07)
Field Goals Attempted	
Field-Goal Percentage	778 vs. The Citadel (11-19-06)
Three-Point Field Goals	
Three-Point Field Goals Attem	pted—
Three-Point Field Goal Percen	tage—
Free Throws	8 vs. Portland (12-19-06) and Marquette (2-24-07)
Free Throws Attempted	9 on four occasions
Free-Throw Percentage	1.000 on 15 occasions
Rebounds	14 vs. Kansas State (12-4-07)
Assists4	vs. Army (12-21-06) and Youngstown State (11-24-07)
Blocked Shots	3 vs. Georgia Tech (11-19-07)
Steals	3 on four occasions
Minutes	

		Total						Rebo	unds							
Орр.	Min.	FG-FGA	Pct.	3FG-FGA	Pct.	FT-FTA	Pct.	Off.	Def.	Total	PF	Α	TO	BLK	Stl.	Pts.
Long Island (S)	24	7-12	.583	0-0	.000	1-4	.250	1	5	6	3	3	5	2	1	15
Monmouth (S)	22	4-6	.667	0-0	.000	0-0	.000	1	4	5	2	2	0	0	0	8
Baylor (S)	29	9-14	.643	0-0	.000	4-5	.800	5	3	8	3	0	4	0	1	22
Georgia Tech (S)	35	8-19	.421	0-0	.000	6-9	.667	5	6	11	2	1	3	3	3	22
Youngstown State (S)	27	12-17	.706	0-0	.000	1-2	.500	1	12	13	2	4	1	0	1	25
Colgate (S)	19	5-11	.455	0-0	.000	1-1	1.000	2	5	7	3	1	0	0	1	11
Eastern Michigan (S)	25	7-12	.583	0-0	.000	4-4	1.000	3	4	7	3	3	1	1	1	18
Kansas State (S)	31	9-19	.474	0-0	.000	1-1	1.000	7	7	14	3	1	2	0	1	19
Northern Illinois (S)	21	5-7	.714	0-0	.000	4-4	1.000	4	8	12	2	2	3	2	0	14
San Francisco (S)	28	8-17	.471	0-0	.000	7-9	.778	5	5	10	2	1	4	0	2	23
Brown (S)	21	6-10	.600	0-0	.000	1-2	.500	3	5	8	1	1	1	0	0	13

							Career Sta	atistics									
VEAD	0.0	MIN/AV/0	50 504	DOT	3-Point	рот	FT FT4	DOT	Rebo	ounds	TOT	41/0	407	0.71	DLI	DE D	DTO/AVO
YEAR	G-S	MIN/AVG	FG-FGA	PCT.	FG-FGA	PCT.	FT-FTA	PCT.	- 0	<u> </u>	TOT	AVG.	AST.	STL	BLK	PF-D	PTS/AVG
2006-07	32-16	658/20.6	133-290	.459	0-1	.000	93-114	.816	85	112	197	6.2	38	28	15	83-3	359/11.2
BIG EAST	16-13	354/22.1	62-149	.416	0-0	.000	39-52	.750	46	60	106	6.6	13	13	7	45-1	163/10.2
2007-08	11-11	282/25.6	80-144	.556	0-0	.000	30-41	.732	37	64	101	9.2	19	11	8	26-0	190/17.3
BIG EAST	0-0	0/0.0	0-0	.000	0-0	.000	0-0	.000	0	0	0	0.0	0	0	0	0-0	0/0.0
TOTALS	43-27	940/21.9	213-434	.491	0-1	.000	123-155	.794	122	176	298	6.9	57	39	23	109-3	549/12.8
BIG EAST	16-13	354/22.1	62-149	.416	0-0	.000	39-52	.750	46	60	106	6.6	13	13	7	45-1	163/10.2







Tory Jackson #2 Guard • Sophomore • 5-11 • 193 Saginaw, Mich. (Buena Vista)

SOPHOMORE SEASON (2007-08):

Has started 31 consecutive games ... recorded first career double-double with a season-high 15 points and 10 assists versus San Francisco (12/22),

while also grabbing six rebounds and making three steals ... finished with nine assists, six rebounds and four points vshad a season-high 12 points vs. Kansas State (12/4) ... also had nine assists vs. Brown (12/29) and just one turnover in 26 minutes ... recorded seven assists against Colgate (11/26) ... had one of his best all-around outings to date with nine points, six rebounds and six assists vs. Youngstown State (11/24) ... scored 10 points against Georgia Tech (11/19) ... did not commit any turnovers against Baylor (11/18) ... started in first seasonopener against Long Island, leading the Irish with eight assists ... missed the second half of the Northern Illinois game (12/8) after suffering a sprained right elbow in the first half.

		Ca	reer S	tats	vs. Th	ne BIG	EAS	ST			
				3Pt.							
Opponent	G-GS	Min.	FG- FGA	FG- FGA	FT- FTA	Reb.	A	PF	BS	ST	Pts.
Cincinnati	1-1	34/34.0	3-9	2-4	2-2	2/2.0	6	3	0	0	10/10.0
Connecticut	0-0	0/0.0	0-0	0-0	0-0	0/0.0	0	0	0	0	0/0.0
DePaul	2-2	76/38.0	11-18	1-3	2-4	13/6.5	9	2	0	2	25/12.5
Georgetown	2-2	74/37.0	10-24	1-3	4-5	12/6.0	8	5	0	1	25/12.5
Louisville	1-1	35/35.0	5-8	0-2	4-7	5/5.0	4	2	0	3	14/14.0
Marquette	1-1	40/40.0	6-12	1-1	8-11	7/2.0	7	2	0	2	21/21.0
Pittsburgh	0-0	0/0.0	0-0	0-0	0-0	0/0.0	0	0	0	0	0/0.0
Providence	1-1	35/35.0	3-7	1-3	3-4	1/1.0	4	4	1	4	10/10.0
Rutgers	1-1	37/37.0	1-5	0-2	4-4	6/6.0	9	3	0	1	6/6.0
St. John's	1-1	38/38.0	3-9	0-1	0-2	2/2.0	8	2	0	4	6/6.0
Seton Hall	1-1	36/36.0	2-6	0-1	0-0	4/4.0	5	4	0	1	4/4.0
South Florida	2-2	68/34.0	7-17	0-2	3-7	9/4.4	16	8	0	2	17/8.5
Syracuse	2-2	75/37.5	6-13	1-4	14-18	8/4.0	16	6	0	7	27/13.5
Villanova	2-2	65/32.5	3-12	1-6	6-6	4/2.0	12	7	0	4	13/6.5
West Virginia	1-1	26/26.0	0-2	0-1	0-0	2/2.0	6	1	0	3	0/0.0

Career Highs	
Points	21 vs. Marquette (2-24-07)
Field Goals	8 vs. Georgetown (3-9-07)
Field Goals Attempted	16 vs. Georgetown (3-9-07)
Field-Goal Percentage	1.000 on three occasions
Three-Point Field Goals	2 vs. Cincinnati (2-18-07)
Three-Point Field Goals Attempted	4 on four occasions
Three-Point Field Goal Percentage	1.000 on three occasions
Free Throws	11 vs. Syracuse (1-30-07)
Free Throws Attempted	14 vs. Syracuse (1-30-07)
Free-Throw Percentage	1.000 on five occasions
Rebounds	9 vs. DePaul (2-20-07)
Assists	11 vs. South Florida (2-3-07)
Blocked Shots	1 on three occasions
Steals 5 vs. Winston-Salem St. (11-	-29-06) and Maryland (12-3-06)
Minutes	40 on three occsions

		Total						Rebo	unds							
Орр.	Min.	FG-FGA	Pct.	3FG-FGA	Pct.	FT-FTA	Pct.	Off.	Def.	Total	PF	Α	TO	BLK	Stl.	Pts.
Long Island (S)	28	2-4	.500	0-1	.000	0-0	.000	0	6	6	1	8	3	1	2	4
Monmouth (S)	33	1-6	.167	1-4	.250	0-1	.000	1	5	6	1	4	3	1	3	3
Baylor (S)	27	2-8	.250	0-4	.000	2-3	.667	0	2	2	3	3	0	0	3	6
Georgia Tech (S)	37	3-11	.273	0-3	.000	4-8	.500	1	3	4	3	3	5	0	2	10
Youngstown State (S)	33	2-4	.500	0-0	.000	5-8	.625	4	2	6	2	6	6	0	1	9
Colgate (S)	28	2-3	.667	0-0	.000	0-0	.000	1	2	3	2	7	1	0	3	4
Eastern Michigan (S)	34	3-10	.300	1-3	.333	0-1	.000	1	1	2	1	4	1	0	0	7
Kansas State (S)	36	5-14	.357	0-4	.000	2-4	.500	1	2	3	1	5	7	0	2	12
Northern Illinois (S)	11	2-2	1.000	0-0	.000	0-2	.000	0	1	1	0	4	2	0	0	4
San Francisco (S)	35	6-11	.545	0-0	.000	3-5	.600	2	4	6	2	10	4	0	3	15
Brown (S)	26	1-6	.167	1-3	.333	1-2	.500	2	4	6	3	9	1	1	0	4

							Career Sta	tistics									
					3-Point				Reb	ounds							
YEAR	G-S	MIN/AVG	FG-FGA	PCT.	FG-FGA	PCT.	FT-FTA	PCT.	0	D	TOT	AVG.	AST.	STL	BLK	PF-D	PTS/AVG
2006-07	32-20	891/27.8	84-202	.416	13-54	.241	68-108	.630	35	70	105	3.3	139	59	11	80-1	249/7.8
BIG EAST	16-16	560/35.0	50-121	.413	7-31	.226	43-61	.705	20	42	62	3.9	96	28	1	44-1	150/9.4
2007-08	11-11	328/30.2	29-79	.367	3-22	.136	17-34	.500	13	32	45	4.1	63	19	3	19-0	78/7.1
BIG EAST	0-0	0/0	0-0	.000	0-0	.000	0-0	.000	0	0	0	0.0	0	0	0	0-0	0/0
TOTALS	43-31	1219/28.3	113-281	.402	16-76	.211	85-142	.599	48	102	150	3.5	202	78	4	99-1	327/7.6
BIG EAST	16-16	560/35.0	50-121	.413	7-31	.226	43-61	.705	20	42	62	3.9	96	28	1	44-1	150/9.4

0 9

17/8.5

21/7.0

8/2.7





Jonathan Peoples #20 Guard Sophomore • 6-3 • 215 Bellwood, III. (St. Joseph)

SOPHOMORE SEASON (2007-08):

Reserve guard off the bench and serves as backup to McAlarney and Jackson ... season-high eight points vs. Brown 12/29) ... matched career-

high four assists vs. Northern Illinois (12/8) ... set career high assists with four against Colgate (11/26) ... posted career high 20 minutes against Baylor (11/18) ... was 3-of-4 from the field (2-of-2 from behind the arc) against Monmouth, posting a season high eight points (11/16).

		Ca	reer S	tats	vs. Th	ne BIG	EAS	ST			
				3Pt.							
Opponent	G-GS	Min.	FG-	FG-	FT-	Reb.	Α	PF	BS	ST	Pts.
			FGA	FGA	FTA						
Cincinnati	1-1	29/29.0	1-3	0-0	3-5	7/7.0	0	3	0	0	5/5.0
Connecticut	2-0	27/13.5	2-5	2-2	0-2	7/3.5	0	2	0	1	6/6.0
DePaul	4-2	112/28.0	15-24	7-8	5-8	25/6.3	7	7	4	3	42/10.5
Georgetown	5-4	127/25.4	12-29	4-9	15-15	30/6.0	4	10	4	4	40/8.0
Louisville	2-1	47/23.5	2-11	1-4	8-10	13/6.5	7	8	3	0	13/6.5
Marquette	3-2	80/26.7	7-19	0-4	2-3	10/3.3	1	5	3	1	16/5.3
Pittsburgh	1-0	15/15.0	2-2	0-0	2-2	2/2.0	0	3	0	0	6/6.0
Providence	4-2	77/19.3	10-23	0-3	5-12	19/4.8	1	7	5	1	28/7.0
Rutgers	2-1	40/20.0	5-9	1-1	4-5	8/4.0	3	5	1	0	15/7.5
St. John's	1-1	27/27.0	1-8	0-3	5-6	9/9.0	0	3	2	1	7/7.0
Seton Hall	2-1	46/23.0	5-7	1-2	15-19	10/5.0	2	6	3	0	26/13.0
South Florida	3-1	75/25.0	8-16	3-3	12-14	22/7.3	1	7	7	2	31/10.3

12-15 11/5.5

Syracuse 2-2 Villanova 3-3

West Virginia 3-1

Villanova

53/26.5

67/22.3

42/14.0

5-17 1-2

7-19 0-3 7-10 21/7.0

> 0-0 4-7 12/4.0

	Career Highs
Points	9 vs. Seton Hall (1-14-07)
Field Goals3 \	s. Monmouth (11-16-07) and Northern Illinois (12-8-07)
Field Goals Attempted	
Field-Goal Percentage	1.000 on eight occasions
	2 on three occasions
Three-Point Field Goals Atter	mpted 4 vs. Colgate (11-26-07) and Brown (12-29-07)
Three-Point Field Goal Perce	ntage1.000 on seven occasions
Free Throws	3 vs. Eastern Michigan (12-1-07)
Free Throws Attempted	4 on three occasions
Free-Throw Percentage	1.000 on four occasions
Rebounds	5 vs. South Florida (1-21-07)
Assists	4 vs. Colgate (11-26-07) and Northern Illinois (12-8-07)
Blocked Shots	1 vs. South Florida (1-21-07)
Steals	3 vs. Villanova (1-17-07)
Minutes	20 vs. Baylor (11-18-07) and Northern Illinois (12-8-07)

		Total						Rebo	unds							
Орр.	Min.	FG-FGA	Pct.	3FG-FGA	Pct.	FT-FTA	Pct.	Off.	Def.	Total	PF	Α	TO	BLK	Stl.	Pts.
Long Island	15	2-6	.333	1-3	.333	0-0	.000	3	0	3	0	1	0	0	1	5
Monmouth	13	3-4	.750	2-2	1.000	0-0	.000	0	1	1	2	1	0	0	0	8
Baylor	20	0-2	.000	0-1	.000	22	1.000	2	1	3	3	2	0	0	1	2
Georgia Tech	8	0-1	.000	0-1	.000	0-0	.000	0	0	0	0	0	1	0	0	0
Youngstown State	18	1-2	.500	0-1	.000	0-2	.000	0	2	2	0	1	1	0	1	2
Colgate	18	1-8	.125	1-4	.250	1-2	.500	2	1	3	0	4	0	0	0	4
Eastern Michigan	16	0-1	.000	0-1	.000	4-4	1.000	1	0	1	1	2	1	0	0	4
Kansas State	15	1-5	.200	0-3	.000	0-0	.000	1	2	3	0	0	0	0	0	2
Northern Illinois	20	3-4	.750	1-2	.500	1-2	.500	0	1	1	1	4	2	0	0	8
San Francisco	8	1-1	1.000	1-1	1.000	0-0	.000	0	1	1	0	2	0	0	0	3
Brown	18	2-5	.400	2-4	.500	2-2	1.000	1	0	1	2	2	2	0	1	8

							Career Sta	atistics									
V=45					3-Point				Reb	ounds					D. 14		570/11/0
YEAR	G-S	MIN/AVG	FG-FGA	PCT.	FG-FGA	PCT.	FT-FTA	PCT.	0	U	TOT	AVG.	AST.	STL	BLK	PF-D	PTS/AVG
2006-07	26-0	166/6.4	16-34	.471	8-17	.471	8-10	.800	2	18	20	0.8	19	8	1	10-0	48/1.8
BIG EAST	16-0	110/6.9	9-19	.474	5-10	.500	3-4	.750	2	11	13	0.9	15	6	1	8-0	26/1.6
2007-08	11-0	169/15.4	14-39	.359	8-23	.348	10-12	.833	10	9	19	1.7	19	4	0	9-0	46/4.2
BIG EAST	0-0	0/0.0	0-0	.000	0-0	.000	0-0	.000	0	0	0	0.0	0	0	0	0-0	0/0.0
TOTALS	37-0	335/9.1	30-73	.411	16-40	.400	18-22	.818	12	29	39	1.1	38	13	1	19-0	94/2.5
BIG EAST	16-0	110/6.9	9-19	.474	5-10	.500	3-4	.750	2	11	13	0.9	15	6	1	8-0	26/1.6







Tim Abromaitis #21 Forward • Freshman • 6-8 • 224 Unionville, Conn. (Farmington)

FRESHMAN SEASON (2007-08):

Has seen game action five times as a newcomer ... set season high sesven points in 13 minutes of play against Northern Illinois (12/8) ... recorded

three points and three rebounds in only four minutes of play against Monmouth (11/16) ... scored first collegiate points on only field goal attempt in season opener vs. Long Island (11/12) ... matched season-best with three rebounds vs. Brown (12/29).

Notre Dame	
2007-08 Men's Basketball	
-	

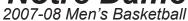
Career Stats vs. The BIG EAST											
				3Pt.							
Opponent	G-GS	Min.	FG-	FG-	FT-	Reb.	Α	PF	BS	ST	Pts.
			FGA	FGA	FTA						
Cincinnati	0-0	00/00	0-0	0-0	0-0	0-0	0	0	0	0	0/0
Connecticut	0-0	00/00	0-0	0-0	0-0	0-0	0	0	0	0	0/0
DePaul	0-0	00/00	0-0	0-0	0-0	0-0	0	0	0	0	0/0
Georgetown	0-0	00/00	0-0	0-0	0-0	0-0	0	0	0	0	0/0
Louisville	0-0	00/00	0-0	0-0	0-0	0-0	0	0	0	0	0/0
Marquette	0-0	00/00	0-0	0-0	0-0	0-0	0	0	0	0	0/0
Pittsburgh	0-0	00/00	0-0	0-0	0-0	0-0	0	0	0	0	0/0
Providence	0-0	00/00	0-0	0-0	0-0	0-0	0	0	0	0	0/0
Rutgers	0-0	00/00	0-0	0-0	0-0	0-0	0	0	0	0	0/0
St. John's	0-0	00/00	0-0	0-0	0-0	0-0	0	0	0	0	0/0
Seton Hall	0-0	00/00	0-0	0-0	0-0	0-0	0	0	0	0	0/0
South Florida	0-0	00/00	0-0	0-0	0-0	0-0	0	0	0	0	0/0
Syracuse	0-0	00/00	0-0	0-0	0-0	0-0	0	0	0	0	0/0
Villanova	0-0	00/00	0-0	0-0	0-0	0-0	0	0	0	0	0/0
West Virginia	0-0	00/00	0-0	0-0	0-0	0-0	0	0	0	0	0/0

	Career Highs
Points	
Field Goals	
Field Goals Attempted	
Field-Goal Percentage	1.000 vs Long Island (11-12-07)
Three-Point Field Goals	
Three-Point Field Goals Atte	mpted2 vs. Northern Illinois (12-8-07) and Brown (12-29-07)
Three-Point Field Goal Perce	entage
Free Throws	2 vs. Northern Illinois (12-8-07) and Brown (12-29-07)
Free Throws Attempted	2 vs. Northern Illinois (12-8-07) and Brown (12-29-07)
Free-Throw Percentage	1.000 on three occasions
Rebounds	3 vs. Monmouth (11-16-07) and Brown (12-29-07)
Assists	1 vs. Northern Illinois (12-8-07) and Brown (12-29-07)
Blocked Shots	
Steals	
Minutes	

		Total						Rebo	unds							
Орр.	Min.	FG-FGA	Pct.	3FG-FGA	Pct.	FT-FTA	Pct.	Off.	Def.	Total	PF	Α	TO	BLK	Stl.	Pts.
Long Island	4	1-1	1.000	0-0	.000	0-0	.000	0	0	0	0	0	0	0	0	2
Monmouth	4	1-2	.500	0-1	.000	1-1	1.000	1	2	3	0	0	1	0	0	3
Baylor	DNP															
Georgia Tech	DNP															
Youngstown State	1	0-0	.000	0-0	.000	0-0	.000	0	0	0	0	0	1	0	0	0
Colgate	4	0-3	.000	0-2	.000	0-0	.000	1	1	2	0	0	1	1	1	0
Eastern Michigan	DNP															
Kansas State	DNP															
Northern Illinois	13	2-6	.333	1-2	.500	2-2	1.000	0	1	1	3	1	0	0	0	7
San Francisco	DNP															
Brown	7	0-5	.000	0-2	.000	2-2	1.000	2	1	3	1	1	0	0	0	2

							Career Sta	atistics									
YEAR	G-S	MIN/AVG	FG-FGA	PCT.	3-Point FG-FGA	PCT.	FT-FTA	PCT.	Reb O	ounds D	тот	AVG.	AST.	STL	BLK	PF-D	PTS/AVG
2007-08	6-0	33/5.5	4-17	.235	1-7	.143	5-5	1.000	4	5	9	1.5	2	1	1	4-0	14/2.3
BIG EAST	0-0	0/0.0	0-0	.000	0-0	.000	0-0	.000	0	0	0	0.0	0	0	0	0-0	0/0.0
TOTALS	6-0	33/5.5	4-17	.235	1-7	.143	5-5	1.000	4	5	9	1.5	2	1	1	4-0	14/2.3
BIG EAST	0-0	0/0.0	0-0	.000	0-0	.000	0-0	.000	0	0	0	0.0	0	0	0	0-0	0/0.0







Tyrone Nash #1 Guard • Freshman • 6-7 • 220 Queens, N.Y. (Lawrence Woodmere Academy/ **Northfield Mount Hermon)**

FRESHMAN SEASON (2007-08):

Had season-high six points vs. Northern Illinois (12/8) ... recorded 11 minutes of play against Colgate (11/26) ... had one blocked shot and two assists (season highs) vs. the Raiders ... recorded six rebounds in just four minutes of play in the season opener against Long Island (11/12) .. also scored a basket in the final minutes of the contest with the Blackbirds ... finished with four rebounds and two points vs. Brown (12/29).

Career Stats vs. The BIG EAST											
3Pt.											
Opponent	G-GS	Min.	FG- FGA	FG- FGA	FT- FTA	Reb.	A	PF	BS	ST	Pts.
Cincinnati	0-0	00/00	0-0	0-0	0-0	0-0	0	0	0	0	0/0
Connecticut	0-0	00/00	0-0	0-0	0-0	0-0	0	0	0	0	0/0
DePaul	0-0	00/00	0-0	0-0	0-0	0-0	0	0	0	0	0/0
Georgetown	0-0	00/00	0-0	0-0	0-0	0-0	0	0	0	0	0/0
Louisville	0-0	00/00	0-0	0-0	0-0	0-0	0	0	0	0	0/0
Marquette	0-0	00/00	0-0	0-0	0-0	0-0	0	0	0	0	0/0
Pittsburgh	0-0	00/00	0-0	0-0	0-0	0-0	0	0	0	0	0/0
Providence	0-0	00/00	0-0	0-0	0-0	0-0	0	0	0	0	0/0
Rutgers	0-0	00/00	0-0	0-0	0-0	0-0	0	0	0	0	0/0
St. John's	0-0	00/00	0-0	0-0	0-0	0-0	0	0	0	0	0/0
Seton Hall	0-0	00/00	0-0	0-0	0-0	0-0	0	0	0	0	0/0
South Florida	0-0	00/00	0-0	0-0	0-0	0-0	0	0	0	0	0/0
Syracuse	0-0	00/00	0-0	0-0	0-0	0-0	0	0	0	0	0/0
Villanova	0-0	00/00	0-0	0-0	0-0	0-0	0	0	0	0	0/0
West Virginia	0-0	00/00	0-0	0-0	0-0	0-0	0	0	0	0	0/0

Career Highs	
Points	-8-07)
Field Goals	-8-07)
Field Goals Attempted	12-07)
Field-Goal Percentage 1.000 vs. Northern Illinois (12-8-07) and Brown (12-3-07)	29-07)
Three-Point Field Goals	
Three-Point Field Goals Attempted	
Three-Point Field Goal Percentage	
Free Throws	26-07)
Free Throws Attempted	26-07)
Free-Throw Percentage	26-07)
Rebounds	12-07)
Assists	
Blocked Shots	26-07)
Steals	29-07)
Minutes	-8-07)

	Total						Rebo	unds							
Min.	FG-FGA	Pct.	3FG-FGA	Pct.	FT-FTA	Pct.	Off.	Def.	Total	PF	Α	TO	BLK	Stl.	Pts.
4	1-5	.200	0-0	.000	0-0	.000	4	2	6	0	1	0	0	0	2
4	0-0	.000	0-0	.000	0-0	.000	0	0	0	0	1	0	0	0	0
DNP															
DNP															
3	0-0	.000	0-0	.000	0-0	.000	0	0	0	0	0	0	0	1	0
11	0-2	.000	0-0	.000	1-2	.500	0	3	3	3	2	0	1	0	1
DNP															
DNP															
18	3-3	1.000	0-0	.000	0-4	.000	1	4	5	2	1	2	0	0	6
DNP															
6	1-1	1.000	0-0	.000	0-1	.000	2	2	4	0	0	0	0	1	2
	4 DNP DNP 3 11 DNP DNP 18 DNP	Min. FG-FGA 4 1-5 4 0-0 DNP DNP 3 0-0 11 0-2 DNP DNP DNP 18 3-3 DNP	Min. FG-FGA Pct. 4 1-5 .200 4 0-0 .000 DNP .000 .000 11 0-2 .000 DNP .000 .000 18 3-3 1.000 DNP .000 .000	Min. FG-FGA Pct. 3FG-FGA 4 1-5 .200 0-0 4 0-0 .000 0-0 DNP 0.000 0-0 0-0 11 0-2 .000 0-0 DNP 0.000 0-0 0-0 18 3-3 1.000 0-0 DNP 0.000 0-0 0-0	Min. FG-FGA Pct. 3FG-FGA Pct. 4 1-5 .200 0-0 .000 4 0-0 .000 0-0 .000 DNP .000 0-0 .000 3 0-0 .000 0-0 .000 11 0-2 .000 0-0 .000 DNP DNP .000 0-0 .000 18 3-3 1.000 0-0 .000 DNP .000 .000 .000	Min. FG-FGA Pct. 3FG-FGA Pct. FT-FTA 4 1-5 .200 0-0 .000 0-0 4 0-0 .000 0-0 .000 0-0 DNP .000 0-0 .000 0-0 .000 0-0 3 0-0 .000 0-0 .000 0-0 .000 1-2 DNP DNP	Min. FG-FGA Pct. 3FG-FGA Pct. FT-FTA Pct. 4 1-5 .200 0-0 .000 0-0 .000 4 0-0 .000 0-0 .000 0-0 .000 DNP <	Min. FG-FGA Pct. 3FG-FGA Pct. FT-FTA Pct. Off. 4 1-5 .200 0-0 .000 0-0 .000 4 4 0-0 .000 0-0 .000 0-0 .000 0 DNP 0.000 0-0 .000 0-0 .000 0 11 0-2 .000 0-0 .000 1-2 .500 0 DNP DNP 0.000 0-0 .000 0-4 .000 1 DNP 18 3-3 1.000 0-0 .000 0-4 .000 1	Min. FG-FGA Pct. 3FG-FGA Pct. FT-FTA Pct. Off. Def. 4 1-5 .200 0-0 .000 0-0 .000 4 2 4 0-0 .000 0-0 .000 0-0 .000 0 0 DNP 3 0-0 .000 0-0 .000 0-0 .000 0 0 0 11 0-2 .000 0-0 .000 1-2 .500 0 3 DNP DNP .000 0-4 .000 1 4 DNP .000 0-0 .000 0-4 .000 1 4	Min. FG-FGA Pct. 3FG-FGA Pct. FT-FTA Pct. Off. Def. Total 4 1-5 .200 0-0 .000 0-0 .000 4 2 6 4 0-0 .000 0-0 .000 0 0 0 0 DNP 0	Min. FG-FGA Pct. 3FG-FGA Pct. FT-FTA Pct. Off. Def. Total PF 4 1-5 .200 0-0 .000 0-0 .000 4 2 6 0 4 0-0 .000 0-0 .000 0 0 0 0 0 0 DNP DNP .000 0-0 .000 0-0 .000 0 <td>Min. FG-FGA Pct. 3FG-FGA Pct. FT-FTA Pct. Off. Def. Total PF A 4 1-5 .200 0-0 .000 0-0 .000 4 2 6 0 1 4 0-0 .000 0-0 .000 0 0 0 0 0 0 1 DNP DNP </td> <td>Min. FG-FGA Pct. 3FG-FGA Pct. FT-FTA Pct. Off. Def. Total PF A TO 4 1-5 .200 0-0 .000 0-0 .000 4 2 6 0 1 0 4 0-0 .000 0-0 .000 0 0 0 0 0 1 0 DNP 3 0-0 .000 0-0 .000 0</td> <td>Min. FG-FGA Pct. 3FG-FGA Pct. FT-FTA Pct. Off. Def. Total PF A TO BLK 4 1-5 .200 0-0 .000 0-0 .000 4 2 6 0 1 0 0 DNP DNP 0 0 0 0 0 0 0 1 0 0 3 0-0 .000 0-0 .000 0</td> <td>Min. FG-FGA Pct. 3FG-FGA Pct. FT-FTA Pct. Off. Def. Total PF A TO BLK Stl. 4 1-5 .200 0-0 .000 0-0 .000 4 2 6 0 1 0 0 0 DNP DNP </td>	Min. FG-FGA Pct. 3FG-FGA Pct. FT-FTA Pct. Off. Def. Total PF A 4 1-5 .200 0-0 .000 0-0 .000 4 2 6 0 1 4 0-0 .000 0-0 .000 0 0 0 0 0 0 1 DNP DNP	Min. FG-FGA Pct. 3FG-FGA Pct. FT-FTA Pct. Off. Def. Total PF A TO 4 1-5 .200 0-0 .000 0-0 .000 4 2 6 0 1 0 4 0-0 .000 0-0 .000 0 0 0 0 0 1 0 DNP 3 0-0 .000 0-0 .000 0	Min. FG-FGA Pct. 3FG-FGA Pct. FT-FTA Pct. Off. Def. Total PF A TO BLK 4 1-5 .200 0-0 .000 0-0 .000 4 2 6 0 1 0 0 DNP DNP 0 0 0 0 0 0 0 1 0 0 3 0-0 .000 0-0 .000 0	Min. FG-FGA Pct. 3FG-FGA Pct. FT-FTA Pct. Off. Def. Total PF A TO BLK Stl. 4 1-5 .200 0-0 .000 0-0 .000 4 2 6 0 1 0 0 0 DNP DNP

							Career Sta	atistics									
YEAR	G-S	MIN/AVG	FG-FGA	PCT.	3-Point FG-FGA	PCT.	FT-FTA	PCT.	Reb O	ounds D	тот	AVG.	AST.	STL	BLK	PF-D	PTS/AVG
2007-08	6-0	46/7.7	5-11	.455	0-0	.000	1-7	.143	7	11	18	3.0	5	2	1	5-0	11/1.8
BIG EAST	0-0	0/0.0	0-0	.000	0-0	.000	0-0	.000	0	0	0	0.0	0	0	0	0-0	0/0.0
TOTALS	6-0	46/7.7	5-11	.455	0-0	.000	1-7	.143	7	11	18	3.0	5	2	1	5-0	11/1.8
BIG EAST	0-0	0/0.0	0-0	.000	0-0	.000	0-0	.000	0	0	0	0.0	0	0	0	0-0	0/0.0





Ty Proffitt #13 Guard • Freshman • 6-4 • 206 London, Ky. (South Laurel)

FRESHMAN SEASON (2007-08):

Missed the first four games of the season after suffering a groin injury in practice \dots scored two points in four minutes of play against Colgate

(11/26) ... played in his first collegiate game vs. Youngstown State (11/24) finished with three points and two rebounds against Northern Illinois (12/8) ... scored two points and had a rebound and steal vs. Brown (12/29).

Notre Dame 2007-08 Men's Basketball

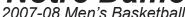
	Career Stats vs. The BIG EAST										
				3Pt.							
Opponent	G-GS	Min.	FG-	FG-	FT-	Reb.	Α	PF	BS	ST	Pts.
			FGA	FGA	FTA						
Cincinnati	0-0	00/00	0-0	0-0	0-0	0-0	0	0	0	0	0/0
Connecticut	0-0	00/00	0-0	0-0	0-0	0-0	0	0	0	0	0/0
DePaul	0-0	00/00	0-0	0-0	0-0	0-0	0	0	0	0	0/0
Georgetown	0-0	00/00	0-0	0-0	0-0	0-0	0	0	0	0	0/0
Louisville	0-0	00/00	0-0	0-0	0-0	0-0	0	0	0	0	0/0
Marquette	0-0	00/00	0-0	0-0	0-0	0-0	0	0	0	0	0/0
Pittsburgh	0-0	00/00	0-0	0-0	0-0	0-0	0	0	0	0	0/0
Providence	0-0	00/00	0-0	0-0	0-0	0-0	0	0	0	0	0/0
Rutgers	0-0	00/00	0-0	0-0	0-0	0-0	0	0	0	0	0/0
St. John's	0-0	00/00	0-0	0-0	0-0	0-0	0	0	0	0	0/0
Seton Hall	0-0	00/00	0-0	0-0	0-0	0-0	0	0	0	0	0/0
South Florida	0-0	00/00	0-0	0-0	0-0	0-0	0	0	0	0	0/0
Syracuse	0-0	00/00	0-0	0-0	0-0	0-0	0	0	0	0	0/0
Villanova	0-0	00/00	0-0	0-0	0-0	0-0	0	0	0	0	0/0
West Virginia	0-0	00/00	0-0	0-0	0-0	0-0	0	0	0	0	0/0

	Career Highs
Points	
Field Goals	1 on three occasions
Field Goals Attempted	
Field-Goal Percentage	500 vs. Colgate (11-26-07) and Brown (12-29-07)
Three-Point Field Goals	1 vs. Northern Illinois (12-8-07) and Brown (12-29-07)
Three-Point Field Goals Atten	npted 2 vs. Northern Illinois (12-8-07) and Brown (12-29-07)
Three-Point Field Goal Percei	ntage500 vs. Northern Illinois (12-8-07) and Brown (12-29-07)
Free Throws	
Free Throws Attempted	
Free-Throw Percentage	
Rebounds	
Assists	
Blocked Shots	
Steals	. 1 vs. Northern Illinois (12-8-07) and Brown (12-29-07)
Minutes	

		Total						Rebo	unds							
Орр.	Min.	FG-FGA	Pct.	3FG-FGA	Pct.	FT-FTA	Pct.	Off.	Def.	Total	PF	Α	TO	BLK	Stl.	Pts.
Long Island	DNP-Inj.															
Monmouth	DNP-Inj.															
Baylor	DNP-Inj.															
Georgia Tech	DNP-Inj.															
Youngstown State	1	0-0	.000	0-0	.000	0-0	.000	0	0	0	0	0	0	0	0	0
Colgate	4	1-2	.500	0-1	.000	0-0	.000	0	0	0	0	0	0	0	0	2
Eastern Michigan	DNP															
Kansas State	DNP															
Northern Illinois	10	1-3	.333	1-2	.500	0-0	.000	0	2	2	0	2	0	0	1	3
San Francisco	DNP															
Brown	4	1-2	.500	1-2	.500	0-0	.000	0	1	1	0	0	0	0	1	3

							Career Sta	atistics									
YEAR	G-S	MIN/AVG	FG-FGA	PCT.	3-Point FG-FGA	PCT.	FT-FTA	PCT.	Reb O	ounds D	тот	AVG.	AST.	STL	BLK	PF-D	PTS/AVG
2007-08	4-0	18/4.5	3-7	.429	2-5	.400	0-0	.000	0	3	3	0.8	2	2	0	0-0	8/2.0
BIG EAST	0-0	0/0.0	0-0	.000	0-0	.000	0-0	.000	0	0	0	0.0	0	0	0	0-0	0/0.0
TOTALS	4-0	18/4.5	3-7	.429	2-5	.400	0-0	.000	0	3	3	0.8	2	2	0	0-0	8/2.0
BIG EAST	0-0	0/0.0	0-0	.000	0-0	.000	0-0	.000	0	0	0	0.0	0	0	0	0-0	0/0.0









Carleton Scott #34 Forward • Freshman • 6-7 • 194 San Antonio, Texas (James Madison)

FRESHMAN SEASON (2007-08):
Has not seen game time with the Irish this season.

		Ca	areer S	tats v	/s. Th	ne BIG	EAS	ST.			
				3Pt.							
Opponent	G-GS	Min.	FG-	FG-	FT-	Reb.	Α	PF	BS	ST	Pts.
Cincinnati	0-0	00/00	FGA 0-0	FGA 0-0	FTA 0-0	0-0	0	0	0	0	0/0
Connecticut	0-0	00/00	0-0	0-0	0-0	0-0	0	0	0	0	0/0
DePaul	0-0	00/00	0-0	0-0	0-0	0-0	0	0	0	0	0/0
Georgetown	0-0	00/00	0-0	0-0	0-0	0-0	0	0	0	0	0/0
Louisville	0-0	00/00	0-0	0-0	0-0	0-0	0	0	0	0	0/0
Marquette	0-0	00/00	0-0	0-0	0-0	0-0	0	0	0	0	0/0
Pittsburgh	0-0	00/00	0-0	0-0	0-0	0-0	0	0	0	0	0/0
Providence	0-0	00/00	0-0	0-0	0-0	0-0	0	0	0	0	0/0
Rutgers	0-0	00/00	0-0	0-0	0-0	0-0	0	0	0	0	0/0
St. John's	0-0	00/00	0-0	0-0	0-0	0-0	0	0	0	0	0/0
Seton Hall	0-0	00/00	0-0	0-0	0-0	0-0	0	0	0	0	0/0
South Florida	0-0	00/00	0-0	0-0	0-0	0-0	0	0	0	0	0/0
Syracuse	0-0	00/00	0-0	0-0	0-0	0-0	0	0	0	0	0/0
Villanova	0-0	00/00	0-0	0-0	0-0	0-0	0	0	0	0	0/0
West Virginia	0-0	00/00	0-0	0-0	0-0	0-0	0	0	0	0	0/0

Career Highs
Points
Field Goals
Field Goals Attempted
Field-Goal Percentage
Three-Point Field Goals
Three-Point Field Goals Attempted
Three-Point Field Goal Percentage
Free Throws
Free Throws Attempted
Free-Throw Percentage
Rebounds
Assists
Blocked Shots
Steals
Minutes

		Total						Rebo	unds							
Орр.	Min.	FG-FGA	Pct.	3FG-FGA	Pct.	FT-FTA	Pct.	Off.	Def.	Total	PF	Α	TO	BLK	Stl.	Pts.
Long Island	DNP															
Monmouth	DNP															
Baylor	DNP															
Georgia Tech	DNP															
Youngstown State	DNP															
Colgate	DNP															
Eastern Michigan	DNP															
Kansas State	DNP															
Northern Illinois	DNP															
San Francisco	DNP															
Brown	DNP															

							Career Sta	atistics									
YEAR	G-S	MIN/AVG	FG-FGA	PCT.	3-Point FG-FGA	PCT.	FT-FTA	PCT.	Reb O	ounds D	тот	AVG.	AST.	STL	BLK	PF-D	PTS/AVG
2007-08	0-0	0/0.0	0-0	.000	0-0	.000	0-0	.000	0	0	0	0.0	0	0	0	0-0	0/0.0
BIG EAST	0-0	0/0.0	0-0	.000	0-0	.000	0-0	.000	0	0	0	0.0	0	0	0	0-0	0/0.0
TOTALS	0-0	0/0.0	0-0	.000	0-0	.000	0-0	.000	0	0	0	0.0	0	0	0	0-0	0/0.0
BIG EAST	0-0	0/0.0	0-0	.000	0-0	.000	0-0	.000	0	0	0	0.0	0	0	0	0-0	0/0.0









Tim Andree #41 Forward • Sophomore • 6-7 • 210 Colts Neck, N.J. (Christian Brothers Academy)

SOPHOMORE SEASON (2007-08):

Returns as second-year walk-on ... saw game time against Monmouth at the Paradise Jam, scoring two points in only two minutes of play (11/16).

Career Highs	
Points2	on four occasions
Field Goals1	on three occasions
Field Goals Attempted2	vs. Army (2-21-06)
Field-Goal Percentage 1.000 vs. Monmouth (11-16-07) and vs. North	ern Illinois (12-8-07)
Three-Point Field Goals	
Three-Point Field Goals Attempted	
Three-Point Field Goal Percentage	
Free Throws	Brown (12-29-07)
Free Throws Attempted	on two occasions
Free-Throw Percentage1.000 (2-2) vs.	Brown (12-29-07)
Rebounds	n Illinois (12-8-07)
Assists	
Blocked Shots	n Illinois (12-8-07)
Steals	
Minutes	n Illinois (12-8-07)

Season Stats

		Total						Rebo	unds							
Орр.	Min.	FG-FGA	Pct.	3FG-FGA	Pct.	FT-FTA	Pct.	Off.	Def.	Total	PF	Α	TO	BLK	Stl.	Pts.
Monmouth	2	1-1	1.000	0-0	.000	0-0	.000	0	0	0	0	0	0	0	0	2
Colgate	1	0-0	.000	0-0	.000	0-0	.000	0	0	0	0	0	0	0	0	0
Northern Illinois	6	1-1	1.000	0-0	.000	0-0	.000	1	2	3	1	1	0	1	0	2
Brown	3	0-0	000	0-0	000	2-2	1 000	0	1	1	1	Ω	Λ	0	Ω	2

							Career Sta	atistics									
					3-Point				Rebo	ounds							
YEAR	G-S	MIN/AVG	FG-FGA	PCT.	FG-FGA	PCT.	FT-FTA	PCT.	0	D	TOT	AVG.	AST.	STL	BLK	PF-D	PTS/AVG
2006-07	5-0	9/1.8	1-2	.500	0-0	.000	0-2	.000	1	0	1	0.2	0	0	0	1-0	2/0.4
BIG EAST	0-0	0/0.0	0-0	.000	0-0	.000	0-0	.000	0	0	0	0.0	0	0	0	0-0	0/0.0
2007-08	4-0	12/3.0	2-2	1.000	0-0	.000	2-2	1.000	1	3	4	1.0	1	0	1	2-0	6/1.5
BIG EAST	0-0	0/0.0	0-0	.000	0-0	.000	0-0	.000	0	0	0	0.0	0	0	0	0-0	0/0.0
TOTALS	9-0	21/2.3	3-4	.750	0-0	.000	2-4	.500	2	3	5	0.6	1	0	1	3-0	8/0.9
BIG EAST	0-0	0/0.0	0-0	.000	0-0	.000	0-0	.000	0	0	0	0.0	0	0	0	0-0	0/0.0



Tom Kopko #5 Guard • Freshman • 6-7 • 210 Chicago, III. (St. Laurence)

FRESHMAN SEASON (2007-08):

First-year walk on \dots recorded season-high five points against Northern Illinois (12/8) \dots saw game time against Monmouth at the Paradise Jam,

recording two rebounds in just two minutes of play (11/16).

Caree	r Highs
Points	5 vs. Northern Illinois (12-8-07)
Field Goals	
Field Goals Attempted	
Field-Goal Percentage	1.000 vs. Northern Illinois (12-8-07)
Three-Point Field Goals	
Three-Point Field Goals Attempted	
Three-Point Field Goal Percentage	1.000 vs. Northern Illinois (12-8-07)
Free Throws	
Free Throws Attempted	1 vs. Monmouth (11-16-07)
Free-Throw Percentage	
Rebounds	
Assists	
Blocked Shots	
Steals	
Minutes	5 vs. Northern Illinois (12-8-07)

		Total						Rebo	unds							
Орр.	Min.	FG-FGA	Pct.	3FG-FGA	Pct.	FT-FTA	Pct.	Off.	Def.	Total	PF	Α	TO	BLK	Stl.	Pts.
Monmouth	2	0-1	.000	0-1	.000	0-1	.000	1	1	2	0	0	0	0	0	0
Colgate	1	0-0	.000	0-0	.000	0-0	.000	0	0	0	0	0	0	0	0	0
Northern Illinois	5	2-2	1.000	1-1	1.000	0-0	.000	0	0	0	1	0	0	0	0	5
Brown	3	0-1	.000	0-1	.000	0-0	.000	0	0	0	0	0	0	0	0	0

							Career Sta	atistics									
YEAR	G-S	MIN/AVG	FG-FGA	PCT.	3-Point FG-FGA	PCT.	FT-FTA	PCT.	Rebo	ounds D	тот	AVG.	AST.	STL	BLK	PF-D	PTS/AVG
2007-08	4-0	11/2.8	2-4	.500	1-3	.333	0-1	.000	1	1	2	0.5	0	0	0	1-0	5/1.3
BIG EAST	0-0	0/0	0-0	.000	0-0	.000	0-0	.000	0	0	0	0.0	0	0	0	0-0	0/0.0
TOTALS	4-0	11/2.8	2-4	.500	1-3	.333	0-1	.000	1	1	2	0.5	0	0	0	1-0	5/1.3
BIG EAST	0-0	0/0.0	0-0	.000	0-0	.000	0-0	.000	0	0	0	0.0	0	0	0	0-0	0/0.0

2007-08 Box Scores

Notre Dame 82, Long Island 50

Game 1

Baylor 68, Notre Dame 64 November 18, 2007

Game 3

University of the Virgin Islands Sports & Fitness Center — St. Thomas, USVI

		3-pt										
Baylor	FG-A	FG-A	FT-A	REB	PF	TP	Α	TO	BK	ST	MIN	
Aaron Bruce	5-12	3-6	1-2	3-1-4	2	14	1	2	0	1	27	
Kevin Rogers	1-3	0-0	0-1	2-3-5	5	2	1	3	1	2	13	
Josh Lomers	5-8	0-0	2-5	1-3-4	3	12	1	1	1	1	18	
Curtis Jerrells	3-8	2-5	9-10	2-5-7	0	17	2	4	1	1	30	
Henry Dugat	2-5	0-1	0-0	0-4-4	0	4	1	3	0	0	17	
LaceDarius Dunn	2-9	2-6	0-0	1-5-6	4	6	1	1	0	2	22	
Djibril Thiam	1-2	0-0	0-0	1-3-4	2	2	0	0	1	0	27	
Mark Shepherd	0-0	0-0	0-1	2-1-3	4	0	2	1	0	0	22	
Tweety Carter	5-11	1-4	0-1	2-1-3	1	11	2	0	0	1	24	
Team				1-0-1								
TOTALS	24-58	8-22	12-20	15-26-41	21	68	11	15	4	8	200	
EC0/ - 1ot Holf 12 20	400. 2nd Hal	f 10 00	120. Car	no 111.2 D	T0/ · 16	+ Half	E 11	257.	and L	Jolf 2	0 27	E . 1

FG%: 1st Half 12-30, 400; 2nd Half 12-28, 429; Game .414; 3-PT%: 1st Half 5-14, .357; 2nd Half 3-8, .375; Game .364; FT%: 1st Half 3-8, .375; 2nd Half 9-12, .750; Game .600; Deadball: 4.

		3-pt									
Notre Dame	FG-A	FG-A	FT-A	REB	PF	TP	Α	TO	BK	ST	MIN
Rob Kurz	2-11	2-4	7-8	1-4-5	4	13	0	2	0	1	27
Luke Harangody	9-14	0-0	4-5	5-3-8	3	22	0	4	0	1	29
Tory Jackson	2-8	0-4	2-3	0-2-2	3	6	3	0	0	3	27
Kyl e McAlarney	1-11	1-4	0-1	0-4-4	4	3	3	2	0	0	39
Ryan Ayers	3-6	3-5	0-0	1-2-3	3	9	1	1	0	0	27
Jonathan Peoples	0-2	0-1	2-2	2-1-3	3	2	2	0	0	1	20
Zach Hillesland	1-3	0-0	1-2	2-3-5	1	3	1	1	0	0	16
Luke Zeller	2-4	1-1	1-2	1-2-3	0	6	0	0	0	0	15
Team				4-1-5							
TOTALS	320-59	7-19	17-23	16-22-38	21	64	10	10	0	6	200
FG%: 1st Half 12-31, .3	387; 2nd Hal	f 8-28, .	.286; Game	:.339; 3-PT	%: 1st	Half	6-12, .5	500; 2	nd Ha	alf 1-7	7, .143; Ga

.368: FT%: 1st Half 8-9. .889: 2nd Half 9-144. .643: Game .739: Deadball: 3.

SCORE BY PERIODS	1	2	F
Baylor	32	36	68
Notre Dame	38	26	64
OFFICIALS: Jamie Luckie, Jim	Haney, Tim	Kelly	

TECHNICALS: None

ATTENDANCE: 2, 339
Notes: Luke Harangody matched his career-high with 22-point effort with a career-high nine field goals ... It marked the fourth 20-plus point outing of his career ... Notre Dame led for the entire game until the Bears took the lead with 3:15 remaining before the Irish regained the lead briefly ... With the score tied at 62-62, Baylor outscored the Irish 8-2 in the final 1:19 of the contest.

November 12, 2007 Joyce Center - Notre Dame, Ind.

		3-pt									
Long Island	FG-A	FG-A	FT-A	REB	PF	TP	Α	TO	BK	ST	MIN
Eugene Kotorobai	2-6	1-5	1-2	0-4-4	3	6	3	1	1	0	26
Ron Manigault	0-4	0-0	0-0	2-2-4	2	0	1	1	0	0	12
Aurimas Adomaitis	0-3	0-0	0-0	2-0-2	2	0	0	0	0	0	10
Jaytornah Wisseh	2-9	0-4	2-2	1-6-7	1	6	2	3	0	1	28
David Hicks	1-10	0-6	0-0	0-1-1	1	2	0	2	0	1	27
Kyle Johnson	3-8	3-4	3-3	0-4-4	2	12	3	1	1	1	31
Alan Mozee	1-1	1-1	0-0	0-0-0	1	3	1	1	0	0	10
Tyrone Mattison	1-5	1-4	0-0	0-2-2	0	3	2	0	0	0	17
lke Udanoh	1-3	0-0	0-0	1-0-1	0	2	0	0	2	0	15
Kellen Allen	7-16	0-0	2-2	4-2-6	0	16	1	2	0	0	24
Team				3-3-6	•			_	•	-	
TOTALS	18-65	6-24	8-9	13-24-37	12	50	13	12	4	3	200

FG%: 1st Half 9-34, .265; 2nd Half 9-31, .290; Game .277; 3-PT%: 1st Half 3-16, .188; 2nd Half 3-8, .375; Game .250; FT%: 1st Half 2-2, 1.000; 2nd Half 6-7, .857; Game .889; Deadball: 0.

		3-pt										
Notre Dame	FG-A	FG-A	FT-A	REB	PF	TP	Α	TO	BK	ST	MIN	
Rob Kurz	8-12	1-3	2-2	2-8-10	2	19	3	0	4	0	28	
Luke Harangody	7-12	0-0	1-4	1-5-6	3	15	3	5	2	1	24	
Tory Jackson	2-4	0-1	0-0	0-6-6	1	4	8	3	1	2	28	
Kyl e McAlarney	2-5	1-3	2-2	0-1-1	2	7	7	2	0	0	32	
Ryan Ayers	3-8	2-4	0-0	0-4-4	3	8	1	0	1	1	24	
Tyrone Nash	1-5	0-0	0-0	4-2-6	0	2	1	0	0	0	4	
Jonathan Peoples	2-6	1-3	0-0	3-0-3	0	5	1	0	0	1	15	
Tim Abromaitis	1-1	0-0	0-0	0-0-0	0	2	0	0	0	0	4	
Zach Hillesland	4-9	0-0	0-1	2-5-7	1	8	3	1	1	1	24	
Luke Zeller	5-6	2-3	0-0	0-3-3	0	12	1	0	0	1	17	
Team				1-1-2								
TOTALS	35-68	7-17	5-9	13-35-48	12	82	28	11	9	7	200	
FG%: 1st Half 17-33	.515: 2nd Hal	f 18-35.	.514: Gar	ne .515: 3-P	T%: 1s	t Half	3-83	375: 2	nd Ha	alf 4-9)444: (Ga

Game .412; FT%: 1st Half 2-5, .400; 2nd Half 3-4, .750; Game .556; Deadball: 0.

SCORE BY PERIODS 2 Long Island 23 39 50 82 43 Notre Dame OFFICIALS: Mike Roberts, Glenn Mayborg, Doug Simmons TECHNICALS: None

ATTENDANCE: 8,873

Notes: Notre Dame extended its home win streak dating back to the 2005-06 campaign to 21 games ... Rob Kurz recorded his 12th career double-double with his 19 points and 10 rebounds ... Ryan Ayers made his second career start ... Luke Zeller scored in double figures for the fourth time in his career ... Note Dame improved to 8-0 under head coach Mike Brey and to 85-18 (.852) all-time ... Luke Harangody netted double figures for the 21st time in his career.

Notre Dame 76, Monmouth 33 Game 2 November 16, 2007 University of the Virgin Islands Sports & Fitness Center — St. Thomas, USVI Paradise Jam

		3-pt										
Monmouth	FG-A	FG-A	FT-A	REB	PF	TP	Α	TO	BK	ST	MIN	
J Hett	1-4	0-2	0-0	1-1-2	2	2	2	3	0	1	30	
George Barbour	0-2	0-0	0-0	0-1-1	3	0	0	0	0	0	15	
Dutch Gaitley	0-0	0-0	0-0	0-2-2	0	0	1	1	1	1	17	
Jhamar Youngblood	4-10	0-3	0-0	1-1-2	1	8	0	2	0	4	28	
Whitney Coleman	2-7	1-5	2-2	0-0-0	1	7	2	5	0	0	28	
Yaniv Simpson	0-1	0-1	0-0	0-0-0	1	0	0	0	0	0	3	
Alex Nunner	2-6	2-4	0-0	0-3-3	1	6	1	0	0	1	18	
K Schaefer	0-1	0-1	0-0	0-0-0	1	0	0	0	0	0	4	
Rickie Crews	2-6	0-2	0-0	1-0-1	1	4	0	2	0	0	12	
R.J. Rutledge	0-4	0-2	0-0	0-1-1	2	0	0	2	0	0	25	
Nick DelTufo	2-6	00	2-3	0-1-1	2	6	0	0	1	0	14	
Shawn Barlow	0-0	0-0	0-0	0-1-1	1	0	0	0	0	0	3	
Adam Dobriansky	0-2	0-0	0-0	0-1-1	0	0	0	0	0	0	3	
Team				1-2-3				1				
TOTALS	13-49	3-20	4-5	4-14-18	16	33	6	16	2	7	200	

FG%: 1st Half 10-26, .385; 2nd Half 3-23, .130; Game .265; 3-PT%: 1st Half 2-9, .222; 2nd Half 1-11, .091; Game .150; FT%: 1st Half 3-3, 1.000; 2nd Half 1-2, .500; Game .800; Deadball: 1.

		3-pt										
Notre Dame	FG-A	FG-A	FT-A	REB	PF	TP	Α	TO	BK	ST	MIN	
Rob Kurz	5-9	1-1	4-7	2-3-5	2	14	3	4	1	0	24	
Luke Harangody	4-6	0-0	0-0	1-4-5	2	8	2	0	0	0	22	
Tory Jackson	1-6	1-4	0-1	1-5-6	1	3	4	3	1	3	33	
Kyle McAlarney	5-12	3-9	0-0	1-3-4	0	13	3	3	0	1	30	
Ryan Ayers	5-6	3-4	0-0	2-5-7	0	13	3	1	2	0	32	
Týrone Nash	0-0	0-0	0-0	0-0-0	0	0	1	0	0	0	4	
Tom Kopko	0-1	0-1	0-1	1-1-2	0	0	0	0	0	0	2	
Jonathan Peoples	3-4	2-2	0-0	0-1-1	2	8	1	0	0	0	13	
Tim Abromitis	1-2	0-1	1-1	1-2-3	0	3	0	1	0	0	4	
Zach Hillesland	3-6	0-0	3-3	3-3-6	1	9	0	2	0	2	15	
Luke Zeller	1-4	0-1	0-0	1-3-4	2	2	2	1	0	0	19	
Tim Andree	1-1	0-0	0-0	0-0-0	0	2	0	0	0	0	2	
Team				2-1-3								
TOTALS	29-57	10-23	8-13	15-31-46	10	76	19	15	4	6	200	
EOO/ 4 111 15 40 07	404 0 111	11 40 00	F00 0	F00 0 D	T0/ 4	1 1 1 10	7 40	E00	0 11	1 11 0	44 07	

FG%: 1st Half 13-27, .481; 2nd Half 16-30, .533; Game .509; 3-PT%: 1st Half 7-12, .583; 2nd Half 3-11, .273; Game .435; FT%: 1st Half 4-8, .500; 2nd Half 4-5, .800; Game .615; Deadball: 2.

SCORE BY PERIODS 2 Monmouth Notre Dame 33 76 39 OFFICIALS: NA TECHNICALS: None

ATTENDANCE: 2,132

Notes: Notre Dame held Monmouth without a field goal in the final 10:31 of the contest and outscored the Hawks 23-0 down the stretch ... The Irish also held the Hawks to just 11 points in the final 24:52 of the game ... The 33 points were the fewest ever allowed under head coach Mike Brey and the fewest given up by a Notre Dame team since January 4, 1950 in a 54-33 win at home against Butler ... The 43-point margin of victory matched the seventh-highest for an Irish team under Brey.

Georgia Tech 70, Notre Dame 69 Game 4 November 19, 2007 University of the Virgin Islands Sports & Fitness Center - St. Thomas, USVI Paradise Jam

		3-pt										
Georgia Tech	FG-A	FG-A	FT-A	REB	PF	TP	Α	TO	BK	ST	MIN	
Jeremis Smith	4-9	0-0	4-6	3-10-13	2	12	5	3	1	4	31	
Alade Aminu	5-11	0-0	1-3	3-2-5	4	11	1	4	0	0	28	
Lewis Clinch	4-7	4-5	0-0	0-1-1	2	12	1	2	0	0	25	
D'Andre Bell	2-3	0-0	0-0	0-0-0	4	4	3	1	0	0	17	
Anthony Morrow	5-12	2-5	0-0	1-4-5	1	12	1	0	0	2	29	
Matt Causey	4-7	3-5	0-0	0-0-0	3	11	5	3	0	2	23	
Lance Storrs	1-2	1-1	0-0	1-1-2	3	3	0	4	0	0	14	
Mouhammad Faye	1-4	0-1	0-0	0-0-0	1	2	0	1	0	0	13	
Gani Lawal	0-0	0-0	1-2	0-1-1	3	1	1	1	0	0	17	
Brad Sheehan	1-2	0-0	0-0	0-1-1	3	2	0	1	0	0	3	
Team				2-3-5								
TOTALS	27-57	10-17	6-11	10-23-33	26	70	17	20	1	8	200	
EC0/ - 1 at Llaff 12 20	464 2nd Hal	f 1 / 20	102. Cal	ma 171.2 D	T0/ · 1a	+ LLalf	26 2	22. 2	nd Lla	If O	14 707	7.

FG%: 1st Half 13-28, .464; 2nd Half 14-29, .483; Game .474; 3-PT%: 1st Half 2-6, .333; 2nd Half 8-11, .727; Game .588; FT%: 1st Half 2-5, .400; 2nd Half 4-6, .667; Game .545; Deadball: 6.

		3-pt									
Notre Dame	FG-A	FG-A	FT-A	REB	PF	TP	Α	TO	BK	ST	MIN
Rob Kurz	3-6	3-5	6-6	2-3-5	4	15	4	3	2	1	31
Luke Harangody	8-19	0-0	6-9	5-6-11	2	22	1	3	3	3	35
Tory Jackson	3-11	0-3	4-8	1-3-4	3	10	3	5	0	2	37
Kyl e McAlarney	3-8	1-4	0-0	1-1-2	1	7	4	3	0	2	36
Ryan Ayers	1-3	1-2	0-0	1-1-2	0	3	0	0	0	1	18
Jonathan Peoples	0-1	0-1	0-0	0-0-0	0	0	0	1	0	0	8
Zach Hillesland	4-5	0-0	4-6	1-4-5	4	12	2	4	0	2	27
Luke Zeller	0-1	0-1	0-0	0-0-0	2	0	0	0	0	0	8
Team				2-1-3							
TOTALS	22-54	5-16	20-29	13-19-32	16	69	14	19	5	11	200

FG%: 1st Half 10-27, .370; 2nd Half 12-27, .444; Game .407; 3-PT%: 1st Half 3-9, .333; 2nd Half 2-7, .286; Game .313; FT%: 1st Half 9-12, .750; 2nd Half 11-17, .647; Game .690; Deadball: 2.

SCORE BY PERIODS 2 Georgia Tech 30 40
Notre Dame 32 37
OFFICIALS: Ray Perone, Tony Dawkins, Tim Kelly
TECHNICALS: None 70 69

Notes: For the second consecutive game, Luke Harangody tossed in 22 points (matching his career-high) and grabbed 11 rebounds to record his seventh career double-double... Rob Kurz is the only Irish player who has scored in double figures in all four games... Georgia Tech's three-pointer with two seconds remaining in the contest was just its second lead of the game... Up to that point, the Yellow Jackets had not led since the 16-54 mark of the first half wheem Notre Dame went up 7-6.



2007-08 Box Scores

Notre Dame 87, Youngstown State 75 Game 5 November 24, 2007 Joyce Center - Notre Dame, Ind.

		3-pt									
Youngstown State	FG-A	FG-A	FT-A	REB	PF	TP	Α	TO	BK	ST	MIN
John Barber	7-14	3-4	2-2	2-10-12	1	19	3	3	0	1	35
Jack Liles	7-11	0-0	3-8	3-5-8	4	17	2	1	0	0	26
Vance Cooksey	5-15	3-6	0-0	0-2-2	2	13	8	4	0	2	36
Byron Davis	5-17	3-6	1-2	1-3-4	2	14	2	2	0	0	34
Výtas Sulskis	0-3	0-1	0-0	1-1-2	2	0	2	0	0	0	17
Dwight Holmes	1-1	0-0	0-0	0-0-0	1	2	0	1	0	0	5
George Cotal	0-0	0-0	0-0	1-0-1	1	0	0	0	0	0	5
Mikko Nieme	0-0	0-0	0-0	0-0-0	1	0	1	0	0	0	4
Alek Mrozik	0-0	0-0	0-0	0-0-0	1	0	0	0	0	0	1
Dan Boulder	1-3	0-0	0-2	1-1-2	2	2	1	0	0	0	14
Mel Johnson	3-6	2-4	0-0	2-0-2	4	8	1	1	0	4	23
Team				1-0-1							
TOTALS	29-70	11-21	6-14	12-22-34	21	75	20	12	0	7	200

FG%: 1st Half 11-31, .355; 2nd Half 18-39, .462; Game. 414; 3-PT%: 1st Half 6-13, .462; 2nd Half 5-8, .625; Game .524; FT%: 1st Half 3-6, .500; 2nd Half 3-8, .375; Game .429; Deadball: 4.

Notre Dame	FG-A	3-pt FG-A	FT-A	REB	PF	TP	Α	то	BK	ST	MIN
Rob Kurz	3-5	0-0	2-3	1-10-11	- 2	-8	4	0	2	0	26
Luke Harangody	12-17	0-0	1-2	1-12-13	2	25	4	Ĩ	0	1	27
Tory Jackson	2-4	0-0	5-8	4-2-6	2	9	6	6	Ŏ	1	33
Kyl e McAlarney	6-13	5-10	6-8	0-1-1	1	23	3	2	0	1	33
Ryan Ayers	2-8	2-5	0-0	2-1-3	1	6	3	2	0	1	26
Týrone Nash	0-0	0-0	0-0	0-0-0	0	0	0	0	0	0	3
Ty Proffitt	0-0	0-0	0-0	0-0-0	0	0	0	0	0	0	1
Jonathan Peoples	1-2	0-1	0-0	0-2-2	0	2	1	1	0	1	18
Tim Abromaitis	0-0	0-0	0-0	0-0-0	0	0	0	1	0	0	1
Zach Hillesland	4-5	0-0	2-3	3-2-5	3	10	3	4	2	1	18
Luke Zeller	2-4	0-1	0-0	0-2-2	3	4	0	0	1	0	16
<u>Team</u>				0-1-1							
TOTALS	32-58	7-17	16-24	11-33-44	14	87	24	17	5	7	200
FG%: 1st Half 21-3461	18: 2nd Hal	f 11-24.	.458: Gar	ne .552: 3-P	T%: 1s	t Half	6-10.	.600:	2nd F	lalf 1	-7143: C

.412; FT%: 1st Half 5-8, .625; 2nd Half 11-16, .688; Game .667; Deadball: 1.

SCORE BY PERIODS 2 44 Youngstown State 31 44
Notre Dame 53 34
OFFICIALS: Bob Donato, Paul Faia, Bill Laubenstein
TECHNICALS: None
ATTENDANCE: 7,461 75 87

ATTENDANCE: 7.461

Notes: Notro Dame extended its home win streak dating back to the 2005-06 campaign to 22 games ... Luke Harangody's 25 points were a career high and marked the third straight game with 20-plus points (a first in his career) ... His 13 boards were one shy of a personal high as he recorded a double-double for the second consecutive outing ... Kyle McAlarney's 23 points were a career-high as he hit on a personal best five three-pointers ... Zach Hillesland registered double figures for the second time in as many games with fact the last package dataset least the second consecutive outing ... (the first time that he has registered back-to-back double-figure scoring outings).

Game 6

Joyce Center - Notre Dame, Ind.

Notre Dame 94, Colgate 63

November 26, 2007

-		3-pt									
Colgate	FG-A	FG-A	FT-A	REB	PF	TP	Α	TO	BK	ST	MIN
Kendall Chones	4-7	0-0	0-0	1-0-1	3	8	1	0	2	0	19
Kyle Roemer	3-7	3-6	4-6	1-2-3	1	13	3	2	0	1	31
Peter Minchella	2-5	0-0	2-2	0-2-2	3	6	0	2	1	0	21
Tim Pounds	0-1	0-0	1-2	0-0-0	3	1	1	1	0	0	11
Daniel Waddy	4-7	1-3	1-1	1-3-4	0	10	3	6	0	1	26
Kyle Chones	3-4	2-3	0-0	0-3-3	1	8	1	0	0	0	11
Alex Woodhouse	0-5	0-0	2-2	1-3-4	1	2	1	1	3	1	20
Joe Hoban	0-0	0-0	0-0	0-0-0	0	0	0	1	0	0	3
Trevaron Vinson	0-2	0-0	0-0	0-2-2	0	0	1	1	0	0	14
Willie Morse	2-6	2-5	0-0	0-2-2	1	6	1	1	0	0	24
Ben Jonson	1-3	0-0	2-2	1-2-3	1	4	1	0	1	0	15
Alex English	2-4	0-0	1-2	2-1-3	0	5	0	1	0	0	5
Team				1-0-1							
TOTALS	21-51	8-17	13-17	8-20-28	14	63	13	17	7	3	200

FG%: 1st Half 12-26, 462; 2nd Half 9-25, 360; Game .412; 3-PT%: 1st Half 6-11, .545; 2nd Half 2-6, .333; Game .471; FT%: 1st Half 3-5, .600; 2nd Half 10-12, .833; Game .765; Deadball: 2.

		3-pt										
Notre Dame	FG-A	FG-A	FT-A	REB	PF	TP	Α	TO	BK	ST	MIN	
Rob Kurz	7-10	0-2	6-6	5-5-10	2	20	4	2	1	1	28	
Luke Harangody	5-11	0-0	1-1	2-5-7	3	11	1	0	0	1	19	
Tory Jackson	2-3	0-0	0-0	1-2-3	2	4	7	1	0	3	28	
Kyl e McAlarney	8-12	7-10	2-2	0-2-2	0	25	5	0	0	1	32	
Ryan Ayers	3-7	1-4	2-2	0-2-2	1	9	0	1	0	1	20	
Týrone Nash	0-2	0-0	1-2	0-3-3	3	1	2	0	1	0	11	
Tóm Kopko	0-0	0-0	0-0	0-0-0	0	0	0	0	0	0	1	
Ty Proffitt	1-2	0-1	0-0	0-0-0	0	2	0	0	0	0	4	
Jonathan Peoples	1-8	1-4	1-2	2-1-3	0	4	4	0	0	0	18	
Tim Abromaitis	0-3	0-2	0-0	1-1-2	0	0	0	1	1	1	4	
Zach Hillesland	0-3	0-0	4-4	2-2-4	3	4	2	2	0	0	18	
Luke Zeller	5-8	4-5	0-0	3-1-4	2	14	0	0	0	2	16	
Tim Andree	0-0	0-0	0-0	0-0-0	0	0	0	0	0	0	1	
Team				2-0-2								
TOTALS	32-69	13-28	17-19	18-24-42	16	94	25	8	3	10	200	

FG%: 1st Half 15-32, .469; 2nd Half 17-37, .459; Game .464; 3-PT%: 1st Half 6-13, .462; 2nd Half 7-15, .467; Game .464; FT%: 1st Half 10-11, .909; 2nd Half 7-8, .875; Game .895; Deadball: 1

SCORE BY PERIODS 1 33 46 Colgate 30 63 Notre Dame 46 48
OFFICIALS: Tony Green, Wally Rutecki, Tim Cloughtery
TECHNICALS: None 94

ATTENDANCE: 8,977

Notes: Kyle McAlarney scored a career-high 25 points as he connected on a career-high eight field goals and matched his career-best with seven three-pointers ... Luke Zeller scored in double figures for the second time as he matched his career-best with 14 points ... Rob Kurz posted second double-double of the season and 13th of his career as he netted 20-plus points for the first time this season .. Notre Dame won its 23rd straight game at home — second-longest win streak since the opening of the Joyce Center.

Notre Dame 78, Eastern Michigan 65 Game 7 December 1, 2007 Joyce Center - Notre Dame, Ind.

		ə-pı										
Eastern Michigan	FG-A	FG-A	FT-A	REB	PF	TP	Α	TO	BK	ST	MIN	
Justin Dobbins	12-19	0-0	2-5	1-0-1	1	28	1	1	0	0	34	
Carlos Medlock	3-8	2-6	0-0	1-2-3	0	8	6	0	0	0	33	
William Cooper	0-5	0-0	0-0	1-1-2	0	0	1	2	1	0	13	
Wendale Farrow	1-2	0-0	0-0	1-1-2	2	2	1	0	0	0	12	
Jesse Bunkley	2-4	2-4	0-0	0-1-1	3	6	2	2	0	0	32	
Tyler Jones	0-3	0-0	2-4	3-1-4	3	2	1	1	0	0	14	
Járred Axon	1-4	1-3	0-0	0-0-0	2	3	1	0	0	0	17	
Zane Gay	5-5	2-2	2-2	2-2-4	2	14	1	0	0	1	23	
Travis Lewis	0-0	0-0	2-2	1-3-4	1	2	1	1	0	0	16	
Kyle Dodd	1-2	0-0	0-0	0-1-1	1	2	0	1	1	0	6	
<u>Téam</u>				1-3-4				1				
TOTALS	25-52	7-15	8-13	11-15-26	15	65	15	9	2	1	200	
	E00. 0 111-1		444.0	4C4. 2 D		11-11		- a a . a			TEC.	

FG%: 1st Half 13-25, .520; 2nd Half 12-27, .444; Game .461; 3-PT%: 1st Half 2-6, .533; 2nd Half 5-9, .556; Game .467; FT%: 1st Half 4-4, 1.000; 2nd Half 4-9, .444; Game .615; Deadball: 2.

		3-pt									
Notre Dame	FG-A	FG-A	FT-A	REB	PF	TP	Α	TO	BK	ST	MIN
Rob Kurz	2-5	0-0	3-7	2-4-6	3	7	4	2	3	0	27
Luke Harangody	7-12	0-0	4-4	3-4-7	3	18	3	1	1	1	25
Tory Jackson	3-10	1-3	0-1	1-1-2	1	7	4	1	0	0	34
Kyl e McAlarney	8-10	5-7	0-0	0-1-1	2	21	4	2	0	1	34
Ryan Ayers	4-5	3-4	1-1	0-1-1	0	12	0	0	0	0	27
Jonathan Peoples	0-1	0-1	4-4	1-0-1	1	4	2	1	0	0	16
Zach Hillesland	2-3	0-0	0-0	2-4-6	0	4	1	0	0	0	24
Luke Zeller	1-2	1-1	0-0	0-2-2	2	3	0	1	0	0	13
Team				0-2-2							
TOTALS	27-48	10-16	12-17	9-19-28	12	76	18	9	4	2	200

FG%: 1st Half 16-26, .615; 2nd Half 11-22, .500; Game .563; 3-PT%; 1st Half 8-10, .800; 2nd Half 2-6, .333; Game .625; FT%: 1st Half 3-4, .750; 2nd Half 9-13, .692 Game .706; Deadball: 2.

SCORE BY PERIODS	1	2	F
Eastern Michigan	32	33	65
Notre Dame	43	33	76
OFFICIAL O. P. III. I W.O.	U T 11140	1111	

OFFICIALS: Jim Haney, Jeff Clark, Todd Williams TECHNICALS: None ATTENDANCE: 9,277

Notes: Note Dame tied the school record for consecutive wins at the Joyce Center with its 24th straight victory ... Kyle McAlamey topped the 20-plus point mark for the third straight game with his 21-point effort ... Luke Harangody recorded double figures for the sixth time in seven games ... Ryan Ayers netted double figures for the second time in 2007-08 with his 12-point performance ... Notre Dame's 62.5 percent shooting from three-point range was the best for an Irish team under Mike Brey ... The Irish turned the ball over fewer than 10 times for the second straight game.

Notre Dame 68, Kansas State 59 Game 8 December 4, 2007 Madison Square Garden — New York, NY Jimmy V Classic

Jillilly V Classic											
-		3-pt									
Kansas State	FG-A	FG-A	FT-A	REB	PF	TP	Α	TO	BK	ST	MIN
Andre Gilbert	2-7	0-3	0-0	2-1-3	5	4	3	2	0	1	28
Michael Beasley	8-20	0-3	3-5	3-10-13	1	19	1	5	3	1	35
Ron Anderson '	1-2	0-0	0-0	1-0-1	1	2	0	0	0	0	8
Jacob Pullen	1-4	0-1	0-0	0-1-1	0	2	1	1	0	0	17
Blake Young	4-10	2-6	1-2	1-3-4	1	11	1	1	0	1	32
Fred Brown	0-1	0-1	0-0	0-0-0	0	0	0	0	0	0	3
Clent Stewart	2-7	1-5	0-0	2-4-6	2	5	3	2	0	1	30
Bill Walker	6-11	0-1	2-2	2-4-6	4	14	0	5	2	2	33
Chris Merriewether	1-1	0-0	0-0	1-0-1	0	2	0	0	0	0	5
Darren Kent	0-0	0-0	0-0	0-1-1	0	0	1	1	0	0	7
Luis Colon	0-1	0-0	0-0	0-0-0	0	0	0	0	0	0	2
Team				3-2-5				1			
TOTALS	25-64	3-20	6-9	15-26-41	14	59	10	17	5	6	200
FG%: 1ct Half 15-37	405: 2nd Hali	f 10-27	370: Gar	me 301·3_P	T% · 1c	t Half	3_12	250	2nd F	lalf ()	_R NN1

2nd Half 10-27, .370; Game .391; 3-PT%: 1st Half 3-12, .250; 2nd Half 0-8, .000; Game .150; FT%: 1st Half 1-3, .333; 2nd Half 5-6, .833; Game .667; Deadball: 3.

		J-pt										
Notre Dame	FG-A	FG-A	FT-A	REB	PF	TP	Α	TO	BK	ST	MIN	
Rob Kurz	3-5	0-1	0-0	0-3-3	2	6	0	4	1	1	21	
Luke Harangody	9-19	0-0	1-1	7-7-14	3	19	1	2	0	1	31	
Tory Jackson	5-14	0-4	2-4	1-2-3	1	12	5	7	0	2	36	
Kyl e McAlarney	6-13	2-5	4-4	1-4-5	2	18	2	2	0	2	36	
Ryan Ayers	2-8	1-2	0-1	1-2-3	2	5	2	0	1	2	30	
Jonathan Peoples	1-5	0-3	0-0	1-2-3	0	2	0	0	0	0	15	
Zach Hillesland	0-4	0-0	0-0	5-4-9	1	0	2	0	1	1	22	
Luke Zeller	2-4	2-4	0-0	1-0-1	0	6	0	0	0	0	9	
Team				2-1-3								
TOTALS	28-72	5-19	7-10	19-25-44	11	68	12	15	3	9	200	_

FG%: 1st Half 16-42, .615; 2nd Half 12-30, .400; Game .389; 3-PT%: 1st Half 1-11, .091; 2nd Half 4-8, .500; Game .263; FT%: 1st Half 3-3, 1.000; 2nd Half 4-7, .571 Game .700; Deadball: 1.

SCORE BY PERIODS 1 2 Kansas State 34 36 25 32 Notre Dame 36 32 OFFICIALS: Mike Kitts, Bryan Kersly, Gary Maxwell 68

TECHNICALS: Kansas State-Michael Beasley; Notre Dame-None ATTENDANCE: 8,300

Notes: Klyle McAlarney scored Notre Dame's final nine points and registered double figures for the fourth straight game ... Luke Harangody registered his third double-double of the season with 19 points and a career-high 14 boards ... Zach Hillesland finished with a season-high nine rebounds ... Notre Dame improved to 51-38 (.573) all-time at Madison Square Garden.





Northern Illinois Egan Grafel Shaun Logan Michael Patton

Jeremy Landers Darion Anderson Najul Ervin Jarvis Nichols Sean Smith Bristan Kelley

Michael Hart

2007-08 Box Scores

Notre Dame 108, Northern Illinois 62 December 8, 2007 Joyce Center - Notre Dame, Ind.

FG-A 0-0 2-4 4-9 0-1 0-5 0-0 1-6 0-0 0-0

0-0

4-11 3-8 1-8 1-4 3-12 0-4 0-1 1-1

2-5

0-0 0-0 0-0 0-1 2-2 0-2 1-1 0-0 1-2 0-1

5-8

Game 9

TO	BK	ST	MIN
0 0 1 6	0	0 0 0 2	15 21 28 29
0 1 6 1 1 3 0	0 0 0 0 0 0	1 1 3 0	21 28 29 24 10 26 9
0	0	0	9 11 7

1 0 20

0

0

81012642801

2

3

TOTALS Health TOTALS 23-67 7-25 9-17 10-17-27 22 62 15 13 1 7 200 FG%: 1st Half 10-36, .278; 2nd Half 13-31, .419; Game .343; 3-PT%: 1st Half 2-12, .167; 2nd Half 5-13, .385; Game .280; FT%: 1st Half 3-7, .429; 2nd Half 6-10, .600; Game .529; Deadball: 1.

N / B		3-pt							B./			
Notre Dame	FG-A	FG-A	FT-A	REB	PF	TP	A_	TO	BK	ST	MIN	
Rob Kurz	4-7	2-2	7-8	1-5-6	3	17	2	1	0	0	19	
Luke Harangody	5-7	0-0	4-4	4-8-12	2	14	2	3	2	0	21	
Tory Jackson	2-2	0-0	0-2	0-1-1	0	4	4	2	0	0	11	
Kyl e McAlarney	6-10	5-9	0-0	1-1-2	Õ	17	1	0	Õ	Ĭ	27	
Ryan Avers	4-6	2-4	1-3	1-3-4	Ĭ	11	3	Õ	Õ	1	19	
Tyrone Nash	3-3	0-0	0-4	1-4-5	2	6	Ĭ	2	Õ	Ó	18	
Tom Kopko	2-2	1-1	0-0	0-0-0	1	5	Ó	0	Õ	Õ	5	
Tv Proffitt	1-3	1-2	0-0	0-2-2	Ò	3	2	Ō	Õ	1	10	
Jonathan Peoples	3-4	1-2	1-2	0-1-1	ĭ	8	4	2	Ŏ	Ò	20	
Tim Abromaitis	2-6	1-2	2-2	0-1-1	3	7	1	ō	ň	ň	13	
Zach Hillesland	1-3	0-0	6-8	0-5-5	ĭ	8	4	ĭ	ň	š	16	
Luke Zeller	2-4	1-3	1-2	1-4-5	1	ŏ	ż	'n	ň	ň	15	
Tim Andree	1-1	0-0	0-0	1-2-3	1	ž	ī	ŏ	ĭ	ň	6	
Team		0 0	0 0	1-4-5	'	-		•		•	•	
TOTALS	36-58	14-25	22-35	11-41-52	16	108	27	11	3	6	200	-

TOTALS 36-58 14-25 22-35 11-41-52 16 108 27 11 3 6 200 FG%: 1st Half 18-25, .720; 2nd Half 18-33, .545; Game. 621; 3-PT%: 1st Half 8-12, .667; 2nd Half 6-13, .462; Game. 560; FT%: 1st Half 13-20, .650; 2nd Half 9-15, .600; Game. 629; Deadball: 7. SCORE BY PERIODS 1 2 F
Northern Illinois 25 37 62
Notre Dame 57 51 108
OFFICIALS: John Gaffney, James Breeding, William Bush TECHNICALS: None ATTENDANCE: 10,142
Notes: Notre Dame won its 25th straight home game to set the Joves Center win street mark. The 109 saints would be wind the content of t

Notes: Note Dame won its 25th straight home game to set the Joyce Center win streak mark ... The 108 points scored by the Irish were the most by a Notre Dame team in regulation under head coach Mike Brey ... Luke Harangody registered his fourth double-double in six games ... Kyle McAlarney extended his double-figure scoring streak to a career-high five games .. Notre Dame's 72.0 percent shooting in the first half was the best percentage by an Irish team in a first half under Brey,

Notre Dame 84, San Francisco 76 December 22, 2007 Joyce Center - Notre Dame, Ind.

Game 10

		3-pt									
San Francisco	FG-A	FG-A	FT-A	REB	PF	TP	Α	TO	BK	ST	MIN
Dior Lowhorn	7-15	2-4	4-5	1-8-9	1	20	3	4	0	1	33
Danny Cavic	5-9	3-5	0-0	1-4-5	1	13	2	1	0	1	34
Hymán Taylor	2-4	0-0	1-2	1-1-2	4	5	2	1	1	0	14
Manny Quezada	11-24	1-6	2-2	4-3-7	3	25	5	2	0	2	39
Myron Strong	3-8	0-3	1-2	0-3-3	5	7	3	4	0	3	38
Jared Casey	1-3	0-0	2-2	0-1-1	4	4	0	0	0	0	17
Christian Hérnandez	1-2	0-1	0-0	0-1-1	4	2	0	0	0	0	7
James Morgan	0-3	0-0	0-0	0-1-1	2	0	Ó	1	Ó	0	8
Dean Hadley	0-0	0-0	0-0	0-2-2	0	0	0	1	0	0	10
Team				3-1-4							
TOTALS	30-68	6-19	10-13	10-25-35	24	76	15	14	1	7	200

101ALS 30-68 6-19 10-13 10-25-35 24 /6 15 14 1 / 200 FG%: 151 Half 11-30, .367; 2nd Half 19-36, .500; Game .411; 3-17%; 1st Half 3-10, .300; 2nd Half 3-9, .333; Game .316; FT%: 1st Half 4-4, 1.000; 2nd Half 6-9, .667; Game .769; Deadball: 1.

		ა-pt										
Notre Dame	FG-A	FG-A	FT-A	REB	PF	TP	Α	TO	BK	ST	MIN	
Rob Kurz	5-9	1-2	1-1	2-6-8	2	12	3	1	0	3	29	
Luke Harangody	8-17	0-0	7-9	5-5-10	2	23	1	4	0	2	28	
Tory Jackson	6-11	0-0	3-5	2-4-6	2	15	10	4	0	3	35	
Kyl e McAlarney	3-10	2-6	6-7	0-2-2	1	14	2	2	0	2	37	
Ryan Ayers	3-8	3-7	0-0	0-3-3	0	9	0	1	1	0	29	
Jónathán Peoples	1-1	1-1	0-0	0-1-1	0	3	2	0	0	0	8	
Zach Hillesland	1-1	0-0	6-8	0-4-4	3	8	1	2	1	2	22	
Luke Zeller	0-2	0-1	0-2	0-1-1	2	0	0	0	0	0	12	
Team				2-4-6								
TOTALS	27-59	7-17	23-32	11-30-41	12	84	19	14	2	12	200	
FG%: 1st Half 16-33,	.486: 2nd Half	f 11-26.	.423: Gar	ne .458: 3-P	T%: 1s	t Half	5-10.	.500:	2nd F	lalf 2	-7286	3: G

Game .412; FT%: 1st Half 6-8, .750; 2nd Half 17-24, .708; Game .719; Deadball: 5.

1 29 43 2 47 41 F 76 84 SCORE BY PERIODS San Francisco San Flaticisco 29 47 70
Notre Dame 3 41 84
OFFICIALS: Brian O'Connell, Mike Roberts, Glenn Mayborg
TECHNICALS: None
ATTENDANCE: 8,048

Notes: Luke Harangody registered his third consecutive double-double for the first time in his career and topped the 20-plus point mark for the fourth time ... Tory Jackson notched his first career-high with a season-high 15 points and matched his personal-best with 10 assists ... Kyle McAlarney registered double figures for the sixth straight game for the longest double-figure scoring streak of his career ... Notre Dame's 45.8 percent shooting from the field marked the eighth time this season that Irish have shot better than 45.0 percent in a game.

Notre Dame 87, Brown 54	Game 12
December 29, 2007	Same 12
Joyce Center - Notre Dame Ind	

		3-pt										
Brown	FG-A	FG-A	FT-A	REB	PF	TP	Α	TO	BK	ST	MIN	
Scott Friscke	0-1	0-0	0-0	1-3-4	1	0	2	0	0	0	14	
Chris Skrelja	1-6	0-0	0-1	0-2-2	1	2	2	2	0	0	31	
Mark MacDonald	0-3	0-0	1-2	0-1-1	1	1	1	0	0	0	11	
Mark McAndrew	3-7	2-6	2-2	1-2-3	0	10	1	2	0	0	25	
Damon Huffman	6-12	5-8	4-6	0-2-2	1	21	0	2	Ó	1	28	
Chris Taylor	1-1	0-0	0-1	0-1-1	1	2	Ó	0	1	0	6	
Steve Gruber	0-1	0-1	0-0	0-0-0	0	0	1	1	0	0	8	
Adrian Williams	1-4	1-2	0-0	1-0-1	3	3	2	1	0	0	19	
Sean Kane	2-4	2-3	0-0	0-0-0	0	6	0	0	0	0	4	
Morgan Kelly	0-4	0-1	0-0	0-1-1	1	0	1	0	0	1	9	
Peter Sullivan	2-5	1-2	1-2	1-1-2	2	6	1	0	0	0	18	
Garrett Leffelman	1-2	0-0	0-0	1-1-2	1	2	0	0	0	0	7	
Matt Mullery	0-2	0-0	1-2	0-3-3	4	1	2	1	2	2	20	
Team				1-2-3								
TOTALS	17-52	11-23	0-16	6-10-25	16	5/	13	<u> </u>	2	1	200	

TOTALS 17-52 11-23 9-16 6-19-25 16 54 13 9 3 4 200 FG%: 1st Half 8-23, .348; 2nd Half 9-29, .310; Game .327; 3-PT%: 1st Half 5-9, .556; 2nd Half 6-14, .429; Game .478; FT%: 1st Half 6-9, .667; 2nd Half 3-7, .429; Game .563; Deadball: 4.

		3-pt										
Notre Dame	FG-A	FG-A	FT-A	REB	PF	TP	Α	TO	BK	ST	MIN	
Rob Kurz	5-10	0-2	5-5	3-8-11	2	15	1	1	1	1	26	
Luke Harangody	6-10	0-0	1-2	3-5-8	1	13	1	1	0	0	21	
Tory Jackson	1-6	1-3	1-2	2-4-6	3	4	9	1	1	0	26	
Kyl e McAlarney	4-11	4-10	0-0	0-1-1	0	12	3	1	0	2	30	
Ryan Ayers	5-11	3-6	0-0	4-2-6	3	13	2	0	1	0	20	
Týrone Nash	1-1	0-0	0-1	2-2-4	0	2	0	0	0	1	6	
Tom Kopko	0-1	0-1	0-0	0-0-0	0	0	0	0	0	0	3	
Tv Proffitt	1-2	1-2	0-0	0-1-1	0	3	Ó	Ó	0	1	4	
Jonathan Peoples	2-5	2-4	2-2	1-0-1	2	8	2	2	0	1	18	
Tim Abromaitis	0-5	0-2	2-2	2-1-3	1	2	1	0	0	0	7	
Zach Hillesland	2-4	0-0	0-0	1-4-5	3	4	4	1	0	0	20	
Luke Zeller	3-4	2-2	1-1	2-2-4	1	9	0	0	0	0	16	
Tim Andree	0-0	0-0	2-2	0-1-1	1	2	Ó	Ó	0	0	3	
Team				2-1-3								
TOTALS	30-70	13-32	14-17	22-32-54	17	87	23	7	3	6	200	Τ

TOTALS 30-70 13-32 14-17 22-32-54 17 87 23 7 3 6 200 FG%: 154 12 18-35, 514; 2nd Half 12-35, 343; Game .429; 3-FT%: 1st Half 8-16, .500; 2nd Half 5-16, .313; Game .406; FT%: 1st Half 4-5, .800; 2nd Half 10-12, .833; Game .824; Deadball: 2.

SCORE BY PERIODS	1	2	F
Brown	27	27	54
Notre Dame	48	39	87
OFFICIALS: Reggie Greenwood,	Paul Faia,	James I	Breeding
TECHNICALS: None			•

ATTENDANCE: 8,386

Notes: Notre Dame dished off 20-plus assists for the fifth game ... Rob Kurz registered his third double-double of the season ... Ryan Ayers matched his career-best with 13 points ... Luke Harangody and Kyle McAlamey extended their double-figure scoring streaks to nine and seven games, respectively (both career bests).







2007-08 Game-By-Game Statistics

	Overall		3-Point										
Opponent	FG-A	Pct.	FG-A	Pct.	FT-A	Pct.	O-D-Tot.	PF	Α	TO	В	S	Pts
Long Island	18-65	.277	6-24	.250	8-9	.889	13-24-37	12	13	12	4	3	50
Notre Dame	35-68	.515	7-17	.412	5-9	.556	13-35-48	12	28	11	9	7	82
Monmouth	13-49	.265	3-20	.150	4-5	.800	4-14-18	16	6	16	2	7	33
Notre Dame	29-57	.509	10-23	.432	8-13	.615	15-31-46	10	15	15	4	6	76
Baylor	24-58	.414	8-22	.364	12-20	.600	15-26-41	21	11	15	4	8	68
Notre Dame	20-59	.339	7-19	.368	17-23	.739	16-22-38	21	10	10	0	6	64
Georgia Tech	27-57	.474	10-17	.588	6-11	.546	10-23-33	26	17	20	1	8	70
Notre Dame	29-57	.509	10-23	.432	20-29	.690	13-19-32	16	14	19	5	11	69
Youngstown State	29-70	.414	11-21	.524	6-14	.429	12-22-34	21	20	12	0	7	75
Notre Dame	32-58	.552	7-17	.412	16-24	.667	11-33-44	14	24	17	5	7	87
Colgate	21-51	.412	8-17	.471	13-17	.766	8-20-28	14	13	17	7	3	63
Notre Dame	32-69	.464	13-28	.464	17-19	.895	18-24-42	16	25	8	3	10	94
Eastern Michigan	25-52	.481	7-15	.467	8-13	.615	11-15-26	15	15	9	2	1	65
Notre Dame	27-48	.563	10-16	.625	12-17	.706	9-19-28	12	18	9	4	2	76
Kansas State	25-64	.391	3-20	.150	6-9	.667	15-26-41	14	10	17	5	6	59
Notre Dame	28-72	.389	5-19	.263	7-10	.700	15-25-44	11	12	15	3	9	68
Northern Illinois	23-67	.343	7-25	.280	9-17	.529	10-17-27	22	15	13	1	7	62
Notre Dame	36-58	.621	14-25	.560	22-35	.629	11-41-52	16	27	11	3	6	108
San Francisco	30-68	.441	6-19	.316	10-13	.769	10-25-35	24	15	14	1	7	76
Notre Dame	27-59	.458	7-17	.412	23-32	.719	11-30-41	12	19	14	2	12	84
Brown	17-52	.327	11-23	.478	9-16	.563	6-19-25	16	13	9	3	4	54
Notre Dame	30-70	429	13-32	.406	14-17	.824	22-32-54	17	23	7	3	6	87

2007-08 Notre Dame Men's Basketball Notre Dame Season Box Score (as of Dec 29, 2007) All games

RECORD:	OVERALL	HOME	AWAY	NEUTRAL
ALL GAMES	(9-2)	(7-0)	(0-0)	(2-2)
CONFERENCE	(0-0)	(0-0)	(0-0)	(0-0)
NON-CONFERENCE	(9-2)	(7-0)	(0-0)	(2-2)

				TOT	AL	3-PT	SI				-REBO	UNDS-									
## Player			-			3FG-FGA							Avg								•
44 HARANGODY, Luke						0-0		30-41	.732	37			9.2						11		17.3
23 MCALARNEY, Kyle	11-11	366	33.3	52-115	. 452	36-77	.468	20-24	.833	4	21	25	2.3	13	0	37	19	0	13	160	14.5
31 KURZ, Rob	11-11	286	26.0	47-89	.528	10-22	. 455	43-53	.811	21	59	80	7.3	28	0	28	20	15	8	147	13.4
42 AYERS, Ryan	11-11	272	24.7	35-76	.461	24-47	.511	4-7	.571	12	26	38	3.5	14	0	15	6	6	7	98	8.9
02 JACKSON, Tory	11-11	328	29.8	29-79	.367	3-22	.136	17-34	.500	13	32	45	4.1	19	0	63	33	3	19	78	7.1
33 HILLESLAND, Zach	11-0	222	20.2	22-46	.478	0-0	.000	26-35	.743	21	40	61	5.5	21	0	23	18	5	12	70	6.4
40 ZELLER, Luke	11-0	155	14.1	23-43	.535	13-23	.565	3-7	.429	9	20	29	2.6	15	0	5	2	1	3	62	5.6
20 PEOPLES, Jonathan	11-0	169	15.4	14-39	.359	8-23	.348	10-12	.833	10	9	19	1.7	9	0	19	7	0	4	46	4.2
21 ABROMAITIS, Tim	6-0	33	5.5	4-17	.235	1-7	.143	5-5	1.000	4	5	9	1.5	4	0	2	3	1	1	14	2.3
13 PROFFITT, Ty	4-0	18	4.5	3-7	.429	2-5	.400	0-0	.000	0	3	3	0.8	0	0	2	0	0	2	8	2.0
01 NASH, Tyrone	6-0	46	7.7	5-11	. 455	0-0	.000	1-7	.143	7	11	18	3.0	5	0	5	2	1	2	11	1.8
41 ANDREE, Tim	4-0	12	3.0	2-2	1.000	0-0	.000	2-2	1.000	1	3	4	1.0	2	0	1	0	1	0	6	1.5
05 KOPKO, Tom	4-0	11	2.8	2-4	.500	1-3	.333	0-1	.000	1	1	2	0.5	1	0	0	0	0	0	5	1.3
TEAM										18	17	35	3.2	0			2				
Total	11	2200		318-672	. 473	98-229	.428	161-228	.706	158	311	469	42.6	157	0	219	136	41	82	895	81.4
Opponents	11	2200		252-653	. 386	80-223	.359	91-144	. 632	114	231	345	31.4	201	-	148	154	30	61	675	61.4

SCORE BY PERIODS:	1st	2nd		Total
Notre Dame	472	423	_	895
Opponents	321	354	_	675

DEADBALL REBOUNDS:	OF.F.	DEF.	TOTAL
Notre Dame	26	2	28
Opponents	27	6	33

2007-08 Notre Dame Men's Basketball Notre Dame Season Schedule/Results & Leaders (as of Dec 29, 2007) All games

RECORD: ALL GAMES CONFERENC NON-CONFE	CE	(9	FERALL 0-2) 0-0) 0-2)	HOME (7-0) (0-0) (7-0)		AWA 0-0) 0-0)))))	NEUTRAL (2-2) (0-0) (2-2)		
DATE TIME	E	OPPONENT			SCORE	A	TTEND	HIGH POINTS		HIGH REBOUNDS
11-12-07 7:30	 Ор.m.	LONG ISLAND		 W	82-50		8873	(19) KURZ, Rob		(10) KURZ, Rob
11-16-07 9:30	0 p.m. !	vs Monmouth		W	76-33		2132	(15) KURZ, Rob		(7)AYERS, Ryan
11-18-07 9:30	0 p.m. !	vs Baylor			64-68	L	2339	(22) HARANGODY,	Luke	(8) HARANGODY, Luke
11-19-07 7:00	0 p.m. !	vs Georgia I	ech!		69-70	L	3325	(22) HARANGODY,	Luke	(11) HARANGODY, Luke
11-24-07 7:30	0 p.m.	YOUNGSTOWN S	TATE	W	87-75		7461	(25) HARANGODY,	Luke	(13) HARANGODY, Luke
11-26-07 7:30	0 p.m.	COLGATE		W	94-63		8977	(25) MCALARNEY,	Kyle	(10)KURZ, Rob
12-01-07 7:00	0 p.m.	EASTERN MICH	IIGAN	W	76-65		9277	(21) MCALARNEY,	Kyle	(7) HARANGODY, Luke
12-4-07 7:00	0 p.m. @	vs Kansas St	ate	W	68-59		8300	(19) HARANGODY,	Luke	(14) HARANGODY, Luke
12-08-07 7:00	0 p.m.	NORTHERN ILI	INOIS	W	108-62		10142	(17) MCALARNEY,	Kyle	(12) HARANGODY, Luke
								(17) KURZ, Rob		
12-22-07 4:00	0 p.m.	SAN FRANCISC	:0	W	84-76		8048	(23) HARANGODY,	Luke	(10) HARANGODY, Luke
12-29-07 7:00	0 p.m.	BROWN		W	87-54		8386	(15) KURZ, Rob		(11) KURZ, Rob

^{! =} Paradise Jam (St. Thomas, USVI)

ATTENDANCE SUMMARY	GAMES	TOTALS	AVG/GAME
HOME	7	61164	8738
AWAY	0	0	0
NEUTRAL	4	16096	4024
TOTAL	11	77260	7024

^{@ =} Jimmy V Classic (Madison Square Garden)

^{* =} Conference game