

2010-11 ND Women's Basketball: Game 27

#8/8 Notre Dame Fighting Irish (22-4 / 11-1 BIG EAST) vs. #2/2 Connecticut Huskies (25-1 / 12-0 BIG EAST)

♦DATE:	February 19, 2011	♦TV:	BIG EAST Network (live)
♦TIME:	2:00 p.m. ET		Bob Picozzi, p-b-p
♦AT:	Storrs, Conn.		Kayte Christensen, color
	Gampel Pavilion (10,167)	♦RADIO:	Pulse FM (96.9/92.1) (live)
♦SERIES:	UCONN leads 26-4		Bob Nagle, p-b-p
♦1ST MTG:	UCONN 87-64 (1/18/96)	♦LIVE STATS:	UND.com
◆LAST MTG:	UCONN 79-76 (1/8/11)	♦TWITTER:	@ndwbbsid/@UND_com

Storylines

- Notre Dame will be playing a ranked opponent for the eighth time this season, having gone 3-4 against Top 25 squads to date.
- Three of the four Fighting Irish wins over Connecticut have come when both teams were ranked in the top 10 of the AP poll.

s teams in the BIG EAST make the turn for home in the regular season, No. 8 Notre Dame faces arguably its toughest stretch of the year, beginning Saturday with a 2 p.m. (ET) conference rematch against second-ranked Connecticut at Gampel Pavilion in Storrs, Conn. The game will be televised on the BIG EAST Network, with ESPN3.com and ESPN Full Court among those outlets carrying the game live, while Comcast SportsNet Chicago will air the contest on a same-day delayed basis at 6 p.m. ET/5 p.m. CT.

The Fighting Irish (22-4, 11-1 BIG EAST) are coming off a week-long break following their season-best ninth consecutive win. a 71-49 conquest of Rutgers on Feb. 12 at Purcell Pavilion. Notre Dame shot .519 from the floor and used an 18-4 second-half run to seal the victory.

Senior forward Devereaux Peters paced the Fighting Irish with 21 points, sophomore guard Skylar Diggins chalked up 20 points and senior guard Brittany Mallory added her first career double-double (10 points, 10 assists).

Rankings

- Notre Dame is No. 8 in both the latest Associated Press and ESPN/USA Today polls.
- Connecticut is No. 2 in both the latest Associated Press and ESPN/USA Today polls.

T'S I

H

Web Sites

♦ Notre Dame:

♦ Connecticut:

♦ BIG EAST:

- www.UND.com www.uconnhuskies.com

Basketha

2010-11

Schedule

NЗ

N12

N15

N18

N21

N26

N27

N28

D1

D5

D8

D11

D20

D29

D30

.12

J5

J8

J12

J15

J18

J23

22-4 / 11-1 BIG EAST

(12/12) Michigan Tech (exhib.)

(12/12) New Hampshire

(12/12) Morehead State

(12/12) @ Kentucky (9/10)FSS

(12/12) UCLA (15/15)1

(18/16) Wake Forest²

(16/16) @ Baylor (2/3)

(18/18) • @ Providence

(16/16) Purdue ESPN2

(18/18) Creighton

(17/16) @ Valparaiso

(16/14) vs. Gonzaga³

(13/12) • @ Marquette

(12/12) • @ Pittsburgh

(12/12) • Louisville

(16/14) vs. Loyola Marymount³

(16/14) Southeast Missouri State

(13/12) • Connecticut (2/2)CBS

(11/10) • Georgetown (16/17)CBS C

(11/10) • St. John's (rv/23) ESPNU

(18/16) IUPUI²

(18/16) Butler²

W, 102-30

W, 99-48

W, 91-28

L, 83-8620T

L, 76-81

W, 95-29

W, 92-69

W, 85-54

L, 65-76

W, 72-51

W, 79-43

W, 91-54

W, 94-43

W, 70-61

W, 91-47

W, 97-21

W, 73-55

L, 76-79

W, 80-60

W, 82-50

W. 80-58

W, 69-36

W, 58-43

W, 71-48

W, 76-68

W, 89-38

W, 71-49

2:00 ET

7:00 ET

2:00 ET

9:00 ET

6/8:00 ET

7:00 ET

TBA

TBA

TBA

TBA

2001 NGA Champlons • 1997 NGA Final Four

www.bigeast.org

Setting The Standard Under the guidance of 24th-year head coach Muffet McGraw, Notre Dame has evolved into one of the country's leading women's basketball powers. The Irish have appeared in 17 NCAA Tournaments (including a current streak of 15 in a row) and advanced to the NCAA Sweet 16 eight times in the past 14 seasons. Notre Dame also has reached the NCAA Women's Final Four twice, winning college basketball's ultimate prize with the 2001 national championship.

In its history, Notre Dame has developed nine All-Americans, 10 WNBA players (including seven draft picks in the past decade) and four USA Basketball veterans (eight medals won). Now in their 34th season in 2010-11, the Irish own an all-time record of 711-306 (.699).

Notre Dame Head Coach Muffet McGraw Saint Joseph's '77

24th season at Notre Dame

- 547-207 (.725) at Notre Dame
- ♦ 2011 Women's Basketball Hall of Fame inductee
- 2001 consensus National Coach of the Year
- Four-time conference Coach of the Year
 - 2001 BIG EAST Coach of the Year
 - 1991 Midwestern Collegiate Coach of the Year
 - 1988 North Star Coach of the Year
 - 1983 East Coast Coach of the Year
- 2009 WBCA Carol Eckman Award recipient

NO	Notre Dame's Possible Starting Lineup (C = captain)									
No	Name	Pos	Ht	Yr*	PPG	RPG	Other	Notes		
14	Devereaux Peters	F	6-2	Sr.	11.6	7.1	2.0 spg	 1 of 2 in top 15 in conf. in reb/blk/stl (M. Moore) 		
32	Becca Bruszewski (C) F	6-1	Sr.	9.2	5.1	1.7 apg	Averaging 10.9 points in last 9 games		
4	Skylar Diggins	G	5-9	So.	13.8	4.0	4.8 apg	 BIG EAST Player of Week (20p/5a/5r vs. RU) 		

4	Skylal Diggins	G	3-8 30	. 13.0	4.0	4.0 apy	· DIG LAST Flayer OF Week (200/3a/31 VS. NO)		
21	Natalie Novosel	G	5-11 Jr.	14.7	3.9	2.1 apg	 Dbl-fig pts 10 of last 11 gms (all in BIG EAST) 		
22	Brittany Mallory (C)	G	5-10 Sr.	6.8	1.9	2.7 apg	 1st career dbl-dbl vs. RU (10p/10a) 		
Off	Off the Bench For the Fighting Irish								
2	Veronica Badway	G	5-7 Jr.	0.5	0.2	0.1 spg	 Walk-on hit 3FG in 2nd half vs. SEMO 		
11	Natalie Achonwa	F	6-3 Fr.	8.2	5.5	1.2 apg	 .577 FG% (4th BIG EAST/2nd BE frosh) 		
12	Fraderica Miller	G	5-10 Jr.	2.2	2.5	1.7 spg	 1 of 5 ND players w/ 35+ steals this yr 		
15	Kaila Turner	G	5-8 So	. 3.3	1.2	2.2 apg	 Second on team with 1.75 A/TO ratio 		
23	Kayla McBride	G	5-11 Fr.	8.7	3.3	1.5 apg	 Out for season (off-the-court issue) 		
41	Mary Forr	F	5-11 Sr.	1.6	0.7	0.2 apg	 Walk-on had 5 pts, 2 rebs. at Pittsburgh 		
44	Ariel Braker	F	6-1 Fr.	1.8	2.4	0.6 bpg	 1 reb. per 2.5 min played (leads team) 		

= players listed by academic class (Mallory and Peters retain additional year of eligibility) Pronunciations: Achonwa (uh-CHAWN-wuh); Bruszewski (broo-SHEFF-skee); Fraderica (fruh-DARE-uh-kuh); Kaila (KAY-luh); Novosel (KNOW-vuh-sell)



M26- NCAA Regionals6-ESPN TBA 29 A3 NCAA National Semifinals7-ESPN TBA NCAA Championship Game7-ESPN A5 TBA

(x) = numbers before opponent name indicate ND rank in AP/ESPN-USA Today polls; numbers after are opponent rank; when only one ranking is shown, it is from the AP poll.

- BIG EAST Conference game
- 1 = Super Six Series (Purcell Pavilion at the Joyce Center Notre Dame, Ind.) 2 = WBCA Classic (Purcell Pavilion at the Joyce Conter - Notre Dame, Ind.)
 2 = WBCA Classic (Purcell Pavilion at the Joyce Center - Notre Dame, Ind.)
 3 = State Farm Holiday Hoops Classic (KeyArena - Seattle, Wash.)
 4 = BIG EAST Championship (XL Center - Hartford, Conn.)
- 5 = NCAA 1st/2nd rounds (at campus sites)
- Constraint in formation (and campus stress)
 NCAA Regionals (at Dallas, Dayton, Philadelphia, Spokane)
 NCAA Women's Final Four (Conseco Fieldhouse Indianapolis, Ind.)
- FSS = Game televised on Fox Sports South
- CBS C = Games to be televised on CBS College Sports BETV = Games to be televised on BIG EAST Network package

NOTE: All home games not scheduled for commercial TV tentatively will vebcast live and free of charge at UND.com

All games will be broadcast live on radio by South Bend's Pulse FM (96.9/92.1) and worldwide on the Internet at UND.con

All times Eastern // Dates and times subject to change



1

• 635-248 (.719) in 29th season overall

♦ Four-time Naismith Coach of the Year finalist

5

ring

the

rist

Quick Hitters

With its season-high No. 8 ranking in the Feb. 14 Associated Press poll, Notre Dame now has appeared in the AP poll for a school-record 73 consecutive weeks, extending the program standard that began with the 2007-08 preseason poll.

- . The Fighting Irish have posted a schoolrecord nine wins this season by at least 35 points, topping the old program standard of four 35-point victories set in 2008-09.
- Notre Dame has scored at least 90 points in eight games this season, surpassing the school record of seven set in three separate seasons (1996-97, 1998-99 and 2007-08).
- ٠ Notre Dame has won 12 games by 30 points or more, eclipsing the school record of 10 30-point victories established in 2000-01.
- The Fighting Irish are 3-4 against ranked opponents this season, with those four losses (the only defeats for Notre Dame to date) coming by an average of just 5.5 points per game, and none by more than 11 points. Two of those setbacks came to the nation's top two squads (76-65 at current No. 1 Baylor on Dec. 1; 79-76 vs. No. 2 Connecticut on Jan. 8), with the latter contest being one of three Top 25 defeats in which Notre Dame led or had a chance to tie in the final 30 seconds of regulation (also 86-83 double-OT loss to No. 15 UCLA and 81-76 loss at No. 9/10 Kentucky).
- The Fighting Irish rank among the top 10 in the country in eight statistical categories, according to the Feb. 14 NCAA statistics report. Notre Dame is second in the nation in field goal percentage (.493), third in •

LAST IRISH GAME

#8 Notre Dame 71, Rutgers 49 February 12, 2011 Purcell Pavilion (Notre Dame, Ind.)

Rutgers (4	19)							
Player	min	fg-a	3fg-a	ft-a	reb	ast	pf	tp
Oliver	39	4-12	0-0	4-6	7	2	4	12
Lee	38	6-7	0-0	1-2	3	0	2	13
Rushdan	34	2-7	0-0	0-0	4	8	5	4
Wheeler	37	5-11	1-4	0-0	3	0	4	11
Sykes	36	3-9	1-4	0-0	1	2	0	7
Lapidus	0+	0-0	0-0	0-0	0	0	0	0
Simmons	13	0-3	0-0	2-2	4	1	2	2
Hutchen	3	0-0	0-0	0-0	1	0	1	0
Tucker	0+	0-0	0-0	0-0	Õ	0	0	0
Team					5			
Totals	200	20-49	2-8	7-10	28	13	18	49
Notre Dan	ne (7 [.]	1)						
Player	min	fg-a	3fg-a	ft-a	reb	ast	pf	tp
Player Peters	<u>min</u> 30	fg-a 9-13	3fg-a 0-0	ft-a 3-3	reb 6	ast 0	pf 3	tp 21
Peters Bruszewski	30 33	9-13 3-4	0-0 0-0	3-3 0-0	6 4	0 0	3 4	21 6
Peters Bruszewski Diggins	30 33 37	9-13 3-4 7-17	0-0 0-0 3-5	3-3 0-0 3-6	6 4 5	0 0 5	3 4 2	21 6 20
Peters Bruszewski Diggins Novosel	30 33 37 31	9-13 3-4 7-17 2-6	0-0 0-0 3-5 0-1	3-3 0-0 3-6 2-2	6 4 5 3	0 0 5 1	3 4 2 0	21 6 20 6
Peters Bruszewski Diggins Novosel Mallory	30 33 37 31 35	9-13 3-4 7-17 2-6 3-4	0-0 0-0 3-5 0-1 2-2	3-3 0-0 3-6 2-2 2-2	6 4 5 3 4	0 0 5 1 10	3 4 2 0 0	21 6 20 6 10
Peters Bruszewski Diggins Novosel Mallory Achonwa	30 33 37 31 35 16	9-13 3-4 7-17 2-6 3-4 2-6	0-0 0-0 3-5 0-1 2-2 0-0	3-3 0-0 3-6 2-2 2-2 0-1	6 4 5 3 4 4	0 0 5 1 10 1	3 4 2 0 1	21 6 20 6 10 4
Peters Bruszewski Diggins Novosel Mallory Achonwa Turner	30 33 37 31 35 16 17	9-13 3-4 7-17 2-6 3-4 2-6 1-2	0-0 0-0 3-5 0-1 2-2 0-0 0-1	3-3 0-0 3-6 2-2 2-2 0-1 2-2	6 4 5 3 4 4 1	0 5 1 10 1	3 4 2 0 0 1 0	21 6 20 6 10 4 4
Peters Bruszewski Diggins Novosel Mallory Achonwa Turner Forr	30 33 37 31 35 16 17 0+	9-13 3-4 7-17 2-6 3-4 2-6 1-2 0-0	0-0 0-0 3-5 0-1 2-2 0-0 0-1 0-0	3-3 0-0 3-6 2-2 2-2 0-1 2-2 0-1 2-2 0-0	6 4 5 3 4 4 1 0	0 5 1 10 1 1 0	3 4 2 0 1 0	21 6 20 6 10 4 4 0
Peters Bruszewski Diggins Novosel Mallory Achonwa Turner Forr Braker	30 33 37 31 35 16 17	9-13 3-4 7-17 2-6 3-4 2-6 1-2	0-0 0-0 3-5 0-1 2-2 0-0 0-1	3-3 0-0 3-6 2-2 2-2 0-1 2-2	6 4 5 3 4 4 1 0 1	0 5 1 10 1	3 4 2 0 0 1 0	21 6 20 6 10 4 4
Peters Bruszewski Diggins Novosel Mallory Achonwa Turner Forr Braker Team	30 33 37 31 35 16 17 0+ 1	9-13 3-4 7-17 2-6 3-4 2-6 1-2 0-0 0-0	0-0 0-0 3-5 0-1 2-2 0-0 0-1 0-0 0-0	3-3 0-0 3-6 2-2 2-2 0-1 2-2 0-1 2-2 0-0 0-0	6 4 5 3 4 4 1 0 1 3	0 0 5 1 10 1 1 0 0	3 4 0 0 1 0 1	21 6 20 6 10 4 4 0 0
Peters Bruszewski Diggins Novosel Mallory Achonwa Turner Forr Braker	30 33 37 31 35 16 17 0+	9-13 3-4 7-17 2-6 3-4 2-6 1-2 0-0	0-0 0-0 3-5 0-1 2-2 0-0 0-1 0-0	3-3 0-0 3-6 2-2 2-2 0-1 2-2 0-1 2-2 0-0	6 4 5 3 4 4 1 0 1	0 5 1 10 1 1 0	3 4 2 0 1 0	21 6 20 6 10 4 4 0
Peters Bruszewski Diggins Novosel Mallory Achonwa Turner Forr Braker Team	30 33 37 31 35 16 17 0+ 1 200	9-13 3-4 7-17 2-6 3-4 2-6 1-2 0-0 0-0	0-0 0-0 3-5 0-1 2-2 0-0 0-1 0-0 0-0 5-9	3-3 0-0 3-6 2-2 2-2 0-1 2-2 0-1 2-2 0-0 0-0	6 4 5 3 4 4 1 0 1 3	0 0 5 1 10 1 1 0 0	3 4 0 0 1 0 1	21 6 20 6 10 4 4 0 0

FG Pct: Rutgers 40.8, Notre Dame 51.9. 3-PT FG Pct: Rutgers 25.0, Notre Dame 55.6. FT Pct: Rutgers 70.0, Notre Dame 75.0. Turnovers: Rutgers 20, Notre Dame 15. Blocked Shots: Rutgers 3 (Oliver 2), Notre Dame 3 (Peters 2). Steals: Rutgers 7 (Wheeler 4), Notre Dame 8 (Peters 4). Attendance: 9,149 (sellout).

scoring margin (+28.1), steals (14.1 spg.) and three-point percentage defense (.241), sixth in scoring offense (81.0 ppg.), assists (18.8 apg.) and turnover margin (+6.54) and seventh in rebounding margin (+10.4). These rankings are ironic for a Fighting Irish team that has no player ranking higher than 57th in any individual category.

- Notre Dame became the 32nd NCAA Division I program to record 700 wins, earning the landmark victory (91-47) vs. Loyola Marymount on Dec. 30 at the State Farm Holiday Hoops Classic in Seattle. The Fighting Irish are 711-306 (.699) over 34 seasons. Notre Dame celebrated another program
- milestone on Dec. 5 with its 1.000th all-time game (a 72-51 win over Purdue at Purcell Pavilion).
- Part of Notre Dame's success thus far can be traced to the improvement in two of its veterans, both of whom have exceeded her scoring output from last season by at least 50 percent. Junior guard Natalie Novosel (5.0 to 14.7) and senior forward Devereaux Peters (6.7 to 11.6) also are currently logging career-high scoring averages this year.

Other Notre Dame Notables

Notre Dame is among the nation's winningest programs during the past 15 seasons (1996-97 to present), ranking sixth with 365 victories. Notre Dame has ranked among the NOTE: through games of Feb. 16. top 20 in the nation

	ningest Teams -97 to present)
498	Connecticut
465	Tennessee
424	Duke
379	Louisiana Tech
367	Old Dominion
♦ 365	NOTRE DAME
361	Purdue
NOTE: the	where a strate of the state

in attendance each of the past 10 seasons. This year, the program is fifth in the NCAA attendance rankings with 8,516 fans per game, currently topping last year's singleseason school attendance record of 8,377. The Fighting Irish also have drawn 5,000-ormore fans to 157 of their last 159 home games, logging 16 Purcell Pavilion sellouts (most recently on Feb. 12 vs. Rutgers).

The Fighting Irish have become a regular fixture in the WNBA Draft in recent years, as seven Notre Dame players have been selected in the past decade. Charel Allen was the most recent Fighting Irish player to be chosen, going to the Sacramento Monarchs in the third round (43rd overall pick) of the 2008 WNBA Draft. Ruth Riley (San Antonio) was active in the league during the '10 season, helping the Silver Stars return to the playoffs for the fourth consecutive season. Three of Notre Dame's eight WNBA alums have won a total of four league championships - Riley won a pair of crowns with the Detroit Shock (2003 Finals MVP, 2006), Coquese Washington toiled for the 2000 Houston Comets, while Jacqueline Batteast was Riley's teammate on the 2006 title-winning squad in Detroit. For the fifth year in a row, the Fighting Irish

posted a perfect 100-percent Graduation Success Rate (GSR), according to figures released by the NCAA in October. What's

Notre Dame Athletic Media Relations

C112 Joyce Center, Second Floor Notre Dame, IN 46556 phone (574) 631-7516 // fax (574) 631-7941 Chris Masters, Associate Media Relations Director (WBB) masters.5@nd.edu // cell (574) 532-4166

Media Services

The official Notre Dame athletics web site contains schedules, rosters, updated statistics and some historical information from previous seasons. High-resolution color headshots and action photos of Fighting Irish players, coaches and staff are available upon request. Official Notre Dame athletics web site: http://www.UND.com

In-Season Interview Policy

All requests for Notre Dame player, coach or staff interviews must be made through Chris Masters and 24 hours' notice is appreciated. Please be aware that student-athletes' academic obligations always take precedence before any interview requests.

Media members also may speak to Fighting Irish team personnel before or after practice sessions. While most practices are open to the media, some may be closed at the coaching staff's discretion - contact Chris Masters for the latest practice schedule and availability.

On game days, no interviews will be granted with any Notre Dame player or coach prior to competition.

Credentials / Parking

Season credentials will be issued to all media covering the Fighting Irish on a regular basis. Please note - any Notre Dame men's basketball season credential also offers access to all Fighting Irish women's basketball games.

For single-game credentials, contact Chris Masters no later than 24 hours before tipoff. Credential requests may be submitted via phone, fax or e-mail. Passes will be left at the media will call entrance (Gate 8) of Purcell Pavilion.

Parking is free for all Fighting Irish women's basketball games in the large lot south of Purcell Pavilion. Due to construction near the arena, there are no designated parking lots or specific parking passes for media members.

Credentials remain the property of the University of Notre Dame and may be revoked at any time.

Game Notes

Notre Dame's game notes package is completed and made available on-line through the official Irish athletics web site during the season, usually at least one day prior to tipoff. Notre Dame's game notes are in Adobe PDF format and will be distributed via electronic means only (e-mail or web). Fax distribution is by request only.

Please contact Chris Masters if you wish to be added to the e-mail distribution list for Notre Dame's regular women's basketball releases.

Gameday Services

Gameday packages containing game notes, programs and other information will be available prior to all home contests. A pre-game meal also will be served in the Monogram Room media area (exit through stands above Gate 6 to right of press row, entrance on right after exiting outer concourse doors) beginning 75 minutes before tipoff.

A bank of statistics monitors is located on press row for the media's convenience. Final statistics books include an official NCAA box score and play-by-play. Telephone, copier and fax services are available on a first-come, firstserved basis. Purcell Pavilion also offers wireless Internet capability - check with Chris Masters for access.

Post-Game Interviews

Following each Notre Dame home game, Fighting Irish head coach Muffet McGraw and selected players, as well as the visiting head coach and selected players, will be available to speak with the media. Post-game press conferences are held in the Hammes Auditorium. located between Gates 1 & 2 on the first floor of Purcell Pavilion (exit court via Gate 1 ramp on opposite end of court from press row, go straight and turn right at the Notre Dame women's basketball office: auditorium entrance will be on your left).

Media members should submit player requests for post-game interviews to Chris Masters at the final media timeout of the second half.





	BIG	EAST	Ove	erall
	w	L	w	L
(2/2) Connecticut	12	0	25	1
♦(8/8) NOTRE DAME	11	1	22	4
(10/11) DePaul	11	1	24	3
(22/21) Marquette	8	4	20	5
(18/18) Georgetown	8	4	20	6
Louisville	7	5	16	10
(rv/22) St. John's	7	5	18	7
Rutgers	7	5	14	11
(21/20) West Virginia	6	6	20	6
Syracuse	6	6	18	7
Pittsburgh	5	7	13	12
Providence	4	8	11	13
Villanova	1	11	9	16
South Florida	1	11	10	16
Seton Hall	1	11	8	17
Cincinnati	1	11	8	16

BIG FAST Player of the Week

DIU LAJI I	
Nov. 22	Maya Moore, Connecticut
Nov. 29	Sugar Rodgers, Georgetown
Dec. 6	Kayla Alexander, Syracuse
Dec. 13	Maya Moore, Connecticut
Dec. 20	Keisha Hampton, DePaul
Dec. 27	Maya Moore, Connecticut
Jan. 3	Kayla Alexander, Syracuse
Jan. 10	Maya Moore, Connecticut
Jan. 17	Maya Moore, Connecticut
Jan. 24	Maya Moore, Connecticut
Jan. 31	Sugar Rodgers, Georgetown
Feb. 7	Maya Moore, Connecticut
Feb. 14	Skylar Diggins, Notre Dame

BIC EAST Erochman of the Wook

Bria Hartley, Connecticut
Bria Hartley, Connecticut
Shoni Schimmel, Louisville
Natalie Achonwa, Notre Dame
Bria Hartley, Connecticut
Shoni Schimmel, Louisville
Katherine Plouffe, Marquette
Shoni Schimmel, Louisville
Bria Hartley, Connecticut
Bria Hartley, Connecticut
Shoni Schimmel, Louisville
Stefanie Dolson, Connecticut
Stefanie Dolson, Connecticut

Upcoming BIG EAST Games

Saturday, February 19	
Notre Dame at Connecticut (@Storrs-BETV)	2:00p
 Providence at Cincinnati 	2:00p
 Louisville at South Florida 	2:00p
 West Virginia at Pittsburgh 	2:00p
 Villanova at Seton Hall 	2:00p
 Rutgers at Marquette 	3:00p
 Syracuse at St. John's 	3:00p
Sunday, February 20	
Georgetown at DePaul (ESPNU)	5:30p
Tuesday, February 22	
 Notre Dame at West Virginia (CBS C) 	7:00p
 Syracuse at Cincinnati 	7:00p
 Seton Hall at Connecticut 	7:00p
 Marquette at Providence 	7:00p
 St. John's at Villanova 	7:00p
Wednesday, February 23	
DePaul at Louisville	7:00p
 Pittsburgh at Georgetown 	7:00p
 South Florida at Rutgers 	7:30p

- indicates BIG EAST Conference game All times Eastern and subject to change



more, since Muffet McGraw became head coach in 1987, every Notre Dame women's basketball player who has completed her athletic and academic eligibility at the University has earned her bachelor's degree (a 62-for-62 success rate), with all four members of this year's senior class on target to earn their diplomas.

A Quick Look At Connecticut

The cast of characters may change, but the results remain the same, as second-ranked Connecticut is once again among the nation's elite teams. Although the Huskies had their NCAA-record 90-game winning streak snapped in late December, they have responded with a season-best 13-game run since that lone defeat.

Connecticut (25-1, 12-0) last played on Monday, dispatching No. 14/12 Oklahoma, 86-45 at the XL Center in Hartford. Senior forward Mava Moore dropped in a game-high 27 points to lead four Huskies in double figures, as Connecticut led from the opening tip to the final horn.

Moore, the reigning two-time national player of the year, leads the BIG EAST in scoring (24.2 ppg.), and also leads her team in rebounding (7.9 rpg.), assists (4.3 apg.), blocks (1.2 bpg.) and steals (2.4 spg.). Junior guard Tiffany Hayes is second in scoring (14.7 ppg.), while freshman guard **Bria Hartley** is third in scoring (12.3 ppg.) with a team-high .419 three-point percentage.

Head coach Geno Auriemma is in his 26th season at Connecticut with a 760-123 (.861) record, going 26-4 to date against Notre Dame.

The Notre Dame-Connecticut Series

Notre Dame and Connecticut will play for the 31st time in their series, with the Huskies holding a 26-4 edge over the Fighting Irish, including an active 10-game series winning streak. Connecticut also is 15-1 all-time at home (Storrs/Hartford) against Notre Dame, with the Fighting Irish earning their lone win to date over the Huskies in Storrs on Jan. 30, 2005 (65-59).

The Last Time Notre Dame And **Connecticut Met**

Kelly Faris scored a career-high 20 points, including a layup with 14.7 seconds left that allowed No. 2 Connecticut to escape with a 79-76 victory over No. 13 Notre Dame on Jan. 8, 2011, at Purcell Pavilion. Maya Moore added 31 points, eight rebounds and two blocks for the Huskies, whose victory was only their second by single digits this season.

Skylar Diggins missed two shots in the last five seconds for Notre Dame, including a lastditch three-pointer at the buzzer that sailed way beyond the basket. The loss snapped an eight-game winning streak for the Fighting Irish, whose only losses this year have been against ranked teams, and disappointed the 9,149 fans who came out despite a snowstorm that dumped more than two feet of snow on South Bend.

The Huskies picked up four fouls in the first two minutes of the game - including two on Tiffany Hayes - and never seemed in sync. But Faris kept UConn close, making a big layup and a three to tie the game midway through the second half after Notre Dame had matched its largest lead of the game at seven.

LAST IRISH GAME vs. CONNECTICUT

#2 Connecticut 79, #13/12 Notre Dame 76 January 8, 2011 Purcell Pavilion (Notre Dame, Ind.)

Connecticut (79)

Connecticut (79)									
Player	min	fg-a	3fg-a	ft-a	reb	ast	pf	tp	
Moore	36	11-21	2-6	7-7	8	1	4	31	
Dolson	27	2-6	0-0	4-4	9	2	3	8	
Hayes	27	4-9	0-2	3-4	4	4	4	11	
Hartley	34	3-9	1-5	0-0	4	5	3	7	
Faris	38	4-9	2-3	10-10	6	5	1	20	
Walker	19	0-1	0-0	2-2	1	0	3	2	
Dixon	17	0-2	0-1	0-0	1	0	0	0	
Buck	2	0-0	0-0	0-0	0	0	0	0	
Team					10				
Totals	200	24-57	5-17	26-27	43	17	18	79	
Notre Dan	no (76	3)							
Player	min	fg-a	3fg-a	ft-a	reb	ast	pf	tp	
Peters	34	5-13	0-0	7-8	11	2	3	17	
Bruszewski	22	4-9	0-0	0-0	6	1	3	8	
Diggins	37	5-18	0-4	6-6	4	5	4	16	
Novosel	32	6-15	0-2	4-7	5	5	0	16	
Mallony	33	2-5	2-3	0_0	1	1	1	6	

Diggins	37	5-18	0-4	6-6	4	5	4	16
Novosel	32	6-15	0-2	4-7	5	5	0	16
Mallory	33	2-5	2-3	0-0	1	1	1	6
Achonwa	22	3-11	0-1	3-4	8	2	2	9
Miller	1	0-0	0-0	0-0	0	0	1	0
Turner	4	1-3	0-1	0-0	0	0	1	2
McBride	14	1-1	0-0	0-0	2	1	3	2
Braker	1	0-0	0-0	0-0	0	0	0	0
Team					6			
Totals	200	27-75	2-11	20-25	43	17	18	76
Connecticu	ıt	41 38	_	79				
Notre Dam	е	41 35	-	76				

FG Pct: Connecticut 42.1, Notre Dame 36.0. 3-PT FG Pct: Connecticut 29.4, Notre Dame 18.2. FT Pct: Connecticut 96.3, Notre Dame 80.0. Turnovers: Connecticut 20, Notre Dame 14. Blocked Shots: Connecticut 4 (Moore, Dolson 2), Notre Dame 7 (Peters 4). Steals: Connecticut 8 (Hartley 4), Notre Dame 7 (Diggins, Mallory 2). Attendance: 9,149 (sellout).

Faris was 2 of 3 from three-point range and also made all 10 of her free throws.

Moore made back-to-back three-pointers to put UConn in front 67-64 with 7:29 to play. But the Huskies would go almost four minutes without scoring, and Natalie Novosel continued an impressive second half by capping an 8-0 run with a layup to give the Fighting Irish a 72-67 lead with 4:24 left.

The Huskies wouldn't lead again until Moore shook off a bump from Devereaux Peters and drilled a pull-up jumper with 50 seconds left.

Stefanie Dolson blocked one Novosel effort with 34 seconds left, but the gritty Fighting Irish guard put up another shot as she fell to the floor and it went in, giving Notre Dame a 76-75 lead with 30 seconds left. But Faris, who hadn't had a field goal in more than 10 minutes, made the critical layup, grabbing a deflected pass on a backdoor cut and just beating the Fighting Irish defense to the hoop.

After Diggins missed a short jumper, Dolson got the rebound and was fouled by Peters with three seconds left. The freshman, who had made all but two free throws this year, made both for the final margin.

The loss spoiled an outstanding effort by Novosel, who scored Notre Dame's last six points and all but two of her 16 in the second half. Diggins also had 16 and Peters had a doubledouble with 17 points and 11 rebounds, but she was held to just four points and three boards in the second half.

The Last Time Notre Dame And Connecticut Met At Gampel Pavilion

Connecticut got off to a near-perfect start,



showing there is a chasm between it and the rest of women's basketball.

Tina Charles scored 23 points and grabbed 13 rebounds to help the top-ranked Huskies rout No. 3 Notre Dame 70-46 on Jan. 16, 2010, at Gampel Pavilion in Storrs, Conn., for its 56th straight victory.

Maya Moore added 20 points for the Huskies, who had won every game during their streak to that point by double digits.

Devereaux Peters scored 12 to lead the Fighting Irish, who had been off to the secondbest start in school history. Notre Dame started 23-0 en route to the 2001 national title.

The Fighting Irish wore their alternate green road jerseys for a little extra luck, but before the sellout crowd settled into its seats, the Huskies were up 17-2 as four different players scored.

Ashley Barlow finally hit a jumper to end the five-minute scoreless drought for the Fighting Irish, but it wasn't nearly enough to stop the onslaught.

By the time Notre Dame scored consecutive baskets for the first time with 2:53 left in the half, the Fighting Irish trailed 36-14. UConn led 42-19 at the break with Charles scoring 17 points.

Other Notre Dame-Connecticut Series Tidbits

- All four of Notre Dame's wins in the series have come since the start of the 2000-01 season
- This will mark the 10th time both teams have been ranked in the top 10 of the Associated Press poll at tipoff, with the Fighting Irish earning three of their four series wins to date in these top-10 matchups.
- Saturday's game also will be the 20th time in ٠ the 31-game series that both teams will be ranked at tipoff. At least one team has been ranked in every game of the series.
- Notre Dame's last win in the series (65-59 at Gampel Pavilion on Jan. 30, 2005) snapped Connecticut's 112-game BIG EAST regularseason home winning streak.
- Connecticut is one of the 12 other former or current NCAA champions Notre Dame has faced in its history. The Irish are 27-80 (.252) all-time against schools that have hoisted the hardware (either before or after they won the title), with records of .500 or better against USC (7-2), North Carolina (2-1) and Texas (1-1).
- Connecticut is one of three BIG EAST Conference opponents to hold a series edge over Notre Dame, leading the Irish, 26-4. The only other league foes with winning records vs. Notre Dame are Rutgers (16-11) and DePaul (18-15; ND leads 6-4 since Blue Demons joined BIG EAST in 2005-06).
- Since the start of the 1998-99 season. Connecticut has lost by 15-plus points seven times, with nearly half (three) of those losses coming to Notre Dame (twice in 2000-01, once in 2003-04).
- With four victories over the Huskies, Notre Dame is one of five teams in the nation to defeat Connecticut at least four times in the past 16 seasons (1995-96 to present). During that stretch, the only programs with more wins over the Huskies than the Fighting Irish

4

Notre Dame In the Polls

Associated Press Poll

					National			
Notre Dame in the Polis								
Associated Press	s Poll				I Polls			
				s Ranked	0			
Week	Points	Rank	10-11	All Time	5			
Oct. 29, 2010 (Pre) 560	12	1	198				
Nov. 15, 2010	575	12	2	199				
Nov. 22, 2010	338	18	3	200				
Nov. 29, 2010	338	16	4	201	L			
Dec. 6, 2010	313	18	5	202	\backslash			
Dec. 13, 2010	341	17	6	203				
Dec. 20, 2010	365	17	7	204				
Dec. 27, 2010	376	16	8	205				
Jan. 3, 2011	486	13	9	206				
Jan. 10, 2011	529	12	10	207				
Jan. 17, 2011	587	11	11	208				
Jan. 24, 2011	641	9	12	209				
Jan. 31, 2011	702	8	13	210				
Feb. 7, 2011	719	8	14	211				
Feb. 14, 2011	729	8	15	212				
SEASON HIGHS	729	8	15*	73*				

ESPN/USA Today/WBCA Coaches' Poll

			Weeks	s Ranked
Week	Points	Rank	10-11	All Time
Nov. 2, 2010 (Pre)	419	12	1	190
Nov. 16, 2010	451	12	2	191
Nov. 23, 2010	265	16	3	192
Nov. 30, 2010	279	16	4	193
Dec. 7, 2010	238	18	5	194
Dec. 14, 2010	294	16	6	195
Dec. 21, 2010	316	15	7	196
Dec. 28, 2010	333	(tie) 14	8	197
Jan. 4, 2011	410	12	9	198
Jan. 11, 2011	431	12	10	199
Jan. 18, 2011	481	10	11	200
Jan. 25, 2011	503	9	12	201
Feb. 1, 2011	548	8	13	202
Feb. 8, 2011	560	8	14	203
Feb. 15, 2011	567	8	15	204
SEASON HIGHS	567	8	15*	35*

* = current streak of poll appearances

are Tennessee (nine) and Rutgers (six).

- Notre Dame sophomore guard Skylar Diggins and Connecticut sophomore guard Kelly Faris finished 1-2 in the 2009 Indiana Miss Basketball voting and were teammates on the 2009 Indiana All-Star Team that swept a two-game series from its Kentucky counterpart.
- Diggins also was a teammate of Connecticut juniors guards Caroline Doty and Tiffany Hayes on the White Team at the 2007 USA Basketball Youth Development Festival in Colorado Springs. The trio helped the White squad to a 5-0 record and the gold medal that weekend
- Notre Dame freshman forward Natalie Achonwa and Connecticut senior forward Mava Moore were two of the three NCAA Division I players (along with Gonzaga's Janelle Bekkering) to compete at the 2010 FIBA World Championships back in September in the Czech Republic. Achonwa and Bekkering suited up for Team Canada which placed 12th (Achonwa averaged 4.6 ppg. and 3.9 rpg. in eight games at the tournament), while Moore was part of the rotation for the United States squad, which was led to a gold medal by Connecticut head coach Geno Auriemma.
- The two head coaches Notre Dame's Muffet McGraw and Connecticut's Geno Auriemma - have more than a few con-

Associated Press Poll

	ebruary 14, 2011: Poll #15			
• [Team (First-Place Votes)	Rec	Pts	LP
1	◆Baylor (24)	23-1	982	1
2	◆Connecticut (15)	24-1	972	2
3	Stanford (1)	22-2	918	
3 4 5	Tennessee	24-2	881	3 4 6
5	Texas A&M	21-2	838	6
6 7	Xavier	21-2	776	7
7	Duke	23-2	755	75
8	NOTRE DAME	22-4	729	8
9	♦UCLA	21-2	679	9
10	♦DePaul	23-3	638	10
11	Michigan State	22-3	609	11
12	North Carolina	22-4	510	13
13	Miami (Fla.)	22-3	504	20
14	Oklahoma	18-6	447	14
15	Florida State	20-5	428	19
16	Maryland	20-5	355	12
17	Wisconsin-Green Bay	24-1	354	18
18	♦Georgetown	20-6	338	16
19	♦Kentucky	19-6	303	15
20	Iowa State	17-7	179	22
21	♦West Virginia	20-6	170	17
22	♦Marquette	19-5	156	21
<u>23</u>	Penn State	21-6	138	23
24	Marist	22-2	106	25
25	♦Gonzaga	22-4	52	_
Oth	pers Receiving Votes: Jowa 40	Houston	38 Ge	oraia

Others Receiving Votes: Iowa 40, Houston 38, Georgia 34, Georgia Tech 19, Louisiana Tech 17, Temple 16, +St. John's 10, Boston College 3, Vanderbilt 3, BYU 2, Princeton 1

ESPN/USA Today/WBCA Coaches' Poll

• F	ebruary 15, 2011: Poll #15			
	Team (First-Place Votes)	Rec	Pts	LP
1	◆Baylor (18)	24-1	762	1
2	Connecticut (13)	25-1	756	2
3	Stanford	22-2	711	3
4	Tennessee	24-2	680	
4 5 6	Texas A&M	21-3	626	4 5 6
6	Xavier	21-2	625	6
7	Duke	23-2	588	7
7 8	NOTRE DAME	22-4	567	7 8
9	♦UCLA	21-2	541	9
10	Michigan State	22-3	466	13
11	♦DePaul	23-3	456	14
12	Florida State	20-5	404	15
13	North Carolina	22-4	402	10
14	Wisconsin-Green Bay	24-1	344	16
15	Oklahoma	18-7	326	12
16	Miami (Fla.)	22-3	323	21
17	Maryland	20-5	315	11
18	♦Georgetown	20-6	238	17
19	♦Kentucky	19-6	208	18
<u>20</u>	♦West Virginia	20-6	139	19
21	♦Marquette	19-5	105	22
22	♦St. John's	17-7	103	25
23	Iowa State	17-7	99	20
24	Marist	23-2	95	24
25	Penn State	21-6	59	23
011	and Deschular Materia AO and	44 1	- 00 11	

Others Receiving Votes: +Gonzaga 44, Iowa 22, Houston 22, Louisiana Tech 16, Georgia Tech 9, Georgia 7, ◆Louisville 4, Northern Iowa 4, ◆Rutgers 3, Middle Tennessee 3, **Syracuse 2**, Arkansas-Little Rock 1.

LP = last poll

♦ = 2010-11 Notre Dame opponent



fighting irish women's basketball 2010-11

Connecticut Series



Connecticut Leads Series 26-4

00111100		01100	
Date	Site	Result	Score
1/18/96	Notre Dame	L	64-87
2/24/96	Storrs	L	79-86
3/5/96	Storrs ¹	L	54-71
2/9/97	Storrs	L	49-72
3/4/97	Storrs ¹	L	77-86
12/6/97	Notre Dame	L	59-78
2/21/98	Storrs	L	61-73
3/2/98	Piscataway, N.J. ²	L	53-73
12/8/98	Notre Dame	L	81-106
3/2/99	Piscataway, N.J. ¹	L	75-96
2/26/00	Hartford	L	59-77
1/15/01	Notre Dame	W	92-76
3/6/01	Storrs ¹	L	76-78
3/30/01	St. Louis, Mo. ³	W	90-75
1/21/02	Hartford	L	53-80
1/20/03	Notre Dame	L	52-73
2/23/03	Storrs	L	59-77
1/13/04	Notre Dame	W	66-51
1/12/05	Notre Dame	L	50-67
1/30/05	Storrs	W	65-59
3/7/05	Hartford ²	L	54-67
2/19/06	Notre Dame	L	64-79
3/5/06	Hartford ^₄	L	60-71
1/27/07	Storrs	L	47-64
1/27/08	Notre Dame	L	64-81
2/22/09	Hartford	L	66-76
1/16/10	Storrs	L	46-70
3/1/10	Notre Dame	L	51-76
3/8/10	Hartford ²	L	44-59
1/8/11	Notre Dame	L	76-79

1 = BIG EAST Championship (championship game) 2 = BIG EAST Championship (semifinal) 3 = NCAA Women's Final Four (national semifinal)

4 = BIG EAST Championship (quarterfinal)

Series Scoring	Total	Average
Notre Dame	1,886	62.9
Connecticut	2,263	75.4

Current Win Streak: Connecticut - 10 games Muffet McGraw vs. Connecticut: 4-26 Geno Auriemma vs. Notre Dame: 26-4 McGraw vs. Auriemma: Auriemma leads 26-4 ND Biggest Win: 16 (92-76 on 1/15/01) UCONN Biggest Win: 27 (80-53 on 1/21/02) ND Longest Win Streak: 1, four times (MR: 2005) UCONN Longest Win Streak: 11 (1996-2000)

THE TALE OF THE TAPE

	ND	UCONN
Overall/BIG EAST record	22-4/11-1	25-1/12-0
AP/ESPN-USA Today poll	8/8	2/2
SCORING	01.0	70.4
Points scored per game Points allowed per game	81.0 52.9	79.4 49.5
Field goal percentage	.493	.509
Three-point percentage	.343	.361
Free throw percentage	.715	.774
REBOUNDING Rebounds per game Opponent rebs. per game Rebounding margin	42.0 31.6 +10.4	42.8 28.5 +14.3
OTHER Assists per game Turnovers per game Assist/turnover ratio Blocked shots per game Steals per game	18.8 17.2 1.09 4.6 14.1	19.7 15.4 1.28 4.6 9.6



nections. Both are from the Philadephia metro area (McGraw from West Chester, Auriemma from Norristown), both cut their coaching teeth at Saint Joseph's under current Ohio State head coach Jim Foster (McGraw replaced Auriemma on Foster's staff in 1980 when Auriemma left to take an assistant position at Virginia), and both currently serve on the Board of Directors of the Women's Basketball Coaches Association (WBCA) -Auriemma as president and McGraw as NCAA Division I Legislative Chair. And as of June 2011, both will be members of the Women's Basketball Hall of Fame, with McGraw chosen for induction later this year.

Peaking When It Counts

When the regular season enters its stretch run in the month of February, Notre Dame historically seems to raise its level of play. Since joining the BIG EAST Conference in 1995-96, the Fighting Irish are 91-25 (.784) in February games, including a 52-5 (.912) mark at home.

In the 24-year Muffet McGraw era (1987-present), the Fighting Irish are 139-40 (.777) in the month of February, including a 74-11 (.871) home record. In that time, Notre Dame has not had a losing February, and only once did the Fighting Irish end the month at .500 (4-4 in 1988-89, McGraw's second season in South Bend).

Celebrating The Bicentennial

With a 199-61 (.765) all-time record in BIG EAST Conference regular season play, Notre Dame is poised to become just the third BIG EAST school to record 200 regular season conference wins, joining Connecticut (378) and Villanova (249) in that elite company.

What makes Notre Dame's upcoming feat even more impressive is the fact the Fighting Irish have reached their bicentennial in less than 16 seasons (1995-96 to present), while both Connecticut and Villanova were charter members of the BIG EAST when it debuted women's basketball competition in 1982-83 -13 seasons before Notre Dame came aboard. Another charter member (Providence) is fourth all-time with 195 BIG EAST victories.

The Fighting Irish also rank second in conference history with a .765 winning percentage, trailing only Connecticut (.817) and joining the Huskies as the only programs in BIG EAST history (current or former) to have won at least 70 percent of their conference games (Rutgers is third at .696).

Century City

The current Notre Dame senior class (Becca Bruszewski, Brittany Mallory, Devereaux Peters) is closing in on a collective career milestone, with the trio having led the Fighting Irish to a 98-28 (.778) record since they arrived on campus in 2007-08.

Only five senior classes in program history have registered 100 wins in their four-year tenures, led by the 2000-01 national championship seniors (Imani Dunbar, Meaghan Leahy, Niele Ivey, Ruth Riley and Kelley Siemon), who amassed 109 victories from 1997-2001 (Ivey was a fifth-year senior in '00-01, following a knee injury five games into her rookie season of '96-97).

The other 100-win Notre Dame classes came in 1998-99 (102 wins), 1999-2000 (106 wins), 2001-02 (107 wins) and 2002-03 (102 wins).

It should be noted that both Mallory and Peters have the option to return for a fifth year of eligibility next season, after both suffered knee injuries early in the 2008-09 campaign.

Twenty Questions

Notre Dame reached the 20-win mark for the 17th time in the past 18 seasons with its 76-68 victory at South Florida on Feb. 5. The Fighting Irish now have registered 20-or-more wins 21 times in the 24-year Muffet McGraw era and 25 times in the program's 34-year history.

McGraw herself has coached 23 20-win seasons (adding in two during her five-year tenure at Lehigh from 1982-87), tying her for ninth all-time among NCAA Division I coaches.

Conference Call

For the 15th time in its 16-year membership in the BIG EAST Conference. Notre Dame has posted double-digit league wins. With the exception of 2005-06 (when they went 8-8), the Fighting Irish have never posted fewer than 10 BIG EAST wins in a season, finishing among the top four in the conference 12 times in their first 15 seasons in the league.

Taking it a step further, Notre Dame has registered double-digit conference wins in 21 of head coach Muffet McGraw's 24 seasons under the Golden Dome, with the only other exceptions coming in 1987-88 (her first season when the Fighting Irish went 7-3 in the nowdefunct North Star Conference) and 1991-92 (when Notre Dame went 8-4 in the Midwestern Collegiate Conference/Horizon League, then won three in a row at the conference tournament to earn the program's first-ever NCAA Championship berth, despite a losing overall record of 14-16, becoming the first school ever to pull off that feat).

The Rare Air Up There

For the third consecutive week (and the first time since Dec. 9, 2002), both Notre Dame basketball teams are ranked in the top 10 of their respective Associated Press polls. The Fighting Irish women are ranked eighth this week, while Mike Brey's men also check in at No. 8.

Notre Dame is one of only two schools in the country with matching top-10 basketball programs, along with Duke (No. 7 women/No. 5 men).

If you want to go one further, this marks the first time in Notre Dame athletics history that both Fighting Irish basketball teams AND the Notre Dame hockey team are ranked in the top 10 at the same time (the Fighting Irish icers currently stand eighth in the nation).

The Five-Finger Discount

Notre Dame comes into Saturday's game ranked third in the nation in steals with 14.1 thefts per game. The Fighting Irish also have recorded double-digit steals in 19 games this season, including four contests with 20-plus steals.

Highlighting this year's takeaway brigade for Notre Dame was a school-record 36-steal per-

Sunday Monday

Tuesday

Wednesday

Thursday

Friday Saturday

Day of the Week

10-11

Tren

Spi

2-0

3-0

4-1

1-1

2-0

formance in the season-opening victory against New Hampshire on Nov. 12 at Purcell Pavilion. The Fighting Irish followed that up three days later with 26 thefts in a win over Morehead State, and also logged 24 steals at Valparaiso (Dec. 2) and 23 steals against IUPUI (Nov. 26).

≬∏ ∏ ╬╣*ᢓ*¯║∏₄∇╷╢

Prior to this season, Notre Dame had posted 23 steals in a game just seven times in the first 33 years of the Fighting Irish women's basketball program (and only three games with 25-plus steals in that time, none since a then-record tying 29 steals at Saint Louis on Jan. 31, 1991).

Individually, Notre Dame has 11 different players with double-digit steals this season (four with at least 50 thefts), led by senior guard **Brittany Mallory**, who has collected a team-high 2.3 steals per game (sixth in the BIG EAST).

Helping Hands

Notre Dame also enters Saturday's game ranked sixth in the country in assists (18.8 apg.), having dished out at least 20 assists in 13 games this season.

Further illustrating the Fighting Irish giving spirit, Notre Dame has assisted on 62.8 percent of its baskets this season, with 489 assists on 779 field goals.

At the head of the Fighting Irish assist company is sophomore **Skylar Diggins**, who has adapted well to her role as Notre Dame's primary point guard, ranking fifth in the BIG EAST Conference at 4.8 assists per game, and 13th in the league with a 1.39 assist/turnover ratio. She also has handed out at least five assists in 17 games this season, after tallying seven five-assist games during her entire freshman campaign.

Sharp Shooters

Notre Dame also ranks second in the nation with a .493 field goal percentage, shooting 50 percent or better from the floor in 15 games this season, and at least 45 percent in 22 outings.

Notre Dame also has seen a recent rise in its three-point shooting numbers. During the past 17 games, the Fighting Irish are connecting at a 39.5 percent clip (62-of-157) from beyond the arc. Compare that with the first nine contests of the season, when Notre Dame had a .269 (29-of-108) three-point percentage.

National Leaders

Notre Dame ranks among the top 10 in the nation in eight categories according to Monday's NCAA statistics report — second in field goal percentage (.493); third in scoring margin (+28.1 ppg.), steals (14.1 spg.) and three-point field goal percentage defense (.241); sixth in scoring offense (81.0 ppg.), assists (18.8 apg.) and turnover margin (+6.54); and seventh in rebounding margin (+10.4 rpg.).

In addition, Notre Dame ranks in the top 15 in the NCAA in 11 of a possible 17 categories (not counting won-loss percentage), adding in scoring defense (12th, 52.9 ppg.), field goal percentage defense (13th, .345) and assist/ turnover ratio (14th, 1.09).

Yet for all of these high team statistical marks, no Fighting Irish individual ranks higher

than No. 57 in any single category — sophomore guard **Skylar Diggins** is 57th in the nation in assists (4.8 apg.).

High Octane Offense

Behind one of the nation's top 10 scoring offenses (81.0 ppg., sixth as of Monday), Notre Dame is moving into uncharted territory in the school's record books.

The Fighting Irish have scored 90 points in a game in eight contests this season, setting a new school record for 90-point games in a season (the previous mark was seven, set on three occasions - 1996-97, 1998-99 and 2007-08).

Notre Dame also has set a new school record with nine wins by at least 35 points, more than doubling the previous program standard of four 35-point victories set in 2008-09.

What's more, the Fighting Irish have won 12 games by at least 30 points, topping the school record of 10 30-point victories, which was set during the program's 2000-01 national championship season.

Last year, Notre Dame averaged 77.2 points per game, the fifth-highest single-season scoring average in school history, and best since the Fighting Irish logged a school-record 81.0 ppg. mark in 1998-99.

Glass Houses

One of Notre Dame's greatest areas of improvement this season has been in the rebounding column, where the Fighting Irish are averaging 42.0 caroms per game, up more than two rebounds from last year's total at this time (39.8 rpg.) and good enough for third in the BIG EAST.

Notre Dame also is giving up just 31.6 rebounds per game, nearly five caroms better than last year at this time (36.3 rpg.) and placing second in the conference.

With a +10.4 rpg. margin this season, the Fighting Irish rank third in the BIG EAST and seventh in the country as of Monday.

What's more, Notre Dame has outrebounded its opponent by double digits in 14 games this season, including eight games in which the Fighting Irish posted rebound margins of +15 or better, topped by a season-high +42 mark (66-24) on Jan. 2 against Southeast Missouri State at Purcell Pavilion.

Everyone Gets Into The Act

The Fighting Irish have spread the wealth so far this season, with six different players leading the team in scoring in at least one game thus far, with four different 20-point scorers along the way.

Notre Dame also has seen no fewer than eight different players claim team-high rebounding and assist honors at some point this year.

Missed It By That Much

Notre Dame may hold a 22-4 record coming into Saturday's game, but the Fighting Irish are oh-so-close to owning a much better mark, with all four losses coming to top-15 oppo-

Time of Game	
Day games (before 6 p.m local time)	12-2
Night games (6 p.m. or later local time)	10-2
Location	
Home games	14-2
Road games	6-2
Neutral site games	2-0
Halftime score	
Leading at the half	21-0
Tied at the half	0-2
Trailing at the half	1-2
Individual scoring	
Two or fewer double-figure scorers	0-1
Thursdalla Courses	71

Two or fewer double-figure scorers	0-1
Three double-figure scorers	7-1
Four double-figure scorers	11-2
Five or more double-figure scorers	4-0

Rebounding margin

Grab more rebounds than opponents	21-1
Grab same number of rebounds	0-1
Grab fewer rebounds than opponents	1-2

Field goal shooting

i iciu goui shooting	
Higher pct. than opponent	21-2
Lower pct. than opponent	0-2
Same pct. as opponent	1-0
Shoot 45% or better	21-1
Shoot less than 45%	1-3
Hold opponent under 40%	18-1

Free throw margin

Make more free throws	20-0
Make same number of free throws	0-0
Make fewer free throws	2-4

Turnovers

19-1
1-0
2-3

Miscellaneous

Vs. Top 25 (AP or ESPN/USA Today polls)	3-4
On commercial television	3-2
In white jerseys	13-1
In alternate white jerseys (green trim)	1-1
In alternate white jerseys (pink trim)	1-0
In blue jerseys	7-2
In green jerseys	0-0

Margin of Victory

1-5 points	0-3
6-10 points	2-0
11-15 points	1-1
16-20 points	2-0
21+ points	17-0
In overtime games	0-1

Conference Affiliation

America East	1-0
Atlantic Coast	1-0
BIG EAST	11-1
Big Ten	1-0
Big 12	0-1
Horizon League	2-0
Missouri Valley	1-0
Ohio Valley	2-0
Pac-10	0-1
Southeastern	0-1
Summit League	1-0
West Coast	2-0

Month	
November	5-2
December	6-1
January	7-1
February	4-0
March	0-0





Quick Facts

Notre Dame Quick Facts

Official Name: University of Notre Dame
Location: Notre Dame, Ind.
Enrollment: 8,363 (undergraduate) / 11,731 (overall)
Founded: 1842
Colors: Gold and Blue
Nickname: Fighting Irish
School Fight Song: Notre Dame Victory March
Conference: BIG EAST
Arena: Purcell Pavilion at the Joyce Center (cap. 9,149)
President: Rev. John I. Jenkins, C.S.C.
Provost: Thomas G. Burish
Executive Vice President: John Affleck-Graves
NCAA Faculty Representative: Patricia Bellia
Director of Athletics: Jack Swarbrick
Senior Deputy Athletics Director/SWA: Missy Conboy
Associate Athletics Director (WBB): Jill Bodensteiner
Head Coach: Muffet McGraw (Saint Joseph's (Pa.) '77)
Record: 635-248 (.719) - 29th season
At Notre Dame: 547-207 (.725) - 24th season
At Purcell Pavilion: 276-54 (.836)
Associate Head Coach:
Jonathan Tsipis (North Carolina '96) - 8th season
Associate Coach:
Carol Owens (Northern Illinois '90) - 11th season
Assistant Coach:
Niele Ivey (Notre Dame '00) - 4th season
Coordinator of Basketball Operations:
Stephanie Menio (Pittsburgh '04) - 6th season
Associate Director of Operations & Technology:
Angie Potthoff (Penn State '97) - 6th season
Administrative Assistant: Tinia Scott
Athletic Trainer: Anne Marquez
Strength & Conditioning Coach: Craig Cheek
Academic Counselor: Chad Grotegut
Equipment Manager: Kathy Speybroeck
Student Managers:
Stephen Lauria (Sr., Staten Island, N.Y.)
Brian Monson (Sr., Rochester, Minn.)

Women's Basketball History

34th Season: 1st game, Dec. 3, 1977 vs. Valparaiso (W, 48-41) All-Time Record: 711-306 (.699) **Record At Purcell Pavilion:** 34th season, 353-88 (.800) Record In The BIG EAST (regular season): 16th season, 199-61 (.765) Conference/Membership Affiliations: AIAW D-III independent (1977-78 through 1979-80) AIAW D-I independent (1980-81) NCAA D-I independent (1981-82 through 1982-83) North Star (1983-84 through 1987-88) *Midwestern Collegiate (1988-89 through 1994-95) BIG EAST (1995-96 to present) Regular-Season Conference Championships (8): North Star - 1985, 1986 *Midwestern Collegiate - 1989, 1990, 1991, 1994, 1995 BIG EAST - 2001 **Conference Tournament Championships (5):** North Star - N/A *Midwestern Collegiate - 1989, 1990, 1991, 1992, 1994 BIG EAST - None NCAA Championship Appearances (17): National Champion - 2001 Final Four - 1997, 2001 Elite 8 - 1997, 2001 Sweet 16 - 1997, 1998, 2000, 2001, 2003, 2004, 2008, 2010 Berths - 1994, 1996-2010 **Consecutive NCAA Championship Appearances:** 15 (1996-present) NIT Appearances (4): 1986 (3rd place), 1989 (7th place), 1991 (8th place), 1995 (3rd place) **Consecutive Postseason Appearances:** 17 (1994-present); 16 NCAAs, 1 NIT * - now known as the Horizon League



nents by an average margin of just 5.5 points per game (three by single digits and the fourth by 11 points).

What's more, Notre Dame led inside the final 30 seconds of regulation in two of those losses (No. 15 UCLA, also at the end of the first overtime; No. 2 Connecticut), and the Fighting Irish also had a possession to tie the game in the final 30 seconds at No. 9/10 Kentucky.

The fourth loss (at No. 2/3 Baylor) saw Notre Dame battle to within six points (65-59) with five minutes remaining and have a look at a three-pointer to halve the margin further on their next possession, but the shot rattled out and the Lady Bears managed to put the game away with nine free throws (despite making only one field goal during the final 8:23).

Diggins Named BIG EAST Player Of Week

Sophomore guard **Skylar Diggins** was named the BIG EAST Conference Player of the Week on Monday afternoon, becoming the first Fighting Irish player in four seasons to be named the conference's Player of the Week. **Charel Allen** was the last Notre Dame cager to collect the honor on Feb. 12, 2007. With the selection, Notre Dame ties Providence for the secondmost weekly player awards in BIG EAST history with 69 honors (39 Players of the Week, 30 Freshmen of the Week).

A two-time BIG EAST Weekly Honor Roll selection in addition to this week's Player of the Week citation, Diggins averaged 17.0 points, 6.0 assists, 5.5 rebounds and 2.5 steals per game last week, as Notre Dame stretched its winning streak to a season-high nine games with home victories over Seton Hall (89-38) and Rutgers (71-49). Diggins shot 52.4 percent from the floor (60 percent from three-point range) in those two contests while also recording at least five points, five rebounds and five assists.

On Feb. 8 against Seton Hall, she packed the stat sheet with 14 points, seven assists, a game-high six rebounds and a season-high five steals with a near-perfect shooting night (4-4 FG, 6-7 FT). Four days later against Rutgers, Diggins tallied 20 points (including 3-of-5 three-pointers), five assists and five rebounds, and had a hand in 13 of Notre Dame's points (eight points, two assists) during a 16-4 second-half run that clinched the victory.

Diggins Makes Naismith Midseason List

Also on Monday, sophomore guard **Skylar Diggins** earned a place on the Naismith Trophy Midseason Top 30 List, according to an announcement by the Atlanta Tipoff Club. The Naismith Trophy, which is presented annually to the nation's top player, compiled its midseason candidates based upon individual performance and team results during the 2010-11 season to date.

It's the second midseason national award candidate list that Diggins has made, following her place on the John R. Wooden Award chart last month, and like that rundown, she is one of only three sophomores to be tapped for the designation along with Baylor's **Brittney Griner** and Georgetown's **Sugar Rodgers**.

2010-11 Notre Dame Top Bench Sco

╡║<u>┣</u>╏╏┋<u>┚║╿</u>╡╿╻╽╏

Player	Points	Opponent/Date
Kayla McBride	20	vs. Loyola Marymount, 12/30/10
Kayla McBride	17	SE Missouri State, 1/2/11
Natalie Achonwa	14	at South Florida, 2/5/11
Kayla McBride	14	Louisville, 1/12/11
Natalie Achonwa	14	Creighton, 12/11/10
Erica Solomon	14	Wake Forest, 11/27/10
Kayla McBride	14	Morehead State, 11/15/10
Natalie Achonwa	13	Syracuse, 2/1/11
Natalie Achonwa	13	at Providence, 12/8/10
Natalie Achonwa	12	Seton Hall, 2/8/11
Natalie Achonwa	12	at Marquette, 1/5/11
Natalie Achonwa	12	at Valparaiso, 12/20/10
Natalie Achonwa	12	Purdue, 12/5/10
Erica Solomon	12	IUPUI, 11/26/10
Erica Solomon	11	at Providence, 12/8/10
Natalie Achonwa	11	Wake Forest, 11/27/10
Kayla McBride	11	UCLA, 11/18/10
Erica Solomon	11	New Hampshire, 11/12/10
Ariel Braker	10	IUPUI, 11/26/10
Natalie Achonwa	10	Morehead State, 11/15/10
Kaila Turner	10	Morehead State, 11/15/10
Game-high scorers in italic	s	

Novosel Is Just Plain Nasty

Nicknamed "Nasty" for her playmaking abilities, junior guard **Natalie Novosel** is rapidly making a strong case as one of the most improved players in the BIG EAST Conference, if not the entire country.

The Lexington, Ky., native currently leads the Fighting Irish (and ranks ninth in the league) in scoring at 14.7 points per game, nearly tripling her offensive output from a season ago. She also has scored at least

20 points in a game four times this year (after coming into the campaign with a career single-game high of 19 points) and has scored in double figures 22 times after doing so a total of 14 times in her first two seasons <u>combined</u> at Notre Dame.

Natalie Novosel Season Improvement		
	09-10	<u>'10-11</u>
PPG	5.0	14.7
10p gms	5	22
20p gms	0	4
3-pt FGM	7	20
FG%	.428	.482
3FG%	.350	.364
FT%	.786	.791
RPG	2.2	3.9
APG	1.7	2.1
SPG	1.3	2.0

In addition, Novosel added some hardware to her personal trophy

case as well, taking home Most Valuable Player honors at the WBCA Classic, earning a spot on the State Farm Holiday Hoops Classic All-Tournament Team and also garnering a place on the Nov. 29 BIG EAST Weekly Honor Roll.

Thus, it's no surprise that ESPN.com's **Graham Hays** tweeted the following comment after Novosel's career-high 27 points (8-11 FG, 2-2 3FG, 9-9 FT) vs. Gonzaga in a 70-61 Fighting Irish win on Dec. 29 in Seattle:

"Is **Natalie Novosel** the most improved player in the nation? Gotta be on the short list."

Peters Showing Her Own Dev-elopment

If Novosel is among the nation's most improved players, senior forward **Devereaux Peters** can't be far behind. The veteran frontliner is playing some of the best basketball of her career this season, putting a pair of knee injuries and three surgeries well in the rearview mirror.

A three-time BIG EAST Weekly Honor Roll selection, Peters currently is averaging career highs of 11.6 points per game (26th in the BIG

perlatives

(BIG EAS)

Fa

EAST) and 7.1 rebounds per game (10th), along with a .588 field goal percentage (third), 1.5

blocks per game (tiedsixth), 2.0 steals per game (tied-12th) and a career-high .762 free throw percentage.

Peters' numbers in BIG EAST play are even more eye-popping, as she ranks among the top five in the league in field goal percentage (second - .620), rebounding (second - 7.9 rpg.) and blocks (fifth

Devereaux Peters Season Improvement '09-10 '10-11 PPG 6.7 11.6 10p gms 6 16 20p gms Ο 3 Dbl-Dbl 0 6 FG% .482 .588 .550 FT% .762 RPG 5.6 7.1 APG 1.1 1.8 SPG 1.4 2.0 BPG 1.2 1.5

- 1.8 bpg.), while ranking 12th in scoring (13.6 ppg.). She also is second in the BIG EAST with four double-doubles in 12 conference games to date.

Like Novosel, Peters regularly has been pulling in accolades this season, earning a spot on the WBCA Classic All-Tournament Team and garnering MVP honors at the State Farm Holiday Hoops Classic in Seattle. During the latter tournament on Dec. 29-30, she averaged 13.0 points, 8.0 rebounds, 2.5 steals and 2.5 blocks per game with a .684 field goal percentage (13-of-19) in wins over Gonzaga and Loyola Marymount.

That tournament effort has been the cornerstone of Peters' post-Christmas surge. In the past 14 games, the Chicago native is averaging 13.7 points and 8.6 rebounds with six doubledoubles and a .621 field goal percentage (82of-132).

Peters Is Secretary Of Defense

One of the key factors in Notre Dame's defensive resurgence this season, senior forward **Devereaux Peters** is one of only two players in the BIG EAST to rank among the top 15 in the conference in its three major defensive categories (rebounds, blocks, steals).

Peters currently is 10th in the league in rebounding (7.1 rpg.), while tying for sixth in blocks (1.5 bpg.) and 12th in steals (2.0 spg.).

The only other player in the BIG EAST that has shown similar defensive prowess this season is Connecticut's **Maya Moore**.

Peters Adds Griner To SWAT Team

Senior forward **Devereaux Peters** has made a living as a shot blocking presence in the paint for Notre Dame throughout her career, with her 6-foot-2 frame and 77-inch wingspan. However, on Dec. 1 at No. 2/3 Baylor, she added another notch to her belt in historic fashion.

At the 10:22 mark of the second half, the Lady Bears threw an entry pass in to their 6-foot-8 sophomore All-America center **Brittney Griner**, but as she turned to shoot, Peters rotated perfectly from the weak side and rejected Griner's shot out of bounds. It was one of the highlights in a 17-2 Fighting Irish run that pulled Notre Dame within six points of Baylor with five minutes left.

It's believed to be the first time in Griner's two-year college career that she has had a shot blocked. A video clip of Peters' block has been posted on the Notre Dame Women's Basketball YouTube channel (search for "notredameirishhoops" or click the link through the sidebar on the women's basketball page at <u>www.UND.com</u>).

Bruszewski Joins 1,000-Point Club

With 12 points vs. Syracuse on Feb. 1, senior forward/co-captain **Becca Bruszewski** became the 27th

Notre Dame women's basketball player to score 1,000 points in her career. She

	ND 1,000-Point Scorers
20.	Krissi Davis ('87-'91) 1,194
21.	Courtney LaVere ('02-'06) 1,150
22.	Danielle Green ('95-'00) 1,106
23.	Carrie Bates ('81-'85) 1,060
24.	◆B. Bruszewski ('07-pres.) 1,039

currently ranked 24th on the program's all-time scoring list with 1,039 points.

Bruszewski also became the fifth player from Notre Dame's 2007-08 NCAA Sweet 16 team to hit the 1,000-point mark, joining **Charel Allen** (1,566 from 2004-08), **Ashley Barlow** (1,492 from 2006-10), **Lindsay Schrader** (1,429 from 2005-10) and **Melissa Lechlitner** (1,005 from 2006-10) in that group.

Five other teams in Fighting Irish women's basketball history have featured at least five current or future 1,000-point scorers on the same roster — from 1995-96 through 1999-2000, every Notre Dame squad had five or more players who had reached or would reach the 1,000-point plateau during their careers (including a school-record six on the 1996-97 and 1997-98 squads).

Aside from head coach **Muffet McGraw** and current associate coach **Carol Owens**, the one common link between those teams was guard **Danielle Green**, who scored 1,106 points from 1995-2000, missing the 1996-97 Final Four season with a preseason Achilles injury and coming back for a fifth year of eligibility in 1999-2000.

Game #26 Recap: Rutgers

Rutgers could only withstand No. 8 Notre Dame's pressure for so long.

The Scarlet Knights remained within striking distance for the first 30 minutes, but Notre Dame's press finally cracked Rutgers and the Fighting Irish went on a 16-3 run midway through the second half for a 71-49 victory on Feb. 12 at Purcell Pavilion.

Devereaux Peters scored 21 points and **Skylar Diggins** sparked the run that put the Scarlet Knights away, finishing with 20 points, five rebounds and five assists for the Fighting Irish (22-4, 11-1 BIG EAST) in the Pink Zone game before a sellout crowd.

The slow pace of the game didn't favor either team and both tried to apply pressure to increase the tempo, but only Notre Dame succeeded.

Diggins sent the Fighting Irish on their spurt with a few key steals, layups and passes that her teammates converted into buckets.

Notre Dame's run also featured 3-pointers from Diggins and **Brittany Mallory**, a senior who recorded her first career double-double with 10 points and 10 assists. Usually Notre Dame's lockdown defender, Mallory is the first Fighting Irish player to earn a double-double with points and assists since 2005.

Notre Dame is 4-0 in "Pink Zone" games, which raise money for breast cancer research and awareness.

Notre Dame Superlatives In The BIG EAST Era (1995-96 to present)

Longest winning streak: 23 games (Nov. 17, 2000-Feb. 14, 2001)

Longest BIG EAST winning streak: 15 games (Jan. 5-Feb. 22, 2000)

Longest losing streak: 3 games, four times (most recently: Feb. 24-March 3, 2007) Longest BIG EAST losing streak: 3 games, twice

(most recently: Feb. 24-March 3, 2007) Most points scored in a game: 111 vs. West Virginia,

Jan. 7, 1999 Most points scored in a BIG EAST game: 111 vs.

West Virginia, Jan. 7, 1999

Fewest points scored in a game: 38 vs. Villanova, Jan. 24, 2004

Fewest points scored in a BIG EAST game: 38 vs. Villanova, Jan. 24, 2004

Most points allowed in a game: 106 by Connecticut, Dec. 8, 1998

Most points allowed in a BIG EAST game: 106 by Connecticut, Dec. 8, 1998

*Fewest points allowed in a game: 21 by Southeast Missouri State, Jan. 2, 2011

Fewest points allowed in a BIG EAST game: 31 by St. John's, Feb. 13, 2002

*Largest margin of victory: 76 vs. Southeast Missouri State (97-21), Jan. 2, 2011

Largest margin of victory in BIG EAST game: 56 vs. Seton Hall (91-35), Jan. 31, 1998

*Largest margin of victory in home game: 76 vs. Southeast Missouri State (97-21), Jan. 2, 2011

Largest margin of victory in road game: 53 at Central Michigan (94-41), Nov. 29, 2007

Largest losing margin: 39 at Tennessee (89-50), March 17, 2002

Most points allowed in a win: 93 by Illinois (101-93), Nov. 24, 1998

Most points scored in a loss: 84 vs. Texas A&M (88-84, ot), Dec. 3, 1995

Fewest points scored in a win: 38 vs. Villanova (38-36), Jan. 24, 2004

Fewest points allowed in a loss: 48 vs. Villanova (48-45), Feb. 26, 2002

Largest deficit overcome to win a game: 18 at Vanderbilt (59-57), Dec. 30, 2008

Largest deficit overcome to win a home game: 15 vs. Pittsburgh (72-65), Feb. 28, 2006

Largest lead given up in a loss: 17 vs. Texas Tech (69-65), March 25, 2000

*Most consecutive points scored: 36 vs. Southeast Missouri State (97-21), Jan. 2, 2011

*Most consecutive points scored (start of game): 36

vs. Southeast Missouri State (97-21), Jan. 2, 2011 Highest field goal percentage: .680 (34-50) vs. Boston College, Feb. 12, 1997

- Lowest field goal percentage: .220 (13-59) at Seton Hall, March 1, 2005
- Highest three-point percentage: 1.000 (5-5) vs. Duke, Nov. 17, 2004

Highest free throw percentage: 1.000 (18-18) at Valparaiso, Nov. 30, 2004

Most three-point field goals made: 13, twice (most recently: at Miami (Fla.), Jan. 2, 2002)

*Most free throws made: 37 vs. Wake Forest, Nov. 27, 2010

Most assists: 32 vs. Michigan State, Dec. 11, 1999 Most blocked shots: 16 vs. Boston College,

Feb. 10, 2002

 *Most steals: 36 vs. New Hampshire, Nov. 12, 2010
 *Most turnovers forced: 49 vs. New Hampshire, Nov. 12, 2010

Fewest turnovers committed: 3 at Maryland, Nov. 16, 2007

* - records set during 2010-11 season





2010-11

Awards

F Natalie Achonwa

BIG EAST Freshman of the Week (Dec. 13)

G Skylar Diggins

Naismith Trophy Midseason Top 30 List
John R. Wooden Award Midseason Top 20 List
BIG EAST Player of the Week (Feb. 14)
BIG EAST Weekly Honor Roll (Dec. 6)
BIG EAST Weekly Honor Roll (Jan. 24)
Preseason All-BIG EAST
Preseason AP Honorable Mention All-American
Preseason WBCA/State Farm Wade Trophy Watch List
Preseason John R. Wooden Award Watch List
Preseason Naismith Trophy Watch List

G Natalie Novosel

WBCA Classic Most Valuable Player
State Farm Holiday Hoops Classic All-Tournament Team
BIG EAST Weekly Honor Roll (Nov. 29)
BIG EAST Weekly Honor Roll (Feb. 7)

F Devereaux Peters

State Farm Holiday Hoops Classic Most Valuable Player
WBCA Classic All-Tournament Team
BIG EAST Weekly Honor Roll (Jan. 3)
BIG EAST Weekly Honor Roll (Jan. 10)
BIG EAST Weekly Honor Roll (Jan. 17)

Top Purcell Pavilion Crowds

IUH	1 4100		143	
Rk.	Date	Opponent	Result	Atten.
T1.	1/15/01	#1 Connecticut	W, 92-76	11,418*
T1.	2/24/01	Georgetown	W, 65-53	11,418*
T1.	12/31/05	#1 Tennessee	L, 51-62	11,418*
T1.	1/5/08	#3 Tennessee	L, 63-87	11,418*
T1.	1/27/08	#1 Connecticut	L, 64-81	11,418*
T1.	12/7/08	#17 Purdue	W, 62-51	11,418*
7.	12/2/07	Michigan	W, 77-46	10,825
8.	1/27/09	Rutgers	L, 68-78	10,082
9.	2/8/09	#25 DePaul	W, 62-59	10,011
10.	2/10/02	#16 Boston College	W, 60-44	9,676
11.	3/19/01	Michigan (NCAA)	W, 88-54	9,597
12.	12/3/06	Indiana	L, 51-54	9,494
13.	1/4/03	#7 Purdue	L, 54-71	9,483
T14.	12/31/09	#18 Vanderbilt	W, 74-69	9,149*
T14.	1/24/10	#16 West Virginia	W, 74-66	9,149*
T14.	2/6/10	Pittsburgh	W, 86-76	9,149*
T14.	2/14/10	DePaul	W, 90-66	9,149*
T14.	2/23/10	Marquette	W, 82-67	9,149*
T14.	3/1/10	#1 Connecticut	L, 51-76	9,149*
T14.	12/5/10	Purdue	W, 72-51	9,149*
T14.	1/8/11	#2 Connecticut	L, 76-79	9,149*
T14.	1/23/11	St. John's	W, 69-36	9,149*
T14.	2/12/11	Rutgers	W, 71-49	9,149*
24.	11/15/09	ArkPine Bluff	W, 102-57	9,080
25.	1/9/10	Villanova	W, 81-46	8,917
26.	1/26/02	#16 Virginia Tech	W, 64-57	8,878
T27.	11/26/10		W, 95-29	8,848
T27.	12/11/10	Creighton	W, 91-54	8,848

* = indicates sellout crowd (11,418 thru '08-09; currently 9,149) Rankings from AP poll // **Boldface** games played this season



Noting The Rutgers Game

- Notre Dame stretches its current winning streak to nine games, the longest BIG EAST regular-season winning streak for the Fighting Irish since the 2004-05 season, when they put together a nine-game conference success string from Jan. 19-Feb. 15, 2005.
- Notre Dame earns its first win over Rutgers at Purcell Pavilion since Jan. 23, 2005 (a 63-47 victory), and its second consecutive win in the series, which RU now leads 16-11 (the Fighting Irish hold a 6-4 edge in South Bend).
- Notre Dame wins back-to-back series games against Rutgers for the first time since March 1, 1999 (68-61 in BIG EAST Championship semifinal) and Feb. 19, 2000 (78-74 in overtime), with both games played in Piscataway.
- The Fighting Irish post their second-largest margin of victory in the 27-game series with the Scarlet Knights, topped only by an 86-58 win over Rutgers on March 2, 1997, in the BIG EAST Championship quarterfinals at Storrs, Conn.
- Notre Dame scored 70 points against RU for the second consecutive meeting, the first time the Fighting Irish have done that since Feb 19, 2000 (the aforementioned 78-74 OT win in Piscataway) and March 6, 2000 (an 81-72 overtime loss to the Scarlet Knights in the BIG EAST Championship semifinals at Storrs, Conn.) — Notre Dame had never scored 70+ points against Rutgers in consecutive regular season meetings prior to the past two matchups.
- Notre Dame is the second Rutgers opponent to make more than half its shots in a game this season (Tennessee connected at an RUopponent high .525 from the floor on Dec. 30 in Knoxville, Tenn.).
- Through 12 conference games, Notre Dame has not trailed at any time by more than five points (7-2 with 17:48 left in the first half at Villanova on Jan. 29), and has not trailed at the half in any BIG EAST game this season.
- The Fighting Irish had two 20-point scorers in the same game for the first time since Feb. 24, 2009, against Syracuse (Lindsay Schrader - 23; Becca Bruszewski - 20).
- The Fighting Irish registered their fourth sellout of the season, and 10th in the past two years.

A Defensive Effort Like No Other

Defense has been a major focal point for Notre Dame this season, but in their 97-21 win over Southeast Missouri State on Jan. 2 at Purcell Pavilion, the Fighting Irish took that emphasis to record-setting levels:

- Notre Dame set six school records in the victory fewest points allowed in a game (21), fewest points allowed in a half (6 first half), lowest opponent field goal percentage (.125), largest rebound margin (+42, 66-24), most consecutive points scored at any time (36) and most consecutive points scored at the start of the game (36).
- Notre Dame also posted the second-largest margin of victory in school history (76 points), topped only by a 78-point margin in a 113-35 win over Liberty on Nov. 24, 1989, at the UCF Rotary Classic in Orlando.

 The Fighting Irish pulled down 66 rebounds, the fifth-highest total in school history and most since Nov. 21, 1998, when they had 67 boards against Duke in an 84-57 home win.

Polling Station

ℎℿⅈℲℇ⅃ℾℤ

Notre Dame is ranked a season-high eighth in the Feb. 14 Associated Press poll. That marked the 73rd consecutive AP poll appearance for the Fighting Irish, extending the program record that started with the AP preseason poll in 2007-08 (the old record was 59 consecutive weeks from 1998-2001).

With their current poll position, Notre Dame now has appeared in the top 10 of the AP poll in each of the past four seasons and 11 of the past 15 seasons (1996-97 to present), as well as 99 weeks overall since the Fighting Irish earned their initial AP top-10 ranking (No. 9 on Nov. 24, 1996).

This year's No. 12 preseason ranking also represented the 11th time in the past 12 years (starting with the 1999-2000 campaign) that Notre Dame has appeared in the preseason AP poll, something only eight schools in the nation have done — Connecticut, Duke and Tennessee have shown up in all 12 during that span, while Georgia, North Carolina, Oklahoma and Stanford join the Fighting Irish with 11 preseason AP poll berths.

Notre Dame has been ranked in the AP poll

for 212 weeks during the program's 34-year history, with every one of those appearances coming in the **Muffet McGraw** era (since 1987-88). McGraw ranks 13th among all active NCAA Division I head coaches for weeks in the AP poll, and also is 22nd alltime in that category.

In addition, the Fight-

ing Irish remain at a

season-best No. 8 in

the Feb. 15 ESPN/USA

1.	Summitt (Tenn)	595
2.	Landers (UGa)	459
3.	VanDerveer (Stan)	403
11.	Chancellor (LSU)	261
12.	Blair (TAMU)	242
13.	McGraw (ND)	212
All	Time D-I Coac	hes
	O	FOF
1.	Summitt (Tenn)	595
1. 2.	Landers (UGa)	595 459
	()	
2. 3.	Landers (UGa)	459
2. 3.	Landers (UGa) VanDerveer (Stan)	459 403
2. 3. 20. 21.	Landers (UGa) VanDerveer (Stan) Weller (Md)	459 403 227

AP Poll Appearances

Active D-I Coaches

Today/WBCA coaches' poll. Notre Dame now has been ranked in the coaches' poll for 73 of the past 74 weeks, falling just outside the Top 25 in the final poll of the 2008-09 season. Nevertheless, the Fighting Irish have appeared in the coaches' poll for a total of 204 weeks during their history (all coming during McGraw's tenure).

This marks the third consecutive season Notre Dame has been ranked in the top 10 of the ESPN/USA Today/WBCA poll, as well as nine of the past 13 campaigns (1998-99 to present).

More Polling Data

Notre Dame head coach **Muffet McGraw** is one of 30 people in NCAA Division I women's basketball history who have both played for and coached a team that has appeared in the Associated Press Top 25 poll.

Besides her 212 AP poll appearances while coaching at Notre Dame, McGraw was the starting point guard at Saint Joseph's (Pa.) as a senior in 1977, helping the Hawks rise to No. 3 in the nation.

Cord

Book

Update

2

3



Of the 30 people on this list, 16 currently are NCAA Division I head coaches (see accompanying chart), including former Fighting Irish point guard and assistant coach Coquese Washington ('92), who helped Notre Dame to its first-ever AP poll ranking in 1990-91, and is in her fourth season as head coach at Penn State, guiding the Lady Lions back into the AP poll this week at No. 23.

Six of the 16 active coaches in this group - including Mc-Graw - led their teams to this year's NCAA Championship, while McGraw and Baylor's

AP Poll Appearances As Player & Coach (active coaches only) Amanda Butler (Florida) Sylvia Crawley (Boston Coll.) June Daugherty (Wash. St.) Nell Fortner (Auburn) MaChelle Joseph (Ga. Tech) Wendy Larry (ODU) Joanne McCallie (Duke) Muffet McGraw (ND) Katie Meier (Miami-Fla.) Kim Mulkey (Baylor) Kathy Olivier (UNLV) Jennifer Rizzotti (Hartford) Dawn Staley (S. Carolina) Charli Turner Thorne (Ariz, St.) Coquese Washington (Penn St.) Terri Williams-Flournoy (G'town) NOTES: Current teams listed ... all coaches shown have made AP poll with current teams except Daugherty (did so at Boise State and Washington), Olivier (UCLA) and Staley (Temple) ... Butler, Larry and Olivier are coaching at their alma maters.

Kim Mulkey are the only active skippers to play for and coach a team in the AP poll, and coach that team to a national title (McGraw in 2001, Mulkev in 2005).

Half And Half

During the past decade, Notre Dame has been nearly unbeatable when it has the lead at halftime. The Fighting Irish are 209-17 (.925) since the start of the 2000-01 campaign when they go into the dressing room with the lead, including wins in 137 of their last 148 such contests, and 46 in a row since a 58-47 loss to Villanova on March 8, 2009, in the BIG EAST Championship guarterfinals at Hartford's XL Center (Notre Dame led 25-21 at intermission).

The Fighting Irish have been up at the break in 21 games this year, including their Feb. 12 win over Rutgers when they led 29-25 through the first 20 minutes.

The Best Offense Is A Good Defense...

During the past 16 seasons, Notre Dame has discovered that a solid defensive effort can almost certainly guarantee a victory. In fact, since the beginning of the 1995-96 season (Notre Dame's first in the BIG EAST Conference), the Fighting Irish have an amazing 226-15 (.938) record when they hold their opponents below 60 points in a game, including victories in 18 contests this season (New Hampshire, Morehead State, IUPUI, Butler, Purdue, Providence, Creighton, Valparaiso, Loyola Marymount, Southeast Missouri State, Marquette, Pittsburgh, Georgetown, St. John's, Villanova, Syracuse, Seton Hall, Rutgers).

...But Sometimes You Have To Score If You Want To Win

Not resting solely on its defensive laurels, Notre Dame also seemingly has found the magic mark when it comes to outscoring its opponents. During the past 16 seasons (since 1995-96), the Fighting Irish are 153-5 (.968) when they score at least 80 points in a game. The only blemishes on that record are three overtime losses to Texas A&M (88-84) and

10

Michigan State (87-83) in 1995 and UCLA (86-83 in double OT) in 2010, as well as a 106-81 loss to Connecticut in 1998, and an 81-80 loss to DePaul in 2008.

Notre Dame has topped the 80-point mark in 14 games this year (13-1 record) after going 17-0 last season when it scored at least 80 points.

Now That's A Home Court Advantage

One of the hallmarks of Notre Dame's success has been its stellar play at home. In fact, the Fighting Irish have been virtually untouchable at home in recent years, winning 203 of their last 230 games (.883) at the 9,149-seat Purcell Pavilion, including winning streaks of 51 and 25 games in that span. Notre Dame also has a 112-19 (.862) record in BIG EAST Conference play at the former Joyce Center, sporting a 31-game league winning streak at home before it ended with a 48-45 loss to Villanova in the '02 home finale.

The Fighting Irish have been particularly strong when it comes to non-conference games at home, winning 93 of their last 101 non-BIG EAST contests (.921) at Purcell Pavilion, dating back to the 1994-95 season. Five of the eight losses in that span came at the hands of Big Ten Conference opponents (four by 12 points or less) - Wisconsin in 1996 (81-69), Purdue in 2003 (71-54), Michigan State in 2004 (82-73 OT), Indiana in 2006 (54-51) and Minnesota in 2009 (79-71) - with the other defeats coming to Tennessee in 2005 (62-51) and 2008 (87-63), and to UCLA in 2010 (86-83 in 2OT). The Purdue loss also snapped a 33-game non-conference home winning streak which began after the UW setback.

Since its inaugural season in 1977-78, Notre Dame has played all of its games at the former Joyce Center, posting a 352-88 (.800) record at the venerable facility. Three times (1999-2000, 2000-01 and 2003-04), the Fighting Irish went a perfect 15-0 at home, which was the school record for home victories in a season prior to last year, when Notre Dame went 16-1, capped by an 84-66 triumph over Vermont on March 23, 2010, in the second round of the NCAA Championship.

Irish Are The Hottest Ticket In Town

The 2009-10 season saw an unprecedented surge in fan support for Notre Dame women's basketball, as the Fighting Irish set new program records for the highest year-end NCAA attendance ranking (fourth), highest average attendance (8,377 fans per game) and most sellouts (six) in a single season. And, as the old saying goes - "you ain't seen nothin' yet."

For the second consecutive preseason, Notre Dame fans have all but exhausted the program's season ticket packages (close to 7,500) and are snapping up single-game ducats at a rate that will have the Fighting Irish challenging their freshly-minted single-season average attendance record in 2010-11.

Notre Dame has wasted little time in tackling that challenge, averaging 8,516 fans for its 16 home games this season (fifth in the country according to this week's NCAA attendance report), including sellout crowds of 9,149 for its

TEAM SINGLE SEASON RECORDS

Highest Scoring Average

1.	1998-99	81.03
2.	◆2010-11	80.96
3.	1994-95	

Lowest Opponent Scoring Average

•	♦ 2010-11	52.9
	1981-82	.55.1
	2000-01	.55.8

Largest Scoring Margin

1.	♦2010-11	+28.1
	2000-01	
3.	1998-99	+15.5

Highest Field Goal Percentage

10.	. ♦2010-11	4927
9.	1981-82	4929
8.	1995-96	495

Lowest Opponent Field Goal Percentage

1.	2000-01	.336
2.	♦2010-11	.343
3.	2001-02	.349

Lowest Opponent 3-Point FG Percentage

1.	♦2010-11	.241
2.	2000-01	.251
3.	2003-04	.253

Highest Free Throw Percentage

	◆2010-11	.7147
10.	1993-94	.7148
э.	1989-90	718

Highest Rebounding Average

7.	1992-93	42.8
8.	2001-02	42.1
9.	♦2010-11	42.0

Lowest Opponent Rebounding Average

1.	◆ 2010-11	31.6
2.	1981-82	32.2
3.	1987-88	33.0

Largest Rebounding Margin

1.	◆2010-11	+10.4
2.	1998-99	+9.9
3.	1999-2000	+8.0
	1994-95	+8.0

Highest Assist/Turnover Ratio

3.	◆2010-11	•
2.	2009-101.11	
1.	2000-011.15	j

Most Steals

2

5.	♦2010-11	
4.	1996-97	
	1990-91	
2.	2007-08	

Fewest Turnovers Committed

1.	2005-06	430
2.	◆2010-11	
	2008-09	



R

Ruth Riley, a three-time All-America center at Notre Dame during her storied career from 1997-2001, and the 2001 consensus national player of the year, was inducted into Notre Dame's Ring of Honor on Nov. 12 during a pre-game ceremony before the Fighting Irish opened their 2010-11 season against New Hampshire at Purcell Pavilion.

A banner honoring Riley's iconic number 00 was unveiled and now permanently hangs in the rafters on the east side of Purcell Pavilion, making her the first women's basketball player added to the Ring of Honor, and the second player overall following last spring's induction of men's basketball All-America forward **Luke Harangody**.

Beginning in 2010-11, the Notre Dame Athletics Department plans to honor annually additional former and present men's and women's basketball and volleyball players who have made distinguished and noteworthy contributions during their career while student-athletes at the University. A committee that will consist of Fighting Irish coaches and administrators will be formed to determine future inductees, with men's basketball legend **Austin Carr** the next player slated to join the Ring of Honor (Feb. 26, 2011).

The only player in Notre Dame women's basketball history with 2,000 career points and 1,000 rebounds, Riley ranks as the program's all-time leader in seven categories, including rebounds (1,007), blocked shots (370 - fifth in NCAA history) and field goal percentage (.632 - 11th in NCAA history). What's more, the Macy, Ind., native ranks third in school history with 2,072 points, and holds the Fighting Irish single-game scoring record with 41 points in a January 1998 win over Providence. Riley also played a pivotal role in Notre Dame's run to the 2001 NCAA national championship, earning Final Four Most Outstanding Player honors after scoring 28 points and grabbing 13 rebounds in the title game victory over Purdue, capped by her gamewinning free throws with 5.8 seconds remaining.

A 10-year WNBA veteran (the past four with the San Antonio Silver Stars), two-time WNBA champion and 2004 Olympic gold medalist, Riley was back on campus with the other members of Notre Dame's 2001 championship team for ceremonies honoring the 10th anniversary of that milestone achievement in Fighting Irish athletics history.



games against games against Purdue (Dec. 5), Connecticut (Jan. 8), St. John's (Jan. 23) and Rutgers (Feb. 12).

Part of the appeal of Notre Dame women's basketball can be traced to the renovated Purcell Pavilion at the Joyce Center, which has yet another new feature this season with the addition of a four-sided LED video scoreboard high above center court, as well as LED auxiliary scoreboards above all four court-level entrance ramps and at the scorer's table.

McGraw Is Simply Legendary

The announcement on July 10, 2010, may have made it official, but it really only confirmed what Notre Dame fans have known for a very long time — head coach **Muffet McGraw** is a Hall of Famer.

McGraw, the 2001 consensus national coach of the year and winner of more than 600 games in her illustrious career, was one of six people — and the lone coach — named to the 2011 Women's Basketball Hall of Fame Class, as announced in Uncasville, Conn., during the "WNBA vs. USA Basketball: The Stars at the Sun Game" that was televised live nationally on ESPN from Mohegan Sun Arena.

The others in McGraw's Hall of Fame class include former Olympic gold medalists **Ruthie Bolton** (Auburn) and **Vicky Bullett** (Maryland), as well as **Val Ackerman**, the first WNBA president (1996-2005) and first female president of USA Basketball (2005-08), and a pair of threetime All-America players from the pre-NCAA era, **Pearl Moore** (Frances Marion) and **Lometa Odom** (Wayland Baptist).

The '11 class offically was introduced at the 2010 State Farm Tip-Off Classic on Nov. 16 at the XL Center in Hartford, Conn., before the Connecticut-Baylor game. The group will be enshrined June 10-12, 2011, during the 13th annual Induction Weekend at the Women's Basketball Hall of Fame in Knoxville, Tenn.

McGraw becomes the first Notre Dame selection for the Women's Basketball Hall of Fame. The Fighting Irish skipper also is the third BIG EAST Conference coach chosen for the honor, joining Rutgers' **C. Vivian Stringer** (2001) and Connecticut's **Geno Auriemma** (2006) in that elite company. First-year Seton Hall head coach **Anne Donovan** also was a member of the Women's Basketball Hall of Fame inaugural class in 1999, going in primarily for her accomplishments as a player at Old Dominion.

McGraw also will be the ninth active college head coach to enter the Women's Basketball Hall of Fame on the basis of her success on the sidelines. Besides Stringer and Auriemma, the others on this list are: **Pat Summitt** (1999 -Tennessee), **Van Chancellor** (2001 - LSU), **Tara VanDerveer** (2002 - Stanford), **Sylvia Hatchell** (2004 - North Carolina), **Andy Landers** (2007 -Georgia) and **Debbie Ryan** (2008 - Virginia).

Irish On Your Radio Dial

Beginning with the 2008-09 athletics year, the Notre Dame athletics department announced it had partnered with the LeSEA Broadcasting Network, making Pulse FM (96.9/92.1) the new radio home of Notre Dame women's basketball in the South Bend market.

LeSEA originates all Notre Dame women's basketball games, with those events carried on Pulse FM (96.9/92.1), marking a return to the FM side of the dial for the first time since the 1998-99 season. Combined, these two stations blanket the nation's No. 91 media market (South Bend-Elkhart), covering a 21-county area in northern Indiana and southwest Michigan that contains more than 1.35 million listeners (better than 800,000 in the greater South Bend area alone). All told, Notre Dame's women's basketball network stretches from Kalamazoo, Mich., to the north, North Judson, Ind., to the west, Macy, Ind., (home of former Irish All-America center Ruth Riley) to the south, and LaGrange, Ind., to the east.

Women's basketball game broadcasts also continue to be streamed live and free of charge on Notre Dame's official athletics web site (www.UND.com) through the Fighting Irish All-Access multimedia package.

Bob Nagle, the voice of Notre Dame women's basketball from 1996-97 through 1998-99 (including the program's first NCAA Final Four berth in 1997), returns for his third season in his second stint as the radio play-by-play broadcaster for the Fighting Irish.

Notre Dame On The Small Screen

Notre Dame will have at least 26 regular season games televised during the 2010-11 season. Highlighting this year's broadcast schedule are seven nationally- or regionallytelevised Fighting Irish women's basketball contests, including the program's fourth-ever appearance on network television (Jan. 8 vs. Connecticut on CBS), two showings on the ESPN family of networks, and three others on CBS College Sports.

In addition, Notre Dame continues to expand its broadcast reach globally on the Internet. All Fighting Irish regular-season home games not selected for commercial TV coverage will be webcast live on the official Notre Dame athletics web site, <u>www.UND.com</u>, via the site's free multimedia package, Fighting Irish All-Access.

This year's TV slate continues a trend that has seen the Fighting Irish become a regular fixture on television. Beginning with the NCAA championship season of 2000-01 and continuing through the Feb. 12 Rutgers contest (which was webcast live on UND.com), Notre Dame has played in 187 televised games, including 133 that were broadcast nationally.

Oh Captain, My Captain

Senior forward **Becca Bruszewski** and senior guard **Brittany Mallory** are serving as Notre Dame's team captains for the 2010-11 season. Both players received the captain's honor for the first time in their respective careers following a preseason vote by their teammates.

Notre Dame Sets Pace For Pink Zone

Following last year's wildly-successful fundraising efforts for the Women's Basketball Coaches Association's Pink Zone breast cancer initiative, Notre Dame reached even higher this season, as the Fighting Irish already have raised a program-record \$116,405 for the initiative, easily the most by any Division I school in the country this year. That also lifts Notre Dame's combined Pink Zone fundraising total in the last three years to more than a quarter of a million dollars (approximately \$260,000).

In 2009-10, the Fighting Irish collected nearly \$104,000 for the global unified effort by the WBCA's membership to assist in raising breast cancer awareness on the court, across campuses, in communities and beyond.

Notre Dame's local Pink Zone drive is led by primary sponsor Saint Joseph Regional Medical Center, with donations divided between the Foundation for Saint Joseph Regional Medical Center's Women's Task Force and the Kay Yow Cancer Fund.

This year, Notre Dame brought back some of its more popular fundraising activities, including the Fighting Irish Three-Point Pledge (fans donate a certain amount for every threepointer made by Notre Dame this season) and the Notre Dame Pink Zone Store (sales of various Pink Zone items, including t-shirts, buttons, tote bags, etc., in the Joyce Center's Heritage Hall at all Fighting Irish home games). The Notre Dame Gameday Silent Auction also was a huge hit again in 2010-11, with more than 100 items generating \$13,000 in bids for this year's effort.

Some new events added for this year included the Pink Zone Treadmill Campaign (celebrities walked on a courtside treadmill during the Jan. 23, Feb. 1, 8 and 12 games) and the Notre Dame Women's Basketball SPIN-A-THON (a 24-hour event to ride stationary bikes on Jan. 22-23 at South Bend's Knollwood Country Club, which raised \$30,000 for the cause).

In addition, NBC correspondent **Anne Thompson** (a Notre Dame alumna and breast cancer survivor) was the keynote speaker at the inaugural "Docs in Pink" luncheon at Club Naimoli in Purcell Pavilion, an event that generated more than \$20,000.

For more information, or to make a donation, please visit the Notre Dame Pink Zone web page at <u>www.UND.com/pinkzone</u>.

Nice Threads, Coach

While Notre Dame head coach **Muffet McGraw** and assistant coach **Niele Ivey** are well-known for their fashion sense on the sidelines, another Fighting Irish assistant stole the spotlight at Notre Dame's Pink Zone game on Feb. 12 against Rutgers.

Associate head coach **Jonathan Tsipis** took the floor wearing a snappy pink blazer, courtesy of none other than former Villanova men's basketball coach and 1985 NCAA national champion **Rollie Massimino**.

For the past few years, Tsipis has visited Massimino's current home at NAIA Division II member Northwood University (West Palm Beach, Fla.) to observe the legendary coach's practices. Last summer, the Notre Dame coach noticed Massimino wearing a pink sportcoat in one of his school's media guides and asked where he could obtain one of his own. Massimino quickly offered to loan his jacket to Tsipis, and the rest is "Pink Zone" history.

Irish Fans Crave Another Big Mac Attack

It's year four of Notre Dame's wildly-successful "Big Mac" promotion, offering fans a coupon for a free Big Mac from South Bend-area McDonald's restaurants if the Fighting Irish score at least 88 points in a home game.

In the four-year history of the promotion (and counting exhibition games), Notre Dame has hit the 88-point mark 26 times. including wins this year over Michigan Tech (exhibition), New Hampshire. Morehead State. IUPUI, Wake Forest, Creighton and Southeast Missouri State and Seton Hall It should come

as no surprise that in the short history of the promotion, the Notre Dame player with the most "Big Mac" baskets shares the same initials with the tasty burger — senior guard Brittany Mallory, who has sent the crowd

ND's "Big N	lac Baskets"
<u>2010-11</u>	
*Michigan Tech	McBride FG
New Hampshir	e McBride FG
Morehead Stat	e Turner FG
IUPUI	Achonwa FT
Wake Forest	
Creighton	Forr FG
SE Missouri St.	
Seton Hall	Mallory FT
<u>2009-10</u>	
	Solomon FT
	Bruszewski FT
	Williamson FG
Valparaiso	Novosel 3FG
	hristiansen 3FG
	Bruszewski FT
<u>2008-09</u> *Gannon	Novosel FT
	Solomon FG
	o Novosel FG
Syracuse	Lechlitner FG
2007-08	
	Williamson FG
*Hillsdale	Mallory FT
Miami (Ohio)	
Boston Coll.	
Canisius	Mallory 3FG
Valparaiso	Mallory FT
Marquette	Allen FG
So. Florida	Schrader FG

home happy (and presumably with full bellies) five times, including four during the promotion's inaugural run in 2007-08.

And for those tracking such things (or perhaps falling under the heading of "media relations director has too much time on his hands"), 15 different players have converted the "burger ball", including eight current members of the Fighting Irish roster.

What's more, of the 26 Big Mac games to date, 13 have been reached on two-point baskets, nine on free throws, and four on three-pointers.

Next Game: West Virginia

Notre Dame continues its rugged seasonending road swing Tuesday with a 7 p.m. (ET) visit to No. 21/20 West Virginia. The game will be televised live to a national cable audience by CBS College Sports, the second of three appearances on that network for the Fighting Irish this season.

WVU (20-6, 6-6), which has dropped five of its last six games, returns from an off-week on Saturday afternoon with a visit to Pittsburgh before playing host to Notre Dame on Tuesday.

0-11 Signees

University of Notre Dame head women's basketball coach **Muffet McGraw** announced Nov. 11 that three of the country's top high school student-athletes have chosen to continue their academic and athletic careers with the Fighting Irish, each signing a National Letter of Intent to attend Notre Dame beginning in the fall of 2011.

Madison Cable, a 5-11 guard from Mount Lebanon, Pa. (Mount Lebanon High School), Whitney Holloway, a 5-4 guard from Plainfield, III. (Montini Catholic High School) and Markisha Wright, a 6-2 forward from Des Moines, Iowa (Des Moines East High School) all made their official commitments to the Fighting Irish during the early signing period.

All three student-athletes are rated among the top 60 players in the country by various national recruiting services. As a group, this tric currently is a consensus top-20 class by all major recruiting outlets (as high as No. 7 by Blue Star Basketball), giving Notre Dame a Top 25 class for the 15th consecutive year, a streak only two other schools in the country (Connecticut and Tennessee) can match.

A capsule look at the newest additions to the Notre Dame women's basketball program follows:

MADISON CABLE, 5-11, G (Mt. Lebanon, Pa./Mt. Lebanon) Statistics/Records: Beginning fourth year at Mount Lebanon High School (combined record of 89-8, .918) ... career pergame statistical averages of 10.8 points, 5.9 rebounds, 3.6 steals and 3.0 assists ... helped Blue Devils to back-to-back Pennsylvania Class AAAA state championships in 2009 and 2010 (combined record of 60-2), following berth in Class AAAA title game as freshman (2007-08) ... in past two championship seasons, has per-game averages of 13.5 points, 7.0 rebounds, 4.5 steals and 3.5 assists ... enjoyed considerable success on AAU circuit, playing for Western Pennsylvania Bruins ... averaged 26.0 ppg., in 2009-10, following similar productive offensive performances in 2008-09 (22.0 ppg.) and 2007-08 (18.0 ppg.).

Awards/Honors: Sporting News preseason honorable mention All-American (2010-11) ... MaxPreps honorable mention All-American (2010) ... ESPN Rise Underclassman All-America Team (2010) ... first-team all-state (2010) ... 2010 Pittsburgh Tribune-Review Player of the Year ... 2010 ESPN/ WTAE Female Basketball Player of the Year ... two-time first-team all-WPIAL pick (2009, 2010) ... two-time *Pittsburgh Post-Gazette* Fabulous Five (overall and south side in 2010; south side in 2009) ... first-team all-tournament at 2009 Nike Tournament of Champions ... 52nd by ESPN Hoopgurlz ... 68th by Collegiate Girls Basketball Report (16th among small forwards) ... 76th by All-Star Girls Report (14th among shooting guards) ... 99th by Blue Star Basketball.

WHITNEY HOLLOWAY, 5-4, G (Plainfield, Ill./Montini Catholic) Statistics/Records: Entering fourth year as starter at Montini Catholic High School (combined record of 89-13, .873) ... career per-game statistical averages of 11.0 points, 4.8 assists and 3.6 steals ... led Broncos to first Illinois Class 3A state championship in school history in 2010, following state third-place finish (semifinalist berth) in 2008 ... sparkled on AAU circuit, playing for Full Package/Midwest Elite ... helped Midwest Elite to four titles during summer 2010 AAU season – U.S. Junior Nationals in Washington, D.C., USJN Mid-America Challenge (Champaign, Ill.), USJN Premier Invitational (Cincinnati, Ohio) and USJN Summer Final (Chicaao).

Awards/Honors: Two-time all-state (2010 - first team; 2009 - second team) ... 20th by Collegiate Girls Basketball Report (fourth among point guards) ... 29th by Blue Star Basketball ... 45th by All-Star Girls Report (15th among point guards).

MARKISHA WRIGHT, 6-2, F (Des Moines, Iowa/East)

Statistics/Records: Beginning fourth year at East High School (combined record of 61-10, 859) ... career per-game statistical averages of 11.2 points and 6.3 rebounds ... helped pace Scarlets to Iowa Class 4A state runner-up finish in 2010 ... found great success on AAU circuit, playing for All Iowa Attack ... averaged 12.0 ppg., 11.0 rpg., 3.0 bpg., in AAU play.

Awards/Honors: Sporting News preseason honorable mention All-American (2010-11) ... two-time first-team all-state (2009, 2010) ... 51st by All-Star Girls Report (eighth among centers) ... 53rd by Blue Star Basketball ... 77th by Collegiate Girls Basketball Report (12th among power forwards).

Notre Dame Incoming Class of 2011

Madison Cable 5-11, G, Mt. Lebanon, Pa. (Mt. Lebanon) Whitney Holloway 5-4, G, Plainfield, Ill. (Montini Catholic) Markisha Wright 6-2, F, Des Moines, Iowa (East)







		В	IG EAST - All Games		NCAA Division I	BIG EA	ST - Conference Games Only
Category		Rank	Leader	Rank	Leader	Rank	Leader
Scoring (Top 30 BIG EAST / Top	o 100 N	ICAA)					
Natalie Novosel	14.7	9	24.2, Maya Moore, UCONN	_	24.0, Maya Moore, UCONN	13.6, t-12	23.3, Maya Moore, UCONN
Skylar Diggins	13.8	11		_	· · ·	13.9, 11	· · ·
Devereaux Peters	11.6	26		_		13.6, t-12	
Rebounding (Top 20 BIG EAST	/ Top 1	00 NC	AA)				
Devereaux Peters	7.1	10	10.1, Chelsea Cole, PITT	_	12.9, Courtney Hurt, VCU	7.9, 2	10.2, Chelsea Cole, PITT
Field Goal Percentage (Top 15	BIG EA	ST / To	p 100 NCAA)				
Devereaux Peters	.588		.649, Stefanie Dolson, UCONN	<u>ا</u> ا	.710, Carolyn Swords, Boston College	.620, 2	.639, Stefanie Dolson, UCONN
Natalie Achonwa	.577	4		_		.557, 3	
Becca Bruszewski	.551	9		_		.552, 5	
Assists (Top 15 BIG EAST / Top	100 N	CAA)					
Skylar Diggins	4.8	5	5.6, Rubylee Wright, GU	57	9.8, Courtney Vandersloot, Gonzaga	4.9, t-5	6.7, Khadijah Rushdan, RU
Brittany Mallory	2.7	_		_		3.1, 14	-
Free Throw Percentage (Top 15	BIG EA	AST / T	op 100 NCAA)				
Natalie Novosel	.791	5	.872, Maya Moore, UCONN	_	.974, Emily London, Samford	.768, 13	.933, Tatiyiana McMorris, MU
Skylar Diggins	.726	_		_		.806, 7	
Steals (Top 15 BIG EAST / Top	100 NC						
Brittany Mallory	2.3	6	2.6, Angel Robinson, MU	98	3.7, Kevi Luper, Oral Roberts	2.3, t-2	2.6, Sugar Rodgers, GU
Natalie Novosel	2.0	11		_		1.8, -	
Skylar Diggins	2.0	t-12		_		2.2, t-5	
Devereaux Peters	2.0	t-12		-		1.9, t-13	
Three-Point Percentage (Top 15	5 BIG E						
Brittany Mallory	.426		.443, Amanda Burakoski, STJ	_	.511, Cerie Mosgrove, UMass	.459, 1	.459, Brittany Mallory, ND
Blocked Shots (Top 15 BIG EAS	ST / Top						
Devereaux Peters	1.5		2.9, Kayla Alexander, SU	93	5.1, Louella Tomlinson, Saint Mary's (Calif	f.) 1.8, 5	2.4, Chelsea Cole, PITT
Assist/Turnover Ratio (Top 15 B							
Brittany Mallory	1.8		2.1, Maya Moore, UCONN	_	3.29, Melissa Jones, Baylor		2.0, Maya Moore, UCONN
Skylar Diggins	1.4	13		-		1.4, 10	
Offensive Rebounds (Top 15 BI		,					
Devereaux Peters	3.1		4.0, Teya Wright, PC	_	not kept	3.4, 3	3.9, Porche Grant, USF
		T \					
Defensive Rebounds (Top 15 B Devereaux Peters	IG EAS		6.6. Chelsea Cole. PITT				

bold = BIG EAST leader OR NCAA Top 25

Team Statistics

Team Statistics							
		В	IG EAST - All Games		NCAA Division I	BIG EA	ST - Conference Games Only
Category		Rank	Leader	Rank	Leader	Rank	Leader
Scoring Offense	81.0	1	81.0, Notre Dame	6	84.8, Gonzaga	75.3, t-1	75.3, Notre Dame/Connecticut
Scoring Defense	52.9	3	49.5, Connecticut	12	49.5, Manhattan	52.2, 2	50.8, Connecticut
Scoring Margin	+28.1	2	+30.0, Connecticut	3	+30.0, Baylor	+23.1, 2	+24.5, Connecticut
FT Percentage	.715 (456-638)	3	.794, Villanova	87	.802, Bowling Green	.705 (220-312), 5	.847, Villanova
FG Percentage	.493 (779-1581)	2	.509, Connecticut	2	.506, Connecticut	.474 (322-679), 2	.516, Connecticut
FG Pct. Defense	.345 (489-1418)	3	.320, Connecticut	13	.310, Baylor	.351 (221-630), 2	.320, Connecticut
3-Point FG Pct.	.343 (91-265)	6	.361, Connecticut		.448, Penn State	.370 (40-108), 2	.406, Connecticut
3-Point FG Pct. Def	f241 (100-415)	1	.241, Notre Dame	3	.231, Old Dominion	.268 (42-157), 1	.268, Notre Dame
3-Point FG Made	3.5	15	7.8, Villanova	302	10.0, Fresno State	3.3, 15	7.3, DePaul/Villanova
Rebounding	42.0	3	47.2, Syracuse		not kept	40.2, 3	42.2, Syracuse
Opponent Reboundi	ng 31.6	2	28.5, Connecticut		not kept	31.8, 2	28.7, Connecticut
Rebounding Margir	n +10.4	3	+15.2, Syracuse	7	+15.1, Syracuse	+8.4, 3	+12.2, Connecticut
Offensive Rebounds	15.7	4	19.8, Syracuse		not kept	14.7, 3	17.3, Syracuse
Defensive Rebounds	s 26.3	3	29.8, Connecticut		not kept	25.5, 2	29.8, Connecticut
Blocked Shots	4.6	t-5	6.0, West Virginia	43	7.3, Baylor	4.2, 5	5.7, Pittsburgh
Assists	18.8	3	19.7, Connecticut	6	20.2, Gonzaga	16.9, 3	17.9, Connecticut
Steals	14.1	1	14.1, Notre Dame	3	15.2, Oral Roberts	12.1, 1	12.1, Notre Dame
Turnover Margin	+6.5	1	+6.5, Notre Dame	6	+9.35, Texas A&M	+5.4, 1	+5.4, Notre Dame
Turnover Average	17.2		not kept	128	10.9, Marist		not kept
Assist/Turnover Ra	tio 1.1	3	1.3, Connecticut	14	1.46, Gonzaga	1.0, 3	1.3, DePaul
Personal Fouls	16.6		not kept	128	11.6, Wyoming		not kept
Won-Loss Percenta	age .846		not kept	14	.960, Connecticut/Green I	Bay	not kept

Conference stats through Feb. 18 // NCAA stats through Feb. 13 **bold** = BIG EAST leader OR NCAA Top 25

333 Division I teams



ΟΤ Γ Α ΕΤΟΛΑΝΤΑΕ

2010-11 University of Notre Dame Women's Basketball Results

Overall Record: 22-4 (Home: 14-2, Away: 6-2, Neutral: 2-0); BIG EAST Conference Record: 11-1

Data			Oppopent	Tim	e/Result	Streak	Record	BEC	Scorer	 – Notre Dame Rebounder 	•	
Date Nov. 12	10/10	Opp NR	Opponent NEW HAMPSHIRE	W	99-48	W1	1-0	DEC	Peters-23	Peters-8	Achonwa-5	Attendand 8,61
NOV. 12 NOV. 15	12/12		MOREHEAD STATE	W	99-48 91-28	W2	1-0 2-0		McBride-14	Bruszewski-7		7,76
lov. 13	12/12	15/15	(1) UCLA		83-86 (2ot)	L1	2-0 2-1		Diggins-22	Bruszewski-13	Diggins-8	7,82
lov. 18	12/12	15/15 9/10	at Kentucky ^{FSS}	L	76-81	L1 L2	2-1		Novosel-21	Achonwa-13	Diggins-5 McBride-4	6,79
lov. 21	12/12	9/10	(2) IUPUI	W	95-29	W1	3-2		Peters-18	Solomon-12		8,84
			()								Diggins-7	-
lov. 27	18/16		(2) WAKE FOREST	W	92-69 95 54	W2	4-2		Novosel-23	Bruszewski-7	Bruszewski-4	
lov. 28	18/16	0/0	(2) BUTLER	W	85-54	W3	5-2		Novosel-20	Peters-7	Diggins-7	8,27
Dec. 1	16/16	2/3	at Baylor	L	65-76	L1	5-3		Diggins-21	Solomon-9	Diggins-5	7,23
Dec. 5	16/16			W	72-51	W1	6-3	1 0	Novosel-16	Peters-9	Diggins-6	9,149 (
Dec. 8	18/18		at Providence	W	79-43	W2	7-3	1-0	Achonwa-13	Solomon-10	Peters-4	17
)ec. 11	18/18		CREIGHTON	W	91-54	W3	8-3		Diggins-18	two with 6	Mallory-7	8,84
)ec. 20	17/16		at Valparaiso	W	94-43	W4	9-3		Novosel-18	Achonwa-7	Diggins-5	1,87
)ec. 29	16/14		(3) vs. Gonzaga	W	70-61	W5	10-3		Novosel-27	Diggins-11	Diggins-5	1,35
Dec. 30	16/14		(3) vs. Loyola Marymount	W	91-47	W6	11-3		McBride-20	three with 6	Turner-6	1,02
an. 2	16/14		SE MISSOURI STATE	W	97-21	W7	12-3		Diggins-18	Peters-13	Diggins-7	8,65
an. 5	13/12		 at Marquette 	W	73-55	W8	13-3	2-0	Peters-18	Peters-8	Diggins-4	1,30
an. 8	13/12	2/2	 CONNECTICUT^{CBS} 	L	76-79	L1	13-4	2-1	Peters-17	Peters-11	two with 5	9,149 (
an. 12	12/12		 LOUISVILLE 	W	80-60	W1	14-4	3-1	two with 14	Achonwa-9	two with 5	8,05
an. 15	12/12		 at Pittsburgh 	W	82-50	W2	15-4	4-1	Diggins-20	Peters-10	Diggins-5	2,65
an. 18	11/10	16/17	 GEORGETOWN^{CBS C} 	W	80-58	W3	16-4	5-1	Diggins-22	Peters-12	Diggins-6	8,61
an. 23	11/10	RV/23	 ST. JOHN'S^{ESPNU} 	W	69-36	W4	17-4	6-1 E	Bruszewski-19	Peters-10	Diggins-6	9,149 (
an. 29	9/9		 at Villanova 	W	58-43	W5	18-4	7-1	Peters-20	Bruszewski-10	Diggins-4	2,32
eb. 1	8/8	RV/25	 SYRACUSE 	W	71-48	W6	19-4	8-1	Peters-15	Peters-11	Diggins-5	7,79
eb. 5	8/8		 at South Florida 	W	76-68	W7	20-4	9-1	Novosel-19	two with 8	Bruszewski-5	
eb. 8	8/8		SETON HALL	W	89-38	W8	21-4	10-1	Novosel-16	three with 6	Diggins-7	8,07
eb. 12	8/8		RUTGERS	W	71-49	W9	22-4	11-1	Peters-21	Peters-6	Mallory-10	9,149 (
eb. 19	0,0		at Connecticut ^{BIG EAST 1}		2:00 p.m.						indicity to	0,110
eb. 22			• at West Virginia ^{CBS C}		7:00 p.m.							
eb. 26			CINCINNATI		2:00 p.m.							
eb. 28			• at DePaul ^{CBS C}		9:00 p.m.							
		".			eree prim							
	T Champ	oionship (Ha	artford, Conn. – XL Cer	iter)								
Aarch 4					TBA TBA							
Aarch 5												
March 6					TBA							
March 7					6/8 p.m. ET							
Aarch 8			Finalespn		7 p.m. ET							
ICAA CI	hampion	<u>ship — Firs</u>	t & Second Rounds (Ca	mpus	Sites)							
March 19			First Round		TBA							
/larch 21	-22		Second Round		TBA							
ICAA Re	egionals	(Dallas, Tex	as/Dayton, Ohio/Philad	elphi	a, Pa./Spokano	e, Wash.)						
March 26	6-27		Regional SemifinalsESPN		TBA							
/larch 28	3-29		Regional FinalsESPN		TBA							
	omen's F	inal Four (I	ndianapolis, Ind. – Con	seco	Fieldhouse)							
pril 3			National Semifinals		TBA							
April 5			National Championship	ESPN	TBA							
p c					12/1							
= indicat	es BIG EA	ST Conferenc	e game						2010-	11 ATTEN	DANCE	
			sociated Press/ESPN-USA To	oday)					Totals	Avg. H	ligh	
	ates sellout							All Game	es: 162,397	6,246 9	,149 (four times	;)
		s (Notre Dame Notre Dame. I						Home:	136,260		,149 (four times	
			assic (Seattle, Wash.)					Away:	23,759	2,970 7	,239 (12/1-Bayl	or)
3) = State								Mandual	0 0 7 0	1 1 0 0 1	050 (10/00 0-	(
	ne televise	d live on Fox	Sports South (simulcast on V	VHME	-TV Ch. 46 in Sou	th Bend)		Neutral:	2,378	1,189 1	,352 (12/29-Go	nzaga)
SS = Gan BS CS =	Games to	be televised l	Sports South (simulcast on V live on CBS College Sports ised live as part of BIG EAST			,		Neutral:	2,376	1,169 1	,352 (12/29-G0	nzaga)

All times listed are Eastern and are subject to change

14

Home games listed in ALL CAPS and played inside Purcell Pavilion at the Joyce Center (capacity 9,149)



2010-11 Statistics

All Games: 22	2-4 (H	ome: 14 [.]	- 2, A way	/: 6-2	2, Neut	tral: 2	2-0)								(x	- no	longe	er with	i team)
Player	GP-GS	MinAvg.	FG-A	Pct.	3FG-A	Pct.	FT-A	Pct.	OR	DR	Tot.	Avg.	PF-DQ	Α	Т	В	S	Pts.	Avg.
Novosel, Natalie	26-26	694-26.7	122-253	.482	20-55	.364	117-148	.791	32	70	102	3.9	36-1	55	64	10	53	381	14.7
Diggins, Skylar	26-26	763-29.3	128-293	.437	19-63	.302	85-117	.726	29	74	103	4.0	50-0	124	89	8	51	360	13.8
Peters, Devereaux	26-26	580-22.3	127-216	.588	0-0	.000	48-63	.762	81	103	184	7.1	60-1	46	50	40	51	302	11.8
Bruszewski, Becca	26-26	639-24.6	102-185	.551	0-7	.000	35-59	.593	44	88	132	5.1	64-2	43	45	15	24	239	9.2
McBride, Kayla	19-4	452-23.8	68-122	.557	4-17	.235	25-29	.862	20	43	63	3.3	22-0	29	33	3	18	165	8.7
Achonwa, Natalie	26-0	454-17.5	86-149	.577	2-3	.667	39-62	.629	60	82	142	5.5	44-1	32	42	13	25	213	8.2
Mallory, Brittany	24-22	581-24.2	51-115	.443	29-68	.426	31-42	.738	12	34	46	1.9	42-0	65	37	1	56	162	6.8
x-Solomon, Erica	12-0	166-13.8	28-59	.475	0-0	.000	21-29	.724	22	33	55	4.6	24-1	12	16	13	18	77	6.4
Turner, Kaila	26-0	446-17.2	25-86	.291	15-50	.300	22-27	.815	3	28	31	1.2	36-0	56	32	1	23	87	3.3
Miller, Fraderica	21-0	222-10.6	15-35	.429	0-0	.000	16-26	.615	20	32	52	2.5	29-0	17	17	0	35	46	2.2
Braker, Ariel	22-0	135-6.1	12-30	.400	0-0	.000	15-32	.469	23	30	53	2.4	15-0	7	8	13	11	39	1.8
Forr, Mary	17-0	78-4.6	13-27	.481	0-0	.000	1-2	.500	6	6	12	0.7	8-0	3	4	2	0	27	1.6
Badway, Veronica	14-0	40-2.9	2-11	.182	2-2	1.000	1-2	.500	1	2	3	0.2	1-0	0	3	0	1	7	0.5
Team									54	60	114	4.4			7				
Notre Dame	26	5250	779-1581	.493	91-265	.343	456-638	.715	407	685	1092	42.0	431-6	489	447	119	366	2105	81.0
Opponents	26	5250	489-1418	.345	100-415	.241	297-442	.672	325	497	822	31.6	502-9	278	617	71	205	1375	52.9

BIG EAST Games Only: 11-1 (Home: 6-1, Away: 5-0)

7-31.4 52 2-28.5 52 3-26.9 67	2-133 . 2-122 . 7-108 .	Pct. .391 .426 .620	3FG-A 9-31 6-18	Pct. .290 .333	FT-A 54-67	Pct.	OR 14	DR 44	Tot.	Avg.	PF-DQ	Α	Т	В	S	Pts.	Avg.
2-28.5 52 3-26.9 67	2-122 . 7-108 .	.426			54-67	.806	14	11									
3-26.9 67	7-108 .		6-18	333			17	44	58	4.8	25-0	59	41	4	26	167	13.9
		620		.000	53-69	.768	13	35	48	4.0	15-0	26	29	4	22	163	13.6
9-19.0 4		.020	0-0	.000	29-40	.725	41	54	96	7.9	29-0	19	24	21	23	163	13.6
	4-10.	.400	0-0	.000	3-6	.500	6	4	10	10.0	2-0	3	2	2	5	11	11.0
)-25.8 48	8-87.	.552	0-1	.000	23-37	.622	18	40	58	4.8	32-0	19	16	11	12	119	9.9
0-16.7 39	9-70 .	.557	1-2	.500	20-33	.606	24	37	61	5.1	18-0	11	12	4	6	99	8.3
9-28.3 29	9-61 .	.475	17-37	.459	15-21	.714	5	20	25	2.1	24-0	37	21	1	28	90	7.5
4-20.8 1 ⁻	1-20 .	.550	1-1	1.000	5-6	.833	5	12	17	3.4	11-0	6	12	0	2	28	5.6
0-15.8 10	0-36 .	.278	6-18	.333	8-10	.800	2	11	13	1.1	14-0	15	19	1	6	34	2.8
07-9.7 6	6-15.	.400	0-0	.000	6-12	.500	11	10	21	1.9	11-0	6	9	0	12	18	1.8
25-3.6 4	4-8.	.500	0-0	.000	1-2	.500	3	2	5	0.7	2-0	0	1	0	0	9	1.3
51-4.3 (0-5.	.000	0-0	.000	3-9	.333	6	11	17	1.4	10-0	2	3	2	3	3	0.3
13-2.6 (0-4 .	.000	0-0	.000	0-0	.000	0	0	0	0.0	0-0	0	0	0	0	0	0.0
							28	26	54	4.5			6				
2400 322	2-679 .	.474	40-108	.370	220-312	.705	176	306	482	40.2	193-0	203	195	50	145	904	75.3
2400 22	1-630 .	.351	42-157	.268	143-215	.665	149	232	381	31.8	241-3	134	260	42	100	627	52.2
	-16.7 3 -28.3 2 -20.8 1 -15.8 1 7-9.7 6 5-3.6 1 14.3 3-2.6 2400 32	-16.7 39-70 -28.3 29-61 -20.8 11-20 -15.8 10-36 7-9.7 6-15 55-3.6 4-8 11-4.3 0-5 3-2.6 0-4 2400 322-679	-16.7 39-70 .557 -28.3 29-61 .475 -20.8 11-20 .550 -15.8 10-36 .278 7-9.7 6-15 .400 35-3.6 4-8 .500 11-4.3 0-5 .000 3-2.6 0-4 .000	-16.7 39-70 .557 1-2 -28.3 29-61 .475 17-37 -20.8 11-20 .550 1-1 -15.8 10-36 .278 6-18 7-9.7 6-15 .400 0-0 :5-3.6 4-8 .500 0-0 :1-4.3 0-5 .000 0-0 3-2.6 0-4 .000 0-0	-16.7 39-70 .557 1-2 .500 -28.3 29-61 .475 17-37 .459 -20.8 11-20 .550 1-1 1.000 -15.8 10-36 .278 6-18 .333 7-9.7 6-15 .400 0-0 .000 :5-3.6 4-8 .500 0-0 .000 :1-4.3 0-5 .000 0-0 .000 3-2.6 0-4 .000 0-0 .000	-16.7 39-70 .557 1-2 .500 20-33 -28.3 29-61 .475 17-37 .459 15-21 -20.8 11-20 .550 1-1 1.000 5-6 -15.8 10-36 .278 6-18 .333 8-10 7-9.7 6-15 .400 0-0 .000 6-12 :5-3.6 4-8 .500 0-0 .000 1-2 :1-4.3 0-5 .000 0-0 .000 3-9 3-2.6 0-4 .000 0-0 .000 0-0 2400 322-679 .474 40-108 .370 220-312	-16.7 39-70 .557 1-2 .500 20-33 .606 -28.3 29-61 .475 17-37 .459 15-21 .714 -20.8 11-20 .550 1-1 1.000 5-6 .833 1-15.8 10-36 .278 6-18 .333 8-10 .800 7-9.7 6-15 .400 0-0 .000 6-12 .500 5-3.6 4-8 .500 0-0 .000 1-2 .500 11-4.3 0-5 .000 0-0 .000 3-9 .333 3-2.6 0-4 .000 0-0 .000 0-0 .000 2400 322-679 .474 40-108 .370 220-312 .705	-16.7 39-70 .557 1-2 .500 20-33 .606 24 -28.3 29-61 .475 17-37 .459 15-21 .714 5 -20.8 11-20 .550 1-1 1.000 5-6 .833 5 -15.8 10-36 .278 6-18 .333 8-10 .800 2 7-9.7 6-15 .400 0-0 .000 6-12 .500 11 55-3.6 4-8 .500 0-0 .000 3-9 .333 6 3-2.6 0-4 .000 0-0 .000 0-0 .000 0 28 2400 322-679 .474 40-108 .370 220-312 .705 176	-16.7 39-70 .557 1-2 .500 20-33 .606 24 37 -28.3 29-61 .475 17-37 .459 15-21 .714 5 20 -20.8 11-20 .550 1-1 1.000 5-6 .833 5 12 -15.8 10-36 .278 6-18 .333 8-10 .800 2 11 7-9.7 6-15 .400 0-0 .000 6-12 .500 11 10 :5-3.6 4-8 .500 0-0 .000 1-2 .500 3 2 :1-4.3 0-5 .000 0-0 .000 3-9 .333 6 11 3-2.6 0-4 .000 0-0 .000 0-0 .000 0 0 28 26 2400 322-679 .474 40-108 .370 220-312 .705 176 306	-16.7 39-70 .557 1-2 .500 20-33 .606 24 37 61 -28.3 29-61 .475 17-37 .459 15-21 .714 5 20 25 -20.8 11-20 .550 1-1 1.000 5-6 .833 5 12 17 1-5.8 10-36 .278 6-18 .333 8-10 .800 2 11 13 7-9.7 6-15 .400 0-0 .000 6-12 .500 11 10 21 55-3.6 4-8 .500 0-0 .000 1-2 .500 3 2 5 11-4.3 0-5 .000 0-0 .000 3-9 .333 6 11 17 3-2.6 0-4 .000 0-0 .000 0-0 .000 0 0 0 28 26 54 2400 322-679 .474 40-108 .	-16.7 39-70 .557 1-2 .500 20-33 .606 24 37 61 5.1 -28.3 29-61 .475 17-37 .459 15-21 .714 5 20 25 2.1 -20.8 11-20 .550 1-1 1.000 5-6 .833 5 12 17 3.4 -15.8 10-36 .278 6-18 .333 8-10 .800 2 11 13 1.1 7-9.7 6-15 .400 0-0 .000 6-12 .500 11 10 21 1.9 :5-3.6 4-8 .500 0-0 .000 1-2 .500 3 2 5 0.7 :1-4.3 0-5 .000 0-0 .000 3-9 .333 6 11 17 1.4 3-2.6 0-4 .000 0-0 .000 0-0 .000 0 0 0 0 0 <t< td=""><td>-16.7 39-70 .557 1-2 .500 20-33 .606 24 37 61 5.1 18-0 -28.3 29-61 .475 17-37 .459 15-21 .714 5 20 25 2.1 24-0 -20.8 11-20 .550 1-1 1.000 5-6 .833 5 12 17 3.4 11-0 -15.8 10-36 .278 6-18 .333 8-10 .800 2 11 13 1.1 14-0 7-9.7 6-15 .400 0-0 .000 6-12 .500 11 10 21 1.9 11-0 35-3.6 4-8 .500 0-0 .000 1-2 .500 3 2 5 0.7 2-0 11-4.3 0-5 .000 0-0 .000 3-9 .333 6 11 17 1.4 10-0 3-2.6 0-4 .000 0-0 .000 0-0 .000 0 0 0 0 0.0 0-0</td><td>-16.7 39-70 .557 1-2 .500 20-33 .606 24 37 61 5.1 18-0 11 -28.3 29-61 .475 17-37 .459 15-21 .714 5 20 25 2.1 24-0 37 -20.8 11-20 .550 1-1 1.000 5-6 .833 5 12 17 3.4 11-0 6 -15.8 10-36 .278 6-18 .333 8-10 .800 2 11 13 1.1 14-0 15 7-9.7 6-15 .400 0-0 .000 6-12 .500 11 10 21 1.9 11-0 6 :5-3.6 4-8 .500 0-0 .000 1-2 .500 3 2 5 0.7 2-0 0 :1-4.3 0-5 .000 0-0 .000 3-9 .333 6 11 17 1.4 10-0 2 3-2.6 0-4 .000 0-0 .000 0-0 .000</td><td>-16.7 39-70 .557 1-2 .500 20-33 .606 24 37 61 5.1 18-0 11 12 -28.3 29-61 .475 17-37 .459 15-21 .714 5 20 25 2.1 24-0 37 21 -20.8 11-20 .550 1-1 1.000 5-6 .833 5 12 17 3.4 11-0 6 12 -20.8 10-36 .278 6-18 .333 8-10 .800 2 11 13 1.1 14-0 15 19 7-9.7 6-15 .400 0-0 .000 6-12 .500 11 10 21 1.9 11-0 6 9 55.3.6 4-8 .500 0-0 .000 1-2 .500 3 2 5 0.7 2-0 0 1 14-4.3 0-5 .000 0-0 .000 3-9 .333 6 11 17 1.4 10-0 2 3 3-2.6<!--</td--><td>$\begin{array}{c ccccccccccccccccccccccccccccccccccc$</td><td>-16.7 39-70 .557 1-2 .500 20-33 .606 24 37 61 5.1 18-0 11 12 4 6 -28.3 29-61 .475 17-37 .459 15-21 .714 5 20 25 2.1 24-0 37 21 1 28 -20.8 11-20 .550 1-1 1.000 5-6 .833 5 12 17 3.4 11-0 6 12 0 2 -15.8 10-36 .278 6-18 .333 8-10 .800 2 11 13 1.1 14-0 15 19 1 6 79.7 6-15 .400 0-0 .000 6-12 .500 11 10 21 1.9 11-0 6 9 0 12 55.3.6 4-8 .500 0-0 .000 1-2 .500 3 2 5 0.7 2-0 0 1 0 0 0 0 0 0 0 0 0<!--</td--><td>-16.7 39-70 .557 1-2 .500 20-33 .606 24 37 61 5.1 18-0 11 12 4 6 99 -28.3 29-61 .475 17-37 .459 15-21 .714 5 20 25 2.1 24-0 37 21 1 28 90 -20.8 11-20 .550 1-1 1.000 5-6 .833 5 12 17 3.4 11-0 6 12 0 2 28 -15.8 10-36 .278 6-18 .333 8-10 .800 2 11 13 1.1 14-0 15 19 1 6 34 7-9.7 6-15 .400 0-0 .000 6-12 .500 11 10 21 1.9 11-0 6 9 0 12 18 55.3.6 4-8 .500 0-0 .000 1-2 .500 3 2 5 0.7 2-0 0 1 0 0 9 </td></td></td></t<>	-16.7 39-70 .557 1-2 .500 20-33 .606 24 37 61 5.1 18-0 -28.3 29-61 .475 17-37 .459 15-21 .714 5 20 25 2.1 24-0 -20.8 11-20 .550 1-1 1.000 5-6 .833 5 12 17 3.4 11-0 -15.8 10-36 .278 6-18 .333 8-10 .800 2 11 13 1.1 14-0 7-9.7 6-15 .400 0-0 .000 6-12 .500 11 10 21 1.9 11-0 35-3.6 4-8 .500 0-0 .000 1-2 .500 3 2 5 0.7 2-0 11-4.3 0-5 .000 0-0 .000 3-9 .333 6 11 17 1.4 10-0 3-2.6 0-4 .000 0-0 .000 0-0 .000 0 0 0 0 0.0 0-0	-16.7 39-70 .557 1-2 .500 20-33 .606 24 37 61 5.1 18-0 11 -28.3 29-61 .475 17-37 .459 15-21 .714 5 20 25 2.1 24-0 37 -20.8 11-20 .550 1-1 1.000 5-6 .833 5 12 17 3.4 11-0 6 -15.8 10-36 .278 6-18 .333 8-10 .800 2 11 13 1.1 14-0 15 7-9.7 6-15 .400 0-0 .000 6-12 .500 11 10 21 1.9 11-0 6 :5-3.6 4-8 .500 0-0 .000 1-2 .500 3 2 5 0.7 2-0 0 :1-4.3 0-5 .000 0-0 .000 3-9 .333 6 11 17 1.4 10-0 2 3-2.6 0-4 .000 0-0 .000 0-0 .000	-16.7 39-70 .557 1-2 .500 20-33 .606 24 37 61 5.1 18-0 11 12 -28.3 29-61 .475 17-37 .459 15-21 .714 5 20 25 2.1 24-0 37 21 -20.8 11-20 .550 1-1 1.000 5-6 .833 5 12 17 3.4 11-0 6 12 -20.8 10-36 .278 6-18 .333 8-10 .800 2 11 13 1.1 14-0 15 19 7-9.7 6-15 .400 0-0 .000 6-12 .500 11 10 21 1.9 11-0 6 9 55.3.6 4-8 .500 0-0 .000 1-2 .500 3 2 5 0.7 2-0 0 1 14-4.3 0-5 .000 0-0 .000 3-9 .333 6 11 17 1.4 10-0 2 3 3-2.6 </td <td>$\begin{array}{c ccccccccccccccccccccccccccccccccccc$</td> <td>-16.7 39-70 .557 1-2 .500 20-33 .606 24 37 61 5.1 18-0 11 12 4 6 -28.3 29-61 .475 17-37 .459 15-21 .714 5 20 25 2.1 24-0 37 21 1 28 -20.8 11-20 .550 1-1 1.000 5-6 .833 5 12 17 3.4 11-0 6 12 0 2 -15.8 10-36 .278 6-18 .333 8-10 .800 2 11 13 1.1 14-0 15 19 1 6 79.7 6-15 .400 0-0 .000 6-12 .500 11 10 21 1.9 11-0 6 9 0 12 55.3.6 4-8 .500 0-0 .000 1-2 .500 3 2 5 0.7 2-0 0 1 0 0 0 0 0 0 0 0 0<!--</td--><td>-16.7 39-70 .557 1-2 .500 20-33 .606 24 37 61 5.1 18-0 11 12 4 6 99 -28.3 29-61 .475 17-37 .459 15-21 .714 5 20 25 2.1 24-0 37 21 1 28 90 -20.8 11-20 .550 1-1 1.000 5-6 .833 5 12 17 3.4 11-0 6 12 0 2 28 -15.8 10-36 .278 6-18 .333 8-10 .800 2 11 13 1.1 14-0 15 19 1 6 34 7-9.7 6-15 .400 0-0 .000 6-12 .500 11 10 21 1.9 11-0 6 9 0 12 18 55.3.6 4-8 .500 0-0 .000 1-2 .500 3 2 5 0.7 2-0 0 1 0 0 9 </td></td>	$\begin{array}{c ccccccccccccccccccccccccccccccccccc$	-16.7 39-70 .557 1-2 .500 20-33 .606 24 37 61 5.1 18-0 11 12 4 6 -28.3 29-61 .475 17-37 .459 15-21 .714 5 20 25 2.1 24-0 37 21 1 28 -20.8 11-20 .550 1-1 1.000 5-6 .833 5 12 17 3.4 11-0 6 12 0 2 -15.8 10-36 .278 6-18 .333 8-10 .800 2 11 13 1.1 14-0 15 19 1 6 79.7 6-15 .400 0-0 .000 6-12 .500 11 10 21 1.9 11-0 6 9 0 12 55.3.6 4-8 .500 0-0 .000 1-2 .500 3 2 5 0.7 2-0 0 1 0 0 0 0 0 0 0 0 0 </td <td>-16.7 39-70 .557 1-2 .500 20-33 .606 24 37 61 5.1 18-0 11 12 4 6 99 -28.3 29-61 .475 17-37 .459 15-21 .714 5 20 25 2.1 24-0 37 21 1 28 90 -20.8 11-20 .550 1-1 1.000 5-6 .833 5 12 17 3.4 11-0 6 12 0 2 28 -15.8 10-36 .278 6-18 .333 8-10 .800 2 11 13 1.1 14-0 15 19 1 6 34 7-9.7 6-15 .400 0-0 .000 6-12 .500 11 10 21 1.9 11-0 6 9 0 12 18 55.3.6 4-8 .500 0-0 .000 1-2 .500 3 2 5 0.7 2-0 0 1 0 0 9 </td>	-16.7 39-70 .557 1-2 .500 20-33 .606 24 37 61 5.1 18-0 11 12 4 6 99 -28.3 29-61 .475 17-37 .459 15-21 .714 5 20 25 2.1 24-0 37 21 1 28 90 -20.8 11-20 .550 1-1 1.000 5-6 .833 5 12 17 3.4 11-0 6 12 0 2 28 -15.8 10-36 .278 6-18 .333 8-10 .800 2 11 13 1.1 14-0 15 19 1 6 34 7-9.7 6-15 .400 0-0 .000 6-12 .500 11 10 21 1.9 11-0 6 9 0 12 18 55.3.6 4-8 .500 0-0 .000 1-2 .500 3 2 5 0.7 2-0 0 1 0 0 9

All Games	ND	Opp
SCORING		
Points per game		
Scoring margin	+28.1	—
FIELD GOALS-ATT		
Field goal pct.		
3-POINT FG-ATT		
3-point FG pct		
3-point FG made/gm		
FREE THROWS-ATT		
Free throw pct		
FT made/gm		
REBOUNDS		
Rebounds per game		
Rebounding margin		
ASSISTS		
Assists per game		
TURNOVERS		
Turnovers per game	17.2	23.7
Turnover margin		
Assist/turnover ratio		
STEALS		205
Steals per game		7.9
BLOCKS		
Blocks per game		

Score by Periods	1st	2nd	ОТ	OT2		Total
Notre Dame	1025	1064	12	4	_	2105
Opponents	650	706	12	7	—	1375

Notr	e Dame's Largest
LEAD	
Overa	III: 76 (93-17 (2:58 - 2nd) vs. SE Missouri St., 1/2)
BIG E	AST: 51 (89-38 (0:30 - 2nd) vs. Seton Hall, 2/8)
DEFIC	л
Overa	III: 22 (54-32 (12:31 - 2nd) at Baylor, 12/1)
BIG E	AST: 5 (7-2 (17:48 - 1st) at Villanova, 1/29)
MARC	GIN OF VICTORY
Overa	III: 76 (97-21 vs. SE Missouri State, 1/2)
BIG E	AST: 51 (89-38 vs. Seton Hall, 2/8)
MARC	GIN OF DEFEAT
Overa	III: 11 (76-65 at Baylor, 12/1)
BIG E	AST: 3 (79-76 vs. Connecticut, 1/8)
HALF	TIME LEAD
Overa	III: 41 (53-12 vs. New Hampshire, 11/12)
BIG E	AST: 31 (50-19 at Pittsburgh, 1/15)
HALF	TIME DEFICIT
Overa	III: 14 (38-24 at Baylor, 12/1)
BIG E	AST:
HOME	E CROWD
Overa	II: 9,149 (sellout), three times (MR: vs. St. John's, 1/23)
BIG E	AST: 9,149 (sellout), twice (MR: vs. St. John's, 1/23)
ROAD	O CROWD
	III: 7,239 (at Baylor, 12/1)
BIG E	AST: 2,650 (at Pittsburgh, 1/15)
NEUT	RAL CROWD
Overa	III: 1,352 (vs. Gonzaga, 12/29)
BIG E	AST:

BIG EAST Only		ND		Onn
SCORING		904		
Points per game				
Scoring margin		+23.1		–
FIELD GOALS-ATT				
Field goal pct		474		351
3-POINT FG-ATT		40-108		42-157
3-point FG pct				
3-point FG made/gm .				
FREE THROWS-ATT				
Free throw pct				
FT made/gm				
REBOUNDS				
Rebounds per game				
Rebounding margin				
ASSISTS				
Assists per game				
TURNOVERS				
Turnovers per game				
Turnover margin				
Assist/turnover ratio				
STEALS				
Steals per game				
BLOCKS				
Blocks per game		4.2		3.5
Score by Periods	1st	2nd		Total
Notre Dame	468	436	_	904
Opponents	312	315	-	627





2010-11 Notre Dame Points-Rebounds-Assists

Opponent	Solomon*	Badway	Diggins	Achonwa	Miller	Peters	Turner	Novosel	Mallory	McBride	Bruszewski	Forr	Braker
NEW HAMPSHIRE	11-1-0	3-1-0	12-2-4	7-4-5	1-2-2	23-8-0	2-1-3	11-2-1	9-1-3	8-2-2	1-0-3	6-2-1	5-5-2
MOREHEAD STATE	7-1-3	1-0-0	9-3-8	10-3-1	5-4-1	8-4-2	10-4-5	13-4-0	7-2-2	14-6-1	7-7-0	0-1-1	0-4-0
(1) UCLA	3-2-0	DNP	22-1-5	9-9-0	0-0-0	3-2-4	0-0-0	19-6-4	4-1-1	11-4-3	12-13-3	DNP	DNP
at Kentucky	2-3-0	DNP	18-3-1	4-13-1	0-0-0	2-6-1	7-2-0	21-8-3	INJ	10-2-4	12-8-1	DNP	0-0-0
(2) IUPUI	12-12-0	0-2-0	7-4-7	9-5-0	INJ	18-6-0	8-2-5	12-1-2	INJ	8-2-2	9-3-2	2-1-0	10-6-0
(2) WAKE FOREST	14-5-1	0-0-0	11-2-2	11-5-3	INJ	12-5-2	2-2-3	23-3-3	3-1-1	6-2-0	8-7-4	0-0-0	2-3-1
(2) BUTLER	6-4-2	0-0-0	11-5-7	6-4-2	INJ	11-7-3	3-0-3	20-5-3	6-2-0	11-5-3	10-1-1	0-1-0	1-3-0
at Baylor	6-9-0	DNP	21-1-5	2-3-0	INJ	8-6-1	0-0-3	12-3-1	8-6-2	6-3-0	2-2-0	DNP	DNP
PURDUE	5-3-2	0-0-0	14-3-6	12-7-4	0-0-0	7-9-0	0-0-1	16-4-3	4-0-3	6-1-3	8-6-1	0-0-0	DNP
 at Providence 	11-10-3	DNP	10-5-3	13-3-0	3-2-1	8-3-4	8-0-1	9-2-2	6-0-2	2-1-1	9-6-1	DNP	0-1-1
CREIGHTON	0-0-0	0-0-0	18-1-1	14-5-2	4-6-0	4-3-6	3-1-5	11-4-1	7-3-7	9-2-1	17-6-0	2-1-0	2-0-0
at Valparaiso	0-5-1	0-0-0	3-2-5	12-7-0	8-3-3	6-4-3	8-1-3	18-2-2	12-3-4	7-6-1	8-4-1	4-0-0	8-3-0
(3) vs. Gonzaga		DNP	19-11-5	5-3-0	0-1-1	10-10-1	0-0-1	27-4-1	3-0-3	4-1-0	2-8-3	DNP	DNP
(3) vs. Loyola Marymount		DNP	10-3-2	5-6-1	6-5-1	16-6-2	3-1-6	8-2-2	6-1-1	20-6-1	12-4-3	2-1-1	3-4-0
SE MISSOURI STATE		3-0-0	18-4-7	8-7-2	4-10-3	11-13-2	7-4-3	7-6-3	3-1-1	17-4-2	12-5-2	2-0-0	5-8-2
 at Marquette 		0-0-0	9-5-4	12-4-1	0-1-0	18-8-0	1-0-1	14-7-3	13-2-2	2-3-0	4-3-2	0-0-0	0-1-0
CONNECTICUT		DNP	16-4-5	9-8-2	0-0-0	17-11-2	2-0-0	16-5-5	6-1-1	2-2-1	8-6-1	DNP	0-0-0
LOUISVILLE		0-0-0	12-2-5	4-9-1	0-2-2	14-3-1	2-2-1	12-5-5	11-5-3	14-6-1	11-6-2	0-0-0	0-0-0
 at Pittsburgh 		0-0-0	20-4-5	4-3-0	4-3-0	15-10-4	5-2-1	15-3-1	2-2-1	8-5-3	4-4-1	5-2-0	0-3-0
 GEORGETOWN 		DNP	22-4-6	6-7-1	2-2-1	4-12-0	3-1-1	19-1-1	14-2-4	DNP	10-4-3	DNP	0-1-0
• ST. JOHN'S		0-0-0	6-6-6	4-4-2	2-3-0	14-10-2	3-2-3	13-3-2	6-6-5	DNP	19-1-1	0-2-0	2-3-0
 at Villanova 		DNP	13-6-4	4-3-1	0-0-0	20-9-0	0-1-1	11-3-2	0-0-1	DNP	10-10-0	DNP	0-0-0
SYRACUSE		DNP	8-7-5	13-2-1	0-0-1	15-11-4	1-1-3	13-4-2	6-1-3	DNP	12-7-1	2-1-0	1-1-0
 at South Florida 		DNP	17-4-4	14-8-0	0-3-0	7-7-0	0-2-1	19-8-0	3-1-2	DNP	16-6-5	DNP	0-0-0
 SETON HALL 		0-0-0	14-6-7	12-6-1	7-5-1	10-5-2	5-1-1	16-4-2	13-1-3	DNP	10-1-2	2-0-0	0-6-1
RUTGERS		DNP	20-5-5	4-4-1	DNP	21-6-0	4-1-1	6-3-1	10-4-10	DNP	6-4-0	0-0-0	0-1-0

• = BIG EAST game // 1 = Super Six Series (Notre Dame, Ind.) // 2 = WBCA Classic (Notre Dame, Ind.) // 3 = State Farm Holiday Hoops Classic (Seattle, Wash.)

Starting Lineups

	агану стпечн					
Date	Opponent	F	F	G	G	G
N12	NEW HAMPSHIRE	Bruszewski	Peters	Diggins	Mallory	Novosel
N15	MOREHEAD STATE	Bruszewski	Peters	Diggins	Mallory	Novosel
N18	UCLA	Bruszewski	Peters	Diggins	Mallory	Novosel
N21	at Kentucky	Bruszewski	Peters	Diggins	McBride	Novosel
N26	IUPUI	Bruszewski	Peters	Diggins	McBride	Novosel
N27	WAKE FOREST	Bruszewski	Peters	Diggins	McBride	Novosel
N28	BUTLER	Bruszewski	Peters	Diggins	McBride	Novosel
D1	at Baylor	Bruszewski	Peters	Diggins	Mallory	Novosel
D5	PURDUE	Bruszewski	Peters	Diggins	Mallory	Novosel
D8	at Providence	Bruszewski	Peters	Diggins	Mallory	Novosel
D11	CREIGHTON	Bruszewski	Peters	Diggins	Mallory	Novosel
D20	at Valparaiso	Bruszewski	Peters	Diggins	Mallory	Novosel
D29	vs. Gonzaga	Bruszewski	Peters	Diggins	Mallory	Novosel
D30	vs. Loyola Marymount	Bruszewski	Peters	Diggins	Mallory	Novosel
J2	SE MISSOURI STATE	Bruszewski	Peters	Diggins	Mallory	Novosel
J5	at Marquette	Bruszewski	Peters	Diggins	Mallory	Novosel
J8	CONNECTICUT	Bruszewski	Peters	Diggins	Mallory	Novosel
J12	LOUISVILLE	Bruszewski	Peters	Diggins	Mallory	Novosel
J15	at Pittsburgh	Bruszewski	Peters	Diggins	Mallory	Novosel
J18	GEORGETOWN	Bruszewski	Peters	Diggins	Mallory	Novosel
J23	ST. JOHN'S	Bruszewski	Peters	Diggins	Mallory	Novosel
J29	at Villanova	Bruszewski	Peters	Diggins	Mallory	Novosel
F1	SYRACUSE	Bruszewski	Peters	Diggins	Mallory	Novosel
F5	at South Florida	Bruszewski	Peters	Diggins	Mallory	Novosel
F8	SETON HALL	Bruszewski	Peters	Diggins	Mallory	Novosel
F12	RUTGERS	Bruszewski	Peters	Diggins	Mallory	Novosel

Sp	ecialty Stats	(ND/0	pp)			
Date	Opponent	Paint	OffTO	2ndCh	FBreak	Bench
N12	NEW HAMPSHIRE	64/18	64/12	18/4	32/2	43/16
N15	MOREHEAD STATE	54/6	35/9	20/3	20/2	47/2
N18	UCLA	42/32	18/23	9/12	6/2	23/27
N21	at Kentucky	52/36	15/18	19/13	8/4	13/26
N26	IUPUI	54/6	42/4	24/3	10/2	41/13
N27	WAKE FOREST	34/34	29/21	18/14	6/4	32/29
N28	BUTLER	48/14	30/8	18/7	18/2	22/7
D1	at Baylor	30/46	24/26	10/21	6/10	14/11
D5	PURDUE	46/26	29/17	15/10	8/4	23/17
D8	at Providence	50/16	38/4	10/11	*	37/9
D11	CREIGHTON	54/26	30/9	7/7	10/0	34/11
D20	at Valparaiso	54/16	41/8	15/9	18/0	47/25
D29	vs. Gonzaga	34/24	13/20	9/14	8/2	9/6
D30	vs. Loyola Marymount	54/20	26/14	18/3	6/2	39/5
J2	SE MISSOURI STATE	58/0	34/4	24/1	12/0	46/8
J5	at Marquette	38/22	21/23	13/12	12/15	15/14
J8	CONNECTICUT	38/30	22/13	18/4	8/6	13/2
J12	LOUISVILLE	36/32	20/16	9/15	6/8	20/27
J15	at Pittsburgh	40/18	21/11	18/7	10/7	26/24
J18	GEORGETOWN	24/16	31/15	13/10	8/4	11/11
J23	ST. JOHN'S	46/20	24/2	14/4	8/2	11/7
J29	at Villanova	40/26	20/4	16/0	6/0	4/13
F1	SYRACUSE	36/16	28/13	12/11	4/2	17/10
F5	at South Florida	36/40	20/20	16/9	4/6	14/15
F8	SETON HALL	44/12	36/13	11/4	8/2	26/14
F12	RUTGERS	38/24	26/10	11/4	8/4	8/2
* - not t	racked by home statistics crew					





2010-11 Single Game Highs & Lows

Team Superlatives

NOTRE DAME HIGH	NOTRE DAME LOW	CATEGORY	OPPONENT HIGH	OPPONENT LOW
99 vs. New Hampshire (11/12/10)	58 at Villanova (1/29/11)	Points/Game	86 by UCLA (11/18/10)	21 by SE Missouri State (1/2/11)
54 (2nd) vs. IUPUI (11/26/10)	24 (1st) at Baylor (12/1/10)	Points/Half	41, four times (MR: 1st by Connecticut, 1/8/11)	6 (1st) by SE Missouri State (1/2/11)
38 vs. Creighton (12/11/10)	21 at Villanova (1/29/11)	Field Goals Made	30 by UCLA (11/18/10)	7, twice (MR: by SE Missouri St., 1/2/11)
75 vs. Connecticut (1/8/11)	46 at South Florida (2/5/11)	Field Goal Attempts	71 by Gonzaga (12/29/10)	37 by New Hampshire (11/12/10)
.640 vs. Seton Hall (2/8/11)	.360 vs. Connecticut (1/8/11)	FG Percentage	.514 by New Hampshire (11/12/10)	.125 by SE Missouri State (1/2/11)
8 vs. Georgetown (1/18/11)	0 at Villanova (1/29/11)	3-Point FG Made	8 by Kentucky (11/21/10)	1, three times (MR: by St. John's, 1/23/11)
18 at Baylor (12/1/10)	4, twice (MR: at Villanova, 1/29/11)	3-Point FG Attempts	32 by SE Missouri State (1/2/11)	6 by St. John's (1/23/11)
.750 vs. Creighton (12/11/10)	.000 at Villanova (1/29/11)	3-Point FG Percentage	.444 by South Florida (2/5/11)	.100 by Morehead State (11/15/10)
37 vs. Wake Forest (11/27/10)	9 vs. Purdue (12/5/10)	Free Throws Made	26 by Connecticut (1/8/11)	1 by SE Missouri State (1/2/11)
43 vs. Wake Forest (11/27/10)	13 vs. Purdue (12/5/10)	Free Throw Attempts	32 by Kentucky (11/21/10)	2 by SE Missouri State (1/2/11)
.860 vs. Wake Forest (11/27/10)	.526 vs. UCLA (11/18/10)	FT Percentage	1.000 by Villanova (1/29/11)	.273 by St. John's (1/23/11)
66 vs. SE Missouri State (1/2/11)	31 vs. Rutgers (2/12/11)	Rebounds	46 by UCLA (11/18/10)	23, twice (MR: by LMU, 12/30/10)
27 vs. SE Missouri State (1/2/11)	9 at Villanova (1/29/11)	Assists	19 by UCLA (11/18/10)	2 by Morehead State (11/15/10)
36 vs. New Hampshire (11/12/10)	5, twice (MR: at South Florida, 2/5/11)	Steals	15 by UCLA (11/18/10)	1 by IUPUI (11/26/10)
9 vs. IUPUI (11/26/10)	2, three times (MR: vs. Seton Hall, 2/8/11)	Blocked Shots	6, twice (MR: by St. John's, 1/23/11)) 0 by Loyola Marymount (12/30/10)
27 vs. UCLA (11/18/10)	9 vs. IUPUI (11/26/10)	Turnovers	49 by New Hampshire (11/12/10)	12 by Kentucky (11/21/10)
27, twice (MR: at Baylor, 12/1/10)	7, twice (MR: at Villanova, 1/29/11)	Fouls	28 by Wake Forest (11/27/10)	10 by Loyola Marymount (12/30/10)

Individual Superlatives

	NOTRE DAME	OPPONENT
Points Scored	27 by Natalie Novosel vs. Gonzaga (12/29/10)	31 by Maya Moore of Connecticut (1/8/11)
Field Goals Made	11 by Devereaux Peters vs. New Hampshire (11/12/10)	11 by Maya Moore of Connecticut (1/8/11)
Field Goal Attempts	24 by Natalie Novosel at Kentucky (11/21/10)	21 by Maya Moore of Connecticut (1/8/11)
Highest FG Percentage (min. 5 made)	1.000 (6-6) by Becca Bruszewski vs. Loyola Marymount (12/30/10)	.857 (6-7), twice (MR: by Chelsey Lee of Rutgers, 2/12/11)
3-Point Field Goals Made	4 by Skylar Diggins at Baylor (12/1/10)	5 by Keyla Snowden of Kentucky (11/21/10)
3-Point Field Goal Attempts	7, three times (MR: by Brittany Mallory vs. Louisville, 1/12/11)	12 by Keyla Snowden of Kentucky (11/21/10)
3-Point FG Percentage (min. 2 made)	1.000 (2-2), four times (MR: by Brittany Mallory vs. Rutgers, 2/12/11)	1.000 (2-2) by Jasmine Crew of Seton Hall (2/8/11)
Free Throws Made	11 by Natalie Novosel vs. Wake Forest (11/27/10)	10, twice (MR: by Kelly Faris of Connecticut, 1/8/11)
Free Throw Attempts	12, three times (MR: by Skylar Diggins at South Florida, 2/5/11)	12 by Victoria Dunlap of Kentucky (11/21/10)
Free Throw Percentage (min. 3 made)	1.000 (9-9) by Natalie Novosel vs. Gonzaga (12/29/10)	1.000 (10-10) by Kelly Faris of Connecticut (1/8/11)
Rebounds	13, three times (MR: by Devereaux Peters vs. SE Missouri St., 1/2/11)	14, twice (MR: by Brooklyn Pope of Baylor, 12/1/10)
Assists	10 by Brittany Mallory vs. Rutgers (2/12/11)	8 by Khadijah Rushdan of Rutgers (2/12/11)
Steals	7 by Natalie Novosel vs. New Hampshire (11/12/10)	6 by Kimetria Hayden of Baylor (12/1/10)
Blocked Shots	5 by Devereaux Peters vs. St. John's (1/23/11)	4 by Brittney Griner of Baylor (12/1/10)
Turnovers	8 by Skylar Diggins vs. Gonzaga (12/29/10)	11 by Kerah Nelson of IUPUI (11/26/10)
Minutes Played	47 by Skylar Diggins vs. UCLA (11/18/10)	40, twice (MR: by Brittney Griner of Baylor, 12/1/10)



DTREDIAN/E



2010-11 Game-By-Game Team Statistics

Date	Opponent	W/L	Score	Ove FG-A	erall Pct.	3-P FG-A	oint Pct.	FT-A	Pct.	Rebs. Off-Def-Tot	PF-DQ	Α	то	в	s	1-2-OT-OT	To
N12	NOTRE DAME	hW	99-48	37-72	.514	2-10	.200	23-31	.742	22-12-34	15-1	26	19	3	36	53-46	- 9
	NEW HAMPSHIRE			19-37	.514	3-11	.273	7-11	.636	9-16-25	23-0	10	49	3	10	12-36	4
N15	NOTRE DAME	hW	91-28	33-63	.524	3-6	.500	22-33	.667	14-33-47	20-0	24	20	4	26	40-51	9
	MOREHEAD STATE			7-40	.175	2-20	.100	12-25	.480	7-22-29	23-1	2	40	2	8	7-21	2
N18	NOTRE DAME #15 UCLA	h1L	83-86 (2ot)	34-74 30-69	.459 .435	5-15 4-15	.333 .267	10-19 22-31	.526 .710	18-25-43 18-28-46	24-1 21-0	20 19	27 26	2 2	11 15	37-30-12-4 41-26-12-7	8 8
N21	NOTRE DAME	aL	76-81	32-76	.433	2-15	.133	10-16	.625	25-26-51	27-2	11	17	5	5	35-41	7
INZ I	at #9/10 Kentucky	aL	70-01	26-66	.421	8-27	.133	21-32	.656	16-19-35	18-1	9	12	4	5	41-40	8
N26	NOTRE DAME	h2W	95-29	35-69	.507	4-9	.444	21-28	.750	16-29-45	12-0	18	9	9	23	41-54	9
1120	IUPUI	112	00 20	10-44	.227	3-15	.200	6-8	.750	7-21-28	19-1	7	35	3	1	13-16	2
N27	NOTRE DAME	h2W	92-69	26-52	.500	3-13	.231	37-43	.860	12-25-37	20-0	20	24	5	16	45-47	9
	WAKE FOREST			23-61	.377	4-15	.267	19-24	.792	15-18-33	28-2	17	25	2	10	28-41	69
N28	NOTRE DAME	h2W	85-54	30-59	.508	3-13	.231	22-29	.759	16-26-42	13-0	24	15	6	8	37-48	8
	BUTLER		05 70	18-59	.305	6-24	.250	12-14	.857	16-16-32	23-1	13	19	1	11	21-33	5
D1	NOTRE DAME	aL	65-76	24-62	.387	6-18	.333	11-15	.733	17-21-38	27-2	12	22	4	12	24-41	6
<u>D</u>	at #2/3 Baylor	1-14/	70.54	26-60	.433	3-11	.273	21-29	.724	19-24-43	12-0	12	20	5	14	38-38	7
D5	NOTRE DAME PURDUE	hW	72-51	31-62 19-52	.500 .365	1-9 1-9	.111 .111	9-13 12-18	.692	13-26-39	19-0 19-0	23 9	20 24	3 1	8 5	36-36 26-25	71 5
D8	NOTRE DAME	aW	79-43	30-60	.365	2-5	.400	17-26	.667 .654	9-22-31	19-0	19	10	6	5 16	35-44	5 7
D8		aw	79-43	30-60 15-49	.306	2-5 1-8	.400 .125	17-26	.654 .800	15-20-35 16-21-37	22-1	19	28	ь 5	3	35-44 27-16	4
<u>D11</u>	at Providence	bW/	91-54		.633	3-4	.125	12-15	.800		13-0	23		с 8	11	42-49	9
D11	NOTRE DAME CREIGHTON	hW	91-54	38-60 22-66	.033	3-4 7-26	.750	3-7	.657 .429	8-30-38 17-16-33	13-0	23 11	10 17	1	4	42-49 26-28	9 5
D20	NOTRE DAME	aW	94-43	36-63	.555	5-13	.209	17-24	.708	17-16-33	7-0	23	16	5	24	49-45	9
D20	at Valparaiso	aw	94-43	36-63 18-56	.321	5-13	.385 .238	2-4	.708	10-20-44	7-0 18-0	23 12	26	5 1	24 3	49-45 23-20	94 4
D29	NOTRE DAME	n3W	70-61	27-55	.321	6-10	.238	10-17	.500	12-32-44	18-0	12	20	3	10	33-37	7
D29		1300	70-61	27-55 26-71	.491	2-17	.000	7-11	.566	12-32-44	19-0	13	20 18	3 3	9	35-37	6
D30	vs. Gonzaga NOTRE DAME	n3W	91-47	37-64	.578	4-8	.500	13-16	.813	16-26-42	17-0	20	15	7	15	39-52	9
D30	vs. Loyola Marymount	11344	91-47	37-64 17-51	.333	4-0 4-15	.267	9-11	.818	9-14-23	14-0	20 3	24	0	5	21-26	9 4
J2	NOTRE DAME	hW	97-21	37-71	.535	4-13	.207	19-11	.679	24-42-66	8-0	27	12	5	16	46-51	9
52	SE MISSOURI STATE	1100	97-21	7-56	.125	6-32	.200	1-2	.500	8-16-24	18-0	7	22	1	5	6-15	2
J5	NOTRE DAME	aW	73-55	27-57	.474	4-12	.333	15-18	.833	13-26-39	22-0	13	18	5	14	40-33	- 73
00	at Marguette	200	10 00	19-56	.339	5-17	.294	12-20	.600	18-17-35	16-0	14	24	2	9	31-24	5
J8	NOTRE DAME	hL	76-79	27-75	.360	2-11	.182	20-25	.800	23-20-43	18-0	17	14	7	7	41-35	70
00	#2 CONNECTICUT		1010	24-57	.421	5-17	.294	26-27	.963	14-29-43	18-0	17	20	4	8	41-38	79
J12	NOTRE DAME	hW	80-60	26-55	.473	4-10	.400	24-38	.632	14-31-45	19-0	21	19	3	8	37-43	8
0.12	LOUISVILLE		00 00	21-61	.344	4-17	.235	14-23	.609	14-21-35	25-0	10	19	2	12	22-38	6
J15	NOTRE DAME	aW	82-50	30-64	.469	4-11	.364	18-22	.818	17-29-46	14-0	16	15	3	13	50-32	82
0.0	at Pittsburgh		02 00	16-49	.327	5-12	.417	13-20	.650	8-20-28	17-0	. 8	21	6	4	19-31	50
J18	NOTRE DAME	hW	80-58	26-48	.542	8-14	.571	20-29	.690	12-24-36	20-0	17	19	4	10	45-35	8
	#16/17 GEORGETOWN			22-51	.431	7-18	.389	7-17	.412	13-17-30	24-0	16	21	3	12	33-25	58
J23	NOTRE DAME	hW	69-36	28-61	.459	3-10	.300	10-14	.714	17-25-42	14-0	21	18	8	17	39-30	69
	#RV/23 ST. JOHN'S			16-50	.320	1-6	.167	3-11	.273	13-18-31	13-0	8	26	6	10	21-15	36
J29	NOTRE DAME	aW	58-43	21-56	.375	0-4	.000	16-20	.800	14-25-39	7-0	9	12	2	14	32-26	58
	at Villanova			16-44	.364	2-16	.125	9-9	1.000	3-24-27	17-0	9	19	1	7	20-23	43
F1	NOTRE DAME	hW	71-48	25-55	.455	3-12	.250	18-31	.581	14-30-44	21-0	20	18	3	16	34-37	7
	#RV/25 SYRACUSE			13-51	.255	2-14	.143	20-29	.690	14-20-34	21-0	9	24	3	11	20-28	48
F5	NOTRE DAME	aW	76-68	23-46	.500	2-5	.400	28-41	.683	14-26-40	21-0	12	18	4	5	42-34	76
	at South Florida			25-56	.446	4-9	.444	14-24	.583	11-16-27	27-0	16	14	5	11	30-38	68
F8	NOTRE DAME	hW	89-38	32-50	.640	3-5	.600	22-32	.688	13-29-42	13-0	20	19	2	17	44-45	8
	SETON HALL			14-57	.246	4-15	.267	6-10	.600	16-10-26	23-1	6	24	2	6	23-15	3
F12	NOTRE DAME	hW	71-49	27-52	.519	5-9	.556	12-16	.750	10-21-31	11-0	18	15	3	8	29-42	7
	RUTGERS			20-49	.408	2-8	.250	7-10	.700	9-19-28	18-1	13	20	3	7	25-24	49





Miscellaneous Notre Dame Statistics

LEADING SCORER

Natalie Novosel	8 (11)
Devereaux Peters	8 (10)
Skylar Diggins	6 (19)
Kayla McBride	3
Natalie Achonwa	1
Becca Bruszewski	1 (11)

LEADING REBOUNDER

Devereaux Peters	12 (27)
Natalie Achonwa	6
Becca Bruszewski	5 (11)
Erica Solomon	3 (7)
Skylar Diggins	2 (4)
Ariel Braker	1
Kayla McBride	1
Fraderica Miller	1 (1)
Natalie Novosel	1 (2)

LEADER IN ASSISTS

Skylar Diggins	18 (28)
Becca Bruszewski	2 (8)
Brittany Mallory	2 (8)
Natalie Novosel	2 (9)
Natalie Achonwa	1
Kayla McBride	1
Devereaux Peters	1 (1)
Kaila Turner	1 (1)

GAMES STARTED

Becca Bruszewski	26 (83)
Skylar Diggins	26 (56)
Natalie Novosel	26 (30)
Devereaux Peters	26 (29)
Brittany Mallory	22 (27)
Kayla McBride	4

CHARGES TAKEN

Opponents	20
Notre Dame	16

Brittany Mallory	5 (10)
Skylar Diggins	3 (5)
Natalie Achonwa	2
Becca Bruszewski	2 (16)
Natalie Novosel	1 (5)
Devereaux Peters	1 (3)
Erica Solomon	1 (6)
Kaila Turner	1 (1)

20-29-POINT SCORING GAMES	
Opponents	5
Notre Dame	13

5 (12)
4 (4)
3 (3)
1

30-POINT SCORING GAMES	
Opponents	1
Notre Dame	0

TECHNICAL FOULS Opponents 2 Notre Dame 2	4
Natalie Achonwa1Devereaux Peters1	I
FOUR-POINT PLAYSOpponents0Notre Dame0	
THREE-POINT PLAYSOpponents25Notre Dame45	22

Natalie Novosel	12
Skylar Diggins	10
Devereaux Peters	8
Becca Bruszewski	4
Natalie Achonwa	3
Kayla McBride	3
Brittany Mallory	2
Ariel Braker	1
Erica Solomon	1
Kaila Turner	1

ND'S FIRST SUBSTITUTION Ν

Natalie Achonwa	16
Kayla McBride	10
Kaila Turner	7
Erica Solomon	3
Fraderica Miller	1

BENCH POINTS Opponents 351 (13.5 ppg.) 635 (24.4 ppg.) Notre Dame

SHOT CLOCK VIOLATIONS	
Opponents	31
Notre Dame	7

JUMP BALLS CONTROLLED	
Opponents	12
Notre Dame	16
Natalie Achonwa	2/2 (1.000)
Devereaux Peters	14/26 (.538)
FIRST SCORE	
Opponents	10
Notre Dame	16
Skylar Diggins	5
Devereaux Peters	4
Becca Bruszewski	3
Natalie Novosel	3
Kayla McBride	1

RUNS OF 10-0 OR BETTER Opponents 5

Notre Dame	38

LARGEST HALFTIME LEAD 41, 53-12 vs. New Hampshire (11/12/10)

LARGEST HALFTIME DEFICIT 14, 38-24 at Baylor (12/1/10)

LARGEST LEAD 76, twice (MR: 97-21, 0:00 - 2nd vs. SE Missouri State, 1/2/11)

LARGEST DEFICIT 22, 54-32 (12:31 - 2nd) at Baylor (12/1/10)

LARGEST WIN 76, 97-21 vs. SE Missouri State (1/2/11)

LARGEST DEFEAT 11, 76-65 at Baylor (12/1/10)

MOST CONSECUTIVE PTS 36 vs. SE Missouri State (1/2/11)

MOST CONSECUTIVE OPP PTS 11, three times (MR: by Marquette, 1/5/11)

LONGEST WINNING STREAK 9 (1/12-present)

LONGEST LOSING STREAK 2 (11/18 - 11/21)

LARGEST HOME CROWD 9,149 (sellout), four times (MR: vs. Rutgers, 2/12/11)

LARGEST ROAD CROWD 7,239 at Baylor (12/1/10)

LARGEST NEUTRAL CROWD 1,352 vs. Gonzaga (12/29/10)

NOTE: totals may not add up to games played due to ties ... figures in parentheses by player totals are career totals (charges taken first tracked in '08-09)

Double-Figure Points

2010-11	Career
10	10
1	1
13	50
20	44 22
6	22
7	7
-	1
22	36
16	36
4	11
1	2
	10 1 13 20 6 7 - 22

Double-Figure Rehounds/Assists

Double Lighten	low outline of the	
	2010-11	Career
Natalie Achonwa	1	1
Becca Bruszewski	2	4
Skylar Diggins	1	2
Brittany Mallory	1*	1*
Fraderica Miller	1	1
Devereaux Peters	7	9
Erica Solomon	2	3
* - assists		

5-5-5 Games (aka "Stat Sheet Stuffers")

	2010-11	Career
Becca Bruszewski	1	2
Skylar Diggins	6	14
Brittany Mallory	1	5
Natalie Novosel	2	3
Devereaux Peters	2	5
Erica Solomon	1	1
Kaila Turner	1	1
NOTE: At least 5 in three of	of five statistical cat	egories (points,

rebounds, assists, steals or blocks)

Double-Doubles

	2010-11	Career
Becca Bruszewski	2	4
12 pts., 13 rebs. v	/s. UCLA, 11/18	
10 pts., 10 rebs. a	at Villanova, 1/29	
Skylar Diggins	1	2
19 pts., 11 rebs. v	/s. Gonzaga, 12/2	29
Brittany Mallory	1	1
10 pts., 10 asst. v	s. Rutgers, 2/12	
Devereaux Peters	6	7
10 pts., 10 rebs. v		
11 pts., 13 rebs. v	s. SE Missouri S	tate, 1/2
17 pts., 11 rebs. v		
15 pts., 10 rebs. a	at Pittsburgh, 1/1	5
14 pts., 10 rebs. \	/s. St. John's, 1/2	23
15 pts., 11 rebs. v	/s. Syracuse, 2/1	
Erica Solomon	2	2
12 pts., 12 rebs. v	/s. IUPUI, 11/26	
11 pts., 10 rebs. a	at Providence, 12	/8
Clutch Free Thro	WS (final 5 min.	+ 0T)

	FT-FTA	Pct.
Erica Solomon	4-4	1.000
Natalie Achonwa	5-6	.833
Kayla McBride	12-15	.800
Skylar Diggins	8-10	.800
Brittany Mallory	8-10	.800
Kaila Turner	4-5	.800
Devereaux Peters	4-6	.667
Fraderica Miller	5-8	.625
Natalie Novosel	9-15	.600
Ariel Braker	8-14	.571
Becca Bruszewski	8-14	.571
Veronica Badway	1-2	.500
Mary Forr	1-2	.500
'10-11 Team Totals	77-111	.694
Devereaux Peters Fraderica Miller Natalie Novosel Ariel Braker Becca Bruszewski Veronica Badway Mary Forr	4-6 5-8 9-15 8-14 8-14 1-2 1-2	.66 .62 .60 .57 .57 .57 .50 .50





The Last Time Notre Dame...

SCORING

Player scored 25 points: Natalie Novosel (27) vs. Gonzaga, 12/29/10 (@ Seattle, Wash.) Player scored 30 points: Skylar Diggins (31) vs. Vermont, 3/23/10

Player scored 35 points: Charel Allen (35) vs. Oklahoma, 3/25/08 (@ West Lafayette, Ind.) Player scored 40 points: Ruth Riley (41) at Providence, 1/30/99

Two players scored 20 points: Devereaux Peters (21) and Skylar Diggins (20) vs. Rutgers, 2/12/11 Three players scored 20 points: Danielle Green (28), Sheila McMillen (26), Ruth Riley (23) vs. West Virginia, 1/7/99

Two players scored 25 points: Alicia Ratay (26) and Ruth Riley (26) at Rutgers, 2/19/00

Player scored 25 points/3 consecutive games: Charel Allen (25 vs. DePaul, 2/11/07; 25 at Villanova, 2/13/07; 26 at Providence, 2/17/07)

None in double figures: at Seton Hall, 2/8/04

One in double figures: Skylar Diggins (10) vs. Connecticut, 3/8/10 (@ Hartford, Conn.)

Six in double figures: Natalie Novosel (16), Skylar Diggins (14), Brittany Mallory (13), Natalie Achonwa (12), Becca Bruszewski (10) and Devereaux Peters (10) vs. Seton Hall, 2/8/11 Seven in double figures: see eight in double figures

Eight in double figures: Becca Bruszewski (19), Ashley Barlow (15), Skylar Diggins (14), Fraderica Miller (11), Lindsay Schrader (11), Brittany Mallory (10) and Natalie Novosel (10) vs. Arkansas-Pine Bluft. 11/15/09

ND scored 50 points/half: 50 (1st half) at Pittsburgh, 1/15/11

ND scored 55 points/half: 55 (2nd half) vs. IPFW, 12/8/09

ND scored 60 points/half: 61 (1st half) vs. Cleveland State, 11/26/02

ND scored 100 points/BIG EAST game: 104 at Georgetown, 1/19/08 ND scored 100 points/non-BIG EAST game: 102 vs. Arkansas-Pine Bluff, 11/15/09

ND scored 100 points/home game: see 100 points/non-BIG EAST game

ND scored fewer than 15 points/half: 11 (1st half) at West Virginia, 1/13/08

ND scored fewer than 20 points/half: 19 (1st half) at Connecticut, 1/16/10

ND scored fewer than 50 points/game: 44 vs. Connecticut, 3/8/10 (@ Hartford, Conn.)

FIELD GOAL SHOOTING

Player made every shot from the field (min. 7): Crystal Erwin (9-9) vs. Washington, 12/11/04

ND shot 55 percent/game: see 60 percent/game ND shot 55 percent/consecutive games: 63.3 (38-60) vs. Creighton, 12/11/10; and 57.1 (36-63) at Valparaiso, 12/20/10

ND shot 60 percent/game: 64.0 (32-50) vs. Seton Hall, 2/8/11

ND shot 65 percent/game: 68.0 (34-50) vs. Boston College, 2/12/97

ND shot 70 percent/game: 70.2 (40-57) vs. Xavier, 2/9/85

ND shot below 25 percent/game: 24.5 (13-53) at West Virginia, 1/13/08

ND shot below 30 percent/game: 26.9 (18-67) at Connecticut, 1/16/10

ND shot below 35 percent/game: 31.3 (20-64) vs. Connecticut, 3/8/10 (@ Hartford, Conn.) ND shot below 35 percent/game and won: 33.8 (22-65) at Michigan State, 11/19/09

ND shot 55 percent/half: see 60 percent/half

ND shot 60 percent/half: 61.5 (16-26), 2nd half vs. Seton Hall, 2/8/11

ND shot 65 percent/half: 66.7 (16-24), 1st half vs. Seton Hall, 2/8/11

ND shot 70 percent/half: 71.0 (22-31), 2nd half at Boston College, 11/23/08

ND shot 55 percent/both halves: 66.7 (16-24) and 61.5 (16-26) vs. Seton Hall, 2/8/11

ND shot below 25 percent/half: 23.1 (6-26), 2nd half at Villanova, 1/29/11

ND shot below 30 percent/half: see below 25 percent/half

THREE-POINT SHOOTING

Player made 4 three-pointers/half: Skylar Diggins (1st half) at Syracuse, 1/30/10 Player made 5 three-pointers/half: Kellie Watson (1st half) vs. Michigan State, 11/29/08 Player made 5 three-pointers: Ashley Barlow at Georgetown, 2/20/10 Player made 6 three-pointers: Kellie Watson vs. Michigan State, 11/29/08 Player made 6 three-pointers: Alicia Ratay at Providence, 2/16/03 Player made 8 three-pointers: Sheila McKillen vs. St. John's, 2/28/98 (@ Piscataway, N.J.) Player attempted 10 three-pointers: 12 by Ashley Barlow at Syracuse, 1/30/10 ND made 10 three-pointers: 10 at Syracuse, 1/30/10 ND did not make a three-pointers: 20 vs. Marquette, 2/23/10 ND attempted 20 three-pointers: 20 vs. Marquette, 2/23/10 ND shot 60 percent 3FG (min. 5 att.): 60.0 (3-5) vs. Seton Hall, 2/8/11

FREE THROW SHOOTING

Player made 10 for 10 or better: 12-12 by Charel Allen vs. Oklahoma, 3/25/08 (@ West Lafayette, Ind.) ND shot 90 percent (min. 10 att.): 91.7 (11-12) vs. Evansville, 11/19/08

ND shot below 50 percent (min. 10 att.): 33.3 (4-12) vs. Cincinnati, 1/31/09

ND made 30 free throws: 37 (attempted 43) vs. Wake Forest, 11/27/10

ND made fewer than five FTs: 2 (attempted 2) vs. Connecticut, 3/8/10 (@ Hartford, Conn.)

ND attempted 40 free throws: 41 (made 28) at South Florida, 2/5/11 ND attempted fewer than 5 FTs: 2 (made 2) vs. Connecticut, 3/8/10 (@ Hartford, Conn.)

REBOUNDS

Player had 15 rebounds: Lindsay Schrader (15) vs. Cincinnati, 1/31/09

Player had 20 rebounds: Heidi Bunek (20) at DePaul, 1/20/88 Two players had double-figure rebounds: Skylar Diggins (11) and Devereaux Peters (10) vs. Gon-

zaga, 12/29/10 (@ Seattle, Wash.)

Three players had double-figure rebounds: Katryna Gaither (14), Beth Morgan (11) and Carey Poor (10) at Michigan State, 12/21/95

ND had 60 rebounds: 66 vs. Southeast Missouri State, 1/2/11

ND had 20 offensive rebounds: 23 vs. Connecticut, 1/8/11

ND had 25 offensive rebounds: 25 at Kentucky, 11/21/10

DOUBLE-DOUBLES

Points & rebounds: Devereaux Peters (15/11) vs. Syracuse, 2/1/11

Points & rebounds/consecutive games: Lindsay Schrader (12/10) at Louisville, 1/19/10; (16/12) vs. West Virginia, 1/24/10

Points & rebounds/3 consecutive games: Jacqueline Batteast (17/11) vs. Missouri State, 3/21/04; (27/12) vs. Middle Tennessee, 3/23/04; (22/12) vs. Penn State, 3/27/04 (@ Hartford, Conn.) Points & rebounds/4 consecutive games: Jacqueline Batteast (14/11) vs. Virginia Tech. 1/10/04:

Points & rebounds/4 consecutive games: Jacqueline Batteast (14/11) Vs. Virginia lech, 17/0/4; (23/11) vs. Connecticut, 1/13/04; (22/10) at West Virginia, 1/17/04; (12/10) at Syracuse, 1/21/04 Points & rebounds/5 consecutive games: Jacqueline Batteast (20/10) vs. Western Michiaan,

12/12/01; (11/12) vs. Marquette, 12/22/01; (23/10) at Rice, 12/28/01; (25/14) vs. DePaul, 12/31/01; (12/13) at Miami (Fla.), 1/2/02

Points & assists: Brittany Mallory (10/10) vs. Rutgers, 2/12/11

Points & assists/consecutive games: Niele Ivey (12/10) at Valparaiso, 11/17/00; (14/11) vs. Arizona, 11/20/00 Two players had double-doubles: Skylar Diggins (19p/11r) and Devereaux Peters (10p/10r) vs. Gonzaga, 12/29/10 (@ Seattle, Wash.)

Three players had double-doubles: Crystal Erwin (14p/10r), Megan Duffy (14p/10a) and Jacqueline Batteast (10p/10r) vs. St. John's, 1/26/05

15 points and 15 rebounds: Lindsay Schrader (19/15) vs. Cincinnati, 1/31/09

20 points and 10 rebounds: Skylar Diggins (23/10) vs. Pittsburgh, 2/6/10 20 points and 20 rebounds: Heidi Bunek (25/20) at DePaul, 1/20/88

TRIPLE-DOUBLES (only two in school history)

Points, rebounds, assists: Sara Liebscher (17p/12r/10a) vs. Detroit, 2/15/90 Points, assists, steals: Mary Gavin (11p/14a/10s) vs. Marquette, 1/31/87

ASSISTS

Player had 10 assists: Brittany Mallory vs. Rutgers, 2/12/11 Player had 10 assists/consecutive games: Megan Duffy (11 vs. Rutgers, 1/23/05; 10 vs. St. John's, 1/26/05) Player had 15 assists: Mary Gavin (17) at Marquette, 2/28/87

ND had 30 assists: 31 vs. Arkansas-Pine Bluff, 11/15/09

ND had fewer than 10 assists: 9 at Villanova, 1/29/11

ND had fewer than 5 assists: 3 vs. Villanova, 3/8/09 (@ Hartford, Conn.)

BLOCKED SHOTS

Player blocked 5 shots: Devereaux Peters vs. St. John's, 1/23/11 Player blocked 6 shots: Devereaux Peters at St. John's, 2/16/10 Player blocked 10 shots: Amanda Barksdale (11) vs. Boston College, 2/10/02 ND blocked 10 shots: 10 at St. John's, 2/16/10 ND blocked 15 shots: 16 vs. Boston College, 2/10/02 ND blocked 0 shots: vs. Villanova, 1/9/10

STEALS

Player had 7 steals: Natalie Novosel vs. New Hampshire, 11/12/10 Player had 8 steals: Ashley Barlow vs. Cincinnati, 1/31/09 ND had 20 steals: 24 at Valparaiso, 12/20/10

TURNOVERS

ND committed 25 or more: 26 vs. Gonzaga, 12/29/10 (@ Seattle, Wash.)

ND committed 25 or more and won: see 25 or more

ND committed 30 or more: 30 at Colorado, 11/15/03

ND committed 10 or fewer: 10 vs. Creighton, 12/11/10

ND committed 10 or fewer/consecutive games: 10 at Providence, 12/8/10; 10 vs. Creighton, 12/11/10 ND committed 5 or fewer: 3 at Maryland, 11/16/07

MISCELLANEOUS

Led ND in points/rebounds/assists: Skylar Diggins (23p/10r/6a) vs. Pittsburgh, 2/6/10 Hit "final minute" game-winning shot: Ashley Barlow (3FG/0:34.2 2nd) at Syracuse, 1/30/10 Four-point play: Ashley Barlow (0:08.4, 1st half) at Syracuse, 1/30/10

Made shot from midcourt or beyond: Breona Gray (48 feet at 0:00, 1st half) at Seton Hall, 1/2/07 Played every minute: Melissa Lechlitner vs. St. John's, 1/17/09

Played more than 40 minutes: Skylar Diggins (47) & Becca Bruszewski (44) vs. UCLA, 11/18/10 ND rallied from a 10-point deficit to win: trailed vs. Vermont, 10-20 with 11:37 left in 1st half and won, 84-66, 3/23/10

ND rallied from a 15-point deficit to win: trailed at Vanderbilt, 28-46 with 15:56 to play and won, 59-57, 12/30/08

ND scored 20 straight points: see 25 straight points

ND scored 25 straight points: 36-0 run vs. Southeast Missouri State, 1/2/11

OVERTIME

ND played an OT game: see played two overtimes

ND played two overtimes: vs. UCLA (L, 86-83), 11/18/10

ND won an OT game: vs. Oklahoma (79-75), 3/25/08 (@ West Lafayette, Ind.) ND won an OT game at home: vs. Bowling Green (85-81), 11/13/06

ND won an OT game at nome: vs. Bowling Green (85-81), 11/15/06 ND won an OT game on the road: at Bowling Green (86-84), 12/5/07

ND lost an OT game: see played two overtimes

3

RANKINGS

Played the No. 1 team in the AP poll: lost vs. Connecticut (59-44), 3/8/10 (@ Hartford, Conn.) Played the No. 1 team in the ESPN/USA Today/WBCA poll: see played No. 1 team in AP poll Defeated top-10 opponent: vs. #10/9 Purdue (67-58), 12/6/06 Defeated top-10 opponent on the road: at #9/10 Connecticut (65-59), 1/30/05 Defeated top-10 opponent by double digits: vs. #6/7 Rutgers (63-47), 1/23/05





The Last Time An Opponent...

SCORING

Player scored 25 points: see 30 points Player scored 30 points: Maya Moore (31), Connecticut, 1/8/11 Player scored 35 points: Angela Simpson (37), Northwestern State, 3/24/95 (@ Amarillo, Texas) Two players scored 20 points: Maya Moore (31) and Kelly Faris (20), Connecticut, 1/8/11 Three players scored 20 points: Angela Simpson (37), Bridgette Williams (24) and Stephanie Shaw (22). Northwestern State. 3/24/95 (@ Amarillo. Texas) Two players scored 25 points: Jene Morris (32) and Quenese Davis (25), San Diego State, 11/26/09 (@ St. Thomas, U.S. Virgin Islands) None in double figures: St. John's, 1/23/11 (Centhya Hart - 8 pts) One in double figures: Jasmine Crew (10), Seton Hall, 2/8/11 Five in double figures: Brittney Griner (21), Brooklyn Pope (20), Kimetria Hayden (14), Odyssey Sims (11) and Melissa Jones (10) at Baylor, 12/1/10 Six in double figures: Jannon Roland (21), Danielle McCulley (14), Jennifer Jacoby (12), Stacey Lovelace (12), Nicole Erickson (11) and Shannon Lindsey (11), Purdue, 11/30/94 Scored 50 points/half: 50 (2nd half), San Diego State, 11/26/09 (@ St. Thomas, U.S. Virgin Islands) Scored 55 points/half: see 60 points/half Scored 60 points/half: 63 (2nd half), Northwestern State, 3/24/95 (@ Amarillo, Texas) Scored 100 points/BIG EAST game: 106, Connecticut, 12/8/98 Scored 100 points/non-BIG EAST game: 103, Northwestern State, 3/24/95 (@ Amarillo, Texas) Scored fewer than 15 points/half: 6 (1st half), Southeast Missouri State, 1/2/11 Scored fewer than 20 points/half: 15 (2nd half), Seton Hall, 2/8/11 Scored fewer than 40 points/game: 38, Seton Hall, 2/8/11 FIELD GOAL SHOOTING

 FileLig GoAL shooring

 Shot 50 percent/game: 51.4 (19-37), New Hampshire, 11/12/10

 Shot 55 percent/game: 55.6 (30-54), Connecticut, 3/1/10

 Shot 56 percent/game: 56.6 (30-50), DePaul, 1/22/08

 Shot below 25 percent/game: 24.6 (14-57), Seton Hall, 2/8/11

 Shot 50 percent/game: see below 25 percent/game

 Shot 50 percent/lyame: see below 25 percent/game

 Shot 50 percent/half: 52.2 (12-23), 1st half by Rutgers, 2/12/11

 Shot 50 percent/half: see 60 percent/half

 Shot 50 percent/half: 70.0 (14-20), 2nd half by New Hampshire, 11/12/10

 Shot 50 percent/half: 70.0 (14-20), 2nd half by New Hampshire, 11/12/10

 Shot 50 percent/half: 15.4 (4-26), 2nd half by Seton Hall, 2/8/11

 Shot below 20 percent/half: see below 20 percent/half

 Shot below 30 percent/balf

THREE-POINT SHOOTING

Player made 5 three-pointers: Nyeshia Stevenson, Oklahoma, 3/28/10 (@ Kansas City, Mo.) Player made 6 three-pointers: Anne Boese, IPFW, 12/8/09 Player made 7 three-pointers: Angie Bjorklund, Tennessee, 1/5/08 Player attempted 10 three-pointers: Keyla Snowden (12), Kentucky, 11/21/10 Made 10 three-pointers: 11 by IPFW, 12/8/09 Did not make a three-pointer: 0 at LSU, 11/16/08 Shot 50 percent 3FG (min. 5 att.): 50.0 (7-14) by Oklahoma, 3/28/10 (@ Kansas City, Mo.) Shot 60 percent 3FG (min. 5 att.): 60.0 (9-15) by West Virginia, 1/24/10

FREE THROW SHOOTING

Player made 10 free throws: Kelly Faris (10), Connecticut, 1/8/11 Player made 15 free throws: Nok Duany (15) at Georgetown, 2/23/02 Player attempted 15 free throws: Candace Parker (17), Tennessee, 3/30/08 (@ Oklahoma City, Okla.) Player made 10 for 10 or better: Kelly Faris (10-10), Connecticut, 1/8/11 Shot 90 percent (min. 10 att.): 96.3 (26-27), Connecticut, 1/8/11 Shot below 50 percent (min. 10 att.): 27.3 (3-11), St. John's, 1/23/11 Made 30 free throws: 32 (attempted 37) by Illinois, 11/24/98 Made fewer than five FTs: 1 (attempted 2), Southeast Missouri State, 1/2/11 Attempted 40 free throws: 45 (made 28) at South Florida, 1/13/07

Attempted fewer than 5 FTs: 2 (made 1), Southeast Missouri State, 1/2/11

REBOUNDS

Player had 15 rebounds: Tina Charles (17), Connecticut, 3/8/10 (@ Hartford, Conn.) Player had 20 rebounds: Wendy Scholtens (20) at Vanderbilt, 1/8/89

Two players had double-figure rebounds: Abi Olajuwon (14) and Amanda Thompson (11), Oklahoma, 3/28/10 (@ Kansas City, Mo.)

Three players had double-figure rebounds: Aurora Adams (16), Brenda McCunn (11) and Paula Langseth (10), Hawaii, 3/22/81 (@ Anchorage, Alaska)

Had 50 rebounds: 56 by Pittsburgh, 2/10/08 Out-rebounded ND by 10 or more: 11 by Oklahoma, 3/28/10 (@ Kansas City, Mo.) (OU 44, ND 33)

DOUBLE-DOUBLES

Points & rebounds: Kayla Standish (16/12), Gonzaga, 12/29/10 (@ Seattle, Wash.)

Points & assists: Liad Suez-Karni (14/10), Villanova, 2/7/06

Two players had double-doubles: Abi Olajuwon (20/14) and Amanda Thompson (13/11), Oklahoma, 3/28/10 (@ Kansas City, Mo.)

Three players had double-doubles: Mary Raese (24p/10r), Mary Westerwelle (11p/10r) and Netra McGrew (10p/10a), Idaho, 3/21/86 (@ Amarillo, Texas)

15 points and 15 rebounds: Tina Charles (16/17), Connecticut, 3/8/10 (@ Hartford, Conn.)

20 points and 10 rebounds: Brooklyn Pope (20/14) at Baylor, 12/1/10

20 points and 20 rebounds: Wendy Scholtens (29/20) at Vanderbilt, 1/8/89



TRIPLE-DOUBLES

Points, rebounds, assists: Liad Suez-Karni (14p/10r/10a), Villanova, 2/7/06 Points, rebounds, steals: Diana Vines (23p/11r/12s) at DePaul, 1/24/89

ASSISTS

Player had 10 assists: Ketia Swanier (11), Connecticut, 1/27/08 Player had 15 assists: Veronica Pettry (16) at Loyola-Chicago, 2/18/89 Had 25 assists: 27, Connecticut, 3/2/99 (@ Piscataway, N.J.) Had 30 assists: 30 at Loyola-Chicago, 2/18/89 Had fewer than 10 assists: 6, Seton Hall, 2/8/11

BLOCKED SHOTS

Player blocked 5 shots: Courtney Paris (5), Oklahoma, 3/25/08 (@ West Lafayette, Ind.) Blocked 10 shots: see blocked 15 shots Blocked 15 shots: 16 at Connecticut, 1/27/07 Blocked 0 shots: Loyola Marymount, 12/30/10 (@ Seattle, Wash.)

STEALS

Player had 5 steals: Kimetria Hayden (6) at Baylor, 12/1/10 Player had 7 steals: Courtnay Pilypaitis, Vermont, 3/23/10 Player had 10 steals: Katie Smrcka-Duffy, Georgetown, 1/29/00 Had 15 steals: 15, UCLA, 11/18/10 Had 20 steals: 24, Georgetown, 1/29/00

TURNOVERS

Player committed 10 turnovers: Kerah Nelson (11), IUPUI, 11/26/10 Committed 20 turnovers or more and won: 20, Connecticut, 1/8/11 Committed 25 turnovers or more: 26, St. John's, 1/23/11 Committed 30 turnovers or more: 35, IUPUI, 11/26/10 Committed 40 turnovers or more: 40, Morehead State, 11/15/10 Committed 40 turnovers or fewer: 5 at Villanova, 1/25/03 Committed 10 turnovers or fewer: 10, Georgetown, 2/20/10

MISCELLANEOUS

Led team in points/rebounds/assists: Mi-Khida Hankins (16p/8r/3a) at Providence, 12/8/10 Hit "final minute" game-winning shot: Kelly Faris (layup/0:14.7), Connecticut, 1/8/11 Played every minute: Brittney Griner (40), Baylor, 12/1/10 Played more than 40 minutes: Danielle Robinson & Nyeshia Stevenson (45), Oklahoma, 3/28/10 (@ Kansas City, Mo.) Rallied from a 10-point deficit to win: Villanova, 3/8/09 (ND led 15-5 with 9:18 left in 1st half, VU won 58-47) (@ Hartford, Conn.)

Led ND by 10 or more at halftime: 14 at Baylor (38-24), 12/1/10

Led ND by 15 or more at halftime: 23 at Connecticut (42-19), 1/16/10

Led ND by 25 or more points: 30 by Connecticut (71-41 at 2:58 of 2nd half), 3/1/10

SCORING MARGINS — The Last Time...

ND won by 30-plus points: see 50

ND won by 30-plus points at home: see 50

ND won by 30-plus points on the road: 32 - ND 82, at Pittsburgh 50, 1/15/11

ND won by 40-plus points: see 50

ND won by 50-plus points: 51 — at ND 89, Seton Hall 38, 2/8/11 ND won by 60-plus points: 76 — at ND 97, Southeast Missouri State 21, 1/2/11

ND won by 60-plus points: 76 — at ND 97, Southeast Missouri State 21, 1/2/11

 $\begin{array}{l} \text{ND lost by 10-19 points: } 11 & - at Baylor 76, ND 65, 12/1/10 \\ \text{ND lost by 10-19 points at home: } 10 & - Rutgers 78, at ND 68, 1/27/09 \\ \text{ND lost by 10-19 points on the road: see } 10-19 points \\ \text{ND lost by 20-29 points: } 25 & - Connecticut 76, at ND 51, 3/1/10 \\ \text{ND lost by 20-29 points on the road: } 24 & - at Connecticut 70, ND 46, 1/16/10 \\ \text{ND lost by 30-plus points: } 39 & - at Tennessee 89, ND 50, 3/17/02 \\ \end{array}$



#12 Notre Dame 99, New Hampshire 48 November 12, 2010 Purcell Pavilion (Notre Dame, Ind.)

New Hampshire (48)									
Player	min	fg-a	3fg-a	ft-a	reb	ast	pf	tp	
Frankenberger	26	1-3	1-2	5-6	4	0	3	8	
McDonald	27	1-4	0-1	2-2	5	2	4	4	
Early	21	2-2	0-0	0-0	2	2	4	4	
Hogan	26	2-6	1-3	0-0	2	3	2	5	
Reed	29	5-7	1-2	0-0	3	2	0	11	
Friel	9	0-1	0-1	0-0	0	1	2	0	
Lyons	10	0-0	0-0	0-0	2	0	1	0	
Wells	23	4-9	0-2	0-0	3	0	1	8	
McKnight	20	1-2	0-0	0-0	1	0	3	2	
Flynn	9	3-3	0-0	0-3	3	0	3	6	
Team					0				
Totals	200	19-37	3-11	7-11	25	10	23	48	

Notre Dame (99)

Player	min	fg-a	3fg-a	ft-a	reb	ast	pf	tp	
Peters	16	11-13	0-0	1-1	8	0		23	
Bruszewski	15	0-1	0-0	1-2	0	3	0	1	
Diggins	19	4-11	0-1	4-6	2	4	1	12	
Novosel	18	4-5	0-0	3-3	2	1	0	11	
Mallory	20	3-8	1-4	2-2	1	3	0	9	
Solomon	14	4-6	0-0	3-3	1	0		11	
Badway	4	1-1	1-1	0-0	1	0		3	
Achonwa	16	2-4	0-0	3-4	4	5	5	7	
Miller	12	0-2	0-0	1-2	2	2	1	1	
Turner	22	0-3	0-3	2-2	1	3	3	2	
McBride	23	3-9	0-1	2-2	2	2	0	8	
Forr	9	3-4	0-0	0-0	2	1	1	6	
Braker	12	2-5	0-0	1-4	5	2	2	5	
Team					3				
Totals	200	37-72	2-10	23-31	34	26	15 9) 9	
New Hampshire 12 36 — 48 Notre Dame 53 46 — 99									

FG Pct: New Hampshire 51.4, Notre Dame 51.4. <u>3-PT FG Pct</u>: New Hampshire 27.3, Notre Dame 20.0. FT Pct: New Hampshire 63.6, Notre Dame 74.2. <u>Turnovers</u>: New Hampshire 49, Notre Dame 19. <u>Blocked Shots</u>: New Hampshire 3, Notre Dame 3 (Peters 2). <u>Steals</u>: New Hampshire 10 (Hogan, Wells 3), Notre Dame 36 (Novosel 7). <u>Attendance</u>: 8,614.

NOTES: Notre Dame's 36 steals shattered the old school record of 29 thefts that was set twice before — Feb. 9, 1985, against Xavier, and most recently on Jan. 31, 1991, at Saint Louis … the Fighting Irish also broke a nearly 30-year-old school record by forcing 49 New Hampshire turnovers — the previous record of 48 was set on Jan. 11, 1980, at the Huskie Invitational in DeKalb, Ill., during Notre Dame's final season as an AIAW Division III program (the Einsting firsh moving up to Division III program (the Dame's final season as an AIAW Division III program

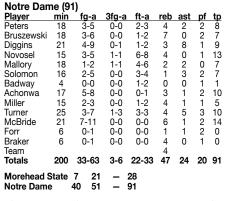
Fighting Irish moved up to Division I for the 1980-81 campaign) ... Notre Dame's 28 consecutive points in the first half were just three shy of the school record for the longest interrupted string of points, with the 31-0 record run occurring on Jan. 18, 1997, at Purcell Pavilion ... the Fighting Irish allowed just 12 UNH points in the first half, the fewest given up by Notre Dame in a single period since Dec. 13, 2003, when Dayton tallied just 11 points in a 78-41 Notre Dame win at Purcell Pavilion ... the Fighting Irish allowed just 20 UNH points in z 78-41 Notre Dame win at Purcell Pavilion ... the Fighting Irish allowed just 12 UNH points in a 78-41 Notre Dame win at Purcell Pavilion ... the Fighting Irish now are 26-8 (7.65) in season openers, stricthing their current winning streak in lidlifters in 16 consecutive games (Notre Dame also is 21-3 in season openers during the 24-year tenure of head coach Muffet McGraw ... the 51-point margin is the second-largest winning spread in a season opener in school history, topped only by a program-record 78-point margin of victory (113-35) in the 1989-90 season opener against Liberty (Nov. 24, 1989) at the UCF Rotary Classic in Orlando, Fla. ... the's the second consecutive season in which Notre Dame won a game by at least 50 points, following last year's 90-31 win over Charlotte on Dec. 20, 2009, at Purcell Pavilion ... Notre Dame BIG EAST Conference in 1995-96, with a 22-1 (.957) record since the start of the 2000-01 season and an active 17-game winning streak; New Hampshire was the first of seven first-fire opponents on Notre Dame moves to 3-0 all-time against the America East Conference ... Peters' previous career-high scoring night was 15 points, and she also set a career high with 11 made field goals ... junior guard Natalie



#12 Notre Dame 91, Morehead State 28 November 15, 2010

Purcell Pavilion (Notre Dame, Ind.)

Morehead	I State	e (28)						
Player	min	fg-a	3fg-a	ft-a	reb	ast	pf	tp
Hillman	19	1-4	0-2	0-0	1	0	5	2
Harris	35	1-5	0-0	3-8	6	1	1	5
Bozeman	34	4-13	2-10	2-4	2	0	2	12
Dixon	25	0-3	0-2	2-4	2	0	2	2
Lumpkin	24	0-7	0-1	5-6	3	0	3	5
Robinson	16	0-1	0-0	0-0	2	0	4	0
Turner	18	0-3	0-3	0-1	1	1	3	0
Cox	15	0-0	0-0	0-2	2	0	2	0
Ituen	10	0-1	0-1	0-0	2	0	1	0
Parker	4	1-3	0-1	0-0	1	0	0	2
Team					7			
Totals	200	7-40	2-20	12-25	29	2	23	28



FG Pct: Morehead State 17.5, Notre Dame 52.4. <u>3-PT FG Pct</u>: Morehead State 10.0, Notre Dame 50.0. <u>FT Pct</u>: Morehead State 48.0, Notre Dame 66.7. <u>Turnovers</u>: Morehead State 40, Notre Dame 20. <u>Blocked Shots</u>: Morehead State 2, Notre Dame 4. <u>Steals</u>: Morehead State 8 (Bozeman 4), Notre Dame 26 (Mallory, Miller 5). <u>Attendance</u>: 8,614.

NOTES: Notre Dame has posted back-to-back wins by at least 50 points for the first time in school history, following its 51-point victory (99-48) over New Hampshire with the win over Morehead ... Notre Dame tied a school record (and set a new Purcel State Pavilion record) for fewest points allowed in one half by holding Pavilion record) for rewest points allowed in one hait by holding Morehead State to seven points in the first half; the Fighting Irish also limited Maryland to seven points in the opening 20 minutes of a 49-40 win on Jan. 9, 1985, in College Park, Md. ... Notre Dame gave up just 28 points to MSU, the third-fewest points ever allowed by the Fighting Irish in a single game – the only lower opponent point totals came on Jan. 31, 1978 (68-25 win over Grace at Purcell Pavilion) and Jan. 21, 1982 (an 84-27 win at Valnergie). Noter Dame's 62-point marrie of witch we equals at Valparaiso) ... Notire Dame's 63-point margin of victory equals the second-largest winning spread in school history, topped only by a 78-point win (113-35) over Liberty on Nov. 24, 1989, at the UCF Rotary Classic in Orlando, Fla. (also the last time the Fighting Tish won a game by at least 63 points) ... the margin of victory also tied the Purcell Pavilion record set twice before – Dec. 8, 1981, a 92-29 win over Saint Mary's (Ind.), and most recently on Feb. 28, 1985, with a 99-36 victory over Butler ... the Fighting Irish have forced at least 40 turnovers in each of their first two games (school-record 49 vs. New Hampshire, 40 vs. Morehead State), the first time in school history they have registered consecutive 40-takeaway games ... Notre Dame nabbed 26 steals against Morehead State, the fifth-highest single-game steal total in school history ... Morehead State's .175 field goal percentage (7-for-40) history ... Morehead State's. 1/5 field goal percentage (/-tor-40) was the lowest by a Fighting Irish opponent since Butler shot an opponent record-low. 149 (9-for-61) on Jan. 30, 1984, at historic Hinkle Fieldhouse in Indianapolis ... Morehead State's two first-half field goals were one off the Notre Dame opponent record for fewest baskets made in one half, trailing Dayton's 1-for-20 effort in the opening 20 minutes on Dec. 13, 2003, at Purcell Pavilion ... Morehead State was credited with just two assists, the fewest balance for a Eighting Irich opponent record for a 14, 1002 whom helpers for a Fighting Irish opponent since Jan. 14, 1993, when Detroit Mercy also had two assists in an 80-55 Notre Dame win at Purcell Pavilion ... Notre Dame is 43-5 (.896) against first-time opponents since joining the BIG EAST in 1995-96, including a 23-1 (.958) mark against new teams since the start of 2000-01, with a current 18-game winning streak and 21-game home winning streak against first-time opponents ... Notre Dame improves to 63-11 (.851) in the month of November since joining the BIG EAST 16 seasons ago; the Fighting Irish also have an active 16-game November winning streak.



#15 UCLA 86, #12 Notre Dame 83 (20T) Super Six Series November 18, 2010

Purcell Pavilion (Notre Dame, Ind.)

UCLA (00)								
Player	min	fg-a	3fg-a	ft-a	reb	ast	pf	tp
Nzekwe	27	1-2	0-0	2-2	8	0	2	4
Dixon	31	6-9	0-0	6-8	11	2	4	18
Morris	35	5-12	3-6	4-4	4	3	4	17
Campbell	40	3-10	0-2	2-3	4	7	2	8
Gardner, R.	30	5-12	1-5	1-2	1	2	3	12
Earl	4	0-0	0-0	0-1	1	0	0	0
Williams	11	0-1	0-0	0-0	3	1	1	0
Nyingifa	32	3-7	0-1	5-6	8	1	2	11
Walker	37	7-16	0-1	2-5	4	3	3	16
Costa	3	0-0	0-0	0-0	0	0	0	0
Team					2			
Totals	250	30-69	4-15	22-31	46	19	21	86

Notre Dame (83)

Notre Dame (03)										
Player	min	fg-a	3fg-a	ft-a	reb	ast	pf	tp		
Peters	18	Ĩ-9	0-0	1-2	2	4	3	3		
Bruszewski	44	6-12	0-0	0-0	13	3	5	12		
Diggins	47	10-21	0-4	2-3	1	5	4	22		
Novosel	39	7-12	2-4	3-6	6	4	4	19		
Mallory	22	1-4	1-3	1-2	1	1	1	4		
Solomon	10	1-2	0-0	1-2	2	0	2	3		
Achonwa	28	4-5	0-0	1-2	9	0	1	9		
Miller	2	0-0	0-0	0-0	0	0	0	0		
Turner	7	0-1	0-1	0-0	0	0	2	0		
McBride	33	4-8	2-3	1-2	4	3	2	11		
Team					5					
Totals	250	34-74	5-15	10-19	43	20	24	83		
UCLA Notre Dame	•	41 26 37 30		7 - 4 -	- 86 - 83					

FG Pct: UCLA 43.5, Notre Dame 45.9. <u>3-PT FG Pct</u>: UCLA 26.7, Notre Dame 33.3. FT Pct: UCLA 71.0, Notre Dame 52.6. Turnovers: UCLA 26, Notre Dame 27. <u>Blocked Shots</u>: UCLA 2, Notre Dame 2. <u>Steals</u>: UCLA 16 (Morris 3), Notre Dame 11 (Diggins 3). <u>Attendance</u>: 7,824.

NOTES: This was the fourth double-overtime game in Notre Dame women's basketball history and the first since Nov. 30, 1997, when the Fighting Irish defeated UCLA, 93-91 at Pauley Pavilion in Los Angeles ... it also was just the second double-OT women's basketball game in Purcell Pavilion history — Nebraska defeated Notre Dame, 89-88 in two extra periods on Feb. 25, 1982 ... the Fighting Irish were playing their first overtime game at home (of any length) since Nov. 13, 2006, when they defeated Bowling Green, 85-81 in one OT ... this marked the eighth consecutive season in which Norr Dame has played at least one overtime game ... the Fighting Irish fall to 4-9 all-time against UCLA, with the series in South Bend now knotted at 3-3 ... the loss snaps a 16-game Fighting Irish winning streak in the month of November, a run that started on Nov. 20, 2007, with a 94-41 win at Central Michigan ... Notre Dame is 63-12 (.840) in November games since joining the BIG EAST Conference in 1995-96 ... the Fighting Irish fall to 18-17 (.514) against Pac-10 Conference teams, with the Bruins being the first Pac-10 team to defeat Notre Dame since USC earned a 69-58 win on Nov. 24, 2006, at the Galen Center in Los Angeles ... the Fighting Irish also tumble to 9-4 (.692) against the Pac-10 at Purcell Pavilion, ending their seven-game winning streak against that conference; UCLA is the first Pac-10 team to defeat Notre Dame at Purcell Pavilion since Nov. 24, 1991, when No. 5/7 Stanford defeated the Fighting Irish, 88-76 ... it was just the eighth in Notre Dame's last 95 non-conference home games, and the first since March 22, 2009, when Minnesota upset the Fighting Irish, 79-71 in the first round of the NCAA Championship; it's the first regular-season non-conference home loss for Notro Dame since Jan. 5, 2008, when third-ranked Tennessee earned an 87-63 win ... the Fighting Irish had their 19-game regular-season non-conference winning streak snapped ... it was just the fifth time in 147 games (since joining the BIG EAST in 1995-96) that Notre Dame lost when scoring at least 80 points; most recently, an 81-80 loss to DePaul on Jan. 22, 2008, also at Purcell Pavilion ... Natalie Novosel tied her career high with 19 points ... Skylar Diggins posted her eighth career 20-point game ... Diggins' 47 minutes played were the most by a Fighting Irish player in a single game since Nov. 30, 1997, when Mollie Peirick also played 47 minutes in the double-OT win at UCLA

....Becca Bruszewski collected her third career double-double, and first since Nov. 15, 2009, when she nabbed 19 points and 10 rebounds in a season-opening win over Arkansas-Pine Bluff at Purcell Pavilion ... Bruszewski's 13 rebounds also were a career high, as was her 44 minutes played.







#9/10 Kentucky 81, #12 Notre Dame 76 November 21, 2010 Memorial Coliseum (Lexington, Ky.)

Notre Dame (76)											
Player	min	fg-a	3fg-a	ft-a	reb	ast	pf	tp			
Peters	13	1-3	0-0	0-0	6	1	5	2			
Bruszewski	31	5-9	0-1	2-5	8	1	5	12			
Diggins	34	7-17	0-2	4-5	3	1	4	18			
Novosel	35	8-24	1-7	4-6	8	3	2	21			
McBride	34	5-9	0-2	0-0	2	4	1	10			
Solomon	9	1-3	0-0	0-0	3	0	0	2			
Achonwa	22	2-4	0-0	0-0	13	1	4	4			
Miller	3	0-1	0-0	0-0	0	0	2	0			
Turner	18	3-6	1-3	0-0	2	0	4	7			
Braker	1	0-0	0-0	0-0	0	0	0	0			
Team					6						
Totals	200	32-76	2-15	10-16	51	11	27	76			

Kentucky (81)

Player	min	fg-a	3fg-a	ft-a	reb	ast	pf	tp
Dunlap	38	7-12	0-2	10-12	14	4	2	24
Mathies	34	2-9	0-1	2-8	4	0	2	6
Snowden	28	5-14	5-12	2-2	2	0	1	17
Morrow	5	0-2	0-1	0-0	0	0	0	0
Conwright	25	2-6	0-2	4-6	0	3	5	8
Riley	15	2-6	0-2	1-2	0	0	1	5
Pinkett	23	7-14	3-6	0-0	5	0	3	17
Evans	23	0-2	0-1	2-2	2	2	4	2
Henderson	9	1-1	0-0	0-0	3	0	0	2
Team					5			
Totals	200	26-66	8-27	21-32	35	9	18	81
Notre Dame Kentucky	•	35 41 41 40		76 81				

FG Pct: Notre Dame 42.1, Kentucky 39.4. **3-PT FG Pct:** Notre Dame 13.3, Kentucky 29.6. FT Pct: Notre Dame 62.5, Kentucky 65.6. Turnovers: Notre Dame 17, Kentucky 12. Blocked Shots: Notre Dame 5 (Novosel 2), Kentucky 4 (Dunlap 3). Steals: Notre Dame 5 (Achonwa, Turner 2), Kentucky 5 (Dunlap 2). Attendance: 6,794.

NOTES: Notre Dame was facing back-to-back opponents ranked in the top 15 of the Associated Press poll during the regular season for the first time since the 2004 Preseason WNIT, when the Fighting Irish defeated #6 Duke (76-65 on Nov. 17) and #10/9 Ohio State (66-62 on Nov. 20) ... Notre Dame sees its 18-game winning streak against first-time opponents snapped, falling to a new foe for the first time since Nov. 21, 2001, when Colorado State shaded the Fighting Irish, 72-66, in Fort Collins, Colo. ... Notre Dame is 23-2 against first-time opponents since the start of the 2000-01 season and 43-6 against new teams since ioning the BIG EAST Conference in 1995-96 ... Kentucky was the third of seven first-time opponents on this year's Fighting Irish schedule, and third in four games following home wins over New Hampshire (99-48) and Morehead State (91-28) during the opening weekend of the season ... Notre Dame basketball teams fall to 0-5 all-time at Memorial Coliseum, with this being the first time a Fighting Irish hoops squad played in the historic venue since 1961, when the UK men's team defeated its Notre Dame counterpart, 100-53 ... Notre Dame basketball come to an end, falling to a SEC school for the first time since March 30, 2008, when Tennessee rallied past the Fighting Irish, 74-64 in the NCAA Oklahoma City Regional semifinals at the Ford Center in Oklahoma City Okla ... for the second time this season, Notre Dame posted a rebound margin of +16 or better, having notched a season-high 51 rebounds, its best total on the glass since Dec. 31, 2009, when the Fighting Irish nabbed 56 caroms in a 74-69 win over #18/16 Vanderbilt, also at Purcell Pavilion ... in her homecoming game, Lexington, Ky., native (and junior guard) Natalie Novosel scored a career-high 21 points, two more than her previous best set twice before (most recently on Dec. 2, 2009, against Eastern Michigan), and she set new personal bests with eightfield goals (previous: seven, three times, including und reached that mark twice before (most re



#18/16 Notre Dame 95, IUPUI 29 *WBCA Classic* November 26, 2010

Purcell Pavilion (Notre Dame, Ind.)

IUPUI (29)								
Player	min	fg-a	3fg-a	ft-a	reb	ast	pf	tp
Nelson	31	2-9	0-3	0-0	4	1	2	4
Mitchell	19	0-2	0-0	0-0	1	1	5	0
Bellamy	17	0-0	0-0	2-2	2	0	2	2
Gaskin	25	1-6	0-2	1-1	4	1	1	3
Horne	21	3-5	1-1	0-0	2	0	1	7
Collins	16	1-5	1-5	0-0	0	1	0	3
Cotton	8	0-1	0-0	0-0	0	0	0	0
Eichelberger	15	1-5	1-2	0-0	2	0	0	3
Nunley-Lash	28	2-7	0-1	3-5	7	1	4	7
Luster	10	0-3	0-1	0-0	3	2	2	0
Blaydes	10	0-1	0-0	0-0	0	0	2	0
Team					3			
Totals	200	10-44	3-15	6-8	28	7	19	29
Nature Dam		-1						
Notre Dam			of	a .		4		
Player	min	fg-a	3fg-a	ft-a	reb	ast	pf	tp

Peters	20	7	12	0-0	4-4	6	0	0	18
Bruszewski	19	3	-5	0-0	3-4	3	2	1	9
Diggins	22	2	-6	0-1	3-5	4	7	1	7
Novosel	23	4	-7	2-3	2-2	1	2	1	12
McBride	26	4	-6	0-0	0-0	2	2	1	8
Solomon	20	5	-8	0-0	2-5	12	0	4	12
Badway	6	0	-3	0-0	0-0	2	0	0	0
Achonwa	16	3	-5	0-0	3-3	5	0	2	9
Turner	28	2	-6	2-5	2-2	2	5	2	8
Forr	7	1	-5	0-0	0-0	1	0	0	2
Braker	13	4	-6	0-0	2-3	6	0	0	10
Team						1			
Totals	200	35	-69	4-9	21-28	45	18	12	95
IUPUI		13	16	_	29				
Notre Dame	•	41	54	-	95				

FG Pct: IUPUI 22.7, Notre Dame 50.7. <u>3-PT FG Pct</u>: IUPUI 20.0, Notre Dame 44.4. <u>FT Pct</u>: IUPUI 75.0, Notre Dame 75.0. <u>Turnovers</u>: IUPUI 35, Notre Dame 9. <u>Blocked Shots</u>: IUPUI 3, Notre Dame 9 (Solomon 3). <u>Steals</u>: IUPUI 1, Notre Dame 23 (Turner 5). <u>Attendance</u>: 8,848.

NOTES: Notre Dame's 66-point margin of victory is the secondlargest in school history, topped only by a 78-point spread (113-35) against Liberty on Nov. 24, 1989, in the UCF Rotary Classic in Orlando, Fla. ... the margin also is the largest home win in school history, surpassing the 63-point difference (91-28) against Morehead State just 11 days earlier ... prior to this season, Notre Dame had won three times by 60-or-more points in the program's first 33 seasons (and not once since that November 1989 win over Liberty) ... the 29 points by IUPUI tie for the fourth-fewest points allowed by Notre Dame in a single game – the only lower opponent point totals came on Jan. 31, 1978 (68-25 win at home vs. Grace), Jan. 21, 1982 (84-27 win at Valparaiso) and Nov. 15, 2010 (91-28 win at home vs. Morehead State); the Fighting Irish also defeated Saint Mary's (Ind.), 92-29 on Dec. 8, 1981, at Purcell Pavilion ... for the third time in five games this season, Notre Dame forced at least 35 opponent turnovers and recorded at least 20 steals ... conversely, Notre Dame turned the ball over a seasonlow nine times, its fewest giveaways since Feb. 6, 2010, when it had a similar nine-turnover day in an 86-76 win over Pittsburgh at Purcell Pavilion ... the Fighting Irish have won 22 of their last 25 regular-season tournament games ... Notre Dame extends its current winning streak against Indiana schools to 13 in a row and Fica Solomon registered her first career double-double with 12 points and a career-high 12 rebounds (topping her previous high of 10 rebounds on Jan. 24, 2009, at Villanova) ... Solomon also matched her career best with three steals, a mark she equaled for the third time after most recently doing so on Nov. 15 vs. Morehead State ... freshman forward Ariel Braker posted season highs with 10 points, six rebounds and two blocks ... sophomore guard Kaila Turner collected her first career '5-5-5" game with eight points and career-high-tying marks of five assists and five steals; she last had five assists on Nov.



[]]];{][]]{]]

#18/16 Notre Dame 92, Wake Forest 69 WBCA Classic

November 27, 2010

Purcell Pavilion (Notre Dame, Ind.)

Wake Forest (69)									
Player	min	fg-a	3fg-a	ft-a	reb	ast	pf	tp	
Waters	21	2-4	0-0	4-4	3	3	1	8	
Garcia	18	2-5	0-1	1-2	1	1	4	5	
Thomas	23	2-7	1-2	0-0	2	5	2	5	
Boykin	26	3-8	1-2	2-2	3	0	2	9	
Ray	24	4-7	0-1	5-6	5	1	5	13	
Hall	7	0-3	0-2	0-0	1	0	2	0	
Douglas	16	1-6	1-2	2-2	1	3	5	5	
Johnson	7	0-2	0-1	0-0	1	0	0	0	
Walker	14	2-6	1-2	2-4	2	1	0	7	
Carnes	10	0-2	0-2	0-0	0	0	1	0	
Wright	22	6-8	0-0	2-2	4	1	4	14	
Williams	12	1-3	0-0	1-2	4	2	2	3	
Team					6				
Totals	200	23-61	4-15	19-24	33	17	28	69	

Notre Dame (92)

Player	min	fg-	а	3fg-a	ft-a	reb	ast	pf	tp
Peters	21	4-t		0-0	4-4	5	2	3	12
Bruszewski	19	3-8	В	0-2	2-4	7	4	3	8
Diggins	29	3-9	9	0-1	5-7	2	2	3	11
Novosel	28	5-9	9	2-5	11-12	3	3	1	23
McBride	20	3-4		0-1	0-0	2	0	2	6
Solomon	15	4-	5	0-0	6-6	5	1	3	14
Badway	2	0-	1	0-0	0-0	0	0	0	0
Achonwa	15	3-		0-0	5-6	5	3	0	11
Turner	23	0-0		0-2	2-2	2	3	1	2
Mallory	15	1-2	2	1-2	0-0	1	1	3	3
Forr	3	0-	1	0-0	0-0	0	0	0	0
Braker	10	0-0	0	0-0	2-2	3	1	1	2
Team						2			
Totals	200	26-	52	3-13	37-43	37	20	20	92
Wake Fores Notre Dame			41 47	Ξ	69 92				
noac Dunie					~				

FG Pct: Wake Forest 37.7, Notre Dame 50.0. 3-PT FG Pct: Wake Forest 26.7, Notre Dame 23.1. FT Pct: Wake Forest 79.2, Notre Dame 86.0. Turnovers: Wake Forest 25, Notre Dame 24. Blocked Shots: Wake Forest 2, Notre Dame 5 (Solomon 2). Steals: Wake Forest 10 (Thomas 3), Notre Dame 16 (Novosel 4). Attendance: 8,294.

NOTES: Notre Dame has won 23 of its last 26 regular-season tournament games, dating back to the start of the 1996-97 season ... the Fighting Irish set a school record by making 37 free throws, topping the old mark of 33 converted foul shots, set on three different occasions (the last on Feb. 4, 2007, in a win over West Virginia at Purcell Pavilion) ... Notre Dame's 43 free throw attempts tied for the fourth-most in school history, and most since Jan. 15, 2001, when the Fighting Irish went to the stripe a school record-tying 46 times against Connecticut in a 92-76 win at Purcell Pavilion ... Notre Dame also shot a season-best .860 from the foul line and shot at least 50 percent for the field for the fourth most in six games this year ... Wake Forest was the fourth of seven first-time opponents on Notre Dame's schedule this season, with the Fighting Irish improving to 44-6 (.880) against new foes since joining the BIG EAST Conference in 1995-96, and 24-2 (.923) against first-time opponents since the start of the 2000-01 season ... Notre Dame rises to 13-2 (.867) all-time against teams from the state of North Carolina, including a 5-0 record at Purcell Pavilion ... Wake Forest was the 195-96, and 24-2 (.923) against first-time opponents since the start of the 2000-01 season ... Notre Dame rises to 13-2 (.867) all-time against teams from the state of North Carolina, including a 5-0 record at Purcell Pavilion ... Wake Forest was the 10th different ACC opponent Notre Dame has faced, with the Fighting Irish now having played every school in that conference except Clemson and Florida State ... for the third time this season, junit played every school in that conference except Clemson and Florida State ... for the third time this season, junit guad the reater on Nov. 15 against Morehead State) ... junior forward Erica Solomon finished one point shy of her career scoring hid, which she set on Nov. 23, 2008. At Boston College.







#18/16 Notre Dame 85, Butler 54 WBCA Classic

|]] ; {]]]]]]]]]]]

November 28, 2010 Purcell Pavilion (Notre Dame, Ind.)

Butler (54)								
Player	min	fg-a	3fg-a	ft-a	reb	ast	pf	tp
Hamilton	33	4-6	0-0	3-4	8	0	2	11
Hamm	14	1-4	0-0	1-2	1	2	5	3
Bowen	38	5-12	4-7	0-0	9	1	3	14
Burns	27	4-9	0-2	6-6	2	3	0	14
Brierly	25	2-9	1-5	0-0	1	4	4	5
Freeman	15	0-3	0-2	0-0	1	0	4	0
Pittman	14	1-7	1-5	0-0	0	1	3	3
McDivitt	2	0-1	0-1	0-0	0	0	0	0
Jennings	1	0-0	0-0	0-0	0	0	0	0
Grbic	15	1-1	0-0	2-2	1	0	2	4
Cobb	8	0-3	0-2	0-0	0	2	0	0
Bass	7	0-3	0-0	0-0	2	0	0	0
May	1	0-1	0-0	0-0	0	0	0	0
Team					7			
Totals	200	18-59	6-24	12-14	32	13	23	54
Notre Dan			••					
Player	min	fg-a	3fg-a	<u>ft-a</u>	reb	ast	pf	tp
Peters	27	4-6	0-0	3-3	7	3	4	11
Bruszewski	20	4-6	0-0	2-3	1	1	3	10
Diggins	27	3-6	0-2	5-5	5	7	2	11
Novosel	30	7-14	1-5	5-8	5	3	1	20
McBride	30	4-7	0-1	3-4	5	3	0	11
Solomon	13	2-6	0-0	2-2	4	2	2	6
Badway	1	0-0	0-0	0-0	0	0	0	0
Achonwa	19 15	3-4 1-4	0-0	0-0	4	2	0	6

Notre Dame	•	37	48	_	85				
Butler		21	33	_	54				
Totals	200	30	-59	3-13	22-29	42	24	13	85
Team						5			
Braker	3	C)-3	0-0	1-2	3	0	0	1
Forr	2	C)-0	0-0	0-0	1	0	0	0
Mallory	13	2	-3	2-3	0-0	2	0	1	6
Turner	15	1	-4	0-2	1-2	0	3	0	3

FG Pct: Butler 30.5, Notre Dame 50.8. <u>3-PT FG Pct</u>: Butler 25.0, Notre Dame 23.1. <u>FI Pct</u>: Butler 85.7, Notre Dame 75.9. <u>Turnovers</u>: Butler 19, Notre Dame 15. <u>Blocked Shots</u>: Butler 1, Notre Dame 6 (Diggins 2). <u>Steals</u>: Butler 11 (Bowen 3), Notre Dame 8 (Novosel, McBride 2). <u>Attendance</u>: 8,279.

NOTES: Notre Dame wins the WBCA Classic, the 14th regular season tournament title in program history, and the second in as many seasons following last Thanksgiving's three-game run to the Paradise Jam Island Division championship in the U.S. Virgin Islands ... the Fighting Irish now have won 24 of their last 27 regular season tournament games since the start of the 1996-27 season, with the only three losses coming in the Preseason WNIT semifinals (1996 - 72-59 vs. #3/2 Tennessee in Ruston, La.; 2007 - 75-59 at #3 Maryland) and the title game of the 2003 WBCA Classic (67-63 in overtime at #20 Colorado) ... since the Maryland loss, Notre Dame has won six consecutive regular season tournament games ... the Fighting Irish were playing Butler for the first time since Dec. 1, 1999, although it was the 26th all-time meeting between the in-state rivals, who played regularly as members of the now-defunct North Star Conference and Midwestern Collegiate Conference (now known as the Horizon League); it's the second-most games played against a current non-conference opponent behind the 28-game series with Dayton ... Notre Dame improves to 20-6 all-time against Butler and extends its current series winning streak against the Bulldogs to six consecutive games ... Butler becomes the ninth Fighting Irish opponent that Notre Dame has defeated at least 20 times in series history, joining Marquette (29), Georgetown (23), Syracuse (23), Valparaiso (23), Dayton (22), Detroit (22), Loyola-Chicago (21) and Xavier (20) on that list ... the 31-point margin also was the largest in the Notre Dame-Butler series since Feb. 12, 1991, when Notre Dame downed Butler, 94-62 at Purcell Pavilion ... the When Notre Dame downed Butter, 94-b2 at Purcell Pavilion ... the Fighting Irish rise to 119-32 (.788) all-time against other Indiana schools, including an active 14-game winning streak ... Notre Dame also moves to 59-11 (.843) all-time against in-state op-ponents at Purcell Pavilion ... junior guard Natalie Novosel earned the second regular season tournament MVP by a Fighting Irish player in as many seasons, following Skylar Diggins' selection as the Paradise Jam Island Division MVP last year ... Novosel's all-tournament team selection was the first of the cararer she was all-tournament team selection was the first of her career: she was joined on the squad by teammates Devereaux Peters and Erica Solomon (also the first all-tournament selections of their careers).



#2/3 Baylor 76, #16 Notre Dame 65 December 1, 2010 Ferrell Center (Waco, Texas)

renen	Center

Notre Dame (65)										
Player	min	fg-a	3fg-a	ft-a	reb	ast	pf	tp		
Peters	16	3-7	0-0	2-2	6	1	4	8		
Bruszewski	28	1-7	0-1	0-0	2	0	4	2		
Diggins	39	8-17	4-7	1-3	1	5	1	21		
Novosel	26	3-10	0-4	6-8	3	1	5	12		
Mallory	22	3-7	2-3	0-0	6	2	3	8		
Solomon	20	3-5	0-0	0-0	9	0	5	6		
Achonwa	16	1-3	0-0	0-0	3	0	2	2		
Turner	9	0-0	0-0	0-0	0	3	2	0		
McBride	24	2-6	0-3	2-2	3	0	1	6		
Team					5					
Totals	200	24-62	6-18	11-15	38	12	27	65		
Baylor (76)										

Baylor (70)							
Player	min	fg-a	3fg-a	ft-a	reb	ast	pf	tp
Pope	37	10-17	0-0	0-0	14	3	4	20
Griner	40	8-19	0-0	5-10	8	2	3	21
Hayden	25	4-10	1-4	5-5	3	1	0	14
Madden	28	0-6	0-3	0-0	5	1	2	0
Jones	37	2-2	0-0	6-7	7	4	1	10
Sims	24	2-5	2-4	5-7	1	0	2	11
Robertson	1	0-0	0-0	0-0	0	0	0	0
Condrey	8	0-1	0-0	0-0	0	1	0	0
Team					5			
Totals	200	26-60	3-11	21-29	43	12	12	76
Notre Dame Bavlor	e	24 41 38 38		65 76				

FG Pct: Notre Dame 38.7, Baylor 43.3. <u>3-PT FG Pct</u>: Notre Dame 33.3, Baylor 27.3. FTPct: Notre Dame 73.3, Baylor 72.4. <u>Turnovers</u>: Notre Dame 22, Baylor 20. <u>Blocked Shots</u>: Notre Dame 4 (Peters 2), Baylor 5 (Griner 4). <u>Steals</u>: Notre Dame 12 (Diggins, Novosel 4), Baylor 14 (Hayden 6). <u>Attendance</u>: 7,239.

NOTES: Notre Dame was playing its third top-15 team in the past 13 days, with those three opponents (#15 UCLA, #9/10 Kentucky and #2/3 Baylor) accounting for the three Fighting Irish losses this season, all by 11 points or fewer, two on the road (UK and BU) and the UCLA defeat coming by three points in double overtime ... in all three losses, Notre Dame either led or was within six points of the lead with less than five minutes remaining ... Baylor was the fifth of seven first-time opponents on Notre Dame's schedule this year, with the Fighting Irish tumbling to 3-2 against those new foes ... Notre Dame also drops to 44-7 (.863) against first-time opponents since joining the BIG EAST Conference in 1995-96, with a 24-3 (.889) record since the start of the 2000-01 season ... the Fighting Irish are 7-7 all-time against Texas schools (4-7 away from South Bend), with this being the first game for Notre Dame las drops to 24.201 (a 72-61 loss at Rice) ... the Fighting Irish are 8-11 (.421) all-time against the current Big 12 Conference alignment; this marked the first time Altered a Big 12 school outside of a tournament setting (regular season or postseason) in 10 meetings since the conference was founded in 1996-97 ... this was the first time all season Notre Dame did not have at least four players score in double figures (although two players finished with eight points in addition to the two double-digit scorers) ... the Fighting Irish were outrebounded for just the second time all season (UCLA finished with a 46-43 edge on the glass on Nov. 18 in its double-OT matchup at Notre Dame)... sophomore guard Skylar Diggins four threys were part of a season-ligh six three-pointers made by the Fighting Irish ... Diggins sole dout at least five assists for the fifth time in eight games this season.



#16 Notre Dame 72, Purdue 51 December 5, 2010 Purcell Pavilion (Notre Dame, Ind.)

Purdue (5	1)							
Player	min	fg-a	3fg-a	ft-a	reb	ast	pf	tp
Ostarello	15	2-4	0-0	0-0	2	1	2	4
Jones	21	0-3	0-0	3-5	2	0	2	3
Rayburn	31	4-10	0-3	8-9	7	1	3	16
Moses	32	5-8	0-0	1-2	2	1	3	11
Poston	21	0-1	0-0	0-0	2	1	2	0
Howard	18	0-6	0-2	0-2	2	2	0	0
Williams	18	0-0	0-0	0-0	1	2	2	0
Guyton	17	5-9	0-0	0-0	3	0	4	10
Wilson	16	2-7	0-0	0-0	5	0	0	4
Woods	11	1-4	1-4	0-0	0	1	1	3
Team					5			
Totals	200	19-52	1-9	12-18	31	9	19	51

Notre Dame (72) Player min fg-a 3fg-a ft-a reb ast pf tp Peters 22 3-6 0-0 1-1 9 0 22 33 27 24 12 6 Bruszewski 4-6 0-1 0-0 8 7-14 0-2 0-0 3 6 2 14 Diggins Novosel 6-12 1-2 0-2 3-3 4 2 1 16 3 2 0 4 0 3 Mallory 1-4 2-4 2-3 4 5 0 12 Solomon 0-0 1-1 1 0+ 24 0-0 5-10 0-0 Badway 0-0 0 7 0 3 Achonwa 2-4 0+ 0-0 0-0 0 0 0 Miller 0-0 1 Turner 14 0-3 0-2 0-1 0 0 22 McBride 3-3 0-0 0-0 З 6 Ó 0 0 Forr 0 +0-0 0-0 0-0 0 Team 200 31-62 1-9 9-13 39 23 19 72 Totals Purdue 26 25 51 Ξ 36 72 Notre Dame 36

FG Pct: Purdue 36.5, Notre Dame 50.0. <u>3-PT FG Pct</u>: Purdue 11.1, Notre Dame 11.1. <u>FT Pct</u>: Purdue 66.7, Notre Dame 69.2. <u>Turnovers</u>: Purdue 24, Notre Dame 20. <u>Blocked Shots</u>: Purdue 1, Notre Dame 3. <u>Steals</u>: Purdue 5 (Ostarello, Williams 2), Notre Dame 8 (Peters, Mallory, Achonwa 2). <u>Attendance</u>: 9,149 (*sellout*).

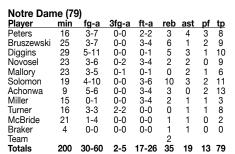
NOTES: This was the 1,000th game in Notre Dame women's basketball history, with the Fighting Irish owning a 695-305 (695) record in 34 seasons of intercollegiate competition ... Notre Dame extends its series-long win streak over Purdue to five games, one shy of the longest success string by either side in the 24-game extends its series-long win streak over Purdue to five games, one shy of the longest success string by either side in the 24-game extends its series. The Boilermakers, surpassing a 17-point victory (86-69) on Jan. 16, 2005, at Purcell Pavilion ... in four of the past five series meetings, Notre Dame has held Purdue to fewer than 60 points after not managing that feat once in the first 19 games of the series ... the Fighting Irish improve to 41-48 (.461) all-time against Big Ten Conference opponents, with a 24-17 (.585) record at Purcell Pavilion; Notre Dame also is 34-34 all-time against the Big Ten (19-12 at home) in the 24-year Muffet McGraw era, and has won 14 of its last 20 games against Big Ten schools ... the Fighting Irish inprove to the Indiana schools, including all three this season (IUPUI, Butler, Purdue) ... the Fighting linsh have shot 50 percent or better from the floor in all six of their wins this season ... Notre Dame has outrebounded its opponents in seven of nine games this season, with the two exceptions (UCLA and Baylor) featuring rebound margins of five caroms of five games ... Motre Dame has outrebounded its opponents in seven of nine state Arbonwa scored a season-high 12 points ...sophomore guard Skylar Diggins chalked up at least five assists for the sixth time in nine games this season, including her third consecutive outing and fourth in five games ... for the first time this season, Notre Dame wore is alternate home uniform (white with green trim).







#18 Notre Dame 79, Providence 43 December 8, 2010 Alumni Hall (Providence, R.I.)



Providence (43)

Player	min	, fg-a	3fg-a	ft-a	reb	ast	pf	tp
Wright	25	4 -7	0-0	1-1	5	0	5	9
McČabe	27	1-3	1-2	0-0	2	1	4	3
Hankins	33	6-15	0-0	4-4	9	3	4	16
Pearson	32	0-7	0-3	0-0	2	2	4	0
Wells	31	1-8	0-2	4-4	3	2	1	6
Breslin	11	0-1	0-1	0-0	1	0	0	0
Okafor	29	1-5	0-0	1-4	5	0	3	3
Edwards	12	2-3	0-0	2-2	3	0	1	6
Team					7			
Totals	200	15-49	1-8	12-15	37	8	22	43
Notre Dame Providence		35 44 27 16		79 43				

FG Pct: Notre Dame 50.0, Providence 30.6. 3-PT FG Pct: Notre Dame 40.0, Providence 12.5. <u>FT Pct</u>: Notre Dame 65.4, Providence 80.0. <u>Turnovers</u>: Notre Dame 10, Providence 28. <u>Blocked Shots</u>: Notre Dame 6 (Peters, Solomon 2), Providence 5 (Okafor 3). <u>Steals:</u> Notre Dame 16 (Solomon 5), Providence 3. <u>Attendance</u>: 179.

NOTES: Notre Dame now has won 10 of its last 12 BIG EAST Conference openers and is 12-4 (.750) in league lidlifters since joining the BIG EAST in 1995-96 ... this was the eighth time in 10 seasons that the Fighting Irish tipped off conference play on the road, with Notre Dame posting a 6-3 (.667) record in BIG EAST openers away from home since joining the conference 16 seasons ago ... this marked the earliest BIG EAST opener for Notre Dame ago ... this marked the earliest bic EAST opener for Notre Dame since Dec. 6, 2000, when the Fighting Irish defeated Villanova, 64-33 at Purcell Pavilion ... the 36-point margin of victory was Notre Dame's largest in a conference opener during both its BIG EAST membership and the Muffet McGraw era (1987-88 to present); in fact, the last time the Fighting Irish won a league opener by more than the margin at PC was Dec. 13, 1985, when Notre Dame earned a 90-46 win at Marquette to tip off that year's play in the now-defunct North Star Conference (almost exactly 25 years ago and two seasons before McGraw took the head coaching reins at Notre Dame) ... the win also was the largest for the Fighting Irish on the road since Nov. 23, 2008, when Notre Dame won 102-54 at Boston College... the Fighting Irish improve to 19-0 all-time against Providence, winning by double digits for the 16th time in the series ... the 36-point spread was the largest for Notre Dame over the Friars since Jan. 30, 1999 (a 97-59 win at Providence) ... the 43 points allowed were the second-fewest by the Fighting Irish defense in the 19-game series, topped only on Jan. 19, 2002, with a 69-41 Notre Dame win at Alumni Hall ... junior forward Erica Solomon recorded her second career ... junior forward Erica Solomon recorded her second career double-double, with both coming in the past six games (12 points, 12 rebounds vs. IUPUI) ... Solomon also notched a career-high five steals (previous high was three on three occasions, the last on Nov. 27 against Wake Forest at Purcell Pavilion) and tied her personal best with three assists (last achieved on Nov. 15 against Morehead State at Purcell Pavilion) ... three days after scoring a season (and career) high 12 points against Purdue, freshman forward Natalie Achonwa did one better at Providence with team-high 13 points in ust nine minutes. Achonwa is the second team-high 13 points in just nine minutes; Achonwa is the second Fighting Irish player this season to register a "point-a-minute" performance (min. 10 points scored), after Devereaux Peters had a career-high 23 points in 16 minutes against New Hampshire on Nov. 12 in the season opener at Purcell Pavilion ... speaking of Peters, the senior forward tied her career high with four assists, a mark she first set in the Nov. 18 home game against UCLA.



#18 Notre Dame 91, Creighton 54 December 11, 2010 Purcell Pavilion (Notre Dame, Ind.)

Creighton	(54)							
Player	miń	fg-a	3fg-a	ft-a	reb	ast	pf	tp
Schuett	34	5-12	2-6	1-1	8	1	1	13
Nelson, K.	27	4-6	0-0	0-0	3	2	2	8
Moore	8	0-1	0-0	0-0	1	0	0	0
Woodard	30	4-12	2-5	1-1	3	2	3	11
Jensen	35	4-12	3-7	0-0	2	3	4	11
Fujan	11	0-3	0-1	0-3	0	1	1	0
Tritz	24	2-6	0-2	0-0	1	2	0	4
Corbin	11	1-3	0-2	0-0	2	0	0	2
Nelson, S.	12	1-6	0-3	0-0	2	0	0	2
Kamphaus	8	1-5	0-0	1-2	4	0	1	3
Team					7			
Totals	200	22-66	7-26	3-7	33	11	12	54
Natura Damas (04)								

Notre Dame (91)									
Player	min	fg-a	3fg-a	ft-a	reb	ast	pf	tp	
Peters	17	2-4	0-0	0-0	3	6	2	4	
Bruszewski	25	8-13	0-0	1-2	6	0	2	17	
Diggins	27	7-13	2-3	2-2	1	1	1	18	
Novosel	28	4-7	0-0	3-4	4	1	0	11	
Mallory	27	3-4	0-0	1-1	3	7	2	7	
Solomon	1	0-0	0-0	0-0	0	0	0	0	
Badway	2	0-1	0-0	0-0	0	0	0	0	
Achonwa	17	7-8	0-0	0-0	5	2	0	14	
Miller	16	2-2	0-0	0-0	6	0	3	4	
Turner	17	1-2	1-1	0-0	1	5	2	3	
McBride	17	3-4	0-0	3-3	2	1	0	9	
Forr	3	1-1	0-0	0-0	1	0	0	2	
Braker	3	0-1	0-0	2-2	0	0	1	2	
Team					6				
Totals	200	38-60	3-4	12-14	38	23	13	91	
Creighton Notre Dame)	26 28 42 49		54 91					

FG Pct: Creighton 33.3, Notre Dame 63.3. 3-PT FG Pct: Creighton 26.9, Notre Dame 75.0. FT Pct: Creighton 42.9, Notre Dame 85.7. Turnovers: Creighton 17, Notre Dame 10. Blocked Shots: Creighton 1, Notre Dame 8 (Peters, Braker 2). <u>Steals</u>: C (Tritz 2), Notre Dame 11 (Miller 3). <u>Attendance</u>: 8,848.

NOTES: Notre Dame posts its school-record fifth win of the sea-Note Dame posts its school-record inth win or the sea-son by 35-plus points, topping the previous standard of four set in 2008-09 ... the Fighting Irish also have six 30-point victories, more than halfway to the program record of 10 set in 2000-01. Notro Dame eclipsed the 90-point mark for the fifth time this year, closing in on the school record of seven 90-point games set three times before (1006 07, 1009 00 eard 2007 09). the Eichtise Liebe closing in on the school record of seven 90-point games set three times before (1996-97, 1998-99 and 2007-08) ... the Fighting Irish shot a season-high 63.3 percent (38-of-60) from the floor, their best field goal percentage in a single game since Nov. 23, 2008, when they connected at a .646 clip (42-of-65) in a 102-54 win at Boston College ... Notre Dame's .655 second-half field goal percentage (19-of-29) was its best in a single half since Jan. 10, 2009, when it shot .667 (18-of-27) from the floor in the second balf of an 84-63 win over Georretown at Europel Pavilion... the half of an 84-63 win over Georgetown at Purcell Pavilion ... the Fighting Irish shot better than 60 percent from the field in both halves of a game for the first time since Feb. 13, 2008 (62.1 and 66.7) in a 99-76 win over Marquette at Purcell Pavilion ... for the econd consecutive game, Notre Dame was charged with just 10 turnovers ... the Fighting Irish were facing Creighton for the first time in 28 years, 11 months and two days (Jan. 9, 1982 - 69-48 Notro Dame win at St. Paul, Minn), the longest hiatus between series games in the 34-year history of Notre Dame women's basketball ... the Fighting Irish earn their eighth consecutive win against the current Missouri Valley Conference (MVC) alignment and improve to 26-2 (329) all-time against the Valley, including a 13-1 (.929) record at home, where they also have now won 12 in a row against that league ... Notre Dame rises to 17-1 (.944) against the MVC during the 24-year McGraw era (1987-88 to present), including a 10-0 record at Purcell Pavilion ... the Fighting Irish had four players score in double figures for the eighth time this season (6-2 record) ... for the third consecutive game, Natalie Achonwa posted a career-high scoring total, finishing with 14 points (7-8 FG) which also matched the most points scored by a Notre Dame reserve this season ... Becca Bruszewski dropped in a seasonhigh 17 points ... Brittany Mallory tied her career high with seven assists (also vs. Charlotte on Dec. 20, 2009 at Purcell Pavilion) Devereaux Peters dished out a career-high six assists, after having four assists in a game on four separate occasions (most recently on Dec. 8 at Providence) ... Kaila Turner tied her career best with five assists, having hit that mark in two prior outings (most recently on Nov. 26 against IUPUI at Purcell Pavilion) ... several hundred stuffed animals were collected at halftime during Notro Damée annual "Taddy Baer Toes" with all collections going Notre Dame's annual "Teddy Bear Toss," with all collections going to area charities including Riley Children's Hospital.



\[[]]]];{]E][]{[]]

#17/16 Notre Dame 94, Valparaiso 43 December 20, 2010 Athletics-Recreation Ctr. (Valparaiso, Ind.)

Notre Dame (94)										
Player	min	fg-a	3fg-a	ft-a	reb	ast	pf	tp		
Peters	15	3-7	0-0	0-0	4	3	0	6		
Bruszewski	20	4-6	0-0	0-0	4	1	1	8		
Diggins	16	1-3	1-3	0-2	2	5	0	3		
Novosel	20	6-7	0-1	6-6	2	2	0	18		
Mallory	23	3-5	0-2	6-7	3	4	1	12		
Solomon	17	0-5	0-0	0-0	5	1	1	0		
Badway	3	0-0	0-0	0-0	0	0	0	0		
Achonwa	14	5-9	1-1	1-3	7	0	1	12		
Miller	12	3-4	0-0	2-4	3	3	3	8		
Turner	20	3-6	2-4	0-0	1	3	0	8		
McBride	25	2-5	1-2	2-2	6	1	0	7		
Forr	6	2-2	0-0	0-0	0	0	0	4		
Braker	9	4-4	0-0	0-0	3	0	0	8		
Team					4					
Totals	200	36-63	5-13	17-24	44	23	7	94		

Valparaiso (43) Player min 3fg-a ft-a reb ast fg-a pf tp Gerardot 23 2-12 1-5 0-0 2 4 24 2-7 Ó 2 5 6 2 0 6 0-1 1-2 Lange 20 2-7 1-5 1-2 0 2 Ray 1-5 0-2 0-1 0-0 Adams 23 20 0-0 3 0 2 1 2 1 0-0 Richards 1 17 3-5 0-1 Ö i Gick 0-0 Lang, S. 16 5-7 1-1 0-0 3 3 2 1 1 2 2 0 2 3 1 11 3 3 0 16 24 1-4 1-4 1-2 1-3 0-0 0-0 Thomas Timmerman 9 0-2 0-2 0-0 Ó Horton 0-0 0-0 0-0 0 0 0 0 Lang, E. 2 0 Callaway 7 1-1 0-0 0-0 0 2 Team 18-56 5-21 2-4 23 12 Totals 200 18 43 49 23 45 20 94 43 Notre Dame Ξ Valparaiso

FG Pct: Notre Dame 57.1, Valparaiso 32.1. <u>3-PT FG Pct</u>: Notre Dame 38.5, Valparaiso 23.8. FT Pct: Notre Dame 70.8, Valparaiso Sol.0. <u>Turnovers:</u> Notre Dame 16, Valparaiso 26. <u>Blocked Shots:</u> Notre Dame 5 (Peters 4), Valparaiso 1. <u>Steals</u>: Notre Dame 24 (Mallory, Miller 5), Valparaiso 3. Attendance: 1,877.

NOTES: Notre Dame posts its fourth 50-point win this season, and sixth by at least 35 points (both school records) ... the 51-point margin tied for the third-largest road win in school history, and largest since Nov. 20, 2007 (94-41 at Central Michigan) ... the Fighting Irish also top the 90-point mark for the sixth time this term each of the ochool with the time that the other state state of the other state. year, one shy of the school record set three times (1996-97, 1998-99 and 2007-08) ... Notre Dame earns its 23rd consecu-1998-99 and 2007-08) ... Notre Dame earns its 23rd consecu-tive win when coming out of its December final exam break, a run that started following a 73-67 home loss to UCLA on Dec. 21, 1985... Notre Dame earns its 15th consecutive win heading into the Christmas holiday break and rises to 25-9 (.735) all-time in pre-Yuletide contests ... the Fighting Irish register their 36th consecutive victory against a current Horizon League member; Notre Dame is 107-14 (.884) all-time against current Horizon League teams, including a 45-9 (.833) mark on the road ... the Fighting Irish have won 16 consecutive games against other Indi-nestate to 121-32 (.731) all-time against other Indiana schools, improving to 121-32 (.791) all-time against in-state opponents, with a 61-21 (.744) record outside of South Bend ... the Fighting Irish move to 24-0 all-time against Valparaiso, with an 11-0 series record on the road ... the 51-point margin is the second-largest in Notre Dame's 24-game series with Valparaiso, topped only by an 84-27 Fighting frish win over the Crusaders on Jan. 21, 1982, in Valparaiso ... Notre Dame has held Valparaiso to fewer than 60 points in 22 of 24 series games ... the Fighting Irish recorded at least 20 steals for the fourth time this season, notching at least 24 steals for the third time ... the Fighting Irish shot at least 50 percent from the field for the fourth consecutive game and seventh time in the past eight outings ... Notre Dame posted a season-high +21 rebound margin, its largest advantage on the glass since Jan. 6, 2009, at DePaul (50-29, +21) ... the Fighting Irish dished out at least 20 assists for the eighth time this year ... Brittany Mallory scored a season-high 12 points and matched her season best with five steals ... Fraderica Miller scored a season-high eight points and tied her career high with five steals ... for the second consecutive game, a Notre Dame player came close to a perfect shooting night – Natalie Novosel had a game-high 18 points (6-7 FG, 6-6 FT) after Natalie Achonwa scored a career-best 14 points (7-8 FG) in the Dec. 11 win over Creighton at Purcell Pavilion ... Devereaux Peters recorded a season-high four blocked shots ... Skylar Diggins handed out a game-high five assists, the seventh time this season she has had 5+ assists in a dame.





#16/14 Notre Dame 70, Gonzaga 61 State Farm Holiday Hoops Classic December 29, 2010 KeyArena (Seattle, Wash.)

(61)							
min	fa-a	3fa-a	ft-a	reb	ast	pf	tp
36	7-20	0-1		12	1	3	16
37	2-9	0-4			Ó		7
30	3-9	1-6	0-0		1		7
	4-14	0-3	2-3	1	7	4	10
36	7-16	1-3	0-0	4	2	2	15
2	0-0	0-0	0-0	0	0	1	0
3	0-0	0-0	0-0	0	1	4	0
18	3-3	0-0	0-0	5	1	0	6
				7			
200	26-71	2-17	7-11	36	13	17	61
min		3fa-a	ft-a	reb	ast	pf	tp
22	5-10	0-0	0-0	10	1	4	10
33	1-4	0-0	0-0	8	3	2	2
34	8-18	3-4	0-5	11	5	2	19
33	8-11	2-2	9-9	4	1	2	27
24	1 /	1-2	0-0	0	3	4	3
15	2-2	0-0	1-2	3	0	3	5
15 10	2-2 0-0	0-0 0-0	1-2 0-0	3 1	0 1	3 0	5 0
15 10 9	2-2 0-0 0-0	0-0 0-0 0-0	1-2 0-0 0-1	3 1 0	0 1 1	3 0 1	5 0 0
15 10	2-2 0-0	0-0 0-0	1-2 0-0	3 1 0 1	0 1	3 0	5 0
15 10 9 20	2-2 0-0 0-0 2-6	0-0 0-0 0-0 0-2	1-2 0-0 0-1 0-0	3 1 0 1 6	0 1 1 0	3 0 1 1	5 0 0 4
15 10 9	2-2 0-0 0-0	0-0 0-0 0-0	1-2 0-0 0-1	3 1 0 1	0 1 1	3 0 1	5 0 0
15 10 9 20 200	2-2 0-0 0-0 2-6	0-0 0-0 0-0 0-2	1-2 0-0 0-1 0-0	3 1 0 1 6	0 1 1 0	3 0 1 1	5 0 0 4
	min 36 37 30 38 36 2 3 18 200 ne (70 min 22 33 34 33	min fg-a 36 7-20 37 2-9 30 3-9 38 4-14 36 7-16 2 0-0 3 0-0 18 3-3 200 26-71 min fg-a 22 5-10 33 1-4 34 8-18	min fg-a 3fg-a 3fg-a 36 7-20 0-1 37 2-9 0-4 30 3-9 1-6 38 4-14 0-3 36 7-16 1-3 36 7-16 1-3 2 0-0 0-0 3 0-0 0-0 18 3-3 0-0 200 26-71 2-17 min fg-a 3fg-a 22 5-10 0-0 33 1-4 0-0 34 8-18 3-4 33 8-11 2-2	min fg-a 3fg-a ft-a 36 7-20 0-1 2-3 37 2-9 0-4 3-5 30 3-9 1-6 0-0 38 4-14 0-3 2-3 36 7-16 1-3 0-0 2 0-0 0-0 0-0 3 0-0 0-0 0-0 18 3-3 0-0 0-0 200 26-71 2-17 7-11 me 70)	min fg-a 3fg-a ft-a reb 36 7-20 0-1 2-3 12 37 2-9 0-4 3-5 6 30 3-9 1-6 0-0 1 38 4-14 0-3 2-3 1 36 7-16 1-3 0-0 1 36 7-16 1-3 0-0 4 2 0-0 0-0 0-0 0 3 0-0 0-0 0-0 0 3 0-0 0-0 0-0 5 200 26-71 2-17 7-11 36 min fg-a 3fg-a ft-a reb 22 5-10 0-0 0-0 10 33 1-4 0-0 0-0 8 34 8-18 3-4 0-5 11 33 8-11 2-2 9-9 4	$\begin{array}{c ccccccccccccccccccccccccccccccccccc$	min fg-a 3fg-a ft-a reb ast pf 36 7-20 0-1 2-3 12 1 3 37 2-9 0-4 3-5 6 0 3 30 3-9 1-6 0-0 1 1 0 38 4-14 0-3 2-3 1 7 4 36 7-16 1-3 0-0 4 2 2 0-0 0 0 1 1 0 36 7-16 1-3 0-0 4 2 2 2 0-0 0 0 1 4 36 7-16 1-3 0-0 0 0 1 4 18 3-3 0-0 0-0 5 1 0 7 7-11 36 13 17 min fig-a 3fg-a ft-a reb ast pf 22 5-10 0-0

FG Pct: Gonzaga 36.6, Notre Dame 49.1. 3-PT FG Pct: Gonzaga 11.8, Notre Dame 60.0. FT Pct: Gonzaga 63.6, Notre Dame 58.8. Iurnovers: Gonzaga 18, Notre Dame 26. Blocked Shots: Gonzaga 3 (Standish 2), Notre Dame 3 (Peters 3). Steals: Gonzaga 9 (Standish, Bowen, Vandersloot 2), Notre Dame 10 (Novosel, Mallory 3). Technical Foul: Peters (ND). Attendance: 1,352.

NOTES: Notre Dame has won 25 of its last 28 regular-season tournament games (dating back to the start of the 1996-97 season), including a current streak of seven in a row ... the Fighting Irish improve to 4-2 this season against first-time opponents, 25-3 (.893) against new foes since the start of the 2000-01 season, and 45-7 (.865) against first-time opponents since joining the BIG EAST Conference in 1995-96 ... Notre Dame rises to 4-1 all-time against schools from Washington state (2-1 vs. Washington, 1-0 vs. Gonzaga, 1-0 vs. Pacific Lutheran) ... the Fighting Irish are 6-1 (.857) all-time against current West Coast Conference teams, with this being the first for Notre Dame against a WCC opponent since March 17, 2000 (an 87-61 win over San Diego in the first round of the NCAA Championship at Purcell Pavilion) ... this was Notre Dame's first win in six all-time games in Seattle, and ust its second in seven career games in the state of Washington (the Fighting Irish defeated Pacific Lutheran, 57-48, in Tacoma on March 12, 1980, in the AIAW Division III Tournament) ... Notre Dame has won eight in a row and is 23–11 (.676) all-time when playing its first game after the Christmas holiday, including an 11-5 (.688) mark away from South Bend and a 17-7 (.708) record in the 24-year McGraw era ... Notre Dame won for the first time this season (in three tries) when trailing at haltime ... for the first time this season, the Fighting Irish won when shooting less than 50 percent from the floor (albeit barely, as they connected as a .491 clip against Gonzaga) ... Notre Dame's .600 three-point percentage was its second-best of the season (.750, 3-4 vs. Creighton Dec. 11) ... the Fighting Irish committed 26 turnovers, their second-highest total of the season (27 vs. UCLA on Nov. 18) ... Notre Dame had two players register double-doubles in the same game for the first time since March 23, 2008, when Ashley Barlow (20 pts/12 rebs) and Charel Allen (14 pts/11 rebs) turned the trick against SMU in the first round of the NCAA Championship at West Lafayette, Ind. ... Natalie Novosel scored a career-high 27 points, four more than her previous high set on Nov. 27, 2010, against Wake Forest at Purceil Pavilion ... Novosel's 27 points are the most by a Notre Dame player since Skylar Diggins' 31-point effort against Vermont in the second round of last year's NCAA Championship (March 23, 2010) at Purcell Pavilion ... Novosel's 9-for-9 free throw shooting performance against Gonzaga was the best by a Notre Dame player since March 25, 2008, when Allen went 12-for-12 from the charity stripe against Oklahoma in the second round of the NCAA Championship at West Lafayette, ... Diggins posted her second career double-double and grabbed a career-high 11 rebounds, after her previous double-double (vs. Pittsburgh, Feb. 6, 2010 at Purcell Pavilion) featured her former personal high with 10 rebounds ... Devereaux Peters also chalked up the second double-double of her career, and first against Connecticut at Purcell Pavilion.



#16/14 Notre Dame 91, Loyola Marymount 47 State Farm Holiday Hoops Classic December 30, 2010 KeyArena (Seattle, Wash.)

Notre Dan	ne (9 [.]	I)						
Player	min	fg-a	3fg-a	ft-a	reb	ast	pf	tp
Peters	18	8-9	0-0	0-0	6	2	0	16
Bruszewski	19	6-6	0-0	0-0	4	3	0	12
Diggins	18	5-8	0-0	0-0	3	2	2	10
Novosel	16	2-4	1-2	3-4	2	2	1	8
Mallory	20	2-5	2-3	0-0	1	1	2	6
Achonwa	17	1-6	0-0	3-4	6	1	2	5
Miller	23	1-4	0-0	4-4	5	1	4	6
Turner	25	1-4	1-2	0-0	1	6	1	3
McBride	27	9-14	0-1	2-2	6	1	0	20
Forr	7	1-2	0-0	0-0	1	1	2	2
Braker	10	1-2	0-0	1-2	4	0	0	3
Team					3			
Totals	200	37-64	4-8	13-16	42	20	14	91

Loyola Ma	rymo	ount (47	7)					
Player	min	fg-a	3fg-a	ft-a	reb	ast	pf	tp
Ysaguirre	16	0-1	0-0	0-0	2	0	0	Ō
Love	18	2-2	0-0	0-0	2	0	1	4
Ramirez	29	0-7	0-3	0-0	0	2	0	0
Young	34	9-18	3-8	0-0	2	0	1	21
Nichols	26	6-17	1-3	4-6	1	0	2	17
Kerins	13	0-1	0-0	2-2	1	0	2	2
Gomez	7	0-2	0-0	0-0	0	0	1	0
Drinovsky	4	0-0	0-0	0-0	0	0	1	0
Collishaw	20	0-2	0-1	0-0	1	1	2	0
Vargas	10	0-0	0-0	0-0	2	0	0	0
Wilkins	15	0-1	0-0	0-0	5	0	0	0
Buckley	7	0-0	0-0	0-0	2	0	0	0
DeAngelis	1	0-0	0-0	3-3	0	0	0	3
Team					5			
Totals	200	17-51	4-15	9-11	23	3	10	47
Notre Dame Loyola Marym		39 52 21 26	Ξ	91 47				

FG Pct: Notre Dame 57.8, Loyola Marymount 33.3. <u>3-PT FG Pct</u>: Notre Dame 50.0, Loyola Marymount 26.7. <u>FT Pct</u>: Notre Dame 81.3, Loyola Marymount 81.8. <u>Turnovers</u>: Notre Dame 15, Loyola Marymount 24. <u>Blocked Shots</u>: Notre Dame 7 (Braker 3), Loyola Marymount 0. <u>Steals</u>: Notre Dame 15 (Peters 5), Loyola Marymount 5 (Young 2). <u>Attendance</u>: 1,026.

NOTES: Notre Dame is the 32nd NCAA Division I school to earn its 700th all-time women's basketball victory — the Fighting Irish now are 700-305 (.697) in 34 seasons of varsity competition ... Notre Dame has won 26 of its last 29 regular-season tournament games, including eight in a row (and all five this season) ... although the State Farm Holiday Hoops Classic didn't officially declare a tournament champion (the matchups were pre-determined because Gonzaga and Loyola Marymount could not play each other as members of the West Coast Conference since they will meet later on in league play), the game with LMU was a de-facto title clash

... Deveraaux Péters was voted as the tournament Most Valuable Player, while Natalie Novosel made the all-tournament team ... the Fighting Irish registered their seventh win this season by 35 points or more, extending their school record in that category ... this also was the eighth 30-point triumph this year, two shy of the school record in that department (set in 2000-01) ... the Fighting Irish topped the 90-point mark for the seventh time this season, tying the school record set on three other occasions (1996-97, 1998-99 and 2007-08) ... Notre Dame came into this week's tournament having never won in the city of Seattle (and just once in six previous games in the state of Washington), but leaves the Emerald City with two victories ... the Fighting Irish also improve on J-1 (.875) all-time against WCC schools ... Notre Dame is 2-0 all-time against Loyola Marymount, having also won 78-40 back on Jan. 3, 1987, in Los Angeles ... the LMU series was the last of four non-conference rivalries that Notre Dame renewed this year following a hiatus of a decade or longer — the others were UCLA (12 years), Butler (11 years) and Creighton (29 years) ... the Fighting Irish move to 23-15 (.605) all-time against CC schools ... for Game

four non-conference rivalries that Notre Dame renewed this year following a hiatus of a decade or longer — the others were UCLA (12 years), Butler (11 years) and Creighton (29 years) … the Fighting Irish move to 23-15 (.605) all-time against California schools, including a 21-7 (.750) record in the 24-year Muffet McGraw era … Notre Dame rises to 20-14 (.588) all-time in its final game before the start of the new year (12-11, .522 away from South Bend), with a 17-7 (.708) record in the McGraw era and its current "endof-December" winning streak stretching to four games … the Fighting Irish shot .578 from the floor, their second-best field goal percentage of the season … for the second consecutive game, a Notre Dame player posted a new career scoring high, as Kayla McBride scored a career-high 20 points and also tied her career high with six rebounds … Kaila Turner dished out a career-high six assists … Becca Bruszewski's 6-for-6 effort was a career best but one short of the minimum number of made shots for inclusion in the school's record books.



#16/14 Notre Dame 97, SE Missouri State 21 January 2, 2011

Purcell Pavilion (Notre Dame, Ind.)

SE Missouri State (21)

		10 (21	,					
Player	min	fg-a	3fg-a	ft-a	reb	ast	pf	tp
Harriel	19	0-2	0-1	0-0	3	1	3	Ó
Shiffer	28	0-4	0-0	1-2	3	0	2	1
Evans	23	1-5	1-4	0-0	0	1	0	3
Davis	28	2-11	2-7	0-0	1	1	4	6
Norman	28	1-9	1-6	0-0	1	1	2	3
Beck	30	0-8	0-3	0-0	1	2	3	0
Fields	13	1-7	1-4	0-0	0	0	0	3
Holmes	3	0-0	0-0	0-0	0	0	0	0
Roberts	28	2-10	1-7	0-0	5	1	4	5
Team					10			
Totals	200	7-56	6-32	1-2	24	7	18	21

Notre Dame (97)

Notre Dan	ne (9	()						
Player	min	fg-a	3fg-a	ft-a	reb	ast	pf	tp
Peters	14	5-12	0-0	1-3	13	2	1	11
Bruszewski	16	6-9	0-1	0-0	5	2	0	12
Diggins	19	7-8	0-1	4-5	4	7	1	18
Novosel	14	3-4	1-1	0-0	6	3	1	7
Mallory	15	1-6	1-6	0-0	1	1	0	3
Badway	5	1-1	1-1	0-0	0	0	0	3
Achonwa	18	4-6	0-0	0-0	7	2	1	8
Miller	22	1-4	0-0	2-2	10	3	3	4
Turner	24	1-5	1-4	4-4	4	3	0	7
McBride	26	6-10	0-0	5-6	4	2	0	17
Forr	10	1-3	0-0	0-0	0	0	1	2
Braker	17	1-3	0-0	3-8	8	2	0	5
Team					4			
Totals	200	37-71	4-14	19-28	66	27	8	97
SE Missour Notre Dame		6 15 46 51	-	21 97				
noue Daille	-			31				

FG Pct: SE Missouri State 12.5, Notre Dame 52.1. <u>3-PT FG Pct</u>: SE Missouri State 18.8, Notre Dame 28.6. FT Pct: SE Missouri State 50.0, Notre Dame 67.9. <u>Turnovers</u>: SE Missouri State 22, Notre Dame 12. <u>Blocked Shots</u>: SE Missouri State 1, Notre Dame 5 (Achonwa, Braker 2). <u>Steals</u>: SE Missouri State 5 (Beck 2), Notre Dame 16 (Miller 5). <u>Attendance</u>: 8,653.

NOTES: Notre Dame set six school records in the victory — fewest points allowed in a game, fewest points allowed in a half, lowest opponent field goal percentage, largest rebound margin, most consecutive points scored (at any time) and most consecutive points scored at the start of the game... the Fighting Irish opened on a 36-0 run covering the first 14:39 of the game, during which time Southeast Missouri State missed all 18 of its shots and had 12 turnovers ... Notre Dame also posted the second-largest margin of victory in school history (76 points), topped only by a 78-point margin in a 113-35 win over Liberty on Nov. 24, 1989, at the UCF Rotary Classic in Orlando ... the Fighting Irish pulled down 66 rebounds, the fifth-highest total in school history and most since Nov. 21, 1998, when they had 67 boards against Duke in an 84-57 home win ... this was Notre Dame's eighth 90-point game of the season, erasing the old school record 95 even that was set three times (1996-97, 1998-99 and 2007-08) ... the Fighting Irish registered their ninth 30-point win of the year, one shy of the school record set in 2000-01 ... Southeast

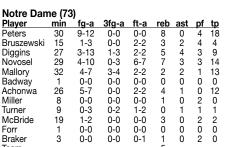
... the Fighting Irish registered their ninth 30-point win of the year, one shy of the school record set in 2000-01 ... Southeast Missouri State was the seventh different first-time opponent for Notre Dame this season; the Fighting Irish are 5-2 against new foes this season and 46-7 (.868) since joining the BIG EAST in 1995-96 ... Notre Dame also now has won 23 consecutive home games against first-time opponents, dating back to Jan. 18, 1996... the Fighting Irish are 10-1 al-time against schools from the state of Missouri and 3-0 all-time against current members of the Ohio Valley Conference ... Notre Dame is 14-2 (.875) in its first game of a new calendar year, having now won five in a row and seven of their last eight January openers ... Devereaux Peters recorded her third career double-double and second this season (both in the past three games) ... Fraderica Miller pulled down a career-high 10 rebounds.







#13/12 Notre Dame 73, Marquette 55 January 5, 2011 Al McGuire Center (Milwaukee, Wis.)



eam					5			
otals	200	27-57	4-12	15-18	39	13	22	73

Marquette (55)

Т

marquette	(55)								
Player	min	fç	I-a	3fg-a	ft-a	reb	ast	pf	tp
Plouffe	26	2	-4	0-1	0-0	7	0	1	4
Fiedorowicz	21	1	-3	0-0	2-3	2	2	4	4
Simmons	20	2	-7	0-0	0-0	4	1	2	4
McMorris	27	5	-9	3-6	2-2	3	2	1	15
Robinson	33	4-	10	1-1	5-8	4	3	1	14
Collins	23	4-	11	0-0	2-4	8	1	1	10
Weibel	19	1	-5	1-5	0-0	3	0	2	3
Young	7	0	-3	0-2	0-0	0	0	0	0
Thomas	5	0	-0	0-0	1-2	1	1	1	1
Minix	19	0	-4	0-2	0-1	1	4	3	0
Team						2			
Totals	200	19	-56	5-17	12-20	35	14	16	55
Notre Dame Marquette	•	40 31	33 24	Ξ	73 55				

FG Pct: Notre Dame 47.4, Marquette 33.9. <u>3-PT FG Pct</u>: Notre Dame 33.3, Marquette 29.4. FT Pct: Notre Dame 83.3, Marquette 60.0. <u>Turnovers</u>: Notre Dame 18, Marquette 24. <u>Blocked Shots</u>: Notre Dame 5 (Peters 2), Marquette 2 (Fiedorowicz 2). <u>Steals</u>: Notre Dame 14 (Peters, Mallory 4), Marquette 9 (Plouffe, Robinson, Netro 0). Minix 2). Attendance: 1,300.

NOTES: Notre Dame snaps a two-game losing streak at the Al McGuire Center, picking up its first win at Marquette since Dec. 19, 2004 (a 50-47 victory on a Jacqueline Batteast three-pointer at the horn) ... this was the largest win for the Fighting Irish at Marquette since Dec. 21, 2000, when Notre Dame posted a 75-56 win over the Golden Eagles at their former home, U.S. Cellular Arena... Notre Dame improves to 30-6 all-time against Marquette, including an 11-5 record on the road — the 30 series wins and 36 series arease both are school records. 36 series games both are school records ... the Fighting Irish are the first team to win back-to-back games in the series since Marquette joined the BIG EAST Conference in 2005-06 ... Notre Dame is 12-2 against Marquette in conference play, including the schools' prior memberships in the (now-defunct) North Star Conference (4-0) and the Midwestern Collegiate Conference (now the Horizon League) (4-0) in addition to the BIG EAST (now the Horizon League) (4-0) in addition to the BIG EAS1 (4-2) ... the Fighting Irish have scored at least 70 points in 24 of their last 30 games against Marquette, while the Golden Eagles have reached the 70-point mark five times in that span ... Notre Dame is 200-17 (.922) when leading at halftime since the start of the 2000-01 season, including wins in 128 of their last 139 such contests and an active streak of 37 in a row ... the Fighting Irish move to 219-15 (.936) when holding their opponent to fewer than 60 points since joining the BIG EAST in 1995-96.





#2 Connecticut 79, #13/12 Notre Dame 76 January 8, 2011 Purcell Pavilion (Notre Dame, Ind.)

Connectio	ut (79	9)						
Player	min	fg-a	3fg-a	ft-a	reb	ast	pf	tp
Moore	36	11-21	2-6	7-7	8	1	4	31
Dolson	27	2-6	0-0	4-4	9	2	3	8
Hayes	27	4-9	0-2	3-4	4	4	4	11
Hartley	34	3-9	1-5	0-0	4	5	3	7
Faris	38	4-9	2-3	10-10	6	5	1	20
Walker	19	0-1	0-0	2-2	1	0	3	2
Dixon	17	0-2	0-1	0-0	1	0	0	0
Buck	2	0-0	0-0	0-0	0	0	0	0
Team					10			
Totals	200	24-57	5-17	26-27	43	17	18	79

Notre Dame (76)

Player	min	fg-a	3fg-a	ft-a	reb	ast	pf	tp
Peters	34	5-13	0-0	7-8	11	2	3	17
Bruszewski	22	4-9	0-0	0-0	6	1	3	8
Diggins	37	5-18	0-4	6-6	4	5	4	16
Novosel	32	6-15	0-2	4-7	5	5	0	16
Mallory	33	2-5	2-3	0-0	1	1	1	6
Achonwa	22	3-11	0-1	3-4	8	2	2	9
Miller	1	0-0	0-0	0-0	0	0	1	0
Turner	4	1-3	0-1	0-0	0	0	1	2
McBride	14	1-1	0-0	0-0	2	1	3	2
Braker	1	0-0	0-0	0-0	0	0	0	0
Team					6			
Totals	200	27-75	2-11	20-25	43	17	18	76
Connecticu Notre Dame	-	41 38 41 35	Ξ	79 76				

FG Pct: Connecticut 42.1, Notre Dame 36.0. 3-PT FG Pct: Conneticut 29.4, Notre Dame 18.2. FT Pet: Connecticut 96.3, Notre Dame 80.0. Turnovers: Connecticut 20, Notre Dame 14. <u>Blocked</u> Shots: Connecticut 4 (Moore, Dolson 2), Notre Dame 7 (Peters 4). Steals: Connecticut 8 (Hartley 4), Notre Dame 7 (Diggins, Mallory 2). Attendance: 9.149 (sellout).

NOTES: The 76 points scored by Notre Dame were the most by any team against Connecticut in more than two years — Nov. 30, 2008, when the Huskies defeated fourth-ranked Oklahoma, 106-78 at Gampel Pavilion in Storrs, Conn. ... while Connecticut won its 10th consecutive game in the series, this was the closest margin between Notre Dame and UConn since March 6, 2001, when the Huskies won the BIG EAST title with a 78-76 championship game win at Gampel Pavilion (on Sue Bird's jumper at the horn) ... the 76 boints were the most Notre Dame has scored against Connecticut since March 30, 2001, when the Fighting Irish avenged their BIG EAST title game loss with a 90-75 win over the Huskies in the NCAA Women's Final Four in St. Louis ... this was Notre Dame's closest game against a top-five opponent since Jan. 13, 2004, when the Fighting Irish defeated fourth-ranked Connecticut, 66-51 at Purcell Pavilion ... the 41-41 halftime tie marked the first time Notre Dame was tied or leading Connecticut at the break since Jan. 30, 2005, when the Fighting Irish were up 34-24 on the way to earning their most recent win over Connecticut (65-59 at Gampel Pavilion) ... Notre Dame shot a season-low. 360 from the floor, just the third time all season the Fighting Irish have connected on less than 45 percent of their shots (first since a then-season low .387 at #2/3 Baylor on Dec. 1) ... Notre Dame's 23 offensive rebounds were third-best this season, exceeded only by 25 at #9/10 Kentucky (Nov. 21) and 24 against Southeast Missouri State (Jan. 2) ... Connecticut had not given up more than 20 offensive rebounds in a game this season ... Connecticut set a Purcell Pavilion opponent record by shooting .962 (26-of-27) from the foul line, topping the old mark shooting .962 (20-67-27) from the four line, topping the old mark of .952 (20-67-21) set by West Virginia on Jan. 14, 1998 (record requires minimum of 10 attempts to qualify)... Connecticut's Kelly Faris is the third opposing player in Purcell Pavilion history to go at least 10-for-10 from the charity stripe and the first since Jan. 27, 2009, when Rutgers' Epiphany Prince made 12-67-12 free throws ... Notre Dame has scored at least 30 points in the paint in every game this season and has outscored or tied its opponent in the paint is all but one game this varg (20 A 6 th #2/2 Purce on in every game this season and has outscored or tied its opponent in the paint in all but one game this year (30-46 at #2/3 Baylor on Dec. 1)... the 38 points in the paint also were the most allowed by Connecticut this season ... Connecticut's Maya Moore is the first Notre Dame opposing player to score 30 points in a game since March 21, 2010, when Cleveland State's Kailey (Klein also scored 31 points in an 86-58 Notre Dame win at Purcell Pavilion in the first round of the NCAA Championship ... Devereaux Peters balked up be third quilbe double double of the accesson all in the past chalked up her third ouble-double of the season, all in the past five games; she also tied her season high with four blocked shots ...Skylar Diggins not only went a season-best 6-for-6 from the foul line, but also dished out at least five assists for the 10th time this

season ... despite record-setting snowfall in South Bend (more than two feet), the game was an advanced sellout, the second capacity crowd of the season for Notre Dame and the 14th in program history (eighth in the last two seasons).



[]]];{][]],[]]

#12 Notre Dame 80, Louisville 60 January 12, 2011 Purcell Pavilion (Notre Dame, Ind.)

Louisville	(60)							
Player	min	fg-a	3fg-a	ft-a	reb	ast	pf	tp
Reid	28	3-10	0-0	4-5	5	3	4	10
Hines	20	2-7	0-0	3-4	7	0	2	7
Burke	22	1-6	1-5	0-0	0	1	0	3
Schimmel	30	4-16	2-8	1-2	4	2	4	11
Gibbs	18	1-2	0-0	0-2	3	0	2	2
Harper	4	0-1	0-0	0-0	1	0	1	0
Vails	12	1-2	0-0	0-1	1	0	4	2
Slaughter	19	1-3	1-3	2-2	3	1	3	5
Tay	15	0-2	0-0	2-2	2	2	0	2
Harrington	3	0-0	0-0	0-0	0	0	2	0
Story	6	1-3	0-0	0-0	0	0	0	2
Taylor	23	7-9	0-1	2-5	6	1	3	16
Team					3			
Totals	200	21-61	4-17	14-23	35	10	25	60

Notre Dame (80)

		-,							
Player	min	fç	j-a	3fg-a	ft-a	reb	ast	pf	tp
Peters	20		-9	0-0	0-0	3	1	3	14
Bruszewski	33	5-	-10	0-0	1-4	6	2	3	11
Diggins	30	3	-7	0-2	6-6	2	5	1	12
Novosel	24	2	-7	0-0	8-12	5	5	2	12
Mallory	26	3	-8	3-7	2-2	5	3	2	11
Badway	1	0	-0	0-0	0-0	0	0	0	0
Achonwa	19	1	-5	0-0	2-4	9	1	0	4
Miller	14	0	-0	0-0	0-0	2	2	1	0
Turner	8	0	-1	0-0	2-2	2	1	1	2
McBride	19	5	-7	1-1	3-4	6	1	4	14
Forr	3	0	-0	0-0	0-0	0	0	1	0
Braker	3	0	-1	0-0	0-4	0	0	1	0
Team						5			
Totals	200	26	-55	4-10	24-38	45	21	19	80
Louisville Notre Dame	•	22 37	38 43	Ξ	60 80				

FG Pct: Louisville 34.4, Notre Dame 47.3. <u>3-PT FG Pct</u>: Louisville 23.5, Notre Dame 40.0. <u>FT Pct</u>: Louisville 60.9, Notre Dame 63.2. <u>Turnovers</u>: Louisville 19, Notre Dame 19. <u>Blocked Shots</u>: Louisville 2, Notre Dame 3. <u>Steals</u>: Louisville 12 (Schimmel 4), Notre Dame 8 (Diggins, Mallory 2). <u>Technical Foul</u>: Louisville beach <u>Attendances</u> 8 058. bench. Attendance: 8,058.

NOTES: Notre Dame had six players score in double figures for the first time since Nov. 15, 2009, when the Fighting Irish had a school-record eight double-figure scorers in a 102-57 season-opening win over Arkansas-Pine Bluff at Purcell Pavilion ... Notre Dame shot beter than 45 percent from the field of the 15th time in 18 games this season ... Notre Dame also held its opponent to fewer than 40 percent shooting from the floor for the 13th time this year and ninth time in the past 10 games ... the Fighting Irish improve to 6-4 all-time against Louisville (5-2 as members of the BIG EAST Conference) and win their third consecutive game over the Cardinals (the longest winning streak by either side in the series) ... in its last two matchups with Louisville, Notre Dame has held the Cardinals to 21 and 22 points in the first half (21 on March 6, 2010, in the second round of the BIG EAST Championship at the XL Center in Hartford, Conn.)... the 22 first-half points were the fewest allowed by the Fighting Irish in a regular season conference game since Feb. 9, 2010 (18 at Cincinnat)... Notre Dame wins its 38th consecutive game when leading at halftime and rises to 201-17 (.922) in such games since the start of the 2000-01 season ... the Fighting Irish scored at least 80 points for the 11th time this season (10-1 record) and jump to 150-5 (968) when topping the 80-point mark since joining the BIG EAST in 1995-96 ... Notre Dame handed out at least 20 assists for the 11th time this season ... in addition to her team-high point total, Kayla McBride also tied her career high with six rebounds ... Skylar Diggins also delivered at least five assists for the 11th time this year ... Natalie Novosel posted her second consecutive "5-5-5" game (and third of her career) with 12 points, five rebounds and five assists.





#12 Notre Dame 82, Pittsburgh 50 January 15, 2011 Petersen Events Center (Pittsburgh, Pa.)

Notre Dan								
Player	min	fg-a			reb	ast	pf	tp
Peters	23	6-9	0-0	3-3	10	4	2	15
Bruszewski	20	2-4	0-0	0-0	4	1	1	4
Diggins	28	7-13	2-4	4-5	4	5	3	20
Novosel	23	4-8	1-3	6-8	3	1	0	15
Mallory	10	1-3	0-1	0-0	2	1	1	2
Badway	5	0-2	0-0	0-0	0	0	0	0
Achonwa	10	2-3	0-0	0-0	3	0	3	4
Miller	11	2-4	0-0	0-0	3	0	1	4
Turner	21	1-7	1-3	2-2	2	1	0	5
McBride	31	3-6	0-0	2-2	5	3	2	8
Forr	9	2-2	0-0	1-2	2 3	0	0 1	5
Braker	9	0-3	0-0	0-0	3 5	U	1	0
Team	200	30-64		18-22	э 46	16		82
Totals	200	30-64	4-11	18-22	40	10	14	82
Pittsburgh	ı (50)							
Player	min	fg-a	3fg-a	ft-a	reb	ast	pf	tp
Cole	16	0-3	0-0	3-4	0	0	2	3
Scott	31	1-4	1-3	2-2	3	0	3 3 3	5
Harrison	30	3-8	2-3	2-2	1	1	3	10
Davis	17							
		1-4	0-0	0-0	0	0	3	2
Sims	24	3-9	0-1	0-0	1	3	1	6
Logan	24 13	3-9 3-5	0-1 1-2	0-0 1-2	1 2	3 0	1 2	6 8
Logan Anderson	24 13 20	3-9 3-5 3-7	0-1 1-2 1-3	0-0 1-2 1-2	1 2 4	3 0 1	1 2 0	6 8 8
Logan Anderson Dunn	24 13 20 17	3-9 3-5 3-7 1-2	0-1 1-2 1-3 0-0	0-0 1-2 1-2 1-4	1 2 4 10	3 0 1 0	1 2 0 1	6 8 8 3
Logan Anderson Dunn Burdgess	24 13 20 17 16	3-9 3-5 3-7 1-2 1-6	0-1 1-2 1-3 0-0 0-0	0-0 1-2 1-2 1-4 1-2	1 2 4 10 1	3 0 1 0 1	1 2 0 1 2	6 8 3 3
Logan Anderson Dunn Burdgess Fuller	24 13 20 17	3-9 3-5 3-7 1-2	0-1 1-2 1-3 0-0	0-0 1-2 1-2 1-4	1 2 4 10 1	3 0 1 0	1 2 0 1	6 8 8 3
Logan Anderson Dunn Burdgess Fuller Team	24 13 20 17 16 16	3-9 3-5 3-7 1-2 1-6 0-1	0-1 1-2 1-3 0-0 0-0 0-0	0-0 1-2 1-2 1-4 1-2 2-2	1 2 4 10 1 1 5	3 0 1 0 1 2	1 2 0 1 2 0	6 8 3 3 2
Logan Anderson Dunn Burdgess Fuller	24 13 20 17 16	3-9 3-5 3-7 1-2 1-6	0-1 1-2 1-3 0-0 0-0	0-0 1-2 1-2 1-4 1-2 2-2	1 2 4 10 1	3 0 1 0 1	1 2 0 1 2	6 8 3 3
Logan Anderson Dunn Burdgess Fuller Team	24 13 20 17 16 16 200	3-9 3-5 3-7 1-2 1-6 0-1	0-1 1-2 1-3 0-0 0-0 0-0	0-0 1-2 1-2 1-4 1-2 2-2	1 2 4 10 1 1 5	3 0 1 0 1 2	1 2 0 1 2 0	6 8 3 3 2

FG Pct: Notre Dame 46.9, Pittsburgh 32.7. 3-PT FG Pct: Notre Dame 36.4, Pittsburgh 41.7. FT Pct: Notre Dame 81.8, Pittsburgh 66.0. <u>Turnovers</u>: Notre Dame 15, Pittsburgh 21. <u>Blocked Shots</u>: Notre Dame 3 (Peters 2), Pittsburgh 6 (Dunn 3). <u>Steals</u>: Notre Dame 13 (Diggins, Miller 3), Pittsburgh 4 (Sims 2). <u>Attendance</u>: 2,650.

NOTES: Notre Dame tied a school record with its 10th win by So-or-more points this season, a mark that first was set by the Fighting Irish in 2000-01 ... Notre Dame has won its last four road games, with three of those victories coming by at least 30 points ... the Fighting Irish scored 50 points in the first half, their sixth 50-point half of the season (first since a 51-point second Alt vs. Southeast Missouri State on Jan. 2), and second in the opening 20 minutes (53 vs. New Hampshire in the season opener on Nov. 12 at Purcell Pavilion) ... the 31-point halftime margin is the fourth-largest this season for the Fighting lrish. Notre Dame improves to 20-3 all-time against Pittsburgh, including a 9-2 record on the road ... the Fighting Irish broke a two-game losing streak to Pittsburgh at the Petersen Events Center, defeating the Panthers in the Steel City for the first time since Feb. 5, 2005 (75-47, also the last time Notre Dame gave up fewer points to (15-47, also the last time worke Darlie gave up lewer points to Pittsburgh than it did this year)... the 32-point margin of victory is the third-largest for the Fighting Irish in their 23-game series against the Panthers, and largest since Feb. 17, 1996 (an 89-51 win at Pittsburgh's previous home, Fitzgerald Field House)... Notre Dame recorded a double-digit steal total for the 14th time this season... the Fighting Irish shot better than 45 percent from the field for the 16th time this user. Nature Dame obto F57.6 the field for the 16th time this year ... Notre Dame shot 57.6 percent (19-of-33) from the field in the first half, its best shooting half since Jan. 2, when the Fighting Irish shot 67.7 percent (21-of-31) from the field in the second half against Southeast Missouri State ... Notre Dame held https://fraining.com/ rebounds, one shy of the Fighting Irish opponent season-low (set by Morehead State on Nov. 15 and matched by IUPUI on Nov. 26, both at Purcell Pavilion) ... the Fighting Irish posted a +18 rebound margin (46-28), tying their fourth-best mark of the season – Notre Dame has had a double-digit rebound advan-tage in nine games this season, including seven games where the Fighting Irish had a rebound edge of 15 boards or more ... during Pittsburgh's 11-3 game-ending run against the Notre Dame reserves in the final three minutes, the Fighting Irish were whistled for only their second shot clock violation of the entire season ... Skylar Diggins chalked up her third 20-point game of the season and 10th of her young career ... Diggins also dished out at least five assists for the 12th time this season and sixth time in the past eight games ... Devereaux Peters collected her fourth double-double of the season, all in the past seven games, and the fifth double-double of her career.



#11/10 Notre Dame 80, #16/17 Georgetown 58 January 18, 2011 Purcell Pavilion (Notre Dame, Ind.)

Georgeto	wn (5	8)						
Player	mi'n	Íg-a	3fg-a	ft-a	reb	ast	pf	tp
Magee	23	2-8	1-2	2-5	4	1	4	7
Crawford	16	2-3	0-0	1-2	1	0	4	5
Wright	36	5-10	2-4	1-3	5	6	3	13
Rodgers	32	5-13	3-6	2-2	6	3	4	15
McNutt	37	3-9	1-6	0-0	4	2	2	7
White	11	0-0	0-0	0-1	3	1	2	0
McBride	14	3-4	0-0	0-0	2	0	1	6
Wilson	17	1-2	0-0	1-2	2	0	2	3
Williams	5	0-1	0-0	0-2	1	2	1	0
Powell	3	0-0	0-0	0-0	0	0	0	0
Roche	6	1-1	0-0	0-0	0	1	1	2
Team					2			
Totals	200	22-51	7-18	7-17	30	16	24	58

Notre Dan	ne (8	0)						
Player	min	fg-a	3fg-a	ft-a	reb	ast	pf	tp
Peters	33	Ĩ-3	0-0	2-4	12	0	1	4
Bruszewski	24	4-10	0-0	2-4	4	3	4	10
Diggins	35	6-12	2-5	8-10	4	6	3	22
Novosel	31	6-8	2-2	5-7	1	1	2	19
Mallory	35	4-7	3-6	3-4	2	4	4	14
Achonwa	20	3-5	0-0	0-0	7	1	2	6
Miller	7	1-1	0-0	0-0	2	1	2	2
Turner	14	1-2	1-1	0-0	1	1	1	3
Braker	1	0-0	0-0	0-0	1	0	1	0
Team					2			
Totals	200	26-48	8-14	20-29	36	17	20	80
Georgetow	n	33 25	_	58				
Notre Dame		45 35	_	80				

FG Pct: Georgetown 43.1, Notre Dame 54.2. 3-PT FG Pct: Georgetown 38.9, Notre Dame 57.1. FT Pct: Georgetown 41.2 Notre Dame 69.0. Turnovers: Georgetown 21, Notre Dame 19 Blocked Shots: Georgetown 3 (Wilson 2), Notre Dame 4 (Peters 2). Steals: Georgetown 12 (Wright 3), Notre Dame 10 (Diggins, Novosel, Mallory 2). Technical Foul: Crawford (GU). Attendance: 8,614.

NOTES: Notre Dame earns its first win over a ranked opponent in five outings this season ... the 22-point margin of victory was the largest for the Fighting Irish against a Top 25 opponent since Feb. 25, 2004, when an unranked Notre Dame side knocked off No. 21/19 Miami (Fla.), 93-58 at Purcell Pavilion ... the last time Notre Dame defeated a team ranked in the top 20 of the Associated Press poll by a larger margin than 22 points was Nov. 22, 2000, when the Fighting Irish posted an 83-56 win at No. 19 Wisconsin in the first round of the Coaches vs. Cancer Challenge ... the last time Notre Dame defeated a team ranked higher than Georgetown by a larger margin than 22 points was Nov. 21, 1998, when the Fighting. Irish logged an 84-57 win over No. 6/4 Duke at Purcell Pavilion. Notre Dame moves to 24-3 all-time against Georgetown (13-0 at Purcell Pavilion), with the 24 series wins tying for second-most point on opponent in program bittoy. (the Eichting tiph aloo against one opponent in program history (the Fighting Irish also have 24 victories over Valparaiso, plus 30 wins over Marquette)

this was Notre Dame's largest win in the series with the Hoyas since Feb. 21, 2007, when the Fighting Irish recorded a 73-48 win at Purcell Pavilion ... the Fighting Irish have held Georgetown to fewer than 70 points in 19 of their 22 matchups as members of the BIG EAST Conference (1995-96 to present), going 19-0 in those contests ... Notre Dame shot better than 50 percent from the field for the 12th time this season and topped the 45-percent mark for the 17th time. ... the Fighting frish nailed a season-high eight three-pointers, their best production from beyond the arc since Feb. 23, 2010, when they also sank eight treys in an 82-67 win over Marguette at Purcell Pavilion ... Notre Dame forced at least 20 turnovers for the 15th time this season (in addition additional to the part of the season (in addition additional to the season (in addition additio to 19 takeaways in two other outings) ... the Fighting Irish also collected double-digit steals for the 15th time this year ... Skylar Diggins turned in her second consecutive 20-point night, fourth of the season and 11th in her career ... Diggins also dished out at least five assists for the 13th time this year ... Brittany Mallory scored a season-high 14 points and matched her season best with three three-pointers ... Devereaux Peters snared a game-high 12 rebounds, her fifth double-digit rebounding game of the season (all in the past eight games) and the seventh of her career.



#11/10 Notre Dame 69, #RV/23 St. John's 36 January 23, 2011 Purcell Pavilion (Notre Dame, Ind.)

St. John's	(36)							
Player	min	fg-a	3fg-a	ft-a	reb	ast	pf	tp
Stevens	32	3-7	0-0	0-7	9	0	1	6
Hart	28	4-9	0-0	0-0	2	1	2	8
Lindsay	13	1-5	0-0	0-0	0	0	0	2
McKenith	31	2-6	0-0	2-3	3	6	2	6
Smith	31	3-8	0-1	1-1	5	1	2	7
Burakoski	28	1-5	1-2	0-0	4	0	2	3
Brown	3	0-1	0-1	0-0	1	0	0	0
Blanding	12	1-3	0-0	0-0	1	0	2	2
Langley	4	0-0	0-0	0-0	1	0	1	0
Shahid-Martin	8	0-0	0-0	0-0	0	0	0	0
McPherson	10	1-6	0-2	0-0	1	0	1	2
Team					4			
Totals	200	16-50	1-6	3-11	31	8	13	36

Notre Dan	ne (6	9)						
Player	min	fg-a	3fg-a	ft-a	reb	ast	pf	tp
Peters	30	7-10	0-0	0-0	10	2	4	14
Bruszewski	25	8-11	0-0	3-5	1	1	2	19
Diggins	27	2-6	1-3	1-2	6	6	1	6
Novosel	27	5-14	0-1	3-3	3	2	1	13
Mallory	30	2-7	1-3	1-2	6	5	2	6
Badway	3	0-1	0-0	0-0	0	0	0	0
Achonwa	13	2-2	0-0	0-0	4	2	1	4
Miller	10	1-3	0-0	0-0	3	0	0	2
Turner	23	1-4	1-3	0-0	2	3	3	3
Forr	4	0-2	0-0	0-0	2	0	0	0
Braker	8	0-1	0-0	2-2	3	0	0	2
Team					2			
Totals	200	28-61	3-10	10-14	42	21	14	69
St. John's Notre Dame	•	21 15 39 30	Ξ	36 69				

FG Pct: St. John's 32.0, Notre Dame 45.9. 3-PT FG Pct: St. John's 16.7, Notre Dame 30.0. FT Pct: St. John's 27 Dame 71.4. <u>Turnovers</u>: St. John's 26, Notre Dame 18. <u>Blocked</u> <u>Shots</u>: St. John's 6 (Blanding 2), Notre Dame 8 (Peters 5). <u>Steals</u>: St. John's 10 (McKenith 3), Notre Dame 17 (Novosel 4). Attendance: 9.149 (sellout)

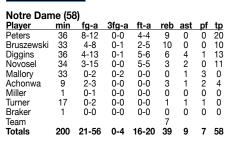
NOTES: Notre Dame sets a new school record with its 11th win NOTES: Note Dame sets a new school record with its 11th win of the season by at least 30 points, topping the old mark of 10 30-point wins set in 2000-01 ... in its last two games, the Fighting Irish defeated a pair of ranked teams (#16/17 Georgetown and #RV/23 St. John's) by an average of 27.5 points per game ... prior to the win over Georgetown, Notre Dame had not defeated a ranked team by more than 17 points since Feb. 25, 2004 (93-58 at home over #21/19 Miami (Fla.)), but the Fighting Irish did that is it loast two games. in its last two games ... Notre Dame defeats ranked opponents in back-to-back games for the first time since Jan. 30 and Feb. 2,2005, when the Fighting Irish won at #9/10 Connecticut (65-59) and at home against #16/13 Boston College (64-57) ... the 36 points by St. John's are the fewest Notre Dame has allowed to a ranked opponent since Jan. 24, 2004, when the Fighting Irish edged No. 23/25 Villanova, 38-36 at Purcell Pavilion ... Notre Dame improves to 49-5 (.907) all-time against New York schools, including a 26-0 record at Purcell Pavilion ... the Fighting Irish rise to 20-3 (.870) all-time against St. John's, including a 10-0 record at home ... the 33-point margin of victory is the largest for Notre Dame against the Red Storm since Feb. 13, 2002 (a 62 at terms to Purcell Davilion)... the Store Feb. 13, 2002 (a 66-31 triumph at Purcell Pavilion) ... the 36 points by St. John's mark its second-lowest point total in the 23-game series against the Fighting Irish, and the 16th time Notre Dame has held the Red Storm to 60 points or fewer ... the Fighting Irish dished out at least 20 assists for the 12th time this season ... Notre Dame also registered double-digit steals for the 16th time this year the Fighting Irish shot better than 45 percent from the field for the 18th time this season ... Notre Dame outrebounded its op-ponents by a double-digit margin for the 10th time this year ... the Fighting Irish earn their 350th all-time win at Purcell Pavilion, moving to 350-88 (.799) at the venerable Notre Dame arena, including a 109-19 (.852) record in BIG EAST play ... Becca Bruszewski scored a season-high 19 points and becomes the sixth different Fighting Irish player to lead the team in scoring at least once this season ... Devereaux Peters recorded her fifth double-double of the season, all in the past nine games - she also posted her sixth double-digit rebounding game in that time ... Peters added a season-high five blocks ... Peters was one of three Notre Dame players to record a "5-5-5" game - it was Peters' second of the season, while Skylar Diggins posted her third of the year, and Brittany Mallory charted her first of the season and fifth of her career ... Diggins handed out at least five assists for the fifth consecutive game ... Notre Dame attracted its third sellout crowd of the season and the 15th in program history.







#9 Notre Dame 58, Villanova 43 January 29, 2011 The Pavilion (Villanova, Pa.)



Villanova (43)

Player	min	fg	l-a	3fg-a	ft-a	reb	ast	pf	tp
Swiezynski	27	1	-5	0-2	0-0	0	0	2	Ż
Pearson	33	3	-7	2-4	0-0	1	2	1	8
Sweeney	26	7-	10	0-1	0-0	7	1	4	14
Roberts	23	1	-7	0-3	2-2	5	0	2	4
Carey	33	1	-3	0-1	0-0	6	3	1	2
Jones	9	0	-0	0-0	0-0	0	0	1	0
Kimmel	5	0	-1	0-1	0-0	0	0	0	0
Kane	18	2	-5	0-0	2-2	3	3	2	6
Suhey	3	0	-2	0-2	0-0	0	0	1	0
Scanlon	23	1	-4	0-2	5-5	2	0	3	7
Team						3			
Totals	200	16	-44	2-16	9-9	27	9	17	43
Notre Dame Villanova	•	32 20	26 23	Ξ	58 43				

FG Pct: Notre Dame 37.5, Villanova 36.4. <u>3-PT FG Pct</u>: Notre Dame 0.0, Villanova 12.5. <u>FT Pct</u>: Notre Dame 80.0, Villanova 100.0. <u>Turnovers</u>: Notre Dame 12, Villanova 19. <u>Blocked Shots</u>: Notre Dame 2, Villanova 1. <u>Steals</u>: Notre Dame 14 (Peters, Bruszewski 4), Villanova 7 (Sweeney 4). <u>Attendance</u>: 2,327.

NOTES: For the seventh time in its 16-year membership in the BIG EAST Conference, Notre Dame is off to a 7-1 start in confer-ence play, having also done so in 1995-96, 1996-97, 1997-98, 1999-2000, 2000-01 and most recently last season ... while Notre Dame was held to a season-low 58 points at Villanova (fewest since March 8, 2010 - 59-44 loss to top-ranked Connecticut in DIC COST 02, 2010-15 and the activation of the second BIG EAST Championship semifinals), the Fighting Irish also held their 10th opponent of the season to 50 points or fewer, includ-ing four of their first eight BIG EAST opponents ... Notre Dame registered double-digit steals for the 17th time in 22 games this season ... the Fighting Irish also outrebounded their opponent by double digits for the 11th time this year ... Notre Dame fielded at least four double-diging scorers for the 14th time this season at least four double-figure scorers for the 14th time this season, improving to 12-2 in those games ... the Fighting Irish move to 17-10 all-time against Villanova, including a 7-6 record at The Pavilion ... the 15-point margin was the largest for Notre Dama at Villanova since Feb 13, 2007 (a 75-58 win), and only the fourth double-digit Fighting Irish victory on the VU campus in 13 career visits ... the Wildcats' 43 points were their fewest against Notre Dame since Jan. 24, 2004 (a 38-36 Notre Dame win at Purcell Pavilion) ... the Fighting Irish held Villanova to season lows of two three-pointers and 16 three-point attempts ... this marked the eighth time this season Notre Dame limited an opponent to a three-point percentage of 20 percent or lower (VU shot .125 vs. the Fighting Irish) ... the Fighting Irish had their streak of 74 consecutive games with a three-pointer snapped, going scoreless from beyond the arc for the first time since Jan. 3, 2009 (a 66-60 win at Seton Hall) ... Notre Dame shot below 25 percent from the field in a single half (.231 in the second half) for the first time the field in a single har (.223 in the second hair) for the first time since Jan. 16, 2010 (.229, 8-of-35 in the first half at top-ranked Connecticut) ... Devereaux Peters finished one rebound shy of becoming the first Fighting Irish player with 20 points/10 rebounds in a game since Feb 6, 2010 (Skylar Diggins had 23 points and 10 rebounds in a win over Pittsburgh at Purcell Pavilion) ... Peters recorded the second 20-point game of her career, having scored a career-high 23 points in the season opener vs. New Hampshire on Nov. 12 at Purcell Pavilion ... Becca Bruszewski collected her second double-double of the season and fourth of her career, having previously chalked up 12 points and 13 rebounds against No. 15 UCLA on Nov. 18 at Purcell Pavilion ... Bruszewski also moved within five points of becoming the 27th Fighting Irish player to tally 1,000 career points ... Bruszewski tied her career high with four steals, a mark she had set twice before, most recently on Dec. 8, 2009, against IPFW at Purcell Pavilion ... head coach Muffet McGraw worked her 750th game at Notre Dame, rising to 543-207 (.724) in 24 seasons under the Golden Dome.



#8 Notre Dame 71, #RV/25 Syracuse 48 February 1, 2011 Purcell Pavilion (Notre Dame, Ind.)

Syracuse		_						
Player	min	fg-a	3fg-a	ft-a	reb	ast	pf	tp
Alexander	23	5-9	0-0	9-11	5	0	3	19
Hall	29	0-3	0-1	0-1	2	0	2	0
Harris	25	0-2	0-1	2-2	1	2	3	2
Morrow	29	2-8	2-5	2-4	4	2	1	8
Hemingway	27	2-8	0-0	5-7	5	3	3	9
Williams	2	0-0	0-0	0-0	1	0	0	0
Coffey	7	0-2	0-2	0-0	1	1	1	0
Taft	4	0-2	0-2	2-2	1	1	0	2
Berry	11	0-3	0-0	0-0	0	0	3	0
Bullard	3	0-0	0-0	0-0	2	0	0	0
Leary	17	2-2	0-0	0-2	2	Ó	3	4
Tyson-Thomas	3 23	2-12	0-3	0-0	5	Ó	2	4
Team					5			
Totals	200	13-51	2-14	20-29	34	9	21	48
Notre Dan	ne (71	I)						
Player	min	fg-a	3fg-a	ft-a	reb	ast	pf	tp

Flayer		iy-a	Jig-a	n-a	TED	ası	pi.	ιp	
Peters	26	5-7	0-0	5-10	11	4	2	15	
Bruszewski	25	5-7	0-0	2-2	7	1	4	12	
Diggins	31	2-9	0-2	4-4	7	5	3	8	
Novosel	28	4-11	1-2	4-6	4	2	2	13	
Mallory	32	2-5	1-4	1-2	1	3	2	6	
Achonwa	18	6-9	1-1	0-3	2	1	3	13	
Miller	10	0-1	0-0	0-0	0	1	0	0	
Turner	25	0-5	0-3	1-2	1	3	2	1	
Forr	1	1-1	0-0	0-0	1	0	0	2	
Braker	4	0-0	0-0	1-2	1	0	3	1	
Team					9				
Totals	200	25-55	3-12	18-31	44	20	21	71	
Syracuse Notre Dame	÷	20 28 34 37		48 71					

FG Pct: Syracuse 25.5, Notre Dame 45.5. 3-PT FG Pct: Syracuse 14.3, Notre Dame 25.0. FT Pct: Syracuse 69.0, Notre Dame 58.1. Turnovers: Syracuse 24, Notre Dame 18. Blocked Shots: Syracuse 3, Notre Dame 3. Steals: Syracuse 11 (Harris, Coffey, Leary 2), Notre Dame 16 (Diggins 5). Attendance: 7,797.

NOTES: Notre Dame picks up its third win over a ranked BIG EAST Conference opponent in its last four games, winning all three by an average of 26.0 points per game. for the fifth time in nine BIG EAST games, the Fighting Irish held their opponent to 50 points or fewer (including their last three in a row and four of the past five) ... Notre Dame also held its 11th opponent of the season to 50 points or fewer ... the Fighting Irish improve to 24-2 all-time against Syracuse, tying with Georgetown and Valparaiso for the second-most wins against one opponent in school history (behind the 30 victories against Marquette) ... Notre Dame also has won 11 in a row against the Orange and all 12 meetings at Purcell Pavilion, 11 of those South Bend contexts by double digits

has worth 1 in a row against the Orange and all 12 meetings at Purcell Pavilion, 11 of those South Bend contests by double digits ... the Fighting Irish top the 70-point mark for the 21st time in the 26-game series against Syracuse, as well as the seventh time in the past eight contests ... SU's 48 points are the fewest allowed by Notre Dame in the series since March 2, 2004, when the Fighting Irish posted a 54-33 win in the regular season finale at Purcell Pavilion ... the 23-point margin is the largest for Notre Dame in the Syracuse series since Jan. 20, 2007, when the Fighting Irish earned an 83-55 victory at Purcell Pavilion ... Notre Dame rises to 50-5 (909) all-time against New York schools, including a 27-0 record at home ... since joining the BIG EAST in 1995-96, the Fighting Irish are 88-25 (.779) all-time in the month of February, with a 50-5 (909) record at home — in the 24-year Muffet McGraw era, Notre Dame is 136-40 (.773) in February games, including a 72-11 (.867) mark at home ... the Fighting Irish logged double-digit steals for the 18th time, and at least 20 assists for the 13th time this year



\{{{{}}}*[*{{}}]*[*];{{}}*[*]{{}}*[*]{{}}*[*]

#8 Notre Dame 76, South Florida 68 February 5, 2011 Sun Dome (Tampa, Fla.)

Notre Dame (76) Player min fg-a 3fg-a ft-a reb ast pf tp Peters 0-0 0-0 3-6 4-7 1 - 30 5 4 2 37 8-9 6 16 Bruszewski Diggins 35 4-10 0-2 9-12 4 4 2 4 17 33 7-14 8 Novosel 1-1 4-5 0 2 0 0 19 26 3 14 Mallory 1-2 1-2 0-0 4 2 3 0 0 19 4-6 0-0 6-10 8 3 2 0 Achonwa Miller 9 0-0 0-0 0-2 0 Turner 19 0-1 0-0 0-0 0 0 0-0 Ó Braker 0+ 0-0 0-0 Team 200 23-46 2-5 28-41 40 12 21 76 Totals

South Florida (68)

00000111101	iuu i							
Player	min	fg-a	3fg-a	a ft-a	reb	ast	pf	tp
Carn	22	Ū-6	0-0	0-0	3	2	2	Ò
McDonald	25	6-7	0-0	2-4	2	0	4	14
Wynne	17	1-4	0-0	2-6	0	1	2	4
Smith, Andrell	31	6-11	1-3	2-3	5	3	4	15
Smith, Andrea	39	6-14	3-4	5-7	2	3	4	20
Doomes-Stephens	3 21	2-4	0-1	0-0	3	1	2	4
Conner	10	0-1	0-1	0-0	2	1	4	0
Bernard	20	1-2	0-0	3-3	3	5	4	5
Grant	15	3-7	0-0	0-1	5	0	1	6
Team					2			
Totals	200	25-5	6 4-9	14-24	27	16	27	68
Notre Dame South Florid	-		4 – 8 –	76 68				

FG Pct: Notre Dame 50.0, South Florida 44.6. <u>3-PT FG Pct</u>: Notre Dame 40.0, South Florida 44.4. <u>FT Pct</u>: Notre Dame 68.3, South Florida 58.3. <u>Turnovers</u>: Notre Dame 18, South Florida 14. Blocked Shots: Notre Dame 4 (Bruszewski 2), South Florida 5 (McDonald 2). <u>Steals</u>: Notre Dame 5 (Diggins 2), South Florida 11 (McDonald 3). <u>Technical Foul</u>: Achonwa (ND). <u>Attendance</u>: 1,393.

NOTES: Notre Dame earned its 20th victory, marking its 17th 20-win season in the past 18 years and the 21st 20-win campaign in the 24-year tenure of head coach Muffet McGraw ... the Fighting Irish recorded their fourth consecutive win over South Florida and improved to 7-2 all-time against the Bulls, including a 3-1 record in Tampa ... the last three series games against USF ... the Fighting Irish are 24-year tead-5 (.828) all-time against the Bulls, including a 13-2 (.867) record on the road ... Notre Dame has scored at least 70 points in eight of its nine series games against USF ... the Fighting Irish are 24-5 (.828) all-time against Florida schools, including a 13-2 (.867) record on the road ... Notre Dame rises to 16-3 (.842) all-time when playing in the state of Florida ... the joining the BIG EAST Conference in 1995-96, with a 137-40 (.774) February record in the 24-year McGraw era ... for the second consecutive game, Notre Dame did not trail at any point during the contest — through 10 BIG EAST games this season, the Fighting Irish have not trailed by more than five points at any time (7-2 with 17:48 left in the first half at Villanova on Jan. 29) ... Notre Dame shot 50 percent or better from the field for the 13th time this season, and topped the 45-percent mark for the 20th time ... the Fighting Irish nave no4 4 games in a row when leading at halftime and have won 44 games in a row when taking a lead to the intermission ... Notre Dame attempted a season-low 46 shots, two fewer than their total against Georgetown on Jan. 18 ... Natalie Novosel tied her career high with eight rebounds, the fourth time she's hit that mark and the first since Nov. 21 at Kentucky ... Becca Bruszewski also tied her career high with eight rebounds, the fourth time she's hit that mark and the first since Nov. 21 at Kentucky ... Becca Bruszewski also tied her career high with eight rebounds, the fourth time she's hit that mark and the first since Nov. 21 at Kentucky ... Becca Bruszewski also tied her career high with eight r







#8 Notre Dame 89, Seton Hall 38 February 8, 2011 Purcell Pavilion (Notre Dame, Ind.)

Player	min	fg-a	3fg-a	ft-a	reb	ast	pf	tp
Green, K.	4	1-2	0-0	0-0	1	0	1	2
Joseph	13	0-0	0-0	0-0	3	1	3	0
Morris	25	2-9	1-6	0-0	1	1	3	5
Simmons	26	3-9	0-1	1-2	1	1	3	7
Crew	24	4-12	2-2	0-0	1	1	5	10
Maseko	25	0-3	0-0	0-0	3	1	3	0
Johnson	22	3-6	0-0	0-0	1	0	0	6
Green, T.	13	0-3	0-2	0-0	0	0	0	0
Wood	28	1-7	1-4	2-2	4	1	1	5
Ashmeade	11	0-3	0-0	2-4	3	0	2	2
Henry	9	0-3	0-0	1-2	3	0	2	1
Team					5			
Totals	200	14-57	4-15	6-10	26	6	23	38

Notre Dan	1e (8	9)						
Player	min	fg-a	3fg-a	ft-a	reb	ast	pf	tp
Peters	23	4-7	0-0	2-3	5	2	0	10
Bruszewski	18	5-7	0-0	0-2	1	2	3	10
Diggins	25	4-4	0-0	6-7	6	7	1	14
Novosel	27	6-8	1-1	3-3	4	2	1	16
Mallory	24	4-6	1-2	4-6	1	3	3	13
Badway	3	0-1	0-0	0-0	0	0	0	0
Achonwa	19	4-7	0-0	4-5	6	1	0	12
Miller	21	2-4	0-0	3-6	5	1	0	7
Turner	17	2-3	1-2	0-0	1	1	3	5
Forr	7	1-3	0-0	0-0	0	0	0	2
Braker	16	0-0	0-0	0-0	6	1	2	0
Team					7			
Totals	200	32-50	3-5	22-32	42	20	13	89
Seton Hall Notre Dame		23 15 44 45		38 89				

FG Pct: Seton Hall 24.6, Notre Dame 64.0. <u>3-PT FG Pct</u>: Seton Hall 26.7, Notre Dame 60.0. <u>FT Pct</u>: Seton Hall 60.0, Notre Dame 68.8. <u>Turnovers</u>: Seton Hall 24, Notre Dame 19. <u>Blocked Shots</u>: Seton Hall 2, Notre Dame 2 (Bruszewski 2). <u>Steals</u>: Seton Hall 6 (Morris 2), Notre Dame 17 (Diggins, Mallory 5). Attendance: 8,072.

NOTES: Notre Dame picked up its 10th BIG EAST Conference win of the season, the 15th time in the program's 16-year BIG EAST membership (1995-96 to present) that the Fighting Irish have recorded double-digit conference wins ... it's also the 21st time in the 24-year tenure of head coach Muffet McGraw that Notre Dame has posted at least 10 league wins ... the 51-point margin of victory was the second-largest spread ever for Notre Dame in a BIG EAST Conference regular season game, topped only by a 91-35 win over Seton Hall on Jan. 31, 1998 at Purcell Pavilion; the Fighting Irish also posted an 89-33 win over Georgetown in the guarterfinals of the 2001 BIG EAST Championship (March 4, 2004 in Store, Comp.) Noter Dame hold Seton Hold to a 4, 2001 in Storrs, Conn.) ... Notre Dame held Seton Hall to a .246 field goal percentage, the lowest by a BIG EAST opponent since Jan. 2, 2005, when Seton Hall shot. 222 from the field in a 54-33 Notre Dame win at Purcell Pavilion ... conversely, the Fighting Irish shot a season-high .640 from the field, tying for the 10th-best field goal percentage in school history, and best since Nov. 23, 2008 (.646 in a 102-54 win at Boston College), and Notre Dame's third-best field goal percentage ever against a BIG EAST opponent (best since Feb. 13, 2008, when it shot .643 in a 99-76 win over Marquette at Purcell Pavilion) ... the Fighting Irish tied their season high with six double-figure scorers, having first achieved that against Louisville on Jan. 12 (80-60 win at Purcell Pavilion) ... the Fighting Irish are 19-4 all-time against Seton Hall (9-2 at Purcell Pavilion) and have won the last five games in the series, as well as 19 of the 21 meetings since Notre Dame joined the BIG EAST in 1995-96 ... Skylar Diogins tallied her fifth game with seven-plus assists this season, and her 16th five-assist outing of the year (she had seven all of last season) ... for the second time in three games, Diggins packed season ... to the second time in three games, biggins packed the stat sheet with a "5-5-5-5" game (14 points, seven assists, six rebounds, season-high-tying five steals), the second of her career, as well as the 13th career "5-5-5" outing for the South Bend native ... Becca Bruszewski extended her double-digit scoring streak to a career-high six games ... Natalie Novosel collected her career-best 10th consecutive double-figure scoring night ... Natalie Achonwa scored in double figures for the third consecutive game ... Brittany Mallory posted her fifth double-digit scoring night of the year (first since a season-high 14 points in a win over #16/17 Georgetown on Jan. 18 at Purcell Pavilion) ... Mallory also tied her season high with five steals, the fourth time this year she's had five thefts in a game ... Ariel Braker tied for game-high honors with six rebounds, the ninth different Fighting Irish player to lead the team in rebounds at least once this season.



Braker

Team Totals

Rutaers

Notre Dame

1

0-0

25 24

29 42

#8 Notre Dame 71, Rutgers 49 February 12, 2011 Purcell Pavilion (Notre Dame, Ind.)

Rutgers (4								
Player	min	fg-a	3fg-a	ft-a	reb	ast	pf	tp
Oliver	39	4-12	0-0	4-6	7	2	4	12
Lee	38	6-7	0-0	1-2	3	0	2	13
Rushdan	34	2-7	0-0	0-0	4	8	5	4
Wheeler	37	5-11	1-4	0-0	3	0	4	11
Sykes	36	3-9	1-4	0-0	1	2	0	7
Lápidus	0+	0-0	0-0	0-0	0	0	0	0
Simmons	13	0-3	0-0	2-2	4	1	2	2
Hutchen	3	0-0	0-0	0-0	1	0	1	0
Tucker	0+	0-0	0-0	0-0	0	Ó	0	Ó
Team					5			
Totals	200	20-49	2-8	7-10	28	13	18	49
Notre Dan	no (71	n						
	min		2fa . 0	ft-a	reb	ast	nf	+
Player Peters	30	<u>fg-a</u> 9-13	<u>3fg-a</u> 0-0	3-3	6	0	pf 3	<u>tp</u> 21
Bruszewski	33	3-4	0-0	0-0	4	0	4	6
	33				5	5	2	20
Diggins		7-17	3-5	3-6		5 1		
Novosel	31	2-6	0-1	2-2	3		0	6
Mallory	35	3-4	2-2	2-2	4	10	0	10
Achonwa	16	2-6	0-0	0-1	4	1	1	4
Turner Forr	17	1-2	0-1	2-2	1	1	0	4
	0+	0-0	0-0	0-0	0	0	0	0

FG Pct: Rutgers 40.8, Notre Dame 51.9. <u>3-PT FG Pct</u>: Rutgers 25.0, Notre Dame 55.6. <u>FT Pct</u>: Rutgers 70.0, Notre Dame 75.0. Turnovers: Rutgers 20, Notre Dame 15. <u>Blocked Shots</u>: Rutgers 3, (Oliver 2), Notre Dame 3 (Peters 2). <u>Steals</u>: Rutgers 7 (Wheeler 4), Notre Dame 8 (Peters 4). Attendance: 9,149 (sellout).

0-0 0-0

200 27-52 5-9 12-16 31 18 11 71

49 _ _

71

1 Õ 1 Õ

NOTES: Notre Dame stretches its current winning streak to nine games, the longest BIG EAST regular-season winning streak for the Fighting Irish since the 2004-05 season, when they put together a similar nine-game conference success string from Jan. 19-Feb. 15, 2005 ... Notre Dame earns its first win over Rutgers at Purcell Pavilion since Jan. 23, 2005 (a 63-47 victory), and its at Purcell Pavilion since Jan. 23, 2005 (a 53-47 victory), and its second consecutive win in the series, which RU now leads 16-11 (the Fighting Irish hold a 6-4 edge in South Bend) ... Notre Dame wins back-to-back series games against Rutgers for the first time since March 1, 1999 (68-61 in BIG EAST Championship semifinal) and Feb. 19, 2000 (78-74 in overtime), with both games played in Discretions, the Eichting lich overtime) with both games played in the second broad theorem. Piscataway ... the Fighting Irish post their second-largest margin of victory in the 27-game series with the Scarlet Knights, topped only by an 86-58 win over Rutgers on March 2, 1997, in the BIG EAST Championship quarterfinals at Storrs, Conn.... Notre Dame scored 70 points against RU for the second consecutive meeting. the first time the Fighting Irish have done that since Feb 19, 2000 (the aforementioned 78-74 OT win in Piscataway) and March 6, 2000 (an 81-72 overtime loss to the Scarlet Knights in the BIG EAST Championship semifinals at Storrs, Conn.) – Notre Dame had never scored 70+ points against Rutgers in consecutive regular season meetings prior to the past two matchups ... the Fighting Irish held the Scarlet Knights to 49 points, their third-lowest output in series history and lowest since the 2005 Notre Dame win (63-47) at Purcell Pavilion ... Notre Dame became just the second Rutgers opponent to make more than half its shots this season (Tennessee connected at an RU-opponent high .525 from the floor on Dec. 30 in Knoxville, Tenn.) ... the Fighting Irish had two 20-point scorers in the same game for the first time since Feb. 24, 2009, against Syracuse (Lindsay Schrader - 23; Becca Bruszewski - 20) ... Brittany Mallory collected her first career double-double, making her the fifth different Notre Dame player this season to record a double-double

with 10 points and a career-high 10 assists, Mallory is the first Fighting Irish player to log double-digit assists (and also record a points/assists double-double) since Feb. 26, 2005, when Megan points/assists double-double) since Feb. 26, 2005, when Megan Duffy tallied 12 points and 10 assists in an 82-57 win over West Virginia at Purcell Pavilion ... for the third time in four games, Skylar Diggins chalked up a "5-5-5" performance, giving her six on the season and 14 for her career ... Peters posted her third 20-point game of the season (and her career), while Diggins notched her fifth 20-point outing of the campaign and the 12th of her career ... Bruszewski moved up to 24th on Notre Dame's career scoring ter with 1030 points passing Mullia Pairick (1 030 points from

... Bruszewski moved up to 24th on Notre Dame's career scoring list with 1,039 points, passing Mollie Peirick (1,034 points from 1994-98) ... the Fighting lish registered their fourth sellout of the season, and 10th in the past two years ... this was designated as Notre Dame's annual WBCA Pink Zone game, with the program raising \$116,405, topping last year's total of nearly \$104,000 and boosting the program's combined Pink Zone fundraising total in the last three years to more than a quarter of a million dollars (caproximately \$260 000) (approximately \$260.000).

Head Coach Muffet McGraw

24th season at ND (547-207, .725) • 29th season overall (635-248, .719)

"If we searched for an entire year, I don't think we would find anyone better suited for our program."

With those words, former Notre Dame athletics director **Gene Corrigan** announced the hiring of **Muffet McGraw** as the third head coach of the Irish women's basketball program on May 18, 1987. Corrigan may not have realized it at the time, but he also ushered in an era of unparalleled success in women's basketball at Notre Dame, brought to life on the shoulders of a 5-foot-6 dynamo who accepts nothing less than the very best from herself, her players and her program.

Ask anyone familiar with women's basketball about McGraw and her Notre Dame program and inevitably, you'll hear the same two words — consistency and excellence. And it's no wonder, when you consider what McGraw and the Irish have achieved in the past 24 seasons:

- The 2001 NCAA Championship, defeating Purdue in the title game, 68-66. McGraw is one of only eight active Division I coaches to guide her team to a national title.
- Two trips to the NCAA Final Four (1997 and 2001). McGraw is one of just 15 active Division I coaches to lead her team to multiple Final Four appearances.
- Eight NCAA Sweet 16 trips, all in the past 14 seasons (1997-2010). The Irish are one of only 10 programs in the nation that can make that claim.
- 21 seasons with 20-or-more victories, including 17 in the past 18 years (1993-2011). Notre Dame also has posted seven 25win seasons and two 30-win campaigns in the past 14 years (1997-2010).
- 17 NCAA Tournament appearances, including a current string of 15 consecutive NCAA Tournament berths. During the first 15 years of this current streak (1996-2010), Notre Dame has won at least one NCAA postseason game 13 times.
- 69 wins over ranked opponents, including 59 in the past 12plus seasons alone (1998-2011). In addition, 20 of those wins have come against top-10 opponents.
- 212 appearances in the Associated Press Top 25 poll, putting McGraw 13th among active Division I coaches and 22nd alltime on that list (through the Feb. 14, 2011 poll). Notre Dame also has spent 99 weeks ranked among the top 10 teams in the nation, all in the past 13-plus seasons (1997-2011).
- 12 top-four finishes in the BIG EAST Conference during Notre Dame's first 15 years in that league (1995-96 through 2009-10). The Irish also won a share of the 2001 BIG EAST regular-season title.
- 15 consecutive top-20 recruiting classes, dating to the incoming class of 1997. Notre Dame is one of just three programs in the nation that owns an active streak of that length.
- Ranks among the top 20 active NCAA Division I coaches with 635 career wins (reaching the 600-win milestone on Jan. 19, 2010, at Louisville in her 839th game, at the time tying for 10th-fastest to 600 wins in Division I history) and a .719 all-time winning percentage.
- One of only six coaches in the 124-year history of Fighting Irish athletics to win 500 games at Notre Dame, joining fencing's Michael DeCicco and Yves Auriol, tennis/wrestling coach Tom Fallon and baseball's Jake Kline and Paul Mainieri.
- Far and away the winningest basketball coach (men's or women's) in school history, with noted men's skipper **Richard** "Digger" Phelps second on that list (393 wins).
- A perfect 100-percent graduation rate for all players entering the program since 1987 who have completed their athletic and academic eligibility at Notre Dame (a spotless 62-for-62 success rate). The Irish have posted a perfect 100-percent NCAA Graduation Success Rate (GSR) score in each of the past four years, and they are one of only five programs in the country to combine a perfect GSR score with a trip to the NCAA Sweet 16 twice within the past three seasons (2008 and 2010).

Add it all up and you have the framework for a Hall of Fame career. And, on July 10, 2010, that's exactly what McGraw became, as she was named to the six-person Women's Basketball Hall of Fame Class of 2011. McGraw officially will become the Hall's first Notre Dame representative when she is inducted during Enshrinement Weekend activities June 10-12, 2011, in Knoxville, Tenn.

Still, with all of those accomplishments in hand, McGraw has shown no signs of slowing down any time soon. In July 2008, the veteran head coach signed a contract extension that will keep her patrolling the Irish sidelines through the 2014-15 campaign.

"For more than 20 years, Muffet has led our program with integrity and passion, and, of course, to much success," said **Rev. John I. Jenkins, C.S.C.**, Notre Dame's president. "As we look forward to many more years together, I am confident that the excellence she has achieved on and off the court will continue."

Under McGraw's guidance, the past 16 seasons (1995-96 to 2010-11) have been the most successful in Notre Dame's history. The Irish have compiled an impressive 388-127 (.753) record, including a sparkling 199-61 (.765) regular-season mark in BIG EAST play, the second-best winning percentage in league history. Notre Dame also has averaged more than 23 victories per year during that span, with two 30-win seasons and seven 25-win campaigns to its credit. The Irish have won at least one NCAA Tournament game 13 times in the past 15 years, advancing to the Sweet 16 eight times (1997, 1998, 2000, 2001, 2003, 2004, 2008, 2010) and the Final Four twice (1997 and 2001).

Success for McGraw also has meant coaching great players. During her illustrious career, the Notre Dame skipper has coached 11 All-Americans, including 2001 consensus National Player of the Year **Ruth Riley**. She also has worked with five players who have been selected for USA Basketball National Teams, with those players going on to win a total of nine medals (highlighted by Riley's gold with the '04 U.S. Olympic Team). In addition, McGraw has coached 22 players who have earned all-conference recognition a total of 48 times, including 15 first-team picks who have been chosen a total of 27 times, and has helped shape several other national award winners, namely two Frances Pomeroy Naismith award recipients (**Niele Ivey** in 2001, **Megan Duffy** in 2006) and 2002 United States Basketball Writers Association (USBWA) National Freshman of the Year **Jacqueline Batteast**.

Another sign of McGraw's success has been her ability to prepare her players for the next level. No less than 21 Notre Dame cagers have gone on to play professionally (domestically or overseas), including nine who either have been drafted or signed as free agents with WNBA teams. The past decade has seen the greatest influx of Irish talent into the WNBA, with seven Notre Dame players having been selected in the league's annual draft since 2001. Four of those players — Riley, Ivey, **Kelley Siemon** and **Ericka Haney** — were starters on the '01 Irish NCAA championship team, and five of the recent Irish WNBA draftees (Riley, Ivey, Batteast, Duffy and **Charel Allen**) earned All-America status during their careers at Notre Dame.



Women's Basketball Hall of Fame, 2011 Consensus National Coach of the Year, 2001

Naismith National Coach of the Year Finalist, 1997, 1998, 2001, 2005

Conference Coach of the Year, 1983, 1988, 1991, 2001

NCAA National Champion, 2001

NCAA Final Four 1997, 2001

NCAA Tournament 1992, 1994, 1996-2010

NIT 1989, 1991, 1995

Dedicated to helping grow and further the sport in any way possible, McGraw has groomed 10 of her former players and/or assistant coaches who currently are serving as coaches at either the high school or college level. Of those 10 proteges, five presently are Division I head coaches — 1988 Notre Dame graduate **Sandy Botham** (Wisconsin-Milwaukee), 1997 Notre Dame graduate and the school's all-time leading scorer **Beth** (**Morgan**) **Cunningham** (Virginia Commonwealth), **Bill Fennelly** (Iowa State), **Kevin McGuff** (Xavier) and 1991 Notre Dame graduate **Coquese Washington** (Penn State). McGuff and Washington (along with current Irish associate coach **Carol Owens**) comprised McGraw's assistant coaching staff on the 2001 Irish NCAA national championship squad, while McGuff and Owens also were on staff for Notre Dame's run to the 1997 NCAA Final Four.

A native of West Chester, Pa., McGraw received her bachelor's degree in sociology from Saint Joseph's University (Pa.) in 1977. Following graduation, she coached for two seasons at Philadel-phia's Archbishop Carroll High School (50-3 record) and two more at her alma mater as an assistant coach under **Jim Foster** (now the head coach at Ohio State). In 1982, McGraw was named head coach at Lehigh University, her teams finishing 88-41 (.683) during her five-year tenure.

McGraw and her husband, **Matt**, celebrated their 33rd wedding anniversary in 2010 and make their home in Granger, Ind. They are the proud parents of 20-year-old son **Murphy**, who is a junior at Indiana University. NOTE: McGraw's complete bio, including year-by-year records/ results can be found on 64-69 of this year's Notre Dame women's basketball media guide.



#2 • Veronica Badway

Guard • 5-7 • Jr.-SQ • Pittsburgh, Pa. (Fox Chapel Area HS)

Overview

- Officially added as a walk-on player during preseason.
- Gritty, hard-working guard who adds depth to Notre Dame roster.
- Cerebral player who makes significant contributions during practices and games.
- Nickname is "V".

Career Highs

Points
last vs. SE Missouri St. (1/2/11)
Rebounds2
vs. IUPUI (11/26/10)
AssistsNone
Field Goals 1 (2)
last vs. SE Missouri St. (1/2/11)
Field Goal Attempts 3
vs. IUPUI (11/26/10)
3-Point Field Goals 1 (2)
last vs. SE Missouri St. (1/2/11)
3-Point Field Goal Att. 1 (2)
last vs. SE Missouri St. (1/2/11)
Free Throws 1
vs. Morehead State (11/15/10)
Free Throw Attempts 2
vs. Morehead State (11/15/10)
Steals 1
vs. Morehead State (11/15/10)
Blocked ShotsNone
Minutes Played 6
vs. IUPUI (11/26/10)

Miscellaneous

Double-doubles	0
Double-figure scoring games	0
20-point games	0
Double-figure rebound games	0
5-assist games	0
5-steal games	0

High School

- Three-year starter and two-year captain at Fox Chapel Area High School in Pittsburgh, Pa.
- Averaged 9.0 points, 7.0 assists, 3.0 rebounds and 3.0 assists per game as a senior in 2007-08, leading team to the first WPIAL Class 4A sectional title.
- Played in the A-K Valley Cager Classic (all-star game) following her senior season.
- Also played for a trio of successful AAU programs in western Pennsylvania — Pennsylvania Hoopstars, Pittsburgh Press and SMAC PA Elite.
- National Honor Society member who graduated as a senior scholar and was among the top five percent in her graduating class.

Personal Data

- Born June 4, 1990, in Pittsburgh, Pa. ... second of four children (older brother Aaron, younger brother Blaise and younger sister Gabriella) born to Andrea and David Badway ... father is a 1978 graduate of Notre Dame.
- One of three Pennsylvania residents on this year's Fighting Irish roster, joining freshman guard Kayla McBride (Erie) and fellow walk-on, senior forward Mary Forr (Altoona).
- Enrolled in the Mendoza College of Business, as an accounting major ... dean's list honoree each semester
 ... recipient of Notre Dame Accountancy Excellence Scholarship ... member of Notre Dame's Beta Alpha Psi international honorary society (accounting/finance).

 Only the second Fighting Irish player ever to wear No. 2, following in the footsteps of two-time honorable mention All-America guard (and Monessen, Pa., native) Charel Allen.

2010-11 Highlights

- Made college debut late in season opener vs. New Hampshire, hitting a three-pointer and grabbing a rebound in four minutes.
- Also played four minutes against Morehead State, converting 1-of-2 free throws and adding a steal.
- Connected on a three-pointer during a home rout of Southeast Missouri State.

Badway's Career Statistics — All Games

Year	GP	GS	Min	Avg	FG	FGA	Pct	FG	FGA	Pct	FT	FTA	Pct	Off	Def	Tot	Avg	PF	FO	Ast	то	Blk	Stl	Pts	Avg
2010-11	14	0	40	2.9	2	11	.182	2	2	1.000	1	2	.500	1	2	3	0.2	1	0	0	3	0	1	7	0.5
TOTAL	14	0	40	2.9	2	11	.182	2	2	1.000	1	2	.500	1	2	3	0.2	1	0	0	3	0	1	7	0.5

Badway's	Caree	r Stat	istics -	— BIG I	EAST G	ames																			
Year	GP	GS	Min	Avg	FG	FGA	Pct	FG	FGA	Pct	FT	FTA	Pct	Off	Def	Tot	Avg	PF	FO	Ast	то	Blk	Stl	Pts	Avg
2010-11	5	0	13	2.6	0	4	.000	0	0	.000	0	0	.000	0	0	0	0.0	0	0	0	0	0	0	0	0.0
TOTAL	5	0	13	2.6	0	4	.000	0	0	.000	0	0	.000	0	0	0	0.0	0	0	0	0	0	0	0	0.0

Badway Game-by-Ga	me																						
Opponent	Date	GS Mi	n FC	G FGA	Pct	3FG	FGA	Pct	FT	FTA	Pct	Off	Def	Tot	Avg	PF	FO	Α	то	Blk	Stl	Pts	Avg
NEW HAMPSHIRE	11/12/10	4	1	1	1.000	1	1	1.000	0	0	.000	0	1	1	1.0	0	0	0	1	0	0	3	3.0
MOREHEAD STATE	11/15/10	4	0	0	.000	0	0	.000	1	2	.500	0	0	0	0.5	1	0	0	0	0	1	1	2.0
IUPUI	11/26/10	6	0	3	.000	0	0	.000	0	0	.000	1	1	2	1.0	0	0	0	1	0	0	0	1.3
WAKE FOREST	11/27/10	2	0	1	.000	0	0	.000	0	0	.000	0	0	0	0.8	0	0	0	0	0	0	0	1.0
BUTLER	11/28/10	1	0	0	.000	0	0	.000	0	0	.000	0	0	0	0.6	0	0	0	0	0	0	0	0.8
PURDUE	12/05/10	0	0	0	.000	0	0	.000	0	0	.000	0	0	0	0.5	0	0	0	0	0	0	0	0.7
CREIGHTON	12/11/10	2	0	1	.000	0	0	.000	0	0	.000	0	0	0	0.4	0	0	0	0	0	0	0	0.6
at Valparaiso	12/20/10	3	0	0	.000	0	0	.000	0	0	.000	0	0	0	0.4	0	0	0	0	0	0	0	0.5
SE MISSOURI ST	01/02/11	5	1	1	1.000	1	1	1.000	0	0	.000	0	0	0	0.3	0	0	0	1	0	0	3	0.8
at Marquette	01/05/11	1	0	0	.000	0	0	.000	0	0	.000	0	0	0	0.3	0	0	0	0	0	0	0	0.7
LOUISVILLE	01/12/11	1	0	0	.000	0	0	.000	0	0	.000	0	0	0	0.3	0	0	0	0	0	0	0	0.6
at Pittsburgh	01/15/11	5	0	2	.000	0	0	.000	0	0	.000	0	0	0	0.3	0	0	0	0	0	0	0	0.6
ST. JOHN'S	01/23/11	3	0	1	.000	0	0	.000	0	0	.000	0	0	0	0.2	0	0	0	0	0	0	0	0.5
SETON HALL	02/08/11	3	0	1	.000	0	0	.000	0	0	.000	0	0	0	0.2	0	0	0	0	0	0	0	0.5
TOTAL		0 40	2	11	.182	2	2	1.000	1	2	.500	1	2	3	0.2	1	0	0	3	0	1	7	0.5



Career Highs

Points
vs. Vermont (3/23/10)
Rebounds11
vs. Gonzaga (12/29/10)
Assists9
vs. Marguette (2/23/10)
Field Goals
vs. Vermont (3/23/10)
Field Goal Attempts 21 (2)
last vs. UCLA (11/18/10)
3-Point Field Goals 4 (3)
last at Baylor (12/1/10)
3-Point Field Goal Att 9
at Syracuse (1/30/10)
Free Throws 10
at St. John's (2/16/10)
Free Throw Attempts. 12 (2)
last at South Florida (2/5/11)
Steals
vs. Vermont (3/23/10)
Blocked Shots
vs. San Diego St. (11/26/09)
Minutes Played 47
vs. UCLA (11/18/10)

Miscellaneous

Double-doubles 2
Double-figure scoring games 44
20-point games 12*
Double-figure rebound games 2
5-assist games 24
5-steal games5
* - includes one 30-point game

#4 • Skylar Diggins

Guard • 5-9 • So.-1V • South Bend, Ind. (Washington HS)

Did You Know?

- One of three McDonald's All-Americans (McBride, Peters) on 2010-11 Fighting Irish roster.
- Received NCAA waiver to participate in the inaugural ESPNW Retreat Sept. 30-Oct. 1, 2010, in La Jolla, Calif. ... took part in panel discussion entitled "The Future: The Journey To Becoming A World-Class Athlete," joining 16-year-old snowboard phenom Maddy Schaffrick and USA Hockey forward Kendall Coyne for the session ... some other notable female sports figures who participated in the ESPNW Retreat included 39-time Grand Slam tennis champion and women's sports pioneer Billie Jean King; Olympic gold medalists Jennie Finch (softball), Julie Foudy (soccer) and Shannon Miller (gymnastics); champion boxer Laila Ali (daughter of the legendary Muhammad Ali) and ESPN anchor/1983 Notre Dame graduate Hannah Storm.
- Shows tremendous all-around talent with 14 career "5-5-5" games, including six this season.

Honors & Awards

- Naismith Trophy Midseason Top 30 List
- John R. Wooden Award Midseason Top 20 List
- State Farm/WBCA Wade Trophy Watch List
- BIG EAST Player of the Week (Feb. 14)
- BIG EAST Weekly Honor Roll (Dec. 6, Jan. 24)
- Preseason All-BIG EAST Team (unanimous)

2010-11 Highlights

- Ranks second on team in scoring (13.8 ppg), tops in assists (4.8 apg) and fourth in steals (2.0 spg).
- Collected 12 points, four assists and four steals in season opener against New Hampshire.
- Had game-high eight assists vs. Morehead State.
- Led all scorers with 22 points and added team-high five assists in career-best 47 minutes of double overtime loss vs. #15 UCLA.
- Went for 18 points at #9/10 Kentucky.
- Posted a pair of seven-assist games during the WBCA Classic against IUPUI and Butler.
- Matched All-American Brittney Griner for game-high honors with 21 points (including 15 in a 17-2 second-half run that pulled Irish within six with 5:00 left) during a road defeat at #2/3 Baylor ... tied a career-best mark with a quartet of three-pointers ... added five assists and four steals against the Lady Bears.
- Scored all 14 of her points in the first half against Purdue, including six in the first three minutes ... also handed out a game-high six assists.
- Averaged 17.5 ppg, 5.5 apg and 2.5 spg while shooting .484 (15-of-31) from the floor during a two-game jaunt from Dec. 1-5 (Baylor and Purdue) to earn BIG EAST Honor Roll honors (Dec. 6).
- Drained 5-of-11 shots for 10 points at Providence.

- Scorched Creighton for game-high 18 points.
- Posted second career double-double in win over Gonzaga, pairing 19 points with career-best 11 rebounds and team-high five assists (second 5-5-5 game of season; 10th of career).
- Needed 19 minutes to log 18 points (7-8 FG) with seven assists against Southeast Missouri State.
- Racked nine points and four assists to help down Marquette.
- Went for 16 points and five assists with two steals against #2 Connecticut.
- Scored 12 points (6-6 FT) while registering five assists and two steals vs. Louisville.
- Netted game-high 20 points (2-4 3FG) and recorded five assists and three steals to down Pitt.
- Poured in a game-high 22 points (8-10 FT) while posting six assists and two steals against #16/17 Georgetown.
- Stuffed stat sheet with six points, six rebounds and six assists to help down #RV/23 St. John's.
- Dropped in 13 points (5-6 FT) while grabbing six boards and two steals in win over Villanova.
- Posted eight points (4-4 FT), seven rebounds, five assists and five steals (first career "5-5-5-5" game) to help down #RV/25 Syracuse.
- Put 17 points (9-12 FT) on the board at South Florida, while charting four rebounds and four assists.
- Drained 14 points (4-4 FG, 6-7 FT) while registering game-high six boards, seven assists and five steals (second career "5-5-5-5" game) against Seton Hall.
- Finished the game against Rutgers with 20 points (3-5 3FG), five boards and five assists, her third "5-5-5" game in last four outings (and sixth of season).

Diggins' Career Statistics — All Games

Year	GP	GS	Min	Avg	FG	FGA	Pct	FG	FGA	Pct	FT	FTA	Pct	Off	Def	Tot	Avg	PF	FO	Ast	то	Blk	Stl	Pts	Avg
2009-10	35	30	1028	29.4	169	385	.439	35	100	.350	111	142	.782	48	95	143	4.1	80	0	112	97	23	90	484	13.8
<u>2010-11</u>	26	26	763	29.3	128	293	.437	19	63	.302	85	117	.726	29	74	103	4.0	50	0	124	89	8	51	360	13.8
TOTAL	61	56	1791	29.4	297	678	.438	54	163	.331	196	259	.757	77	169	246	4.0	130	0	236	186	31	141	844	13.8

Diggins' Career Statistics — BIG EAST Games

Year GP GS Min Avg FG FGA Pct FG FGA Pct FG FT FTA Pct Off Def Tot Avg PF FO Ast TO Blk Stl Pts A 2009-10 16 15 479 29.9 76 172 .442 17 49 .347 53 70 .757 21 38 59 3.7 41 0 50 39 7 36 222 1 2010-11 12 12 377 31.4 52 133 .391 9 31 .290 54 67 .806 14 44 58 4.8 25 0 59 41 4 61 67 .806 14 44 48 26 0 .90 .41 40 50 .90 41 40 50 .90 .41 40 50 .90																										
2010-11 12 12 377 31.4 52 133 .391 9 31 .290 54 67 .806 14 44 58 4.8 25 0 59 41 4 26 167 1	Year	GP	GS	Min	Avg	FG	FGA	Pct	FG	FGA	Pct	FT	FTA	Pct	Off	Def	Tot	Avg	PF	FO	Ast	то	Blk	Stl	Pts	Avg
	2009-10	16	15	479	29.9	76	172	.442	17	49	.347	53	70	.757	21	38	59	3.7	41	0	50	39	7	36	222	13.9
	<u>2010-11</u>	12	12	377	31.4	52	133	.391	9	31	.290	54	67	.806	14	44	58	4.8	25	0	59	41	4	26	167	13.9
TOTAL 28 27 856 30.6 128 305 .420 26 80 .325 107 137 .781 35 82 117 4.2 66 0 109 80 11 62 389 1	TOTAL	28	27	856	30.6	128	305	.420	26	80	.325	107	137	.781	35	82	117	4.2	66	0	109	80	11	62	389	13.9

Diggins Game-by-Ga	me																							
Opponent	Date	GS	Min	FG	FGA	Pct	3FG	FGA	Pct	FT	FTA	Pct	Off	Def	Tot	Avg	PF	FO	Α	то	Blk	Stl	Pts	Avg
NEW HAMPSHIRE	11/12/10	*	19	4	11	.364	0	1	.000	4	6	.667	2	0	2	2.0	1	0	4	3	0	4	12	12.0
MOREHEAD STATE	11/15/10	*	21	4	9	.444	0	1	.000	1	2	.500	2	1	3	2.5	1	0	8	2	0	2	9	10.5
UCLA	11/18/10	*	47	10	21	.476	0	4	.000	2	3	.667	0	1	1	2.0	4	0	5	6	0	3	22	14.3
at Kentucky	11/21/10	*	34	7	17	.412	0	2	.000	4	5	.800	0	3	3	2.3	4	0	1	6	1	1	18	15.3
IUPUI	11/26/10	*	22	2	6	.333	0	1	.000	3	5	.600	0	4	4	2.6	1	0	7	2	0	2	7	13.6
WAKE FOREST	11/27/10	*	29	3	9	.333	0	1	.000	5	7	.714	0	2	2	2.5	3	0	2	3	0	3	11	13.2
BUTLER	11/28/10	*	27	3	6	.500	0	2	.000	5	5	1.000	3	2	5	2.9	2	0	7	2	2	1	11	12.9
at Baylor	12/01/10	*	39	8	17	.471	4	7	.571	1	3	.333	0	1	1	2.6	1	0	5	7	0	4	21	13.9
PURDUE	12/05/10	*	34	7	14	.500	0	2	.000	0	0	.000	3	0	3	2.7	2	0	6	2	0	1	14	13.9
at Providence	12/08/10	*	29	5	11	.455	0	0	.000	0	1	.000	1	4	5	2.9	1	0	3	2	1	1	10	13.5
CREIGHTON	12/11/10	*	27	7	13	.538	2	3	.667	2	2	1.000	0	1	1	2.7	1	0	1	2	0	0	18	13.9
at Valparaiso	12/20/10	*	16	1	3	.333	1	3	.333	0	2	.000	0	2	2	2.7	0	0	5	1	0	2	3	13.0
vs Gonzaga	12/29/10	*	34	8	18	.444	3	4	.750	0	5	.000	2	9	11	3.3	2	0	5	8	0	0	19	13.5
vs Loyola Marymount	12/30/10	*	18	5	8	.625	0	0	.000	0	0	.000	2	1	3	3.3	2	0	2	2	1	0	10	13.2
SE MISSOURI ST	01/02/11	*	19	7	8	.875	0	1	.000	4	5	.800	1	3	4	3.3	1	0	7	2	0	2	18	13.5
at Marquette	01/05/11	*	27	3	13	.231	1	3	.333	2	2	1.000	1	4	5	3.4	3	0	4	3	0	1	9	13.3
CONNECTICUT	01/08/11	*	37	5	18	.278	0	4	.000	6	6	1.000	1	3	4	3.5	4	0	5	5	1	2	16	13.4
LOUISVILLE	01/12/11	*	30	3	7	.429	0	2	.000	6	6	1.000	0	2	2	3.4	1	0	5	4	1	2	12	13.3
at Pittsburgh	01/15/11	*	28	7	13	.538	2	4	.500	4	5	.800	1	3	4	3.4	3	0	5	4	0	3	20	13.7
<u>GEORGETOWN</u>	01/18/11	*	35	6	12	.500	2	5	.400	8	10	.800	1	3	4	3.5	3	0	6	3	0	2	22	14.1
ST. JOHN'S	01/23/11	*	27	2	6	.333	1	3	.333	1	2	.500	3	3	6	3.6	1	0	6	3	0	1	6	13.7
at Villanova	01/29/11	*	36	4	13	.308	0	1	.000	5	6	.833	2	4	6	3.7	1	0	4	4	0	2	13	13.7
SYRACUSE	02/01/11	*	31	2	9	.222	0	2	.000	4	4	1.000	1	6	7	3.8	3	0	5	4	0	5	8	13.4
at South Florida	02/05/11	*	35	4	10	.400	0	2	.000	9	12	.750	0	4	4	3.8	2	0	4	3	1	2	17	13.6
SETON HALL	02/08/11	*	25	4	4	1.000	0	0	.000	6	7	.857	0	6	6	3.9	1	0	7	4	0	5	14	13.6
RUTGERS	02/12/11	*	37	7	17	.412	3	5	.600	3	6	.500	3	2	5	4.0	2	0	5	2	0	0	20	13.8
Totals		26	763	128	293	.437	19	63	.302	85	117	.726	29	74	103	4.0	50	0	124	89	8	51	360	13.8



Rebounds 13

vs. New Hampshire (11/12/10)

Field Goals7

Field Goal Attempts......11

3-Point Field Goals 1

3-Point Field Goal Att. 1

Free Throws 6

Free Throw Attempts 10

Blocked Shots.....2

Minutes Played 28

Double-doubles 0

Double-figure scoring games 10

20-point games.....0

Double-figure rebound games.. 1

5-block games 0 5-assist games 1

Miscellaneous

vs. SE Missouri St. (1/2/11)

last at South Florida (2/5/11)

at Kentucky (11/21/10)

vs. Creighton (12/11/10)

vs. Connecticut (1/8/11)

at Valparaiso (12/20/10)

at Valparaiso (12/20/10)

at South Florida (02/05/11)

at South Florida (02/05/11)

vs. IUPUI (11/26/10)

vs. UCLA (11/18/10)

Career Highs

#11 • Natalie Achonwa

Forward • 6-3 • Fr.-HS • Guelph, Ontario (St. Mary's Catholic)

Did You Know?

- Last name is pronounced "uh-CHAWN-wuh" ... nicknames are "Ace" (shortened version of last name and/or her jersey numbers) or "Canada".
- First international player in the 34-year history of the Notre Dame women's basketball program.
- Youngest player ever to suit up for Canadian Senior National Team, doing so at age 16 in September 2009.
 Held her own against some of world's top players, facing off with three-time WNBA MVP (and Australian National Team forward) Lauren Jackson and 2010 WNBA Rookie of the Year (and USA center) Tina Charles, among others, while representing Canada at 2010 FIBA World Championships in the Czech Republic.

Honors & Awards

BIG EAST Freshman of the Week (Dec. 13)

2010-11 Highlights

- Averaging 8.2 ppg. and 5.5 rpg., while ranking second on team with .577 field goal percentage.
- Nearly chalked up "5-5-5" game in her college debut against New Hampshire, finishing with seven points, four rebounds and game-high five assists before fouling out in 16 minutes.
- One of four Fighting Irish players in double figures against Morehead State with 10 points (5-8 FG).
- Grabbed career-high 13 boards including eight on the offensive end — and scored four points at #9 Kentucky.
- Dropped in 11 points during win over Wake Forest in WBCA Classic.
- Posted a season-high 12 points during a home win over Purdue while snatching seven caroms with four assists and two steals in 24 minutes.
- Made quick work of Providence with a team- and careerhigh 13 points on 5-of-6 shooting in only nine minutes (weakened by flu).
- Averaged 13.5 points and 4.0 rebounds per game, scoring better than a point per minute (27 points in 26 minutes), and registered an astronomical .857 field goal percentage (12-of-14) during a two-game stretch (Dec. 8-11) to earn BIG EAST Freshman of the Week honors.
- Tallied a career-high 14 points (on 7-of-8 shooting) and added five rebounds during home victory over Creighton.
- One of three Irish players to score in double figures (12 points) against Valparaiso while successfully draining her first career three-point attempt.

- Good for eight points, seven boards, two assists, two blocks and two steals in a home rout of Southeast Missouri State.
- Registered 12 points, four rebounds and two steals at Marquette.
- Notched nine points and eight boards vs. #2 UConn.
- Grabbed game-high nine boards during the matchup with Louisville.
- Added four points while grabbing three boards vs. Pittsburgh.
- Dropped in six points, also snatching seven boards and one steal, against #16/17 Georgetown.
- Put down four points and managed four boards and a steal to limit #RV/23 St. John's.
- Posted four points, three rebounds and an assist in the victory over Villanova.
- Racked up 13 points (6-9 FG, including second 3FG of season) vs. #RV/25 Syracuse.
- Matched career high with 14 points (4-6 FG, career-high 6-10 FT) at South Florida ... also grabbed eight boards during the win.
- Added 12 points, game-high six rebounds and one assist in the win over Seton Hall.
- Notched four points and four rebounds against Rutgers.

ACIIUIIWa 3																									
Year	GP	GS	Min	Avg	FG	FGA	Pct	FG	FGA	Pct	FT	FTA	Pct	Off	Def	Tot	Avg	PF	FO	Ast	то	Blk	Stl	Pts	Avg
2010-11	26	0	454	17.5	86	149	.577	2	3	.667	39	62	.629	60	82	142	5.5	44	1	32	42	13	25	213	8.2
TOTAL	26	0	454	17.5	86	149	.577	2	3	.667	39	62	.629	60	82	142	5.5	44	1	32	42	13	25	213	8.2
Achonwa's	s Careo	er Sta	tistics	— BIG	EAST	Games																			
Achonwa's Year	s Careo GP		tistics Min	— BIG Avg	EAST FG	Games FGA	Pct	FG	FGA	Pct	FT	FTA	Pct	Off	Def	Tot	Avg	PF	FO	Ast	то	Blk	Stl	Pts	Avg
				-	-		Pct .557	FG	FGA 2	Pct .500	FT 20	FTA 33	Pct .606	Off 24	Def 37	Tot 61	Avg 5.1	PF 18	FO 0	Ast 11	TO 12	Blk 4	Stl 6	Pts 99	Avg 8.3
Year	GP		Min	Avg	FG	FGA	-	FG 1 1	-					-		-	-		FO 0 0	Ast 11 11			-	-	

Achonwa's Career Statistics — All Games

Achonwa Game-by-(Game																							
Opponent	Date	GS N	Min	FG	FGA	Pct	3FG	FGA	Pct	FT	FTA	Pct	Off	Def	Tot	Avg	PF	FO	Α	то	Blk	Stl	Pts	Avg
NEW HAMPSHIRE	11/12/10		16	2	4	.500	0	0	.000	3	4	.750	2	2	4	4.0	5	1	5	2	0	2	7	7.0
MOREHEAD STATE	11/15/10		17	5	8	.625	0	0	.000	0	1	.000	0	3	3	3.5	2	0	1	3	1	1	10	8.5
UCLA	11/18/10		28	4	5	.800	0	0	.000	1	2	.500	3	6	9	5.3	1	0	0	6	1	0	9	8.7
at Kentucky	11/21/10		22	2	4	.500	0	0	.000	0	0	.000	8	5	13	7.3	4	0	1	0	0	2	4	7.5
IUPUI	11/26/10		16	3	5	.600	0	0	.000	3	3	1.000	3	2	5	6.8	2	0	0	1	0	3	9	7.8
WAKE FOREST	11/27/10		15	3	5	.600	0	0	.000	5	6	.833	3	2	5	6.5	0	0	3	2	0	2	11	8.3
BUTLER	11/28/10		19	3	4	.750	0	0	.000	0	0	.000	0	4	4	6.1	0	0	2	0	1	1	6	8.0
at Baylor	12/01/10		16	1	3	.333	0	0	.000	0	0	.000	2	1	3	5.8	2	0	0	2	1	0	2	7.3
PURDUE	12/05/10		24	5	10	.500	0	0	.000	2	4	.500	4	3	7	5.9	3	0	4	2	1	2	12	7.8
at Providence	12/08/10		9	5	6	.833	0	0	.000	3	4	.750	1	2	3	5.6	2	0	0	0	0	1	13	8.3
CREIGHTON	12/11/10		17	7	8	.875	0	0	.000	0	0	.000	2	3	5	5.5	0	0	2	0	1	1	14	8.8
at Valparaiso	12/20/10		14	5	9	.556	1	1	1.000	1	3	.333	5	2	7	5.7	1	0	0	2	0	1	12	9.1
vs Gonzaga	12/29/10		15	2	2	1.000	0	0	.000	1	2	.500	0	3	3	5.5	3	0	0	5	0	1	5	8.8
vs Loyola Marymount	t 12/30/10		17	1	6	.167	0	0	.000	3	4	.750	2	4	6	5.5	2	0	1	4	1	1	5	8.5
SE MISSOURI ST	01/02/11		18	4	6	.667	0	0	.000	0	0	.000	2	5	7	5.6	1	0	2	1	2	2	8	8.5
at Marquette	01/05/11		26	5	7	.714	0	0	.000	2	2	1.000	0	4	4	5.5	0	0	1	2	1	2	12	8.7
CONNECTICUT	01/08/11		22	3	11	.273	0	1	.000	3	4	.750	5	3	8	5.6	2	0	2	1	0	1	9	8.7
LOUISVILLE	01/12/11		19	1	5	.200	0	0	.000	2	4	.500	2	7	9	5.8	0	0	1	2	1	0	4	8.4
at Pittsburgh	01/15/11		10	2	3	.667	0	0	.000	0	0	.000	1	2	3	5.7	3	0	0	1	0	0	4	8.2
<u>GEORGETOWN</u>	01/18/11		20	3	5	.600	0	0	.000	0	0	.000	4	3	7	5.8	2	0	1	2	1	1	6	8.1
ST. JOHN'S	01/23/11		13	2	2	1.000	0	0	.000	0	0	.000	1	3	4	5.7	1	0	2	0	0	1	4	7.9
SYRACUSE	02/01/11		18	6	9	.667	1	1	1.000	0	3	.000	1	1	2	5.4	3	0	1	1	1	0	13	8.0
at South Florida	02/05/11		19	4	6	.667	0	0	.000	6	10	.600	6	2	8	5.5	2	0	0	0	0	0	14	8.2
SETON HALL	02/08/11		19	4	7	.571	0	0	.000	4	5	.800	1	5	6	5.5	0	0	1	1	0	0	12	8.4
RUTGERS	02/12/11		16	2	6	.333	0	0	.000	0	1	.000	2	2	4	5.5	1	0	1	1	0	0	4	8.2
Totals		04	154	86	149	.577	2	3	.667	39	62	.629	60	82	142	5.5	44	1	32	42	13	25	213	8.2



#12 • Fraderica Miller

Guard • 5-10 • Jr.-2V • Atlanta, Ga. (The Marist School)

Did You Know?

- First name is pronounced "fruh-DARE-uh-kuh" ... nickname is "Fred".
- Also strong in the classroom, earning dean's list honors in spring 2009 with 3.667 semester GPA (she is enrolled in Notre Dame's Mendoza College of Business as an accounting major with a secondary major in film, television & theater through the College of Arts and Letters).
- One of eight Fighting Irish players who also competed in another sport in high school ran track & field, competing primarily in sprints (100m/200m/400m).

Career Highs

Points 11
vs. ArkPine Bluff (11/15/09)
Rebounds10
vs. SE Missouri St. (1/2/11)
Assists3 (2)
last vs. SE Missouri St. (1/2/11)
Field Goals5
vs. ArkPine Bluff (11/15/09)
Field Goal Attempts8
vs. ArkPine Bluff (11/15/09)
3-Point Field Goals None
3-Point Field Goal Att None
Free Throws4
vs. Loyola Marymount (12/30/10)
Free Throw Attempts6
vs. Seton Hall (2/8/11)
Steals
last vs. SE Missouri St. (1/2/11)
Blocked Shots1 (2)
last vs. IPFW (12/8/09)
Minutes Played23
vs. Loyola Marymount (12/30/10)

Miscellaneous

Double-doubles0
Double-figure scoring games 1
20-point games0
Double-figure rebound games1
5-assist games0
5-steal games4

2010-11 Highlights

- Posting career high (or near-high) averages in scoring (2.2 ppg.), rebounding (2.5 rpg.) and steals (1.7 spg.) this year.
- Nabbed three steals, two rebounds and two assists in season opener against New Hampshire.
- Nearly tallied first career "5-5-5" game with five points, career-high-tying five steals and four rebounds against Morehead State.
- Provided a huge spark while coming off the bench against Creighton with six boards, four points and three steals in 16 minutes.
- Eight points, three assists and five steals at Valparaiso.
- Chalked up six points (career-high 4-4 FT), five rebounds and two steals in career-best 23 minutes against Loyola Marymount.
- Against Southeast Missouri State, set or matched career bests in rebounds (10), assists (3) and steals (5).
- Registered two rebounds, two assists and one steal vs. Louisville.
- Nabbed four points, three steals and three boards in the win over Pittsburgh.
- Added two boards and one steal and an assist vs. #16/17 Georgetown.
- Registered two steals to aid the Irish in limiting #RV/23 St. John's.
- Posted one steal and one assist in win over #RV/25 Syracuse.
- Reached for three boards to top South Florida.
 - Put seven points on board along wth five rebounds and two steals against Seton Hall.

Miller's Career Statistics — All Games

Year	GP	GS	Min	Avg	FG	FGA	Pct	FG	FGA	Pct	FT	FTA	Pct	Off	Def	Tot	Avg	PF	FO	Ast	то	Blk	Stl	Pts	Avg
2008-09	23	0	92	4.0	8	11	.727	0	0	.000	1	5	.200	6	7	13	0.6	25	0	8	5	0	15	17	0.7
2009-10	15	0	118	7.9	16	23	.696	0	0	.000	5	10	.500	16	14	30	2.0	13	0	9	17	2	16	37	2.5
2010-11	21	0	222	10.6	15	35	.429	0	0	.000	16	26	.615	20	32	52	2.5	29	0	17	17	0	35	46	2.2
TOTAL	59	0	432	7.3	39	69	.565	0	0	.000	22	41	.537	42	53	95	1.6	67	0	34	39	2	66	100	1.7

Miller's Career Statistics — BIG EAST Games

		LULIS L	103		UI Gui	1103																			
Year	GP	GS	Min	Avg	FG	FGA	Pct	FG	FGA	Pct	FT	FTA	Pct	Off	Def	Tot	Avg	PF	FO	Ast	то	Blk	Stl	Pts	Avg
2008-09	13	0	43	3.3	2	3	.667	0	0	.000	0	0	.000	2	4	6	0.5	10	0	5	2	0	7	4	0.3
2009-10	1	0	5	5.0	0	1	.000	0	0	.000	2	2	1.000	0	0	0	0.0	0	0	0	0	0	2	2	2.0
2010-11	11	0	107	9.7	6	15	.400	0	0	.000	6	12	.500	11	10	21	1.9	11	0	6	9	0	12	18	1.6
TOTAL	25	0	155	6.2	8	19	.421	0	0	.000	8	14	.571	13	14	27	1.1	21	0	11	11	0	21	24	1.0

Miller Game-by-Gam	e																							
Opponent	Date	GS	Min	FG	FGA	Pct	3FG	FGA	Pct	FT	FTA	Pct	Off	Def	Tot	Avg	PF	FO	Α	то	Blk	Stl	Pts	Avg
NEW HAMPSHIRE	11/12/10		12	0	2	.000	0	0	.000	1	2	.500	2	0	2	2.0	1	0	2	3	0	3	1	1.0
MOREHEAD STATE	11/15/10		15	2	3	.667	0	0	.000	1	2	.500	0	4	4	3.0	1	0	1	0	0	5	5	3.0
UCLA	11/18/10		2	0	0	.000	0	0	.000	0	0	.000	0	0	0	2.0	0	0	0	0	0	0	0	2.0
at Kentucky	11/21/10		3	0	1	.000	0	0	.000	0	0	.000	0	0	0	1.5	2	0	0	0	0	0	0	1.5
PURDUE	12/05/10		0	0	0	.000	0	0	.000	0	0	.000	0	0	0	1.2	1	0	0	0	0	0	0	1.2
at Providence	12/08/10		15	0	1	.000	0	0	.000	3	4	.750	2	0	2	1.3	1	0	1	1	0	1	3	1.5
CREIGHTON	12/11/10		16	2	2	1.000	0	0	.000	0	0	.000	1	5	6	2.0	3	0	0	0	0	3	4	1.9
at Valparaiso	12/20/10		12	3	4	.750	0	0	.000	2	4	.500	2	1	3	2.1	3	0	3	2	0	5	8	2.6
<u>vs Gonzaga</u>	12/29/10		10	0	0	.000	0	0	.000	0	0	.000	0	1	1	2.0	0	0	1	0	0	0	0	2.3
vs Loyola Marymount	12/30/10		23	1	4	.250	0	0	.000	4	4	1.000	2	3	5	2.3	4	0	1	1	0	2	6	2.7
SE MISSOURI ST	01/02/11		22	1	4	.250	0	0	.000	2	2	1.000	2	8	10	3.0	3	0	3	2	0	5	4	2.8
at Marquette	01/05/11		8	0	0	.000	0	0	.000	0	0	.000	1	0	1	2.8	2	0	0	0	0	1	0	2.6
CONNECTICUT	01/08/11		1	0	0	.000	0	0	.000	0	0	.000	0	0	0	2.6	1	0	0	0	0	0	0	2.4
LOUISVILLE	01/12/11		14	0	0	.000	0	0	.000	0	0	.000	2	0	2	2.6	1	0	2	2	0	1	0	2.2
at Pittsburgh	01/15/11		11	2	4	.500	0	0	.000	0	0	.000	2	1	3	2.6	1	0	0	0	0	3	4	2.3
GEORGETOWN	01/18/11		7	1	1	1.000	0	0	.000	0	0	.000	0	2	2	2.6	2	0	1	1	0	1	2	2.3
ST. JOHN'S	01/23/11		10	1	3	.333	0	0	.000	0	0	.000	1	2	3	2.6	0	0	0	1	0	2	2	2.3
at Villanova	01/29/11		1	0	1	.000	0	0	.000	0	0	.000	0	0	0	2.4	0	0	0	0	0	0	0	2.2
SYRACUSE	02/01/11		10	0	1	.000	0	0	.000	0	0	.000	0	0	0	2.3	0	0	1	0	0	1	0	2.1
at South Florida	02/05/11		9	0	0	.000	0	0	.000	0	2	.000	0	3	3	2.4	3	0	0	2	0	0	0	2.0
SETON HALL	02/08/11		21	2	4	.500	0	0	.000	3	6	.500	3	2	5	2.5	0	0	1	2	0	2	7	2.2
Totals		0	222	15	35	.429	0	0	.000	16	26	.615	20	32	52	2.5	29	0	17	17	0	35	46	2.2



#14 • Devereaux Peters

Forward • 6-2 • Sr.-3V • Chicago, Ill. (Fenwick HS)

Did You Know?

- First name pronounced "DEV-er-OH" ... nickname is "Dev".
- Has a 77-inch (6-foot-5) wingspan.
- Peters' alma mater, Fenwick High School in Oak Park, III., holds a special place in Notre Dame athletics history, having produced numerous Fighting Irish greats in several sports the most notable is 1953 Heisman Trophy John Lattner.
 Has registered five career "5-5-5" games, including two this season.
- Top 10 in school history for career blocks avg. (third 1.57) and total (10th 121).

Career Highs

vs. New Hampshire (11/12/10) Rebounds 14 at St. John's (2/16/10) vs. Creighton (12/11/10) Field Goals 11 vs. New Hampshire (11/12/10) Field Goal Attempts......15 at Maryland (11/16/07) 3-Point Field Goals None 3-Point Field Goal Att. 1 at Syracuse (1/30/10) Free Throws8 at Richmond (1/2/08) Free Throw Attempts...... 10 at Richmond (1/2/08) Steals7 vs. Villanova (1/16/08) Blocked Shots......6 at St. John's (2/16/10) Minutes Played34 (2) last vs. Connecticut (1/8/11)

Miscellaneous

Double-doubles7
Double-figure scoring games 36
20-point games3
Double-figure rebound games.9
5-block games3
5-steal games2

_ Honors & Awards

- State Farm Holiday Hoops Classic MVP
- WBCA Classic All-Tournament Team
- BIG EAST Weekly Honor Roll (Jan. 3, Jan. 10, Jan. 17)

2010-11 Highlights

- Third on team in scoring (11.6 ppg.) and tops in rebounding (7.1 rpg.), blocks (1.5 bpg.) and field goal percentage (.588) ... also tied for second in steals (2.0 spg.).
- Averaging 13.7 ppg. and 8.6 rpg. with .621 FG% (82-132) and six double-doubles in 14 games since Xmas.
- Made big splash in season opener vs. New Hampshire with career-high 23 points (career-high 11 FGM on 13 FGA), eight rebounds, four steals and two blocks in only 16 minutes ... her first career "point-a-minute" game.
 - Collected eight points, four rebounds and four steals against Morehead State.
 - Six boards at #9/10 Kentucky.
- Recorded three-straight double-digit scoring performances at the WBCA Classic while shooting .652 from the floor ... also drained each of her 11 free throws and pulled down 18 rebounds during the three-game stretch.
- One of her two blocks at #2/3 Baylor was a second-half rejection of 6-foot-8 Brittney Griner, which is believed to be the first time the sophomore center has been stuffed during her college career.
- Had career-high six assists vs. Creighton.
- Rejected four shots at Valparaiso.
- Earned State Farm Holiday Hoops Classic MVP honors after averaging 13.0 points, 8.0 rebounds, 2.5 blocks and 2.5 steals with .684 FG% (13-19) in two-game tournament.

- Rang up second career double-double with 10 points, 10 rebounds against Gonzaga.
- Delivered 16 points (8-9 FG), six rebounds and five steals vs. Loyola Marymount (first "5-5-5" game of year).
- Averaged 12.3 points, 9.7 rebounds and 2.7 steals per game with .581 FG% (18-31) and two double-doubles in 54 total minutes (18.0 per game) from Dec. 29-Jan. 1, including 13 rebounds in just 14 minutes against Southeast Missouri State.
- Drained 9-of-12 shots for game-high 18 points vs. Marquette ... also registered eight boards, two blocks and four steals.
- Added third double-double of the season (17 pts., 11 rebs.) with four swats against #2 UConn.
- Scored 14 points (7-9 FG) vs. Louisville.
- Nabbed fourth double-double (15 pts., 10 rebs.) at Pitt.
- Grabbed 12 boards vs. #16/17 Georgetown.
- Piled up 14 points, 10 rebounds (her fifth double-double) and season-high five blocked shots in win over #RV/23 St. John's — her second "5-5-5" game of season.
- Netted 20 points (4-4 FT) while charting nine boards, one block and four steals to limit Villanova.
- Tallied 15 points and 11 boards against #RV/25 Syracuse to register her sixth double-double ... also posted four assists and two steals.
- Had seven points and seven rebounds at South Florida.
- Added 10 points and five boards against Seton Hall.
- Hit 20-point mark for third time this season with game-high 21 points vs. Rutgers, while also registering six rebounds, four steals and two blocks.

Peters' Career Statistics — All Games

Year	GP	GS	Min	Avg	FG	FGA	Pct	FG	FGA	Pct	FT	FTA	Pct	Off	Def	Tot	Avg	PF	FO	Ast	то	Blk	Stl	Pts	Avg
2007-08	23	2	468	20.3	82	157	.522	0	0	.000	42	56	.750	57	72	129	5.6	78	5	23	40	45	39	206	9.0
2008-09	3	1	61	20.3	11	16	.688	0	0	.000	0	3	.000	3	10	13	4.3	6	0	5	4	6	5	22	7.3
2009-10	25	0	455	18.2	67	139	.482	0	1	.000	33	60	.550	48	91	139	5.6	69	0	27	30	30	34	167	6.7
2010-11	26	26	580	22.3	127	216	.588	0	0	.000	48	63	.762	81	103	184	7.1	60	1	46	50	40	51	302	11.6
TOTAL	77	29	1564	20.3	287	528	.544	0	1	.000	123	182	.676	189	276	465	6.0	213	6	101	124	121	129	697	9.1

Peters' Career Statistics — BIG EAST Games

101010 04	1001 01																								
Year	GP	GS	Min	Avg	FG	FGA	Pct	FG	FGA	Pct	FT	FTA	Pct	Off	Def	Tot	Avg	PF	FO	Ast	то	Blk	Stl	Pts	Avg
2007-08	9	2	161	17.9	30	58	.517	0	0	.000	22	29	.759	18	34	52	5.8	37	4	8	15	13	16	82	9.1
<u>2009-10</u>	16	0	297	18.6	42	84	.500	0	1	.000	25	39	.641	30	62	92	5.8	45	0	12	20	18	19	109	6.8
<u>2010-11</u>	12	12	323	26.9	67	108	.620	0	0	.000	29	40	.725	41	54	95	7.9	29	0	19	24	21	23	163	13.6
TOTAL	37	14	781	21.1	139	250	.556	0	1	.000	76	108	.704	89	150	239	6.5	111	4	39	59	52	58	354	9.6

Peters Game-by-Gan	ne																							
Opponent	Date	GS	Min	FG	FGA	Pct	3FG	FGA	Pct	FT	FTA	Pct	Off	Def	Tot	Avg	PF	FO	Α	то	Blk	Stl	Pts	Avg
NEW HAMPSHIRE	11/12/10	*	16	11	13	.846	0	0	.000	1	1	1.000	8	0	8	8.0	0	0	0	2	2	4	23	23.0
MOREHEAD STATE	11/15/10	*	18	3	5	.600	0	0	.000	2	3	.667	1	3	4	6.0	2	0	2	2	0	4	8	15.5
UCLA	11/18/10	*	18	1	9	.111	0	0	.000	1	2	.500	2	0	2	4.7	3	0	4	2	0	1	3	11.3
at Kentucky	11/21/10	*	13	1	3	.333	0	0	.000	0	0	.000	3	3	6	5.0	5	1	1	1	1	0	2	9.0
IUPUI	11/26/10	*	20	7	12	.583	0	0	.000	4	4	1.000	2	4	6	5.2	0	0	0	0	1	4	18	10.8
WAKE FOREST	11/27/10	*	21	4	5	.800	0	0	.000	4	4	1.000	1	4	5	5.2	3	0	2	3	1	2	12	11.0
BUTLER	11/28/10	*	27	4	6	.667	0	0	.000	3	3	1.000	3	4	7	5.4	4	0	3	2	0	0	11	11.0
at Baylor	12/01/10	*	16	3	7	.429	0	0	.000	2	2	1.000	3	3	6	5.5	4	0	1	2	2	0	8	10.6
PURDUE	12/05/10	*	22	3	6	.500	0	0	.000	1	1	1.000	2	7	9	5.9	3	0	0	4	1	2	7	10.2
at Providence	12/08/10	*	16	3	7	.429	0	0	.000	2	2	1.000	2	1	3	5.6	3	0	4	1	2	3	8	10.0
CREIGHTON	12/11/10	*	17	2	4	.500	0	0	.000	0	0	.000	0	3	3	5.4	2	0	6	1	2	1	4	9.5
at Valparaiso	12/20/10		15	3	7	.429	0	0	.000	0	0	.000	1	3	4	5.3	0	0	3	2	4	2	6	9.2
vs Gonzaga	12/29/10	*	22	5	10	.500	0	0	.000	0	0	.000	5	5	10	5.6	4	0	1	2	3	0	10	9.2
vs Loyola Marymount		*	18	8	9	.889	0	0	.000	0	0	.000	2	4	6	5.6	0	0	2	1	2	5	16	9.7
SE MISSOURI ST	01/02/11	*	14	5	12	.417	0	0	.000	1	3	.333	7	6	13	6.1	1	0	2	2	0	3	11	9.8
at Marquette	01/05/11	*	30	9	12	.750	0	0	.000	0	0	.000	3	5	8	6.3	4	0	0	2	2	4	18	10.3
CONNECTICUT	01/08/11	*	34	5	13	.385	0	0	.000	7	8	.875	6	5	11	6.5	3	0	2	1	4	0	17	10.7
LOUISVILLE	01/12/11	*	20	7	9	.778	0	0	.000	0	0	.000	0	3	3	6.3	3	0	1	1	0	0	14	10.9
at Pittsburgh	01/15/11	*	23	6	9	.667	0	0	.000	3	3	1.000	5	5	10	6.5	2	0	4	1	2	2	15	11.1
GEORGETOWN	01/18/11	*	33	1	3	.333	0	0	.000	2	4	.500	5	7	12	6.8	1	0	0	3	2	1	4	10.8
ST. JOHN'S	01/23/11	*	30	7	10	.700	0	0	.000	0	0	.000	2	8	10	7.0	4	0	2	5	5	2	14	10.9
at Villanova	01/29/11	*	36	8	12	.667	0	0	.000	4	4	1.000	6	3	9	7.0	0	0	0	1	1	4	20	11.3
SYRACUSE	02/01/11	*	26	5		.714	0	0	.000	5	10	.500	3	8		7.2	2	0	4	1	1	2	15	11.5
at South Florida	02/05/11	*	22	3	6	.500	0	0	.000	1	3	.333	2	5	7	7.2	4	0	0	5	0	0	7	11.3
SETON HALL	02/08/11	*	23	4	7	.571	0	0	.000	2	3	.667	3	2	5	7.1	0	0	2	2	0	1	10	11.2
RUTGERS	02/12/11	*	30	9	13	.692	0	0	.000	3	3	1.000	4	2	6	7.1	3	0	0	1	2	4	21	11.6
Totals		26	580	127	216	.588	0	0	.000	48	63	.762	81	103	184	7.1	60	1	46	50	40	51	302	11.6



#15 • Kaila Turner Guard • 5-8 • So.-1V • Joliet, III. (Marian Catholic HS)

Did You Know?

- One of 12 Illinois natives who have played for Notre Dame through the years, with 11 of those players (including Turner) coming from the Chicagoland area.
- From the "if you can't beat 'em, join 'em" files, Turner's high school team advanced to the Illinois Class AA semifinals during her junior year (2007-08), only to be defeated by eventual champion Fenwick High School, which was led by her future Notre Dame teammate, senior forward Devereaux Peters (Turner's team came back to win the state third-place dame).

Career Highs

Points..... 11 vs. Charlotte (12/20/09) Rebounds 4 (3) last vs. Morehead St. (11/15/10) vs. Loyola Marymount (12/30/10) Field Goals4 vs. Charlotte (12/20/09) Field Goal Attempts......7 (2) last vs. Morehead St. (11/15/10) 3-Point Field Goals 2 (3) last at Valparaiso (12/20/10) vs. IUPUI (11/26/10) Free Throws4 vs. SE Missouri St. (1/2/11) Free Throw Attempts.....4 (2) last vs. SE Missouri St. (1/2/11) last vs. IUPUI (11/26/10) Blocked Shots.....1 vs. Louisville (1/12/11) Minutes Played28 vs. IUPUI (11/26/10)

Miscellaneous

2010-11

TOTAL

Double-doubles0	
Double-figure scoring games 2	
20-point games0	
Double-figure rebound games0	
5-assist games4	
5-steal games1	

0 190

12

23 0 221 15.8

9.6

10

13

36

46

.278

.283

6

6

18

22

.333

.273

2010-11 Highlights

- Second on team in assist/turnover ratio (1.75) ... fourth in three-point percentage (.300) and third in assists (2.2 apg.).
- Logged two points and three assists (no turnovers) in season opener against New Hampshire.
- Posted one of best nights of career (and nearly first "5-5-5" game) against Morehead State with 10 points, and career highs for assists (5), rebounds (tied-4) and minutes (25).
- Totaled seven points at #9/10 Kentucky with a pair of rebounds in 18 minutes.
- Dished out five assists with five steals and scored eight points against IUPUI (including career-high two threepointers) ... also tallied first career "5-5-5" game.
- Posted 5.5 assist/turnover ratio (11 assists, two turnovers) during three-game WBCA Classic.
- Matched a career-high after draining a pair of threepointers at Providence.
- ٠ Third five-assist outing came during a home rout of Creighton.
- Totaled eight points including a pair of treys at Valparaiso with career-high-tying five steals.
- Handed out career-high six assists (no turnovers) in 25 minutes against Loyola Marymount.
- Went 4-for-4 from the charity stripe against Southeast Missouri State while adding four defensive boards and three helpers.

- Shot 2-for-2 from the foul line while recording two boards and first career block vs. Louisville.
- Scored five points with two boards and one steal against Pittsburah.
- Drained a three-pointer and posted a single rebound, assist and steal against #16/17 Georgetown.
- Poured in a triple, dished out three assists and nabbed two steals to limit #RV/23 St. John's.
- Dropped in five points (2-3 FG, 1-2 3FG) during the win over Seton Hall.
- Added four points (2-2 FT), one board and one assist in the matchup against Rutgers.

2.8

34

6

1

Turner's Ca	reer S	statist	tics —	All Gar	nes																				
Year	GP	GS	Min	Avg	FG	FGA	Pct	FG	FGA	Pct	FT	FTA	Pct	Off	Def	Tot	Avg	PF	FO	Ast	то	Blk	Stl	Pts	Avg
<u>2009-10</u>	21	0	128	6.1	15	36	.417	3	16	.188	6	10	.600	1	14	15	0.7	8	0	18	12	0	7	39	1.9
2010-11	26	0	446	17.2	25	86	.291	15	50	.300	22	27	.815	3	28	31	1.2	36	0	56	32	1	23	87	3.3
TOTAL	47	0	574	12.2	40	122	.328	18	66	.273	28	37	.757	4	42	46	1.0	44	0	74	44	1	30	126	2.7
Turner's Ca	reer S	Statist	tics —	BIG EA	ST Ga	mes																			
Year	GP	GS	Min	Avg	FG	FGA	Pct	FG	FGA	Pct	FT	FTA	Pct	Off	Def	Tot	Avg	PF	FO	Ast	то	Blk	Stl	Pts	Avg
2009-10	11	0	31	2.8	3	10	.300	0	4	.000	1	2	.500	0	5	5	0.5	2	0	4	2	0	1	7	0.6

8 10

9 12 .800

.750

2 11

2 16 13

18 0.8

1.1

0 15

14

16 0 19 19

21 1 7 41 1.8

Turner Game-by-Gan	ne																						
Opponent	Date	GS Min	FG	FGA	Pct	3FG	FGA	Pct	FT	FTA	Pct	Off	Def	Tot	Avg	PF	FO	Α	то	Blk	Stl	Pts	Avg
NEW HAMPSHIRE	11/12/10	22	0	3	.000	0	3	.000	2	2	1.000	0	1	1	1.0	3	0	3	0	0	1	2	2.0
MOREHEAD STATE	11/15/10	25	3	7	.429	1	3	.333	3	3	1.000	0	4	4	2.5	3	0	5	3	0	2	10	6.0
UCLA	11/18/10	7	0	1	.000	0	1	.000	0	0	.000	0	0	0	1.7	2	0	0	1	0	0	0	4.0
at Kentucky	11/21/10	18	3	6	.500	1	3	.333	0	0	.000	0	2	2	1.8	4	0	0	3	0	2	7	4.8
IUPUI	11/26/10	28	2	6	.333	2	5	.400	2	2	1.000	0	2	2	1.8	2	0	5	0	0	5	8	5.4
WAKE FOREST	11/27/10	23	0	3	.000	0	2	.000	2	2	1.000	1	1	2	1.8	1	0	3	2	0	0	2	4.8
BUTLER	11/28/10	15	1	4	.250	0	2	.000	1	2	.500	0	0	0	1.6	0	0	3	0	0	1	3	4.6
at Baylor	12/01/10	9	0	0	.000	0	0	.000	0	0	.000	0	0	0	1.4	2	0	3	1	0	2	0	4.0
PURDUE	12/05/10	14	0	3	.000	0	2	.000	0	1	.000	0	0	0	1.2	1	0	1	1	0	0	0	3.6
at Providence	12/08/10	16	3	3	1.000	2	2	1.000	0	0	.000	0	0	0	1.1	1	0	1	2	0	0	8	4.0
CREIGHTON	12/11/10	17	1	2	.500	1	1	1.000	0	0	.000	0	1	1	1.1	2	0	5	0	0	2	3	3.9
at Valparaiso	12/20/10	20	3	6	.500	2	4	.500	0	0	.000	0	1	1	1.1	0	0	3	0	0	0	8	4.3
vs Gonzaga	12/29/10	9	0	0	.000	0	0	.000	0	1	.000	0	0	0	1.0	1	0	1	1	0	1	0	3.9
vs Loyola Marymount	t 12/30/10	25	1	4	.250	1	2	.500	0	0	.000	0	1	1	1.0	1	0	6	0	0	1	3	3.9
SE MISSOURI ST	01/02/11	24	1	5	.200	1	4	.250	4	4	1.000	0	4	4	1.2	0	0	3	1	0	0	7	4.1
at Marquette	01/05/11	9	0	3	.000	0	2	.000	1	2	.500	0	0	0	1.1	1	0	1	2	0	0	1	3.9
CONNECTICUT	01/08/11	4	1	3	.333	0	1	.000	0	0	.000	0	0	0	1.1	1	0	0	0	0	0	2	3.8
LOUISVILLE	01/12/11	8	0	1	.000	0	0	.000	2	2	1.000	0	2	2	1.1	1	0	1	3	1	0	2	3.7
at Pittsburgh	01/15/11	21	1	7	.143	1	3	.333	2	2	1.000	1	1	2	1.2	0	0	1	1	0	1	5	3.7
GEORGETOWN	01/18/11	14	1	2	.500	1	1	1.000	0	0	.000	0	1	1	1.2	1	0	1	0	0	1	3	3.7
ST. JOHN'S	01/23/11	23	1	4	.250	1	3	.333	0	0	.000	0	2	2	1.2	3	0	3	1	0	2	3	3.7
at Villanova	01/29/11	17	0	2	.000	0	0	.000	0	0	.000	0	1	1	1.2	1	0	1	1	0	0	0	3.5
SYRACUSE	02/01/11	25	0	5	.000	0	3	.000	1	2	.500	1	0	1	1.2	2	0	3	0	0	1	_1	3.4
at South Florida	02/05/11	19	0	1	.000	0	0	.000	0	0	.000	0	2	2	1.2	0	0	1	1	0	1	0	3.3
SETON HALL	02/08/11	17	2	3	.667	1	2	.500	0	0	.000	0	1	1	1.2	3	0	1	5	0	0	5	3.3
RUTGERS	02/12/11	17	1	2	.500	0	1	.000	2	2	1.000	0	1	1	1.2	0	0	1	3	0	0	4	3.3
Totals		0 446	25	86	.291	15	50	.300	22	27	.815	3	28	31	1.2	36	0	56	32	1	23	87	3.3



#21 • Natalie Novosel

Guard • 5-11 • Jr.-2V • Lexington, Ky. (Lexington Catholic HS)

Did You Know?

- Last name is pronounced "KNOW-vuh-sell" ... nickname is "Nasty". ٠
- First Notre Dame women's basketball player ever to come from Kentucky.
- Twin brother, Nathan, who is a two-time all-conference forward at Division III University of Rochester (N.Y.); older sis-٠ ter, Shannon, completed career at Evansville in 2008-09 ... honed her strong finishing ability at rim through backyard games with taller siblings (Nathan is 6-5; Shannon is 6-1) growing up.

Career Highs

Points27
vs. Gonzaga (12/29/10)
Rebounds
last at South Florida (02/05/11)
Assists
last vs. Louisville (3/6/10)
Field Goals8 (2)
last vs. Gonzaga (12/29/10)
Field Goal Attempts24
at Kentucky (11/21/10)
3-Point Field Goals
last vs. Georgetown (1/18/10)
3-Point Field Goal Att
at Kentucky (11/21/10)
Free Throws 11
vs. Wake Forest (11/27/10)
Free Throw Attempts12
vs. Wake Forest (11/27/10)
Steals
vs. New Hampshire (11/12/10)
Blocked Shots
at Kentucky (11/21/10)
Minutes Played
vs. UCLA (11/18/10)

Miscellaneous

Honors & Awards

WBCA Classic MVP

- State Farm Holiday Hoops Classic All-Tournament Team
- ٠

2010-11 Highlights

- Leads team in scoring (14.7 ppg), nearly tripling her production from last season ... second on team in threepoint percentage (.364) and steals (2.0 spg).
- Dropped in 11 points and swiped career-high seven steals in season opener against New Hampshire.
- Chalked up 13 points, including 6-of-8 FT in 15 minutes against Morehead State.
- Enjoyed career night against #15 UCLA, tying personal high with 19 points in career-high 39 minutes ... hit two big shots in final 1:15 of regulation to give team four-point lead, as well as putback with 8.6 seconds left in first OT that nearly stood up as game-winner.
- In front of her hometown crowd, dropped 21 points and eight boards at #9/10 Kentucky ... added three assists and a pair of blocks.
- Averaged a team-high 18.3 ppg while going 18-22 from the charity stripe during the WBCA Classic en route to being named tournament MVP ... back-to-back 20-point efforts against Wake Forest (23) and Butler (20).
- Stretched her streak of contests with 10+ points to eight games on the season after posting a 12-piece at #2/3 Baylor.
- Tied for game-high honors with 16 points (6-12 FG) during home win over Purdue.
- Contributed 11 points against Creighton.
- Steadied the Irish against Valparaiso with a game-high 18 points on 6-of-7 shooting with four swipes.

- Made State Farm Holiday Hoops Classic All-Tournament Team after averaging 17.5 ppg. and shooting .667 from floor (10-15) in tourney.
- Poured in career-high 27 points (8-11 FG, 2-2 3FG, 9-9 FT) in win over Gonzaga.
- Dropped in 14 points (10 in second half) and snagged seven boards at Marquette.
- Had 16 points, five rebounds and five assists in tight home loss to #2 Connecticut ... hit acrobatic go-ahead basket in lane with 30.3 seconds left that was poised to be game-winner.
- Mimicked her UConn performance with five rebounds and five assists while also adding 12 points in the win over Louisville
- Netted 15 points (6-8 FT) at Pittsburgh.
- Dropped in 19 points (2-2 3FG. 6-8 FG) and nabbed two steals vs. #16/17 Georgetown.
- Made her presence known with 14 points and four steals against #RV/23 St. John's.
- Knocked down 11 points (5-5 FT) and registered three boards, one block and two steals to limit Villanova.
- Good for 13 points, seven boards and three steals in the win over #RV/25 Syracuse.
- Finished strong at South Florida with game-high 19 points (12 in second half), and also grabbed career-high-tying eight rebounds.
- Had solid performance in win over Seton Hall, posting game-high 16 points (6-8 FG) for career-high 10th consecutive double-digit scoring game (all since resumption of BIG EAST play in January).
- Added six points and three boards against Rutgers.

Novosel's Career Statistics — All Games

Year	GP	GS	Min	Avg	FG	FGA	Pct	FG	FGA	Pct	FT	FTA	Pct	Off	Def	Tot	Avg	PF	FO	Ast	то	Blk	Stl	Pts	Avg
2008-09	31	0	638	20.6	74	150	.493	1	10	.100	65	90	.722	44	45	89	2.9	57	0	47	60	3	45	214	6.9
2009-10	35	4	527	15.1	59	138	.428	7	20	.350	51	67	.761	26	51	77	2.2	48	0	61	60	7	47	176	5.0
2010-11	26	26	694	26.7	122	253	.482	20	55	.364	117	148	.791	32	70	102	3.9	36	1	55	64	10	53	381	14.7
TOTAL	92	30	1859	20.2	255	541	.471	28	85	.329	233	305	.764	102	166	268	2.9	141	1	163	184	20	145	771	8.4

Novosel's Career Statistics — BIG EAST Games

Year	GP	GS	Min	Avg	FG	FGA	Pct	FG	FGA	Pct	FT	FTA	Pct	Off	Def	Tot	Avg	PF	FO	Ast	то	Blk	Stl	Pts	Avg
2008-09	16	0	341	21.3	42	85	.494	0	1	.000	34	48	.708	22	22	44	2.8	34	0	28	30	2	29	118	7.4
2009-10	16	0	233	14.6	28	61	.459	2	5	.400	16	21	.762	10	18	28	1.8	16	0	23	23	2	13	74	4.6
2010-11	12	12	342	28.5	52	122	.426	6	18	.333	53	69	.768	13	35	48	4.0	15	0	26	29	4	22	163	13.6
TOTAL	44	12	916	20.8	122	268	.455	8	24	.333	103	138	.746	45	75	120	2.7	65	0	77	82	8	64	355	8.1

- BIG EAST Weekly Honor Roll (Nov. 29, Feb. 7)

Novosel Game-by-Ga	me																							
Opponent	Date	GS	Min	FG	FGA	Pct	3FG	FGA	Pct	FT	FTA	Pct	Off	Def	Tot	Avg	PF	FO	Α	то	Blk	Stl	Pts	Avg
NEW HAMPSHIRE	11/12/10	*	18	4	5	.800	0	0	.000	3	3	1.000	1	1	2	2.0	0	0	1	0	0	7	11	11.0
MOREHEAD STATE	11/15/10	*	15	3	5	.600	1	1	1.000	6	8	.750	1	3	4	3.0	1	0	0	4	0	0	13	12.0
UCLA	11/18/10	*	39	7	12	.583	2	4	.500	3	6	.500	3	3	6	4.0	4	0	4	4	0	1	19	14.3
at Kentucky	11/21/10	*	35	8	24	.333	1	7	.143	4	6	.667	3	5	8	5.0	2	0	3	4	2	0	21	16.0
IUPUI	11/26/10	*	23	4	7	.571	2	3	.667	2	2	1.000	0	1	1	4.2	1	0	2	1	2	1	12	15.2
WAKE FOREST	11/27/10	*	28	5	9	.556	2	5	.400	11	12	.917	1	2	3	4.0	1	0	3	3	0	4	23	16.5
BUTLER	11/28/10	*	30	7	14	.500	1	5	.200	5	8	.625	1	4	5	4.1	1	0	3	6	0	2	20	17.0
at Baylor	12/01/10	*	26	3	10	.300	0	4	.000	6	8	.750	1	2	3	4.0	5	1	1	1	0	4	12	16.4
PURDUE	12/05/10	*	27	6	12	.500	1	2	.500	3	3	1.000	1	3	4	4.0	2	0	3	5	1	1	16	16.3
at Providence	12/08/10	*	23	3	6	.500	0	2	.000	3	4	.750	1	1	2	3.8	0	0	2	1	0	1	9	15.6
CREIGHTON	12/11/10	*	28	4	7	.571	0	0	.000	3	4	.750	2	2	4	3.8	0	0	1	1	1	2	11	15.2
at Valparaiso	12/20/10	*	20	6	7	.857	0	1	.000	6	6	1.000	1	1	2	3.7	0	0	2	1	0	4	18	15.4
vs Gonzaga	12/29/10	*	33	8	11	.727	2	2	1.000	9	9	1.000	1	3	4	3.7	2	0	1	4	0	3	27	16.3
vs Loyola Marymount		*	16	2	4	.500	1	2	.500	3	4	.750	0	2	2	3.6	1	0	2	0	0	1	8	15.7
SE MISSOURI ST	01/02/11	*	14	3	4	.750	1	1	1.000	0	0	.000	3	3	6	3.7	1	0	3	1	0	1	7	15.1
at Marquette	01/05/11	*	29	4	10	.400	0	3	.000	6	7	.857	3	4	7	3.9	3	0	3	3	1	1	14	15.1
<u>CONNECTICUT</u>	01/08/11	*	32	6	15	.400	0	2	.000	4	7	.571	2	3	5	4.0	0	0	5	1	0	1	16	15.1
LOUISVILLE	01/12/11	*	24	2	7	.286	0	0	.000	8	12	.667	2	3	5	4.1	2	0	5	2	0	1	12	14.9
at Pittsburgh	01/15/11	*	23	4	8	.500	1	3	.333	6	8	.750	0	3	3	4.0	0	0	1	3	0	2	15	14.9
GEORGETOWN	01/18/11	*	31	6	8	.750	2	2	1.000	5	7	.714	0	1	1	3.9	2	0	1	3	1	2	19	15.2
ST. JOHN'S	01/23/11	*	27	5	14	.357	0	1	.000	3	3	1.000	1	2	3	3.8	1	0	2	3	0	4	13	15.0
at Villanova	01/29/11	*	34	3	15	.200	0	0	.000	5	5	1.000	0	3	3	3.8	0	0	2	0	1	2	11	14.9
SYRACUSE	02/01/11	*	28	4	11	.364	1	2	.500	4	6	.667	2	2	4	3.8	2	0	2	3	0	3	13	14.8
at South Florida	02/05/11	*	33	7	14	.500	1	1	1.000	4	5	.800	1	7	8	4.0	4	0	0	6	1	1	19	15.0
SETON HALL	02/08/11	*	27	6	8	.750	1	1	1.000	3	3	1.000	1	3	4	4.0	1	0	2	1	0	3	16	15.0
RUTGERS	02/12/11	*	31	2	6	.333	0	1	.000	2	2	1.000	0	3	3	3.9	0	0	1	3	0	1	6	14.7
Totals		26	694	122	253	.482	20	55	.364	117	148	.791	32	70	102	3.9	36	1	55	64	10	53	381	14.7



Career Highs

22 Points vs. Valparaiso (12/12/09) Rebounds......8 at Cincinnati (2/9/10) vs. Rutgers (2/12/11) Field Goals7 (2) last vs. Valparaiso (12/12/09) Field Goal Attempts......17 at St. John's (2/16/10) 3-Point Field Goals4 vs. South Florida (2/27/08) 3-Point Field Goal Att.8 at St. John's (3/3/08) last at Valparaiso (12/20/10) Free Throw Attempts......8 vs. San Diego St. (11/26/09) vs. Ark.-Pine Bluff (11/15/09) Blocked Shots.....1 (8) last vs. UConn (1/8/11) Minutes Played36 at St. John's (2/16/10)

Miscellaneous

#22 • Brittany Mallory

Guard • 5-10 • Sr.-3V • Baltimore, Md. (McDonogh School)

Did You Know?

- Nickname is "Chip", which she gained during summer school prior to her freshman year after an encounter with a chipmunk while biking across campus.
- Earned certificate of merit for participation in Notre Dame's Rosenthal Leadership Institute in 2007-08 academic year.
 One of two ND players (along with Devereaux Peters) coming off torn ACLs in their left knees suffered in first month of 2008-09 season.
- One of eight Fighting Irish basketball players who also competed in another sport in high school was a two-time honorable mention All-America lacrosse midfielder and named to the 2006 high school All-Tewaaraton Team; in fact, was actively recruited by several Division I schools to play lacrosse, but chose to focus on basketball at Notre Dame.
 Steady ballhandler with 1.40 career assist/turnover ratio.

2010-11 Highlights

- Averaging 6.8 points and team-high 2.3 steals per game with team-best/career-high .426 three-point percentage ... also leads BIG EAST with .459 three-point percentage in conference play.
- Notched nine points and five steals in season opener against New Hampshire.
- Delivered seven points and game-high five steals vs. Morehead State.
- Suffered sprained ankle early in second half of double-OT loss to #15 UCLA ... subsequently did not play in loss at #9/10 Kentucky.
- In first start in nearly two weeks, posted eight points and six boards at #2/3 Baylor.
- Dished out a game-high seven assists to match a careerbest against Creighton.
- Torched Valparaiso with 12 points, four assists and five steals in 23 minutes.
- Bested previous season-high by scoring 13 points in the win over Marquette, highlighted by 3-of-4 shooting from long distance ... also added game-high four steals.
- Netted two of three attempts from downtown vs. #2 Connecticut.

- Had 11 points vs. Louisville, including three shots outside the arc (plus trey at the buzzer to close the first half).
- Poured in a season-high 14 points vs. #16/17 Georgetown, including three three-pointers and two steals.
- Posted five assists and three steals against #RV/23 St. John's.
- Dropped in six points with three assists in victory over #RV/25 Syracuse.
- Added 13 points (4-6 FG), three assists and season-high five steals against Seton Hall.
- Made presence known in win over Rutgers, becoming first ND player since 2005 (Megan Duffy) to record points/ assists double-double, delivering career-high 10 assists while scoring 10 points (2-2 3FG) ... also grabbed four boards and two steals.
- Expected to play in her 100th career game on Saturday at #2 Connecticut.

Mallory's Career Statistics — All Games

Year	GP	GS	Min	Avg	FG	FGA	Pct	FG	FGA	Pct	FT	FTA	Pct	Off	Def	Tot	Avg	PF	FO	Ast	то	Blk	Stl	Pts	Avg
2007-08	33	0	533	16.2	64	187	.342	34	122	.279	46	57	.807	26	46	72	2.2	52	0	29	36	3	42	208	6.3
2008-09	7	3	154	22.0	21	45	.467	7	20	.350	8	13	.615	5	18	23	3.3	15	0	20	9	1	11	57	8.1
2009-10	35	2	676	19.3	76	206	.369	28	91	.308	49	66	.742	32	74	106	3.0	62	0	79	56	5	61	229	6.5
2010-11	24	22	581	24.2	51	115	.443	29	68	.426	31	42	.738	12	34	46	1.9	42	0	65	37	1	56	162	6.8
TOTAL	99	27	1944	19.6	212	553	.383	98	301	.326	134	178	.753	75	172	247	2.5	171	0	193	138	10	170	656	6.6

Mallory's Career Statistics — BIG EAST Games

Year	GP	GS	Min	Avg	FG	FGA	Pct	FG	FGA	Pct	FT	FTA	Pct	Off	Def	Tot	Avg	PF	FO	Ast	то	Blk	Stl	Pts	Avg
2007-08	16	0	246	15.4	30	73	.411	21	55	.382	24	30	.800	9	15	24	1.5	24	0	14	20	2	16	105	6.6
2009-10	16	2	320	20.0	25	90	.278	10	40	.250	26	32	.813	13	29	42	2.6	29	0	36	26	3	30	86	5.4
2010-11	12	12	339	28.3	29	61	.475	17	37	.459	15	21	.714	5	20	25	2.1	24	0	37	21	1	28	90	7.5
TOTAL	44	14	905	20.6	84	224	.375	48	132	.364	65	83	.783	27	64	91	2.1	77	0	87	67	6	74	281	6.4

Mallory Game-by-Ga	me																							
Opponent	Date	GS	Min	FG	FGA	Pct	3FG	FGA	Pct	FT	FTA	Pct	Off	Def	Tot	Avg	PF	FO	Α	то	Blk	Stl	Pts	Avg
NEW HAMPSHIRE	11/12/10	*	20	3	8	.375	1	4	.250	2	2	1.000	0	1	1	1.0	0	0	3	1	0	5	9	9.0
MOREHEAD STATE	11/15/10	*	18	1	2	.500	1	1	1.000	4	6	.667	1	1	2	1.5	0	0	2	0	0	5	7	8.0
UCLA	11/18/10	*	22	1	4	.250	1	3	.333	1	2	.500	1	0	1	1.3	1	0	1	1	0	1	4	6.7
WAKE FOREST	11/27/10		15	1	2	.500	1	2	.500	0	0	.000	0	1	1	1.3	3	0	1	0	0	0	3	5.8
BUTLER	11/28/10		13	2	3	.667	2	3	.667	0	0	.000	0	2	2	1.4	1	0	0	1	0	1	6	5.8
at Baylor	12/01/10	*	22	3	7	.429	2	3	.667	0	0	.000	2	4	6	2.2	3	0	2	4	0	1	8	6.2
PURDUE	12/05/10	*	23	1	4	.250	0	2	.000	2	3	.667	0	0	0	1.9	1	0	3	2	0	2	4	5.9
at Providence	12/08/10	*	23	3	5	.600	0	1	.000	0	1	.000	0	0	0	1.6	1	0	2	0	0	3	6	5.9
CREIGHTON	12/11/10	*	27	3	4	.750	0	0	.000	1	1	1.000	0	3	3	1.8	2	0	7	2	0	2	7	6.0
at Valparaiso	12/20/10	*	23	3	5	.600	0	2	.000	6	7	.857	2	1	3	1.9	1	0	4	3	0	5	12	6.6
vs Gonzaga	12/29/10	*	24	1	4	.250	1	2	.500	0	0	.000	0	0	0	1.7	4	0	3	1	0	3	3	6.3
vs Loyola Marymount	12/30/10	*	20	2	5	.400	2	3	.667	0	0	.000	1	0	1	1.7	2	0	1	1	0	1	6	6.3
SE MISSOURI ST	01/02/11	*	15	1	6	.167	1	6	.167	0	0	.000	0	1	1	1.6	0	0	1	0	0	2	3	6.0
at Marquette	01/05/11	*	32	4	7	.571	3	4	.750	2	2	1.000	0	2	2	1.6	1	0	2	1	0	4	13	6.5
CONNECTICUT	01/08/11	*	33	2	5	.400	2	3	.667	0	0	.000	1	0	1	1.6	1	0	1	3	1	2	6	6.5
LOUISVILLE	01/12/11	*	26	3	8	.375	3	7	.429	2	2	1.000	0	5	5	1.8	2	0	3	1	0	2	11	6.8
at Pittsburgh	01/15/11	*	10	1	3	.333	0	1	.000	0	0	.000	0	2	2	1.8	1	0	1	1	0	1	2	6.5
GEORGETOWN	01/18/11	*	35	4	7	.571	3	6	.500	3	4	.750	1	1	2	1.8	4	0	4	5	0	2	14	6.9
ST. JOHN'S	01/23/11	*	30	2	7	.286	1	3	.333	1	2	.500	2	4	6	2.1	2	0	5	2	0	3	6	6.8
at Villanova	01/29/11	*	33	0	2	.000	0	2	.000	0	0	.000	0	0	0	2.0	3	0	1	4	0	2	0	6.5
SYRACUSE	02/01/11	*	32	2	5	.400	1	4	.250	1	2	.500	1	0	1	1.9	2	0	3	1	0	1	6	6.5
at South Florida	02/05/11	*	26	1	2	.500	1	2	.500	0	0	.000	0	1	1	1.9	4	0	2	0	0	1	3	6.3
SETON HALL	02/08/11	*	24	4	6	.667	1	2	.500	4	6	.667	0	1	1	1.8	3	0	3	2	0	5	13	6.6
RUTGERS	02/12/11	*	35	3	4	.750	2	2	1.000	2	2	1.000	0	4	4	1.9	0	0	10	1	0	2	10	6.8
Totals		22	581	51	115	.443	29	68	.426	31	42	.738	12	34	46	1.9	42	0	65	37	1	56	162	6.8



#23 • Kayla McBride

Guard • 5-11 • Fr.-HS • Erie, Pa. (Villa Maria Academy)

Did You Know?

- Nickname is "K-Mac".
- One of three McDonald's All-Americans (Diggins, Peters) and two Gatorade state high school players of the year (Diggins Indiana) on this year's Fighting Irish roster.
- One of three current Notre Dame players (Achonwa, Diggins) to earn a medal in international basketball competition, having started for gold medal-winning USA side at 2010 FIBA U18 Americas Championships in Colorado Springs.

Career Highs

Points
vs. Loyola Marymount (12/30/10)
Rebounds6 (4)
last vs. Louisville (1/12/11)
Assists4
at Kentucky (11/21/10)
Field Goals9
vs. Loyola Marymount (12/30/10)
Field Goal Attempts14
vs. Loyola Marymount (12/30/10)
3-Point Field Goals
vs. UCLA (11/18/10)
3-Point Field Goal Att3 (2)
at Baylor (12/1/10)
Free Throws5
vs. SE Missouri St. (1/ 2/11)
Free Throw Attempts6
vs. SE Missouri St. (1/ 2/11)
Steals 3 (2)
last vs. IUPUI (11/26/10)
Blocked Shots1 (3)
last vs. Creighton (12/11/10)
Minutes Played34
at Kentucky (11/21/10)

Miscellaneous

Double-doubles0
Double-figure scoring games 7
20-point games1
Double-figure rebound games.0
5-assist games0
5-steal games0

2010-11 Highlights

- Ranks fifth on team in scoring (8.7 ppg), first in free throw percentage (.862) and third in field goal percentage (.557).
- Collected eight points and three steals in college debut against New Hampshire.
- Dropped in game-high 14 points (7-11 FG) while adding six rebounds and two steals against Morehead State.
- Played season-high 33 minutes against #15 UCLA, tallying 11 points (2-3 3FG), four rebounds and season-best three assists.
- Made first career start at #9/10 Kentucky, dishing out career-high four assists while pouring in 10 points against the Wildcats.
- Filled the stat sheet against Butler with 11 points, five boards, three assists and a pair of steals.
- Steady outing with nine points vs. Creighton.
- Tied a season-best with six boards at Valparaiso while adding seven points.
- Posted best day of young career vs. Loyola Marymount with personal bests of 20 points (9-14 FG) and six rebounds.
- Stayed hot with 17 points on 6-of-10 shooting with four boards against Southeast Missouri State.

- Tied for team-high scoring honors with 14 points, while adding career-high-tying six rebounds against Louisville.
- Had successful homecoming to western Pennsylvania in win at Pittsburgh, pouring in eight points along with five boards and three assists.
- Will miss remainder of 2010-11 season while she attends to an off-the-court issue ... continuing to practice with the team.

McBride's	Caree	r Stat	istics -	— All G	ames																				
Year	GP	GS	Min	Avg	FG	FGA	Pct	FG	FGA	Pct	FT	FTA	Pct	Off	Def	Tot	Avg	PF	FO	Ast	то	Blk	Stl	Pts	Avg
2010-11	19	4	452	23.8	68	122	.557	4	17	.235	25	29	.862	20	43	63	3.3	22	0	29	33	3	18	165	8.7
TOTAL	19	4	452	23.8	68	122	.557	4	17	.235	25	29	.862	20	43	63	3.3	22	0	29	33	3	18	165	8.7
McBride's	Caree	r Stat	istics -	— BIG E	EAST G	ames																			
<u>McBride's</u> Year	Caree GP	r Stat GS	istics · Min	— BIG I Avg	E ast (Fg	iames FGA	Pct	FG	FGA	Pct	FT	FTA	Pct	Off	Def	Tot	Avg	PF	FO	Ast	то	Blk	Stl	Pts	Avg
							Pct .550	FG	FGA	Pct 1.000	FT 5	FTA 6	Pct .833	Off 5	Def 12	Tot 17	Avg 3.4	PF	FO 0	Ast 6	TO 12	Blk 0	Stl 2	Pts 28	Avg 5.6
Year	GP		Min	Avg	FG	FGA	-	FG 1 1	FGA 1 1		-		-	_	-	Tot 17 17		PF 11 11	FO 0 0	Ast 6 6	-	Bik 0 0	Stl 2 2		<u> </u>

McBride Game-by-Ga	ame																							
Opponent	Date	GS	Min	FG	FGA	Pct	3FG	FGA	Pct	FT	FTA	Pct	Off	Def	Tot	Avg	PF	FO	Α	то	Blk	Stl	Pts	Avg
NEW HAMPSHIRE	11/12/10		23	3	9	.333	0	1	.000	2	2	1.000	0	2	2	2.0	0	0	2	2	0	3	8	8.0
MOREHEAD STATE	11/15/10		21	7	11	.636	0	0	.000	0	0	.000	2	4	6	4.0	2	0	1	2	1	2	14	11.0
UCLA	11/18/10		33	4	8	.500	2	3	.667	1	2	.500	4	0	4	4.0	2	0	3	1	0	1	11	11.0
at Kentucky	11/21/10	*	34	5	9	.556	0	2	.000	0	0	.000	0	2	2	3.5	1	0	4	1	0	0	10	10.8
IUPUI	11/26/10	*	26	4	6	.667	0	0	.000	0	0	.000	1	1	2	3.2	1	0	2	1	0	3	8	10.2
WAKE FOREST	11/27/10	*	20	3	4	.750	0	1	.000	0	0	.000	0	2	2	3.0	2	0	0	5	0	2	6	9.5
BUTLER	11/28/10	*	30	4	7	.571	0	1	.000	3	4	.750	2	3	5	3.3	0	0	3	1	1	2	11	9.7
at Baylor	12/01/10		24	2	6	.333	0	3	.000	2	2	1.000	1	2	3	3.3	1	0	0	1	0	0	6	9.3
PURDUE	12/05/10		22	3	3	1.000	0	0	.000	0	0	.000	0	1	1	3.0	1	0	3	1	0	0	6	8.9
at Providence	12/08/10		21	1	4	.250	0	0	.000	0	0	.000	0	1	1	2.8	0	0	1	1	0	0	2	8.2
CREIGHTON	12/11/10		17	3	4	.750	0	0	.000	3	3	1.000	0	2	2	2.7	0	0	1	1	1	0	9	8.3
at Valparaiso	12/20/10		25	2	5	.400	1	2	.500	2	2	1.000	1	5	6	3.0	0	0	1	2	0	1	7	8.2
vs Gonzaga	12/29/10		20	2	6	.333	0	2	.000	0	0	.000	0	1	1	2.8	1	0	0	1	0	0	4	7.8
vs Loyola Marymount	12/30/10		27	9	14	.643	0	1	.000	2	2	1.000	2	4	6	3.1	0	0	1	1	0	2	20	8.7
SE MISSOURI ST	01/02/11		26	6	10	.600	0	0	.000	5	6	.833	2	2	4	3.1	0	0	2	1	0	0	17	9.3
at Marquette	01/05/11		19	1	2	.500	0	0	.000	0	0	.000	1	2	3	3.1	2	0	0	2	0	1	2	8.8
CONNECTICUT	01/08/11		14	1	1	1.000	0	0	.000	0	0	.000	1	1	2	3.1	3	0	1	3	0	0	2	8.4
LOUISVILLE	01/12/11		19	5	7	.714	1	1	1.000	3	4	.750	2	4	6	3.2	4	0	1	3	0	1	14	8.7
at Pittsburgh	01/15/11		31	3	6	.500	0	0	.000	2	2	1.000	1	4	5	3.3	2	0	3	3	0	0	8	8.7
TOTAL		4	452	68	122	.557	4	17	.235	25	29	.862	20	43	63	3.3	22	0	29	33	3	18	165	8.7



Career Highs

Points... vs. DePaul (2/14/10) Rebounds 13 vs. UCLA (11/18/10) Assists.....7 at Louisville (1/19/10) Field Goals 10 vs. DePaul (2/14/10) Field Goal Attempts......17 vs. DePaul (2/14/10) 3-Point Field Goals 2 (7) last vs. lona (11/22/09) 3-Point Field Goal Att.6 vs. Minnesota (3/22/09) Free Throws8 at South Florida (2/17/09) Free Throw Attempts......12 vs. Syracuse (2/24/09) Steals. last vs. IPFW (12/8/09) at Pittsburgh (2/3/09) Minutes Played44

Miscellaneous

Double-doubles4
Double-figure scoring games 50
20-point games3
Double-figure rebound games.4
5-assist games3
5-steal games0

vs. UCLA (11/18/10)

#32 • Becca Bruszewski

Guard • 6-1 • Sr.-3V • Valparaiso, Ind. (Wheeler HS)

Did You Know?

- Last name is pronounced "broo-SHEFF-skee" ... nickname is "Bruiser", due to her fearless, physical style of play and her penchant for leaving teammates and opponents black and blue after a practice or game
- One of eight Fighting Irish basketball players who also competed in another sport in high school was a three-time all-state volleyball middle blocker and still holds school records for career kills (2,042) and blocks (452), and singleseason kills (657) and blocks (139).
- First Notre Dame women's basketball player from northwest Indiana, hailing from same area of state as former Fighting Irish men's basketball All-America power forward (and current Boston Celtics rookie) Luke Harangody.
- Became 27th 1,000-point scorer in school history on Feb. 1 vs. Syracuse (currently 24th all-time with 1,039 points).

2010-11 Highlights

- Collecting 9.2 points and career-high 5.1 rebounds per game with .551 field goal percentage.
- Dished out three assists in season opener against New Hampshire.
- Tallied seven points (including six in game-opening 20-2 run) and game-high seven rebounds against Morehead State.
- Posted third career double-double with 12 points and career-high 13 rebounds in career-best 44 minutes against #15 UCLA.
- Narrowly missed out on back-to-back double-doubles with 12 points and eight caroms at #9 Kentucky.
- Solid at the WBCA Classic with 9.0 ppg. and 3.7 rpg. while going 10-for-19 (.526) from the floor over the three game stretch.
- Eight points and six boards against Purdue.
- Poured 17 points with six rebounds in 25 minutes of action during a home win over Creighton.
- Despite being weakened with head cold, converted all six shots in 19 minutes vs. Loyola Marymount, finishing with 12 points (eight in second half).
- Knocked down 6-of-9 shots for 12 points with five boards during a home rout of Southeast Missouri State.

- Racked up 11 points, six boards and two assists to help down Louisville.
- Dropped in 10 points and added three assists during win over #16/17 Georgetown.
- Helped shut down #RV/23 St. John's with a season-high 19 points (on 8-of 11 shooting).
- Collected her second double-double of the season with 10 points and game-high 10 boards at Villanova.
- Piled up 12 points (5-7 FG), seven boards and three steals against #RV/25 Syracuse ... scored 1,000th career point early in first half.
- Picked up her first "5-5-5" game of the season (and second of her career) with 16 points, six rebounds and a season-high five assists at South Florida.
- Added 10 points and two blocks in win over Seton Hall.
- Logged six points and four boards against Rutgers.
- Has scored in double figures in seven of her last nine games (10.9 ppg. in that span).

Bruszewski's Career Statistics — All Games

Year	GP	GS	Min	Avg	FG	FGA	Pct	FG	FGA	Pct	FT	FTA	Pct	Off	Def	Tot	Avg	PF	FO	Ast	то	Blk	Stl	Pts	Avg
2007-08	32	0	423	13.2	58	104	.558	1	2	.500	42	54	.778	37	43	80	2.5	58	0	13	31	10	16	159	5.0
2008-09	31	31	842	27.2	132	271	.487	21	56	.375	48	71	.676	31	125	156	5.0	88	2	52	53	15	33	333	10.7
2009-10	34	26	629	18.5	129	261	.494	8	31	.258	42	64	.656	46	60	106	3.1	92	3	48	42	18	23	308	9.1
2010-11	26	26	639	24.6	102	185	.551	0	7	.000	35	59	.593	44	88	132	5.1	64	2	43	45	15	24	239	9.2
TOTAL	123	83	2533	20.6	421	821	.513	30	96	.313	167	248	.673	158	316	474	3.9	302	7	156	171	58	96	1039	8.4

Bruszews	ki's Ca	reer S	Statisti	cs — B	IG EAS	ST Game	s																		
Year	GP	GS	Min	Avg	FG	FGA	Pct	FG	FGA	Pct	FT	FTA	Pct	Off	Def	Tot	Avg	PF	FO	Ast	то	Blk	Stl	Pts	Avg
2007-08	14	0	171	12.2	21	35	.600	1	2	.500	21	24	.875	14	18	32	2.3	26	0	5	12	5	4	64	4.6
2008-09	16	16	458	28.6	73	158	.462	12	34	.353	30	40	.750	17	70	87	5.4	46	0	24	20	9	15	188	11.8
2009-10	16	14	323	20.2	64	133	.481	3	13	.231	17	25	.680	17	27	44	2.8	44	1	23	14	10	10	148	9.3
2010-11	12	12	310	25.8	48	87	.552	0	1	.000	23	37	.622	18	40	58	4.8	32	0	19	16	11	12	119	9.9
TOTAL	58	42	1262	21.8	206	413	.499	16	50	.320	91	126	.722	66	155	221	3.8	148	1	71	62	35	41	519	8.9

Bruszewski Game-by	/-Game																							
Opponent	Date	GS	Min	FG	FGA	Pct	3FG	FGA	Pct	FT	FTA	Pct	Off	Def	Tot	Avg	PF	FO	Α	то	Blk	Stl	Pts	Avg
NEW HAMPSHIRE	11/12/10	*	15	0	1	.000	0	0	.000	1	2	.500	0	0	0	0.0	0	0	3	1	0	1	1	1.0
MOREHEAD STATE	11/15/10	*	18	3	6	.500	0	0	.000	1	2	.500	2	5	7	3.5	2	0	0	2	1	1	7	4.0
UCLA	11/18/10	*	44	6	12	.500	0	0	.000	0	0	.000	4	9	13	6.7	5	1	3	3	0	2	12	6.7
at Kentucky	11/21/10	*	31	5	9	.556	0	1	.000	2	5	.400	5	3	8	7.0	5	1	1	1	0	0	12	8.0
IUPUI	11/26/10	*	19	3	5	.600	0	0	.000	3	4	.750	0	3	3	6.2	1	0	2	1	1	2	9	8.2
WAKE FOREST	11/27/10	*	19	3	8	.375	0	2	.000	2	4	.500	3	4	7	6.3	3	0	4	2	0	2	8	8.2
BUTLER	11/28/10	*	20	4	6	.667	0	0	.000	2	3	.667	1	0	1	5.6	3	0	1	1	1	0	10	8.4
at Baylor	12/01/10	*	28	1	7	.143	0	1	.000	0	0	.000	1	1	2	5.1	4	0	0	3	0	0	2	7.6
PURDUE	12/05/10	*	22	4	6	.667	0	1	.000	0	0	.000	1	5	6	5.2	4	0	1	3	0	0	8	7.7
at Providence	12/08/10	*	25	3	7	.429	0	0	.000	3	4	.750	1	5	6	5.3	2	0	1	0	1	1	9	7.8
CREIGHTON	12/11/10	*	25	8	13	.615	0	0	.000	1	2	.500	1	5	6	5.4	2	0	0	2	1	0	17	8.6
at Valparaiso	12/20/10	*	20	4	6	.667	0	0	.000	0	0	.000	2	2	4	5.3	1	0	1	2	0	0	8	8.6
<u>vs Gonzaga</u>	12/29/10	*	33	1	4	.250	0	0	.000	0	0	.000	1	7	8	5.5	2	0	3	4	0	2	2	8.1
vs Loyola Marymount	: 12/30/10	*	19	6	6	1.000	0	0	.000	0	0	.000	2	2	4	5.4	0	0	3	4	0	1	12	8.4
SE MISSOURI ST	01/02/11	*	16	6	9	.667	0	1	.000	0	0	.000	3	2	5	5.3	0	0	2	0	0	1	12	8.6
at Marquette	01/05/11	*	15	1	3	.333	0	0	.000	2	2	1.000	1	2	3	5.2	4	0	2	1	1	0	4	8.3
CONNECTICUT	01/08/11	*	22	4	9	.444	0	0	.000	0	0	.000	2	4	6	5.2	3	0	1	0	1	1	8	8.3
LOUISVILLE	01/12/11	*	33	5	10	.500	0	0	.000	1	4	.250	3	3	6	5.3	3	0	2	1	0	0	11	8.4
at Pittsburgh	01/15/11	*	20	2	4	.500	0	0	.000	0	0	.000	1	3	4	5.2	1	0	1	0	1	1	4	8.2
<u>GEORGETOWN</u>	01/18/11	*	24	4	10	.400	0	0	.000	2	4	.500	1	3	4	5.2	4	0	3	1	0	0	10	8.3
ST. JOHN'S	01/23/11	*	25	8	11	.727	0	0	.000	3	5	.600	1	0	1	5.0	2	0	1	2	1	1	19	8.8
at Villanova	01/29/11	*	33	4	8	.500	0	1	.000	2	5	.400	2	8	10	5.2	0	0	0	1	0	4	10	8.9
SYRACUSE	02/01/11	*	25	5	7	.714	0	0	.000	2	2	1.000	2	5	7	5.3	4	0	1	5	1	3	12	9.0
at South Florida	02/05/11	*	37	4	7	.571	0	0	.000	8	9	.889	4	2	6	5.3	2	0	5	1	2	0	16	9.3
SETON HALL	02/08/11	*	18	5	7	.714	0	0	.000	0	2	.000	0	1	1	5.1	3	0	2	1	2	0	10	9.3
RUTGERS	02/12/11	*	33	3	4	.750	0	0	.000	0	0	.000	0	4	4	5.1	4	0	0	3	1	1	6	9.2
Totals		26	639	102	185	.551	0	7	.000	35	59	.593	44	88	132	5.1	64	2	43	45	15	24	239	9.2



#41 • Mary Forr

Forward • 5-11 • Sr.-SQ • Altoona, Pa. (Bishop Guilfoyle)

Overview

- Officially added as a walk-on player during preseason.
- Previously spent parts of three seasons as a member of Notre Dame's "Sixth Man Team" (practice squad), a role also held by former walk-on guard and 2010 graduate Alena Christiansen.
- Has been active in Notre Dame's RecSports program, winning a total of 11 team/individual intramural championships and being named the Notre Dame RecSports Female Athlete of the Year in 2009.
- Determined, fundamentally-sound post player who adds depth to Fighting Irish front line corps, both in practices and games.

Career Highs

Points..... 6 vs. New Hampshire (11/12/10) last vs. Pittsburgh (01/15/11) Assists......1 (3) last vs. Loyola Marymount (12/30/10) vs. New Hampshire (11/12/10) Field Goal Attempts......4 vs. New Hampshire (11/12/10) 3-Point Field Goals None 3-Point Field Goal Att. .. None Free Throws 1 vs. Pittsburgh (1/15/11) Free Throw Attempts.....2 vs. Pittsburgh (1/15/11) Steals None Blocked Shots.....1 (2) vs. SE Missouri St. (1/2/11) Minutes Played 10 vs. SE Missouri St. (1/2/11)

Miscellaneous

Double-doubles0	
Double-figure scoring games 0	
20-point games0	
Double-figure rebound games0	
5-assist games0	
5-steal games0	

High School ♦ Four-year starter at Bishop Guilfoyle High School in

- Altoona, Pa.
 Averaged 17.0 points and 6.0 rebounds per game as a senior in 2006-07, leading team to a 30-1 record and the Pennsylvania Interscholastic Athletic Association (PIAA) Class A state championship.
- First-team all-state selection, as well as Mountain Athletic Conference Player of the Year and Blair County Sports Hall of Fame Scholar-Athlete of the Year in 2006-07.
- Also played tennis in high school, twice earning secondteam all-state honors.

Personal Data

- Born Nov. 3, 1988, in Altoona, Pa. ... youngest of three children (older sister Marita and older brother Tommy, a 2007 Notre Dame graduate) born to Patricia and R. Thomas Forr, Jr.
- One of three Pennsylvania residents on this year's Fighting Irish roster, joining freshman guard Kayla McBride (Erie) and fellow walk-on, junior guard Veronica Badway (Pittsburgh).
- Enrolled in the College of Arts and Letters as a double major in political science and philosophy.
- Worked three summers at Helen Diller Home for the Blind and can read grade one braille.
- Spent time as basketball coach for St. Joseph County (Ind.) Special Olympics, and sister of former Special Olympian of the Month, Marita Forr.
- Just the third Fighting Irish player to wear No. 41, following Imani Dunbar (1997-2001) and Courtney LaVere (2002-06).

2010-11 Highlights

- Saw first collegiate action in season opener against New Hampshire, piling up six points (3-4 FG), two rebounds and an assist in nine minutes.
- Played six minutes against Morehead State, finishing with an assist and rebound.
- Each of her two shots at Valparaiso found the bottom of the net for four points in six minutes.
- Tallied two points, with a rebound and an assist in seven minutes against Loyola Marymount.
- Broke a sweat in 10 minutes on the floor with two points and a block against Southeast Missouri State.
- Netted five points (2-2 FG) and grabbed two boards in homecoming game at Pittsburgh.
- Grabbed two rebounds against #RV/23 St. John's.
- Added two points and one rebound late in game against #RV/25 Syracuse.
- Got on the board with two points against Seton Hall.

Forr's Career Statistics — All Games

Year	GP	GS	Min	Avg	FG	FGA	Pct	FG	FGA	Pct	FT	FTA	Pct	Off	Def	Tot	Avg	PF	FO	Ast	то	Blk	Stl	Pts	Avg
2010-11	16	0	78	4.9	13	27	.481	0	0	.000	1	2	.500	6	6	12	0.8	8	0	3	4	2	0	27	1.7
TOTAL	16	0	78	4.9	13	27	.481	0	0	.000	1	2	.500	6	6	12	0.8	8	0	3	4	2	0	27	1.7
Forr's Care	eer Sta	tistic	s — Bl	G EAST	' Game	s																			
Forr's Care Year		tistic GS	<u>s — B</u> Min	G EAST Avg	Game FG	s FGA	Pct	FG	FGA	Pct	FT	FTA	Pct	Off	Def	Tot	Avg	PF	FO	Ast	то	Blk	Stl	Pts	Avg
			-			-	Pct .500	FG 0	FGA 0	Pct .000	FT	FTA 2	Pct .500	Off 3	Def 2	Tot 5	Avg 0.7	PF 2	FO	Ast 0	TO 1	Bik 0	Stl 0	Pts 9	Avg 1.3

Forr Game-by-Game																								
Opponent	Date	GS	Min	FG	FGA	Pct	3FG	FGA	Pct	FT	FTA	Pct	Off	Def	Tot	Avg	PF	FO	Α	то	Blk	Stl	Pts	Avg
NEW HAMPSHIRE	11/12/10		9	3	4	.750	0	0	.000	0	0	.000	1	1	2	2.0	1	0	1	1	0	0	6	6.0
MOREHEAD STATE	11/15/10		6	0	1	.000	0	0	.000	0	0	.000	0	1	1	1.5	2	0	1	0	0	0	0	3.0
IUPUI	11/26/10		7	1	5	.200	0	0	.000	0	0	.000	1	0	1	1.3	0	0	0	0	0	0	2	2.7
WAKE FOREST	11/27/10		3	0	1	.000	0	0	.000	0	0	.000	0	0	0	1.0	0	0	0	0	1	0	0	2.0
BUTLER	11/28/10		2	0	0	.000	0	0	.000	0	0	.000	0	1	1	1.0	0	0	0	0	0	0	0	1.6
PURDUE	12/05/10		0	0	0	.000	0	0	.000	0	0	.000	0	0	0	0.8	0	0	0	0	0	0	0	1.3
CREIGHTON	12/11/10		3	1	1	1.000	0	0	.000	0	0	.000	1	0	1	0.9	0	0	0	1	0	0	2	1.4
at Valparaiso	12/20/10		6	2	2	1.000	0	0	.000	0	0	.000	0	0	0	0.8	0	0	0	0	0	0	4	1.8
vs Loyola Marymount	12/30/10		7	1	2	.500	0	0	.000	0	0	.000	0	1	1	0.8	2	0	1	1	0	0	2	1.8
SE MISSOURI ST	01/02/11		10	1	3	.333	0	0	.000	0	0	.000	0	0	0	0.7	1	0	0	0	1	0	2	1.8
at Marquette	01/05/11		1	0	0	.000	0	0	.000	0	0	.000	0	0	0	0.6	0	0	0	0	0	0	0	1.6
LOUISVILLE	01/12/11		3	0	0	.000	0	0	.000	0	0	.000	0	0	0	0.6	1	0	0	0	0	0	0	1.5
at Pittsburgh	01/15/11		9	2	2	1.000	0	0	.000	1	2	.500	1	1	2	0.7	1	0	0	0	0	0	5	1.8
ST. JOHN'S	01/23/11		4	0	2	.000	0	0	.000	0	0	.000	2	0	2	0.8	0	0	0	1	0	0	0	1.6
SYRACUSE	02/01/11		1	1	1	1.000	0	0	.000	0	0	.000	0	1	1	0.8	0	0	0	0	0	0	2	1.7
SETON HALL	02/08/11		7	1	3	.333	0	0	.000	0	0	.000	0	0	0	0.8	0	0	0	0	0	0	2	1.7
RUTGERS	02/12/11		0	0	0	.000	0	0	.000	0	0	.000	0	0	0	0.7	0	0	0	0	0	0	0	1.6
Totals		0	78	13	27	.481	0	0	.000	1	2	.500	6	6	12	0.7	8	0	3	4	2	0	27	1.6



#44 • Ariel Braker

Forward • 6-1 • Fr.-HS • Grosse Pointe Woods, Mich. (Grosse Pointe North)

Did You Know?

- Nickname is "Earl".
- One of eight Fighting Irish basketball players who also competed in another sport in high school was a star high jumper in high school, qualifying for the state meet as a sophomore.
- Also competed in gymnastics for four years during her formative years.
- Has read every book in the "Twilight" series.

Career Highs

Points
vs. IUPUI (11/26/10)
Rebounds8
vs. SE Missouri St. (1/ 2/11)
Assists2 (2)
vs. SE Missouri St. (1/2/11)
Field Goals4 (2)
last at Valparaiso (12/20/10)
Field Goal Attempts6
vs. IUPUI (11/26/10)
3-Point Field Goals None
3-Point Field Goal Att None
Free Throws3
vs. SE Missouri St. (1/ 2/11)
Free Throw Attempts8
vs. SE Missouri St. (1/2/11)
Steals4
vs. New Hampshire (11/12/10)
Blocked Shots
vs. Loyola Marymount (12/30/10)
Minutes Played17
vs. SE Missouri St. (1/ 2/11)

Miscellaneous

Double-doubles0
Double-figure scoring games 1
20-point games0
Double-figure rebound games0
5-block games0
5-steal games0

2010-11 Highlights

- Nearly had "5-5-5" game in her college debut against New Hampshire, registering five points, five rebounds and four steals in 12 minutes.
- Grabbed four rebound in six minutes against Morehead State.
- Came off the bench vs. IUPUI and netted career highs of 10 points and six rebounds in 13 minutes ... also blocked a pair of Jaguar shots.
- Rejected two Creighton shots in three minutes.
- Finished 4-for-4 from the field with eight points and three steals in nine minutes at Valparaiso.
- Delivered three points, four rebounds and career-high three blocks in 10 minutes against Loyola Marymount.
- Did a bit of everything in 17 minutes vs. Southeast Missouri State while finishing with eight boards, two assists, two blocks and five points.
- Registered a steal vs. Louisville.
- Grabbed three boards against Pittsburgh.
- Shot 2-for-2 at the foul line against #RV/23 St. John's while blocking two shots.
- One of three Irish players to grab game-high six rebounds in win over Seton Hall ... also posted an assist and steal.

Year	GP	GS	Min	Avg	FG	FGA	Pct	FG	FGA	Pct	FT	FTA	Pct	Off	Def	Tot	Avg	PF	FO	Ast	то	Blk	Stl	Pts	Avg
2010-11	22	0	135	6.1	12	30	.400	0	0	.000	15	32	.469	23	30	53	2.4	15	0	7	8	13	11	39	1.8
TOTAL	22	0	135	6.1	12	30	.400	0	0	.000	15	32	.469	23	30	53	2.4	15	0	7	8	13	11	39	1.8
Braker's C	areer \$	Statis	tics —	- BIG EA	ST Ga	mes																			
<u>Braker's C</u> Year	areer S GP	Statis GS	tics — Min	BIG EA	ST Ga FG	mes FGA	Pct	FG	FGA	Pct	FT	FTA	Pct	Off	Def	Tot	Avg	PF	FO	Ast	то	Blk	Stl	Pts	Avg
							Pct .000	FG 0	FGA 0	Pct .000	FT 3	FTA 9	Pct .333	Off 6	Def 11	Tot 17	Avg	PF 10	FO 0	Ast 2	TO 3	Blk 2	Stl 3	Pts 3	Avg 0.3
Year	GP		Min	Avg				FG 0 0	FGA 0 0		FT 3 3			Off 6 6	Def 11 11	Tot 17 17	Avg 1.4 1.4		FO 0 0	Ast 2 2	TO 3 3	Bik 2 2	Stl 3 3	Pts 3 3	Avg 0.3 0.3

Braker's Career Statistics — All Games

Braker Game-by-Gan	Braker Game-by-Game																							
Opponent	Date	GS I	Min	FG	FGA	Pct	3FG	FGA	Pct	FT	FTA	Pct	Off	Def	Tot	Avg	PF	FO	Α	то	Blk	Stl	Pts	Avg
NEW HAMPSHIRE	11/12/10		12	2	5	.400	0	0	.000	1	4	.250	3	2	5	5.0	2	0	2	1	1	4	5	5.0
MOREHEAD STATE	11/15/10		6	0	1	.000	0	0	.000	0	0	.000	1	3	4	4.5	1	0	0	0	0	0	0	2.5
at Kentucky	11/21/10		1	0	0	.000	0	0	.000	0	0	.000	0	0	0	3.0	0	0	0	0	0	0	0	1.7
IUPUI	11/26/10		13	4	6	.667	0	0	.000	2	3	.667	2	4	6	3.8	0	0	0	1	2	0	10	3.8
WAKE FOREST	11/27/10		10	0	0	.000	0	0	.000	2	2	1.000	1	2	3	3.6	1	0	1	1	1	0	2	3.4
BUTLER	11/28/10		3	0	3	.000	0	0	.000	1	2	.500	2	1	3	3.5	0	0	0	1	0	0	1	3.0
at Providence	12/08/10		4	0	0	.000	0	0	.000	0	0	.000	0	1	1	3.1	0	0	1	0	0	0	0	2.6
CREIGHTON	12/11/10		3	0	1	.000	0	0	.000	2	2	1.000	0	0	0	2.8	1	0	0	0	2	0	2	2.5
at Valparaiso	12/20/10		9	4	4	1.000	0	0	.000	0	0	.000	2	1	3	2.8	0	0	0	0	0	3	8	3.1
vs Loyola Marymount	12/30/10		10	1	2	.500	0	0	.000	1	2	.500	3	1	4	2.9	0	0	0	0	3	1	3	3.1
SE MISSOURI ST	01/02/11		17	1	3	.333	0	0	.000	3	8	.375	3	5	8	3.4	0	0	2	1	2	0	5	3.3
at Marquette	01/05/11		3	0	0	.000	0	0	.000	0	1	.000	1	0	1	3.2	2	0	0	2	0	0	0	3.0
CONNECTICUT	01/08/11		1	0	0	.000	0	0	.000	0	0	.000	0	0	0	2.9	0	0	0	0	0	0	0	2.8
LOUISVILLE	01/12/11		3	0	1	.000	0	0	.000	0	4	.000	0	0	0	2.7	1	0	0	0	0	1	0	2.6
at Pittsburgh	01/15/11		9	0	3	.000	0	0	.000	0	0	.000	1	2	3	2.7	0	0	0	0	0	0	0	2.4
<u>GEORGETOWN</u>	01/18/11		1	0	0	.000	0	0	.000	0	0	.000	0	1	1	2.6	1	0	0	0	0	0	0	2.3
ST. JOHN'S	01/23/11		8	0	1	.000	0	0	.000	2	2	1.000	2	1	3	2.6	0	0	0	0	2	1	2	2.2
at Villanova	01/29/11		1	0	0	.000	0	0	.000	0	0	.000	0	0	0	2.5	0	0	0	0	0	0	0	2.1
SYRACUSE	02/01/11		4	0	0	.000	0	0	.000	1	2	.500	1	0	1	2.4	3	0	0	1	0	0	1	2.1
at South Florida	02/05/11		0+	0	0	.000	0	0	.000	0	0	.000	0	0	0	2.3	0	0	0	0	0	0	0	2.0
SETON HALL	02/08/11		16	0	0	.000	0	0	.000	0	0	.000	1	5	6	2.5	2	0	1	0	0	1	0	1.9
RUTGERS	02/12/11		1	0	0	.000	0	0	.000	0	0	.000	0	1	1	2.4	1	0	0	0	0	0	0	1.8
Totals		0 .	135	12	30	.400	0	0	.000	15	32	.469	23	30	53	2.4	15	0	7	8	13	11	39	1.8