

2001 NGA Champion • 2011 NGA National Finalist 1997 NGAA Final Four • 9 NGAA Sweet 16 Berths

2011-12 ND Women's Basketball: Game 23

#2/2 Notre Dame Fighting Irish (21-1 / 8-0 BIG EAST) vs. #13/12 Rutgers Scarlet Knights (17-4 / 6-2 BIG EAST)

January 31, 2012 ♦DΔTF **♦TIME**: 7:00 p.m. ET

> Piscataway, N.J. Louis Brown Ath. Ctr. (8,000) ◆RADIO:

♦SERIES: RU leads 16-11 ◆1ST MTG: RU 81-74 (11/27/82)

♦LAST MTG: ND 71-49 (2/12/11)

CBS Sports Network (live) Brent Stover, p-b-p Debbie Antonelli, color Pulse FM (96.9/92.1) (live) UND.com (live)

Bob Nagle, p-b-p

♦LIVE STATS: UND.com



Storylines

♦AT:

- ♦ Notre Dame will be playing its eighth ranked opponent of the season, holding a 6-1 record against the Top 25 to date, including a 3-1 mark away from home.
- The Fighting Irish are looking to complete the month of January without a loss for the first time since 2000-01, and the fifth time in the 25-year Muffet McGraw era.

or the second time in four days, No. 2 Notre Dame visits the Tri-State area, as the Fighting Irish get set to tangle with No. 13/12 Rutgers in a BIG EAST Conference contest at 7 p.m. (ET) Tuesday at the Louis Brown Athletic Center in Piscataway, N.J. The game will be televised live to a national cable audience by CBS Sports Network.

Notre Dame (21-1, 8-0) made the turn in the BIG EAST season undefeated and picked up its 18th consecutive win with a 71-56 victory at St. John's last Saturday. The Fighting Irish used runs of 19-2 and 14-0 in the first half to take command and keep the Red Storm at arm's length the rest of the way.

Junior guard Skylar Diggins scored a gamehigh 24 points, while fifth-year senior forward **Devereaux Peters** had her second consecutive double-double with 18 points and 15 rebounds.

Rankings

- Notre Dame is No. 2 in this week's Associated Press poll and was No. 2 in last week's ESPN/USA Today poll.
- Rutgers is No. 13 in this week's Associated Press poll and No. 12 in last week's ESPN/ USA Today poll.

Web Sites

◆ Notre Dame: www.UND.com ◆ Rutgers: www.scarletknights.com ◆ BIG EAST: www.bigeast.org

Setting The Standard

Under the guidance of 25th-year head coach Muffet McGraw, Notre Dame has evolved into one of the country's leading women's basketball powers. The Irish have appeared in 18 NCAA Tournaments (including a current streak of 16 in a row) and advanced to the NCAA Sweet 16 nine times in the past 15 seasons. Notre Dame also has reached the NCAA Women's Final Four three times, winning college basketball's ultimate prize with the 2001 national championship.

In its history, Notre Dame has developed 13 All-Americans, 10 WNBA players (including seven draft picks in the past 11 years) and 14 international basketball veterans (24 medals won). Now in their 35th season in 2011-12, the Irish own an all-time record of 741-311 (.704).

Notre Dame Head Coach Muffet McGraw

Saint Joseph's '77

- ◆ 25th season at Notre Dame
- 577-212 (.731) at Notre Dame
- 665-253 (.724) in 30th season overall
- ◆ 2011 Women's Basketball Hall of Fame inductee
- ◆ 2001 consensus National Coach of the Year ◆ Four-time Naismith Coach of the Year finalist
- ◆ Four-time conference Coach of the Year
- ◆ 2011-12 NCAA D-I Issues Committee (chair)
- ◆ 2009 WBCA Carol Eckman Award recipient

2011-12 Schedule

21-1 / 8-0 BIG EAST

21-1	1 / 8-0 BIG EAST	
N2	(2/2) Windsor (exhibition)	W, 83-34
N11	(2/2) Akron ¹	W, 81-61
N13	(2/2) Indiana State1	W, 99-34
N17	(2/2) Hartford ¹	W, 98-43
N20	(2/2) @ Baylor (1/1)1-CBSSN	L, 81-94
N25	(4/3) vs. USC ²	W, 80-58
N26	(4/3) vs. Duke (7/6) ²	W, 56-54
D2	(3/3) Penn	W, 69-38
D4	(3/3) @ Creighton	W, 76-48
D7	(3/3) • Marquette	W, 95-42
D10	(3/3) @ Purdue (12/14)BTN	W, 66-38
D18	(3/3) Kentucky (8/7) ^{ESPNU}	W, 92-83
D20	(3/3) UCF	W, 90-38
D28	(3/3) Longwood	W, 92-26
D30	(3/3) @ Mercer	W, 128-42
J4	(3/3) • @ Seton Hall	W, 74-36
J7	(3/3) • Connecticut (2/2) ^{CBS}	W, 74-67 ^{OT}
J10	(2/2) • @ Georgetown (18/17)CBSSN	W, 80-60
J14	(2/2) • @ Cincinnati	W, 76-50
J17	(2/2) • Pittsburgh	W, 120-44
J21	(2/2) • Villanova	W, 76-43
J23	(2/2) Tennessee (7/9) ^{ESPN2-BM}	W, 72-44
J28	(2/2) • @ St. John's BETV	W, 71-56
J31	@ Rutgers ^{CBSSN}	7:00 ET
F5	DePaul ^{ESPNU}	1:00 ET
F7	@ Syracuse	7:00 ET
F12	West Virginia ESPNU	3:30 ET
F14	Providence	7:00 ET
F20	@ Louisville ^{ESPN-BM}	2:00 ET
F25	South Florida	2:00 ET
F27	@ Connecticut ^{ESPN2-BM}	9:00 ET
M2	BIG EAST 1st Round ³	TBA
M3	BIG EAST 2nd Round ^{3-BETV}	TBA
M4	BIG EAST Quarterfinal ^{3-ESPNU}	TBA
M5	BIG EAST Semifinal ^{3-ESPNU}	6/8:00 ET
M6	BIG EAST Final ^{3-ESPN/ESPN2}	7:00 ET
M18	NCAA 1st Round ^{4-ESPN/ESPN2}	TBA
M20	NCAA 2nd Round ^{4-ESPN/ESPN2}	TBA
M24- 27	NCAA Regionals ^{5-ESPN}	TBA
A1	NCAA National Semifinals ^{6-ESPN}	TBA
A3	NCAA Championship Game ^{6-ESPN}	TBA

Notre Dame's Possible Starting Lineup (C = captain)

Ν	o Name	Pos	Ht	Yr*	PPG	RPG	Other	Notes
14	4 Devereaux Peters (C)	F	6-2	5th	12.1	8.0	2.2 spg	 Consec. 15p/15r gms (1st ND player since '92)
4	4 Skylar Diggins	G	5-9	Jr.	17.0	3.0	5.8 apg	 Needs 18 pts to reach ND all-time top 10
2	 Natalie Novosel (C) 	G	5-11	Sr.	15.4	3.6	2.1 apg	 1 of 10 Lowe's Senior CLASS Award finalists
22	2 Brittany Mallory (C)	G	5-10	5th	5.4	2.5	2.3 spg	 Ranks 2nd at ND w/ 134 career gms played
23	B Kayla McBride	G	5-11	So.	11.7	4.9	2.0 apg	 Averaging 7.7 rebounds in past 3 gms
0	ff the Bench For the	Fighti	ng Iri	ish				
3	3 Whitney Holloway	G	5-4	Fr.	1.3	1.3	1.1 apg	 1 of 10 ND players w/ dbl-fig steals this yr
Ę	Madison Cable	G	5-11	Fr.	_	_		 Out for season (stress fracture - left foot)
11	 Natalie Achonwa 	F	6-3	So.	8.3	4.4	1.3 apg	 5th in BIG EAST with .581 FG%
12	2 Fraderica Miller	G	5-10	Sr.	2.4	3.3	2.1 spg	 1 steal per 6.9 min. played in career
15	5 Kaila Turner	G	5-8	Jr.	4.1	1.4	1.3 apg	 Averaging career highs in points/rebounds
34	4 Markisha Wright	F	6-2	Fr.	5.0	3.0	0.5 apg	 2nd among ND reserves w/ 4 dbl-fig gms
44	4 Ariel Braker	F	6-1	So.	3.3	2.9	0.5 spg	 Tied career high with 10 pts vs. Villanova
*=	players listed by academic class (N	fallory an	d Peters	are fiftl	h-year sen	iors who e	arned their un	ndergraduate degrees and are enrolled in graduate studies)

Pronunciations: Achonwa (uh-CHAWN-wuh); Fraderica (fruh-DARE-uh-kuh); Kaila (KAY-luh); Markisha (marr-KEY-shuh); Novosel (KNOW-vuh-sell)

(x) = numbers before opponent name indicate ND rank in Associated Press/ESPN-USA Today polls: numbers after are opponent rank: when only one ranking is shown, it is from the AP poll,

- BIG EAST Conference game
- 1 = Preseason WNIT (campus sites)
- 2 = Junkanov Jam (St. Georges High School Freeport, Bahamas)
 3 = BIG EAST Championship (XL Center Hartford, Conn.)
 4 = NCAA 1st/2nd rounds (Purcell Pavilion Notre Dame, Ind.)

- 5 = NCAA Regionals (at Des Moines, Fresno, Kingston, Raleigh) 6 = NCAA Women's Final Four (Pepsi Center - Denver, Colo.)

BM = Games to be televised as part of ESPN's Big Monday package CBSSN = Games to be televised on CBS Sports Network BETV = Games to be televised on BIG EAST Network (syndicated)
BTN = Game televised on Big Ten Network

NOTE: All home games not scheduled for commercial TV will be webcast live and free of charge on www.UND.com All games will be broadcast live on South Bend's Pulse FM (96.9/92.1) and

worldwide on the Internet at www.UND.com

All times Eastern // Dates and times subject to change



ring

Ħe

Quick Hitters

- Notre Dame appears in the top 15 of 10 different NCAA statistical categories, including nine top-eight appearances. The Fighting Irish lead the nation in scoring offense (83.9 ppg.), and rank second in steals (14.2 spg.), assists (19.7 apg.), field goal percentage (.489) and scoring margin (+33.9 ppg.), while placing fourth in turnover margin (+8.4), sixth in scoring defense (50.0 ppg.) and assist/turnover ratio (1.22), eighth in rebounding margin (+10.7 rpg.) and 14th in field goal percentage defense (.339).
- Notre Dame's current 18-game winning streak is the third-longest in school history and is its longest since a school-record 23game run to open the 2000-01 season.
- The Fighting Irish are off to a 21-1 start (or better) for the third time in school history (and the second in the past three seasons).
- Notre Dame has reached the 20-win mark for the 18th time in 19 seasons and 22nd time in the 25-year tenure of head coach Muffet McGraw. What's more, the Fighting Irish reached that total quicker than any team in school history, doing so eight days faster than the 2000-01 squad.
- The Fighting Irish have opened BIG EAST play with an 8-0 record for the first time in 11 seasons (2000-01), and the fourth time since joining the conference in 1995-96.
- Notre Dame has six wins in seven games against Top 25 opponents this season (three away from home), including four victories in

LAST IRISH GAME

#2 Notre Dame 71, St. John's 56 January 28, 2012 Carnesecca Arena (Jamaica, N.Y.)

Notre Dame (71)

Player	min	fg-a	3fg-a	ft-a	reb	ast	pf	tp
Peters	34	8-12	0-0	2-2	15	2	4	18
Diggins	38	9-15	0-2	6-8	2	6	1	24
Novosel	34	6-17	1-2	2-2	5	2	3	15
Mallory	26	1-4	0-2	0-0	3	3	3	2
McBride	33	2-9	1-1	3-4	11	2	1	8
Holloway	1	0-0	0-0	0-0	0	0	0	0
Achonwa	18	2-5	0-0	0-0	3	0	0	4
Miller	10	0-2	0-0	0-0	1	0	2	0
Turner	2	0-0	0-0	0-0	0	0	1	0
Wright	1	0-0	0-0	0-0	0	0	0	0
Braker	3	0-0	0-0	0-0	0	0	1	0
Team					9			
Totals	200	28-64	2-7	13-16	49	15	16	71

St. John's (56)

Ot. Commo	1001							
Player	min	fg-a	3fg-a	ft-a	reb	ast	pf	tp
Stevens	33	5-11	0-0	0-1	2	3	4	10
Nwachukwu	22	2-8	0-0	0-0	4	1	1	4
McKenith	32	4-11	1-3	0-0	7	4	4	9
McPherson	31	3-12	0-3	2-2	4	1	3	8
Smith	36	4-8	0-0	2-2	5	2	3	10
Thompson	8	0-2	0-0	3-4	2	0	0	3
Brown	6	0-0	0-0	0-0	0	0	0	0
Blanding	1	0-0	0-0	0-0	0	0	0	0
Langley	17	2-5	1-1	1-1	1	0	2	6
Jones	1	0-0	0-0	0-0	0	0	0	0
Harris	13	2-5	2-3	0-0	1	0	0	6
Team					3			
Totale	200	22-62	4-10	8-10	29	11	17	56

Notre Dame 43 28 - 71 St. John's 23 33 - 56

FG Pct: Notre Dame 43.8, St. John's 35.5. 3-PT FG Pct: Notre Dame 28.6, St. John's 40.FT Pct: Notre Dame 81.3, St. John's 80.0. Turnovers: Notre Dame 19, St. John's 17. Blocked Shots: Notre Dame 9 (Peters 5), St. John's 6 (Nwachukwu 4). Steals: Notre Dame 11 (Peters 4), St. John's 9 (McPherson 4). Attendance: 1,808.

- five outings against teams in the top 10.
- This marks the third time in school history Notre Dame has posted four top-10 wins (AP poll) in the regular season, having also done so in 2000-01 and 2004-05.
- Notre Dame is just the second school ever to defeat both Connecticut and Tennessee in consecutive seasons, matching the feat first pulled off by North Carolina in 2005-06 and 2006-07.
- Three of the six Fighting Irish victories against ranked opponents this season have been by 20 points or more, including a 28-point win over No. 7/9 Tennessee on Jan. 23 (the largest margin of victory ever and fewest points ever allowed by Notre Dame against a top-10 team).
- Of the 21 Fighting Irish wins, 17 have come by 20+ points, and 10 by at least 30 points.
 In 19 victories this year, Notre Dame has held its opponent to 61 points or fewer, with a school-record 14 when the opponent had 50 points or fewer (and a school-record six of 40 or fewer).
- The Fighting Irish have scored at least 100 points twice this year, while going over 90 points eight times (including a school-record four in a row from Dec. 18-30) and topping the 80-point mark 12 times.
- Notre Dame was ranked No. 2 in last week's
 Associated Press and ESPN/USA Today
 polls, marking the 12th consecutive week
 the Fighting Irish appeared in the top five of
 both major national polls. That's the second longest uninterrupted streak of consensus
 top-five poll appearances in school history
 behind only the final 18 weeks of the 2000 01 season (Notre Dame was ranked sixth in
 the preseason AP poll that year).
- With this week's No. 2 ranking in the AP poll, Notre Dame has appeared in the media rankings for 90 consecutive weeks, extending a program record that dates back to the 2007-08 preseason poll. In fact, every current Fighting Irish player has competed for a ranked Notre Dame squad throughout her career, with more than half that time (52 weeks) spent in the AP Top 10.
- With 577 victories in 25 seasons at Notre Dame, head coach Muffet McGraw is third on the Fighting Irish athletics all-time coaching wins list (across all sports), trailing only men's/women's fencing coach Michael DeCicco (774-80 from 1962-95) and men's tennis/wrestling coach Tom Fallon (579-268-4 from 1957-87).
- McGraw also is just the ninth Fighting Irish coach in the 125-year history of Notre Dame athletics to lead her team for 25 seasons, and the first to solely coach a women's sport (Joe Piane is in his 37th year as men's/ women's track & field coach, while Michael DeCicco guided both Fighting Irish fencing teams during his 34-year career). Four of the nine members of this Silver Anniversary coaching club currently are active at Notre Dame Piane (37 years), Tim Welsh (28th year with men's swimming & diving), McGraw and Bob Bayliss (25th year with men's tennis).

Notre Dame Athletic Media Relations

C112 Joyce Center, Second Floor Notre Dame, IN 46556

phone (574) 631-7516 // fax (574) 631-7941 Chris Masters, Associate Media Relations Director (WBB)

masters, Associate Media Relations Dil masters.5@nd.edu // cell (574) 532-4166

Media Services

The official Notre Dame athletics web site contains schedules, rosters, updated statistics and some historical information from previous seasons. High-resolution color headshots and action photos of Fighting Irish players, coaches and staff are available upon request.

Official Notre Dame athletics web site:

http://www.UND.com

In-Season Interview Policy

All requests for Notre Dame player, coach or staff interviews must be made through **Chris Masters** and 24 hours' notice is appreciated. Please be aware that student-athletes' academic obligations always take precedence before any interview requests.

Media members also may speak to Fighting Irish team personnel before or after practice sessions. While most practices are open to the media, some may be closed at the coaching staff's discretion — contact **Chris Masters** for the latest practice schedule and availability.

On game days, no interviews will be granted with any Notre Dame player or coach prior to competition.

Credentials / Parking

Season credentials will be issued to all media covering the Fighting Irish on a regular basis. Please note — all Notre Dame basketball season credentials offer access to both Fighting Irish women's and men's basketball games.

For single-game credentials, contact **Chris Masters** no later than 24 hours before tipoff. Credential requests may be submitted via phone, fax or e-mail. Passes will be left at the media will call entrance (Gate 8) of Purcell Pavilion.

Parking is free for all Fighting Irish women's basketball games in the large lot south of Purcell Pavilion. Media members may park in the Gold Lot (adjacent to the baseball/ soccer stadia southeast of the arena). Broadcast media may temporarily stop at the Gate 6 (loading dock) arena entrance to unload/load their equipment, but then must park in the designated media lot.

Credentials remain the property of the University of Notre Dame and may be revoked at any time.

Game Notes

Notre Dame's game notes package is made available on-line through the official Fighting Irish athletics web site during the season, usually at least one day prior to tipoff. Notre Dame's game notes are in Adobe PDF format and will be distributed via electronic means only (e-mail or web).

Please contact **Chris Masters** if you wish to be added to the e-mail distribution list for Notre Dame's regular women's basketball releases.

Gameday Services

Gameday packages containing game notes, programs and other information will be available prior to all home contests. A pre-game meal also will be served in the Monogram Room media area (exit through stands above Gate 6 to right of press row, entrance on right after exiting outer concourse doors) beginning one hour before tipoff.

A bank of statistics monitors is located on press row for the media's convenience. Final statistics books include an official NCAA box score and play-by-play. Purcell Pavilion also offers wireless Internet capability — check with **Chris Masters** for access.

Post-Game Interviews

Following each Notre Dame home game, Fighting Irish head coach **Muffet McGraw** and selected players, as well as the visiting head coach and selected players, will be available to speak with the media. Post-game press conferences are held in the Hammes Auditorium, located between Gates 1 & 2 on the first floor of Purcell Pavilion (exit court via Gate 1 ramp on opposite end of court from press row, go straight and turn right at the Notre Dame women's basketball office; auditorium entrance will be on your left).

Media members should submit player requests for post-game interviews to **Chris Masters** at the final media timeout of the second half.



Around

Ħe

BIG

EAS1



2011-12 Standings (thru Jan. 29)

ZOTI-IZ Stand		EAST		erall
	w	L	W	L
♦(2/2) NOTRE DAME	8	0	21	1
(3/3) Connecticut	8	1	19	2
(14/14) Louisville	6	2	17	4
(13/12) Rutgers	6	2	17	4
(17/18) Georgetown	6	3	17	5
West Virginia	5	3	15	6
St. John's	5	3	13	8
(RV/22) DePaul	4	4	16	6
Providence	4	4	12	9
USF	4	4	12	10
Villanova	3	5	13	8
Marquette	3	5	12	9
Syracuse	2	6	13	9
Cincinnati	1	7	10	11
Pittsburgh	0	8	8	13
Seton Hall	0	8	7	15
(n) Ranking in Jan. 30 AP poll/J	an. 24 ESP	N-USA	Today p	oll

BIG EAST Player of the Week

riayei di uie week
Skylar Diggins, Notre Dame
Jasmine Crew, Seton Hall
Laura Sweeney, Villanova
Sugar Rodgers, Georgetown
Natalie Novosel, Notre Dame
Sugar Rodgers, Georgetown
Sugar Rodgers, Georgetown
Skylar Diggins, Notre Dame
Anna Martin, DePaul
Devereaux Peters, Notre Dame
Tiffany Hayes, Connecticut

RIG FAST Freshman of the Week

	i i doilliair di alla illadit
Nov. 21	Kaleena Mosqueda-Lewis, Connecticut
Nov. 28	Kaleena Mosqueda-Lewis, Connecticut
Dec. 5	Kaleena Mosqueda-Lewis, Connecticut
Dec. 12	Kaleena Mosqueda-Lewis, Connecticut
Dec. 19	Brittany Hrynko, DePaul
Dec. 26	Brianna Kiesel, Pittsburgh
Jan. 2	Markisha Wright, Notre Dame
Jan. 9	Bria Smith, Louisville
Jan. 16	Kaleena Mosqueda-Lewis, Connecticut
Jan. 23	Kaleena Mosqueda-Lewis, Connecticut
Jan. 30	Bria Smith, Louisville

Upcoming BIG EAST Games	
Monday, January 30 Connecticut at Duke (ESPN2)	7:00p
Tuesday, January 31 Notre Dame at Rutgers (CBS SN) St. John's at Pittsburgh (Comcast Pittsburgh) Syracuse at Providence Seton Hall at Villanova Louisville at DePaul (CBS SN)	7:00p 7:00p 7:00p 7:00p 9:00p
Wednesday, February 1 • West Virginia at USF (Bright House Network) • Cincinnati at Marquette (TWC Sports32)	7:00p 8:00p
Saturday, February 4 • USF at Syracuse • Georgetown at Cincinnati	1:00p 2:00p

Sunday, February 5
DePaul at Notre Dame (ESPNII)

DePaul at Notre Dame (ESPNU)	1:00p

• - indicates BIG EAST Conference game All times Eastern and subject to change

• Providence at Villanova

• St. John's at Seton Hall

· Pittsburgh at Marquette

• Louisville at West Virginia (WV PBS)

• Rutgers at Connecticut (@Storrs-CPTV)

Other Notre Dame Notables

Notre Dame is among the nation's winningest programs during the past 16 seasons (1996-97 to present), tying for fourth with 395 victories.

Notre Dame has ranked among the

(1996-97 to present)							
528	Connecticut						
491	Tennessee						
450	Duke						
♦395	NOTRE DAME						
395	Louisiana Tech						
383	Purdue						
377	Old Dominion						
NOTE: thro	ough games of Jan. 29.						

Winningest Teams

top 20 in the nation in attendance each of the past 11 seasons. The Fighting Irish currently are averaging 8,749 fans per home game after the program finished fifth in the NCAA attendance rankings with a schoolrecord 8,553 fans a night. The Fighting Irish also have drawn 5,000-or-more fans to 170 of their last 172 home games, logging 22 Purcell Pavilion sellouts, including 16 in the past three seasons alone, and five this year (most recently on Jan. 23 vs. Tennessee).

- The Fighting Irish have become a regular fixture in the WNBA Draft in recent years, as seven Notre Dame players have been selected in the past 11 seasons. Charel Allen was the most recent Fighting Irish player to be chosen, going to the Sacramento Monarchs in the third round (43rd overall pick) of the 2008 WNBA Draft. Ruth Riley (San Antonio) was active in the league during the '11 season, helping the Silver Stars return to the playoffs for the fifth consecutive season. Three of Notre Dame's eight WNBA alums have won a total of four league championships - Riley won a pair of crowns with the Detroit Shock (2003 Finals MVP, 2006), Coquese Washington toiled for the 2000 Houston Comets, while Jacqueline Batteast was Riley's teammate on the 2006 title-winning squad in Detroit.
- For the fifth year in a row, the Fighting Irish posted a perfect 100-percent Graduation Success Rate (GSR), according to figures released by the NCAA in October. What's more, since Muffet McGraw became head coach in 1987, every Notre Dame women's basketball player who has completed her athletic and academic eligibility at the University has earned her bachelor's degree (a 64-for-64 success rate). The Fighting Irish also are one of only four schools in the past four years to record a 100-percent GSR and play for a national championship in the same season.

A Quick Look At Rutgers

2:00p

2:00p

4:00n

7:00p

8:00p

Rutgers (17-4, 6-2) came into this season with all five starters set to return from a club that won 20 games and earned a berth in the NCAA Championship last year. However, injuries have kept the Scarlet Knights from being at full strength, providing some unique challenges that RU has managed well for the balance of the year.

Ranked 13th in this week's AP poll (and 12th in last week's ESPN/USA Today coaches poll), Rutgers is coming off a 54-36 loss at then-No. 20/18 Georgetown on Sunday afternoon. The Scarlet Knights had an off-day shooting the ball (.308) and weren't helped when their talisman,

LAST IRISH GAME vs. RUTGERS

#8 Notre Dame 71, Rutgers 49 February 12, 2011 Purcell Pavilion (Notre Dame, Ind.)

utgers	(49)	1
utgers	(TV)	

Player `	min	fg-a	3fg-a	ft-a	reb	ast	pf	tp
Oliver	39	4-12	0-0	4-6	7	2	4	12
Lee	38	6-7	0-0	1-2	3	0	2	13
Rushdan	34	2-7	0-0	0-0	4	8	5	4
Wheeler	37	5-11	1-4	0-0	3	0	4	11
Sykes	36	3-9	1-4	0-0	1	2	0	7
Lapidus	0+	0-0	0-0	0-0	0	0	0	0
Simmons	13	0-3	0-0	2-2	4	1	2	2
Hutchen	3	0-0	0-0	0-0	1	0	1	0
Tucker	0+	0-0	0-0	0-0	0	0	0	0
Team					5			
Totals	200	20-49	2-8	7-10	28	13	18	49

Notre Dame (71)

Player	min	fg-a	3fg-a	ft-a	reb	ast	pf	tp
Peters	30	9-13	0-0	3-3	6	0	3	21
Bruszewski	33	3-4	0-0	0-0	4	0	4	6
Diggins	37	7-17	3-5	3-6	5	5	2	20
Novosel	31	2-6	0-1	2-2	3	1	0	6
Mallory	35	3-4	2-2	2-2	4	10	0	10
Achonwa	16	2-6	0-0	0-1	4	1	1	4
Turner	17	1-2	0-1	2-2	1	1	0	4
Forr	0+	0-0	0-0	0-0	0	0	0	0
Braker	1	0-0	0-0	0-0	1	0	1	0
Team					3			
Totals	200	27-52	5-9	12-16	31	18	11	71
Rutgers		25 24	_	49				

29 42 - 71 Notre Dame

FG Pct: Rutgers 40.8, Notre Dame 51.9. 3-PT FG Pct: Rutgers 25.0, Notre Dame 55.6 FT Pct: Rutgers 75.0 Notre Dame 55.0 Notre Da 25.0, Notre Dame 55.6. FT Pct: Rutgers 70.0, Notre Dame 75.0. Turnovers: Rutgers 20, Notre Dame 15. Blocked Shots: Rutgers 3 (Oliver 2), Notre Dame 3 (Peters 2). Steals: Rutgers 7 (Wheeler 4), Notre Dame 8 (Peters 4). Attendance: 9,149 (sellout).

redshirt senior guard Khadijah Rushdan, went down with an injury late in the first half. Senior guard/forward April Sykes tried to carry the offensive load, finishing with a team-high 13 points in the loss.

Sykes leads Rutgers in scoring (14.3 ppg.) and is second in rebounds (6.0 rpg.), while Rushdan is second in scoring (12.7 ppg.) and field goal percentage (.513) and tops in assists (3.7 apg.). Junior forward/center Monique Oliver capably holds down the paint with 12.0 points and team-highs of 7.7 rebounds and 1.9 blocks per game, as well as a team-best .561 field goal percentage.

Hall of Fame head coach C. Vivian Stringer is in her 17th season at Rutgers, with a 360-177 (.670) record at the school. A veteran of 41 seasons in the coaching ranks with prior stops at Cheyney State and Iowa, Stringer has a career record of 880-312 (.738), including a 13-11 mark against Notre Dame.

The Notre Dame-Rutgers Series

Notre Dame and Rutgers will be playing for the 28th time on Tuesday night, with the Scarlet Knights holding a 16-11 edge in the series, including a 9-4 lead in Piscataway. However, the Fighting Irish have won the past two meetings with Rutgers, a modest two-game series win streak that is their first against the Scarlet Knights since 1999-2000.

The Last Time Notre Dame And Rutgers Met

Rutgers could only withstand No. 8 Notre Dame's pressure for so long.

The Scarlet Knights remained within strik-





ing distance for the first 30 minutes, but Notre Dame's press finally cracked Rutgers and the Fighting Irish went on a 16-3 run midway through the second half for a 71-49 victory on Feb. 12, 2011, at Purcell Pavilion.

Devereaux Peters scored 21 points and **Skylar Diggins** sparked the run that put the Scarlet Knights away, finishing with 20 points, five rebounds and five assists for the Fighting Irish in its annual Pink Zone game (to benefit breast cancer awareness) before a sellout crowd.

The slow pace of the game didn't favor either team and both tried to apply pressure to increase the tempo, but only Notre Dame succeeded.

Diggins sent the Fighting Irish on their spurt with a few key steals, layups and passes that her teammates converted into buckets.

Notre Dame's run also featured three-pointers from Diggins and **Brittany Mallory**, who recorded her first career double-double with 10 points and 10 assists. Usually Notre Dame's lockdown defender, Mallory was the first Fighting Irish player to earn a double-double with points and assists since 2005.

The Last Time Notre Dame And Rutgers Met At The Louis Brown Athletic Center

Skylar Diggins scored 14 points and keyed a late run to help third-ranked Notre Dame beat Rutgers 75-63 on Feb. 1, 2010, at the Louis Brown Athletic Center in Piscataway, N.J.

Becca Bruszewski added 13 to help the Fighting Irish beat the Scarlet Knights for the first time since 2005.

Khadijah Rushdan scored 16 points and **Myia McCurdy** matched her career high with 14 — all in the second half — for Rutgers.

Notre Dame was leading 44-36 midway through the second half when Rutgers started to rally behind McCurdy and **Chelsey Lee**. The two combined for 13 consecutive points for the Scarlet Knights, and Lee's two free throws with 5:12 left cut the deficit to 52-50.

The Scarlet Knights trailed 55-52 after Rushdan's putback with 4:05 to go, but Diggins' layup kicked off a 9-1 run for Notre Dame. Leading 57-53, the Fighting Irish called a timeout and **Ashley Barlow** hit a three-pointer with 3:10 remaining to extend the advantage to seven and put the game away.

Other Notre Dame-Rutgers Series Tidbits

- The series has been split fairly evenly (Rutgers leads 13-11) since the two schools joined the BIG EAST Conference in 1995-96.
- Both teams are known for their defense, so it should come as no surprise that only four times in the last 15 series meetings has either team topped the 70-point mark (although those four have come in the last five contests).
- Notre Dame's 75 points in the 2010 win at Piscataway (75-63) were the most it had scored against the Scarlet Knights since Feb. 19, 2000, when it logged a 78-74 overtime win in Piscataway (a game best remembered for then-freshman guard Alicia Ratay's 7-for-7 effort from the three-point line, including two triples in the final 16 seconds of regulation that forced the OT period).

Notre Dame In the Polls

Accesisted Press Poll

SEASON HIGHS

ASSOCIATED Press Poli				
			Weeks	Ranked
Week	Pts	Rank	11-12	All-Time
Oct. 29, 2011 (Pre)	934 (6)	2	1	217
Nov. 14, 2011	935 (4)	2	2	218
Nov. 21, 2011	888	4	3	219
Nov. 28, 2011	902	3	4	220
Dec. 5, 2011	895	3	5	221
Dec. 12, 2011	896	3	6	222
Dec. 19, 2011	926	3	7	223
Dec. 26, 2011	927	3	8	224
Jan. 2, 2012	903	3	9	225
Jan. 9, 2012	935	2	10	226
Jan. 16, 2012	936	2	11	227
Jan. 23, 2012	960	2	12	228
Jan. 30, 2012	960	2	13	229

960 (6)

2

ESPN/USA Today/WBCA Coaches' Poll				
			Weeks	s Ranked
Week	Pts	Rank	11-12	All-Time
Nov. 1, 2011 (Pre)	728 (5)	2	1	210
Nov. 15, 2011	734 (2)	2	2	211
Nov. 22, 2011	701	3	3	212
Nov. 29, 2011	704	3	4	213
Dec. 6, 2011	711	3	5	214
Dec. 13, 2011	713	3	6	215
Dec. 20, 2011	717	3	7	216
Dec. 27, 2011	715	3	8	217
Jan. 3, 2012	714	3	9	218
Jan. 10, 2012	743	2	10	219
Jan. 17, 2012	741	2	11	220
Jan. 24, 2012	742	2	12	221
Jan. 31, 2012	TBA			
SEASON HIGHS	743 (5)	2	12*	52*

- Nearly half (12) of the 27 series games have been decided by 10 points or fewer, including two overtime contests (both in 2000).
- Notre Dame fifth-year senior forward Devereaux Peters and Rutgers redshirt senior guard Khadijah Rushdan both played in the 2007 McDonald's High School All-America Game in Louisville. Peters had one point, five rebounds and two blocks as a reserve for the West squad, while Rushdan came off the bench to tally four points, eight rebounds and four assists for the East, which earned a 105-76 victory.
- Notre Dame junior guard Skylar Diggins and Rutgers junior forward/center Monique Oliver were teammates on the White team at the 2009 Women's Basketball Coaches Association (WBCA) High School All-America Game in St. Louis — Diggins scored 24 points, while Oliver had 14 points and 13 rebounds, but the White squad lost to the Blue. 79-77.
- Diggins, Oliver and Rutgers junior guard Erica Wheeler played in the 2009 McDonald's High School All-America Game in Coral Gables, Fla. — Diggins and Wheeler were teammates on the East team (Diggins 18 points, Wheeler three points), while Oliver (four points, six rebounds) played for the West squad that pulled out a 69-68 win.
- Notre Dame head coach Muffet McGraw and Rutgers head coach C. Vivian Stringer both rank among the 15 winningest coaches in NCAA Division I history, with a combined total of more than 1,500 wins (1,545 to be exact) between them. McGraw ranks 15th

Associated Press Poll

January 30, 2012: Poll #13

Team (First-Place Votes)

Baylor (40)

NOTRE DAME

NOTRE DAME

ASSOCIATED AME

• J	anuary 30, 2012: Poll #13			
	Team (First-Place Votes) Rec	Pts	LW
1_	♦Baylor (40)	21-0	1,000	1
2	NOTRE DAME	21-1	960	2
3	♦ Connecticut	19-2	916	3
4	Stanford	18-1	882	4
<u>4</u> <u>5</u> 6	♦Duke	17-2	834	5
6	♦Kentucky	20-2	808	6
7	Miami (Fla.)	19-3	738	10
8	♦Tennessee	16-5	693	7
9	Maryland	18-3	635	8
10	Wisconsin-Green Bay	19-0	615	12
11	Ohio State	20-2	614	9
12	Delaware	18-1	520	15
13	♦Rutgers	17-4	516	11
14	♦Louisville	17-4	501	16
15	♦Purdue	18-4	407	13
16	Nebraska	18-3	400	19
17	♦Georgetown	17-5	378	20
18	Texas A&M	14-5	352	14
19	Penn State	16-5	221	18
20	Gonzaga	19-3	217	22
21	Georgia	16-6	154	17
22	BYU	20-3	136	23
23	North Carolina	16-5	94	25
24	Georgia Tech	16-6	79	_
25	Texas Tech	15-5	70	21
Oth	ners Receiving Votes: St.	Bonaventure	61, ♦D	ePaul

Others Receiving Votes: St. Bonaventure 61, ◆DePaul 53, South Carolina 48, California 18, Kansas State 13, Arkansas 12, Princeton 11, ◆St. John's 9, Florida Gulf Coast 8, Oklahoma 6, Kansas 5, San Diego State 5, Fresno State 4, UTEP 4, Vanderbilt 2, Michigan State 1.

ESPN/USA Today/WBCA Coaches' Poll

LJ	i it/ook iouay/tibok	OUGUITUS	1 011	
• J	anuary 24, 2012: Poll #12			
	Team (First-Place Votes)	Rec	Pts	LW
1	◆Baylor (31)	19-0	775	1
2_	NOTRE DAME	20-1	742	2
<u>2</u> 3	◆Connecticut	17-2	711	3
4	Stanford	17-1	683	4
<u>4</u> <u>5</u> 6	♦ Duke	16-2	650	5
6	♦Kentucky	18-2	621	6
7	Maryland	18-2	570	7
8	Miami (Fla.)	17-3	543	10
9	(tie) ◆Tennessee	14-5	478	9
	(tie) Ohio State	19-1	478	12
	(tie) Wisconsin-Green Bay	17-0	478	11
12	♦Rutgers	16-3	473	8
13	Texas A&M	13-4	422	13
14	♦Louisville	16-4	366	15
15	Georgia	16-4	333	14
16	Delaware	16-1	318	16
<u>17</u>	♦Purdue	17-3	293	18
18	♦ Georgetown	15-5	239	17
19	Penn State	15-4	219	21
20	Gonzaga	17-3	125	25
21	Nebraska	16-3	107	24
22	♦ DePaul	15-5	101	19
23	Texas Tech	14-4	86	20
24	Georgia Tech	14-6	49	_
25	North Carolina	14-5	43	_
O+k	ore Desciving Veter Venera	24 Kanaa	Ctoto	. 21

Others Receiving Votes: Kansas 34, Kansas State 31, Michigan 30, Middle Tennessee 17, Vanderbilt 17, Florida Gulf Coast 16, South Carolina 9, BYU 5, St. Bonaventure 5, Princeton 2, UNLV 2, **St. John's 1**, California 1, Oklahoma 1, UTEP 1.

LW = last week

♦ = 2011-12 Notre Dame opponent



Rutgers Series





Rutgers	Leads Serie	s 16-1	1
Date	Site	Result	Score
11/27/82	Chicago ¹	L	74-81
1/9/86	Piscataway	L	61-69
11/29/86	Notre Dame	L	50-71
11/28/95	Notre Dame	W	66-54
2/3/96	Piscataway	L	62-73
1/21/97	Notre Dame	W	76-61
3/2/97	Storrs, Conn.2	W	86-58
12/3/97	Piscataway	L	67-80
2/24/98	Notre Dame	W	71-64
2/13/99	Piscataway	L	57-77
3/1/99	Piscataway ³	W	68-61
2/19/00	Piscataway	W	78-74 (ot)
3/6/00	Storrs, Conn.3	L	72-81 (ot)
1/6/01	Notre Dame	W	67-46
2/17/01	Piscataway	L	53-54
2/16/02	Piscataway	W	57-52
1/18/03	Notre Dame	L	61-64
2/28/04	Piscataway	L	55-69
3/7/04	Hartford, Conn. ²	L	45-51
1/23/05	Notre Dame	W	63-47
2/19/05	Piscataway	L	48-59
1/24/06	Piscataway	L	43-69
2/24/07	Notre Dame	L	60-76
2/19/08	Piscataway	L	51-57
1/27/09	Notre Dame	L	68-78
2/1/10	Piscataway	W	75-63
2/12/11	Notre Dame	W	71-49

- 1 = Orange Crush Classic (consolation game)
- 2 = BIG EAST Championship (quarterfin 3 = BIG EAST Championship (semifinal)

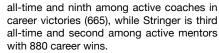
Series Scoring	Total	Average
Notre Dame	1,705	63.1
Rutgers	1.738	64.4

Current Win Streak: Notre Dame - 2 games Muffet McGraw vs. Rutgers: 11-13 C. Vivian Stringer vs. Notre Dame: 13-11 McGraw vs. Stringer: Stringer leads 13-11 ND Biggest Win: 28 (86-58 on 3/2/97) RU Biggest Win: 26 (69-43 on 1/24/06) ND Longest Win Streak: 2. three times (MR: 2010-present) RU Longest Win Streak: 5 (2005-09)

THE TALE OF THE TAPE

RU

Overall/BIG EAST record	21-1/8-0	17-4/6-2
AP/ESPN-USA Today poll*	2/2	13/12
SCORING		
Points scored per game	83.9	64.4
Points allowed per game	50.0	54.3
Field goal percentage	.489	.430
Three-point percentage	.340	.303
Free throw percentage	.759	.666
-		
REBOUNDING		
Rebounds per game	42.2	39.8
Opponent rebs. per game	31.5	35.3
Rebounding margin	+10.7	+4.5
<u>OTHER</u>		
Assists per game	19.7	14.3
Turnovers per game	16.2	16.7
Assist/turnover ratio	1.22	0.85
Blocked shots per game	4.1	4.4
Steals per game	14.2	9.6
* - rankings from Jan. 30 AP poll/Jan.	24 ESPN-USA T	oday poll



Notre Dame will add a New Jersey resident to its roster next season when Belmar, N.J., native (and Manasquan High School standout) Michaela Mabrey arrives on campus. Mabrey is a 5-foot-10 guard who is the driving force behind Manasquan's undefeated season to date, with the Warriors currently ranked No. 1 or 2 in the state across all classifications (depending on the poll). For more information on Mabrey (and the full Notre Dame Class of 2012), see the sidebar on page 10 of this notes package.

Start Me Up

For the second time in three years, and the third time in school history, Notre Dame has opened with a 21-1 record or _

better. In their 2000-01 national championship season, the Fighting Irish opened with a school-record 23-game winning streak, while in

Notre	Notre Dame		
Best 22-0	Best 22-Game Starts		
22-0	2000-01		
♦21-1	2011-12		
21-1	2009-10		
20-2	1999-2000		
20-2	1998-99		

2009-10, Notre Dame won its first 15 games, lost at Connecticut in its 16th outing, then won its next eight in a row.

Reaching The Midpoint

Notre Dame is off to a 8-0 start in BIG EAST Conference play for the first time in 11 seasons and the fourth time since the program joined the BIG EAST in 1995-96.

The last time the Fighting Irish opened the conference season with eight consecutive wins was 2000-01 when they began the BIG EAST slate with a

	Notre Dame			
ı	Best BIG EAST Starts			
ı	15-0	1999-2000		
ı	12-0	2000-01		
ı	12-0	1996-97		
ı	♦ 8-0	2011-12		
	6-0	1995-96		

12-0 record on the way to earning a share of their first regular season conference title with a 15-1 record.

The school record for the best start to a BIG EAST season is 15-0, set back in 1999-2000.

Streak Stats

Notre Dame's current 18-game winning streak is the third-longest success string in program history (at any time), and it's the longest since the Fighting Irish opened their 2000-01 national

ND Longest Winning Streaks				
23	2000-01			
20	1999-2000			
♦18	2011-present			
15	2009-10			
15	1990-91			

championship season on a school-record 23game winning streak.

Twenty Questions

Notre Dame reached the 20-win mark for the 18th time in the past 19 seasons with its 72-44 victory over No. 7/9 Tennessee on Jan. 23 at Purcell Pavilion. It was the earliest (in terms of the calendar) that the Fighting Irish have ever earned their 20th win, eight days faster than the 2000-01 club, which did so on Jan. 31 with a 64-44 victory over Providence, also at Purcell Pavilion.

Notre Dame now has registered 20-or-more wins 22 times in the 25-year Muffet McGraw era and 26 times in the program's 35-year history.

McGraw herself has coached 24 20-win seasons (adding in two during her five-year tenure at Lehigh from 1982-87), placing her ninth all-time among NCAA Division I coaches.

Fighting Irish Scoring Early TKOs

Part of Notre Dame's success this season can be traced to its penchant for jumping out to huge early leads and then keep its foot on the gas the rest of the way.

In 12 games this year, the Fighting Irish have charged to a 20-point lead inside the opening 13 minutes of the game, going on to win all 12 of those contests by an average of

ND Game-Opening Runs Indiana State 22-2 (13:59 left) (led 39-9 with 9:35 left in 1st half) Hartford 31-10 (9:46) (led 42-12 with 5:41 left in 1st half) 28-7 (7:47) (led 32-7 with 6:32 left in 1st half) at Creighton.....23-3 (10:56) (led 30-3 with 5:38 left in 1st half) Marquette 34-14 (8:21) (led 49-21 with 1:29 left in 1st half) at #12/14 Purdue......25-5 (10:14) (led 35-11 with 4:48 left in 1st half) UCF26-5 (12:31) (led 39-7 with 6:58 left in 1st half) Longwood27-0 (12:33) (led 45-12 with 1:15 left in 1st half) at Mercer 33-6 (12:11) (led 55-15 with 4:55 left in 1st half) at Seton Hall.....29-9 (7:11) (led 49-16 with 0:00 left in 1st half) Pittsburgh 30-9 (8:27) (led 54-19 with 0:32 left in 1st half)

Villanova 32-11 (7:41)

(led 44-16 with 0:06 left in 1st half)

50.9 points per game.

Overall, Notre Dame is outscoring its opponents in the first half this season by nearly a 2-to-1 margin (960-504), with an average halftime score of 44-23.

Born To Run

In the latest NCAA statistics report, Notre Dame leads the nation in scoring offense, averaging 83.9 points per game this season. That's just one of five NCAA offensive categories in which the Fighting Irish rank among the top six, along with field goal percentage (second at .489), scoring margin (second at +33.9 ppg.), assists (second at 19.7 apg.) and assist/turnover ratio (sixth at 1.22).

Notre Dame also has topped the 100-point mark twice (first time since 1998-99, second time in school history), and has scored at least 90 points in a game eight times this year, tying the school record set last season.

What's more, Notre Dame has done an excellent job of putting teams away, recording 17 20-point wins, and 10 victories by at least 30 points (tied for second-most in school history behind the 12 30-point wins last year, as well as 10 such victories in 2000-01 and 2007-08).

Century City

Twice this season, Notre Dame has gone "over the top", scoring 100 points in a game during victories at Mercer (128-42 on Dec. 30) and at home against BIG EAST Conference rival Pittsburgh (120-44 on Jan. 17).

Prior to this season, the Fighting Irish had never scored more than 113 points in a game (113-35 win over Liberty on Nov. 24, 1989, at the UCF Rotary Classic in Orlando, Fla.), and had scored



12-0

in triple digits just 13 times in the program's first 34 seasons.

What's more, this marks just the second time Notre Dame has ever posted multiple 100-point games in the same season — in 1998-99, the Fighting Irish defeated No. 25/23 Illinois, 101-93, on Nov. 24 at Purcell Pavilion, before defeating West Virginia, 111-90, on Jan. 7, also at home.

As one might expect, Notre Dame's two offensive explosions rank as the top two single-game point totals in the nation in 2011-12. Oklahoma is third with a 117-point night against visiting Sacramento State on Nov. 13.

Lock It Up

Notre Dame ranks among the top 15 in the nation in five NCAA defensive statistical categories - steals (second at 14.2 spg.), turnover margin (fourth at +8.41), scoring defense (sixth at 50.0 ppg.), rebound margin (eighth at +10.7 rpg.) and field goal percentage defense (14th at .339).

The Fighting Irish have held 19 of their 22 opponents to 61 points or fewer, with a school record-tying 14 failing to score more than 50 points against Notre Dame - last year's Fighting Irish squad also had 14 games in which it allowed 50 points or fewer.

Notre Dame's defensive effort has extended to smaller increments as well. In their last 33 halves of basketball (dating back to the second half against No. 7/6 Duke on Nov. 26), the Fighting Irish have held their opponents to 25 points or fewer 22 times, including 14 halves when the opposition didn't crack 20 points (among them the first half in five of the past eight games).

'Tis The Season For Taking

Fueled by its aggressive defense, Notre Dame has been in the taking mood this year, forcing its opponents into at least 20 turnovers in 15 games thus far, with Fighting Irish foes averaging 24.6 giveaways per game, and Notre Dame chalking up a +8.41 turnover margin that is fourth-best in the nation.

The Fighting Irish wasted little time in setting the tone for their opponents this season, forcing a combined 112 turnovers in their first three games, an average of 37.3 per night, and converting those into 142 points (47.3 ppg.). That run was highlighted by an opponent season-high 46 turnovers against Akron on Nov. 11 at Purcell Pavilion, the third-most takeaways in school history, and second-most in the program's Division I era (49 vs. New Hampshire on Nov. 12, 2010).

The Fighting Irish have been especially hard on opponents in their 12 home games this season, forcing 28.4 turnovers per game and collecting at least 19 in each Purcell Pavilion contest thus far.

The Five-Finger Discount

Notre Dame comes into Tuesday's game ranked second in the nation in steals with 14.2 thefts per game. The Fighting Irish also have recorded double-digit steals in 17 games this season, including three contests with 20-plus steals.

Highlighting this year's takeaway brigade for Notre Dame was a season-high 29-steal performance in the opening night victory against Akron on Nov. 11 at Purcell Pavilion. The Fighting Irish followed that up two days later with 25 thefts in a win over Indiana State, and nabbed 26 steals in a Dec. 28 win over Longwood.

Prior to last season, Notre Dame had posted 23 steals in a game just seven times in the first 33 years (and 991 games) of the Fighting Irish women's basketball program, and only three games with 25-plus steals in that time, none since a then-record tying 29 steals at Saint Louis on Jan. 31, 1991. What's more, Notre Dame had not earned a conference steals title since 1989-90, when it led the Midwestern Collegiate Conference (now the Horizon League) with 10.9

Yet, in the past two years (61 games), the Fighting Irish have had eight 23-steal games, with five outings of at least 25 thefts, and they claimed last year's BIG EAST steals crown with 11.8 steals per game during regular-season league play.

Individually, Notre Dame has 10 different players with double-digit steals this season (including four with at least 40 thefts), led by junior guard Skylar Diggins, who is fourth in the conference at 2.5 steals per game, and fifth-year senior guard Brittany Mallory, who is ninth in the BIG EAST at 2.3 spg.

Helping Hands

Continuing a trend from last season, Notre Dame has shared the basketball very well during the first 22 games of the year.

In the latest NCAA statistics report, the Fighting Irish are second in the nation (and second in the BIG EAST) at 19.7 assists per game, including a season-high 33 assists against Pittsburgh on Jan. 17 (one of 12 games with 20-or-more assists this year, including five with at least 25 assists).

Individually, junior guard Skylar Diggins is 14th in the nation in assists (BIG EAST-best 5.8 apg.) and 12th in the country with a 2.37 assist/ turnover ratio (also tops in the conference).

What's more, Notre Dame has assisted on 65.0 percent of its field goals this season (434 of 668), compared to last year when the Fighting Irish registered assists on 60.9 percent of their baskets (669 of 1,099), with 16 games of at least 20 assists.

Experience Matters

Notre Dame has benefited from an experienced lineup this season, using the same starting five (guards Skylar Diggins, Brittany Mallory, Kayla McBride and Natalie Novosel, and forward **Devereaux Peters**) for all but two games this year (Dec. 30 at Mercer, when senior guard and Atlanta-area native Fraderica Miller earned the nod in her homecoming game; Jan. 7 vs. No. Connecticut).

The foundation of this stable lineup has been the quartet of Diggins, Mallory, Novosel and Peters, who also started 34 of 39 games last year (Mallory missed two games with an ankle injury and came off the bench for two more, while Diggins relinquished her starting spot for Senior Day last year to allow walk-on forward Mary Forr to make the start). In the four games Mallory was not in the lineup last year, McBride earned the first starts of her college career.

Collectively, the current Notre Dame lineup

Day of the Week

2

Trends

Sunday	3-1
Monday	1-0
Tuesday	3-0
Wednesday	3-0
Thursday	1-0
Friday	4-0
Saturday	6-0

Time of Game

Day garries (before o p.iii local time)	10-1
Night games (6 p.m. or later local time)	11-0
Location	

Home games Road games Neutral site games

Halftime score	
Leading at the half	19-0
Tied at the half	1-0
Trailing at the half	1-1

Individual scoring

Two or fewer double-figure scorers	2-0
Three double-figure scorers	8-1
Four double-figure scorers	5-0
Five or more double-figure scorers	6-0

Rebounding margin

Grab more rebounds than opponents	18-0
Grab same number of rebounds	1-0
Grab fewer rebounds than opponents	2-1

Field goal shooting

Higher pct. than opponent	20-0
Same pct. as opponent	0-0
Lower pct. than opponent	1-1
Shoot 45% or better	12-0
Shoot less than 45%	9-1
Hold opponent under 40%	17-0

Free throw margin

Make more free throws	18-0
Make same number of free throws	3-0
Make fewer free throws	0-1

lulloveis	
Commit fewer turnovers	16-0
Commit same number of turnovers	1-1
Commit more turnovers	4-0

Miscellaneous

Vs. Top 25 (AP or ESPN/USA Today polls)	6-1
On commercial television	6-1
In white jerseys	10-0
In alternate white jerseys (green trim)	3-0
In alternate white jerseys (pink trim)	0-0
In blue jerseys	8-1
In green iersevs	0-0

Margin of Victory

1-0
2-0
1-1
2-0
15-0
1-0

Conference Affiliation

America East	1-0
Atlantic Coast	1-0
Atlantic Sun	1-0
BIG EAST	8-0
Big Ten	1-0
Big 12	0-1
Conference USA	1-0
Independent	1-0
Ivy League	1-0
Mid-American	1-0
Missouri Valley	2-0
Pac-12	1-0
Southeastern	2-0

MOHUI	
November	5-1
December	8-0
January	8-0
February	0-0
March	0-0
April	0.0





Notre Dame Quick Facts

Official Name: University of Notre Dame

Location: Notre Dame, Ind.

Enrollment: 8,372 (undergraduate) / 11,985 (overall)

Founded: 1842
Colors: Gold and Blue
Nickname: Fighting Irish

School Fight Song: Notre Dame Victory March

Conference: BIG EAST

Arena: Purcell Pavilion at the Joyce Center (cap. 9,149)

President: Rev. John I. Jenkins, C.S.C.

Provost: Thomas G. Burish

Executive Vice President: John Affleck-Graves
NCAA Faculty Representative: Patricia Bellia

Director of Athletics: Jack Swarbrick

Senior Deputy Athletics Director/SWA: Missy Conboy Associate Athletics Director (WBB): Jill Bodensteiner

Head Coach: Muffet McGraw (Saint Joseph's (Pa.) '77)

Record: 665-253 (.724) - 30th season **At Notre Dame:** 577-212 (.731) - 25th season

At Purcell Pavilion: 289-54 (.843)

Associate Head Coach:

Jonathan Tsipis (North Carolina '96) - 9th season

Associate Coach:

Carol Owens (Northern Illinois '90) - 12th season

Assistant Coach:

Niele Ivey (Notre Dame '00) - 5th season

Coordinator of Basketball Operations:

Stephanie Menio (Pittsburgh '04) - 7th season

Associate Director of Operations & Technology:

Angie Potthoff (Penn State '97) - 7th season

Athletic Trainer: Anne Marquez

Strength & Conditioning Coach: Craig Cheek

Academic Counselor: Chad Grotegut

Equipment Manager: Kathy Speybroeck

Student Managers:

Lucy Eckard (Sr., Orinda, Calif.) Nick Sigmund (Sr., Lakewood, Ill.)

Women's Basketball History

35th Season:

1st game, Dec. 3, 1977 vs. Valparaiso (W, 48-41)

All-Time Record: 741-311 (.704)

Record At Purcell Pavilion:

35th season, 366-88 (.806)

Record In The BIG EAST (regular season):

17th season, 209-63 (.768)

Conference/Membership Affiliations: AIAW D-III independent (1977-78 through 1979-80) AIAW D-I independent (1980-81)

NCAA D-I independent (1981-82 through 1982-83) North Star (1983-84 through 1987-88)

*Midwestern Collegiate (1988-89 through 1994-95) BIG EAST (1995-96 to present)

Regular-Season Conference Championships (8):

North Star - 1985, 1986

*Midwestern Collegiate - 1989, 1990, 1991, 1994, 1995 BIG EAST - 2001

Conference Tournament Championships (5):

North Star - N/A

*Midwestern Collegiate - 1989, 1990, 1991, 1992, 1994 BIG EAST - None

NCAA Championship Appearances (18):

National Champion - 2001

National Finalist - 2011 Final Four - 1997, 2001, 2011

Elite 8 - 1997, 2001, 2011 Sweet 16 - 1997, 1998, 2000, 2001, 2003, 2004, 2008, 2010, 2011

Berths - 1994, 1996-2011

Consecutive NCAA Championship Appearances:

16 (1996-present)

NIT Appearances (4):

1986 (3rd place), 1989 (7th place), 1991 (8th place), 1995 (3rd place)

Consecutive Postseason Appearances:

18 (1994-present); 17 NCAAs, 1 NIT

* - now known as the Horizon League

has started 305 games in their careers (Diggins-90, Novosel-65, Peters-64, Mallory-62, McBride-24).

Spread The Wealth

Notre Dame has featured a balanced offense thus far, with at least three players scoring in double figures in 19 games, and at least four double-digit scorers in 11 games, including a season-high (and school record-tying eight with at least 10 points against Pittsburgh on Jan. 17).

During the past three seasons (2009-10 to present), Notre Dame is 45-4 (.918) when it has at least four players score in double figures, with two of those losses coming in overtime (March 28, 2010 - 77-72 vs. Oklahoma in NCAA Sweet 16 at Kansas City; Nov. 18, 2010 - 86-83 in double overtime vs. UCLA at Purcell Pavilion) and a third by a single point (Feb. 28, 2011 - 70-69 at DePaul).

The Fighting Irish also have had six different players lead them in scoring this season. Five of the six leading scorers this year also have registered at least one 20-point game to date, while 10 different Notre Dame players (of the 11 healthy Fighting Irish who have seen action to date) have scored in double figures at least once this year.

Improvement Continues On The Glass

After averaging 37.2 rebounds in its first six games (and holding the upper hand in that category only three times, with an aggregate minus-2 rebounding margin), Notre Dame has featured a marked improvement on the boards since its return from the Bahamas after the Thanksgiving weekend.

In their last 16 games, the Fighting Irish are averaging 43.9 rebounds a night, with an average rebounding margin of +14.8 rpg. Furthermore, Notre Dame has grabbed at least 40 rebounds 14 times in the past 16 games after not reaching that mark once in its first six contests.

According to the latest NCAA statistics report, Notre Dame ranks eighth in the country in rebounding margin (+10.7 rpg.) this year.

A Rally To Remember

Notre Dame tied a school record by digging out of an 18-point second-half hole to defeat No. 7/6 Duke, 56-54 on Nov. 26 in the Junkanoo Jam Freeport Division championship game at

St. Georges High School in Freeport, Bahamas.

ND Largest Comeback Wins

Bahamas. Nearly three years earlier on Dec. 30, 2008, the Fighting Irish trailed 46-28

at No. 20/19

18 vs. Duke (11/26/11) - W, 56-54 (trailed 38-20 - 19:15 left in 2nd)
18 at Vanderbilt (12/30/08) - W, 59-57 (trailed 46-28 - 15:56 left in 2nd)
16 vs. Connecticut (3/30/01) - W, 90-75 (trailed 47-31 - 2:02 left in 1st)
15 vs. Pittsburgh (2/28/06) - W, 72-65 (trailed 38-23 - 2:26 left in 1st)

Vanderbilt with 15:56 left and came back to win, 59-57 at Memorial Gym in Nashville, Tenn.

This year's comeback victory over Duke marked the fourth time in program history Notre Dame has ralled from a deficit of 15 points or more to post a victory, with all four of these comebacks occurring in the past 11 seasons.

2011-12 Notre Dame Top Bench Scorers

Player	Points	Opponent/Date
Markisha Wright	24	at Mercer, 12/30/11
Natalie Achonwa	20	at Creighton, 12/4/11
Natalie Achonwa	19	Pittsburgh, 1/17/12
Kaila Turner	17	at Mercer, 12/30/11
Natalie Achonwa	15	Kentucky, 12/18/11
Kaila Turner	14	Pittsburgh, 1/17/12
Markisha Wright	14	Indiana State, 11/13/11
Natalie Achonwa	13	at Mercer, 12/30/11
Kaila Turner	13	UCF, 12/20/11
Natalie Achonwa	12	UCF, 12/20/11
Markisha Wright	12	Akron, 11/11/11
Markisha Wright	11	Pittsburgh, 1/17/12
Kayla McBride	11	at Mercer, 12/30/11
Natalie Achonwa	11	at Purdue, 12/10/11
Ariel Braker	10	Villanova, 1/21/12
Kayla McBride	10	Connecticut, 1/7/12
Fraderica Miller	10	Longwood, 12/28/11
Fraderica Miller	10	Indiana State, 11/13/11
Game-high scorers in italia	cs	

Beat The Clock

Senior guard **Natalie Novosel** hit a running bank shot at the foul line as the buzzer sounded to give Notre Dame a 56-54 win over No. 7/6 Duke on Nov. 26 in the Junkanoo Jam Freeport Division championship game at St. Georges High School in Freeport, Bahamas.

Novosel's buzzer-beater was the first winning shot at the horn by a Notre Dame player since Jan. 10, 2006, when **Megan Duffy** scored the last of her career-high 32 points with an off-handed layup at the overtime siren to earn a 67-65 win over Marquette at Purcell Pavilion.

Notre Dame also has had several players nail winning shots in the final minute of games during recent seasons. Prior to Novosel, **Ashley Barlow** was the last Fighting Irish player to pull off such late-game heroics, canning a three-pointer with 34.2 seconds remaining to help Notre Dame take a 74-73 win at Syracuse on Jan. 30, 2010.

Another notable recent "beat-the-clock" moment for Notre Dame occurred on Dec. 5, 2007, when **Charel Allen** sank a foul-line jumper with 0.8 seconds remaining in overtime, lifting the Fighting Irish to an 86-84 win at Bowling Green.

Captain Clutch

The game-winning basket by senior guard/ tri-captain **Natalie Novosel** against No. 7/6 Duke on Nov. 26 was the fourth time in the past

two seasons the Lexington, Ky., native had a hand in a goahead basket in the final 30 seconds of regulation or overtime. What makes this run by

11/26/11vs. #7/6 Duke

(winning FG with :00 left)

Novosel even more remarkable is the fact that all four of her late-game performances came against top-15 opponents, with the past two coming away from home.

The Model Of Consistency

The Jan. 23 win over No. 7/9 Tennessee marked the end to a remarkable streak, as senior



뗾

quard/tri-captain Natalie Novosel was held to four points, her first singledigit point total since March 7, 2011, when she had eight points in Notre Dame's

ND Consecutive Games Scoring In Double Figures

- 76 Katrvna Gaither (Dec. 28, 1994-Jan. 21, 1997)
- 27 ♦Natalie Novosel (March 8, 2011-Jan. 21, 2012)
- 24 Beth Morgan
- (Feb. 10, 1994-Jan. 19, 1995) 22 Ruth Riley
- (Dec. 3, 2000-Feb. 27, 2001)
- 22 Sandy Botham (Dec. 4, 1987-Feb. 25, 1988)

71-67 BIG EAST Championship semifinal win over No. 9/13 DePaul at the XL Center in Hartford. Conn.

Novosel's 27-game double-digit scoring streak is the second-longest in school history, and was the longest by a Fighting Irish player in 15 seasons.

Katryna Gaither has staked an ironclad claim to the school record with a remarkable 76-game double-figure scoring streak from 1994-97.

Novosel Tapped As Finalist For Lowe's Senior CLASS Award

Senior guard/tri-captain Natalie Novosel has been chosen as one of the 10 finalists for the 2011-12 Lowe's Senior CLASS Award in women's basketball, it was announced Jan. 25. The Senior CLASS Award is presented annually to the nation's top senior player based on their dedication and achievement in four areas: Classroom, Character, Community and Competition.

Those 10 finalists were selected by a media committee from a list of 60 candidates, based on personal qualities that define a complete student-athlete. They have been placed on the official ballot for a nationwide vote which continues through March 18. Fans now can vote online daily for Novosel through the Lowe's Senior CLASS Award web site (www.seniorclassaward. com) and Facebook page (www.facebook.com/ LowesSeniorCLASSAward). Votes from coaches and media will be coupled with fan balloting to determine the recipient of the award, with this year's honoree to be announced April 1-3 during the NCAA Women's Final Four in Denver.

Novosel is the first Fighting Irish women's basketball ever to be chosen as a Lowe's Senior CLASS Award finalist, as well as the second Notre Dame student-athlete this year to be named a Lowe's Senior CLASS Award finalist in his/her respective sport — back in October, men's soccer defender Greg Klazura also was among 10 finalists in his sport. What's more, Novosel is aiming to become the third Fighting Irish student-athlete to take home this honor, following in the footsteps of hockey goaltender David Brown (2007) and women's soccer forward Kerri Hanks (2008).

The Diggins Factor

Notre Dame has posted an 81-15 (.844) record in the past three seasons, a mark that can be traced in no small part to the arrival of guard Skylar Diggins. The South Bend native has helped lead the Fighting Irish to a spot in the 2011 NCAA national championship game and

a berth in the 2010 NCAA Sweet 16, as well as a 12-9 record against AP Top 25 teams (7-7 vs. the AP Top 10) and an active 61-game winning streak against unranked opponents since the start of the 2009-10 season.

Upon closer examination, Notre Dame's 15 losses in Diggins' career primarily have been verdicts that could have gone either way, with nine decided by single digits (five that were in doubt inside the final minute), and two that went to overtime.

PPG

FG%

APG

SPG

90p ams

30p wins

Opp <40p

Opp <50p

A/TO ratio 0.94

Opp TO/gm 20.5

ND Before & Since

Skylar Diggins' Arrival

72.7

11

15

2

14

434

14.8

10.7

NOTE: ND played 97 games in three years prior to Diggins' arrival for 2009-10 season, has played 96 games since.

'07-09 '10-12

78.7

20

30

12

33

472

18.1

1.07

13.1

22.9

With Diggins in uniform, the Fighting Irish have posted two of the top 10 most prolific offensive seasons in school history, averaging 77.0 ppg. last year after logging 77.1 ppg. in her freshman season (and Notre Dame is on pace to go well beyond those figures this year).

In addition, thanks to Diggins' penchant

for steals (she has a 2.3 spg. career mark), the Fighting Irish have recorded the top two singleseason steal marks in program history with 495 thefts last year and 450 steals the season before. Last season also saw Notre Dame post the third-best defensive scoring average in school history, allowing just 56.2 ppg. (the best since the 2000-01 Fighting Irish yielded 55.8 ppg. en route to the national champoionship).

Windy City Warrior

Fifth-year senior forward Devereaux Peters is in the midst of one of the best stretches of her college career, averaging 18.3 points and 10.0 rebounds per game with a .640 field goal percentage (32-of-50) in her last four outings.

The Jan. 23 BIG EAST Player of the Week (and a member of this week's BIG EAST Honor Roll), Peters was superb last week, chalking up monster double-doubles against No. 7/9 Tennessee (16 points, career-high 16 rebounds) and at St. John's (18 points, 15 rebounds), while adding a career high-tying six assists vs. UT and a season-best five blocks at St. John's.

The Chicago native also made a bit of Fighting Irish history last week, becoming the first Notre Dame player in nearly 20 years to record backto-back 15-point/15-rebound games. Letitia **Bowen** was the last to pull off that feat, doing so on Dec. 21, 1992, vs. No. 20 Georgia (16 points, 15 rebounds) and then again on Dec. 30, 1992, vs. Georgetown (16 points, 18 rebounds).

What's more, Peters is the first Fighting Irish player with multiple 15-rebound games in a single season since 1998-99, when Ruth Riley hit that mark against Duke (18 rebounds on Nov. 21) and Toledo (17 rebounds on Dec. 2).

A Grand Trio

Notre Dame has had two of its captains score their 1,000th career point this season - senior guard Natalie Novosel hit the milestone on a free throw with 14:20 remaining on Nov. 13 against Indiana State, while fifth-year senior for-

Notre Dame Superlatives In The BIG EAST Era (1995-96 to present)

Longest winning streak: 23 games (Nov. 17, 2000-Feb. 14, 2001)

Longest BIG EAST winning streak: 15 games (Jan. 5-Feb. 22, 2000)

Longest losing streak: 3 games, four times (most recently: Feb. 24-March 3, 2007)

Longest BIG EAST losing streak: 3 games, twice (most recently: Feb. 24-March 3, 2007)

*Most points scored in a game: 128 at Mercer, Dec. 30, 2011

*Most points scored in a BIG EAST game: 120 vs. Pittsburgh, Jan. 17, 2012

Fewest points scored in a game: 38 vs. Villanova, Jan. 24 2004

Fewest points scored in a non-BIG EAST game: 39

vs. Villanova, March 9, 2003 (tournament) Most points allowed in a game: 106 by Connecticut, Dec. 8, 1998

Most points allowed in a non-BIG EAST game: 96 by

Connecticut, March 2, 1999 (tournament) Fewest points allowed in a game: 21 by Southeast

Missouri State, Jan. 2, 2011 Fewest points allowed in a BIG EAST game: 31 by St. John's, Feb. 13, 2002

*Largest margin of victory: 86 at Mercer (128-42), Dec. 30, 2011

*Largest margin of victory in BIG EAST game: 76 vs. Pittsburgh, Jan. 17, 2012

*Largest margin of victory in home game: 76, twice (MR: vs. Pittsburgh, Jan. 17, 2012)

*Largest margin of victory in road game: 86 at Mercer (128-42), Dec. 30, 2011

Largest losing margin: 39 at Tennessee (89-50), March 17, 2002

Most points allowed in a win: 93 by Illinois (101-93), Nov. 24, 1998

Most points scored in a loss: 84 vs. Texas A&M (88-84, ot), Dec. 3, 1995

Fewest points scored in a win: 38 vs. Villanova (38-36), Jan. 24, 2004

Fewest points allowed in a loss: 48 vs. Villanova (48-45), Feb. 26, 2002

*Largest deficit overcome to win a game: 18, twice (MR: vs. Duke (56-54), Nov. 26, 2011)

Largest deficit overcome to win a home game: 15 vs. Pittsburgh (72-65), Feb. 28, 2006

Largest lead given up in a loss: 17 vs. Texas Tech (69-65), March 25, 2000

Most consecutive points scored: 36 vs. Southeast Missouri State (97-21), Jan. 2, 2011

Most consecutive points scored (start of game): 36 vs. Southeast Missouri State (97-21), Jan. 2, 2011

*Largest halftime lead: 43 vs. Indiana State (58-15), Nov. 13, 2011

Largest halftime deficit: 26 at Tennessee (53-27), March 17, 2002

*Highest field goal percentage: .702 (40-57) at Mercer, Dec. 30, 2011

Lowest field goal percentage: .220 (13-59) at Seton Hall, March 1, 2005

Highest three-point percentage: 1.000 (5-5) vs. Duke, Nov. 17, 2004

Highest free throw percentage: 1.000 (18-18) at Valparaiso, Nov. 30, 2004

Most three-point field goals made: 13, twice (most recently: at Miami (Fla.), Jan. 2, 2002)

*Most free throws made: 43 at Mercer, Dec. 30, 2011 Most rebounds: 67 vs. Duke, Nov. 21, 1998

*Most assists: 33 vs. Pittsburgh, Jan. 17, 2012

Most blocked shots: 16 vs. Boston College,

Feb. 10, 2002 Most steals: 36 vs. New Hampshire, Nov. 12, 2010 Most turnovers forced: 49 vs. New Hampshire,

Nov. 12, 2010 Fewest turnovers committed: 3 at Maryland, Nov. 16, 2007

^{* -} mark set during 2011-12 season



2011-12



G Skylar Diggins

d Okylai Diggilis
John R. Wooden Award Midseason Top 20 List
BIG EAST Player of the Week (Jan. 9)
BIG EAST Player of the Week (Nov. 21)
BIG EAST Weekly Honor Roll (Jan. 30)
BIG EAST Weekly Honor Roll (Jan. 2)
BIG EAST Weekly Honor Roll (Nov. 28)
Junkanoo Jam (Freeport Division) All-Tournament Team
Preseason WNIT All-Tournament Team
Associated Press Preseason All-American
ESPN.com Preseason All-American
Sporting News Preseason First-Team All-American
Athlon Sports Preseason First-Team All-American
WBCA/State Farm Wade Trophy Watch List
Naismith Trophy Watch List
BIG EAST Preseason Player of the Year

G Natalie Novosel

Preseason All-BIG EAST (unanimous)

Lowe's Senior CLASS Award Finalist
John R. Wooden Award Midseason Top 20 List
Junkanoo Jam (Freeport Division) MVP
BIG EAST Player of the Week (Dec. 19)
BIG EAST Weekly Honor Roll (Jan. 16)
Preseason WNIT All-Tournament Team
Sporting News Preseason Second-Team All-American
WBCA/State Farm Wade Trophy Watch List
Naismith Trophy Watch List
Preseason All-BIG EAST

F Devereaux Peters

· DOTOLOGIAN I OTOLO
BIG EAST Player of the Week (Jan. 23)
BIG EAST Weekly Honor Roll (Jan. 30)
Associated Press Preseason All-American (hon. mention)
Sporting News Preseason Third-Team All-American
WBCA/State Farm Wade Trophy Watch List
John R. Wooden Award Watch List
Naismith Trophy Watch List
Preseason All-BIG EAST

F Markisha Wright

BIG EAST Freshman of the Week (Jan. 2)

Top Purcell Pavilion Crowds

IUH	i uicci	i i aviiloli olov	ruə				
Rk.	Date	Opponent	Result	Atten.			
<u>T1.</u>	1/15/01	#1 Connecticut	W, 92-76	11,418*			
T1.	2/24/01	Georgetown	W, 65-53	11,418*			
T1.	12/31/05	#1 Tennessee	L, 51-62	11,418*			
T1.	1/5/08	#3 Tennessee	L, 63-87	11,418*			
T1.	1/27/08	#1 Connecticut	L, 64-81	11,418*			
T1.	12/7/08	#17 Purdue	W, 62-51	11,418*			
7.	12/2/07	Michigan	W, 77-46	10,825			
8.	1/27/09	Rutgers	L, 68-78	10,082			
9.	2/8/09	#25 DePaul	W, 62-59	10,011			
10.	2/10/02	#16 Boston College	W, 60-44	9,676			
11.	3/19/01	Michigan (NCAA)	W, 88-54	9,597			
12.	12/3/06	Indiana	L, 51-54	9,494			
13.	1/4/03	#7 Purdue	L, 54-71	9,483			
T14.	12/31/09	#18 Vanderbilt	W, 74-69	9,149*			
T14.	1/24/10	#16 West Virginia	W, 74-66	9,149*			
T14.	2/6/10	Pittsburgh	W, 86-76	9,149*			
T14.	2/14/10	DePaul	W, 90-66	9,149*			
T14.	2/23/10	Marquette	W, 82-67	9,149*			
T14.	3/1/10	#1 Connecticut	L, 51-76	9,149*			
T14.	12/5/10	Purdue	W, 72-51	9,149*			
T14.	1/8/11	#2 Connecticut	L, 76-79	9,149*			
T14.	1/23/11	St. John's	W, 69-36	9,149*			
T14.	2/12/11	Rutgers	W, 71-49	9,149*			
T14.	2/26/11	Cincinnati	W, 66-48	9,149*			
T14.	12/18/11	#8 Kentucky	W, 92-83	9,149*			
T14.	12/28/11	Longwood	W, 92-26	9,149*			
T14.	1/7/12	#2 Connecticut	W, 74-67 (ot)	9,149*			
T14.	1/21/12	Villanova	W, 76-43	9,149*			
	1/23/12	#7 Tennessee	W, 72-44	9,149*			
* = indicates sellout crowd (11,418 thru '08-09; currently 9,149)							

* = indicates sellout crowd (11,418 thru '08-09; currently 9,149, Rankings from AP poll // **Boldface** games played in 2011-12 ward **Devereaux Peters** reached the landmark on a layup 16:52 left on Dec. 28 vs. Longwood.

Novosel ND 1,000-Point Scorers currently 9. Ashley Barlow ('06-'10) ... 1,492 ranks 16th 10. Sandy Botham ('84-'88) .. 1,460 in school 11. ◆Skylar Diggins ('09-pres.).. 1,442 history with 14. Lindsay Schrader ('05-'10)... 1,429 1,316 points, 15. Shari Matvey ('79-'83) 1,373 while Peters 16. ◆Natalie Novosel ('08-pres.)... 1,316 became the 23. Courtney LaVere ('02-'06).. 1,150 24. Becca Bruszewski ('07-'11).. 1,148 30th member of the 25. Devereaux Peters ('07-pres.)... 1,126 Fighting Irish

1,000-Point Club and presently stands 25th with 1,126 points.

Together with junior guard **Skylar Diggins** (11th with 1,442 points), Notre Dame has three active players in that elite Fighting Irish club for the third time in school history. In both 2000-01 and 2009-10, Notre Dame also had three 1,000-point players on the roster, with the third reaching that total in her final career game (**Kelley Siemon** in 2001 NCAA national championship game vs. Purdue, **Melissa Lechlitner** in 2010 NCAA Sweet 16 game vs. Oklahoma).

The Fighting Irish could have a fourth player reach the scoring millennium later this season — fifth-year senior guard **Brittany Mallory** has 873 career points. Should Mallory hit the 1,000-point mark, it would be the first time in the 35-year history of Notre Dame women's basketball that a quartet of active 1,000-point scorers were on the roster at the same time.

What's more, Peters became the seventh player from Notre Dame's 2009-10 NCAA Sweet 16 team to reach the 1,000-point plateau during her career, along with Diggins, Novosel, Lechlitner, **Ashley Barlow** (ninth at 1,492), **Lindsay Schrader** (14th at 1,429) and **Becca Bruszewski** (24th at 1,148) — and that doesn't even include Mallory, who also was part of that season's 13-player roster.

More Than Tough Enough

Fifth-year senior guard/tri-captain **Brittany Mallory** is closing in on a a somewhat-overlooked and key career milestone, as she is second in school history with 134 games played, two back of her former teammate and co-captain **Becca Bruszewski**, who played in a record-setting 136 games from 2007-11.

Aside from the 2008-09 season that Mallory largely missed after injuring her knee in the seventh game at Michigan, she has missed only three other games in her career to date — one as a freshman in 2007-08 (at Richmond) due to an acute illness and two last season (at Kentucky, vs. IUPUI) following an ankle injury suffered against UCLA.

Not bad for a player who also was an All-America lacrosse standout coming from the McDonogh School in suburban Baltimore. In fact, head coach **Muffet McGraw** foreshadowed Mallory's endurance at Notre Dame way back on Signing Day, when she said — "You know she's going to be tough when she's used to getting beat in the head with a lacrosse stick every day."

Game #22 Recap: St. John's

Devereaux Peters has a simple explanation for

her success lately: She's been able to stay out of foul trouble.

Peters had 18 points, 15 rebounds, five blocks and four steals to help No. 2 Notre Dame beat St. John's 71-56 on Saturday — the Fighting Irish's 18th straight victory.

"I think the biggest difference is I've been in the game," Peters said. "You have more opportunities to score and rebound. I do what they need me to do."

Peters had a career-high 16 rebounds in the Irish's 28-point blowout of No. 7 Tennessee on Jan 23

"Dev is great," said **Skylar Diggins**, who led Notre Dame with 24 points. "She's long, athletic. She's relentless on the boards. We need Dev in the game."

Trailing 6-1 early on, Notre Dame (21-1, 8-0 BIG EAST) went on a 19-2 run to take an early 12-point lead. Peters had six points during the burst and Diggins had the final eight, including a pretty floater down the lane that made it 20-8 with 11:16 left in the half.

St. John's scored the next eight points, including two three-pointers by **Tesia Harris**, to cut it to a four-point game. That's as close as the Red Storm (13-8, 5-3) would get as Notre Dame put it away with a 14-0 spurt.

"I thought we played pretty well in the first half," Notre Dame coach **Muffet McGraw** said. "I thought we were playing their pace, it lulled us. When we started rebounding and running we looked like ourselves."

Notre Dame dominated the glass, outrebounding St. John's 49-29 — including a whopping 26-8 advantage in the first half.

Diggins has been the catalyst for the Irish all season. During the decisive run she scored four points and had two assists on beautiful lookaway passes to **Natalie Achonwa**. Later in the first half, with her team up 18 points, the junior guard blocked a shot on one end, ran the floor and caught a long outlet from Peters for a lay-in.

Da'Shena Stevens and **Shenneika Smith** each scored 10 points to lead St. John's.

Beyond The Box Score — St. John's

- Notre Dame improves to 21-3 all-time against St. John's, earning its first win at Carnesecca Arena since Feb. 17, 2004 (a 69-56 triumph).
- The Fighting Irish are 51-5 (.911) all-time against teams from the state of New York, including a 19-4 (.826) record on the road.
- The Fighting Irish grabbed 49 rebounds, their highest total in BIG EAST play this year and the 14th time in the past 16 games they have piled up at least 40 rebounds.
- Prior to Jan. 23, Notre Dame had gone more than three years without a player recording a 15-point/15-rebound game — now it has had a player do so in consecutive games, as Peters followed her 16-point, 16-rebound effort against No. 7/9 Tennessee with 18 points and 15 boards at St. John's.
- Peters is the first Notre Dame player to post consecutive 15-point/15-rebound games, as well as simply consecutive 15-rebound games (never mind the scoring component) since Dec. 21 & 30, 1992, when Letitia
 Bowen had 16 points and 15 rebounds





against Georgia, followed by 16 points and 18 rebounds against Georgetown (both played at Purcell Pavilion).

- Peters is the first Fighting Irish player with two 15-rebound games in one season since Ruth Riley did so in 1998-99 (18 rebounds vs. Duke on Nov. 21, 1998; 17 rebounds vs. Toledo on Dec. 2, 1998 - both played at Purcell Pavilion).
- Peters also collected a season-high five blocked shots, the fifth time in her career she has posted a five-block outing.
- Peters moved to ninth place on Notre Dame's career rebounding list with 750 boards, passing Shari Matvey (742 from 1979-83).
- For the second time this season, Diggins has strung together three consecutive 20-point games, following up on her 20-point afternoon against Villanova on Jan. 21, and 27 points two nights later against No. 7/9 Ten-
- Diggins tied her career high with three blocked shots, having first reached that mark against No. 23/24 San Diego State on Nov. 26, 2009, at the Paradise Jam in the U.S. Virgin Islands.
- Fifth-year senior guard/tri-captain Brittany Mallory played in her 134th career game, two shy of the school record set by her former teammate, Becca Bruszewski, from 2007-11.

Polling Station

Notre Dame is ranked No. 2 in this week's Associated Press poll, its 13th consecutive week in the top five of the media balloting. The Fighting Irish also earned a preseason No. 2 ranking that was their highest since the final 2000-01 poll (taken before the the NCAA Championship), and also was the highest Notre Dame had ever been ranked in the AP preseason poll, topping its No. 4 debut in 2009-10.

Notre Dame received six first-place votes in the 2011-12 AP preseason poll (and four the following week), the first time it received consideration for the top spot since March 11, 2001, when the Fighting Irish earned five first-place votes (they were ranked No. 2 after falling at Connecticut, 79-76 in the BIG EAST tournament final). The previous week, Notre Dame had 33 first-place votes in its sixth week with the No. 1 ranking in the AP poll.

This week's No. 2 ranking marked the 90th consecutive AP poll appearance for the Fighting Irish, extending the program record that started with the AP preseason poll in 2007-08 (the old record was 59 consecutive weeks from 1998-2001). In fact, every current Notre Dame player has competed for a ranked Fighting Irish squad throughout her career, spending more than half (52) of those appearances in the AP Top 10.

This year's No. 2 preseason ranking also represents the 12th time in the past 13 years (starting with the 1999-2000 campaign) that Notre Dame has appeared in the initial AP poll, something only nine schools in the nation have done - Connecticut, Duke and Tennessee have shown up in all 13 during that span, while Georgia, North Carolina, Oklahoma and Stanford join the Fighting Irish with 12 preseason AP poll berths.

Notre Dame has been ranked in the AP poll for 229 weeks during the program's 35-year history, with every one of those appearances coming in the Muffet McGraw era (since 1987-88). McGraw ranks 11th among all active NCAA Division I head coaches for weeks in the AP poll, and 20th all-time

in that category. In addition, the Fighting Irish were No.

2 in last week's ESPN/USA Today/WBCA coaches' poll, holding that spot for the third consecutive week after they also held it for the first two weeks of the season. Like the AP poll. Notre Dame earned its best-ever preseason ranking (second) in the coaches' poll, topping its No. 5 placement to begin the 2000-01 campaign. The Fighting Irish also collected five first-place votes in this year's preseason coaches' survey (and two a week later), their first nods for the top spot since the final '00-01 balloting, when they received all 40 first-place votes after winning the national championship.

Notre Dame has been ranked in the coaches' poll for 90 of the past 91 weeks (not counting this week's poll that will be released Tuesday afternoon), falling just outside the Top 25 in the final poll of the 2008-09 season. Nevertheless, the Fighting Irish have appeared in the coaches' poll for a total of 221 weeks during their history (all coming during McGraw's tenure).

This marks the fourth consecutive season Notre Dame has been ranked in the top 10 of the ESPN/USA Today/WBCA poll, as well as 10 $\,$ of the past 14 campaigns (1998-99 to present).

More Polling Data

Notre Dame head coach Muffet McGraw is one of 31 people in NCAA Division I women's

basketball history who have both played for and coached a team that has appeared in the Associated Press Top 25 poll.

Besides her 229 AP poll appearances while coaching at Notre Dame, McGraw was the starting point guard at Saint Joseph's (Pa.) as a senior in 1977, helping the Hawks to No. 3 in the nation.

Of the 31 people on this list, 16 currently are NCAA Division I head coaches (see accompanying chart), with McGraw and Baylor's Kim Mulkey are the only active skippers to play for and coach a team in the AP poll, and coach that team

AP Poll Appearances As Player & Coach (active coaches only)

Amanda Butler (Florida)

Cori Close (UCLA) Sylvia Crawley (Boston Coll.) June Daugherty (Wash. St.) Nell Fortner (Auburn) MaChelle Joseph (Ga. Tech) Joanne McCallie (Duke) ♦Muffet McGraw (ND) Katie Meier (Miami-Fla.) Kim Mulkev (Baylor) Kathy Olivier (UNLV) Jennifer Rizzotti (Hartford) Dawn Staley (S. Carolina) Charli Turner Thorne (Ariz, St.) Coquese Washington (Penn St.) Terri Williams-Flournoy (G'town)

NOTES: Current teams listed ... all coaches shown have made AP poll with current teams except Daugherty (did so at Boise State and Washington), Olivier (UCLA) and Staley (Temple) ... Butler and Olivier are coaching at their alma maters ... Turner-Thorne is on sabbatical for the 2011-12 season.

AP Poll Appearances Active D-I Coaches

- Summitt (Tenn) 612 2. Landers (UGa)
- VanDerveer (Stan) 420
- 10. Blair (TAMU) 259

11. ♦McGraw (ND) 229

- All-Time D-I Coaches 1. Summitt (Tenn) 612
- Landers (UGa) 473
- VanDerveer (Stan) 420 19. Blair (TAMU) 259
- 20. ♦McGraw (ND) 229 21. Weller (Md)

NOTE: through Jan. 30 AP poll; most recent team coached is listed

Notre Dame head women's basketball coach Muffet McGraw announced Nov. 9 that three of the country's top high school student-athletes have chosen to continue their aca-2 demic and athletic careers with the Fighting Irish, each signing a Signees National Letter of Intent to attend Notre Dame beginning in the fall of 2012.

Hannah Huffman, a 5-9 guard from Diablo, Calif. (Carondelet High School), Jewell Loyd, a 5-10 guard from Lincolnwood, III. (Niles West High School) and Michaela Mabrey, a 5-10 guard from Belmar, N.J. (Manasquan High School) all made their official commitments to the Fighting Irish during the early signing period.

All three student-athletes are rated among the top 40 players in the country by various national recruiting services. As a group, this trio currently is ranked No. 3 by multiple recruiting outlets and is a consensus top-10 class by all major services, giving Notre Dame a Top 25 class for the 16th consecutive year. a streak only two other schools in the country (Connecticut and Tennessee) can match.

A capsule look at the newest additions to the Notre Dame women's basketball program follows:

HANNAH HUFFMAN, 5-9, G (Diablo, Calif./Carondelet)

Statistics/Records: Beginning fourth year at Carondelet (combined record of 85-14, .859) ... career per-game statistical averages of 11.8 points, 4.5 rebounds, 3.5 assists and 2.7 steals . coming off best season to date in 2010-11, helping Carondelet to 29-4 record and No. 20 national ranking by MaxPreps while averaging 16.3 ppg., 6.3 rpg., 3.6 apg., 3.5 apg. and 1.2 bpg. (led team in scoring assists and steals, finished second in rebounds and blocks) ... shot 53-percent from the floor, including 48-percent from three-point line, both of which also were team highs . averaged 31.0 ppg. in final three games of state tournament, including a game-high 30 points in NorCal Division I championship game vs. Berkeley ... also played for high-powered East Bay Xplosion AAU team.

Awards/Honors: Sporting News honorable mention All-American (2011) ... NorCal Preps/Rivals.com Northern California Division I Player of the Year (2011) ... consensus all-state selection in 2011 ... three-time first-team all-state choice in her class ... 2011 first-team all-region pick ... 2011 San Francisco Chronicle Contra Costa/Tri-Valley Player of the Year ... 2011 first-team all-metro selection ... ranked 27th by All-Star Girls Report ... ranked 52nd by ESPN Hoopgurlz ... ranked 63rd by Blue Star Basketball.

JEWELL LOYD, 5-10, G (Lincolnwood, Ill./Niles West)

Statistics/Records: Entering fourth year as starter at Niles West (combined record of 71-22, .763) ... career per-game statistical averages of 25.0 points, 11.7 rebounds, 4.7 assists, 4.0 steals and 3.3 steals ...begins senior year with 2,241 career points, and could become just seventh player in Illinois girls' basketball history to score 3,000 points (only the third in 20 years) ... as a junior in 2010-11, averaged 30.1 ppg., 15.0 rpg., 4.5 spg., 4.1 apg. and 3.2 bpg., while registering 24 double-doubles (including one triple-double) and shooting 53-percent from the field ... played AAU ball for Midwest Elite with career per-game statistical averages of 24.0 points, 11.0 rebounds, 5.3 assists, 4.3 steals and 3.0 blocks ... member of 2010 USA Basketball Under-17 World Championship Team that went 8-0 and captured the gold medal in Toulouse, France ... averaged 8.6 points and 4.0 rebounds per game while shooting .460 from the field and .353 from the three-point line.

Awards/Honors: Naismith Player of the Year Watch List (2012) MaxPreps honorable mention All-American (2011) ... ESPN Rise Underclass All-American (2010) ... three-time all-state, all-area and all-conference selection ... ranked No. 3 in Class of 2012 by Blue Star Basketball, All-Star Girls Report and Collegiate Girls Basketball Report ... ranked No. 4 by ESPN Hoopgurlz.

MICHAELA MABREY, 5-10, G (Belmar, N.J./Manasquan)

Statistics/Records: Beginning fourth prep season (third at Manasquan) ... career per-game statistical averages in two seasons at Manasquan of 24.8 points, 7.3 rebounds, 3.2 assists and 1.8 steals ... as a junior in 2010-11, averaged 23.4 ppg., 9.0 rpg., 5.9 apg. and 3.8 spg., while knocking down 42 three-pointers and .883 from the free throw line ... sparkled on AAU circuit, playing for New Jersey Demons.

Awards/Honors: 2011 second-team all-state selection ... 2011 all-metro (tri-state) first-team pick ... 2011 Coast Star Offensive Player of the Year ... 2010 Newark Star-Ledger Sophomore of the Year ... three-time all-region and all-conference choice ranked 20th by Blue Star Basketball ... ranked 32nd by ESPN Hoopgurlz ... ranked 36th by All-Star Girls Report ... ranked 76th by Collegiate Girls Basketball Report.

Notice Daine incomin	9 01455 01 2012
Hannah Huffman	5-9, G, Diablo, Calif. (Carondelet)
Jewell Loyd	5-10, G, Lincolnwood, III. (Niles West)
Michaela Mabrey	5-10, G. Belmar, N.J. (Manasquan)



Record



INDIVIDUAL CAREER RECORDS

Sc	oring Average
1.	Beth Morgan (1993-97)18.6
2.	Katryna Gaither (1993-97)16.6
3.	Ruth Riley (1997-2001)15.8
4.	Jacqueline Batteast (2001-05)15.2
5.	♦Skylar Diggins (2009-p)15.0
Ca	reer 20-Point Games
4.	Jacqueline Batteast (2001-05)32
5.	Charel Allen (2004-08)29
٠.	Trena Keys (1982-86)29
7.	♦Skylar Diggins (2009-p)27
Hid	ghest Field Goal Percentage (min. 400 att.)
3.	Heidi Bunek (1985-89)604 (509-843)
4.	Sandy Botham (1984-88)588 (594-1010)
5.	Krissi Davis (1987-91)579 (462-798)
6.	◆Devereaux Peters (2007-p)561 (467-833)
7.	Carrie Bates (1981-85)
٠.	Carro Dates (1001 00)
M	ost 3-Point Field Goals Made
4.	Niele Ivey (1996-2001)190
4. 5.	Megan Duffy (2002-06)190
	Megan Duπy (2002-06)161 Ashley Barlow (2006-10)139
6. 7	
7.	◆Brittany Mallory (2007-p)134
	not Even Through Mode
	ost Free Throws Made
1.	Ruth Riley (1997-2001)518
2.	Beth Morgan (1993-97)
3.	Megan Duffy (2002-06)
4.	♦Natalie Novosel (2008-p)392
Me	ost Rebounds
6.	Lindsay Schrader (2005-10)828
7.	Margaret Nowlin (1988-92)826
8.	Sandy Botham (1984-88)774
9.	♦Devereaux Peters (2010-11)750
Mo	ost Assists
4.	Karen Robinson (1987-91)579
5.	Coquese Washington (1989-93)554
6.	Megan Duffy (2002-06)500
7.	♦Skylar Diggins (2009-p)426
M	ost Blocked Shots
1.	Ruth Riley (1997-2001)370
2.	◆Devereaux Peters (2007-p)176
3.	Amanda Barksdale (1999-2002)170
	,,
M	ost Steals
3.	
J.	Mary Gavin (1984-88)281
5.	♦Brittany Mallory (2007-p)241
6.	Karen Robinson (1987-91)228
7.	Krissi Davis (1987-91)
7. 8.	♦Skylar Diggins (2009-p)221
o.	+Okylai Diggilis (2003-p)221
C-	nmes Played
_	Becca Bruszewski (2007-11)136
1. 2.	
	◆Brittany Mallory (2007-p)134
3.	Niele Ivey (1996-2001)
4.	
	Duth Dilay (1007 0001)
	Ruth Riley (1997-2001)131
7	Ruth Riley (1997-2001)
7.	Ruth Riley (1997-2001) 131 Sheila McMillen (1995-99) 131 Ashley Barlow (2006-10) 130
7.	Ruth Riley (1997-2001) 131 Sheila McMillen (1995-99) 131 Ashley Barlow (2006-10) 130 Alicia Ratay (1999-2003) 130
	Ruth Riley (1997-2001) 131 Sheila McMillen (1995-99) 131 Ashley Barlow (2006-10) 130 Alicia Ratay (1999-2003) 130 Julie Henderson (1996-2000) 130
	Ruth Riley (1997-2001) 131 Sheila McMillen (1995-99) 131 Ashley Barlow (2006-10) 130 Alicia Ratay (1999-2003) 130 Julie Henderson (1996-2000) 130 Charel Allen (2004-08) 129
	Ruth Riley (1997-2001) 131 Sheila McMillen (1995-99) 131 Ashley Barlow (2006-10) 130 Alicia Ratay (1999-2003) 130 Julie Henderson (1996-2000) 130 Charel Allen (2004-08) 129 Ericka Haney (1998-2002) 129
	Ruth Riley (1997-2001) 131 Sheila McMillen (1995-99) 131 Ashley Barlow (2006-10) 130 Alicia Ratay (1999-2003) 130 Julie Henderson (1996-2000) 130 Charel Allen (2004-08) 129

to a national title (McGraw in 2001, Mulkey in 2005).

Half And Half

During the past 11 seasons, Notre Dame has been nearly unbeatable when it has the lead at halftime. The Fighting Irish are 235-18 (.929) since the start of the 2000-01 campaign when they go into the dressing room with the lead, including wins in 163 of their last 175 such contests (.931).

What's more, in the past three seasons (2009-10 to present), Notre Dame is 72-1 (.986) when leading at the half, with the only loss coming on April 5, 2011, in the NCAA national championship game at Conseco Fieldhouse in Indianapolis (Notre Dame led Texas A&M, 35-33 at intermission before falling 76-70).

The Best Offense Is A Good Defense...

During the past 17 seasons, Notre Dame has discovered that a solid defensive effort can almost certainly guarantee a victory. In fact, since the beginning of the 1995-96 season (Notre Dame's first in the BIG EAST Conference), the Fighting Irish have an amazing 248-15 (.943) record when they hold their opponents below 60 points in a game, including 18 contests this year.

...But Sometimes You Have To Score If You Want To Win

Not resting solely on its defensive laurels, Notre Dame also seemingly has found the magic mark when it comes to outscoring its opponents. During the past 17 seasons (since 1995-96), the Fighting Irish are 164-6 (.965) when they score at least 80 points in a game. The only blemishes on that record are three overtime losses to Texas A&M (88-84) and Michigan State (87-83) in 1995 and UCLA (86-83 in double OT) in 2010, as well as a 106-81 loss to Connecticut in 1998, an 81-80 loss to DePaul in 2008, and a 94-81 setback at Baylor in 2011

In the past three years (2009-10 to present), Notre Dame is 41-2 (.953) when topping the 80-point mark, having reached that level in 12 games this season and winning 11 times.

Now That's A Home Court Advantage

One of the hallmarks of Notre Dame's success has been its stellar play at home. In fact, the Fighting Irish have been virtually untouchable at home in recent years, winning 216 of their last 243 games (.889) at the 9,149-seat Purcell Pavilion, including winning streaks of 51 and 25 games in that span (and an active run of 19 in a row). Notre Dame also has a 117-19 (.860) record in BIG EAST Conference play at the former Joyce Center, sporting a program-record 31-game league winning streak at home before it ended with a 48-45 loss to Villanova in the '02 home finale.

The Fighting Irish have been particularly strong when it comes to non-conference games at home, winning 101 of their last 109 non-BIG EAST contests (.927) at Purcell Pavilion, dating back to the 1994-95 season. Five of the eight losses in that span came at the hands

of Big Ten Conference opponents (four by 12 points or less) — Wisconsin in 1996 (81-69), Purdue in 2003 (71-54), Michigan State in 2004 (82-73 OT), Indiana in 2006 (54-51) and Minnesota in 2009 (79-71) — with the other defeats coming to Tennessee in 2005 (62-51) and 2008 (87-63), and to UCLA in 2010 (86-83 in 2OT). The Purdue loss also snapped a 33-game nonconference home winning streak which began after the UW setback

Since its inaugural season in 1977-78, Notre Dame has played all of its games at the former Joyce Center, posting a 366-88 (.806) record at the venerable facility. Three times (1999-2000, 2000-01 and 2003-04), the Fighting Irish went a perfect 15-0 at home, which was the school record for home victories in a season prior to the 2009-10 campaign, when Notre Dame went 16-1, capped by an 84-66 triumph over Vermont in the second round of the NCAA Championship.

Irish Are The Hottest Ticket In Town

The past two seasons have seen an unprecedented surge in fan support for Notre Dame women's basketball, as the Fighting Irish set new program records for the highest year-end NCAA attendance ranking (fourth in 2009-10), highest average attendance (8,553 fans per game in 2010-11) and most sellouts in a single season (six in 2009-10). And, as the old saying goes — "you ain't seen nothin' yet."

For the third consecutive year, Notre Dame fans exhausted the program's season ticket packages (7,500) and have snapped up singlegame ducats at a rate that helped the Fighting Irish already sell out five games (Dec. 18 vs. Kentucky, Dec. 28 vs. Longwood, Jan. 7 vs. Connecticut, Jan. 21 vs. Villanova, Jan. 23 vs. Tennessee), and put several others (Feb. 5 vs. DePaul, Feb. 12 vs. West Virginia and Feb. 25 vs. USF) within striking distance of a sellout.

What's more, through its first 12 home games this season, Notre Dame is averaging 8,749 fans per game, including those aforementioned five sellouts (9,149). The Fighting Irish now have posted 16 sellouts in the past three seasons and 22 in program history.

While some additional tickets may be available on the day or week of the game for individual contests this season (depending on returned inventory by visiting teams and other constituencies), it's entirely possible that Notre Dame will flirt with a sell out for every one of its home games during the 2011-12 regular season.

Fighting Irish On Your Radio Dial

Beginning with the 2008-09 athletics year, the Notre Dame athletics department announced it had partnered with the LeSEA Broadcasting Network, making Pulse FM (96.9/92.1) the new radio home of Notre Dame women's basketball in the South Bend market.

LeSEA originates all Notre Dame women's basketball games, with those events carried on Pulse FM (96.9/92.1), marking a return to the FM side of the dial for the first time since the 1998-99 season. Combined, these two stations blanket the nation's No. 91 media market (South Bend-Elkhart), cover-



The

ing a 21-county area in northern Indiana and southwest Michigan that contains more than 1.4 million listeners (better than 800,000 in the greater South Bend area alone). All told. Notre Dame's women's basketball network stretches from Kalamazoo, Mich., to the north, North

Judson, Ind., to the west, Macy, Ind., (home of

former Fighting Irish All-America center Ruth

Riley) to the south, and LaGrange, Ind., to the

east.

Women's basketball game broadcasts also continue to be streamed live and free of charge on Notre Dame's official athletics web site (www.UND.com) through the Fighting Irish Digital Media package.

Bob Nagle, the voice of Notre Dame women's basketball from 1996-97 through 1998-99 (including the program's first NCAA Final Four berth in 1997), is now in the fourth season of his second stint as the radio play-by-play broadcaster for the Fighting Irish.

Notre Dame On The Small Screen

Notre Dame will have at least 23 regular season games televised during the 2011-12 season. Highlighting this year's broadcast schedule are 11 nationally- or regionally-televised Fighting Irish women's basketball contests, including the program's fifth-ever appearance on network television, and second in as many years (Jan. 7 vs. Connecticut on CBS) and six showings on the ESPN family of networks, including three appearances on that entity's famed "Big Monday" telecast.

In addition, Notre Dame continues to expand its broadcast reach globally on the Internet. For the sixth consecutive season, all Fighting Irish regular-season home games not selected for commercial TV coverage (as well as the Nov. 2 exhibition vs. Windsor) will be webcast live on the official Notre Dame athletics web site, www.UND.com, via the site's free Fighting Irish Video Channel.

This year's TV slate continues a trend that has seen the Fighting Irish become a regular fixture on television. Beginning with the NCAA championship season of 2000-01 and continuing through the Jan. 28 game at St. John's (televised live on the BIG EAST Network). Notre Dame has played in 217 televised games, including 161 that were broadcast nationally.

Oh Captain, My Captain

Fifth-year senior guard Brittany Mallory, senior guard Natalie Novosel and fifth-year senior forward Devereaux Peters are serving as Notre Dame's team captains for the 2011-12 season. Mallory is in her second season as team captain, while Novosel and Peters received the captain's honor for the first time in their respective careers following a preseason vote by their teammates.

Irish Fans Crave Another Big Mac Attack

It's year five of Notre Dame's wildly-successful "Big Mac" promotion, offering fans a coupon for a free Big Mac from South Bend-area McDonald's restaurants if the Fighting Irish score at least 88 points in a home game.

In the five-year history of the promotion (and counting exhibition games), Notre Dame has hit the 88-point mark 33 times, most recently in the Jan. 17 win over Pittsburgh.

It should come as no surprise that in the short history of the promotion, the Notre Dame player with the most "Big Mac" baskets shares the same initials with the tasty burger fifth-year senior guard **Brittany** Mallory, who has sent the crowd home happy (and presumably with full bellies) five times, including four during the promotion's inaugural run in 2007-08.

And for those tracking such things (or perhaps falling under the heading of "the media relations director has way too much time on his hands"), 19 different players have con-

verted the "burger ball", including eight current members of the Fighting Irish roster.

What's more, of the 33 Big Mac games to date, 15 have been reached on two-point baskets, 13 on free throws, and five on threepointers.

Next Game: DePaul

The Fighting Irish return home on Sunday when they play host to No. RV/22 DePaul in a 1 p.m. (ET) BIG EAST game at Purcell Pavilion. The contest will be televised live to a national cable audience on ESPNU, the first of two consecutive Sunday afternoon appearances for Notre Dame on that network.

DePaul (16-6, 4-4) snapped a rare threegame losing streak last Saturday with a 71-59 victory at Seton Hall. The Blue Demons are back home in Chicago Tuesday night to take on No. 14/14 Louisville (it's the back end of the CBS Sports Network television doubleheader that starts with the Notre Dame-Rutgers game) before venturing down the Indiana Toll Road this weekend to play the Fighting Irish.

ND's "Big Mac Baskets" 2011-12

Indiana State Braker FT Hartford Wright FG Marquette Turner 3FG Diggins FT Kentucky UCF Braker FT Wright FT Longwood Pittsburgh Miller FG 2010-11

*Michigan Tech McBride FG New Hampshire McBride FG Morehead State Turner FG IUPUI Achonwa FT Wake Forest Solomon FT Creighton Forr FG SE Missouri St. Badway 3FG Seton Hall Mallory FT 2009-10

*Indianapolis Solomon FT ΠΔΡΒ Bruszewski FT **IPFW** Williamson FG Valparaiso Novosel 3FG Charlotte Christiansen 3FG DePaul Bruszewski FT 2008-09

*Gannon Novosel FT Evansville Solomon FG Loyola-Chicago Novosel FG Syracuse Lechlitner FG 2007-08

*So. Indiana Williamson FG *Hillsdale Mallory FT Miami (Ohio) Barlow FG Boston Coll. Mallory FG Mallory 3FG Canisius Valparaiso Mallory FT Marquette Allen FG USF
*- exhibition game Schrader FG

For the third consecutive year, the Notre Dame women's basketball team will be front and center in the South Bend and greater Michiana communities with its groundbreaking outreach program (renamed "Heart of the Irish"), which will involve numerous interactive events during the 2011-12 season. The goal of this year's "Heart of the Irish" program is to highlight community leaders who are making a difference, as well as encourage fans to give back to their community and make an impact through a variety of special initiatives.

The first of five cornerstone events for the 2011-12 "Heart of the Irish" drive took place on Dec. 2, when Notre Dame played host to Penn at Purcell Pavilion. During that game, the Fighting Irish held their seventh annual Teddy Bear Toss, collecting new teddy bears and other stuffed animals for patients at Riley Children's Hospital, which serves many Michiana children, as well as local youth patients. The highlight of the event came at halftime, when fans were invited to toss their stuffed animals onto the court, where they were then collected by volunteers, including member of the U.S. Marine Corps.

Notre Dame's second outreach event, called Food For Friends, was held in conjunction with the Fighting Irish BIG EAST Conference opener against Marguette on Dec. 7 at Purcell Pavilion. Fans were invited to bring to the game a variety of non-perishable food items that were collected and subsequently delivered as part of the Food Drive for the St. Joseph County chapter of the Saint Vincent de Paul Society.

Notre Dame's third special "Heart of the Irish" event was entitled Reading One on One and it took place Jan. 17, when the Fighting Irish played host to Pittsburgh at Purcell Pavilion. That evening, the team collected children's books for the South Bend Community School Corporation in support of the Public Education Foundation.

The Fighting Irish will hold their annual fundraising game in support of breast cancer awareness and research on Feb. 12 (3:30 p.m. ET vs. West Virginia) at Purcell Pavilion. Known locally as the Pink Zone game (and nationally renamed as Play4Kay), it will feature numerous informational booths and donation opportunities for fans to contribute to the fight against breast cancer, with the highlight being the always-memorable halftime ceremony to honor those who have been touched by (and in many cases, conquered) the disease. Last year, Notre Dame raised more than \$130,000 through its Pink Zone game for the Foundation of Saint Joseph Regional Medical Center and the Kay Yow Cancer Fund, lifting its threeyear donation total to more than a quarter of a million

The last event in the "Heart of the Irish" series comes on Valentine's Day (Feb. 14), when Notre Dame welcomes Providence to Purcell Pavilion for a 7 p.m. (ET) tipoff. This will be the inaugural Splish Splash, in which fans can bring towels, wash cloths or toiletries such as small bottles of shampoo, soap or toothpaste for the YWCA of St. Joseph County.

Throughout the season, the Fighting Irish also will recognize community leaders who have made exceptional contributions.

In addition to this five-event series. Notre Dame women's basketball will take part in a cooperative effort with the University's Office of Sustainability as the Fighting Irish encourage all fans to recycle in their daily lives, particularly when they attend Notre Dame basketball games at Purcell Pavilion.

Originally called the "Spirit of Giving" program, Notre Dame's community outreach efforts began in earnest during the summer of 2009. Since then, Fighting Irish players, coaches, staff and fans have taken part in hundreds of hours of service projects designed to give back to the South Bend and greater Michiana communities.

The Notre Dame women's basketball team was honored for its community outreach efforts in 2008-09, receiving the Trophy Award (symbolic of the Fighting Irish program with the most service hours in one academic year) from the Notre Dame athletics department.







Notre Dame on the BIG EAST Conference and NCAA statistical leaderboards

Individual Statistics								
	BIG EAST - All Games			NCAA Division I	BIG EA	BIG EAST - Conference Games Only		
Category	Rank	Leader	Rank	Leader	Rank	Leader		
Scoring (Top 30 BIG EAST / Top	100 NCAA)							
Skylar Diggins	17.0	19.8, Sugar Rodgers, GU	67	28.4, Elena Delle Donne, Delaware	16.8, 4	20.2, Sugar Rodgers, GU		
Natalie Novosel	15.4		_		15.5, 7			
Devereaux Peters	12.1 25		_		13.8, t-12			
Kayla McBride	11.7 30		_		11.6, t-29			
Rebounding (Top 20 BIG EAST)	/ Top 100 NO	CAA)						
Devereaux Peters	8.0	8 9.5, Teya Wright, PC	_	12.8, Cheyenne Parker, High Point	8.1, 5	9.8, Katherine Harry, DPU		
Field Goal Percentage (Top 15 E	BIG EAST / T	op 100 NCAA)						
Devereaux Peters		3 .588, Jasmine Penny, DPU	8	.628, Carolyn Davis, Kansas	.620, 3	.633, Tiffany Hayes, UCONN		
Natalie Achonwa	.581 5		_		.585, 6			
Skylar Diggins	.528 10		_		.500, t-10			
Kayla McBride	.515 12	<u>)</u>	32		.500, t-10			
Natalie Novosel	.467 –	•	92		.461, -			
Assists (Top 15 BIG EAST / Top								
Skylar Diggins	5.8 1	5.8, Skylar Diggins, ND	14	7.8, Angel Goodrich, Kansas	5.8, 1	5.8, Skylar Diggins, ND		
Free Throw Percentage (Top 15	BIG EAST /	Top 100 NCAA)						
Kayla McBride		3 .913, Devon Kane, VU	_	.949, Abby Oliver, Richmond		.944, Devon Kane, VU		
Skylar Diggins	.833	5	59		.848, 4			
Natalie Novosel	.823 6	3	72		.919, 2			
Steals (Top 15 BIG EAST / Top								
Skylar Diggins		2.8, Jasmine Wynne, USF	79	4.6, Felicia Barron, Quinnipiac		3.2, Sugar Rodgers, GU		
Brittany Mallory	2.3		_		1.3, -			
Devereaux Peters	2.2 12		_		2.0, t-14			
Fraderica Miller	2.1 15		_		1.9, -			
Three-Point Percentage (Top 15	BIG EAST /	Top 100 NCAA)						
Natalie Novosel	.420 –	.430, Anna Martin, DPU	_	.494, Eglah Griffin, Fla. Gulf Coast	.500, t-5	.545, Rachel Roberts, VU		
Blocked Shots (Top 15 BIG EAS	ST / Top 100	NCAA)						
Devereaux Peters	1.2 t-10	2.6, Kayla Alexander, SU	_	5.4, Brittney Griner, Baylor	1.5, t-5	3.6, Asya Bussie, WVU		
Assist/Turnover Ratio (Top 15 B								
Skylar Diggins	2.4	2.4, Skylar Diggins, ND	12	3.37, Monique Smalls, Texas Tech	2.7, 1	2.7, Skylar Diggins, ND		
Offensive Rebounds (Top 15 Blo	G EAST)							
Devereaux Peters		3 4.6, Teya Wright, PC	_	not kept	2.6, 13	4.3, Tajay Ashmeade, SHU		
Defensive Rebounds (Top 15 BI	G EAST)							
Devereaux Peters	5.0	5.9, Laura Sweeney, VU		not kept	5.5, t-4	6.6, Katherine Harry, DPU		
Conference stats through Jan. 29 //	NCAA stats t	hrough Jan. 29	336 Di	ivision I teams				
			230 2.					

Team Statistics

bold = BIG EAST leader OR NCAA Top 25

		BIG EAST - All Games		NCAA Division I	BIG EAST - Conference Games Only
Category		Rank Leader	Rank	Leader	Rank Leader
Scoring Offense	83.9	1 83.9, Notre Dame	1	83.9, Notre Dame	83.2, 1 83.2, Notre Dame
Scoring Defense	50.0	3 45.1, Connecticut		45.1, Connecticut	49.8, 1 49.8, Connecticut
Scoring Margin	+33.9	2 +36.2, Connecticut		+36.2, Connecticut	+33.4, 1 +33.4, Notre Dame
FT Percentage	.759 (423-557)	1 .759, Notre Dame	21	.831, Delaware	.823 (153-186), 1 .823, Notre Dame
FG Percentage	.489 (668-1367)	2 .492, Connecticut	2	.492, Notre Dame	.504 (241-478), 1 .504, Notre Dame
FG Pct. Defense	.339 (393-1161)		14		.344 (146-425), 3 .328, Connecticut
3-Point FG Pct.	.340 (87-256)	3 .365, Connecticut	_	.405, Vanderbilt	.383 (31-81), 2 .385, Connecticut
3-Point FG Pct. Def.	.278 (81-291)	6 .246, Georgetown	63	.201, South Carolina	.239 (26-109), 2 .227, Georgetown
3-Point FG Made	4.0	11 8.5, DePaul	242	11.5, Florida Gulf Coast	3.9, 10 8.9, Villanova
Rebounding	42.2	4 48.2, Syracuse		not kept	42.2, 1 42.2, Notre Dame
Opponent Rebound		2 30.0, Connecticut		not kept	28.3, 1 28.3, Notre Dame
Rebounding Margin	+10.7	3 +13.0, Connecticut	8	+16.0, Liberty	+13.9, 1 +13.9, Notre Dame
Offensive Rebounds	14.9	6 21.9, Syracuse		not kept	12.4, 10 19.3, Syracuse
Defensive Rebound	ls 27.3	2 28.1, Connecticut		not kept	29.9, 1 29.9, Notre Dame
Blocked Shots	4.1	8 5.4, West Virginia	97	8.2, Baylor	4.4, 6 5.3, West Virginia
Assists	19.7	2 20.7, Connecticut	2	20.7, Connecticut	20.9, 1 20.9, Notre Dame
Steals	14.2	1 14.2, Notre Dame	2	14.9, Oral Roberts	11.5, 3 13.3, Georgetown
Turnover Margin	+8.4	1 +8.4, Notre Dame		+11.36, Kentucky	+6.2, 2 +7.7, Georgetown
Turnover Average	16.2	not kept	84	11.9, St. Bonaventure	not kept
Assist/Turnover Ra		2 1.4, Connecticut		1.43, Connecticut	1.3, 1 1.3, Notre Dame
Personal Fouls	17.7	not kept	255		not kept
Won-Loss Percenta	ige .955	not kept	3	1.000, Baylor/Green Bay	not kept

Conference stats through Jan. 29 // NCAA stats through Jan. 29

bold = BIG EAST leader OR NCAA Top 25

336 Division I teams







2011-12 University of Notre Dame Women's Basketball Results

Overall Record: 21-1 (Home: 12-0, Away: 7-1, Neutral: 2-0); BIG EAST Conference Record: 8-0

2 p.m.

9 p.m.

	Notre	Dame	Highs	
--	-------	------	-------	--

ı											none Bann		
ı	Date	ND NR	Opp NR	Opponent	Time/Res	sult/Score	Streak	Record	Conf	Scorer	Rebounder	Assists	Attendance
ı	Nov. 11	2/2		(1) AKRON	W	81-61	W1	1-0		Diggins-21	Peters-8	Diggins-8	8,516
ı	Nov. 13	2/2		(1) INDIANA STATE	W	99-34	W2	2-0		McBride-16	Wright-11	Diggins-7	8,157
ı	Nov. 17	2/2		(1) HARTFORD	W	98-43	W3	3-0		Diggins-22	Peters-8	Diggins-6	8,292
ı	Nov. 20	2/2	1/1	(1) at Baylor CBSSN	L	81-94	L1	3-1		Novosel-28	Peters-8	Mallory-4	9,477
ı	Nov. 25	4/3		(2) vs. USC	W	80-58	W1	4-1		Diggins-22	Wright-8	Diggins-3	271
ı	Nov. 26	4/3	7/6	(2) vs. Duke	W	56-54	W2	5-1		Diggins-19	Diggins-8	Diggins-3	435
ı	Dec. 2	3/3		PENN	W	69-38	W3	6-1		Peters-16	McBride-9	Diggins-5	8,463
ı	Dec. 4	3/3		at Creighton	W	76-48	W4	7-1		Achonwa-20	Peters-9	Diggins-8	1,312
ı	Dec. 7	3/3		 MARQUETTE 	W	95-42	W5	8-1	1-0	McBride-19	Peters-10	Diggins-7	8,450
ı	Dec. 10	3/3	12/14	at Purdue ^{B™}	W	66-38	W6	9-1		Novosel-17	Peters-11	Diggins-7	8,992
ı	Dec. 18	3/3	8/7	KENTUCKYESPNU	W	92-83	W7	10-1		Novosel-23	Peters-13	Diggins-11	9,149 (s)
ı	Dec. 20	3/3		UCF	W	90-38	W8	11-1		Diggins-14	Achonwa-8	Turner-4	8,766
ı	Dec. 28	3/3		LONGWOOD	W	92-26	W9	12-1		Peters-19	Peters-10	Diggins-10	9,149 (s)
ı	Dec. 30	3/3		at Mercer	W	128-42	W10	13-1		Wright-24	Miller-11	Diggins-4	2,387
ı	Jan. 4	3/3		 at Seton Hall 	W	74-36	W11	14-1	2-0	two with 14	Peters-10	three with 3	637
ı	Jan. 7	3/3	2/2	 CONNECTICUT^{CBS} 	W	74-67 (ot)	W12	15-1	3-0	Diggins-22	McBride-12	Peters-5	9,149 (s)
ı	Jan. 10	2/2	18/17	 at Georgetown^{CBSSI} 	۷ W	80-60	W13	16-1	4-0	Diggins-22	Peters-8	Novosel-5	2,119
ı	Jan. 14	2/2		 at Cincinnati 	W	76-50	W14	17-1	5-0	Novosel-21	two with 7	Diggins-11	2,906
ı	Jan. 17	2/2		 PITTSBURGH 	W	120-44	W15	18-1	6-0	Peters-20	Achonwa-7	Diggins-9	8,600
ı	Jan. 21	2/2		 VILLANOVA 	W	76-43	W16	19-1	7-0	Diggins-20	three with 6	Diggins-4	9,149 (s)
ı	Jan. 23	2/2	7/9	TENNESSEEESPN2-BM	W	72-44	W17	20-1		Diggins-27	Peters-16	Peters-6	9,149 (s)
ı	Jan. 28	2/2		 at St. John's^{BETV} 	W	71-56	W18	21-1	8-0	Diggins-24	Peters-15	Diggins-6	1,808
ı	Jan. 31			 at Rutgers^{CBSSN} 		7 p.m.							
ı	Feb. 5			 DePAUL^{ESPNU} 		1 p.m.							
ı	Feb. 7			 at Syracuse 		7 p.m.							
ı	Feb. 12			 WEST VIRGINIA^{ESP} 	NU	3:30 p.m.							
	Feb. 14			 PROVIDENCE 		7 p.m.							
	Feb. 20			 at Louisville^{ESPN-BM} 		2 p.m.							

BIG EAST Championship (Hartford, Conn. - XL Center)

March 2	First Round	TBA
March 3	Second Round ^{BETV}	TBA
March 4	Quarterfinals ^{ESPNU}	TBA
March 5	Semifinals ^{ESPNU}	6/8 p.m.
March 6	Final ^{ESPN/ESPN2}	7 p.m.

NCAA Championship - First & Second Rounds (Notre Dame, Ind. - Purcell Pavilion)

March 18 First Round ESPN/ESPN2 Second Round ESPN/ESPN2 March 20 TBA

NCAA Regionals (Des Moines Iowa; Fresno, Calif.; Kingston, R.I.; Raleigh, N.C.)

• SOUTH FLORIDA

• at Connecticut^{ESPN2-BM}

Regional Semifinals ESPN/ESPN2 March 24-25 TBA Regional Final ESPN/ESPN2 March 26-27 TBA

NCAA Women's Final Four (Denver, Colo. - Pepsi Center)

April 1 National Semifinals ESPN TRA April 3 National Championship ESPN

= indicates BIG EAST Conference game

NR = national ranking (listed as Associated Press/ESPN-USA Today)

(s) = indicates sellout crowd

Feb. 25

Feb. 27

(1) = Preseason WNIT (played at campus sites)

(2) = Junkanoo Jam (Freeport, Bahamas - St. Georges High School) BM = Games to be televised live as part of ESPN's Big Monday package

CBSSN = Games to be televised live on CBS Sports Network (formerly CBS College Sports)

BIG EAST TV = Games to be televised live as part of BIG EAST Network (check local listings)

BTN = Game televised live on Big Ten Network

NOTE: All home games not scheduled for commercial TV will be webcast live at www.UND.com

Home games listed in ALL CAPS and played inside Purcell Pavilion at the Joyce Center (capacity 9,149) All times Eastern // Dates and times subject to change

2011-12 ATTENDANCE

Totals	Avg.	High
135,333	6,152	9,477 (11/20-Baylor)
104,989	8,749	9,149 (five times)
29,638	3,705	9,477 (11/20-Baylor)
706	353	435 (11/26-Duke)
	135,333 104,989 29,638	135,333 6,152 104,989 8,749 29,638 3,705







2011-12 Statistics

All G	ames: 21-1	(Home: 12-0.	, Away: 7-1	, Neutral: 2-0)
-------	------------	--------------	-------------	-----------------

Player	GP-GS	MinAvg.	FG-A	Pct.	3FG-A	Pct.	FT-A	Pct.	OR	DR	Tot.	Avg.	PF-DQ	Α	Т	В	S	Pts.	Avg.
Diggins, Skylar	22-22	617-28.0	130-246	.528	18-47	.383	95-114	.833	22	43	65	3.0	37-0	128	54	12	56	373	17.0
Novosel, Natalie	22-22	549-25.0	112-240	.467	21-50	.420	93-113	.823	26	54	80	3.6	36-1	47	47	8	25	338	15.4
Peters, Devereaux	22-22	480-21.8	112-192	.583	0-0	.000	42-64	.656	65	111	176	8.0	53-2	43	45	27	48	266	12.1
McBride, Kayla	22-20	571-26.0	101-196	.515	8-25	.320	48-56	.857	33	74	107	4.9	44-0	45	42	2	30	258	11.7
Achonwa, Natalie	19-1	307-16.2	61-105	.581	2-8	.250	33-50	.660	29	55	84	4.4	36-0	25	27	18	10	157	8.3
Mallory, Brittany	22-22	588-26.7	41-105	.390	20-61	.328	16-24	.667	6	50	56	2.5	41-0	50	39	5	50	118	5.4
Wright, Markisha	22-0	289-13.1	37-78	.474	0-0	.000	36-53	.679	27	40	67	3.0	23-0	11	17	7	8	110	5.0
Turner, Kaila	22-0	339-15.4	32-98	.327	17-58	.293	10-11	.909	4	26	30	1.4	37-0	29	14	1	19	91	4.1
Braker, Ariel	19-0	174-9.2	14-31	.452	0-0	.000	34-44	.773	27	29	56	2.9	16-0	7	18	9	10	62	3.3
Miller, Fraderica	20-1	306-15.3	18-42	.429	0-0	.000	12-18	.667	26	39	65	3.3	54-2	28	30	2	42	48	2.4
Holloway, Whitney	19-0	205-10.8	10-34	.294	1-7	.143	4-10	.400	5	20	25	1.3	12-0	21	19	0	15	25	1.3
Team									57	60	117	5.3			4				
Notre Dame	22	4425	668-1367	.489	87-256	.340	423-557	.759	327	601	928	42.2	389-5	434	356	91	313	1846	83.9
Opponents	22	4425	393-1161	.339	81-291	.278	232-383	.606	249	445	694	31.5	453-10	225	541	70	186	1099	50.0

BIG EAST Games: 8-0 (Home: 4-0, Away: 4-0)

		9 (, -	,	,														
Player	GP-GS	MinAvg.	FG-A	Pct.	3FG-A	Pct.	FT-A	Pct.	OR	DR	Tot.	Avg.	PF-DQ	Α	Т	В	S	Pts.	Avg.
Diggins, Skylar	8-8	235-29.4	45-90	.500	5-17	.294	39-46	.848	6	20	26	3.3	10-0	46	17	5	20	134	16.8
Novosel, Natalie	8-8	210-26.3	41-89	.461	8-16	.500	34-37	.919	9	25	34	4.3	13-0	22	16	3	5	124	15.5
Peters, Devereaux	8-8	198-24.8	44-71	.620	0-0	.000	22-30	.733	21	44	65	8.1	18-0	15	19	12	16	110	13.8
McBride, Kayla	8-7	204-25.5	34-68	.500	4-6	.667	21-23	.913	11	34	45	5.6	17-0	16	15	1	9	93	11.6
Achonwa, Natalie	8-1	130-16.3	24-41	.585	2-5	.400	6-10	.600	8	22	30	3.8	13-0	11	12	7	5	56	7.0
Mallory, Brittany	8-8	222-27.8	18-36	.500	7-20	.350	3-3	1.000	1	23	24	3.0	18-0	21	13	2	10	46	5.8
Braker, Ariel	6-0	54-9.0	10-14	.714	0-0	.000	12-16	.750	7	7	14	2.3	11-0	2	6	3	2	32	5.3
Turner, Kaila	8-0	110-13.8	12-33	.364	5-16	.313	2-2	1.000	1	8	9	1.1	17-0	8	4	0	3	31	3.9
Wright, Markisha	8-0	85-10.6	9-17	.529	0-0	.000	12-14	.857	7	14	21	2.6	2-0	5	6	2	5	30	3.8
Miller, Fraderica	7-0	114-16.3	3-11	.273	0-0	.000	1-1	1.000	7	12	19	2.7	15-0	11	14	0	13	7	1.0
Holloway, Whitney	7-0	63-9.0	1-8	.125	0-1	.000	1-4	.250	0	10	10	1.4	6-0	10	8	0	4	3	0.4
Team									21	20	41	5.1							
Notre Dame	8	1625	241-478	.504	31-81	.383	153-186	.823	99	239	338	42.2	140-0	167	130	35	92	666	83.2
Opponents	8	1625	146-425	.344	26-109	.239	80-135	.593	75	151	226	28.3	156-2	81	180	20	72	398	49.8

Notre Dame's Largest ...

Overall: 435 (vs. Duke, 11/26)

BIG EAST: N/A

All Games	ND	Opp
SCORING		
Points per game	83.9	50.0
Scoring margin	+33.9	
FIELD GOALS-ATT	668-1367	393-1161
Field goal pct	489	339
3 POINT FG-ATT	87-256	81-291
3-point FG pct	340	278
3-pt FG made per game	4.0	3.7
FREE THROWS-ATT	423-557	232-383
Free throw pct	759	606
F-Throws made per game	19.2	10.5
REBOUNDS	928	694
Rebounds per game	42.2	31.5
Rebounding margin	+10.7	
ASSISTS	434	225
Assists per game	19.7	10.2
TURNOVERS	356	541
Turnovers per game	16.2	24.6
Turnover margin	+8.4	
Assist/turnover ratio	1.2	0.4
STEALS	313	186
Steals per game	14.2	8.5
BLOCKS	91	70
Blocks per game	4.1	3.2

Score by Periods 1st 2nd OT Total

960 875 11 1846 504 591 4 1099

Note built 3 Largest III
LEAD
Overall: 86 (128-42 (0:31 - 2nd) at Mercer, 12/30)
BIG EAST: 78 (120-42 (0:36 - 2nd) vs. Pittsburgh, 1/17)
DEFICIT
Overall: 19 (90-71 (1:48 - 2nd) at Baylor, 11/20)
BIG EAST: 8, twice (MR: 53-45 (9:19 - 2nd) vs. Connecticut, 1/7)
MARGIN OF VICTORY
Overall: 86 (128-42 at Mercer, 12/30) (school record)
BIG EAST: 76 (120-44 vs. Pittsburgh, 1/17)
MARGIN OF DEFEAT
Overall: 13 (94-81 at Baylor, 11/20)
BIG EAST:
HALFTIME LEAD
Overall: 43 (58-15 vs. Indiana State, 11/13) (school record)
BIG EAST: 35 (54-19 vs. Pittsburgh, 1/17)
HALFTIME DEFICIT
Overall: 16 (36-20 vs. Duke, 11/26)
BIG EAST:
HOME CROWD
Overall: 9,149 (sellout), five times (MR: vs. Tennessee, 1/23)
BIG EAST: 9,149 (sellout), twice (MR: vs. Villanova, 1/21)
ROAD CROWD
Overall: 9,477 (at Baylor, 11/20)
BIG EAST: 2,906 (at Cincinnati, 1/14)
NEUTRAL CROWD

BIG EAST Games	ND	Opp
SCORING		
Points per game	83.2	49.8
Scoring margin	+33.4	
FIELD GOALS-ATT		146-425
Field goal pct	504	344
3 POINT FG-ATT		
3-point FG pct	383	239
3-pt FG made per game		
FREE THROWS-ATT		
Free throw pct		
F-Throws made per game		
REBOUNDS	338	226
Rebounds per game		
Rebounding margin	+13.9	
ASSISTS		81
Assists per game	20.9	10.1
TURNOVERS		
Turnovers per game	16.3	22.5
Turnover margin	+6.2	
Assist/turnover ratio		0.5
STEALS	92	72
Steals per game	11.5	9.0
BLOCKS		
Blocks per game	4.4	2.5
· -		
Score by Periods 1st	2nd OT T	<u>otal</u>

351 304 11 165 229 4

666

398



Notre Dame

Opponents

Notre Dame

Opponents





2011-12 Notre Dame Points-Rebounds-Assists

Opponent	Holloway	Diggins	Cable	Achonwa	Miller	Peters	Turner	Novosel	Mallory	McBride	Wright	Braker
(1) AKRON	0-0-2	21-2-8	DNP	DNP	4-1-2	10-8-4	2-1-2	13-3-1	2-2-2	15-7-1	12-7-2	2-2-0
(1) INDIANA STATE	5-1-0	14-1-7	DNP	DNP	10-6-3	14-4-3	5-0-2	10-2-6	8-1-0	16-1-2	14-11-2	3-5-0
(1) HARTFORD	6-2-1	22-0-6	DNP	DNP	1-3-2	7-8-2	6-3-4	20-2-0	12-3-1	14-7-3	6-2-0	4-4-2
(1) at #1 Baylor	DNP	27-4-3	DNP	0-4-0	1-6-0	6-8-2	0-0-0	28-5-1	2-4-4	13-4-0	4-0-1	DNP
(2) vs. USC	2-1-0	22-0-3	DNP	8-1-1	2-0-1	8-7-0	5-0-0	17-3-1	7-3-1	6-5-2	1-8-0	2-2-0
(2) vs. #7/6 Duke	DNP	19-8-3	DNP	0-7-0	0-2-0	4-2-0	0-1-0	15-4-0	6-4-1	12-1-1	0-2-0	0-0-0
PENN	2-2-0	8-2-5	DNP	7-7-0	0-2-0	16-6-2	0-5-1	14-0-2	2-4-0	10-9-3	7-2-0	3-2-0
at Creighton	1-1-1	8-0-8	DNP	20-4-1	DNP	10-9-2	0-0-5	17-4-1	3-2-4	9-2-2	4-4-0	4-2-0
MARQUETTE	0-4-4	17-3-7	DNP	6-1-1	2-2-3	9-10-1	8-2-3	11-3-3	11-2-3	19-4-1	6-3-2	6-3-1
at #12/14 Purdue	0-2-0	9-6-7	DNP	11-6-2	3-2-2	16-11-0	2-3-0	17-5-3	2-2-2	6-4-3	0-0-0	0-0-0
#8/7 KENTUCKY	0-0-0	16-2-11	DNP	15-5-2	0-2-0	13-13-2	2-0-1	23-7-1	6-4-2	17-3-3	0-0-0	0-0-0
UCF	4-1-2	14-4-2	DNP	12-8-2	2-4-1	11-7-1	13-2-4	12-2-3	7-1-3	11-6-3	0-1-0	4-7-1
LONGWOOD	2-2-2	11-5-10	DNP	8-5-1	10-5-3	19-10-2	8-3-1	11-3-2	3-0-4	8-6-1	8-4-0	4-9-0
at Mercer	0-3-3	21-0-4	DNP	13-4-2	8-11-2	6-2-2	17-3-1	13-5-1	11-1-3	11-1-0	24-4-1	4-8-2
at Seton Hall	1-1-1	14-2-3	DNP	7-4-1	0-3-2	8-10-1	3-4-1	13-3-2	5-5-3	14-2-3	5-2-1	4-2-0
• #2/2 CONNECTICUT	DNP	22-2-2	DNP	4-4-3	DNP	9-7-5	0-0-0	20-5-3	9-3-1	10-12-4	0-3-0	DNP
at #18/17 Georgetown	0-0-0	22-3-4	DNP	7-7-1	2-0-0	10-8-1	0-0-1	21-7-5	2-3-4	16-7-2	0-0-0	DNP
at Cincinnati	0-2-2	4-7-11	DNP	8-1-1	0-1-2	17-6-2	4-0-0	21-4-1	2-3-0	7-1-2	6-7-0	7-2-0
• PITTSBURGH	2-3-3	11-4-9	DNP	19-7-3	3-6-3	20-3-1	14-2-3	13-4-4	11-3-4	11-2-0	11-4-2	5-2-1
VILLANOVA	0-0-0	20-3-4	DNP	1-3-1	0-6-1	19-6-2	2-1-0	10-3-2	4-2-3	8-6-2	2-2-0	10-5-0
#7/9 TENNESSEE	0-0-0	27-5-5	DNP	7-3-3	0-2-1	16-16-6	0-0-0	4-1-3	1-1-2	17-6-5	0-1-0	0-1-0
at St. John's	0-0-0	24-2-6	DNP	4-3-0	0-1-0	18-15-2	0-0-0	15-5-2	2-3-3	8-11-2	0-0-0	0-0-0

[•] at Rutgers

^{1 =} Preseason WNIT (campus sites) // 2 = Junkanoo Jam (Freeport, Bahamas)

Sta	arting Lineup	S				
	Opponent	F	G	G	G	G
N11	AKRON	Peters	McBride	Diggins	Mallory	Novosel
N13	INDIANA STATE	Peters	McBride	Diggins	Mallory	Novosel
N17	HARTFORD	Peters	McBride	Diggins	Mallory	Novosel
N20	at #1 Baylor	Peters	McBride	Diggins	Mallory	Novosel
N25	vs. USC	Peters	McBride	Diggins	Mallory	Novosel
N26	vs. #7/6 Duke	Peters	McBride	Diggins	Mallory	Novosel
D2	PENN	Peters	McBride	Diggins	Mallory	Novosel
D4	at Creighton	Peters	McBride	Diggins	Mallory	Novosel
D7	MARQUETTE	Peters	McBride	Diggins	Mallory	Novosel
D10	at #12/14 Purdue	Peters	McBride	Diggins	Mallory	Novosel
D18	#8/7 KENTUCKY	Peters	McBride	Diggins	Mallory	Novosel
D20	UCF	Peters	McBride	Diggins	Mallory	Novosel
D28	LONGWOOD	Peters	McBride	Diggins	Mallory	Novosel
D30	at Mercer	Peters	Miller	Diggins	Mallory	Novosel
J4	at Seton Hall	Peters	McBride	Diggins	Mallory	Novosel
J7	#2 CONNECTICUT	Peters	Achonwa (F)	Diggins	Mallory	Novosel
J10	at #18/17 Georgetown	Peters	McBride	Diggins	Mallory	Novosel
J14	at Cincinnati	Peters	McBride	Diggins	Mallory	Novosel
J17	PITTSBURGH	Peters	McBride	Diggins	Mallory	Novosel
J21	VILLANOVA	Peters	McBride	Diggins	Mallory	Novosel
J23	#7/9 TENNESSEE	Peters	McBride	Diggins	Mallory	Novosel
J28	at St. John's	Peters	McBride	Diggins	Mallory	Novosel

Date	Opponent	Paint	OffTO	2ndCh	FBreak	Bench
N11	AKRON	52/28	50/15	22/14	10/8	20/20
N13	INDIANA STATE	52/8	51/2	18/3	22/0	37/6
N17	HARTFORD	44/12	41/9	12/12	6/2	23/15
N20	at #1 Baylor	40/52	16/14	9/21	4/4	5/32
N25	vs. USC	40/10	24/8	5/6	10/2	20/12
N26	vs. #7/6 Duke	28/26	11/8	14/12	8/0	0/15
D2	PENN	42/22	34/6	25/11	8/0	19/22
D4	at Creighton	46/14	32/8	8/9	10/2	29/16
D7	MARQUETTE	52/16	46/10	4/10	16/0	28/5
D10	at #12/14 Purdue	30/12	26/12	13/6	*	16/17
D18	#8/7 KENTUCKY	52/38	21/27	22/21	10/2	17/14
D20	UCF	44/22	41/18	21/6	10/2	35/6
D28	LONGWOOD	58/10	42/10	25/8	16/2	40/11
D30	at Mercer	60/10	55/4	15/3	18/2	69/15
J4	at Seton Hall	30/14	19/13	10/3	4/7	20/11
J7	#2 CONNECTICUT	36/34	29/16	8/10	8/14	10/9
J10	at #18/17 Georgetown	34/26	12/15	7/13	4/3	9/11
J14	at Cincinnati	40/24	20/7	9/6	6/15	25/13
J17	PITTSBURGH	68/30	45/4	22/1	8/0	54/15
J21	VILLANOVA	46/30	32/10	17/9	10/0	15/12
J23	#7/9 TENNESSEE	48/20	26/13	11/8	12/2	7/14
J28	at St. John's	42/24	17/20	15/9	14/2	4/15



[•] DePAUL

[•] at Syracuse

[•] WEST VIRGINIA

[•] PROVIDENCE

[•] at Louisville

[•] SOUTH FLORIDA • at Connecticut

Games started in **boldface** // home games in ALL CAPS // • = BIG EAST game





2011-12 Single Game Highs & Lows

Team Superlatives

NOTRE DAME HIGH	NOTRE DAME LOW	CATEGORY	OPPONENT HIGH	OPPONENT LOW
128 at Mercer (12/30/11)	56 vs. Duke (11/26/11)	Points/Game	94 by Baylor (11/20/11)	26 by Longwood (12/28/11)
72 (1st) at Mercer (12/30/11)	20 (1st) vs. Duke (11/26/11)	Points/Half	47 (1st/2nd) by Baylor (11/20/11)	11 (1st) by Creighton (12/4/11)
48 vs. Pittsburgh (1/17/12)	18 vs. Duke (11/26/11)	Field Goals Made	31, twice (MR: by Kentucky, 12/18/11)	11, twice (MR: by Longwood, 12/28/11)
87 vs. Longwood (12/28/11)	44 at Georgetown (1/10/12)	Field Goal Attempts	72 by Georgetown (1/10/12)	36 by Indiana State (11/13/11)
.702 at Mercer (12/30/11)	.327 vs. Duke (11/26/11)	FG Percentage	.470 by Baylor (11/20/11)	.239 by Longwood (12/28/11)
9 vs. Pittsburgh (1/17/12)	0 vs. Villanova (1/21/12)	3-Point FG Made	8 by Akron (11/11/11)	0 by Pittsburgh (1/17/12)
21 vs. Longwood (12/28/11)	5 vs. Villanova (1/21/12)	3-Point FG Attempts	23, twice (MR: by Georgetown, 1/10/12)	8, twice (MR: by Tennessee, 1/23/12)
.571, twice (MR: vs. Hartford, 11/17/11)	.000 vs. Villanova (1/21/12)	3-Point FG Percentage	.500, twice (MR: by USC, 11/25/11)	.000 by Pittsburgh (1/17/12)
43 at Mercer (12/30/11)	7 vs. Tennessee (1/23/12)	Free Throws Made	29 by Baylor (11/20/11)	2, twice (MR: by Villanova, 1/21/12)
52 at Mercer (12/30/11)	11 vs. Tennessee (1/23/12)	Free Throw Attempts	38 by Baylor (11/20/11)	6, three times (MR: by Villanova, 1/21/12)
.895 at Creighton (12/4/11)	.593 vs. UCF (12/20/11)	FT Percentage	.833 by Penn (12/2/11)	.222 by Hartford (11/17/11)
58 vs. Longwood (12/28/11)	32 at Creighton (12/4/11)	Rebounds	52 by Baylor (11/20/11)	17 by Pittsburgh (1/17/12)
33 vs. Pittsburgh (1/17/12)	5 vs. Duke (11/26/11)	Assists	18 by Baylor (11/20/11)	4 by Seton Hall (1/4/12)
29 vs. Akron (11/11/11)	4 at Georgetown (1/10/12)	Steals	14 by Akron (11/11/11)	4, five times (MR: by Pittsburgh, 1/17/12)
9, twice (MR: at St. John's, 1/28/12)	0 vs. USC (11/25/11)	Blocked Shots	9 by Duke (11/26/11)	0, twice (MR: by UCF, 12/20/11)
27 vs. Akron (11/11/11)	9, twice (MR: vs. Villanova, 1/21/12)	Turnovers	46 by Akron (11/11/11)	12 by Georgetown (1/10/12)
30 at Baylor (11/20/11)	8 vs. Longwood (12/28/11)	Fouls	37 by Mercer (12/30/11)	12 by Longwood (12/28/11)

Individual Superlatives

	NOTRE DAME	OPPONENT
Points Scored	28 by Natalie Novosel at Baylor (11/20/11)	32 by Brittney Griner of Baylor (11/20/11)
Field Goals Made	10, twice (MR: by Skylar Diggins vs. Tennessee, 1/23/12)	14 by Brittney Griner of Baylor (11/20/11)
Field Goal Attempts	20, three times (MR: by Natalie Novosel vs. Connecticut, 1/7/12)	19 by Bria Hartley of Connecticut (1/7/12)
Highest FG Percentage (min. 5 made)	1.000 (8-8) by Skylar Diggins at Mercer (12/30/11)	.778 (14-18) by Brittney Griner of Baylor (11/20/11)
3-Point Field Goals Made	5 by Skylar Diggins vs. Tennessee (1/23/12)	3, three times (MR: by Ally Jensen of Creighton, 12/4/11)
3-Point Field Goal Attempts	9 by Kaila Turner vs. Longwood (12/28/11)	11 by Sugar Rodgers of Georgetown (1/10/12)
3-Point FG Percentage (min. 2 made)	1.000 (4-4) by Brittany Mallory vs. Hartford (11/17/11)	1.000 (2-2), twice (MR: by Ry'van Buchanan of Mercer, 12/30/11)
Free Throws Made	11, twice (MR: by Natalie Novosel vs. USC, 11/25/11)	12 by Odyssey Sims of Baylor (11/20/11)
Free Throw Attempts	15 by Natalie Novosel at Baylor (11/20/11)	14 by Odyssey Sims of Baylor (11/20/11)
Free Throw Percentage (min. 3 made)	1.000 (8-8) by Natalie Novosel vs. Kentucky (12/18/11)	1.000 (4-4), three times (MR: by Marquel Davis of Pittsburgh, 1/17/12)
Rebounds	16 by Devereaux Peters vs. Tennessee (1/23/12)	14 by Brittney Griner of Baylor (11/20/11)
Assists	11, twice (MR: by Skylar Diggins at Cincinnati, 1/14/12)	6, three times (MR: Bria Hartley of Connecticut, 1/7/12)
Steals	7 by Fraderica Miller vs. Akron (11/11/11)	6 by Odyssey Sims of Baylor (11/20/11)
Blocked Shots	5 by Devereaux Peters at St. John's (1/28/12)	7 by Elizabeth Williams of Duke (11/26/11)
Turnovers	8 by Natalie Novosel vs. Kentucky (12/18/11)	10 by Crystal Smith of Longwood (12/28/11)
Minutes Played	42 by Skylar Diggins vs. Connecticut (1/7/12)	45 by Bria Hartley of Connecticut (1/7/12)







2011-12 Game-By-Game Team Statistics

D-4-	0	VA / /1	0		erall		oint	FT A	D-4	Rebs.	DE DO		τ0	_	_	400	-
	Opponent	W/L	Score	FG-A	Pct.	FG-A	Pct.	FT-A	Pct.	Off-Def-Tot			TO	В	S	1-2-OT	To 8
N11	NOTRE DAME AKRON	h1W	81-61	33-74 23-56	.446 .411	2-12 8-23	.167 .348	13-21 7-11	.619 .636	19-19-38 17-27-44	18-0 20-1	24 16	27 46		29 14	44-37 30-31	6
N13	NOTRE DAME	h1W	99-34	36-62	.581	8-14	.571	19-28	.679	15-19-34	13-0	25	11		25	58-41	(
NIO	INDIANA STATE	TIIVV	99-34	30-62 11-36	.306	6-14 4-13	.308	8-10	.800	6-17-23	22-0	25 9	36	2	25 4	15-19	3
N17	NOTRE DAME	h1W	98-43	32-57	.561	8-14	.571	26-35	.743	14-23-37	15-0	21	14		15	50-48	- 5
IN I /	HARTFORD	TIIVV	96-43	32-37 17-43	.395	5-14 5-10	.500	∠6-35 4-18	.743	9-15-24	25-1	10	30	3	9	20-23	2
N20	NOTRE DAME	611	01.04	28-72	.389		.167	22-28	.786	17-20-37	30-2	11	17	3	9	36-45	
N2U		a1L	81-94	28-72 31-66	.389 .470	3-18 3-9	.333	22-28	.763	20-32-52	30-2 19-0	18	17			36-45 47-47	ç
NOE	at #1/1 Baylor NOTRE DAME	n2W	80-58	25-58	.431	3-15	.200	27-33	.818	10-28-38	22-0	9	11		13 11		- 8
N25	vs. USC	∏∠VV	80-38	25-56 17-51	.333	3-13 7-14	.500	27-33 17-26	.654	9-26-35	23-0	6	21	2	4	42-38 30-28	
N26	NOTRE DAME	n2W	56-54	18-55	.327	3-12	.250	17-26	.654	12-27-39	21-1	5	12	2	8	20-36	5
INZ0	vs. #7/6 Duke	II∠VV	30-34	18-56	.321	2-10	.200	16-24	.667	15-32-47	22-0	7	15	9	4	20-36 36-18	į
D2	NOTRE DAME	hW	69-38	25-66	.379	1-12	.083	18-26	.692	21-28-49	13-0	13	12		15	40-29	
D2	PENN	IIVV	09-30	15-52	.288	3-16	.188	5-6	.833	10-24-34	22-1	10	23	6	4	40-29 15-23	3
D4	NOTRE DAME	aW	76-48	29-53	.547	1-7	.143	17-19	.895	8-24-32	17-0	24	15		15	41-35	- 7
D4	at Creighton	avv	70-40	29-55 16-43	.372	5-14	.357	11-18	.611	10-18-28	17-0	12	25	0	7	11-37	2
D7	NOTRE DAME	hW	95-42	37-64	.578	7-13	.538	14-17	.824	11-29-40	22-0	29	22		18	51-44	
וט	MARQUETTE	1100	33-42	13-44	.295	2-11	.182	14-17	.560	11-17-28	19-0	6	37		12	23-19	2
D10	NOTRE DAME	aW	66-38	27-62	.435	1-9	.111	11-14	.786	15-32-47	19-1	19	21	3		36-30	
טוט	at #12/14 Purdue	avv	00-36	13-54	.433	1-10	.100	11-14	.611	12-20-32	14-0	5	24		10	17-21	(
D18	NOTRE DAME	hW	92-83	32-62	.516	3-8	.375	25-36	.694	21-23-44	23-1	22	22	7	6	46-46	- (
סוס	#8/7 KENTUCKY	IIVV	92-03	31-70	.443	3-6 4-11	.364	17-23	.739	20-16-36	27-1	13	19	2		40-40	8
D20	NOTRE DAME	hW	90-38	34-65	.523	6-12	.500	16-27	.593	22-24-46	14-0	22	17		18	51-39	- (
D20	UCF	TIVV	90-36	34-63 14-49	.523 .286	1-12	.083	9-15	.600	13-15-28	21-0	9	25	0		16-22	:
D28	NOTRE DAME	hW	00.06	38-87	.437	7-21	.333	9-15	.600	30-28-58	8-0	26	10		26	45-47	- (
D26	LONGWOOD	TIVV	92-26	36-67 11-46	.239	7-21 2-11	.333 .182	9-15 2-6	.333	9-23-32	12-0	20 8	33	8	∠6 6	45-47 14-12	2
D30	NOTRE DAME	٥١٨/	128-42	40-57	.702	5-9	.556	43-52	.827	13-34-47	20-0	21	18		19	72-56	12
DSU	at Mercer	aW	126-42	40-57 13-53	.702	7-21	.333	43-52 9-19	.62 <i>1</i> .474	9-9-18	20-0 37-4	9	28	2	7	72-56 30-12	14
14		-14/	74.00												9		-
J4	NOTRE DAME at Seton Hall	aW	74-36	24-46 12-43	.522 .279	6-11 2-14	.545 .143	20-25 10-20	.800 .500	10-31-41 5-13-18	17-0 22-1	18 4	21 19	1 3	13	49-25 16-20	3
J7	NOTRE DAME	hW	74-67 (OT)	24-67	.358	3-11	.273	23-29	.793	12-31-43	15-0	18	20		14	31-32-11	7
01	#2/2 CONNECTICUT	1100	74-07 (01)	24-59	.407	7-18	.389	12-20	.600	9-34-43	23-1	17	27	2		31-32-11	6
J10	NOTRE DAME	aW	80-60	25-44	.568	2-9	.222	28-32	.875	6-34-40	23-0	18	18	5	4	37-43	
010	at #18/17 Georgetown	avv	00-00	20-72	.278	5-23	.217	15-25	.600	22-14-36	24-0	12	12	1	9	16-44	6
J14	NOTRE DAME	aW	76-50	29-61	.475	2-8	.250	16-20	.800	14-23-37	18-0	21	12		12	42-34	-
014	at Cincinnati	avv	70-30	19-50	.380	3-8	.375	9-16	.563	11-19-30	16-0	11	22	3	7	21-29	5
J17	NOTRE DAME	hW	120-44	48-74	.649	9-17	.529	15-18	.833	15-31-46	14-0	33	9		14	54-66	12
017	PITTSBURGH	1144	120 44	17-48	.354	0-10	.000	10-13	.769	3-14-17	17-0	6	26	1	4	19-25	4
J21	NOTRE DAME	hW	76-43	26-58	.448	0-5	.000	24-29	.828	17-25-42	15-0	15	9		10	44-32	7
021	VILLANOVA	1100	70-43	19-47	.404	3-15	.200	2-6	.333	7-18-25	18-0	14	20	2	6	16-27	2
J23	NOTRE DAME	hW	72-44	30-59	.508	5-12	.417	7-11	.636	11-33-44	16-0	25	19		11	28-44	-
020	#7/9 TENNESSEE	1100	72-44	17-61	.279	3-12	.375	7-11	.438	15-20-35	16-0	12	19	4	8	18-26	2
J28	NOTRE DAME	aW	71-56	28-64	.438	2-7	.286	13-16		14-35-49	16-0	15	19			43-28	-
020	at St. John's	avv	71-30	22-62	.355	4-10	.400	8-10	.800	7-22-29	17-0	11	17		9	23-33	5
J31	NOTRE DAME				.000	1 10	. 100	0 10	.000	, 22 20						20 00	
001	at Rutgers																
F5	NOTRE DAME																
1 5	DePAUL																
F7	NOTRE DAME																
. ,	at Syracuse																
F12	NOTRE DAME																
	WEST VIRGINIA																
F14	NOTRE DAME																
	PROVIDENCE																
F20	NOTRE DAME																
. 20	at Louisville																
F25	NOTRE DAME																
1 20	SOUTH FLORIDA																
F27	NOTRE DAME																
. 41	at Connecticut																







Miscellaneous Notre Dame Statistics

Natalie Novosel
Devereaux Peters

Markisha Wright

Natalie Achonwa

Brittany Mallory

Fraderica Miller

Ariel Braker

Kaila Turner

Kaila Turner

Kayla McBride

Miscellan	eous
LEADING SCORER	
Skylar Diggins	11 (38)
Natalie Novosel	4 (19)
Kayla McBride	3 (6)
Devereaux Peters	3 (16)
Natalie Achonwa	1 (2)
Markisha Wright	1
Brittany Mallory	0 (4)
LEADING REBOUNDE	R
Devereaux Peters	13 (48)
Kayla McBride	3 (4)
Markisha Wright	3
Natalie Achonwa	2 (9)
Skylar Diggins	2 (6)
Fraderica Miller	2 (3)
Natalie Novosel	0 (2)
Ariel Braker	0 (1)

Skylar Diggins	17 (54)
Brittany Mallory	2 (13)
Devereaux Peters	2 (4)
Kayla McBride	1 (2)
Natalie Novosel	1 (12)
Kaila Turner	1 (2)
Natalie Achonwa	0 (1)

GAMES STARTED

Skylar Diggins	22 (90)
Brittany Mallory	22 (62)
Natalie Novosel	22 (65)
Devereaux Peters	22 (64)
Kayla McBride	20 (24)
Natalie Achonwa	1 (1)
Fraderica Miller	1 (1)

CHARGES TAKEN Opponents 22 Notre Dame 27

Natalie Achonwa	9 (12)
Natalie Novosel	7 (12)
Brittany Mallory	4 (15)
Devereaux Peters	2 (6)
Kaila Turner	2 (3)
Markisha Wright	2
Skylar Diggins	1 (7)

20-POINT SCORING	GAMES
Opponents	4
Notre Dame	18
Skylar Diggins	9 (27
Natalie Novosel	6 (13
Natalia Achanya	1 /1

Skylar Diggins	9 (27)
Natalie Novosel	6 (13)
Natalie Achonwa	1 (1)
Devereaux Peters	1 (5)
Markisha Wright	1
Brittany Mallory	0 (2)
Kayla McBride	0 (1)

30-POINT SCORING GAMES	
Opponents	1
Notre Dame	0

LECHNICAL FOOLS	
Opponents	2
Notre Dame	0
FOUR-POINT PLAYS	
Opponents	0
Notre Dame	0
THREE-POINT PLAYS	
Opponents	17
Notre Dame	47
Skylar Diggins	11
Kayla McBride	8

ND'S FIRST SUBSTITUTION	
Natalie Achonwa	1
Fraderica Miller	7
Markisha Wright	Ę

BENCH POINTS

Opponents	306 (13.9 pp)g.)
Notre Dame	503 (22.9 pp	g.)

SHOT CLOCK VIOLATIONS FORCED	
Opponents	
Notre Dame	1

JUMP BALLS CONT	ROLLED
Opponents	(
Notre Dame	14

Devereaux Peters	14/23	(.609)	١

FIRST SCORE	
Opponents	5
Notre Dame	17
Skylar Diggins	6

Skylar Diggins	6
Natalie Novosel	5
Brittany Mallory	2
Kayla McBride	2
Devereaux Peters	2

RUNS OF 10-0 OR BETTER Opponents Notre Dame

LARGEST HALFTIME LEAD 43, 58-15 vs. Indiana State

(11/13/11) (school record)

LARGEST HALFTIME DEFICIT 16, 36-20 vs. Duke (11/26/11)

LARGEST LEAD

86, 128-42 (0:31 - 2nd) at Merce	r
(12/30/11)	

LARGEST DEFICIT

19, 90-71 (1:48 - 2nd) at Baylor (11/20/11)

LARGEST WIN

86, 128-42 at Mercer (12/30/11) (school record)

LARGEST DEFEAT

5

4

3

2

13, 94-81 at Baylor (11/20/11)

MOST CONSECUTIVE PTS

27 (20:00 - 1st to 12:33 - 1st) vs. Longwood (12/28/11)

MOST CONSECUTIVE OPP PTS

9 (6:03 - 1st to 4:54 - 1st) by Kentucky (12/18/11)

LONGEST WINNING STREAK 18 (11/25-present)

LONGEST LOSING STREAK

1 (11/20)

LARGEST HOME CROWD 9,149 (*sellout*), five times (MR: vs. Tennessee, 1/23/12)

LARGEST ROAD CROWD

9,477 at Baylor (11/20/11)

LARGEST NEUTRAL CROWD

435 vs. Duke (11/26/11)

NOTE: totals may not add up to games played due to ties ... figures in parentheses by player totals are career totals (charges taken first tracked in '08-09)

Double-Figure Points		
	2011-12	Career
Natalie Achonwa	6	19
Ariel Braker	1	2
Skylar Diggins	18	74
Brittany Mallory	4	29 22 3
Kayla McBride	15	22
Fraderica Miller	2	3
Natalie Novosel	21	68 59
Devereaux Peters	14	59
Kaila Turner	3	5
Markisha Wright	4	4

Double-Figure Rebounds/Assists

	2011-12	Career
Natalie Achonwa	0	2
Skylar Diggins	3*	2/4*
Brittany Mallory	0	1*
Kayla McBride	2	2
Fraderica Miller	1	2
Devereaux Peters	7	20
Markisha Wright	1	1
* - assists		

5-5-5 Games (aka "Stat Sheet Stuffers")

	2011-12	Career
Skylar Diggins	7	24
Brittany Mallory	0	5
Kayla McBride	1	1
Natalie Novosel	1	4
Devereaux Peters	3	9
Fraderica Miller	1	1
Kaila Turner	0	1
NOTE: At least 5 in three of		categories (points,
rebounds, assists, steals or b	locks)	

Double-Doubles

	2011-12	Career
Natalie Achonwa	0	1
Skylar Diggins	2	4
16 pts., 11 asst. v	s. Kentucky, 12/1	8
11 pts., 10 asst. v	s. Longwood, 12/	/28
Brittany Mallory	0	1
Kayla McBride	1	1
10 pts., 12 rebs.	vs. Connecticut, 1	/7
Devereaux Peters	5	16
16 pts., 11 rebs. a	at Purdue, 12/10	
	vs. Kentucky, 12/1	
19 pts., 10 rebs.	vs. Longwood, 12,	/28
16 pts., 16 rebs.	vs. Tennessee, 1/2	23
18 pts., 15 rebs.	at St. John's, 1/28	
Markisha Wright	1	1
14 pts., 11 rebs.	vs. Indiana State,	11/13

Clutch Free Throws (final 5 min. + 0T)

	FI"FIA	ru.
Fraderica Miller	7-8	.875
Natalie Novosel	19-23	.826
Kayla McBride	7-9	.778
Devereaux Peters	3-4	.750
Ariel Braker	18-26	.692
Skylar Diggins	11-16	.688
Markisha Wright	13-20	.650
Natalie Achonwa	4-8	.500
Brittany Mallory	1-2	.500
Kaila Turner	1-2	.500
Whitney Holloway	0-2	.000
'11-12 Team Totals	84-120	.700



fighting irish women's basketball 2011-12



The Last Time Notre Dame...

SCORING

Player scored 25 points: Skylar Diggins (27) vs. Tennessee, 1/23/12

Player scored 30 points: Skylar Diggins (31) vs. Vermont, 3/23/10

Player scored 35 points: Charel Allen (35) vs. Oklahoma, 3/25/08 (@ West Lafayette, Ind.)

Player scored 40 points: Ruth Riley (41) at Providence, 1/30/99

Player came off bench and scored 20 points: Markisha Wright (24) at Mercer, 12/30/11

Two players scored 20 points: Skylar Diggins (22) and Natalie Novosel (21) at Georgetown, 1/10/12 Three players scored 20 points: Danielle Green (28), Sheila McMillen (26), Ruth Riley (23) vs. West

Virginia, 1/7/99 Two players scored 25 points: Natalie Novosel (28) and Skylar Diggins (27) at Baylor, 11/20/11

Player scored 25 points/3 consecutive games: Charel Allen (25 vs. DePaul, 2/11/07; 25 at Villanova, 2/13/07; 26 at Providence, 2/17/07)

None in double figures: at Seton Hall, 2/8/04

One in double figures: Skylar Diggins (10) at Connecticut, 3/8/10

Six in double figures: see eight in double figures Seven in double figures: see eight in double figures

Eight in double figures: Devereaux Peters (20), Natalie Achonwa (19), Kaila Turner (14), Natalie Novosel (13), Skylar Diggins (11), Brittany Mallory (11), Kayla McBride (11) and Markisha Wright (11) vs. Pittsburgh, 1/17/12

ND scored 50 points/half: see 60 points/half ND scored 55 points/half: see 60 points/half

ND scored 60 points/half: 66 (2nd half) vs. Pittsburgh, 1/17/12 ND scored 100 points/game: 120 vs. Pittsburgh, 1/17/12 ND scored 100 points/road game: 128 at Mercer, 12/30/11 ND scored 100 points/BIG EAST game: 120 vs. Pittsburgh, 1/17/12

ND scored fewer than 15 points/half: 11 (1st half) at West Virginia, 1/13/08 ND scored fewer than 20 points/half: 19 (1st half) at Connecticut, 1/16/10

ND scored fewer than 50 points/game: 44 at Connecticut, 3/8/10

FIELD GOAL SHOOTING

Player made every shot from the field (min. 7): Skylar Diggins (8-8) at Mercer, 12/30/11

ND shot 55 percent/game: see 60 percent/game

ND shot 55 percent/consecutive games: 58.1 (36-62) vs. Indiana State, 11/13/11; and 56.1 (32-

ND shot 60 percent/game: 64.9 (48-74) vs. Pittsburgh, 1/17/12

ND shot 65 percent/game: see 70 percent/game

ND shot 70 percent/game: 70.2 (40-57) at Mercer, 12/30/11

ND shot below 25 percent/game: 24.5 (13-53) at West Virginia, 1/13/08 ND shot below 30 percent/game: 26.9 (18-67) at Connecticut, 1/16/10

ND shot below 35 percent/game: 32.7 (18-55) vs. Duke, 11/26/11 (@ Freeport, Bahamas)

ND shot below 35 percent/game and won: see below 35 percent/game

ND shot 55 percent/half: see 65 percent/half ND shot 60 percent/half: see 65 percent/half

ND shot 65 percent/half: 67.9 (19-28), 2nd half vs. Tennessee, 1/23/12

ND shot 70 percent/half: 80.0 (24-30), 1st half at Mercer, 12/30/11

ND shot 55 percent/both halves: 60.5 (23-38) and 69.4 (25-36) vs. Pittsburgh, 1/17/12 ND shot below 25 percent/half: 23.1 (6-26), 1st half vs. Duke, 11/26/11 (@ Freeport, Bahamas)

ND shot below 30 percent/half: see below 25 percent/half

THREE-POINT SHOOTING

Player made 4 three-pointers/half: Brittany Mallory (1st half) vs. Hartford, 11/17/11

Player made 5 three-pointers/half: Kellie Watson (1st half) vs. Michigan State, 11/29/08 Player made 5 three-pointers: Skylar Diggins vs. Tennessee, 1/23/12

Player made 6 three-pointers: Brittany Mallory vs. Oklahoma, 3/26/11 (@ Dayton, Ohio)

Player made 7 three-pointers: Alicia Ratay at Providence, 2/16/03

Player made 8 three-pointers: Sheila McMillen vs. St. John's, 2/28/98 (@ Piscataway, N.J.)

Player attempted 10 three-pointers: Brittany Mallory vs. Oklahoma, 3/26/11 (@ Dayton, Ohio)

ND made 10 three-pointers: 10 at Syracuse, 1/30/10 ND did not make a three-pointer: vs. Villanova, 1/21/12

ND attempted 20 three-pointers: 21 vs. Longwood, 12/28/11

ND shot 60 percent 3FG (min. 5 att.): 60.0 (3-5) vs. Seton Hall, 2/8/11

Player made 10 for 10 or better: 12-12 by Charel Allen vs. Oklahoma, 3/25/08 @ West Lafayette, Ind.)

ND shot 90 percent (min. 10 att.): 91.7 (11-12) vs. Evansville, 11/19/08

ND shot below 50 percent (min. 10 att.): 33.3 (4-12) vs. Cincinnati, 1/31/09

ND made 30 free throws: 43 (attempted 52) at Mercer, 12/30/11

ND made fewer than five FTs: 2 (attempted 2) vs. Connecticut, 3/8/10 (@ Hartford, Conn.)

ND attempted 40 free throws: 52 (made 43) at Mercer, 12/30/11

ND attempted fewer than 5 FTs: 2 (made 2) vs. Connecticut, 3/8/10 (@ Hartford, Conn.)

Player had 15 rebounds: Devereaux Peters (15) at St. John's, 1/28/12

Player had 20 rebounds: Heidi Bunek (20) at DePaul, 1/20/88

Two players had double-figure rebounds: Devereaux Peters (15) and Kayla McBride (11) at St. John's, 1/28/12

Three players had double-figure rebounds: Katryna Gaither (14), Beth Morgan (11) and Carey Poor (10) at Michigan State, 12/21/95

ND had 60 rebounds: 66 vs. Southeast Missouri State, 1/2/11

ND had 20 offensive rebounds: see 30 offensive rebounds

ND had 25 offensive rebounds: see 30 offensive rebounds

ND had 30 offensive rebounds: 30 vs. Longwood, 12/28/11

DOUBLE-DOUBLES

Points & rebounds: Devereaux Peters (18/15) at St. John's, 1/28/12

Points & rebounds/consecutive games: Devereaux Peters (16/16) vs. Tennessee, 1/23/12; (18/15) at St. John's, 1/28/12

Points & rebounds/3 consecutive games: Jacqueline Batteast (17/11) vs. Missouri State, 3/21/04; (27/12) vs. Middle Tennessee, 3/23/04; (22/12) vs. Penn State, 3/27/04 (@ Hartford, Conn.)

Points & rebounds/4 consecutive games: Jacqueline Batteast (14/11) vs. Virginia Tech. 1/10/04: (23/11) vs. Connecticut, 1/13/04; (22/10) at West Virginia, 1/17/04; (12/10) at Syracuse, 1/21/04 Points & rebounds/5 consecutive games: Jacqueline Batteast (20/10) vs. Western Michigan,

12/12/01; (11/12) vs. Marguette, 12/22/01; (23/10) at Rice, 12/28/01; (25/14) vs. DePaul, 12/31/01; (12/13) at Miami (Fla.), 1/2/02

Points & assists: Skylar Diggins (11/10) vs. Longwood, 12/28/11

Points & assists/consecutive games: Niele Ivey (12/10) at Valparaiso, 11/17/00; (14/11) vs. Arizona, 11/20/00 Two players had double-doubles: Devereaux Peters (19p/10r) and Skylar Diggins (11p/10a) vs.

Three players had double-doubles: Crystal Erwin (14p/10r), Megan Duffy (14p/10a) and Jacqueline Batteast (10p/10r) vs. St. John's, 1/26/05

15 points and 15 rebounds: Devereaux Peters (18/15) at St. John's, 1/28/12

20 points and 10 rebounds: Devereaux Peters (21/11) vs. Texas A&M, 4/5/11 (@ Indianapolis, Ind.)

20 points and 20 rebounds: Heidi Bunek (25/20) at DePaul, 1/20/88

TRIPLE-DOUBLES (only two in school history)

Points, rebounds, assists: Sara Liebscher (17p/12r/10a) vs. Detroit, 2/15/90

Points, assists, steals: Mary Gavin (11p/14a/10s) vs. Marquette, 1/31/87

Player had 10 assists: Skylar Diggins (11) at Cincinnati, 1/14/12

Player had 10 assists/consecutive games: Megan Duffy (11 vs. Rutgers, 1/23/05; 10 vs. St. John's, 1/26/05)

Player had 15 assists: Mary Gavin (17) at Marquette, 2/28/87

ND had 30 assists: 33 vs. Pittsburgh, 1/17/12

ND had fewer than 10 assists: 5 vs. Duke, 11/26/11 (@ Freeport, Bahamas) ND had fewer than 5 assists: 3 vs. Villanova, 3/8/09 (@ Hartford, Conn.)

BLOCKED SHOTS

Player blocked 5 shots: Devereaux Peters at St. John's, 1/28/12

Player blocked 6 shots: Devereaux Peters vs. Louisville, 3/6/11 (@ Hartford, Conn.)

Player blocked 10 shots: Amanda Barksdale (11) vs. Boston College, 2/10/02

ND blocked 10 shots: 10 at St. John's, 2/16/10 ND blocked 15 shots: 16 vs. Boston College, 2/10/02

ND blocked 0 shots: vs. USC, 11/25/11 (@ Freeport, Bahamas)

Player had 7 steals: Fraderica Miller vs. Akron, 11/11/11

Player had 8 steals: Ashley Barlow vs. Cincinnati, 1/31/09

ND had 20 steals: 26 vs. Longwood, 12/28/11

ND committed 25 or more: 27 vs. Akron, 11/11/11

ND committed 25 or more and won: see 25 or more ND committed 30 or more: 30 at West Virginia, 2/22/11

ND committed 10 or fewer: 9 vs. Villanova, 1/21/12

ND committed 10 or fewer/consecutive games: 9 vs. Pittsburgh, 1/17/12; 9 vs. Villanova, 1/21/12

ND committed 5 or fewer: 3 at Maryland, 11/16/07

Led ND in points/rebounds/assists: Skylar Diggins (19p/8r/3a) vs. Duke, 11/26/11 (@ Freeport, Bahamas) Hit "final minute" game-winning shot: Natalie Novosel (FG/0:00) vs. Duke, 11/26/11 (@ Freeport, Bahamas) Four-point play: Ashley Barlow (0:08.4, 1st half) at Syracuse, 1/30/10

Made shot from midcourt or beyond: Breona Gray (48 feet at 0:00, 1st half) at Seton Hall, 1/2/07 Played every minute: Melissa Lechlitner (40) vs. St. John's, 1/17/09

Played more than 40 minutes: Skylar Diggins (42) & Natalie Novosel (41) vs. Connecticut, 1/7/12 ND rallied from 10-point deficit to win: see rallied from 15-point deficit to win

ND rallied from 15-point deficit to win: trailed vs. Duke, 20-38 (19:15 - 2nd); won 56-54, 11/26/11 (@ Freeport, Bahamas) ND scored 20 straight points: 22-0 run at Mercer, 12/30/11

ND scored 25 straight points: 27-0 run vs. Longwood, 12/28/11

ND scored 30 straight points: 36-0 run vs. Southeast Missouri State, 1/2/11

ND played an OT game: vs. Connecticut (W, 74-67), 1/7/12 ND played two overtimes: vs. UCLA (L, 86-83), 11/18/10

ND won an OT game: see played an OT game

ND won an OT game at home: see played an OT game

ND won an OT game on the road: at Bowling Green (86-84), 12/5/07 ND lost an OT game: see played two overtimes

Played the No. 1 team in the AP poll: lost at Baylor (94-81), 11/20/11

Played the No. 1 team in the ESPN/USA Today/WBCA poll: see played No. 1 team in AP poll

Defeated top-10 opponent: vs. #7/9 Tennessee (72-44), 1/23/12

Defeated top-10 opponent at home: see defeated top-10 opponent Defeated top-10 opponent on the road: at #9/10 Connecticut (65-59), 1/30/05

Defeated top-10 opponent by double digits: vs. #7/9 Tennessee (72-44), 1/23/12



The Last Time An Opponent...

Player scored 25 points: Bria Hartley (25), Connecticut, 1/7/12

Player scored 30 points: Brittney Griner (32) at Baylor, 11/20/11

Player scored 35 points: Maya Moore (36), Connecticut, 4/3/11 (@ Indianapolis, Ind.)

Two players scored 20 points: see two scored 25 points

Three players scored 20 points: Angela Simpson (37), Bridgette Williams (24) and Stephanie Shaw (22), Northwestern State, 3/24/95 (@ Amarillo, Texas)

Two players scored 25 points: Brittney Griner (32) and Odyssey Sims (25) at Baylor, 11/20/11

None in double figures: Longwood, 12/28/11 (Brittanni Billups - 8 pts)

One in double figures: Meighan Simmons (13), Tennessee, 1/23/12

Five in double figures: Brittney Griner (21), Brooklyn Pope (20), Kimetria Hayden (14), Odyssey Sims (11) and Melissa Jones (10) at Baylor, 12/1/10

Six in double figures: Jannon Roland (21), Danielle McCulley (14), Jennifer Jacoby (12), Stacey Lovelace (12), Nicole Erickson (11) and Shannon Lindsey (11), Purdue, 11/30/94

Scored 50 points/half: 50 (2nd half), San Diego State, 11/26/09 (@ St. Thomas, U.S. Virgin Islands)

Scored 55 points/half: see 60 points/half

Scored 60 points/half: 63 (2nd half), Northwestern State, 3/24/95 (@ Amarillo, Texas)

Scored 100 points/game: 106, Connecticut, 12/8/98

Scored 100 points/non-conference game: 103, Northwestern State, 3/24/95 (@ Amarillo, Texas)

Scored fewer than 15 points/half: 12 (2nd half) at Mercer, 12/30/11 Scored fewer than 20 points/half: 18 (1st half), Tennessee, 1/23/12 Scored fewer than 40 points/game: 36 at Seton Hall, 1/4/12

FIELD GOAL SHOOTING

Shot 50 percent/game: 54.7 (29-53), Texas A&M, 4/5/11 (@ Indianapolis, Ind.) Shot 55 percent/game: 55.6 (30-54), Connecticut, 3/1/10 Shot 60 percent/game: 60.0 (30-50), DePaul, 1/22/08
Shot below 25 percent/game: 24.5 (13-53) at Mercer, 12/30/11
Shot below 30 percent/game: 27.9 (17-61), Tennessee, 1/23/12 Shot 50 percent/half: 50.0 (12-24), 2nd half, Villanova, 1/21/12 Shot 55 percent/half: 56.5 (13-23), 2nd half at Creighton, 12/4/11

Shot 60 percent/half: see 65 percent/half

Shot 65 percent/half: 68.2 (15-22), 2nd half by Texas A&M, 4/5/11 (@ Indianapolis, Ind.)

Shot 70 percent/half: 70.0 (14-20), 2nd half by New Hampshire, 11/12/10 Shot 50 percent/both halves: 53.3 (16-30) and 56.5 (13-23) at Connecticut, 2/19/11 Shot below 20 percent/half: 18.4 (7-38), 1st half at Georgetown, 1/10/12

Shot below 25 percent/half: 20.0 (7-35), 1st half by Tennessee, 1/23/12

Shot below 30 percent/half: see below 25 percent/half

Shot below 30 percent/both halves: 27.3 (6-22) and 28.6 (6-21) at Seton Hall, 1/4/12

THREE-POINT SHOOTING

Player made 5 three-pointers: Maya Moore, Connecticut, 4/3/11 (@ Indianapolis, Ind.)

Player made 6 three-pointers: Anne Boese, IPFW, 12/8/09 Player made 7 three-pointers: Angie Bjorklund, Tennessee, 1/5/08

Player attempted 10 three-pointers: Sugar Rodgers (11) at Georgetown, 1/10/12

Made 10 three-pointers: 11 by IPFW, 12/8/09 Did not make a three-pointer: Pittsburgh, 1/17/12

Shot 50 percent 3FG (min. 5 att.): 50.0 (7-14) by USC, 11/25/11 (@ Freeport, Bahamas) Shot 60 percent 3FG (min. 5 att.): 61.5 (8-13) by Temple, 3/21/11 (@ Salt Lake City, Utah)

FREE THROW SHOOTING

Player made 10 free throws: Odyssey Sims (12) at Baylor, 11/20/11

Player made 15 free throws: Nok Duany (15) at Georgetown, 2/23/02

Player attempted 15 free throws: Candace Parker (17), Tennessee, 3/30/08 (@ Oklahoma City,

Player made 10 for 10 or better: Kelly Faris (10-10), Connecticut, 1/8/11

Shot 90 percent (min. 10 att.): 96.3 (26-27), Connecticut, 1/8/11

Shot below 50 percent (min. 10 att.): 43.8 (7-16), Tennessee, 1/23/12

Made 30 free throws: 32 (attempted 37) by Illinois, 11/24/98 Made fewer than five FTs: 2 (attempted 6), Villanova, 1/21/12 Attempted 40 free throws: 45 (made 28) at South Florida, 1/13/07

Attempted fewer than 5 FTs: 2 (made 1), Southeast Missouri State, 1/2/11

Player had 15 rebounds: Michelle Harrison (16) at Utah, 3/19/11

Player had 20 rebounds: Wendy Scholtens (20) at Vanderbilt, 1/8/89

Two players had double-figure rebounds: Brittney Griner (14) and Destiny Williams (13) at Baylor,

Three players had double-figure rebounds: Aurora Adams (16), Brenda McCunn (11) and Paula Langseth (10), Hawaii, 3/22/81 (@ Anchorage, Alaska)

Had 50 or more rebounds: 52 at Baylor, 11/20/11

Out-rebounded ND by 10 or more: 15 at Baylor, 11/20/11 (BU 52, ND 37)

DOUBLE-DOUBLES

Points & rebounds: Elizabeth Williams (16/13), Duke, 11/26/11 (@ Freeport, Bahamas)

Points & assists: Liad Suez-Karni (14/10), Villanova, 2/7/06

Two players had double-doubles: Brittney Griner (32/14) and Destiny Williams (15/13) at Baylor,

Three players had double-doubles: Mary Raese (24p/10r), Mary Westerwelle (11p/10r) and Netra McGrew (10p/10a), Idaho, 3/21/86 (@ Amarillo, Texas)

15 points and 15 rebounds: Tina Charles (16/17), Connecticut, 3/8/10 (@ Hartford, Conn.)

20 points and 10 rebounds: Brittney Griner (32/14) at Baylor, 11/20/11 20 points and 20 rebounds: Wendy Scholtens (29/20) at Vanderbilt, 1/8/89

TRIPLE-DOUBLES

Points, rebounds, assists: Liad Suez-Karni (14p/10r/10a), Villanova, 2/7/06 Points, rebounds, steals: Diana Vines (23p/11r/12s) at DePaul, 1/24/89

Player had 10 assists: Ketia Swanier (11), Connecticut, 1/27/08 Player had 15 assists: Veronica Pettry (16) at Loyola-Chicago, 2/18/89 Had 25 assists: 27, Connecticut, 3/2/99 (@ Piscataway, N.J.) Had 30 assists: 30 at Loyola-Chicago, 2/18/89 Had fewer than 10 assists: 6, Pittsburgh, 1/17/12

BLOCKED SHOTS

Player blocked 5 shots: Elizabeth Williams (7), Duke, 11/26/11 (@ Freeport, Bahamas)

Blocked 10 shots: see blocked 15 shots Blocked 15 shots: 16 at Connecticut, 1/27/07 Blocked 0 shots: UCF, 12/20/11

Player had 5 steals: Odyssey Sims (6) and Terran Condrey (5) at Baylor, 11/20/11

Player had 7 steals: Courtnay Pilypaitis, Vermont, 3/23/10 Player had 10 steals: Katie Smrcka-Duffy, Georgetown, 1/29/00 Had 15 steals: 15, Louisville, 3/6/11 (@ Hartford, Conn.)

Had 20 steals: 24, Georgetown, 1/29/00

TURNOVERS

Player committed 10 turnovers: Crystal Smith (10), Longwood, 12/28/11 Committed 20 turnovers or more and won: 24 at DePaul, 2/26/11 Committed 25 turnovers or more: 26, Pittsburgh, 1/17/12 Committed 30 turnovers or more: 33, Longwood, 12/28/11 Committed 35 turnovers or more: 37, Marquette, 12/7/11 Committed 40 turnovers or more: 46, Akron, 11/11/11 Committed 5 turnovers or fewer: 5 at Villanova, 1/25/03

MISCELLANEOUS

Led team in points/rebounds/assists: Ashlee Anderson (14p/3r/2a), Pittsburgh, 1/17/12 Hit "final minute" game-winning shot: Felicia Chester (layup/0:05.9) at DePaul, 2/26/11 Played every minute: Bria Hartley (40), Connecticut, 4/3/11 (@ Indianapolis, Ind.)

Played more than 40 minutes: Bria Hartley (45-), Connecticut, 1/7/12 Rallied from 10-point deficit to win: Villanova, 3/8/09 (ND led 15-5 with 9:18 left in 1st half, VU

won 58-47) (@ Hartford, Conn.)

Led ND by 10 or more at halftime: see led by 15 or more

Committed 10 turnovers or fewer: 10, Georgetown, 2/20/10

Led ND by 15 or more at halftime: 16 by Duke (36-20), 11/26/11 (@ Freeport, Bahamas) Led ND by 25 or more points: 30 by Connecticut (71-41 at 2:58 of 2nd half), 3/1/10

SCORING MARGINS — The Last Time...

ND won by 30-plus points: 33 - at ND 76, Villanova 43, 1/21/12

ND won by 30-plus points at home: see 30

ND won by 30-plus points on the road: 38- ND 74, at Seton Hall 36, 1/4/12

ND won by 40-plus points: see 70

ND won by 50-plus points: see 70 ND won by 60-plus points: see 70

ND won by **70-plus points:** 76 — at ND 120, Pittsburgh 44, 1/17/12

ND lost by 10-19 points: 13 — at Baylor 94, ND 81, 11/20/11

ND lost by 10-19 points at home: 10 — Rutgers 78, at ND 68, 1/27/09

ND lost by 10-19 points on the road: see 10-19

ND lost by 20-29 points: 21 - at Connecticut 78, ND 57, 2/19/11 ND lost by 20-29 points at home: 25 — Connecticut 76, at ND 51, 3/1/10

ND lost by 20-29 points on the road: see 20-29

ND lost by 30-plus points: 39 — at Tennessee 89, ND 50, 3/17/02





2011-12 Box Scores

GAME

#2 Notre Dame 81, Akron 61
Preseason WNIT — First Round
November 11, 2011
Purcell Pavilion (Notre Dame, Ind.)

Akron	(61)

Player	min	fg-a	3fg-a	ft-a	reb	ast	pf	tp
Tecca	26	5-10	0-0	3-3	8	2	4	13
Young	25	4-8	2-6	0-1	5	3	3	10
Cassell	18	2-8	2-4	0-0	4	0	1	6
Lubergh	28	2-4	1-2	0-0	4	0	1	5
Ruper	32	2-8	2-7	1-2	6	3	1	7
Williams	22	2-4	1-2	2-2	3	4	2	7
Stubbs	10	1-3	0-0	0-1	2	0	5	2
Mushington	20	2-6	0-1	1-2	2	3	3	5
King	19	3-5	0-1	0-0	3	1	0	6
Team					7			
Totals	200	23-56	8-23	7-11	44	16	20	61

Notre Dame (81)

ITOLIC DUI	10	٠,						
Player	min	fg-a	3fg-a	ft-a	reb	ast	pf	tp
Peters	28	5-9	0-0	0-2	8	4	3	10
Diggins	33	7-14	1-3	6-8	2	8	2	21
Novosel	25	5-14	0-3	3-6	3	1	2	13
Mallory	22	1-4	0-2	0-0	2	2	1	2
McBride	23	6-11	1-1	2-3	7	1	2	15
Holloway	8	0-1	0-1	0-0	0	2	0	0
Miller	16	2-3	0-0	0-0	1	2	4	4
Turner	20	1-5	0-2	0-0	1	2	1	2
Wright	19	5-10	0-0	2-2	7	2	2	12
Braker	6	1-3	0-0	0-0	2	0	1	2
Team					5			
Totals	200	33-74	2-12	13-21	38	24	18	81
Akron	:	30 31	_	61				

Akron 30 31 - 61 Notre Dame 44 37 - 81

FG Pct: Akron 41.1, Notre Dame 44.6. <u>3-PT FG Pct</u>: Akron 34.8, Notre Dame 16.7. FT Pct: Akron 63.6, Notre Dame 61.9. <u>Turnovers</u>: Akron 46, Notre Dame 27. <u>Blocked Shots</u>: Akron 14 (Tecca, Cassell, Stubbs 3), Notre Dame 29 (Miller 7). <u>Attendance</u>: 8,516.

NOTES: Notre Dame improves to 27-8 (.771) all-time in season openers, including a 22-3 (.880) record in the 25-year Muffet McGraw era ... the Fighting Irish have won 17 consecutive season openers, matching up exactly with their membership in the BIG EAST Conference ... the Fighting Irish move to 74-16 (.822) all-time against schools from the state of Ohio, including a 38-7 (.844) record at Purcell Pavilion and an active 18-game home winning streak against Ohio schools, stretching back to March 1993 ... Notre Dame improves to 36-14 (.720) against the current Mid-American Conference membership and extends its winning streak against MAC opponents to 19 games ... the Fighting Irish have a 22-4 (.846) record against the MAC at Purcell Pavilion, as well as a 21-5 (.808) mark in the McGraw era and 13-1 (.929) home record vs. the MAC since McGraw came to Notre Dame in 1987-88 ... for the third time in four Preseason WNIT appearances, Notre Dame opened at home against a MAC opponent, having won all three times (66-41 vs. Kent State in 1996; 98-50 vs. Miami-Ohio in 2007) ... the Fighting Irish hopponent in school history behind the 49 giveaways by New Hampshire in last year's season opener (Nov. 12, 2010 at Purcell Pavilion), and 48 turnovers by SIU-Edwardsville on Jan. 11, 1980 (in DeKalb, III). ... the 29 Notre Dame steals set a new Preseason WNIT record

... the 29 Notre Dame steals set a new Preseason WNII record (previous: 20 by Northwestern State vs. Arkansas in 1995) and tied for second in school history (record: 36 in last year's win over New Hampshire) ... Fraderica Miller had a career-high seven steals (previous was five on four occasions, the last vs. Southeast Missouri State on Jan. 2, 2011 at Purcell Pavilion), the most by a Notre Dame player in a single game since Natalie Novosel had seven steals in the win over New Hampshire ... Kayla McBride registered a career-high seven rebounds (previous was six on four occasions, the last on Jan. 12, 2011, vs. Louisville at Purcell Pavillon) and a career-best four steals (previous was three on two occasions, the last on Nov. 26, 2010, vs. IUPUI at Purcell Pavillon) ... Skylar Diggins dished out a game-high eight assists, the most by a Notre Dame player in a season opener since Nov. 18, 2005, when Megan Duffy had eight assists in a 55-45 win over Michigan at Purcell Pavilion (a game better known for being McGraw's 500th career victory).

2 GAMIE

#2 Notre Dame 99, Indiana State 34
Preseason WNIT — Quarterfinal
November 13, 2011
Purcell Pavilion (Notre Dame, Ind.)

Indiana State (34)

<u>Player</u>	min	fg-a	3fg-a	ft-a	reb	ast	pf	tp
Thomas	31	2-2	0-0	3-4	5	1	2	7
Oyer	21	0-3	0-1	0-0	0	1	4	0
Zurek	16	0-0	0-0	3-4	4	4	0	3
Schoen	32	1-4	1-4	2-2	1	0	3	5
Munn	27	5-13	3-6	0-0	3	0	4	13
Valley	23	1-7	0-1	0-0	0	2	4	2
Gunning	2	0-0	0-0	0-0	0	0	0	0
Mattox	22	1-4	0-1	0-0	2	1	3	2
Rademache	r 14	0-1	0-0	0-0	1	0	2	0
Franklin	12	1-2	0-0	0-0	1	0	0	2
Team					6			
Totale	200	11_36	4-13	8 ₋ 10	23	۵	22	24

Notre Dame (99)

Player	min	fg-a	3fg-a	ft-a	reb	ast	pf	tp
Peters	16	6-9	0-0	2-2	4	3	2	14
Diggins	20	6-9	1-1	1-1	1	7	1	14
Novosel	21	3-10	1-3	3-4	2	6	0	10
Mallory	14	2-3	2-2	2-2	1	0	1	8
McBride	20	6-7	2-2	2-2	1	2	2	16
Holloway	22	2-6	1-3	0-0	1	0	3	5
Miller	20	4-5	0-0	2-4	6	3	3	10
Turner	21	1-4	1-3	2-2	0	2	0	5
Wright	29	6-9	0-0	2-7	11	2	1	14
Braker	17	0-0	0-0	3-4	5	0	0	3
Team					2			
Totals	200	36-62	8-14	19-28	34	25	13	99

Indiana State 15 19 - 34 Notre Dame 58 41 - 99

FG Pct: Indiana State 30.6, Notre Dame 58.1. 3-PT FG Pct: Indiana State 30.8, Notre Dame 57.1. FT Pct: Indiana State 80.0, Notre Dame 67.9. Turnovers: Indiana State 36, Notre Dame 11. Blocked Shots: Indiana State 2, Notre Dame 4 (Wright, Braker 2). Steals: Indiana State 4 (Schoen, Munn 2), Notre Dame 25 (Peters, Diggins 6). Attendance: 8,157.

NOTES: Notre Dame's 25 steals are second-most in a Preseason WNIT game, topped only by the 29 Fighting Irish thefts recorded two days earlier vs. Akron ... the Fighting Irish set a school record with their 43-point halftime lead (previous: 53-12 vs. New Hampshire on Nov. 12, 2010) ... Notre Dame has advanced to the semifinals of the Preseason WNIT for the fourth time in as many appearances (also 1996, 2004 and 2007) ... Notre Dame's 65-point margin of victory is the fourth-largest in school history, and third 65-point win in less than a calendar year ... the Fighting Irish scored 58 points in the first half, tying for the third-most points in one half in school history (and matching the second-most in the first half of a game) — Notre Dame last scored that many points in a half on Nov. 15, 2009, with a similar 58-point first half in a 102-54 win over visiting Arkansas-Pine Bluff ... the Fighting Irish had six double-figure scorers for the first time since they also had six in last year's Seton Hall win (Feb. 8, 2011) ... Notre Dame is 27-2 (.931) against the current Missouri Valley Conference alignment (18-1 in the 25-year Muffet McGraw era); notre Dame also has won nine consecutive games overall and 13 in a row at home against MVC teams ... Indiana State was the 21st differentin-state opponent the Fighting Irish have faced, with Notre Dame rising to 122-32 (.792) against other Indiana schools and a 61-11 (.847) record at home and an active 17-game winning streak against the Hoosier State ... ISU is the eighth of the other nine NCAA Division I schools in Indiana that Notre Dame has played, with the lone exception being Ball State ... Natalie Novosel became the 29th player in school history to score 1,000 points, passing the milestone on a pair of free throws with 14:20 remaining ... Markisha Wright registered her first career double-double (14 points/11 rebounds) in her second college game, the earliest a Fighting Irish rookie has posted a double-double in her career since Nov. 13, 2006, when Ashley Barlow chal

GAME

#2 Notre Dame 98, Hartford 43
Preseason WNIT — Semifinal
November 17, 2011
Purcell Pavilion (Notre Dame, Ind.)

Hartford (43)

Player	min	fg-a	3fg-a	ft-a	reb	ast	pf	tp
Doherty	22	4-11	0-1	0-6	2	3	2	8
Smith	21	1-2	0-0	0-0	3	1	3	2
Elliott	31	3-7	2-4	1-2	2	3	4	9
Hall	18	1-3	0-0	2-4	3	0	5	4
Bepko	24	2-3	1-1	0-0	0	0	3	5
Clark	17	0-1	0-0	0-2	3	0	2	0
Gilbert	20	2-4	0-0	0-0	5	1	4	4
Bultron	9	0-3	0-2	1-2	0	0	1	1
Englert	17	2-3	1-1	0-0	1	2	0	5
Moore	21	2-6	1-1	0-2	1	0	1	5
Team					4			
Totale	200	17-43	5-10	4-18	24	10	25	43

Notre Dame (98)

HOUG DU	100	"						
Player	min	fg-a	3fg-a	ft-a	reb	ast	pf	tp
Peters	18	1-6	0-0	5-8	8	2	2	7
Diggins	23	9-14	0-2	4-4	0	6	2	22
Novosel	22	6-7	2-2	6-6	2	0	1	20
Mallory	26	4-4	4-4	0-0	3	1	1	12
McBride	24	6-9	0-1	2-3	7	3	0	14
Holloway	14	2-3	0-1	2-2	2	1	0	6
Miller	19	0-0	0-0	1-2	3	2	4	1
Turner	22	2-6	2-4	0-0	3	4	3	6
Wright	22	1-6	0-0	4-6	2	0	1	6
Braker	10	1-2	0-0	2-4	4	2	1	4
Team					3			
Totals	200	32-57	8-14	26-35	37	21	15	98

Hartford 20 23 - 43 Notre Dame 50 48 - 98

FG Pct: Hartford 39.5, Notre Dame 56.1. 3-PT FG Pct: Hartford 50.0, Notre Dame 57.1. FT Pct: Hartford 22.2, Notre Dame 74.3. Turnovers: Hartford 30, Notre Dame 14. Blocked Shots: Hartford 3 (Clark 2), Notre Dame 4 (Novosel 2). Steals: Hartford 9 (Doherty 5), Notre Dame 15 (Diggins 4). Attendance: 8,292.

NOTES: Notre Dame advances to the Preseason WNIT championship game for the second time in four tournament appearances, having won the 2004 crown ... this marks the eighth time in the 17-year history of the tournament that a BIG EAST team has reached the Preseason WNIT final, with DePaul the most recent league school to advance that far in 2010 (BIG EAST teams are 4-3 in the Preseason WNIT championship game after the Blue Demons' 67-58 loss at Purdue last year) ... for the first time in the 35-year history of Fighting Irish women's basketball, Notre Dame scored at least 98 points in consecutive games ... the combined 197 points in the past two games are the most scored by the Fighting Irish in a two-game span since Nov. 19-23, 2008, when they piled up 198 points in a home win over Evansville (96-61) and aroad victory at Boston College (102-54) ... Notre Dame registered consecutive wins by at least 55 points for the first time in school history ... Brittany Mallory is the eighth Notre Dame player to go perfect from the three-point line (min. four attempts), and first since Nov. 22, 2000, when current Fighting Irish assistant coach Niele Ivey knocked down all four of her long-distance tries in an 83-56 victory at No. 19/RV Wisconsin in the Coaches vs. Cancer Challenge ... Mallory is fourth Notre Dame player to go 4-for-4 or better on three-pointers at Purcell Pavilion, and the first since Dec. 8, 1998, when Sheila McMillen set an arena record by going 5-for-5 in a 106-81 loss to Connecticut ... the Fighting Irish held their opponent without a double-figure scorer for the first time since Jan. 23, 2011, in a 69-36 win over No. RV/23 St. John's at Purcell Pavilion ... Notre Dame had at least four double-digit scorers for the third time in as many games this year, improving to 37-4 in such outings during the past three seasons (2009-10 to present) ... the Fighting Irish have won 29 of their last 32 regular-season tournament games, and rise to 12-2 all-time in the Preseason WNIT, including a 10-0 record at home ... Notre Dame is 49-7 (.875) against first-time opponents since joining the BIG EAST in 1995-96, including a 29-3 (.906) mark against new foes since the start of the 2000-01 season ... the Fighting Irish have won 26 consecutive home games against first-time opponents dating back to January 1996 ... the victory was No. 559 of head coach Muffet McGraw's career, giving her sole possession of third place on the Notre Dame all-time coaching wins list (for all sports), passing baseball coach Jake Kline (558 from 1934-75) ... prior to the game, a banner was raised at Purcell Pavilion to recognize McGraw's induction into the Women's Basketball Hall of Fame in June 2011.





2011-12 Box Scores



#1 Baylor 94, #2 Notre Dame 81 Preseason WNIT — Championship November 20, 2011 Ferrell Center (Waco, Texas)

Notre Dame (81)

Player	min	fg-a	3fg-a	ft-a	reb	ast	pf	tp
Peters	26	3-10	0-0	0-0	8	2	4	6
Diggins	36	9-20	1-3	8-9	4	3	4	27
Novosel	35	8-18	1-5	11-15	5	1	5	28
Mallory	32	1-6	0-5	0-0	4	4	4	2
McBride	27	6-13	1-3	0-0	4	0	3	13
Achonwa	12	0-2	0-1	0-0	4	0	2	0
Miller	16	0-1	0-0	1-2	6	0	5	1
Turner	3	0-1	0-1	0-0	0	0	1	0
Wright	13	1-1	0-0	2-2	0	1	2	4
Team					2			
Totals	200	28-72	3-18	22-28	37	11	30	81

Baylor (94)

Baylor

Daylor (34)								
Player	min	fg-a	3fg-a	ft-a	reb	ast	pf	tp
Williams	29	5-10	0-0	5-9	13	1	2	15
Pope	13	1-7	0-0	2-4	8	1	2	4
Griner	40-	14-18	0-0	4-5	14	0	2	32
Hayden	37	2-10	1-3	4-4	6	1	2	9
Madden	12	1-1	0-0	0-0	0	3	3	2
Sims	38	6-15	1-3	12-14	0	6	4	25
Robertson	0+	0-0	0-0	0-0	0	0	0	0
Condrey	31	2-5	1-3	2-2	6	6	3	7
Agbuke	0+	0-0	0-0	0-0	0	0	0	0
Field	0+	0-0	0-0	0-0	0	0	0	0
Palmer	0+	0-0	0-0	0-0	0	0	1	0
Team					5			
Totals	200	31-66	3-9	29-38	52	18	19	94
Notre Dame		36 45	_	81				

FG Pct: Notre Dame 38.9, Baylor 47.0. 3-PT FG Pct: Notre Dame 16.7, Baylor 33.3. FT Pct: Notre Dame 78.6, Baylor 76.3. Turnovers: Notre Dame 17, Baylor 17. Blocked Shots: Notre Dame 3 (Peters 2), Baylor 5 (Griner 5). Steals: Notre Dame 9 (Mallory, McBride 2), Baylor 13 (Sims 6). Technical Foul: Sims (BU). Attendance: 9,477.

NOTES: Notre Dame finished the Preseason WNIT with a record-setting 78 steals, easily smashing the old mark of 58 steals set by Rutgers in 1998 ... the Fighting Irish lost for only the fourth time in their last 33 regular-season tournament games, with three of those four defeats coming away from home in the Preseason WNIT against opponents ranked in the top three (also 72-59 vs. No. 3/2 Tennessee in 1996 semifinals at Ruston, 1a.; 75-59 at No. 3 Maryland in 2007 semifinals) ... the Fighting Irish are 1-2 all-time in "1-vs-2" matchups, having previously split a pair of contests with Connecticut in 2000-01 (lost to No. 2 UConn, 78-76 in BIG EAST final; won 90-75 vs. No. 1 UConn in NCAA national semifinals at St. Louis) ... Notre Dame falls to 8-9 against the current Big 12 alignment, with it last five losses to Big 12 teams coming by 13 points or fewer ... the BIG EAST now is 4-4 all-time in Preseason WNIT title games, with Notre Dame going 1-1 in hose contests (the Fighting Irish won the 2004 championship, 66-62 over No. 10/9 Ohio State) ... the home team now has won 10 of the past 11 Preseason WNIT championship games won 10 of the past 11 Preseason WIIT championship games won 10 of the past 11 Preseason WIIT championship games win at Rutgers ... Notre Dame had two players score at least 25 points in the same game for the first time since Feb. 19, 2000, when Alicia Ratay and Ruth Riley each scored 26 points in a 78-74 overtime win at Rutgers ... Notre Dame's 81 points tied for the 10th-most points scored in a loss in school history, and most by the Fighting Irish in a regulation defeat since Dec. 8, 1998 (a 106-81 loss to Connecticut) ... for only the sixth time in 162 games since joining the BIG EAST Conference 17 seasons ago (1995-96), and only the second time in 35 games during the past three seasons (2009-10 to present), Notre Dame lost when scoring at least 80 points ... the Fighting Irish were whistled for 30 fouls, tying for ninth-most in school history, and most in a regulation game since Dec. 8, 1997, w



#4/3 Notre Dame 80, USC 58

Junkanoo Jam — Freeport Division

November 25, 2011

St. Georges High School (Freeport, Bahamas)

USC (58)								
<u>Player</u>	min	fg-a	3fg-a	ft-a	reb	ast	pf	tp
Marinacci	23	1-3	0-0	0-0	5	0	1	ż
Harberts	18	1-5	0-0	1-2	1	0	4	3
Gilbreath, B.	24	2-5	1-1	6-12	2	1	4	11
Gemelos	36	3-11	1-2	6-8	8	1	1	13
Corral	32	6-12	3-6	2-2	1	2	1	17
Bradley	9	3-3	2-2	0-0	2	0	2	8
Cook	10	0-3	0-2	2-2	0	1	2	2
Gilbreath, S.	14	0-2	0-1	0-0	1	1	2	0
Vaioletama	20	1-5	0-0	0-0	4	0	3	2
Southall	14	0-2	0-0	0-0	4	0	3	0
Team					7			
Totale	200	17_51	7-14	17-26	25	6	23	58

Notre	Dame ((80
Diamer	:	

Notre Dame

I TO LIC DUI	110 100	"						
Player	min	fg-a	3fg-a	ft-a	reb	ast	pf	tp
Peters	13	4-5	0-0	0-0	7	0	3	8
Diggins	30	7-14	1-3	7-7	0	3	2	22
Novosel	23	3-10	0-2	11-14	3	1	3	17
Mallory	33	1-2	1-2	4-4	3	1	1	7
McBride	32	2-10	0-4	2-2	5	2	3	6
Holloway	4	1-3	0-0	0-0	1	0	0	2
Achonwa	19	4-6	0-0	0-0	1	1	3	8
Miller	6	1-2	0-0	0-0	0	1	2	2
Turner	20	2-5	1-4	0-0	0	0	2	5
Wright	15	0-0	0-0	1-4	8	0	2	1
Braker	5	0-1	0-0	2-2	2	0	1	2
Team					8			
Totals	200	25-58	3-15	27-33	38	9	22	80
USC		30 28	_	58				

FG Pct: USC 33.3, Notre Dame 43.1. 3-PT FG Pct: USC 50.0, Notre Dame 20.0. FT Pct: USC 65.4, Notre Dame 81.8. Turnovers: USC 21, Notre Dame 11. Blocked Shots: USC 2, Notre Dame 0. Steals: USC 4 (B. Gilbreath 2), Notre Dame 11 (Diggins 5). Attendance: 271.

42 38 - 80

NOTES: Notre Dame improves to 8-2 all-time against USC, earning its first win over the Trojans since Nov. 27, 2005 (a 73-62 victory in South Bend)... the 22-point margin was the largest by either side in the 10-game series (previous was 16 by USC in a 69-53 win on Jan. 2, 1985, in Fullerton, Calif.)... the 80 points scored by the Fighting Irish also were a series best, while the 58 points were the fewest allowed by Notre Dame to USC since Nov. 26, 2004 (a 60-56 Fighting Irish win over the Trojans at the Los Angeles Sports Arena)... Notre Dame is 22-13 (.629) when playing its first game after Thanksgiving, including an 18-7 (.720) record in the 25-year Muffet McGraw era ... the Fighting Irish movet o 23-15 (.605) all-time against California schools, including a 14-11 (.560) record away from home and a 21-7 (.750) mark in the McGraw era ... Notre Dame also improves to 22-20 (.524) against the current Pac-12 Conference alignment, winning for the 19th time in its last 26 games against that league ... Natalie Novosel moved into 25th place on the Fighting Irish career scoring list with 1,066 points, passing Carrie Bates (1,060 points from 1981-85) ... Novosel has gone 22-of-29 at the foul line in her last two games ... as a team, Notre Dame shot a season-best x18 (27-of-33) from the free throw stripe, with the Fighting Irish averaging 31 trips to the line (and 23.5 free throws made) in their last four games.

GAME **9** #4/3 Notre Dame 56, #7/6 Duke 54 Junkanoo Jam — Freeport Division Final November 26, 2011 St. Georges High School (Freeport, Bahamas)

Notre Dame (56)

<u>Player</u>	min	∫fg-a	3fg-a	ft-a	reb	ast	pf	tp
Peters	11	1-2	0-0	2-2	2	0	5	4
Diggins	37	5-12	1-3	8-10	8	3	3	19
Novosel	32	6-20	1-3	2-5	4	0	1	15
Mallory	37	2-7	1-4	1-2	4	1	3	6
McBride	33	4-9	0-2	4-5	1	1	2	12
Achonwa	21	0-3	0-0	0-1	7	0	3	0
Miller	12	0-0	0-0	0-0	2	0	2	0
Turner	4	0-0	0-0	0-0	1	0	0	0
Wright	12	0-2	0-0	0-1	2	0	2	0
Braker	1	0-0	0-0	0-0	0	0	0	0
Team					8			
Totals	200	18-55	3-12	17-26	39	5	21	56

Duke (54)

Player `	min	fg-a	3fg-a	ft-a	reb	ast	pf	tp
Peters	28	3-6	0-1	2-2	4	0	3	8
Williams	34	5-11	0-0	6-11	13	2	4	16
Selby	25	1-5	0-1	2-2	2	0	3	4
Wells	15	0-6	0-0	0-0	2	0	3	0
Gray	36	4-14	1-5	2-2	6	2	2	11
Jackson	23	0-5	0-0	3-4	6	1	2	3
Scheer	1	0-0	0-0	0-0	1	0	0	0
Liston	23	2-5	1-3	0-0	3	1	2	5
Vernerey	15	3-4	0-0	1-3	5	1	3	7
Team					5			
Totals	200	18-56	2-10	16-24	47	7	22	54

Notre Dame 20 36 - 56 Duke 36 18 - 54

FG Pct: Notre Dame 32.7, Duke 32.1. 3-PT FG Pct: Notre Dame 25.0, Duke 20.0. FT Pct: Notre Dame 65.4, Duke 66.7. Turnovers: Notre Dame 12, Duke 15. Blocked Shots: Notre Dame 2, Duke 9 (Williams 7). Steals: Notre Dame 8 (Mallory 3), Duke 4. Attendance: 435.

NOTES: Notre Dame tied a school record for the largest comeback victory in school history, matching the 18-point rally it posted in a 59-57 win at No. 20/18 Vanderbilt on Dec. 30, 2008, in Nashville, Tenn. (the Fighting Irish trailed 46-28 with 15:56 to play in that game before coming back to earn the victory)... Natalie Novosel's shot was the first buzzer-beating game-winner by a Notre Dame player since Jan. 10, 2006, when Megan Duffy hit an off-handed layup at the buzzer in overtime for a 67-65 win over Marquette at Purcell Pavilion... the Fighting Irish won their ninth regular-season tournament title in the past 11 tries, dating back to the 1996-97 season, and their first since last year's State Farm Holiday Hoops Classic in Seattle... the Fighting Irish have won 31 of their last 35 regular-season tournament titles... Notre Dame is 5-0 all-time when playing in the Caribbean (the Fighting Irish won three in a row to claim the 2009 Paradise Jam title in the U.S Virgin Islands), and 10-0 all-time in tournament sponsored by Basketball Travelers, Inc. (adding in three wins at the 2010 WBCA Classic and two at the 2005 Duel in the Desert) ... Notre Dame earns its first win over a top-10 opponent this season ... the Fighting Irish finish with 5-1 record in the month of November, improving to 71-14 (,835) all-time in the opening month of the season ... Notre Dame is 5-1 all-time against Duke and has defeated the Blue Devils in their last three series matchups, all when Duke was ranked seventh or higher in the Associated Press poll ... the 54 points are the fewest Notre Dame has allowed to the Blue Devils in the six-game series ... Notre Dame allowed its fewest points against a top-10 opponent since Jan. 23, 2005, when it defeated No. 6/7 Rutgers, 63-47 at Purcell Pavilion ... it's also the fewest points the Fighting Irish have allowed to a top-10 foe away from home (road or neutral sites) since March 27, 2004, when Notre Dame fell to No. 5/7 Penn State, 55-49 in the NCAA East Regional semifinals at the XL Center in H





2011-12 Box Scores



#3 Notre Dame 69, Penn 38 December 2, 2011 Purcell Pavilion (Notre Dame, Ind.)

Penn (38)								
Player` ´	min	fg-a	3fg-a	ft-a	reb	ast	pf	tp
Knapp	20	2-5	0-2	0-0	2	1	4	4
Banks	14	1-3	0-0	0-0	2	0	3	2
Baron	35	3-15	1-3	0-1	5	1	3	7
McCullough	16	1-3	1-2	0-0	1	1	5	3
Busch	10	0-3	0-2	0-0	1	1	1	0
Roche	13	0-2	0-2	0-0	3	2	0	0
Bradford	13	1-5	1-2	0-0	1	2	2	3
Kates	21	0-3	0-2	2-2	1	1	0	2
Kody	12	1-2	0-1	0-0	2	0	0	2
Bonenberge	r 22	3-7	0-0	3-3	7	0	4	9
Allen	20	3-4	0-0	0-0	4	1	0	6
Wilson	4	0-0	0-0	0-0	1	0	0	0
Team					4			
Totals	200	15-52	3-16	5-6	34	10	22	38

Notre Dame (69)								
Player	min		3fg-a	ft-a	reb	ast	pf	tp
Peters	18	6-9	0-0	4-4	6	2	0	16
Diggins	22	3-8	0-2	2-3	2	5	1	8
Novosel	23	5-9	1-3	3-4	0	2	1	14
Mallory	22	1-3	0-2	0-3	4	0	1	2
McBride	24	5-11	0-0	0-0	9	3	4	10
Holloway	17	1-5	0-1	0-0	2	0	0	2
Achonwa	13	3-8	0-1	1-2	7	0	1	7
Miller	11	0-1	0-0	0-0	2	0	1	0
Turner	25	0-6	0-3	0-0	5	1	2	0
Wright	15	1-3	0-0	5-6	2	0	2	7
Braker	10	0-3	0-0	3-4	2	0	0	3
Team					8			
Totals	200	25-66	1-12	18-26	49	13	13	69
Penn Notre Dame	<u>,</u>	15 23 40 29	_	38 69				

FG Pct: Penn 28.8, Notre Dame 37.9. <u>3-PT FG Pct</u>: Penn 18.8, Notre Dame 8.3. <u>FT Pct</u>: Penn 83.3, Notre Dame 69.2. <u>Turnovers</u>: Penn 23, Notre Dame 12. <u>Blocked Shots</u>: Penn 6 (Baron, Bonenberger 2), Notre Dame 1. <u>Steals</u>: Penn 4 (Baron 2), Notre Dame 15 (Diggins 5). <u>Attendance</u>: 8,463.

NOTES: Notre Dame posts its third 30-point win of the season, while holding an opponent to fewer than 40 points for the sec-ond time this year ... the Fighting Irish held Penn to 15 first-half points, marking the fifth time in 14 halves this year that Notre Dame has limited an opponent to 20 points or fewer in a single half ... for the second time this season, the Fighting Irish did not allow an opposing player to score in double figures, having also pulled off that feat on Nov. 17 in a 98-43 win over Hartford in the Preseason WNIT semifinals at Purcell Pavilion ... Notre Dame chalked up double-digit steals for the fifth time in seven games this season, nabbing 15 or more thefts for the fourth time ... the Fighting Irish grabbed a season-high 49 rebounds and ended up with a season-best +15 rebounding margin ... Notre Dame also held Penn to an opponent season-low .288 field goal percentage (previous was .306 by Indiana State on Nov. 13) ... the Fighting Irish were charged with only 12 turnovers, the fifth time in seven games this year they have had 14 giveaways or fewer, including each of the past three contests (season-low is 11 turnovers on Nov. 13 vs. Indiana State, as well as Nov. 25 vs. USC) ... Notre Dame is 2-0 all-time against Penn, having faced basis in First time since Dec. 18, 1981 (a break of 29 years, 11 months and 14 days — the longest hiatus between series games in the 35-year history of Fighting Irish women's basketball) ... Penn also was the first lvy League school ever to play at Purcell Pavilion, while this game was just the third all-time for Notre Dame against an Ivy League opponent (the Fighting Irish are 3-0) ... Notre Dame improves to 27-18 (.600) all-time against Philadelphia Big Five schools, with a 13-4 (.765) record at home ... Kayla McBride snared a career-high nine rebounds. two more than her previous best set earlier this year against Akron on Nov. 11) ... Kaila Turner added a personal-high five rebounds after grabbing four rebounds on four occasions, the last on Feb. 22, 2011, at West Virginia ... Skylar Diggins chalked up her first "5-5-5" game of the season (and 19th of her career) with eight points and game-highs of five assists and five steals ... Diggins also topped the 1,200-point mark for her career (now at 1,202 and moved into a tie with Heidi Bunek (1985-89) for 19th place on the Fighting Irish all-time scoring list; in the process, Diggins broke out of a tie with Krissi Davis for 20th place (1,194 from 1007 01). 1987-91) ... head coach Muffet McGraw won the 650th game of her coaching career, improving to 650-253 (.720) in 30 seasons, including a 562-212 (.726) record in 25 years at Notre Dame.

GAME 8

#3 Notre Dame 76, Creighton 48 December 4, 2011 D.J. Sokol Arena (Omaha, Neb.)

Notre Da	Notre Dame (76)							
Player	min	fg-a	3fg-a	ft-a	reb	ast	pf	tp
Peters	22	5-7	0-0	0-0	9	2	1	10
Diggins	26	4-5	0-1	0-0	0	8	2	8
Novosel	23	6-8	0-1	5-5	4	1	2	17
Mallory	30	1-4	1-1	0-0	2	4	2	3
McBride	27	3-11	0-2	3-3	2	2	1	9
Holloway	12	0-0	0-0	1-2	1	1	1	1
Achonwa	18	8-11	0-0	4-5	4	1	2	20
Turner	18	0-3	0-2	0-0	0	5	2	0
Wright	16	1-2	0-0	2-2	4	0	4	4
Braker	8	1-2	0-0	2-2	2	0	0	4
Team					4			
Totals	200	29-53	1-7	17-19	32	24	17	76

Creighton	(48)							
Player	min	fg-a	3fg-a	ft-a	reb	ast	pf	tp
Moore	26	1-6	0-0	0-0	8	2	1	2
Nelson	27	3-4	0-0	1-2	3	3	4	7
Fujan	13	0-1	0-0	2-2	0	2	3	2
Jensen, A.	24	4-6	3-5	1-2	1	0	1	12
Tritz	13	3-6	0-0	3-6	2	1	0	9
Jensen, S.	17	1-2	1-2	0-0	0	2	2	3
Johnson	23	1-4	1-3	0-0	1	1	3	3
Corbin	15	1-2	0-1	0-0	1	0	0	2
Garrison	14	1-5	0-3	0-0	4	1	1	2
Akin-Otiko	16	0-6	0-0	4-6	3	0	0	4
Kamphaus	12	1-1	0-0	0-0	2	0	2	2
Team					3			
Totals	200	16-43	3 5-14	11-18	28	12	17	48
Notre Dame Creighton	Э	41 3 11 3		76 48				

FG Pct: Notre Dame 54.7, Creighton 37.2. 3-PT FG Pct: Notre Dame 14.3, Creighton 35.7. FT Pct: Notre Dame 89.5, Creighton 61.1. Turnovers: Notre Dame 15, Creighton 25. Blocked Shots: Notre Dame 6 (Diggins, Achonwa 2), Creighton 0. Steals: Notre Dame 15 (Mallory 6), Creighton 7 (Moore 3). Attendance: 1,312.

NOTES: Notre Dame set or tied nine team and individual opponent records at Creighton's D.J. Sokol Arena including: largest margin of victory, fewest points allowed in a half, lowest field goal percentage allowed in a half (CU shot .150 in the first 20 minutes), most turnovers forced, highest field goal percentage, most free throws made, assists, assists by individual and steals by individual ... the 28-point margin was the largest winning spread for Notre Dame on the road since Jan. 15, 2011, when it posted an 82-50 victory at Pittsburgh ... the Fighting Irish held Creighton to an opponent season-low 11 first-half points, the fewest by a Notre Dame foe since Jan. 2, 2011, when Southeast Missouri State scored an opponent record-low six points in the first half of a 97-21 Fighting Irish win at Purcell Pavilion ... dating back to the start of the 2008-09 season, the Fighting Irish are 19-7 (.731) when playing for the second time in a 48-hour span ... Notre Dame improves to 28-2 (.933) all-time against the current Missouri Valley Conference membership, with a 14-1 (.933) mark away from Purcell Pavilion (road/neutral sites combined) ... the Fighting Irish have won 10 consecutive games against MVC schools and are 19-1 (.950) against that conference in the 25-year Muffet McGraw era (1987-present) ... Notre Dame is 3-0 all-time against Creighton, with this marking not only its first visit to Omaha, but its first-ever game in the state of Nebraska ... Notre Dame shot a season-high .895 (17-of-19) from the free throw line, its best performance at the charity stripe (with a minimum of 10 attempts) since Nov. 19, 2008, when the Fighting Irish made 11 of 12 foul shots (.917) in a 96-61 win over Evansville at Purcell Pavilion ... Achonwa easily topped her old career scoring high of 14 points that she set twice as a rookie last season, including the 91-54 Fighting Irish win over Creighton last Dec. 11 at Purcell Pavilion (more recently on Feb. 5, 2011, at South Florida) ... Achonwa (who also set a career high with eight field goals and tied another with 11 field goal attempts) became the fifth different Notre Dame player to lead the team in scoring at least once this season ... she also is the third Fighting Irish player to notch a 20-point game this year ... Achonwa scored her 20 points in only 18 minutes, notching her first career "point-a-minute" game and the first by a Notre Dame player since Nov. 12, 2010, when Devereaux Peters scored a career-high 23 points in 16 minutes against New Hampshire ... Achonwa's 20 points are the most by a Fighting Irish reserve ... Adoliwas 20 polinis are the most by a righting hist reserves since Dec. 30, 2010, when Kayla McBride had a career-high 20 points in a 91-47 victory over Loyola Marymount ... Diggins and Turner tied their season high for assists ... Mallory tied her career high with six steals ... Novosel moved into 24th place on the Fighting Irish all-time scoring list with 1,112 points, passing Danielle Green (1,106 from 1995-2000).

#3 Notre Dame 95, Marquette 42 December 7, 2011 Purcell Pavilion (Notre Dame, Ind.)

Marquett	e (42)							
Player	min	fg-a	3fg-a	ft-a	reb	ast	pf	tp
Plouffe	25	3-7	0-0	3-4	4	0	2	9
Simmons	28	5-12	2-4	2-4	5	0	3	14
Ojulu	34	2-5	0-0	2-4	2	0	1	6
Morse	26	1-6	0-2	2-3	1	2	2	4
Minix	28	1-4	0-0	2-4	3	3	1	4
Young	8	0-4	0-3	0-0	0	0	2	0
Dupuy	10	0-2	0-2	2-2	0	0	2	2
Butler	19	0-3	0-0	1-2	3	0	3	1
Bigica	22	1-1	0-0	0-2	3	1	3	2
Team					7			
Totals	200	13-44	2-11	14-25	28	6	19	42

Notre Dar	ne (9	5)						
Player	min	fg-a	3fg-a	ft-a	reb	ast	pf	tp
Peters	23	4-8	0-0	1-2	10	1	1	9
Diggins	25	6-11	1-2	4-4	3	7	0	17
Novosel	11	5-9	0-1	1-1	3	3	3	11
Mallory	23	4-4	3-3	0-0	2	3	1	11
McBride	20	8-9	1-1	2-2	4	1	3	19
Holloway	15	0-3	0-1	0-0	4	4	4	0
Achonwa	15	3-5	0-1	0-0	1	1	2	6
Miller	17	1-2	0-0	0-0	2	3	2	2
Turner	22	3-8	2-4	0-0	2	3	2	8
Wright	17	1-3	0-0	4-4	3	2	0	6
Braker	12	2-2	0-0	2-4	3	1	4	6
Team					3			
Totals	200	37-64	7-13	14-17	40	29	22	95
Marguette		23 19		42				
Notre Dam		23 19 51 44		95				

FG Pct: Marquette 29.5, Notre Dame 57.8. 3-PT FG Pct: Marquette 18.2, Notre Dame 53.8. FT Pct: Marquette 56.0, Notre Dame 82.4. Turnovers: Marquette 37, Notre Dame 22. Blocked Shots: Marquette 2, Notre Dame 6 (Wright 2). Steals: Marquette 12 (Ojulu 4), Notre Dame 18 (Diggins 6). Attendance: 8,450.

NOTES: Notre Dame is 13-4 (.765) in BIG EAST openers since joining the conference in 1995-96, including wins in 11 of its last 13 league lidiliters ... the 53-point margin of victory was the largest for the Fighting Irish in a BIG EAST regular-season game since Jan. 31, 1998, when Notre Dame defeated Seton Hall, 91-35 at Purcell Pavilion (the program record for largest winning margin in a BIG EAST regular-season game) ... the last time Notre Dame knocked off a conference opponent by 53 points or more came on March 4, 2001, when the Fighting Irish downed Georgetown, 89-33, in the quarterfinals of the BIG EAST Championship at Gampel Pavilion in Storrs, Conn. ... this was the largest margin of victory for Notre Dame in any conference opener (regardless of affiliation) since the Fighting Irish first joined a league for women's basketball in 1983-84 with the now-defunct North Star Conference — the previous largest win in a conference opener was an 81-46 victory over Villanova on Jan. 9, 2010, at Purcell Pavilion ... the margin also tied the largest spread in the 37-game series between Notre Dame and Marquette (109-56 ND win on Dec. 21, 1990, at Purcell Pavilion), a rivalry that dates back to the first season of Fighting Irish women's basketball in 1977-78 ... the Fighting Irish lead the all-time series with the Golden Eagles, 31-6, including a 19-1 record at home (and an active 18-game winning streak at Purcell Pavilion, starting with the 1981-82 season ... Notre Dame topped the 50-point mark the 1981-82 season ... Notre Dame series with the 1981-82 season winning streak at Purcell Pavilion, starting with the 1981-82 season ... Notre Dame forced its opponent inform the 1981-82 season ... Notre Dame forced its opponent inform the 1981-82 season ... Notre Dame forced its opponent inform the 1981-84 season half of the third time this season ... Notre Dame is 29 assists tied for eighth on the Fighting Irish single-game list, and are the most they have logged in a game since Nov. 15, 2009, when they had 31 handouts in a





2011-12 Box Scores

10

#3 Notre Dame 66, #12/14 Purdue 38 December 10, 2011 Mackey Arena (West Lafayette, Ind.)

Notre Dame (66)

Player	min	fg-a	3fg-a	ft-a	reb	ast	pf	tp
Peters	27	8-17	0-0	0-0	11	0	3	16
Diggins	31	4-8	0-1	1-2	6	7	1	9
Novosel	26	6-10	1-1	4-5	5	3	0	17
Mallory	32	1-6	0-4	0-0	2	2	2	2
McBride	28	3-6	0-1	0-0	4	3	4	6
Holloway	4	0-1	0-0	0-0	2	0	0	0
Achonwa	21	3-8	0-1	5-6	6	2	2	11
Miller	12	1-3	0-0	1-1	2	2	5	3
Turner	11	1-2	0-1	0-0	3	0	2	2
Wright	4	0-1	0-0	0-0	0	0	0	0
Braker	4	0-0	0-0	0-0	0	0	0	0
Team					6			
Totals	200	27-62	1-9	11-14	47	19	19	66

Purdue (38)

Player	min	fg-a	3fg-a	ft-a	reb	ast	pf	tp
Ostarello	20	0-6	0-0	0-0	3	1	2	0
Jones	22	0-2	0-0	0-0	2	Ó	2	Ō
Rayburn	24	1-7	0-1	2-2	2	0	2	4
Moses	27	5-13	0-4	4-4	4	0	1	14
Houser	14	1-4	1-2	0-0	0	1	0	3
Howard	21	4-8	0-1	5-7	4	1	1	13
Thornton	7	0-1	0-0	0-0	0	0	1	0
Williams	21	0-1	0-0	0-4	3	1	0	0
Clemons	4	0-0	0-0	0-0	0	0	1	0
Guyton	15	2-4	0-0	0-0	2	1	3	4
Poston	14	0-6	0-1	0-1	5	0	0	0
Woods	11	0-2	0-1	0-0	1	0	1	0
Team					6			
Totals	200	13-54	1-10	11-18	32	5	14	38

Notre Dame 36 30 - 66 Purdue 17 21 - 38

FGPct: Notre Dame 43.5, Purdue 24.1. 3-PTFGPct: Notre Dame 11.1, Purdue 10.0. FTPct: Notre Dame 78.6, Purdue 61.1. Turnovers: Notre Dame 21, Purdue 24. Blocked Shots: Notre Dame 3 (Achonwa 2), Purdue 4 (Ostarello 2). Steals: Notre Dame 14 (Mallory 4), Purdue 10 (Ostarello, Howard 3). Attendance: 8,992.

NOTES: Notre Dame registers its largest win over an AP Top 25 opponent since Feb. 25, 2004, when it downed No. 21/19 Miami (Fla.), 93-58, at Purcell Pavilion ... it's the largest win on the home floor of an AP Top 25 opponent for the Fighting Irish in school history, eclipsing the 83-56 victory at No. 19 Wisconsin on Nov. 22, 2000 ... the 38 points are the fewest Notre Dame has allowed to an AP Top 25 opponent since Jan. 24, 2004, when the Fighting Irish edged No. 23/25 Villanova, 38-36 at Purcell Pavilion ... the 38 points also are a school record for fewest points allowed on an AP Top 25 opponent's home court, erasing a 54-47 win at No. 25/22 Boston College on Feb. 15, 2005 ... Notre Dame improves to 11-14 all-time against Purdue and earns its sixth consecutive victory over the Boilermakers, matching the longest winning streak by either side in the 25-game series ... the Fighting Irish held the Boilermakers to 38 points, the fewest by either team in the series, and tying for the fourth-fewest points Purdue has ever scored in a game (matching lowest Boilermaker point total at Mackey Arena in past 35 seasons) ... the 28-point margin of victory is the largest for Notre Dame in the series, topping last year's 72-51 win at Purcell Pavilion, and it's the sixth-largest margin of defeat for Purdue at Mackey Arena in school history (second-largest in past 32 seasons) ... the Fighting Irish earn their fifth consecutive victory at Mackey Arena (third in a row over Purdue) after not winning in their first eight visits to West Lafayette ... Notre Dame improves to 43-49 (467) all-time against Big Ten Conference opponents, including a 16-26 (.381) record on the road — in the 25-year Muffet McGraw era, the Fighting Irish are 36-34 (.514) vs. the Big Ten, with a 14-15 (.483) road record ... Notre Dame has won 15 of its last 21 games against Big Ten teams, including its last four in a row ... the Fighting Irish rise to 123-32 (.794) all-time against in state opponents (62-21, .747 on the road), extending their current winning

... Purdue shot opponent season lows of .241 (13-of-54) from the floor — the fifth-lowest in Boilermaker history — and .100 (1-of-10) from the three-point line, while its 13 made field goals tied for third-fewest in Purdue history ... Notre Dame matched its season high with a +15 rebound margin (47-32), having also hit that mark on Dec. 2 vs. Penn at Purcell Pavilion ... Devereaux Peters chalked up her first double-double of the year (and 12th of her career) with 16 points and a season-high/game-best 11 rebounds ... Skylar Diggins moved up to 17th place on the Notre Dame career scoring list with 1,236 points, passing Mary Beth Schueth (1,233 from 1981-85).

GAME

#3 Notre Dame 92, #8/7 Kentucky 83 December 18, 2011 Purcell Pavilion (Notre Dame, Ind.)

Kentucky (83)

Player	min	fg-a	3fg-a	ft-a	reb	ast	pf	tp
Drake	22	8-11	0-0	5-7	4	0	4	21
Mathies	21	5-8	2-3	5-6	3	3	5	17
Goss	35	6-17	0-1	2-2	5	2	3	14
Smith	33	5-8	1-2	2-2	4	4	4	13
Evans	32	1-7	0-2	2-2	3	2	3	4
Riley	3	0-1	0-0	0-0	1	0	1	0
Snowden	5	0-0	0-0	0-0	1	0	1	0
Pinkett	17	2-6	1-2	0-2	4	2	1	5
Conwright	9	0-5	0-1	0-0	0	0	0	0
Walker	12	3-5	0-0	1-2	7	0	4	7
Henderson	7	0-0	0-0	0-0	0	0	0	0
Bishop	4	1-2	0-0	0-0	0	0	1	2
Team					4			
Totals	200	31-70	4-11	17-23	36	13	27	83

Notre Dame (92)

Player	min	′fg-a	3fg-a	ft-a	reb	ast	pf	tp
Peters	27	5-8	0-0	3-8	13	2	5	13
Diggins	37	5-12	1-1	5-8	2	11	2	16
Novosel	30	7-13	1-2	8-8	7	1	4	23
Mallory	37	2-10	1-3	1-2	4	2	3	6
McBride	35	7-10	0-1	3-4	3	3	3	17
Holloway	0+	0-0	0-0	0-0	0	0	0	0
Achonwa	19	5-6	0-0	5-6	5	2	3	15
Miller	8	0-1	0-0	0-0	2	0	2	0
Turner	7	1-2	0-1	0-0	0	1	1	2
Wright	0+	0-0	0-0	0-0	0	0	0	0
Braker	0+	0-0	0-0	0-0	0	0	0	0
Team					8			
Totals	200	32-62	3-8	25-36	44	22	23	92

Kentucky 40 43 - 83 Notre Dame 46 46 - 92

FG Pct: Kentucky 44.3, Notre Dame 51.6. 3-PT FG Pct: Kentucky 36.4, Notre Dame 37.5. FT Pct: Kentucky 73.9, Notre Dame 69.4. Turnovers: Kentucky 19, Notre Dame 22. Blocked Shots: Kentucky 2, Notre Dame 7 (Peters 3). Steals: Kentucky 13 (Pinkett 3), Notre Dame 6 (Mallory, Turner 2). Attendance: 9,149 (sellout).

NOTES: Notre Dame earns its third win against a Top 25 opponent NOTe: Notre Darine earns its firth with against a top 25 opponent in four fries this season, while also picking up its second victory over a top-10 foe this year ... this marks the third time in four years the Fighting Irish have collected three wins over ranked opponents prior to Christmas ... Notre Dame registers two top-10 wins before Christmas for the fifth time in school history and first since the 2004-05 season, when it defeated No. 6 Duke (76-65) and No. 10/9 Ohio State (66-62) at Purcell Pavilion in the semifinals and final of the Preseason WNIT ... the Fighting Irish post their first win at home against a top-10 opponent since Jan. 23, 2005, when they defeated No. 6/7 Rutgers, 63-47 ... Notre Dame's 92 points are the most it has scored against a ranked opponent since Feb. 25, 2003 (93-58 vs. No. 21/19 Miami-Fla. at Purcell Pavilion), and the most against a top-10 foe since Jan. 15, 2001 (92-76 vs. No. 1 Connecticut, also at Purcell Pavilion) ... the Fighting Irish have won 24 consecutive games when coming off their mid-December final exam break ... the Fighting Irish have won six of their last seven games against Southeastern Conference teams ... Notre Dame had five double-figure scorers for the third time this season ... Notre Dame had two players post double-doubles in the same game for the first time since Dec. 29, 2010, in a 70-61 win over Gonzaga in Seattle, Wash. (Skylar Diggins - 19 pts/11 rebs; Devereaux Peters - 10 pts/10 rebs) ... Diggins notched her third career double-double with a season-high 11 assists, becoming the first Fighting Irish player to tally a points/assists double-double since Feb. 12, 2011, when Brittany Mallory had 10 points and 10 assists vs. Rutgers ... Diggins posted her second career double-digit assist game, logging a career-high 12 assists on March 26, 2011, against No. 21/20 Oklahoma in a 78-53 victory in the NCAA Dayton Regional semifinals in Dayton, Ohio ... Diggins has dished out at least seven assists in the past four games (33 total), the first time a Notre Dame assists in the past four games (33 total), the first time a Notre Dame player has had four consecutive seven-assist outings since Jan. 13-24, 2001, when current Fighting Irish assistant coach Niele Ivey pulled off a similar feat ... Peters collected her 13th career double-double, and second in as many games ... Peters was the last Notre Dame player with double-doubles in consecutive games, doing so against Temple (17 pts/12 rebs) and Oklahoma (17 pts/13 rebs) in the second round and regional semifinals of lest vers. NCAA Championship. Notre Dame velocomed its last year's NCAA Championship ... Notre Dame welcomed its first women's basketball sellout crowd of the season, as well as the 12th in the past three years and 18th in school history (first since Feb. 26, 2011, vs. Cincinnati).

12

#3 Notre Dame 90, UCF 38 December 20, 2011 Purcell Pavilion (Notre Dame, Ind.)

UCF (38)

Player	min	fg-a	3fg-a	ft-a	reb	ast	pf	tp
Kelly	24	2-5	1-3	2-2	2	0	4	7
Keough, K.	32	3-8	0-0	0-0	5	2	3	6
Hines	33	1-8	0-2	5-6	2	1	0	7
Carter	7	1-4	0-2	0-0	0	0	2	2
Patrick	23	5-10	0-1	0-1	1	3	3	10
Montalvo	21	1-5	0-4	1-3	1	2	0	3
Blair	10	0-1	0-0	1-2	1	0	1	1
Keough, M.	9	0-1	0-0	0-0	0	0	2	0
Davis	8	1-1	0-0	0-0	1	0	1	2
Green	11	0-3	0-0	0-0	3	0	2	0
Taylor	4	0-1	0-0	0-0	0	1	1	0
Jones	18	0-2	0-0	0-1	2	0	2	0
Team					10			
Totals	200	14-49	1-12	9-15	28	9	21	38

Notre Dame (90)

Notre Dame

NOUE Dai	116 (30	"						
Player	min	fg-a	3fg-a	ft-a	reb	ast	pf	tp
Peters	14	5-11	0-0	1-4	7	1	2	11
Diggins	16	4-5	0-0	6-6	4	2	1	14
Novosel	17	4-7	2-2	2-2	2	3	1	12
Mallory	18	3-5	1-2	0-2	1	3	0	7
McBride	18	5-6	0-0	1-1	6	3	0	11
Holloway	21	2-3	0-0	0-0	1	2	2	4
Achonwa	18	5-9	0-0	2-6	8	2	2	12
Miller	16	1-3	0-0	0-0	4	1	2	2
Turner	27	5-12	3-8	0-0	2	4	1	13
Wright	15	0-3	0-0	0-0	1	0	2	0
Braker	20	0-1	0-0	4-6	7	1	1	4
Team					3			
Totals	200	34-65	6-12	16-27	46	22	14	90
UCF		16 22	_	38				

FG Pct: UCF 28.6, Notre Dame 52.3. **3-PT FG Pct**: UCF 8.3, Notre Dame 59.0. FT Pct: UCF 60.0, Notre Dame 59.3. Turnovers: UCF 25, Notre Dame 17. Blocked Shots: UCF 0, Notre Dame 5. Steals: UCF 11 (Montalvo 3), Notre Dame 18 (Braker 4). Technical Foul: Blair (UCF). Attendance: 8,766.

NOTES: Notre Dame tops the 90-point mark for the fifth time this season, and the third time in four games ... the Fighting Irish hold their opponent to fewer than 40 points for the fourth time this year, and below 50 points for the seventh time ... Notre Dame earns its fourth 50-point win of the season, and seventh by at least 25 points ... the Fighting Irish scored at least 50 points in the first half for the fourth time this season, and held its opponent to 23 points or fewer in a half for the 12th time this year after UCF failed to reach that total in either half ... UCF shot an opponent season-low .083 from the three-point line and tied an opponent season-low with one made three-point line and tied an opponent season-low with one made three-point line and tied an opponent season-low for Ashia Kelly with 1:56 left in the game ... Notre Dame matched its season high with six players in double figures, a feat they first pulled off against Indiana State on Nov. 13 ... Notre Dame forced at least 20 turnovers and logged double-digit steals for the ninth time this season ... the Fighting Irish recorded their seventh game with at least 20 assists ... Notre Dame grabbed a season-high 22 offensive rebounds and topped the 40-rebound mark for the fourth consecutive game, and fifth time in the past six outings ... the Fighting Irish stretch their winning streak in the final game before Christmas to 16 consecutive games and move to 26-9 (.743) all-time in their last contest before the holiday break ... Notre Dame is 4-0 this season when playing its second game in a 48-hour span, and 20-7 (.741) in such outings during the past four years ... the Fighting Irish move to 3-0 all-time against UCF, notching the largest margin of victory, most points scored and fewest points allowed in the abbreviated series with the Knights ... Notre Dame is 9-2 (.818) all-time against the current Conference USA membership, with a 4-0 record at Purcell Pavilion (UCF was the first C-USA school to visit South Bend since Dec. 31, 2000, when the Fi







2011-12 Box Scores

13

#3 Notre Dame 92, Longwood 26 December 28, 2011 Purcell Pavilion (Notre Dame, Ind.)

Longwoo	d (26)							
Player	min	fg-a	3fg-a	ft-a	reb	ast	pf	tp
Billups	29	4-10	0-0	0-0	3	0	1	8
Smith, M.	26	0-3	0-1	0-0	2	0	4	0
Coward	26	2-13	0-5	0-0	5	2	0	4
Smith, C.	28	0-5	0-2	0-0	1	4	1	0
Frazer	22	1-2	1-1	0-0	3	1	1	3
Elkington	20	1-5	0-1	1-3	6	1	1	3
Oliver	2	0-1	0-0	0-0	0	0	0	0
Tobeck	19	1-4	0-0	0-1	3	0	1	2
Sullivan	2	0-0	0-0	0-0	0	0	0	0
Baltzell	22	2-3	1-1	1-2	4	0	3	6
Long	4	0-0	0-0	0-0	0	0	0	0
Team					5			
Totals	200	11-46	2-11	2-6	32	8	12	26

Notre Dan	Notre Dame (92)								
Player	min	fg-a	3fg-a	ft-a	reb	ast	pf	tp	
Peters	18	9-13	0-0	1-2	10	2	1	19	
Diggins	18	4-10	1-2	2-3	5	10	1	11	
Novosel	20	4-7	3-5	0-0	3	2	0	11	
Mallory	17	1-6	1-4	0-0	0	4	1	3	
McBride	21	4-8	0-1	0-0	6	1	0	8	
Holloway	18	1-2	0-0	0-0	2	2	0	2	
Achonwa	13	4-5	0-0	0-2	5	1	0	8	
Miller	20	4-8	0-0	2-2	5	3	3	10	
Turner	25	3-13	2-9	0-0	3	1	2	8	
Wright	14	3-12	0-0	2-4	4	0	0	8	
Braker	16	1-3	0-0	2-2	9	0	0	4	
Team					6				
Totals	200	38-87	7-21	9-15	58	26	8	92	
Longwood Notre Dame	•	14 12 45 47	_	26 92					

FG Pct: Longwood 23.9, Notre Dame 43.7. 3-PT FG Pct: Longwood 18.2, Notre Dame 33.3. FT Pct: Longwood 33.3, Notre Dame 60.0. Turnovers: Longwood 33, Notre Dame 10. Blocked Shots: Longwood 8 (Billups, Tobeck 3), Notre Dame 9 (Braker 3). Steals: Longwood 6 (C. Smith 2), Notre Dame 26 (Miller 5). Attendance: 9,149 (sellout).

NOTES: Notre Dame posted its largest margin of victory (66 points) this season while tying the third-largest margin in school history ... this was the fourth 60-point win for the Fighting Irish in the past 13 months (first since Jan. 2, 2011, when they defeated Southeast Missouri, 97-21 at Purcell Pavilion) after recording three 60-point margins in the program's first 33 seasons of existence ... Notre Dame tied a school record with its third consecutive 90-point game, the first time the Fighting Irish have done that since Jan. 23-30, 1999 ... the 26 points allowed were the third-fewest in Notre Dame history, exceeded only by the aforementioned win last year over Southeast Missouri, as well as a 68-25 win over Grace College on Jan. 31, 1978, at Purcell Pavilion ... the Fighting Irish held an opponent to 40 points or fewer for the fifth time this year, tying the school record set last season ... Notre Dame's 27-0 game-opening run was a season best ... Notre Dame's 27-0 game-opening run was a season best ... Notre Dame's 70 gene rebounds are believed to be a school record, topping the previous high of 29 set on two occasions (most recently on Dec. 30, 1993, at Georgetown) ... Notre Dame attempted 87 field goals, the sixth-highest total in school history and most since Feb. 19, 1991, when the Fighting Irish made 39-of-88 shots in an 87-47 win over Saint Louis at Purcell Pavilion ... Notre Dame's 38 made field goals and 58 rebounds were season highs ... Notre Dame committed a season-low 10 turnovers, while forcing at least 30 opponent turnovers for the fifth time this year ... the Fighting Irish haalked up 26 steals, tying for sixth-most in school history ... Notre Dame held Longwood to an opponent season lows of 11 made field goals and 2.39 field goal percentage ... the Fighting Irish are 50-7 (.877) against first-time opponents since joining the BIG EAST Conference in 1995-96 ... Notre Dame has won 27 consecutive home games against first-time opponents since joining the BIG EAST Conference in 1995-96 ... Notre Dam

... Peters logged her third double-double of the season while Diggins picked up her second double-double this year ... Peters became the 30th player in school history to score 1,000 career points, reaching the mark on a layup with 16:52 to play in the game ... Novosel scored in double figures for the 20th consecutive game, good for the sixth-longest run in school history and longest since Ruth Riley's 22-game streak from Dec. 3, 2000-Feb. 27, 2001 ... Notre Dame piled up a season-high nine blocked shots ... the game was the second sellout this year and 13th in the past three seasons (19th time in school history) Notre Dame has played before a capacity crowd.

14

#3 Notre Dame 128, Mercer 42 December 30, 2011 University Center (Macon, Ga.)

Notre Dame (128)								
Player	min	fg-a	3fg-a	ft-a	reb	ast	pf	tp
Peters	10	2-2	0-0	2-2	2	2	3	6
Diggins	16	8-8	1-1	4-4	0	4	2	21
Miller	27	2-4	0-0	4-6	11	2	3	8
Novosel	19	6-10	0-0	1-1	5	1	0	13
Mallory	18	3-5	1-3	4-4	1	3	2	11
Holloway	20	0-2	0-0	0-2	3	3	0	0
Achonwa	12	2-2	0-0	9-10	4	2	1	13
Turner	23	4-6	3-4	6-7	3	1	3	17
McBride	17	3-5	0-1	5-7	1	0	3	11
Wright	20	10-12	0-0	4-5	4	1	2	24
Braker	18	0-1	0-0	4-4	8	2	1	4
Team					5			
Totals	200	40-57	5-9	43-52	47	21	20	128

Mercer (42)								
Player	-, min	fg-a	a 3fg-a	ft-a	reb	ast	pf	tp
Buchanan	18	3-7	2-2	1-2	2	1	5	9
Smith	18	3-3	0-0	0-0	6	0	5	6
Williams, A.	33	2-13	3 1-4	2-2	3	3	2	7
Bridges	11	0-1	0-0	0-0	1	0	4	0
Bradshaw	25	2-7	1-5	0-2	0	0	3	5
Williams, B.	23	2-12	2 2-6	4-5	0	3	5	10
Phillips	28	0-3	0-1	1-2	4	0	4	1
Blakemore	13	0-2	0-0	1-2	1	0	5	1
Barnes	28	1-5	1-3	0-2	0	2	4	3
Robinson	3	0-0	0-0	0-2	0	0	0	0
Team					1			
Totals	200	13-5	3 7-21	9-19	18	9	37	42
Notre Dame Mercer	•		66 – 12 –	128 42				

FG Pct: Notre Dame 70.2, Mercer 24.5. 3-PT FG Pct: Notre Dame 55.6, Mercer 33.3. FT Pct: Notre Dame 82.7, Mercer 47.4. Turnovers: Notre Dame 18, Mercer 28. Blocked Shots: Notre Dame 4 (Achonwa 3), Mercer 2. Steals: Notre Dame 19 (Mallory 4), Mercer 7 (Bradshaw 2). Attendance: 2,387.

NOTES: Notre Dame set or tied eight school records — points in a game, points in a road game, margin of victory, points in a single half, points in the first half, field goal percentage, free throws made and free throws attempted ... Notre Dame's 128 points also tied for 17th-most in a single game in NCAA Division I history, and most since Nov. 29, 2002 (Tennessee scored 136 points against Puerto Rico-Mayaguez) ... the 72 points in the first half tied for eighth-most in a single half in NCAA Division I history and most since Nov. 30, 1996 (Richmond scored 73 in a half against Delaware State) ... the Fighting Irish shot 80 percent (24-of-30) from the floor in the first half, the fourth-highest single-half field goal percentage in school history and best since Jan. 25, 1990 (second-best in a first half behind record. 824 on Dec. 4, 1987, at Wisconsin-Green Bay) ... Notre Dame set a school record with its fourth consecutive 90-point game, topping the old mark of three in a row set from Jan. 23-30, 1999 ... Diggins' S-for-8 shooting night was the best by a Fighting Irish player (minimum seven attempts) since Dec. 11, 2004, when Crystal Erwin made all nine of her shots in a win over Washington at Purcell Pavilion ... Mercer set a Notre Dame opponent record with 37 foulls, topping the old mark of 35 fouls set by Xavier on Feb. 8, 1986, at Purcell Pavilion ... Novosel extended her streak of consecutive games scoring in double figures to 21 in a row, tying Karen Robinson (Dec. 29, 1990-March 9, 1991) for the fifth-longest run in school history. ... Notre Dame's current 10-game winning streak is its longest since a 15-game run to open the 2009-10 season ... the Fighting Irish are off to a 13-1 start or better for the fifth time in school history, and the third time in four years ... the Fighting Irish are a fifth a career-high 11 rebounds ... Wright scored a career-high 24 points, becoming the fourth different Fighting Irish player to ally 20 points in a game this season ... for the second time in three games, Turner po

15 game

#3 Notre Dame 74, Seton Hall 36 January 4, 2012 Walsh Gymnasium (South Orange, N.J.)

Notre Dame (74)									
Player	min	fg-a	3fg-a	ft-a	reb	ast	pf	tp	
Peters	24	2-3	0-0	4-4	10	1	1	8	
Diggins	21	3-6	2-2	6-6	2	3	0	14	
Novosel	17	6-10	1-1	0-0	3	2	0	13	
Mallory	25	2-5	1-4	0-0	5	3	2	5	
McBride	26	6-7	1-1	1-1	2	3	2	14	
Holloway	11	0-0	0-0	1-4	1	1	0	1	
Achonwa	13	3-6	0-0	1-1	4	1	2	7	
Miller	21	0-0	0-0	0-0	3	2	4	0	
Turner	22	1-5	1-3	0-0	4	1	3	3	
Wright	11	0-3	0-0	5-6	2	1	1	5	
Braker	9	1-1	0-0	2-3	2	0	2	4	
Team					3				
Totals	200	24-46	6-11	20-25	41	18	17	74	

ieam					3			
Totals	200	24-46	6-11	20-25	41	18	17	74
Seton Hall								
Player	min	fg-a	3fg-a		reb	ast	pf	<u>tp</u>
Henry	22	0-3	0-1	0-0	1	0	2	0
Ashmeade	22	0-2	0-0	1-2	7	1	0	1
Morris	25	2-8	1-5	0-4	0	0	1	5
Brown	32	1-6	0-0	0-2	5	0	3	2
Crew	35	5-14	0-3	7-9	3	2	3	17
Ekedigwe	8	0-0	0-0	2-2	0	0	3	2
Maseko	11	3-3	0-0	0-0	1	0	5	6
Johnson	13	0-1	0-0	0-0	0	1	1	0
Green	25	1-6	1-5	0-1	0	0	3	3
Jones	7	0-0	0-0	0-0	1	0	1	0
Team					0			
Totals	200	12-43	2-14	10-20	18	4	22	36
Notre Dame Seton Hall	•	49 25 16 20	_	74 36				

FG Pct: Notre Dame 52.2, Seton Hall 27.9. 3-PT FG Pct: Notre Dame 54.5, Seton Hall 14.3. FT Pct: Notre Dame 80.0, Seton Hall 50.0. Turnovers: Notre Dame 21, Seton Hall 19. Blocked Shots: Notre Dame 1, Seton Hall 3. Steals: Notre Dame 9 (Peters 3), Seton Hall 13 (Brown 4). Attendance: 637.

NOTES: For the 10th time this season, Notre Dame held its opponent to fewer than 50 points, with this marking the sixth time the Fighting Irish have held a team to fewer than 40 points (including three of the past four and four of six) ... Notre Dame also has held its opponent to 23 points or fewer in 15 of its last 19 halves of basketball, dating back to the second half against No. 7/6 Duke on Nov. 26 in Freeport, Bahamas ... the Fighting Insh had at least three double-figure scorers for the 13th time this year ... Notre Dame registered its eighth 30-point win of the season, and fourth in a row ... for the seventh time this year (all in the past nine games), the Fighting Irish held their opponent to a sub-300 field goal percentage ... Notre Dame grabbed at 15th time the past nine games in the past nine games in the season which the season is the season in the past nine grabbed at 15th time the grabbed at 15th time the past nine grabbed at 15th time the grabbed at 1 least 40 rebounds for the seventh consecutive game and eighth time this year after not reaching that total in its first six outings ... conversely, Seton Hall tied a Fighting Irish opponent season low with 18 rebounds, set by Mercer on Dec. 30, and set a new opponent low this year with five offensive boards (previous was six by Indiana State on Nov. 13 at Purcell Pavilion) ... for the 10th time this season, the Fighting Irish jumped out to a 20-point lead in the opening 13 minutes of the game, going on to win those 10 contests by an average of 50.2 points per game ... Notre Dame improves to 15-2 (.882) in its first game of a new calendar year since joining the BIG EAST Conference in 1995-96, including wins in eight of the past nine seasons ... the Fighting Irish rise to 20-4 (.833) all-time against Seton Hall, with an active six-game series win streak ... Notre Dame also moves to 10-2 (.833) all-time at Walsh Gymnasium, where it has won its last four games ... the Fighting Irish have held the Pirates to 61 points or fewer in 20 of the past 21 series games ... Novosel scored in double figures for the 22nd consecutive game, tying Ruth Riley (Dec. 3, 2000-Feb. 27, 2001) and Sandy Botham (Dec. 4, 1987-Feb. 25, 1988) for the third-longest streak in school history ... Novosel jumped up to 20th place on the Notre Dame career scoring list with 1,212 points, passing Heidi Bunek, who had 1,202 points from 1985-89 ... Diggins moved into a tie for 15th place on the Fighting Irish all-time scoring ladder with Margaret Nowlin (1988-92) with 1,312 points ... Peters has recorded double-digit rebounds in five of the past seven games and just missed her fourth double-double in the past six outings.





2011-12 Box Scores

16

#3 Notre Dame 74, #2 Connecticut 67 (OT) January 7, 2012 Purcell Pavilion (Notre Dame, Ind.)

Connecticut (67)

Player	min	fg-a	3fg-a	ft-a	reb	ast	pf	tp
Dolson	36	4-8	0-0	1-2	10	4	3	9
Hayes	23	2-7	0-1	6-8	5	1	4	10
Doty	29	2-8	1-3	0-0	1	1	2	5
Hartley	45-	10-19	2-4	3-6	9	6	5	25
Faris	43	3-7	2-4	1-2	1	2	4	9
Banks	4	0-1	0-1	0-0	2	0	0	0
Mosqueda-Lewis	33	2-7	2-5	1-2	4	3	2	7
Stokes	12	1-2	0-0	0-0	7	0	3	2
Team					4			
Totals	225	24-59	7-18	12-20	43	17	23	67

Notre Dame (74)

Player	min	fg-a	3fg-a	ft-a	reb	ast	pf	tp
Achonwa	20	2-2	0-0	0-0	4	3	2	4
Peters	30	3-7	0-0	3-5	7	5	4	9
Diggins	42	7-19	2-5	6-8	2	2	1	22
Novosel	41	5-20	0-1	10-11	5	3	2	20
Mallory	40	3-5	1-2	2-2	3	1	4	9
Turner	8	0-2	0-1	0-0	0	0	0	0
McBride	35	4-12	0-2	2-3	12	4	2	10
Wright	9	0-0	0-0	0-0	3	0	0	0
Team					7			
Totals	225	24-67	3-11	23-29	43	18	15	74

Connecticut 31 32 4 - 67 Notre Dame 31 32 11 - 74

FG Pct: Connecticut 40.7, Notre Dame 35.8. 3-PT FG Pct: Connecticut 38.9, Notre Dame 27.3. FT Pct: Connecticut 60.0, Notre Dame 79.3. Turnovers: Connecticut 27, Notre Dame 20. Blocked Shots: Connecticut 2, Notre Dame 4. Steals: Connecticut 12 (Hayes, Faris 3), Notre Dame 14 (Diggins 4). Attendance: 9,149 (sellout).

NOTES: Notre Dame improves to 4-1 against ranked opponents this season (all five teams were ranked 12th or higher in the Associated Press poll), including a 3-1 record against the AP Top 10 (all four teams were ranked eighth or higher in the media poll) ... this win was the sixth all-time for the Fighting Irish against an AP top-five opponent, and first since last year's 72-63 win over top-ranked Connecticut in the NCAA national semifinals at Conseco Fieldhouse in Indianapolis ... Notre Dame posts consecutive wins over Connecticut for the first time in the 34-game series ... Notre Dame is the first opponent to win back-to-back series

wins over Connecticut for the first time in the 34-game series ... Notre Dame is the first opponent to win back-to-back series games against Connecticut since Feb. 5, 2008, when Rutgers logged its second consecutive victory over the Huskies ... the Fighting Irish victory snapped Connecticut's 57-game BIG EAST regular-season winning streak, dating back to that 2008 win by Rutgers ... the Fighting Irish have more wins over Connecticut since 2000-01 (six) than any other team in the nation (Rutgers is next with five) ... this was the first game between the Fighting Irish and Huskies to go to overtime ... Notre Dame earns its first win over Connecticut at Purcell Pavilion since March 25, 2008, when it defeated No. 14/13 Oklahoma, 79-75, in the second round of the NCAA Championship (Oklahoma City Region) at West Lafayette, Ind. ... the Fighting Irish collect their first overtime win at Purcell Pavilion since Nov. 13, 2006, when they ousted Bowling Green, 85-81 ... Notre Dame is 8-6 all-time in OT games at home, and evens its all-time overtime record at 17-17 ... Notre Dame forced at least 20 opponent turnovers for the 12th time this year, topping the 25-takeaway mark for the ninth time ... Connecticut's 27 turnovers were the most it has committed in a game since Dec. 21, 2007 (28 at San Diego State), and thirdmost in that program's history ... Novosel extended her streak of consecutive double-figure scoring games to 23, taking sole possession of third on the all-time Fighting Irish list ... Novosel moved to 19th place on the Notre Dame all-time scoring chart with 1,232 points, passing Letitia Bowen (1,219 from 1991-95) ... Diggins took over sole possession of 15th place on the Notre

... Diggins took over sole possession of 15th place on the Notre Dame career scoring list with 1,334 points, breaking out of a tie with Margaret Nowlin (1,312 from 1988-92) ... McBride registered her first career double-double with 10 points and a career-high 12 rebounds (previous high was nine rebounds vs. Penn on Dec. 2) ... McBride is the fourth Fighting Irish player to record a double-double this year ... Notre Dame posted its third women's basketball sellout of the season, as well as its 14th in the past three years and 20th in program history ... several members of the 1997 Fighting Irish team that made the program's first-ever NCAA Women's Final Four appearance returned to campus to celebrate the 15th anniversary of that memorable season, with those players and support staff recognized in an on-court ceremony during a first-half timeout.

GAME

#2 Notre Dame 80, #18/17 Georgetown 60 January 10, 2012 McDonough Arena (Washington, D.C.)

Notre Dame (80)

Player	min	fg-a	3fg-a	ft-a	reb	ast	pf	tp
Peters	24	3-4	0-0	4-4	8	1	4	10
Diggins	35	7-12	0-3	8-10	3	4	4	22
Novosel	36	6-8	2-4	7-8	7	5	4	21
Mallory	34	1-4	0-2	0-0	3	4	4	2
McBride	36	5-11	0-0	6-6	7	2	2	16
Holloway	0+	0-0	0-0	0-0	0	0	0	0
Achonwa	18	2-4	0-0	3-4	7	1	2	7
Miller	12	1-1	0-0	0-0	0	0	1	2
Turner	4	0-0	0-0	0-0	0	1	2	0
Wright	1	0-0	0-0	0-0	0	0	0	0
Team					5			
Totals	200	25-44	2-9	28-32	40	18	23	80

Georgetown (60)

acorgeto	יטן וועו	u)						
Player	min	fg-a	3fg-a	ft-a	reb	ast	pf	tp
Magee	32	3-9	0-1	4-7	8	3	4	10
Crawford	33	4-10	0-0	2-5	9	1	4	10
Wilson	20	2-10	0-0	2-4	3	0	3	6
Wright	38	4-16	2-7	0-0	4	5	4	10
Rodgers	31	3-18	2-11	5-7	4	2	3	13
Brown	2	0-0	0-0	0-0	0	0	0	0
White	1	0-0	0-0	0-0	0	0	0	0
McBride	8	1-1	0-0	0-0	2	0	1	2
Williams	13	2-2	1-1	0-0	0	1	1	5
Powell	8	0-1	0-1	0-0	1	0	2	0
Reese	8	1-3	0-0	2-2	3	0	1	4
Roche	6	0-2	0-2	0-0	0	0	1	0
Team					2			
Totals	200	20-72	5-23	15-25	36	12	24	60

Notre Dame 37 43 - 80 Georgetown 16 44 - 60

FG Pct: Notre Dame 56.8, Georgetown 27.8. 3-PT FG Pct: Notre Dame 22.2, Georgetown 21.7. FT Pct: Notre Dame 87.5, Georgetown 60.0. Turnovers: Notre Dame 18, Georgetown 12. Blocked Shots: Notre Dame 5 (Peters, Novosel 2), Georgetown 1. Steals: Notre Dame 4 (Novosel 2), Georgetown 9 (Wright 3). Attendance: 2.119.

NOTES: Notre Dame improves to 5-1 this season against ranked opponents ... this was the second time this season the Fighting Irish had played Top 25 opponents in consecutive games, and both times Notre Dame won each end of this ranked doubleheader ... Notre Dame's 16-1 start ties the second-best record after 17 games in school history ... the current 13-game Fighting Irish winning streak is fifth-longest in school history ... Notre Dame posted its 13th win of the season by 20 points or more ... the Fighting Irish had four or more double-figure scorers for the ninth time this year ... Notre Dame collected at least 40 rebounds for the 10th time in the past 11 games ... the Fighting Irish ste season lows with 44 field goal attempts and four steals ... Notre Dame shot better than 50 percent from the field for the ninth time this year, topping the 55-percent level for the fifth time ... Notre Dame also scored at least 80 points for the 11th time this season ... Georgetown produced a Fighting Irish opponent season-low with 12 turnovers, while the Hoyas' 23 three-point attempts tied an opponent season high ... Notre Dame held its opponent to 6 points or fewer for the 14th time this season ... the Fighting Irish also kept their opponent to a sub-300 field goal percentage for the eighth time this year, including the fifth time in six games ... Notre Dame rises to 25-3 all-time against Georgetown, the second-most wins against one opponent in school history (Marquette-31) ... the Fighting Irish also are 10-2 all-time at McDonough Arena, returning to the win column in Washington, D.C., for the first time since Jan. 19, 2008 (a 104-86 victory over Georgetown) ... Notre Dame has held the Hoyas to fewer than 70 points in 20 of the 28 BIG EAST Conference matchups, going 20-0 in these games ... Notre Dame held Georgetown to a season-low 16 points in the first half ... Novosel scored in double figures for the 24th consecutive game, tying Beth Morgan (Feb. 10, 1994-3)an. 19, 1995) for the second-longest streak in school history .

seventh place in the Fighting Irish record books with 391 career assists, passing former teammate Melissa Lechlither (388 from 2006-10) ... Mallory appeared in her 129th career game, tying for ninth place on the Notre Dame career games played list.

18

#2 Notre Dame 76, Cincinnati 50 January 14, 2012 Fifth Third Arena (Cincinnati, Ohio)

Notre Dame (76)

Player	min	fg-a	3fg-a	ft-a	reb	ast	pf	tp	
Peters	23	8-12	0-0	1-3	6	2	3	17	
Diggins	25	1-5	0-0	2-3	7	11	1	4	
Novosel	26	7-11	2-2	5-5	4	1	1	21	
Mallory	27	1-5	0-3	0-0	3	0	2	2	
McBride	18	3-6	0-0	1-1	1	2	3	7	
Holloway	11	0-1	0-0	0-0	2	2	0	0	
Achonwa	19	4-8	0-1	0-0	1	1	1	8	
Miller	17	0-1	0-0	0-0	1	2	2	0	
Turner	13	1-6	0-2	2-2	0	0	4	4	
Wright	14	2-3	0-0	2-2	7	0	0	6	
Braker	7	2-3	0-0	3-4	2	0	1	7	
Team					3				
Totals	200	29-61	2-8	16-20	37	21	18	76	

Pittsburgh (50)

Player	min	fg-a	3fg-a	ft-a	reb	ast	pf	tp
Turner	23	2-5	0-0	1-3	5	1	2	5
Chisholm	34	2-10	0-1	3-6	5	0	3	7
Cook	21	1-2	1-2	0-0	2	2	1	3
Reaves	30	3-11	2-4	0-0	1	1	4	8
Hollins	38	6-11	0-0	2-4	4	4	4	14
Lovett	29	2-6	0-1	2-2	0	2	2	6
Banks	3	1-2	0-0	0-0	2	0	0	2
Jamison	1	0-0	0-0	0-0	0	0	0	0
Randolph	20	2-3	0-0	1-1	3	1	0	5
Hamilton	1	0-0	0-0	0-0	0	0	0	0
Team					8			
Totals	200	19-50	3-8	9-16	30	11	16	50

Notre Dame 42 34 - 76 Cincinnati 21 29 - 50

FG Pct: Notre Dame 47.5, Cincinnati 38.0. <u>3-PT FG Pct</u>: Notre Dame 25.0, Cincinnati 37.5 <u>FT Pct</u>: Notre Dame 80.0, Cincinnati 56.3. <u>Turnovers</u>: Notre Dame 12, Cincinnati 22. <u>Blocked Shots</u>: Notre Dame 5 (Achonwa 3), Cincinnati 3. <u>Steals</u>: Notre Dame 12 (Diggins 4), Cincinnati 7 (Chisholm 3). <u>Attendance</u>: 2,906.

NOTES: Notre Dame's 17-1 record ties for the second-best 18-game start in school history... the Fighting Irish open BIG EAST Conference play with a 5-0 record for the first time since starting 2000-01, and the the fifth time in school history... Notre Dame's 14-game winning streak is fifth-longest in school history, and longest since a 15-game streak to open the 2009-10 season ... the Fighting Irish registered their 14th 20-point win of the season, and hold their opponent to 50 points or fewer for the 11th time this year ... the Fighting Irish move to 8-0 all-time against Cincinnati (4-0 at home, 4-0 on the road), with the Bearcats joining Providence (19-0) as the two BIG EAST opponents Notre Dame has never lost to ... the margin was the second-largest in the series with Cincinnati, topped only by a 73-41 Fighting Irish win on Feb. 2, 2008, also at Fifth Third Arena ... Notre Dame has held the Bearcats to 50 points or fewer in the past five series games ... the Fighting Irish rise to 75-16 (.824) all-time against Ohio schools, including a 32-7 (.821) record on the road ... Notre Dame is 17-2 (.895) all-time when playing in the city of Cincinnati ... the Fighting Irish forced at least 20 opponent turnovers for the 13th time this year ... Notre Dame recorded at least 20 assists for the 10th time this season ... this marked just the second time all season the Fighting Irish did have at least three players score in double figures (the other was an 80-58 win over Southern California on Nov. 25 at the Junkanoo Jam in Treeport, Bahamas) ... Novosel scored in double figures for the 25th consecutive game, taking over sole possession of second place on the Fighting Irish charts ... Novosel also posted her third consecutive 20-point game, giving her six this season (13 in her career) and making her the second Notre Dame player this year to record three consecutive 20-point unings (Diggins also pulled off thatfeat against Hartford, at #1 Baylor and against Southern California from Nov, 17-25)

... Diggins logged her third double-digit assist game of the year (and fourth of her career), tying her season high with 11 assists ... Diggins is the first Fighting Irish player with three double-digit assist games in one season since 2004-05 when Megan Duffy had four games with 10+ assists ... Diggins also delivered her 400th career assist (she now has 402), becoming the seventh player in school history to reach that milestone ... Braker scored a season-high seven points ... Mallory appeared in her 130th career game, tying for sixth place in school history.



fighting irish women's basketball 2011-12



2011-12 Box Scores

#2 Notre Dame 120, Pittsburgh 44 January 17, 2012 Purcell Pavilion (Notre Dame, Ind.)

Pitts	burgl	h (44)	

Pittsburg	n (44)							
Player	min	fg-a	3fg-a	ft-a	reb	ast	pf	tp
Dunn	18	2-3	0-0	0-1	0	0	1	4
Logan	26	3-8	0-0	1-2	3	0	2	7
Kiesel	34	1-8	0-3	0-0	1	2	2	2
Dowd	31	1-4	0-3	0-0	0	0	2	2
Anderson	26	5-11	0-3	4-5	3	2	2	14
Davis	28	2-10	0-1	4-4	1	2	2	8
Porter	13	0-1	0-0	0-0	1	0	4	0
Golden	24	3-3	0-0	1-1	3	0	2	7
Team					5			
Totale	200	17-48	0-10	10-13	17	6	17	44

Notre Dame (120)

Player	min	fg-a	3fg-a	ft-a	reb	ast	pf	tp
Peters	18	9-13	0-0	2-2	3	1	0	20
Diggins	24	3-7	0-2	5-5	4	9	2	11
Novosel	18	4-8	2-4	3-4	4	4	1	13
Mallory	21	4-5	2-3	1-1	3	4	2	11
McBride	15	5-7	1-1	0-0	2	0	0	11
Holloway	18	1-3	0-0	0-0	3	3	1	2
Achonwa	17	8-9	2-3	1-3	7	3	3	19
Miller	16	1-3	0-0	1-1	6	3	1	3
Turner	20	6-8	2-4	0-0	2	3	2	14
Wright	21	5-7	0-0	1-1	4	2	1	11
Braker	12	2-4	0-0	1-1	2	1	1	5
Team					6			
Totals	200	48-74	9-17	15-18	46	33	14	120

Pittsburgh

FG Pct: Pittsburgh 35.4, Notre Dame 64.9. 3-PT FG Pct: Pittsburgh 0.0, Notre Dame 52.9. FT Pct: Pittsburgh 76.9, Notre Dame 83.3. Turnovers: Pittsburgh 26, Notre Dame 9. Blocked Shots: Pittsburgh 1, Notre Dame 1. Steals: Pittsburgh 4, Notre Dame 14 (Wright 3). Attendance: 8,600.

NOTES: Notre Dame set/tied six school records during the win — most field goals made (also a BIG EAST regular season record), margin of victory in BIG EAST game, margin of victory in a home game (tied), points in home game, points in BIG EAST game and most players in double figures (tied) ... the 120 points also represented the fourth-highest point total ever in a BIG EAST regular season game and most since Jan. 6, 1998 (Connecticut defeated Providence, 126-48 in Storrs, Conn.) ... this is the first time the Fighting Irish have had multiple 100-point games in a season since they did it twice in 1998-99 (the only other time Notre Dame pulled off that feat in the program's 35-year history); Notre Dame now has the top two single-game point totals in the nation this season ... Pittsburgh is the fourth different BIG EAST opponent the Fighting Irish have scored 100 points against since joining the conference in 1995-96 ... Notre Dame tops the since joining the conference in 1995-96... Notre Dame tops the 100-point mark at home for the first time since Nov. 15, 2009 (a 102-57 win over Arkansas-Pine Bluff) and does so in BIG EAST play for the first since Jan. 19, 2008 (104-86 at Georgetown) ... the Fighting Irish shot .649 from the field, the sixth-best field goal percentage in school history (fourth in a home game) and second-best ever in BIG EAST play ... Notre Dame's 33 assists are fourth-most in school history (most ever in BIG EAST action), and most ince a school leaster 39 hondwith capital Markustta and most since a school-record 38 handouts against Marquette on Dec. 21, 1990 ... Notre Dame's 76-point margin of victory ties for the third-largest in school history ... the Fighting Irish held their opponent without a three-point field goal for the first time since Nov. 16, 2008 (LSU 0-for-4) ... Pittsburgh's 17 rebounds were the Nov. 16, 2008 (LSO 0-for-4)... Pittsburgn \$ 1 / rebounds were the fewest by a Fighting Irish opponent in a single game since Feb. 25, 1989 (Xavier - 15) ... the Fighting Irish tallied a season-high nine three-pointers ... Notre Dame extended its winning streak to 15 games, tying the third-longest run in school history ... the Fighting Irish move to 6-0 in BIG EAST play, tying their fourth-best start in conference games since joining the BIG EAST ... Notre Dame set new school records with its seventh 50-point victory of the season, and tied two other season marks with its seventh 40-point win and eighth 90-point outing ... the Fighting Irish had a season-low nine turnovers ... Peters became the fifth Notre Dame player to score 20 points in a game this season, reaching that mark for the fifth time in her career, and first since last year's NCAA national championship game against Texas A&M (21 points) ... Diggins had at least seven assists and zero turnovers in a ... Diggins had at least seven assists and zero turnlovers in a game for the second time this year ... Diggins delivered at least seven assists in a game for the ninth time this year, and second consecutive game ... Novosel extended her streak of double-figure scoring games to 26 in a row, still the second-longest in school history ... Mallory appeared in her 131st career game, tying for third-most in school history.

#2 Notre Dame 76, Villanova 43 January 21, 2012 Purcell Pavilion (Notre Dame, Ind.)

Villanova (43)

<u>Player</u>	min	fg-a	3fg-a	ft-a	reb	ast	pf	tp
Kimmel	16	1-2	1-2	0-0	1	1	3	3
Burford	23	2-5	0-3	0-0	0	4	3	4
Sweeney	15	5-10	0-1	0-1	4	0	4	10
Roberts	35	6-9	2-4	0-0	6	0	1	14
Carey	14	0-2	0-1	0-0	2	4	1	0
Holeman	15	0-5	0-0	0-1	1	0	1	0
Kane	27	0-4	0-1	1-2	3	3	1	1
Pearson	26	1-2	0-1	1-2	4	1	1	3
Suhey	3	0-1	0-1	0-0	0	0	0	0
Leer	26	4-7	0-1	0-0	1	1	3	8
Team					3			
Totals	200	19-47	3-15	2-6	25	14	18	43

Notre Dame (76)

Notre Dame

Notic Dai	116 (10	"						
Player	min	fg-a	3fg-a	ft-a	reb	ast	pf	tp
Peters	22	7-12	0-0	5-8	6	2	1	19
Diggins	25	9-15	0-1	2-2	3	4	0	20
Novosel	27	2-6	0-1	6-6	3	2	0	10
Mallory	26	2-4	0-1	0-0	2	3	0	4
McBride	21	1-7	0-0	6-6	6	2	4	8
Holloway	7	0-1	0-0	0-0	0	0	1	0
Achonwa	10	0-2	0-0	1-2	3	1	1	1
Miller	21	0-2	0-0	0-0	6	1	3	0
Turner	19	1-4	0-2	0-0	1	0	3	2
Wright	11	1-1	0-0	0-1	2	0	0	2
Braker	11	3-4	0-0	4-4	5	0	2	10
Team					5			
Totals	200	26-58	0-5	24-29	42	15	15	76
Villanova	-	16 27	_	43				

FG Pct: Villanova 40.4, Notre Dame 44.8. 3-PT FG Pct: Villanova 20.0, Notre Dame 0.0. FT Pct: Villanova 33.3, Notre Dame 82.8. Turnovers: Villanova 20, Notre Dame 9. Blocked Shots: Villanova 2(Leer 2), Notre Dame 4 (Braker 2). Steals: Villanova 6 (Pearson 2), Notre Dame 10 (Miller 3). Attendance: 9,149 (sellout).

44 32 - 76

NOTES: Notre Dame extends its winning streak to 16 games the third-longest in school history and longest since 2000-01 when the Fighting Irish opened that season on a school-record 23-game winning streak ... that 2000-01 campaign also marked the last time Notre Dame began a BIG EAST season with a record of 7-0 or better (currently the fourth-best start in school history)
– in '00-01, the Fighting Irish opened conference play with a
12-0 record ... the Fighting Irish forced at least 20 opponent
turnovers for the 15th time this season (Villanova came into the game leading the nation with just 11.9 turnovers per game, but had nine at halftime) ... conversely, Notre Dame tied its season low with nine turnovers, a mark it set four days ago against Pittsburgh — the last time the Fighting Irish had consecutive games with 10 turnovers or fewer was Dec. 8 & 11, 2010, when games with 10 turnovers or fewer was Dec. 8 & 11, 2010, when they had 10 apiece in wins at Providence and at home against Creighton ... the Fighting Irish improve to 18-10 all-time against Villanova (9-2 at home), winning their third consecutive game against the Wildcats (something neither side had done in the series since Notre Dame won a series-long six in a row from March 1, 1998-Dec. 6, 2000) ... Notre Dame was held without a three-point field goal for the first time since Jan. 29, 2011, when it went 0-for-4 at Villanova ... Braker tied her career high with 10 points, matching the mark she first set on Nov. 26, 2010, against LIPILI at Purcell Pavilion.— Braker is the 10th different Notre Dame IUPUI at Purcell Pavilion - Braker is the 10th different Notre Dame player to score in double figures this year ... Novosel extended her streak of consecutive games scoring in double figures to 27 in a row, second-longest in school history ... Diggins posted her team-high eighth 20-point game of the season and the 25th of her career (eighth in school history) ... Diggins moved up to 14th place on Notre Dame's all-time scoring list with 1,391 points, passing Shari Matvey (1,371 from 1979-83) ... Novosel rose to 17th place on the Fighting Irish career scoring list with 1,297 points, passing Megan Duffy (1,290 from 2002-06) ... Novosel also moved into fourth place in school history with 390 career free throws made, passing Alicia Ratay (387 from 1999-2003) ... Peters assumed sole possession of third place on the Fighting Irish all-time blocked shot chart with 168, breaking out a tie with Jacqueline Batteast (167 from 2001-05) ... Mallory apopeared Irish all-time blocked shot chart with 168, breaking out a tie with Jacqueline Batteast (167 from 2001-05) ... Mallory appeared in her 132nd career game, tying current Notre Dame assistant coach Niele Ivey (1996-2001) for second on the school's career games played list ... head coach Muffet McGraw registered win No. 575 in her 25th season at Notre Dame ... the Fighting Irish drew their fourth sellout of the season (all in the past six games), as well as their 15th sellout in the past three years and the 21st in school bittory. in school history.

#2 Notre Dame 72, #7/9 Tennessee 44 January 23, 2012 Purcell Pavilion (Notre Dame, Ind.)

Tennessee (44)

Player	min'	fg-a	3fg-a	ft-a	reb	ast	pf	tp
Manning	12	0-3	0-0	0-0	2	0	1	Ó
Johnson	28	3-12	0-0	3-10	9	1	1	9
Massengale	35	1-3	1-2	0-1	1	4	2	3
Simmons	28	5-15	1-3	2-3	2	0	1	13
Stricklen	28	2-10	1-3	0-0	7	3	2	5
Bass	4	0-0	0-0	0-0	0	0	1	0
Williams	3	0-1	0-0	0-0	0	0	1	0
Burdick	18	2-6	0-0	0-0	5	2	3	4
Spani	9	0-2	0-0	0-0	2	1	0	0
Harrison	9	0-0	0-0	2-2	0	0	1	2
Baugh	26	4-9	0-0	0-0	6	1	3	8
Team					1			
Totals	200	17-61	3-8	7-16	35	12	16	44

Notre Dame (72)

Player	min	fg-a	3fg-a	ft-a	reb	ast	pf	tp
Peters	34	8-13	0-0	0-0	16	6	1	16
Diggins	37	10-17	5-7	2-3	5	5	3	27
Novosel	23	2-8	0-2	0-1	1	3	3	4
Mallory	28	0-4	0-3	1-2	1	2	1	1
McBride	38	7-12	0-0	3-3	6	5	0	17
Holloway	2	0-0	0-0	0-0	0	0	0	0
Achonwa	11	3-4	0-0	1-2	3	3	4	7
Miller	9	0-0	0-0	0-0	2	1	3	0
Turner	3	0-0	0-0	0-0	0	0	0	0
Wright	10	0-0	0-0	0-0	1	0	1	0
Braker	5	0-1	0-0	0-0	1	0	0	0
Team					8			
Totals	200	30-59	5-12	7-11	44	25	16	72

Tennessee 18 26 28 **Notre Dame**

FG Pct: Tennessee 27.9, Notre Dame 50.8. 3-PT FG Pct: Tennessee 37.5, Notre Dame 41.7. FT Pct: Tennessee 43.8, Notre Dame 63.6. Turnovers: Tennessee 19, Notre Dame 19. Blocked Shots: Tennessee 4 (Baugh 2), Notre Dame 5 (Peters 3). Steals: Tennessee 8 (Johnson, Massengale, Burdick 2), Notre Dame 11 (Diggins 4). Attendance: 9,149 (sellout).

NOTES: Notre Dame is just the second school ever to defeat both NOTES: Notre Dames is Just the second school ever to dereat both Connecticut and Tennessee in consecutive seasons, duplicating the feat first pulled off by North Carolina in 2005-06 (77-54 vs. Connecticut, 75-63 vs. Tennessee) and 2006-07 (82-76 vs. Connecticut, 70-57 vs. Tennessee) ... the Fighting Irish move to 6-1 against ranked opponents this season, including a 4-1 mark against top-10 teams (all of which were ranked No. 8 or higher in the Associated Press poll at tipoff) ... Notre Dame posts its largest with over against 4 or 10 appends the stiff the 24 5-7 victors. win ever against a top-10 opponent, besting the 84-57 victory it recorded against No. 6/4 Duke on Nov. 21, 1998, at Purcell Pavilion ... the Fighting Irish also set a school record for fewest points allowed to a top-10 opponent, with the old mark coming on Jan. 6, 2001, in a 67-46 win over No. 9/10 Rutgers at Purcell Pavilion Notre Dame earns its second consecutive series win against Tennessee after losing its first 20 meetings with the Lady Vols — the victory also was its first in nine series games at Purcell Pavilion ... Tennessee's 44 points were the fewest scored by the Lady Vols in head coach Pat Summitt's career ... the 28-point margin of defeat was the second-largest in the Summitt era ... Notre Dame has won seven of its last eight meetings with SEC opponents, including both this year against top-10 SEC foes ... Notre Dame reaches the 20-win mark faster than any team in Notre Dame reaches the 20-win mark taster than any team in school history (in terms of calendar date), hitting that milestone eight days earlier than the 2000-01 Fighting Irish squad (Jan. 31, 2001 - 64-44 win at home over Providence) ... the Fighting Irish have posted at least 20 wins for the 18th time in 19 seasons (22nd in 25-year Muffet McGraw era) ... the Fighting Irish tied a school record with their 14th game of the season holding the opponent to 50 points or fewer (including the past four) ... Peters opponent to 5U points or fewer (including the past four)... Peters logged her fourth double-double of the year (15th of her career), adding a career-high 16 rebounds and career-best six assists ... Peters is the first Notre Dame player with 15 points/15 rebounds in a game since Jan. 31, 2009, when Lindsay Schrader piled up 19 points and 15 rebounds against Cincinnati ... Peters' 16 rebounds are the most by a Notre Dame player in a game since Jan. 13, 2007, when Erica Williamson had 18 rebounds at USF.

Jani. 13, 2007, Well-Brick williamsof had to reboulds at 050.

Diggins scored a season high-tying 27 points (also at No. 1
Baylor on Nov. 20) ... Novosel had her streak of 27 consecutive games scoring in double figures (second-longest in school history) snapped, finishing in single digits for the first time since March 7, 2011 (eight points vs. DePaul) ... the Fighting Irish had their fifth scollage of the space of the story of games) are their fifth sellout of the season (all in the past seven games), as well as 16th in the past three years and 22nd in school history.







2011-12 Box Scores

22

#2 Notre Dame 71, St. John's 56 January 28, 2012 Carnesecca Arena (Jamaica, N.Y.)

Notre Dame (71)

Player	min	fg-a	3fg-a	ft-a	reb	ast	pf	tp
Peters	34	8-12	0-0	2-2	15	2	4	18
Diggins	38	9-15	0-2	6-8	2	6	1	24
Novosel	34	6-17	1-2	2-2	5	2	3	15
Mallory	26	1-4	0-2	0-0	3	3	3	2
McBride	33	2-9	1-1	3-4	11	2	1	8
Holloway	1	0-0	0-0	0-0	0	0	0	0
Achonwa	18	2-5	0-0	0-0	3	0	0	4
Miller	10	0-2	0-0	0-0	1	0	2	0
Turner	2	0-0	0-0	0-0	0	0	1	0
Wright	1	0-0	0-0	0-0	0	0	0	0
Braker	3	0-0	0-0	0-0	0	0	1	0
Team					9			
Totals	200	28-64	2-7	13-16	49	15	16	71

St. John's (56)

Player	min	fg-a	3fg-a	ft-a	reb	ast	pf	tp
Stevens	33	5-11	0-0	0-1	2	3	4	10
Nwachukwu	22	2-8	0-0	0-0	4	1	1	4
McKenith	32	4-11	1-3	0-0	7	4	4	9
McPherson	31	3-12	0-3	2-2	4	1	3	8
Smith	36	4-8	0-0	2-2	5	2	3	10
Thompson	8	0-2	0-0	3-4	2	0	0	3
Brown	6	0-0	0-0	0-0	0	0	0	0
Blanding	1	0-0	0-0	0-0	0	0	0	0
Langley	17	2-5	1-1	1-1	1	0	2	6
Jones	1	0-0	0-0	0-0	0	0	0	0
Harris	13	2-5	2-3	0-0	1	0	0	6
Team					3			
Totals	200	22-62	4-10	8-10	29	11	17	56

Notre Dame 43 28 - 71 St. John's 23 33 - 56

FG Pct: Notre Dame 43.8, St. John's 35.5. 3-PT FG Pct: Notre Dame 28.6, St. John's 40.0. FT Pct: Notre Dame 81.3, St. John's 80.0. Turnovers: Notre Dame 19, St. John's 17. Blocked Shots: Notre Dame 9 (Peters 5), St. John's 6 (Nwachukwu 4). Steals: Notre Dame 11 (Peters 4), St. John's 9 (McPherson 4). Attendance: 1,808.

NOTES: The Fighting Irish reach the midpoint of the BIG EAST Conference season undefeated for the fourth time since joining the BIG EAST in 1995-96, and the first time since 2000-01 ... Notre Dame improves to 21-3 all-time against St. John's, earning its first win at Carnesecca Arena since Feb. 17, 2004 (a 69-56 triumph) ... the Fighting Irish are 51-5 (911) all-time against teams from the state of New York, including a 19-4 (826) record on the road ... the Fighting Irish grabbed 49 rebounds, their highest total in BIG EAST play this year and the 14th time in the past 16 games they have piled up at least 40 rebounds ... prior to the Jan. 23 Tennessee game, Notre Dame had gone more than three years without a player ecording a 15-point/15-rebound game — now it has had a player do so in consecutive games ... Peters is the first Notre Dame player to post consecutive 15-point/15-rebound games, as well as consecutive 15-rebound games since Dec. 21 & 30, 1992, when Letitia Bowen had 16 points and 15 rebounds against Georgia, followed by 16 points and 18 rebounds against Georgia, followed by 16 points and 18 rebounds against Georgetown ... Peters is the first Fighting Irish player with two 15-rebound games in one season high five blocked shots, the fifth time in her career she has posted a five-block outing ... Peters moved to ninth place on Notre Dame's career rebounding list with 750 boards, passing Shari Matvey (742 from 1979-83) ... for the second time this season, Diggins has strung together three consecutive 20-point games, following up on her 20-point afternoon against Villanova on Jan. 21, and 27 points two nights later against No. 7/9 Tennessee ... Diggins rose to 11th place on Notre Dame's all-time scoring list with 750 boards, passing Shari Matvey (742 from 1979-83) ... for the second time this season, Diggins rose to 11th place on Notre Dame's all-time scoring list with 1,442 points, passing former teammate Lindsay Schrader (1,429 from 2005-10), current Fighting Irish assistant coach Niele Ivey (1,430 from





3 Whitney Holloway

5-4 • Freshman • Guard Plainfield, III. • Montini Catholic Nicknames: Whit, Shorty Major: First Year of Studies


As a Freshman (2011-12): Scored first career points during 22 minutes of action against Indiana State with a five-point effort and three steals • grabbed a pair of rebounds with two steals and six points in a win over Hartford • season-best four rebounds and four assists with two steals in a home rout of Marquette • four points, two assists and a pair of steals vs. UCF • two rebounds and two assists at Cincinnati.

Career Highs
Points
Rebounds 4 vs. Marquette (12/7/11)
Assists 4 vs. Marquette (12/7/11)
Field Goals2 (three times) last vs. UCF (12/20/11)
Field Goal Attempts 6 vs. Indiana State (11/13/11)
3-Point Field Goals 1 vs. Indiana State (11/13/11)
3-Point Field Goal Attempts
Free Throws
Free Throw Attempts 4 at Seton Hall (1/4/12)
Steals
Blocked Shots
Minutes Played22 vs. Indiana State (11/13/11)
Tidbits
Double-doubles Double-figure scoring games 20-point games 5-steal games

Holloway	's Caı	reer S	Statis	stics ((all g	ames)																			
Year	GP	GS	Min	Avg	FG	FGA	Pct	FG	FGA	Pct	FT	FTA	Pct	Off	Def	Tot	Avg	PF	FO	Ast	то	Blk	Stl	Pts	Avg
2011-12	19	0	205	10.8	10	34	.294	1	7	.143	4	10	.400	5	20	25	1.3	12	0	21	19	0	15	25	1.3
TOTAL	19	0	205	10.8	10	34	.294	1	7	.143	4	10	.400	5	20	25	1.3	12	0	21	19	0	15	25	1.3
Holloway's Career Statistics (BIG EAST games)																									
Voor	CD	CC	Min	A.,	EC	EC A	Dot	EC		Dot	CT	ETA	Dot	Off	Dof	Tot	A.,	DE	EΩ	A 0+	TΩ	DIL	C+I	Dto	A.,

Year	GP	GS	Min	Avg	FG	FGA	Pct	FG	FGA	Pct	FT	FTA	Pct	Off	Def	Tot	Avg	PF	FO	Ast	TO	Blk	Stl	Pts	Avg
2011-12	7	0	63	9.0	1	8	.125	0	1	.000	1	4	.250	0	10	10	1.4	6	0	10	8	0	4	3	0.4
TOTAL	7	0	63	9.0	1	8	.125	0	1	.000	1	4	.250	0	10	10	1.4	6	0	10	8	0	4	3	0.4

Holloway's 201	11-12 Gar	ne-k	y-Ga	me I	Result	s																		
Opponent	Date	GS	Min	FG	FGA	Pct	3FG	FGA	Pct	FT	FTA	Pct	Off	Def	Tot	Avg	PF	FO	Α	то	Blk	Stl	Pts	Avg
AKRON	11/11/11		8	0	1	.000	0	1	.000	0	0	.000	0	0	0	0.0	0	0	2	0	0	1	0	0.0
INDIANA STATE	11/13/11		22	2	6	.333	1	3	.333	0	0	.000	0	1	1	0.5	3	0	0	3	0	3	5	2.5
HARTFORD	11/17/11		14	2	3	.667	0	1	.000	2	2	1.000	1	1	2	1.0	0	0	1	0	0	2	6	3.7
vs USC	11/25/11		4	1	3	.333	0	0	.000	0	0	.000	1	0	1	1.0	0	0	0	0	0	0	2	3.3
PENN	12/02/11		17	1	5	.200	0	1	.000	0	0	.000	1	1	2	1.2	0	0	0	2	0	1	2	3.0
at Creighton	12/04/11		12	0	0	.000	0	0	.000	1	2	.500	1	0	1	1.2	1	0	1	0	0	0	1	2.7
MARQUETTE	12/07/11		15	0	3	.000	0	1	.000	0	0	.000	0	4	4	1.6	4	0	4	2	0	2	0	2.3
at Purdue	12/10/11		4	0	1	.000	0	0	.000	0	0	.000	0	2	2	1.6	0	0	0	1	0	0	0	2.0
KENTUCKY	12/18/11		0	0	0	.000	0	0	.000	0	0	.000	0	0	0	1.4	0	0	0	0	0	0	0	1.8
UCF	12/20/11		21	2	3	.667	0	0	.000	0	0	.000	1	0	1	1.4	2	0	2	1	0	2	4	2.0
LONGWOOD	12/28/11		18	1	2	.500	0	0	.000	0	0	.000	0	2	2	1.5	0	0	2	0	0	0	2	2.0
at Mercer	12/30/11		20	0	2	.000	0	0	.000	0	2	.000	0	3	3	1.6	0	0	3	4	0	2	0	1.8
at Seton Hall	01/04/12		11	0	0	.000	0	0	.000	1_	4	.250	0	1	1	1.5	0	0	1_	2	0	0	1	1.8
at Georgetown	01/10/12		0	0	0	.000	0	0	.000	0	0	.000	0	0	0	1.4	0	0	0	0	0	0	0	1.6
at Cincinnati	01/14/12		11	0	1	.000	0	0	.000	0	0	.000	0	2	2	1.5	0	0	2	2	0	0	0	1.5
PITTSBURGH	01/17/12		18	1	3	.333	0	0	.000	0	0	.000	0	3	3	1.6	1	0	3	1	0	1	2	1.6
VILLANOVA	01/21/12		7	0	1	.000	0	0	.000	0	0	.000	0	0	0	1.5	1	0	0	0	0	0	0	1.5
TENNESSEE	01/23/12		2	0	0	.000	0	0	.000	0	0	.000	0	0	0	1.4	0	0	0	0	0	0	0	1.4
at St. John's	01/28/12		1	0	0	.000	0	0	.000	0	0	.000	0	0	0	1.3	0	0	0	1	0	1	0	1.3
Totals		0	205	10	34	.294	1	7	.143	4	10	.400	5	20	25	1.3	12	0	21	19	0	15	25	1.3



Skylar Diggins

5-9 • Junior • Guard South Bend, Ind. • Washington Nickname: Sky

Major: Management-Entrepreneurship

2011-12 Honors: John R. Wooden Award Midseason Top 20 List • AP Preseason All-American

- ESPN.com Preseason All-American BIG EAST Preseason Player of the Year Candidate for State Farm Wade Trophy and Naismith Trophy Preseason All-BIG EAST (unanimous)
 - Two-time BIG EAST Player of the Week (Nov. 21, Jan. 9) Preseason WNIT All-Tournament Team
 - Junkanoo Jam (Freeport Division) All-Tournament Team
 - BIG EAST Weekly Honor Roll (Nov. 28, Jan. 2, Jan. 30)

As a Junior (2011-12): Ranks fourth in BIG EAST in scoring (17.0 ppg.), as well as first in the league in assists (5.8 apg.) and assist/turnover ratio (2.4), fourth in steals (2.5 spg.), fifth in free throw percentage (.833) and 10th in field goal percentage (.528) • scored 20+ points in four of the season's first six contests • named BIG EAST Player of the Week (Nov. 21) after averaging 21.0 points, 6.0 assists and 3.3 steals per game with a .544 field goal percentage (31-of-57), .864 free throw percentage (19-of-22) and 1.5 assist-to-turnover ratio in leading Notre Dame to a runner-up finish in the Preseason WNIT • had 21 points and season-high eight assists vs. Akron • tallied 14 points (6-9 FG), seven assists (no turnovers) and six steals against Indiana State • piled up 22 points (9-14 FG), six assists and four steals against Hartford • had seasonhigh 27 points in Preseason WNIT title game at #1 Baylor • scored 22 points with five steals vs. USC • tallied 19 points and eight rebounds vs. #7/6 Duke, including gametying layup with 13.9 seconds left • totaled five assists and five steals against Penn • matched season high with eight assists at Creighton • filled the stat sheet against Marquette to open BIG EAST play with 17 points, seven assists and six of Notre Dame's 18 steals • had more assists (7) than Purdue's entire team (5) while scoring nine points with six rebounds against the 12th-ranked Boilermakers • registered third career double-double with 16 points and 11 assists vs. #8/7 Kentucky, becoming the first Notre Dame player since 2001 to dish out at least seven assists in four straight contests • scored 14 points in 16 minutes vs. UCF • good for another double-double with 11 points and 10 assists in only 18 minutes of action against Longwood • had 21 points in 16 minutes at Mercer, becoming the first Fighting Irish player in seven years not to miss a shot from the floor (8-8 FG, 1-1 3FG, 4-4 FT) • perfect from the line (6-6 FT) and scored 14 points in 21 minutes at Seton Hall • recorded team-high 22 points - 16 of which came in the second half and overtime - to help hand #2 Connecticut its first BIG EAST defeat since 2008 • also had game-high four steals as the Irish forced the Huskies to commit a season-high 27 turnovers en route to being named the BIG EAST Player of the Week for the second time on the season • scored over 20 points for the third time in four outings with 22 points (7-12 FG, 8-10 FT) with four assists at #18/17 Georgetown • 11 steals, four steals and seven rebounds at Cincinnati • posted

-	
	Career Highs Points31
	vs. Vermont (3/23/10)
	Rebounds11
	vs. Gonzaga (12/29/10)
	Assists
	Field Goals
	Field Goal Attempts21 (twice) last vs. UCLA (11/18/10)
	3-Point Field Goals
	3-Point Field Goal Attempts
	Free Throws
	Free Throw Attempts13 at DePaul (2/28/11)
	Steals
	Blocked Shots
	Minutes Played
	Tidbits
	Double-doubles 4
	Double-figure scoring games
	20-point games
	30-point games
	5-assist games41
	5-steal games 10

Diggins'	Caree	r Sta	atistic	s (all	gam	es)																		
Year	GP	GS	Min	Avg	FG	FGA	Pct	FG FG	A Pct	FT	FTA	Pct	Off	Def	Tot	Avg	PF	FO	Ast	то	Blk	Stl	Pts	Avg
2009-10	35	30	1028	29.4	169	385	.439	35 10	.350	111	142	.782	48	95	143	4.1	80	0	112	97	23	90	484	13.8
2010-11	39	38	1226	31.4	202	468	.432	36 10	.333	145	198	.732	42	114	156	4.0	72	0	186	155	17	75	585	15.0
2011-12	22	22	617	28.0	130	246	.528	18 47	.383	95	114	.833	22	43	65	3.0	37	0	128	54	12	56	373	17.0
TOTAL	96	90	2871	29.9	501	1099	.456	89 25	.349	351	454	.773	112	252	364	3.8	189	0	426	306	52	221	1442	15.0
Diggins'	Caree	r Sta	atistic	s (BI	G EA	ST ga	mes)																	
Year	GP	GS	Min	Ανα	FG	FGΔ	Pct	FG FG	Δ Pct	FT	FΤΔ	Pct	Off	Def	Tot	Ανα	PF	FΩ	Δst	TΩ	Blk	Stl	Pts	Ανα

Year	GP	GS	Min	Avg	FG	FGA	Pct	FG	FGA	Pct	FT	FTA	Pct	Off	Det	Tot	Avg	PF	FO	Ast	TO	Blk	Sti	Pts	Avg
2009-10	16	15	479	29.9	76	172	.442	17	49	.347	53	70	.757	21	38	59	3.7	41	0	50	39	7	36	222	13.9
2010-11	16	15	507	31.7	71	179	.397	12	39	.308	75	98	.765	21	55	76	4.8	34	0	73	63	6	32	229	14.3
2011-12	8	8	235	29.4	45	90	.500	5	17	.294	39	46	.848	6	20	26	3.3	10	0	46	17	5	20	134	16.8
TOTAL	40	38	1221	30.5	192	441	.435	34	105	.324	167	214	.780	48	113	161	4.0	85	0	169	119	18	88	585	14.6

(continued) 20 points and four assists during a home victory vs. Villanova • matched a season-high mark with 27 points (including career-high 5-7 3FG) and added five rebounds, five assists and four steals in a home blowout win over #7 Tennessee • hit 9 of 15 shots from the field to total 24 points and had six assists while matching a career-best three blocks at St. John's.

Diggins' 2011-12 Game-by-Game Results Section Part Part																								
Opponent	Date	GS	Min	FG	FGA	Pct	3FG	FGA	Pct	FT	FTA	Pct	Off	Def	Tot	Avg	PF	FO	Α	то	Blk	Stl	Pts	Avg
AKRON	11/11/11	*	33	7	14	.500	1	3	.333	6	8	.750	2	0	2	2.0	2	0	8	5	2	2	21	21.0
INDIANA STATE	11/13/11	*	20	6	9	.667	1	1	1.000	1	1	1.000	1	0	1	1.5	1	0	7	0	0	6	14	17.5
HARTFORD	11/17/11	*	23	9	14	.643	0	2	.000	4	4	1.000	0	0	0	1.0	2	0	6	4	0	4	22	19.0
at Baylor	11/20/11	*	36	9	20	.450	1	3	.333	8	9	.889	3	1	4	1.8	4	0	3	7	0	1_	27	21.0
vs USC	11/25/11	*	30	7	14	.500	1	3	.333	7	7	1.000	0	0	0	1.4	2	0	3	0	0	5	22	21.2
vs Duke	11/26/11	*	37	5	12	.417	1	3	.333	8	10	.800	2	6	8	2.5	3	0	3	4	0	1	19	20.8
PENN	12/02/11	*	22	3	8	.375	0	2	.000	2	3	.667	0	2	2	2.4	1_	0	5	1	0	5	8	19.0
at Creighton	12/04/11	*	26	4	5	.800	0	1	.000	0	0	.000	0	0	0	2.1	2	0	8	3	2	2	8	17.6
MARQUETTE	12/07/11	*	25	6	11	.545	1	2	.500	4	4	1.000	2	1	3	2.2	0	0	7	3	0	6	17	17.6
at Purdue	12/10/11	*	31	4	8	.500	0	1	.000	1	2	.500	1	5	6	2.6	1	0	7	3	1	1	9	16.7
KENTUCKY	12/18/11	*	37	5	12	.417	1	1	1.000	5	8	.625	1	1	2	2.5	2	0	11	3	0	0	16	16.6
UCF	12/20/11	*	16	4	5	.800	0	0	.000	6	6	1.000	1	3	4	2.7	1_	0	2	0	1	1_	14	16.4
LONGWOOD	12/28/11	*	18	4	10	.400	1	2	.500	2	3	.667	4	1	5	2.8	1	0	10	1	1	3	11	16.0
at Mercer	12/30/11	*	16	8	8	1.000	1	1	1.000	4	4	1.000	0	0	0	2.6	2	0	4	1	0	1	21	16.4
at Seton Hall	01/04/12	*	21	3	6	.500	2	2	1.000	6	6	1.000	0	2	2	2.6	0	0	3	2	0	1_	14	16.2
CONNECTICUT	01/07/12	*	42	7	19	.368	2	5	.400	6	8	.750	0	2	2	2.6	2	0	2	2	1	4	22	16.6
at Cincinnati	01/14/12	*	25	_1_	5	.200	0	0	.000	2	3	.667	2	5	7	2.8	1	0	11	2	0	4	4	16.2
PITTSBURGH	01/17/12	*	24	3	7	.429	0	2	.000	5	5	1.000	1	3	4	2.9	2	0	9	0	0	2	11	15.9
VILLANOVA	01/21/12	*	25	9	15	.600	0	1	.000	2	2	1.000	1	2	3	2.9	0	0	4	0	1	2	20	16.1
TENNESSEE	01/23/12	*	37	10	17	.588	5	7	.714	2	3	.667	1	4	5	3.0	3	0	5	5	0	4	27	16.6
at St. John's	01/28/12	*	38	9	15	.600	0	2	.000	6	8	.750	0	2	2	3.0	1	0	6	3	3	0	24	17.0
TOTAL		22	617	130	246	.528	18	47	.383	95	114	.833	22	43	65	3.0	37	0	128	54	12	56	373	17.0



Madison Cable

5-11 • Freshman • Guard
Mt. Lebanon, Pa. • Mt. Lebanon
Nickname: Maddie
Major: First Year of Studies

																\neg							
As a Fresh stress fractu										of the	seas	on a	fter	suffe	ering		oints			eer H	ighs 		
																F	Rebour	ıds					
																ļ	Assists.						
																F	Field G	oals					
																F	Field G	oal At	tempts	3			
																3	8-Point	Field	Goals				
																3	8-Point	Field	Goal /	Att			
																F	ree Th	rows.					
																F	ree Th	row A	ttemp	ts			
																5	Steals						
																E	Blocked	d Shot	s				
																N	/linutes	Playe	ed				
																Į,	Doublo	doub		Tidbit			
																		-					
																5	-steal	game	s				
Cable's 2011-	12 Ga	me-by-	Gar	ne Re	esults	i																	
Opponent	Date	GS M	lin	FG F	GA	Pct	3FG FGA	Pct	FT	FTA	Pct	Off	Def	Tot	Avg	PF -	FO	Α	то	Blk	Stl	Pts	Avg
TOTAL	-	-	-	-	-	-		-	-		-	-	-	-	-	-	-	-	-	-	-	-	
Cable's Caree	r Stat	tistics (á	all ga	ames)																			
		Min A	vg	FG F	GA		FG FGA	Pct	FT	FTA	Pct	Off	Def	Tot	Avg	PF	FO	Ast	TO	Blk	Stl	Pts	Avg
2011-12 - TOTAL -	-	-	-	-	-	-		-	-	-	-	-	-	-	-	-	-	-	-	-	-	-	
Cable's Caree	r Stat	tistics (l	BIG	EAST	game	es)																	
Year GP		Min A			_	Pct	FG FGA	Pct	FT	FTA	Pct	Off	Def	Tot	Avg	PF	FO	Ast	то	Blk	Stl	Pts	Avg
<u>2011-12 -</u> TOTAL -	-	-	<u>-</u>	-	-	-		-	-	-	-	-	-	-	-	-	-	-	-	-	-	-	-



Natalie Achonwa

NATALIE UH • CHAWN • WUH 6-3 • Sophomore • Forward Guelph, Ontario • St. Mary's Catholic Nickname: Ace Major: Undeclared

As a Sophomore (2011-12): Fifth in BIG EAST with a .581 field goal percentage • ranks sixth in BIG EAST with .585 field goal percentage in conference games • missed first three games of season while recovering from preseason surgery to correct torn meniscus (suffered in preseason practice) • first action of the season came during a scoreless 12 minutes at Baylor which yielded four rebounds • eight points in 19 minutes against USC • seven points and seven rebounds in 13 minutes against Penn scorched Creighton for a career-high 20 points (8-11 FG) in 18 minutes off the bench • blocked two shots and scored 11 points at Purdue • scored 15 points with five rebounds vs. #8/7 Kentucky • collected a season-best eight rebounds and scored in double digits (12) for the fourth time in five games vs. UCF ● blocked two shots with eight points and five rebounds in a home win over Longwood • connected on nine of 10 free throws while totaling 13 points and three blocks in 12 minutes at Mercer • earned first career start vs. #2 Connecticut and produced four points, four rebounds and three assists in 20 minutes of action • seven points and seven rebounds at #18/17 Georgetown • matched a career-best with three blocks at Cincinnati, adding eight points and a pair of steals • dropped in 19 points (8-9 FG, career-high 2-3 3FG) and grabbed seven rebounds in just 17 minutes against Pittsburgh • needed 11 minutes against #7 Tennessee to record seven points and three assists.

Career Highs
Points
Rebounds
Assists
Field Goals
Field Goal Attempts11 (three times) last at Creighton (12/4/11)
3-Point Field Goals
3-Point Field Goal Attempts3 vs. Pittsburgh (1/17/12)
Free Throws
Free Throw Attempts
Steals
Blocked Shots3 (twice) last at Cincinnati (1/14/12)
Minutes Played
Tidbits
Double-doubles

Achonwa's Career Statistics (all games) Year GP GS Min Avg FG FGA Pct FG FGA Pct FT FTA Pct Off Def Tot Avg PF FO Ast TO Bik Stl Pts Avg 2010-11 39 0 713 18.3 112 198 .566 2 4 .500 44 77 .571 86 122 208 5.3 73 2 44 64 17 32 270 6.9 2011-12 19 1 307 16.2 61 105 .581 2 8 .250 33 50 .660 29 55 84 4.4 36 0 25 27 18 10 157 8.3																									
Year	GP	GS	Min A	vg	FG	FGA	Pct	FG	FGA	Pct	FT	FTA	Pct	Off	Def	Tot	Avg	PF	FO	Ast	TO	Blk	Stl	Pts	Avg
2010-11	39	0	713 1	3.3	112	198	.566	2	4	.500	44	77	.571	86	122	208	5.3	73	2	44	64	17	32	270	6.9
2011-12	19	1	307 1	3.2	61	105	.581	2	8	.250	33	50	.660	29	55	84	4.4	36	0	25	27	18	10	157	8.3
TOTAL	58	1	1020 1	7.6	173	303	.571	4	12	.333	77	127	.606	115	177	292	5.0	109	2	69	91	35	42	427	7.4
Achonwa	's Car	eer (Statisti	cs (BIG	EAST	games	s)																	
Year	~-																								
rear	GP	GS	Min A	vg	FG	FGA	Pct	FG	FGA	Pct	FT	FTA	Pct	Off	Def	Tot	Avg	PF	FO	Ast	то	Blk	Stl	Pts	Avg
2010-11	<u>GP</u> 16	<u>GS</u> 0	Min A 283 1	vg 7.7	FG 41	FGA 80	Pct .513	FG	FGA	Pct .333	FT 23	FTA 42	Pct .548	Off 30	Def 49	Tot 79	Avg 4.9	PF 26	FO	Ast 15	TO 23	Blk 5	Stl 6	Pts 106	Avg 6.6
		0 1	283 1	vg 7.7 3.3				FG 1 2	FGA 3 5										FO 0			Blk 5 7	Stl 6 5		

Achonwa's 20	11-12 Gar	ne-	by-Ga	me l	Resul	ts																		
Opponent	Date	GS	Min	FG	FGA	Pct	3FG	FGA	Pct	FT	FTA	Pct	Off	Def	Tot	Avg	PF	FO	Α	то	Blk	Stl	Pts	Avg
at Baylor	11/20/11		12	0	2	.000	0	1	.000	0	0	.000	1	3	4	4.0	2	0	0	1	0	0	0	0.0
vs USC	11/25/11		19	4	6	.667	0	0	.000	0	0	.000	0	1	1	2.5	3	0	1	4	0	0	8	4.0
vs Duke	11/26/11		21	0	3	.000	0	0	.000	0	1	.000	1	6	7	4.0	3	0	0	0	0	1	0	2.7
PENN	12/02/11		13	3	8	.375	0	1	.000	1	2	.500	2	5	7	4.8	1	0	0	1	0	0	7	3.8
at Creighton	12/04/11		18	8	11	.727	0	0	.000	4	5	.800	0	4	4	4.6	2	0	1	1	2	0	20	7.0
MARQUETTE	12/07/11		15	3	5	.600	0	1	.000	0	0	.000	1	0	1	4.0	2	0	1_	3	1	1_	6	6.8
at Purdue	12/10/11		21	3	8	.375	0	1	.000	5	6	.833	3	3	6	4.3	2	0	2	4	2	0	11_	7.4
KENTUCKY	12/18/11		19	5	6	.833	0	0	.000	5	6	.833	4	1	5	4.4	3	0	2	1	2	0	15	8.4
UCF	12/20/11		18	5	9	.556	0	0	.000	2	6	.333	3	5	8	4.8	2	0	2	0	0	1	12	8.8
LONGWOOD	12/28/11		13	4	5	.800	0	0	.000	0	2	.000	3	2	5	4.8	0	0	1	1	2	2	8	8.7
at Mercer	12/30/11		12	2	2	1.000	0	0	.000	9	10	.900	3	1	4	4.7	1_	0	2	1	3	0	13	9.1
at Seton Hall	01/04/12		13	3	6	.500	0	0	.000	1	1	1.000	2	2	4	4.7	2	0	1	1	1	0	7	8.9
CONNECTICUT	01/07/12	*	20	2	2	1.000	0	0	.000	0	0	.000	0	4	4	4.6	2	0	3	1	1	0	4	8.5
at Georgetown	01/10/12		18	2	4	.500	0	0	.000	3	4	.750	0	7	7	4.8	2	0	1_	3	1	0	7_	8.4
at Cincinnati	01/14/12		19	4	8	.500	0	1	.000	0	0	.000	1	0	1	4.5	1	0	1	2	3	2	8	8.4
PITTSBURGH	01/17/12		17	8	9	.889	2	3	.667	1	3	.333	4	3	7	4.7	3	0	3	1	0	1_	19	9.1
VILLANOVA	01/21/12		10	0	2	.000	0	0	.000	1	2	.500	0	3	3	4.6	1	0	1	0	0	0	_1_	8.6
TENNESSEE	01/23/12		11	3	4	.750	0	0	.000	1	2	.500	1	2	3	4.5	4	0	3	1	0	1	7	8.5
at St. John's	01/28/12		18	2	5	.400	0	0	.000	0	0	.000	0	3	3	4.4	0	0	0	1_	0	1_	4	8.3
TOTAL		1	307	61	105	.581	2	8	.250	33	50	.660	29	55	84	4.4	36	0	25	27	18	10	157	8.3



Fraderica Miller

FRUH•DARE•UH•KUH MILLER 5-10 • Senior • Guard Atlanta, Ga. • The Marist School Nickname: Fred


Major: Marketing / Film, TV & Theater

As a Senior (2011-12): Had career-high seven steals in season opener vs. Akron • posted second career double-figure scoring game with 10 points (plus six rebounds and four steals) in Preseason WNIT quarterfinal win over Indiana State • sparked school record-tying 18-point second-half rally vs. #7/6 Duke by helping hold three starting Blue Devil guards (Shay Selby, Chloe Wells, Chelsea Gray) to a combined six points on 2-for-14 shooting with four turnovers in final 20 minutes • matched a career high with three assists vs. Marquette • scored 10 of Notre Dame's 40 bench points while chipping in five rebounds, three assists and five steals against Longwood • made first career start in homecoming game at Mercer with a career-high 11 rebounds in 27 minutes of action • two steals and two assists at Cincinnati • six rebounds and three steals vs. Villanova.

Career Highs
Points11 vs. Arkansas-Pine Bluff (11/15/09)
Rebounds
Assists
Field Goals5 vs. Arkansas-Pine Bluff (11/15/09)
Field Goal Attempts
3-Point Field Goals
3-Point Field Goal Attempts
Free Throws
Free Throw Attempts 6 (twice) last at Mercer (12/30/11)
Steals
Blocked Shots1 (four times) last at Mercer (12/30/11)
Minutes Played27 at Mercer (12/30/11)
Tidbits
Double-doubles Double-figure scoring games3 20-point games Double-figure rebound games2
5-steal games

Miller's C	aroor	Stat	ietice	(all o	oma	c)																			
Year	GP	GS		Avg			Pct	FG	FGA	Pct	FT	FTA	Pct	Off	Def	Tot	Avg	PF	FO	Ast	то	Blk	Stl	Pts	Avg
2008-09	23	0	92	4.0	8	11	.727	0	0	.000	1	5	.200	6	7	13	0.6	25	0	8	5	0	15	17	0.7
2009-10	15	0	118	7.9	16	23	.696	0	0	.000	5	10	.500	16	14	30	2.0	13	0	9	17	2	16	37	2.5
2010-11	33	0	318	9.6	22	51	.431	0	0	.000	19	32	.594	27	42	69	2.1	47	0	25	25	2	48	63	1.9
2011-12	20	1	306	15.3	18	42	.429	0	0	.000	12	18	.667	26	39	65	3.3	54	2	28	30	2	42	48	2.4
TOTAL	91	1	834	9.2	64	127	.504	0	0	.000	37	65	.569	75	102	177	1.9	139	2	70	77	6	121	165	1.8
Miller's C	areer	Stat	istics	(BIG	EAS	ST gam	nes)																		
Miller's C Year	areer GP	Stat GS	istics Min				nes) Pct	FG	FGA	Pct	FT	FTA	Pct	Off	Def	Tot	Avg	PF	FO	Ast	то	Blk	Stl	Pts	Avg
								FG 0	FGA 0	Pct .000	FT 0	FTA 0	Pct .000	Off 2	Def 4	Tot 6	Avg 0.5	PF 10	FO	Ast 5	TO 2	Blk 0	Stl 7	Pts 4	Avg 0.3
Year	GP	GS	Min	Avg	FG	FGA	Pct				FT 0 2											Blk 0 0	Stl 7 2		
Year 2008-09	GP	GS 0	Min 43	Avg 3.3	FG	FGA	Pct .667		0	.000	0	0	.000	2	4	6	0.5	10	0	5	2	Blk 0 0 0	Stl 7 2 17	4	0.3
Year 2008-09 2009-10	GP 13	GS 0	Min 43 5	Avg 3.3 5.0	FG	FGA 3	Pct .667 .000		0	.000	0	0 2	.000	2	4 0	6	0.5 0.0	10 0	0	5 0	2	Blk 0 0 0 0	Stl 7 2 17 13	4 2	0.3 2.0

Miller's 2011-1	2 Game-l	y-C	ame	Res	ults																			
Opponent	Date	GS	Min	FG	FGA	Pct	3FG	FGA	Pct	FT	FTA	Pct	Off	Def	Tot	Avg	PF	FO	Α	TO	Blk	Stl	Pts	Avg
AKRON	11/11/11		16	2	3	.667	0	0	.000	0	0	.000	0	1	1	1.0	4	0	2	3	0	7	4	4.0
INDIANA STATE	11/13/11		20	4	5	.800	0	0	.000	2	4	.500	3	3	6	3.5	3	0	3	0	0	4	10	7.0
HARTFORD	11/17/11		19	0	0	.000	0	0	.000	1	2	.500	0	3	3	3.3	4	0	2	2	0	3	1	5.0
at Baylor	11/20/11		16	0	1	.000	0	0	.000	1	2	.500	1	5	6	4.0	5	1	0	1	0	1	1	4.0
vs USC	11/25/11		6	1	2	.500	0	0	.000	0	0	.000	0	0	0	3.2	2	0	1	0	0	1	2	3.6
vs Duke	11/26/11		12	0	0	.000	0	0	.000	0	0	.000	1	1	2	3.0	2	0	0	1	0	0	0	3.0
PENN	12/02/11		11	0	1	.000	0	0	.000	0	0	.000	1	1	2	2.9	1	0	0	1	0	0	0	2.6
MARQUETTE	12/07/11		17	1	2	.500	0	0	.000	0	0	.000	1	1	2	2.8	2	0	3	2	0	1	2	2.5
at Purdue	12/10/11		12	1	3	.333	0	0	.000	1	1	1.000	2	0	2	2.7	5	1	2	1	0	3	3	2.6
KENTUCKY	12/18/11		8	0	1	.000	0	0	.000	0	0	.000	1	1	2	2.6	2	0	0	0	0	1	0	2.3
UCF	12/20/11		16	1_	3	.333	0	0	.000	0	0	.000	3	1	4	2.7	2	0	1_	3	1_	0	2	2.3
LONGWOOD	12/28/11		20	4	8	.500	0	0	.000	2	2	1.000	4	1	5	2.9	3	0	3	1	0	5	10	2.9
at Mercer	12/30/11	*	27	2	4	.500	0	0	.000	4	6	.667	3	8	11	3.5	3	0	2	3	1	3	8	3.3
at Seton Hall	01/04/12		21	0	0	.000	0	0	.000	0	0	.000	2	1	3	3.5	4	0	2	4	0	2	0	3.1
at Georgetown	01/10/12		12	1	1	1.000	0	0	.000	0	0	.000	0	0	0	3.3	1	0	0	1	0	0	2	3.0
at Cincinnati	01/14/12		17	0	1	.000	0	0	.000	0	0	.000	0	1	1	3.1	2	0	2	0	0	2	0	2.8
PITTSBURGH	01/17/12		16	1	3	.333	0	0	.000	1	1	1.000	3	3	6	3.3	1	0	3	2	0	2	3	2.8
VILLANOVA	01/21/12		21	0	2	.000	0	0	.000	0	0	.000	1	5	6	3.4	3	0	1	3	0	3	0	2.7
TENNESSEE	01/23/12		9	0	0	.000	0	0	.000	0	0	.000	0	2	2	3.4	3	0	1_	0	0	1_	0	2.5
at St. John's	01/28/12		10	0	2	.000	0	0	.000	0	0	.000	0	1	1	3.3	2	0	0	2	0	3	0	2.4
TOTAL		1	306	18	42	.429	0	0	.000	12	18	.667	26	39	65	3.3	54	2	28	30	2	42	48	2.4



Devereaux Peters

DEV•ER•OH PETERS
6-2• 5th-Year Sr. • Forward
Chicago, III. • Fenwick
Nickname: Dev
Major: Graduate Studies

2011-12 Honors: AP Preseason All-American *(honorable mention)* ● Candidate for State Farm Wade Trophy, John R. Wooden Award and Naismith Trophy

- Preseason All-BIG EAST Team BIG EAST Player of the Week (Jan. 23)
 - BIG EAST Weekly Honor Roll (Jan. 30)

As a Fifth-Year Senior (2011-12): Ranks third in BIG EAST in field goal percentage (.583) and fifth in rebounding (8.0 rpg.) • scored in double figures in season's first two games with Akron (10) and Indiana State (14) • grabbed six of eight rebounds on the offensive glass against Hartford • dodged foul trouble to collect eight points and seven rebounds vs. USC • hit six of nine shots and made each of her four free throws for 16 points in a home win over Penn • nearly notched a double-double at Creighton with 10 points and nine rebounds, reversing those numbers one game later vs. Marguette with nine points and 10 rebounds • chalked up first double-double of the season (and 12th of her career) with 16 points and a game-high 11 rebounds at #12 Purdue • second consecutive double-double came in a home win against #8/7 Kentucky after collecting 13 points, 13 rebounds and season-high three blocks • piled up 11 points, seven rebounds and two steals vs. UCF • joined Notre Dame's 1,000-point club while nabbing a third double-double in four outings after posting 19 points and 10 rebounds vs. Longwood • eight points and 10 rebounds with three steals at Seton Hall • outsanding all-around performance in a home win against #2 Connecticut with nine points, seven rebounds, five assists and two steals • posted 10 points and eight rebounds in a road win at #18/17 Georgetown ● went 8-for-12 from the field at Cincinnati for 17 points to go along with six rebounds, two assists, two blocks and two steals • set the pace in dominating win over Pittsburgh with seasonhigh 20 points (9-13 FG) in just 18 minutes • posted 19 points against Villanova, including 17 in the first half when she single-handedly outscored the Wildcats, 17-16 to earn BIG EAST Player of the Week (Jan. 23) honors • logged fourth double-double of the season behind 16 points, career-high 16 rebounds and career-best six assists vs. #7/9 Tennessee (first Notre Dame player since January 2009 with at least 15 points and 15 rebounds in a game) • second consecutive double-double came in the form of an 18-point, 15-rebound outing at St. John's to become the first Irish player to post consecutive 15-point/15-rebound games since Letitia Bowen did so in 1992 ... added season-high five blocks and four steals against the Red Storm.

I	
	Career Highs Points23
	vs. New Hampshire (11/12/10)
	Rebounds
	Assists
	Field Goals
	Field Goal Attempts
	Three-Point Field Goals
	Three-Point Field Goal Attempts
	Free Throws
	Free Throw Attempts10 (twice) last vs. Syracuse (2/1/11)
	Steals
	Blocked Shots
	Minutes Played
	Tidbits
	Double-doubles
	Double-figure scoring games
	Double-figure rebound games 20
	5-block games
	o sicai gailles

Peters' C	areer	Stat	ISTICS	, jun g		-/																			
Year	GP	GS	Min	Avg	FG	FGA	Pct	FG	FGA	Pct	FT	FTA	Pct	Off	Def	Tot	Avg	PF	FO	Ast	то	Blk	Stl	Pts	Avg
2007-08	23	2	468	20.3	82	157	.522	0	0	.000	42	56	.750	57	72	129	5.6	78	5	23	40	45	39	206	9.0
2008-09	3	1	61	20.3	11	16	.688	0	0	.000	0	3	.000	3	10	13	4.3	6	0	5	4	6	5	22	7.3
2009-10	25	0	455	18.2	67	139	.482	0	1	.000	33	60	.550	48	91	139	5.6	69	0	27	30	30	34	167	6.7
2010-11	39	39	953	24.4	195	329	.593	0	0	.000	75	103	.728	128	165	293	7.5	96	3	63	71	68	66	465	11.9
2011-12	22	22	480	21.8	112	192	.583	0	Ω	.000	42	64	.656	65	111	176	8.0	53	2	43	45	27	48	266	12.1
2011-12							.000			.000															
TOTAL	112			21.6			.561	0	1	.000	192	286	.671	301	449	750	6.7	302	10	161	190	176			
TOTAL	112	64	2417	21.6	467	833	.561	0	1						449				10						
	112	64	2417	21.6	467	833	.561	0	1						449				10						
TOTAL	112	64	2417	21.6	467 <i>EAS</i>	833 ST gam	.561		1 FGA						449 Def				10 FO				192 1		
TOTAL Peters' C	112 Career	64 Stat	2417	21.6 s (BIG	467 <i>EAS</i>	833 ST gam	.561 nes)		FGA	.000	192	286	.671	301		750	6.7	302		161	190	176	192 1	1126	10.1
TOTAL Peters' C Year	112 Career GP	64 Stat	2417 istics Min	21.6 s (BIG Avg	467 EAS FG	833 T gam	.561 nes) Pct		FGA 0 1	.000	192 FT	286 FTA	.671 Pct	301 Off	Def	750	6.7	302 PF	FO	161 Ast	190 TO	176 Blk	192 1 Stl 16	1126 Pts	10.1 Avg
Peters' C Year 2007-08	112 Career GP 9	64 Stat GS	2417 istics Min	21.6 s (BIG Avg 17.9	467 EAS FG 30	833 ST gam FGA 58	.561 nes) Pct .517		FGA 0 1 0	.000 Pct	192 FT 22	286 FTA 29	.671 Pct	301 Off 18	Def 34	750 Tot 52	6.7 Avg 5.8	902 PF 37	FO	161 Ast 8	TO 15	176 Blk 13	192 1 Stl 16 19	1126 Pts 82	Avg 9.1
Peters' C Year 2007-08 2009-10	112 Career GP 9 16	64 Stat GS 2 0	2417 cistics Min 161 297	21.6 S (BIG Avg 17.9 18.6	### ##################################	833 ST gam FGA 58 84	.561 nes) Pct .517 .500	FG 0	0	.000 Pct .000 .000	192 FT 22 25	286 FTA 29 39	.671 Pct .759 .641	301 Off 18 30	Def 34	750 Tot 52 92	6.7 Avg 5.8 5.8	PF 37 45	FO	161 Ast 8 12	190 TO 15 20	176 Blk 13 18	192 1 Stl 16 19 28	1126 Pts 82 109	Avg 9.1 6.8

Opponent	Date	GS	Min	FG	FGA	Pct	3FG	FGA	Pct	FT	FTA	Pct	Off	Def	Tot	Ava	PF	FO	Α	то	Blk	Stl	Pts	Avg
AKRON	11/11/11	*	28	5	9	.556	0	0	.000	0	2	.000	3	5	8	8.0	3	0	4	7	1	4	10	10.0
INDIANA STATE	11/13/11	*	16	6	9	.667	0	0	.000	2	2	1.000	1	3	4	6.0	2	0	3	0	0	6	14	12.0
HARTFORD	11/17/11	*	18	1	6	.167	0	0	.000	5	8	.625	6	2	8	6.7	2	0	2	2	1	3	7	10.3
at Baylor	11/20/11	*	26	3	10	.300	0	0	.000	0	0	.000	3	5	8	7.0	4	0	2	3	2	1	6	9.3
vs USC	11/25/11	*	13	4	5	.800	0	0	.000	0	0	.000	2	5	7	7.0	3	0	0	2	0	0	8	9.0
vs Duke	11/26/11	*	11	1	2	.500	0	0	.000	2	2	1.000	1	1	2	6.2	5	1	0	1	1_	0	4	8.2
PENN	12/02/11	*	18	6	9	.667	0	0	.000	4	4	1.000	3	3	6	6.1	0	0	2	1	0	0	16	9.3
at Creighton	12/04/11	*	22	5	7	.714	0	0	.000	0	0	.000	4	5	9	6.5	1	0	2	0	1	4	10	9.4
MARQUETTE	12/07/11	*	23	4	8	.500	0	0	.000	1	2	.500	2	8	10	6.9	1	0	1	4	1	2	9	9.3
at Purdue	12/10/11	*	27	8	17	.471	0	0	.000	0	0	.000	3	8	11	7.3	3	0	0	2	0	3	16	10.0
KENTUCKY	12/18/11	*	27	5	8	.625	0	0	.000	3	8	.375	5	8	13	7.8	5	1	2	0	3	0	13	10.3
UCF	12/20/11	*	14	5	11	.455	0	0	.000	1	4	.250	4	3	7	7.8	2	0	1_	3	1	2	11	10.3
LONGWOOD	12/28/11	*	18	9	13	.692	0	0	.000	_1_	2	.500	4	6	10	7.9	_1_	0	2	1	2	4	19	11.0
at Mercer	12/30/11	*	10	2	2	1.000	0	0	.000	2	2	1.000	0	2	2	7.5	3	0	2	2	0	3	6	10.6
at Seton Hall	01/04/12	*	24	2	3	.667	0	0	.000	4	4	1.000	1	9	10	7.7	_1_	0	1_	11	0	3	8	10.5
CONNECTICUT	01/07/12	*	30	3		.429	0	0	.000	3	5	.600	4	3	7	7.6	4	0	5	4	0	2	9	10.4
at Georgetown	01/10/12	*	24	3	4	.750	0	0	.000	4	4	1.000	2	6	8	7.6	4	0	1_	2	2	0	10	10.4
at Cincinnati	01/14/12	*	23	8	12	.667	0	0	.000	_1_	3	.333	3	3	6	7.6	3	0	2	2	2	2	17	10.7
<u>PITTSBURGH</u>	01/17/12	*	18	9	13	.692	0	0	.000	2	2	1.000	1	2	3	7.3	0	0	1	_1_	1	1_	20	11.2
VILLANOVA	01/21/12	*	22	7	12	.583	0	0	.000	5	8	.625	4	2	6	7.3	1	0	2	0	1	2	19	11.6
TENNESSEE	01/23/12	*	34	8	13	.615	0	0	.000	0	0	.000	5	11	16	7.7	1_	0	6	2	3	2	16	11.8
at St. John's	01/28/12	*	34	8	12	.667	0	0	.000	2	2	1.000	4	11	15	8.0	4	0	2	5	5	4	18	12.1
TOTAL		22	480	112	192	.583	0	0	.000	42	64	.656	65	111	176	8.0	53	2	43	45	27	48	266	12.1



TOTAL

0

400 11.4 29 88

.330 14 43

.326 11

15

Kaila Turner

5-8 • Junior • Guard Joilet, III. • Marian Catholic Nickname: K.T. Major: Psychology

As a Junior (2011-12): Logged over 20 minutes of action in five of first seven contests of the campaign • totaled six points and four assists in 20 minutes against Hartford • grabbed a career-high five rebounds against Penn • dished out season-high five assists at Creighton • opened the BIG EAST portion of the schedule vs. Marquette with season-high eight points and three assists • scored 13 points (career-best-tying 3 3FG) with game-high four assists and three steals vs. UCF • eight points and four steals vs. Longwood • had a career day at Mercer with 17 points while connecting on a trio of three-pointers • returned to double figures against Pittsburgh with 14 points on one of best shooting days of her career (6-8 FG, 2-4 3FG).

Career Highs
Points
Rebounds 5 vs. Penn (12/2/11)
Assists
Field Goals6 vs. Pittsburgh (1/17/12)
Field Goal Attempts13 vs. Longwood (12/28/11)
3-Point Field Goals3 (three times) last at Mercer (12/30/11)
3-Point Field Goal Attempts9 vs. Longwood (12/28/11)
Free Throws 6 at Mercer (12/30/11)
Free Throw Attempts7 at Mercer (12/30/11)
Steals 5 (twice) last vs. IUPUI (11/26/10)
Blocked Shots1 (twice) last at Creighton (12/4/11)
Minutes Played28 vs. IUPUI (11/26/10)
Tidbits
Double-doubles

T		01		- /- !!		\																			
Turner's C	aree	r Sta	tistic	s (all	gam	es)																			
Year	GP	GS	Min	Avg	FG	FGA	Pct	FG	FGA	Pct	FT	FTA	Pct	Off	Def	Tot	Avg	PF	FO	Ast	TO	Blk	Stl	Pts	Avg
2009-10	21	0	128	6.1	15	36	.417	3	16	.188	6	10	.600	1	14	15	0.7	8	0	18	12	0	7	39	1.9
2010-11	39	0	617	15.8	31	103	.301	19	59	.322	24	29	.828	4	39	43	1.1	43	0	65	50	1	31	105	2.7
2011-12	22	0	339	15.4	32	98	.327	17	58	.293	10	11	.909	4	26	30	1.4	37	0	29	14	1	19	91	4.1
TOTAL	82	0	1084	13.2	78	237	.329	39	133	.293	40	50	.800	9	79	88	1.1	88	0	112	76	2	57	235	2.9
Turner's C	Caree	r Sta	tistic	s (BIC	3 EA	ST gai	mes)																		
Year	GP	GS	Min	Avg	FG	FGA	Pct	FG	FGA	Pct	FT	FTA	Pct	Off	Def	Tot	Avg	PF	FO	Ast	то	Blk	Stl	Pts	Avg
2009-10	11	0	31	2.8	3	10	.300	0	4	.000	1	2	.500	0	5	5	0.5	2	0	4	2	0	1	7	0.6
2010-11	16	0	259	16.2	14	45	.311	9	23	.391	8	10	.800	2	18	20	1.3	21	0	20	29	1	11	45	2.8
2011-12	8	0	110	13.8	12	33	.364	5	16	.313	2	2	1.000	1	8	9	1.1	17	0	8	4	0	3	31	3.9

14

.786

31

1.0 40

Turner's 2011-	12 Game-	-by-(Game	Res	sults																			
Opponent	Date	GS	Min	FG	FGA	Pct	3FG	FGA	Pct	FT	FTA	Pct	Off	Def	Tot	Avg	PF	FO	Α	то	Blk	Stl	Pts	Avg
AKRON	11/11/11		20	1_	5	.200	0	2	.000	0	0	.000	1_	0	1	1.0	1	0	2	0	0	1_	2	2.0
INDIANA STATE	11/13/11		21	1_	4	.250	_1_	3	.333	2	2	1.000	0	0	0	0.5	0	0	2	0	0	_1_	5	3.5
HARTFORD	11/17/11		22	2	6	.333	2	4	.500	0	0	.000	1	2	3	1.3	3	0	4	0	0	0	6	4.3
at Baylor	11/20/11		3	0	1	.000	0	1	.000	0	0	.000	0	0	0	1.0	1	0	0	0	0	0	0	3.3
vs USC	11/25/11		20	2	5	.400	1_	4	.250	0	0	.000	0	0	0	0.8	2	0	0	1	0	0	5	3.6
vs Duke	11/26/11		4	0	0	.000	0	0	.000	0	0	.000	1	0	1	0.8	0	0	0	_1_	0	0	0	3.0
PENN	12/02/11		25	0	6	.000	0	3	.000	0	0	.000	0	5	5	1.4	2	0	1	0	0	1_	0	2.6
at Creighton	12/04/11		18	0	3	.000	0	2	.000	0	0	.000	0	0	0	1.3	2	0	5	_1_	1	2	0	2.3
MARQUETTE	12/07/11		22	3	8	.375	2	4	.500	0	0	.000	0	2	2	1.3	2	0	3	1	0	2	8	2.9
at Purdue	12/10/11		11	_1_	2	.500	0	1_	.000	0	0	.000	0	3	3	1.5	2	0	0	2	0	2	2	2.8
KENTUCKY	12/18/11		7	_1_	2	.500	0	_1_	.000	0	0	.000	0	0	0	1.4	1	0	1	_1_	0	2	2	2.7
UCF	12/20/11		27	5	12	.417	3	8	.375	0	0	.000	0	2	2	1.4	1	0	4	1_	0	3	13	3.6
LONGWOOD	12/28/11		25	3	13	.231	2	9	.222	0	0	.000	0	3	3	1.5	2	0	1	_1_	0	4	8	3.9
at Mercer	12/30/11		23	4	6	.667	3	4	.750	6	7	.857	0	3	3	1.6	3	0	1	2	0	0	17	4.9
at Seton Hall	01/04/12		22	1_	5	.200	1	3	.333	0	0	.000	1	3	4	1.8	3	0	1	1_	0	0	3	4.7
CONNECTICUT	01/07/12		8	0	2	.000	0	_1_	.000	0	0	.000	0	0	0	1.7	0	0	0	_1_	0	0	0	4.4
at Georgetown	01/10/12		4	0	0	.000	0	0	.000	0	0	.000	0	0	0	1.6	2	0	1	0	0	0	0	4.2
at Cincinnati	01/14/12		13	_1_	6	.167	0	2	.000	2	2	1.000	0	0	0	1.5	4	0	0	0	0	0	4	4.2
PITTSBURGH	01/17/12		20	6	8	.750	2	4	.500	0	0	.000	0	2	2	1.5	2	0	3	_1_	0	_1_	14	4.7
VILLANOVA	01/21/12		19	_1_	4	.250	0	2	.000	0	0	.000	0	1	1	1.5	3	0	0	0	0	0	2	4.6
TENNESSEE	01/23/12		3	0	0	.000	0	0	.000	0	0	.000	0	0	0	1.4	0	0	0	0	0	0	0	4.3
at St. John's	01/28/12		2	0	0	.000	0	0	.000	0	0	.000	0	0	0	1.4	1	0	0	0	0	0	0	4.1
TOTAL		0	339	32	98	.327	17	58	.293	10	11	.909	4	26	30	1.4	37	0	29	14	_1_	19	91	4.1



2011-12

TOTAL

210 26.3 41

24 1254 22.4 184 404

8

.461

.455

8 16

18 44

.500 34

.409 161

89

21

Natalie Novosel

NATALIE KNOW•VUH•SELL 5-11 • Senior • Guard Lexington, Ky. • Lexington Catholic Nickname: Nasty Major: Anthropology

2011-12 Honors: John R. Wooden Award Midseason Top 20 List • Candidate for State Farm Wade Trophy and Naismith Trophy • Preseason All-BIG EAST

- Lowe's Senior CLASS Award Finalist Junkanoo Jam (Freeport Division) MVP
- Preseason WNIT All-Tournament Team BIG EAST Player of the Week (Dec. 19)
 BIG EAST Weekly Honor Roll (Jan. 16)

As a Senior (2011-12): Eighth in BIG EAST in scoring at 15.4 points per game and sixth in free throw percentage (.823) • scored in double figures in 21 games this season (27-game streak dating back to last year was second-longest in school history before ending Jan. 23 vs. #7/9 Tennessee) • tallied 1,000th career point on a free throw in second half of win over Indiana State • scored 20 points against Hartford on nearperfect shooting (6-7 FG, 2-2 3FG, 6-6 FT) • had career-high 28-point outburst (11-15 FT) with five rebounds at #1 Baylor in Preseason WNIT final • good for 17 points (11-14 FT) against USC • added 15 points vs. #7/6 Duke in the Junkanoo Jam title game, while also banking in the game-winner from the foul line at the buzzer • totaled 14 points against Penn • had 17 points (6-8 FG, 5-5 FT) at Creighton • chalked up 11 points in 11 minutes vs. Marquette • posted 17 points with five rebounds at #12 Purdue • scored team-high 23 points (7-13 FG, 8-8 FT) against #8/7 Kentucky • 12 points and three assist came in a home rout of UCF • matched a career-high with three buckets made from long range vs. Longwood • 13 points and five rebounds at Mercer, followed by a 13-point output at Seton Hall • totaled 20 points, three assists, three steals and sank 10 of 11 free throw attempts - including all six in overtime - during a home win over #2 Connecticut • filled the box score against #18/17 Georgetown with 21 points, seven rebounds, five assists, two steals and matched a career-best with two blocks • made 7-11 FG at Cincinnati (including first six of the game, along with 2-2 3FG and 5-5 FT) for game-high 21 points • hit 6-of-6 free throws and scored 10 points vs. Villanova • scored 15 points at St. John's.

	Career Highs Points
	Rebounds8 (four times) last at South Florida (2/5/11)
1	Assists
	Field Goals8 (four times) last at Baylor (11/20/11)
	Field Goal Attempts24 at Kentucky (11/21/10)
	3-Point Field Goals3 (three times) last vs. Longwood (12/28/11)
	3-Point Field Goal Attempts
	Free Throws
	Free Throw Attempts
	Steals
	Blocked Shots
	Minutes Played41 vs. Connecticut (1/7/12)
	Tidbits Double-doubles Double-figure scoring games

5

76 547

22 16

104 107

0

124 15.5

Novosel's	Care	er S	tatist	ics (a	ll gai	mes)																			
Year	GP	GS	Min	Avg	FG	FGA	Pct	FG	FGA	Pct	FT	FTA	Pct	Off	Def	Tot	Avg	PF	FO	Ast	то	Blk	Stl	Pts	Avg
2008-09	31	0	638	20.6	74	150	.493	1	10	.100	65	90	.722	44	45	89	2.9	57	0	47	60	3	45	214	6.9
2009-10	35	4	527	15.1	59	138	.428	7	20	.350	51	67	.761	26	51	77	2.2	48	0	61	60	7	47	176	5.0
2010-11	39	39	1102	28.3	187	414	.452	31	75	.413	183	232	.789	47	110	157	4.0	64	1	75	102	11	75	588	15.1
2011-12	22	22	549	25.0	112	240	.467	21	50	.420	93	113	.823	26	54	80	3.6	36	1	47	47	8	25	338	15.4
TOTAL	127	65	2816	22.2	432	942	.459	60	155	.387	392	502	.781	143	260	403	3.2	205	2	230	269	29	192	1316	10.4
Novosel's	Care	er S	tatist	tics (E	BIG E	AST g	ames)																		
Year	GP	GS	Min	Avg	FG	FGA	Pct	FG	FGA	Pct	FT	FTA	Pct	Off	Def	Tot	Avg	PF	FO	Ast	TO	Blk	StI	Pts	Avg
2008-09	16	0	341	21.3	42	85	.494	0	1	.000	34	48	.708	22	22	44	2.8	34	0	28	30	2	29	118	7.4
2009-10	16	0	233	14.6	28	61	.459	2	5	.400	16	21	.762	10	18	28	1.8	16	0	23	23	2	13	74	4.6
2010-11	16	16	470	29.4	73	169	.432	8	22	.364	77	102	.755	19	48	67	4.2	22	0	31	38	4	29	231	14.4

208

.919

.774

9

60

34

4.3 13

85

25

113 173

Novosel's 201	I-12 Gam	e-by	-Gan	ne R	esults																			
Opponent	Date	GS	Min	FG	FGA	Pct	3FG	FGA	Pct	FT	FTA	Pct	Off	Def	Tot	Avg	PF	FO	Α	то	Blk	Stl	Pts	Avg
AKRON	11/11/11	*	25	5	14	.357	0	3	.000	3	6	.500	1	2	3	3.0	2	0	1	4	0	2	13	13.0
INDIANA STATE	11/13/11	*	21	3	10	.300	1	3	.333	3	4	.750	0	2	2	2.5	0	0	6	1	0	1	10	11.5
HARTFORD	11/17/11	*	22	6	7	.857	2	2	1.000	6	6	1.000	0	2	2	2.3	1	0	0	3	2	1	20	14.3
at Baylor	11/20/11	*	35	8	18	.444	1	5	.200	11	15	.733	4	1	5	3.0	5	1	1	3	0	1	28	17.8
vs USC	11/25/11	*	23	3	10	.300	0	2	.000	11	14	.786	1	2	3	3.0	3	0	1	1	0	3	17	17.6
vs Duke	11/26/11	*	32	6	20	.300	1	3	.333	2	5	.400	1	3	4	3.2	1	0	0	1	0	2	15	17.2
PENN	12/02/11	*	23	5	9	.556	1	3	.333	3	4	.750	0	0	0	2.7	1	0	2	1	0	3	14	16.7
at Creighton	12/04/11	*	23	6	8	.750	0	1	.000	5	5	1.000	1	3	4	2.9	2	0	1	1	0	1	17	16.8
MARQUETTE	12/07/11	*	11	5	9	.556	0	1	.000	1	1	1.000	0	3	3	2.9	3	0	3	2	0	0	11	16.1
at Purdue	12/10/11	*	26	6	10	.600	1	1	1.000	4	5	.800	2	3	5	3.1	0	0	3	3	0	0	17	16.2
KENTUCKY	12/18/11	*	30	7	13	.538	1	2	.500	8	8	1.000	5	2	7	3.5	4	0	1	8	2	1	23	16.8
UCF	12/20/11	*	17	4	7	.571	2	2	1.000	2	2	1.000	0	2	2	3.3	1	0	3	1	1	1	12	16.4
LONGWOOD	12/28/11	*	20	4	7	.571	3	5	.600	0	0	.000	1	2	3	3.3	0	0	2	1	0	2	11	16.0
at Mercer	12/30/11	*	19	6	10	.600	0	0	.000	1	1	1.000	1	4	5	3.4	0	0	1	1	0	1	13	15.8
at Seton Hall	01/04/12	*	17	6	10	.600	1	1	1.000	0	0	.000	2	1	3	3.4	0	0	2	1	0	0	13	15.6
CONNECTICUT	01/07/12	*	41	5	20	.250	0	1	.000	10	11	.909	2	3	5	3.5	1	0	3	5	0	3	20	15.9
at Georgetown	01/10/12	*	36	6	8	.750	2	4	.500	7	8	.875	1	6	7	3.7	4	0	5	3	2	2	21	16.2
at Cincinnati	01/14/12	*	26	7	11	.636	2	2	1.000	5	5	1.000	2	2	4	3.7	1	0	1	0	0	0	21	16.4
PITTSBURGH	01/17/12	*	18	4	8	.500	2	4	.500	3	4	.750	1	3	4	3.7	1	0	4	1	0	0	13	16.3
VILLANOVA	01/21/12	*	27	2	6	.333	0	1	.000	6	6	1.000	0	3	3	3.7	0	0	2	1	0	0	10	16.0
TENNESSEE	01/23/12	*	23	2	8	.250	0	2	.000	0	1	.000	0	1	1	3.6	3	0	3	2	0	1	4	15.4
at St. John's	01/28/12	*	34	6	17	.353	1	2	.500	2	2	1.000	1	4	5	3.6	3	0	2	3	1	0	15	15.4
TOTAL		22	549	112	240	.467	21	50	.420	93	113	.823	26	54	80	3.6	36	1	47	47	8	25	338	15.4



Brittany Mallory

5-10 • 5th-Year Sr. • Guard Baltimore, Md. • McDonogh School Nicknames: Britt, Chip, Mom Major: Graduate Studies

As a Fifth-Year Senior (2011-12): Ranks ninth in BIG EAST in steals (2.3 spg.) • had five steals in opener vs. Akron • tied Purcell Pavilion record by going 4-for-4 from the three-point line (12 points) against Hartford • scored six points while adding four rebounds and three steals in Junkanoo Jam final vs. #7/6 Duke • matched her career high with six steals at Creighton • perfect from the field in BIG EAST opener against Marquette (including 3-for-3 from three-point land) for 11 points • recorded four steals at #12/14 Purdue • handed out three assists while scoring seven points against UCF • also had four steals against Longwood • 11 points, four steals and three assists at Mercer • posted nine points against #2 Connecticut with three rebounds and a pair of steals in a career-high 40 minutes played • locked down #18/17 Georgetown's Sugar Rodgers with a defensive effort that held the BIG EAST's leading scorer to 13 points on 3-for-18 shooting • chalked up 11 points (4-5 FG, 2-3 3FG) and four assists in victory over Pittsburgh • career-high two blocks vs. #7 Tennessee.

Career Highs Points22
vs. Valparaiso (12/12/09)
Rebounds
Assists
Field Goals7 (three times) last vs. Oklahoma (3/26/11)
Field Goal Attempts
3-Point Field Goals6 vs. Oklahoma (3/26/11)
3-Point Field Goal Attempts
Free Throws
Free Throw Attempts8 (twice) last vs. Tennessee (3/28/11)
Steals6 (twice) at Creighton (12/4/11)
Blocked Shots
Minutes Played40 vs. Connecticut (1/7/12)
Tidbits
Double-doubles1Double-figure scoring games2920-point games2Double-figure rebound games-5-block games75-steal games9

Mallory's	Caree	er St	atisti	cs (all	l gan	nes)																			
Year	GP	GS	Min	Avg	FG	FGA	Pct	FG F	GA	Pct	FT	FTA	Pct	Off	Def	Tot	Avg	PF	FO	Ast	то	Blk	Stl	Pts	Avg
2007-08	33	0	533	16.2	64	187	.342	34 1	122	.279	46	57	.807	26	46	72	2.2	52	0	29	36	3	42	208	6.3
2008-09	7	3	154	22.0	21	45	.467	7 :	20	.350	8	13	.615	5	18	23	3.3	15	0	20	9	1	11	57	8.1
2009-10	35	2	676	19.3	76	206	.369	28	91	.308	49	66	.742	32	74	106	3.0	62	0	79	56	5	61	229	6.5
2010-11	37	35	1021	27.6	83	194	.428	45 1	112	.402	50	68	.735	19	64	83	2.2	76	1	101	64	1	77	261	7.1
2011-12	22	22	588	26.7	41	105	.390	20	61	.328	16	24	.667	6	50	56	2.5	41	0	50	39	5	50	118	5.4
TOTAL	134	62	2972	22.2	285	737	.387	134 4	406	.330	169	228	.741	88	252	340	2.5	246	1	279	204	15	241	873	6.5
								134 4	406	.330	169	228	.741	88	252	340	2.5	246	1	279	204	15	241	873	6.5
TOTAL Mallory's Year			atisti		IG EA	AST ga		134 4		.330 Pct	169 FT	228 FTA	.741 Pct	88 Off	252 Def	340 Tot	2.5 Avg	246 PF	f0	279 Ast	204 TO	15 Blk		873 Pts	
Mallory's	Caree	er St	atisti	cs (Bl	IG EA	AST ga	ames)	FG F							_				FO						Avg 6.6
Mallory's Year	Caree GP	er St	atisti Min	cs (Bl	IG EA	AST ga	ames) Pct	FG F 21	GA	Pct	FT	FTA	Pct	Off	Def	Tot	Avg	PF		Ast	то	Blk	Stl	Pts	Avg
Mallory's Year 2007-08	Caree	er St	atisti Min 246	cs (Bl Avg 15.4	IG EA FG 30	AST ga FGA 73	emes) Pct .411	FG F 21	FGA 55	Pct .382	FT 24	FTA 30	Pct .800	Off 9	Def 15	Tot 24	Avg 1.5	PF 24	0	Ast 14	TO 20	Blk 2	Stl 16	Pts 105	Avg 6.6
Mallory's Year 2007-08 2009-10	Care 6 GP 16	er St GS 0 2	Min 246 320	cs (Bl Avg 15.4 20.0	IG EA FG 30 25	AST ga FGA 73 90	Pct .411 .278	FG F 21 5 10 4 22 4	FGA 55	Pct .382 .250	FT 24	FTA 30 32	Pct .800 .813	Off 9 13	Def 15 29	Tot 24 42	Avg 1.5 2.6	PF 24 29	0	Ast 14 36	TO 20 26	Blk 2	Sti 16 30	Pts 105 86	Avg 6.6 5.4

Mallory's 2011	-12 Game	∍-by-	-Gam	e Re	sults																			
Opponent	Date	GS	Min	FG	FGA	Pct	3FG	FGA	Pct	FT	FTA	Pct	Off	Def	Tot	Avg	PF	FO	Α	то	Blk	Stl	Pts	Avg
AKRON	11/11/11	*	22	1	4	.250	0	2	.000	0	0	.000	0	2	2	2.0	1_	0	2	5	0	5	2	2.0
INDIANA STATE	11/13/11	*	14	2	3	.667	2	2	1.000	2	2	1.000	1_	0	1	1.5	1_	0	0	1_	0	2	8	5.0
HARTFORD	11/17/11	*	26	4	4	1.000	4	4	1.000	0	0	.000	0	3	3	2.0	1_	0	_1_	_1_	0	2	12	7.3
at Baylor	11/20/11	*	32	1	6	.167	0	5	.000	0	0	.000	1	3	4	2.5	4	0	4	1	0	2	2	6.0
vs USC	11/25/11	*	33	_1_	2	.500	1	2	.500	4	4	1.000	0	3	3	2.6	1_	0	_1_	0	0	2	7	6.2
vs Duke	11/26/11	*	37	2	7	.286	_1_	4	.250	_1_	2	.500	_1_	3	4	2.8	3	0	_1_	2	0	3	6	6.2
PENN	12/02/11	*	22	1	3	.333	0	2	.000	0	3	.000	0	4	4	3.0	1_	0	0	1_	0	2	2	5.6
at Creighton	12/04/11	*	30	_1_	4	.250	_1_	_1_	1.000	0	0	.000	_1_	1	2	2.9	2	0	4	4	0	6	3	5.3
MARQUETTE	12/07/11	*	23	4	4	1.000	3	3	1.000	0	0	.000	0	2	2	2.8	1_	0	3	2	1_	2	11	5.9
at Purdue	12/10/11	*	32	_1_	6	.167	0	4	.000	0	0	.000	0	2	2	2.7	2	0	2	_1_	0	4	2	5.5
KENTUCKY	12/18/11	*	37	2	10	.200	1	3	.333	1	2	.500	0	4	4	2.8	3	0	2	2	0	2	6	5.5
UCF	12/20/11	*	18	3	5	.600	_1_	2	.500	0	2	.000	1_	0	1	2.7	0	0	3	0	0	1_	7	5.7
LONGWOOD	12/28/11	*	17	_1_	6	.167	_1_	4	.250	0	0	.000	0	0	0	2.5	1_	0	4	2	1_	4_	3	5.5
at Mercer	12/30/11	*	18	3	5	.600	1	3	.333	4	4	1.000	0	1_	1	2.4	2	0	3	1	0	4	11	5.9
at Seton Hall	01/04/12	*	25	2	5	.400	1	4	.250	0	0	.000	0	5	5	2.5	2	0	3	_1_	0_	2	5	5.8
CONNECTICUT	01/07/12	*	40	3	5	.600	_1_	2	.500	2	2	1.000	_1_	2	3	2.6	4	0	_1_	3	_1_	2	9	6.0
at Georgetown	01/10/12	*	34	_1_	4	.250	0	2	.000	0	0	.000	0	3	3	2.6	4	0	4	0	0_	1_	2	5.8
at Cincinnati	01/14/12	*	27	_1_	5	.200	0	3	.000	0	0	.000	0	3	3	2.6	2	0	0	_1_	0	0	2	5.6
PITTSBURGH	01/17/12	*	21	4	5	.800	2	3	.667	1_	1_	1.000	0	3	3	2.6	2	0	4	1_	0	1_	11	5.8
VILLANOVA	01/21/12	*	26	2	4	.500	0	_1_	.000	0	0	.000	0	2	2	2.6	0	0	3	2	0	_1_	4	5.8
TENNESSEE	01/23/12	*	28	0	4	.000	0	3	.000	_1_	2	.500	0	1	1	2.5	_1_	0	2	5	2	_1_	_1_	5.5
at St. John's	01/28/12	*	26	1	4	.250	0	2	.000	0	0	.000	0	3	3	2.5	3	0	3	3	0	1_	2	5.4
TOTAL		22	588	41	105	.390	20	61	.328	16	24	.667	6	50	56	2.5	41	0	50	39	5	50	118	5.4



2011-12

TOTAL

13

204 25.5

308 23.7

34 68

45 88

.500 4

.511 5 7

6

.667 21

.714

23

Kayla McBride

5-11 • Sophomore • Guard Erie, Pa. • Villa Maria Academy Nickname: K-Mac Major: Undeclared

As a Sophomore (2011-12): Ranks fourth on team (12th in BIG EAST) with .515 field goal percentage • also fourth on team in scoring (11.7 ppg.) • third in BIG EAST in free throw percentage, both overall (.857) and in conference play (.913) • piled up 15 points, four steals and seven boards against Akron • had near-perfect shooting day (6-7 FG, 2-2 3FG, 2-2 FT) en route to 16 points against Indiana State • came back from first-half foul trouble to chip in 13 points and two steals in Preseason WNIT final at #1 Baylor • scored 12 points in Junkanoo Jam title game against #7/6 Duke, including key offensive rebound and free throw in final minute as Irish completed school record-tying 18-point comeback win • pulled down a career-high nine rebounds (five offensive) in win over Penn • one point short (19) of matching her career-high mark vs. Marquette (8-9 FG, 1-1 3FG, 2-2 FT) • dropped 17 points in a home win over #8/7 Kentucky • went 5-for-6 from the field for 11 points with three assists and three steals to help the Irish defeat UCF • checked out with 11 points and three steals at Mercer • hit 6-of-7 shots from the field and totaled 14 points at Seton Hall • registered first career double-double with 10 points and career-high 12 rebounds in a home win over #2 Connecticut — also made game-tying layup with 20.2 seconds left in regulation and clinching basket with 1:01 left in overtime • scored in double figures for the fifth straight time with 16 points and seven rebounds at #18/17 Georgetown • drained each of her six free throw attempts and pulled down game-high six rebounds in a home win over Villanova • scored 17 points (including nine of team's first 11 on 4-4 FG) while adding six rebounds and career-best five assists in 38 minutes vs. #7 Tennessee • snatched 11 caroms and scored eight points at St. John's.

Career Highs Points20
vs. Loyola Marymount (12/30/10)
Rebounds
Assists
Field Goals9 vs. Loyola Marymount (12/30/10)
Field Goal Attempts14 vs. Loyola Marymount (12/30/10)
3-Point Field Goals2 (twice) last vs. Indiana State (11/13/11)
3-Point Field Goal Attempts4 vs. USC (11/25/11)
Free Throws
Free Throw Attempts7 at Mercer (12/30/11)
Steals
Blocked Shots
Minutes Played38 vs. Tennessee (1/23/12)
Tidbits Double-doubles

93

11 121

11.6

McBride's	s Care	eer S	tatistics	(all	gar	mes)																			
Year	GP	GS	Min Av	j F	G	FGA	Pct	FG	FGA	Pct	FT	FTA	Pct	Off	Def	Tot	Avg	PF	FO	Ast	то	Blk	Stl	Pts	Avg
2010-11	19	4	452 23.	8 6	86	122	.557	4	17	.235	25	29	.862	20	43	63	3.3	22	0	29	33	3	18	165	8.7
2011-12	22	20	571 26.	0 1	01	196	.515	8	25	.320	48	56	.857	33	74	107	4.9	44	0	45	42	2	30	258	11.7
TOTAL	41	24	1023 25.	0 1	69	318	.531	12	42	.286	73	85	.859	53	117	170	4.1	66	0	74	75	5	48	423	10.3
McBride's	s Care	eer S	tatistics	(BIC	3 E	:AST c	games))																	
Year	GP	GS	Min Av	g F	G	FGA	Pct	FG	FGA	Pct	FT	FTA	Pct	Off	Def	Tot	Avg	PF	FO	Ast	TO	Blk	Stl	Pts	Avg
2010-11	5	0	104 20.	8 1	11	20	.550	1	1	1.000	5	6	.833	5	12	17	3.4	11	0	6	12	0	2	28	5.6

29

.913

.897

11

16

45

34

46 62


5.6 17

28

16 15

22

Opponent	Date	GS	Min	FG	FGA	Pct	3FG	FGA	Pct	FT	FTA	Pct	Off	Def	Tot	Avg	PF	FO	Α	TO	Blk	Stl	Pts	Avg
AKRON	11/11/11	*	23	6	11	.545	1	1	1.000	2	3	.667	4	3	7	7.0	2	0	1	2	0	4	15	15.0
INDIANA STATE	11/13/11	*	20	6	7	.857	2	2	1.000	2	2	1.000	1	0	1	4.0	2	0	2	2	0	2	16	15.5
HARTFORD	11/17/11	*	24	6	9	.667	0	1	.000	2	3	.667	2	5	7	5.0	0	0	3	2	0	0	14	15.0
at Baylor	11/20/11	*	27	6	13	.462	1	3	.333	0	0	.000	3	1	4	4.8	3	0	0	1	0	2	13	14.5
vs USC	11/25/11	*	32	2	10	.200	0	4	.000	2	2	1.000	0	5	5	4.8	3	0	2	0	0	0	6	12.8
vs Duke	11/26/11	*	33	4	9	.444	0	2	.000	4	5	.800	0	1	1	4.2	2	0	1	1	1	1	12	12.7
PENN	12/02/11	*	24	5	11	.455	0	0	.000	0	0	.000	5	4	9	4.9	4	0	3	3	0	2	10	12.3
at Creighton	12/04/11	*	27	3	11	.273	0	2	.000	3	3	1.000	0	2	2	4.5	1	0	2	1	0	0	9	11.9
MARQUETTE	12/07/11	*	20	8	9	.889	1	1	1.000	2	2	1.000	1	3	4	4.4	3	0	1	1	0	1	19	12.7
at Purdue	12/10/11	*	28	3	6	.500	0	1	.000	0	0	.000	1	3	4	4.4	4	0	3	3	0	1	6	12.0
KENTUCKY	12/18/11	*	35	7	10	.700	0	1	.000	3	4	.750	1	2	3	4.3	3	0	3	7	0	0	17	12.5
UCF	12/20/11	*	18	5	6	.833	0	0	.000	1	1	1.000	3	3	6	4.4	0	0	3	3	0	3	11	12.3
LONGWOOD	12/28/11	*	21	4	8	.500	0	1	.000	0	0	.000	2	4	6	4.5	0	0	1_	0	0	2	8	12.0
at Mercer	12/30/11		17	3	5	.600	0	1	.000	5	7	.714	0	1	1	4.3	3	0	0	1	0	3	11	11.9
at Seton Hall	01/04/12	*	26	6	7	.857	1	1	1.000	1	1	1.000	0	2	2	4.1	2	0	3	4	0	1	14	12.1
CONNECTICUT	01/07/12		35	4	12	.333	0	2	.000	2	3	.667	2	10	12	4.6	2	0	4	3	1	3	10	11.9
at Georgetown	01/10/12	*	36	5	11	.455	0	0	.000	6	6	1.000	0	7	7	4.8	2	0	2	4	0	0	16	12.2
at Cincinnati	01/14/12	*	18	3	6	.500	0	0	.000	1	_1	1.000	0	1	1	4.6	3	0	2	2	0	1	7	11.9
PITTSBURGH	01/17/12	*	15	5	7	.714	1	1	1.000	0	0	.000	1	1	2	4.4	0	0	0	0	0	1	11	11.8
VILLANOVA	01/21/12	*	21	1	7	.143	0	0	.000	6	6	1.000	4	2	6	4.5	4	0	2	0	0	1	8	11.7
TENNESSEE	01/23/12	*	38	7	12	.583	0	0	.000	3	3	1.000	0	6	6	4.6	0	0	5	1	0	1_	17	11.9
at St. John's	01/28/12	*	33	2	9	.222	1	1	1.000	3	4	.750	3	8	11	4.9	1	0	2	1	0	1	8	11.7
TOTAL		20	571	101	196	.515	8	25	.320	48	56	.857	33	74	107	4.9	44	0	45	42	2	30	258	11.7



TOTAL

85 10.6 9 17

0

.529 0 0

34

Markisha Wright

MARR•KEE•SHUH WRIGHT 6-2 • Freshman • Forward Des Moines, Iowa • Des Moines East Nickname: Kish Major: First Year of Studies

2011-12 Honors: BIG EAST Freshman of the Week (Jan. 2)

As a Freshman (2011-12): Debuted with 12 points (5-10 FG) and seven rebounds against Akron • first career double-double came against Indiana State with 14 points (6-9 FG) and game-high 11 rebounds while adding two blocks • snared game-high eight rebounds in Junkanoo Jam win over USC • sank 5-6 FT against Penn • blocked two shots during a home rout of Marquette • scored eight points and pulled down four rebounds vs. Longwood • scored a career-high (and game-best) 24 points on 10-of-12 shooting and collected four rebounds in 20 minutes of action at Mercer • named BIG EAST Freshman of the Week (Jan. 2) after averaging 16.0 points and 4.0 rebounds with a .542 FG% in two games that week • went 5-for-6 at the FT line during a road win over Seton Hall • six points and seven rebounds at Cincinnati • tallied 11 points and season highs of three steals and two assists in win over Pittsburgh.

Career Highs Points24
at Mercer (12/30/11)
Rebounds
Assists2 (three times) last vs. Pittsburgh (1/17/12)
Field Goals
Field Goal Attempts12 (twice) last at Mercer (12/30/11)
3-Point Field Goals
3-Point Field Goal Attempts
Free Throws5 (twice) last at Seton Hall (1/4/12)
Free Throw Attempts7 vs. Indiana State (11/13/11)
Steals
Blocked Shots2 (twice) vs. Marquette (12/7/11)
Minutes Played29 vs. Indiana State (11/13/11)
Tidbits
Double-doubles

Wright's	Caree	r Sta	tistic	s (all	gam	es)																			
Year	GP	GS	Min	Avg	FG	FGA	Pct	FG	FGA	Pct	FT	FTA	Pct	Off	Def	Tot	Avg	PF	FO	Ast	то	Blk	Stl	Pts	Avg
2011-12	22	0	289	13.1	37	78	.474	0	0	.000	36	53	.679	27	40	67	3.0	23	0	11	17	7	8	110	5.0
TOTAL	22	0	289	13.1	37	78	.474	0	0	.000	36	53	.679	27	40	67	3.0	23	0	11	17	7	8	110	5.0
	_																								
Wright's	Caree	r Sta	tistic	s (B/	<u>G EA</u>	<u>ST ga</u>	mes)_																		
Year	GP	GS	Min	Avg	FG	FGA	Pct	FG	FGA	Pct	FT	FTA	Pct	Off	Def	Tot	Avg	PF	FO	Ast	то	Blk	Stl	Pts	Avg
2011-12	8	0	85	10.6	9	17	.529	0	0	.000	12	14	.857	7	14	21	2.6	2	0	5	6	2	5	30	3.8

.000 12 14

.857

14 21

2.6 2

0

Wright's 2011-	12 Game-	-by-(Game	Res	sults																			
Opponent	Date	GS	Min	FG	FGA	Pct	3FG	FGA	Pct	FT	FTA	Pct	Off	Def	Tot	Avg	PF	FO	Α	то	Blk	Stl	Pts	Avg
AKRON	11/11/11		19	5	10	.500	0	0	.000	2	2	1.000	5	2	7	7.0	2	0	2	0	0	1	12	12.0
INDIANA STATE	11/13/11		29	6	9	.667	0	0	.000	2	7	.286	4	7	11	9.0	1	0	2	2	2	0	14	13.0
HARTFORD	11/17/11		22	1	6	.167	0	0	.000	4	6	.667	1	1	2	6.7	1	0	0	0	1	0	6	10.7
at Baylor	11/20/11		13	1	1	1.000	0	0	.000	2	2	1.000	0	0	0	5.0	2	0	1	0	1	1	4	9.0
vs USC	11/25/11		15	0	0	.000	0	0	.000	1	4	.250	3	5	8	5.6	2	0	0	3	0	0	1	7.4
vs Duke	11/26/11		12	0	2	.000	0	0	.000	0	1	.000	1	1	2	5.0	2	0	0	1	0	0	0	6.2
PENN	12/02/11		15	1	3	.333	0	0	.000	5	6	.833	1	1	2	4.6	2	0	0	0	0	0	7	6.3
at Creighton	12/04/11		16	1	2	.500	0	0	.000	2	2	1.000	0	4	4	4.5	4	0	0	2	0	0	4	6.0
MARQUETTE	12/07/11		17	1	3	.333	0	0	.000	4	4	1.000	1	2	3	4.3	0	0	2	0	2	1	6	6.0
at Purdue	12/10/11		4	0	1	.000	0	0	.000	0	0	.000	0	0	0	3.9	0	0	0	1	0	0	0	5.4
KENTUCKY	12/18/11		0	0	0	.000	0	0	.000	0	0	.000	0	0	0	3.5	0	0	0	0	0	0	0	4.9
UCF	12/20/11		15	0	3	.000	0	0	.000	0	0	.000	1	0	1	3.3	2	0	0	1	1	0	0	4.5
LONGWOOD	12/28/11		14	3	12	.250	0	0	.000	2	4	.500	4	0	4	3.4	0	0	0	0	0	0	8	4.8
at Mercer	12/30/11		20	10	12	.833	0	0	.000	4	5	.800	0	4	4	3.4	2	0	1	0	0	1	24	6.1
at Seton Hall	01/04/12		11	0	3	.000	0	0	.000	5	6	.833	1	1	2	3.3	1	0	1	3	0	0	5	6.1
CONNECTICUT	01/07/12		9	0	0	.000	0	0	.000	0	0	.000	0	3	3	3.3	0	0	0	1	0	0	0	5.7
at Georgetown	01/10/12		1	0	0	.000	0	0	.000	0	0	.000	0	0	0	3.1	0	0	0	0	0	0	0	5.4
at Cincinnati	01/14/12		14	2	3	.667	0	0	.000	2	2	1.000	3	4	7	3.3	0	0	0	0	0	1	6	5.4
PITTSBURGH	01/17/12		21	5	7	.714	0	0	.000	1	1	1.000	1	3	4	3.4	1	0	2	1	0	3	11	5.7
VILLANOVA	01/21/12		11	1	1	1.000	0	0	.000	0	1	.000	1	1	2	3.3	0	0	0	1	0	0	2	5.5
TENNESSEE	01/23/12		10	0	0	.000	0	0	.000	0	0	.000	0	1	1	3.2	1	0	0	1	0	0	0	5.2
at St. John's	01/28/12		1	0	0	.000	0	0	.000	0	0	.000	0	0	0	3.0	0	0	0	0	0	0	0	5.0
TOTAL		0	289	37	78	.474	0	0	.000	36	53	.679	27	40	67	3.0	23	0	11	17	7	8	110	5.0



Ariel Braker

ARIEL BREAK•ERR 6-1 • Sophomore • Forward Grosse Pointe Woods, Mich. Grosse Pointe North Nickname: Earl

Major: Undeclared

Career Highs

As a Sophomore (2011-12): Finished with three points, five rebounds and two blocks against Indiana State • scored four points with four rebounds vs. Hartford • tossed in season-high six points in BIG EAST opener vs. Marquette • tied career high with four steals and four free throws made while grabbing seven rebounds in win over UCF • matched a career-high with three blocks and set a personal-best with nine rebounds vs. Longwood • had four points and eight rebounds at Mercer • scored seven points in seven minutes at Cincinnati • collected five points against Pittsburgh • went 4-for-4 from the charity stripe and matched a career-best with 10 points to help the Irish down visiting Villanova.

Ро	ints
Re	bounds
As	sists2 (four times) last at Mercer (12/30/11)
Fie	eld Goals4 (twice) last at Valparaiso (12/20/10)
Fie	eld Goal Attempts 6 vs. IUPUI (11/26/10)
Th	ree-Point Field Goals
Th	ree-Point Field Goal Attempts
Fre	ee Throws4 (three times) last vs. Villanova (1/21/12)
Fre	vs. Southeast Missouri (1/2/11)
Ste	eals
Blo	ocked Shots3 (twice) last vs. Longwood (12/28/11)
Mi	nutes Played17 (twice) last vs. Indiana State (11/13/11)
	Tidbits
Do 20 Do 5-l	uble-doubles uble-figure scoring games point games uble-figure rebound games block games steal games

Year	GP	GS	Min	Avg	FG	FGA	Pct	FG	FGA	Pct	FT	FTA	Pct	Off	Def	Tot	Avg	PF	FO	Ast	TO	Blk	Stl	Pts	Avg
2010-11	26	0	149	5.7	12	34	.353	0	0	.000	17	36	.472	25	31	56	2.2	17	0	7	9	14	13	41	1.6
2011-12	19	0	174	9.2	14	31	.452	0	0	.000	34	44	.773	27	29	56	2.9	16	0	7	18	9	10	62	3.3
TOTAL	45	0	323	7.2	26	65	.400	0	0	.000	51	80	.638	52	60	112	2.5	33	0	14	27	23	23	103	2.3
Braker's	Caree	r Sta	tistic	s (BI	G EA	ST ga	mes)																		
Braker's Year	Caree GP	r Sta		s (B/0 Avg	<i>G EA</i> FG		mes) Pct	FG	FGA	Pct	FT	FTA	Pct	Off	Def	Tot	Avg	PF	FO	Ast	то	Blk	Stl	Pts	Avg
								FG 0	FGA	Pct .000	FT 5	FTA 13	Pct .385	Off 8	Def 12	Tot 20	Avg 1.4	PF 12	FO	Ast 2	TO 4	Blk 3	Stl 5	Pts 5	Avg 0.4
Year	GP		Min	Avg			Pct	FG 0	FGA 0 0		FT 5 12						- 4		FO 0	Ast 2 2	TO 4 6	Blk 3 3			

Opponent	Date	GS	Min	FG	FGA	Pct	3FG	FGA	Pct	FT	FTA	Pct	Off	Def	Tot	Avg	PF	FO	Α	TO	Blk	Stl	Pts	Avg
AKRON	11/11/11		6	1	3	.333	0	0	.000	0	0	.000	1	1	2	2.0	1	0	0	1	0	2	2	2.0
INDIANA STATE	11/13/11		17	0	0	.000	0	0	.000	3	4	.750	2	3	5	3.5	0	0	0	1	2	0	3	2.5
HARTFORD	11/17/11		10	1	2	.500	0	0	.000	2	4	.500	1	3	4	3.7	1	0	2	0	0	0	4	3.0
vs USC	11/25/11		5	0	1	.000	0	0	.000	2	2	1.000	1	1	2	3.3	1	0	0	0	0	0	2	2.8
vs Duke	11/26/11		1	0	0	.000	0	0	.000	0	0	.000	0	0	0	2.6	0	0	0	0	0	0	0	2.2
PENN	12/02/11		10	0	3	.000	0	0	.000	3	4	.750	2	0	2	2.5	0	0	0	0	1	1	3	2.3
at Creighton	12/04/11		8	1	2	.500	0	0	.000	2	2	1.000	1	1	2	2.4	0	0	0	2	0	0	4	2.6
MARQUETTE	12/07/11		12	2	2	1.000	0	0	.000	2	4	.500	1	2	3	2.5	4	0	1	2	1	0	6	3.0
at Purdue	12/10/11		4	0	0	.000	0	0	.000	0	0	.000	0	0	0	2.2	0	0	0	0	0	0	0	2.7
KENTUCKY	12/18/11		0	0	0	.000	0	0	.000	0	0	.000	0	0	0	2.0	0	0	0	0	0	0	0	2.4
UCF	12/20/11		20	0	1	.000	0	0	.000	4	6	.667	4	3	7	2.5	1	0	1	4	0	4	4	2.5
LONGWOOD	12/28/11		16	1	3	.333	0	0	.000	2	2	1.000	4	5	9	3.0	0	0	0	1	3	0	4	2.7
at Mercer	12/30/11		18	0	1	.000	0	0	.000	4	4	1.000	3	5	8	3.4	1	0	2	2	0	1_	4	2.8
at Seton Hall	01/04/12		9	1	1	1.000	0	0	.000	2	3	.667	0	2	2	3.3	2	0	0	1	0	0	4	2.9
at Cincinnati	01/14/12		7	2	3	.667	0	0	.000	3	4	.750	2	0	2	3.2	1	0	0	1	0	0	7	3.1
PITTSBURGH	01/17/12		12	2	4	.500	0	0	.000	1	1	1.000	1	1	2	3.1	1	0	1	0	0	1_	5	3.3
VILLANOVA	01/21/12		11	3	4	.750	0	0	.000	4	4	1.000	3	2	5	3.2	2	0	0	2	2	1	10	3.6
TENNESSEE	01/23/12		5	0	1	.000	0	0	.000	0	0	.000	1	0	1	3.1	0	0	0	1	0	0	0	3.4
at St. John's	01/28/12		3	0	0	.000	0	0	.000	0	0	.000	0	0	0	2.9	1	0	0	0	0	0	0	3.3
TOTAL		0	174	14	31	.452	0	0	.000	34	44	.773	27	29	56	2.9	16	0	7	18	9	10	62	3.3



Head Coach Muffet McGraw

25th season at Notre Dame 577-212 (.731) 30th season overall 665-253 (.724) Saint Joseph's (Pa.) '77

"If we searched for an entire year, I don't think we would find anyone better suited for our program."

With those words, former Notre Dame athletics director **Gene Corrigan** announced the hiring of **Muffet McGraw** as the third head coach of the Fighting Irish women's basketball program on May 18, 1987. Corrigan may not have realized it at the time, but he also ushered in an era of unparalleled success in women's basketball at Notre Dame, brought to life on the shoulders of a 5-foot-6 dynamo who accepts nothing less than the very best from herself, her players and her program.

Ask anyone familiar with women's basketball about McGraw and her Notre Dame program and inevitably, you'll hear the same two words — consistency and excellence. And it's no wonder, when you consider what McGraw and the Fighting Irish have achieved in the past quarter-century:

- The 2001 NCAA Championship, defeating Purdue in the title game, 68-66.
 McGraw is one of only eight active Division I coaches to guide her team to a national title.
- Two trips in the NCAA Division I national championship game, adding a berth in the 2011 final against Texas A&M. McGraw is one of just seven active Division I coaches (and 11 all-time) with multiple appearances in the NCAA national championship game — and one of only four active Division I coaches with multiple title-game berths AND a national championship to her credit.
- Three trips to the NCAA Women's Final Four (1997, 2001 and 2011). McGraw
 is one of just nine active Division I coaches to lead her team to three Women's
 Final Four appearances.
- Nine NCAA Sweet 16 trips, all in the past 15 seasons (1997-2011). The Fighting Irish are one of only eight programs in the nation that can make that claim.
- Ranks ninth among active NCAA Division I coaches with 665 career wins (reaching the 600-win milestone on Jan. 19, 2010, at Louisville in her 839th game, at the time tying for 10th-fastest to 600 wins in Division I history) and 18th among active Division I coaches with a .724 all-time winning percentage.
- 22 seasons with 20-or-more victories, including 18 in the past 19 years (1993-2012). Notre Dame also has posted eight 25-win seasons and three 30-win campaigns in the past 15 years (1997-2011).
- 18 NCAA tournament appearances, including a current string of 16 consecutive NCAA tournament berths (the sixth-longest active run of consecutive appearances and 10th-longest streak at any time in NCAA tournament history).
 During this current streak (1996-2011), Notre Dame has won at least one NCAA postseason game 14 times.
- 80 wins over ranked opponents, including 69 in the past 14 seasons alone (1998-2012). In addition, 27 of those wins have come against top-10 opponents, including six against top-five teams and three against No. 1-ranked squads.
- 229 appearances in the Associated Press Top 25 poll (including an active school-record streak of 90 consecutive weeks in the AP poll). McGraw is 11th among active Division I coaches and 20th all-time in terms of AP poll appearances (through the Jan. 30, 2012 poll). Notre Dame also has spent 116 weeks ranked among the top 10 teams in the nation, all in the past 14 seasons (1997-2012)
- 13 top-four finishes in the BIG EAST Conference during Notre Dame's first 16 years in that league (1995-96 through 2010-11). The Fighting Irish also won a share of the 2001 BIG EAST regular-season title.
- 15 consecutive top-20 recruiting classes, dating back to the incoming class of 1997 (and including the incoming class of 2011, ranked as high as No. 9 in the nation). Notre Dame is one of just three programs in the nation that owns an active streak of that length.
- Third on the all-time wins list (regardless of sport) in the 125-year history of Fighting Irish athletics, trailing only former men's/women's fencing coach Michael DeCicco (774-80 combined record from 1962-95) and the late men's tennis/wrestling coach Tom Fallon (579-268-4 combined from 1957-87).
- Far and away the winningest basketball coach (men's or women's) in school history, with noted men's skipper Digger Phelps second on that list (393 wins).
- A perfect 100-percent graduation rate for all players entering the program since 1987 who have completed their athletic and academic eligibility at Notre Dame (a spotless 64-for-64 success rate, including two 2011-12 fifth-year players who earned their diplomas in May 2011). The Fighting Irish have posted a perfect 100-percent NCAA Graduation Success Rate (GSR) score in each of the past five years, and they are one of only four programs in the country to record a perfect GSR and play for the national title in the same season.

Add it all up and you have the framework for a Hall of Fame career. And, on June 11, 2011, that's exactly what McGraw became, as she officially was the first Notre Dame representative to be inducted into the Women's Basketball Hall of Fame, an accomplishment now immortalized with a banner hanging in Purcell Pavilion.

Still, with all of those accomplishments in hand, McGraw has shown no signs of slowing down any time soon. In July 2008, the veteran head coach signed a contract extension that will keep her patrolling the Irish sidelines through the 2014-15 campaign.

"For nearly 25 years, Muffet has led our program with integrity and passion, and, of course, to much success," said **Rev. John I. Jenkins, C.S.C.**, Notre Dame's president. "As we look forward to many more years together, I am confident that the excellence she has achieved on and off the court will continue."

Under McGraw's guidance, the past 17 seasons (1995-96 to 2011-12) have been the most successful in Notre Dame's history. Since joining the BIG EAST prior to that '95-96 season, the Fighting Irish have compiled an impressive 418-132 (.760) record, including a sparkling 209-63 (.768) regular-season mark in conference play, the second-best winning percentage in BIG EAST history. Notre Dame also has averaged nearly 25 victories per year during that span, with three 30-win seasons and eight 25-win campaigns to its credit. The Fighting Irish have won at least one NCAA Tournament game 14 times in the past 16 years, advancing to the Sweet 16 nine times (1997, 1998, 2000, 2001, 2003, 2004, 2008, 2010, 2011), the Final Four three times (1997, 2001 and 2011), the NCAA national championship twice (2001 and 2011) and winning the 2001 NCAA title.

Success for McGraw also has meant coaching great players. During her illustrious career, the Notre Dame skipper has coached 13 All-Americans, including 2001 consensus National Player of the Year Ruth Riley, and three Fighting Irish players who have returned in 2011-12 — guards Skylar Diggins and Natalie Novosel, and forward Devereaux Peters. McGraw also has worked with seven players who have been selected for USA Basketball National Teams, with those players going on to win a total of 12 medals (highlighted by Riley's gold with the '04 U.S. Olympic Team). In addition, McGraw has coached 24 players who have earned all-conference recognition a total of 51 times, including 18 first-team picks who have been chosen a total of 30 times, and has helped shape several other national award winners, namely two Frances Pomeroy Naismith award recipients (Niele Ivey in 2001, Megan Duffy in 2006) and 2002 United States Basketball Writers Association (USBWA) National Freshman of the Year Jacqueline Batteast.

Another sign of McGraw's success has been her ability to prepare her players for the next level. No less than 22 Notre Dame cagers have gone on to play professionally (domestically or overseas), including nine who either have been drafted or signed as free agents with WNBA teams. The past 11 seasons have seen the greatest influx of Fighting Irish talent into the WNBA, with seven Notre Dame players having been selected in the league's annual draft since 2001. Four of those players — Riley, Ivey, **Kelley Siemon** and **Ericka Haney** — were starters on the '01 NCAA championship team, and five of the recent Fighting Irish WNBA draftees (Riley, Ivey, Batteast, Duffy and **Charel Allen**) earned All-America status during their carreers at Notre Dame.

Dedicated to helping grow and further the sport in any way possible, McGraw has groomed 13 of her former players and/or assistant coaches who currently are serving on basketball staffs at either the high school or college level. Of those 13 proteges, five presently are Division I head coaches — 1988 Notre Dame graduate Sandy Botham (Wisconsin-Milwaukee), 1997 Notre Dame graduate and the school's all-time leading scorer Beth (Morgan) Cunningham (Virginia Commonwealth), Bill Fennelly (Iowa State), Kevin McGuff (Washington) and 1991 Notre Dame graduate Coquese Washington (Penn State). McGuff and Washington (along with current Fighting Irish associate coach Carol Owens) comprised McGraw's assistant coaching staff on Notre Dame's 2001 NCAA national championship squad, while McGuff and Owens also were on staff for the Fighting Irish during their run to the 1997 NCAA Women's Final Four.

A native of West Chester, Pa., McGraw earned her bachelor's degree in sociology from Saint Joseph's University (Pa.) in 1977. Following graduation, she coached for two seasons at Archbishop Carroll High School (50-3 record) in the Philadelphia suburb of Radnor, and two more at her alma mater as an assistant coach under **Jim Foster** (now the head coach at Ohio State). In 1982, McGraw was named head coach at Lehigh University, her teams finishing 88-41 (.683) during her five-year tenure.

McGraw and her husband, **Matt**, celebrated their 34th wedding anniversary in 2011 and make their home in Granger, Ind. They are the proud parents of 21-year-old son **Murphy**, who now is in his senior year at Indiana University.