

Notre Dame 2007-08 Men's Basketball

2007-08 Schedule

NOV	<u>EMBER</u>	
2	ST. AMBROSE (IA) - Exhibition	W, 109-53
7	ST. EDWARD'S (TX) - Exhibition	W, 71-56
12	LONG ISLAND	W, 82-50

U.S. VIRGIN ISLANDS PARADISE JAM -University of Virgin Islands - 5th place

(UVI Sp	oorts and Fitness Center - Charlotte Ama	alie, St. Thomas)
16	Monmouth	W, 76-33
18	Baylor	L, 64-68
19	Georgia Tech	L ,69-70
24	YOUNGSTOWN STATE	W, 87-57
26	COLGATE	W, 94-63

DECEMBER

1	EASTERN MICHIGAN	W, 76-65
4	Kansas State! (ESPN)	W, 68-59
8	NORTHERN ILLINOIS	W, 108-62
22	SAN FRANCISCO	W, 84-78
29	BROWN	W, 87-54
31	NORTH FLORIDA	W, 77-58

IA NILIA DV

<u>JANUA</u>		
3	WEST VIRGINIA* (ESPN2)	W, 69-56
5	CONNECTICUT* (ESPN)	W, 73-67
12	at Marquette* (15/16) (ERT)	L, 66-92
15	CINCINNATI* (ESPNU)	W, 91-74
19	at Georgetown* (5/6) (ERT)	L, 65-84
26	at Villanova* (ERT) (T18/18)	W, 90-80
31	PROVIDENCÈ* (EŚPN2)	W, 81-74 (OT)

FEBRUARY

	74141	
2	DEPAUL* (ESPNC)	W, 89-80
6	(22/21) at Seton Hall* (ERT)	W, 95-69
9	(22/21) MARQUETTE* (16/16)* (ESPN)	W, 86-83
13	(20/18) at Connecticut* (17/17)* (ESPNU)	L, 78-84
17	(20/18) at Rutgers* (ERT)	W, 71-68
21	(21/21) PITTSBURGH* (ESPN)	W, 82-70
24	(21/21) SYRACUSE* (CBS)	W, 94-87
28	(17/17) at Louisville* (13/18) (ESPN)	L, 85-90

MARCH	<u> </u>	
2	(17/17) at DePaul (ERT)*	W, 98-91
5	(19/19) ST. JOHN'S (ERT)*	W, 68-55
8	(19/19) at USF* (ESPN360)	W, 67-60
13	vs. Marquette or Seton Hall	9:00 p.m. EST
20-23	NCAA Championship - First a	nd Second Rounds
27-30	NCAA Championship - Region	nals

APRIL

5	NCAA Final Four - Semifinals	Alamo Dome
		(San Antonio, TX)
7	NCAA Champianahin Final	,

NCAA Championship - Final

! - Jimmy V Classic (Madison Square Garden)

* - BIG EAST Conference game

^ - BIG EAST Championship (Madison Square Garden)

() - indicates Associated Press and ESPN/USA Today poll rankings at time of game

2008 BIG EAST Men's Basketball Championship **Presented by Aeropostale** March 12-15 • Madison Square Garden (New York, N.Y.)



MEDIA INFORMATION

Television: All games will be televised by ESPN.

Jack Nolan (play-by-play analyst) Radio:

LaPhonso Ellis (color analyst)

Notre Dame Sports Properties originates the Notre Dame Radio Network which includes: WLS 890 AM in Chicago, III. (Chicagoland area and Midwest); WZOW 97.7 FM and 102.3 FM in South Bend, Ind.; ESPN 950 AM in Indianapolis, Ind.; WLYV 1450 AM in Fort Wayne, Ind. and Northeast, Ind.; WLUV 96.7 AM in Rockford and DeKalb, Ill., and Beloit and Janesville, Wis.; WLUV 1520 AM in Rockford and DeKalb, Ill., and Beloit and Janesville, Wis.; WEFM 95.9 FM in Michigan City and Gary, Ind.; ESPN (WRSW) 1480 AM in Warsaw, Ind.; WAMW 107.9 FM and 1580 AM in Washington, Ind., Sirius Satellite Radio Channel 159 and www.und.com.

Real-Time Stats: Live in-game statistics are available for all home games, via the Notre Dame athletic website (www.und.com).

Notre Dame In The BIG EAST Tournament

- Notre Dame (24-6, 14-4) earned a first-round bye in the BIG EAST Tournament for the second straight year and fourth time in eight seasons under head coach Mike Brey. The Irish finished tied for second with Louisville in the final BIG EAST regular-season standings, but earned the No. 3 seed overall by virtue of the Cardinals's victory back on February 28. Notre Dame will play either No. 6 seed Marquette or No. 11 seed Seton Hall in Thursday night's quarterfinal matchup.
- Notre Dame closed out the 2007-08 regular season by winning 11 of its final 13 games and finished with 24 regular-season victories, the most regular-season wins by an Irish team under Brey and most since 1973-74 when that squad finished up the regular season with a 24-5 mark heading into the NCAA Tournament.
- Notre Dame has won 24 games three times during Mike Brey's coaching tenure — 2002-03, 2006-07 and 2007-08. Notre Dame last won 25 or more games in 1973-74 when that Irish squad finished with a final 26-3 record.
- Notre Dame is 81-53 all-time playing at Madison Square Garden. Earlier this season, the Irish earned a 68-59 victory over Kansas State on December 4 in the first game of the Jimmy V Classic.
- Notre Dame closed out the home portion of the 2007-08 schedule with a 68-55 win over St. John's. With the victory, the Irish made Joyce Center and BIG EAST history to become the first Notre Dame team in the 40-year history of playing at the Joyce Center and the first-ever conference team to go undefeated at home in backto-back seasons.





ESPN/USA Today (Poll 17)
1. North Carolina
2. UCLA
3. Memphis
4. Tennessee
5. Duke
6. Kansas
7. Stanford
8. Wisconsin
9. Texas
10. Georgetown
11. Xavier
12. Butler
13. Louisville
14. Connecticut
15. Purdue
16. Vanderbilt
17. Indiana
18. Michigan State
19. Notre Dame
20. Marquette
21. Drake
22. Washington State
23. Gonzaga
24. Brigham Young

Notre Dame's 14-4 record marks the best-ever for an Irish team in BIG EAST play and the most-ever conference regular-season victories since joining the BIG EAST in 1995-96. Prior to the 14 league wins, Notre Dame had previously won 11 regularseason contests during the 2000-01 and 2006-07 campaigns en route to 11-5 marks in both of those campaigns.

- Notre Dame tops the nation in assists with 19.1 per game and has dished off 20-plus assists in 12 games.
- The home win over St. John's extended Notre Dame school-record Joyce Center home win streak to 37 games (second active longest win streak nationally) and BIG EAST Conference win streak to 18 — a mark that ranks second all-time and is just two shy of the league record of 20 straight victories. The Irish have not lost at the Joyce Center since February 25, 2006 with an 80-72 setback to Marquette.
- The all-time Notre Dame home win streak is 38 games. That mark began with a 41-31 victory over Wisconsin on December 11, 1943 and ended with a 68-51 loss to St. Louis on February 8, 1948.
 - Notre Dame has played six ranked opponents and are 2-4 in those matchups.
- The Irish have won 22 of their last 26 games and are 24-6 through 30 contests. It's the best record for a Notre Dame team after 30 games since the 1978-79 campaign when that team finished with a 24-6 record — losing the in the final game to Michigan State in the Mideast Regional Final.
- · Notre Dame has reached double-digit wins in BIG EAST play for the fifth time in eight seasons under head coach Mike Brey and earned a first-round bye for the fourth time during his tenure.
- With its 24-6 record, Notre Dame has posted five 20-win seasons in eight campaigns under Mike Brey. He is only the second coach in school history to register five 20-win campaigns in his first eight seasons. Digger Phelps was the only other coach to post five 20-win campaigns in his first eight years of his 20-year tenure at Notre Dame.

Back In The Big Apple

 Notre Dame is playing in the BIG EAST Championship at Madison Square Garden for the 13th straight year. The Irish have never missed the BIG EAST Tournament. Next season, all 16 teams will play in the New York.

25. Mississippi State

25. Davidson

BIG EAST PROBABLE STARTING LINEUP

000	7 00	01		
7/11/1	7-08	Vt21	rict	Γ
200	<i>i</i> -00	olai	IOU	LO

No.	Player	Pos	Ht.	Wt.	Yr.	PPG.	RPG	Notes
31	Rob Kurz	F	6-9	232	Sr.	12.7	7.5	Third-leading scorer and second-leading rebounder
33	Zach Hillesland	F	6-9	233	Jr.	6.0	4.9	Has started last 13 games in which ND is 11-2
44	Luke Harangody	F	6-8	251	So.	21.0	10.3	Topped the BIG EAST in both scoring (23.3) and rebounding (11.3)
2	Tory Jackson	G	5-11	193	So.	8.1	5.1	His 180 assists are third-most ever by a Notre Dame sophomore
23	Kyle McAlarney	G	6-0	196	Jr.	15.0	2.1	Has three 30-plus point outings in 18 BIG EAST contests
OFF THE BENCH								

2007-08 Statistics								
No.	Player	Pos	Ht.	Wt.	Yr.	PPG.	RPG	Notes
1	Tyrone Nash	G	6-8	220	Fr	1.2	1.5	Has played in 13 games
5	Tom Kopko	G	6-2	180	Fr.	1.3	0.5	First year walk-on
13	Ty Proffitt	G	6-4	206	Fr.	1.3	0.5	Missed the first four games with a groin injury
20	Jonathan Peoples	G	6-3	215	So.	3.5	1.7	Dished off a career-high five assists against DePaul
21	Tim Abromaitis	F	6-8	224	Fr.	1.8	0.9	Career-high seven points vs. Northern Illinois
34	Carleton Scott	F	6-7	198	Fr.			Has not played in a game this season
40	Luke Zeller	F/C	6-10	239	Jr.	4.7	2.3	Has scored in double figures in four games
41	Tim Andree	F	6-8	210	So.	1.2	8.0	Second-year walk-on; Father Tim played basketball at ND (1979-83)
42	Ryan Ayers	G/F	6-8	210	Jr.	8.1	3.3	Career-high 17 points vs. Louisville; 5-6 from three-point range



^{*}bold indicates 2007-08 opponents

2007-08 BIG EAST STANDINGS

(through games of Mar. 9)

	Overall Record	BIG EAST Record
Georgetown	25-4	15-3
NOTRE DAME	24-6	14-4
Louisville	24-7	14-4
Connecticut	24-7	13-5
Marquette	22-8	11-7
West Virginia	22-9	11-7
Pittsburgh	22-9	10-8
Villanova	19-11	9-9
Syracuse	19-12	9-9
Cincinnati	13-17	8-10
Seton Hall	17-14	7-11
Providence	15-15	6-12
DePaul	11-19	6-12
St. John's	11-19	5-13
USF	12-19	3-15
Rutgers	11-20	3-15

Players of the Week

Nov. 19 - Sam Young (PU)

Nov. 26 - Brian Laing (SHU)

Dec. 3 - Draelon Burns (DU)

Dec. 10 - Dominic James (MU)

Dec. 17 - Joe Alexander (WVU)

Dec. 24 - Levance Fields (PU)

Dec. 31 - Paul Harris (SU)

Jan. 7 - Luke Harangody (ND)

Jan. 14 - Deonta Vaughn (UC)

Jan. 21 - Scottie Reynolds (VU)

Jan. 28 - Kyle McAlarney (ND)

Feb. 4 - Luke Harangody (ND)

Feb. 11 - Jeff Adrien (UConn)

Feb. 18 - A.J. Price (UConn)
Feb. 25 - Kyle McAlarney (ND)

Mar. 3 - Luke Harangody (ND)

Rookies of the Week

Nov. 19 - Donte Green (SU)

Nov. 26 - Donte Green (SU)

Dec. 3 - Dominique Jones (USF)

Dec. 10 - Dominique Jones (USF)

Dec. 17 - DeJuan Blair (PU)

Dec. 24 - DeJuan Blair (PU)

Dec. 31 - Dar Tucker (DU)

Jan. 7 - Donte Greene (SU)

Jan. 14 - DeJuan Blair (PÚ)

Jan. 21 - Jeremy Hazell (SHU)

Jan. 28 - Mike Coburn (Rutgers)

Feb. 4 - Donte Green (SU)

Feb. 11 - Jonny Flynn (SU)

Feb. 18 - Dominique Jones (USF)

Jan. 25 - Corey Stokes (VU)

Mar. 4 - Dominique Jones (USF)

Notre Dame Weekly Honor Roll Honorees

Luke Harangody (Nov. 26, Dec. 10, Jan. 26, Feb. 11)

Tory Jackson (Feb. 18)

Kyle McAlarney (Dec. 3)

Rob Kurz (Dec. 31)

Back In The Polls

• Notre Dame made its inaugural appearance four weeks ago in top 25 as the Irish debuted at 22nd in the Associated Press ranking and 21st in the ESPN/USA Today poll and are 19th in both polls this week. Coach Mike Brey's squad appeared for the first time in the polls last season in the sixth week (second week of December) following back-to-back wins over Maryland and Alabama that pushed the Irish record to 7-1 in the campaign.

Notre Dame In The BIG EAST Tournament

• Notre Dame has a record of 4-12 all-time in BIG EAST Tourament play and has advanced to the semifinals on two occasions (2002 and 2007).

,
<u>2003</u>
#5E St. John's 83, #4W Notre Dame 80 (FR)
<u>2004</u>
#7 Notre Dame 65, #10 West Virginia 64 (FR)
#2 Connecticut 66, #7 Notre Dame 58 (QR)
<u>2005</u>
#11 Rutgers 72, #6 Notre Dame 65 (FR)
2006
#5 Georgetown 67, #12 Notre Dame 63 (FR)
2007
#4 Notre Dame 89, #5 Syracuse 83 (QR)
#1 Georgetown 84, #4 Notre Dame 82 (SF)
- , ,

BIG EAST Win Streak

#2W Notre Dame 83, #3E St. John's 63 (QR)

#1E Connecticut 82, #2W Notre Dame 77 (SF)

• Notre Dame's 18-game BIG EAST homecourt win streak is its longest since the Irish joined the conference in 1995-96 and is the second-longest in conference history.

20 - Pittsburgh (6 games in 2003-04, 8 games in 2002-03 and 6 games in 2001-02)

18 - Notre Dame (1 game in 2005-06, 8 games in 2006-07 and 9 games in 2007-08)

*The only team that the Irish have not played at home during the streak is Georgetown.

History Made

• With its 68-55 win over St. John's on March 5 the Irish made school as well as BIG EAST history. The victory marked the second straight undefeated season at home for the Irish at the Joyce Center. After going 18-0 in 2006-07, Notre Dame completed the 2007-08 campaign with a 17-0 mark. The 17 wins are the second most for an Irish team in the 40-year history of the Joyce Center. The Irish also became the first BIG EAST team to finish back-to-back seasons undefeated at home — 8-0 in 2006-07 and 9-0 in 2007-08.

BIG EAST Turnaround

• Under head coach Mike Brey's tenure, Notre Dame has had only one losing season. That season was in 2005-06 when the Irish finished 6-10 after beginning the BIG EAST campaign with a 1-8 record. Since that 1-8 start, Notre Dame has gone 30-11 (.732) over the last 41 regular-season games.



Miscellaneous Irish Stats
Career Games In Double Figures:
Luke Harangody
Kob Kurz
Tory Jackson
Rvan Avers10
Zach Hillesland
Luke Zeller8 Jonathan Peoples1
Career Games With 20-Plus Points:
Luke Harangody21
Kyle McAlarney8
Rob Kurz6
Tory Jackson2
Career Games With 10-Plus Rebounds:
Luke Harangody
Zach Hillesland
Tory Jackson1
Career Games With 10-Plus Assists:
Tory Jackson5
Kyle McAlarney1
Career Double-Doubles:
Luke Harangody 23 Rob Kurz 18
Zach Hillesland3
Tory Jackson3
Number of Career Games Led Irish In
Rob Kurz Scoring11
Rebounds 29
Blocks45
Steals
Assists8
Luke Zeller
Rebounds
Steals 2
Kyle McAlarney
Assists
Scoring8
Steals12
Ryan Ayers Steals9
Blocks 9
Rebounds1
Zach Hillesland
Rebounds5
Blocks
Steals
Luke Harangody
Scoring23
Rebounds26
Steals
Blocks
Tory Jackson
Scoring1
Assists41
Steals
Rebounds 2 Blocks 4
Jonathan Peoples
Steals3
Assists1
Blocks1
Tyrone Nash
Steals
Blocks
Tim Abromaitis Blocks1

Five 20-Win Seasons Under His Belt

• With its 24-6 record, the Irish have reached the 20-win mark for the fifth time in eight seasons and second consecutive year under head coach Mike Brey. Notre Dame's 20-win campaigns under Brey have been in 2000-01 (20-10), 2001-02 (22-11), 2002-03 (24-10) and 24-8 (2006-07). In the 103-year history of the program, Notre Dame teams have won 20 or more games on 32 occasions.

Series Record vs. Marguette

- Notre Dame has played Marquette more than any other team in its 103-year history and leads the all-time series 77-33. The Golden Eagles have had success in recent years and are 7-4 in the last 110 outings. The two teams played twice during the regular season this year with each team winning on its home floor. This would be the first ever meeting between the two teams in the BIG EAST Tournament.
- In the five times the two teams have faced each other in BIG EAST regular-season play, Marquette holds a 3-2 advantage in the series.

Series Record vs. Seton Hall

• This will be the 22nd meeting all-time between the Irish and the Pirates. Notre Dame leads the all-time series 14-7 and has won five straight — the longest win streak for either team since the series started in 1992. Since Notre Dame joined the BIG EAST in 1995-96, there have been 18 regular season meetings (ND leads 13-5) and one in the BIG EAST Tournament (won by Seton Hall (79-69) in 1999.

Harangody On Wooden and Naismith Top 30 Midseason Lists

• Sophomore forward Luke Harangody has been named to the John R. Wooden Award Top 30 Midseason list. The Wooden Award is presented annually to the nation's top basketball player. Harangody was not part of the Wooden or Naismith Preseason lists. Two other BIG EAST players — Roy Hibbert (Georgetown) and Sam Young (Pittsburgh) — also were selected to the top 30 list for both awards.

More Honors For Harangody

 Luke Harangody was named to the 2008 National Association of Basketball Coaches District 10 First Team as well as being selected a second team All-American by Sl.com. In addition, he is a nominee for the Oscar Robertson Award. In addition to Harangody, the others selected for that honor are: D.J. Augustin (Texas), Michael Beasley (Kansas State), Chris Douglas-Roberts (Memphis), Shan Foster (Vanderbilt), Tyler Hansbrough (North Carolina), Robbie Hummel (Purdue), Kevin Love (UCLA), A.J. Price (Connecticut) and D.J. White (Indiana).

Success On And Off The Court

• The 2007 fall semester grades are in and the Irish once again achieved great success in the classroom with the team compiling an overall 3.135 grade point average for the semester which marked the sixth time in eight semesters that the Irish finished with a combined 3.00 or better. Nine of 14 players earned a 3.000 or better — Tim Abromaitis (3.500), Tim Andree (3.479), Ryan Ayers (3.067), Luke Harangody (3.250), Zach Hillesland (3.654), Tory Jackson (3.333), Tom Kopko (3.733), Tyrone Nash (3.000) and Luke Zeller (3.500).

Notre Dame In The Top 15 Of NCAA Statistics

• Notre Dame tops the nation nationally in assists per game with 19.1. Notre Dame also ranks in the top 15 in three other categories — scoring offense (11th-81.1), three-point field goal percentage (5th-41.4) and rebounding margin (12th-6.6). Luke Harangody ranks 13th in rebounding at 10.4 rebounds per game.





Notre Dame's Records in 2007-08 when ...

Played at the Joyce Center	17-0
Played on the road	5-4
Played at a neutral site	2-2
BIG EAST Conference record (all games)	
Non-Conference record	
Leading at halftime	
Trailing at halftime	
Tied at halftime	
Playing an overtime game	
Shoots .500 or better	
Shoots .500 or less	
Opponent shoots .500 or less	
Shoots better than opponent	
Shoots worse than opponent	
Shoots same as opponent	
Makes more free throws than opponent	
Makes less free throws than opponent	
Same number of free throws	
Outrebounds opponents	
Outrebounded by opponents	6-2
Same number of rebounds	0-0
Has more turnovers than opponent	10-3
Has fewer turnovers than opponent	10-2
Had same number of turnovers	4-1
Bench outscores opponent's bench	
Outscored by opponent's bench	
Bench points are the same	1-0
Plays a ranked opponent	2-4
Makes 10 or more three-pointers	
No Notre Dame player fouls out	
One Notre Dame player fouls out	
Two or more Notre Dame players foul out	2-J
Wears White Uniforms	
Wears Blue Uniforms	
Wears Gold Uniforms	
Wears Black Uniforms	
Plays in an In-Season Tournament	
Plays on Television	
Plays in November	
Plays in December	
Plays in January	
Plays in February	6-2
Plays in March	3-0
Plays in Day Games	7-2
Plays in Night Games	17-4
Plays on Sundays	3-1
Plays on Mondays	
Plays on Tuesdays	
Plays on Wednesdays	
Plays on Thursdays	
Plays on Fridays	
Plays on Saturdays	
Final Margin is 5 points or less	
Final Margin is 6-10 points	
Final Margin is 11-20 points	
Final Margin is more than 20 points	
Has a player score 20-plus points	
Has a player score 30-plus points	
Scores 59 points or less	
Scores 60-69 points	
Scores 70-79 points	
Scoring 80-89 points	
Scoring 90-plus points	7-0

BIG EAST Beast

• Luke Harangody finished the 18-game BIG EAST season by leading the league in both scoring (23.3) and rebounding (11.3). The only other player to lead the league in both categories was Troy Murphy during his sophomore season in 1999-2000 as he averaged 21.7 points and 10.3 rebounds. Murphy also led the lead in scoring during his junior season (2000-01) as he averaged 22.8 points per game. Pat Garrity (1997-98) led the league in scoring when he averaged 24.1 points per game.

Golly Good Gody

- Luke Harangody's 40-point performance against Louisville on February 28 was the first-ever 40-point outing for an Irish player in a BIG EAST game. He connected on 16-28 field goals and was 3-4 from three-point range. Heading into the contest, Harangody had attempted just four three pointers in 58 career outings and had missed all four of those attempts. He also finished with 12 rebounds to record his 17th double-double of the season.
- Harangody also became the first Irish player to score 40 points in a game since since Monty Williams tallied 42 points against Valparaiso in a 94-74 victory on November 28, 1993 at the Joyce Center.
- He also became the ninth different Irish player to score 40 points in a game on 35 occasions. The other Notre Dame players to reach that mark include: Austin Carr (23), Adrian Dantley (4), Larry Sheffield (2), Lloyd Aubrey (1), Tom Hawkins (1), Bob Whitmore (1), Collis Jones (1) and Monty Williams (1).

En Fuego

• With his nine three-pointers against Syracuse on February 24, **Kyle McAlarney** broke the Notre Dame single-game three-point mark. **McAlarney** finished 9-11 from the field in the contest en route to his third 30-point outing of the season as he finished with 30 minutes. Other than hitting all three of his free-throw attempts, McAlarney scored all of his points from three-point range. The previous mark was 8 shared by Keith Friel (vs. Syracuse, 1998), Matt Carroll (vs. Syracuse, 2003) and Colin Falls (vs. Pittsburgh, 2005 and Seton Hall, 2006). McAlarney has 97 three-pointers this season and needs just six to break the single-season mark of 102 set by Colin Falls during the 2005-06 season.

Looking To Join The Club

• Senior **Rob Kurz** and sophomore **Luke Harangody** are both approaching the 1,000-point mark. Kurz, who played in his 100th career game against Pittsburgh on February 21, has 984 career points in 105 outings, while Harangody has 990 points in 62 career games. Kurz owns a 9.4 career scoring average, while Harangody is averaging 16.0 points per game for his career. Notre Dame has had 46 players score 1,000 or more points during the program's 103 seasons. The last Irish player to reach the 1,000-point mark was Colin Falls during his senior campaign in 2006-07.

No Sophomore Slump

• Irish sophomore **Luke Harangody** has had anything but a sophomore slump this season as he is currently averaging 21.0 points and 10.3 rebounds. He also has scored 631 points. Comparing his current sophomore season to that of past Irish players, his 631 points presently is the fourth-highest total by an Irish sophomore and his current 21.0 scoring average is fifth all-time.

Where Charity Prevails

Notre Dame owns a decisive advantage from the charity stripe over its oppo-



Record Watch

Three-Point Field Goals Made (Seaso	· m l

1. Colin Falls	2005-06	102
2. Matt Carroll	2002-03	99
Colin Falls	2006-07	99
Kyle McAlarney	2007-08	99
5. Chris Thomas	2003-04	94
6. Colin Falls	2004-05	93
7. Russell Carter	2006-07	84
8. David Graves	1999-00	83
9. Ryan Hoover	1993-94	80
Chris Thomas	2002-03	80

Three-Point Field Goals Attempted (Season)

1. Chris Thomas	2003-04	268
2. Colin Falls	2005-06	257
3. Colin Falls	2006-07	250
4. Matt Carroll	2002-03	243
5. Colin Falls	2004-05	225
6. Kyle McAlarney	2007-08	220
7 Russell Carter	2006-07	213
8. Chris Thomas	2002-03	208
9. Chris Thomas	2001-02	206
10. David Graves	2001-02	198
Ryan Hoover	1995-96	198

Three-Point Field Goal Percentage (Season)

	ou o. oo	.90 (00000)
1. Joe Frederick	1988-89	521
2. Joe Frederick	1989-90	472
3. Martin Ingelsby	2000-01	464
Keith Friel	1997-98	464
5. David Graves	1999-00	456
6. Chris Quinn	2004-05	455
7. Kyle McAlarney	2007-08	450
8. Chris Quinn	2002-03	439
Lamarr Justice	1994-95	439
10. Kyle McAlarney	2005-06	430
•Minimum 75 attempts		

Steals (Season)

1. Chris Thomas	2001-02	72
2. Jimmy Dillon		
3. Chris Thomas	2002-03	62
4. David Rivers	1984-85	61
5. David Graves	1999-00	60
Elmer Bennett	1991-92	60
Chris Thomas	2004-05	60
8. Tory Jackson	2006-07	59
9. David Graves	2001-02	57
10. Tory Jackson	2007-08	56

nents. The Irish have outscored their opponents 476-279 from the line in 30 games in 2007-08 and 295-183 against BIG EAST foes. Notre Dame is shooting 73.6 percent overall from the line (compared to 64.1 percent for opponents) and 75.3 (compared to 64.9 for opponents) in BIG EAST games. In the win over Marquette, Notre Dame was 24-31 (.774), while Marquette was just 5-8 (.625). The Irish were a perfect 6-6 from the line in the final 26 seconds of the game. Against Pittsburgh, Notre Dame finished 18-20 from the charity stripe.

Irish Show Overtime Resilience

• Notre Dame's win over Providence on January 31 marked its first overtime game since March 20, 2006 when the Irish dropped an 87-84 double-overtime decision at Michigan in the second round of the NIT. It also was the first overtime for the Irish after losing five straight overtime decisions (all during the 2005-06 campaign). Notre Dame's last overtime win prior to the Providence victory was a 93-92 victory against Georgetown at the Joyce Center on February 1, 2003 — nearly five years to the day.

Getting In A Second Half Gear

• For just the second time this season, Notre Dame trailed at the intermission (35-30) in its eventual 82-70 victory over Pittsburgh. The Irish outscored the Panthers 52-35 in the second half in their eventual 82-70 victory. In fact, Notre Dame erased an 11-point second half deficit (51-40) — its largest of the season — and outscored the Panthers 42-19 in the final 13:44 of the contest. The final 12-point margin of victory was the largest of the game for the Irish.

Now That's Something To Talk About

• Notre Dame's current record-setting 37-game home win streak spans three seasons — the final two games played during the 2005-06 campaign, the entire 2006-07 season (18 games) and 17 games in 2007-08. Here's a look at the dominance of the Irish during its present win streak:

	Notre Dame	<u>Opponents</u>
FG Percentage	1047-2184 (.479)	906-2298 (.394)
3-FG Percentage	324-820 (.395)	244-740 (.330)
Points/Avg.	3,104 (83.9 ppg.)	2,413 (65.2 ppg.)
Margin of Victory	+691 points (+18.7)	

Notes: Notre Dame has shot .500 or better in 15 of 37 games

Notre Dame opponents have shot .500 or better in 3 of 37 games

26 wins by 10-plus points

13 wins by 20-plus points

9 wins by 30-plus points

5 wins by 40-plus points

1 win by 50-plus points

- * Notre Dame's 81-74 overtime win against Providence was the first overtime game during the streak.
- * Notre Dame trailed the Panthers by 11 (51-40) with 13:53 to play in the contest which marked the largest deficit at home for the Irish this season.
- * The Irish only trailed twice at home this season at halftime Cincinnati (32-27) and Pittsburgh (35-30).

Irish Find Comfort Away From The Joyce Center

- After starting off the season 0-2 in its first two BIG EAST road games, Notre Dame finished out the year 5-4 on the road and were 5-2 in their final seven conference road outings.
- In its first two BIG EAST road losses to Marquette (92-66) and Georgetown (84-65), Notre Dame lost by a combined 45 points and shot just 36.1 percent from the field (43-119), 25.0 percent from beyond the arc (11-44) and 72.3 percent (34-47) from the free-throw line.



Record Watch

Most Points As A		
1. Adrian Dantley	1974-75	883
2. Troy Murphy	1999-00	839
3. Chris Thomas		
4. Luke Harangody	2007-08	631
Highest S	coring Average	
	omore (Season)	
1. Adrian Dantley	1974-75	30.4
2. Troy Murphy	1999-00	22.7
3. Austin Carr		
4. Bob Arnzen		
5. Luke Harangody	2007-08	21.0
	ld Goals Made	
	omore (Season)	
1. Troy Murphy		
2. John Shumate		
3. Luke Harangody 4. Bob Hawkins	2007-08	243
4. Bod Hawkins	1950-57	221
	Goals Attempted	
	omore (Season)	
1. Adrian Dantley		
2. Troy Murphy		
3. Tom Hawkins		
4. Chris Thomas		
5. Luke Harangody	2007-08	4/0
Most Three	Point Goals Mad	le
As A Ju	nior (Season)	
1. Colin Falls	2005-06	
1. Colin Falls 2. Kyle McAlarney	2005-06	99
Colin Falls Kyle McAlarney Chris Thomas	2005-06	 99 94
Colin Falls Kyle McAlarney Chris Thomas Matt Carroll	2005-06	99 94 73
Colin Falls Kyle McAlarney Chris Thomas	2005-06	99 94 73
Colin Falls Kyle McAlarney Chris Thomas Matt Carroll Chris Quinn Most Three-Point	2005-06	99 94 66
Colin Falls Kyle McAlarney Chris Thomas Matt Carroll Chris Quinn Most Three-Point As A Ju	2005-06	
Colin Falls Kyle McAlarney Chris Thomas Matt Carroll Chris Quinn Most Three-Point As A Ju Chris Thomas	2005-06	
1. Colin Falls	2005-06	

A Tale Of Two Halves

- The first and second halves for Notre Dame against Cincinnati in its 91-74 victory couldn't have been more different than night and day. In the first half, the Irish trailed 34-27 at the break (the first time they had trailed at home at halftime this season) after shooting only 24.0 percent from the field (6-25). In the second-half, the Irish outscored the Bearcats 64-40 as they shot 69.2 percent (18-26) from the field, 66.7 percent (6-9) from three-point range and 84.6 percent (22-26) from the free throw line.
- Luke Harangody scored 24 of his game-high 25 points in the second half. It was the largest scoring output by an Irish player in a half since Chris Thomas scored 27 of 39 points in the second half of a 77-66 victory over Saint Louis on March 22, 2004.
- The 64 points in the second half were the most points by an Irish team in a half of a regulation game under head coach Mike Brey.
- The six first-half field goals matched the fewest ever scored by an Irish team in a half under Brey.

Valuing The Basketball

• In its back-to-back wins over Colgate and Eastern Michigan, Notre Dame committed just eight and nine turnovers, respectively, marking the only time this season that the Irish had fewer than 10 turnovers in back-to-back contests. In the Irish win over Brown on December 29, the Irish had seven turnovers, including just one in the first half. Two of the strengths of Notre Dame basketball teams under head coach Mike Brey have been distributing and taking care of the basketball. The Irish are averaging 19.1 assists per game and 13.0 turnovers for a 1.47 assists-to-turnover ratio. Notre Dame has dished off 20 or more assists in 12 games this season. The 24 turnovers committed by Notre Dame in the loss at Marquette were the most ever for an Irish team under head coach Mike Brey.

Double The Pleasure

- Luke Harangody recorded a career-best sixth straight double-double against Connecticut on February 13 when he scored a career-high 32 points and matched his career-high with 16 rebounds. He had that streak snapped against Rutgers when he finished with 10 points and eight rebounds.
- Harangody has 17 double-doubles on the season and 17 in the last 26 contests, including 12 of 18 BIG EAST games.
- The last Irish player to register six consecutive double-doubles was Ryan Humphrey in 2001-02 when he ended his career a double-double in the final 11 games of his career.

Where There's A Will There's A Way

- Tory Jackson had a rather slow start to the BIG EAST season, but over the last 13 games, in which the Irish are 11-2, the sophomore guard is averaging 10.0 points (131), 5.5 rebounds (72), 6.2 assists (80) and 1.9 steals (25).
- Jackson has recorded three double-doubles this season, which included back-to-back outings against Rutgers and Pittsburgh. He had one of the most unlikely double-doubles that any player under 6-0 could have when he scored 16 points and grabbed a career-high 13 rebounds in the win over Pittsburgh. Jackson also had five assists, three steals and one blocked shot in 37 minutes without committing a turnover. He registered his second career double-double in the previous game versus Rutgers when he scored a season-high 17 points and dished off 10 assists.
- Prior to the Louisville game in which he scored just five points, Jackson's five-game double-figure scoring streak matched the longest of his career.

Record-Setting Home Performance

• Notre Dame put an exclamation point on its record-setting 25th consecutive win at the Joyce Center on December 8. In the 108-62 win over Northern Illinois, the 108 points were





Free-Throw Shooting in Final Five Minutes and Overtime:

Tim Andree	2-2 (1.000)
Tim Abromaitis	• • • • • • • • • • • • • • • • • • • •
Ryan Ayers	
Luke Harangody	
Zach Hillesland	7-16 (.438)
Tory Jackson	18-31 (.581)
Rob Kurz	
Tom Kopko	0-1 (.000)
Kyle McAlarney	33-40 (.825)
Tyrone Nash	3-8 (.375)
Jonathan Peoples	7-8 (.875)
Ty Proffitt	0-0 (.000)
Carleton Scott	0-0 (.000)
Luke Zeller	1-3 (.333)
Total	
Opponents	72-108 (.667)

Irish On The Road Under Brey

	<u>Away</u>	<u>Neutral</u>	<u>Overall</u>
2007-08	5-4	2-2	7-6
2006-07	3-5	3-3	6-8
2005-06	4-7	0-2	4-9
2004-05	4-6	0-1	4-7
2003-04	6-5	2-1	8-6
2002-03	4-5	6-3	10-8
2001-02	8-4	5-3	13-7
2000-01	6-4	2-2	8-6
Totals	40-40	20-17	60-57
	(.500)	(.541)	(.513)

the most points scored by the Irish under head coach Mike Brey in a regulation game (ND scored 116 vs. Georgetown in a four overtime contest in 2002), while the 46-point margin of victory was the third-largest during the Brey era. In addition, Notre Dame shot a blistering 72.0 percent from the field in the first half which marked the best shooting performance by an Irish team in the first half under Brey. The Irish also owned a 52-27 advantage on the boards.

Tough Tory

• Tory Jackson suffered a cornea abrasion in his right eye late in the first half of Notre Dame's win over Connecticut on January 5. Jackson returned to play all 20 minutes of the second half and finished the game with 11 assists (matching a career-high), six points, seven rebounds and four steals. He hit two key free throws with 1:52 to play which gave the Irish a six-point lead.

McAlarney Shines On The Big Stage

• Staten Island native **Kyle McAlarney** made his return to New York City and Madison Square Garden a happy one on December 4 as he led his Irish to a 68-59 victory over Kansas State. McAlarney finished with 18 points in the contest on 6-13 shooting from the field (2-5 from three-point range). He scored 14 points in the second half, including nine straight in the final 2:10 of the contest. McAlarney nailed a three-pointer with 1:30 to play and converted four key free throws down the stretch.

McAlarney Shines - Part II

• Kyle McAlarney netted a career-high 32 points in the win over Connecticut which was the first 30-plus performance of his career and the first time this season that an Irish player had topped the 30-point mark. He was 13-19 from the field and 6-7 from three-point range. Prior to McAlarney's performance, the last Notre Dame player to score 30-plus points in a game was Russell Carter (32 points in a 71-68 loss to St. John's at Madison Square Garden on January 23, 2007).

Unstoppable Luke

• Luke Harangody leads the Irish in scoring and rebounding averaging 21.0 points and 10.3 rebounds. He leads the team with 17 doubles and owns a 28-game double-figure scoring streak — the longest on the team and in his career. He has netted double figures in all but one game (Monmouth) and has finished with 10 or more rebounds in 17 contests. Harangody also tops the Irish with 18 games of 20 or more points.

Thirty Something

- Kyle McAlarney has scored 30-plus points in three of Notre Dame's 17 BIG EAST games. He had a career-high 32 points in Notre Dame's win over Connecticut on Jan. 5 and then tallied 30 points against Villanova on Jan. 26 and in the recent Irish win over Syracuse. The last player to score 30-plus points in multiple games during the BIG EAST regular season was Chris Quinn in 2005-06 when he registered four 30-plus point performances 37 vs. Pittsburgh, 31 vs. Providence and Louisville and 34 vs. Seton Hall.
- Luke Harangody has two 30-point performances and one 40-point effort. He registered the first 30-point performance of his career when he scored a then career-high 31 points in Notre Dame's overtime win against Providence as he connected on 11-22 shots from the field and was 9-10 from the free-throw line. In addition to scoring 31 points, he also grabbed 14 rebounds. He then topped that with a career-best 32-point effort in the loss at Connecticut and matched his personal best with 16 boards. Harangody recorded Notre Dame's first 40-point performance since 1993 when he scored 40 points and grabbed 12 rebounds against Louisville.



Record Watch

Highest Free-Throv	/ Percentage	As A Senior (Season)
1. Chris Thomas	2004-05	891
2. Chris Quinn	2005-06	872
3. Rob Kurz	2007-08	850
4. John McCarthy	1957-58	846
5. Matt Carroll	2002-03	844
* Minimum 75 attempts	S	

Most Assists As A Sophomore (Season)

1. Chris Thomas	. 2002-03	236
2. Tim Singleton	. 1988-89	208
3. Tory Jackson	.2007-08	180
4. John Paxson	. 1980-81	138
David Rivers	. 1985-86	138

Highest Assist Average As A Sophomore (Season)

. 2002-03	6.9
. 1988-89	6.9
.2007-08	6.0
. 1985-86	4.9
. 1980-81	4.8
	.2002-03

Most Blocks As A Sophomore (Season):

		(,
1. Jordan Corn	ette2002-03	375
2. Troy Murphy	[,] 1999-00)38
3. LaPhonso E	llis1989-90) 37
4. Marcus Your	ng1994-95	528
		3 28

More Record Watch (Career/Season)

Kyle McAlarney:

Three-Point Field Goals Made: 8th (165)
Three-Point Field Goals Attempted: 8th (369)
Three-Point Field Goal Percentage: 2nd (.447)

Tory Jackson:

Assist Average: 4th (5.2) Steals Average: T1st (1.9) Steals (Season): 10th (56)

Rob Kurz:

Blocked Shots: 6th (114)

Team:

Three-Point Field Goals Made: 6th (252)
Three-Point Field Goals Attempted: 8th (613)
Three-Point Field Goal Percentage: 3rd (.411)
Assists: 3rd (573)

Twenty Something

- Luke Harangody's 22 points in the win at Seton Hall marked his fourth straight game with 20-plus points. Heading into the contest, he had scored 20-plus in three straight contests on three different occasions.
- **Kyle McAlarney** also had a three-game 20-plus point outing streak of his own that came to an end against Kansas State. McAlarney registered his first 20-point outing of the season against Youngstown State when he tallied 23 points (a then career best). He followed that up with another career-high outing for the second time in as many games when he tallied 25 points versus Colgate. In the Eastern Michigan outing, McAlarney led the Irish for the second straight game with a 21-point performance.
- Harangody became the first player since Chris Thomas to score 20-plus points in four straight games in 2003-04 (his junior year) Pittsburgh (23 points), Connecticut (31 points), Seton Hall (26 points) and Syracuse (25 points).
- The last player to record 20-plus points in five straight contests was Ryan Humphrey in 2001-02 St. John's (29), Providence (21), St. John's (21), Connecticut (21) and Charlotte (20).

Home Cookin'

- Notre Dame's 17-0 record at home this season marked just the fourth time since the opening of the Joyce Center in 1968-69 that an Irish team finished undefeated at home during the regular season. Last season, the Irish were 18-0 which marked the most wins ever for a Notre Dame team in a single season. In addition to this year's team and the 2006-07 squad, only two other Notre Dame squads ever completed a season undefeated at home the 1973-74 and 1985-86 squads both finished their campaigns with identical 15-0 records. The Irish have been the only BIG EAST team to finish undefeated at home each of the last two seasons. Dating back to the 2005-06 campaign, Notre Dame has won 37 consecutive games at home following the win over Syracuse an active streak that is second among all Division I teams and is the longest in school history as well as the longest during Mike Brey's tenure.
- Notre Dame's current streak dates back to the final two games of the 2005-06 campaign as Irish defeated DePaul (66-61) in the regular-season finale and Vanderbilt (79-69) in the first round of the NIT. Notre Dame's last loss at home was an 80-72 set-back to Marquette on February 25, 2006.

Current NCAA Division I Home Court Win Streaks:

1. BYU	47	8. Utah State	18
2. NOTRE DAME	37	9. IUPUI	16
3. Tennessee	32	Kent State	16
4. Kansas	25	11. Morgan State	14
Georgetown	22	12. Lamar	13
6. Michigan State	21	13. Austin Peay	11
7. Vanderbilt	19	UNLV	12

Joyce Center Streakin'

- Notre Dame broke the Joyce Center home win streak mark on December 8 with its 108-62 win over Northern Illinois. Here's a look at the Joyce Center streaks:
 - 37 Began with a 66-61 win over DePaul on 3/4/06 (current streak)
- **24** Began with a 94-68 win over Xavier on 2/3/73 and ended with a 94-84 loss to Indiana on 12/11/74
- 22 Began with an 88-68 win over Pittsburgh on 1/26/77 and ended with a 69-68 overtime loss to DePaul on 2/12/78
- 16 Began with a 92-70 win over Fairfield on 12/9/82 and ended with a 51-47 loss to UCLA on 12/3/83





The Joyce Center Renovation

On October 6, 2006, plans for the renovation of the Joyce Center arena — home to Notre Dame basketball — were announced and are scheduled to begin in September 2008.

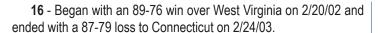
The University has selected the architects for the project, and they currently are in the process of completing final design plans.

The first phase of the project, to begin next September, involves construction of a new three-story structure at the south end of the arena. That structure will include a new two-story lobby, the Notre Dame ticket operations (approximately 4,500 square feet) and a varsity shop to sell apparel and souvenirs (approximately 3,000 square feet), in addition to a new club seating and hospitality area.

Replacement of the Joyce Center arena seating, including installation of chair-back seating throughout the arena, is expected to take place after the University's Commencement Exercises in May 2009. The project is scheduled for completion in January 2010. The arena is expected to re-open by mid-October 2009, in time for the start of the basketball season.

The University announced last October that this \$26.3 million project has received a \$12.5 million leadership gift from Notre Dame alumnus and Trustee Philip J. Purcell III. A month later, another major gift of \$5 million came from Notre Dame graduate Vincent J. Naimoli.

The arena will be named Purcell Pavilion at the Joyce Center -- and the new club/hospitality area and two outdoor patios will be named for the Naimoli family.



Elite Company

• Notre Dame joined an elite group last year when it registered its 1,600th win against Providence on February 15, 2007. In its 103rd season, Notre Dame has 1,630 victories. Only 12 other schools have reached the mark: Kentucky, North Carolina, Kansas, Duke, Syracuse, Temple, St. John's, Pennsylvania, Indiana, Utah and UCLA.

One Is A Lonely Number

• Rob Kurz is the lone senior among the 14 players on this year's Irish roster. The last time Notre Dame had only one senior on the roster was during the 1983-84 when Cecil Rucker was the only senior member of that team that consisted of four juniors, five sophomores and three freshmen. The 1988-89 Irish squad featured no seniors on that team and was comprised of five juniors, two sophomores and five freshmen.



Eight Straight Postseason Appearances

• Notre Dame's appearance in last year's NCAA tournament field marks the fourth NCAA berth for the Irish in seven years. Since 2000, Notre Dame has appeared in either the NCAA or NIT tournaments each of the last eight years. The Irish played in the 2000 NIT and then earned consecutive NCAA tournament berths — 2001, '02, '03 — followed by NIT appearances in '04, '05 and '06. This current postseason streak matches the longest stretch since making eight straight from 1983-90 (NIT in 1983 and '84 and NCAA from 1985-90).

Monmouth Notables

- The 33 points allowed by Notre Dame in the 76-33 win over Monmouth on November 16, 2007 were the fewest ever under head coach Mike Brey and the eight points in the second half were the fewest ever by an Irish team in a half since the inception of the threepoint shot.
- The 33 points allowed were also the fewest given up by a Notre Dame team since January 4, 1950 in a 54-33 win at home against Butler. It also marked the fewest points scored by an Irish opponent in a road or neutral site game since Kentucky's 34-28 win over the



Irish on December 29, 1981 in Louisville, Ky.

• The 43-point margin of victory matched the seventh-highest for an Irish team under Mike Brey.

"D" The Key Against Monmouth

• En route to its 76-33 victory over Monmouth on November 16, Notre Dame held the Hawks without a point in the final 10:31 of the contest and outscored Monmouth 23-0 down the stretch. In fact, the Irish held the Hawks to just eight points in the second half and just 11 points overall in the final 24:52 of the contest. Notre Dame also limited Monmouth to just nine field goal attempts (all misses) in the final 8:17 of the game.

'AYERS' Ball

• Junior **Ryan Ayers** is having the best season of his career as he is shooting 46.8 percent from the field (80-171) and 46.4 percent (52-112) from three-point range. His 8.1 points per game also mark a career best. Last year, he began the season 0-12 from the field before hitting his first field goal in the sixth game of the year. Heading into this season, he owned a 38.5 career field goal percentage and 37.5 percent mark from three-point range. Ayers netted a career-high 17 points against Louisville connecting on a career-best 5-6 from three-point range. He has reached double figures in eight games.

Quietly Goes About His Business

• Perhaps no player in the Irish lineup is as steady as **Rob Kurz**. The senior forward is the team's third-leading scorer (12.7) and second-leading rebounder (7.5) and has scored in double figures in all but nine contests. He has recorded eight double-doubles with a season-high 23 points and career-high 14 boards coming in wins over North Florida and Rutgers. Kurz is shooting 45.7 percent (117-256) from the field and 39.8 (35-88) from three-point range.

Zeller In Double Figures

• Luke Zeller has scored in double figures in four games this season with his most recent double-figure outing coming against Marquette when he scored 11 points. It was the first time in double figures since matching his career-high against Colgate (14 points) on November 26. Zeller also reached double figures in the first game of the season against Long Island when he netted 12 points.

Zeller On The Boards

• **Zeller** had his best rebounding effort of his career as he registered 10 rebounds against Marquette on January 12 which marked a career-high for the Irish junior. His previous career-best had been nine rebounds on three occasions.

The 'Peoples' Choice

• Sophomore **Jonathan Peoples** scored a career-high 12 points in 11 minutes in Notre Dame's loss at Georgetown. Prior to that his personal-best had been nine points against Seton Hall last season. Peoples was 5-6 from the field and 2-2 from three-point range in addition to grabbing four rebounds. He also had a career-high five assists in Notre Dame's win at DePaul.

The Irish All-Time

• The 2007-08 men's basketball campaign marks the 103rd season of basketball and 13th as a member of the BIG EAST Conference. In 103 seasons, Irish teams have posted a 1630-890 record for a .647 winning percentage. In BIG EAST play, Notre Dame owns a 115-103 (.528) record all-time in conference regular-season play.

Always In It

• Since the 2005-06 campaign, Notre Dame's 28 losses have been by a combined 177 points for an average of 6.3 points per game. The 14 setbacks in '05-'06 were by a total of 59 points (4.2 points). The only double-digit loss was to North Carolina State (61-47). The Irish suffered 10 BIG EAST losses during the regular season and those were by a combined 35 points (3.5).

Putting Up The Points And Winning Impressively

• Notre Dame averaged 81.0 points per game last season, the best points per game average ever under Mike Brey. Following the South Florida game, the Irish are scoring at an 80.7 clip. Notre Dame has topped 80-plus points on 16 occasions, 90-plus points seven times and the century mark once.

BIG EAST Formula For Success Under Brey

• Since his arrival at Notre Dame, Mike Brey has led Notre Dame to a 80-50 (.615) record in BIG EAST regular-season games and a 3-7 mark in tournament play for an overall record of 83-57 (.593) against league foes. In Brey's first season, the Irish posted their first-ever winning record in BIG EAST play and won the BIG EAST West Division title with an 11-5 mark. Prior to Brey's arrival at Notre Dame, Irish teams had a 35-53 (.398) regular-season record since joining the league in 1995-96.

Keeping It Close

• In the 84 losses suffered by Irish teams in Mike Brey's sevenplus seasons, only 21 have been by 10 or more points and have been by a combined 576 for an average of 6.9 points per game. Notre Dame's 26-point loss (92-66) to Marquette on January 12 was the largest ever for an Irish team under Brey, while the loss to Georgetown (84-65) was the second-largest.

300 And Counting

• Heading into the BIG EAST Tournament, Notre Dame has hit at least one three-pointer in 300 straight games, a mark that dates back to the 1998-99 campaign. The last time an Irish team failed to hit a three-pointer was a 101-70 loss to Connecticut at the Hartford Civic Center on Jan. 12, 1999 as Notre Dame finished 0-7 from beyond the arc in the game. The 2005-06 Irish squad set the single-season record with 288 three-pointers and fell just one field goal short of that mark (287) in 2006-07.

Home Sweet Home

• Since the inaugural season in 1968-69 at the Joyce Center, Notre Dame owns a 492-141 record all-time for a .777 winning percentage. The Irish are 107-27 (.799) at the Joyce Center during Mike Brey's eight seasons.

Road Warriors

• In Mike Brey's eight seasons, his Irish teams have compiled a road record of 60-57 (.513) that includes a 40-40 (.500) in true road games and a 20-17 mark (.541) in neutral site contests.

A BIG EAST Family

• The Kurz family name is familiar name in BIG EAST circles this season. Rob Kurz' younger sister, Laura, is a member of the Villanova women's basketball team. She played for two years (2004-06) at Duke before tranferring to Villanova. After sitting out last season, the junior forward had very similar numbers to her older brother Rob. Rob is currently the third-leading scorer for the Irish (12.7 ppg.) and second-leading rebounder (7.5), while Laura, a second-team all-BIG EAST selection, was the Wildcats' leading scorer (15.1 ppg.) and rebounder (6.2).

Irish Players All-Time Statistics in the BIG EAST Tournament

					3-Point				1	Reboun	ds						
	G-S	MIN/AVG	FG-FGA	PCT.	FG-FGA	PCT.	FT-FTA	PCT.	0	D	TOT	AVG.	AST.	STL	BLK	PF-D	PTS/AVG
Kurz	3-3	86/28.6	7-19	.368	4-7	.571	10-12	.833	11	15	26	8.6	3	4	3	6-0	28/9.3
Zeller	3-0	26/8.6	2-7	.285	1-4	.250	2-2	1.000	1	1	2	0.7	0	1	0	6-0	4/1.3
Harangody	2-2	55/27.5	10-22	.454	0-0	.000	11-12	.916	7	6	13	6.5	3	0	0	5-1	31/15.5
Jackson	2-2	80/40.0	10-21	.476	2-6	.667	7-8	.875	7	6	23	11.5	14	5	0	5-0	28/14.0
Hillesland	2-0	27/13.5	3-5	.600	0-0	.000	0-0	.000	4	2	6	3.0	1	2	1	4-0	6/3.0
Ayers	2-0	11/5.5	0-3	.000	0-3	.000	0-0	.000	1	1	1	1.0	0	0	0	1-0	0/0.0





Head Coach Mike Brey 2007 BIG EAST Coach of the Year

8th season at Notre Dame • 166-84 (.664) 13th season as a head coach • 265-134 (.664)

- · Named the 17th head coach at the University of Notre Dame on July 14, 2000
- A 21-year veteran of the college ranks...
 - University of Notre Dame (head coach) 2000-07 (eighth season)
 - University of Delaware (head coach) 1995-2000 (five seasons)
 - Duke University (assistant coach) 1987-95 (eight seasons)

	<u>Overall</u>	BIG EAST (regular season)
2000-01	20-10	11-5 (1st place-West Division)
2001-02	22-11	10-6 (2nd place-West Division)
2002-03	24-10	10-6 (t3rd place-West Division)
2003-04	19-13	9-7 (7th place)
2004-05	17-12	9-7 (6th place)
2005-06	16-14	6-10 (t11th place)
2006-07	24-8	11-5 (4th place)
2007-08	24-6	14-4 (t2nd place)
	166-84 (.664)	80-50 (.615)

- · Has guided six of his 12 teams to NCAA tournament play; 10 of those teams have advanced to the postseason (four NIT appearances)
- In his first season, led Notre Dame to the 2000-01 BIG EAST West Division championship (its first league regular-season title in school history). In 2002-03, guided the Irish to their first Sweet 16 appearance since 1987
- · He is only coach in the program's history to lead his teams to three consecutive 20-win seasons and three straight NCAA tournament appearances in his first three seasons
- Spent eight years as an assistant coach under Mike Krzyzewski at Duke and during that time the Blue Devils advanced to the Final Four six times and won national championships in both 1991 and '92. While there, Duke compiled a 216-65 record
- · Played at DeMatha High School under legendary coach Morgan Wootten and graduated from there in 1977. Also served as an assistant coach for Wootten from 1982-87
- · Received DeMatha High School's Distinguished Alumnus Award in October 2003
- · Awarded an honorary monogram by the Notre Dame Monogram Club in December of 2006 and inducted in University of Delaware Athletic Hall of Fame in November of 2007

- · Recipient of 2003 Coaches vs. Cancer Champion Award in recognition of his fund-raising efforts for the Coaches vs. Cancer Program and a member of the CVC National Council
- · Along with wife Tish received the Distinguised Service Award and the 2007 March of Dimes Franklin D. Roosvelt Award. The couple has raised more than \$1 million for the South Bend/Michiana area.

Mike Brey vs. Ranked Opponents:

Overall: 23-47 at Notre Dame: 23-41

(2007-08: 2-4; 2006-07: 4-2; 2005-06: 1-7; 2004-05: 2-5; 2003-04: 2-8;

2002-03: 5-6; 2001-02: 3-6; 2000-01: 4-3)

at Delaware: 0-6

Mike Brey in Overtime Games at Notre Dame:

Overall: 4-5	
at Georgetown (2/9/02)	116-111 (4 OT)
at Boston College (1/25/03)	101-96
vs. Georgetown (2/1/03)	93-92 (2OT)
at Pittsburgh (1/4/06)	97-100 (2OT)
vs. Georgetown (1/24/06)	82-85 (2OT)
at Louisville (2/4/06)	86-89
at Connecticut (2/21/06)	
at Michigan (3/20/06)	
vs. Providence (1/31/08)	

Mike Brey Among BIG EAST's Best

Since his arrival, Mike Brey has compiled a 83-57 (.593) record in BIG EAST games (80-50 in regular season and 3-7 in tournament contests). Here's how the Irish coach ranks against some of the BIG EAST's best (both past and present)....

Jim Calhoun (UConn: 1986-)	267-146 (.646)
Mick Cronin (UC: 2006-)	10-24 (.294)
Jerry Wainwright (DU: 2005-)	20-31 (.392)
John Thompson (GU: 1979-99)	231-123 (.653)
John Thompson III (GU: 2004-)	53-21 (.716)
Rick Pitino (PC: 1985-87 and UL (2005-)	69-54 (.561
Paul Evans (UP: 1986-94)	76-70 (.524)
Ben Howland (UP: 1999-03)	46-29 (.613)
Jamie Dixon (UP: 2003-)	62-31 (.667)
Tom Crean (MU: 2005-)	32-21 (.604)
Pete Gillen (PC: 1994-98)	38-43 (.469)
Tim Welsh (PC: 1998-)	72-99 (.421)
Fred Hill (RU: 2006-)	6-28 (.176)
Lou Carnesecca (SJU: 1979-92)	139-80 (.635)
Mike Jarvis (SJU: 1998-03)	57-36 (.613)
Norm Roberts (2004-)	20-47 (.299)
P.J. Carlesimo (SH: 1982-94)	90-130 (.409)
Tommy Amaker (SH: 1997-01)	35-39 (.473)
Louis Orr (SH: 2001-06)	39-47 (.453)
Bobby Gonzalez (SH: 2000-	11-23 (.324)
Robert McCullum (USF: 2005-)	4-28 (.125)
Jim Boeheim (SU: 1979-)	341-189 (.643)
Rollie Massimino (VU: 1979-92)	123-92 (.572)
Steve Lappas (VU: 1992-01)	96-79 (.559)
Jay Wright (VU: 2001-)	71-55 (.563)
John Beilien (WVU: 2002-)	40-44 (.476)
Gale Catlett (WVU: 1995-02)	49-78 (.386)





Notre Dame Under Brey ...

	Overall	2007-08
Overall	166-84 (.664)	24-6 (.800)
At Home	106-27 (.797)	17-0 (1.000)
On the Road	40-40 (.500)	5-4 (.556)
Neutral Site	20-17 (.541)	2-2 (.500)
vs. BIG EAST (all games)	83-57 (.593)	14-4 (.778)
BIG EAST GAMES (regular season)	80-50 (.615)	14-4 (.778)
Home	49-16 (.754)	9-0 (1.000)
Road	31-34 (.477)	5-4 (.556)
Non-Conference Teams (regular season)	76-20 (.792)	10-2 (.833)
Home	56-9 (.862)	8-0 (1.000)
Road	8-5 (.615)	0-0 (.000)
Neutral	12-6 (.667)	2-2 (.500)
Notre Dame Shoots 50% or better	65-2 (.970)	11-0 (1.000)
Notre Dame Shoots less than 50%	101-82 (.552)	13-6 (.684)
Hold opponent to less than 50%	147-63 (.700)	24-4 (.857)
Hold opponent to less than 40%	91-10 (.901)	11-0 (1.000)
Outrebounds opponent	97-32 (.752)	18-4 (.818)
Plays an overtime game	4-5 (.444)	1-0 (1.000)
Plays a ranked opponent	23-41 (.359)	2-4 (.333)
Plays in November	30-5 (.857)	4-2(.667)
Plays in December	44-10 (.815)	6-0 (1.000)
Plays in January	36-28 (.563)	5-2 (.714)
Plays in February	35-23 (.603)	6-2 (.750)
Plays in March	21-18 (.538)	3-0 (1.000)
Scores 50 points or less	0-3 (.000)	0-0 (.000)
Scores 50+ points	162-80 (.669)	24-6 (.800)
Scores 60+ points	157-67 (.701)	24-6 (.800)
Scores 70+ points	132-40 (.767)	19-2 (.905)
Scores 80+ points	84-13 (.866)	15-1 (.938)
Scores 90+ points	38-1 (.974)	7-0 (1.000)
Scores 100+ points	9-0 (1.000)	1-0 (.000)
Season openers	8-0 (1.000)	1-0 (1.000)
Season openers at the Joyce Center	8-0 (1.000)	1-0 (1.000)
Record in first home game	8-0 (1.000)	1-0 (1.000)
Records in first road game (includes neutral)	4-4 (.500)	1-0 (1 .000)
Records in BIG EAST openers at home	3-1 (.750)	1-0 (1.000)
Records in BIG EAST openers on the road	1-3 (.250)	0-0 (.000)
Best Record 2	24-8 (.750) (2006-07)	
Worst Record 1	6-14 (.533) (2005-06)	
Most BIG EAST wins in a season	14 (2007-08)	
(regular season and tournament)		
Most BIG EAST losses in a season	11 (2005-06)	
Longest home winning streak	36 (2006-07)	
Longest road winning streak (includes neutral)	5 (2000-01)	
Longest home losing streak	3 (2001-02)	
Longest road losing streak (includes neutral)	5 (2005-06)	

Irish Record Under Brey In Games Decided By

2 points 4-7 3 points 12-15 4 points 3-6 5 points 3-6 6 points 8-4 7 points 14-5 8 points 4-8 9 points 5-4 10 points 7-4 11-15 points 35-12 16-20 points 19-4 21-30 points 18-1 31-40 points 15-0 41-50 points 10-0	1 point	9-8
4 points 3-6 5 points 3-6 6 points 8-4 7 points 14-5 8 points 4-8 9 points 5-4 10 points 7-4 11-15 points 35-12 16-20 points 19-4 21-30 points 18-1 31-40 points 15-0 41-50 points 10-0 50+points 0-0	2 points	4-7
4 points 3-6 5 points 3-6 6 points 8-4 7 points 14-5 8 points 4-8 9 points 5-4 10 points 7-4 11-15 points 35-12 16-20 points 19-4 21-30 points 18-1 31-40 points 15-0 41-50 points 10-0 50+points 0-0	3 points	12-15
6 points 8-4 7 points 14-5 8 points 4-8 9 points 5-4 10 points 7-4 11-15 points 35-12 16-20 points 19-4 21-30 points 18-1 31-40 points 15-0 41-50 points 10-0 50+points 0-0		
7 points 14-5 8 points 4-8 9 points 5-4 10 points 7-4 11-15 points 35-12 16-20 points 19-4 21-30 points 18-1 31-40 points 15-0 41-50 points 10-0 50+points 0-0	5 points	3-6
7 points 14-5 8 points 4-8 9 points 5-4 10 points 7-4 11-15 points 35-12 16-20 points 19-4 21-30 points 18-1 31-40 points 15-0 41-50 points 10-0 50+points 0-0	6 points	8-4
8 points 4-8 9 points 5-4 10 points 7-4 11-15 points 35-12 16-20 points 19-4 21-30 points 18-1 31-40 points 15-0 41-50 points 10-0 50+points 0-0		
9 points 5-4 10 points 7-4 11-15 points 35-12 16-20 points 19-4 21-30 points 18-1 31-40 points 15-0 41-50 points 10-0 50+points 0-0	8 points	4-8
10 points 7-4 11-15 points 35-12 16-20 points 19-4 21-30 points 18-1 31-40 points 15-0 41-50 points 10-0 50+points 0-0		
16-20 points 19-4 21-30 points 18-1 31-40 points 15-0 41-50 points 10-0 50+points 0-0		
21-30 points 18-1 31-40 points 15-0 41-50 points 10-0 50+points 0-0	11-15 points	35-12
21-30 points 18-1 31-40 points 15-0 41-50 points 10-0 50+points 0-0	16-20 points	19-4
31-40 points 15-0 41-50 points 10-0 50+points 0-0		
<u>50+points</u> 0-0		
•	41-50 points	10-0
Total	50+points	0-0
	Total	166-84

Winning BIG EAST Regular Seasons From 2000-01-2006-07

Team	# of Winning Seasons	NCAA Bids
NOTRE DAME	6	4
Pittsburgh	6	6
Syracuse	6	5
Connecticut	5	5
*Marquette	5	4
*Cincinnati	5	5
Georgetown	4	3
*Louisville	4	4
Villanova	3	3
Seton Hall	3	2
Providence	2	2
*DePaul	2	1
West Virginia	2	1
St. John's	1	1
*USF	1	0
Rutgers	0	0

^{*} includes years in Conference USA

10-Win BIG EAST Regular Seasons Since 2000-01

Team	# of 10-Win Season
Pittsburgh	7
Syracuse	5
Connecticut	6
NOTRE DAME	5
Georgetown	4
*Louisville	2
*Marquette	3
Villanova	2
Providence	2
Seton Hall	2
West Virginia	2

^{*} joined BIG EAST in 2005-06





Notre Dame Highs and Lows Under Mike Brey

Notre Dame – Team Game High (1st Half) Points	62 vs. Lovola-Chicago (11/22/00)
Field Goals Made	24 vs. IPFW (11/10/06)*
	24 vs. Syracuse (1/30/07)
Field Goals Attempted	
	43 vs. Syracuse (1/30/07)
Field Goal Percentage72.0% (1	8-25) vs. Northern Illinois (12/8/07)*
3 PT Field Goals Made	10 vs. Louisville (2/4/06)
	10 vs. Rider (12/28/06) *
3 PT Field Goals Attempted	21 vs. Rider (12/28/06)*
3 PT Field Goals Percentage 80.0% (8-	-10) vs. Eastern Michigan (12/1/07)*
Free Throws Made	13 vs. Northern Illinois (12/8/07)*
Free Throws Attempted	20 vs. Northern Illinois (12/8/07)*
Free Throw Percentage	100.0% on seven occasions
Total Rebounds	
Offensive Rebounds	
	14 vs. Providence (2/19/05)
Defensive Rebounds	24 vs. Northern Illinois (12/8/07)*
Assists	19 vs. Canisius (12/19/00)*
Steals	
Blocked Shots	13 vs. Belmont (11/17/02)*
Turnovers	
Fouls	11 vs. Villanova (1/8/05*)
Notes Dame Team Come High (2nd Helf	
Notre Dame – Team Game High (2nd Half) Points	
Field Goals Made	
Field Goals Attempted	
Field Goal Percentage	
3 PT Field Goals Made	
3 PT Field Goals Attempted	24 vs. Dittshurgh (1/4/06)
3 PT Field Goals Percentage	5.0% (6-8) vs. Connecticut (2/21/05)
Free Throws Made	
Free Throws Nade	
Free Throw Percentage10	
	5) vs. Winston-Salem St. (11/29/06)*
Total Rebounds	
Offensive Rebounds	
	15 VS. AIIIIV (12/19/04)
Defensive Rebounds	25 vs. Sacred Heart (11/18/00)*
Defensive Rebounds	25 vs. Sacred Heart (11/18/00)* 16 vs. Army (12/19/04)* 14 vs. New Hampshire (11/16/01)*
Defensive Rebounds	25 vs. Sacred Heart (11/18/00)* 16 vs. Army (12/19/04)* 14 vs. New Hampshire (11/16/01)*
Defensive Rebounds	25 vs. Sacred Heart (11/18/00)*
Defensive Rebounds Assists Steals Blocked Shots Turnovers	25 vs. Sacred Heart (11/18/00)*
Defensive Rebounds Assists Steals Blocked Shots Turnovers	
Defensive Rebounds Assists Steals Blocked Shots Turnovers	25 vs. Sacred Heart (11/18/00)*
Defensive Rebounds Assists Steals Blocked Shots Turnovers Fouls	
Defensive Rebounds Assists Steals Blocked Shots Turnovers Fouls Notre Dame – Team Game High (Total)	25 vs. Sacred Heart (11/18/00)*
Defensive Rebounds Assists Steals Blocked Shots Turnovers Fouls Notre Dame – Team Game High (Total) Points	
Defensive Rebounds Assists Steals Blocked Shots Turnovers Fouls Notre Dame – Team Game High (Total) Points Field Goals Made	
Defensive Rebounds Assists Steals Blocked Shots Turnovers Fouls Notre Dame – Team Game High (Total) Points Field Goals Made Field Goals Attempted	
Defensive Rebounds Assists Steals Blocked Shots Turnovers Fouls Notre Dame – Team Game High (Total) Points Field Goals Made Field Goals Attempted Field Goal Percentage 66.	
Defensive Rebounds Assists Steals Blocked Shots Turnovers Fouls Notre Dame – Team Game High (Total) Points Field Goals Made Field Goals Attempted	
Defensive Rebounds Assists Steals Blocked Shots Turnovers Fouls Notre Dame – Team Game High (Total) Points Field Goals Made Field Goals Attempted Field Goal Percentage 3 PT Field Goals Made	
Defensive Rebounds Assists Steals Blocked Shots Turnovers Fouls Notre Dame – Team Game High (Total) Points Field Goals Made Field Goals Attempted 3 PT Field Goals Attempted 3 PT Field Goals Attempted 3 PT Field Goals Percentage 3 PT Field Goals Percentage 72.7% (16-	
Defensive Rebounds Assists Steals Blocked Shots Turnovers Fouls Notre Dame – Team Game High (Total) Points Field Goals Made Field Goals Attempted 3 PT Field Goals Attempted 3 PT Field Goals Attempted 3 PT Field Goals Percentage 3 PT Field Goals Percentage 72.7% (16-	
Defensive Rebounds Assists Steals Blocked Shots Turnovers Fouls Notre Dame – Team Game High (Total) Points Field Goals Made Field Goals Attempted 3 PT Field Goals Attempted 3 PT Field Goals Attempted 3 PT Field Goals Percentage 3 PT Field Goals Percentage 72.7% (16-Free Throws Made Free Throws Made	
Defensive Rebounds Assists Steals Blocked Shots Turnovers Fouls Notre Dame – Team Game High (Total) Points Field Goals Made Field Goals Attempted 3 PT Field Goals Attempted 3 PT Field Goals Attempted 3 PT Field Goals Percentage 72.7% (16-Free Throws Made Free Throws Attempted Free Throw Percentage	
Defensive Rebounds Assists Steals Blocked Shots Turnovers Fouls Notre Dame – Team Game High (Total) Points Field Goals Made Field Goals Attempted 3 PT Field Goals Made 3 PT Field Goals Attempted 3 PT Field Goals Attempted 3 PT Field Goals Percentage 72.7% (16-Free Throws Made Free Throws Attempted Free Throws Percentage	
Defensive Rebounds Assists Steals Blocked Shots Turnovers Fouls Notre Dame – Team Game High (Total) Points Field Goals Made Field Goals Attempted 3 PT Field Goals Attempted 3 PT Field Goals Attempted 3 PT Field Goals Percentage 3 PT Field Goals Percentage 72.7% (16-Free Throws Made Free Throws Attempted Free Throw Percentage	
Defensive Rebounds Assists Steals Blocked Shots Turnovers Fouls Notre Dame – Team Game High (Total) Points Field Goals Made Field Goals Attempted Field Goals Made 3 PT Field Goals Made 3 PT Field Goals Attempted 3 PT Field Goals Percentage 72.7% (16-Free Throws Made Free Throws Made Free Throws Percentage 10 Total Rebounds Offensive Rebounds	
Defensive Rebounds Assists Steals Blocked Shots Turnovers Fouls Notre Dame – Team Game High (Total) Points Field Goals Made Field Goals Attempted Field Goals Percentage 3 PT Field Goals Made 3 PT Field Goals Attempted 3 PT Field Goals Percentage 72.7% (16-Free Throws Made Free Throws Attempted Free Throws Attempted Free Throws Percentage 10 Total Rebounds Offensive Rebounds	
Defensive Rebounds Assists Steals Blocked Shots Turnovers Fouls Notre Dame – Team Game High (Total) Points Field Goals Made Field Goals Attempted Field Goal Percentage 3 PT Field Goals Made 3 PT Field Goals Attempted 3 PT Field Goals Attempted 72.7% (16-Free Throws Made Free Throws Attempted Free Throws Attempted Free Throws Percentage 10 Total Rebounds Offensive Rebounds Defensive Rebounds Assists	
Defensive Rebounds Assists Steals Blocked Shots Turnovers Fouls Notre Dame – Team Game High (Total) Points Field Goals Made Field Goals Attempted Field Goals Percentage 3 PT Field Goals Made 3 PT Field Goals Attempted 3 PT Field Goals Percentage 72.7% (16-Free Throws Made Free Throws Attempted Free Throw Percentage 10 Total Rebounds Offensive Rebounds Defensive Rebounds Assists Steals	
Defensive Rebounds Assists Steals Blocked Shots Turnovers Fouls Notre Dame – Team Game High (Total) Points Field Goals Made Field Goals Attempted Field Goals Percentage 3 PT Field Goals Made 3 PT Field Goals Attempted 3 PT Field Goals Attempted 5 PT Field Goals Attempted 72.7% (16-Free Throws Made Free Throws Attempted Free Throws Percentage 10 Total Rebounds Offensive Rebounds Defensive Rebounds Assists Steals Blocked Shots	
Defensive Rebounds Assists Steals Blocked Shots Turnovers Fouls Notre Dame – Team Game High (Total) Points Field Goals Made Field Goals Attempted Field Goals Percentage 3 PT Field Goals Made 3 PT Field Goals Attempted 3 PT Field Goals Percentage 72.7% (16-Free Throws Made Free Throws Attempted Free Throw Percentage 10 Total Rebounds Offensive Rebounds Defensive Rebounds Assists Steals	

Notre Dame – Team Game Lows (1st I	Half)
PointsField Goals Made	
Field Cools Attempted	
Field Goals Attempted	21 vs. Carrisius College (12/22/01)
Field Goal Percentage	
3 PT Field Goals Made	
3 PT Field Goals Attempted	O 00/ (0.7) was West Vincipia (4/7/04)*
3 PT Field Goals Percentage	0.0% (0-7) vs. vvest virginia (1/7/04)**
Free Throws Made	0.0% (0-10) vs. Michigan (12-3-05)
Free Throws Made	
Free Throws Attempted	
Free Throw Percentage	
Total Rebounds	
Offensive Rebounds	
Defensive Rebounds	
Assists	
Steals	
Blocked Shots	U on 15 occasions
Turnovers	
Fouls	1 vs. Brown (12/29/07)*
Fouls	0 vs. Samford (12/30/04)*
Notre Dame – Team Game Lows (2nd	Half)
Points	19 vs. Valparaiso (1/5/03)
Field Goals Made	6 vs. Purdue (3/17/04)*
Tiola Coalo Mado	6 vs. Harvard (11/19/04)*
Field Goals Attempted	19 vs. Georgetown (2/16/05)*
Ticia Godio Attempted	19 vs. West Virginia (1/9/07)*
Field Goal Percentage	
3 PT Field Goals Made	0 vs. Connecticut (1/12/99)
31 1 1 leid Godis Wade	
3 PT Field Goals Attempted	
3 PT Field Goals Attempted	0.0% (0.6) vs. Providence(1/31/08)*
Free Throws Made	
Free Throws Ntde	
Tiee Tillows Attempted	2 vs. West Virginia (2/1/06)
Free Throw Percentage	0.0% (0.2) ve Dittehurgh (1/12/04)
Total Rebounds	7 ve Rutgere (3/1/03)
Offensive Rebounds	2 vs. Charleston Southern (11/26/04)
Defensive Rebounds	
Assists	0 vs. Hanvard (11/19/04)
Steals	
Blocked Shots	
Turnovers	
Fouls	3 ve West Virginia (0/10/04)
1 0013	3 vs. Hofstra (11/22/05)*
	0 vs. 11013tta (11/22/00)
Notre Dame - Team Game Lows (Tota	I)
Points	
	48 vs. Georgetown (1/6/07)
Field Goals Made	13 vs. Rutners (3/1/03)
Field Goals Attempted	13 vs. West Virginia (1/9/07)
Field Goal Percentage	29.7% (19-64) vs. Connecticut (2/21/04)
3 PT Field Goals Made	
3 PT Field Goals Attempted	
3 PT Field Goals Attempted	10.5% vs. Dutgare (2/14/02)
Free Throws Made	2 vs. Syracus (1/14/02)
Free Throws Nade	1 / Ve Dittehurah (2/2/01)
Free Throws Attempted	28 0% (7-25) vs. Goorgatown (1/10/00)
Total Rebounds	21 vs. Dutages (2/1/02)
Offensive Rebounds	3 vs. DeDaul (12/14/02)*
Defensive Rebounds	
Assists	
Steals	0 vs. Georgetown (1/6/07)

0 vs. Baylor (11/18/07)

^{*} Indicates game played at the Joyce Center, Notre Dame, Ind. # Indicates school record





Opponent Highs and Lows Under Mike Brey

Opponent – Team Game High (1s	st Half)
	53, Arizona (3/27/03)
Field Goals Made	
	59.3% (16-27), on three occasions
3 PT Field Goals Made	9, Syracuse (1/11/06)*
	9, Lehigh (11/27/06)*
3 PT Field Goals Attempted	19, Syracuse (1/11/06)*
3 PT Field Goal Percentage	81.8% (9-11), Lehigh (11/26/06)*
Free Throws Made	14, Sacred Heart (11/18/00)*
Free Throws Attempted	19, Sacred Heart (11/18/00)*
Free Throw Percentage	100.0%, on seven occasions
Total Rebounds	
	21, on four occasions
	14, Arizona (3/27/03)
	9, Marquette (1/12/08)
Blocked Shots	
	16, Loyola (Chicago) (11/22/00)*
	16, Rutgers (2/14/01)
Opponent – Team Game High (2r	
	68, Georgetown (4 OT) (2/9/02)
	21, Syracuse (2/24/08)*
	49, Syracuse (2/24/08)*
Field Goal Percentage	68.2% (15-22), American (12/21/03)*
3 PT Field Goals Made	9, Texas (12/8/02)
3 PT Field Goals Attempted	22, Tennessee Tech (12/17/00)*
3 PT Field Goal Percentage	
Free Throws Made	24, Pittsburgh (2 OT) (1/4/06)
Free Throws Attempted	39, Pittsburgh (2 OT) (1/4/06)
Free Throw Percentage	100.0% (14-14), Morehead State (12/28/03)*
Total Rebounds	
	16, Syracuse (2/24/08)*
Defensive Rebounds	
Assists	19, Pittsburgh (2 OT) (1/4/06)
Steals	
	11, Georgetown (4 OT) (2/9/02)
Turnovers	15, New Hampshire (11/16/01)*
	20, Seton Hall (2/18/06)
	,
Opponent – Team Game High (To	
	41, Syracuse (3/4/03)*
	63.0% (29-46), American (12/21/03)*
3 PT Field Goals Made	14, Texas (12/7/02)
2 DT Field Cools Attornated	14, Lehigh (11/27/06)*
3 PT Field Coal Bases (
	73.7% (14-19), Lehigh (11/27/06)*
	94.1% (16-17), Morehead State (12/28/03)*
Total Rebounds	59, Connecticut (2/21/04)
	27, Loyola (Chicago) (11/22/00)*
	30, Pittsburgh (2 OT) (1/4/06)
	13, Niagara (12/21/05)*
	19, Connecticut (OT) (2/21/06)
Turnovers	30, New Hampshire (11/16/01)*
Equip	24 Columbia (40/02/05)*

Fouls......31, Columbia (12/23/05)*

Opponent – Team Game Lows (1st Half)	
Points	
Field Goals Made	
Field Goals Attempted	
Field Goal Percentage	
3 PT Field Goals Made	
3 PT Field Goals Attempted	
3 PT Field Goal Percentage	
Free Throws Made	
Free Throws Attempted	
Free Throw Percentage	
Total Rebounds	,
Offensive Rebounds	
Defensive Rebounds	5, Fordham, (12/28/05)*
Assists	2, on four occasions
Steals	0, on five occasions
Blocked Shots	
Turnovers	
Fouls	
Opponent - Team Game Lows (2nd Half)
Points	
Field Goals Made	
Field Goals Attempted	
Field Goal Percentage	
3 PT Field Goals Made	
3 PT Field Goals Attempted	
3 PT Field Goal Percentage	
Free Throws Made	
Free Throws Attempted	
Free Throw Percentage	
Total Rebounds	
Offensive Rebounds	
Defensive Rebounds	
Assists	2, on six occasions
Steals	0, on four occasions
Blocked Shots	0, on 11 occasions
Turnovers	
Fouls	,
	, , , , , , , , , , , , , , , , , , , ,
Opponent – Team Game Lows (Total)	
Points	33 Monmouth (11/16/07)
Field Goals Made	
Field Goals Attempted	
Field Goal Percentage	
3 PT Field Goals Made	1 on three ecosions
3 PT Field Goals Attempted	
3 PT Field Goal Percentage	
Free Throws Made	
Free Throws Attempted	U, Charleston Southern (11/26/04)*
Free Throw Percentage 0.0% (0	
Total Rebounds	
Offensive Rehounds	2 Arms (42/40/04) *



3, West Virginia (2/1/06)

13, Winston-Salem St. (11/29/06)

1, Eastern Michigan (12/1/07)*

^{*} Indicates game played at the Joyce Center, Notre Dame, Ind.





Notre Dame Highs and Lows in a BIG EAST Game

Notice Daine Highs and Lows III a DIO LAST Game		
Notre Dame - BIG EAST Team Gan	ne High (1st Half)	
Points	61 vs. Syracuse (1/30/07)	
Field Goals Made	24 vs. Syracuse (1/30/07)	
	43 vs. Syracuse (1/30/07)	
Field Goal Percentage	67.7% (21-31) vs. Pittsburgh (1/30/02)*	
3 DT Field Goals Made		
2 DT Field Cools Attenuated	10 vs. Syracuse (1/30/07) 20 vs. Louisville (2/4/06)	
3 PT Field Goals Attempted		
3 PT Field Goals Percentage	70.0% (7-10) vs.West Virginia (2/1/06)	
Free Throws Made	11 vs. Connecticut (2/9/04)*	
	14 vs. Connecticut (2/9/04)*	
Total Rebounds	29 vs. Connecticut (1/5/08)	
	14 vs. Providence (2/19/05)	
Defensive Rebounds	19 vs. Georgetown (3/4/04)*	
Assists	14 vs. Syracuse (1/11/06)*	
Steals	7 on four occasions	
Blocked Shots	7 vs. Connecticut (2/9/04)*	
	7 vs. West Virginia (1/19/05)	
Turnovers		
Fouls		
1 0010		
Notre Dame - BIG EAST Team Gan	ne High (2nd Half)	
Field Goals Made	24 vs. Pittsburgh (1/4/06)	
Field Cool Percentage		
3 PT Field Goals Attempted	24 vs. Pittsburgh (1/4/06)	
3 PT Field Goals Percentage		
Free Throws Made		
Free Throws Attempted	30 vs. Seton Hall (2/18/06)	
Free Throw Percentage	100.0% (13-13) vs. Villanova (1/8/05)*	
Total Rebounds	34 vs. Seton Hall (1/8/01)	
Offensive Rebounds	18 vs. Seton Hall (1/8/01)	
Defensive Rebounds	27 vs. Georgetown (3/4/04)*	
Assists	14 vs. Cinncinnati (1/15/08)*	
Steals	6 vs. Villanova (1/17/07)	
	4 vs. Connecticut (3/11/04)	
	4 vs. Villanova (1/8/05)*	
Turnovers	13 vs. Marquette (1/12/08)	
1 0010	20 vo. 1 mobal gil (1/ 1/00)	
Notre Dame - BIG EAST Team Gan	ne High (Total)	
Points	116 vs. Georgetown (2/9/02)	
	41 vs. Georgetown (2/9/02)	
Field Goals Attempted	94 vs. Georgetown (2/9/02)	
Field Goal Percentage	66.7% (34-51) vs. Pittsburgh (1/30/02)*	
2 DT Field Cools Made		
2 DT Field Cools Attenuated	17 vs. Louisville (2/4/06)# 36 vs. Pittsburgh (1/4/06)	
3 PT Field Goals Attempted		
3 PT Field Goals Percentage	61.9% (13-21) vs. Providence (1/14/06)*	
	34 vs. Cincinnati (1/15/08)*	
Free Throws Attempted	42 vs. Cincinnati (1/15/08)*	
Free Throw Percentage	100.0% (19-19) vs. Villanova (1/14/03)#*	
Offensive Rebounds	24 vs. Seton Hall (1/8/01)	
	34 vs. West Virginia (1/3/08)*	
Assists	21 vs. Syracuse (2/24/08)	
Steals	10 on three occasions	
	26 vs. Pittsburgh (2/8/00)	
	32 vs. Pittsburgh (1/4/06)	
*Indicates game played at the Joyce	Contar Notro Damo Ind	

"Indicates game played at the Joyce Center, Notre Dame, Ind	
#Indicates school record	

Notre Dame – BIG EAST Team Game L	ows (1st Half)
Points	
Field Goals Made	6 vs. Connecticut (2/21/04)
	6 vs. Cincinnati (1/15/08)*
Field Goals Attempted	24 on four occasions
Field Goal Percentage	. 18.8% (6-32) vs. Connecticut (2/21/04)
3 PT Field Goals Made	
	0 vs. Connecticut (1/12/99)
3 PT Field Goals Attempted	5 vs. Virginia Tech (1/20/04)
•	5 vs. West Virginia (1/3/08)*
3 PT Field Goals Percentage	8.3% (1-12) vs. Providence (1/21/03)
Free Throws Made	
Free Throws Attempted	
Free Throw Percentage	
Total Rebounds	
Offensive Rebounds	0 on three occasions
Defensive Rebounds	7 vs. St. John's (1/23/07)
Assists	1 vs. Villanova (1/27/07)*
Steals	0 vs. Pittsburgh (3/5/05)
Blocked Shots	0 on nine occasions
Turnovers	1 vs. Georgetown (3/4/04)*
Fouls	3 vs. DePaul (1/7/06)
	,
Notre Dame - BIG EAST Team Game L	ows (2nd Half)
Points	
Field Goals Made	7 vs. Syracuse (1/10/05)

	7 0 (4.40/05)
	7 vs. Syracuse (1/10/05)
Field Goals Attempted	19 vs. Georgetown (2/16/05)*
·	19 vs. West Virgnia (1/9/07)*
Field Goal Percentage	28.0% (7-25) vs. Syracuse (1/10/05)
	0 vs. Connecticut (1/12/99)
	0 vs. Providence (1/31/08)*
3 PT Field Goals Attempted	6 vs. Rutgers (2/17/08)
·	,
3 PT Field Goals Percentage	0.0% (0-6) vs. Providence(1/31/08)*
	0 vs. Pittsburgh (1/12/04)
	2 vs. Pittsburgh (1/12/04)
•	2 vs. West Virginia (2/1/06)
Free Throw Percentage	0.0% (0-2) vs. Pittsburgh (1/12/04)
	7 vs. Rutgers (3/1/03)
	3 vs. Pittsburgh (2/9/03)*
	3 vs. Boston College (2/8/05)*
Defensive Rebounds	4 vs. Rutgers (3/1/03)
-	2 13. 2331011 0011090 (2/1/01)

Notre Dame - BIG EAST Team Game Lows (Total)

Points	
Field Goals Attempted	
Field Goal Percentage	29.7% (19-64) vs. Connecticut (2/21/04)
3 PT Field Goals Made	Ó vs. Connecticut (1/12/99)
3 PT Field Goals Attempted	6 vs. Seton Hall (2/6/99)
	10.5% vs. Rutgers (2/14/02)
Free Throws Made	2 vs. Syracuse (1/14/02)
	2 vs. West Virginia (2/1/06)
Free Throws Attempted	4 vs. Pittsburgh (3/8/01)
Free Throw Percentage	28.0% (7-25) vs. Georgetown (1/19/08)
Total Rebounds	
Defensive Rebounds	
	18 vs. Georgetown (1/6/07)
Assists	7 vs. Rutgers (3/1/03)
	7 vs. Pittsburgh (3/8/01)
Steals	2 vs. Cincinnati (2-18-07)
	3 vs. Georgetown (1/23/05)
Blocked Shots	0 vs. Georgetown (1/6/07)
T	4 0 1: 1/0/0/04)*

0 vs. Villanova (1/26/05)





Opponent Highs and Lows in a BIG EAST Game

Opposed BIC EAST Team Come His	-h (4-4 U.) (5)
Opponent – BIG EAST Team Game Hig Points	III (18t mail)
Field Goals Made	
Field Goals Attempted	22, Syracuse (3/4/03)
Field Coal Paraentage	
Field Goal Percentage	05.2% (15-25), Providence (2/21/90)
3 PT Field Goals Attempted	19, vvest virginia (2/2/00)*
2 DT Field Ocale Demands	19, Syracuse (1/11/06)*
3 PT Field Goals Percentage	100.0% (5-5), Connecticut (2/8/97)"
Free Throws Made	
Free Throws Attempted	
Free Throw Percentage	100.0% (7-7), Connecticut (3/11/04)
T. (D.)	100.0% (8-8), Providence (3/2/02)*
Total Rebounds	
Offensive Rebounds	
Defensive Rebounds	
A	21, Connecticut (2/21/04)
Assists	12, Villanova (1/17/07)
Steals	
Blocked Shots	
Turnovers	
Fouls	14, Rutgers (1/31/04)
Opponent – BIG EAST Team Game Hig	gh (2nd Half)
Points	
Field Goals Made	
Field Goals Attempted	
Field Goal Percentage	
3 PT Field Goals Made	
3 PT Field Goals Attempted	20, Miami (2/23/02)
3 PT Field Goals Percentage	83.3% (5-6), Boston College (3/1/97)
Free Throws Made	
Free Throws Attempted	39, Pittsburgh (1/4/06)
Free Throw Percentage	100.0% (14-14), Miami (1/28/00)*
Total Rebounds	
Offensive Rebounds	16, Syracuse (2/24/08)*
Defensive Rebounds	
Assists	
Steals	
Blocked Shots	6, Syracuse (1/11/06)*
	6, Connecticut (1/5/08)*
Turnovers	10, Rutgers (1/31/04)
Fouls	20, Seton Hall (2/18/06)
Opponent – BIG EAST Team Game Hig	
Points	111, Georgetown (2/9/02)
Field Goals Made	41, Syracuse (3/4/03)*
Field Goals Attempted	
Field Goal Percentage	
3 PT Field Goals Made	14, Syracuse (1/16/00)
3 PT Field Goals Attempted	36, Boston College (1/2/00)*
3 PT Field Goals Percentage	71.4% (5-7), Seton Hall (2/5/03)
Free Throws Made	
Free Throws Attempted	46, Pittsburgh (1/4/06)
Free Throw Percentage	
Total Rebounds	59, Connecticut (2/21/04)
Offensive Rebounds	32, Georgetown (1/7/97)
Defensive Rebounds	
Assists	
Steals	
Blocked Shots	
Turnovers	
Fouls	33, West Virginia (2/11/97)*
	3 (/

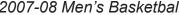
Opponent DIC EAST Team Come Lev	us (1st Half)
Opponent – BIG EAST Team Game Lov	WS (1St Hall)
Points	16, Georgetown (3/4/04)"
Field Goals Made	6, Georgetown (2/16/05)*
Field Goals Attempted	19, Georgetown (2/16/05)*
Field Goal Percentage	
3 PT Field Goals Made	0 on seven occasions
3 PT Field Goals Attempted	
3 PT Field Goals Percentage	0.0% (0-10). DePaul (2/20/07)*
g	0.0% (0-8) Connecticut (1/5/08)*
Free Throws Made	0 on five occassions
Free Throws Attempted0, Ru	stages (1/31/04) and St. John's (3/5/08)
Tiee Tillows Attempted, No	0, West Virginia (1/9/02)
For a Thomas December of	
Free Throw Percentage	
Total Rebounds	
Offensive Rebounds	
Defensive Rebounds	7, Seton Hall (1/12/03)*
	7, West Virginià (1/3/08)*
Assists	2, South Florida (2/15/06)*
Steals	
	0, Georgetown (3/4/04)*
Blocked Shots	
Turnovers	
Fouls	
0 (DIO FACT T	(0.111.10
Opponent – BIG EAST Team Game Lov	WS (2nd Hait)
Points	
Field Goals Made	
Field Goals Attempted	17, Boston College (1/9/96)
Field Goal Percentage	22.7%, West Virginia (1/9/02)
3 PT Field Goals Made	
3 PT Field Goals Attempted	
3 PT Field Goals Percentage	0.0% (0-3), Connecticut (2/26/01)
Free Throws Made	0. Pittsburgh (12/6/97)
1100 THOW Made	0, St. John's (1/23/07)
Free Throws Attempted	0, 0t. 301113 (1/20/07)
riee miows Attempted	
For a Thomas December of	0, St. John's (1/23/07)
Free Throw Percentage	0.0% (0-0), Pittsburgh (1/29/97)
Total Rebounds	0.0% (0-0), St. John's (1/23/07)
Iotal Rebounds	
	9, Virginia Tech (2/22/03)*
Offensive Rebounds	
Defensive Rebounds	
Assists	2, Connecticut (3/11/04)
Steals	
	0, West Virginia (1/15/05)
Blocked Shots	0 on five occasions
Turnovers	0 West Virginia (3/10/04)
Fouls	
rouis	2, Connecticut (2/2 1/05)
Opponent - BIG EAST Team Game Lo	we (Tetal)
Points	17 Dutana (1/20/00) *
Field Goals Made	17, Rutgers (1/20/96)
Field Goals Attempted	
Field Goal Percentage	28.1% (18-64), Georgetown (3/4/04)*
3 PT Field Goals Made	1, Georgetown (2/7/98)
3 PT Field Goals Attempted	1, South Florida (2/15/06)*
3 PT Field Goals Attempted	7, Seton Hall (2/5/03)
3 PT Field Goals Percentage	9.5% (2-21). Seton Hall (2/6/99)
Free Throws Made	1 DePaul (2/2/08)*
Free Throws Attempted	3 Connecticut (2/12/00)*
riee miows Attempted	
Free Throw Percentage	
Total Rebounds	
Offensive Rebounds	4, West Virginia (2/18/03)
Defensive Rebounds	
Assists	6, Syracuse (2/5/05)
Steals	1, Connecticut (3/11/04)
Blocked Shots	
_	4.0 (0/4.5/00)

Blocked Shots......0 on three occasions

* Indicates game played at the Joyce Center, Notre Dame, Ind.









The Last Time ...

Notre Dame recorded a	
	was on 12/29/07 - ND 87, Brown 54 (33 points)*
40-Point win	was on 12/8/07 - ND 108, Northern Illinois (46 points)*
	was on 12/28/06 - ND 101, Rider 51 (50 points)
30-Point loss	was on 1/7/99 - ND 62, Villanova 93 (31 points)*
Notre Dame shot	
	was on 12/8/07 - 62.1% (36-58) vs. Northern Illinois (ND 108 - Northern Illinois 62)
65% on FGs	
90% on FTs	was on 1/5/08 – 90.9% (10-11) vs. Connecticut (ND 73 - Connecticut 67)*
Notre Dame	
Won 10 games in a row	was from 11/24/07 thru 1/5/08 - 10 straight
	never
	ad
- Scored 100 points at a neutr	ral sitewas on 3/12/78 (ND 100 - Houston 77) (NCAA First Round, Tulsa, OK)
- Scored 100 points and lost	was on 3/20/71 (ND 106 - Houston 119) (NCAA Regional Semi-finals at Wichita, KS)
Allowed 100 points	was on 1/17/07 vs. Villanova (ND 87 – Villanova 102)
Scored less than 50 points	was on 1/6/07 vs. Georgetown (ND 48 - Georgetown 66)
Allowed less than 50 points	
Played an Overtime Game	was on 1/31/08 vs. Providence (ND 81 - Providence 74 - OT)*
- Played in a Multi-Overtime G	Same
	was on 2/24/08 vs. Syracuse (ND 94 – Syracuse 87)* Kyle McAlarney 30, Rob Kurz 15, Luke Harangody 14, Tory Jackson 10, Ryan Ayers 10
Had 6 double figure scorers	ras on 12/14/03 vs. DePaul (ND 82 - DePaul 69) Jordan Cornette 17, Chris Thomas 13, Colin Falls 12, Torin Francis 12, Chris Quinn 12, Rick Cornett 10
	never
Had two double-figure rebounders.	was on 2/21/08 vs. Pittsburgh (ND 82 - Pittsburgh 70) Tory Jackson 13, Luke Harangody 12*
Had two players with double-double	es
Had three players with double-doub	blesnever
	was on 2/18/06 vs. Seton Hall (ND 102 - Seton Hall 91) Chris Quinn - 34, Colin Falls - 32
Had two 20-point scorers	was on 3/2/08 vs. DePaul (ND 98 - DePaul 91) Luke Harangody - 24, Rob Kurz- 21
Made 10 three point field gools	was on 3/8/07 vs. Syracuse (ND 89 - Syracuse 83) Russell Carter 24, Luke Harangody 20, Colin Falls 23was on 3/2/08 – 13-23 (56.5%) vs. DePaul (ND 98 – DePaul 91)
Committed 10 turnovers or less	was on 3/8/08 – 8 turnovers vs. South Florida (ND 67 - South Florida 60)
Committed 25 turnovers	
Forced 25 turnovers	was on 11/16/01 - 30 turnovers vs. New Hampshire (ND 95 - New Hampshire 53)
An Irish player had	
25+ points	was on 2/28/08 - Luke Harangody (40) vs. Louisville (ND 85 - Louisville 90)
30+ points	was on 2/28/08 - Luke Harangody (40) vs. Louisville (ND 85 - Louisville 90)
	was on 2/28/08 - Luke Harangody (40) vs. Louisville (ND 85 - Louisville 90)
40+ points	was on 2/28/08 - Luke Harangody (40) vs. Louisville (ND 85 - Louisville 90)
	was on 2/13/08 - Luke Harangody (16) vs. Connecticut (ND 78 - Connecticut 84)
a "triple-double"	was on 11/16/01 - Chris Thomas (24 pts, 11 ast, 11 steals) vs. New Hampshire (ND 99 - New Hampshire 53)*
20 points and 10 rebounds	was on 2/28/08 - Luke Harangody (40 pts, 12 rebs) vs. Louisville (ND 85 - Louisville 90)
20 points and 20 rebounds	was on 1/8/01 - Troy Murphy (25 pts, 20 rebs) vs. Seton Hall (ND 76 - Seton Hall 78)
10 assists	was on 2/17/08 - Tory Jackson (10) vs. Rutgers (ND 71 - Rutgers 68)
10 blocks	
10 steals	was on 11/16/01 - Chris Thomas (11) vs. New Hampshire (ND 99, New Hampshire 53)*#
An opposing player had	
25+ points	was on 3/2/08 - Dar Tucker (28), DePaul (ND 98 - DePaul 91)
30+ points	was on 3/9/07 - Jeff Green (30), Georgetown (ND 82 - Georgetown 84)
35+ points	was on 2/1/03 - Mike Sweetney (38), Georgetown (ND 93 - Georgetown 92 2OT)
4U+ points	was on 2/8/87 - Danny Manning (40), Kansas (ND 60 - Kansas 70)
20 rehounds	was on 3/8/07 - Paul Harris (15), Syracuse (ND 89 - Syracuse 83) was on 3/8/07 - Terrance Roberts (20), Syracuse (ND 89 - Syracuse 83)
a "double-double"	
a "triple-double"	was on 3/2/00 - Mac Roshwar (25 pts, 10 febs) Der auf (ND 74 - Connecticut 75 - OT)
20 points and 10 rebounds	
20 points and 20 rebounds	was on 2/9/02 - Mike Sweetney (35 pts,20 rebs)Georgetown (ND 116 - Georgetown 111 - 4OT)
10 assists	was on 3/16/07 - Michael Jenkins (11), Winthrop (ND 64 - North Carolina 74)
10 blocks	was on 1/5/08 - Hasheem Thabeet (10), Connecticut (ND 73 - Connecticut 67)*
10 steals	
"indicates Notre Dame home game	e; #school record; @Joyce Center record









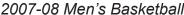
The Last Time In A BIG EAST Game...

Notre Dame Recorded a	The Last Time in A BIG EAST Game
	neve
l0-Point win	neve
0-Point win	neve
30-Point loss	was on 1/7/99 – ND 62, Villanova 93 (31 points
Notre Dame Shot	
	was on 1/6/01 – 60.8% (31-51) vs. Rutgers (ND 87 - Rutgers 80)
65% on FGs	was on 1/30/02 – 66.7% (34-51) vs. Pittsburgh (ND 89 - Pittsburgh 76)
90% on FTs	was on 1/20/06 – 92.3% (12-13) vs. Marquette (ND 65 - Marquette 67
Notre Dame	100 100 than 200 100 than 200 100 (February)
	was from 1/26/08 thru 2/9/08 (5 straigh neve
	was on 1/30/07 (ND 103 - Syracuse 91
	was on 1/30/07 (ND 103 - Syracuse 91
	neve
-Scored 100 points and lost	neve
dlowed 100 points	was on 1/17/07 vs. Villanova (ND 87 - Villanova 102
cored less than 50 points	was on 1/6/07 vs. Georgetown (ND 48 - Georgetown 66
llowed less than 50 points	
riayed an Overtime Game	was on 1/31/08 vs. Providence (ND 81 - Providence 74 - OT)
-riayed in a iviuiti-Overtime Game	was on 1/24/06 vs. Georgetown (ND 82 - Georgetown 85 - 2OT)was on 2/9/03 vs. Pittsburgh (ND 66 - Pittsburgh 64 - Torin Francis layup at 00:00.6
	vs. Syracuse (ND 94 – Syracuse 87)* Kyle McAlarney 30, Rob Kurz 15, Luke Harangody 14, Tory Jackson 10, Ryan Ayers 1
	vs. Syracuse (ND 34 - Syracuse or) Ryle McAlamey 30, Rob Rulz 13, Eure Harangouy 14, 101y 3ackson 10, Rylanzyers 1
	neve
lad two double figure rebounders	was on 2/21/08 vs. Pittsburgh (ND 82 - Pittsburgh 70) Tory Jackson 13, Luke Harangody 12
	s on 2/21/08 vs. Pittsburgh (ND 82 - Pittsburgh 70) Luke Harangody (23 pts, 12 rebs), Tory Jackson (16 pts, 13 rebs
lad three players with double-doubles	neve
	was on 2/18/06 vs. Seton Hall (ND 102 – Seton Hall 91) - Chris Quinn - 34, Colin Falls - 3
	was on 3/2/08 vs. DePaul (ND 98 - DePaul 91) Luke Harangody - 24, Rob Kurz- 2
lad three 20-point scorers	was on 3/8/07 vs. Syracuse (ND 89 - Syracuse 83) - Russell Carter 24, Luke Harangody 20, Colin Falls 2
Made 10 three-point field goals	was on 2/28/08 – 12-29 (41.4%) vs. Louisville (ND 85 – Louisville 90
Committee 10 turnovers or less	
Committed 25 turnovers of less	was on 2/21/06 - 4 turnovers vs. Connecticut (ND 74 - Connecticut 75 - OT was on 2/8/00 - 26 turnovers vs. Villanova (ND 69 - Villanova 86
المحا محاسل ما شار ما	
An Irish player had	was on 2/28/08 - Luke Harangody (40) vs. Louisville (ND 85 - Louisville 90
:0+ points	
	was on 2/28/08 - Luke Harangody (40) vs. Louisville (ND 85 - Louisville 90
5 or more rebounds	was on 2/13/08 - Luke Harangody (16) vs. Connecticut (ND 78 - Connecticut 8-
0 rebounds	was on 1/8/01 - Troy Murphy (20) vs. Seton Hall (ND 76 - Seton Hall 78
"triple-double"	neve
0 points and 10 rebounds	was on 2/28/08 - Luke Harangody (40 pts, 12 rebs) vs. Louisville (ND 85 - Louisville 9
U points and 20 rebounds	
	was on 2/17/08 - Tory Jackson (10) vs. Rutgers (ND 71 - Rutgers 6i neve
	neve
n opposing player had	
	was on 3/2/08 - Dar Tucker (28), DePaul (ND 98 - DePaul 9
5+ points	
0+ points	nev
5 rebounds	was on 2/3/07 - McHugh Mattis (16), South Florida (ND 63 - South Florida 69
0 rebounds	was on 3/8/07 - Terrance Roberts (20), Syracuse (ND 89 - Syracuse 8
"double-double"	was on 3/2/08 - Mac Koshwal (23 pts, 10 rebs) DePaul (ND 98 - DePaul 9
	was on 2/21/06 - Marcus Williams (18 pts, 10 rebs, 13 asts), Connecticut (ND 74 - Connecticut 75 - O
U points and 10 rebounds	
	was on 2/9/02 - Mike Sweetney (35 pts,20 rebs), Georgetown (ND 116 - Georgetown 111 - 407
	was on 2/21/05 - Marcus Williams (12), Connecticut (ND 74 - Connecticut 88was on 1/5/08 - Hasheem Thabeet (10), Connecticut (ND 73 - Connecticut 67,
Note: Notre Dame began playing as a member of the BIG	

Note: Notre Dame began playing as a member of the BIG EAST Conference in 1995-96.

* indicates Notre Dame home game; @ indicates Joyce Center record; # indicates school record









Rob Kurz #31 Forward • Senior • 6-9 • 232 Lower Gwynedd, Pa. (Penn Charter)

SENIOR SEASON (2007-08):

Has started all 30 contests for the Irish this season, has scored in double figures in 21 games, grabbed 10-plus boards in 11 contests and recorded

eight double-doubles ... finished with 21 points at DePaul (3/2) ... scored 15 points in home finale vs. St. John's (3/5) ... most recent double-double came in win at Rutgers (2/17) as he scored 11 points and grabbed a career-high 14 boards .. recorded seventh double-double with 17 points, 10 rebounds and matched season-high with four rebounds vs. Seton Hall (2/6) ... was 6-6 from the free throw line, making key baskets in the final minutes of play vs. Providence (1/31) ... scored 15 points vs. Syracuse (2/24) ... registered sixth double-double of the season with 17 points and 10 rebounds vs. Cincinnati (1/15) ... finished with 14 points and 10 boards vs. Connecticut (1/5) ... scored 14 points vs. Pittsburgh (2/21) ... matched a then career-high 13 rebounds against West Virginia (1/3) ... recorded third double-double of the season vs. Brown (12/29) as he finished with 15 points and 11 boards ... grabbed 12 boards against DePaul (2/2) ... scored 14 points and grabbed five rebounds vs. (3.8) ... posted second back-to-back double-double of his career when he finished with season-high 23 points and grabbed a career-high 13 boards against North Florida (12/31) ... had team high 17 points against Northern Illinois (12/8) ... netted a season high 20 points against Colgate (11/26) ... also brought down 10 rebounds against the Raiders to mark his second double-double of the season ... grabbed season high 11 rebounds vs. Youngstown Second double-double of the season ... grabbed season high 11 rebounds vs. foungstown State (11/24) ... played season high 31 minutes vs. Georgia Tech (11/19) ... was 3-of-5 behind the arc against the Yellow Jackets ... was perfect from the line (6-6) against Tech ... recorded 15 points against Monmouth in only 24 minutes of play (11/16) ... played 28 minutes vs. Long Island in season opener with a season high 19 points (11/12) ... recorded first double-double of the season (12th of career) ... was 8-of-12 from the field, tying career high eight field goals ... also finished with 10 rebounds vs. the Blackbirds ... recorded four blocked shots against Long Island, another season-high ... BIG EAST Weekly Honor Roll (12/31).

Career Stats vs. The BIG EAST											
				3Pt.							
Opponent	G-GS	Min.	FG-	FG-	FT-	Reb.	Α	PF	BS	ST	Pts.
			FGA	FGA	FTA						
Cincinnati	2-2	61/30.5	5-14	1-3	11-14	17/8.5	3	6	1	1	22/11.0
Connecticut	4-2	79/19.8	8-22	4-7	2-4	20/5.0	1	9	2	3	22/5.5
DePaul	6-4	173/28.8	25-45	11-14	10-14	44/7.3	10	14	9	3	71/11.8
Georgetown	6-5	159/26.5	13-35	4-11	21-21	36/6.0	6	14	4	5	48/8.0
Louisville	3-2	79/26.3	5-20	2-9	10-12	21/7.0	12	13	3	1	22/7.3
Marquette	5-4	129/25.8	11-31	3-12	5-7	21/4.2	3	8	4	2	32/6.4
Pittsburgh	2-1	44/22.0	7-13	2-4	4-4	7/3.5	1	7	1	0	20/10.0
Providence	5-3	107/21.4	12-31	1-7	11-18	26/5.2	5	11	8	2	39/7.8
Rutgers	3-2	76/25.3	9-20	2-5	6-7	22/7.3	3	6	4	0	26/8.7
St. John's	2-2	61/30.5	7-18	1-7	7-9	13/6.5	0	6	2	2	22/11.0
Seton Hall	3-2	77/25.7	9-17	2-7	23-28	20/6.7	3	8	7	0	43/14.3
South Florida	4-2	94/23.5	14-24	4-5	13-15	27/6.8	2	12	7	2	45/11.3
Syracuse	3-3	83/27.7	8-25	3-6	19-25	13/4.3	3	5	4	2	32/10.7
Villanova	4-4	98/24.5	10-26	2-8	11-14	25/6.3	1	12	2	3	33/8.3
West Virginia	4-2	77/19.3	3-10	0-0	10-13	25/6.3	2	5	3	0	16/4.0

Career Highs										
Points	25 vs. Lehigh (11-27-06)									
Field Goals	8 on three occasions									
Field Goals Attempted	14 vs. DePaul (3-2-08)									
Field-Goal Percentage	1.000 on four occasions									
Three-Point Field Goals	4 vs. DePaul (3-2-08)									
Three-Point Field Goals Attempted	5 on six occasions									
Three-Point Field Goal Percentage	1.000 on 10 occasions									
Free Throws	12 vs. Lehigh (11-27-06)									
Free Throws Attempted	. 13 vs. Lehigh (11-27-06) and Rider (12-28-06)									
Free-Throw Percentage	1.000 on 32 occasions									
	14 vs. Rutgers (2-17-08)									
Assists	7 vs. Elon (12-16-06)									
Blocked Shots	5 vs. Wofford (12-30-05)									
Steals	3 on four occasions									
Minutes	43 vs. Georgetown (1-24-06)									

						Ocason Ota	นเอ									
		Total						Rebo	unds							
Opp.	Min.	FG-FGA	Pct.	3FG-FGA	Pct.	FT-FTA	Pct.	Off.	Def.	Total	PF	Α	TO	BLK	Stl.	Pts.
Opp. Long Island (S)	28 247 217 228 227 219 226 335 331 232 330 28 323 330 28 323 331 34	8-12	.667	1-3	.333	2-2	1.000	2	8	10	2	3	0	4	Ŏ	19
Monmouth (S)	24	5-9	.556	1-1	1.000	4-7 7 0	.571 .875	2	3	Ş	2	3	4	1	0	15
Baylor (S) Georgia Tech (S)	31	2-11 3-6	.182 .500 .600	3-5	.500 .600	6-6	1.000	2	3	5	4	4	3	2	1	13 15
Youngstown State (S)	26	3-5	.600	0-0	.000	2-3	.667	Ī	10	11	2	4	Ŏ	2	Ó	8
Colgate (S) Eastern Michigan (S)	28	7-10	.700	0-2	.000	7-8 6-6 2-3 6-6 3-7	1.000	5	5	10	2	4	2	1	1	20
Eastern Michigan (5) Kansas State (S)	27	2-5 3-5	.400	0-0 0-1	.000 .000 .000	3-7 0-0	.429	2	4	9	ა ე	4	2	პ 1	1	6
Northern Illinois (S)	19	4-7	.571	2-2	1.000	0-0 7-8 1-1	.875 1.000	1	5	6	3	2	1	Ó	Ó	17
San Francisco (\$) '	29	5-9	.556	1-2	.500	1-1	1.000	2	6	8	2	3	1	Õ	3	12
Brown (S) North Florida (S)	26	5-10 7-11	.500	0-2	.000	5-5	1.000 .750	3	8 10	11	2	1	1	1	1	15 23
West Virginia (S)	32 35	7-11 1-5	.636 .200	3-3 0-0	.600	5-5 6-8 6-6	1.000	3 4	9	13	2	1	3 4	2	0	23 8
Connecticut (S)	31	5-12	.417	2-4 3-5-0 0-2-0-1 2-2-2 1-2-2-3 0-3-3 2-3-3 0-2-5-4	.667 .333 .333	2-2 3-4 8-9 6-6	1.000	5	5	10	$\bar{4}$	1	2	2	Ĭ	14
Marquette (S)	25	3-8	.375 .363	2-6	.333	3-4	.750	1	5	6	2	1	4	0	1	11
Cincinnati (S) Georgetown (S)	32 32	4-11 1-6	.363	1-3 0-2	.000	8-9 6-6	.889 1.000	4	o A	10 6	3 4	3	0	Ü	1	17 8
Villanova (S)	31	3-7 2-8	.429	2-5	.400	4-4 6-6	1 000	1	3	4	3	1	4	ŏ	Ó	12
Providence (S)	30	2-8	.429 .250	1-4	.400 .250	6-6	1.000	2	5	7	4	4	2	3	1	11
DePaul (S)	28	2-7 4-10	.285	0-1	.000	4-4	1.000	3	9	12 10	3	1	1	2	0	8
Seton Hall (S) Marquette (S)	24	2-6	333	1-3	.000 .200 .500 .000	0-9	.889 .000 .000	1	4	5	1	1	1	1	0	5
Connecticut (S)	21	1-5	.200	0-2	.000	0-0	.000	1	2	ž	3	Ó	2	Ó	Ĭ	2
Rutgers (S) Pittsburgh (S)	36	4-11 5-11	.363	1-4	.250 .500	8-9 0-0 0-0 2-2 2-2	1.000 1.000	3	11	14	1	0	2	3	Õ	11
Syracuse (S)	29 30	5-11 3-8	.400 .333 .200 .363 .455 .375 .333 .571	1-5 1-2 0-2 1-4 2-4 2-4 1-5 4-5	.500	2-2 7-10	.700	0	2	2	4	2	3	2	1	14 15
Louisville (S)	32	3-9	.333	1-5	.200 .800	2-2	1.000	2	6	8	5	5	ŏ	Ō	1	9
DePaul (S) '	33	8-14	.571	4-5	.800	2-2 1-2	.500	2	5	7	4	2	3	3	0	21
St. John's (S) South Florida (S)	34 19	6-10 6-8	.600 .750	1-4 1-2	.250 .500	2-3 1-1	.667 1.000	0	4	4	3	0	4	0	1	15 14
South Florida (S)	19	0-0	.130	1-2	.500	1-1	1.000	I	4	J	5	- 1	- 1	U	U	14

Season Stats

							Career Sta	tistics									
					3-Point				Rebo	ounds							
YEAR	G-S	MIN/AVG	FG-FGA	PCT.	FG-FGA	PCT.	FT-FTA	PCT.	0	D	TOT	AVG.	AST.	STL	BLK	PF-D	PTS/AVG
2004-05	14-0	66/4.7	5-14	.357	1-3	.333	8-14	.571	8	8	16	1.1	3	1	2	9-1	19/1.4
BIG EAST	4-0	4/1.0	0-0	.000	0-0	.000	0-0	.000	0	0	0	0.0	0	0	0	0-0	0/0.0
2005-06	30-12	638/21.3	61-131	.466	11-25	.440	58-75	.773	55	97	152	5.1	19	15	26	76-3	191/6.4
BIG EAST	16-5	339/21.2	32-71	.451	6-13	.462	33-44	.750	25	50	75	4.7	6	7	11	37-1	103/6.5
2006-07	31-30	868/28.0	113-226	.500	21-49	.429	145-179	.810	94	154	248	8.0	53	24	46	85-1	392/12.6
BIG EAST	15-14	434/28.9	45-107	.421	10-25	.400	56-77	.727	43	64	107	7.1	19	6	23	41-0	156/10.4
2007-08	30-30	851/28.4	117-256	.457	35-88	.398	113-133	.850	58	166	224	7.5	59	19	40	88-2	382/12.7
BIG EAST	18-18	533/29.6	63-156	.404	22-61	.361	64-72	.889	34	97	131	7.3	27	9	24	56-2	212/11.8
TOTALS	105-72	2423/23.1	296-627	.472	68-165	.412	324-401	.808	215	425	640	6.1	134	59	114	258-7	984/9.4
BIG EAST	53-37	1310/24.7	140-334	.419	38-99	.384	153-193	.793	102	211	313	5.9	52	22	58	134-3	471/8.9





Ryan Ayers #42 Guard/Forward • Junior • 6-7 • 210 Blue Bell, Pa. (Germantown Academy)

JUNIOR SEASON (2007-08):

Started the first 17 games of the season ... scored a career-high 17 points, connecting on 5-6 three-pointers vs. Louisville (2/28) ... followed that up

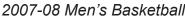
with nine points vs. DePaul (3/2) ... had back-to-back games with double figure scoring 10 points against Villanova (1/26) and Providence (1/31) ... knocked down key three point basket in overtime to surge Notre Dame ahead of the Friars (1/31) ... came off the bench against Villanova (1/26) and scored 10 points as he netted double figures for the sixth time ... scored 10 points, grabbed a season-high six rebounds and dished off a career-high four assists vs. Syracuse (2/24) ... finished with nine points, hitting 4-5 shots from the field against Seton Hall (2/6) ... also had nine points vs. Marquette (2/9) and connected on key four-point play ... netted seven points and grabbed four rebounds vs. Cincinnati (1/15) in 30 minutes ... tallied nine points, grabbed three rebounds and matched career-high with two blocked shots against DePaul (2/2) ... knocked down two free-throws near the end of the second half to seal win over Connecticut (1/5) ... registered second double-figure scoring effort of the season (and third of his career) against Eastern Michigan (12/1) when he finished with 12 points, hitting 4-5 shots from the field, including 3-4 from three-point range ... finished with 11 points against Northern Illinois ... matched career-high with three assists vs. Youngstown State (11/24) ... netted a personal-best 13 points and five field goals against Monmouth (11/16) in addition to grabbing a career-high seven rebounds ... posted season-high 32 minutes against the Hawks ... matched career-high of 13 points against Brown (12/29) and also grabbed six boards ... followed that up with the first back-to-back double-figure scoring effort of his career when he finished with 10 points and six boards vs. North Florida (12/31) ... made first career seasonopener start with the Irish against Long Island (11/12) and second of his career ... scored eight or more points in 18 games and been in double figures in nine contests.

	Career Stats vs. The BIG EAST										
				3Pt.							
Opponent	G-GS	Min.	FG-	FG-	FT-	Reb.	Α	PF	BS	ST	Pts.
			FGA	FGA	FTA						
Cincinnati	2-1	60/30.0	6-6	5-5	2-4	5/2.5	1	1	1	1	19/9.5
Connecticut	2-1	56/28.0	3-12	2-7	2-2	7/3.5	1	3	1	1	10/5.0
DePaul	5-0	84/16.8	9-16	6-10	0-0	6/1.2	4	3	2	1	21/4.2
Georgetown	3-1	37/12.3	1-5	1-5	1-2	2/0.7	1	1	0	2	4/1.3
Louisville	2-0	30/15.0	6-9	5-6	0-0	5/2.5	1	3	1	1	17/8.5
Marquette	5-1	41/8.2	4-12	2-9	3-3	5/1.0	2	2	0	4	13/2.6
Pittsburgh	2-0	28/14.0	1-3	1-3	2-2	2/1.0	3	3	0	0	5/2.5
Providence	3-1	57/19.0	5-9	3-5	2-3	5/1.7	2	4	0	2	15/5.0
Rutgers	3-0	41/13.7	5-7	3-5	0-0	5/1.7	0	3	1	0	13/4.3
St. John's	1-0	18/18.0	2-6	0-3	1-1	1/1.0	0	2	0	0	5/5.0
Seton Hall	3-0	36/12	6-7	3-3	0-0	5/1.7	1	1	1	0	15/5.0
South Florida	3-0	45/15.0	3-10	2-7	2-3	5/1.7	3	2	0	3	10/3.3
Syracuse	3-0	46/15.3	4-12	2-10	7-8	7/2.3	4	5	2	2	17/5.7
Villanova	3-0	37/12.3	4-8	4-8	6-9	6/2.0	1	2	1	3	18/6.0
West Virginia	3-1	41/13.7	3-5	3-5	2-2	5/1.7	0	1	1	0	11/3.7

C	areer Highs
Points	17 vs. Louisville (2-28-08)
Field Goals	6 vs. Louisville (2-28-08)
Field Goals Attempted	
Field-Goal Percentage	1.000 on six occasions
Three-Point Field Goals	5 vs. Louisville (2-28-08)
Three-Point Field Goals Attempted	7 vs. San Francisco (12-22-07)
Three-Point Field Goal Percentage	1.000 on ten occasions
Free Throws	5 vs. Syracuse (2-24-08)
Free Throws Attempted	6 vs. Villanova (1-26-08) and Syracuse (2-24-08)
Free-Throw Percentage	1.000 on 12 occasions
Rebounds 7 vs. Winstor	n-Salem St. (11-29-06) and Monmouth (11-16-07)
Assists	4 vs. Syracuse (2-24-08)
Blocked Shots	2 vs. Monmouth (11-16-07) and DePaul (2-2-08)
Steals	5 vs. Winthrop (3-16-07)
Minutes30	6 vs. West Virginia (1-3-08) and Providence (1-31-08)

						Season St	ats									
		Total						Rebo	unds							
Opp. Long Island (S)	Min.	FG-FGA	Pct.	3FG-FGA	Pct.	FT-FTA	Pct.	Off.	Def.	Total	PF	Α	TO	BLK	Stl.	Pts.
Long Island (S)	24 327 18 220 31 20 20 20 23 23 23 23 23 24 28 22 22 24 24 28 22 24 24 24 24 24 24 24 24 24 24 24 24	3-8	.375	2-4 3-4 3-5 1-2	.500	0-0 0-0	.000	0	4	4	3	1	0	1	1	8
Monmouth (S)	32 27	5-6 3-6 1-3	.833 .500 .333 .250	3-4 3-5	.750 .600	0-0 0-0	.000	<u> </u>	2	3	3	ა 1	1	2	0	13 9
Baylor (S) Georgia Tech (S)	18	1-3	.333	1-2	.500	0-0 0-0	.000	i	1	2	ŏ	Ó	Ó	ŏ	ĭ	3
Youngstown State (S)	26	2-8	.250	2-5	400	0-0	.000	2	1	3	1	3	2	Ō	1	6
Colgate (S) Eastern Michigan (S)	20	3-7	429	1-4	.250 .750	2-2 1-1	1.000	0	2	2	1	Ŏ	1	Ŏ	1	9
Kansas State (S)	2 <i>1</i> 30	4-5 2-8	.800 250	3-4 1-2	./50 500	0-1	1.000	1	2	3	0	2	0	1	0	12
Northern Illinois (S)	19	4-6	.800 .250 .667	2-4	.500 .500 .429	1-3	.000 .333 .000	i	3	4	1	3	Õ	Ó	1	11
San Francisco (\$) '	29	3-8	.375	3-7	.429	0-0 0-0 2-2 2-2	.000	Ó	3	3	Ó	Ŏ	1	1	Ó	9
Brown (S)	20	5-11	.455	3-6	.500	0-0	.000	4	2	6	3	2	0	1	0	13
North Florida (S) West Virginia (S)	28 36	3-6 2-4	.500 .500	2-4 2-4	.500 .500	2-2 2-2	1.000 1.000	Ů	5	5	1	ń	2	1	6	10
Connecticut (S)	32	1-6	.167	1-4	.250	2-2	1.000	ŏ	3	3	ż	ŏ	1	Ó	ĭ	5
Marquette (S) Cincinnati (S)	23	0-3	.000	2-5 1-4 3-4 1-2 2-4 3-7 3-6 2-4 1-4 0-1	.000	0-0 2-4	.000	Ò	2	2	1	1	Q	Ó	1	0
Cincinnati (S)	30	2-2 1-4	1.000	1-1	1.000	2-4 1-2	.500 .500	1	3	4	0	1	1	0	1	7
Georgetown (S) Villanova	23 18	1-4 2-3	.250 .667	1-4 2-3	.250	1-2 4-6	.500 667	1	2 1	<u> </u>	1	1	1	0	3	4 10
Providence	36	2-3 3-5	.600	2-4	.667 .500	4-6 2-3	.667 .667	Ó	3	ž	ż	1	1	ŏ	ĭ	10 10
DePaul	32	4-8	.500	1-4 2-3 2-4 1-3	.333	0-0	.000	Ō	3	3	1	2	1	2	0	9
Seton Hall	19	4-5 3-6	.800	1-1 2-5	1.000 .400	0-0 1-1	.000 1.000	1	3	4	1	0	2	1	0	9
Marquette Connecticut	23 24	3-6 2-6	.500 .333	2-0 1-3	.333	0-0	.000	2	2	4	1	1	1	1	Ü	5
Rutaers	28	2-6 3-4 1-3	.750	1-3 1-2 1-3	.500	0-0 2-2	.000 1.000	1	3	4	ż	Ó	1	i	ŏ	7
Rutgers Pittsburgh	22	1- <u>3</u>	.750 .333 .286	1-3	.333	2-2	1.000	1	1	2	2	3	Q	Q	0	5
Syracuse Louisville	26	2-7 6-9	.286 .667	1-6	.167 .833	5-6 0-0	.833 .000	0	6	6	2	4	1	1	2	10 17
DePaul	21	0-9 3-4	.750	3-8 3-3	.033 1.000	0-0 0-0	.000	0	o O	O O	5	1	Û	Ų	1	9
St. John's	18	2-6	.333	5-6 3-3 0-3	.000	1-1	1.000	ŏ	ĭ	ĭ	2	Ó	ŏ	ŏ	Ó	5
South Florida	24	1-4	250	1-4	250	2-2	1 000	Ŏ	1	1	2	3	Õ	Õ	1	5

							Career Sta	atistics									
					3-Point				Rebo	ounds							
YEAR	G-S	MIN/AVG	FG-FGA	PCT.	FG-FGA	PCT.	FT-FTA	PCT.	0	D	TOT	AVG.	AST.	STL	BLK	PF-D	PTS/AVG
2005-06	18-0	123/6.8	6-22	.273	3-12	.250	4-4	1.000	3	9	12	0.7	3	3	2	11-0	19/1.1
BIG EAST	8-0	27/3.4	2-5	.400	1-2	.500	0-0	.000	0	1	1	0.3	0	3	0	5-0	5/0.6
2006-07	30-1	358/11.9	28-67	.418	18-48	.375	14-18	.778	9	32	41	1.4	13	15	5	29-0	88/2.9
BIG EAST	15-1	175/11.7	18-30	.600	15-25	.600	6-8	.750	2	11	13	0.9	3	3	3	12-0	57/3.8
2007-08	30-17	768/25.6	80-171	.468	52-112	.464	30-40	.750	22	77	99	3.3	38	23	15	40-0	242/8.1
BIG EAST	18-5	468/26.0	42-89	.472	26-61	.426	24-31	.774	9	46	55	3.1	21	14	8	25-0	134/7.4
TOTAL	78-18	1249/16.0	114-260	.438	73-172	.424	48-62	.774	34	118	152	1.9	54	41	22	80-0	349/4.5
BIG EAST	41-6	670/16.3	62-124	.500	42-88	.477	30-39	.769	11	58	69	1.7	24	20	11	42-0	196/4.8







Zach Hillesland #33 Forward • Junior • 6-9 • 233 Toledo, Ohio (St. John's Jesuit)

JUNIOR SEASON (2007-08):

Earned first start of the season and fifth of his career against Villanova (1/26) and subsequent games against Providence (1/31) and DePaul (2/2)

... finished with two points and six rebounds against the Wildcats ... has grabbed five or more rebounds in 18 of the 29 contests he has played ... blocked a career-high three shots against Syracuse (2/24) in addition to scoring six points, grabbing four rebounds and dishing off a season-high six assists ... netted double figures for the third time this season vs. Marquette (2/9) as he finished with 10 points and grabbed seven boards ... scored seven points vs. Seton Hall (2/6) ... brought down seven defensive rebounds in 18 minutes of play against Georgetown (1/21) ... scored in double figures for the third time this season as he finished with 10 points and five rebounds against the Blue Demons ... season-high seven assists vs. Blue Demons (3/2) ... dished off six asists vs. St. John's ... scored six points and dished off six assists against St. John's (3/5) ... scored 10 points, grabbed seven rebounds and dished off three assists vs. USF (3/8) ... missed the North Florida game (12/31) after suffering sprained ankle in previous outing vs. Brown ... matched season-high with four assists vs. Brown (12/29) ... scored eight points and grabbed four rebounds against San Francisco (12/22) as he matched a career-best six free throws from the line ... was 6-of-8 from the line vs. Northern Illinois, matching a career record six free throws (12/8) ... followed Georgia Tech performance with a 10-point performance vs. Youngtown State (11/24) to record first back-to-back double-figure scoring effort of his career ... netted 12 points for the Irish against Georgia Tech (11/19) while playing a season-high 27 minutes ... finished with nine points and six rebounds in win over Monmouth (11/16) ... grabbed a season-high nine rebounds versus scored eight points and grabbed a season-high seven rebounds vs. Long Island (11/12).

	Career Stats vs. The BIG EAST										
				3Pt.							
Opponent	G-GS	Min.	FG-	FG-	FT-	Reb.	Α	PF	BS	ST	Pts.
			FGA	FGA	FTA						
Cincinnati	2-0	32/16.0	3-7	0-0	4-6	6/3.0	5	9	0	1	10/5.0
Connecticut	2-1	40/20.0	3-9	0-0	0-0	11/5.5	5	5	0	0	6/3.0
DePaul	4-2	79/19.8	10-17	0-0	3-4	12/3.0	14	6	2	5	23/5.8
Georgetown	3-0	54/18.0	5-9	0-0	3-4	16/5.3	1	6	0	3	13/4.3
Louisville	2-1	27/13.5	4-6	1-1	4-5	7/3.5	5	3	0	1	13/6.5
Marquette	4-1	69/17.3	6-12	0-0	5-10	14/3.5	5	9	3	1	19/4.8
Pittsburgh	2-1	28/14.0	2-6	0-0	0-0	6/3.0	3	4	1	0	4/2.0
Providence	3-1	63/21.0	10-16	0-0	1-5	11/3.7	5	5	0	2	21/7.0
Rutgers	3-1	42/14.0	4-10	0-0	1-2	14/4.7	3	5	1	1	9/3.0
St. John's	2-1	62/31.0	5-13	0-0	2-6	8/4.0	7	6	0	3	12/6.0
Seton Hall	3-0	50/16.7	9-15	0-0	1-3	12/4.0	8	4	1	3	19/6.3
South Florida	3-2	68/22.7	9-15	0-0	5-10	13/4.3	9	7	3	1	23/7.7
Syracuse	3-2	71/23.7	9-13	0-0	6-6	18/6.0	13	9	5	3	24/8.0
Villanova	3-1	65/21.6	2-11	0-0	6-9	15/5.0	6	11	1	2	10/3.3
West Virginia	2-0	34/17.0	3-4	0-0	1-2	6/3.0	6	2	0	0	7/3.5

Ca	reer Highs
Points1	4 vs. Syracuse (1-30-07) and Provdience (2-15-07)
Field Goals Attempted	11 vs. Providence (2-15-07)
Field-Goal Percentage	1.000 on 10 occasions
Three-Point Field Goals	1 vs. Louisville (2-28-08)
Three-Point Field Goals Attempted	1 vs. Villanova (1-26-08) and Louisville (2-28-08)
Three-Point Field Goal Percentage	1.000 vs. Louisville (2-28-08)
Free Throws	6 on three occasions
Free Throws Attempted 8 vs. Nor	thern Illinois (12-8-07) and San Francisco (12-22-07)
	1.000 on 11 occasions
Rebounds	12 vs. IPFW (11-10-06)
Assists	8 vs. Seton Hall (1-14-07)
Blocked Shots	3 vs. Syracuse (2-24-08)
Steals 3 vs. Lafa	ayette (11-14-06) and Northern Illinois (12-8-07)
Minutes	34 vs. Syracuse (1-30-07) and Providence (2-15-07)

						Season St	ats									
		Total						Rebo	unds							
Opp. Long Island	Min.	FG-FGA	Pct.	3FG-FGA	Pct.	FT-FTA	Pct.	Off.	Def.	Total	PF	Α	TO	BLK	Stl.	Pts.
Long Island	24	4-9 3-6	.444	0-0	.000	0-1	.000	2	5	7	1	3	1	1	1	8
Monmouth	15	პ-ნ 1 2	.500 .333 .800 .800	0-0	.000	3-3 1-2 4-6 2-3	1.000	3	3	6	1	0	2	Ü	2	9 3
Baylor Georgia Tech	10 27	1-3 4-5	.333 800	0-0	.000	1-2 4-6	.500 667	1	3	5	4	2	å	ñ	2	12
Youngstown State	18	4-5	.800	0-0 0-0 0-0	.000	2-3	.500 .667 .667	3	2	5	3	3	4	2	1	12 10
Colgate Eastern Michigan	18	0-3 2-3	.000 .667	0-0	.000	4-4	1.000	2	2	4	3	2	2	Ō	Ó	4
Eastern Michigan	24	2-3	.667	0-0	.000	0-0	.000	2	4	6	Q	1	0	Q	Q	4
Kansas State Northern Illinois	22	0-4 1-3	.000	0-0	.000	0-0	.000 .750	5	4	9	1	2	0	1	1	0
San Francisco	22	1-3 1-1	.333 1.000	0-0 0-0 0-0 0-0 0-0	.000	0-0 6-8	.750 .750	0	ე ⊿	3 4	3	1	2	1	Š	8
Brown	15 16 27 18 18 24 22 16 22 20	2-4	.500	0-0	.000	4-4 0-0 0-0 6-8 6-8 0-0	.000	ĭ	4	5	3	4	1	Ó	ō	4
North Florida	DNP-Inj.							•		-		-		-	-	
West Virginia	20 1	2-3	.667	0-0	.000	1-2	.500	0	3	3	2	3	5	0	0	5
Connecticut	19 22 13	1-4 0-3	.250 .000	0-0 0-0 0-0	.000	0-0 2-4 3-4 2-2	.000 .500	1	4	5	3	1	1	0	Ü	2
Marquette Cincinnati	13	0-3 0-2	.000	0-0	.000	3-4	.750	1	5	3	3	5	ń	Ų	ñ	3
Georgetown	18	1-3	333	0-0	000	2-2	1.000	Ó	7	7	3	1	ĭ	ŏ	ŏ	4
Villanova (S)	28	1-4	.250	0-0	.000	0-0	.000	Ó	6	6	4	4	3	Ō	1	2
Providence (S)	27	3-5 4-6	.250 .600 .667	0-0 0-0 0-0	.000 .000 .000	0-0 1-2 2-2 1-2 2-2	.500	2	1	3	2	2	3	0	0	7
DePaul (S)	21	4-6 3-5	.667	0-0	.000	2-2	1.000	2	3	5	0	2	1	0	1	10
Seton Hall'(S) Marquette (S)	25	3-3 4-6	.600 .667	0-0	.000	2-2	.500 1.000	1	6	7	2	1	1	1	Ų	10
Connecticut (S)	21	2-5	.400	Ŏ-Ŏ	000	0-0	.000	Ó	Ğ	6	2	4	1	Ó	ŏ	4
Rutgers (S) Pittsburgh (S)	19	2-6 2-6 3-3	.400 .333 .333	0-0 0-0 0-0 0-0 0-0	.000	0-0 1-2 0-0 0-0	.500 .000	3	3	6	1	0	1	1	1	5
Pittsburgh (S)	27	2-6	.333	0-0	.000	0-0	.000	2	4	6	4	3	1	1	0	4
Syracuse (S) Louisville (S)	24	3-3 2-4	1.000	0-0 1-1	1.000	0-0	.000 1.000	2	2	4	3	b	1	3	1	b 7
DePaul (S)	26	2-4 4-5	.500 .800	0-0	.000	2-2 1-2	.500	Ų	3	3	2	7	2	1	2	ģ
St. John's (S)	18 28 27 21 25 21 19 27 24 18 26 38	2-5	.400	0-0	.000	2-2 1-2 2-3 2-6	.667	ŏ	ž	ž	4	6	1	Ó	2	ĕ
South Florida (S)	28	4-7	.571	0-0	.000	2-6	.333	Ĭ	<u>-</u>	7	2	3	2	Õ	Ō	10

							Career Sta	atistics									
YEAR	G-S	MIN/AVG	FG-FGA	PCT.	3-Point FG-FGA	PCT.	FT-FTA	PCT.	Reb O	ounds D	тот	AVG.	AST.	STL	BLK	PF-D	PTS/AVG
2005-06	13-0	29/2.2	3-6	.500	0-0	.000	2-2	1.000	0	3	3	0.2	3	0	0	5-0	8/0.6
BIG EAST	5-0	7/1.4	1-1	1.000	0-0	.000	0-0	.000	0	0	0	0.0	1	0	0	1-0	2/0.4
2006-07	32-4	628/19.6	70-121	.579	0-0	.000	44-76	.579	41	112	153	4.8	71	33	13	81-1	184/5.8
BIG EAST	16-2	339/21.2	40-76	.526	0-0	.000	20-36	.556	21	60	81	5.1	42	14	8	44-1	100/6.3
2007-08	29-13	631/21.8	62-129	.481	1-2	.500	48-70	.686	38	105	143	4.9	74	21	13	68-0	173/6.0
BIG EAST	18-13	409/22.7	40-83	.482	1-2	.500	22-35	.629	17	65	82	4.6	51	9	8	47-0	103/5.7
TOTALS	74-17	1288/17.4	135-256	.527	1-2	.500	94-148	.635	79	220	299	4.0	148	54	26	154-1	365/4.9
BIG EAST	39-15	757/19.4	81-160	.506	1-2	.500	42-71	.592	38	125	163	4.2	94	23	16	92-1	205/5.3







Kyle McAlarney #23 Guard • Junior • 6-0 • 196 Staten Island, N.Y. (Moore Catholic)

JUNIOR SEASON (2007-08):

Has scored 30-plus points in three games ... set Notre Dame three-point field goal record with nine three-pointers against Syracuse (2/24) as he

finished 9-11 from beyond the arc in registering 30 points ... earned second BIG EAST Player of the Week honor (2/25) ... named BIG EAST Player of the Week (1/28) after finishing with second 30-plus point performance of the season when he scored 30 points in win over Villanova (1/26) ... recorded career-high 32 points in win over Connecticut (1/5) ... played 30-plus minutes in 29 of 30 games ... notched nine assists to lead the team against West Virginia (1/3) ... his seven game double-figure scoring streak — which was halted by North Florida (12/31) — was the longest of his career ... topped 20-plus point mark for the fifth time this season with 22 points vs. Cincinnati (1/15) ... scored 17 points and dished off six assists versus DePaul (2/2) ... netted 19 points vs. Seton Hall (2/6) ... scored 16 points against Rutgers (2/17) and 15 points vs. Pittsburgh (2/21) ... reached double figures for the sixth straight game versus San Francisco (12/22) as he finished with 14 points ... scored Notre Dame's final nine points and finished with 18 points against Kansas State (12/4) ... named to the BIG EAST Weekly Honor Roll (12/3) ... recorded third consecutive 20-plus point outing vs. Eastern Michigan (12/1) hitting 8-10 from the field and 5-7 from beyond the arc ... set career-high 25 points, just two days after 23-point contest against Colgate (11/26) ... was 7-of-10 from behind the arc against the Raiders ... scored 23 points on 5-10 shooting from three-point range vs. Youngstown State (11/24) ... played 39 minutes against Baylor, a then career high (11/18) ... posted 13 points against Monmouth (11/16) ... has had two seven-game double-figure scoring streaks this season.

		Ca	reer S	tats v	/s. Tl	ne BIG	EAS	ST.			
				3Pt.							
Opponent	G-GS	Min.	FG- FGA	FG- FGA	FT- FTA	Reb.	A	PF	BS	ST	Pts.
Cincinnati	1-1	39/39.0	7-10	5-8	3-4	1/1.0	3	0	0	0	22/22.0
Connecticut	3-3	86/28.7	18-35	8-15	2-3	7/2.3	11	3	0	1	46/15.3
DePaul	4-2	106/26.5	11-34	10-26	6-7	9/2.3	13	4	0	2	38/9.5
Georgetown	3-1	62/20.7	5-22	2-12	0-0	2/1.0	2	3	0	2	12/4.0
Louisville	2-2	72/36.0	5-21	3-14	2-2	5/2.5	7	5	0	0	15/7.5
Marquette	4-4	139/34.8	17-38	7-20	1-2	9/2.3	15	8	0	3	42/10.5
Pittsburgh	2-1	54/27.0	5-14	4-12	4-4	3/1.5	2	6	0	0	18/9.0
Providence	3-2	101/33.7	10-21	8-13	3-3	9/3.0	11	2	0	1	31/10.3
Rutgers	2-2	72/36.0	7-18	6-13	2-2	4/2.0	11	1	0	2	22/11.0
St. John's	1-1	36/36.0	5-9	3-5	0-0	2/2.0	2	1	0	1	13/13.0
Seton Hall	2-2	51/25.5	7-11	5-7	0-0	4/2.0	10	3	0	1	19/9.5
South Florida	2-2	56/28.0	4-10	3-8	5-6	4/2.0	6	0	0	2	16/8.0
Syracuse	2-1	58/29.0	10-16	10-13	3-3	6/3.0	7	0	1	1	33/16.5
Villanova	2-1	60/30.0	13-23	8-14	9-10	3/1.5	5	4	0	1	43/21.5
West Virginia	2-1	65/32.5	4-13	2-6	0-0	2/2.0	12	0	0	1	10/5.0

Care	eer Highs
Points	
Field Goals	
Field Goals Attempted	
Field-Goal Percentage	1.000 on three occasions
Three-Point Field Goals	
Three-Point Field Goals Attempted	13 vs. DePaul (2-2-08)
Three-Point Field Goal Percentage	1.000 on three occasions
Free Throws	6 on three occasions
Free Throws Attempted	8 vs. Youngstown State (11-24-07)
Free-Throw Percentage	1.000 on 21 occasions
Rebounds	5 vs. Kansas State (12-4-07)
Assists	12 vs. Lafayette (11-14-06)
Blocked Shots1	vs. IPFW (12-18-05) and Syracuse (2-24-08)
Steals3 vs.	. Vanderbilt (3-15-06) and Portland (12-19-06)
Minutes	42 vs. Providence (1-31-08)

Season	Stats
--------	--------------

		Total						Rebo	unds							
Орр.	Min.	FG-FGA	Pct.	3FG-FGA	Pct.	FT-FTA	Pct.	Off.	Def.	Total	PF	Α	TO	BLK	Stl.	Pts.
Long Island (S) Monmouth (S) Baylor (S) Georgia Tech (S) Youngstown State (S) Colgate (S) Eastern Michigan (S) Kansas State (S) Northern Illinois (S) San Francisco (S) Brown (S) North Florida (S) West Virginia (S) Connecticut (S) Marquette (S) Cincinnati (S) Georgetown (S) Villanova (S) Providence (S) DePaul (S) Seton Hall (S) Marquette (S) Connecticut (S) DePaul (S) Seton Hall (S) Pittsburgh (S) Pittsburgh (S) Syracuse (S) Louisville (S) DePaul (S) St. John's (S) South Florida (S)	32 30 39 36 332 34 36 27 37 30 38 38 33 35 35 36 37 36 37 36 37 37 38 38 38 38 38 38 38 38 38 38 38 38 38	2-5 5-1-1 3-6-8-8-6-6-3-4-2-3-13-3-7-4-10-11-1-1-1-1-1-1-1-1-1-1-1-1-1-1-1-1	.400 .417 .091 .375 .465 .667 .800 .462 .600 .363 .182 .273 .684 .375 .273 .294 .635 .283 .293 .293 .293 .293 .293 .293 .293 .29	1-3 3-9 1-4 5-100 5-17 5-5-9 6-109 1-1-4 6-109 1-1-4 6-109 1-1-8 1-8	.333 .333 .250 .250 .500 .500 .700 .714 .400 .556 .333 .400 .111 .250 .857 .333 .385 .256 .556 .333 .385 .714 .333 .286 .571 .300 .812 .571 .300 .812 .571 .571 .571 .571 .571 .571 .571 .571	2-2 0-0 0-1 0-0 6-8 20-0 4-4 0-0 6-7 0-0 4-6 0-1 0-1 0-1 2-2 2-2 4-4 3-3 0-0 4-5 0-2 2-2	1.000 .000 .000 .000 .000 1.000 .000 .0	101000110000110000110000000000000000000	134112141214000322021232423	144212152212141100422022232423	20411102220100010032101210102210	733435421232951315566243143524	2323202202111065242121125112	000000000000000000000000000000000000000	0 1 0 2 1 1 1 2 2 2 1 1 1 0 0 0 0 1 1 1 1	7 13 7 23 22 18 11 12 9 7 32 8 22 10 30 8 17 11 12 13 13 13 14 13 13 14 14 15 16 17 17 18 18 18 19 19 19 19 19 19 19 19 19 19 19 19 19

							Career Sta	atistics									
YEAR	G-S	MIN/AVG	FG-FGA	PCT.	3-Point FG-FGA	PCT.	FT-FTA	PCT.	Reb	ounds D	тот	AVG.	AST.	STL	BLK	PF-D	PTS/AVG
2005-06	29-10	649/22.4	61-131	.466	40-93	.430	30-33	.909	11	37	48	1.7	72	16	1	37-1	192/6.6
BIG EAST	16-9	390/24.4	32-75	.427	22-55	.400	13-14	.929	8	27	35	2.2	48	6	0	23-1	99/6.2
2006-07	12-12	358/29.8	42-86	.488	26-56	.464	14-17	.824	7	20	27	2.3	65	13	0	6-0	124/10.3
BIG EAST	0-0	0/0.0	0-0	.000	0-0	.000	0-0	.000	0	0	0	0.0	0	0	0	0-0	0/0.0
2007-08	30-30	1064/35.5	150-344	.436	99-220	.450	51-62	.823	7	55	62	2.1	108	26	1	30-0	450/15.0
BIG EAST	18-18	660/36.7	96-218	.440	62-134	.463	27-32	.844	3	32	35	1.9	69	12	1	17-0	281/15.6
TOTALS	71-52	2071/29.2	253-561	.451	165-369	.447	95-112	.848	25	112	137	1.9	245	55	2	73-1	766/10.8
BIG EAST	34-27	1051/30.9	128-293	.437	84-189	.444	40-46	.870	11	59	70	2.1	117	18	1	40-1	380/11.2







Luke Zeller #40 Forward/Center • Junior • 6-10 • 239 Washington, Ind. (Washington)

JUNIOR SEASON (2007-08):

Recorded a career-high 10 rebounds against Marquette in 14 minutes of play (1/12) ... netted double figures for the fourth time against DePaul (3/2)

with 13 points ... finished with 11 points and four rebounds in 14 minutes in second meeting with Marquette (2/9) ... scored eight points (3-5 from field) in seven minutes vs. Seton Hall (2/6) ... career-high three blocked shots vs. North Florida (12/31) ... finished with nine points on 3-4 from field and 2-2 from three-point range vs. Brown (12/29) in addition to grabbing four boards ... grabbed season-high five rebounds vs. Northern Illinois (12/8) ... nailed two key three-pointers in second half of win versus Kansas State (12/4) ... matched career high 14 points in just 16 minutes of play against Colgate (11/26) ... knocked down four-of-five three point shots vs. the Raiders ... was five-of-six (.833) against Long Island in the season opener, posting 12 points for the Irish (11/12) ... scored six points (all from three-point range) vs. Cincinnati (1/15), DePaul (2/2) and Connecticut (2/13) ... scored five points and grabbed four rebunds vs. St. John's (3/5).

		Ca	reer S	tats v	/s. Tl	ne BIG	EAS	ST			
				3Pt.							
Opponent	G-GS	Min.	FG- FGA	FG- FGA	FT- FTA	Reb.	Α	PF	BS	ST	Pts.
Cincinnati	2-0	14/7.0	2-4	2-4	0-0	1/0.5	0	1	0	0	6/2.0
Connecticut	3-0	31/10.3	4-15	3-13	0-0	6/2.0	1	4	1	1	11/3.7
DePaul	5-1	56/11.2	7-16	5-13	1-2	13/2.6	4	7	0	3	20/4.0
Georgetown	5-1	65/13.0	6-20	2-12	1-2	6/1.2	1	10	0	3	12/2.4
Louisville	3-1	32/10.7	4-9	2-6	0-0	7/2.3	2	7	0	0	10/3.3
Marquette	5-0	40/8.0	5-13	3-8	3-4	17/3.4	1	3	0	1	13/2.6
Pittsburgh	2-1	50/25.0	5-16	3-13	0-0	6/3.0	3	4	1	0	13/6.5
Providence	3-0	25/8.3	0-3	0-2	0-0	1/0.3	4	3	0	1	0/0.0
Rutgers	3-0	16/5.3	2-4	1-2	0-0	3/1.0	0	4	0	0	5/1.7
St. John's	2-0	20/10.0	2-4	1-2	0-0	5/2.5	0	3	0	0	5/2.5
Seton Hall	3-0	13/4.3	4-7	2-5	0-0	3/1.0	1	3	0	1	10/3.3
South Florida	4-0	48/12.0	4-13	1-9	0-0	10/2.5	2	2	1	0	9/2.3
Syracuse	4-0	52/13.0	5-14	5-10	0-0	13/3.3	4	8	3	0	15/3.8
Villanova	4-0	36/9.0	5-14	3-10	1-2	3/0.8	0	5	0	1	14/3.5
West Virginia	3-2	26/8.7	1-2	0-1	0-0	2/1.0	2	1	1	0	2/0.7

Ca	reer Highs
Points	14 vs. Elon (12-16-06) and Colgate (11-26-07)
Field Goals	5 on five occasions
Field Goals Attempted	12 vs. Pittsburgh (1-4-06)
Field-Goal Percentage	1.000 on seven occasions
Three-Point Field Goals	4 vs. Colgate (11-26-07)
Three-Point Field Goals Attempted	
Three-Point Field Goal Percentage	1.000 on nine occasions
Free Throws	4 vs. Florida International (12-10-05)
Free Throws Attempted4 vs. Flo	rida International (12-10-05) and Lehigh (11-27-06)
Free-Throw Percentage	1.000 on five occasions
Rebounds	
Assists	3 on four occasions
Blocked Shots	3 vs. North Florida (12-31-07)
Steals	2 on three occasions
Minutes	

Season	Stats
--------	-------

		Total						Rebo	unds							
Орр.	Min.	FG-FGA	Pct.	3FG-FGA	Pct.	FT-FTA	Pct.	Off.	Def.	Total	PF	Α	TO	BLK	Stl.	Pts.
Long Island	17	5-6	.833	2-3	.667	0-0	.000	Q	3	3	0	1	Q	0	1	12
Monmouth	19	1-4	.250	<u>0</u> -1	.000	0-0	.000	1	3	4	2	2	1	Ŏ	Ŏ	2
Baylor	15	2-4	.500	1-1	1.000	1-2	.500	1	2	3	Ũ	Ŏ	Ü	Ũ	Ŏ	þ
Georgia Tech	8	0-1	.000	0-1 0-1	.000	0-0 0-0	.000	Ŏ	Ŭ	Ŋ	Ų	Ŏ	Ŭ	Ų	Ŭ	Ú
Youngstown State	10	0-1 2-4 5-8	.625	0-1 4-5	.800	0-0	.000	U	4	4	၁	Ŭ	Ŏ	ı	Ú	4
Colgăte Eastern Michigan	15 16 13	0-0 1 2	.020 500	4-5 1-1	1.000	0-0	.000	S n	1	4	2	0	1	0	6	14
Kansas State	9	1-2 2-4	.500 .500	2-4	500	0-0 0-0 1-2	.000	1	ń	1	ń	ň	Ų	ň	ň	6
Northern Illinois	15	2-4	.500	2-4 1-3	.500 .333	1-2	.500	i	ă	5	ĭ	2	ň	ň	ň	6
San Francisco	12	0-2	000	0-1	.000	0-2	.000	Ó	i	ĭ	ż	Ō	ŏ	ŏ	ň	ň
Brown	12 16	0-2 3-4	.000 .750	0-1 2-2	1.000	0-2 1-1	1.000	ž	ż	4	1	Ŏ	Ŏ	ŏ	ŏ	ğ
North Florida	17	3-7	.429	1-2	.500	0-0	.000	2	1	3	3	1	Ó	3	1	7
West Virginia	7	0-0	.000	0-0	.000	0-0	.000	0	0	0	0	0	0	0	0	0
Connecticut	9	0-3	.000	0-3	.000	0-0	.000	Ō	2	2	1	Ō	Ō	1	1	0
Marguette	14 10	1-4	.250	0-2	.000	0-0	.000	4	6	10	0	1	1	0	1	2
Cincinnati	10	2-4 3-9	.500	2-4	.500 .200	0-0	.000	1	Ŏ	1	Ŏ	Ŏ	Ŏ	Ŏ	Q	6
Georgetown	18	3-9 0-2	.000	1-5	.200	0-0 0-0	.000	2	Ŭ	2	2	Ŭ	Ü	Ŭ	1	/
Villanova Providence	,	0-2 0-1	.000	0-1 0-1	.000	0-0	.000	Ŭ	0	Ŭ	1	1	0	Ü	1	0
DePaul	7	2-5	.000	0-1 2-5	.400	0-0	.000	ň	1	1	2	2	ň	ň	Ų	6
Seton Hall	7	3-5	.600	2-4	.500	0-0	.000	ñ	3	3	5	ń	š	ň	ĭ	ă
Marquette	14	3-6	500	0-0 0-3 0-2 2-4 1-5 0-1 2-5 2-4 2-4 2-7 1-2	500	3-4	750	ž	2	4	1	ŏ	ĭ	ŏ	Ó	Ĭ1
Connecticut	16	2-8	.500 .250 .333	2-7	.500 .286	3-4 0-0	.750 .000	Ī	1	Ź	3	Ĭ	Ó	Ŏ	Ŏ	6
Rutaers	8	1-3	.333	1-2	.500	0-0	.000	1	0	1	2	0	0	Ó	Ó	3
Pittsburgh	12	1-4	.250 .333	0-3 0-2	.000	0-0 0-0	.000	1	Q	1	1	0	Ō	0	0	2
Syracuse	9	1-3	.333	0-2	.000	0-0	.000	0	1	1	2	2	0	0	0	2
Lóuisville	/	0-1	.000	0-1	.000	0-0	.000	Ŭ	Ŏ	Ö	2	Ŏ	0	Ŏ	Ŏ	0
DePaul	10	5-6	.833 .667	3-4 1-1	.750	0-0	.000	2	Ŏ	2	Ŭ	Ŏ	Ŏ	Ŏ	Ŏ	12
St. John's	16	2-3 1-5	.007	1-1 0-3	1.000	0-0 0-0	.000	1	3	4	Ü	U 1	Ú	Ú	Ŭ	ວ
South Florida	10	1-0	.200	0-3	.000	0-0	.000	I	I	2		ı	U	U	U	_

							Career Sta	atistics									
YEAR	G-S	MIN/AVG	FG-FGA	PCT.	3-Point FG-FGA	PCT.	FT-FTA	PCT.	Rebo	ounds D	тот	AVG.	AST.	STL	BLK	PF-D	PTS/AVG
2005-06	27-9	371/13.7	32-88	.364	20-59	.339	8-17	.471	22	63	85	3.1	28	3	7	40-1	92/3.4
BIG EAST	14-3	165/11.8	13-42	.310	8-30	.267	2-4	.500	11	21	32	2.3	13	1	3	20-0	36/2.6
2006-07	32-16	398/12.4	46-94	.489	17-43	.395	12-18	.667	24	45	69	2.2	16	8	12	67-1	121/3.8
BIG EAST	16-3	150/9.4	14-33	.424	6-22	.273	1-2	.500	6	20	26	1.6	4	3	3	22-0	35/2.2
2007-08	30-0	363/12.1	53-122	.434	30-77	.390	6-11	.545	27	41	68	2.3	14	10	5	39-0	142/4.7
BIG EAST	18-0	191/10.6	27-72	.375	16-52	.308	3-4	.750	16	20	36	2.0	8	6	1	21-0	73/4.1
TOTALS	89-25	1132/12.7	131-304	.431	67-179	.374	26-46	.565	73	149	222	2.5	58	21	24	146-2	355/4.0
BIG EAST	48-6	506/10.5	54-147	.367	30-104	.288	6-10	.600	33	61	94	2.0	25	10	7	63-0	144/3.0





Luke Harangody #44 Forward • Sophomore • 6-8 • 251 Schererville, Ind. (Andrean)

SOPHOMORE SEASON (2007-08):

Named to the Wooden and Naismith Awards Midseason Top 30 lists ... three-time BIG EAST Player of the Week ...despite suffering a torn ligament in his right thumb at the beginning of the season, has been strong force inside for Notre Dame ... currently has a

28-game double-figure scoring streak and has scored in double figures in 29 of 30 contests and netted 20-plus points in 18 games and registered 17 double-doubles ... string of six straight double-doubles was longest of his career ... recorded first 40-point performance for an Irish player in a BIG EAST game as he netted 40 points and grabbed 12 rebounds vs. Louisville (2/28) ... scored 32 points and matched career-high with 16 rebounds vs. Connecticut (2/13) for sixth straight double-double ... finished with 29 points and 14 boards in win over DePaul (2/2) ... followed that up with 22 points and 13 boards vs. Seton Hall (2/6) ... matched career-high in assists (4) and steals (3) ... registered fifth straight double-double with 18 points and 11 rebounds vs. Marquette (2/9) ... registered career-high 31 points in 10th double-double effort against Providence (1/31) with 14 rebounds ... nailed two key free throws near the end of regulation after stealing the ball under the Irish net to take the game into overtime vs. the Friars ... also played 31 minutes against Pittsburgh (2.21) and scored 23 points and grabbed 12 boards ... scored 25 points and grabbed 10 rebounds for ninth double-double of the season against Villanova (1/26) ... led the Irish in scoring with 13 points vs. Georgetown (1/19) ... matched career high 29 points en route to eighth double-double (14 rebs.) this season against Marquette (1/12) ... nine of 29 points came from the line... scored 24 of his game-high 25 points against Cincinnati (1/15) in the second half ... was 13-15 from the charity stripe in the game, both career-highs ... posted seventh double-double of the season (14 pts., 10 rebs.) despite shooting only 5-23 from the field vs. Connecticut (1/5) ... scored career-high 29 points (7-8 in first half) in BIG EAST opener against West Virginia (1/3) ... also notched career-high 16 rebounds vs. the Mountaineers ... had 22 points vs. North Florida ... posted third consecutive double-double (a first in his career) with 23 points and 10 rebounds against San Francisco (12/22) ... recorded fourth double-double of the season vs. Northern Illinois with 14 points and 12 rebounds (12/8) ... finished with third double-double of season as he finished with 19 points and career-high 14 rebounds vs. Kansas State (12/4) ... tallied 18 points and grabbed seven rebounds against Eastern Michigan (12/1) ... recorded third consecutive 20-plus point outing vs. Youngstown State (11/24) with a career-high 25 points and registered second consecutive double-double with 13 boards vs. the Penguins ... scored 22 points in back-to-back outings against Baylor (11/18) and Georgia Tech (11/19) at the Paradise Jam ... recorded first double-double of the season against the Yellow Jackets with 11 rebounds ... also played 35 minutes for a career high against Georgia Tech ... led the Irish in points (22), rebounds (11), steals (3) and blocked shots (3) vs. the Yellow Jackets named to all-tournament team at Paradise Jam ... four-time member of BIG EAST Weekly Honor Roll (11/26, 12/10, 1/28, 2/11) ... BIG EAST Player of the Week (1/7), (2/2) and (3/2).

Career Stats vs. The BIG EAST												
Opponent	G-GS	Min.	FG-	3Pt. FG-	FT-	Reb.	Α	PF	BS	ST	Pts.	
Opponent	0-03	IVIIII.	FGA	FGA	FTA	Rep.	А	FF	DŞ	31	ris.	
Cincinnati	2-2	57/28.5	11-22	0-0	14-17	15/7.5	5	6	0	2	36/18.0	
Connecticut	2-2	64/32.0	18-47	0-1	10-13	26/13.0	2	7	2	0	46/23.0	
DePaul	4-4	99/24.8	28-62	0-1	15-21	39/9.8	8	5	3	3	71/17.8	
Georgetown	3-2	63/21.0	7-25	0-0	15-18	13/4.3	5	14	1	3	29/9.6	
Louisville	2-1	53/26.5	23-39	3-4	6-8	18/9.0	4	5	2	2	55/27.5	
Marquette	3-3	96/32.0	21-49	0-1	27-33	38/12.7	4	8	4	3	69/23.0	
Pittsburgh	1-1	31/31.0	8-19	0-0	7-8	12/12.0	1	2	0	2	23/23.0	
Providence	2-2	46/23.0	14-27	0-0	9-10	16/8.0	2	8	1	2	37/18.5	
Rutgers	2-2	55/27.5	9-29	0-0	2-4	15/7.5	3	8	3	3	20/10.0	
St. John's	2-2	39/19.5	9-14	0-0	3-5	9/4.5	0	4	1	0	21/10.5	
Seton Hall	2-2	55/27.5	15-26	0-0	4-8	18/9.0	5	3	2	3	34/17.0	
South Florida	3-3	74/24.7	14-26	0-0	7-9	23/7.7	3	9	3	0	35/11.7	
Syracuse	3-3	94/31.3	21-46	0-0	13-17	38/12.7	0	10	2	1	55/18.3	
Villanova	3-3	87/29.0	14-28	0-0	14-19	21/7.0	3	8	3	2	42/14.0	
West Virginia	2-1	51/25.5	15-23	0-1	10-12	21/10.5	2	1	0	1	40/20.0	

Caree	r Highs
Points	40 vs. Louisville (2-28-08)
Field Goals	16 vs. Louisville (2-28-08)
Field Goals Attempted	28 vs. Louisville (2-28-08)
Field-Goal Percentage	
Three-Point Field Goals	3 vs. Louisville (2-28-08)
Three-Point Field Goals Attempted	4 vs. Louisville (2-28-08)
Three-Point Field Goal Percentage	
Free Throws	13 vs. Cincinnati (1-15-08)
Free Throws Attempted	15 vs. Cincinnati (1-15-08)
Free-Throw Percentage	1.000 on 17 occasions
Rebounds16 vs. West	Virginia (1-3-08) and Connecticut (2-13-08)
Assists	4 on four occasions
Blocked Shots	3 on three occasions
Steals	3 on five occasions
Minutes	Marquette (2-9-08) and Connecticut (2-13-08)

						Season Sta	ats										
		Total						Rebo	unds								
Орр.	Min.	FG-FGA	Pct.	3FG-FGA	Pct.	FT-FTA	Pct.	Off.	Def.	Total	PF	Α	TO	BLK	Stl.	Pts.	
Long Island (S) Monmouth (S) Baylor (S) Georgia Tech (S) Youngstown State (S) Colgate (S) Eastern Michigan (S) Kansas State (S) Northern Illinois (S) San Francisco (S) Brown (S) North Florida (S) West Virginia (S) Connecticut (S) Marquette (S) Cincinnati (S) Georgetown (S) Villanova (S) Providence (S) DePaul (S) Seton Hall (S) Marquette (S) Connecticut (S) Rutgers (S) Pittsburgh (S) Syracuse (S) Louisville (S) DePaul (S) Syracuse (S) Louisville (S) DePaul (S) St. John's (S) South Florida (S)	24 229 355 219 228 228 228 231 232 231 333 336 337 331 332 227 331 332 237 337 337 337 337 337 337 337 337	7-12 4-6 9-14 9-19 12-17 5-19 5-19 8-10 5-10 5-10 6-10 5-23 10-14 3-13 4-12 10-21 5-8-19 11-18 9-13 9-13	.583 .667 .643 .421 .706 .455 .583 .471 .600 .533 .688 .217 .529 .237 .550 .454 .667 .333 .542 .3421 .461 .461 .5611	0-0 0-0 0-0 0-0 0-0 0-0 0-0 0-0 0-0 0-0	.000 .000 .000 .000 .000 .000 .000 .00	1-4 0-0 4-5 1-2 1-4-1 4-9 1-1-4 1-1-4-9 1-1-1-1-1-1-1-1-1-1-1-1-1-1-1-1-1-1-1	250 .000 .800 .667 .500 1.000 1.000 1.000 1.000 1.000 1.000 1.000 875 1.000 .875 1.000 .875 1.000 .875 1.000 .875 .500 .750 .500 .769 .667 .667 .750	115512374530557134400343325412	5 4 3 6 12 5 4 7 8 5 5 6 6 11 5 7 6 5 6 6 10 10 10 10 10 10 10 10 10 10 10 10 10	65811137774120866601478001443116812412969	3232233332214131452410244234212	320141312113101122134322104202	504310123411226331202422332032	200300102000023011101002012312	1013111022001100111022031101202000	15 8 22 25 11 18 19 12 29 14 25 13 29 14 21 21 21 21 21 21 21 21 21 21 21 21 21	

							Career Sta	tistics									
					3-Point				Rebo	ounds							
YEAR	G-S	MIN/AVG	FG-FGA	PCT.	FG-FGA	PCT.	FT-FTA	PCT.	0	D	TOT	AVG.	AST.	STL	BLK	PF-D	PTS/AVG
2006-07	32-16	658/20.6	133-290	.459	0-1	.000	93-114	.816	85	112	197	6.2	38	28	15	83-3	359/11.2
BIG EAST	16-13	354/22.1	62-149	.416	0-0	.000	39-52	.750	46	60	106	6.6	13	13	7	45-1	163/10.2
2007-08	30-30	866/28.9	243-470	.517	3-8	.375	142-185	.768	103	207	310	10.3	53	25	28	75-1	631/21.0
BIG EAST	18-18	556/30.9	155-311	.498	3-8	.375	106-138	.768	66	137	203	11.3	31	14	20	45-1	419/23.3
TOTALS	62-46	1524/24.6	376-760	.495	3-9	.333	235-299	.786	188	319	507	8.2	91	53	43	158-4	990/16.0
BIG EAST	34-31	909/26.7	217-460	.472	3-8	.375	145-190	.763	112	197	309	9.1	44	27	27	90-2	582/17.1







Tory Jackson #2 Guard • Sophomore • 5-11 • 193 Saginaw, Mich. (Buena Vista)

SOPHOMORE SEASON (2007-08):

Has started 50 consecutive games ... led Irish in scoring for the first time in his career as he recorded second double-double with season-high 17 points and 10 assists vs. Rutgers (2/16) ... also finished with eight boards

... followed that up with third double-double of the season as he scored 16 points, grabbed a career-high 13 rebounds, dished off five assists and made three steals vs. Pittsburgh (2/21) ... recorded 14 points vs. Providence (1/31), logging his fifth game with double figures this season ... put in 41 minutes of play for the Irish, a career high, vs. the Friars ... scored eight points, grabbed four rebounds, dished off four assists and matched season-high with four steals versus DePaul (2/2) ... scored nine points, grabbed seven rebounds, dished off eight assists and made three steals vs. Seton Hall (2/6) ... reached double figures for the sixth time as he finished with 14 points, six rebounds, eight assists and two steals vs. Marquette (2/9) ... dished out seven against Villanova (1/26) ... recorded 11 assists to match career high against Connecticut (1/5) ... notched four steals against the Huskies for a season high ... matched career-high with nine rebounds vs. Connecticut (2/13), in addition to scoring 13 points suffered a cornea abrasion in right eye of Connecticut in the first half, but returned to play the entire second half of contest ... handed out eight assists vs. St. John's (3/5) ... dished off 10 assists against North Florida (12/31), in addition to grabbing a season-high nine rebounds ... had eight assists in 36 minutes vs. Cincinnati (1/15) ... recorded first career double-double with a season-high 15 points and 10 assists versus San Francisco (12/22), while also grabbing six rebounds and making three steals ... missed the second half of the Northern Illinois game (12/8) after suffering a sprained right elbow in the first half ... had a season-high 12 points vs. Kansas State (12/4) ... also had nine assists vs. Brown (12/29) and just one turn-over in 26 minutes ... recorded seven assists against Colgate (11/26) ... had one of his best all-around outings to date with nine points, six rebounds and six assists vs. Youngstown State (11/24) ... scored 10 points against Georgia Tech (11/19) ... did not commit any turnovers against Baylor (11/18) ... started in first season-opener against Long Island, leading the Irish with eight assists ... has dished off six or more assists in 16 games and registered double figures in 10 contests ... named to the BIG EAST Weekly Honor Roll (1/18).

		Ca	reer S	tats	vs. Th	ne BIG	EAS	ST			
				3Pt.							
Opponent	G-GS	Min.	FG- FGA	FG- FGA	FT- FTA	Reb.	Α	PF	BS	ST	Pts.
Cincinnati	2-2	70/35.0	4-14	2-5	4-4	7/3.5	14	7	0	1	14/7.0
Connecticut	2-2	74/37.0	7-15	2-4	3-3	16/8.0	15	5	0	6	19/9.5
DePaul	4-4	144/36.0	19-35	1-3	3-6	23/5.8	20	6	0	7	42/10.5
Georgetown	3-3	107/35.6	12-29	2-7	4-7	19/6.3	11	7	0	2	30/10.0
Louisville	2-2	65/32.5	6-15	1-6	4-7	8/4.0	9	6	0	4	17/8.5
Marquette	3-3	99/33.0	13-32	3-7	12-21	16/5.3	18	11	1	7	41/13.7
Pittsburgh	1-1	37/37.0	6-11	1-3	3-4	13/13.0	5	0	1	3	16/16.0
Providence	2-2	76/38.0	8-16	1-4	7-10	4/2.0	11	7	1	6	24/12.0
Rutgers	2-2	74/37.0	8-18	1-3	6-9	14/7.0	19	6	0	3	23/11.5
St. John's	2-2	72/36.0	5-15	0-1	0-2	7/3.5	16	2	1	5	10/5.0
Seton Hall	2-2	71/35.5	5-15	0-1	3-4	11/5.5	13	6	0	4	13/6.5
South Florida	3-3	106/35.3	9-25	1-4	3-8	13/4.3	21	9	1	3	22/7.3
Syracuse	3-3	106/35.3	8-16	2-5	19-26	10/3.3	18	8	0	9	37/12.3
Villanova	3-3	103/34.3	5-17	1-6	11-15	7/2.3	19	11	0	5	22/7.3
West Virginia	2-2	50/25.0	5-12	2-4	0-3	6/3.0	8	5	0	4	12/6.0

Career Highs	
Points	21 vs. Marquette (2-24-07)
Field Goals	8 vs. Georgetown (3-9-07)
Field Goals Attempted	16 vs. Georgetown (3-9-07)
Field-Goal Percentage	1.000 on three occasions
Three-Point Field Goals	2 on four occasions
Three-Point Field Goals Attempted	4 on seven occasions
Three-Point Field Goal Percentage	1.000 on five occasions
Free Throws	11 vs. Syracuse (1-30-07)
Free Throws Attempted	14 vs. Syracuse (1-30-07)
Free-Throw Percentage	
Rebounds	13 vs. Pittsburgh (2-21-08)
Assists	07) and Connecticut (1-5-08)
Blocked Shots	1 on six occasions
Steals 5 vs. Winston-Salem St. (11-29	9-06) and Maryland (12-3-06)
Minutes	41 vs. Providence (1-31-08)

						Season Sta	ats									
		Total						Rebo	unds							
Opp. Long Island (S)	Min.	FG-FGA	Pct. .500	3FG-FGA	Pct. .000	FT-FTA	Pct. .000	Off.	Def.	Total	PF	A	TO	BĻK	Stl.	Pţs.
Long Island (S) Monmouth (S)	28 33	2-4 1-6	.500 .167	0-1 1-4	.000 .250	0-0 0-1	.000	0 1	6 5	6	1	8	3	1	2	4
Baylor (S)	27	2-8 3-11	.250		.000	2-3 4-8	.667 .500	Ó	2	2	3	3	ŏ	Ó	3	ő
Baylor (S) Georgia Tech (S)	37	3-11	.273	0-3	.000	4-8	.500	1	3	4	3	3	5	0	2	10
Youngstown State (S)	33	2-4	.500 667	0-4 0-3 0-0 0-0 1-3	.000	5-8 0-0	.625	4	2	р 3	2	ნ 7	b 1	0	1	9
Youngstown State (S) Colgate (S) Eastern Michigan (S) Kansas State (S)	34	2-4 2-3 3-10	.500 .667 .300	1-3	.000 .000 .333	0-1	.625 .000 .000	1	1	2	1	4	1	ŏ	ŏ	7
Kansas State (S)	36	5-14	.357	0-4	.000	2-4	.500	1	2	3	1	5	7	0	2	12
Northern Illinois (S) San Francisco (S)	33 27 33 28 36 11 32 33 23 34 34 35 33 36 37 37	2-2 6-11	1.000 .545	0-4 0-0 0-0 1-3	.000 .000 .000 .333 .000	2-4 0-2 3-5	.000	0	1	1 6	0	4 10	2	0	U 3	4 15
Brown (S)	26	1-6	.167	1-3	.333	1-2	.500	2	$\vec{4}$	6	3	9	ī	1	ŏ	4
Brown (S) North Florida (S) West Virginia (S)	33	0-2	.000	0-1	.000	0-2 0-3	.000	1	7	8	5	10	3	1	2	0
Connecticut (S)	24 38	5-10 2-5	.400	0-1 2-3 0-0 0-2 0-1	.000	0-3 2-2	.000 1.000	1	6	4 7	4	11	ზ 7	0	4	12 6
Marquette (S) Cincinnati (S)	26	2-5 3-8 1-5	.375	0-2	.000	0-4	.000	ż	ĭ	3	5	3	2	ŏ	3	ő
Cincinnati (S)	36	1-5	.200	0-1 1-4	.000 .000 .250 .000 .000 .000 .000 .500	0-4 2-2 0-2	1.000	2	3	5	4	8	4	0	1	4
Georgetown (S) Villanova (S)	33 38	2-5 2-5	.400	0-0	.250	0-2 5-9	.000 556	3 1	2	3	4	3 7	2	0	1	9
Providence (S)	41	2-5 5-9	.400 .556	0-1	.000	5-9 4-6	.556 .667	1	2	3	3	7	3	ŏ	2	14
DePaul (S)	34	4-9 3-9	.444	0-0	.000	0-0	.000	3	1	4	1	6	4	0	4	8 9
Seton Hàll'(S) Marquette (S)	35 33	3-9 4-12	.333	0-0 0-0 2-4 2-4 1-1	.000 500	3-4 4-6	.750 .667	2	3 4	6	4	8	3 4	1	2	9 14
Connecticut (S)	36	5-10	.500 .539 .545	2-4	.500	1-1	1.000	5	4	ğ	ż	4	4	Ó	2	13
Rutgers (S) Pittsburgh (S)	37	7-13 6-11	.539	1-1 1-3	1.000	2-5 3-4	.400 .750	2 6	6	8 13	3	10 5	4	0	2	17
Syracuse (S)	31	2-3	.545 .667	1-3 1-1	.333 1.000	5-4 5-8	.625	0	2	2	2	2	2	0	2	16 10
Lóuisville (S)	30	1-7	.143	1-4 0-0	.250	0-0	.000	ž	Ō	3	4	5	5	Ŏ	1	3
DePaul (S)	31 30 34 34	4-8 2-6	.500 .333	0-0 0-0	.000 .000	1-2 0-0	.500 .000	1	5	6	3	5	1	0	1	9
St. John's (S) South Florida (S)	38	2-8	.250	0-0 1-2	.500	0-0	.000	0	4	4	1	5	1	1	1	5

Career Statistics																	
					3-Point				Reb	ounds							
YEAR	G-S	MIN/AVG	FG-FGA	PCT.	FG-FGA	PCT.	FT-FTA	PCT.	0	D	TOT	AVG.	AST.	STL	BLK	PF-D	PTS/AVG
2006-07	32-20	891/27.8	84-202	.416	13-54	.241	68-108	.630	35	70	105	3.3	139	59	1	80-1	249/7.8
BIG EAST	16-16	560/35.0	50-121	.413	7-31	.226	43-61	.705	20	42	62	3.9	96	28	1	44-1	150/9.4
2007-08	30-30	977/32.6	89-224	.397	15-53	.283	49-95	.516	53	99	152	5.1	180	56	8	71-2	242/8.1
BIG EAST	18-18	616/34.2	60-143	.420	12-30	.400	32-59	.542	39	60	99	5.5	107	35	4	47-1	164/9.1
TOTALS	62-50	1868/30.1	173-426	.406	28-107	.262	117-203	.576	88	169	257	4.1	319	115	9	151-3	491/7.9
BIG EAST	34-34	1175/34.6	110-264	.417	19-61	.311	75-120	.625	59	102	161	4.7	203	63	5	91-2	314/9.2





Jonathan Peoples #20 Guard• Sophomore • 6-3 • 215 Bellwood, Ill. (St. Joseph)

SOPHOMORE SEASON (2007-08):

Reserve guard off the bench and serves as backup to McAlarney and Jackson ... scored 12 points in just 11 minutes of play, a career high,

against Georgetown (1/19) ... dished off a career-high five assists vs. DePaul (3/2) ... netted seven points and matched career-high with five rebounds vs. Marquette (2/9) ... finished with seven points in 10 minutes vs. Cincinnati (1/15) ... played a career-high 22 minutes vs. North Florida (12/31) and finished with six points ...recorded eight points vs. Brown (12/29) ... matched then career-high four assists vs. Northern Illinois (12/8) ... set career high assists with four against Colgate (11/26) ... posted career high 20 minutes against Baylor (11/18) ... was 3-of-4 from the field (2-of-2 from behind the arc) against Monmouth, posting a season high eight points (11/16)

Career Stats vs. The BIG EAST												
Opponent	G-GS	Min.	FG- FGA	3Pt. FG- FGA	FT- FTA	Reb.	Α	PF	BS	ST	Pts.	
Cincinnati	1-0	16/8.0	4-5	1-1	3-4	2/1.0	1	1	0	2	12/6.0	
Connecticut	2-0	13/6.5	1-2	0-0	2-2	2/1.0	0	1	0	1	4/2.0	
DePaul	4-0	24/6.0	1-4	0-2	0-0	5/1.3	5	0	0	0	2/0.5	
Georgetown	2-0	22/11.0	7-10	3-4	0-0	4/2.0	0	0	0	0	17/8.5	
Louisville	2-0	23/11.5	0-0	0-0	2-2	3/1.5	3	1	0	1	2/1.0	
Marquette	3-0	33/11.0	2-5	1-1	6-6	9/3.0	3	2	1	0	11/3.7	
Pittsburgh	1-0	6/6.0	1-1	1-1	0-0	0/0.0	0	1	0	0	3/3.0	
Providence	2-0	10/5.0	0-0	0-0	0-0	1/0.5	0	0	0	0	0/0.0	
Rutgers	2-0	10/5.0	1-2	0-1	0-0	0/0.0	1	2	0	0	2/1.0	
St. John's	2-0	14/7.0	0-2	0-2	0-0	1/0.5	3	1	0	1	0/0.0	
Seton Hall	2-0	26/13.0	3-5	2-3	3-4	2/1.0	3	2	0	0	11/5.5	
South Florida	3-0	27/9.0	1-4	0-1	0-0	5/1.7	3	2	1	0	2/0.7	
Syracuse	2-0	15/7.5	4-5	2-2	0-1	1/0.5	3	1	0	0	10/5.0	
Villanova	3-0	26/8.7	1-5	0-3	0-0	3/1.0	0	1	0	3	2/0.7	
West Virginia	2-0	22/11 0	1-2	0-0	0-0	4/2 0	3	2	0	1	2/1 0	

Career Highs	
Points	12 vs. Georgetown (1-19-08)
Field Goals	5 vs. Georgetown (1-19-08)
Field Goals Attempted	8 vs. Colgate (11-26-07)
Field-Goal Percentage	1.000 on 13 occasions
Three-Point Field Goals	2 on three occasions
Three-Point Field Goals Attempted 4 vs. Colga	te (11-26-07) and Brown (12-29-07)
Three-Point Field Goal Percentage	1.000 on 11 occasions
Free Throws	4 vs. Marquette (2-9-08)
Free Throws Attempted	4 on five occasions
Free-Throw Percentage	1.000 on seven occasions
Rebounds5 vs. South Florida ((1-21-07) and Marquette (2-9-08)
Assists	5 vs. DePaul (3-2-08)
Blocked Shots1 vs. South Florida	(1-21-07) and Marquette (2-9-08)
Steals	3 vs. Villanova (1-17-07)
Minutes	22 vs. North Florida (12-21-07)

BLK Stl. Pts.
0 1 5
0 0 8
0 0 0
0 1 ž
0 0 4
0 0 4
0 0 2
0 0 3
0 1 8
0 0 6
0 0 0
0 0 4
0 2 7
0 0 12
0 0 2
0 0 0
0 0 <u>2</u>
1 0 7
0 1 4
0 0 3
0 0 7
0 0 2
0 0 0
0 0 0

							Career Sta	atistics									
					3-Point				Rebo	ounds							
YEAR	G-S	MIN/AVG	FG-FGA	PCT.	FG-FGA	PCT.	FT-FTA	PCT.	0	D	TOT	AVG.	AST.	STL	BLK	PF-D	PTS/AVG
2006-07	26-0	166/6.4	16-34	.471	8-17	.471	8-10	.800	2	18	20	0.8	19	8	1	10-0	48/1.8
BIG EAST	16-0	110/6.9	9-19	.474	5-10	.500	3-4	.750	2	11	13	0.9	15	6	1	8-0	26/1.6
2007-08	30-0	366/12.2	34-77	.442	13-36	.361	25-30	.833	22	30	52	1.7	36	7	1	21-0	106/3.5
BIG EAST	18-0	175/9.7	18-33	.545	5-11	.455	13-15	.867	11	20	31	1.7	15	3	1	11-0	54/3.0
TOTALS	56-0	532/9.5	50-111	.450	21-53	.396	33-40	.825	24	48	72	1.3	55	15	2	31-0	154/2.8
BIG EAST	34-0	285/8.4	27-52	.519	10-21	.476	16-19	.842	13	31	44	1.3	30	9	2	19-0	80/2.4



0 0 0

0/0





Tim Abromaitis #21 Forward • Freshman • 6-8 • 224 Unionville, Conn. (Farmington)

FRESHMAN SEASON (2007-08):

Has seen game action 10 times as a newcomer ... set season high seven points in 13 minutes of play against Northern Illinois (12/8) ... recorded

three points and three rebounds in only four minutes of play against Monmouth (11/16) ... scored first collegiate points on only field goal attempt in season opener vs. Long Island (11/12) ... matched season-best with three rebounds vs. Brown (12/29).

		Ca	reer S	tats v	vs. Th	ne BIG	EAS	ST			
				3Pt.							
Opponent	G-GS	Min.	FG- FGA	FG- FGA	FT- FTA	Reb.	A	PF	BS	ST	Pts.
Cincinnati	0-0	00/00	0-0	0-0	0-0	0/0	0	0	0	0	0/0
Connecticut	0-0	00/00	0-0	0-0	0-0	0/0	0	0	0	0	0/0
DePaul	0-0	00/00	0-0	0-0	0-0	0/0	0	0	0	0	0/0
Georgetown	1-0	00/00	0-0	0-0	2-2	0/0	0	0	0	0	2/2.0
Louisville	0-0	00/00	0-0	0-0	0-0	0/0	0	0	0	0	0/0
Marquette	1-0	3/3.0	1-2	0-1	0-0	0/0	1	0	0	0	2/2.0
Pittsburgh	0-0	00/00	0-0	0-0	0-0	0/0	0	0	0	0	0/0
Providence	0-0	00/00	0-0	0-0	0-0	0/0	0	0	0	0	0/0
Rutgers	0-0	00/00	0-0	0-0	0-0	0/0	0	0	0	0	0/0
St. John's	0-0	00/00	0-0	0-0	0-0	0/0	0	0	0	0	0/0
Seton Hall	1-0	1/1.0	0-0	0-0	0-0	0/0	0	1	0	0	0/0
South Florida	0-0	00/00	0-0	0-0	0-0	0/0	0	0	0	0	0/0
Syracuse	0-0	00/00	0-0	0-0	0-0	0/0	0	0	0	0	0/0
Villanova	0-0	00/00	0-0	0-0	0-0	0/0	0	0	0	0	0/0
											- 10

00/00

West Virginia 0-0

0-0 0-0 0-0 0/0

Career H	lighs
Points	
Field Goals	
Field Goals Attempted	6 vs. Northern Illinois (12-8-07)
Field-Goal Percentage	1.000 vs Long Island (11-12-07)
Three-Point Field Goals	
Three-Point Field Goals Attempted 2 vs. No	orthern Illinois (12-8-07) and Brown (12-29-07)
Three-Point Field Goal Percentage	500 vs. Northern Illinois (12-8-07)
Free Throws	2 vs. on three occasions
Free Throws Attempted	2 on three occasions
Free-Throw Percentage	1.000 on four occasions
Rebounds3 vs. Mon	mouth (11-16-07) and Brown (12-29-07)
Assists	1 on three occasions
Blocked Shots	1 vs. Colgate (11-26-07)
Steals	1 vs. Colgate (11-26-07)
Minutes	

S	ea	sc	n	S	ta	ts

		Total						Rebo	unds							
Opp.	Min.	FG-FGA	Pct.	3FG-FGA	Pct.	FT-FTA	Pct.	Off.	Def.	Total	PF	Α	TO	BLK	Stl.	Pts.
Long Island	4	1-1	1.000	0-0	.000	0-0	.000	0	0	0	0	0	0	0	0	2
Monmouth	4	1-2	.500	0-1	.000	1-1	1.000	1	2	3	0	0	1	0	0	3
Baylor	DNP															
Georgia Tech	DNP															
Youngstown State	1	0-0	.000	0-0	.000	0-0	.000	0	0	0 2	0	0	1	0	0	0
Colgate	4	0-3	.000	0-2	.000	0-0	.000	1	1	2	0	0	1	1	1	0
Eastern Michigan	DNP															
Kansas State	DNP															
Northern Illinois	13	2-6	.333	1-2	.500	2-2	1.000	0	1	1	3	1	0	0	0	7
San Francisco	DNP															
Brown	7	0-5	.000	0-2	.000	2-2	1.000	2	1	3	1	1	0	0	0	2
North Florida	1	0-0	.000	0-0	.000	0-0	.000	0	0	0	0	0	0	0	0	0
West Virginia	DNP															
Connecticut	DNP															
Marquette	3	1-2	.500	0-1	.000	0-0	.000	0	0	0	0	1	1	0	0	2
Cincinnati	DNP															
Georgetown	1	0-0	.000	0-0	.000	2-2	1.000	0	0	0	0	0	0	0	0	2
Villanova	DNP															
Providence	DNP															
DePaul	DNP															
Seton Hall	1	0-0	.000	0-0	.000	0-0	.000	0	0	0	1	0	0	0	0	0
Marquette	DNP															
Connecticut	DNP															
Rutgers	DNP															
Pittsburgh	DNP															
Syracuse	DNP															
Louisville	DNP															
DePaul	DNP															
St. John's	DNP															
South Florida	DNP															

							Career Sta	atistics									
YEAR	G-S	MIN/AVG	FG-FGA	PCT.	3-Point FG-FGA	PCT.	FT-FTA	PCT.	Reb O	ounds D	тот	AVG.	AST.	STL	BLK	PF-D	PTS/AVG
2007-08	10-0	38/3.8	5-19	.263	1-8	.125	7-7	1.000	4	5	9	0.9	3	1	1	5-0	18/1.8
BIG EAST	3-0	5/1.7	1-2	.500	0-1	.000	2-2	1.000	0	0	0	0.0	1	0	0	0-0	4/1.3
TOTALS	10-0	38/3.8	5-19	.263	1-8	.125	7-7	1.000	4	5	9	0.9	3	1	1	5-0	18/1.8
BIG EAST	3-0	5/1.7	1-2	.500	0-1	.000	2-2	1.000	0	0	0	0.0	1	0	0	0-0	4/1.3









Tyrone Nash #1 Guard • Freshman • 6-7 • 220 Queens, N.Y. (Lawrence Woodmere Academy/ **Northfield Mount Hermon)**

FRESHMAN SEASON (2007-08):

Had season-high six points vs. Northern Illinois (12/8) ... recorded 11 minutes of play against Colgate (11/26) ... had one blocked shot and two assists (season highs) vs. the Raiders ... recorded six rebounds in just four minutes of play in the season opener against Long Island (11/12) .. also scored a basket in the final minutes of the contest with the Blackbirds ... finished with four rebounds and two points vs. Brown (12/29).

		Ca	areer S	tats v	/s. Th	ne BIG	EAS	ST			
				3Pt.							
Opponent	G-GS	Min.	FG- FGA	FG- FGA	FT- FTA	Reb.	A	PF	BS	ST	Pts.
Cincinnati	0-0	00/00	0-0	0-0	0-0	0/0	0	0	0	0	0/0
Connecticut	0-0	00/00	0-0	0-0	0-0	0/0	0	0	0	0	0/0
DePaul	0-0	00/00	0-0	0-0	0-0	0/0	0	0	0	0	0/0
Georgetown	1-0	00/00	0-0	0-0	0-0	0/0	0	0	0	0	0/0
Louisville	0-0	00/00	0-0	0-0	0-0	0/0	0	0	0	0	0/0
Marquette	1-0	3/3.0	1-1	0-0	0-0	0/0	0	0	0	0	2/2.0
Pittsburgh	0-0	00/00	0-0	0-0	0-0	0/0	0	0	0	0	0/0
Providence	0-0	00/00	0-0	0-0	0-0	0/0	0	0	0	0	0/0
Rutgers	0-0	00/00	0-0	0-0	0-0	0/0	0	0	0	0	0/0
St. John's	0-0	00/00	0-0	0-0	0-0	0/0	0	0	0	0	0/0
Seton Hall	1-0	4/4.0	0-1	0-1	2-4	2/2.0	0	0	0	0	2/2.0
South Florida	1-0	1/1.0	0-0	0-0	0-0	0/0	0	0	0	0	0/0.0
Syracuse	1-0	1/1.0	0-0	0-0	0-0	0/0.0	0	0	0	0	0/0.0
Villanova	0-0	00/00	0-0	0-0	0-0	0/0	0	0	0	0	0/0
West Virginia	0-0	00/00	0-0	0-0	0-0	0/0	0	0	0	0	0/0

Career Highs	
Points	6 vs. Northern Illinois (12-8-07)
Field Goals	3 vs. Northern Illinois (12-8-07)
Field Goals Attempted	5 vs. Long Island (11-12-07)
Field-Goal Percentage	1.000 on three occasions
Three-Point Field Goals	
Three-Point Field Goals Attempted	1 vs. Seton Hall (2-6-08)
Three-Point Field Goal Percentage	
Free Throws	2 vs. Seton Hall (2-6-08)
Free Throws Attempted4 vs. Northern Illinois (12-8-07) and Seton Hall (2-6-08)
Free-Throw Percentage500 vs. Colgate (1	1-26-07) and Seton Hall (2-6-08)
Rebounds	6 vs. Long Island (11-12-07)
Assists	2 vs. Colgate (11-26-07)
Blocked Shots	1 vs. Colgate (11-26-07)
Steals	1 vs. Brown (12-29-07)
Minutes	18 vs. Northern Illinois (12-8-07)

Season Sta	ats
------------	-----

		Total						Reboi	ınds							
Opp.	Min.	FG-FGA	Pct.	3FG-FGA	Pct.	FT-FTA	Pct.	Off.	Def.	Total	PF	Α	TO	BLK	Stl.	Pts.
Long Island	4	1-5	.200	0-0	.000	0-0	.000	4	2	6	0	1	0	0	0	2
Monmouth	4	0-0	.000	0-0	.000	0-0	.000	0	0	0	0	1	0	0	0	0
Baylor	DNP															
Georgia Tech	DNP															
Youngstown State	3	0-0	.000	0-0	.000	0-0	.000	0	0	0	0	0	0	0	1	0
Colgate	11	0-2	.000	0-0	.000	1-2	.500	0	3	3	3	2	0	1	0	1
Eastern Michigan	DNP															
Kansas State	DNP															
Northern Illinois	18	3-3	1.000	0-0	.000	0-4	.000	1	4	5	2	1	2	0	0	6
San Francisco	DNP															
Brown	6	1-1	1.000	0-0	.000	0-1	.000	2	2	4	0	0	0	0	1	2
North Florida	2	0-0	.000	0-0	.000	0-0	.000	0	0	0	1	0	0	0	0	0
West Virginia	DNP															
Connecticut	DNP															
Marguette	3	1-1	1.000	0-0	.000	0-0	.000	0	0	0	0	0	0	0	0	2
Cincinnati	DNP															
Georgetown	1	0-0	.000	0-0	.000	0-0	.000	0	0	0	0	0	0	0	0	0
Villanova	1	0-0	.000	0-0	.000	0-0	.000	0	0	0	0	0	0	0	0	0
Providence	DNP															
DePaul	DNP															
Seton Hall	4	0-1	.000	0-1	.000	2-4	.500	1	1	2	0	0	0	0	0	2
Marquette	DNP															
Connecticut	DNP															
Rutgers	DNP															
Pittsburgh	DNP															
Syracuse	1	0-0	.000	0-0	.000	0-0	.000	0	0	0	0	0	0	0	0	0
Louisville	DNP															
DePaul	DNP															
St. John's	DNP															
South Florida	1	0-0	.000	0-0	.000	0-0	.000	0	0	0	0	0	0	0	0	0

							Career Sta	atistics									
YEAR	G-S	MIN/AVG	FG-FGA	PCT.	3-Point FG-FGA	PCT.	FT-FTA	PCT.	Reb O	ounds D	тот	AVG.	AST.	STL	BLK	PF-D	PTS/AVG
2007-08	13-0	57/4.4	6-13	.462	0-1	.000	3-11	.273	8	12	20	1.5	5	2	1	6-0	15/1.2
BIG EAST	6-0	9/1.5	1-2	.500	0-1	.000	2-4	.500	1	1	2	0.3	0	0	0	0-0	4/0.7
TOTALS	13-0	57/4.4	6-13	.462	0-1	.000	3-11	.273	8	12	20	1.5	5	2	1	6-0	15/1.2
BIG EAST	6-0	9/1.5	1-2	.500	0-1	.000	2-4	.500	1	1	2	0.3	0	0	0	0-0	4/0.7







Ty Proffitt #13 Guard • Freshman • 6-4 • 206 London, Ky. (South Laurel)

FRESHMAN SEASON (2007-08):

Missed the first four games of the season after suffering a groin injury in practice and also missed Rutgers game (2/16) with sprained ankle \dots

scored two points in four minutes of play against Colgate (11/26) ... played in his first collegiate game vs. Youngstown State (11/24) finished with three points and two rebounds against Northern Illinois (12/8) ... scored two points and had a rebound and steal vs. Brown (12/29).

		Ca	areer S	tats v	/s. Tł	ne BIG	EAS	ST			
				3Pt.							
Opponent	G-GS	Min.	FG- FGA	FG- FGA	FT- FTA	Reb.	Α	PF	BS	ST	Pts.
Cincinnati	0-0	00/00	0-0	0-0	0-0	0-0	0	0	0	0	0/0
Connecticut	0-0	00/00	0-0	0-0	0-0	0-0	0	0	0	0	0/0
DePaul	0-0	00/00	0-0	0-0	0-0	0-0	0	0	0	0	0/0
Georgetown	1-0	00/00	0-0	0-0	0-0	0-0	0	0	0	0	0/0
Louisville	0-0	00/00	0-0	0-0	0-0	0-0	0	0	0	0	0/0
Marquette	0-0	00/00	0-0	0-0	0-0	0-0	0	0	0	0	0/0
Pittsburgh	0-0	00/00	0-0	0-0	0-0	0-0	0	0	0	0	0/0
Providence	0-0	00/00	0-0	0-0	0-0	0-0	0	0	0	0	0/0
Rutgers	0-0	00/00	0-0	0-0	0-0	0-0	0	0	0	0	0/0
St. John's	0-0	00/00	0-0	0-0	0-0	0-0	0	0	0	0	0/0
Seton Hall	1-0	1/1.0	0-0	0-0	0-0	0-0	0	0	0	0	0/0
South Florida	0-0	00/00	0-0	0-0	0-0	0-0	0	0	0	0	0/0
Syracuse	0-0	00/00	0-0	0-0	0-0	0-0	0	0	0	0	0/0
Villanova	0-0	00/00	0-0	0-0	0-0	0-0	0	0	0	0	0/0
West Virginia	0-0	00/00	0-0	0-0	0-0	0-0	0	0	0	0	0/0

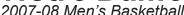
Career Highs
Points 3 vs. Northern Illinois (12-8-07) and Brown (12-29-07)
Field Goals
Field Goals Attempted 3 vs. Northern Illinois (12-8-07)
Field-Goal Percentage
Three-Point Field Goals 1 vs. Northern Illinois (12-8-07) and Brown (12-29-07)
Three-Point Field Goals Attempted 2 vs. Northern Illinois (12-8-07) and Brown (12-29-07)
Three-Point Field Goal Percentage500 vs. Northern Illinois (12-8-07) and Brown (12-29-07)
Free Throws
Free Throws Attempted
Free-Throw Percentage
Rebounds
Assists
Blocked Shots
Steals 1 vs. Northern Illinois (12-8-07) and Brown (12-29-07)
Minutes

Season S	Stats
----------	-------

						0000011 01	410									
		Total						Rebo	unds							
Орр.	Min.	FG-FGA	Pct.	3FG-FGA	Pct.	FT-FTA	Pct.	Off.	Def.	Total	PF	Α	TO	BLK	Stl.	Pts.
Long Island	DNP-Inj.															
Monmouth	DNP-Inj.															
Baylor	DNP-Inj.															
Georgia Tech	DNP-Inj.															
Youngstown State	1	0-0	.000	0-0	.000	0-0	.000	0	0	0	0	0	0	0	0	0
Colgate	4	1-2	.500	0-1	.000	0-0	.000	0	0	0	0	0	0	0	0	2
Eastern Michigan	DNP															
Kansas State	DNP															
Northern Illinois	10	1-3	.333	1-2	.500	0-0	.000	0	2	2	0	2	0	0	1	3
San Francisco	DNP															
Brown	4	1-2	.500	1-2	.500	0-0	.000	0	1	1	0	0	0	0	1	3
North Florida	DNP															
West Virginia	DNP															
Connecticut	DNP															
Marquette	DNP															
Cincinnati	DNP															
Georgetown	1	0-0	.000	0-0	.000	0-0	.000	0	0	0	0	0	0	0	0	0
Villanova	DNP															
Providence	DNP															
DePaul	DNP															
Seton Hall	1	0-0	.000	0-0	.000	0-0	.000	0	0	0	0	0	0	0	0	0
Marquette	DNP															
Connecticut	DNP															
Rutgers	DNP-Inj.															
Pittsburgh	DNP															
Syracuse	DNP															
Louisville	DNP															
DePaul	DNP															
St. John's	DNP															
South Florida	DNP															

							Career Sta	atistics									
VEAD	0.0	MINIANO	FO FOA	DOT	3-Point	DOT	ET ETA	рот	Reb	ounds	тот	41/0	ACT	CTI	DLV	DE D	DTC/AVO
YEAR	G-S	MIN/AVG	FG-FGA	PCT.	FG-FGA	PCT.	FT-FTA	PCT.	- 0	υ	TOT	AVG.	AST.	STL	BLK	PF-D	PTS/AVG
2007-08	6-0	20/3.3	3-7	.429	2-5	.400	0-0	.000	0	3	3	0.5	2	2	0	0-0	8/1.3
BIG EAST	2-0	2/1.0	0-0	.000	0-0	.000	0-0	.000	0	0	0	0.0	0	0	0	0-0	0/0.0
TOTALS	6-0	20/3.3	3-7	.429	2-5	.400	0-0	.000	0	3	3	0.5	2	2	0	0-0	8/1.3
BIG EAST	2-0	2/1.0	0-0	.000	0-0	.000	0-0	.000	0	0	0	0.0	0	0	0	0-0	0/0.0









Carleton Scott #34 Forward • Freshman • 6-7 • 194 San Antonio, Texas (James Madison)

FRESHMAN SEASON (2007-08):
Has not seen game time with the Irish this season.

		Ca	areer S	tats v	/s. Tl	ne BIG	EAS	ST			
				3Pt.							
Opponent	G-GS	Min.	FG- FGA	FG- FGA	FT- FTA	Reb.	A	PF	BS	ST	Pts.
Cincinnati	0-0	00/00	0-0	0-0	0-0	0-0	0	0	0	0	0/0
Connecticut	0-0	00/00	0-0	0-0	0-0	0-0	0	0	0	0	0/0
DePaul	0-0	00/00	0-0	0-0	0-0	0-0	0	0	0	0	0/0
Georgetown	0-0	00/00	0-0	0-0	0-0	0-0	0	0	0	0	0/0
Louisville	0-0	00/00	0-0	0-0	0-0	0-0	0	0	0	0	0/0
Marquette	0-0	00/00	0-0	0-0	0-0	0-0	0	0	0	0	0/0
Pittsburgh	0-0	00/00	0-0	0-0	0-0	0-0	0	0	0	0	0/0
Providence	0-0	00/00	0-0	0-0	0-0	0-0	0	0	0	0	0/0
Rutgers	0-0	00/00	0-0	0-0	0-0	0-0	0	0	0	0	0/0
St. John's	0-0	00/00	0-0	0-0	0-0	0-0	0	0	0	0	0/0
Seton Hall	0-0	00/00	0-0	0-0	0-0	0-0	0	0	0	0	0/0
South Florida	0-0	00/00	0-0	0-0	0-0	0-0	0	0	0	0	0/0
Syracuse	0-0	00/00	0-0	0-0	0-0	0-0	0	0	0	0	0/0
Villanova	0-0	00/00	0-0	0-0	0-0	0-0	0	0	0	0	0/0
West Virginia	0-0	00/00	0-0	0-0	0-0	0-0	0	0	0	0	0/0

Career Highs
Points
Field Goals
Field Goals Attempted
Field-Goal Percentage
Three-Point Field Goals
Three-Point Field Goals Attempted
Three-Point Field Goal Percentage
Free Throws
Free Throws Attempted
Free-Throw Percentage
Rebounds
Assists
Blocked Shots
Steals
Minutes

Season Stats

		Total						Rebo	unds							
Орр.	Min.	FG-FGA	Pct.	3FG-FGA	Pct.	FT-FTA	Pct.	Off.	Def.	Total	PF	Α	TO	BLK	Stl.	Pts.
Long Island	DNP															
Monmouth	DNP															
Baylor	DNP															
Georgia Tech	DNP															
Youngstown State	DNP															
Colgate	DNP															
Eastern Michigan	DNP															
Kansas State	DNP															
Northern Illinois	DNP															
San Francisco	DNP															
Brown	DNP															
West Virginia	DNP															
Connecticut	DNP															
Marquette	DNP															
Cincinnati	DNP															
Georgetown	DNP															
Villanova	DNP															
Providence	DNP															
DePaul Seton Hall	DNP DNP															
	DNP															
Marquette Connecticut	DNP															
Rutgers	DNP															
Pittsburgh	DNP															
Syracuse	DNP															
Louisville	DNP															
DePaul	DNP															
St. John's	DNP															
South Florida	DNP															
	5111															

							Career Sta	atistics									
YEAR	G-S	MIN/AVG	FG-FGA	PCT.	3-Point FG-FGA	PCT.	FT-FTA	PCT.	Reb O	ounds D	тот	AVG.	AST.	STL	BLK	PF-D	PTS/AVG
2007-08	0-0	0/0.0	0-0	.000	0-0	.000	0-0	.000	0	0	0	0.0	0	0	0	0-0	0/0.0
BIG EAST	0-0	0/0.0	0-0	.000	0-0	.000	0-0	.000	0	0	0	0.0	0	0	0	0-0	0/0.0
TOTALS	0-0	0/0.0	0-0	.000	0-0	.000	0-0	.000	0	0	0	0.0	0	0	0	0-0	0/0.0
BIG EAST	0-0	0/0.0	0-0	.000	0-0	.000	0-0	.000	0	0	0	0.0	0	0	0	0-0	0/0.0









Tim Andree #41 Forward • Sophomore • 6-7 • 210 Colts Neck, N.J. (Christian Brothers Academy)

SOPHOMORE SEASON (2007-08):

Returns as second-year walk-on ... saw game time against Monmouth at the Paradise Jam, scoring two points in only two minutes of play (11/16).

Career I	Highs
Points	2 on four occasions
Field Goals	1 on three occasions
Field Goals Attempted	2 vs. Army (2-21-06)
Field-Goal Percentage 1.000 vs. Monmouth (11-16-07) and vs. Northern Illinois (12-8-07)
Three-Point Field Goals	
Three-Point Field Goals Attempted	
Three-Point Field Goal Percentage	
Free Throws	2 vs. Brown (12-29-07)
Free Throws Attempted	2 on two occasions
Free-Throw Percentage	1.000 (2-2) vs. Brown (12-29-07)
Rebounds	3 vs. Northern Illinois (12-8-07)
Assists	
Blocked Shots	
Steals	
Minutes	

Season Stats

		Total						Rebo	unds							
Орр.	Min.	FG-FGA	Pct.	3FG-FGA	Pct.	FT-FTA	Pct.	Off.	Def.	Total	PF	Α	TO	BLK	Stl.	Pts.
Monmouth	2	1-1	1.000	0-0	.000	0-0	.000	0	0	0	0	0	0	0	0	2
Colgate	1	0-0	.000	0-0	.000	0-0	.000	0	0	0	0	0	0	0	0	0
Northern Illinois	6	1-1	1.000	0-0	.000	0-0	.000	1	2	3	1	1	0	1	0	2
Brown	3	0-0	.000	0-0	.000	2-2	1.000	0	1	1	1	0	0	0	0	2
Seton Hall	1	0-0	.000	0-0	.000	0-0	.000	0	0	0	0	0	0	0	0	0

							Career Sta	atistics									
					3-Point				Rebo	ounds							
YEAR	G-S	MIN/AVG	FG-FGA	PCT.	FG-FGA	PCT.	FT-FTA	PCT.	0	D	TOT	AVG.	AST.	STL	BLK	PF-D	PTS/AVG
2006-07	5-0	9/1.8	1-2	.500	0-0	.000	0-2	.000	1	0	1	0.2	0	0	0	1-0	2/0.4
BIG EAST	0-0	0/0.0	0-0	.000	0-0	.000	0-0	.000	0	0	0	0.0	0	0	0	0-0	0/0.0
2007-08	5-0	13/2.6	2-2	1.000	0-0	.000	2-2	1.000	1	3	4	0.8	1	0	1	2-0	6/1.2
BIG EAST	1-0	1/1.0	0-0	.000	0-0	.000	0-0	.000	0	0	0	0.0	0	0	0	0-0	0/0.0
TOTALS	10-0	22/2.2	3-4	.750	0-0	.000	2-4	.500	2	3	5	0.5	1	0	1	3-0	8/0.8
BIG EAST	1-0	1/1.0	0-0	.000	0-0	.000	0-0	.000	0	0	0	0.0	0	0	0	0-0	0/0.0



Tom Kopko #5 Guard • Freshman • 6-7 • 210 Chicago, III. (St. Laurence)

FRESHMAN SEASON (2007-08):

First-year walk on ... recorded season-high five points against Northem Illinois (12/8) ... saw game time against Monmouth at the Paradise Jam,

recording two rebounds in just two minutes of play (11/16).

Points	Northern Illinois (12-8-07)
Field Goals 2 vs N	
Tielu dodis	Northern Illinois (12-8-07)
Field Goals Attempted2 vs. N	Northern Illinois (12-8-07)
Field-Goal Percentage 1.000 vs. N	Northern Illinois (12-8-07)
Three-Point Field Goals 1 vs. N	Northern Illinois (12-8-07)
Three-Point Field Goals Attempted 1 vs. N	Northern Illinois (12-8-07)
Three-Point Field Goal Percentage 1.000 vs. N	
Free Throws	
Free Throws Attempted1	vs. Monmouth (11-16-07)
Free-Throw Percentage	
Rebounds2 \	vs. Monmouth (11-16-07)
Assists	
Blocked Shots	
Steals	
Minutes	Northern Illinois (12-8-07)

Season Stats

		lotal						Rebo	unds							
Орр.	Min.	FG-FGA	Pct.	3FG-FGA	Pct.	FT-FTA	Pct.	Off.	Def.	Total	PF	Α	TO	BLK	Stl.	Pts.
Monmouth	2	0-1	.000	0-1	.000	0-1	.000	1	1	2	0	0	0	0	0	0
Colgate	1	0-0	.000	0-0	.000	0-0	.000	0	0	0	0	0	0	0	0	0
Northern Illinois	5	2-2	1.000	1-1	1.000	0-0	.000	0	0	0	1	0	0	0	0	5
Brown	3	0-1	.000	0-1	.000	0-0	.000	0	0	0	0	0	0	0	0	0
Seton Hall	1	0-0	.000	0-0	.000	0-0	.000	0	0	0	0	0	0	0	0	0

							Career Sta	atistics									
YEAR	G-S	MIN/AVG	FG-FGA	PCT.	3-Point FG-FGA	PCT.	FT-FTA	PCT.	Rebo	ounds D	тот	AVG.	AST.	STL	BLK	PF-D	PTS/AVG
2007-08	5-0	11/2.2	2-4	.500	1-3	.333	0-1	.000	1	1	2	0.4	0	0	0	1-0	5/1.0
BIG EAST	1-0	1/1.0	0-0	.000	0-0	.000	0-0	.000	0	0	0	0.0	0	0	0	0-0	0/0.0
TOTALS BIG EAST	5-0 1-0	11/2.2 1/1.0	2-4 0-0	.500 .000	1-3 0-0	.333 .000	0-1 0-0	.000 .000	1 0	1 0	0	0.4	0	0	0	1-0 0-0	5/1.0 0/0.0



November 12, 2007

Game 1

Baylor 68, Notre Dame 64 November 18, 2007

Game 3

University of the Virgin Islands Sports & Fitness Center — St. Thomas, USVI

		3-pt										
Baylor	FG-A	FG-A	FT-A	REB	PF	TP	Α	TO	BK	ST	MIN	
Aaron Bruce	5-12	3-6	1-2	3-1-4	2	14	1	2	0	1	27	
Kevin Rogers	1-3	0-0	0-1	2-3-5	5	2	1	3	1	2	13	
Josh Lomers	5-8	0-0	2-5	1-3-4	3	12	1	1	1	1	18	
Curtis Jerrells	3-8	2-5	9-10	2-5-7	0	17	2	4	1	1	30	
Henry Dugat	2-5	0-1	0-0	0-4-4	0	4	1	3	0	0	17	
LaceDarius Dunn	2-9	2-6	0-0	1-5-6	4	6	1	1	0	2	22	
Diibril Thiam	1-2	0-0	0-0	1-3-4	2	2	0	0	1	0	27	
Mark Shepherd	0-0	0-0	0-1	2-1-3	4	0	2	1	0	0	22	
Tweety Carter	5-11	1-4	0-1	2-1-3	1	11	2	0	0	1	24	
Team				1-0-1								
TOTALS	24-58	8-22	12-20	15-26-41	21	68	11	15	4	8	200	
EC0/ . 1 at 11 alf 10 20	400. 2nd Hal	f 10 00	120. Car	no 111.2 D	T0/ · 16	+ Half	E 11	257.	and L	Jolf 2	0 27	E . /

FG%: 1st Half 12-30, 400; 2nd Half 12-28, 429; Game .414; 3-PT%: 1st Half 5-14, .357; 2nd Half 3-8, .375; Game .364; FT%: 1st Half 3-8, .375; 2nd Half 9-12, .750; Game .600; Deadball: 4.

		3-pt									
Notre Dame	FG-A	FG-A	FT-A	REB	PF	TP	Α	TO	BK	ST	MIN
Rob Kurz	2-11	2-4	7-8	1-4-5	4	13	0	2	0	1	27
Luke Harangody	9-14	0-0	4-5	5-3-8	3	22	0	4	0	1	29
Tory Jackson	2-8	0-4	2-3	0-2-2	3	6	3	0	0	3	27
Kyl e McAlarney	1-11	1-4	0-1	0-4-4	4	3	3	2	0	0	39
Ryan Ayers	3-6	3-5	0-0	1-2-3	3	9	1	1	0	0	27
Jonathan Peoples	0-2	0-1	2-2	2-1-3	3	2	2	0	0	1	20
Zach Hillesland	1-3	0-0	1-2	2-3-5	1	3	1	1	0	0	16
Luke Zeller	2-4	1-1	1-2	1-2-3	0	6	0	0	0	0	15
Team				4-1-5							
TOTALS	320-59	7-19	17-23	16-22-38	21	64	10	10	0	6	200
FG%: 1st Half 12-31,	.387; 2nd Half	8-28,	.286; Game	.339; 3-PT	%: 1st	Half (6-12, .	500; 2	2nd Ha	alf 1-7	7, .143; Ga

.368: FT%: 1st Half 8-9. .889: 2nd Half 9-144. .643: Game .739: Deadball: 3.

SCORE BY PERIODS	1	2	F
Baylor	32	36	68
Notre Dame	38	26	64
OFFICIALS: Jamie Luckie, Jim	Haney, Tim	Kelly	

TECHNICALS: None

ATTENDANCE: 2, 339
Notes: Luke Harangody matched his career-high with 22-point effort with a career-high nine field goals ... It marked the fourth 20-plus point outing of his career ... Notre Dame led for the entire game until the Bears took the lead with 3:15 remaining before the Irish regained the lead briefly ... With the score tied at 62-62, Baylor outscored the Irish 8-2 in the final 1:19 of the contest.

Notre Dame 82, Long Island 50 Joyce Center - Notre Dame, Ind.

Long Island
Eugene Kotorobai
Ron Manigault 1-5 0-0 0-0 0-4 0-6 3-4 1-1 1-4 0-0 26 12 10 28 27 31 10 17 0-0 0-0 2-2 0-0 3-3 0-0 0-0 006212332 0 0 0 Aurimas Adomaitis Jaytornah Wisseh 0-3 2-9 2-0-2 1-10 3-8 1-1 1-5 1-3 0-1-1 0 David Hicks Kyle Johnson Alan Mozee 0-0-0 Tyrone Mattison 0-2-2 1-0-1 0 2 0 0 2 0 0 lke Udanoh Ŏ 2 Kellen Allen 0-0 2-2 4-2-6 16 Team TOTALS

TURLS 18-65 6-24 8-9 13-24-37 12 50 13 12 4 3 200 FG%: 1st Half 9-34, .265; 2nd Half 9-31, .290; Game .277; 3-PT%: 1st Half 3-16, .188; 2nd Half 3-8, .375; Game .250; FT%: 1st Half 2-2, 1.000; 2nd Half 6-7, .857; Game .889; Deadball: 0.

		3-pt									
Notre Dame	FG-A	FG-A	FT-A	REB	PF	TP	Α	TO	BK	ST	MIN
Rob Kurz	8-12	1-3	2-2	2-8-10	2	19	3	0	4	0	28
Luke Harangody	7-12	0-0	1-4	1-5-6	3	15	3	5	2	1	24
Tory Jackson	2-4	0-1	0-0	0-6-6	1	4	8	3	1	2	28
Kyl e McAlarney	2-5	1-3	2-2	0-1-1	2	7	7	2	0	0	32
Ryan Ayers	3-8	2-4	0-0	0-4-4	3	8	1	0	1	1	24
Tyrone Nash	1-5	0-0	0-0	4-2-6	0	2	1	0	0	0	4
Jónathan Peoples	2-6	1-3	0-0	3-0-3	0	5	1	0	0	1	15
Tim Abromaitis	1-1	0-0	0-0	0-0-0	0	2	0	0	0	0	4
Zach Hillesland	4-9	0-0	0-1	2-5-7	1	8	3	1	1	1	24
Luke Zeller	5-6	2-3	0-0	0-3-3	0	12	1	0	0	1	17
Team				1-1-2							
TOTALS	35-68	7-17	5-9	13-35-48	12	82	28	11	9	7	200
FG%: 1st Half 17-33	515: 2nd Hal	f 18-35	514: Gar	ne 515: 3-P	T%: 10	t Half	3-8 3	375.2	nd Ha	alf 4-9	444 · Ga

'5; 2nd Half 4-9, .444; Game .412; FT%: 1st Half 2-5, .400; 2nd Half 3-4, .750; Game .556; Deadball: 0.

SCORE BY PERIODS 1 2 Long Island Notre Dame 23 39 27 50 82 43 OFFICIALS: Mike Roberts, Glenn Mayborg, Doug Simmons TECHNICALS: None

ATTENDANCE: 8,873

Notes: Notre Dame extended its home win streak dating back to the 2005-06 campaign to 21 games ... Rob Kurz recorded his 12th career double-double with his 19 points and 10 rebounds ... Ryan Ayers made his second career start ... Luke Zeller scored in double figures for the fourth time in his career ... Note Dame improved to 8-0 under head coach Mike Brey and to 85-18 (.852) all-time ... Luke Harangody netted double figures for the 21st time in his career.

Notre Dame 76, Monmouth 33 Game 2 November 16, 2007 University of the Virgin Islands Sports & Fitness Center — St. Thomas, USVI Paradise Jam

		3-pt									
Monmouth	FG-A	FG-A	FT-A	REB	PF	TP	Α	TO	BK	ST	MIN
J Hett	1-4	0-2	0-0	1-1-2	2	2	2	3	0	1	30
George Barbour	0-2	0-0	0-0	0-1-1	3	0	0	0	0	0	15
Dutch Gaitley	0-0	0-0	0-0	0-2-2	0	0	1	1	1	1	17
Jhamar Youngblood	4-10	0-3	0-0	1-1-2	1	8	0	2	0	4	28
Whitney Coleman	2-7	1-5	2-2	0-0-0	1	7	2	5	0	0	28
Yaniv Simpson	0-1	0-1	0-0	0-0-0	1	0	0	0	0	0	3
Alex Nunner	2-6	2-4	0-0	0-3-3	1	6	1	0	0	1	18
K Schaefer	0-1	0-1	0-0	0-0-0	1	0	0	0	0	0	4
Rickie Crews	2-6	0-2	0-0	1-0-1	1	4	0	2	0	0	12
R.J. Rutledge	0-4	0-2	0-0	0-1-1	2	0	0	2	0	0	25
Nick DelTufo	2-6	00	2-3	0-1-1	2	6	0	0	1	0	14
Shawn Barlow	0-0	0-0	0-0	0-1-1	1	0	0	0	0	0	3
Adam Dobriansky	0-2	0-0	0-0	0-1-1	0	0	0	0	0	0	3
Team				1-2-3				1			
TOTALS	13-49	3-20	4-5	4-14-18	16	33	6	16	2	7	200

FG%: 1st Half 10-26, .385; 2nd Half 3-23, .130; Game .265; 3-PT%: 1st Half 2-9, .222; 2nd Half 1-11, .091; Game .150; FT%: 1st Half 3-3, 1.000; 2nd Half 1-2, .500; Game .800; Deadball: 1.

		3-pt										
Notre Dame	FG-A	FG-A	FT-A	REB	PF	TP	Α	TO	BK	ST	MIN	
Rob Kurz	5-9	1-1	4-7	2-3-5	2	14	3	4	1	0	24	
Luke Harangody	4-6	0-0	0-0	1-4-5	2	8	2	0	0	0	22	
Tory Jackson	1-6	1-4	0-1	1-5-6	1	3	4	3	1	3	33	
Kylé McAlarney	5-12	3-9	0-0	1-3-4	0	13	3	3	0	1	30	
Ryan Ayers	5-6	3-4	0-0	2-5-7	0	13	3	1	2	0	32	
Tyrone Nash	0-0	0-0	0-0	0-0-0	0	0	1	0	0	0	4	
Tom Kopko	0-1	0-1	0-1	1-1-2	0	0	0	0	0	0	2	
Jonathan Peoples	3-4	2-2	0-0	0-1-1	2	8	1	0	0	0	13	
Tim Abromitis	1-2	0-1	1-1	1-2-3	0	3	0	1	0	0	4	
Zach Hillesland	3-6	0-0	3-3	3-3-6	1	9	0	2	0	2	15	
Luke Zeller	1-4	0-1	0-0	1-3-4	2	2	2	1	0	0	19	
Tim Andree	1-1	0-0	0-0	0-0-0	0	2	0	0	0	0	2	
Team				2-1-3								
TOTALS	29-57	10-23	8-13	15-31-46	10	76	19	15	4	6	200	

FG%: 1st Half 13-27, .481; 2nd Half 16-30, .533; Game .509; 3-PT%: 1st Half 7-12, .583; 2nd Half 3-11, .273; Game .435; FT%: 1st Half 4-8, .500; 2nd Half 4-5, .800; Game .615; Deadball: 2.

SCORE BY PERIODS Monmouth Notre Dame 25 37 33 76 39 OFFICIALS: NA TECHNICALS: None

ATTENDANCE: 2,132

Notes: Notre Dame held Monmouth without a field goal in the final 10:31 of the contest and outscored the Hawks 23-0 down the stretch ... The Irish also held the Hawks to just 11 points in the final 24:52 of the game ... The 33 points were the fewest ever allowed under head coach Mike Brey and the fewest given up by a Notre Dame team since January 4, 1950 in a 54-33 win at home against Butler ... The 43-point margin of victory matched the seventh-highest for an Irish team under Brey.

Georgia Tech 70, Notre Dame 69 Game 4 November 19, 2007 University of the Virgin Islands Sports & Fitness Center - St. Thomas, USVI

		3-pt										
Georgia Tech	FG-A	FG-A	FT-A	REB	PF	TP	Α	TO	BK	ST	MIN	
Jeremis Smith	4-9	0-0	4-6	3-10-13	2	12	5	3	1	4	31	
Alade Aminu	5-11	0-0	1-3	3-2-5	4	11	1	4	0	0	28	
Lewis Clinch	4-7	4-5	0-0	0-1-1	2	12	1	2	0	0	25	
D'Andre Bell	2-3	0-0	0-0	0-0-0	4	4	3	1	0	0	17	
Anthony Morrow	5-12	2-5	0-0	1-4-5	1	12	1	0	0	2	29	
Matt Causey	4-7	3-5	0-0	0-0-0	3	11	5	3	0	2	23	
Lance Storrs	1-2	1-1	0-0	1-1-2	3	3	0	4	0	0	14	
Mouhammad Faye	1-4	0-1	0-0	0-0-0	1	2	0	1	0	0	13	
Gani Lawal	0-0	0-0	1-2	0-1-1	3	1	1	1	0	0	17	
Brad Sheehan	1-2	0-0	0-0	0-1-1	3	2	0	1	0	0	3	
Team				2-3-5								
TOTALS	27-57	10-17	6-11	10-23-33	26	70	17	20	1	8	200	
EC0/ - 1 at Llaff 12 20	464 2nd Hal	f 1 / 20	102. Cal	ma 171.2 D	T0/ · 16	+ LLalf	26 2	22. 2	nd Lla	If O	14 707	7.

FG%: 1st Half 13-28, .464; 2nd Half 14-29, .483; Game .474; 3-PT%: 1st Half 2-6, .333; 2nd Half 8-11, .727; Game .588; FT%: 1st Half 2-5, .400; 2nd Half 4-6, .667; Game .545; Deadball: 6.

		3-pt									
Notre Dame	FG-A	FG-A	FT-A	REB	PF	TP	Α	TO	BK	ST	MIN
Rob Kurz	3-6	3-5	6-6	2-3-5	4	15	4	3	2	1	31
Luke Harangody	8-19	0-0	6-9	5-6-11	2	22	1	3	3	3	35
Tory Jackson	3-11	0-3	4-8	1-3-4	3	10	3	5	0	2	37
Kyl e McAlarney	3-8	1-4	0-0	1-1-2	1	7	4	3	0	2	36
Ryan Ayers	1-3	1-2	0-0	1-1-2	0	3	0	0	0	1	18
Jónathán Peoples	0-1	0-1	0-0	0-0-0	0	0	0	1	0	0	8
Zach Hillesland	4-5	0-0	4-6	1-4-5	4	12	2	4	0	2	27
Luke Zeller	0-1	0-1	0-0	0-0-0	2	0	0	0	0	0	8
Team				2-1-3							
TOTALS	22-54	5-16	20-29	13-19-32	16	69	14	19	5	11	200

FG%: 1st Half 10-27, .370; 2nd Half 12-27, .444; Game .407; 3-PT%: 1st Half 3-9, .333; 2nd Half 2-7, .286; Game .313; FT%: 1st Half 9-12, .750; 2nd Half 11-17, .647; Game .690; Deadball: 2.

SCORE BY PERIODS 2 Georgia Tech 30 40
Notre Dame 32 37
OFFICIALS: Ray Perone, Tony Dawkins, Tim Kelly
TECHNICALS: None 70 69

Notes: For the second consecutive game, Luke Harangody tossed in 22 points (matching his career-high) and grabbed 11 rebounds to record his seventh career double-double... Rob Kurz is the only Irish player who has scored in double figures in all four games... Georgia Tech's three-pointer with two seconds remaining in the contest was just its second lead of the game... Up to that point, the Yellow Jackets had not led since the 16-54 mark of the first half whem Notre Dame went up 7-6.

Game 7



2007-08 Box Scores

Notre Dame 87, Youngstown State 75 November 24, 2007 Joyce Center - Notre Dame, Ind.

Game 5

		3-pt									
Youngstown State	FG-A	FG-A	FT-A	REB	PF	TP	Α	TO	BK	ST	MIN
John Barber	7-14	3-4	2-2	2-10-12	1	19	3	3	0	1	35
Jack Liles	7-11	0-0	3-8	3-5-8	4	17	2	1	0	0	26
Vance Cooksey	5-15	3-6	0-0	0-2-2	2	13	8	4	0	2	36
Byron Davis	5-17	3-6	1-2	1-3-4	2	14	2	2	0	0	34
Výtas Sulskis	0-3	0-1	0-0	1-1-2	2	0	2	0	0	0	17
Dwight Holmes	1-1	0-0	0-0	0-0-0	1	2	0	1	0	0	5
George Cotal	0-0	0-0	0-0	1-0-1	1	0	0	0	0	0	5
Mikko Nieme	0-0	0-0	0-0	0-0-0	1	0	1	0	0	0	4
Alek Mrozik	0-0	0-0	0-0	0-0-0	1	0	0	0	0	0	1
Dan Boulder	1-3	0-0	0-2	1-1-2	2	2	1	0	0	0	14
Mel Johnson	3-6	2-4	0-0	2-0-2	4	8	1	1	0	4	23
Team				1-0-1							
TOTALS	29-70	11-21	6-14	12-22-34	21	75	20	12	0	7	200
EC0/. 1ct Half 11 31	355. 2nd Hal	f 10 20	162. Car	ma 111.2 D	T0/. · 1c	+ Half	6 12	162.	2nd L	Jalf 5	8 621

FG%: 1st Half 11-31, .355; 2nd Half 18-39, .462; Game. 414; 3-PT%: 1st Half 6-13, .462; 2nd Half 5-8, .625; Game. .524; FT%: 1st Half 3-6, .500; 2nd Half 3-8, .375; Game. .429; Deadball: 4.

		3-pt									
Notre Dame	FG-A	FG-A	FT-A	REB	PF	TP	A	TO	BK	ST	MIN
Rob Kurz	3-5	0-0	2-3	1-10-11	2	8	4	0	2	0	26
Luke Harangody	12-17	0-0	1-2	1-12-13	2	25	4	1	0	1	27
Tory Jackson	2-4	0-0	5-8	4-2-6	2	9	6	6	Ó	1	33
Kyl e McAlarney	6-13	5-10	6-8	0-1-1	1	23	3	2	Ó	1	33
Rvan Avers	2-8	2-5	0-0	2-1-3	1	6	3	2	0	1	26
Tyrone Nash	0-0	0-0	0-0	0-0-0	Ó	Õ	Õ	0	Õ	Ó	3
Tv Proffitt	0-0	0-0	0-0	0-0-0	Õ	Õ	Õ	Õ	Õ	Õ	Ĭ
Jonathan Peoples	1-2	0-1	0-0	0-2-2	Ō	2	1	1	Õ	1	18
Tim Abromaitis	0-0	0-0	0-0	0-0-0	ŏ	Ō	Ó	1	Ŏ	Ò	1
Zach Hillesland	4-5	0-0	2-3	3-2-5	š	10	š	4	ž	ĭ	18
Luke Zeller	2-4	0-1	0-0	0-2-2	3	4	ñ	Ò	1	Ò	16
Team		0 1	0 0	0-1-1	•		٠	•	'	•	10
TOTALS	32-58	7-17	16-24	11-33-44	14	87	24	17	5	7	200
FG%: 1st Half 21-34								600.	2nd F	lalf 1	

.412; FT%: 1st Half 5-8, .625; 2nd Half 11-16, .688; Game .667; Deadball: 1.

SCORE BY PERIODS 2 44 Youngstown State 31 44
Notre Dame 53 34
OFFICIALS: Bob Donato, Paul Faia, Bill Laubenstein
TECHNICALS: None
ATTENDANCE: 7,461 75 87

Notes: Notre Dame extended its home win streak dating back to the 2005-06 campaign to 22 games ... Luke Harangody's 25 points were a career high and marked the third straight game with 20-plus points (a first in his career) ... His 13 boards were one shy of a personal high as he recorded a double-double for the second consecutive outing ... Kyle McAlarney's 23 points were a career-high as he hit on a personal best five three-pointers ... Zach Hillesland registered double figures for the second time in as many games the fast lime to be provided to the pointers and the second consecutive outing ... (the first time that he has registered back-to-back double-figure scoring outings).

Notre Dame 94, Colgate 63 Game 6 November 26, 2007 Joyce Center - Notre Dame, Ind.

		o-pt										
Colgate	FG-A	FG-A	FT-A	REB	PF	TP	Α	TO	BK	ST	MIN	
Kendall Chones	4-7	0-0	0-0	1-0-1	3	8	1	0	2	0	19	
Kyle Roemer	3-7	3-6	4-6	1-2-3	1	13	3	2	0	1	31	
Peter Minchella	2-5	0-0	2-2	0-2-2	3	6	0	2	1	0	21	
Tim Pounds	0-1	0-0	1-2	0-0-0	3	1	1	1	0	0	11	
Daniel Waddy	4-7	1-3	1-1	1-3-4	0	10	3	6	0	1	26	
Kyle Chones	3-4	2-3	0-0	0-3-3	1	8	1	0	0	0	11	
Alex Woodhouse	0-5	0-0	2-2	1-3-4	1	2	1	1	3	1	20	
Joe Hoban	0-0	0-0	0-0	0-0-0	0	0	0	1	0	0	3	
Trevaron Vinson	0-2	0-0	0-0	0-2-2	0	0	1	1	0	0	14	
Willie Morse	2-6	2-5	0-0	0-2-2	1	6	1	1	0	0	24	
Ben Jonson	1-3	0-0	2-2	1-2-3	1	4	1	0	1	0	15	
Alex English	2-4	0-0	1-2	2-1-3	0	5	0	1	0	0	5	
Team				1-0-1								
TOTALS	21-51	8-17	13-17	8-20-28	14	63	13	17	7	3	200	
EOU/ . 4 - 1 1 - 15 40 00	400.0-411-1	10 00	200.0	440. 2 D	T0/. 4-4	11-150	44 6	AF. 0	1 1 1 -	IL O C	222	0

FG%: 1st Half 12-26, .462; 2nd Half 9-25, .360; Game .412; 3-PT%: 1st Half 6-11, .545; 2nd Half 2-6, .333; Game .471; FT%: 1st Half 3-5, .600; 2nd Half 10-12, .833; Game .765; Deadball: 2.

		o-pt										
Notre Dame	FG-A	FG-A	FT-A	REB	PF	TP	Α	TO	BK	ST	MIN	
Rob Kurz	7-10	0-2	6-6	5-5-10	2	20	4	2	1	1	28	
Luke Harangody	5-11	0-0	1-1	2-5-7	3	11	1	0	0	1	19	
Tory Jackson	2-3	0-0	0-0	1-2-3	2	4	7	1	0	3	28	
Kyl e McAlarney	8-12	7-10	2-2	0-2-2	0	25	5	0	0	1	32	
Ryan Ayers	3-7	1-4	2-2	0-2-2	1	9	0	1	0	1	20	
Tyrone Nash	0-2	0-0	1-2	0-3-3	3	1	2	0	1	0	11	
Tom Kopko	0-0	0-0	0-0	0-0-0	0	0	0	0	0	0	1	
Ty Proffitt	1-2	0-1	0-0	0-0-0	0	2	0	0	0	0	4	
Jonathan Peoples	1-8	1-4	1-2	2-1-3	0	4	4	0	0	0	18	
Tim Abromaitis	0-3	0-2	0-0	1-1-2	0	0	0	1	1	1	4	
Zach Hillesland	0-3	0-0	4-4	2-2-4	3	4	2	2	0	0	18	
Luke Zeller	5-8	4-5	0-0	3-1-4	2	14	0	0	0	2	16	
Tim Andree	0-0	0-0	0-0	0-0-0	0	0	0	0	0	0	1	
Team				2-0-2								
TOTALS	32-69	13-28	17-19	18-24-42	16	94	25	8	3	10	200	

FG%: 1st Half 15-32, .469; 2nd Half 17-37, .459; Game .464; 3-PT%: 1st Half 6-13, .462; 2nd Half 7-15, .467;

Game .464; FT%: 1st Half 10-11, .909; 2nd Half 7-8, .875; Game .895; Deadball: 1 SCORE BY PERIODS

33 46 Colgate 30 63 94 Notre Dame 46 48
OFFICIALS: Tony Green, Wally Rutecki, Tim Cloughtery
TECHNICALS: None

ATTENDANCE: 8,977

Notes: Kyle McAlarney scored a career-high 25 points as he connected on a career-high eight field goals and matched his career-best with seven three-pointers ... Luke Zeller scored in double figures for the second time as he matched his career-best with 14 points ... Rob Kurz posted second double-double of the season and 13th of his career as he netted 20-plus points for the first time this season .. Notre Dame won its 23rd straight game at home — second-longest win streak since the opening of the Joyce Center.

Notre I	Dame	78,	Eastern	Michigan	65
Decem	ber 1	. 20	07	•	

Joyce Center - Notre Dame, Ind.

		3-pt									
Eastern Michigan	FG-A	FG-A	FT-A	REB	PF	TP	Α	TO	BK	ST	MIN
Justin Dobbins	12-19	0-0	2-5	1-0-1	1	28	1	1	0	0	34
Carlos Medlock	3-8	2-6	0-0	1-2-3	0	8	6	0	0	0	33
William Cooper	0-5	0-0	0-0	1-1-2	0	0	1	2	1	0	13
Wendale Farrow	1-2	0-0	0-0	1-1-2	2	2	1	0	0	0	12
Jesse Bunkley	2-4	2-4	0-0	0-1-1	3	6	2	2	0	0	32
Tyler Jones	0-3	0-0	2-4	3-1-4	3	2	1	1	0	0	14
Járred Axon	1-4	1-3	0-0	0-0-0	2	3	1	0	0	0	17
Zane Gay	5-5	2-2	2-2	2-2-4	2	14	1	0	0	1	23
Travis Lewis	0-0	0-0	2-2	1-3-4	1	2	1	1	0	0	16
Kyle Dodd	1-2	0-0	0-0	0-1-1	1	2	0	1	1	0	6
Téam				1-3-4				1			
TOTALS	25-52	7-15	8-13	11-15-26	15	65	15	9	2	1	200
FG%: 1st Half 13-25,	.520; 2nd Hal	f 12-27,	.444; Gar	ne .461; 3-P	T%: 1s	t Half	2-6, .5	533; 2	2nd Ha	alf 5-9	J556; G

.467; FT%: 1st Half 4-4, 1.000; 2nd Half 4-9, .444; Game .615; Deadball: 2.

		3-pt									
Notre Dame	FG-A	FG-A	FT-A	REB	PF	TP	Α	TO	BK	ST	MIN
Rob Kurz	2-5	0-0	3-7	2-4-6	3	7	4	2	3	0	27
Luke Harangody	7-12	0-0	4-4	3-4-7	3	18	3	1	1	1	25
Tory Jackson	3-10	1-3	0-1	1-1-2	1	7	4	1	0	0	34
Kyl e McAlarney	8-10	5-7	0-0	0-1-1	2	21	4	2	0	1	34
Ryan Ayers	4-5	3-4	1-1	0-1-1	0	12	0	0	0	0	27
Jonathan Peoples	0-1	0-1	4-4	1-0-1	1	4	2	1	0	0	16
Zach Hillesland	2-3	0-0	0-0	2-4-6	0	4	1	0	0	0	24
Luke Zeller	1-2	1-1	0-0	0-2-2	2	3	0	1	0	0	13
Team				0-2-2							
TOTALS	27-48	10-16	12-17	9-19-28	12	76	18	9	4	2	200

FG%: 1st Half 16-26, .615; 2nd Half 11-22, .500; Game .563; 3-PT%; 1st Half 8-10, .800; 2nd Half 2-6, .333; Game .625; FT%: 1st Half 3-4, .750; 2nd Half 9-13, .692 Game .706; Deadball: 2.

SCORE BY PERIODS	1	2	F
Eastern Michigan	32	33	65
Notre Dame	43	33	76
OFFICIAL O. P. II. I. C.O.		1111	

OFFICIALS: Jim Haney, Jeff Clark, Todd Williams TECHNICALS: None ATTENDANCE: 9,277

Notes: Note Dame tied the school record for consecutive wins at the Joyce Center with its 24th straight victory ... Kyle McAlamey topped the 20-plus point mark for the third straight game with his 21-point effort ... Luke Harangody recorded double figures for the sixth time in seven games ... Ryan Ayers netted double figures for the second time in 2007-08 with his 12-point performance ... Notre Dame's 62.5 percent shooting from three-point range was the best for an Irish team under Mike Brey ... The Irish turned the ball over fewer than 10 times for the second straight game.

Notre Dame 68, Kansas State 59 Game 8 December 4, 2007 Madison Square Garden — New York, NY Jimmy V Classic

Ullilling & Oldoold	,										
•		3-pt									
Kansas State	FG-A	FG-A	FT-A	REB	PF	TP	Α	TO	BK	ST	MIN
Andre Gilbert	2-7	0-3	0-0	2-1-3	5	4	3	2	0	1	28
Michael Beasley	8-20	0-3	3-5	3-10-13	1	19	1	5	3	1	35
Ron Anderson	1-2	0-0	0-0	1-0-1	1	2	0	0	0	0	8
Jacob Pullen	1-4	0-1	0-0	0-1-1	0	2	1	1	0	0	17
Blake Young	4-10	2-6	1-2	1-3-4	1	11	1	1	0	1	32
Fred Brown	0-1	0-1	0-0	0-0-0	0	0	0	0	0	0	3
Clent Stewart	2-7	1-5	0-0	2-4-6	2	5	3	2	0	1	30
Bill Walker	6-11	0-1	2-2	2-4-6	4	14	0	5	2	2	33
Chris Merriewether	1-1	0-0	0-0	1-0-1	0	2	0	0	0	0	5
Darren Kent	0-0	0-0	0-0	0-1-1	0	0	1	1	0	0	7
Luis Colon	0-1	0-0	0-0	0-0-0	0	0	0	0	0	0	2
Team				3-2-5				1			
TOTALS	25-64	3-20	6-9	15-26-41	14	59	10	17	5	6	200
EC0/. 1ct Half 15 37	105. 2nd Hal	f 10 27	370. Car	ma 201.2 D	T0/. · 1c	+ Half	2 12	250.	2nd L	Jalf N	2 nn

%: 1st Half 15-37, .405; 2nd Half 10-27, .370; Game .391; 3-PT%: 1st Half 3-12, .250; 2nd Half 0-8, .000; Game .150; FT%: 1st Half 1-3, .333; 2nd Half 5-6, .833; Game .667; Deadball: 3.

		J-br										
Notre Dame	FG-A	FG-A	FT-A	REB	PF	TP	Α	TO	BK	ST	MIN	
Rob Kurz	3-5	0-1	0-0	0-3-3	2	6	0	4	1	1	21	
Luke Harangody	9-19	0-0	1-1	7-7-14	3	19	1	2	0	1	31	
Tory Jackson	5-14	0-4	2-4	1-2-3	1	12	5	7	0	2	36	
Kyl e McAlarney	6-13	2-5	4-4	1-4-5	2	18	2	2	0	2	36	
Ryan Ayers	2-8	1-2	0-1	1-2-3	2	5	2	0	1	2	30	
Jónathán Peoples	1-5	0-3	0-0	1-2-3	0	2	0	0	0	0	15	
Zach Hillesland	0-4	0-0	0-0	5-4-9	1	0	2	0	1	1	22	
Luke Zeller	2-4	2-4	0-0	1-0-1	0	6	0	0	0	0	9	
Team				2-1-3								
TOTALS	28-72	5-19	7-10	19-25-44	11	68	12	15	3	9	200	

FG%: 1st Half 16-42, .615; 2nd Half 12-30, .400; Game .389; 3-PT%: 1st Half 1-11, .091; 2nd Half 4-8, .500; Game .263; FT%: 1st Half 3-3, 1.000; 2nd Half 4-7, .571 Game .700; Deadball: 1.

SCORE BY PERIODS 1 2 Kansas State 34 36 25 32 Notre Dame 36 32 OFFICIALS: Mike Kitts, Bryan Kersly, Gary Maxwell 68

TECHNICALS: Kansas State-Michael Beasley; Notre Dame-None ATTENDANCE: 8,300

Notes: Klyle McAlarney scored Notre Dame's final nine points and registered double figures for the fourth straight game ... Luke Harangody registered his third double-double of the season with 19 points and a career-high 14 boards ... Zach Hillesland finished with a season-high nine rebounds ... Notre Dame improved to 51-38 (.573) all-time at Madison Square Garden.



Notre Dame 108, Northern Illinois 62 December 8, 2007 Joyce Center - Notre Dame, Ind.

Game 9

Notre Dame 87, Brown 54 December 29, 2007 Joyce Center - Notre Dame, Ind. Game 11

		3-pt									
Northern Illinois	FG-A	FG-A	FT-A	REB	PF	TP	Α	TO	BK	ST	MIN
Egan Grafel	4-6	0-0	0-0	2-0-0	4	8	0	0	0	0	15
Shaun Logan	4-7	2-4	0-0	1-3-4	4	10	3	0	0	0	21
Michael Patton	4-11	4-9	0-0	0-1-1	1	12	1	1	0	0	28
Jeremy Landers	3-8	0-1	0-1	0-1-1	1	6	2	6	0	2	29
Darion Anderson	1-8	0-5	2-2	0-1-1	3	4	4	1	0	1	24
Najul Ervin	1-4	0-0	0-2	2-1-3	2	2	0	1	0	1	10
Jarvis Nichols	3-12	1-6	1-1	0-3-3	2	8	4	3	0	3	26
Sean Smith	0-4	0-0	0-0	0-1-1	0	0	0	0	0	0	9
Bristan Kelley	0-1	0-0	1-2	1-2-3	2	1	1	0	0	0	11
Ben Rand	1-1	0-0	0-1	0-0-0	0	2	0	1	0	0	7
Michael Hart	2-5	0-0	5-8	2-4-6	3	9	0	0	1	0	20
Team				2-0-2							
TOTALS	23-67	7-25	9-17	10-17-27	22	62	15	13	_ 1_	. 7	200

FG%: 1st Half 10-36, .278; 2nd Half 13-31, .419; Game .343; 3-PT%: 1st Half 2-12, .167; 2nd Half 5-13, .385; Game .280; FT%: 1st Half 3-7, .429; 2nd Half 6-10, .600; Game .529; Deadball: 1.

		3-pt										
Notre Dame	FG-A	FG-A	FT-A	REB	PF	TP	Α	TO	BK	ST	MIN	
Rob Kurz	4-7	2-2	7-8	1-5-6	3	17	2	1	0	0	19	
Luke Harangody	5-7	0-0	4-4	4-8-12	2	14	2	3	2	0	21	
Tory Jackson	2-2	0-0	0-2	0-1-1	0	4	4	2	0	0	11	
Kyl e McAlarney	6-10	5-9	0-0	1-1-2	0	17	1	0	0	1	27	
Ryan Ayers	4-6	2-4	1-3	1-3-4	1	11	3	0	0	1	19	
Týrone Nash	3-3	0-0	0-4	1-4-5	2	6	1	2	0	0	18	
Tom Kopko	2-2	1-1	0-0	0-0-0	1	5	0	0	0	0	5	
Ty Proffitt	1-3	1-2	0-0	0-2-2	0	3	2	0	0	1	10	
Jónathan Peoples	3-4	1-2	1-2	0-1-1	1	8	4	2	0	0	20	
Tim Abromaitis	2-6	1-2	2-2	0-1-1	3	7	1	0	0	0	13	
Zach Hillesland	1-3	0-0	6-8	0-5-5	1	8	4	1	0	3	16	
Luke Zeller	2-4	1-3	1-2	1-4-5	1	6	2	0	0	0	15	
Tim Andree	1-1	0-0	0-0	1-2-3	1	2	1	0	1	0	6	
Team				1-4-5								
TOTALS	36-58	14-25	22-35	11-41-52	16	108	27	11	3	6	200	
EO0/ 4 111 1540 05	700. 0. 111-1		E 4 E . O -	004.0 [11111		CCT.		I-If C		~

FG%: 1st Half 18-25, .720; 2nd Half 18-33, .545; Game .621; 3-PT%: 1st Half 8-12, .667; 2nd Half 6-13, .462; Game .560; FT%: 1st Half 13-20, .650; 2nd Half 9-15, .600; Game .629; Deadball: 7.

1 25 57 SCORE BY PERIODS 2 37 51 F 62 Northern Illinois Notre Dame
OFFICIALS: John Gaffney, James Breeding, William Bush
TECHNICALS: None
ATTENDANCE: 10,142 108

Notes: Notre Dame won its 25th straight home game to set the Joyce Center win streak mark ... The 108 points scored by the Irish were the most by a Notre Dame team in regulation under head coach Mike Brey ... Luke Harangody registered his fourth double-double in six games ... Kyle McAlarney extended his double-figure scoring streak to a career-high five games .. Notre Dame's 72.0 percent shooting in the first half was the best percentage by an Irish team in a first half under Brey,

		3-pt									
Brown	FG-A	3-pt FG-A	FT-A	REB	PF	TP	Α	TO	BK	ST	MIN
Scott Friscke	0-1	0-0	0-0	1-3-4	1	0	2	0	0	0	14
Chris Skrelja	1-6	0-0	0-1	0-2-2	1	2	2	2	0	0	31
Mark MacDonald	0-3	0-0	1-2	0-1-1	1	1	1	0	0	0	11
Mark McAndrew	3-7	2-6 5-8	2-2	1-2-3	0	10	1	2	0	0	25 28
Damon Huffman	6-12	5-8	4-6	0-2-2	1	21	0	2	0	1	28
Chris Taylor	1-1	0-0	0-1	0-1-1	1	2	0	0	1	0	6 8
Steve Gruber	0-1	0-1	0-0	0-0-0	0	0	1	1	0	0	8
Adrian Williams	1-4	1-2	0-0	1-0-1	3	3	2	1	0	0	19
Sean Kane	2-4	2-3	0-0	0-0-0	0	6	0	0	0	0	4
Morgan Kelly	0-4	0-1	0-0	0-1-1	1	0	1	0	0	1	9
Peter Sullivan	2-5	1-2	1-2	1-1-2	2	6	1	0	0	0	18
Garrett Leffelman	1-2	0-0	0-0	1-1-2	1	2	0	0	0	0	7
Matt Mullery	0-2	0-0	1-2	0-3-3	4	1	2	1	2	2	20
Team				1-2-3							
TOTALS	17-52	11-23	9-16	6-19-25	16	54	13	9	3	4	200

TURLS 1/-5z 11-23 9-16 6-19-25 16 54 13 9 3 4 200 FG%: 1st Half 8-23, .348; 2nd Half 9-29, .310; Game .327; 3-PT%: 1st Half 5-9, .556; 2nd Half 6-14, .429; Game .478; FT%: 1st Half 6-9, .667; 2nd Half 3-7, .429; Game .563; Deadball: 4.

		3-pt										
Notre Dame	FG-A	FG-A	FT-A	REB	PF	TP	Α	TO	BK	ST	MIN	
Rob Kurz	5-10	0-2	5-5	3-8-11	2	15	1	1	1	1	26	
Luke Harangody	6-10	0-0	1-2	3-5-8	1	13	1	1	0	0	21	
lory Jackson	1-6	1-3	1-2	2-4-6	3	4	9	1	1	0	26	
Kyl e McAlarney	4-11	4-10	0-0	0-1-1	0	12	3	1	0	2	30	
Ryan Ayers	5-11	3-6	0-0	4-2-6	3	13	2	0	1	0	20	
Týrone Nash	1-1	0-0	0-1	2-2-4	0	2	0	0	0	1	6	
Tóm Kopko	0-1	0-1	0-0	0-0-0	0	0	0	0	0	0	3	
Tv Proffitt	1-2	1-2	0-0	0-1-1	Õ	3	Õ	Õ	Õ	Ĭ	4	
Jonathan Peoples	2-5	2-4	2-2	1-0-1	2	8	2	2	Õ	1	18	
Tim Abromaitis	0-5	0-2	2-2	2-1-3	1	2	1	0	Ó	0	7	
Zach Hillesland	2-4	0-0	0-0	1-4-5	3	4	4	1	Ó	Ó	20	
Luke Zeller	3-4	2-2	1-1	2-2-4	1	9	0	0	Ó	Ó	16	
Tim Andree	0-0	0-0	2-2	0-1-1	1	2	Ó	Ó	Ó	Ó	3	
Team				2-1-3								
TOTALS	30-70	13-32	14-17	22-32-54	17	87	23	7	3	6	200	_

101ALS 30-70 13-32 14-17 22-32-34 17 87 23 7 3 6 200 FG%: 1st Half 18-35 , 514; 2nd Half 12-35 , 343; Game .429; 3-PT%: 1st Half 8-16 , 500; 2nd Half 5-16 , 313; Game .406; FT%: 1st Half 4-5 , 800; 2nd Half 10-12 , 833; Game .824; Deadball: 2.

SCORE BY PERIODS 2 27 Brown 27 27 54
Notre Dame 48 39 87
OFFICIALS: Reggie Greenwood, Paul Faia, James Breeding
TECHNICALS: None
ATTENDANCE: 8,386

Notes: Note Dame dished off 20-plus assists for the fifth game ... Rob Kurz registered his third double-double of the season ... Ryan Ayers matched his career-best with 13 points ... Luke Harangody and Kyle McAlarney extended their double-figure scoring streaks to nine and seven games, respectively (both career bests).

Notre Dame 84, San Francisco 76 December 22, 2007	<u>Game 10</u>
Joyce Center - Notre Dame, Ind.	

		3-DI										
San Francisco	FG-A	S-pt FG-A	FT-A	REB	PF	TP	Α	TO	BK	ST	MIN	
Dior Lowhorn	7-15	2-4	4-5	1-8-9	1	20	3	4	0	1	33 34	
Danny Cavic	5-9	3-5	0-0	1-4-5	1	13	2	1	0	1	34	
Hymán Taylor	2-4	0-0	1-2	1-1-2	4	5	2	1	1	0	14	
Manny Quezada	11-24	1-6	2-2	4-3-7	3	25	5	2	0	2	39	
Myron Strong	3-8	0-3	1-2	0-3-3	5	7	3	4	0	3	39 38	
Jared Casey	1-3	0-0	2-2	0-1-1	4	4	0	0	0	0	17	
Christian Hérnandez	1-2	0-1	0-0	0-1-1	4	2	0	0	0	0	7	
James Morgan	0-3	0-0	0-0	0-1-1	2	0	0	1	0	0	8	
Dean Hadley	0-0	0-0	0-0	0-2-2	0	0	0	1	0	0	10	
Team				3-1-4								
TOTALS	30-68	6-19	10-13	10-25-35	24	76	15	14	1	7	200	_
FG%: 1st Half 11-3036	7; 2nd Hal	f 19-36,	.500; Gan	ne .441; 3-P	T%: 1s	t Half	3-10,	.300;	2nd F	łalf 3-	-9, .333;	Ga

.316; FT%: 1st Half 4-4, 1.000; 2nd Half 6-9, .667; Game .769; Deadball: 1.

		3-pt									
Notre Dame	FG-A	FG-A	FT-A	REB	PF	TP	Α	TO	BK	ST	MIN
Rob Kurz	5-9	1-2	1-1	2-6-8	2	12	3	1	0	3	29
Luke Harangody	8-17	0-0	7-9	5-5-10	2	23	1	4	0	2	28
Tory Jackson	6-11	0-0	3-5	2-4-6	2	15	10	4	0	3	35
Kyl'e McAlarney	3-10	2-6	6-7	0-2-2	1	14	2	2	0	2	37
Ryan Ayers	3-8	3-7	0-0	0-3-3	0	9	0	1	1	0	29
Jónathán Peoples	1-1	1-1	0-0	0-1-1	0	3	2	0	0	0	8
Zach Hillesland	1-1	0-0	6-8	0-4-4	3	8	1	2	1	2	22
Luke Zeller	0-2	0-1	0-2	0-1-1	2	0	0	0	0	0	12
Team				2-4-6							
TOTALS	27-59	7-17	23-32	11-30-41	12	84	19	14	2	12	200
FG%: 1st Half 16-33, .4	186: 2nd Hal	f 11-26.	.423: Gan	ne .458: 3-P	T%: 1s	t Half	5-10	500	2nd F	lalf 2.	-7 286·

me .412; FT%: 1st Half 6-8, .750; 2nd Half 17-24, .708; Game .719; Deadball: 5.

1 29 43 F 76 84 SCORE BY PERIODS 2 47 San Francisco San Flaticisco 29 47 70
Notre Dame 3 41 84
OFFICIALS: Brian O'Connell, Mike Roberts, Glenn Mayborg
TECHNICALS: None
ATTENDANCE: 8,048

Notes: Luke Harangody registered his third consecutive double-double for the first time in his career and topped the 20-plus point mark for the fourth lime... Tory Jackson notched his first career-high with a season-high 15 points and matched his personal-best with 10 assists ... Kyle McAlarney registered double figures for the sixth straight game for the longest double-figure scoring streak of his career. Notire Dame's 45.8 percent shooting from the field marked the eighth time this season that Irish have shot better than 45.0 percent in a game.

Notre Dame 77, North Florida 58 Game 12 December 31, 2007 Joyce Center - Notre Dame, Ind.

		3-pt									
North Florida	FG-A	FG-A	FT-A	REB	PF	TP	Α	TO	BK	ST	MIN
DeVon James	2-6	2-2	2-4	3-3-6	3	8	0	1	0	2	29
James Grimball	4-12	0-0	1-3	4-4-8	4	9	1	2	1	0	23
Chris Timberlake	3-9	1-3	0-0	1-5-6	2	7	5	3	0	1	26
Tom Hammonds	5-13	0-1	2-2	0-4-4	3	12	1	3	0	1	35
Stan Januska	6-15	2-7	0-0	1-3-4	3	14	5	3	0	1	30
Justin Cecil	3-6	2-4	0-0	1-3-4	0	8	0	0	0	1	28
Jonson Yousefzadeh	0-0	0-0	0-0	0-0-0	0	0	0	1	0	0	1
Cortez Riley	0-3	0-0	0-0	0-1-1	4	0	3	1	0	0	10
Germaine Sparkes	0-0	0-0	0-0	0-2-2	0	0	0	3	1	0	11
Brent Wood	0-0	0-0	0-0	0-0-0	0	0	0	0	0	0	5
Kyle Groothuis	0-0	0-0	0-0	0-0-0	0	0	0	0	0	0	2
<u>Téam</u>				1-2-3							
TOTALS	23-64	7-17	5-9	11-27-38	20	15	17	17	2	6	200

FG%: 1st Half 8-23, .308: 2nd Half 15-38, .395: Game .359: 3-PT%: 1st Half 2-5, .400: 2nd Half 5-12, .417: Game .412; FT%: 1st Half 0-0, .000; 2nd Half 5-9, .556; Game .556; Deadball: 1.

		3-pt										
Notre Dame	FG-A	S-pt FG-A	FT-A	REB	PF	TP	Α	TO	BK	ST	MIN	
Rob Kurz	7-11	3-5	6-8	3-10-13	4	23	4	3	1	2	32	
Luke Harangody	8-15	0-0	6-6	0-6-6	4	22	3	1	0	0	28	
Tory Jackson	0-2	0-1	0-2	1-7-8	5	0	10	3	1	2	33	
Kyl e McAlarney	2-11	1-9	4-6	0-2-2	0	9	2	1	0	1	38	
Ryan Avers	3-6	2-4	2-2	1-5-6	1	10	2	2	1	2	27	
Tyrone Nash	0-0	0-0	0-0	0-0-0	1	0	0	0	0	0	2	
Jonathan Peoples	2-5	0-2	2-3	1-1-2	1	6	2	2	0	0	22	
Tim Abromaitis	0-0	0-0	0-0	0-0-0	0	Ó	0	0	0	0	1	
Luke Zeller	3-7	1-2	0-0	1-2-3	3	7	1	Ó	3	1	17	
Team				0-1-1								
TOTALS	25-57	7-23	20-27	8-33-41	19	77	24	12	6	8	200	

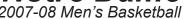
150 h. 15

SCORE BY PERIODS North Florida 1 18 2 40 F 54 77 Notre Dame 27 50 OFFICIALS: Curtis Shaw, Mike Roberts, Ron Tyburski

TECHNICALS: North Florida Bench ATTENDANCE: 7,841

ATTENDANCE: 7,841

Motes: Notre Dame dished off 20-plus assists for the sixth game and second consecutive outlings... Rob Kurz registered his second consecutive double-double and fourth of the campaign with a season-high 23 points and career-best 13 boards... Tory Jackson had double figures in assists for the second time in three games and third time in his career ... Ryan Ayers' was in double figures for the second consecutive game for the first time in his career ... Lule Harangody topped the 2o-point mark for the fifth time this season ... Kurz grabbed his 500th career rebound.



Game 15

2007-08 Box Scores

Notre Dame 69, West Virginia 56 Game 13 January 3, 2008 Joyce Center - Notre Dame, Ind. West Virginia Da'Sean Butler 4-12 3-7 6-17 0-5 3-9 3-6 0-2 0-0 0-3 3-8 32 22 39 17 38 12 4 0+ 14 22 0200000002 Joe Alexander Alex Ruoff 0-0 4-12 0-3 0-2 0-0 0-1 0-0 0-2 1-3 3-4 2-2 0-0 0-1 1-1 0-0 0-2 1-1 9 18 0 6 030 320200053 30000 2-2-4 2-2-4 0-4-4 0-1-1 0-0-0 Jamie Smalligan Darris Nichols Joe Mazzulla Josh Sowards Ted Talkington Wellington Smith John Flowers Team TOTALS

FG%: 1st Half 11-31, 355; 2nd Half 11-38, 289; Game 319; 3-PT%: 1st Half 3-13, 231; 2nd Half 2-12, .167; Game .200; FT%: 1st Half 3-5, .600; 2nd Half 4-6, .667; Game .636; Deadball: 2.

		3-pt									
Notre Dame	FG-A	FG-A	FT-A	REB	PF	TP	Α	TO	BK	ST	MIN
Rob Kurz	1-5	0-0	6-6	4-9-13	2	8	1	4	2	0	35
Luke Harangody	11-16	0-1	7-8	5-11-16	1	29	1	2	0	1	32
Tory Jackson	5-10	2-3	0-3	2-2-4	4	12	2	6	0	1	24
Kyl e McAlarney	3-11	1-4	0-0	0-1-1	0	7	9	1	0	1	38
Ryan Ayers	2-4	2-4	2-2	0-5-5	1	8	0	2	1	0	36
Jónathán Peoples	0-1	0-0	0-0	0-1-1	1	0	0	0	0	0	8
Zach Hillesland	2-3	0-0	1-2	0-3-3	2	5	3	5	0	0	20
Luke Zeller	0-0	0-0	0-0	0-0-0	0	0	0	0	0	0	7
Team				1-2-3							
TOTAL S	24-50	5-12	16-21	12-34-46	11	69	16	20	3	3	200

FG%: 1st Half 15-24, .625; 2nd Half 9-26, .346; Game .480; 3-PT%: 1st Half 3-5, .600; 2nd Half 2-7, .286; Game .417; FT%: 1st Half 4-5, .800; 2nd Half 12-16, .750; Game .762; Deadball: 1.

SCORE BY PERIODS 2 F 1 West Virginia 28 32

West Virginia 28 28 56
Notre Dame 37 32 69

OFFICIALS: Tim Higgins, Jim Haney, Wally Rutecki
TECHNICALS: None
ATTENDANCE: 8, 327

Notes: Notre Dame improved to 7-6 all-time in BIG EAST openers and 4-4 under head coach Mike Brey ... The Irish are now 24-8
all-time against West Virginia and have won 13 of the last 14 meetings. ... Luke Harangody's 29 points and 16 rebounds were career
bests and marked his sixth double-double of the season ... Rob Kurz' 13 rebounds matched a career high and was the sixth game
of the year in which he grabbed 10-plus rebounds ... Tory Jackson rached double figures for the fourth time ... Kyle McAlarney's nine
assists were a season high ... Notre Dame's 20 turnovers marked a season high.

Notre Dame 73, C January 5, 2008 Joyce Center — I									Ga	me	<u>e 14</u>	
Connecticut	FG-A	FG-A	FT-A	REB	PF	TP	Α	TO	BK	ST	MIN	
Jeff Adrien	7-16	0-0	2-5	3-8-11	2	16	0	4	0	2	33	
Stanley Robinson	3-6	0-0	0-0	2-4-6	4	6	1	1	0	0	20	

Jeff Adrien	7-16	0-0	2-5	3-8-11	2	16	0	4	0	2	33	
Stanley Robinson	3-6	0-0	0-0	2-4-6	4	6	1	1	0	0	20	
Hasheem Thabeet	3-11	0-0	2-3	3-6-9	0	8	0	1	10	0	35	
Jerome Dyson	4-12	1-6	4-5	1-1-2	3	13	2	3	1	4	37	
A.J. Price	6-14	1-6	0-0	1-6-7	3	13	8	2	1	2	36	
Doug Wiggins	2-5	0-3	0-0	0-1-1	2	4	3	2	0	1	19	
Craig Austrie	0-2	0-2	0-0	0-0-0	0	0	0	0	0	0	9	
Gavin Edwards	2-3	0-0	3-4	3-2-5	2	7	0	0	0	1	11	
Team				1-2-3								
TOTALS	27-69	2-17	11-17	14-30-44	16	67	14	13	12	10	200	_
EO0/ - 4-411-15 4E 20	205. 0-411-4	10 04	207. 0	204. 2 D	T0/ . 4 -	411-16	000	nn. n		1500	000	-

FG%: 1st Half 15-38, .395; 2nd Half 12-31, .387; Game .391; 3-PT%: 1st Half 0-8, .000; 2nd Half 2-9, .222; Game .118; FT%: 1st Half 2-4, .500; 2nd Half 9-13, .69.2; Game .647; Deadball: 3.

		3-pt									
Notre Dame	FG-A	FG-A	FT-A	REB	PF	TP	Α	TO	BK	ST	MIN
Rob Kurz	5-12	2-3	2-2	5-5-10	4	14	1	2	2	1	31
Luke Harangody	5-23	0-0	4-4	5-5-10	3	14	0	2	2	0	28
Tory Jackson	2-5	0-0	2-2	1-6-7	3	6	11	7	0	4	38
Kyl e McAlarney	13-19	6-7	0-1	0-4-4	1	32	5	0	0	0	38
Ryan Ayers	1-6	1-4	2-2	0-3-3	2	5	0	1	0	1	32
Jonathan Peoples	0-1	0-0	0-0	0-1-1	0	0	0	1	0	0	5
Zach Hillesland	1-4	0-0	0-0	1-4-5	3	2	1	1	0	0	19
Luke Zeller	0-3	0-3	0-0	0-2-2	1	0	0	0	1	1	9
Team				5-1-6							
TOTALS	32-69	13-28	17-19	18-24-42	16	94	25	8	3	10	200

10/18L5 32-99 13-26 11/-19 18-24-42 10 94 23 8 3 10 200 FG%: 1st Half 18-41, 439; 2nd Half 9-2, 2st; Game 370; 3-PT%: 1st Half 18-41, 439; 2nd Half 9-3, 444; Game .529; FT%: 1st Half 6-6, 1.000; 2nd Half 4-5, .800; Game .909; Deadball: 0.

SCORE BY PERIODS 2 F Connecticut Notre Dame 32 35 67 73 47 26 OFFICIALS: Ed Corbett, Pat Driscoll, John Gaffney

TECHNICALS: None ATTENDANCE: 10,505

Notes: Kyle McAlarney's 32 points marked a career-high as he connected on a personal-best 13 field goals ... Tory Jackson matched his personal best of 11 assists ... Rob Kurz notched his fifth double-double of the season, while Luke Harangody recorded his fifth ... Notre Dame snapped a two-game losing streak to the Huskies ... The Irish began 2-0 in BIG EAST play for the fourth time since joining the league in 1995-96.

Marquette 92, Notre Dame 66

January 12, 2008 Bradley Center - Milwaukee, Wis.

		3-pt									
Notre Dame	FG-A	FG-A	FT-A	REB	PF	TP	Α	TO	BK	ST	MIN
Rob Kurz	3-8	2-6	3-4	1-5-6	2	11	1	4	0	1	25
Luke Harangody	10-17	0-0	9-11	7-7-14	1	29	1	6	3	0	31
Tory Jackson	3-8	0-2	0-4	2-1-3	5	6	3	2	0	3	26
Kyl e McAlarney	3-8	2-6	0-0	1-0-1	0	8	1	6	0	0	33
Ryan Ayers	0-3	0-2	0-0	0-2-2	1	0	1	0	0	1	23
Tyrone Nash	1-1	0-0	0-0	0-0-0	0	2	0	0	0	0	3
Jonathan Peoples	1-4	0-0	2-2	2-2-4	2	4	2	2	0	0	20
Tim Abromitis	1-2	0-1	0-0	0-0-0	0	2	1	1	0	0	3
Zach Hillesland	0-3	0-0	2-4	0-2-2	3	2	2	2	1	0	22
Luke Zeller	1-4	0-2	0-0	4-6-10	0	2	1	1	0	1	14
Team				2-2-4							
TOTALS	23-58	4-19	16-25	19-27-46	14	66	13	24	4	6	200

FG%: 1st Half 14-29, .483; 2nd Half 9-29, .10; Game .397; 3-PT%: 1st Half 3-12, .250; 2nd Half 1-7, .143; Game .211; FT%: 1st Half 5-8, .625; 2nd Half 11-17, .692; Game .647; Deadball: 2.

		ə-pt									
Marquette	FG-A	FG-A	FT-A	REB	PF	TP	Α	TO	BK	ST	MIN
Dwight Burke	0-4	0-0	0-0	4-0-4	4	0	2	1	0	1	14
Lazar Hayward	6-11	2-3	3-4	3-8-11	2	17	0	3	0	4	28
Dominic James	6-15	3-6	1-1	1-2-3	2	16	7	3	0	4	28
Jerel McNeal	7-15	2-5	2-2	2-2-4	1	18	3	1	1	2	29
Wesley Matthews	4-9	1-1	6-8	0-4-4	1	15	3	1	1	3	31
Scott Christopherson	1-1	1-1	0-0	0-0-0	0	3	0	0	0	0	3
Maurice Acker	1-4	0-2	0-0	0-1-1	3	2	5	2	0	1	14
Patrick Hazel	0-1	0-0	0-0	0-0-0	0	0	0	0	0	0	3
Dan Fitzgerald	0-1	0-1	0-0	0-2-2	1	0	1	0	0	1	15
David Cubillan	4-7	3-5	0-0	1-1-2	0	11	2	1	0	1	15
Lawrence Blackledge	3-3	0-0	0-0	1-0-1	4	6	0	0	2	0	14
Ousmane Baro	2-2	0-0	0-0	0-2-2	5	4	0	0	0	0	10
Team				1-1-2				1			
TOTALS	34-73	12-24	12-15	13-23-36	23	92	23	13	4	17	200
FG%: 1st Half 17-40, .425	5; 2nd Hal	f 17-33,	.515; Gar	ne .466; 3-P	T%: 1s	t Half	5-13,	.385;	2nd F	lalf 7	-11, .636;

Game .500; FT%: 1st Half 5-6, .833; 2nd Half 7-9, .778; Game .800; Deadball: 2.

SCORE BY PERIODS Marquette 48 30 92 66 Notre Dame OFFICIALS: Mike Kitts, Doug Shows, Earl Walton TECHNICALS: None

ATTENDANCE: 18,906

Notes: Luke Harangody's 29 points and 14 rebounds marked his third straight double-double and eighth overall as well as the seventh time this season with 20-plus points... The 26-point loss was the worst ever for an Irish team under Mike Brey and the worst by a Notre Dame team since losing by 27 points to Villanova (85-58) on January 16, 1999... It also marked the largest margin of victory ever for a Marquette team in the 109 games played in the series... The 24 turnovers were the most ever by a an Irish team under Brey.

Notre Dame 91, Cincinnati 74 January 15, 2008	<u>Game 16</u>
Joyce Center - Notre Dame, Ind.	

•		3-pt									
Cincinnati	FG-A	FG-A	FT-A	REB	PF	TP	Α	TO	BK	ST	MIN
Rashad Bishop	3-7	1-3	1-1	2-1-3	2	8	2	0	0	0	17
John Williamson	5-9	0-0	0-0	4-2-6	1	10	2	2	0	1	24
Adam Hrycaniuk	1-7	0-1	0-0	0-3-3	4	2	1	1	0	0	19
Deonta Vaughan	3-13	2-10	2-2	0-2-2	3	10	8	6	0	1	33
Jamual Warren	2-6	0-2	0-1	0-5-5	1	4	3	3	0	3	28
Marvin Gentry	3-5	1-3	0-0	2-3-5	2	7	3	0	0	0	16
Marcus Sikes	2-5	0-3	4-4	2-1-3	3	8	1	1	0	0	19
Larry Davis	4-7	2-5	0-0	0-0-0	1	10	1	0	0	1	12
Darnell Wilks	0-0	0-0	0-0	0-0-0	0	0	0	0	0	0	1
Alvin Mitchell	0-3	0-2	1-2	1-0-1	2	1	0	0	0	1	13
Anthony McClain	3-5	0-0	0-0	0-0-0	5	6	0	0	0	0	5
Kenny Belton	4-8	0-0	0-1	4-0-4	2	8	0	3	0	3	13
Team				3-1-4							
TOTALS	30-75	6-29	8-11	18-18-36	26	74	21	16	0	7	200

107HL 56%: 1st Half 14-38, 368; 2nd Half 16-37, .432; Game .400; 3-PT%: 1st Half 3-17, .176; 2nd Half 3-12, .250; Game .207; FT%: 1st Half 3-4, .750; 2nd Half 5-7, .714; Game .727; Deadball: 1.

		3-pt									
Notre Dame	FG-A	FG-A	FT-A	REB	PF	TP	Α	TO	BK	ST	MIN
Rob Kurz	4-11	1-3	8-9	4-6-10	3	17	3	2	1	1	32
Luke Harangody	6-14	0-0	13-15	1-6-7	4	25	1	3	1	1	30
Tory Jackson	1-5	0-1	2-2	2-3-5	4	4	8	4	0	1	36
Kyl e McAlarney	7-10	5-8	3-4	0-1-1	0	22	3	5	0	0	39
Ryan Ayers	2-2	1-1	2-4	1-3-4	0	7	1	1	0	1	30
Jonathan Peoples	2-3	0-0	3-4	0-2-2	0	7	0	0	0	2	10
Zach Hillesland	0-2	0-0	3-4	1-2-3	4	3	2	0	0	0	13
Luke Zeller	2-4	2-4	0-0	1-0-1	0	6	0	0	0	0	10
Team				1-6-7							
TOTALS	24-51	9-17	34-42	11-29-40	15	91	18	15	1	6	200

FG%: 1st Half 6-25, .240; 2nd Half 18-26, .692; Game .471; 3-PT%: 1st Half 3-8, .375; 2nd Half 6-9, .667; Game .529; FT%: 1st Half 12-16, .750; 2nd Half 22-26, .846; Game .810; Deadball: 6.

SCORE BY PERIODS	. 1	2	F
Cincinnati	34	40	74
Notre Dame	27	64	91
OFFICIAL S. Curtic S	haw Mika Daharta I	Daul Janeser	

OFFICIALS: Curtis Shaw, Mike Roberts, Paul Janssen TECHNICALS: None

ATTENDANCE: 10,231

Notes: Luke Harangody's 24 points in the second half were the most by an Irish player in a half since Chris Thomas' 27 (finished with 39 points) against Saint Louis on March 22, 2004 ... Harangody's 25 points marked the eighth time this season with 20-plus points ... The 64 points were the most points scored by an Irish team under Mike Brey in a regulation game ... The six first-half field goals matched the fewest by an Irish team under Brey and in a BIG EAST game ... Kyle McAlamey topped the 20-plus point mark for the fifth time this season ... Rob Kurz registered his sixth double-double of the season.



Georgetown 84, Notre Dame 65 January 19, 2008 Verizon Center - Washington D.C.

Notre Dame Rob Kurz Luke Harangody Tory Jackson Kyl e McAlarney Ryan Ayers Tyrone Nash Ty Proffitt Jonathan Peoples	FG-A 1-6 3-13 2-5 4-15 1-4 0-0 0-0 5-6	3-pt FG-A 0-2 0-0 1-4 2-8 1-4 0-0 0-0 2-2	6-6 7-8 0-2 0-0 1-2 0-0 0-0 0-0	REB 2-4-6 3-5-8 3-4-7 0-0-0 0-2-2 0-0-0 0-0-0 3-1-4	PF 4 5 2 3 1 0 0	8 13 5 10 4 0 0	2 2 3 1 1 0 0	7 2 0 0 0 0	0 1 0 0 0 0 0	1 1 1 2 1 0 0	MIN 32 27 33 35 23 1 1
Tim Abromaitis Zach Hillesland Luke Zeller Team	0-0 1-3 3-9	0-0 0-0 1-5	2-2 2-2 0-0	0-0-0 0-7-7 2-0-2 4-2-6	0 3 2	2 4 7	0 1 0	0 1 0	0 0 0	0 0 1	1 18 18
TOTALS FG%: 1st Half 9-30, .30 .280; FT%: 1st Half 2-2,	20-61 0; 2nd Half , 1.000; 2nd	7-25 11-31, .3 Half 16-	18-22 55; Game 20, .800;	17-25-42 e .328; 3-PT Game .818;	21 %: 1st Deadb	65 Half 5- all: 2.	10 -17, .2	13 194; 2	1 nd Ha	7 If 2-8	200 , .250; Gar

		3-pt										
Georgetown	FG-A	FG-A	FT-A	REB	PF	TP	Α	TO	BK	ST	MIN	
Jonathan Wallace	2-7	0-3	4-4	0-2-2	1	8	2	1	0	0	28	
DaJuan Summers	5-10	2-5	5-7	2-9-11	3	17	2	3	2	1	29	
Austin Freeman	7-10	2-3	0-0	2-2-4	2	16	2	1	0	2	28	
Jessie Sapp	4-6	3-5	3-4	1-1-2	3	14	6	5	1	3	32	
Roy Hibbert	7-11	0-0	7-9	0-3-3	š	21	5	Ŏ	1	Ŏ	26	
Vernon Macklin	2-2	0-0	0-2	0-3-3	3	4	ň	Ŏ	Ò	ň	12	
Jeremiah Rivers	0-3	0-1	0-0	0-0-0	ž	Ó	ĭ	ĭ	ň	ň	17	
Byron Jansen	0-1	0-0	0-0	0-0-0	ō	ň	'n	Ó	ň	ň	1	
Tyler Crawford	1-2	1-2	0-0	1-0-1	ĭ	š	ň	ň	ň	ň	10	
Omar Wattad	0-0	0-0	0-0	0-0-0	i	ň	ň	ŏ	ň	ň	2	
Patrick Ewing	0-0	0-0	1-3	1-3-4	1	1	1	2	ñ	ň	15	
Team	0-1	0-1	1-0	1-3-4	'	'	'	2	U	U	10	
TOTALS	28-53	8-20	20-29	8-26-34	20	84	19	13	- 1	6	200	
FG%: 1st Half 14-28, .50									2nd L	lalf 6		ama
.400: FT%: 1st Half 8-10.							۷-۱۱,	. 102,	ZIIU F	iail 0	·3, .001, G	ante
.400, F1 %. ISL Hall 0-10,	.000, 200	i⊓ail IZ-	19, .032,	Gaille .090,	Deadt	Jall. I.						

1 38 SCORE BY PERIODS 2 46 65

Notes: Notre Dame lost to Georgetown for the fifth consecutive time ... Luke Harangody extended his double-figure scoring streak to 15 games ... Jonathan Peoples scored a career-high 12 points ... The Irish shot a season-low 32.8 percent from the field ... Notre Dame is 6-3 all-time under head coach Mike Brey when playing at the Verizon Center.

3ame	17	
Juilio		

Notre Dame 81, Providence 74 January 31, 2008 Joyce Center - Notre Dame, Ind.

Game 19

		3-pt										
Providence	FG-A	FG-A	FT-A	REB	PF	TP	Α_	TO	BK	ST	MIN	
Geoff McDermott	5-13	0-2	0-2	3-5-8	4	10	8	6	3	0	39	
Randall Hanke	2-2	0-0	0-0	0-1-1	1	4	0	3	1	0	6	
Jeff Xavier	4-10	2-8	0-0	2-3-5	5	10	1	0	0	1	33	
Dwain Williams	6-20	4-13	4-4	1-4-5	ž	20	3	Ž	Õ	Ò	6 33 42	
Brian McKenzie	4-13	2-10	0-0	4-3-7	4	10	š	2	Ŏ	ĭ	36	
Alex Kelloga	0-0	0-0	0-0	0-3-3	i	0	ĭ	ō	Ŏ	Ò	13	
Jamine Peterson	2-4	0-0	0-0	1-0-1	ż	ď	Ò	ň	ň	ň	11	
Charles Burch	0-0	0-0	0-0	0-1-1	1	Ó	ĭ	ň	ň	ň	9	
Jonathan Kale	3-6	0-0	0-0	1-2-3	'n	ĕ	'n	ĭ	ň	ň	11	
Ray Hall	4-5	0-0	2-10	4-3-7	ž	10	1	i	ň	ň	25	
Team	4.0	0 0	2 10	6-1-7	_	10	'	'	U	0	20	
TOTALS	30-73	8-33	6-16	22-26-48	22	74	18	15	- 1	2	225	_
									- H 2	4 / 1		J
FG%: 1st Half 13-31 .41	9, ZIIO Hali	ı ı∠-3U, .	400, OT	D-12, .417; G	aiile .4	+11, 3-	M 1 %:	1St H	iaii 3-	14, .2	. 14, ZNC	1

Half 2-14, .143; OT 3-5, .600; Game .242; FT%: 1st Half 2-4, .500; 2nd Half 4-8, .500; OT 0-4, .000; Game .375; Deadball: 4

		3-pt										
Notre Dame	FG-A	FG-A	FT-A	REB	PF	TP	Α	TO	BK	ST	MIN	
Rob Kurz	2-8	1-4	6-6	2-5-7	4	11	4	2	3	1	30	
Zach Hillesland	3-5	0-0	1-2	2-1-3	2	7	2	3	0	0	27	
Luke Harangody	11-22	0-0	9-10	4-10-14	4	31	1	2	1	2	34	
Tory Jackson	5-9	0-1	4-6	1-2-3	3	14	7	3	0	2	41	
Kyl e McAlarney	3-11	2-6	0-0	1-3-4	1	8	5	2	0	1	42	
Jónathan Peoples	0-0	0-0	0-0	0-1-1	0	0	0	0	0	0	6	
Luke Zeller '	0-1	0-1	0-0	0-0-0	1	0	1	0	0	1	9	
Ryan Ayers	3-5	2-4	2-3	0-3-3	2	10	1	1	0	1	36	
Téam				2-1-3								
TOTALS	27-61	5-16	22-27	11-27-38	17	81	21	13	4	8	225	
FG%: 1st Half 13-27, .4	81; 2nd Half	f 9-28, .	321; OT 5	5-6, .833; Gar	ne .44	3; 3-P	T%: 1:	st Hal	f 3-7,	.429	2nd H	alf
0-6, .000; OT 2-3, .667;	Game .313	FT%:	1st Half 3	-3, 1.000; 2nd	Half '	11-14,	.786;	OT 8-	10, .8	300; (3. ame	815

Deadball: 2.

SCORE BY PERIODS	1	2	01	F
Providence	31	30	13	74
Notre Dame	32	29	20	81
OFFICIALS: Mike Kitts, Brian O'C	onnell, Do	oug Shows	3	

OFFICIALS: Mike Kitts, Brian O'Connell, Doug Shows
TECHNICALS: Mone
ATTENDANCE: 10,179
Notes: Notre Dame extended its Joyce Center home win streak to 32 games ... This was the first overtime game in that streak ...
Luke Harangody's 31 points marked a career high ... He recorded his 10th double-double of the season ... Tory Jackson scored in double figures for the fifth time ... Ryan Ayers notched double figures for the second straight game and 10th time this season ... This was the first overtime game for Notre Dame is 45). In the marked the first overtime win since Notre Dame's 93-92 double overtime victory at the Joyce Center against Georgetown on February 1, 2003.

Notre Dame 90, Villanova 80 January 26, 2008 Wachovia Center - Philadelphia PA	<u>Game 18</u>

3-nt

Notre Dame	FG-A	FG-A	FT-A	REB	PF	TP	Α	TO	BK	ST	MIN	
Rob Kurz	3-7	2-5	4-4	1-3-4	3	12	1	4	0	0	31	
Luke Harangody	8-14	0-0	9-13	4-6-10	2	25	2	1	1	0	31	
Tory Jackson	2-5	0-0	5-9	1-2-3	4	9	7	2	0	1	38	
Kyl e McAlarney	10-16	5-9	5-6	0-0-0	2	30	5	4	Ó	1	38	
Rvan Avers	2-3	2-3	4-6	1-4-5	1	10	1	1	Ó	3	18	
Tyrone Nash	0-0	0-0	0-0	0-0-0	0	0	0	0	0	0	1	
Jonathan Peoples	1-2	0-1	0-0	0-2-2	Ŏ	2	Õ	Õ	Õ	Õ	8	
Zach Hillesland	1-4	0-0	0-0	0-6-6	4	2	4	3	Õ	Ĭ	28	
Luke Zeller	0-2	0-1	0-0	0-0-0	Ó	Ō	Ó	Õ	Õ	1	7	
Team				2-6-8								
TOTALS	27-53	9-19	27-38	9-29-38	16	90	20	15	1	7	200	_
E00/ 4 111 15 44 00	F20. 0 111-1		404.0		T0/.4-			144.0		15 - 4		۸. ۸

FG%: 1st Half 14-26, .538; 2nd Half 13-27, .481; Game .509; 3-PT%: 1st Half 4-9, .444; 2nd Half 5-10, .500; Game .474; FT%: 1st Half 7-12, .583; 2nd Half 20-26, .769; Game .711; Deadball: 2.

		J-pt									
Villanova	FG-A	FG-A	FT-A	REB	PF	TP	Α	TO	BK	ST	MIN
Shane Clark	1-4	0-1	0-0	4-1-5	2	2	1	2	0	0	14
Antonion Pena	8-9	0-0	1-1	1-8-9	5	17	3	3	1	1	26
Dante Cunningham	3-8	0-0	1-2	3-2-5	5	7	3	3	1	1	29
Corev Fisher	5-15	2-3	1-2	1-3-4	4	13	3	2	Ó	3	33
Scottie Reynolds	5-13	0-5	3-4	1-1-2	2	13	ž	1	Õ	Ĭ	32
Malcom Grant	2-7	2-4	2-2	0-1-1	2	8	2	Ó	Ŏ	Ó	10
Reggie Redding	3-6	0-1	ī-ī	3-3-6	3	7	3	ĭ	Ŏ	ž	25
Dwayne Anderson	1-2	Ŏ-1	0-0	1-2-3	ž	2	ň	Ò	ň	ō	9
Corey Stokes	4-8	3-6	0-0	0-4-4	ā	11	ž	ž	Õ	ñ	22
Team	40	0 0	0 0	0-1-1	-		_	_	0	U	22
TOTALS	32-72	7-21	9-12	14-26-40	29	80	19	14	2	8	200
FG%: 1st Half 12-32, .37									nd Ha	olf 5_1	
.333: FT%: 1st Half 3-5	600 2nd	Half 6-7	857. Cal	me 750: De	adhall.	n iaii i	2-1, .2	200, 2	iiu i ic	III J-1	4, .007, Oan
SCORE BY PERIODS	ooo, znu	1 iaii 0-7,	.001, Gal	ine .730, Dec	auvali.	U.					
Villanova		20	51	90							
Villatiova Natus Dames		29	21	80							

29 39 80 90 Notre Dame

OFFICIALS: Tim Higgins, Jamie Luckie, Earl Walton TECHNICALS: None

TECHNICALS: None
ATTENDANCE: 19,989
Notes: The victory was Notre Dame's first league road win of the season ... Kyle McAlarney registered his second 30-plus point performance in six games and produced the multiple 30-ploint outings for the first time since Chris Quinn had four in 2005-06. McAlarney also registered his six 20-ploint point outing of the season. Luke Harangody registered his in inith double-double of the season with his 25 points and 10 rebounds and topped the 20-plus point mark for the ninth time. ... Tory Jackson dished off seven-plus assists for the eighth time and fourth time in a BIG EAST game ... The win over the No. 18 Wildcats was the first over a ranked opponent on the road since Notre Dame beat No. 22/19 Alabama on December 7, 2007 ... Ryan Ayers came off the bench for the first time this season and scored in double figures for the sixth time ... Zach Hillesland made his first start of the season.

Notre Dame 89, DePaul 80	Game 20
February 2, 2008	<u>Gaine 20</u>
Joyce Center - Notre Dame, Ind.	

		3-pt									
DePaul	FG-A	FG-A	FT-A	REB	PF	TP	Α	TO	BK	ST	MIN
Wesley Green	4-10	1-1	0-0	1-7-8	3	9	3	1	3	3	27
Karron Clarke	2-4	1-3	0-0	1-3-4	3	5	2	1	0	0	16
Mac Koshwal	9-16	0-0	0-0	3-6-9	3	18	2	5	1	0	36
Draelon Burns	7-18	3-8	0-0	2-3-5	1	17	1	1	0	0	32
Cliff Clinkscales	3-6	0-1	1-1	0-0-0	2	7	7	1	Ó	0	34
Jabari Currie	0-0	0-0	0-0	0-0-0	1	0	3	2	Ó	0	6
Dar Tucker	7-11	5-8	0-2	1-3-4	1	19	1	1	Ó	0	26
Will Walker	2-4	1-2	0-0	2-0-2	1	5	2	0	Ó	0	19
Matija Poscic	0-1	0-0	0-0	0-0-0	1	0	0	0	0	0	4
Team				2-2-4		-	-	-	-	-	-
TOTALS	34-70	11-23	1-3	12-24-36	16	80	21	12	4	3	200
EO0/. 4-411-164E 04	444.0-111-4	10 20	F00. O	- 400. 2 D	F0/ . 4 -	LII-IE P	- 40	E00.	0	-14.0	

FG%: 1st Half 15-34 .441; 2nd Half 19-36 .528; Game .486; 3-PT%: 1st Half 5-10, .500; 2nd Half 6-13, .462; Game .478; FT%: 1st Half 0-2, .000; 2nd Half 1-1, 1.000; Game .333; Deadball: 1.

		3-pt										
Notre Dame	FG-A	FG-A	FT-A	REB	PF	TP	Α	TO	BK	ST	MIN	
Rob Kurz	2-7	0-1	4-4	3-9-12	3	8	1	1	2	0	28	
Zach Hillesland	4-6	0-0	2-2	2-3-5	0	10	2	1	0	1	21	
Luke Harangody	10-22	0-0	9-12	10-4-14	1	29	3	0	0	0	30	
Tory Jackson	4-9	0-0	0-0	3-1-4	1	8	6	4	Ó	4	34	
Kvl e McAlarnev	5-17	5-13	2-2	0-2-2	0	17	6	1	0	1	37	
Jonathan Peoples	1-1	0-0	0-0	0-2-2	Õ	2	Õ	Ó	Õ	Ó	11	
Luke Zeller	2-5	2-5	0-0	0-1-1	2	6	2	Õ	Õ	Õ	7	
Ryan Ayers	4-8	1-3	0-0	0-3-3	1	9	2	1	2	Ō	32	
Team		. •		3-0-3		•	_	•	-	•		
TOTALS	32-75	8-22	17-20	21-25-46	8	89	22	8	4	6	200	
FG%: 1st Half 18-39,	462: 2nd Half	f 14-36.	.389: Gar	ne .427: 3-P	T%: 1s	st Half	5-12.	.417:	2nd F	lalf 3	-10300	0:
0 004 570/ 4 / 1	1 11 5 0 005	0 111	15 40 40	1 000 0	0.50		1 11 4	,			-,	- ,

Game .364: FT%: 1st Half 5-8 . .625: 2nd Half 12-12. 1.000: Game .850: Deadball: 1.

	0, 1020, 2110 11011	,	, 0
SCORE BY PERIODS	1	2	F
DePaul	35	45	80
Notre Dame	46	43	89
OFFICIALS: lim Burr ID (Collins Wally Rute	cki	

TECHNICALS: None ATTENDANCE: 11.418

MENDELL SMITH (MVP) AWARD: Luke Harangody (ND)

Notes: Luke Harangody extended his double-figure scoring streak to 18 games and registered his third straight double-double for the third time this season ... Netted 20-plus points for the 11th time and grabbed 10-plus rebounds for the 11th time as he posted his 11th double-double of the season ... Notre Dame extended its win streak to 33 straight games at the Joyce Center, including a program-best 14 over BitG EAST opponents ... The Inish beat DePaul for the sixth time in nine games ... Kyle McAlarney's 17 points marked his 13th game in double figures ... Tory Jackson's four steals matched a season-best.



Notre Dame 95, Seton Hall 69 February 6, 2008 Prudential Center - Newark, N.J. Game 21

Game 22

Connecticut 84, Notre Dame 78 February 13, 2008 Gampel Pavilion — Storrs, Conn.

Game 23

Natra Dama	FC 4	3-pt	гт а	DED	PF	TD		то	DИ	ст	MINI	
Notre Dame	FG-A	FG-A	FT-A	REB	<u> </u>	ŢP	<u>A</u> _	<u>TO</u>	BK	<u>ST</u>	MIN	
Rob Kurz	4-10	1-5	8-9	2-8-10		1/	1	2	4	Ų	28	
Zach Hillesland	3-5	0-0	1-2	1-1-2	3	7	0	2	0	1	25	
Luke Harangody	10-15	0-0	2-4	0-13-13	0	22	4	2	1	3	33	
Tory Jackson	3-9	0-0	3-4	4-3-7	Ž	9	8	3	Ò	3	35	
Kyl e McAlarney	7-11	5-7	0-0	0-2-2	1	19	6	Ž	Õ	Ĭ	25 33 35 35	
Tyrone Nash	0-1	0-1	2-4	1-1-2	Ó	2	Õ	ō	Ŏ	Ò	4	
Tom Kopko	0-0	0-0	0-0	0-0-0	ň	ō	ň	ň	ň	ň	i	
Tv Proffitt	0-0	0-0	0-0	0-0-0	ñ	ñ	ň	ñ	ñ	ñ	i	
Jonathan Peoples	1-3	0-1	0-0	1-0-1	ĭ	ž	ň	ž	ň	ň	ż	
Tim Abromaitis	0-0	0-0	0-0	0-0-0	1	ń	ñ	ń	ň	ñ	1	
Luke Zeller	3-5	2-4	0-0	0-3-3	1	8	ŏ	2	0	1	7	
				0-3-3	2	ŏ	Ŏ	Š	Ŏ	Ĭ	',	
Tim Andree	0-0	0-0	0-0	0-0-0	0	0	0	0	0	0	1	
Ryan Ayers	4-5	1-1	0-0	1-3-4	1	9	0	2	1	0	19	
Téam				3-2-5								
TOTALS	35-64	9-19	16-23	13-36-49	13	95	19	18	6	9	200	
TOTALS			16-23	13-36-49	13_	95			6	9		_

FG%: 1st Half 20-37, .541; 2nd Half 15-27, .556; Game .547; 3-PT%: 1st Half 6-12, .500; 2nd Half 3-7, .429; Game .474; FT%: 1st Half 1-2, .500; 2nd Half 15-21, .714; Game .696; Deadball: 4.

		3-pt									
Seton Hall	FG-A	FG-A	FT-A	REB	PF	TP	Α	TO	BK	ST	MIN
Brian Laing	7-18	2-4	2-2	2-3-5	3	18	2	3	0	1	38
Agustine Okosun	3-4	0-0	0-1	4-2-6	3	6	1	2	2	0	20
Järmar Nutter	4-12	3-6	0-2	1-2-3	5	11	1	3	1	1	24
Eugene Harvey	1-8	0-1	0-0	1-2-3	2	2	5	5	0	1	36
Jeremy Hazell	8-14	3-9	7-10	0-1-1	2	26	1	1	1	5	35
Mike Davis	0-0	0-0	0-0	0-0-0	0	0	0	0	0	0	2
Paul Gause	0-1	0-0	1-2	0-1-1	0	1	1	1	0	0	3
John Garcia	0-1	0-0	0-0	0-1-1	2	0	0	0	1	0	12
Brandon Walter	2-3	0-0	1-1	1-0-1	1	5	0	0	0	2	6
Larry Davis	0-10	0-2	0-0	3-5-8	1	0	3	0	0	4	24
Team				1-1-2							
TOTALS	25-71	8-22	11-18	13-18-31	19	69	14	15	5	14	200

Notre Dame 47 48
Seton Hall 27 42
OFFICIALS: Tim Higgins, Mike Stuart, John Gaffney 69

TECHNICALS: None ATTENDANCE: 9,800

AT LENDANCE: 9, 500 Motes: Luke Harangody became the first player since Ryan Humphrey in 2001-02 to record four straight double-doubles and the first player to net 20-plus points in four consecutive games since Chris Thomas in 2003-04 ... Harangody also recorded his 12th double-double of the season ... Rob Kurz registered his seventh double-double and matched season-high with four blocked shots ... Kyle McAlamey scored in double figures for the 14th time ... Notre Dame shot 50.0 percent ro tetter for the seventh time and held an opponent to under 40.0 percent for the ninth time ... The Irish outrebounded an opponent for the 17th time in 21 games.

		04									
Notre Dame	FG-A	3-pt FG-A	FT-A	REB	PF	TP	Α	то	вк	ST	MIN
Rob Kurz	1-5	0-2	0-0	1-2-3	3	2	0	2	0	1	21
Luke Harangody	13-24	0-1	6-9	4-12-16	4	32	2	2	0	0	36
Tory Jackson	5-10	2-4	1-1	5-4-9	2	13	4	4	0	2	36
Kyl e McAlarney	4-14	2-7	2-2	0-2-2	1	12	4	2	0	1	38
Ryan Ayers	2-6	1-3	0-0	2-2-4	1	5	1	1	1	0	24
Jónathán Peoples	1-1	0-0	2-2	0-1-1	1	4	0	0	0	1	8
Zach Hillesland	2-5	0-0	0-0	0-6-6	2	4	4	1	0	0	21
Luke Zeller	2-8	2-7	0-0	1-1-2	3	6	1	0	0	0	16
Team				4-1-5							
TOTALS	30-73	7-24	11-14	17-31-48	17	78	16	12	1	5	200
FG%: 1st Half 16-315	16: 2nd Hal	f 14-42.	.333: Gar	ne .411: 3-P	T%: 1s	t Half	4-85	500: 2	nd Ha	alf 3-1	6188

.292; FT%: 1st Half 5-5, 1.000; 2nd Half 6-9, .667; Game .786; Deadball: 2.

		o pr										
Connecticut	FG-A	FG-A	FT-A	REB	PF	TP	Α	TO	BK	ST	MIN	
Jeff Adrien	5-15	0-0	3-4	6-3-9	2	13	1	2	0	0	35	
Stanley Robinson	4-9	1-3	0-0	3-2-5	0	9	2	2	0	0	17	
Hasheem Thabeet	2-8	0-0	0-1	3-7-10	3	4	0	1	6	0	35	
A.J. Price	10-19	4-10	2-4	0-3-3	1	26	9	1	0	2	39	
Craig Austrie	5-11	2-4	2-4	1-1-2	3	14	4	0	1	1	38	
Doug Wiggins	3-7	1-3	3-4	0-9-9	1	10	1	1	0	0	27	
Jonathan Mandeldove	0-0	0-0	0-0	0-0-0	0	0	0	0	0	0	1	
Gavin Edwards	3-4	0-0	2-2	2-1-3	0	8	0	1	1	0	8	
Team				0-1-1								
TOTALS	32-73	8-20	12-19	15-27-42	10	84	17	8	8	3	200	
FG%: 1st Half 17-41, .415	2nd Half	f 15-32,	.469; Gan	ne .438; 3-P	T%: 1s	t Half	5-12,	.417;	2nd F	Half 3	-8, .375;	Ga

Game .400; FT%: 1st Half 0-1, .000; 2nd Half 12-18, .667; Game .632; Deadball: 2.

SCORE BY PERIODS	1	2	F
Notre Dame	41	37	78
Connecticut	39	45	84

OFFICIALS: Mike Kitts, Brian O'Connell, Curtis Shaw

TECHNICALS: None ATTENDANCE: 10,167

Notes: Luke Harangody recorded the second 30-plus point effort of his career with a career-high 32 points and matched his personal best with 16 rebounds ... Tory Jackson matched his career best with nine rebounds ... Jackson scored in double figures for the sixth time ... Notre Dame played for just the second time at Gampel Pavilion (0-2) and lost to the Huskies for the eighth time in nine games played in the state of Connecticut (1-8 overall).

Notre Dame 86, Marquette 83 February 9, 2008 Joyce Center - Notre Dame, Ind.

		3-pt									
Marquette	FG-A	FG-A	FT-A	REB	PF	TP	Α	TO	BK	ST	MIN
Lazar Hayward	8-15	3-6	2-3	2-9-11	4	21	3	1	0	1	31
Ousmané Barro	1-9	0-0	0-0	3-9-12	4	2	0	3	2	0	22
Dominic James	10-16	3-6	0-0	1-0-1	1	23	6	1	1	1	32
Jerel McNeal	3-15	2-5	2-4	2-3-5	4	10	5	2	1	2	36
Wesley Matthews	2-3	0-0	0-0	0-1-1	1	4	3	2	Ò	1	30
Maurice Acker	0-0	0-0	0-0	0-0-0	Ò	Ó	Õ	0	Õ	Ò	2
Dan Fitzgerald	2-3	1-2	1-1	2-1-3	š	Š.	Ŏ	Ŏ	Ŏ	š.	12
David Cubillan	4-8	3-6	0-0	0-0-0	ž	11	ĭ	ň	ň	ň	20
Dwight Burke	2-2	0-0	0-0	0-0-0	2	4	'n	ň	ň	ň	8
Lawrence Blackledge	1-2	0-0	0-0	1-2-3	1	ż	ĭ	ň	ĭ	ň	7
Team	1 4	0 0	0 0	1-0-1	'	_	'	1	'	0	,
TOTALS	33-73	12-25	5-8	12-25-37	22	83	19	10	5	8	200

FG%: 1st Half 14-38, .368; 2nd Half 1935, .543; Game .452; 3-PT%: 1st Half 5-12, .417; 2nd Half 7-13, .538; Game .480; FT%: 1st Half 3-4, .750; 2nd Half 2-4, .500; Game .625; Deadball: 1.

		o-pi										
Notre Dame	FG-A	FG-A	FT-A	REB	PF	TP	Α	TO	BK	ST	MIN	
Rob Kurz	2-6	1-2	0-0	1-4-5	1	5	1	1	1	0	24	
Zach Hillesland	4-6	0-0	2-2	1-6-7	2	10	1	1	1	0	25	
Luke Harangody	4-12	0-1	10-13	3-8-11	2	18	3	4	0	1	36	
Tory Jackson	4-12	2-4	4-6	2-4-6	4	14	8	4	1	2	33	
Kyle McAlarney	5-11	2-6	0-1	0-0-0	2	12	2	1	0	0	33	
Jonathan Peoples	1-1	1-1	4-4	1-4-5	0	7	1	0	1	0	12	
Luke Zeller	3-6	2-4	3-4	2-2-4	1	11	0	1	0	0	14	
Ryan Ayers	3-6	2-5	1-1	0-1-1	0	9	1	1	0	1	23	
Team				3-1-4								
TOTALS	26-60	10-23	24-31	13-30-43	12	86	17	13	4	4	200	
IUIALS	20-00	10-23	24-31	13-30-43	12	80	. 17	13	4	4	200	

FG%: 1st Half 16-36 .444; 2nd Half 10-24 .417; Game .433; 3-PT%: 1st Half 5-12 .417; 2nd Half 5-11 .455; Game .435; FT% 1st Half 9-14 .643; 2nd Half 15-17 .882; Game .774; Deadball: 3.

SCORE BY PERIODS

1 2 F

2 47 Marquette

Marquette 36 47 83

Notre Dame 46 40 86

OFFICIALS: Ed Corbett, Reggie Greenwood, Frank Scagliotta
TECHNICALS: None
ATTENDANCE: 11,418

Notes: Luke Harangody registered a career-best fifth consecutive double-double (13 overall) and extended double-figure scoring streak to 20 straight games ... Notre Dame extended Joyce Center win streak to 34 games and 15 straight at home against BIG EAST risk matches the second best in school history ... Notre Dame had five players in double figures for the first time since February 20, 2007 vs. DePaul ... Tory Jackson scored in double figures for the sixth time, while Zach Hillesland reached double figures for the fourth time.

Notre Dame 71, Rutgers 68 Game 24 February 17, 2008 Louis Brown Athletic Center - Piscataway, N.J.

		3-pt									
Notre Dame	FG-A	FG-A	FT-A	REB	PF	TP	Α	TO	BK	ST	MIN
Rob Kurz	4-11	1-4	2-2	3-11-14	1	11	0	2	3	0	36
Luke Harangody	5-16	0-0	0-1	3-5-8	4	10	2	2	2	1	27
Tory Jackson	7-13	1-1	2-5	2-6-8	3	17	10	4	0	2	37
Kyl e McAlarney	5-12	4-7	2-2	1-1-2	0	16	3	1	0	0	38
Ryan Ayers	3-4	1-2	0-0	1-3-4	2	7	0	1	1	0	28
Jónathán Peoples	1-2	0-1	0-0	0-0-0	2	2	0	1	0	0	7
Zach Hillesland	2-6	0-0	1-2	3-3-6	1	5	0	1	1	1	19
Luke Zeller	1-3	1-2	0-0	1-0-1	2	3	0	0	0	0	8
Team				3-3-6							
TOTALS	28-67	8-17	7-12	17-32-49	15	71	15	12	7	4	200

FG%: 1st Half 17-34, .500; 2nd Half 11-33, .333; Game .418; 3-PT%: 1st Half 5-11, .455; 2nd Half 3-6, .500; Game .471; FT%: 1st Half 3-4, .750; 2nd Half 4-8, .500; Game .583; Deadball: 3.

		3-pt										
Rutgers	FG-A	FG-A	FT-A	REB	PF	TP	Α	TO	BK	ST	MIN	
JR Inman	6-15	2-5	0-0	2-4-6	3	14	0	0	2	0	34	
Jaron Griffin	1-2	0-1	0-0	0-2-2	0	2	1	2	0	0	10	
Hamady Ndiaye	1-7	0-0	0-0	0-2-2	2	2	0	0	1	1	15	
Anthony Farmer	5-11	3-6	3-5	0-3-3	1	16	4	0	0	1	36	
Mike Coburn	3-6	1-2	2-2	1-2-3	2	9	2	0	0	2	28	
Corev Chandler	3-11	1-6	1-2	1-5-6	2	8	3	2	0	1	23	
Earl Pettis	3-6	1-2	0-0	4-3-7	2	7	2	3	1	0	29	
Byron Joynes	2-7	0-0	1-3	4-2-6	2	5	1	1	2	1	17	
Jústin Sofman	2-4	1-3	0-0	0-0-0	0	5	0	1	0	0	8	
Team				2-1-3								
TOTALS	26-69	9-25	7-12	14-24-38	14	68	13	9	6	6	200	

FG%: 1st Half 13-35, .371; 2nd Half 13-34, .382; Game .377; 3-PT%: 1st Half 6-16, .375; 2nd Half 3-9, .333; Game .360; FT%: 1st Half 2-4, .500; 2nd Half 5-8, .625; Game .583; Deadball: 1.

Notre Dame Rutgers 34 34
OFFICIALS: Ed Corbett, Jamie Luckie and Pat Driscoll 68

TECHNICALS: None ATTENDANCE: 7,431

Notes: Rob Kurz recorded his eighth double-double of the season with 11 points and a career-high 14 boards ... Tory Jackson led the Irish in scoring for the first time in his career with his second career double-double with a season-high 17 points and 10 assists ... Luke Harangody extended his double-figure scoring streak to 22 games ... Notre Dame won at Rutgers for the second consecutive year ... The win was the third in four BIG EAST road contests.





Notre Dame 82, Pittsburgh 70 February 21, 2008 Joyce Center - Notre Dame, Ind. Game 25

Game 26

Louisville 90, Notre Dame 85 February 28, 2008 Freedom Hall — Louisville, Ky.

Game 27

		3-pt									
Pittsburgh	FG-A	FG-A	FT-A	REB	PF	TP	Α	TO	BK	ST	MIN
Gilbert Brown	3-6	0-3	2-2	1-4-5	2	8	2	0	0	0	30
Sam Young	7-15	3-6	3-4	0-8-8	1	20	1	2	0	1	36
DeJuan Blair	6-11	0-0	2-7	8-5-13	3	14	0	1	3	0	29
Keith Benjamin	6-10	3-6	0-0	1-0-1	3	15	1	0	0	1	30
Ronald Rámon	0-8	0-6	0-0	1-0-1	2	0	2	1	0	0	32
Levance Fields	4-10	1-4	1-1	2-1-3	5	10	5	3	0	0	25
Tyrell Biggs	0-4	0-0	2-2	1-2-3	1	2	0	1	1	0	11
Brad Wanamaker	0-0	0-0	1-2	0-0-0	0	1	0	1	0	0	5
Gary McGhee	0-1	0-0	0-0	0-1-1	1	0	0	0	0	0	2
Team				1-1-2							
TOTALS	26-65	7-25	11-18	15-22-37	18	70	11	9	4	2	200
FG%: 1st Half 14-33	424: 2nd Half	12-32	375: Gan	ne 400: 3-P	T%: 1s	t Half	5-13	385	2nd F	lalf 2	-12 167

Game .280; FT%: 1st Half 2-5, .400; 2nd Half 9-13, .692; Game .611; Deadball: 3.

		3-pt									
Notre Dame	FG-A	FG-A	FT-A	REB	PF	TP	Α	TO	BK	ST	MIN
Rob Kurz	5-11	2-4	2-2	0-5-5	4	14	1	1	1	0	29
Zach Hillesland	2-6	0-0	0-0	2-4-6	4	4	3	1	1	0	27
Luke Harangody	8-19	0-0	7-8	3-9-12	2	23	1	3	0	2	31
Tory Jackson	6-11	1-3	3-4	6-7-13	0	16	5	0	1	3	37
Kyl e McAlarney	4-12	3-10	4-4	0-2-2	1	15	1	1	0	0	36
Jonathan Peoples	1-1	1-1	0-0	0-0-0	1	3	0	1	0	0	6
Luke Zeller	1-4	0-3	0-0	1-0-1	1	2	0	0	0	0	12
Ryan Ayers	1-3	1-3	2-2	1-1-2	2	5	3	0	0	0	22
Team				4-0-4							
TOTALS	28-67	8-24	18-20	17-28-45	15	82	14	7	3	5	200

FG%: 1st Half 12-34, .353; 2nd Half 16-33, .485; Game .418; 3-PT%: 1st Half 2-12, .167; 2nd Half 6-12, .500; Game .333; FT%: 1st Half 4-4, 1.000; 2nd Half 14-16, .875; Game .900; Deadball: 2.

SCORE BY PERIODS	1	2	F
Pittsburgh	35	35	70
Notre Dame	30	52	82

OFFICIALS: Tim Higgins, John Cahill, Michael Stephens

TECHNICALS: None ATTENDANCE: 11,418

Notes: Notre Dame ran its Joyce Center home win streak to 35 games ... The Irish also won their 16th consecutive BIG EAST game at home (equals the second-best mark all-time) ... Notre Dame reached the 20-win mark for the second straight year and fifth time during head coach Mike Brey's tenurum ... The Irish also posted their second straight 10-win BIG EAST season and fifth in the last eight seasons. ... Tory Jackson recorded his second straight double-double and third of his career ... Jacksons is 13 rebounds marked a career-high ... Luke Harangody registered his 15th double-double and 10th in BIG EAST play ... He also extended his double-figure scoring streak to 23 straight contests and netted 20-plus points for the 14th time ... Notre Dame snapped a five-game losing streak to Pittsburgh and the win was the first for the Irish since a 66-64 victory on February 9, 2003.

		3-pt									
Notre Dame	FG-A	FG-A	FT-A	REB	PF	TP	Α	TO	BK	ST	MIN
Rob Kurz	3-9	1-5	2-2	2-6-8	5	9	5	0	0	1	32
Zach Hillesland	2-4	1-1	2-2	1-4-5	3	7	4	1	0	0	18
Luke Harangody	16-28	3-4	5-7	5-7-12	4	40	4	2	2	2	32
Tory Jackson	1-7	1-4	0-0	3-0-3	4	3	5	5	0	1	30
Kyl e McAlamey	3-14	1-8	0-0	0-2-2	2	7	3	5	0	0	39
Jónathan Peoples	0-0	0-0	2-2	1-2-3	1	2	3	3	0	0	15
Luke Zeller ·	0-1	0-1	0-0	0-0-0	2	0	0	0	0	0	7
Ryan Ayers	6-9	5-6	0-0	2-3-5	2	17	1	0	1	1	27
Team				2-0-2							
TOTALS	31-72	12-29	11-13	16-24-40	23	85	25	16	3	5	200

FG%: 1st Half 12-36, .333; 2nd Half 19-36, .528; Game .431; 3-PT%: 1st Half 1-9, .111; 2nd Half 11-20, .550; Game .414; FT%: 1st Half 2-2, 1.000; 2nd Half 9-11, .818; Game .846; Deadball: 2.

		ა-pt										
Louisville	FG-A	FG-A	FT-A	REB	PF	TP	Α	TO	BK	ST	MIN	
Terrence Williams	5-10	2-3	2-3	0-5-5	4	14	4	2	0	1	33	
Earl Clark	5-6	0-0	4-6	3-6-9	2	14	0	4	0	1	24	
David Padgett	10-14	0-0	6-8	2-4-6	1	26	4	0	1	0	28	
Andre McGee	3-5	2-4	2-4	0-2-2	1	10	1	1	0	3	25	
Jerry Smith	3-6	2-5	0-1	0-2-2	0	8	0	1	0	2	30	
Preston Knowles	0-0	0-0	0-0	0-1-1	1	0	0	0	0	0	5	
Juan Palacios	1-3	0-0	2-4	1-4-5	2	4	1	2	0	2	16	
Edgar Sosa	2-7	2-5	4-6	0-0-0	1	10	4	1	0	1	27	
Derrick Caracter	2-7	0-0	0-0	1-1-2	1	4	1	2	1	2	12	
Team				1-0-1								
TOTALS	31-58	8-17	20-32	8-25-33	13	90	15	13	2	12	200	

FG%: 1st Half 17-31, .548; 2nd Half 14-27, .519; Game .534; 3-PT%: 1st Half 7-12, .583; 2nd Half 1-5, .200; Game .471; FT%: 1st Half 1-1, 1.000; 2nd Half 19-31, .613; Game .625; Deadball: 7.

SCORE BY PERIODS	1	2	F
Notre Dame	27	58	85
Louisville	42	48	90

OFFICIALS: Bob Donato, Mike Stuart, Joe Lindsay TECHNICALS: Notre Dame - Team, Louisville - None ATTENDANCE: 19,881

Notes: Luke Harangody's recorded the first 40-point performance for an Irish player in a BIG EAST game and the first for a Notre Dame since Monty Williams scored 42 vs. Valparaiso on Nov. 29, 1993 ... Harangody registered is 17 double-double and extended his double-figure scoring streak to 25 games ... Notre Dame lost for the seventh straight time at Freedom Hall ... The Irish dished off 20-plus assists for the 11th time ... Ryan Ayers's 17 points and five three-pointers were a career-high.

Notre Dame 94, Syracuse 87 February 24, 2008 Joyce Center - Notre Dame, Ind.

Svracuse	FG-A	3-pt FG-A	FT-A	REB	PF	TP	Α	то	вк	ST	MIN
Syracuse Donte' Green	2-7	1-4	0-0	0-7-7	5	5	2	2	0	2	29
Paul Harris	7-18	1-2	7-8	5-7-12	4	22	3	2	Õ	3	40
Kristof Ongenaet	4-11	1-3	2-2	3-3-6	3	11	3	1	Õ	Õ	24
Arinze Onuaku	9-17	0-0	1-3	8-4-12	5	19	1	2	3	0	30
Jonny Flynn	6-21	3-11	2-2	3-1-4	3	17	6	1	1	0	40
Rick Jackson	1-1	0-0	3-6	2-2-4	3	5	2	2	1	1	14
Scoop Jardine	4-7	0-0	0-0	0-2-2	1	8	3	1	0	0	23
Team				3-1-4							
TOTALS	33-82	6-20	15-21	24-27-51	24	87	20	11	5	6	200

FG%: 1st Half 12-33, .364; 2nd Half 21-49, .429; Game .402; 3-PT%: 1st Half 2-11, .182; 2nd Half4-9, .444; Game .300; FT%: 1st Half 10-12, .833; 2nd Half 5-9, .556; Game .714; Deadball: 2.

		3-pt									
Notre Dame	FG-A	FG-A	FT-A	REB	PF	TP	Α	TO	BK	ST	MIN
Rob Kurz	3-8	2-4	7-10	0-2-2	3	15	2	3	2	1	30
Zach Hillesland	3-3	0-0	0-0	2-2-4	3	6	6	1	3	1	24
Luke Harangody	6-13	0-0	2-5	2-12-14	3	14	0	3	1	0	31
Tory Jackson	2-3	1-1	5-8	0-2-2	2	10	2	2	0	2	31
Kyle McAlarney	9-13	9-11	3-3	0-3-3	0	30	4	2	1	1	38
Tyrone Nash	0-0	0-0	0-0	0-0-0	0	0	0	0	0	0	0+
Jónathan Peoples	3-3	1-1	0-1	0-0-0	1	7	1	1	0	0	11
Luke Zeller '	1-3	0-2	0-0	0-1-1	2	2	2	0	0	0	9
Ryan Ayers	2-7	1-6	5-6	0-6-6	2	10	4	1	1	2	26
Team				0-1-1							
TOTALS	29-53	14-25	22-33	4-29-33	16	94	21	13	8	7	200
FG%: 1st Half 16-27, .59	3; 2nd Ha	If 13-26, .	.500; Gar	ne .547; 3-P	T%: 1s	t Half	8-14,	.571;	2nd F	lalf 6	-11, .545
Game .560; FT%: 1st Ha											
,	,										

SCORE BY PERIODS 51 87 Syracuse 36 Notre Dame 46 48 94

OFFICIALS: Ed Hightower, J.D. Collins, Jamie Luckie

TFCHNICALS: None ATTENDANCE: 11,418

ATTENDANCE: 11,418

Notes: Notre Dame defeated Syracuse for the third straight time ... The last time an Irish team beat Syracuse in three straight outings was from 1932-42 with a seven-game win streak ... Kyle McAlarney set a Notre Dame school record with nine three-pointers ... McAlarney notched his third 30-point outing of the season ... Notre Dame scored 90-plus points for the sixth time this season and fourth time in BIG EAST play ... Notre Dame won its 36th consecutive game at the Joyce Center and 17th consecutive BIG EAST home game ... Tory Jackson scored in double figures for the fifth straight game, matching a career best ... Zach Hillesland blocked a career-high three shots and had a season-high six assists ... Luke Harangody registered his 16th double-double ... Notre Dame dished off 20-plus assists for the 10th time.

Notre Dame 98, DePaul 91 March 2, 2008	Game 28
Allstate Arena — Rosemont, III.	

		3-pt										
Notre Dame	FG-A	FG-A	FT-A	REB	PF	TP	Α	TO	BK	ST	MIN	
Rob Kurz	8-14	4-5	1-2	2-5-7	4	21	2	3	3	0	33	
Zach Hillesland	4-5	0-0	1-2	0-3-3	2	9	7	2	1	2	26	
Luke Harangody	11-18	0-1	2-3	4-5-9	2	24	2	0	3	0	26	
Tory Jackson	4-8	0-0	1-2	1-5-6	3	9	5	1	0	1	34	
Kyl e McAlarney	3-10	3-8	4-5	0-4-4	2	13	5	1	0	1	37	
Jónathan Peoples	0-3	0-2	0-0	3-0-3	0	0	5	0	0	0	10	
Luke Zeller '	5-6	3-4	0-0	2-0-2	0	13	0	0	0	0	10	
Ryan Ayers	3-4	3-3	0-0	0-0-0	2	9	1	0	0	1	24	
Team				1-0-1								
TOTALS	38-68	13-23	9-14	13-22-35	15	98	27	7	7	5	200	

FG%: 1st Half 20-38, .526; 2nd Half 18-30, .600; Game .559; 3-PT%: 1st Half 6-14, .429; 2nd Half 7-9, .778; Game .565; FT%: 1st Half 1-2, .500; 2nd Half 8-12, .667; Game .643; Deadball: 2.

		J-pt										
DePaul	FG-A	FG-A	FT-A	REB	PF	TP	Α	TO	BK	ST	MIN	
Dar Tucker	10-18	6-9	2-2	3-4-7	0	28	2	0	0	0	34	
Karron Clarke	0-4	0-4	1-2	1-2-3	2	1	0	0	1	0	20	
Wesley Green	4-7	0-1	0-0	1-2-3	2	8	0	1	2	0	15	
Draelon Burns	2-10	1-4	4-4	1-2-3	3	9	0	3	1	1	31	
Cliff Clinkscales	0-2	0-0	0-0	2-2-4	0	0	8	1	0	0	28	
Jabari Currie	4-7	0-1	2-4	1-2-3	3	10	4	0	0	0	17	
Mac Koshwal	8-13	0-0	7-9	4-6-10	2	23	0	0	0	3	25	
Will Walker	5-9	1-3	0-0	0-1-1	3	11	1	0	0	1	24	
Matija Poscic	0-1	0-0	1-2	1-0-1	0	1	0	1	1	0	6	
Team				5-1-6				1				
TOTALS	33-71	8-22	17-23	19-22-41	15	91	15	7	5	5	200	

FG%: 1st Half 13-35, .371; 2nd Half 20-36, .556; Game .465; 3-PT%: 1st Half 3-12, .250; 2nd Half 5-10, .500; Game .364; FT%: 1st Half 2-2, 1.000; 2nd Half 15-21, .714; Game .739; Deadball: 3.

SCORE BY PERIODS	1	2	F
Notre Dame	47	51	98
DePaul	31	60	91

OFFICIALS: John Cahill, Karl Hess, Brian O'Connell

TECHNICALS: None ATTENDANCE: 16.934

Notes: Notre Dame won a school record 12th BIG EAST regular-season game ... The Irish defeated DePaul for the third straight time and won at Allstate Arena for the first time since an 82-69 victory on Decmeber 14, 2003 ... The Irish topped 90-plus points for the seventh time and shot 50.0 percent or better for the ninth time ... Rob Kurz' 21 points marked his third 20-plus point outing ... Zach Hillesland's seven assists were a season-high .. Notre Dame dished off 20-plus assists for the 12th time ... Jonathan Peoples' five assists were a career-high.



Notre Dame 68, St. John's 55 March 5, 2008

Game 29

Joyce Center - Notre Dame, Ind.

		3-pt										
St. John's	FG-A	FG-A	FT-A	REB	PF	TP	Α	TO	BK	ST	MIN	
Anthony Mason Jr.	5-16	4-8	2-2	0-2-2	1	16	0	3	0	1	33	
Dele Coker	1-2	0-0	0-0	1-4-5	5	2	0	2	1	0	14	
Justin Burrell	4-9	0-0	0-0	2-3-5	3	8	2	1	0	1	31	
Eugene Lawrence	3-7	0-3	0-0	1-2-3	0	6	4	3	0	1	30	
D.J. Kennedy	5-6	1-2	0-0	3-4-7	1	11	1	0	1	0	28	
Malik Boothe	1-5	0-2	1-2	1-2-3	0	3	4	1	0	0	13	
Larry Wright	1-3	0-2	0-0	0-0-0	1	2	0	0	0	1	10	
Tomas Jasiulionis	0-0	0-0	0-0	1-1-2	2	0	0	1	0	0	14	
Sean Evans	1-3	0-0	0-0	0-2-2	1	2	0	1	0	0	14	
Paris Horne	2-5	0-1	1-2	0-2-2	2	5	1	0	2	1	19	
Team	_			0-0-0								
TOTALS	23-56	5-18	4-6	9-22-31	16	55	12	12	4	5	200	

FG%: 1st Half 10-30, .333; 2nd Half 13-26, .500; Game .411; 3-PT%: 1st Half 1-10, .100; 2nd Half 4-8, .500; Game .278; FT%: 1st Half 0-0, .000; 2nd Half 4-6, .667; Game .667; Deadball: 2.

		3-pt									
Notre Dame	FG-A	FG-A	FT-A	REB	PF	TP	Α	TO	BK	ST	MIN
Rob Kurz	6-10	1-4	2-3	0-4-4	3	15	0	4	0	1	34
Zach Hillesland	2-5	0-0	2-3	0-2-2	4	6	6	1	0	2	30
Luke Harangody	9-12	0-0	2-3	1-5-6	1	20	0	3	1	0	27
Tory Jackson	2-6	0-0	0-0	1-4-5	0	4	8	4	1	1	34
Kylé McAlarney	5-9	3-5	0-0	0-2-2	1	13	2	1	0	1	36
Jonathan Peoples	0-1	0-1	0-0	0-1-1	1	0	3	0	0	0	10
Luke Zeller ·	2-3	1-1	0-0	1-3-4	0	5	0	0	0	0	11
Ryan Ayers	2-6	0-3	1-1	0-1-1	2	5	0	0	0	0	18
Team				2-2-4							
TOTALS	28-52	5-14	7-10	5-24-29	12	68	19	13	2	5	200
EOU/ - 4-111-16 4 4 00	000.0-111-1		100.0	F20. 2 D		T		າາາ. າ			400.

FG%: 1st Half 14-23, .609; 2nd Half 14-29, .483; Game .538; 3-PT%: 1st Half 3-9, .333; 2nd Half 2-5, .400; Game .357; FT%: 1st Half 2-3, .667; 2nd Half 5-7, .714; Game .700; Deadball: 0.

SCORE BY PERIODS	1	2	F
St. John's	21	34	55
Notre Dame	33	35	68

OFFICIALS: Ed Corbett, Jim Haney, Glenn Mayborg TECHNICALS: None ATTENDANCE: 11,418

Notes: Notre Dame ended the regular season with its second straight undefeated season at home and ran its Joyce Center home win streak to 37 straight, including 18 straight against BIG EAST opponents... The Irish became the first school in BIG EAST history to finish undefeated at home in back-to-back campaigns... It also marked the first time that it has happened in the 40-year history of Notre Dame playing at the Joyce Center... Luke Harangody registered his 17th outing with 20-plus points... Notre Dame shot better than 50.0 percent for the 10th time this season ... Notre Dame won its 23rd game marking the second straight year that the Irish have won 23 games during the regular season.

Notre Dame 67, South Florida 60 March 8, 2008

Game 30

Sun Dome — Tampa, Fla.

		3-pt									
Notre Dame	FG-A	FG-A	FT-A	REB	PF	TP	Α	TO	BK	ST	MIN
Rob Kurz	6-8	1-2	1-1	1-4-5	5	14	1	1	0	0	19
Zach Hillesland	4-7	0-0	2-6	1-6-7	2	10	3	2	0	0	28
Luke Harangody	9-13	0-0	3-4	2-7-9	2	21	2	2	2	0	33
Tory Jackson	2-8	1-2	0-1	0-4-4	1	5	5	1	1	1	38
Kyl e McAlarney	3-6	2-5	2-2	0-3-3	0	10	4	2	0	1	30
Tyrone Nash	0-0	0-0	0-0	0-0-0	0	0	0	0	0	0	1
Jonathan Peoples	0-0	0-0	0-0	0-0-0	0	0	0	0	0	0	11
Luke Zeller '	1-5	0-3	0-0	1-1-2	2	2	1	0	0	0	16
Ryan Ayers	1-4	1-4	2-2	0-1-1	2	5	3	0	0	1	24
Team				0-2-2							
TOTALS	26-51	5-16	10-16	5-28-33	14	67	19	8	3	3	200
FG%: 1st Half 16-31	516: 2nd Hal	f 10-20	500: Gan	ne 510·3-P	T% 1c	t Half	3_11	273.	2nd F	lalf 2.	5 400·

FG%: 1st Half 16-31, .516; 2nd Half 10-20, .500; Game .510; 3-P1%: 1st Half .313; FT%: 1st Half 1-1, 1.000; 2nd Half 9-15, .600; Game .625; Deadball: 1.

FG-A	FG-A	FT-A	REB	PF	TP	Α	TO	BK	ST	MIN
6-9	0-0	0-0	4-5-9	3	12	0	0	0	0	24
3-12	0-0	5-8	3-6-9	1		3	4	0	0	36
9-24	1-9	1-1	2-5-7	4	20	1	1	0	2	44
2-5	0-2	0-0	2-0-2	1	4	6	0	0	0	26
4-10	2-5	1-1	0-6-6	3	11	5	2	0	0	34
0-0	0-0	0-0	0-0-0	0	0	0	0	0	0	0+
0-0	0-0	0-0	1-1-2	0	0	0	1	0	0	5
0-0	0-0	0-0	0-0-0	0	0	0	0	0	0	1
0-2	0-1	0-0	0-2-2	3	0	1	0	1	0	16
1-3	0-2	0-1	1-0-1	1	2	1	0	0	1	13
0-0	0-0	0-0	0-0-0	0	0	0	0	0	0	1
			2-0-2				1			
25-65	3-19	7-11	15-25-40	16	60	17	8	1	3	200
	6-9 3-12 9-24 2-5 4-10 0-0 0-0 0-0 0-2 1-3 0-0	FG-A FG-A 6-9 0-0 3-12 0-0 9-24 1-9 2-5 0-2 4-10 2-5 0-0 0-0 0-0 0-0 0-2 0-1 1-3 0-2 0-0	FG-A FG-A FT-A 6-9 0-0 0-0 3-12 0-0 5-8 9-24 1-9 1-1 2-5 0-2 0-0 4-10 2-5 1-1 0-0 0-0 0-0 0-0 0-0 0-0 0-0 0-0 0-0 0-2 0-1 0-0 0-0 0-0 0-0 0-1-3 0-2 0-1 0-0 0-0 0-0	FG-A FG-A FT-A REB 6-9 0-0 0-0 4-5-9 3-12 0-0 5-8 3-6-9 9-24 1-9 1-1 2-5-7 2-5 0-2 0-0 2-0-2 4-10 2-5 1-1 0-6-6 0-0 0-0 0-0 0-0-0 0-0 0-0 0-0 0-0-0 0-0 0-0 0-0 0-0-0 0-2 0-1 0-0 0-2-2 1-3 0-2 0-1 1-0-1 0-0 0-0 0-0 0-0 0-0 0-0 0-0 0-0	FG-A FG-A FT-A REB PF 6-9 0-0 0-0 4-5-9 3 3-12 0-0 5-8 3-6-9 1 9-24 1-9 1-1 2-5-7 4 2-5 0-2 0-0 2-0-2 1 4-10 2-5 1-1 0-6-6 3 0-0 0-0 0-0 0-0-0 0 0-0 0-0 0-0 0-0-0 0 0-0 0-0 0-0 0-0-0 0 0-2 0-1 0-0 0-2-2 3 1-3 0-2 0-1 1-0-1 1 0-0 0-0 0-0 0-0-0 0	FG-A FG-A FT-A REB PF TP 6-9 0-0 0-0 4-5-9 3 12 3-12 0-0 5-8 3-6-9 1 11 9-24 1-9 1-1 2-5-7 4 20 2-5 0-2 0-0 2-0-2 1 4 4-10 2-5 1-1 0-6-6 3 11 0-0 0-0 0-0 0-0-0 0 0 0 0-0 0-0 0-0 0-0-0 0 0 0 0 0-0 0-0 0-0 0-0-0 0 0 0 0 0 0-0 0-0 0-0 0-0-0 0	6.9 0.0 0.0 4.5.9 3 12 0 3-12 0.0 5.8 36.9 1 11 3 1 2 0 1 11 3 1 2 0 1 12.5 4 20 1 2.5 1 2.5 0.2 0.0 2.0-2 1 4 6 4.10 2.5 1.1 0.6-6 3 11 5 0.0 0.0 0.0 0.0 0	FG-A FG-A FT-A REB PF TP A TO 6-9 0-0 0-0 4-5-9 3 12 0 0 3-12 0-0 5-8 3-6-9 1 11 3 4 9-24 1-9 1-1 2-5-7 4 20 1 1 2-5 0-2 0-0 2-0-2 1 4 6 0 4-10 2-5 1-1 0-6-6 3 11 5 2 0-0 0-0 0-0 0-0-0 0 0 0 0 0 0-0 0-0 0-0 0-0-0 0	FG-A FG-A FT-A REB PF TP A TO BK 6-9 0-0 0-0 4-5-9 3 12 0<	FG-A FG-A FT-A REB PF TP A TO BK ST 6-9 0-0 0-0 4-5-9 3 12 0

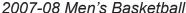
FG%: 1st Half 11-32, .344; 2nd Half 14-33, .424; Game .385; 3-PT%: 1st Half 2-10, .200; 2nd Half 1-9, .111; Game .158; FT%: 1st Half 3-5, .600; 2nd Half 4-6, .667; Game .636; Deadball: 1.

SCORE BY PERIODS	1	2	F
Notre Dame	36	31	67
South Florida	27	33	60

OFFICIALS: Jim Burr, Earl Walton, Bill Laubenstein TECHNICALS: None

TECHNICALS: None
ATTENDANCE: 7,875
Notes: Notre Dame finished tied for second in the final BIG EAST Conference regular-season standings ... The 24 wins by the Irish were the most during the regular season since the 1973-74 campaign ... Notre Dame shot 50.0 percent or better from the field for the 10th time ... Luke Harangody registered his 18th game with 20-plus points.







2007-08 Game-By-Game Statistics

	Overall		3-Point										
Opponent	FG-A	Pct.	FG-A	Pct.	FT-A	Pct.	O-D-Tot.	PF	Α	TO	В	S	Pts
Long Island	18-65	.277	6-24	.250	8-9	.889	13-24-37	12	13	12	4	3	50
Notre Dame	35-68	.515	7-17	.412	5-9	.556	13-35-48	12	28	11	9	7	82
Monmouth	13-49	.265	3-20	.150	4-5	.800	4-14-18	16	6	16	2	7	33
Notre Dame	29-57	.509	10-23	.432	8-13	.615	15-31-46	10	15	15	4	6	76
Baylor	24-58	.414	8-22	.364	12-20	.600	15-26-41	21	11	15	4	8	68
Notre Dame	20-59	.339	7-19	.368	17-23	.739	16-22-38	21	10	10	0	6	64
Georgia Tech	27-57	.474	10-17	.588	6-11	.546	10-23-33	26	17	20	1	8	70
Notre Dame	22-54	.407	5-16	.313	20-29	.690	13-19-32	16	14	19	5	<u>11</u>	69
Youngstown State	29-70	.414	11-21	.524	6-14	.429	12-22-34	21	20	12	0	7	75 07
Notre Dame	32-58	.552	7-17	.412	16-24	.667	11-33-44	14	24	17	<u>5</u>	7	87
Colgate	21-51	.412	8-17	.471	13-17	.766	8-20-28	14	13	17	7	3	63
Notre Dame	32-69 25-52	<u>.464</u> .481	13-28 7-15	<u>.464</u> .467	<u>17-19</u> 8-13	<u>.895</u> .615	18-24-42 11-15-26	<u>16</u> 15	<u>25</u> 15	<u>8</u> 9	<u>3</u>	<u>10</u> 1	94 65
Eastern Michigan		.401 .563				.706		12	18		4		76
Notre Dame Kansas State	<u>27-48</u> 25-64	.391	10-16 3-20	<u>.625</u> .150	<u>12-17</u> 6-9	.667	9-19-28 15-26-41	14	10	9 17	4 5	<u>2</u> 6	
Notre Dame	28-72	.389	5-20 5-19	.263	7-10	.700	15-25-44	11	12	15	3	9	68
Northern Illinois	23-67	.343	7-25	.280	9-17	.529	10-17-27	22	15	13	<u></u>	9	62
Notre Dame	36-58	.621	14-25	.560	22-35	.629	11-41-52	16	27	11	3	6	108
San Francisco	30-68	.441	6-19	.316	10-13	.769	10-25-35	24	15	14	1	7	76
Notre Dame	27-59	.458	7-17	.412	23-32	.719	11-30-41	12	19	14	2	12	84
Brown	17-52	.327	11-23	.478	9-16	.563	6-19-25	16	13	9	3	4	54
Notre Dame	30-70	429	13-32	.406	14-17	.824	22-32-54	17	23	7	3	6	87
North Florida	23-64	.359	7-17	.412	5-9	.556	11-27-38	20	15	17	2	6	58
Notre Dame	25-57	439	7-23	.304	20-27	.741	8-33-41	19	24	12	6	8	77
West Virginia	22-69	.319	5-25	.200	7-11	.636	15-18-33	19	9	9	4	6	56
Notre Dame	24-50	.480	5-12	.417	16-21	.762	12-34-46	11	16	20	3	3	69
Connecticut	27-69	.391	2-17	.118	11-17	.647	14-30-44	16	14	13	12	10	67
Notre Dame	27-73	.370	9-17	.529	10-11	.909	17-31-48	17	18	14	5	7	73
Marquette	34-73	.466	12-24	.500	12-15	.800	13-23-36	23	23	13	4	17	92
Notre Dame	23-58	.397	4-19	.211	16-25	.640	19-27-46	14	13	24	4	6	66
Cincinnati	30-75	.400	6-29	.207	8-11	.727	18-18-36	26	21	16	0	7	74
Notre Dame	24-51	.471	9-17	.529	34-42	.810	11-29-40	15	18	15	1	5	91
Georgetown	28-53	.528	8-20	.400	20-29	.690	8-26-34	20	19	13	4	6	84
Notre Dame	20-61	.328	7-25	.280	18-22	.818	17-25-42	21	10	13	1	7	65
Villanova	32-72	.444	7-21	.333	9-12	.750	14-26-40	29	19	14	2	8	80
Notre Dame	27-53	.509	9-19	.474	27-38	.711	9-29-38	16	20	15	1	7	90
Providence	30-73	.411	8-33	.242	6-16	.375	22-26-48	22	18	15	4	2	74
Notre Dame	27-61	.443	<u>5-16</u>	.313	22-27	.815	11-27-38	17	21	13	4	8	81
DePaul	34-70	.486	11-23	.478	1-3	.333	12-24-36	16	21	12	4	3	80
Notre Dame	32-75	.427	8-22	.364	17-20	.850	21-25-46	8	22	8	4	6	89
Seton Hall	25-71	.352	8-22	.364	11-18	.611	13-18-31	19	14	15	5	14	69
Notre Dame	35-64	.547	9-19	.474	16-23	.696	13-36-49	13	19	18	6	9	95
Marquette	33-73	.452	12-25	.480	5-8	.625	12-25-37	22	19	10	5	8	83
Notre Dame	26-60 22.72	.433 .438	10-23 8-20	.435	24-31 12-19	.774 .632	13-30-43 15-27-42	12 10	<u>17</u> 17	<u>13</u> 8	<u>4</u> 8	<u>4</u> 3	<u>86</u> 84
Connecticut	32-73 30-73	.430 .411	0-20 7-24	.400 .292	12-19 11-14	.032 .786	15-27-42 17-31-48		16	o 12	0 1	5 5	78
Notre Dame Rutgers	26-69	.377	9-25	.360	7-12	.583	17-31-40 14-24-38	<u>17</u> 14	13	9	6	<u>5</u> 6	68
Notre Dame	28-67	.377 .418	9-25 8-17	.300 .471	7-12 7-12	.583	17-32-49	15	15	9 12	7	4	71
Pittsburgh	26-65	.400	7-25	.280	11-18	.611	15-22-37	18	11	9	4	2	70
Notre Dame	28-67	.418	8-24	.333	18-20	.900	17-28-45	15	14	7	3	5	82
Syracuse	33-82	.402	6-20	.300	15-21	.714	24-27-51	24	20	11	<u>5</u>	6	87
Notre Dame	29-53	.547	14-25	.560	22-33	.667	4-29-33	16	21	13	8	7	94
Louisville	31-58	.534	8-17	.471	20-32	.625	8-25-33	13	15	13	2	12	90
Notre Dame	31-72	.431	12-29	.414	11-13	.846	16-24-40	23	25	16	3	5	85
DePaul	33-71	.465	8-22	.364	17-23	.739	19-22-41	15	15	7	<u>5</u>	<u>5</u>	91
Notre Dame	38-68	.559	13-23	.565	9-14	.643	13-22-41	15	27	7	7	5	98
St. John's	23-56	.411	5-18	.278	4-6	.667	9-22-31	16	12	12	4	5	55
Notre Dame	28-52	.538	5-14	.357	7-10	.700	5-24-29	12	19	13	2	5	68
South Florida	25-65	.385	3-19	.158	7-11	.636	15-25-40	16	17	8	1	3	60
Notre Dame	26-51	.510	5-16	.313	10-16	.625	5-28-33	14	19	8	3	3	67



2007-08 Notre Dame Men's Basketball Notre Dame Season Box Score (as of Mar 09, 2008) All games

RECORD:	OVERALL	HOME	AWAY	NEUTRAL
ALL GAMES	(24-6)	(17-0)	(5-4)	(2-2)
CONFERENCE	(14-4)	(9-0)	(5-4)	(0-0)
NON-CONFERENCE	(10-2)	(8-0)	(0-0)	(2-2)

				1																
					3-PT				•		UNDS-				_					_
## Player			vg FG-FG	A Pct	3FG-FGA	Pct	FT-FTA	Pct	Off	Dei	Tot	Avg	PF	FO	A	то	BIK	StI	Pts	Avg
44 HARANGODY, Luke			0 242-470	.517	3-8	275	142-185	.768	102	207	21 0	10.3	 75	1		67	28	25	621	21.0
Conference-Only					3-8		106-138			137		11.3	45	1	31	42	20	14		23.3
23 MCALARNEY, Kyle							51-62	.823	7		62				108	59	1			15.0
Conference-Only			.7 96-218				27-32	.844	3	32	35	1.9	17	0	69	39	1	12		15.6
31 KURZ, Rob			.4 117-256				113-133		-	166	224	7.5		2	59	61	40	19		12.7
Conference-Only		533 29				.361		.889	34	97	131	7.3	56	2	27	38	24	9		11.8
42 AYERS, Ryan		768 25				.464		.750	22	77	99	3.3		0	38	21	15	23	242	
Conference-Only		468 26		.472		.426		.774	9	46	55	3.1		0	21	13	8	14	134	
02 JACKSON, Tory			.6 89-224			.283		.516	53	99	152	5.1	71		180	99	8	56	242	
Conference-Only			.2 60-143			.400	32-59	.542	39	60	99	5.5	47		107	63	4	35	164	
33 HILLESLAND, Zach		631 21				.500		.686		105	143	4.9	68	0	74	47	13	21	173	6.0
Conference-Only		409 22		.482		.500	22-35	.629	17	65	82	4.6	47	0	51	29	8	9	103	5.7
40 ZELLER, Luke			.1 53-122			.390	6-11	.545	27	41	68	2.3	39	0	14	23 7	5	10	142	4.7
•			.1 53-122 .6 27-72	.375		.308	3-4	.750	16	20	36	2.0	21	0	8	5	1	10	73	4.1
Conference-Only					13-36		25-30		22	30	52		21	0	36	20	1	7	106	3.5
20 PEOPLES, Jonathan		366 12						.833 .867	11	20			11	0	15	11	1	3	54	
Conference-Only		175 9		.545		.455				∠u 5		1.7		-			_	-		
21 ABROMAITIS, Tim		38 3		.263		.125	7-7	1.000	4	-	9	0.9	5	0	3	4	1	1	18	1.8
Conference-Only		5 1		.500		.000	2-2	1.000	0	0	0		1		1	1	0	0	4	
13 PROFFITT, Ty		20 3		.429	2-5	.400	0-0	.000	0	3		0.5	0		2	0	0	2	8	1.3
Conference-Only		2 1		.000		.000	0-0	.000	0	0	0	0.0	0		0	0	0	0	0	0.0
41 ANDREE, Tim		13 2		1.000	0-0	.000	2-2	1.000	1	3	4		2		1	0	1	0	6	
Conference-Only		1 1		.000		.000	0-0	.000	0	0	0	0.0	0		0	0	0	0	0	0.0
01 NASH, Tyrone		57 4		.462		.000	3-11	.273	8	12	20		6	0	5	2	1	2		1.2
Conference-Only		9 1		.500		.000	2-4	.500	1	1	2	0.3	0		0	0	0	0	4	
05 KOPKO, Tom		11 2		.500		.333	0-1	.000	1	1	2	0.4			0	0	0	0	5	
Conference-Only	1-0	0 0	.0 0-0	.000	0-0	.000	0-0	.000	0	0	0	0.0	0	0	0	0	0	0	0	0.0
TEAM									58	51	109	3.6	1			2				
Conference-Only									40	33	73	4.1	1			0				
Total		6025			252-613				402	855 855	1257	41.9	447		 573	389	114	192	2420	80.7
Conference-Only		3625			147-361															
Opponents	30	6025	799-195	4 .409	220-645	.341	279-435	.641	385	686	1071	35.7	559	_	460	378	111	190	2097	69.9
Conference-Only		3625			133-405							38.2								
•																				
SCORE BY PERI	ODS:	:			1st	. 2	2nd	OT		Tot	tal									
Notre Dame					1183	12	217	20	_	24	420									
Opponents					938			13	_	_	097									
opponents	• • • •	• • • •	• • • • •	• • •	938	, тт	-40	тэ	_	۷	U J /									
DEXDDATE DESC		1.			OPP	ъ-	. m.	TAT												
DEADBALL REBC					OFF	DE	- 10	TAL												
Notre Dame					70		3	73												
							_	_												
Opponents	• • • •	• • • •	• • • • •	• • •	68		7	75												

2007-08 Notre Dame Men's Basketball Notre Dame Season Schedule/Results & Leaders (as of Mar 09, 2008) All games

RECORD:	OVERALL	HOME	AWAY	NEUTRAL
ALL GAMES	(24-6)	(17-0)	(5-4)	(2-2)
CONFERENCE	(14-4)	(9-0)	(5-4)	(0-0)
NON-CONFERENCE	(10-2)	(8-0)	(0-0)	(2-2)

DATE	TIME	OPPONENT		SCORE		ATTEND	HIGH POINTS	HIGH REBOUNDS
11-12-07	7:30 p.m.	LONG ISLAND	W	82-50		8873	(19)KURZ, Rob	(10)KURZ, Rob
11-16-07	9:30 p.m.	! vs Monmouth	W	76-33		2132	(15)KURZ, Rob	(7)AYERS, Ryan
11-18-07	9:30 p.m.	! vs Baylor		64-68	L	2339	(22)HARANGODY, Luke	(8) HARANGODY, Luke
11-19-07	7:00 p.m.	! vs Georgia Tech		69-70	L	3325	(22)HARANGODY, Luke	(11)HARANGODY, Luke
11-24-07	7:30 p.m.	YOUNGSTOWN STATE	W	87-75		7461	(25)HARANGODY, Luke	(13)HARANGODY, Luke
11-26-07	7:30 p.m.	COLGATE	W	94-63		8977	(25)MCALARNEY, Kyle	(10)KURZ, Rob
12-1-07	7:00 p.m.	EASTERN MICHIGAN	W	76-65		9277	(21)MCALARNEY, Kyle	(7)HARANGODY, Luke
12-4-07	7:00 p.m.	@ vs Kansas State	W	68-59		8300	(19)HARANGODY, Luke	(14)HARANGODY, Luke
12-8-07	7:00 p.m.	NORTHERN ILLINOIS	W	108-62		10142	(17)MCALARNEY, Kyle	(12)HARANGODY, Luke
							(17)KURZ, Rob	
12-22-07	4:00 p.m.	SAN FRANCISCO	W	84-76		8048	(23)HARANGODY, Luke	(10)HARANGODY, Luke
12-29-07	7:00 p.m.	BROWN	W	87-54		8386	(15)KURZ, Rob	(11)KURZ, Rob
12-31-07	1:00 p.m.	NORTH FLORIDA	W	77-58		7841	(23)KURZ, Rob	(13)KURZ, Rob
1-3-08	7:00 p.m.	* WEST VIRGINIA	W	69-56		8327	(29)HARANGODY, Luke	(16)HARANGODY, Luke
1-5-08	9:00 p.m.	* CONNECTICUT	W	73-67		10505	(32)MCALARNEY, Kyle	(10)KURZ, Rob
								(10)HARANGODY, Luke
1-12-08	1:00 p.m.	* at Marquette		66-92	L	18906	(29)HARANGODY, Luke	(14)HARANGODY, Luke
1-15-08	7:00 p.m.	* CINCINNATI	W	91-74		10231	(25)HARANGODY, Luke	(10)KURZ, Rob
1-19-08	12:00 p.m.	* at Georgetown		65-84	L	19286	(13)HARANGODY, Luke	(8) HARANGODY, Luke
1-26-08	12:00 p.m.	* at Villanova	W	90-80		19989	(30)MCALARNEY, Kyle	(10)HARANGODY, Luke
1-31-08	7:00 p.m.	* PROVIDENCE	WOT	81-74		10179	(31)HARANGODY, Luke	(14)HARANGODY, Luke
2-2-08	6:00 p.m.	* DEPAUL	W	89-80		11418	(29)HARANGODY, Luke	(14)HARANGODY, Luke
2-6-08	7:30 p.m.	* at Seton Hall	W	95-69		9800	(22)HARANGODY, Luke	(13)HARANGODY, Luke
2-9-08	12:00 p.m.	* MARQUETTE	W	86-83		11418	(18)HARANGODY, Luke	(11)HARANGODY, Luke
2-13-08	7:00 p.m.	* at Connecticut		78-84	L	10167	(32)HARANGODY, Luke	(16)HARANGODY, Luke
2-17-08	12:00 p.m.	* at Rutgers	W	71-68		7431	(17)JACKSON, Tory	(14)KURZ, Rob
2-21-08	7:00 p.m.	* PITTSBURGH	W	82-70		11418	(23)HARANGODY, Luke	(13)JACKSON, Tory
2-24-08	2:00 p.m.	* SYRACUSE	W	94-87		11418	(30)MCALARNEY, Kyle	(14)HARANGODY, Luke
2-28-08	7:00 p.m.	* at Louisville		85-90	L	19881	(40)HARANGODY, Luke	(12)HARANGODY, Luke
3-2-08	12:00 p.m.	* at DePaul	W	98-91		16934	(24) HARANGODY, Luke	(9) HARANGODY, Luke
3-5-08	7:30 p.m.	* ST. JOHN'S	W	68-55		11418	(20) HARANGODY, Luke	(6) HARANGODY, Luke
3-8-08	7:00 p.m.	* at USF	W	67-60		7875	(21)HARANGODY, Luke	(9) HARANGODY, Luke

^{! =} Paradise Jam (St. Thomas, USVI)

^{* =} Conference game

ATTENDANCE SUMMARY	GAMES	TOTALS	AVG/GAME
HOME	17	165337	9726
AWAY	9	130269	14474
NEUTRAL	4	16096	4024
TOTAL	30	311702	10390

^{@ =} Jimmy V Classic (Madison Square Garden)