

2001 NCAA Champton • 2011 NCAA National Finalist 1997 NCIA Final Four • 9 NCIA Sweet 16 Berths

www.UND.com

www.bigeast.org

2011-12 Schedule

2011-12 ND Women's Basketball: Game 24 #2/2 Notre Dame Fighting Irish (22-1 / 9-0 BIG EAST) vs.

#RV/23 DePaul Blue Demons (17-6 / 5-4 BIG EAST)

◆DATE:	February 5, 2012	♦TV:
♦TIME:	1:00 p.m. ET	
♦AT:	Notre Dame, Ind.	
	Purcell Pavilion (9,149)	◆RADIO:
♦SERIES:	DPU leads 19-16	
♦1ST MTG:	DPU 82-53 (1/30/79)	
♦LAST MTG:	ND 71-67 (3/7/11)	♦LIVE STATS:

Storylines

- Eight of the past 12 games between Notre Dame and DePaul have been decided by sinale diaits.
- Sunday's game is approaching sellout status, which would be the sixth of the season for Notre Dame and tie the school record first set in 2009-10.

he calendar may have flipped to February, but the challenges remain unchanged for No. 2 Notre Dame, as the Fighting Irish face their third ranked opponent in the past four games when No. RV/23 DePaul visits Purcell Pavilion at 1 p.m. (ET) Sunday in a key BIG EAST Conference matchup for both teams. The game will be televised live to a national cable audience by ESPNU.

The Fighting Irish (22-1, 9-0) extended their current winning streak to 19 games and remained unbeaten in BIG EAST play with a 71-41 victory at No. 13/14 Rutgers on Tuesday night. The Fighting Irish used a 22-6 run midway through the first half to take command and earn their seventh win over a Top 25 team this year.

Junior guard Skylar Diggins paced four Fighting Irish in double figures with 18 points, while fifth-year senior forward Devereaux Peters had her third consecutive double-double with 10 points and a career-high 17 rebounds.

Rankings

- Notre Dame is No. 2 in this week's Associated Press and ESPN/USA Today polls.
- DePaul is receiving votes in this week's Associated Press poll and is No. 23 in this week's ESPN/USA Today poll.

Notre Dame's Possible Starting Lineup (C = captain)

							- (o = oupa	
No	Name	Pos	Ht	Yr*	PPG	RPG	Other	Notes
14	Devereaux Peters (C)	F	6-2	5th	12.0	8.4	2.1 spg	 3 consec. 15-reb gms (1st ND player since '79)
4	Skylar Diggins	G	5-9	Jr.	17.0	2.9	5.7 apg	 Top 20 NCAA in asst., A/TO ratio (2.34)
21	Natalie Novosel (C)	G	5-11	Sr.	15.0	3.6	2.1 apg	 1 of 10 Lowe's Senior CLASS Award finalists
22	Brittany Mallory (C)	G	5-10	5th	5.5	2.5	2.3 spg	 135 games played (next gm ties ND record)
23	Kayla McBride	G	5-11	So.	11.8	5.1	2.1 apg	 Averaging 8.3 rebounds in past 4 gms
Off	the Bench For the I	Fighti	ng Ir	ish				
3	Whitney Holloway	G	5-4	Fr.	1.3	1.3	1.1 apg	 1 of 10 ND players w/ dbl-fig steals this yr
5	Madison Cable	G	5-11	Fr.	—	—		 Out for season (stress fracture - left foot)
11	Natalie Achonwa	F	6-3	So.	8.6	4.6	1.3 apg	 Had 15 pts/7 rebs off bench at Rutgers
12	Fraderica Miller	G	5-10	Sr.	2.3	3.2	2.0 spg	 1 steal per 6.9 min. played in career
15	Kaila Turner	G	5-8	Jr.	4.0	1.4	1.3 apg	 Averaging career highs in points/rebounds
34	Markisha Wright	F	6-2	Fr.	4.8	3.0	0.5 apg	 2nd among ND reserves w/ 4 dbl-fig gms
44	Ariel Braker	F	6-1	So.	3.1	2.9	0.5 spg	Tied career high with 10 pts vs. Villanova

= players listed by academic class (Mallory and Peters are fifth-year seniors who earned their undergraduate degrees and are enrolled in graduate studies) Pronunciations: Achonwa (uh-CHAWN-wuh); Fraderica (fruh-DARE-uh-kuh); Kaila (KAY-luh); Markisha (marr-KEY-shuh); Novosel (KNOW-vuh-sell)





ESPNU (live) Jim Barbar, p-b-p Kayte Christensen, color Pulse FM (96.9/92.1) (live) UND.com (live) Bob Nagle, p-b-p UND.com

- Notre Dame:
- ♦ DePaul:
- ♦ BIG EAST:

Setting The Standard

Under the guidance of 25th-year head coach Muffet McGraw, Notre Dame has evolved into one of the country's leading women's basketball powers. The Irish have appeared in 18 NCAA Tournaments (including a current streak of 16 in a row) and advanced to the NCAA Sweet 16 nine times in the past 15 seasons. Notre Dame also has reached the NCAA Women's Final Four three times, winning college basketball's ultimate prize with the 2001 national championship.

In its history, Notre Dame has developed 13 All-Americans, 10 WNBA players (including seven draft picks in the past 11 years) and 14 international basketball veterans (24 medals won). Now in their 35th season in 2011-12, the Irish own an all-time record of 742-311 (.705).

Notre Dame Head Coach Muffet McGraw

Saint Joseph's '77

- 25th season at Notre Dame
 - 578-212 (.732) at Notre Dame
- 666-253 (.725) in 30th season overall
- ◆ 2011 Women's Basketball Hall of Fame inductee
- 2001 consensus National Coach of the Year
- Four-time Naismith Coach of the Year finalist
- ◆ Four-time conference Coach of the Year
- ◆ 2011-12 NCAA D-I Issues Committee (chair)
- 2009 WBCA Carol Eckman Award recipient

22- ⁻	1 / 9-0 BIG EAST	
N2	(2/2) Windsor (exhibition)	W, 83-34
N11	(2/2) Akron ¹	W, 81-61
N13	(2/2) Indiana State1	W, 99-34
N17	(2/2) Hartford ¹	W, 98-43
N20	(2/2) @ Baylor (1/1) ^{1-CBSSN}	L, 81-94
N25	(4/3) vs. USC ²	W, 80-58
N26	(4/3) vs. Duke (7/6) ²	W, 56-54
D2	(3/3) Penn	W, 69-38
D4	(3/3) @ Creighton	W, 76-48
D7	(3/3) • Marquette	W, 95-42
D10	(3/3) @ Purdue (12/14) ^{BTN}	W, 66-38
D18	(3/3) Kentucky (8/7) ESPNU	W, 92-83
D20	(3/3) UCF	W, 90-38
D28	(3/3) Longwood	W, 92-26
D30	(3/3) @ Mercer	W, 128-42
J4	(3/3) • @ Seton Hall	W, 74-36
J7	(3/3) • Connecticut (2/2) ^{CBS}	W, 74-67 ⁰¹
J10	(2/2) • @ Georgetown (18/17)CBSSN	W, 80-60
J14	(2/2) • @ Cincinnati	W, 76-50
J17	(2/2) • Pittsburgh	W, 120-44
J21	(2/2) • Villanova	W, 76-43
J23	(2/2) Tennessee (7/9)ESPN2-BM	W, 72-44
J28	(2/2) • @ St. John's ^{BETV}	W, 71-56
J31	(2/2) • @ Rutgers (13/14) ^{CBSSN}	W, 71-41
F5	(2/2) • DePaul (RV/23) ESPNU	1:00 ET
F7	@ Syracuse	7:00 ET
F12	West Virginia ESPNU	3:30 ET
F14	Providence	7:00 ET
F20	• @ Louisville	2:00 ET
F25	 South Florida 	2:00 ET
F27	@ Connecticut ^{ESPN2-BM}	9:00 ET
M2	BIG EAST 1st Round ³	TBA
M3	BIG EAST 2nd Round ^{3-BETV}	TBA
M4	BIG EAST Quarterfinal ^{3-ESPNU}	TBA
M5	BIG EAST Semifinal ^{3-ESPNU}	6/8:00 ET
M6	BIG EAST Final ^{3-ESPN/ESPN2}	7:00 ET
M18		TBA
M20	NCAA 2nd Round ^{4-ESPN/ESPN2}	TBA
	NCAA Regionals ^{5-ESPN}	TBA
M24- 27		
	NCAA National Semifinals ^{6-ESPN}	TBA

(x) = numbers before opponent name indicate ND rank in Associated Press/ESPN-USA Today polls: numbers after are opponent rank: when only one ranking is shown, it is from the AP poll.

- BIG EAST Conference game
- 1 = Preseason WNIT (campus sites)
- 2 = Junkanov Jam (St. Georges High School Freeport, Bahamas) 3 = BIG EAST Championship (XL Center Hartford, Conn.) 4 = NCAA 1st/2nd rounds (Purcell Pavilion Notre Dame, Ind.)

- 5 = NCAA Regionals (at Des Moines, Fresno, Kingston, Raleigh)
- 6 = NCAA Women's Final Four (Pepsi Center Denver, Colo.)

BM = Games to be televised as part of ESPN's Big Monday package CBSSN = Games televised on CBS Sports Network BETV = Games to be televised on BIG EAST Network (syndicated) BTN = Game televised on Big Ten Network

NOTE: All home games not scheduled for commercial TV will be webcast live and free of charge on www.UND.com.

All games will be broadcast live on South Bend's Pulse FM (96.9/92.1) and worldwide on the Internet at www.UND.com

All times Eastern // Dates and times subject to change

1



www.depaulbluedemons.com

5

ring

lihe

lrish

Quick Hitters

Notre Dame appears in the top 15 of 10 different NCAA statistical categories, including nine top-eight appearances. The Fighting Irish lead the nation in scoring offense (83.3 ppg.), and rank second in steals (14.0 spg.), assists (19.7 apg.) and scoring margin (+33.7 ppg.), while placing third in field goal percentage (.486), fifth in turnover margin (+8.04) and scoring defense (49.6 ppg.), eighth in rebounding margin (+11.4 rpg.) and assist/turnover ratio (1.21), and 11th in field goal percentage defense (.337).

- Notre Dame's current 19-game winning streak is the third-longest in school history and is its longest since a school-record 23game run to open the 2000-01 season.
- The Fighting Irish are off to a 22-1 start (or better) for the third time in school history (and the second in the past three seasons).
- ٠ Notre Dame has reached the 20-win mark for the 18th time in 19 seasons and 22nd time in the 25-year tenure of head coach Muffet McGraw. What's more, the Fighting Irish reached that total quicker than any team in school history, doing so eight days faster than the 2000-01 squad.
- The Fighting Irish have opened BIG EAST play with a 9-0 record for the first time in 11 seasons (2000-01), and the fourth time since joining the conference in 1995-96.
- Notre Dame is 7-1 against Top 25 opponents this season (4-1 away from home), including four victories in five outings against teams in the top 10.

LAST IRISH GAME

#2 Notre Dame 71, #13/14 Rutgers 41 January 31, 2012

Louis Brown Athletic Center (Piscataway, N.J.)

Notre Dan	ne (71	0						
Player	mìn	ífg-a	3fg-a	ft-a	reb	ast	pf	tp
Peters	26	4-9	0-0	2-2	17	4	1	10
Diggins	32	6-11	3-5	3-4	1	3	2	18
Novosel	15	2-7	1-1	1-2	3	2	2	6
Mallory	30	3-8	1-5	2-2	2	4	2	9
McBride	35	3-6	1-2	6-6	10	4	1	13
Holloway	2	0-0	0-0	0-0	0	0	0	0
Achonwa	24	6-8	0-0	3-4	7	0	1	15
Miller	13	0-3	0-0	0-1	2	2	1	0
Turner	15	0-6	0-3	0-0	3	0	1	0
Wright	7	0-0	0-0	0-0	3	0	0	0
Braker	3	0-0	0-0	0-0	1	0	0	0
Team					3			
Totals	200	24-58	6-16	17-21	52	19	11	71
Rutgers (4	11)							
Player	min	fg-a	3fg-a	ft-a	reb	ast	pf	tp
Evans	23	0-2	0-0	0-0	2	1	1	Ō
Oliver	26	5-11	1-1	6-8	9	1	3	17
Laney	27	1-4	0-0	2-2	3	1	3	4
Davis								
	26	1-6	0-0	0-0	2	0	3	2
Canty	29	3-8	0-0	0-0	2	2	0	6
Canty Wheeler	29 27	3-8 4-10	0-0 0-5	0-0 0-0	2 2	2 0	0 1	6 8
Canty	29	3-8	0-0	0-0	2	2	0	6

0 2 Sykes 1-9 0-1 0-0 1 Téam 16-53 1-7 8-10 24 6 16 41 200 Totals Notre Dame 40 31 71 Ξ Rutgers 23 18 41

FG Pct: Notre Dame 41.4, Rutgers 30.2. 3-PT FG Pct: Notre Dame 37.5, Rutgers 14.3. FT Pct: Notre Dame 81.0, Rutgers 80.0. Turnovers: Notre Dame 17, Rutgers 17. Blocked Shots: Notre Dame 2 (Peters 2), Rutgers 8 (Oliver, Wheeler 2). Steals: Notre Dame 9 (Novosel, Mallory, McBride 2), Rutgers 9 (Canty 3). Attendance: 3,530

- This marks the third time in school history Notre Dame has posted four top-10 wins (AP poll) in the regular season, having also done so in 2000-01 and 2004-05.
- Notre Dame is just the second school ever to defeat both Connecticut and Tennessee in consecutive seasons, matching the feat first pulled off by North Carolina in 2005-06 and 2006-07.
- Four of the seven Fighting Irish victories against Top 25 opponents this season have been by 20 points or more, including a 30-point win at No. 13/14 Rutgers on Jan. 31 (Notre Dame's largest margin of victory ever on the road at a ranked opponent) and a 28-point win over No. 7/9 Tennessee on Jan. 23 (the largest margin of victory ever and fewest points ever allowed by Notre Dame against a top-10 team).
- Of the 22 Fighting Irish wins, 18 have come by 20+ points, and 11 by at least 30 points. In 20 victories this year, Notre Dame has held its opponent to 61 points or fewer, with a school-record 15 when the opponent had 50 points or fewer (and a school-record six of 40 or fewer).
- The Fighting Irish have scored at least 100 points twice this year, while going over 90 points eight times (including a school-record four in a row from Dec. 18-30) and topping the 80-point mark 12 times.
- Notre Dame is ranked No. 2 in this week's Associated Press and ESPN/USA Today polls, marking the 13th consecutive week the Fighting Irish appeared in the top five of both major national polls. That's the secondlongest uninterrupted streak of consensus top-five poll appearances in school history behind only the final 18 weeks of the 2000-01 season (Notre Dame was ranked sixth in the preseason AP poll that year).
- With this week's No. 2 ranking in the AP poll, Notre Dame has appeared in the media rankings for 90 consecutive weeks, extending a program record that dates back to the 2007-08 preseason poll. In fact, every current Fighting Irish player has competed for a ranked Notre Dame squad throughout her career, with more than half that time (52 weeks) spent in the AP Top 10.

•

2

2

- With 578 victories in 25 seasons at Notre Dame, head coach Muffet McGraw is third on the Fighting Irish athletics all-time coaching wins list (across all sports), trailing only men's/women's fencing coach Michael DeCicco (774-80 from 1962-95) and men's tennis/wrestling coach Tom Fallon (579-268-4 from 1957-87).
- McGraw is just the ninth Fighting Irish coach in the 125-year history of Notre Dame athletics to lead her team for 25 seasons, and the first to solely coach a women's sport (Joe Piane is in his 37th year as men's/women's track & field coach, while Michael DeCicco guided both Fighting Irish fencing teams during his 34-year career). Four of the nine members of this Silver Anniversary coaching club currently are active at Notre Dame -Piane (37 years), Tim Welsh (28th year with men's swimming & diving), McGraw and Bob Bayliss (25th year with men's tennis).

Notre Dame Athletic Media Relations

C112 Joyce Center, Second Floor Notre Dame, IN 46556 phone (574) 631-7516 // fax (574) 631-7941 Chris Masters, Associate Media Relations Director (WBB) masters.5@nd.edu // cell (574) 532-4166

Media Services

The official Notre Dame athletics web site contains schedules, rosters, updated statistics and some historical information from previous seasons. High-resolution color headshots and action photos of Fighting Irish players, coaches and staff are available upon request. Official Notre Dame athletics web site: http://www.UND.com

In-Season Interview Policy

All requests for Notre Dame player, coach or staff interviews must be made through Chris Masters and 24 hours' notice is appreciated. Please be aware that student-athletes' academic obligations always take precedence before any interview requests.

Media members also may speak to Fighting Irish team personnel before or after practice sessions. While most practices are open to the media, some may be closed at the coaching staff's discretion - contact Chris Masters for the latest practice schedule and availability.

On game days, no interviews will be granted with any Notre Dame player or coach prior to competition.

Credentials / Parking

Season credentials will be issued to all media covering the Fighting Irish on a regular basis. Please note - all Notre Dame basketball season credentials offer access to both Fighting Irish women's and men's basketball games.

For single-game credentials, contact Chris Masters no later than 24 hours before tipoff. Credential requests may be submitted via phone, fax or e-mail. Passes will be left at the media will call entrance (Gate 8) of Purcell Pavilion.

Parking is free for all Fighting Irish women's basketball games in the large lot south of Purcell Pavilion. Media members may park in the Gold Lot (adjacent to the baseball/ soccer stadia southeast of the arena). Broadcast media may temporarily stop at the Gate 6 (loading dock) arena entrance to unload/load their equipment, but then must park in the designated media lot.

Credentials remain the property of the University of Notre Dame and may be revoked at any time.

Game Notes

Notre Dame's game notes package is made available on-line through the official Fighting Irish athletics web site during the season, usually at least one day prior to tipoff. Notre Dame's game notes are in Adobe PDF format and will be distributed via electronic means only (e-mail or web).

Please contact Chris Masters if you wish to be added to the e-mail distribution list for Notre Dame's regular women's basketball releases.

Gameday Services

Gameday packages containing game notes, programs and other information will be available prior to all home contests. A pre-game meal also will be served in the Monogram Room media area (exit through stands above Gate 6 to right of press row, entrance on right after exiting outer concourse doors) beginning one hour before tipoff.

A bank of statistics monitors is located on press row for the media's convenience. Final statistics books include an official NCAA box score and play-by-play. Purcell Pavilion also offers wireless Internet capability - check with Chris Masters for access.

Post-Game Interviews

Following each Notre Dame home game, Fighting Irish head coach Muffet McGraw and selected players, as well as the visiting head coach and selected players, will be available to speak with the media. Post-game press conferences are held in the Hammes Auditorium, located between Gates 1 & 2 on the first floor of Purcell Pavilion (exit court via Gate 1 ramp on opposite end of court from press row, go straight and turn right at the Notre Dame women's basketball office: auditorium entrance will be on your left).

Media members should submit player requests for post-game interviews to Chris Masters at the final media timeout of the second half.



2



2011_12 Ctandings (thru Eab 2)

	BIG EAST Overall				
	W	L	w	L	
♦(2/2) NOTRE DAME	9	0	22	1	
(3/3) Connecticut	8	1	20	2	
(17/15) Georgetown	6	3	17	5	
(14/12) Louisville	6	3	17	5	
(13/14) Rutgers	6	3	17	5	
West Virginia	6	3	16	6	
St. John's	6	3	14	8	
(RV/23) DePaul	5	4	17	6	
Villanova	4	5	14	8	
Providence	4	5	12	10	
USF	4	5	12	11	
Syracuse	3	6	14	9	
Marquette	3	6	12	10	
Cincinnati	2	7	11	11	
Pittsburgh	0	9	8	14	
Seton Hall	0	9	7	16	

BIG EAST Player of the Week

Nov. 21	
Nov. 28	Jasmine Crew, Seton Hall
Dec. 5	Laura Sweeney, Villanova
Dec. 12	Sugar Rodgers, Georgetown
Dec. 19	Natalie Novosel, Notre Dame
Dec. 26	Sugar Rodgers, Georgetown
Jan. 2	Sugar Rodgers, Georgetown
Jan. 9	Skylar Diggins, Notre Dame
Jan. 16	Anna Martin, DePaul
Jan. 23	Devereaux Peters, Notre Dame
Jan. 30	Tiffany Hayes, Connecticut

BIG EAST Freshman of the Week

Nov. 21	Kaleena Mosqueda-Lewis, Connecticut
Nov. 28	Kaleena Mosqueda-Lewis, Connecticut
Dec. 5	Kaleena Mosqueda-Lewis, Connecticut
Dec. 12	Kaleena Mosqueda-Lewis, Connecticut
Dec. 19	Brittany Hrynko, DePaul
D	Dulance Kissel Dittals web
Dec. 26	Brianna Kiesel, Pittsburgh
	Brianna Kiesei, Pittsburgh Markisha Wright, Notre Dame
Jan. 2	, 0
Jan. 2 Jan. 9	Markisha Wright, Notre Dame
Jan. 2 Jan. 9 Jan. 16	Markisha Wright, Notre Dame Bria Smith, Louisville
Jan. 2 Jan. 9 Jan. 16 Jan. 23	Markisha Wright, Notre Dame Bria Smith, Louisville Kaleena Mosqueda-Lewis, Connecticut

Upcoming BIG EAST Games

Saturday, February 4	
USF at Syracuse	1:00p
 Georgetown at Cincinnati 	2:00p
 Providence at Villanova (BIG EAST TV) 	2:00p
 St. John's at Seton Hall 	2:00p
 Louisville at West Virginia (WV PBS) 	4:00p
 Rutgers at Connecticut (@Storrs-CPTV) 	7:00p
 Pittsburgh at Marquette 	8:00p
Sunday, February 5	
DePaul at Notre Dame (ESPNU)	1:00p
Tuesday, February 7	
 Notre Dame at Syracuse 	7:00p
 Cincinnati at Providence 	7:00p
 Connecticut at Louisville (CBS SN) 	7:00p
Wednesday, February 8	
 USF at St. John's 	11:30a
 Seton Hall at Georgetown (FiOS1 DC) 	7:00p
 Villanova at DePaul 	8:00p
- indicates BIG EAST Conference game All times Eastern and subject to change	

nes <u>Eastern</u> and subject to change



Other Notre Dame Notables

Notre Dame is among the nation's winningest programs during the past 16 seasons (1996-97 to present), tying for fourth with 396 victories. Notre Dame has

	ingest Teams 97 to present)				
529	Connecticut				
491	Tennessee				
451 Duk					
\$396	NOTRE DAME				
396	Louisiana Tech				
383	Purdue				
377	Old Dominion				
NOTE: throu	ugh games of Feb. 3.				

ranked among the

top 20 in the nation in attendance each of the past 11 seasons. The Fighting Irish currently are averaging 8,749 fans per home game after the program finished fifth in the NCAA attendance rankings with a schoolrecord 8,553 fans a night. The Fighting Irish also have drawn 5,000-or-more fans to 170 of their last 172 home games, logging 22 Purcell Pavilion sellouts, including 16 in the past three seasons alone, and five this year (most recently on Jan. 23 vs. Tennessee).

- The Fighting Irish have become a regular fixture in the WNBA Draft in recent years, as seven Notre Dame players have been selected in the past 11 seasons. Charel Allen was the most recent Fighting Irish player to be chosen, going to the Sacramento Monarchs in the third round (43rd overall pick) of the 2008 WNBA Draft. Ruth Riley (San Antonio) was active in the league during the '11 season, helping the Silver Stars return to the playoffs for the fifth consecutive season. Three of Notre Dame's eight WNBA alums have won a total of four league championships - Riley won a pair of crowns with the Detroit Shock (2003 Finals MVP, 2006), Coguese Washington toiled for the 2000 Houston Comets, while Jacqueline Batteast was Riley's teammate on the 2006 title-winning squad in Detroit.
- For the fifth year in a row, the Fighting Irish posted a perfect 100-percent Graduation Success Rate (GSR), according to figures released by the NCAA in October. What's more, since Muffet McGraw became head coach in 1987, every Notre Dame women's basketball player who has completed her athletic and academic eligibility at the University has earned her bachelor's degree (a 64-for-64 success rate). The Fighting Irish also are one of only four schools in the past four years to record a 100-percent GSR and play for a national championship in the same season.

A Quick Look At DePaul

Despite a myriad of injuries that have significantly whittled down its roster, No. RV/23 De-Paul has persevered, using its trademark blend of hard work and team play to fashion a 17-6 record, including a 5-4 mark in BIG EAST play.

The Blue Demons are coming off an impressive 86-61 win over No. 14/12 Louisville on Tuesday night in Chicago. DePaul knocked down 10 three-pointers and had 26 assists on 32 baskets (as well as only 10 turnovers) while leading start to finish in the victory.

Junior quard Anna Martin led five Blue Demons in double figures with a game-high 19

LAST IRISH GAME vs. DEPAUL

#10/8 Notre Dame 71, #9/13 DePaul 67 BIG EAST Championship - Semifinal March 7, 2011 XL Center (Hartford, Conn.)

7 [] {| [] | [] | | |

Notre Dam	1e (7 [.]	1)						
Player	min	fg-a	3fg-a	ft-a	reb	ast	pf	tp
Peters	35	5-9	0-0	5-5	9	0	3	15
Bruszewski	24	1-5	0-0	5-7	9	1	1	7
Diggins	35	6-15	0-4	7-9	6	4	2	19
Novosel	29	3-12	0-1	2-4	4	1	2	8
Mallory	36	2-6	1-3	4-4	3	1	3	9
Achonwa	21	4-5	0-0	0-0	5	0	4	8
Turner	20	2-3	1-2	0-0	0	0	0	5
Team					6			
Totals	200	23-55	2-10	23-29	42	7	15	71
DePaul (67	7)							
Player	min	fg-a	3fg-a	ft-a	reb	ast	pf	tp
Player Hampton	<u>min</u> 36	fg-a 11-22	3fg-a 3-6	ft-a 6-8	reb 4	ast 3	pf 4	tp 31
							4 3	31 0
Hampton Chester Harry	36	11-22	3-6	6-8	4	3 1 0	4 3 2	31 0 2
Hampton Chester Harry Martin	36 36	11-22 0-7	3-6 0-0	6-8 0-1	4 11 6 4	3 1	4 3 2 2	31 0
Hampton Chester Harry	36 36 20	11-22 0-7 1-5	3-6 0-0 0-0	6-8 0-1 0-0	4 11 6	3 1 0	4 3 2	31 0 2
Hampton Chester Harry Martin	36 36 20 32	11-22 0-7 1-5 4-10	3-6 0-0 0-0 2-5	6-8 0-1 0-0 2-2	4 11 6 4 1 8	3 1 3 0 0	4 3 2 2	31 0 2 12
Hampton Chester Harry Martin Quigley	36 36 20 32 27	11-22 0-7 1-5 4-10 4-11	3-6 0-0 0-0 2-5 3-7	6-8 0-1 0-0 2-2 0-0	4 11 6 4 1 8 2	3 1 3 0 2	4 3 2 2 3	31 0 2 12 11 2 0
Hampton Chester Harry Martin Quigley Pikes Threatt Naughton	36 36 20 32 27 20	11-22 0-7 1-5 4-10 4-11 1-5	3-6 0-0 2-5 3-7 0-3	6-8 0-1 0-0 2-2 0-0 0-0	4 11 6 4 1 8 2 2	3 1 3 0 0	4 3 2 2 3 2 3	31 0 2 12 11 2
Hampton Chester Harry Martin Quigley Pikes Threatt Naughton Team	36 36 20 32 27 20 14 15	11-22 0-7 1-5 4-10 4-11 1-5 0-2 4-7	3-6 0-0 2-5 3-7 0-3 0-1 1-1	6-8 0-1 0-0 2-2 0-0 0-0 0-0 0-1	4 11 6 4 1 8 2 2 3	3 1 0 3 0 2 0	4 3 2 2 3 2 4 0	31 0 2 12 11 2 0 9
Hampton Chester Harry Martin Quigley Pikes Threatt Naughton	36 36 20 32 27 20 14	11-22 0-7 1-5 4-10 4-11 1-5 0-2	3-6 0-0 2-5 3-7 0-3 0-1	6-8 0-1 0-0 2-2 0-0 0-0 0-0	4 11 6 4 1 8 2 2	3 1 3 0 2	4 3 2 2 3 2 4	31 0 2 12 11 2 0
Hampton Chester Harry Martin Quigley Pikes Threatt Naughton Team	36 36 20 32 27 20 14 15 200	11-22 0-7 1-5 4-10 4-11 1-5 0-2 4-7	3-6 0-0 2-5 3-7 0-3 0-1 1-1	6-8 0-1 0-0 2-2 0-0 0-0 0-0 0-1	4 11 6 4 1 8 2 2 3	3 1 0 3 0 2 0	4 3 2 2 3 2 4 0	31 0 2 12 11 2 0 9

FG Pct: Notre Dame 41.8, DePaul 36.2. <u>3-PT FG Pct:</u> Notre Dame 20.0, DePaul 39.1. FT Pct: Notre Dame 79.3, DePaul 66.7. <u>turnovers</u>: Notre Dame 13, DePaul 14. <u>Blocked Shots</u>: Notre Dame 3 (Peters 2), DePaul 5 (Hampton 2). <u>Steals</u>: Notre Dame 10 (Bruszewski 3), DePaul 7 (Harry, Threatt, Naughton 2). Attendance: 9,260.

points, while freshman guard Brittany Hrynko stuffed the stat sheet with 18 points, six rebounds, six assists and six steals, and junior center Katherine Harry posted a mammoth double-double with 14 points and an arenarecord 20 rebounds.

Martin enters the weekend ranked second in the BIG EAST in scoring (18.6 ppg.) and tops in three-point percentage (.436). Harry leads the conference in rebounding (9.3 rpg.; 10.9 rpg. in BIG EAST games), while sophomore forward Jasmine Penny is first in the league with a .596 field goal percentage.

Head coach Doug Bruno is in his 26th year at his alma mater with a 504-277 (.645) record, including a 12-10 mark against Notre Dame.

The Notre Dame-DePaul Series

As Midwestern rivals and fellow Catholic institutions separated by only 100 miles, it's no surprise Notre Dame and DePaul have been frequent opponents through the years. Sunday will mark the 36th installment in the series, with the Blue Demons holding a 19-16 edge on the Fighting Irish, although Notre Dame has won five of the past six games in the series.

The Fighting Irish also are 9-6 all-time against DePaul at Purcell Pavilion, including wins in six of the past seven matchups.

The Last Time Notre Dame And **DePaul Met**

Skylar Diggins had 19 points and made several big plays down the stretch to help No. 10/8 Notre Dame beat No. 9/13 DePaul 71-67 on March 7, 2011, in the semifinals of the BIG EAST tournament at the XL Center in Hartford, Conn.

Trailing 65-64 with 1:43 left, Diggins hit a layin to give the Irish a one-point lead. After Sam Quigley missed a lay-in, Diggins found Natalie Achonwa for a basket to make it 68-65.

Keisha Hampton got DePaul within one with 27 6 left

Diggins hit one of two free throws and Brittany Mallory pressured Hampton into a turnover on the next possession. Mallory then hit two free throws with 2.5 seconds left to seal the win.

Hampton scored 31 points for DePaul.

The two teams had met a week earlier and the Blue Demons rallied for a 70-69 victory as Felicia Chester hit a shot with just under 6 seconds left. That gave them the No. 2 seed in the tournament.

The semifinal game was more of the same. Each time one team would make a run, the other responded. There were 11 lead changes in the second half alone.

Notre Dame erased a six-point halftime deficit and took its own six-point lead, 57-51.

DePaul battled back to tie the game at 57 on Hampton's free throw with 7:25 left.

The teams traded leads over the next five minutes

The Fighting Irish led 61-60 when Becca Bruszewski got fouled on a lay-in. She limped off the court to the locker room and Natalie Novosel made one of the two free throws with 3:39 left to make it a two-point game.

Hampton responded with a three-point play to give the Blue Demons a 63-62 advantage. After Diggins hit two free throws, Hampton had another layup to make it 65-64 with 1:43 left, setting the stage for the frenzied finish.

The Last Time Notre Dame And DePaul Met At Purcell Pavilion

Becca Bruszewski wouldn't let fourth-ranked Notre Dame miss a beat when Lindsay Schrader went down with a sprained left ankle.

Bruszewski scored 19 of her career-high 25 points as the Fighting Irish dominated the second half, beating DePaul 90-66 on Feb. 14, 2010, at Purcell Pavilion. The Blue Demons shot 47 percent to keep the game close through much of the first half, but shot just 31 percent in the second half and finished with 25 turnovers.

The Fighitng Irish usually look to Schrader, a 6-foot guard, to get their inside game going. But with Schrader watching from the sidelines in the second half after injuring her ankle when she stepped on a teammate's foot, the 6-1 Bruszewski took over. She was 7-of-9 shooting against DePaul's zone in the second half.

Skylar Diggins added 18 points and helped force DePaul's Sam Quigley into 10 turnovers.

With the game tied late in the first half, Diggins scored eight points during a 12-2 run, including a jumper at the buzzer to give the Fighting Irish a 42-32 halftime lead.

DePaul cut its deficit to 43-36 early in the second half on a jumper by Quigley. But Bruszewski scored inside to spark a 9-2 spurt as Notre Dame went ahead 56-39 and the Fighting Irish continued to pull away.

Keisha Hampton led DePaul with a careerhigh 28 points and eight rebounds. Felicia Chester added 15 points and Quigley had 12.

Notre Dame In the Polls

Associated Press Poll

Notre Dame In the Polls							
Associated Press Poll							
Week	Pts	Rank	-	Ranked All-Time			
Oct. 29, 2011 (Pre)	934 (6)	2	1	217			
Nov. 14, 2011	935 (4)	2	2	218			
Nov. 21, 2011	888	4	3	219			
Nov. 28, 2011	902	3	4	220			
Dec. 5, 2011	895	3	5	221			
Dec. 12, 2011	896	3	6	222			
Dec. 19, 2011	926	3	7	223			
Dec. 26, 2011	927	3	8	224			
Jan. 2, 2012	903	3	9	225			
Jan. 9, 2012	935	2	10	226			
Jan. 16, 2012	936	2	11	227			
Jan. 23, 2012	960	2	12	228			
Jan. 30, 2012	960	2	13	229			
SEASON HIGHS	960 (6)	2	13*	90*			

ESPN/USA Today/WBCA Coaches' Poll

			Weeks	s Ranked
Week	Pts	Rank	11-12	All-Time
Nov. 1, 2011 (Pre)	728 (5)	2	1	210
Nov. 15, 2011	734 (2)	2	2	211
Nov. 22, 2011	701	3	3	212
Nov. 29, 2011	704	3	4	213
Dec. 6, 2011	711	3	5	214
Dec. 13, 2011	713	3	6	215
Dec. 20, 2011	717	3	7	216
Dec. 27, 2011	715	3	8	217
Jan. 3, 2012	714	3	9	218
Jan. 10, 2012	743	2	10	219
Jan. 17, 2012	741	2	11	220
Jan. 24, 2012	742	2	12	221
Jan. 31, 2012	742	2	13	222
SEASON HIGHS	743 (5)	2	13*	53*
Dec. 20, 2011 Dec. 27, 2011 Jan. 3, 2012 Jan. 10, 2012 Jan. 17, 2012 Jan. 24, 2012 Jan. 31, 2012	717 715 714 743 741 742 742 742 743 (5)	3 3 2 2 2 2 2 2 2	7 8 9 10 11 12 13	216 217 218 219 220 221 222 53 *

* = current streak of poll appearances // first-place votes in parenthese

Other Notre Dame-DePaul Series Tidbits

- Eight of the 12 series games between Notre Dame and DePaul since the Blue Demons joined the BIG EAST (2005-06) have been decided by single digits, including six of the past eight.
- Despite the long history of the Notre Dame-DePaul series (35 games since 1978-79), the aggregate point totals for the two teams are amazingly close, separated by a mere 33 points - the Blue Demons have scored 2,399 points (68.5 ppg.), while the Fighting Irish have tallied 2,366 points (67.6 ppg.).
- In 12 of the past 16 series games, the winning team has scored at least 75 points. The only exceptions have been the second matchups in 2007-08 and 2008-09 (66-64 Notre Dame win in Chicago in 2008; 62-59 Fighting Irish win at Purcell Pavilion in 2009), as well as both games last year (70-69 De-Paul win in Chicago; 71-67 Notre Dame win in BIG EAST semifinals at Hartford).
- The Fighting Irish have held DePaul to fewer than 70 points in five of the past six series games (the Blue Demons had exactly 70 in last year's first meeting) after not having held DePaul below that mark in the previous seven series contests (including the first six as members of the BIG EAST Conference).
- The DePaul series is the second-longest in Notre Dame history, with Sunday being the 36th game between the clubs. Only the Marquette rivalry (37 games) is longer, with the Fighting Irish having defeated the Golden Eagles, 95-42, on Dec. 7 at Purcell Pavilion. DePaul's 19 series wins are the third-most by

Associated Press Poll

	anuary 30, 2012: Poll #13			
	Team (First-Place Votes)	Rec	Pts	LW
1	◆Baylor (40)	21-0	1,000	1
2	NOTRE DAME	21-1	960	2
3	♦Connecticut	19-2	916	2
4	Stanford	18-1	882	4
5 6	◆Duke	17-2	834	5 6
	♦Kentucky	20-2	808	6
7	Miami (Fla.)	19-3	738	10
8	♦Tennessee	16-5	693	7
9	Maryland	18-3	635	8
10	Wisconsin-Green Bay	19-0	615	12
<u>11</u>	Ohio State	20-2	614	9
12	Delaware	18-1	520	15
13	♦Rutgers	17-4	516	11
14		17-4	501	16
15		18-4	407	13
16		18-3	400	19
17		17-5	378	20
	Texas A&M	14-5	352	14
19	Penn State	16-5	221	18
20	Gonzaga	19-3	217	22
21	Georgia	16-6	154	17
22	BYU	20-3	136	23
	North Carolina	16-5	94	25
	Georgia Tech	16-6	79	-
25	Texas Tech	15-5	70	21
	ers Receiving Votes: St. Bor			
	South Carolina 48, California			
	ansas 12, Princeton 11, +St.			
Coa	ast 8, Oklahoma 6, Kansas	5, San Di	iego Sta	te 5,

ESPN/USA Today/WBCA Coaches' Poll

Fresno State 4, UTEP 4, Vanderbilt 2, Michigan State 1.

. January 31 2012 Poll #13

• J	anuary 31, 2012: Poll #13			
	Team (First-Place Votes)	Rec	Pts	LW
1	♦Baylor (31)	21-0	775	1
2	NOTRE DAME	21-1	742	2
3	♦Connecticut	20-2	712	3
4	Stanford	18-1	684	4
5	♦Kentucky	20-2	642	6
6	◆Duke	17-3	621	5
7	Miami (Fla.)	19-3	588	8
8	◆Tennessee	16-5	528	9 9
9	Wisconsin-Green Bay	19-0	501	9
10	Maryland	18-3	493	7
11	Ohio State	20-2	454	9
12	♦Louisville	17-4	441	14
13	Delaware	18-1	382	16
14	♦Rutgers	17-4	372	12
15	♦Georgetown	17-5	338	18
16	Texas A&M	14-5	333	13
17	♦Purdue	18-4	244	17
18	Nebraska	18-3	226	21
19	Gonzaga	19-3	219	20
20	Georgia	16-6	182	15
21	Penn State	16-5	154	19
22	Georgia Tech	16-6	104	24
23	♦DePaul	16-6	86	22
24	North Carolina	16-5	53	25
25	Kansas	16-4	45	_
Oth	ers Receiving Votes: Texas	Tech 30	Vanderhilt	23

Others Receiving Votes: Texas Tech 30, Vanderbilt 23, St. Bonaventure 19, Middle Tennessee 15, Florida Gulf Coast 14, South Carolina 13, California 12, BYU 8, Michigan State 6, Princeton 3, UTEP 3, UNLV 3, **St. John's 2**, Fresno State 2, Kansas State 2, **♦USF 1**.

LW = last week

♦ = 2011-12 Notre Dame opponent



DePaul Series



DePaul Leads Series 19-16

Doraai	Eduad Odilot		
Date	Site	Result	Score
1/30/79	Chicago	L	53-82
2/27/82	Notre Dame	L	55-60
2/27/83	Chicago	W	52-50
1/21/84	Chicago	L	46-62
1/30/84	Notre Dame	W	78-62
1/27/85	Chicago	L	64-72
2/24/85	Notre Dame	W	68-57
1/26/86	Notre Dame	W	55-53
2/23/86	Chicago	W	73-58
1/18/87	Notre Dame	L	68-80
2/21/87	Chicago	W	53-44
1/20/88	Chicago	L	77-80
2/28/88	Notre Dame	L	68-69
1/24/89	Chicago	L	62-83
3/24/89	Amarillo, Texas ¹	L	69-77
1/27/90	Notre Dame	L	64-71
1/11/91	Chicago	W	81-66
2/11/92	Notre Dame	L	49-62
1/25/93	Chicago	L	55-71
1/11/94	Notre Dame	W	77-63
1/16/95	Chicago	L	87-96
12/31/01	Notre Dame	W	79-50
12/11/02	Chicago	L	59-75
1/17/06	Notre Dame	W	78-75
2/12/06	Chicago	L	50-79
2/11/07	Notre Dame	W	78-70
2/26/07	Chicago	L	73-87
3/3/07	Hartford, Conn. ²	L	71-76
1/22/08	Notre Dame	L	80-81
2/24/08	Chicago	W	66-64
1/6/09	Chicago	W	86-62
2/8/09	Notre Dame	W	62-59
2/14/10	Notre Dame	W	90-66
2/28/11	Chicago	L	69-70
3/7/11	Notre Dame ³	W	71-67

1 = National Women's Invitational Tournament (consolation semifinal) 2 = BIG EAST Championship (first round) 3 = BIG EAST Championship (comfinals)

 DIGLINOI	onumpionship	(Scininiais)

Series Scoring	Total	Average
Notre Dame	2,366	67.6
DePaul	2,399	68.5

Current Win Streak: Notre Dame - 1 game Muffet McGraw vs. DePaul: 10-14 Doug Bruno vs. Notre Dame: 12-10 McGraw vs. Bruno: Bruno leads 12-10 ND Biggest Win: 29 (79-50 on 12/31/01) DPU Biggest Win: 29, twice (MR: 79-50 on 2/12/06) ND Longest Win Streak: 4 (2008-10) DPU Longest Win Streak: 5 (1988-90)

THE TALE OF THE TAPE

	ND	DPU
Overall/BIG EAST record AP/ESPN-USA Today poll	22-1/9-0 2/2	17-6/5-4 RV/23
SCORING Points scored per game Points allowed per game Field goal percentage Three-point percentage Free throw percentage	83.3 49.6 .486 .342 .761	74.6 65.0 .432 .360 .735
REBOUNDING Rebounds per game Opponent rebs. per game Rebounding margin	42.6 31.2 +11.4	37.2 39.3 (-2.1)
OTHER Assists per game Turnovers per game Assist/turnover ratio Blocked shots per game Steals per game	19.7 16.2 1.21 4.0 14.0	16.0 16.7 0.96 4.0 10.1

one Fighting Irish opponent, exceeded only by Connecticut (27) and Tennessee (20).

- Combining their memberships in the North Star (1983-88) and BIG EAST (2005-present) conferences, Notre Dame is 11-9 all-time against DePaul in regular-season league games (6-4 in BIG EAST, 5-5 in North Star). The teams have split their two conference tournament games, with DePaul shading the Fighting Irish, 76-71 in the first round of the 2007 BIG EAST Championship in Hartford, Conn., and Notre Dame countering with a 71-67 victory in last year's BIG EAST semifinals, also in Hartford.
- Notre Dame has had 13 players come from the state of Illinois, including 12 from the Chicagoland area. Fifth-year senior forward Devereaux Peters (Chicago/Fenwick HS), junior guard Kaila Turner (Joliet/Marian Catholic HS) and freshman guard Whitney Holloway (Plainfield/Montini Catholic HS) are the latest additions to a list that includes NCAA career three-point percentage record holder Alicia Ratay (Lake Zurich/Lake Zurich HS), two-time honorable mention All-America guard Lindsay Schrader (Bartlett/Bartlett HS) and 1,000-point scorer/2004 Purple Heart recipient Danielle Green (Chicago/Roosevelt HS).
- Notre Dame will add another Chicagoland resident to its roster next season when Lincolnwood, III., native (and Niles West High School standout) Jewell Loyd arrives on campus. Loyd is a 5-foot-10 guard who is ranked as high as No. 3 in the nation and is a consensus top-five high school senior by all the major recruiting services. For more information on Loyd (and the full Notre Dame Class of 2012), see the sidebar on page 10 of this notes package.
- DePaul has its own tie to the South Bend area, as Blue Demons' sophomore guard Kelsey Reynolds (a Mishawaka native) returns to Michiana for the first time as a collegian. Reynolds, who transferred to DePaul from Boston College prior to last season, graduated from Penn High School in 2009 and emerged with Notre Dame junior guard Skylar Diggins as the top two players to come out of the South Bend-area prep ranks in 2008-09.
- Both head coaches Notre Dame's Muffet McGraw and DePaul's Doug Bruno — have ties to the old Women's Professional Basketball League (WBL) which existed from 1978-81; McGraw was a point guard for the California Dreams in 1979 (the franchise's only year of existence), while Bruno was the head coach and director of player personnel for the Chicago Hustle throughout its incarnation from 1978-80.

Peaking When It Counts

When the regular season enters its stretch run in the month of February, Notre Dame historically seems to raise its level of play. Since joining the BIG EAST Conference in 1995-96, the Fighting Irish are 93-27 (.775) in February games, including a 53-5 (.914) mark at home.

In the 25-year **Muffet McGraw** era (1987-present), the Fighting Irish are 141-42 (.770) in the month of February, including a 75-11 (.872) home record. In that time, Notre Dame has not had a losing February (including this year's 6-1 record), and only once did the Fighting Irish end the month at .500 (4-4 in 1988-89, McGraw's second season in South Bend).

Start Me Up

For the second time in three years, and the third time in school history, Notre Dame has opened with a 22-1 record or better. In their 2000-01 na-

No	otre Dame
Best 23	3-Game Starts
23-0	2000-01
♦22-1	2011-12
22-1	2009-10
21-2	1999-2000

tional championship season, the Fighting Irish opened with a school-record 23-game winning streak, while in 2009-10, Notre Dame won its first 15 games, lost at Connecticut in its 16th outing, then won its next eight in a row.

Beyond The Midpoint

Notre Dame is off to a 9-0 start in BIG EAST Conference play for the first time in 11 seasons and the fourth time since

the program joined the BIG EAST in 1995-96.

The last time the Fighting Irish opened the conference season with nine consecutive wins was 2000-01 when

Notre Dame				
Best BIG	i EAST Starts			
15-0	1999-2000			
12-0	2000-01			
12-0	1996-97			
♦9-0	2011-12			
6-0	1995-96			

they began the BIG EAST slate with a 12-0 record on the way to earning a share of their first regular season conference title with a 15-1 record.

The school record for the best start to a BIG EAST season is 15-0, set back in 1999-2000.

Streak Stats

Notre Dame's current 19-game winning streak is the third-longest success string in program history (at any time), and it's the longest since the Fighting Irish opened their 2000-01 national

ND Longest			
Wini	ning Streaks		
23	2000-01		
20	1999-2000		
♦19	2011-present		
15	2009-10		
15	1990-91		

championship season on a school-record 23game winning streak.

Twenty Questions

Notre Dame reached the 20-win mark for the 18th time in the past 19 seasons with its 72-44 victory over No. 7/9 Tennessee on Jan. 23 at Purcell Pavilion. It was the earliest (in terms of the calendar) that the Fighting Irish have ever earned their 20th win, eight days faster than the 2000-01 club, which did so on Jan. 31 with a 64-44 victory over Providence, also at Purcell Pavilion.

Notre Dame now has registered 20-or-more wins 22 times in the 25-year **Muffet McGraw** era and 26 times in the program's 35-year history.

McGraw herself has coached 24 20-win seasons (adding in two during her five-year tenure at Lehigh from 1982-87), placing her ninth all-time among NCAA Division I coaches.

Fighting Irish Scoring Early TKOs

Part of Notre Dame's success this season can be traced to its penchant for jumping out to huge early leads and then keep its foot on the gas

2011-12

Trends

the rest of the way.

Ιn 12 games this year, the Fighting Irish have charged to a 20-point lead inside the opening 13 minutes of the game, going on to win all 12 of those contests by an average of 50.9 points per game. Overall,

ND Game-Opening Runs Indiana State 22-2 (13:59 left) (led 39-9 with 9:35 left in 1st half) Hartford 31-10 (9:46) (led 42-12 with 5:41 left in 1st half) (led 32-7 with 6:32 left in 1st half) at Creighton......23-3 (10:56) (led 30-3 with 5:38 left in 1st half) Marquette 34-14 (8:21) (led 49-21 with 1:29 left in 1st half) (led 35-11 with 4:48 left in 1st half) (led 39-7 with 6:58 left in 1st half) Longwood 27-0 (12:33) (led 45-12 with 1:15 left in 1st half) at Mercer 33-6 (12:11) (led 55-15 with 4:55 left in 1st half) at Seton Hall 29-9 (7:11) (led 49-16 with 0:00 left in 1st half) Pittsburgh 30-9 (8:27) (led 54-19 with 0:32 left in 1st half) Villanova 32-11 (7:41) (led 44-16 with 0:06 left in 1st half)

by nearly a 2-to-1 margin (1,000-527), with an average halftime score of 43-23.

Born To Run

Notre Dame

is outscoring

its opponents

in the first half

this season

In the latest NCAA statistics report, Notre Dame leads the nation in scoring offense, averaging 83.3 points per game this season. That's just one of five NCAA offensive categories in which the Fighting Irish rank among the top eight, along with scoring margin (second at +33.7 ppg.), assists (second at 19.7 apg.), field goal percentage (third at .486) and assist/turnover ratio (eighth at 1.21).

Notre Dame also has topped the 100-point mark twice (first time since 1998-99, second time in school history), and has scored at least 90 points in a game eight times this year, tying the school record set last season.

What's more, Notre Dame has done an excellent job of putting teams away, recording 18 20-point wins, and 11 victories by at least 30 points (second-most in school history behind the 12 30-point wins last year).

Century City

Twice this season, Notre Dame has gone "over the top", scoring 100 points in a game during victories at Mercer (128-42 on Dec. 30) and at home against BIG EAST Conference rival Pittsburgh (120-44 on Jan. 17).

Prior to this season, the Fighting Irish had never scored more than 113 points in a game (113-35 win over Liberty on Nov. 24, 1989, at the UCF Rotary Classic in Orlando, Fla.), and had scored in triple digits just 13 times in the program's first 34 seasons.

What's more, this marks just the second time Notre Dame has ever posted multiple 100-point games in the same season — in 1998-99, the Fighting Irish defeated No. 25/23 Illinois, 101-93, on Nov. 24 at Purcell Pavilion, before defeating West Virginia, 111-90, on Jan. 7, also at home.

As one might expect, Notre Dame's two offensive explosions rank as the top two single-game point totals in the nation in 2011-12. Oklahoma is third with a 117-point night against visiting Sacramento State on Nov. 13.

Lock It Up

Notre Dame ranks among the top 15 in the nation in five NCAA defensive statistical categories — steals (second at 14.0 spg.), scoring defense (fifth at 49.6 ppg.), turnover margin (fifth at +8.04), rebound margin (eighth at +11.4 rpg.) and field goal percentage defense (11th at .337).

The Fighting Irish have held 20 of their 23 opponents to 61 points or fewer, with a school record 15 failing to score more than 50 points against Notre Dame — last year's Fighting Irish squad had 14 games in which it allowed 50 points or fewer.

Notre Dame's defensive effort has extended to smaller increments as well. In their last 35 halves of basketball (dating back to the second half against No. 7/6 Duke on Nov. 26), the Fighting Irish have held their opponents to 25 points or fewer 24 times, including 15 halves when the opposition didn't crack 20 points.

'Tis The Season For Taking

Fueled by its aggressive defense, Notre Dame has been in the taking mood this year, forcing its opponents into at least 20 turnovers in 15 games thus far, with Fighting Irish foes averaging 24.3 giveaways per game, and Notre Dame chalking up a +8.04 turnover margin that is fifth-best in the nation.

The Fighting Irish wasted little time in setting the tone for their opponents this season, forcing a combined 112 turnovers in their first three games, an average of 37.3 per night, and converting those into 142 points (47.3 ppg.). That run was highlighted by an opponent season-high 46 turnovers against Akron on Nov. 11 at Purcell Pavilion, the third-most takeaways in school history, and second-most in the program's Division I era (49 vs. New Hampshire on Nov. 12, 2010).

The Fighting Irish have been especially hard on opponents in their 12 home games this season, forcing 28.4 turnovers per game and collecting at least 19 in each Purcell Pavilion contest thus far.

The Five-Finger Discount

Notre Dame comes into Sunday's game ranked second in the nation in steals with 14.0 thefts per game. The Fighting Irish also have recorded double-digit steals in 17 games this season, including three contests with 20-plus steals.

Highlighting this year's takeaway brigade for Notre Dame was a season-high 29-steal performance in the opening night victory against Akron on Nov. 11 at Purcell Pavilion. The Fighting Irish followed that up two days later with 25 thefts in a win over Indiana State, and nabbed 26 steals in a Dec. 28 win over Longwood.

Prior to last season, Notre Dame had posted 23 steals in a game just seven times in the first 33 years (and 991 games) of the Fighting Irish women's basketball program, and only three games with 25-plus steals in that time, none since a then-record tying 29 steals at Saint Louis on Jan. 31, 1991. What's more, Notre Dame had not earned a conference steals title since 1989-90, when it led the Midwestern Collegiate Conference (now the Horizon League) with 10.9 spg.

Yet, in the past two years (62 games), the

Day of the Week	
Sunday	3-1
Monday	1-0
Tuesday	4-0
Wednesday	3-0
Thursday	1-0
Friday	4-0
Saturday	6-0
Time of Game	
Day games (before 6 p.m local time)	10-1
Night games (6 p.m. or later local time)	12-0
Location	
Home games	12-0
Road games Neutral site games	<u>8-1</u> 2-0
	20
Halftime score Leading at the half	20-0
Tied at the half	1-0
Trailing at the half	1-1
Individual scoring	
Two or fewer double-figure scorers	2-0
Three double-figure scorers	8-1
Four double-figure scorers	6-0
Five or more double-figure scorers	6-0
Rebounding margin	
Grab more rebounds than opponents	19-0
Grab same number of rebounds	1-0
Grab fewer rebounds than opponents	2-1
Field goal shooting	
Higher pct. than opponent	21-0
Same pct. as opponent	0-0
Lower pct. than opponent	
Shoot 45% or better	12-0
Shoot less than 45%	10-1
Hold opponent under 40%	18-0
Free throw margin	10.0
Make more free throws	19-0
Make same number of free throws Make fewer free throws	<u>3-0</u> 0-1
_	
Turnovers Commit fewer turnovers	16-0
Commit same number of turnovers	2-1
Commit more turnovers	4-0
Miscellaneous Vs. Top 25 (AP or ESPN/USA Today polls)	7-1
On commercial television	7-1
In white jerseys	10-0
In alternate white jerseys (green trim)	3-0
In alternate white jerseys (pink trim)	0-0
In blue jerseys	9-1
In green jerseys	0-0
Margin of Victory	
1-5 points	1-0
6-10 points	2-0
11-15 points	1-1
16-20 points	2-0
21+ points	16-0
In overtime games	1-0
Conference Affiliation	1.0
America EastAtlantic Coast	<u>1-0</u> 1-0
Atlantic Sun	1-0
BIG EAST	9-0
Big Ten	1-0
Big 12	0-1
Conference LISA	1-0

Conference USA

Independent

Mid-American

Missouri Valley

Southeastern

Ivv League

Pac-12

Month

November

December

January

February

March

April



1-0

1-0

1-0

1-0

2-0

1-0

2-0

5-1

8-0

9-0

0-0

0-0

0-0



Quick

Fac

5

Notre Dame Quick Facts

Official Name: University of Notre Dame Location: Notre Dame, Ind. Enrollment: 8,372 (undergraduate) / 11,985 (overall) Founded: 1842 Colors: Gold and Blue Nickname: Fighting Irish School Fight Song: Notre Dame Victory March Conference: BIG EAST Arena: Purcell Pavilion at the Jovce Center (cap. 9.149) President: Rev. John I. Jenkins, C.S.C. Provost: Thomas G. Burish Executive Vice President: John Affleck-Graves NCAA Faculty Representative: Patricia Bellia Director of Athletics: Jack Swarbrick Senior Deputy Athletics Director/SWA: Missy Conboy Associate Athletics Director (WBB): Jill Bodensteiner Head Coach: Muffet McGraw (Saint Joseph's (Pa.) '77) Record: 666-253 (.725) - 30th season At Notre Dame: 578-212 (.732) - 25th season At Purcell Pavilion: 289-54 (.843) Associate Head Coach: Jonathan Tsipis (North Carolina '96) - 9th season Associate Coach: Carol Owens (Northern Illinois '90) - 12th season Assistant Coach: Niele Ivey (Notre Dame '00) - 5th season Coordinator of Basketball Operations: Stephanie Menio (Pittsburgh '04) - 7th season Associate Director of Operations & Technology: Angie Potthoff (Penn State '97) - 7th season Athletic Trainer: Anne Marquez Strength & Conditioning Coach: Craig Cheek Academic Counselor: Chad Grotegut Equipment Manager: Kathy Speybroeck Student Managers: Lucy Eckard (Sr., Orinda, Calif.) Nick Sigmund (Sr., Lakewood, III.)

Women's Basketball History

35th Season: 1st game, Dec. 3, 1977 vs. Valparaiso (W, 48-41) All-Time Record: 742-311 (.705) **Record At Purcell Pavilion:** 35th season, 366-88 (.806) Record In The BIG EAST (regular season): 17th season, 210-63 (.769) Conference/Membership Affiliations: AIAW D-III independent (1977-78 through 1979-80) AIAW D-I independent (1980-81) NCAA D-I independent (1981-82 through 1982-83) North Star (1983-84 through 1987-88) *Midwestern Collegiate (1988-89 through 1994-95) BIG EAST (1995-96 to present) **Regular-Season Conference Championships (8):** North Star - 1985, 1986 *Midwestern Collegiate - 1989, 1990, 1991, 1994, 1995 BIG EAST - 2001 **Conference Tournament Championships (5):** North Star - N/A *Midwestern Collegiate - 1989, 1990, 1991, 1992, 1994 BIG EAST - None NCAA Championship Appearances (18): National Champion - 2001 National Finalist - 2011 Final Four - 1997, 2001, 2011 Elite 8 - 1997, 2001, 2011 Sweet 16 - 1997, 1998, 2000, 2001, 2003, 2004, 2008, 2010, 2011 Berths - 1994, 1996-2011 **Consecutive NCAA Championship Appearances:** 16 (1996-present) NIT Appearances (4): 1986 (3rd place), 1989 (7th place), 1991 (8th place), 1995 (3rd place) **Consecutive Postseason Appearances:** 18 (1994-present); 17 NCAAs, 1 NIT * - now known as the Horizon League



Fighting Irish have had eight 23-steal games, with five outings of at least 25 thefts, and they claimed last year's BIG EAST steals crown with 11.8 steals per game during regular-season league play.

Individually, Notre Dame has 10 different players with double-digit steals this season (including four with at least 40 thefts), led by junior guard Skylar Diggins, who is fourth in the conference at 2.5 steals per game, and fifth-year senior guard Brittany Mallory, who is tied for seventh in the BIG EAST at 2.3 spg.

Helping Hands

Continuing a trend from last season, Notre Dame has shared the basketball very well during the first 23 games of the year.

In the latest NCAA statistics report, the Fighting Irish are second in the nation (and second in the BIG EAST) at 19.7 assists per game, including a season-high 33 assists against Pittsburgh on Jan. 17 (one of 12 games with 20-or-more assists this year, including five with at least 25 assists).

Individually, junior guard Skylar Diggins is 17th in the nation in assists (BIG EAST-best 5.7 apg.) and 14th in the country with a 2.34 assist/ turnover ratio (also tops in the conference).

What's more, Notre Dame has assisted on 65.5 percent of its field goals this season (453 of 692), compared to last year when the Fighting Irish registered assists on 60.9 percent of their baskets (669 of 1,099), with 16 games of at least 20 assists.

Experience Matters

Notre Dame has benefited from an experienced lineup this season, using the same starting five (guards Skylar Diggins, Brittany Mallory, Kayla McBride and Natalie Novosel, and forward Devereaux Peters) for all but two games this year (Dec. 30 at Mercer, when senior guard and Atlanta-area native Fraderica Miller earned the nod in her homecoming game; Jan. 7 vs. No. 2 Connecticut).

The foundation of this stable lineup has been the quartet of Diggins, Mallory, Novosel and Peters, who also started 34 of 39 games last year (Mallory missed two games with an ankle injury and came off the bench for two more, while Diggins relinquished her starting spot for Senior Day last year to allow walk-on forward Mary Forr to make the start). In the four games Mallory was not in the lineup last year, McBride earned the first starts of her college career.

Collectively, the current Notre Dame lineup has started 310 games in their careers (Diggins-91, Novosel-66, Peters-65, Mallory-63, McBride-25).

Spread The Wealth

Notre Dame has featured a balanced offense thus far, with at least three players scoring in double figures in 20 games, and at least four double-digit scorers in 12 games, including a season-high (and school record-tying) eight with at least 10 points against Pittsburgh on Jan. 17.

During the past three seasons (2009-10 to present), Notre Dame is 46-4 (.920) when it has at least four players score in double figures, with two of those losses coming in overtime (March

20	11-	12	Notre	Dame	Тор	Bench	Scorers
----	-----	----	-------	------	-----	-------	---------

		-
Player	Points	Opponent/Date
Markisha Wright	24	at Mercer, 12/30/11
Natalie Achonwa	20	at Creighton, 12/4/11
Natalie Achonwa	19	Pittsburgh, 1/17/12
Kaila Turner	17	at Mercer, 12/30/11
Natalie Achonwa	15	at Rutgers, 1/31/12
Natalie Achonwa	15	Kentucky, 12/18/11
Kaila Turner	14	Pittsburgh, 1/17/12
Markisha Wright	14	Indiana State, 11/13/11
Natalie Achonwa	13	at Mercer, 12/30/11
Kaila Turner	13	UCF, 12/20/11
Natalie Achonwa	12	UCF, 12/20/11
Markisha Wright	12	Akron, 11/11/11
Markisha Wright	11	Pittsburgh, 1/17/12
Kayla McBride	11	at Mercer, 12/30/11
Natalie Achonwa	11	at Purdue, 12/10/11
Ariel Braker	10	Villanova, 1/21/12
Kayla McBride	10	Connecticut, 1/7/12
Fraderica Miller	10	Longwood, 12/28/11
Fraderica Miller	10	Indiana State, 11/13/11
Game-high scorers in italic.		

28, 2010 - 77-72 vs. Oklahoma in NCAA Sweet 16 at Kansas City; Nov. 18, 2010 - 86-83 in double overtime vs. UCLA at Purcell Pavilion) and a third by a single point (Feb. 28, 2011 · 70-69 at DePaul).

The Fighting Irish also have had six different players lead them in scoring this season. Five of the six leading scorers this year also have registered at least one 20-point game to date, while 10 different Notre Dame players (of the 11 healthy Fighting Irish who have seen action to date) have scored in double figures at least once this year.

Improvement Continues On The Glass

After averaging 37.2 rebounds in its first six games (and holding the upper hand in that category only three times, with an aggregate minus-2 rebounding margin), Notre Dame has featured a marked improvement on the boards since its return from the Bahamas after the Thanksgiving weekend.

In their last 17 games, the Fighting Irish are averaging 44.4 rebounds a night, with an average rebounding margin of +15.6 rpg. Furthermore, Notre Dame has grabbed at least 40 rebounds 15 times in the past 17 games after not reaching that mark once in its first six contests.

According to the latest NCAA statistics report, Notre Dame ranks eighth in the country in rebounding margin (+11.4 rpg.) this year.

Windy City Warrior

Fifth-vear senior forward **Devereaux Peters** is in the midst of one of the best stretches of her college career, averaging 16.6 points and 11.4 rebounds per game with a .610 field goal percentage (36-of-59) in her last five outings.

Here's a look at some of the rare feats Peters (the Jan. 23 BIG EAST Player of the Week and a member of this week's BIG EAST Honor Roll) has been able to accomplish within the past two weeks:

Peters chalked up consecutive doubledoubles against No. 7/9 Tennessee (16 points, 16 rebounds), at St. John's (18 points, 15 rebounds), and at No. 13/14 Rutgers (10 points, career-high 17 rebounds) while adding a career high-tying six assists vs. UT and a season-best five blocks at St. John's.

perlatives

(BBG

EAST

Fra

Peters is the first Notre Dame player with three consecutive 15-rebound games since Feb. 16-24, 1979, when Jane Politiski had four consecutive games with at least 15 rebounds during the program's AIAW Division III era (21 at Marion, 15 vs. Valparaiso, 18 vs. Saint Mary's-Ind., 16 vs. St. Joseph's-Ind.).

[|]] ;] E] | [!] [!] [E

- · Peters is the fifth Fighting Irish player with three 15-rebound games in a single season, with Katryna Gaither the last to do so (four in 1996-97). The others in this elite club are Jane Politiski (school-record seven in 1977-78, four in 1978-79), Shari Matvey (five in 1979-80) and Letitia Bowen (three in 1992-93, four in 1993-94).
- Peters became the first Notre Dame player in nearly 20 years to record back-to-back 15-point/15-rebound games. Letitia Bowen was the last to pull that off, doing so on Dec. 21, 1992, vs. No. 20 Georgia (16 points, 15 rebounds) and then again on Dec. 30, 1992, vs. Georgetown (16 points, 18 rebounds).
- Peters became the first Fighting Irish player with three consecutive double-doubles since the 2004 NCAA Championship, when Jacqueline Batteast did so against Missouri State (17p/11r), Middle Tennessee (22p/12r) and No. 5/7 Penn State (22p/12r) from March 21-27, 2004.

The Diggins Factor

Notre Dame has posted an 82-15 (.845) record in the past three seasons, a mark that can be traced in no small part to the arrival of guard Skylar Diggins. The South Bend native has

helped lead the Fighting Irish to a spot in the 2011 NCAA national championship game and a berth in the 2010 NCAA Sweet 16, as well as a 13-9 record against AP Top 25 teams (7-7 vs. the AP Top 10) and an active 61game winning streak against unranked opponents (not appearing in either poll) since the start of the 2009-10 season.

ND Before & Since Skylar Diggins' Arrival		
	'07-0 9	<u>'10-12</u>
PPG	72.7	78.6
90p gms	11	20
30p wins	15	31
Opp <40p	2	12
Opp <50p	14	34
FG%	.434	.471
APG	14.8	18.1
A/TO ratio	0.94	1.07
SPG	10.7	13.1
Opp TO/gm	20.5	22.8
<u>NOTE</u> : ND playe years prior to Dig 10 season, has p	ggins' arriva	al for 2009-

Upon closer examination, Notre Dame's 15 losses in Diggins' career primarily have been verdicts that could have gone either way, with nine decided by single digits (five that were in doubt inside the final minute), and two that went to overtime.

With Diggins in uniform, the Fighting Irish have posted two of the top 10 most prolific offensive seasons in school history, averaging 77.0 ppg. last year after logging 77.1 ppg. in her freshman season (and Notre Dame is on pace to go well beyond those figures this year).

In addition, thanks to Diggins' penchant for steals (she has a 2.29 spg. career mark), the Fighting Irish have recorded the top two singleseason steal marks in program history with 495 thefts last year and 450 steals the season before. Last season also saw Notre Dame post the third-best defensive scoring average in school

history, allowing just 56.2 ppg. (the best since the 2000-01 Fighting Irish yielded 55.8 ppg. en route to the national championship).

A Rally To Remember

Notre Dame tied a school record by digging out of an 18-point second-half hole to defeat No. 7/6 Duke, 56-54 on Nov. 26 in the Junkanoo Jam Freeport

Division championship game at St. Georges High School in Freeport, Bahamas. Nearly

ND Largest Comeback Wins			
18	vs. Duke (11/26/11) - W, 56-54		
	(trailed 38-20 - 19:15 left in 2nd)		
18	at Vanderbilt (12/30/08) - W, 59-57		
	(trailed 46-28 - 15:56 left in 2nd)		
16	vs. Connecticut (3/30/01) - W, 90-75		
	(trailed 47-31 - 2:02 left in 1st)		
15	vs. Pittsburgh (2/28/06) - W, 72-65		
	(trailed 38-23 - 2:26 left in 1st)		

three years earlier on

Dec. 30, 2008, the Fighting Irish trailed 46-28 at No. 20/19 Vanderbilt with 15:56 left and came back to win, 59-57 at Memorial Gym in Nashville, Tenn.

This year's comeback victory over Duke marked the fourth time in program history Notre Dame has ralled from a deficit of 15 points or more to post a victory, with all four of these comebacks occurring in the past 11 seasons.

Beat The Clock

Senior guard Natalie Novosel hit a running bank shot at the foul line as the buzzer sounded to give Notre Dame a 56-54 win over No. 7/6 Duke on Nov. 26 in the Junkanoo Jam Freeport Division championship game at St. Georges High School in Freeport, Bahamas.

Novosel's buzzer-beater was the first winning shot at the horn by a Notre Dame player since Jan. 10, 2006, when Megan Duffy scored the last of her career-high 32 points with an offhanded layup at the overtime siren to earn a 67-65 win over Marguette at Purcell Pavilion.

Notre Dame also has had several players nail winning shots in the final minute of games during recent seasons. Prior to Novosel, Ashley **Barlow** was the last Fighting Irish player to pull off such late-game heroics, canning a threepointer with 34.2 seconds remaining to help Notre Dame take a 74-73 win at Syracuse on Jan. 30, 2010.

Another notable recent "beat-the-clock" moment for Notre Dame occurred on Dec. 5. 2007. when Charel Allen sank a foul-line jumper with 0.8 seconds remaining in overtime, lifting the Fighting Irish to an 86-84 win at Bowling Green.

Captain Clutch

The game-			
winning bas-	Novosel In Crunch Time		
ket by senior	11/15/10vs. #15 UCLA		
guard/tri-	(go-ahead FG at :08.6 of 1st OT)		
captain Nat-	1/8/11 vs. #2 Connecticut		
alie Novosel	(go-ahead FG with :30.8 left)		
against No.	2/28/11at #12/11 DePaul		
7/6 Duke on	(assist on go-ahead FG by		
Nov. 26 was	Devereaux Peters with :30 left)		
the fourth	11/26/11 vs. #7/6 Duke		
time in the	(winning FG with :00 left)		
time in the			
past two sea-			

sons the Lexington, Ky., native had a hand in a go-ahead basket in the final 30 seconds of

Notre Dame Superlatives In The BIG EAST Era (1995-96 to present)

- Longest winning streak: 23 games (Nov. 17, 2000-Feb. 14, 2001)
- Longest BIG EAST winning streak: 15 games (Jan. 5-Feb. 22, 2000)
- Longest losing streak: 3 games, four times (most recently: Feb. 24-March 3, 2007)
- Longest BIG EAST losing streak: 3 games, twice (most recently: Feb. 24-March 3, 2007)
- *Most points scored in a game: 128 at Mercer, Dec. 30, 2011
- *Most points scored in a BIG EAST game: 120 vs. Pittsburgh, Jan. 17, 2012
- Fewest points scored in a game: 38 vs. Villanova, Jan. 24 2004
- Fewest points scored in a non-BIG EAST game: 39 vs. Villanova, March 9, 2003 (tournament)
- Most points allowed in a game: 106 by Connecticut, Dec. 8, 1998
- Most points allowed in a non-BIG EAST game: 96 by Connecticut, March 2, 1999 (tournament)
- Fewest points allowed in a game: 21 by Southeast Missouri State, Jan. 2, 2011
- Fewest points allowed in a BIG EAST game: 31 by St. John's, Feb. 13, 2002
- *Largest margin of victory: 86 at Mercer (128-42), Dec. 30, 2011
- *Largest margin of victory in BIG EAST game: 76 vs. Pittsburgh, Jan. 17, 2012
- *Largest margin of victory in home game: 76, twice (MR: vs. Pittsburgh, Jan. 17, 2012)
- *Largest margin of victory in road game: 86 at Mercer (128-42), Dec. 30, 2011
- Largest losing margin: 39 at Tennessee (89-50), March 17.2002
- Most points allowed in a win: 93 by Illinois (101-93), Nov. 24, 1998
- Most points scored in a loss: 84 vs. Texas A&M (88-84, ot), Dec. 3, 1995
- Fewest points scored in a win: 38 vs. Villanova (38-36), Jan. 24, 2004
- Fewest points allowed in a loss: 48 vs. Villanova (48-45), Feb. 26, 2002
- *Largest deficit overcome to win a game: 18, twice (MR: vs. Duke (56-54), Nov. 26, 2011)
- Largest deficit overcome to win a home game: 15 vs. Pittsburgh (72-65), Feb. 28, 2006
- Largest lead given up in a loss: 17 vs. Texas Tech (69-65), March 25, 2000
- Most consecutive points scored: 36 vs. Southeast Missouri State (97-21), Jan. 2, 2011
- Most consecutive points scored (start of game): 36 vs. Southeast Missouri State (97-21), Jan. 2, 2011
- *Largest halftime lead: 43 vs. Indiana State (58-15), Nov. 13, 2011
- Largest halftime deficit: 26 at Tennessee (53-27), March 17, 2002
- *Highest field goal percentage: .702 (40-57) at Mercer, Dec. 30, 2011
- Lowest field goal percentage: .220 (13-59) at Seton Hall, March 1, 2005
- Highest three-point percentage: 1.000 (5-5) vs. Duke, Nov. 17, 2004
- Highest free throw percentage: 1.000 (18-18) at Valparaiso, Nov. 30, 2004
- Most three-point field goals made: 13, twice (most recently: at Miami (Fla.), Jan. 2, 2002)
- *Most free throws made: 43 at Mercer, Dec. 30, 2011
- Most rebounds: 67 vs. Duke, Nov. 21, 1998 *Most assists: 33 vs. Pittsburgh, Jan. 17, 2012
- Most blocked shots: 16 vs. Boston College, Feb. 10, 2002
- Most steals: 36 vs. New Hampshire, Nov. 12, 2010 Most turnovers forced: 49 vs. New Hampshire, Nov. 12, 2010
- Fewest turnovers committed: 3 at Maryland, Nov. 16, 2007

* - mark set during 2011-12 season





2011-12

Awards

G Skylar Diggins

John R. Wooden Award Midseason Top 20 List
BIG EAST Player of the Week (Jan. 9)
BIG EAST Player of the Week (Nov. 21)
BIG EAST Weekly Honor Roll (Jan. 30)
BIG EAST Weekly Honor Roll (Jan. 2)
BIG EAST Weekly Honor Roll (Nov. 28)
Junkanoo Jam (Freeport Division) All-Tournament Team
Preseason WNIT All-Tournament Team
Associated Press Preseason All-American
ESPN.com Preseason All-American
Sporting News Preseason First-Team All-American
Athlon Sports Preseason First-Team All-American
WBCA/State Farm Wade Trophy Watch List
Naismith Trophy Watch List
BIG EAST Preseason Player of the Year
Preseason All-BIG EAST (unanimous)

<u>G Natalie Novosel</u>

Lowe's Senior CLASS Award Finalist			
John R. Wooden Award Midseason Top 20 List			
Junkanoo Jam (Freeport Division) MVP			
BIG EAST Player of the Week (Dec. 19)			
BIG EAST Weekly Honor Roll (Jan. 16)			
Preseason WNIT All-Tournament Team			
Sporting News Preseason Second-Team All-American			
WBCA/State Farm Wade Trophy Watch List			
Naismith Trophy Watch List			
Preseason All-BIG EAST			

F Devereaux Peters

BIG EAST Player of the Week (Jan. 23) BIG EAST Weekly Honor Roll (Jan. 30) Associated Press Preseason All-American (*hon. mention*) Sporting News Preseason Third-Team All-American WBCA/State Farm Wade Trophy Watch List John R. Wooden Award Watch List Naismith Trophy Watch List Preseason All-BIG EAST

F Markisha Wright

BIG EAST Freshman of the Week (Jan. 2)

Top Purcell Pavilion Crowds

Rk.	Date	Opponent	Result	Atten.
T1.	1/15/01	#1 Connecticut	W, 92-76	11,418*
T1.	2/24/01	Georgetown	W, 65-53	11,418*
T1.	12/31/05	#1 Tennessee	L, 51-62	11,418*
<u>T1.</u>	1/5/08	#3 Tennessee	L, 63-87	11,418*
T1.	1/27/08	#1 Connecticut	L, 64-81	11,418*
T1.	12/7/08	#17 Purdue	W, 62-51	11,418*
7.	12/2/07	Michigan	W, 77-46	10,825
8.	1/27/09	Rutgers	L, 68-78	10,082
9.	2/8/09	#25 DePaul	W, 62-59	10,011
10.	2/10/02	#16 Boston College	W, 60-44	9,676
11.	3/19/01	Michigan (NCAA)	W, 88-54	9,597
12.	12/3/06	Indiana	L, 51-54	9,494
13.	1/4/03	#7 Purdue	L, 54-71	9,483
T14.	12/31/09	#18 Vanderbilt	W, 74-69	9,149*
T14.	1/24/10	#16 West Virginia	W, 74-66	9,149*
T14.	2/6/10	Pittsburgh	W, 86-76	9,149*
T14.	2/14/10	DePaul	W, 90-66	9,149*
T14.	2/23/10	Marquette	W, 82-67	9,149*
<u>T14.</u>	3/1/10	#1 Connecticut	L, 51-76	9,149*
T14.	12/5/10	Purdue	W, 72-51	9,149*
T14.	1/8/11	#2 Connecticut	L, 76-79	9,149*
T14.	1/23/11	St. John's	W, 69-36	9,149*
T14.	2/12/11	Rutgers	W, 71-49	9,149*
<u>T14.</u>	2/26/11	Cincinnati	W, 66-48	9,149*
<u>T14.</u>	12/18/11	#8 Kentucky	W, 92-83	9,149*
<u>T14.</u>	12/28/11	Longwood	W, 92-26	9,149*
<u>T14.</u>	1/7/12	#2 Connecticut	W, 74-67 (ot)	
<u>T14.</u>	1/21/12	Villanova	W, 76-43	9,149*
<u>T14.</u>	1/23/12	#7 Tennessee	W, 72-44	9,149*

* = indicates sellout crowd (11,418 thru '08-09; currently 9,149) Rankings from AP poll // **Boldface** games played in 2011-12



regulation or overtime. What makes this run by Novosel even more remarkable is the fact that all four of her late-game performances came against top-15 opponents, with the past two coming away from home.

The Model Of Consistency

The Jan. 23 win over No. 7/9 Tennessee marked the end to a remarkable streak, as senior guard/tri-cap-

tain **Natalie Novosel** was held to four points, her first singledigit point total since March 7, 2011, when she had eight points in Notre Dame's 71-67 BIG

ap			
alie	ND Consecutive Games		
was	Scoring In Double Figures		
our			
her	76 Katryna Gaither		
le-	(Dec. 28, 1994-Jan. 21, 1997)		
int	27 Natalie Novosel		
	(March 8, 2011-Jan. 21, 2012)		
nce	24 Beth Morgan		
7,	(Feb. 10, 1994-Jan. 19, 1995)		
nen	22 Ruth Riley		
ght	(Dec. 3, 2000-Feb. 27, 2001)		
0	22 Sandy Botham		
in	(Dec. 4, 1987-Feb. 25, 1988)		
ıe's			

EAST Championship semifinal win over No. 9/13 DePaul at the XL Center in Hartford, Conn.

Novosel's 27-game double-digit scoring streak is the second-longest in school history, and was the longest by a Fighting Irish player in 15 seasons.

Katryna Gaither staked an ironclad claim to the school record with a remarkable 76-game double-figure scoring streak from 1994-97.

A Grand Trio

Notre Dame has had two of its captains score their 1,000th career point this season — senior guard **Natalie Novosel** hit the milestone on a free throw with 14:20 remaining on Nov. 13 against Indiana State,

while fifthyear senior forward **Devereaux Peters** reached the landmark on a layup 16:52 left on Dec. 28 vs. Longwood.

ND 1,000-Point Scorers				
9.	Ashley Barlow ('06-'10) 1,492			
10.	Sandy Botham ('84-'88) 1,460			
	Skylar Diggins ('09-pres.) 1,460			
14.	Lindsay Schrader ('05-'10) 1,429			
15.	Shari Matvey ('79-'83) 1,373			
16.	♦Natalie Novosel ('08-pres.) 1,322			
23.	Courtney LaVere ('02-'06) 1,150			
24.	Becca Bruszewski ('07-'11) 1,148			
25.	Devereaux Peters ('07-pres.) 1,136			

Novosel currently ranks 16th in school history with 1,322 points, while Peters became the 30th member of the Fighting Irish 1,000-Point Club and presently stands 25th with 1,136 points.

Together with junior guard **Skylar Diggins** (tied for 10th with 1,460 points), Notre Dame has three active players in that elite Fighting Irish club for the third time in school history. In both 2000-01 and 2009-10, Notre Dame also had three 1,000-point players on the roster, with the third reaching that total in her final career game (**Kelley Siemon** in 2001 NCAA national championship game vs. Purdue, **Melissa Lechlitner** in 2010 NCAA Sweet 16 game vs. Oklahoma).

The Fighting Irish could have a fourth player reach the scoring millennium later this season — fifth-year senior guard **Brittany Mallory** has 882 career points. Should Mallory hit the 1,000-point mark, it would be the first time in the 35-year history of Notre Dame women's basketball that a quartet of active 1,000-point scorers were on the roster at the same time.

What's more, Peters became the seventh player from Notre Dame's 2009-10 NCAA Sweet 16 team to reach the 1,000-point plateau during her career, along with Diggins, Novosel, Lechlitner, **Ashley Barlow** (ninth at 1,492), **Lindsay Schrader** (14th at 1,429) and **Becca Bruszewski** (24th at 1,148) — and that doesn't even include Mallory, who also was part of that season's 13-player roster.

More Than Tough Enough

Fifth-year senior guard/tri-captain **Brittany Mallory** is closing in on a a somewhat-overlooked and key career milestone, as she is second in school history with 135 games played, one back of her former teammate and co-captain **Becca Bruszewski**, who played in a record-setting 136 games from 2007-11.

Aside from the 2008-09 season that Mallory largely missed after injuring her knee in the seventh game at Michigan, she has missed only three other games in her career to date — one as a freshman in 2007-08 (at Richmond) due to an acute illness and two last season (at Kentucky, vs. IUPUI) following an ankle injury suffered against UCLA.

Not bad for a player who also was an All-America lacrosse standout coming from the McDonogh School in suburban Baltimore. In fact, head coach **Muffet McGraw** foreshadowed Mallory's endurance at Notre Dame way back on Signing Day, when she said — "You know she's going to be tough when she's used to getting beat in the head with a lacrosse stick every day."

Game #23 Recap: Rutgers

Devereaux Peters had 10 points and a careerhigh 17 rebounds to lead second-ranked Notre Dame to a 71-41 victory over No. 13/14 Rutgers on Tuesday night at the Louis Brown Athletic Center in Piscataway, N.J.

The fifth-year senior became the first Fighting Irish player to have three consecutive doubledoubles since **Jacqueline Batteast** did it in the 2004 NCAA tournament.

The Fighting Irish lost only once this season, falling to No. 1 Baylor. They have won 19 consecutive games — the third longest streak in school history. They ran through Tennessee, St. John's and now Rutgers the last three games.

Skylar Diggins scored 18 points and Natalie Achonwa added 15 as the Fighting Irish had a balanced offense. Kayla McBride had 13 points and 10 rebounds for Notre Dame. The Fighting Irish controlled the boards against the Scarlet Knights, outrebounding them 52-24.

Notre Dame (22-1, 9-0 BIG EAST) completed a perfect January for the fifth time under head coach **Muffet McGraw** and the first since 2001.

Trailing 9-8 early on, Notre Dame went on a 22-6 run over the next seven minutes to take control. The Fighting Irish hit five three-pointers during the spurt, including three by Diggins.

They led by 17 at the half and blew Rutgers away in the second half, winning by the largest margin in the series' history.

Beyond The Box Score — Rutgers

Notre Dame improves to 7-1 against ranked opponents this season, including a 4-1 re-

cord away from home (3-1 on the floor of a Top 25 opponent).

- ٠ Four of the seven Fighting Irish wins over ranked opponents have been by 20 points or more, including three by at least 28 points (two of those three on the road - 66-38 at No. 12/14 Purdue on Dec. 10; 71-41 at No. 13/14 Rutgers Tuesday night).
- The 30-point margin is the largest for Notre Dame ever on the home court of an Associated Press Top 25 opponent, topping the 28-point spread at Purdue earlier this year.
- The margin also is the largest for the Fighting Irish against an AP Top 25 opponent since Feb. 25, 2004, when they defeated No. 21/19 Miami (Fla.), 93-58 at Purcell Pavilion.
- Notre Dame sets a school record by holding its opponent to 50 points or fewer for the 15th time this year (old mark was 14, set last season).
- Notre Dame earns its third consecutive win in the series with Rutgers, the first time the Fighting Irish have ever posted three wins in a row over the Scarlet Knights.
- . Notre Dame picks up its second consecutive win over Rutgers at the Louis Brown Athletic Center, the first time the Fighting Irish have downed the Scarlet Knights on back-to-back visits to Piscataway, N.J., since March 1, 1999 and Feb. 19, 2000.
- Notre Dame posts its largest margin of victory in the series with Rutgers and holds the Scarlet Knights to their lowest point total in the series.
- Notre Dame's 52 rebounds were the most it . has piled up in BIG EAST play this year.
- McBride logged her second career doubledouble, adding to the double dip (10 points, career-high 12 rebounds) she had against Connecticut on Jan. 7 at Purcell Pavilion.

Polling Station

Notre Dame is ranked No. 2 in this week's Associated Press poll, its 13th consecutive week in the top five of the media balloting. The Fighting Irish also earned a preseason No. 2 ranking that was their highest since the final 2000-01 poll (taken before the the NCAA Championship), and also was the highest Notre Dame had ever been ranked in the AP preseason poll, topping its No. 4 debut in 2009-10.

Notre Dame received six first-place votes in the 2011-12 AP preseason poll (and four the following week), the first time it received consideration for the top

2.

3.

2

3.

spot since March 11. 2001, when the Fighting Irish earned five first-place votes (they were ranked No. 2 after falling at Connecticut. 79-76 in the BIG EAST tournament final). The previous week, Notre Dame had 33 firstplace votes in its sixth week with the No. 1 ranking in the AP poll.

This week's No. 2 ranking marked the 90th consecutive AP poll appearance for the Fighting Irish, extending the program record that started with the AP preseason poll in 2007-08 (the old record was 59 consecutive weeks from 1998-2001). In fact, every current Notre Dame player has competed for a ranked Fighting Irish squad throughout her career, spending more than half (52) of those appearances in the AP Top 10.

This year's No. 2 preseason ranking also represents the 12th time in the past 13 years (starting with the 1999-2000 campaign) that Notre Dame has appeared in the initial AP poll, something only nine schools in the nation have done - Connecticut, Duke and Tennessee have shown up in all 13 during that span, while Georgia, North Carolina, Oklahoma and Stanford join the Fighting Irish with 12 preseason AP poll berths.

Notre Dame has been ranked in the AP poll for 229 weeks during the program's 35-year history, with every one of those appearances coming in the Muffet McGraw era (since 1987-88). McGraw ranks 11th among all active NCAA Division I head coaches for weeks in the AP poll, and 20th all-time in that category.

In addition, the Fighting Irish are No. 2 in this week's ESPN/USA Today/WBCA coaches' poll, holding that spot for the fourth consecutive week after they also held it for the first two weeks of the season. Like the AP poll. Notre Dame earned its best-ever preseason ranking (second) in the coaches' poll, topping its No. 5 placement to begin the 2000-01 campaign. The Fighting Irish also collected five first-place votes in this year's preseason coaches' survey (and two a week later), their first nods for the top spot since the final '00-01 balloting, when they received all 40 first-place votes after winning the national championship.

Notre Dame has been ranked in the coaches' poll for 91 of the past 92 weeks, falling just outside the Top 25 in the final poll of the 2008-09 season. Nevertheless, the Fighting Irish have appeared in the coaches' poll for a total of 222 weeks during their history (all coming during McGraw's tenure).

This marks the fourth consecutive season

Notre Dame has been ranked in the top 10 of the ESPN/USA Today/ WBCA poll, as well as 10 of the past 14 campaigns (1998-99 to present).

More Polling Data

Notre Dame head coach Muffet McGraw is one of 31 people in NCAA Division I women's basketball history who have both played for and coached a team that has appeared in the Associated Press Top 25 poll.

Besides her 229 AP poll appearances while coaching at Notre Dame, McGraw was the starting point guard at Saint Joseph's (Pa.) as a senior in 1977, helping the Hawks to No. 3 in the nation.

AP Poll Appearances As Player & Coach (active coaches only)

Amanda Butler (Florida) Cori Close (UCLA) Sylvia Crawley (Boston Coll.) June Daugherty (Wash. St.) Nell Fortner (Auburn) MaChelle Joseph (Ga. Tech) Joanne McCallie (Duke) Muffet McGraw (ND) Katie Meier (Miami-Fla.) Kim Mulkev (Bavlor) Kathy Olivier (UNLV) Jennifer Rizzotti (Hartford) Dawn Staley (S. Carolina) Charli Turner Thorne (Ariz. St.) Coquese Washington (Penn St.) Terri Williams-Flournoy (G'town) NOTES: Current teams listed ... all

coaches shown have made AP poll with current teams except Daugh-erty (did so at Boise State and Washington), Olivier (UCLA) and and Staley (Temple) ... Butler and Olivier are coaching at their alma maters ... Turner-Thorne is on sabbatical for the 2011-12 season.

Notre Dame head women's basketball coach Muffet

N

Signees

McGraw announced Nov. 9 that three of the country's top high school student-athletes have chosen to continue their academic and athletic careers with the Fighting Irish, each signing a National Letter of Intent to attend Notre Dame beginning in the fall of 2012.

Hannah Huffman, a 5-9 guard from Diablo, Calif. (Carondelet High School), Jewell Loyd, a 5-10 guard from Lincolnwood, III. (Niles West High School) and Michaela Mabrey, a 5-10 guard from Belmar, N.J. (Manasquan High School) all made their official commitments to the Fighting Irish during the early signing period.

All three student-athletes are rated among the top 40 players in the country by various national recruiting services. As a group, this trio currently is ranked No. 3 by multiple recruiting outlets and is a consensus top-10 class by all major services, giving Notre Dame a Top 25 class for the 16th consecutive year. a streak only two other schools in the country (Connecticut and Tennessee) can match.

A capsule look at the newest additions to the Notre Dame women's basketball program follows:

HANNAH HUFFMAN, 5-9, G (Diablo, Calif./Carondelet)

Statistics/Records: Beginning fourth year at Carondelet (combined record of 85-14, .859) ... career per-game statistical averages of 11.8 points, 4.5 rebounds, 3.5 assists and 2.7 steals coming off best season to date in 2010-11, helping Carondelet to 29-4 record and No. 20 national ranking by MaxPreps while averaging 16.3 ppg., 6.3 rpg., 3.6 apg., 3.5 apg. and 1.2 bpg. (led team in scoring assists and steals, finished second in rebounds and blocks) ... shot 53-percent from the floor, including 48-percent from three-point line, both of which also were team highs . averaged 31.0 ppg. in final three games of state tournament, including a game-high 30 points in NorCal Division I championship game vs. Berkeley ... also played for high-powered East Bay Xplosion AAU team.

Awards/Honors: Sporting News honorable mention All-American (2011) ... NorCal Preps/Rivals.com Northern California Division I Player of the Year (2011) ... consensus all-state selection in 2011 ... three-time first-team all-state choice in her class ... 2011 first-team all-region pick ... 2011 San Francisco Chronicle Contra Costa/Tri-Valley Player of the Year ... 2011 first-team all-metro selection ... ranked 27th by All-Star Girls Report ... ranked 52nd by ESPN Hoopgurlz ... ranked 63rd by Blue Star Basketball.

JEWELL LOYD, 5-10, G (Lincolnwood, III./Niles West)

Statistics/Records: Entering fourth year as starter at Niles West (combined record of 71-22, .763) ... career per-game statistical averages of 25.0 points, 11.7 rebounds, 4.7 assists, 4.0 steals and 3.3 steals ... begins senior year with 2,241 career points, and could become just seventh player in Illinois girls' basketball history to score 3,000 points (only the third in 20 years) ... as a junior in 2010-11, averaged 30.1 ppg., 15.0 rpg., 4.5 spg., 4.1 apg. and 3.2 bpg., while registering 24 double-doubles (including one triple-double) and shooting 53-percent from the field ... played AAU ball for Midwest Elite with career per-game statistical averages of 24.0 points, 11.0 rebounds, 5.3 assists, 4.3 steals and 3.0 blocks ... member of 2010 USA Basketball Under-17 World Championship Team that went 8-0 and captured the gold medal in Toulouse, France ... averaged 8.6 points and 4.0 rebounds per game while shooting .460 from the field and .353 from the three-point line.

Awards/Honors: Naismith Player of the Year Watch List (2012) . MaxPreps honorable mention All-American (2011) ... ESPN Rise Underclass All-American (2010) ... three-time all-state, all-area and all-conference selection ... ranked No. 3 in Class of 2012 by Blue Star Basketball, All-Star Girls Report and Collegiate Girls Basketball Report ... ranked No. 4 by ESPN Hoopgurlz.

MICHAELA MABREY, 5-10, G (Belmar, N.J./Manasguan)

Statistics/Records: Beginning fourth prep season (third at Manasquan) ... career per-game statistical averages in two seasons at Manasquan of 24.8 points, 7.3 rebounds, 3.2 assists and 1.8 steals ... as a junior in 2010-11, averaged 23.4 ppg., 9.0 rpg., 5.9 apg. and 3.8 spg., while knocking down 42 three-pointers and .883 from the free throw line ... sparkled on AAU circuit, playing for New Jersey Demons.

Awards/Honors: 2011 second-team all-state selection ... 2011 all-metro (tri-state) first-team pick ... 2011 Coast Star Offensive Player of the Year ... 2010 Newark Star-Ledger Sophomore of the Year ... three-time all-region and all-conference choice ranked 20th by Blue Star Basketball ... ranked 32nd by ESPN Hoopgurlz ... ranked 36th by All-Star Girls Report ... ranked 76th by Collegiate Girls Basketball Report.

Notre Dame Incoming Class of 2012

Hannah Huffman	5-9, G, Diablo, Calif. (Carondelet)
Jewell Loyd	5-10, G, Lincolnwood, III. (Niles West)
Michaela Mabrey	5-10, G, Belmar, N.J. (Manasquan)



AP Poll Appearances

Active D-I Coaches

1. Summitt (Tenn) 612

11. ♦McGraw (ND) 229

All-Time D-I Coaches

1. Summitt (Tenn) 612

20. ♦McGraw (ND) 229

NOTE: through Jan. 30 AP poll; mos

recent team coached is listed

VanDerveer (Stan) 420

Landers (UGa)

19. Blair (TAMU)

21. Weller (Md)

VanDerveer (Stan) 420

473

259

473

259

227

Landers (UGa)

10. Blair (TAMU)



Record

Book

INDIVIDUAL CAREER RECORDS

Scoring Average

5.	♦Skylar Diggins (2009-p)15.1	6
4.	Jacqueline Batteast (2001-05)15.2	2
3.	Ruth Riley (1997-2001)15.8 Jacqueline Batteast (2001-05)15.2 ♦Skylar Diggins (2009-p)15.1	2
	Katryna Gaither (1993-97)16.6	
1.	Beth Morgan (1993-97)18.6	ž

Career 20-Point Games

4.	Jacqueline Batteast (2001-05)	32
5.	Charel Allen (2004-08)	29
	Trena Kevs (1982-86)	29

7. ♦Skylar Diggins (2009-p)......27

Highest Field Goal Percentage (min. 400 att.)

3.	Heidi Bunek (1985-89)	
4.	Sandy Botham (1984-88)	
5.	Krissi Davis (1987-91)	579 (462-798)
6.	◆Devereaux Peters (2007-p)	559 (471-842)

7. Carrie Bates (1981-85)553 (439-794)

Most 3-Point Field Goals Made

4.	Niele Ivey (1996-2001)	190
5.	Megan Duffy (2002-06)	161
	Ashley Barlow (2006-10)	

7	A Dritton	Mallon	(2007 m) 1	25
1.	▼Drittany	/ ivialiory	(2007-p)1	20

Most Free Throws Made

1.	Ruth Riley (1997-2001)51	8
2.	Beth Morgan (1993-97)44	7
3.	Megan Duffy (2002-06)40	3
4.	Natalie Novosel (2008-p)	3

Most Rebounds

9.	◆Devereaux Peters (2010-11)	767
8.	Sandy Botham (1984-88)	774
7.	Margaret Nowlin (1988-92)	826
6.	Lindsay Schrader (2005-10)	828

9. •	Devereau	x Peters	(2010-	11)		ſ
-------------	----------	----------	--------	-----	--	---

Most Assists

4.	Karen Robinson (1987-91)579	l
5.	Coquese Washington (1989-93)554	l
6	Megan Duffy (2002-06) 500	L

υ.	Wegan Duny (2002 00)	1
7.	Skylar Diggins (2009-p)	1

Most Blocked Shots

1.	Ruth Riley (1997-2001)	370
2.	Devereaux Peters (2007-p)	178
3.	Amanda Barksdale (1999-2002)	170
Me	ost Steals	
3.	Ashley Barlow (2006-10)	
	Mary Gavin (1984-88)	281

8.	Skylar Diggins (2009-p)	.222
7.	Krissi Davis (1987-91)	.226
6.	Karen Robinson (1987-91)	.228
5.	♦Brittany Mallory (2007-p)	
	Mary Gavin (1984-88)	.281

Games Played

wski (2007-11)136
llory (2007-p)135
6-2001)132
tner (2006-10)131
97-2001)131
n (1995-99)131
(2006-10)
999-2003) 130
on (1996-2000)130
004-08)129
1998-2002)129
osel (2008-p)128
Peters (2007-p)113



Of the 31 people on this list, 16 currently are NCAA Division I head coaches (see accompanying chart), with McGraw and Baylor's Kim Mulkey are the only active skippers to play for and coach a team in the AP poll, and coach that team to a national title (McGraw in 2001, Mulkey in 2005).

Half And Half

During the past 11 seasons, Notre Dame has been nearly unbeatable when it has the lead at halftime. The Fighting Irish are 236-18 (.929) since the start of the 2000-01 campaign when they go into the dressing room with the lead, including wins in 164 of their last 176 such contests (.932).

What's more, in the past three seasons (2009-10 to present), Notre Dame is 73-1 (.986) when leading at the half, with the only loss coming on April 5, 2011, in the NCAA national championship game at Conseco Fieldhouse in Indianapolis (Notre Dame led Texas A&M, 35-33 at intermission before falling 76-70).

The Best Offense Is A Good Defense...

During the past 17 seasons, Notre Dame has discovered that a solid defensive effort can almost certainly guarantee a victory. In fact, since the beginning of the 1995-96 season (Notre Dame's first in the BIG EAST Conference), the Fighting Irish have an amazing 249-15 (.943) record when they hold their opponents below 60 points in a game, including 19 contests this year.

...But Sometimes You Have To Score If You Want To Win

Not resting solely on its defensive laurels, Notre Dame also seemingly has found the magic mark when it comes to outscoring its opponents. During the past 17 seasons (since 1995-96), the Fighting Irish are 164-6 (.965) when they score at least 80 points in a game. The only blemishes on that record are three overtime losses to Texas A&M (88-84) and Michigan State (87-83) in 1995 and UCLA (86-83 in double OT) in 2010, as well as a 106-81 loss to Connecticut in 1998, an 81-80 loss to DePaul in 2008, and a 94-81 setback at Baylor in 2011.

In the past three years (2009-10 to present), Notre Dame is 41-2 (.953) when topping the 80-point mark, having reached that level in 12 games this season and winning 11 times.

Now That's A Home Court Advantage

One of the hallmarks of Notre Dame's success has been its stellar play at home. In fact, the Fighting Irish have been virtually untouchable at home in recent years, winning 216 of their last 243 games (.889) at the 9,149-seat Purcell Pavilion, including winning streaks of 51 and 25 games in that span (and an active run of 19 in a row). Notre Dame also has a 117-19 (.860) record in BIG EAST Conference play at the former Joyce Center, sporting a programrecord 31-game league winning streak at home before it ended with a 48-45 loss to Villanova in the '02 home finale.

The Fighting Irish have been particularly

strong when it comes to non-conference games at home, winning 101 of their last 109 non-BIG EAST contests (.927) at Purcell Pavilion, dating back to the 1994-95 season. Five of the eight losses in that span came at the hands of Big Ten Conference opponents (four by 12 points or less) - Wisconsin in 1996 (81-69), Purdue in 2003 (71-54), Michigan State in 2004 (82-73 OT), Indiana in 2006 (54-51) and Minnesota in 2009 (79-71) — with the other defeats coming to Tennessee in 2005 (62-51) and 2008 (87-63), and to UCLA in 2010 (86-83 in 2OT). The Purdue loss also snapped a 33-game nonconference home winning streak which began after the UW setback.

Since its inaugural season in 1977-78, Notre Dame has played all of its games at the former Joyce Center, posting a 366-88 (.806) record at the venerable facility. Three times (1999-2000, 2000-01 and 2003-04), the Fighting Irish went a perfect 15-0 at home, which was the school record for home victories in a season prior to the 2009-10 campaign, when Notre Dame went 16-1, capped by an 84-66 triumph over Vermont in the second round of the NCAA Championship.

Irish Are The Hottest Ticket In Town

The past two seasons have seen an unprecedented surge in fan support for Notre Dame women's basketball, as the Fighting Irish set new program records for the highest year-end NCAA attendance ranking (fourth in 2009-10), highest average attendance (8,553 fans per game in 2010-11) and most sellouts in a single season (six in 2009-10). And, as the old saying goes - "you ain't seen nothin' yet."

For the third consecutive year, Notre Dame fans exhausted the program's season ticket packages (7,500) and have snapped up singlegame ducats at a rate that helped the Fighting Irish already sell out five games (Dec. 18 vs. Kentucky, Dec. 28 vs. Longwood, Jan. 7 vs. Connecticut, Jan. 21 vs. Villanova, Jan. 23 vs. Tennessee), and put several others (Feb. 5 vs. DePaul, Feb. 12 vs. West Virginia and Feb. 25 vs. USF) within striking distance of a sellout.

What's more, through its first 12 home games this season, Notre Dame is averaging 8,749 fans per game, including those aforementioned five sellouts (9,149). The Fighting Irish now have posted 16 sellouts in the past three seasons and 22 in program history.

While some additional tickets may be available on the day or week of the game for individual contests this season (depending on returned inventory by visiting teams and other constituencies), it's entirely possible that Notre Dame will flirt with a sell out for every one of its home games during the 2011-12 regular season.

Fighting Irish On Your Radio Dial

Beginning with the 2008-09 athletics year, the Notre Dame athletics department announced it had partnered with the LeSEA Broadcasting Network, making Pulse FM (96.9/92.1) the new radio home of Notre Dame women's basketball in the South Bend market.

LeSEA originates all Notre Dame women's basketball games, with those events

Heart

Of The

lrish

carried on Pulse FM (96.9/92.1), marking a return to the FM side of the dial for the first time since the 1998-99 season. Combined, these two stations blanket the nation's No. 91 media market (South Bend-Elkhart), covering a 21-county area in northern Indiana and southwest Michigan that contains more than 1.4 million listeners (better than 800,000 in the greater South Bend area alone). All told, Notre Dame's women's basketball network stretches from Kalamazoo, Mich., to the north, North Judson, Ind., to the west, Macy, Ind., (home of former Fighting Irish All-America center **Ruth Riley**) to the south, and LaGrange, Ind., to the east.

Women's basketball game broadcasts also continue to be streamed live and free of charge on Notre Dame's official athletics web site (<u>www.UND.com</u>) through the Fighting Irish Digital Media package.

Bob Nagle, the voice of Notre Dame women's basketball from 1996-97 through 1998-99 (including the program's first NCAA Final Four berth in 1997), is now in the fourth season of his second stint as the radio play-by-play broadcaster for the Fighting Irish.

Notre Dame On The Small Screen

Notre Dame will have at least 23 regular season games televised during the 2011-12 season. Highlighting this year's broadcast schedule are 11 nationally- or regionally-televised Fighting Irish women's basketball contests, including the program's fifth-ever appearance on network television, and second in as many years (Jan. 7 vs. Connecticut on CBS) and six showings on the ESPN family of networks, including three appearances on that entity's famed "Big Monday" telecast.

In addition, Notre Dame continues to expand its broadcast reach globally on the Internet. For the sixth consecutive season, all Fighting Irish regular-season home games not selected for commercial TV coverage (as well as the Nov. 2 exhibition vs. Windsor) will be webcast live on the official Notre Dame athletics web site, <u>www.UND.com</u>, via the site's free Fighting Irish Video Channel.

This year's TV slate continues a trend that has seen the Fighting Irish become a regular fixture on television. Beginning with the NCAA championship season of 2000-01 and continuing through the Jan. 31 game at St. John's (televised live on CBS Sports Network), Notre Dame has played in 218 televised games, including 162 that were broadcast nationally.

Oh Captain, My Captain

12

Fifth-year senior guard **Brittany Mallory**, senior guard **Natalie Novosel** and fifth-year senior forward **Devereaux Peters** are serving as Notre Dame's team captains for the 2011-12 season. Mallory is in her second season as team captain, while Novosel and Peters received the captain's honor for the first time in their respective careers following a preseason vote by their teammates.

Irish Fans Crave Another Big Mac Attack

It's year five of Notre Dame's wildly-successful "Big Mac" promotion, offering fans a coupon for a free Big Mac

2011-12

Hartford

Marquette

Kentucky

Longwood

Pittsburah

Morehead State

2010-11

IUPUI

Creighton

Seton Hall

Valparaiso

DePaul

2008-09

*Gannon

Fvansville

Syracuse

2007-08

*Hillsdale

Canisius

Valparaiso

Marquette

- exhibition game

USF

Miami (Ohio)

Boston Coll.

2009-10

UAPB

IPFW

UCF

Indiana State

ND's "Big Mac Baskets"

*Michigan Tech McBride FG

New Hampshire McBride FG

Wake Forest Solomon FT

SE Missouri St. Badway 3FG

*Indianapolis Solomon FT

Charlotte Christiansen 3FG

Lovola-Chicago Novosel FG

*So. Indiana Williamson FG

Braker FT

Wright FG

Turner 3FG

Diggins FT

Braker FT

Wright FT

Miller FG

Turner FG

Forr FG

Mallory FT

Bruszewski FT

Williamson FG

Novosel 3FG

Bruszewski FT

Novosel FT

Solomon FG

Lechlitner FG

Mallory FT

Barlow FG

Mallory FG

Mallory FT

Allen FG

Mallory 3FG

Schrader FG

Achonwa FT

from South Bendarea McDonald's restaurants if the Fighting Irish score at least 88 points in a home game.

In the five-year history of the promotion (and counting exhibition games), Notre Dame has hit the 88-point mark 33 times, most recently in the Jan. 17 win over Pittsburgh.

It should come as no surprise that in the short history of the promotion, the Notre Dame player with the most "Big Mac" baskets shares the same initials with the tasty burger fifth-year senior Brittany guard Mallory, who has sent the crowd home happy (and presumably with full bellies) five times, including four during the promotion's inaugural run in 2007-08.

And for those tracking such things (or perhaps falling

under the heading of "the media relations director has way too much time on his hands"), 19 different players have converted the "burger ball", including eight current members of the Fighting Irish roster.

What's more, of the 33 Big Mac games to date, 15 have been reached on two-point baskets, 13 on free throws, and five on three-pointers.

Next Game: Syracuse

It's another quick turnaround for Notre Dame, as the Fighting Irish go back on the road Tuesday for a 7 p.m. (ET) BIG EAST game at Syracuse. Notre Dame is 6-0 this season when playing for the second time in a 48-hour span.

The Orange (14-9, 3-6) are coming off a sharp 80-54 win at Providence last Tuesday night. Syracuse is playing host to USF on Saturday afternoon before the Fighting Irish come to central New York next week.

For the third consecutive year, the Notre Dame
women's basketball team will be front and center in
the South Bend and greater Michiana communities
with its groundbreaking outreach program (renamed
"Heart of the Irish"), which will involve numerous
interactive events during the 2011-12 season. The
goal of this year's "Heart of the Irish" program is to
highlight community leaders who are making a differ-
ence, as well as encourage fans to give back to their
community and make an impact through a variety of
special initiatives.
special initiatives.

The first of five cornerstone events for the 2011-12 "Heart of the Irish" drive took place on **Dec. 2**, when Notre Dame played host to Penn at Purcell Pavilion. During that game, the Fighting Irish held their seventh annual **Teddy Bear Toss**, collecting new teddy bears and other stuffed animals for patients at Riley Children's Hospital, which serves many Michiana children, as well as local youth patients. The highlight of the event came at halftime, when fans were invited to toss their stuffed animals onto the court, where they were then collected by volunteers, including member of the U.S. Marine Coros.

Notre Dame's second outreach event, called **Food For Friends**, was held in conjunction with the Fighting Irish BIG EAST Conference opener against Marquette on **Dec. 7** at Purcell Pavilion. Fans were invited to bring to the game a variety of non-perishable food items that were collected and subsequently delivered as part of the Food Drive for the St. Joseph County chapter of the Saint Vincent de Paul Society.

Notre Dame's third special "Heart of the Irish" event was entitled **Reading One on One** and it took place **Jan. 17**, when the Fighting Irish played host to Pittsburgh at Purcell Pavilion. That evening, the team collected children's books for the South Bend Community School Corporation in support of the Public Education Foundation.

The Fighting Irish will hold their annual fundraising game in support of breast cancer awareness and research on Feb. 12 (3:30 p.m. ET vs. West Virginia) at Purcell Pavilion. Known locally as the Pink Zone game (and nationally renamed as Play4Kay), it will feature numerous informational booths and donation opportunities for fans to contribute to the fight against breast cancer, with the highlight being the always-memorable halftime ceremony to honor those who have been touched by (and in many cases, conquered) the disease. Last year, Notre Dame raised more than \$130,000 through its Pink Zone game for the Foundation of Saint Joseph Regional Medical Center and the Kay Yow Cancer Fund, lifting its threeyear donation total to more than a quarter of a million dollars.

The last event in the "Heart of the Irish" series comes on Valentine's Day (Feb. 14), when Notre Dame welcomes Providence to Purcell Pavilion for a 7 p.m. (ET) tipoff. This will be the inaugural **Splish Splash**, in which fans can bring towels, wash cloths or toiletries such as small bottles of shampoo, soap or toothpaste for the YWCA of St. Joseph County.

Throughout the season, the Fighting Irish also will recognize community leaders who have made exceptional contributions.

In addition to this five-event series, Notre Dame women's basketball will take part in a cooperative effort with the University's Office of Sustainability as the Fighting Irish encourage all fans to recycle in their daily lives, particularly when they attend Notre Dame basketball games at Purcell Pavilion.

Originally called the "Spirit of Giving" program, Notre Dame's community outreach efforts began in earnest during the summer of 2009. Since then, Fighting Irish players, coaches, staff and fans have taken part in hundreds of hours of service projects designed to give back to the South Bend and greater Michiana communities.

The Notre Dame women's basketball team was honored for its community outreach efforts in 2008-09, receiving the Trophy Award (symbolic of the Fighting Irish program with the most service hours in one academic year) from the Notre Dame athletics department.







Individual Statistics							
			IG EAST - All Games	_	NCAA Division I		ST - Conference Games Only
Category			Leader	Rank	Leader	Rank	Leader
Scoring (Top 30 BIG EAST / Top		ICAA)					
Skylar Diggins	17.0	4	19.8, Sugar Rodgers, GU	67	28.4, Elena Delle Donne, Delaware		20.2, Sugar Rodgers, GU
Natalie Novosel	15.0	t-9		_		14.4, 10	
Devereaux Peters	12.0	26		_		13.3, t-13	
Kayla McBride	11.8	28		_		11.8, 27	
Rebounding (Top 20 BIG EAST	/ Top 1	00 NC/	4A)				
Devereaux Peters	8.4	4	9.3, Katherine Harry, DPU	-	13.0, Ashar Harris, Morehead St.	9.1, 3	10.9, Katherine Harry, DPU
Kayla McBride	5.1	-	-	-		6.1, 20	
Field Goal Percentage (Top 15 E	BIG EA	ST / To	p 100 NCAA)				
Natalie Achonwa	.593	2	.596, Jasmine Penny, DPU	_	.621, Brittney Griner, Baylor	.612, 2	.633, Tiffany Hayes, UCONN
Devereaux Peters	.577	4	•	6		.600, 3	
Skylar Diggins	.529	10		30		.505, 11	
Kayla McBride	.515	12		_		.500, t-12	
Assists (Top 15 BIG EAST / Top	100 N	CAA)					
Skylar Diggins	5.7	1	5.7, Skylar Diggins, ND	<u>1</u> 7	7.8, two tied	<u>5.4, t</u> -1	5.4, Diggins, ND/Minix, MU
Free Throw Percentage (Top 15	BIG E/	AST / To	op 100 NCAA)			,	
Kayla McBride	.871	3	.917, Devon Kane, VU	-	.949, Abby Oliver, Richmond	.931, 2	.950, Devon Kane, VU
Skylar Diggins	.831	5		59	-	.840, 6	
Natalie Novosel	.817	7		83		.897, 3	
Steals (Top 15 BIG EAST / Top 1	100 NC	CAA)					
Skylar Diggins	2.5		2.7, Jasmine Wynne, USF	87	4.6, Felicia Barron, Quinnipiac	2.3, t-4	3.2, Sugar Rodgers, GU
Brittany Mallory	2.3	t-7				1.3, -	
Three-Point Percentage (Top 15	BIG E	AST / T	op 100 NCAA)				
Natalie Novosel	.431	_	.436, Anna Martin, DPU		.495, Eglah Griffin, Fla. Gulf Coast	.529, 2	.533, Tiffany Hayes, UCONN
Blocked Shots (Top 15 BIG EAS	ST / Top	o 100 N	ICAA)		-		
Devereaux Peters	1.3	10	2.5, Kayla Alexander, SU	_	5.3, Brittney Griner, Baylor	1.6, t-5	3.3, Asya Bussie, WVU
Assist/Turnover Ratio (Top 15 B	IG EAS	GT / Top	100 NCAA)		· · · · · ·		
Skylar Diggins	2.3	1	2.3, Skylar Diggins, ND	14	3.09, Jonae Ervin, Cal Poly	2.6, 2	3.0, Deanna Ortiz, DPU
Offensive Rebounds (Top 15 BIC	G EAST	Г)	, , , , , , , , , , , , , , , , , , , ,		· · · · ·	,	
Devereaux Peters	3.1	5	4.5, Teya Wright, PC	_	not kept	3.1, t-7	4.0, Tajay Ashmeade, SHU
Defensive Rebounds (Top 15 Bl	G EAS	T)	· · · ·		•	·	• •
Devereaux Peters	5.3	´ 6	6.3, Katherine Harry, DPU	_	not kept	6.0, 3	7.8, Katherine Harry, DPU
Kayla McBride	3.5				•	4.4, t-14	

Conference stats through Feb. 3 // NCAA stats through Feb. 2 bold = BIG EAST leader OR NCAA Top 25

336 Division I teams

.. ..

Team Statistics							
		В	IG EAST - All Games		NCAA Division I	BIG EA	ST - Conference Games Only
Category		Rank	Leader	Rank	Leader	Rank	Leader
Scoring Offense	83.3	1	83.3, Notre Dame	1	83.3, Notre Dame	81.9, 1	81.9, Notre Dame
Scoring Defense	49.6		45.1, Connecticut	5	ieiii, eeiiieeueue	48.8, 1	48.8, Notre Dame
Scoring Margin	+33.7	2	+35.3, Connecticut	2	+35.3, Connecticut		+33.1, Notre Dame
FT Percentage	.761 (440-578)	2	.761, Syracuse	19	.822, Richmond	.821 (170-207), 1	.821, Notre Dame
FG Percentage	.486 (692-1425)	2	.490, Connecticut	3	.490, Notre Dame		.494, Notre Dame
FG Pct. Defense	.337 (409-1214)	4	.300, Connecticut	11	.300, Connecticut		.328, Connecticut
3-Point FG Pct.	.342 (93-272)	3	.366, Connecticut	41	.403, Vanderbilt		.385, Connecticut
3-Point FG Pct. Def.	.275 (82-298)	5	.246, Georgetown	51	.198, South Carolina	.233 (27-116), 2	.227, Georgetown
3-Point FG Made	4.0	<u> </u>	8.5, DePaul	235	11.3, Florida Gulf Coast		9.2, Villanova
Rebounding	42.6		47.8, Syracuse		not kept		43.3, Notre Dame
Opponent Rebound			30.3, Connecticut		not kept		
Rebounding Margin			+12.7, Connecticut	8	+15.8, Liberty		+15.5, Notre Dame
Offensive Rebounds		5	21.4, Syracuse		not kept	13.6, 7	18.3, Syracuse
Defensive Rebound			28.5, Connecticut		not kept	29.8, 1	
Blocked Shots	4.0		5.3, West Virginia		8.2, Baylor	4.1, t-7	5.0, Connecticut/West Virginia
Assists	19.7	2	20.5, Connecticut		20.5, Connecticut	20.7, 1	
Steals	14.0	1	14.0, Notre Dame		14.6, Oral Roberts		13.3, Georgetown
Turnover Margin	+8.0	1	+8.0, Notre Dame		+12.0, Kentucky	+5.6, 3	+7.7, Georgetown
Turnover Average	16.2		not kept	87			not kept
Assist/Turnover Rat		3	1.4, Connecticut		1.39, Connecticut	1.3, 1	1.3, Notre Dame
Personal Fouls	17.4		not kept		11.4, Navy		not kept
Won-Loss Percenta	ge .957		not kept	3	1.000, Baylor/Green Bay		not kept
Conference stats throug	h Feb. 3 // NCAA	stats thr	ough Feb. 2	336 D	ivision I teams		

Conference stats through Feb. 3 // NCAA stats through Feb. 2 **bold** = BIG EAST leader OR NCAA Top 25



Ο ΤΑΞΤΟΛΑΓΑΛΑΞ

2011-12 University of Notre Dame Women's Basketball Results

Overall Record: 22-1 (Home: 12-0, Away: 8-1, Neutral: 2-0); BIG EAST Conference Record: 9-0

										- – Notre Dan	ne Highs — — –	
Date	ND NR	Opp NR	Opponent	Time/Re	sult/Score	Streak	Record	Conf	Scorer	Rebounder	•	Attendance
Nov. 11	2/2		(1) AKRON	W	81-61	W1	1-0		Diggins-21	Peters-8	Diggins-8	8,516
Nov. 13	2/2		(1) INDIANA STATE	W	99-34	W2	2-0		McBride-16	Wright-11	Diggins-7	8,157
Nov. 17	2/2		(1) HARTFORD	W	98-43	W3	3-0		Diggins-22	Peters-8	Diggins-6	8,292
Nov. 20	2/2	1/1	(1) at Baylor ^{CBSSN}	L	81-94	L1	3-1		Novosel-28	Peters-8	Mallory-4	9,477
Nov. 25	4/3		(2) vs. USC	W	80-58	W1	4-1		Diggins-22	Wright-8	Diggins-3	271
Nov. 26	4/3	7/6	(2) vs. Duke	W	56-54	W2	5-1		Diggins-19	Diggins-8	Diggins-3	435
Dec. 2	3/3		PENN	W	69-38	W3	6-1		Peters-16	McBride-9	Diggins-5	8,463
Dec. 4	3/3		at Creighton	W	76-48	W4	7-1		Achonwa-20	Peters-9	Diggins-8	1,312
Dec. 7	3/3	10/14	MARQUETTE	W	95-42	W5	8-1	1-0	McBride-19	Peters-10	Diggins-7	8,450
Dec. 10	3/3	12/14		W	66-38	W6	9-1		Novosel-17	Peters-11	Diggins-7	8,992
Dec. 18	3/3 3/3	8/7	KENTUCKY ^{ESPNU} UCF	W	92-83	W7	10-1		Novosel-23	Peters-13	Diggins-11	9,149 (s)
Dec. 20 Dec. 28	3/3 3/3		LONGWOOD	W W	90-38 92-26	W8 W9	11-1 12-1		Diggins-14 Peters-19	Achonwa-8 Peters-10	Turner-4 Diggins-10	8,766 9,149 (s)
Dec. 20 Dec. 30	3/3		at Mercer	Ŵ	92-20 128-42	W10	12-1		Wright-24	Miller-11	Diggins-10 Diggins-4	2,387
Jan. 4	3/3		at Seton Hall	Ŵ	74-36	W10 W11	13-1	2-0	two with 14	Peters-10	three with 3	
Jan. 7	3/3	2/2	CONNECTICUT ^{CBS}		74-50 74-67 (ot)	W12	15-1	3-0	Diggins-22	McBride-12	Peters-5	9,149 (s)
Jan. 10	2/2	18/17	at Georgetown ^{CBSS}		80-60	W12 W13	16-1	4-0	Diggins 22 Diggins-22	Peters-8	Novosel-5	2,119
Jan. 14	2/2	10/11	at Cincinnati	Ŵ	76-50	W10	17-1	5-0	Novosel-21	two with 7	Diggins-11	2,906
Jan. 17	2/2		• PITTSBURGH	Ŵ	120-44	W15	18-1	6-0	Peters-20	Achonwa-7	Diggins-9	8,600
Jan. 21	2/2		VILLANOVA	Ŵ	76-43	W16	19-1	7-0	Diggins-20	three with 6	Diggins-4	9,149 (s)
Jan. 23	2/2	7/9	TENNESSEE	W	72-44	W17	20-1		Diggins-27	Peters-16	Peters-6	9,149 (s)
Jan. 28	2/2	.,.	• at St. John's ^{BETV}	W	71-56	W18	21-1	8-0	Diggins-24	Peters-15	Diggins-6	1,808
Jan. 31	2/2	13/14	• at Rutgers ^{CBSSN}	W	71-41	W19	22-1	9-0	Diggins-18	Peters-17	three with 4	
Feb. 5	2/2	RV/23	DePAUL ^{ESPNU}		1 p.m.				33			-,
Feb. 7			 at Syracuse 		, 7 p.m.							
Feb. 12			WEST VIRGINIAESE	PNU	3:30 p.m.							
Feb. 14			 PROVIDENCE 		7 p.m.							
Feb. 20			• at Louisville ESPN-BM		2 p.m.							
Feb. 25			 SOUTH FLORIDA 		2 p.m.							
Feb. 27			• at Connecticut ^{ESPN2}	2-BM	9 p.m.							
BIG EAS	ST Chame	oionship (Ha	artford, Conn. – XL (Center)								
March 2			First Round		TBA							
March 3			Second Round ^{BETV}		TBA							
March 4			QuarterfinalsESPNU		TBA							
March 5			SemifinalsESPNU		6/8 p.m.							
March 6			Final ESPN/ESPN2		7 p.m.							
March 1		ship — Firs	t & Second Rounds (First Round ^{ESPN/ESPN2}	Notre Dai	<u>me, Ind. – P</u> TBA	urcell Pavil	lion)					
March 2			Second Round	SPN2	TBA							
		- •• ·										
March 2	-	(Des Moine	s Iowa; Fresno, Calif Regional Semifinals [∎]		TBA	igh <u>, N.C.)</u>						
March 2			Regional Final		TBA							
		/-										
	Vomen's F	final Four (E	Denver, Colo. – Peps National Semifinals ^{EI}	-	TBA							
April 1 April 3			National Champions		TBA							
Арті б			National Onampions	μh	IDA							
NR = nati (s) = indic	onal ranking ates sellout		sociated Press/ESPN-US	A Today)					Totals	Avg.	NDANCE	
(2) = Junk BM = Gar CBSSN = BIG EAST	anoo Jam (nes to be te Games tele TV = Gam	Freeport, Bah elevised live as evised live on	amas - St. Georges High s part of ESPN's Big Mon CBS Sports Network (for ised live as part of BIG EA	day packag merly CBS	College Sports			All Gan Home: Away: Neutral	104,98 33,168	9 8,749	9,477 (11/20-E 9,149 (five time 9,477 (11/20-E 435 (11/26-Du	es) aylor)
			iled for commercial TV w	ill be webca	ast live at <u>www.</u>	.UND.com		-	_	_	_	_
			nd played inside Purcell I es subject to change	Pavilion at t	he Joyce Cente	er (capacity 9,	,149)					

EAST

2011-12 Statistics

All Games: 22-1 (Home: 12-0, Away: 8-1, Neutral: 2-0)

	(o, Ana		.,		- 0,												
Player	GP-GS	MinAvg.	FG-A	Pct.	3FG-A	Pct.	FT-A	Pct.	OR	DR	Tot.	Avg.	PF-DQ	Α	Т	В	S	Pts.	Avg.
Diggins, Skylar	23-23	649-28.2	136-257	.529	21-52	.404	98-118	.831	23	43	66	2.9	39-0	131	56	12	57	391	17.0
Novosel, Natalie	23-23	564-24.5	114-247	.462	22-51	.431	94-115	.817	27	56	83	3.6	38-1	49	49	8	27	344	15.0
Peters, Devereaux	23-23	506-22.0	116-201	.577	0-0	.000	44-66	.667	72	121	193	8.4	54-2	47	46	29	48	276	12.0
McBride, Kayla	23-21	604-26.3	104-202	.515	9-27	.333	54-62	.871	37	80	117	5.1	45-0	49	43	2	32	271	11.8
Achonwa, Natalie	20-1	331-16.6	67-113	.593	2-8	.250	36-54	.667	32	59	91	4.6	37-0	25	31	18	11	172	8.6
Mallory, Brittany	23-23	618-26.9	44-113	.389	21-66	.318	18-26	.692	6	52	58	2.5	43-0	54	42	5	52	127	5.5
Wright, Markisha	23-0	296-12.9	37-78	.474	0-0	.000	36-53	.679	27	43	70	3.0	23-0	11	17	7	8	110	4.8
Turner, Kaila	23-0	354-15.4	32-104	.308	17-61	.279	10-11	.909	7	26	33	1.4	38-0	29	15	1	19	91	4.0
Braker, Ariel	20-0	177-8.9	14-31	.452	0-0	.000	34-44	.773	27	30	57	2.9	16-0	7	20	9	10	62	3.1
Miller, Fraderica	21-1	319-15.2	18-45	.400	0-0	.000	12-19	.632	28	39	67	3.2	55-2	30	30	2	43	48	2.3
Holloway, Whitney	20-0	207-10.4	10-34	.294	1-7	.143	4-10	.400	5	20	25	1.3	12-0	21	19	0	15	25	1.3
Team									59	61	120	5.2			5				
Notre Dame	23	4625	692-1425	.486	93-272	.342	440-578	.761	350	630	980	42.6	400-5	453	373	93	322	1917	83.3
Opponents	23	4625	409-1214	.337	82-298	.275	240-393	.611	259	459	718	31.2	469-10	231	558	78	195	1140	49.6

BIG EAST Games: 9-0 (Home: 4-0, Away: 5-0)

Player	GP-GS	MinAvg.	FG-A	Pct.	3FG-A	Pct.	FT-A	Pct.	OR	DR	Tot.	Avg.	PF-DQ	Α	Т	В	S	Pts.	Avg.
Diggins, Skylar	9-9	267-29.7	51-101	.505	8-22	.364	42-50	.840	7	20	27	3.0	12-0	49	19	5	21	152	16.9
Novosel, Natalie	9-9	225-25.0	43-96	.448	9-17	.529	35-39	.897	10	27	37	4.1	15-0	24	18	3	7	130	14.4
Peters, Devereaux	9-9	224-24.9	48-80	.600	0-0	.000	24-32	.750	28	54	82	9.1	19-0	19	20	14	16	120	13.3
McBride, Kayla	9-8	237-26.3	37-74	.500	5-8	.625	27-29	.931	15	40	55	6.1	18-0	20	16	1	11	106	11.8
Achonwa, Natalie	9-1	154-17.1	30-49	.612	2-5	.400	9-14	.643	11	26	37	4.1	14-0	11	16	7	6	71	7.9
Mallory, Brittany	9-9	252-28.0	21-44	.477	8-25	.320	5-5	1.000	1	25	26	2.9	20-0	25	16	2	12	55	6.1
Braker, Ariel	7-0	57-8.1	10-14	.714	0-0	.000	12-16	.750	7	8	15	2.1	11-0	2	8	3	2	32	4.6
Turner, Kaila	9-0	125-13.9	12-39	.308	5-19	.263	2-2	1.000	4	8	12	1.3	18-0	8	5	0	3	31	3.4
Wright, Markisha	9-0	92-10.2	9-17	.529	0-0	.000	12-14	.857	7	17	24	2.7	2-0	5	6	2	5	30	3.3
Miller, Fraderica	8-0	127-15.9	3-14	.214	0-0	.000	1-2	.500	9	12	21	2.6	16-0	13	14	0	14	7	0.9
Holloway, Whitney	8-0	65-8.1	1-8	.125	0-1	.000	1-4	.250	0	10	10	1.3	6-0	10	8	0	4	3	0.4
Team									23	21	44	4.9			1				
Notre Dame	9	1825	265-536	.494	37-97	.381	170-207	.821	122	268	390	43.3	151-0	186	147	37	101	737	81.9
Opponents	9	1825	162-478	.339	27-116	.233	88-145	.607	85	165	250	27.8	172-2	87	197	28	81	439	48.8

All Games			ND		aa0
SCORING					
Points per game			83.3.		
Scoring margin					
FIELD GOALS-ATT		692-	1425.		409-1214
Field goal pct			.486.		
3 POINT FG-ATT					
3-point FG pct			.342.		
3-pt FG made per g	jame		4.0.		3.6
FREE THROWS-ATT		440	-578.		240-393
Free throw pct			.761.		611
F-Throws made per	game.		19.1.		
REBOUNDS			. 980.		718
Rebounds per game	e		42.6.		31.2
Rebounding margin	۱		-11.4		
ASSISTS			. 453.		231
Assists per game			19.7.		10.0
TURNOVERS			. 373.		558
Turnovers per game	ə		16.2.		24.3
Turnover margin					
Assist/turnover ratio	o o		1.2.		0.4
STEALS					
Steals per game					
BLOCKS					
Blocks per game			4.0.		3.4
Score by Periods	1st	2nd	от	Total	
Notre Dame	1000	906	11	1917	
Opponents	527	609	4	1140	

Notre Dame's Largest
LEAD
Overall: 86 (128-42 (0:31 - 2nd) at Mercer, 12/30)
BIG EAST: 78 (120-42 (0:36 - 2nd) vs. Pittsburgh, 1/17)
DEFICIT
Overall: 19 (90-71 (1:48 - 2nd) at Baylor, 11/20)
BIG EAST: 8, twice (MR: 53-45 (9:19 - 2nd) vs. Connecticut, 1/7)
MARGIN OF VICTORY
Overall: 86 (128-42 at Mercer, 12/30) (school record)
BIG EAST: 76 (120-44 vs. Pittsburgh, 1/17)
MARGIN OF DEFEAT
Overall: 13 (94-81 at Baylor, 11/20)
BIG EAST:
HALFTIME LEAD
Overall: 43 (58-15 vs. Indiana State, 11/13) (school record)
BIG EAST: 35 (54-19 vs. Pittsburgh, 1/17)
HALFTIME DEFICIT
Overall: 16 (36-20 vs. Duke, 11/26)
BIG EAST:
HOME CROWD
Overall: 9,149 (sellout), five times (MR: vs. Tennessee, 1/23)
BIG EAST: 9,149 (sellout), twice (MR: vs. Villanova, 1/21)
ROAD CROWD
Overall: 9,477 (at Baylor, 11/20)
BIG EAST: 3,530 (at Rutgers, 1/31)
NEUTRAL CROWD
Overall: 435 (vs. Duke, 11/26)
BIG EAST: N/A

BIG EAST Game	s		ND .		Opp
SCORING					
Points per game			81.9.		
Scoring margin					
FIELD GOALS-ATT		265	5-536.		.162-478
Field goal pct			.494.		
3 POINT FG-ATT					
3-point FG pct			.381.		
3-pt FG made per ga	me		4.1.		3.0
FREE THROWS-ATT					
Free throw pct			.821.		607
F-Throws made per o					
REBOUNDS	· 		. 390.		250
Rebounds per game.			43.3.		27.8
Rebounding margin			+15.5		
ASSISTS			. 186.		
Assists per game			20.7.		9.7
TURNOVERS					
Turnovers per game			16.3.		21.9
Turnover margin			+5.6		
Assist/turnover ratio.			1.3.		0.4
STEALS			. 101.		81
Steals per game			11.2.		9.0
BLOCKS			37.		28
Blocks per game			4.1.		3.1
Score by Periods	1st	2nd	от	Total	
Notre Dame	391	335	11	737	
Opponents	188	247	4	439	





Opponent	Holloway	Diggins	Cable	Achonwa	Miller	Peters	Turner	Novosel	Mallory	McBride	Wright	Braker
(1) AKRON	0-0-2	21-2-8	DNP	DNP	4-1-2	10-8-4	2-1-2	13-3-1	2-2-2	15-7-1	12-7-2	2-2-0
(1) INDIANA STATE	5-1-0	14-1-7	DNP	DNP	10-6-3	14-4-3	5-0-2	10-2-6	8-1-0	16-1-2	14-11-2	3-5-0
(1) HARTFORD	6-2-1	22-0-6	DNP	DNP	1-3-2	7-8-2	6-3-4	20-2-0	12-3-1	14-7-3	6-2-0	4-4-2
(1) at #1 Baylor	DNP	27-4-3	DNP	0-4-0	1-6-0	6-8-2	0-0-0	28-5-1	2-4-4	13-4-0	4-0-1	DNP
(2) vs. USC	2-1-0	22-0-3	DNP	8-1-1	2-0-1	8-7-0	5-0-0	17-3-1	7-3-1	6-5-2	1-8-0	2-2-0
(2) vs. #7/6 Duke	DNP	19-8-3	DNP	0-7-0	0-2-0	4-2-0	0-1-0	15-4-0	6-4-1	12-1-1	0-2-0	0-0-0
PENN	2-2-0	8-2-5	DNP	7-7-0	0-2-0	16-6-2	0-5-1	14-0-2	2-4-0	10-9-3	7-2-0	3-2-0
at Creighton	1-1-1	8-0-8	DNP	20-4-1	DNP	10-9-2	0-0-5	17-4-1	3-2-4	9-2-2	4-4-0	4-2-0
MARQUETTE	0-4-4	17-3-7	DNP	6-1-1	2-2-3	9-10-1	8-2-3	11-3-3	11-2-3	19-4-1	6-3-2	6-3-1
at #12/14 Purdue	0-2-0	9-6-7	DNP	11-6-2	3-2-2	16-11-0	2-3-0	17-5-3	2-2-2	6-4-3	0-0-0	0-0-0
#8/7 KENTUCKY	0-0-0	16-2-11	DNP	15-5-2	0-2-0	13-13-2	2-0-1	23-7-1	6-4-2	17-3-3	0-0-0	0-0-0
UCF	4-1-2	14-4-2	DNP	12-8-2	2-4-1	11-7-1	13-2-4	12-2-3	7-1-3	11-6-3	0-1-0	4-7-1
LONGWOOD	2-2-2	11-5-10	DNP	8-5-1	10-5-3	19-10-2	8-3-1	11-3-2	3-0-4	8-6-1	8-4-0	4-9-0
at Mercer	0-3-3	21-0-4	DNP	13-4-2	8-11-2	6-2-2	17-3-1	13-5-1	11-1-3	11-1-0	24-4-1	4-8-2
at Seton Hall	1-1-1	14-2-3	DNP	7-4-1	0-3-2	8-10-1	3-4-1	13-3-2	5-5-3	14-2-3	5-2-1	4-2-0
#2/2 CONNECTICUT	DNP	22-2-2	DNP	4-4-3	DNP	9-7-5	0-0-0	20-5-3	9-3-1	10-12-4	0-3-0	DNP
at #18/17 Georgetown	0-0-0	22-3-4	DNP	7-7-1	2-0-0	10-8-1	0-0-1	21-7-5	2-3-4	16-7-2	0-0-0	DNP
at Cincinnati	0-2-2	4-7-11	DNP	8-1-1	0-1-2	17-6-2	4-0-0	21-4-1	2-3-0	7-1-2	6-7-0	7-2-0
PITTSBURGH	2-3-3	11-4-9	DNP	19-7-3	3-6-3	20-3-1	14-2-3	13-4-4	11-3-4	11-2-0	11-4-2	5-2-1
VILLANOVA	0-0-0	20-3-4	DNP	1-3-1	0-6-1	19-6-2	2-1-0	10-3-2	4-2-3	8-6-2	2-2-0	10-5-0
#7/9 TENNESSEE	0-0-0	27-5-5	DNP	7-3-3	0-2-1	16-16-6	0-0-0	4-1-3	1-1-2	17-6-5	0-1-0	0-1-0
• at St. John's	0-0-0	24-2-6	DNP	4-3-0	0-1-0	18-15-2	0-0-0	15-5-2	2-3-3	8-11-2	0-0-0	0-0-0
• at #13/14 Rutgers	0-0-0	18-1-3	DNP	15-7-0	0-2-2	10-17-4	0-3-0	6-3-2	9-2-4	13-10-4	0-3-0	0-1-0
DePAUL												
at Syracuse												
WEST VIRGINIA												
PROVIDENCE												

at Louisville

• SOUTH FLORIDA

at Connecticut

16

Games started in **boldface** // home games in ALL CAPS // • = BIG EAST game

1 = Preseason WNIT (campus sites) // 2 = Junkanoo Jam (Freeport, Bahamas)

Starting Lineups

Date	Opponent	F	G	G	G	G
N11	AKRON	Peters	McBride	Diggins	Mallory	Novosel
N13	INDIANA STATE	Peters	McBride	Diggins	Mallory	Novosel
N17	HARTFORD	Peters	McBride	Diggins	Mallory	Novosel
N20	at #1 Baylor	Peters	McBride	Diggins	Mallory	Novosel
N25	vs. USC	Peters	McBride	Diggins	Mallory	Novosel
N26	vs. #7/6 Duke	Peters	McBride	Diggins	Mallory	Novosel
D2	PENN	Peters	McBride	Diggins	Mallory	Novosel
D4	at Creighton	Peters	McBride	Diggins	Mallory	Novosel
D7	MARQUETTE	Peters	McBride	Diggins	Mallory	Novosel
D10	at #12/14 Purdue	Peters	McBride	Diggins	Mallory	Novosel
D18	#8/7 KENTUCKY	Peters	McBride	Diggins	Mallory	Novosel
D20	UCF	Peters	McBride	Diggins	Mallory	Novosel
D28	LONGWOOD	Peters	McBride	Diggins	Mallory	Novosel
D30	at Mercer	Peters	Miller	Diggins	Mallory	Novosel
J4	at Seton Hall	Peters	McBride	Diggins	Mallory	Novosel
J7	#2 CONNECTICUT	Peters	Achonwa (F)	Diggins	Mallory	Novosel
J10	at #18/17 Georgetown	Peters	McBride	Diggins	Mallory	Novosel
J14	at Cincinnati	Peters	McBride	Diggins	Mallory	Novosel
J17	PITTSBURGH	Peters	McBride	Diggins	Mallory	Novosel
J21	VILLANOVA	Peters	McBride	Diggins	Mallory	Novosel
J23	#7/9 TENNESSEE	Peters	McBride	Diggins	Mallory	Novosel
J28	at St. John's	Peters	McBride	Diggins	Mallory	Novosel
J31	at #13/14 Rutgers	Peters	McBride	Diggins	Mallory	Novosel

_	ecialty Stats	Paint	OffTO	2ndCh	FBreak	Bench
N11	AKRON	52/28	50/15	22/14	10/8	20/20
N13	INDIANA STATE	52/8	51/2	18/3	22/0	37/6
N17	HARTFORD	44/12	41/9	12/12	6/2	23/15
N20	at #1 Baylor	40/52	16/14	9/21	4/4	5/32
N25	vs. USC	40/10	24/8	5/6	10/2	20/12
N26	vs. #7/6 Duke	28/26	11/8	14/12	8/0	0/15
D2	PENN	42/22	34/6	25/11	8/0	19/22
D4	at Creighton	46/14	32/8	8/9	10/2	29/16
D7	MARQUETTE	52/16	46/10	4/10	16/0	28/5
D10	at #12/14 Purdue	30/12	26/12	13/6	*	16/17
D18	#8/7 KENTUCKY	52/38	21/27	22/21	10/2	17/14
D20	UCF	44/22	41/18	21/6	10/2	35/6
D28	LONGWOOD	58/10	42/10	25/8	16/2	40/11
D30	at Mercer	60/10	55/4	15/3	18/2	69/15
J4	at Seton Hall	30/14	19/13	10/3	4/7	20/11
J7	#2 CONNECTICUT	36/34	29/16	8/10	8/14	10/9
J10	at #18/17 Georgetown	34/26	12/15	7/13	4/3	9/11
J14	at Cincinnati	40/24	20/7	9/6	6/15	25/13
J17	PITTSBURGH	68/30	45/4	22/1	8/0	54/15
J21	VILLANOVA	46/30	32/10	17/9	10/0	15/12
J23	#7/9 TENNESSEE	48/20	26/13	11/8	12/2	7/14
J28	at St. John's	42/24	17/20	15/9	14/2	4/15
J31	at #13/14 Rutgers	30/30	19/14	19/13	8/6	15/12





2011-12 Single Game Highs & Lows

Team Superlatives

NOTRE DAME HIGH	NOTRE DAME LOW	CATEGORY	OPPONENT HIGH	OPPONENT LOW
128 at Mercer (12/30/11)	56 vs. Duke (11/26/11)	Points/Game	94 by Baylor (11/20/11)	26 by Longwood (12/28/11)
72 (1st) at Mercer (12/30/11)	20 (1st) vs. Duke (11/26/11)	Points/Half	47 (1st/2nd) by Baylor (11/20/11)	11 (1st) by Creighton (12/4/11)
48 vs. Pittsburgh (1/17/12)	18 vs. Duke (11/26/11)	Field Goals Made	31, twice (MR: by Kentucky, 12/18/11)	11, twice (MR: by Longwood, 12/28/11)
87 vs. Longwood (12/28/11)	44 at Georgetown (1/10/12)	Field Goal Attempts	72 by Georgetown (1/10/12)	36 by Indiana State (11/13/11)
.702 at Mercer (12/30/11)	.327 vs. Duke (11/26/11)	FG Percentage	.470 by Baylor (11/20/11)	.239 by Longwood (12/28/11)
9 vs. Pittsburgh (1/17/12)	0 vs. Villanova (1/21/12)	3-Point FG Made	8 by Akron (11/11/11)	0 by Pittsburgh (1/17/12)
21 vs. Longwood (12/28/11)	5 vs. Villanova (1/21/12)	3-Point FG Attempts	23, twice (MR: by Georgetown, 1/10/12)	7 by Rutgers (1/31/12)
.571, twice (MR: vs. Hartford, 11/17/11)	.000 vs. Villanova (1/21/12)	3-Point FG Percentage	.500, twice (MR: by USC, 11/25/11)	.000 by Pittsburgh (1/17/12)
43 at Mercer (12/30/11)	7 vs. Tennessee (1/23/12)	Free Throws Made	29 by Baylor (11/20/11)	2, twice (MR: by Villanova, 1/21/12)
52 at Mercer (12/30/11)	11 vs. Tennessee (1/23/12)	Free Throw Attempts	38 by Baylor (11/20/11)	6, three times (MR: by Villanova, 1/21/12)
.895 at Creighton (12/4/11)	.593 vs. UCF (12/20/11)	FT Percentage	.833 by Penn (12/2/11)	.222 by Hartford (11/17/11)
58 vs. Longwood (12/28/11)	32 at Creighton (12/4/11)	Rebounds	52 by Baylor (11/20/11)	17 by Pittsburgh (1/17/12)
33 vs. Pittsburgh (1/17/12)	5 vs. Duke (11/26/11)	Assists	18 by Baylor (11/20/11)	4 by Seton Hall (1/4/12)
29 vs. Akron (11/11/11)	4 at Georgetown (1/10/12)	Steals	14 by Akron (11/11/11)	4, five times (MR: by Pittsburgh, 1/17/12)
9, twice (MR: at St. John's, 1/28/12)	0 vs. USC (11/25/11)	Blocked Shots	9 by Duke (11/26/11)	0, twice (MR: by UCF, 12/20/11)
27 vs. Akron (11/11/11)	9, twice (MR: vs. Villanova, 1/21/12)	Turnovers	46 by Akron (11/11/11)	12 by Georgetown (1/10/12)
30 at Baylor (11/20/11)	8 vs. Longwood (12/28/11)	Fouls	37 by Mercer (12/30/11)	12 by Longwood (12/28/11)

Individual Superlatives

NOTRE DAME OPPONENT Points Scored 28 by Natalie Novosel at Baylor (11/20/11) 32 by Brittney Griner of Baylor (11/20/11) 10, twice (MR: by Skylar Diggins vs. Tennessee, 1/23/12) **Field Goals Made** 14 by Brittney Griner of Baylor (11/20/11) **Field Goal Attempts** 20, three times (MR: by Natalie Novosel vs. Connecticut, 1/7/12) 19 by Bria Hartley of Connecticut (1/7/12) Highest FG Percentage (min. 5 made) 1.000 (8-8) by Skylar Diggins at Mercer (12/30/11) .778 (14-18) by Brittney Griner of Baylor (11/20/11) 3-Point Field Goals Made 5 by Skylar Diggins vs. Tennessee (1/23/12) 3, three times (MR: by Ally Jensen of Creighton, 12/4/11) **3-Point Field Goal Attempts** 9 by Kaila Turner vs. Longwood (12/28/11) 11 by Sugar Rodgers of Georgetown (1/10/12) 3-Point FG Percentage (min. 2 made) 1.000 (4-4) by Brittany Mallory vs. Hartford (11/17/11) 1.000 (2-2), twice (MR: by Ry'van Buchanan of Mercer, 12/30/11) Free Throws Made 11, twice (MR: by Natalie Novosel vs. USC, 11/25/11) 12 by Odyssey Sims of Baylor (11/20/11) Free Throw Attempts 15 by Natalie Novosel at Baylor (11/20/11) 14 by Odyssey Sims of Baylor (11/20/11) 1.000 (4-4), three times (MR: by Marguel Davis of Pittsburgh, 1/17/12) Free Throw Percentage (min. 3 made) 1.000 (8-8) by Natalie Novosel vs. Kentucky (12/18/11) 17 by Devereaux Peters at Rutgers (1/31/12) 14 by Brittney Griner of Baylor (11/20/11) Rebounds Assists 11, twice (MR: by Skylar Diggins at Cincinnati, 1/14/12) 6, three times (MR: Bria Hartley of Connecticut, 1/7/12) Steals 7 by Fraderica Miller vs. Akron (11/11/11) 6 by Odyssey Sims of Baylor (11/20/11) **Blocked Shots** 5 by Devereaux Peters at St. John's (1/28/12) 7 by Elizabeth Williams of Duke (11/26/11) 8 by Natalie Novosel vs. Kentucky (12/18/11) 10 by Crystal Smith of Longwood (12/28/11) Turnovers Minutes Played 42 by Skylar Diggins vs. Connecticut (1/7/12) 45 by Bria Hartley of Connecticut (1/7/12)



[I]] ; { E] I] <u>;</u> { E] [] ;] E



2011-12 Game-By-Game Team Statistics

Data	Opponent	W/L	Score	Ove FG-A	erall Pct.	3-P FG-A	oint Pct.	FT-A	Pct.	Rebs. Off-Def-Tot	DE-DO	۸	то	вs	1-2-OT	То
N11	NOTRE DAME	h1W	81-61	33-74	.446	2-12	.167	13-21	.619	19-19-38	18-0	24	27	3 29	44-37	8
NII	AKRON	nivv	01-01	33-74 23-56	.440 .411	8-23	.167 .348	7-11	.636	19-19-38	20-1	24 16	27 46	3 29 3 14	44-37 30-31	6
N13	NOTRE DAME	h1W	99-34	36-62	.581	8-14	.540	19-28	.679	15-19-34	13-0	25	11	4 25	58-41	
1113	INDIANA STATE	111 VV	99-34	11-36	.306	4-13	.308	8-10	.800	6-17-23	22-0	25 9	36	4 23 2 4	15-19	3
N17	NOTRE DAME	h1W	98-43	32-57	.561	8-14	.508	26-35	.743	14-23-37	15-0	21	14	4 15	50-48	5
	HARTFORD	111 VV	90-43	17-43	.395	5-14	.500	20-33 4-18	.222	9-15-24	25-1	10	30	3 9	20-23	4
N20	NOTRE DAME	a1L	81-94	28-72	.389	3-18	.167	22-28	.786	17-20-37	30-2	11	17	3 9	36-45	8
1120	at #1/1 Baylor	air	01-34	31-66	.303	3-9	.333	22-20	.763	20-32-52	19-0	18	17	5 13	47-47	g
N25	NOTRE DAME	n2W	80-58	25-58	.431	3-15	.200	27-33	.818	10-28-38	22-0	9	11	0 11	42-38	8
1120	vs. USC	112 11	00 00	17-51	.333	7-14	.500	17-26	.654	9-26-35	23-0	6	21	2 4	30-28	5
N26	NOTRE DAME	n2W	56-54	18-55	.327	3-12	.250	17-26	.654	12-27-39	21-1	5	12	2 8	20-36	5
1120	vs. #7/6 Duke	112 11	50 54	18-56	.321	2-10	.200	16-24	.667	15-32-47	22-0	7	15	9 4	36-18	5
D2	NOTRE DAME	hW	69-38	25-66	.379	1-12	.083	18-26	.692	21-28-49	13-0	13	12	1 15	40-29	6
02	PENN	1100	00 00	15-52	.288	3-16	.188	5-6	.833	10-24-34	22-1	10	23	6 4	15-23	3
D4	NOTRE DAME	aW	76-48	29-53	.547	1-7	.143	17-19	.895	8-24-32	17-0	24	15	6 15	41-35	7
04	at Creighton	avv	70 40	16-43	.372	5-14	.357	11-18	.611	10-18-28	17-0	12	25	0 7	11-37	4
D7	NOTRE DAME	hW	95-42	37-64	.578	7-13	.538	14-17	.824	11-29-40	22-0	29	22	6 18	51-44	9
51	MARQUETTE		00 12	13-44	.295	2-11	.182	14-25	.560	11-17-28	19-0	6	37	2 12	23-19	4
D10	NOTRE DAME	aW	66-38	27-62	.435	1-9	.111	11-14	.786	15-32-47	19-1	19	21	3 14	36-30	6
2.0	at #12/14 Purdue	un		13-54	.241	1-10	.100	11-18	.611	12-20-32	14-0	5	24	4 10	17-21	3
D18	NOTRE DAME	hW	92-83	32-62	.516	3-8	.375	25-36	.694	21-23-44	23-1	22	22	7 6	46-46	9
010	#8/7 KENTUCKY		02 00	31-70	.443	4-11	.364	17-23	.739	20-16-36	27-1	13	19	2 13	40-43	8
D20	NOTRE DAME	hW	90-38	34-65	.523	6-12	.500	16-27	.593	22-24-46	14-0	22	17	5 18	51-39	9
DLU	UCF			14-49	.286	1-12	.083	9-15	.600	13-15-28	21-0	9	25	0 11	16-22	3
D28	NOTRE DAME	hW	92-26	38-87	.437	7-21	.333	9-15	.600	30-28-58	8-0	26	10	9 26	45-47	9
DLU	LONGWOOD		02 20	11-46	.239	2-11	.182	2-6	.333	9-23-32	12-0	8	33	8 6	14-12	2
D30	NOTRE DAME	aW	128-42	40-57	.702	5-9	.556	43-52	.827	13-34-47	20-0	21	18	4 19	72-56	12
200	at Mercer	un	120 12	13-53	.245	7-21	.333	9-19	.474	9-9-18	37-4	9	28	2 7	30-12	4
J4	NOTRE DAME	aW	74-36	24-46	.522	6-11	.545	20-25	.800	10-31-41	17-0	18	21	1 9	49-25	7
01	at Seton Hall	un	1100	12-43	.279	2-14	.143	10-20	.500	5-13-18	22-1	4	19	3 13	16-20	3
J7	NOTRE DAME	hW	74-67 (OT)	24-67	.358	3-11	.273	23-29	.793	12-31-43	15-0	18	20	4 14	31-32-11	7
•	#2/2 CONNECTICUT			24-59	.407	7-18	.389	12-20	.600	9-34-43	23-1	17	27	2 12	31-32-4	6
J10	NOTRE DAME	aW	80-60	25-44	.568	2-9	.222	28-32	.875	6-34-40	23-0	18	18	54	37-43	8
0.0	at #18/17 Georgetown	u		20-72	.278	5-23	.217	15-25	.600	22-14-36	24-0	12	12	1 9	16-44	6
J14	NOTRE DAME	aW	76-50	29-61	.475	2-8	.250	16-20	.800	14-23-37	18-0	21	12	5 12	42-34	7
••••	at Cincinnati			19-50	.380	3-8	.375	9-16	.563	11-19-30	16-0	11	22	3 7	21-29	5
J17	NOTRE DAME	hW	120-44	48-74	.649	9-17	.529	15-18	.833	15-31-46	14-0	33	9	1 14	54-66	12
	PITTSBURGH			17-48	.354	0-10	.000	10-13	.769	3-14-17	17-0	6	26	1 4	19-25	4
J21	NOTRE DAME	hW	76-43	26-58	.448	0-5	.000	24-29	.828	17-25-42	15-0	15	9	4 10	44-32	7
	VILLANOVA			19-47	.404	3-15	.200	2-6	.333	7-18-25	18-0	14	20	2 6	16-27	4
J23	NOTRE DAME	hW	72-44	30-59	.508	5-12	.417	7-11	.636	11-33-44	16-0	25	19	5 11	28-44	7
	#7/9 TENNESSEE			17-61	.279	3-8	.375	7-16	.438	15-20-35	16-0	12	19	4 8	18-26	4
J28	NOTRE DAME	aW	71-56	28-64	.438	2-7	.286	13-16	.813	14-35-49	16-0	15	19	9 11	43-28	7
	at St. John's			22-62	.355	4-10	.400	8-10	.800	7-22-29	17-0	11	17	69	23-33	5
J31	NOTRE DAME	aW	71-41	24-58	.414	6-16	.375	17-21	.810	23-29-52	11-0	19	17	2 9	40-31	7
	at #13/14 Rutgers			16-53	.302	1-7	.143	8-10	.800	10-14-24	16-0	6	17	89	23-18	4
F5	NOTRE DAME															
	DePAUL															
F7	NOTRE DAME															
	at Syracuse															
F12	NOTRE DAME															
	WEST VIRGINIA															
F14	NOTRE DAME															-
	PROVIDENCE															
F20	NOTRE DAME															
	at Louisville															
F25	NOTRE DAME															
	SOUTH FLORIDA															
F27	NOTRE DAME															
F27	NOTRE DAME at Connecticut															





Miscellaneous Notre Dame Statistics

S

ł

Ν

A

F

LEADING SCORER

Skylar Diggins	12 (39)
Natalie Novosel	4 (19)
Kayla McBride	3 (6)
Devereaux Peters	3 (16)
Natalie Achonwa	1 (2)
Markisha Wright	1
Brittany Mallory	0 (4)

LEADING REBOUNDER

Devereaux Peters	14 (49)
Kayla McBride	3 (4)
Markisha Wright	3
Natalie Achonwa	2 (9)
Skylar Diggins	2 (6)
Fraderica Miller	2 (3)
Natalie Novosel	0 (2)
Ariel Braker	0 (1)

LEADER IN ASSISTS

Skylar Diggins	17 (54)
Brittany Mallory	3 (14)
Devereaux Peters	3 (5)
Kayla McBride	2 (3)
Natalie Novosel	1 (12)
Kaila Turner	1 (2)
Natalie Achonwa	0 (1)

GAMES STARTED

Skylar Diggins	23 (91)
Brittany Mallory	23 (63)
Natalie Novosel	23 (66)
Devereaux Peters	23 (65)
Kayla McBride	21 (25)
Natalie Achonwa	1 (1)
Fraderica Miller	1 (1)

CHARGES TAKEN

22
28

Natalie Achonwa	9 (12)
Natalie Novosel	7 (12)
Brittany Mallory	4 (15)
Skylar Diggins	2 (8)
Devereaux Peters	2 (6)
Kaila Turner	2 (3)
Markisha Wright	2

20-POINT SCORING GAMES	
Opponents	4
Notre Dame	18

Skylar Diggins	9 (27)
Natalie Novosel	6 (13)
Natalie Achonwa	1 (1)
Devereaux Peters	1 (5)
Markisha Wright	1
Brittany Mallory	0 (2)
Kayla McBride	0 (1)

30-POINT SCORING GAMES

Opponents	1
Notre Dame	0

TECHNICAL FOULS Opponents Notre Dame

FOUR-POINT PLAYS Opponents Notre Dame

THREE-POINT PLAYS Opponents Notre Dame

Skylar Diggins	11
Kayla McBride	8
Natalie Novosel	7
Devereaux Peters	5
Natalie Achonwa	4
Varkisha Wright	4
Ariel Braker	3
Brittany Mallory	3
Fraderica Miller	2
Kaila Turner	1

ND'S FIRST SUBSTITUTION Natalie Achonwa 12

Fraderica Miller	7
Markisha Wright	5
Kaila Turner	4
Kayla McBride	1

BENCH POINTS Opponents 318 (13.8 ppg.) 518 (22.5 ppg.) Notre Dame

SHOT CLOCK VIOLATIONS	
FORCED	
Opponents	5
Notre Dame	15

JUMP BALLS CON Opponents	ITROLLED 9
Notre Dame	15
Devereaux Peters	15/24 (.625)
FIRST SCORE	
Opponents	5
Notre Dame	18
Skylar Diggins	6
Natalie Novosel	5
Brittany Mallory	3
Kayla McBride	2
Devereaux Peters	2

RUNS OF 10-0 OR BETTER Opponents 0

Notre Dame	41
LARGEST HALFTIME LEAD	

```
43, 58-15 vs. Indiana State
(11/13/11) (school record)
```

LARGEST HALFTIME DEFICIT 16, 36-20 vs. Duke (11/26/11)

LARGEST LEAD 86, 128-42 (0:31 - 2nd) at Mercer (12/30/11)

LARGEST DEFICIT

2

0

0

0

17

48

19, 90-71 (1:48 - 2nd) at Baylor (11/20/11)

LARGEST WIN 86, 128-42 at Mercer (12/30/11) (school record)

LARGEST DEFEAT 13, 94-81 at Baylor (11/20/11)

MOST CONSECUTIVE PTS

27 (20:00 - 1st to 12:33 - 1st) vs. Longwood (12/28/11)

MOST CONSECUTIVE OPP PTS 9 (6:03 - 1st to 4:54 - 1st) by Kentucky (12/18/11)

LONGEST WINNING STREAK 19 (11/25-present)

LONGEST LOSING STREAK 1 (11/20)

LARGEST HOME CROWD 9,149 (sellout), five times (MR:

vs. Tennessee, 1/23/12)

LARGEST ROAD CROWD 9,477 at Baylor (11/20/11)

LARGEST NEUTRAL CROWD 435 vs. Duke (11/26/11)

NOTE: totals may not add up to games played due to ties ... figures in parentheses by player totals are career totals (charges taken first tracked in '08-09)

Double-Figure Points

	2011-12	Career
Natalie Achonwa	7	20
Ariel Braker	1	2
Skylar Diggins	19	75
Brittany Mallory	4	29 23 3
Kayla McBride	16	23
Fraderica Miller	2	3
Natalie Novosel	21	68
Devereaux Peters	15	<u>60</u> 5
Kaila Turner	3	5
Markisha Wright	4	4

Double-Figure Rebounds/Assists

	2011-12	Career
Natalie Achonwa	0	2
Skylar Diggins	3*	2/4*
Brittany Mallory	0	1*
Kayla McBride	3	3
Fraderica Miller	1	2
Devereaux Peters	8	21
Markisha Wright	1	1
* appinto		

5-5-5 Games (aka "Stat Sheet Stuffers")

	2011-12	Career
Skylar Diggins	7	24
Brittany Mallory	0	5
Kayla McBride	1	1
Natalie Novosel	1	4
Devereaux Peters	3	9
Fraderica Miller	1	1
Kaila Turner	0	1
NOTE: At least 5 in three of		egories (points,
rebounds, assists, steals or b	olocks)	

Double-Doubles

	2011-12	Career
Natalie Achonwa	0	1
Skylar Diggins	2	4
	vs. Kentucky, 12/18	
11 pts., 10 asst.	vs. Longwood, 12/	28
Brittany Mallory	0	1 2
Kayla McBride	2	2
10 pts., 12 rebs.	vs. Connecticut, 1/	7
13 pts., 10 rebs.	at Rutgers, 1/31	
Devereaux Peters	6	17
16 pts., 11 rebs.	at Purdue, 12/10	
13 pts., 13 rebs.	vs. Kentucky, 12/1	8
19 pts., 10 rebs.	vs. Longwood, 12/	28
16 pts., 16 rebs.	vs. Tennessee, 1/2	3
18 pts., 15 rebs.	at St. John's, 1/28	
10 pts., 17 rebs.	at Rutgers, 1/31	
Markisha Wright	1	1
14 pts., 11 rebs.	vs. Indiana State, 1	1/13

Clutch Free Throws (final 5 min. + 0T)

113 (iiiiai 5 ii	mn + vi <i>j</i>
FT-FTA	Pct.
20-25	.800
7-9	.778
7-9	.778
3-4	.750
18-26	.692
11-16	.688
13-20	.650
4-8	.500
1-2	.500
1-2	.500
0-2	.000
85-123	.691
	FT-FTA 20-25 7-9 7-9 3-4 18-26 11-16 13-20 4-8 1-2 1-2 1-2 0-2



The Last Time Notre Dame...

SCORING Player scored 25 points: Skylar Diggins (27) vs. Tennessee, 1/23/12 Player scored 30 points: Skylar Diggins (31) vs. Vermont, 3/23/10 Player scored 35 points: Charel Allen (35) vs. Oklahoma, 3/25/08 (@ West Lafayette, Ind.) Player scored 40 points: Ruth Riley (41) at Providence, 1/30/99 Player came off bench and scored 20 points: Markisha Wright (24) at Mercer, 12/30/11 Two players scored 20 points: Skylar Diggins (22) and Natalie Novosel (21) at Georgetown, 1/10/12 Three players scored 20 points: Danielle Green (28), Sheila McMillen (26), Ruth Riley (23) vs. West Virginia, 1/7/99 Two players scored 25 points: Natalie Novosel (28) and Skylar Diggins (27) at Baylor, 11/20/11 Player scored 25 points/3 consecutive games: Charel Allen (25 vs. DePaul, 2/11/07; 25 at Villanova, 2/13/07; 26 at Providence, 2/17/07) None in double figures: at Seton Hall, 2/8/04 One in double figures: Skylar Diggins (10) at Connecticut, 3/8/10 Six in double figures: see eight in double figures Seven in double figures: see eight in double figures Eight in double figures: Devereaux Peters (20), Natalie Achonwa (19), Kaila Turner (14), Natalie Novosel (13), Skylar Diggins (11), Brittany Mallory (11), Kayla McBride (11) and Markisha Wright (11) vs. Pittsburgh, 1/17/12 ND scored 50 points/half: see 60 points/half ND scored 55 points/half: see 60 points/half ND scored 60 points/half: 66 (2nd half) vs. Pittsburgh, 1/17/12 ND scored 100 points/game: 120 vs. Pittsburgh, 1/17/12 ND scored 100 points/road game: 128 at Mercer, 12/30/11 ND scored 100 points/BIG EAST game: 120 vs. Pittsburgh, 1/17/12 ND scored fewer than 15 points/half: 11 (1st half) at West Virginia, 1/13/08 ND scored fewer than 20 points/half: 19 (1st half) at Connecticut, 1/16/10 ND scored fewer than 50 points/game: 44 at Connecticut, 3/8/10 FIELD GOAL SHOOTING Player made every shot from the field (min. 7): Skylar Diggins (8-8) at Mercer, 12/30/11 ND shot 55 percent/game: see 60 percent/game ND shot 55 percent/consecutive games: 58.1 (36-62) vs. Indiana State, 11/13/11; and 56.1 (32-57) vs. Hartford, 11/17/11 ND shot 60 percent/game: 64.9 (48-74) vs. Pittsburgh, 1/17/12 ND shot 65 percent/game: see 70 percent/game ND shot 70 percent/game: 70.2 (40-57) at Mercer, 12/30/11 ND shot below 25 percent/game: 24.5 (13-53) at West Virginia, 1/13/08 ND shot below 30 percent/game: 26.9 (18-67) at Connecticut, 1/16/10 ND shot below 35 percent/game: 32.7 (18-55) vs. Duke, 11/26/11 (@ Freeport, Bahamas) ND shot below 35 percent/game and won: see below 35 percent/game ND shot 55 percent/half: see 65 percent/half ND shot 60 percent/half: see 65 percent/half ND shot 65 percent/half: 67.9 (19-28), 2nd half vs. Tennessee, 1/23/12 ND shot 70 percent/half: 80.0 (24-30), 1st half at Mercer, 12/30/11 ND shot 55 percent/both halves: 60.5 (23-38) and 69.4 (25-36) vs. Pittsburgh, 1/17/12 ND shot below 25 percent/half: 23.1 (6-26), 1st half vs. Duke, 11/26/11 (@ Freeport, Bahamas) ND shot below 30 percent/half: see below 25 percent/half THREE-POINT SHOOTING Player made 4 three-pointers/half: Brittany Mallory (1st half) vs. Hartford, 11/17/11 Player made 5 three-pointers/half: Kellie Watson (1st half) vs. Michigan State, 11/29/08 Player made 5 three-pointers: Skylar Diggins vs. Tennessee, 1/23/12 Player made 6 three-pointers: Brittany Mallory vs. Oklahoma, 3/26/11 (@ Dayton, Ohio) Player made 7 three-pointers: Alicia Ratay at Providence, 2/16/03 Player made 8 three-pointers: Sheila McMillen vs. St. John's, 2/28/98 (@ Piscataway, N.J.) Player attempted 10 three-pointers: Brittany Mallory vs. Oklahoma, 3/26/11 (@ Dayton, Ohio) ND made 10 three-pointers: 10 at Syracuse, 1/30/10 ND did not make a three-pointer: vs. Villanova, 1/21/12 ND attempted 20 three-pointers: 21 vs. Longwood, 12/28/11 ND shot 60 percent 3FG (min. 5 att.): 60.0 (3-5) vs. Seton Hall, 2/8/11 FREE THROW SHOOTING Player made 10 for 10 or better: 12-12 by Charel Allen vs. Oklahoma, 3/25/08 (@ West Lafayette, Ind.) ND shot 90 percent (min. 10 att.): 91.7 (11-12) vs. Evansville, 11/19/08 ND shot below 50 percent (min. 10 att.): 33.3 (4-12) vs. Cincinnati, 1/31/09 ND made 30 free throws: 43 (attempted 52) at Mercer, 12/30/11 ND made fewer than five FTs: 2 (attempted 2) vs. Connecticut, 3/8/10 (@ Hartford, Conn.) ND attempted 40 free throws: 52 (made 43) at Mercer, 12/30/11 ND attempted fewer than 5 FTs: 2 (made 2) vs. Connecticut, 3/8/10 (@ Hartford, Conn.) REBOUNDS Player had 15 rebounds: Devereaux Peters (17) at Rutgers, 1/31/12 Player had 20 rebounds: Heidi Bunek (20) at DePaul, 1/20/88 Two players had double-figure rebounds: Devereaux Peters (17) and Kayla McBride (10) at Rutgers, 1/31/12 Three players had double-figure rebounds: Katryna Gaither (14), Beth Morgan (11) and Carey Poor (10) at Michigan State, 12/21/95 ND had 60 rebounds: 66 vs. Southeast Missouri State, 1/2/11

ND had 20 offensive rebounds: 23 at Rutgers, 1/31/12

ND had 25 offensive rebounds: see 30 offensive rebounds

ND had 30 offensive rebounds: 30 vs. Longwood, 12/28/11

20

DOUBLE-DOUBLES

Points & rebounds: Devereaux Peters (10/17) and Kayla McBride (13/10) at Rutgers, 1/31/12 Points & rebounds/consecutive games: see 3 consecutive games

Points & rebounds/3 consecutive games: Devereaux Peters (16/16) vs. Tennessee, 1/23/12; (18/15) at St. John's, 1/28/12; (10/17) at Rutgers, 1/31/12

Points & rebounds/4 consecutive games: Jacqueline Batteast (14/11) vs. Virginia Tech, 1/10/04; (23/11) vs. Connecticut, 1/13/04; (22/10) at West Virginia, 1/17/04; (12/10) at Syracuse, 1/21/04

Points & rebounds/5 consecutive games: Jacqueline Batteast (20/10) vs. Western Michigan, 12/12/01; (11/12) vs. Marquette, 12/22/01; (23/10) at Rice, 12/28/01; (25/14) vs. DePaul, 12/31/01; (12/13) at Miami (Fla.), 1/2/02

Points & assists: Skylar Diggins (11/10) vs. Longwood, 12/28/11

Points & assists/consecutive games: Niele Ivey (12/10) at Valparaiso, 11/17/00; (14/11) vs. Arizona, 11/20/00 Two players had double-doubles: Devereaux Peters (10p/17r) and Kayla McBride (13p/10r) at Rutgers, 1/31/12

Three players had double-doubles: Crystal Erwin (14p/10r), Megan Duffy (14p/10a) and Jacqueline Batteast (10p/10r) vs. St. John's, 1/26/05

15 points and 15 rebounds: Devereaux Peters (18/15) at St. John's, 1/28/12

20 points and 10 rebounds: Devereaux Peters (21/11) vs. Texas A&M, 4/5/11 (@ Indianapolis, Ind.) 20 points and 20 rebounds: Heidi Bunek (25/20) at DePaul, 1/20/88

TRIPLE-DOUBLES (only two in school history)

Points, rebounds, assists: Sara Liebscher (17p/12r/10a) vs. Detroit, 2/15/90 Points, assists, steals: Mary Gavin (11p/14a/10s) vs. Marquette, 1/31/87

ASSISTS

Player had 10 assists: Skylar Diggins (11) at Cincinnati, 1/14/12 Player had 10 assists/consecutive games: Megan Duffy (11 vs. Rutgers, 1/23/05; 10 vs. St. John's. 1/26/05)

Player had 15 assists: Mary Gavin (17) at Marquette, 2/28/87

ND had 30 assists: 33 vs. Pittsburgh, 1/17/12

ND had fewer than 10 assists: 5 vs. Duke, 11/26/11 (@ Freeport, Bahamas) ND had fewer than 5 assists: 3 vs. Villanova, 3/8/09 (@ Hartford, Conn.)

BLOCKED SHOTS

Player blocked 5 shots: Devereaux Peters at St. John's, 1/28/12 Player blocked 6 shots: Devereaux Peters vs. Louisville, 3/6/11 (@ Hartford, Conn.) Player blocked 10 shots: Amanda Barksdale (11) vs. Boston College, 2/10/02 ND blocked 10 shots: 10 at St. John's, 2/16/10

ND blocked 15 shots: 16 vs. Boston College, 2/10/02 ND blocked 0 shots: vs. USC, 11/25/11 (@ Freeport, Bahamas)

STEALS

Player had 7 steals: Fraderica Miller vs. Akron, 11/11/11 Player had 8 steals: Ashley Barlow vs. Cincinnati, 1/31/09 ND had 20 steals: 26 vs. Longwood, 12/28/11

TURNOVERS

ND committed 25 or more: 27 vs. Akron, 11/11/11

ND committed 25 or more and won: see 25 or more

ND committed 30 or more: 30 at West Virginia. 2/22/11

ND committed 10 or fewer: 9 vs. Villanova, 1/21/12

ND committed 10 or fewer/consecutive games: 9 vs. Pittsburgh, 1/17/12; 9 vs. Villanova, 1/21/12 ND committed 5 or fewer: 3 at Maryland, 11/16/07

MISCELLANEOUS

Led ND in points/rebounds/assists: Skylar Diggins (19p/8r/3a) vs. Duke, 11/26/11 (@ Freeport, Bahamas) Hit "final minute" game-winning shot: Natalie Novosel (FG/0:00) vs. Duke, 11/26/11 (@ Freeport, Bahamas) Four-point play: Ashley Barlow (0:08.4, 1st half) at Syracuse, 1/30/10

Made shot from midcourt or beyond: Breona Gray (48 feet at 0:00, 1st half) at Seton Hall, 1/2/07 Played every minute: Melissa Lechlitner (40) vs. St. John's, 1/17/09

Played more than 40 minutes: Skylar Diggins (42) & Natalie Novosel (41) vs. Connecticut, 1/7/12 ND rallied from 10-point deficit to win: see rallied from 15-point deficit to win

ND rallied from 15-point deficit to win: trailed vs. Duke, 20-38 (19:15 - 2nd); won 56-54, 11/26/11 (@ Freeport, Bahamas) ND scored 20 straight points: 22-0 run at Mercer, 12/30/11

ND scored 25 straight points: 27-0 run vs. Longwood, 12/28/11

ND scored 30 straight points: 36-0 run vs. Southeast Missouri State, 1/2/11

OVERTIME

ND played an OT game: vs. Connecticut (W, 74-67), 1/7/12 ND played two overtimes: vs. UCLA (L, 86-83), 11/18/10

ND won an OT game: see played an OT game

ND won an OT game at home: see played an OT game ND won an OT game on the road: at Bowling Green (86-84), 12/5/07

ND lost an OT game: see played two overtimes

RANKINGS

Played the No. 1 team in the AP poll: lost at Baylor (94-81), 11/20/11 Played the No. 1 team in the ESPN/USA Today/WBCA poll: see played No. 1 team in AP poll Defeated top-10 opponent: vs. #7/9 Tennessee (72-44), 1/23/12 Defeated top-10 opponent at home: see defeated top-10 opponent Defeated top-10 opponent on the road: at #9/10 Connecticut (65-59), 1/30/05 Defeated top-10 opponent by double digits: vs. #7/9 Tennessee (72-44), 1/23/12





The Last Time An Opponent...

SCORING

Player scored 25 points: Bria Hartley (25), Connecticut, 1/7/12

Player scored 30 points: Brittney Griner (32) at Baylor, 11/20/11

Player scored 35 points: Maya Moore (36), Connecticut, 4/3/11 (@ Indianapolis, Ind.) Two players scored 20 points: see two scored 25 points

Three players scored 20 points: Angela Simpson (37), Bridgette Williams (24) and Stephanie Shaw

(22), Northwestern State, 3/24/95 (@ Amarillo, Texas)

Two players scored 25 points: Brittney Griner (32) and Odyssey Sims (25) at Baylor, 11/20/11 None in double figures: Longwood, 12/28/11 (Brittanni Billups - 8 pts)

One in double figures: Monique Oliver (17) at Rutgers, 1/31/12

Five in double figures: Brittney Griner (21), Brooklyn Pope (20), Kimetria Hayden (14), Odyssey Sims (11) and Melissa Jones (10) at Baylor, 12/1/10

Six in double figures: Jannon Roland (21), Danielle McCulley (14), Jennifer Jacoby (12), Stacey Lovelace (12), Nicole Erickson (11) and Shannon Lindsey (11), Purdue, 11/30/94

Scored 50 points/half: 50 (2nd half), San Diego State, 11/26/09 (@ St. Thomas, U.S. Virgin Islands) Scored 55 points/half: see 60 points/half

Scored 60 points/half: 63 (2nd half), Northwestern State, 3/24/95 (@ Amarillo, Texas)

Scored 100 points/game: 106, Connecticut, 12/8/98

Scored 100 points/non-conference game: 103, Northwestern State, 3/24/95 (@ Amarillo, Texas)

Scored fewer than 15 points/half: 12 (2nd half) at Mercer, 12/30/11

Scored fewer than 20 points/half: 18 (2nd half) at Rutgers, 1/31/12 Scored fewer than 40 points/game: 36 at Seton Hall, 1/4/12

FIELD GOAL SHOOTING

Shot 50 percent/game: 54.7 (29-53), Texas A&M, 4/5/11 (@ Indianapolis, Ind.) Shot 55 percent/game: 55.6 (30-54), Connecticut, 3/1/10 Shot 60 percent/game: 60.0 (30-50), DePaul, 1/22/08 Shot 60 w 25 percent/game: 24.5 (13-53) at Mercer, 12/30/11 Shot below 30 percent/game: 27.9 (17-61), Tennessee, 1/23/12 Shot 50 percent/half: 50.0 (12-24), 2nd half, Villanova, 1/21/12 Shot 55 percent/half: 56.5 (13-23), 2nd half at Creighton, 12/4/11 Shot 60 percent/half: see 65 percent/half Shot 65 percent/half: 68.2 (15-22), 2nd half by Texas A&M, 4/5/11 (@ Indianapolis, Ind.) Shot 70 percent/half: 70.0 (14-20), 2nd half by New Hampshire, 11/12/10 Shot 50 percent/both halves: 53.3 (16-30) and 56.5 (13-23) at Connecticut, 2/19/11 Shot below 20 percent/half: 18.4 (7-38), 1st half at Georgetown, 1/10/12 Shot below 25 percent/half: 24.0 (6-25), 2nd half at Rutgers, 1/31/12 Shot below 30 percent/half: see below 25 percent/half Shot below 30 percent/both halves: 27.3 (6-22) and 28.6 (6-21) at Seton Hall, 1/4/12

THREE-POINT SHOOTING

Player made 5 three-pointers: Maya Moore, Connecticut, 4/3/11 (@ Indianapolis, Ind.) Player made 6 three-pointers: Anne Boese, IPFW, 12/8/09 Player made 7 three-pointers: Angie Bjorklund, Tennessee, 1/5/08 Player attempted 10 three-pointers: Sugar Rodgers (11) at Georgetown, 1/10/12 Made 10 three-pointers: 11 by IPFW, 12/8/09 Did not make a three-pointer: Pittsburgh, 1/17/12 Shot 50 percent 3FG (min. 5 att.): 50.0 (7-14) by USC, 11/25/11 (@ Freeport, Bahamas) Shot 60 percent 3FG (min. 5 att.): 61.5 (8-13) by Temple, 3/21/11 (@ Salt Lake City, Utah)

FREE THROW SHOOTING

Player made 10 free throws: Odyssey Sims (12) at Baylor, 11/20/11 Player made 15 free throws: Nok Duany (15) at Georgetown, 2/23/02 Player attempted 15 free throws: Candace Parker (17), Tennessee, 3/30/08 (@ Oklahoma City, Okla) Player made 10 for 10 or better: Kelly Faris (10-10), Connecticut, 1/8/11 Shot 90 percent (min. 10 att.): 96.3 (26-27), Connecticut, 1/8/11

Shot below 50 percent (min. 10 att.): 43.8 (7-16), Tennessee, 1/23/12 Made 30 free throws: 32 (attempted 37) by Illinois, 11/24/98 Made fewer than five FTs: 2 (attempted 6), Villanova, 1/21/12 Attempted 40 free throws: 45 (made 28) at South Florida, 1/13/07 Attempted fewer than 5 FTs: 2 (made 1), Southeast Missouri State, 1/2/11

REBOUNDS

Player had 15 rebounds: Michelle Harrison (16) at Utah, 3/19/11

Player had 20 rebounds: Wendy Scholtens (20) at Vanderbilt, 1/8/89

Two players had double-figure rebounds: Brittney Griner (14) and Destiny Williams (13) at Baylor, 11/20/11

Three players had double-figure rebounds: Aurora Adams (16), Brenda McCunn (11) and Paula Langseth (10), Hawaii, 3/22/81 (@ Anchorage, Alaska)

Had 50 or more rebounds: 52 at Baylor, 11/20/11

Out-rebounded ND by 10 or more: 15 at Baylor, 11/20/11 (BU 52, ND 37)

DOUBLE-DOUBLES

Points & rebounds: Elizabeth Williams (16/13), Duke, 11/26/11 (@ Freeport, Bahamas) Points & assists: Liad Suez-Karni (14/10), Villanova, 2/7/06

Two players had double-doubles: Brittney Griner (32/14) and Destiny Williams (15/13) at Baylor, 11/20/11

Three players had double-doubles: Mary Raese (24p/10r), Mary Westerwelle (11p/10r) and Netra McGrew (10p/10a), Idaho, 3/21/86 (@ Amarillo, Texas)

15 points and 15 rebounds: Tina Charles (16/17), Connecticut, 3/8/10 (@ Hartford, Conn.) 20 points and 10 rebounds: Brittney Griner (32/14) at Baylor, 11/20/11

20 points and 20 rebounds: Wendy Scholtens (29/20) at Vanderbilt, 1/8/89



TRIPLE-DOUBLES

Points, rebounds, assists: Liad Suez-Karni (14p/10r/10a), Villanova, 2/7/06 Points, rebounds, steals: Diana Vines (23p/11r/12s) at DePaul, 1/24/89

ASSISTS

Player had 10 assists: Ketia Swanier (11), Connecticut, 1/27/08 Plaver had 15 assists: Veronica Pettry (16) at Lovola-Chicago, 2/18/89 Had 25 assists: 27, Connecticut, 3/2/99 (@ Piscataway, N.J.) Had 30 assists: 30 at Loyola-Chicago, 2/18/89 Had fewer than 10 assists: 6 at Rutgers, 1/31/12

BLOCKED SHOTS

Player blocked 5 shots: Elizabeth Williams (7), Duke, 11/26/11 (@ Freeport, Bahamas) Blocked 10 shots: see blocked 15 shots Blocked 15 shots: 16 at Connecticut, 1/27/07 Blocked 0 shots: UCF, 12/20/11

STEALS

Player had 5 steals: Odyssey Sims (6) and Terran Condrey (5) at Baylor, 11/20/11 Player had 7 steals: Courtnay Pilypaitis, Vermont, 3/23/10 Player had 10 steals: Katie Smrcka-Duffy, Georgetown, 1/29/00 Had 15 steals: 15, Louisville, 3/6/11 (@ Hartford, Conn.) Had 20 steals: 24, Georgetown, 1/29/00

TURNOVERS

Player committed 10 turnovers: Crystal Smith (10), Longwood, 12/28/11 Committed 20 turnovers or more and won: 24 at DePaul, 2/26/11 Committed 25 turnovers or more: 26, Pittsburgh, 1/17/12 Committed 30 turnovers or more: 33. Longwood, 12/28/11 Committed 35 turnovers or more: 37, Marguette, 12/7/11 Committed 40 turnovers or more: 46, Akron, 11/11/11 Committed 5 turnovers or fewer: 5 at Villanova, 1/25/03 Committed 10 turnovers or fewer: 10, Georgetown, 2/20/10

MISCELLANEOUS

Led team in points/rebounds/assists: Ashlee Anderson (14p/3r/2a), Pittsburgh, 1/17/12 Hit "final minute" game-winning shot: Felicia Chester (layup/0:05.9) at DePaul, 2/26/11 Played every minute: Bria Hartley (40), Connecticut, 4/3/11 (@ Indianapolis, Ind.) Played more than 40 minutes: Bria Hartley (45-), Connecticut, 1/7/12 Rallied from 10-point deficit to win: Villanova, 3/8/09 (ND led 15-5 with 9:18 left in 1st half, VU won 58-47) (@ Hartford, Conn.) Led ND by 10 or more at halftime: see led by 15 or more

Led ND by 15 or more at halftime: 16 by Duke (36-20), 11/26/11 (@ Freeport, Bahamas) Led ND by 25 or more points: 30 by Connecticut (71-41 at 2:58 of 2nd half), 3/1/10

SCORING MARGINS — The Last Time...

ND won by 30-plus points: 30 - ND 71, at Rutgers 41, 1/31/12 ND won by 30-plus points at home: 33 - at ND 76, Villanova 43, 1/21/12 ND won by 30-plus points on the road: see 30 ND won by 40-plus points: see 70 ND won by 50-plus points: see 70 ND won by 60-plus points: see 70 ND won by 70-plus points: 76 - at ND 120, Pittsburgh 44, 1/17/12

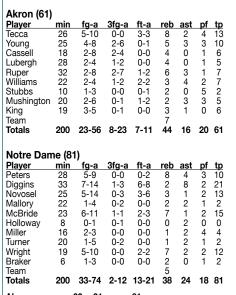
ND lost by 10-19 points: 13 - at Baylor 94, ND 81, 11/20/11 ND lost by 10-19 points at home: 10 - Rutgers 78, at ND 68, 1/27/09 ND lost by 10-19 points on the road: see 10-19 ND lost by 20-29 points: 21 - at Connecticut 78, ND 57, 2/19/11 ND lost by 20-29 points at home: 25 - Connecticut 76, at ND 51, 3/1/10 ND lost by 20-29 points on the road: see 20-29 ND lost by 30-plus points: 39 - at Tennessee 89, ND 50, 3/17/02





#2 Notre Dame 81, Akron 61 Preseason WNIT — First Round November 11, 2011 Purcell Pavilion (Notre Dame, Ind.)

`{`D`D`;`{`E```J`!`{```



Akron 30 31 - 61 Notre Dame 44 37 - 81

FG Pct: Akron 41.1, Notre Dame 44.6. <u>3-PT FG Pct</u>: Akron 34.8, Notre Dame 16.7. <u>FT Pct</u>: Akron 63.6, Notre Dame 61.9.3 <u>Turnovers</u>: Akron 46, Notre Dame 27. <u>Blocked Shots</u>: Akron 14 (Fecca 2), Notre Dame 3 (Diggins 2). <u>Steals</u>: Akron 14 (Fecca, Cassell, Stubbs 3), Notre Dame 29 (Miller 7). <u>Attendance</u>: 8,516.

NOTES: Notre Dame improves to 27-8 (.771) all-time in season openers, including a 22-3 (.880) record in the 25-year Muffet McGraw era ... the Fighting Irish have won 17 consecutive season openers, matching up exactly with their membership in the BIG EAST Conference ... the Fighting Irish move to 74-16 (.822) all-time against schools from the state of Ohio, including a 38-7 (.844) record at Purcell Pavilion and an active 18-game home winning streak against Ohio schools, stretching back to March 1993 ... Notre Dame improves to 36-14 (.720) against the current Mid-American Conference membership and extends its winning streak against MAC opponents to 19 games ... the Fighting Irish have a 22-4 (.846) record against the MAC at Purcell Pavilion, as well as a 21-5 (.808) mark in the McGraw era and 13-1 (.929) home record vs. the MAC since McGraw came to Notre Dame in 1987-88 ... for the third time in four Preseason WNIT appearances, Notre Dame opened at home against a MAC opponent, having won all three times (66-41 vs. Kent State in 1996; 98-50 vs. Miami-Ohio in 2007) ... the Fighting Irish forced 46 Akron turnovers, third-most by a Fighting Irish opponent in school history behind the 49 giveaways by New Hampshire in last vear's season opener (Nov. 12, 2010 at Purcell Pavilion), and 48 turnovers by SUI-Edwardsville on Jan. 11, 1980 (in DeKalb, III.) ... the 29 Notre Dame steals set a new Preseason WNIT record 16 for second in school history (record: 36 in last year's win over New Hampshire) ... Fraderica Miller had a career-high seven steals (previous was five on four occasions, the last vs. Southeast Missouri State on Jan. 2, 2011 at Purcell Pavilion), the most by a Notre Dame player in a season opener since Notvo. 18, 2005, when Megan Duffy had eight assists in a 55-45 win over Memganative Jan. 12, 2011, vs. Louisville at Purcell Pavilion), and a career-best four steals (previous was five on four occasions, the last on Nov. 26, 2010, vs. IUPUI at Purcell Pavilion), and a career-best four steals (previous was six o



#2 Notre Dame 99, Indiana State 34 Preseason WNIT – Quarterfinal November 13, 2011 Dursell Deville (Notre Dame, Ind.)

Purcell Pavilion (Notre Dame, Ind.)

Indiana State (34)								
Player	min	fg-a	3fg-a	ft-a	reb	ast	pf	tp
Thomas	31	2-2	0-0	3-4	5	1	2	Ż
Oyer	21	0-3	0-1	0-0	0	1	4	0
Zurek	16	0-0	0-0	3-4	4	4	0	3
Schoen	32	1-4	1-4	2-2	1	0	3	5
Munn	27	5-13	3-6	0-0	3	0	4	13
Valley	23	1-7	0-1	0-0	0	2	4	2
Gunning	2	0-0	0-0	0-0	0	0	0	0
Mattox	22	1-4	0-1	0-0	2	1	3	2
Rademacher	· 14	0-1	0-0	0-0	1	0	2	0
Franklin	12	1-2	0-0	0-0	1	0	0	2
Team					6			
Totals	200	11-36	4-13	8-10	23	9	22	34

Notre Dame (99)								
Player	min	fg-a	3fg-a	ft-a	reb	ast	pf	tp
Peters	16	6-9	0-0	2-2	4	3	2	14
Diggins	20	6-9	1-1	1-1	1	7	1	14
Novosel	21	3-10	1-3	3-4	2	6	0	10
Mallory	14	2-3	2-2	2-2	1	0	1	8
McBride	20	6-7	2-2	2-2	1	2	2	16
Holloway	22	2-6	1-3	0-0	1	0	3	5
Miller	20	4-5	0-0	2-4	6	3	3	10
Turner	21	1-4	1-3	2-2	0	2	0	5
Wright	29	6-9	0-0	2-7	11	2	1	14
Braker	17	0-0	0-0	3-4	5	0	0	3
Team					2			
Totals	200	36-62	8-14	19-28	34	25	13	99
Indiana Sta Notre Dam		15 19 58 41	-	34 99				

FG Pct: Indiana State 30.6, Notre Dame 58.1. <u>3-PT FG Pct</u>: Indiana State 30.8, Notre Dame 57.1. <u>FT Pct</u>: Indiana State 80.0, Notre Dame 67.9. <u>Turnovers</u>: Indiana State 36, Notre Dame 11. <u>Blocked Shots</u>: Indiana State 2, Notre Dame 4 (Wright, Braker 2). <u>Steals</u>: Indiana State 4 (Schoen, Munn 2), Notre Dame 25 (Peters, Diggins 6). <u>Attendance</u>: 8,157.

NOTES: Notre Dame's 25 steals are second-most in a Preseason WNIT game, topped only by the 29 Fighting Irish thefts recorded two days earlier vs. Akron ... the Fighting Irish set a school record with their 43-point halftime lead (previous: 53-12 vs. New Hampshire on Nov. 12, 2010)... Notre Dame has advanced to the semifinals of the Preseason WNIT for the fourth time in as many appearances (also 1996, 2004 and 2007)... Notre Dame is 65-point margin of victory is the fourth-largest in school history, and third 65-point win in less than a calendar year ... the Fighting Irish scored 58 points in the first half, tying for the third-most points in one half in school history (and matching the second-most in the first half of a game) – Notre Dame last scored that many points in a alf on Nov. 15, 2009, with a similar 58-point first half in 102-54 win over visiting Arkansas-Pine Bluff ... the Fighting Irish had six double-figure scorers for the first time since they also had six in last year's Seton Hall win (Feb. 8, 2011) ... Notre Dame is 27-2 (..., 231) against the current Missouri Valley Conference alignment (18-1 in the 25-year Muffet McGraw era), including a 14-1 (.933) record at home and an active 17-game winning streak against the Hoosier State ... ISU is the eighth of the other nine NCAA Division I schools in Indiana that Notre Dame has played, with the lone exception being Ball State ... Natalie Novosel became the 29th player in school history to score 1,000 points, passing the milestore on a pair of free throws with 14:20 remaining ... Markisha Wright registered her first career double-double (14 points/11 rebounds) in her second college game, the earliest a Fighting Irish noke has posted a double-double in her career since Nov. 13, 2006, when Ashley Barlow chalked up 19 points and 10 rebounds in an 85-81 overtime win over Bowling Green



#2 Notre Dame 98, Hartford 43 Preseason WNIT — Semifinal November 17, 2011 Purcell Pavilion (Notre Dame, Ind.)

Hartford (43)								
Player	min	fg-a	3fg-a	ft-a	reb	ast	pf	tp
Doherty	22	4-11	0-1	0-6	2	3	2	8
Smith	21	1-2	0-0	0-0	3	1	3	2
Elliott	31	3-7	2-4	1-2	2	3	4	9
Hall	18	1-3	0-0	2-4	3	0	5	4
Bepko	24	2-3	1-1	0-0	0	0	3	5
Clark	17	0-1	0-0	0-2	3	0	2	0
Gilbert	20	2-4	0-0	0-0	5	1	4	4
Bultron	9	0-3	0-2	1-2	0	0	1	1
Englert	17	2-3	1-1	0-0	1	2	0	5
Moore	21	2-6	1-1	0-2	1	0	1	5
Team					4			
Totals	200	17-43	5-10	4-18	24	10	25	43

Notre Dame (98)								
Player	min	fg-a	3fg-a	ft-a	reb	ast	pf	tp
Peters	18	Ĩ-6	0-0	5-8	8	2	2	Ż
Diggins	23	9-14	0-2	4-4	0	6	2	22
Novosel	22	6-7	2-2	6-6	2	0	1	20
Mallory	26	4-4	4-4	0-0	3	1	1	12
McBride	24	6-9	0-1	2-3	7	3	0	14
Holloway	14	2-3	0-1	2-2	2	1	0	6
Miller	19	0-0	0-0	1-2	3	2	4	1
Turner	22	2-6	2-4	0-0	3	4	3	6
Wright	22	1-6	0-0	4-6	2	0	1	6
Braker	10	1-2	0-0	2-4	4	2	1	4
Team					3			
Totals	200	32-57	8-14	26-35	37	21	15	98
Hartford Notre Dame		20 23 50 48	Ξ	43 98				

FG Pct: Hartford 39.5, Notre Dame 56.1. <u>3-PT FG Pct</u>: Hartford 50.0, Notre Dame 57.1. FT Pct: Hartford 22.2, Notre Dame 74.3. Turnovers: Hartford 30, Notre Dame 14. BlockedShots: Hartford 3 (Clark 2), Notre Dame 4 (Novosel 2). <u>Steals</u>: Hartford 9 (Doherty 5), Notre Dame 15 (Diggins 4). <u>Attendance</u>: 8,292.

NOTES: Notre Dame advances to the Preseason WNIT championship game for the second time in four tournament appearances, having won the 2004 crown ... this marks the eighth time in the 17-year history of the tournament that a BIG EAST team has reached the Preseason WNIT final, with DePaul the most recent league school to advance that far in 2010 (BIG EAST teams are 4-3 in the Preseason WNIT championship game after the Blue Demons' 67-58 loss at Purdue last year) ... for the first time in the 35-year history of Fighting Irish women's basketball, Notre Dame scored at least 98 points in consecutive games ... the combined 197 points in the past two games are the most scored by the Fighting Irish in a two-game span since Nov. 19-23, 2008, when they piled up 198 points in a home win over Evansville (96-61) and aroad victory at Boston College (102-54) ... Notre Damergelsered consecutive wins by at least 55 points for the first time in school history ... Brittany Mallory is the eighth Notre Dame player to go perfect from the three-point line (min. four attempts), and first since Nov. 22, 2000, when current Fighting Irish assistant coach Niele Ivey knocked down all four of her long-distance tries in an 83-56 victory at No. 19/RV Wisconsin in the Coaches vs. Cancer Challenge ... Mallory is fourth Notre Dame player to go 4-for-4 or better on three-pointers at Purcell Pavilion, and the first since Dec. 8, 1998, when Sheila McMillen set an arena record by going 5-for-5 in a 106-81 loss to Connecticut ... the Fighting Irish held their opponent without a double-figure scorer for the first time loss dow 20, 2011 is a 60.08 with a user MoV 20 k down since Jan. 23, 2011, in a 69-36 win over No. RV/23 St. John's at Purcell Pavilion ... Notre Dame had at least four double-digit scorers for the third time in as many games this year, improving to 37-4 in such outings during the past three seasons (2009-10 to present) ... the Fighting Irish have won 29 of their last 32 regular-season tournament games, and rise to 12-2 all-time in the Preseason WNIT, including a 10-0 record at home ... Notre Dame Preseason WN1, including a 10-0 record at home ... Notre Dame is 49-7 (.875) against first-time opponents since joining the BIG EAST in 1995-96, including a 29-3 (.906) mark against new foes since the start of the 2000-01 season ... the Fighting Irish have won 26 consecutive home games against first-time opponents dating back to January 1996. ... the victory was No. 559 of head coach Muffet McGraw's career, giving her sole possession of third place on the Notre Dame all-time coaching wins list (for all ported) experient paceful coach luck Kline (F59 from 1024, 76) sports), passing baseball coach Jake Kline (558 from 1934-75) ... prior to the game, a banner was raised at Purcell Pavilion to recognize McGraw's induction into the Women's Basketball Hall of Fame in June 2011.









#1 Baylor 94, #2 Notre Dame 81 Preseason WNIT — Championship November 20, 2011 Ferrell Center (Waco, Texas)

Notre Dame (81)

Player	min	, fg-a	3fg-a	ft-a	reb	ast	pf	tp
Peters	26	3-10	0-0	0-0	8	2	4	6
Diggins	36	9-20	1-3	8-9	4	3	4	27
Novosel	35	8-18	1-5	11-15	5	1	5	28
Mallory	32	1-6	0-5	0-0	4	4	4	2
McBride	27	6-13	1-3	0-0	4	0	3	13
Achonwa	12	0-2	0-1	0-0	4	0	2	0
Miller	16	0-1	0-0	1-2	6	0	5	1
Turner	3	0-1	0-1	0-0	0	0	1	0
Wright	13	1-1	0-0	2-2	0	1	2	4
Team					2			
Totals	200	28-72	3-18	22-28	37	11	30	81

Baylor (94)

	,								
Player	min	fg-	а	3fg-a	ft-a	reb	ast	pf	tp
Williams	29	5-1	0	0-0	5-9	13	1	2	15
Pope	13	1-	7	0-0	2-4	8	1	2	4
Griner	40-	14-	18	0-0	4-5	14	0	2	32
Hayden	37	2-1	0	1-3	4-4	6	1	2	9
Madden	12	1-1	1	0-0	0-0	0	3	3	2
Sims	38	6-1	5	1-3	12-14	0	6	4	25
Robertson	0+	0-0	0	0-0	0-0	0	0	0	0
Condrey	31	2-	5	1-3	2-2	6	6	3	7
Agbuke	0+	0-0	0	0-0	0-0	0	0	0	0
Field	0+	0-0	0	0-0	0-0	0	0	0	0
Palmer	0+	0-0	0	0-0	0-0	0	0	1	0
Team						5			
Totals	200	31-	66	3-9	29-38	52	18	19	94
Notre Dame Baylor	•		45 47	Ξ	81 94				

FG Pct: Notre Dame 38.9, Baylor 47.0. <u>3-PT FG Pct</u>: Notre Dame 16.7, Baylor 33.3. <u>FT Pct</u>: Notre Dame 78.6, Baylor 76.3. Turnovers: Notre Dame 17, Baylor 17. <u>Blocked Shots</u>: Notre Dame 3 (Peters 2), Baylor 5 (Griner 5). <u>Steals</u>: Notre Dame 9 (Mallory, McBride 2), Baylor 13 (Sims 6). <u>Technical Foul</u>: Sims (BU). <u>Attendance</u>: 9,477.

NOTES: Notre Dame finished the Preseason WNIT with a recordsetting 78 steals, easily smashing the old mark of 58 steals set by Rutgers in 1998. ... the Fighting Irish lost for only the fourth time in their last 33 regular-season tournament games, with three of those four defeats coming away from home in the Preseason WNIT against opponents ranked in the top three (also 72-59 vs. No. 3/2 Tennessee in 1996 semifinals at Ruston, La.; 75-59 at No. 3 Maryland in 2007 semifinals) ... the Fighting Irish are 1-2 all-time in "1-vs-2" matchups, having previously split a pair of contests with Connecticut in 2000-01 (lost to No. 2 UConn, 78-76 in BIG EAST final; won 90-75 vs. No. 1 UConn in NCAA national semifinals at St. Louis) ... Notre Dame falls to 8-9 against the current Big 12 alignment, with its last five losses to Big 12 teams coming by 13 points or fewer ... the BIG EAST now is 4-4 all-time in Preseason WNIT title games, with Notre Dame going 1-1 in those contests (the Fighting Irish won the 2004 championship, 66-62 over No. 10/9 Ohio State) ... the home team now has won 10 of the past 11 Preseason WNIT championship games ... Notre Dame had two players score at least 25 points in the same game for the first time since Feb. 19, 2000, when Alicia Ratay and Ruth Riley each scored 26 points in a 78-74 overtime win at Rutgers ... Notre Dame's 81 points tied for the 10th-most Connecticut) ... for only the sixth time in 162 games since joining the BIG EAST Conference 17 seasons ago (1995-6)6, and only the second time in 35 games during the past three seasons (2009-10 to present), Notre Dame box when scoring at least 80 points ... the Fighting Irish were whistled for 30 fouls, tying for ininth-most in school history, and most by the Fighting Irish in a regulation defeat since Dec. 8, 1997, when they were called for 32 fouls at Wisconsin ... Baylor's 52 rebounds were the most by a Notre Dame opponent since Feb. 10, 2008, when Pittsburgh had 56 rebounds ... the Lady Bears were also the first Fighting Irish opponent wi



#4/3 Notre Dame 80, USC 58 Junkanoo Jam — Freeport Division November 25, 2011

St. Georges High School (Freeport, Bahamas)

USC (58)								
Player	min	fg-a	3fg-a	ft-a	reb	ast	pf	tp
Marinacci	23	Ĩ-3	0-0	0-0	5	0	1	Ż
Harberts	18	1-5	0-0	1-2	1	0	4	3
Gilbreath, B.	24	2-5	1-1	6-12	2	1	4	11
Gemelos	36	3-11	1-2	6-8	8	1	1	13
Corral	32	6-12	3-6	2-2	1	2	1	17
Bradley	9	3-3	2-2	0-0	2	0	2	8
Cook	10	0-3	0-2	2-2	0	1	2	2
Gilbreath, S.	14	0-2	0-1	0-0	1	1	2	0
Vaioletama	20	1-5	0-0	0-0	4	0	3	2
Southall	14	0-2	0-0	0-0	4	0	3	0
Team					7			
Totals	200	17-51	7-14	17-26	35	6	23	58
Notre Dam	ne (80))						

Notic Dan				~	~				
Player	min		I-a	3fg-a		reb	ast	pf	tp
Peters	13	4	-5	0-0	0-0	7	0	3	8
Diggins	30	7-	14	1-3	7-7	0	3	2	22
Novosel	23	3-	10	0-2	11-14	3	1	3	17
Mallory	33	1	-2	1-2	4-4	3	1	1	7
McBride	32	2-	10	0-4	2-2	5	2	3	6
Holloway	4	1	-3	0-0	0-0	1	0	0	2
Achonwa	19	4	-6	0-0	0-0	1	1	3	8
Miller	6	1	-2	0-0	0-0	0	1	2	2
Turner	20	2	-5	1-4	0-0	0	0	2	5
Wright	15	0	-0	0-0	1-4	8	0	2	1
Braker	5	0	-1	0-0	2-2	2	0	1	2
Team						8			
Totals	200	25	-58	3-15	27-33	38	9	22	80
USC		30	28	_	58				
Notre Dame		42	38	_	80				

FG Pct: USC 33.3, Notre Dame 43.1. <u>3-PT FG Pct</u>: USC 50.0, Notre Dame 20.0. FT Pct: USC 65.4, Notre Dame 81.8. <u>Turnovers</u>: USC 21, Notre Dame 11. <u>Blocked Shots</u>: USC 2, Notre Dame 0. <u>Steals</u>: USC 4 (B. Gilbreath 2), Notre Dame 11 (Diggins 5). <u>Attendance</u>: 271.

NOTES: Notre Dame improves to 8-2 all-time against USC, earning its first win over the Trojans since Nov. 27, 2005 (a 73-62 victory in South Bend). ... the 22-point margin was the largest by either side in the 10-game series (previous was 16 by USC in a 69-53 win on Jan. 2, 1985, in Fullerton, Calif.) ... the 80 points scored by the Fighting Irish also were a series best, while the 58 points were the fewest allowed by Notre Dame to USC since Nov. 26, 2004 (a 60-56 Fighting Irish win over the Trojans at the Los Angeles Sports Arena) ... Notre Dame is 22-13 (.629) when playing its first game after Thanksgiving, including an 18-7 (.720) record in the 25-year Muffet McGraw era ... the Fighting Irish move to 23-15 (.605) all-time against California schools, including a 14-11 (.560) record away from home and a 21-7 (.750) mark in the McGraw era ... Notre Dame also improves to 22-20 (.524) against the current Pac-12 Conference alignment, winning for the 19th time in its last 26 games against that league ... Nataile Novosel movel into 25th place on the Fighting Irish from 1981-85) ... Novosel has gone 22-of-29 at the foul line in her last two games ... as a team, Notre Dame shot a season-best .818 (27-of-33) from the free throw stripe, with the Fighting Irish averaging 31 trips to the line (and 23.5 free throws made) in their last four games.



Notre Dame (56)

[]]]{][]]{][]][]][]]

#4/3 Notre Dame 56, #7/6 Duke 54 Junkanoo Jam — Freeport Division Final November 26, 2011 St. Georges High School (Freeport, Bahamas)

St. Georges High School (Freeport, Banamas

Noue Dan	ne (ou	7							
Player	min	fg-a	3fg-a	ft-a	reb	ast	pf	tp	
Peters	11	1-2	0-0	2-2	2	0	5	4	
Diggins	37	5-12	1-3	8-10	8	3	3	19	
Novosel	32	6-20	1-3	2-5	4	0	1	15	
Mallory	37	2-7	1-4	1-2	4	1	3	6	
McBride	33	4-9	0-2	4-5	1	1	2	12	
Achonwa	21	0-3	0-0	0-1	7	0	3	0	
Miller	12	0-0	0-0	0-0	2	0	2	0	
Turner	4	0-0	0-0	0-0	1	0	0	0	
Wright	12	0-2	0-0	0-1	2	0	2	0	
Braker	1	0-0	0-0	0-0	0	0	0	0	
Team					8				
Totals	200	18-55	3-12	17-26	39	5	21	56	
Dulue (EA)									
Duke (54)									
Player	min	fg-a	3fg-a	ft-a	reb	ast	pf	tp	
Peters	28	3-6	0-1	2-2	4	0	3	8	
Williams	34	5-11	0-0	6-11	13	2	4	16	
Selby	25	1-5	0-1	2-2	2	0	3	4	
Wells	15	0-6	0-0	0-0	2	0	3	0	
Gray	36	4-14	1-5	2-2	6	2	2	11	
Jackson	23	0-5	0-0	3-4	6	1	2	3	
Scheer	1	0-0	0-0	0-0	1	0	0	0	
Links									
Liston	23	2-5	1-3	0-0	3	1	2	5	
Vernerey	23 15	2-5 3-4	1-3 0-0	0-0 1-3	3 5 5	1 1	2 3	5 7	

 Totals
 200
 18-56
 2-10
 16-24

 Notre Dame
 20
 36
 —
 56

Duke 36 18 -

Team

FG Pct: Notre Dame 32.7, Duke 32.1. 3-PT FG Pct: Notre Dame 25.0, Duke 20.0. FT Pct: Notre Dame 65.4, Duke 66.7. Turnovers: Notre Dame 12, Duke 15. Blocked Shots: Notre Dame 2, Duke 9 (Williams 7). Steals: Notre Dame 8 (Mallory 3), Duke 4. Attendance: 435.

54

47 7 22 54

NOTES: Notre Dame tied a school record for the largest comeback victory in school history, matching the 18-point rally it posted in a 59-57 win at No. 20/18 Vanderbilt on Dec. 30, 2008, in Nashville, Tenn. (the Fighting Irish trailed 46-28 with 15:56 to play in that game before coming back to earn the victory)... Natalie Novosel's shot was the first buzzer-beating game-winner by a Notre Dame player since Jan. 10, 2006, when Megan Duffy hit an 0ff-handed layup at the buzzer in overtime for a 67-65 win over Marquette at Purcell Pavilion ... the Fighting Irish won their ninth regular-season tournament title in the past 11 tries, dating back to the 1996-97 season, and their first since last year's State Farm Holiday Hoops Classic in Seattle ... the Fighting Irish have won 31 of their last 35 regular-season tournament games, including the aforementioned nine tournament titles ... Notre Dame is 5-0 all-time when playing in the Caribbean (the Fighting Irish won three in a row to claim the 2009 Paradise Jam title in the U.S Virgin Islands), and 10-0 all-time in tournament sponsored by Basketball Travelers, Inc. (adding in three wins at the 2010 WBCA Classic and two at the 2005 Duel in the Desert) ... Notre Dame earns its first win over a top-10 opponent this season ... the Fighting Irish finish with a 5-1 record in the month of November, improving to 71-14 (835) all-time against Duke and has defeated the Blue Devils in the is tast the 2015 hue and has allowed to the Blue Devils in the six-game series ... Notre Dame allowed its fewest points against a top-10 opponent since Jan. 23, 2005, when it defeated No. 6/7 Rutgers, 63-47 at Purcell Pavilion ... it's also the fewest points the Fighting Irish finals with a fight show a allowed to the Blue Devils in the ix-game series ... Notre Dame allowed to the Blue Devils in the ix-game series ... Notre Dame allowed to the Blue Devils in the ix-game series ... Solar Diggins move into a tie for 20th place on the Fighting Irish all-time scoring list with 1,194 points, matching Kr







#3 Notre Dame 69, Penn 38 December 2, 2011 Purcell Pavilion (Notre Dame, Ind.)

Knapp 20 2-5 0-2 0-0 2 1 4 Banks 14 1-3 0-0 0-0 2 0 3 Baron 35 3-15 1-3 0-1 5 1 3 McCullough 16 1-3 1-2 0-0 1 1 5 Busch 10 0-3 0-2 0-0 1 1 1 Roche 13 0-2 0-2 0-0 3 2 0 Bradford 13 1-5 1-2 0-0 1 2 2 Kates 21 0-3 0-2 2-2 1 1 0 Kody 12 1-2 0-0 1 2 0 0 Bonenberger 22 3-7 0-0 3-3 7 0 4 Allen 20 3-4 0-0 0-0 4 1 0 Wilson <th>tp 4 2 7 3</th>	tp 4 2 7 3
$\begin{array}{c ccccccccccccccccccccccccccccccccccc$	4 2 7 3
Banks 14 1-3 0-0 0-0 2 0 3 Baron 35 3-15 1-3 0-1 5 1 3 McCullough 16 1-3 1-2 0-0 1 1 5 Busch 10 0-3 0-2 0-0 1 1 1 Roche 13 0-2 0-2 0-0 1 1 1 Roche 13 0-2 0-2 0-0 1 2 2 Kates 21 0-3 0-2 2-2 1 0 Kody 12 1-2 0-0 1 2 2 Kates 21 0-3 0-2 2-2 1 0<	2 7 3
McCullough 16 1-3 1-2 0-0 1 1 5 Busch 10 0-3 0-2 0-0 1 1 1 Roche 13 0-2 0-2 0-0 3 2 0 Bradford 13 1-5 1-2 0-0 1 2 2 Kates 21 0-3 0-2 2-2 1 1 0 Kody 12 1-2 0-1 0 2 0	3
McCullough 16 1-3 1-2 0-0 1 1 5 Busch 10 0-3 0-2 0-0 1 1 1 Roche 13 0-2 0-2 0-0 3 2 0 Bradford 13 1-5 1-2 0-0 1 2 2 Kates 21 0-3 0-2 2-2 1 1 0 Kody 12 1-2 0-1 0 2 0	3
Busch 10 0-3 0-2 0-0 1 1 1 Roche 13 0-2 0-2 0-0 3 2 0 Bradford 13 1-5 1-2 0-0 1 2 0 Bradford 13 1-5 1-2 0-0 1 2 2 Kates 21 0-3 0-2 2-2 1 1 0 Kody 12 1-2 0-1 0-0 2 0 0 Bonenberger 22 3-7 0-0 3-3 7 0 4 Allen 20 3-4 0-0 0-0 4 1 0 Wilson 4 0-0 0-0 1 0 0 1	
Roche 13 0-2 0-2 0-0 3 2 0 Bradford 13 1-5 1-2 0-0 1 2 2 Kates 21 0-3 0-2 2-2 1 1 0 Kody 12 1-2 0-1 0-0 2 0 0 Bonenberger 22 3-7 0-0 3-3 7 0 4 Allen 20 3-4 0-0 0-0 4 1 0 Wilson 4 0-0 0-0 1 0 0 1 Feam	0
Bradford 13 1-5 1-2 0-0 1 2 2 Kates 21 0-3 0-2 2-2 1 1 0 Kody 12 1-2 0-1 0-0 2 0 0 Bonenberger 22 3-7 0-0 3-3 7 0 4 Allen 20 3-4 0-0 0-0 4 1 0 Wilson 4 0-0 0-0 0 1 0 0 Team 4	Õ
Kates 21 0-3 0-2 2-2 1 1 0 Kody 12 1-2 0-1 0-0 2 0 0 Bonenberger 22 3-7 0-0 3-3 7 0 4 Allen 20 3-4 0-0 0-0 4 1 0 Wilson 4 0-0 0-0 0-0 1 0 0 Team 4	ŝ
Kody 12 1-2 0-1 0-0 2 0 0 Bonenberger 22 3-7 0-0 3-3 7 0 4 Allen 20 3-4 0-0 0-0 4 1 0 Wilson 4 0-0 0-0 0 1 0 0 Feam 4	3 2 2
Bonenberger 22 3-7 0-0 3-3 7 0 4 Allen 20 3-4 0-0 0-0 4 1 0 Wilson 4 0-0 0-0 0 1 0 0 Team 4 4 4 4 4 4 4 4	2
Allen 20 3-4 0-0 0-0 4 1 0 Wilson 4 0-0 0-0 0-0 1 0 0 Team 4	9
Team 4	6
	0
Totals 200 15-52 3-16 5-6 34 10 22	
	38
Notre Dame (69)	
Player min fg-a 3fg-a ft-a reb ast pf	tp
	16
Diggins 22 3-8 0-2 2-3 2 5 1	8
Mallory 22 1-3 0-2 0-3 4 0 1	14
	2
Holloway 17 1-5 0-1 0-0 2 0 0	2 10
Achonwa 13 3-8 0-1 1-2 7 0 1	2 10 2
Miller 11 0-1 0-0 0-0 2 0 1	2 10 2 7
Turner 25 0-6 0-3 0-0 5 1 2 Wright 15 1-3 0-0 5-6 2 0 2	2 10 2 7 0
Wright 15 1-3 0-0 5-6 2 0 2 Braker 10 0-3 0-0 3-4 2 0 0	2 10 2 7

Peters	18	6	-9	0-0	4-4	6	2	0	16
Diggins	22	3	-8	0-2	2-3	2	5	1	8
Novosel	23		-9	1-3	3-4	0	2	1	14
Mallory	22		-3	0-2	0-3	4	0	1	2
McBride	24		-11	0-0	0-0	9	3	4	10
Holloway	17	1	-5	0-1	0-0	2	0	0	2
Achonwa	13	3	-8	0-1	1-2	7	0	1	7
Miller	11	0	-1	0-0	0-0	2	0	1	0
Turner	25		-6	0-3	0-0	5	1	2	0
Wright	15		-3	0-0	5-6	2	0	2	7
Braker	10	0	-3	0-0	3-4	2	0	0	3
Team						8			
Totals	200	25	-66	1-12	18-26	49	13	13	69
Penn Notre Dame	•	15 40	23 29	Ξ	38 69				
1									

FG Pct: Penn 28.8, Notre Dame 37.9. **3-PT FG Pct**: Penn 18.8, Notre Dame 8.3. FT Pct: Penn 83.3, Notre Dame 69.2. <u>Turn-overs:</u> Penn 23, Notre Dame 12. <u>Blocked Shots</u>: Penn 6 (Baron, Bonenberger 2), Notre Dame 1. <u>Steals</u>: Penn 4 (Baron 2), Notre Dame 15 (Diggins 5). <u>Attendance</u>: 8,463.

NOTES: Notre Dame posts its third 30-point win of the season, Wile holding an opponent to fewer than 40 points for the sec-ond time this year ... the Fighting Irish held Penn to 15 first-half points, marking the fifth time in 14 halves this year that Notre Dame has limited an opponent to 20 points or fewer in a single half ... for the second time this season, the Fighting Irish did nal ... for the second the this season, the righting initial dis-not allow an opposing player to score in double figures, having also pulled off that feat on Nov. 17 in a 98-43 win over Hartford in the Preseason WNIT semifinals at Purcell Pavilion ... Notre Dame chalked up double-digit steals for the fifth time in seven games this season, nabbing 15 or more thefts for the fourth time the Eichtige link erubbed a cancers high 40 rebeuted and ... the Fighting Irish grabbed a season-high 49 rebounds and ended up with a season-best +15 rebounding margin ... Notre Dame also held Penn to an opponent season-low .288 field goal percentage (previous was .306 by Indiana State on Nov. 13) ... the Fighting Irish were charged with only 12 turnovers, the fifth time in seven games this year they have had 14 giveaways or fewer, including each of the past three contests (season-low is 11 turnovers on Nov. 13 vs. Indiana State, as well as Nov. 25 vs. USC) ... Notre Dame is 2-0 all-time against Penn, having faced the Quakers for the first time since Dec. 18, 1981 (a break of 29 years, 11 months and 14 days — the longest hiatus between series games in the 35-year history of Fighting Irish women's basketball)... Penn also was the first lvy League school ever to play at Purcell Pavilion, while this game was just the third all-time the Network of the series for Notre Dame against an Ivy League opponent (the Fighting Irish are 3-0) ... Notre Dame improves to 27-18 (.600) all-time against Philadelphia Big Five schools, with a 13-4 (.765) record at home ... Kavla McBride snared a career-high nine rebounds. two more than her previous best set earlier this year against Akron on Nov. 11) ... Kaila Turner added a personal-high five rebounds after grabbing four rebounds on four occasions, the last on Feb. 22, 2011, at West Virginia ... Skylar Diggins chalked up her first "5-5-5" game of the season (and 19th of her career) with eight points and game-highs of five assists and five steals... Diggins also topped the 1,200-point mark for her career (now at 1,202) and moved into a tie with Heidi Bunek (1985-89) for 19th place on the Fighting Irish all-time scoring list; in the process, Diggins broke out of a tie with Krissi Davis for 20th place (1,194 from 1007 01). head paced huffet MeConvurse the 66th some of 1987-91) ... head coach Muffet McGraw won the 650th game of her coaching career, improving to 650-253 (.720) in 30 seasons, including a 562-212 (.726) record in 25 years at Notre Dame.

#3 Notre Dame 76, Creighton 48 December 4, 2011
D.J. Sokol Arena (Omaha, Neb.)

Notre Dame (76) Player min fg-a 3fg-a ft-a reb ast tp 22 26 0-0 0-1 0-0 0-0 Peters 5-7 4-5 9 0 10 8 2 8 1 2 Diggins Novosel 23 30 17 3 6-8 0-1 5-5 4 2 2 1 1 Mallory 1-4 1-1 0-0 2 4 27 2 McBride 3-11 0-2 3-3

Totals	200	29-53	1-7	17-19	32	24	17	76	
Team					4				
Braker	8	1-2	0-0	2-2	2	0	0	4	
Wright	16	1-2	0-0	2-2	4	0	4	4	
Turner	18	0-3	0-2	0-0	0	5	2	0	
Achonwa	18	8-11	0-0	4-5	4	1	2	20	
Holloway	12	0-0	0-0	1-2	1	1	1	1	



FG Pct: Notre Dame 54.7, Creighton 37.2. <u>3-PT FG Pct</u>: Notre Dame 14.3, Creighton 35.7. FT Pct: Notre Dame 89.5, Creighton 61.1. <u>Turnovers</u>: Notre Dame 15, Creighton 25. <u>Blocked Shots</u>: Notre Dame 6 (Diggins, Achonwa 2), Creighton 0. <u>Steals</u>: Notre Dame 15 (Mallory 6), Creighton 7 (Moore 3). <u>Attendance</u>: 1,312.

Notes: Notre Dame set or tied nine team and individual opponent records at Creighton's D.J. Sokol Arena including: largest margin of victory, fewest points allowed in a half, lowest field goal percentage allowed in a half (CU shot .150 in the first 20 minutes), most turnovers forced, highest field goal percentage, most free throws made, assists, assists by individual and steals by individual ... the 28-point margin was the largest winning spread for Notre Dame on the road since Jan. 15, 2011, when it posted an 82-50 victory at Pittsburgh ... the Fighting Irish held Creighton to an opponent season-low 11 first-half points, the fewest by a Notre Dame foe since Jan. 2, 2011, when Southeast Missouri State scored an opponent record-low six points in the first half of a 97-21 Fighting Irish win at Purcell Pavilion ... dating back to the start of the 2008-09 season, the Fighting Irish are 19-7 (.731) when playing for the second time in a 48-hour span ... Notre Dame improves to 28-2 (.933) all-time against the current Missouri Valley Conference membership, with a 14-1 (.933) mark away from Purcell Pavilion (road/neutral sites combined) ... the Fighting Irish have won 10 consecutive games against MVC schools and are 19-1 (.950) against that conference in the 25-year Muffet McGraw era (1987-present) ... Notre Dame is 3-0 all-time against Creighton, with this marking not only its first visit to Omaha, but its first-ever game in the state of Nebraska ... Notre Dame shot a season-high .895 (17-of-19) from the free throw line, its best performance at the charity stripe (with a minimum of 10 attempts) since Nov. 19, 2008, when the Fighting Irish made 11 of 12 foul shots (.917) in a 96-61 wine over Evansville at Purcell Pavilion ... Achonwa eas-ily topped her old career scoring high of 14 points that she set twice as a rookie last season, including the 91-54 Fighting Irish win over Creighton last Dec. 11 at Purcell Pavilion (more recently on Feb. 5, 2011, at South Florida)... Achonwa (who also set a career high with eight field goals and tied another with 11 field goal attempts) became the fifth different Notre Dame player to lead the team in scoring at least once this season ... she also is the third Fighting Irish player to notch a 20-point game this year ... Achonwa scored her 20 points in only 18 minutes, notching her first career "point-a-minute" game and the first by a Notre Dame player since Nov. 12, 2010, when Devereaux Peters scored

a career-high 23 points in 16 minutes against New Hampshire ... Achonwa's 20 points are the most by a Fighting Irish reserve Actobility as 20 points are the most by a righting instructive since Dec. 30, 2010, when Kayla McBride had a career-high 20 points in a 91-47 victory over Loyola Marymount ... Diggins and Turner tied their season high for assists ... Mallory tied her career high with six steals ... Novosel moved into 24th place on the Fighting Irish all-time scoring list with 1,112 points, passing Danielle Green (1,106 from 1995-2000).



#3 Notre Dame 95, Marquette 42 December 7, 2011 Purcell Pavilion (Notre Dame, Ind.)

Marquette	e (42)							
Player	min	fg-a	3fg-a	ft-a	reb	ast	pf	tp
Plouffe	25	3-7	0-0	3-4	4	0	2	9
Simmons	28	5-12	2-4	2-4	5	0	3	14
Ojulu	34	2-5	0-0	2-4	2	0	1	6
Morse	26	1-6	0-2	2-3	1	2	2	4
Minix	28	1-4	0-0	2-4	3	3	1	4
Young	8	0-4	0-3	0-0	0	0	2	0
Dupuy	10	0-2	0-2	2-2	0	0	2	2
Butler	19	0-3	0-0	1-2	3	0	3	1
Bigica	22	1-1	0-0	0-2	3	1	3	2
Team					7			
Totals	200	13-44	2-11	14-25	28	6	19	42

Notre Dame (95) 3fg-a Player min ft-a reb ast pf fg-a tp 23 25 4-8 9 17 Peters 0-0 1-2 4-4 10 3 1 Diggins Ó 6-11 3 2 3 1 11 23 20 15 15 17 22 17 5-9 Novosel 0-1 1-1 3 3 11 Mallory 4-4 3-3 0-0 11 McBride 8-9 1-1 2-2 4 4 1 1 4 1 3 4 2 19 0 6 2 8 0-3 3-5 0-0 Holloway 0-1 0-1 0-0 Achonwa 1-2 3-8 2 2 Miller 0-0 0-0 3 3 2 2 3 0-0 Turner 2-4 1-3 0-0 2 0 Wright 4-4 6 Braker 12 2-2 0-0 2-4 3 1 4 6 Team 200 37-64 7-13 14-17 29 22 95 Totals 40 Marquette 23 19 42 Ξ Notre Dame 51 44 95

FG Pct: Marquette 29.5, Notre Dame 57.8. 3-PT FG Pct: Marquette 18.2, Notre Dame 53.8. <u>FT Pct:</u> Marquette 56.0, Notre Dame 82.4. <u>Turnovers:</u> Marquette 37, Notre Dame 22. <u>Blocked</u> Shots: Marquette 2, Notre Dame 6 (Wright 2). Steals: Marquette 12 (Ojulu 4), Notre Dame 18 (Diggins 6). <u>Attendance</u>: 8,450.

NOTES: Notre Dame is 13-4 (.765) in BIG EAST openers since joining the conference in 1995-96, including wins in 11 of its last 13 league lidlifters ... the 53-point margin of victory was Iast 13 league liditters ... the 53-point margin of victory was the largest for the Fighting Irish in a BIG EAST regular-season game since Jan. 31, 1998, when Notre Dame defeated Seton Hall, 91-35 at Purcell Pavilion (the program record for largest winning margin in a BIG EAST regular-season game) ... the last time Notre Dame knocked off a conference opponent by 53 points or more came on March 4, 2001, when the Fighting Irish downed Georgetown, 89-33, in the quarterfinals of the BIG EAST charmionethin at Geman Pavilion in Storre Conn. Championship at Gampel Pavilion in Storrs, Conn. ... this was the largest margin of victory for Notre Dame in any conference opener (regardless of affilation) since the Fighting Irish first joined a league for women's basketball in 1983-84 with the now-defunct North Star Conference — the previous largest win in a conference North Star Conference — the previous largest win in a conference opener was an 81-46 victory over Villanova on Jan. 9, 2010, at Purcell Pavilion ... the margin also tied the largest spread in the 37-game series between Notre Dame and Marquette (109-56 ND win on Dec. 21, 1990, at Purcell Pavilion), a rivalry that dates back to the first season of Fighting Irish women's basketball in 1977-78 ... the Fighting Irish lead the all-time series with the Golden Eagles, 31-6, including a 19-1 record at home (and an active 18-game winning streak at Purcell Pavilion, stating with active 18-game winning streak at Purcell Pavilion, starting with the 1981-82 season ... Notre Dame topped the 50-point mark in the first half for the third time this season ... the Fighting Irish notch their third 50-point win of the season ... Notre Dame's 29 assists tied for eighth on the Fighting Irish single-game list, and are the most they have logged in a game since Nov. 15, 2009, when they had 31 handouts in a 102-57 win over Arkansas-Pine Bluff at Purcell Pavilion ... Notre Dame forced its opponent into at least 30 turnovers for the fourth time this year ... the Fighting Irish had four double-digit scorers for the fourth time ... McBride finished one point shy of her career high, set on Dec. 30, 2010, vs. Loyola Marymount at the State Farm Holiday Hoops Classic vs. Loyola Marymount at the State Farm Holiday Hoops Classic in Seattle... Diggins tide her season high with six steals (also vs. Indiana State on Nov. 13) ... Diggins moved into 18th place on the Notre Dame all-time scoring list with 1,227 points, passing Lettita Bowen (1,219 from 1991-95)... Holloway had season highs of four assists and four rebounds ... Turner and Braker registered season-best point totals ... for the second game in a row, Notre Dame had a player post a "point-a-minute" performance with Novosel chalking up 11 points in 11 minutes ... for the second time this season, Mallory went perfect from the three-point line with a minimum of three attempts with a minimum of three attempts.

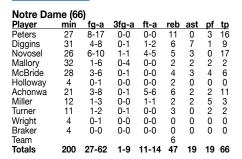




2011-12 Box Scores



#3 Notre Dame 66, #12/14 Purdue 38 December 10, 2011 Mackey Arena (West Lafayette, Ind.)



Purdue (38)

	·/								
Player	min	fg-	·a	3fg-a	ft-a	reb	ast	pf	tp
Ostarello	20	0-	6	0-0	0-0	3	1	2	Ó
Jones	22	0-	2	0-0	0-0	2	0	2	0
Rayburn	24	1-	7	0-1	2-2	2	0	2	4
Moses	27	5-1	13	0-4	4-4	4	0	1	14
Houser	14	1-	4	1-2	0-0	0	1	0	3
Howard	21	4-	8	0-1	5-7	4	1	1	13
Thornton	7	0-	1	0-0	0-0	0	0	1	0
Williams	21	0-	1	0-0	0-4	3	1	0	0
Clemons	4	0-	0	0-0	0-0	0	0	1	0
Guyton	15	2-	4	0-0	0-0	2	1	3	4
Poston	14	0-	6	0-1	0-1	5	0	0	0
Woods	11	0-	2	0-1	0-0	1	0	1	0
Team						6			
Totals	200	13-	54	1-10	11-18	32	5	14	38
Notre Dame Purdue	•	36 17	30 21	Ξ	66 38				

FGPct: Notre Dame 43.5, Purdue 24.1.3-PT FGPct: Notre Dame 11.1, Purdue 10.0. FT Pct: Notre Dame 78.6, Purdue 61.1. Turn-overs: Notre Dame 21, Purdue 24. Blocked Shots: Notre Dame 3 (Achonwa 2), Purdue 4 (Ostarello 2). <u>Steals</u>: Notre Dame 14 (Mallory 4), Purdue 10 (Ostarello, Howard 3). <u>Attendance</u>: 8,992.

NOTES: Notre Dame registers its largest win over an AP Top 25 opponent since Feb. 25, 2004, when it downed No. 21/19 Miami (Fla.), 93-58, at Purcell Pavilion ... it's the largest win on the home floor of an AP Top 25 opponent for the Fighting Irish in school history, eclipsing the 83-56 victory at No. 19 Wisconsin on Nov. 22, 2000 ... the 38 points are the fewest Notre Dame has allowed to an AP Top 25 opponent since Jan. 24, 2004, when the Fighting Irish edged No. 23/25 Villanova, 38-36 at Purcell Pavilion ... the Insh edged No. 23/25 Villanova, 38-36 at Purcell Pavilion ... the 38 points also are a school record for fewest points allowed on an AP Top 25 opponent's home court, erasing a 54-47 win at No. 25/22 Boston College on Feb. 15, 2005 ... Notre Dame improves to 11-14 all-time against Purdue and earns its sixth consecutive victory over the Boilermakers, matching the longest winning streak by either side in the 25-game series ... the Fighting Irish held the Boilermakers to 38 points, the fewest by either team in the series, and king for the fourth fourcet noise Dardhou hor over coverd Boilemakers to so points, the reverse by either team in the series, and tying for the fourth-fewest points Purdue has ever scored in a game (matching lowest Boilermaker point total at Mackey Arena in past 35 seasons)... the 28-point margin of victory is the largest for Notre Dame in the series, topping last year's 72-51 win at Purcell Pavilion, and it's the sixth-largest margin of defeat for Purdue at Mackey Arena in school history (second-largest in past 32 seasons) ... the Fighting Irish earn their fifth consecutive victory at Mackey Arena (third in a row over Purdue) after not winning in their first eight visits to West Lafayette ... Notre Dame improves to 43-49 (467) all-time against Big Ten Conference opponents, including 16 26/2010 paradractive production to 43-49 (.467) all-time against Big len Conference opponents, including a 16-26 (.381) record on the road — in the 25-year Muffet McGraw era, the Fighting Irish are 36-34 (.514) vs. the Big Ten, with a 14-15 (.483) road record ... Notre Dame has won 15 of its last 21 games against Big Ten teams, including its last four in a row ... the Fighting Irish rise to 123-32 (.794) all-time against in-state opponents (62-21, .747 on the road), extending their current winning streak against Indiana schools to 18 consecutive games Purdue shot opnoant season lows of 241 (13-of-54) from

... Purdue shot opponent season lows of .241 (13-of-54) from the floor — the fifth-lowest in Boilermaker history — and .100 (1-of-10) from the three-point line, while its 13 made field goals tied for third-fewest in Purdue history ... Notre Dame matched its season high with a +15 rebound margin (47-32), having also hit that mark on Dec. 2 vs. Penn at Purcell Pavilion ... Devereaux Peters chalked up her first double-double of the year (and 12th f here one with 14 be pointed and e concret high forms here 11 of her career) with 16 points and a season-high/game-best 11 rebounds ... Skylar Diggins moved up to 17th place on the Notre Dame career scoring list with 1,236 points, passing Mary Beth Schueth (1,233 from 1981-85).





#3 Notre Dame 92, #8/7 Kentucky 83 December 18, 2011 Purcell Pavilion (Notre Dame, Ind.)

Player	min	fg-a	3fg-a	ft-a	reb	ast	pf	tp
Drake	22	8-11	0-0	5-7	4	0	4	21
Mathies	21	5-8	2-3	5-6	3	3	5	17
Goss	35	6-17	0-1	2-2	5	2	3	14
Smith	33	5-8	1-2	2-2	4	4	4	13
Evans	32	1-7	0-2	2-2	3	2	3	4
Riley	3	0-1	0-0	0-0	1	0	1	0
Snowden	5	0-0	0-0	0-0	1	0	1	0
Pinkett	17	2-6	1-2	0-2	4	2	1	5
Conwright	9	0-5	0-1	0-0	0	0	0	0
Walker	12	3-5	0-0	1-2	7	0	4	7
Henderson	7	0-0	0-0	0-0	0	0	0	0
Bishop	4	1-2	0-0	0-0	0	0	1	2
Team					4			
Totals	200	31-70	4-11	17-23	36	13	27	83

Notre Dame (92)

Player	min	fg-a	3fg-a	ft-a	reb	ast	pf	tp
Peters	27	5-8	0-0	3-8	13	2	5	13
Diggins	37	5-12	1-1	5-8	2	11	2	16
Novosel	30	7-13	1-2	8-8	7	1	4	23
Mallory	37	2-10	1-3	1-2	4	2	3	6
McBride	35	7-10	0-1	3-4	3	3	3	17
Holloway	0+	0-0	0-0	0-0	0	0	0	0
Achonwa	19	5-6	0-0	5-6	5	2	3	15
Miller	8	0-1	0-0	0-0	2	0	2	0
Turner	7	1-2	0-1	0-0	0	1	1	2
Wright	0+	0-0	0-0	0-0	0	0	0	0
Braker	0+	0-0	0-0	0-0	0	0	0	0
Team					8			
Totals	200	32-62	3-8	25-36	44	22	23	92
Kentucky Notre Dame	•	40 43 46 46		83 92				

FG Pct: Kentucky 44.3, Notre Dame 51.6. 3-PT FG Pct: Kentucky 36.4, Notre Dame 37.5. <u>FT Pct</u>: Kentucky 73.9, Notre Dame 69.4. Turnovers: Kentucky 19, Notre Dame 22. <u>Blocked Shots</u>: Kentucky 2, Notre Dame 7 (Peters 3). <u>Steals</u>: Kentucky 13 (Pinkett 3), Notre Dame 6 (Mallory, Turner 2). <u>Attendance</u>: 9,149 (sellout).

NOTES: Notre Dame earns its third win against a Top 25 opponent Note Dame earlies that win against a top 25 opportent in four tries this season, while also picking up its second victory over a top-10 foe this year ... this marks the third time in four years the Fighting Irish have collected three wins over ranked opponents prior to Christmas... Notre Dame registers two top-10 wins before Christmas for the fifth time in school history and first eines the 2004 05 second when it decated Ne. first since the 2004-05 season, when it defeated No. 6 Duke (76-65) and No. 10/9 Ohio State (66-62) at Purcell Pavilion in the semifinals and final of the Preseason WNIT ... the Fighting Irish post their first win at home against a top-10 opponent since Jan. 23, 2005, when they defeated No. 6/7 Rutgers, 63-47 ... Notre Dame's 92 points are the most it has scored against a ranked opponent since Feb. 25, 2003 (93-58 vs. No. 21/19 Miami-Fla. at Purcell Pavilion), and the most against a top-10 foe since Jan. 15, 2001 (92-76 vs. No. 1 Connecticut, also at Purcell Pavilion) ... the Fighting Irish have won 24 consecutive games when coming off their mid-December final exam break ... the Fighting Irish have won six of their last seven games against Southeastern Conference teams ... Notre Dame had five double-figure scorers for the third time this season ... Notre Dame had two players post double-doubles in the same game for the first time since Dec. 29, 2010, in a 70-61 win over Gonzaga in Seattle, Wash. (Skylar Diggins - 19 pts/11 rebs; Devereaux Peters - 10 pts/10 rebs) ... Diggins notched her third career double-double with a season-high 11 assists, becoming the first Fighting Irish player to tally a points/assists double-double since Feb. 12, 2011, when Brittany Mallory had 10 points and 10 assists vs. Rutgers ... Diggins posted her second career double-digit assist game, logging a career-high 12 assists on March 26, 2011, against No. 21/20 Oklahoma in a 78-53 victory in the NCAA Dayton Regional semifinals in Dayton, Ohio ... Diggins has dished out at least seven assists in the past four games (33 total), the first time a Notre Dame Jayer has had four consecutive seven-assist outings since Jan. 13-24, 2001, when current Fighting Irish assistant coach Niele Ivey pulled off a similar feat ... Peters collected her 13th career double-double, and second in as many games ... Peters was the last Notre Dame player with double-doubles in consecutive come double and second in a second player. games, doing so against Temple (17 pts/12 rebs) and Oklahoma (17 pts/13 rebs) in the second round and regional semifinals of last year's NCAA Championship ... Notre Dame welcomed its first women's basketball sellout crowd of the season, as well as the 12th in the past three years and 18th in school history (first since Feb. 26, 2011, vs. Cincinnati).



\[[]]];{]E]][]{]]

#3 Notre Dame 90, UCF 38 December 20, 2011 Purcell Pavilion (Notre Dame, Ind.)

UCF (38)								
Player	min	fg-a	3fg-a	ft-a	reb	ast	pf	tp
Kelly	24	2-5	1-3	2-2	2	0	4	7
Keough, K.	32	3-8	0-0	0-0	5	2	3	6
Hines	33	1-8	0-2	5-6	2	1	0	7
Carter	7	1-4	0-2	0-0	0	0	2	2
Patrick	23	5-10	0-1	0-1	1	3	3	10
Montalvo	21	1-5	0-4	1-3	1	2	0	3
Blair	10	0-1	0-0	1-2	1	0	1	1
Keough, M.	9	0-1	0-0	0-0	0	0	2	0
Davis	8	1-1	0-0	0-0	1	0	1	2
Green	11	0-3	0-0	0-0	3	0	2	0
Taylor	4	0-1	0-0	0-0	0	1	1	0
Jones	18	0-2	0-0	0-1	2	0	2	0
Team					10			
Totals	200	14-49	1-12	9-15	28	9	21	38

Notre Dame (90)

Player	min	fg-a	3fg-a	ft-a	reb	ast	pf	tp
Peters	14	5-11	0-0	1-4	7	1	2	11
Diggins	16	4-5	0-0	6-6	4	2	1	14
Novosel	17	4-7	2-2	2-2	2	3	1	12
Mallory	18	3-5	1-2	0-2	1	3	0	7
McBride	18	5-6	0-0	1-1	6	3	0	11
Holloway	21	2-3	0-0	0-0	1	2	2	4
Achonwa	18	5-9	0-0	2-6	8	2	2	12
Miller	16	1-3	0-0	0-0	4	1	2	2
Turner	27	5-12	3-8	0-0	2	4	1	13
Wright	15	0-3	0-0	0-0	1	0	2	0
Braker	20	0-1	0-0	4-6	7	1	1	4
Team					3			
Totals	200	34-65	6-12	16-27	46	22	14	90
UCF Notre Dame	e	16 22 51 39	_	38 90				

FG Pct: UCF 28.6, Notre Dame 52.3. <u>3-PT FG Pct</u>: UCF 8.3, Notre Dame 50.0. <u>FT Pct</u>: UCF 60.0, Notre Dame 59.3. <u>Turn-overs</u>: UCF 25, Notre Dame 17. <u>Blocked Shots</u>: UCF 0, Notre Dame 5. <u>Steals</u>: UCF 11 (Montalvo 3), Notre Dame 18 (Braker 4). <u>Technical Foul</u>: Blair (UCF). <u>Attendance</u>: 8,766.

NOTES: Notre Dame tops the 90-point mark for the fifth time this NOTES: Note bank tops the 90-point mark for the first time time in season, and the third time in four games ... the Fighting firsh hold their opponent to fewer than 40 points for the fourth time this year, and below 50 points for the season. In Note Dame earns its fourth 50-point win of the season, and seventh by at least 25 points ... the Fighting Irish scored at least 50 points in the first hold ban exponent. the first half for the fourth time this season, and held its opponent to 23 points or fewer in a half for the 12th time this year after UCF to 23 points or rewer in a half for the 12th time this year after UCF failed to reach that total in either half ... UCF shot an opponent season-low .083 from the three-point line and tied an opponent season-low with one made three-pointer, and that triple came courtesy of Ashia Kelly with 1:56 left in the game ... Notre Dame matched its season high with six players in double figures, a feat they first pulled off against Indiana State on Nov. 13 ... Notre Dame forced at least 20 turnovers and logged double-digit steals for the pinth time this season. The Eichtign (tick preceded their for the ninth time this season ... the Fighting Irish recorded their seventh game with at least 20 assists ... Notre Dame grabbed a season-high 22 offensive rebounds and topped the 40-rebound mark for the fourth consecutive game, and fifth time in the past six outings ... the Fighting Irish stretch their winning streak in the final game before Christmas to 16 consecutive games and move to 26-9 (.743) all-time in their last contest before the holiday break

... Note Dame is 4-0 this season when playing its second game in a 48-hour span, and 20-7 (.741) in such outings during the past four years ... the Fighting Irish move to 3-0 all-time against UCF, notching the largest margin of victory, most points scored and fewest points allowed in the abbreviated series with the Knights ... Notre Dame is 9-2 (.818) all-time against the current Conference USA membership, with a 4-0 record at Purcell Pavilion (UCF was USA membership, with a 4-0 record at Purcell Pavilion (UCF was the first C-USA school to visit South Bend since Dec. 31, 2000, when the Fighting Irish defeated Rice, 80-40) ... Notre Dame moves to 25-5 (.833) all-time against Florida schools, including a 12-3 (.800) record at Purcell Pavilion ... Kalla Turner scored career-high 13 points, besting here previous high of 11 points vs. Charlotte on Dec. 20, 2009 (it was Turner's third career double-figure scoring game) ... Ariel Braker tied her career high with four steals, having first set that standard on Nov. 12, 2010, vs. New Hampshire ... Natalie Novosel extended herstreak of consecutive Hampshire ... Natalie Novosel extended herstreak of consecutive double-figure scoring games to 19 in a row, the longest such run by a Fighting Irish player since Ruth Riley had 22 consecutive double-digit games from Dec. 3, 2000-Feb. 27, 2001





#3 Notre Dame 92, Longwood 26 December 28, 2011 Purcell Pavilion (Notre Dame, Ind.)

Longwoo			0 4	4 -	uah			4
Player Billups	<u>min</u> 29	fg-a 4-10	3fg-a 0-0	<u>ft-a</u> 0-0	<u>reb</u> 3	<u>ast</u> 0	_ pf 1	<u>tp</u> 8
Smith. M.	29	0-3	0-0	0-0	2	0	4	Ő
Coward	26	2-13	0-5	0-0	5	2	Ō	4
Smith. C.	28	0-5	0-2	0-0	1	4	1	ō
Frazer	22	1-2	1-1	0-0	3	1	i	3
Elkington	20	1-5	0-1	1-3	6	i	i	3
Oliver	2	0-1	0-0	0-0	õ	ò	ò	ŏ
Tobeck	19	1-4	0-0	0-1	3	õ	ĭ	2
Sullivan	2	0-0	0-0	0-0	Ō	Õ	Ó	0
Baltzell	22	2-3	1-1	1-2	4	0	3	6
Long	4	0-0	0-0	0-0	0	0	0	0
Team					5			
Totals	200	11-46	2-11	2-6	32	8	12	26
Notre Dar	ne (92	2)						
Player	min	Íg-a	3fg-a	ft-a	reb	ast	pf	tp
Peters	18	9-13	0-0	1-2	10	2	1	19
Diggins	18	4-10	1-2	2-3	5	10	1	11
Novosel	20	4-7	3-5	0-0	3	2	0	11
Mallory	17	1-6	1-4	0-0	0	4	1	3
McBride	21	4-8	0-1	0-0	6	1	0	8
Holloway	18	1-2	0-0	0-0	2 5	2	0	2
Achonwa	13	4-5	0-0	0-2		1	0	8
Miller	20	4-8	0-0 2-9	2-2	5	3	3	10
-				0-0	3	1	2	8
	25	3-13		0 1		ò		
Wright	14	3-12	0-0	2-4	4	Ó	0	8
Turner Wright Braker				2-4 2-2	4 9	0		
Wright Braker Team	14 16	3-12 1-3	0-0 0-0	2-2	4 9 6	Ō	0 0	8 4
Wright Braker	14	3-12	0-0		4 9		0	8
Wright Braker Team	14 16 200	3-12 1-3	0-0 0-0	2-2	4 9 6	Ō	0 0	8 4

FG Pct: Longwood 23.9, Notre Dame 43.7. 3-PT FG Pct: Long-FG PCT: Longwood 23.9, Notre Dame 43.7. <u>3-P1 FG Pct</u>: Longwood 23.9, Notre Dame 33.3 FT Pct: Longwood 33, Notre Dame 60.0. <u>Turnovers</u>: Longwood 33, Notre Dame 10. <u>Blocked</u> <u>Shots</u>: Longwood 8 (Billups, Tobeck 3), Notre Dame 9 (Braker 3). <u>Steals</u>: Longwood 6 (C. Smith 2), Notre Dame 26 (Miller 5). <u>Attendance</u>: 9,149 (sellout).

NOTES: Notre Dame posted its largest margin of victory (66 points) This season while tying the third-largest margin in school history ... this was the fourth 60-point win for the Fighting Irish in the past 13 months (first since Jan. 2, 2011, when they defeated Southeast Missouri, 97-21 at Purcell Pavilion) after recording three 60-point margins in the program's first 33 seasons of existence ... Notre Dame tied a school record with its third consecutive 90-point game, the first time the Fighting Irish have done that since Jan. 23-30, 1999 ... the 26 points allowed were the third-fewest in Notre Dame history, exceeded only by the aforementioned win last year over Southeast Missouri, as well as a 68-25 win over Grace College on Jan. 31, 1978, at Purcell Pavilion ... the Fighting Irish held an opponent to 40 points or fewer for the fifth time this year, tying the school record set last season ... Notre Dame's 27-0 game-opening run was a season best ... Notre Dame's 30 27-5 gaine-Opening full was a season best ... Notice Darlie's So offensive rebounds are believed to be a school record, topping the previous high of 29 set on two occasions (most recently on Dec. 30, 1993, at Georgetown)... Notre Dame attempted 87 field goals, the sixth-highest total in school history and most since Feb. 19, 1991, when the Fighting Irish made 39-of-88 shots in an 87.47 vice ours Spirit Lowing the recent Davidson. Note Dame 87-47 win over Saint Louis at Purcell Pavilion ... Notre Dame's 38 made field goals and 58 rebounds were season highs ... Notre Dame committed a season-low 10 turnovers, while forcing at least 30 opponent turnovers for the fifth time this year ... the Fighting Irish chalked up 26 steals, tying for sixth-most in school history ... Notre Dame held Longwood to an opponent season lows of 11 made field goals and a .239 field goal percentage ... the Fighting firsh are 50-7 (.877) against first-time opponents since joining the BIG EAST Conference in 1995-96 ... Notre Dame has young the bick of content of the second second and the barren of the second sec

became the 30th player in school history to score 1,000 career points, reaching the mark on a layup with 16:52 to play in the game ... Novosel scored in double figures for the 20th consecu-tive game, good for the sixth-longest run in school history and longest since Ruth Riley's 22-game streak from Dec. 3, 2000-Feb. 27, 2001 ... Notre Dame piled up a season-high nine blocked shots ... the game was the second sellout this year and 13th in the past three seasons (19th time in school history) Notre Dame has played before a capacity crowd.



#3 Notre Dame 128, Mercer 42 December 30, 2011 University Center (Macon, Ga.)

Notre Dame (128)											
Player	min	fg-a	3fg-a	ft-a	reb	ast	pf	tp			
Peters	10	2-2	0-0	2-2	2	2	3	6			
Diggins	16	8-8	1-1	4-4	0	4	2	21			
Miller	27	2-4	0-0	4-6	11	2	3	8			
Novosel	19	6-10	0-0	1-1	5	1	0	13			
Mallory	18	3-5	1-3	4-4	1	3	2	11			
Holloway	20	0-2	0-0	0-2	3	3	0	0			
Achonwa	12	2-2	0-0	9-10	4	2	1	13			
Turner	23	4-6	3-4	6-7	3	1	3	17			
McBride	17	3-5	0-1	5-7	1	0	3	11			
Wright	20	10-12	0-0	4-5	4	1	2	24			
Braker Team	18	0-1	0-0	4-4	8 5	2	1	4			
Totals	200	40-57	5-9	43-52	47	21	20	128			

Mercer (42)									
Player	min	fg-a	3fg-a	ft-a	reb	ast	pf	tp	
Buchanan	18	<u>3</u> -7	2-2	1-2	2	1	5	ġ	
Smith	18	3-3	0-0	0-0	6	0	5	6	
Williams, A.	33	2-13	1-4	2-2	3	3	2	7	
Bridges	11	0-1	0-0	0-0	1	0	4	0	
Bradshaw	25	2-7	1-5	0-2	0	0	3	5	
Williams, B.	23	2-12	2-6	4-5	0	3	5	10	
Phillips	28	0-3	0-1	1-2	4	0	4	1	
Blakemore	13	0-2	0-0	1-2	1	0	5	1	
Barnes	28	1-5	1-3	0-2	0	2	4	3	
Robinson	3	0-0	0-0	0-2	0	0	0	0	
Team					1				
Totals	200	13-53	7-21	9-19	18	9	37	42	
Notre Dame Mercer		72 56 30 12	_	128 42					
	_								

FG Pct: Notre Dame 70.2, Mercer 24.5. 3-PT FG Pct: Notre Dame 55.6, Mercer 33.3, <u>FT Pct</u>: Notre Dame 82.7, Mercer 47.4, Turnovers: Notre Dame 18, Mercer 28. <u>Blocked Shots</u>: Notre Dame 4 (Achonwa 3), Mercer 2. <u>Steals</u>: Notre Dame 19 (Mallory 4), Mercer 7 (Bradshaw 2). Attendance: 2,387.

NOTES: Notre Dame set or tied eight school records - points in a game, points in a road game, margin of victory, points in a single half, points in the first half, field goal percentage, free throws made and free throws attempted ... Notre Dame's 128 points also tied for 17th-most in a single game in NCAA Division I history, and most since Nov. 29, 2002 (Tennessee scored 136 points against Puerto Rico-Mayaguez) ... the 72 points in the first half tied for eighth-most in a single half in NCAA Division I history and most since Nov. 30, 1996 (Richmond scored 73 in a history and most since Nov. 30, 1996 (Richmond scored 73 in a half against Delaware State) ... the Fighting Irish shot 80 percent (24-of-30) from the floor in the first half, the fourth-highest single-half field goal percentage in school history and best since Jan. 25, 1990 (second-best in a first half behind record. 824 on Dec. 4, 1987, at Wisconsin-Green Bay) ... Notre Dame set a school record with its fourth consecutive 90-point game, topping the old mark of three in a row set from Jan. 23-30, 1999 ... Diggins' Sfor-8 shooting night was the best by a Fighting Irish player (minimum seven attempts) since Dec. 11, 2004, when Crystal Erwin made all nine of her shots in a win over Washington at Purcell Pavilion ... Mercer set a Notre Dame opponent record with 37 fouls, topping the old mark of 35 fouls set by Xavier on Feb. 8, 1986, at Purcell Pavilion ... Novosel extended her streak of consecutive games scoring in double figures to 21 in a row, tying Karen Robinson (Dec. 29, 1990-March 9, 1991) for the fifth-longest run in school history ... Notre Dame's current 10-game winning streak is its longest since a 15-game run to open the 2009-10 season ... the Fighting Irish are off to a 13-1 start or better for the fifth time in school history, and the third time in four years ... the Fighting Irish finished a perfect 8-0 in the month of December, the seventh unblemished December in school history and fourth in the 25-year Muffet McGraw era ... the Fighting Irish are 21-14 (.600) in their final game of the calendar year, including an 18-7 (.720) record in the McGraw era and an year, including an 18-7 (.720) record in the McGraw era and an active five-game winning streak when closing out the month of December ... Miller earned her first career start and finished with a career-high 11 rebounds ... Wright scored a career-high 24 points, becoming the fourth different Fighting lirsh player to tally 20 points in a game this season ... for the second time in three games, Turner posted a career-high point total, finishing with 17 points and tying her career best with three three-pointers Abbow blocked a career best with three three-pointers ... Achonwa blocked a career-high three shots



#3 Notre Dame 74, Seton Hall 36 January 4, 2012

Walsh Gymnasium (South Orange, N.J.)

Notre Dame (74)										
Player	min	fg-a	3fg-a	ft-a	reb	ast	pf	tp		
Peters	24	2-3	0-0	4-4	10	1	1	8		
Diggins	21	3-6	2-2	6-6	2	3	0	14		
Novosel	17	6-10	1-1	0-0	3	2	0	13		
Mallory	25	2-5	1-4	0-0	5	3	2	5		
McBride	26	6-7	1-1	1-1	2	3	2	14		
Holloway	11	0-0	0-0	1-4	1	1	0	1		
Achonwa	13	3-6	0-0	1-1	4	1	2	7		
Miller	21	0-0	0-0	0-0	3	2	4	0		
Turner	22	1-5	1-3	0-0	4	1	3	3		
Wright	11	0-3	0-0	5-6	2	1	1	5		
Braker	9	1-1	0-0	2-3	2	0	2	4		
Team					3					
Totals	200	24-46	6-11	20-25	41	18	17	74		

Seton Hall	(36)								
Player	min	fg-	a	3fg-a	ft-a	reb	ast	pf	tp
Henry	22	Ŭ-;	3	0-1	0-0	1	0	2	Ó
Ashmeade	22	0-2	2	0-0	1-2	7	1	0	1
Morris	25	2-	8	1-5	0-4	0	0	1	5
Brown	32	1-	6	0-0	0-2	5	0	3	2
Crew	35	5-1	4	0-3	7-9	3	2	3	17
Ekedigwe	8	0-	0	0-0	2-2	0	0	3	2
Maseko	11	3-	3	0-0	0-0	1	0	5	6
Johnson	13	0-	1	0-0	0-0	0	1	1	0
Green	25	1-	6	1-5	0-1	0	0	3	3
Jones	7	0-	0	0-0	0-0	1	0	1	0
Team						0			
Totals	200	12-	43	2-14	10-20	18	4	22	36
Notre Dame Seton Hall	•	49 16	25 20	Ξ	74 36				

FG Pct: Notre Dame 52.2, Seton Hall 27.9. 3-PT FG Pct: Notre Dame 54.5, Seton Hall 14.3. <u>FT Pct</u>: Notre Dame 80.0, Seton Hall 50.0. <u>Turnovers</u>: Notre Dame 21, Seton Hall 19. <u>Blocked</u> <u>Shots</u>: Notre Dame 1, Seton Hall 3. <u>Steals</u>: Notre Dame 9 (Peters 3), Seton Hall 13 (Brown 4). Attendance: 637.

NOTES: For the 10th time this season, Notre Dame held its opponent to fewer than 50 points, with this marking the sixth time the Fighting Irish have held a team to fewer than 40 points (including three of the past four and four of six) ... Notre Dame also has held its opponent to 23 points or fewer in 15 of its last 19 halves of basketball, dating back to the second half against No. 7/6 Duke on Nov. 26 in Freeport, Bahamas ... the Fighting This had at least three double-figure scorers for the 13th time this year ... Notre Dame registered its eighth 30-point win of the season, and fourth in a row ... for the seventh time this year (all in the past nine games), the Fighting Irish held their opponent to a sub-300 field goal percentage ... Notre Dame grabbed at least 40 where the seventh the generative games and eighth least 40 rebounds for the seventh consecutive game and eighth time this year after not reaching that total in its first six outings ... conversely, Seton Hall tied a Fighting Irish opponent season low with 18 rebounds, set by Mercer on Dec. 30, and set a new opponent low this year with five offensive boards (previous was

six by Indiana State on Nov. 13 at Purcell Pavilion) ... for the 10th time this season, the Fighting Irish jumped out to a 20-point lead (.833) all-time against Seton Hall, with an active six-game series win streak ... Notre Dame also moves to 10-2 (.833) all-time at Walsh Gymnasium, where it has won its last four games ... the Fighting Irish have held the Pirates to 61 points or fewer in 20 of the past 21 series games ... Novosel scored in double figures for the 22nd consecutive game, tying Ruth Riley (Dec. 3, 2000-Feb. 27, 2001) and Sandy Botham (Dec. 4, 1987-Feb. 25, 1988) for the third-longest streak in school history ... Novosel jumped up to 20th place on the Notre Dame career scoring list with 1,212 points, passing Heidi Bunek, who had 1,202 points from 1985-89 ... Diggins moved into a tie for 15th place on the Fighting Irish all-time scoring ladder with Margaret Nowlin (1988-92) with 1,312 points ... Peters has recorded double-digit rebounds in five of the past seven games and just missed her fourth double-double in the past six outings.





2011-12 Box Scores



#3 Notre Dame 74, #2 Connecticut 67 (OT) January 7, 2012 Purcell Pavilion (Notre Dame, Ind.)

Connecticut (67)										
Player	min	fg-a	3fg-a	ft-a	reb	ast	pf	tp		
Dolson	36	4-8	0-0	1-2	10	4	3	9		
Hayes	23	2-7	0-1	6-8	5	1	4	10		
Doty	29	2-8	1-3	0-0	1	1	2	5		
Hartley	45-	10-19	2-4	3-6	9	6	5	25		
Faris	43	3-7	2-4	1-2	1	2	4	9		
Banks	4	0-1	0-1	0-0	2	0	0	0		
Mosqueda-Lew	is 33	2-7	2-5	1-2	4	3	2	7		
Stokes	12	1-2	0-0	0-0	7	0	3	2		
Team					4					
Totals	225	24-59	7-18	12-20	43	17	23	67		

Notre Dame (74)

Player	mìn	ífg-a	3fg-a	ft-a	reb	ast	pf	tp
Achonwa	20	2-2	0-0	0-0	4	3	2	4
Peters	30	3-7	0-0	3-5	7	5	4	9
Diggins	42	7-19	2-5	6-8	2	2	1	22
Novosel	41	5-20	0-1	10-11	5	3	2	20
Mallory	40	3-5	1-2	2-2	3	1	4	9
Turner	8	0-2	0-1	0-0	0	0	0	0
McBride	35	4-12	0-2	2-3	12	4	2	10
Wright	9	0-0	0-0	0-0	3	0	0	0
Team					7			
Totals	225	24-67	3-11	23-29	43	18	15	74
Connecticu		31 32	4	- 67				
Notre Dame	е ;	31 32	11	- 74	1			

FG Pct: Connecticut 40.7, Notre Dame 35.8. <u>3-PT FG Pct</u>: Connecticut 38.9, Notre Dame 27.3. <u>FT Pct</u>: Connecticut 60.0, Notre Dame 79.3. <u>Turnovers</u>: Connecticut 27, Notre Dame 20. <u>Blocked Shots</u>: Connecticut 2, Notre Dame 4. <u>Steals</u>: Connecticut 12 (Hayes, Faris 3), Notre Dame 14 (Diggins 4). <u>Attendance</u>: 9,149 (sellout).

NOTES: Notre Dame improves to 4-1 against ranked opponents this season (all five teams were ranked 12th or higher in the Associated Press poll), including a 3-1 record against the AP Top 10 (all four teams were ranked eighth or higher in the media poll)... this win was the sixth all-time for the Fighting Irish against an AP top-five opponent, and first since last year's 72-63 win over topranked Connecticut in the NCAA national semifinals at Conseco Fieldhouse in Indianapolis ... Notre Dame posts consecutive wins over Connecticut for the first time in the 34-game series ... Notre Dame is the first opponent to win back-to-back series games against Connecticut since Feb. 5, 2008, when Rutgers logged its second consecutive victory over the Huskies ... the Fighting Irish victory snapped Connecticut's 57-game BIG EAST regular-season winning streak, dating back to that 2008 win by Rutgers ... the Fighting Irish have more wins over Connecticut since 2000-01 (six) than any other team in the nation (Rutgers is next with five) ... this was the first game between the Fighting Irish and Huskies to go to overtime ... Notre Dame earns its first win over Connecticut at Purcell Pavilion since Jan. 13, 2004 Notre Dame registers its first overtime win since March 25, 2008, when it defeated No. 14/13 Oklahoma, 79-75, in the second round of the NCAA Championship (Oklahoma City Region) at West Lafayette, Ind. ... the Fighting Irish collect their first overtime win at Purcell Pavilion since Nov. 13, 2006, when they ousted Bowling Green, 85-81.... Notre Dame is 8-6 all-time in OT games at home, and even is sall-time overtime wort thas committed in a game since Dec. 21, 2007 (28 at San Diego State), and thirdmost in that program's history ... Novosel extended her streak of consecutive double-figure scoring games to 23, taking sole possession of third on the all-time Fighting Irish list ... Novosel moved to 19th place on the Notre Dame all-time scoring chart with 1,232 points, passing Letitia Bowen (1,219 from 1991-95) ...

Dec. 2) ... McBride is the fourth Fighting Irish player to record a double-double this year ... Notre Dame posted its third women's basketball sellout of the season, as well as its 14th in the past three years and 20th in program history ... several members of the 1997 Fighting Irish team that made the program's first-ever NCAA Women's Final Four appearance returned to campus to celebrate the 15th anniversary of that memorable season, with those players and support staff recognized in an on-court ceremony during a first-half timeout.





#2 Notre Dame 80, #18/17 Georgetown 60 January 10, 2012 McDonough Arena (Washington, D.C.)

Notre Dan	ne (80))						
Player	min	fg-a	3fg-a	ft-a	reb	ast	pf	tp
Peters	24	3-4	0-0	4-4	8	1	4	10
Diggins	35	7-12	0-3	8-10	3	4	4	22
Novosel	36	6-8	2-4	7-8	7	5	4	21
Mallory	34	1-4	0-2	0-0	3	4	4	2
McBride	36	5-11	0-0	6-6	7	2	2	16
Holloway	0+	0-0	0-0	0-0	0	0	0	0
Achonwa	18	2-4	0-0	3-4	7	1	2	7
Miller	12	1-1	0-0	0-0	0	0	1	2
Turner	4	0-0	0-0	0-0	0	1	2	0
Wright	1	0-0	0-0	0-0	0	0	0	0
Team					5			
Totals	200	25-44	2-9	28-32	40	18	23	80

Georgetown (60)

Player	min	fg-a	3fg-a	ft-a	reb	ast	pf	tp
Magee	32	3-9	0-1	4-7	8	3	4	10
Crawford	33	4-10	0-0	2-5	9	1	4	10
Wilson	20	2-10	0-0	2-4	3	0	3	6
Wright	38	4-16	2-7	0-0	4	5	4	10
Rodgers	31	3-18	2-11	5-7	4	2	3	13
Brown	2	0-0	0-0	0-0	0	0	0	0
White	1	0-0	0-0	0-0	0	0	0	0
McBride	8	1-1	0-0	0-0	2	0	1	2
Williams	13	2-2	1-1	0-0	0	1	1	5
Powell	8	0-1	0-1	0-0	1	0	2	0
Reese	8	1-3	0-0	2-2	3	0	1	4
Roche	6	0-2	0-2	0-0	0	0	1	0
Team					2			
Totals	200	20-72	5-23	15-25	36	12	24	60
Notre Dame Georgetow	-	37 43 16 44	Ξ	80 60				

FG Pct: Notre Dame 56.8, Georgetown 27.8. <u>3-PT FG Pct</u>: Notre Dame 22.2, Georgetown 21.7. <u>FT Pct</u>: Notre Dame 87.5, Georgetown 60.0. <u>Turnovers</u>: Notre Dame 18, Georgetown 12. <u>Blocked Shots</u>: Notre Dame 5 (Peters, Novosel 2), Georgetown 9 (Wright 3). <u>Attendance</u>: 2,119.

NOTES: Notre Dame improves to 5-1 this season against ranked opponents ... this was the second time this season the Fighting Irish had played Top 25 opponents in consecutive games, and both times Notre Dame won each end of this ranked doubleheader ... Notre Dame's 16-1 start ties the second-best record after 17 games in school history ... the current 13-game Fighting Irish winning streak is fifth-longest in school history ... Notre Dame bosted its 13th win of the season by 20 points or more ... the Fighting Irish had four or more double-figure scorers for the ninth time this year ... Notre Dame collected at least 40 rebounds for the 10th time in the past 11 games ... the Fighting Irish set season lows with 44 field goal attempts and four steals ... Notre Dame shot better than 50 percent from the field for the ninth time this year, topping the 55-percent level for the fifth time ... Notre Dame shot better than 50 percent for the 11th time this season ... of Georgetown produced a Fighting Irish opponent season now with 12 turnovers, while the Hoyas' 23 three-point attempts tied an opponent to a sub-300 field goal percentage for he eighth thire this tied, in the this year, including the fifth time in star games ... No Fighting Irish also kept their opponent to a sub-300 field goal percentage for the eighting Irish potent for the season ... No field goal percentage for the eighting Irish as the season ... Notre Dame held the percentage for the eight their opponent to a sub-300 field goal percentage for the eighting Irish percentage for the eighting Irish percentage for the eighting Irish percentage for the eight Irise the season Irise the season

most wins against one opponent in school history (Marquette-31) ... the Fighting Irish also are 10-2 all-time at McDonough Arena, returning to the win column in Washington, D.C., for the first time since Jan. 19, 2008 (a 104-86 victory over Georgetown) ... Notre Dame has held the Hoyas to fewer than 70 points in 20 of the 23 BIG EAST Conference matchups, going 20-0 in these games ... Notre Dame held Georgetown to a season-low 16 points in the first half ... Novosel scored in double figures for the 24th consecutive game, tying Beth Morgan (Feb. 10, 1994-Jan. 19, 1995) for the second-longest streak in school history ... Novosel also jumped one spot into 18th place on the Fighting Irish career scoring list with 1,253 points, passing Mary Beth Schueth (1,233 points from 1981-85) ... Peters moved up to 27th place on the Notre Dame all-time scoring chart with 1,036 points, passing Mollie Peirick (1,034 points from 1994-98) ... Diggins scored at least 20 points for the eighth time this year (third in four games) and the 24th time in her career, rising to eighth place in school history and breaking a tie in that category with Shari Matvey (1979-83) and Heidi Bunek (1985-89) ... Diggins also jumped to seventh place in the Fighting Irish record books with 391 career assists, passing former teammate Melissa Lechlinter (388 from 2006-10) ... Mallory appeared in her 129th career games, tying for ninth place on the Notre Dame career games played list.



[]]];{]=]]{]]

#2 Notre Dame 76, Cincinnati 50 January 14, 2012 Fifth Third Arena (Cincinnati, Ohio)

Notre Dame (76)									
Player	mìn	Íg-a	3fg-a	ft-a	reb	ast	pf	tp	
Peters	23	8-12	0-0	1-3	6	2	3	17	
Diggins	25	1-5	0-0	2-3	7	11	1	4	
Novosel	26	7-11	2-2	5-5	4	1	1	21	
Mallory	27	1-5	0-3	0-0	3	0	2	2	
McBride	18	3-6	0-0	1-1	1	2	3	7	
Holloway	11	0-1	0-0	0-0	2	2	0	0	
Achonwa	19	4-8	0-1	0-0	1	1	1	8	
Miller	17	0-1	0-0	0-0	1	2	2	0	
Turner	13	1-6	0-2	2-2	0	0	4	4	
Wright	14	2-3	0-0	2-2	7	0	0	6	
Braker	7	2-3	0-0	3-4	2	0	1	7	
Team					3				
Totals	200	29-61	2-8	16-20	37	21	18	76	

Pittsburgh	(50)								
Player	min	fg-	·a	3fg-a	ft-a	reb	ast	pf	tp
Turner	23	Ž-	5	0-0	1-3	5	1	2	5
Chisholm	34	2-1	10	0-1	3-6	5	0	3	7
Cook	21	1-	2	1-2	0-0	2	2	1	3
Reaves	30	3-1	11	2-4	0-0	1	1	4	8
Hollins	38	6-1	11	0-0	2-4	4	4	4	14
Lovett	29	2-	6	0-1	2-2	0	2	2	6
Banks	3	1-	2	0-0	0-0	2	0	0	2
Jamison	1	0-	0	0-0	0-0	0	0	0	0
Randolph	20	2-	3	0-0	1-1	3	1	0	5
Hamilton	1	0-	0	0-0	0-0	0	0	0	0
Team						8			
Totals	200	19-	50	3-8	9-16	30	11	16	50
Notre Dame Cincinnati		42 21	34 29	Ξ	76 50				

FG Pct: Notre Dame 47.5, Cincinnati 38.0. <u>3-PT FG Pct</u>: Notre Dame 25.0, Cincinnati 37.5. <u>FT Pct</u>: Notre Dame 80.0, Cincinnati 56.3. <u>Turnovers</u>: Notre Dame 12, Cincinnati 22. <u>Blocked Shots</u>: Notre Dame 5 (Achonwa 3), Cincinnati 3. <u>Etaels</u>: Notre Dame 12 (Diggins 4), Cincinnati 7 (Chisholm 3). <u>Attendance</u>: 2,906.

NOTES: Notre Dame's 17-1 record ties for the second-best 18game start in school history ... the Fighting Irish open BIG EAST Conference play with a 5-0 record for the first time since starting 2000-01, and the the fifth time in school history ... Notre Dame's 14-game winning streak is fifth-longest in school history, and longest since a 15-game streak to open the 2009-10 season ... the Fighting Irish registered their 14th 20-point win of the season, and hold their opponent to 50 points or fewer for the 11th time this year ... the Fighting Irish move to 8-0 alt-time against Cincinnati (4-0 at home, 4-0 on the road), with the Bearcats joining Providence (19-0) as the two BIG EAST opponents Notre Dame has never lost to ... the margin was the second-largest in the series with Cincinnati, topped only by a 73-41 Fighting Irish win on Feb. 2, 2008, also at Fifth Third Arena ... Notre Dame has held the Bearcats to 50 points or fewer in the past five series games ... the Fighting Irish rise to 75-16 (.824) all-time against Ohio schools, including a 32-7 (.821) record on the road ... Notre Dame has held (.895) all-time when playing in the city of Cincinati ... the Fighting Irish forced at least 20 opponent turnovers for the 13th time this year ... Notre Dame recorded at least 20 assists for the 10th time this season ... this marked just the second time all season the Fighting Irish did have at least three players score in double figures (the other was an 80-58 win over Southern California Jone vas scored in double figures for the 25th consecutive game, taking over sole possession of second place on the Fighting Irish charts ... Novosel also posted her third consecutive 20-point game, giving her six this season (13 in her career) and making her the second Notre Dame player this year to record three consecutive 20-point outings (Diggins also pulled of that feat against Hartford, at # 1 Baylor and against Southern California from Nov. 17-25)

a. Diggins logged her third double-digit assist game of the year (and fourth of her career), tying her season high with 11 assists ... Diggins is the first Fighting Irish player with three double-digit assist games in one season since 2004-05 when Megan Duffy had four games with 10+ assists ... Diggins also delivered her 400th career assist (she now has 402), becoming the seventh player in school history to reach that milestone ... Braker scored a season-high seven points ... Mallory appeared in her 130th career game, tying for sixth place in school history.





Totals Pittsburgh

Notre Dame

#2 Notre Dame 120, Pittsburgh 44 January 17, 2012 Purcell Pavilion (Notre Dame, Ind.)

Pittsburg	h (44)							
Player	min	fg-a	3fg-a	ft-a	reb	ast	pf	tp
Dunn	18	2-3	0-0	0-1	0	0	1	4
Logan	26	3-8	0-0	1-2	3	0	2	7
Kiesel	34	1-8	0-3	0-0	1	2	2	2
Dowd	31	1-4	0-3	0-0	0	0	2	2
Anderson	26	5-11	0-3	4-5	3	2	2	14
Davis	28	2-10	0-1	4-4	1	2	2	8
Porter	13	0-1	0-0	0-0	1	0	4	0
Golden	24	3-3	0-0	1-1	3	0	2	7
Team					5			
Totals	200	17-48	0-10	10-13	17	6	17	44
Notre Dai	me (12	20)						
Player	min	fg-a	3fg-a	ft-a	reb	ast	pf	tp
Peters	18	9-13	0-0	2-2	3	1	0	20
Diggins	24	3-7	0-2	5-5	4	9	2	11
Novosel	18	4-8	2-4	3-4	4	4	1	13
Mallory	21	4-5	2-3	1-1	3	4	2	11
McBride	15	5-7	1-1	0-0	2	0	0	11
Holloway	18	1-3	0-0	0-0	2 3 7	3	1	2
Achonwa	17	8-9	2-3	1-3		3	3	19
Miller	16	1-3	0-0	1-1	6	3	1	3
Turner	20	6-8	2-4	0-0	2	3	2	14
Wright	21	5-7	0-0	1-1	4	2	1	11
Braker	12	2-4	0-0	1-1	2	1	1	5
Team					6			
Totals	200	48-74	9-17	15-18	46	33		120

FG Pct: Pittsburgh 35.4, Notre Dame 64.9. <u>3-PT FG Pct</u>: Pittsburgh 0.0, Notre Dame 52.9. <u>FT Pct</u>: Pittsburgh 76.9, Notre Dame 83.3. <u>Turnovers</u>: Pittsburgh 26, Notre Dame 9. <u>Blocked Shots</u>: Pittsburgh 1, Notre Dame 1. <u>Steals</u>: Pittsburgh 4, Notre Dame 14 (Wright 3). <u>Attendance</u>: 8,600.

- 44 - 120

19 25

66


NOTES: Notre Dame set/tied six school records during the win — most field goals made (also a BIG EAST regular seasor record), margin of victory in BIG EAST game, margin of victory in a home game (tied), points in home game, points in BIG EAST game and most players in double figures (tied) ... the 120 points also represented the fourth-highest point total ever in a BIG EAST regular season game and most since Jan. 6, 1998 (Connecticut defeated Providence, 126-48 in Storrs, Conn.) ... this is the first time the Fighting Irish have had multiple 100-point games in a season since they did it twice in 1998-99 (the only other time Notre Dame pulled off that feat in the program's 35-year history); Notre Dame now has the top two single-game point totals in the nation this season ... Pittsburgh is the fourth different BIG EAST opponent the Fighting Irish have scored 100 points against since joining the conference in 1995-96 ... Notre Dame tops the 100-point mark at home for the first time since Nov. 15, 2009 (a) 22-57 win over Arkansas-Pine BIHf) and does so in BIG EAST play for the first since Jan. 19, 2008 (104-86 at Georgetown) ... the Fighting Irish shot .649 from the field, the sixth-best field goal percentage in school history (fourth in a home game since a school-record 38 handouts against Marquette on Dec. 21, 1990 ... Notre Dame's 76-point margin of victory ties for the third-largest in school history ... the Fighting Irish hote 20 and excerned the swinning streak to 15 games, tying the third-longest run in school history... Note Dame's 52, 1989 (Kavier - 15) ... the Fighting Irish halted a season-high nine three-point field gaal percenteg and school record 30 history... The Fighting Irish hote to 20 in BIG EAST in a field gaal percentage in school history ... the Fighting Irish held the in 52, 1989 (Kavier - 15) ... the Fighting Irish held the in 52, 1989 (Kavier - 15) ... the Fighting Irish held the field to a season-high nine three-point field gaal for the first time since Point of 50-point winand eight 90-p

NCAA national championship game against Texas A&M (21 points) ... Diggins had at least seven assists and zero turnovers in a game for the second time this year... Diggins delivered at least seven assists in a game for the ninth time this year, and second consecutive game ... Novosel extended her streak of doublefigure scoring games to 26 in a row, still the second-longest in school history ... Mallory appeared in her 131st career game, tying for third-most in school history.



#2 Notre Dame 76, Villanova 43 January 21, 2012 Purcell Pavilion (Notre Dame, Ind.)

Player	min	fg-a	3fg-a	ft-a	reb	ast	pf	tp
Kimmel	16	1-2	1-2	0-0	1	1	3	3
Burford	23	2-5	0-3	0-0	0	4	3	4
Sweeney	15	5-10	0-1	0-1	4	0	4	10
Roberts	35	6-9	2-4	0-0	6	0	1	14
Carey	14	0-2	0-1	0-0	2	4	1	0
Holeman	15	0-5	0-0	0-1	1	0	1	0
Kane	27	0-4	0-1	1-2	3	3	1	1
Pearson	26	1-2	0-1	1-2	4	1	1	3
Suhey	3	0-1	0-1	0-0	0	0	0	0
Leer	26	4-7	0-1	0-0	1	1	3	8
Team					3			
Totals	200	19-47	3-15	2-6	25	14	18	43



Peters	22	7-12	0-0	5-8	6	2	1 19	
Diggins	25	9-15	0-1	2-2	3	4	0 20	
Novosel	27	2-6	0-1	6-6	3	2	0 10	
Mallory	26	2-4	0-1	0-0	2	3	04	
McBride	21	1-7	0-0	6-6	6	2	4 8	
Holloway	7	0-1	0-0	0-0	0	0	1 0	
Achonwa	10	0-2	0-0	1-2	3	1	1 1	
Miller	21	0-2	0-0	0-0	6	1	3 0	
Turner	19	1-4	0-2	0-0	1	0	32	
Wright	11	1-1	0-0	0-1	2	0	02	
Braker	11	3-4	0-0	4-4	5	0	2 10	
Team					5			
Totals	200	26-58	0-5	24-29	42	15	15 76	
Villanova Notre Dame	•	16 27 44 32	Ξ	43 76				

FG Pct: Villanova 40.4, Notre Dame 44.8. 3-PT FG Pct: Villanova 20.0, Notre Dame 0.0. FT Pct: Villanova 33.3, Notre Dame 82.8. Turnovers: Villanova 20, Notre Dame 9. Blocked Shots: Villanova 2 (Leer 2), Notre Dame 4 (Braker 2). <u>Steals</u>: Villanova 6 (Pearson 2), Notre Dame 10 (Miller 3). <u>Attendance</u>: 9,149 (*sellout*).

NOTES: Notre Dame extends its winning streak to 16 games the third-longest in school history and longest since 2000-01 when the Fighting Irish opened that season on a school-record 23-game winning streak ... that 2000-01 campaign also marked the last time Notre Dame began a BIG EAST season with a record of 7-0 or better (currently the fourth-best start in school history) – in '00-01, the Fighting Irish opened conference play with a 12-0 record ... the Fighting Irish forced at least 20 opponent turnovers for the 15th time this season (Villanova came into the game leading the nation with just 11.9 turnovers per game, but had nine at halftime) ... conversely, Notre Dame tied its season low with nine turnovers, a mark it set four days ago against Pittsburgh — the last time the Fighting Irish had consecutive games with 10 turnovers or fewer was Dec. 8 & 11, 2010, when they had 10 apiece in wins at Providence and at home against Creighton ... the Fighting Irish improve to 18-10 all-time against Villanova (9-2 at home), winning their third consecutive game against the Wildcats (something neither side had done in the series since Notre Dame won a series-long six in a row from March 1, 1998-Dec. 6, 2000) ... Notre Dame was held without a three-point field goal for the first time since Jan. 29, 2011, when it went 0-for-4 at Villanova ... Braker tied her career high with 10 points, matching the mark she first set on Nov. 26, 2010, against IUPUI at Purcell Pavilion - Braker is the 10th different Notre Dame player to score in double figures this year ... Novosel extended her streak of consecutive games scoring in double figures to 27 in a row, second-longest in school history ... Diggins posted her team-high eighth 20-point game of the season and the 25th of her career (eighth in school history) ... Diggins moved up to 14th place on Notre Dame's all-time scoring list with 1,391 points, passing Shari Matvey (1,371 from 1979-83) ... Novosel rose to 77th of the time the Fitting Her to 1979-83) ... Novosel rose to 17th of the time the fitting her to 1979-83) ... Novosel rose to 17th of the time the fitting her to 1979-83) ... Novosel rose to 17th of the time the fitting her to 1979-83) ... Novosel rose to 17th of the time the fitting her to 1979-83) ... Novosel rose to 17th of the time the fitting her to 1979-83) ... Novosel rose to 17th of the time the fitting her to 1979-83) ... Novosel rose to 17th of the time the fitting her to 1979-83) ... Novosel rose to 17th of the time the fitting her to 1979-83) ... Novosel rose to 17th of the time the fitting her to 1979-83) ... Novosel rose to 17th of the time the fitting her to 1970 f 17th place on the Fighting Irish career scoring list with 1,297 points, passing Megan Duffy (1,290 from 2002-06) ... Novosel also moved into fourth place in school history with 390 career free throws made, passing Alcia Ratay (387 from 1999-2003) ... Peters assumed sole possession of third place on the Fighting Irish all-time blocked shot chart with 168, breaking out a tie with accuratione Batteast (187 from 2001-05) ... Malony anagard Irish all-time blocked shot chart with 168, breaking out a tie with Jacqueline Batteast (167 from 2001-05) ... Mallory appeared in her 132nd career game, tying current Notre Dame assistant coach Niele Ivey (1996-2001) for second on the school's career games played list ... head coach Muffet McGraw registered wind No. 575 in her 25th season at Notre Dame ... the Fighted wind drew their fourth sellout of the season (all in the past six games), as well as their 15th sellout in the past three years and the 21st in school bietory. in school history.



#2 Notre Dame 72, #7/9 Tennessee 44 January 23, 2012 Purcell Pavilion (Notre Dame, Ind.)

Tennessee	e (44)							
Player	min	fg-a	3fg-a	ft-a	reb	ast	pf	tp
Manning	12	0-3	0-0	0-0	2	0	1	Ó
Johnson	28	3-12	0-0	3-10	9	1	1	9
Massengale	35	1-3	1-2	0-1	1	4	2	3
Simmons	28	5-15	1-3	2-3	2	0	1	13
Stricklen	28	2-10	1-3	0-0	7	3	2	5
Bass	4	0-0	0-0	0-0	0	0	1	0
Williams	3	0-1	0-0	0-0	0	0	1	0
Burdick	18	2-6	0-0	0-0	5	2	3	4
Spani	9	0-2	0-0	0-0	2	1	0	0
Harrison	9	0-0	0-0	2-2	0	0	1	2
Baugh	26	4-9	0-0	0-0	6	1	3	8
Team					1			
Totals	200	17-61	3-8	7-16	35	12	16	44

Notre Dam	ne (7	2)						
Player	min	fg-a	3fg-a	ft-a	reb	ast	pf	tp
Peters	34	8-13	0-0	0-0	16	6	1	16
Diggins	37	10-17	5-7	2-3	5	5	3	27
Novosel	23	2-8	0-2	0-1	1	3	3	4
Mallory	28	0-4	0-3	1-2	1	2	1	1
McBride	38	7-12	0-0	3-3	6	5	0	17
Holloway	2	0-0	0-0	0-0	0	0	0	0
Achonwa	11	3-4	0-0	1-2	3	3	4	7
Miller	9	0-0	0-0	0-0	2	1	3	0
Turner	3	0-0	0-0	0-0	0	0	0	0
Wright	10	0-0	0-0	0-0	1	0	1	0
Braker	5	0-1	0-0	0-0	1	0	0	0
Team					8			
Totals	200	30-59	5-12	7-11	44	25	16	72
Tennessee Notre Dame	•	18 26 28 44	Ξ	44 72				

FG Pct: Tennessee 27.9, Notre Dame 50.8. 3-PT FG Pct: Tennessee 37.5, Notre Dame 41.7. FT Pct: Tennessee 43.8, Notre Dame 63.6. Turnovers: Tennessee 19, Notre Dame 19. Blocked Shots: Tennessee 4 (Baugh 2), Notre Dame 5 (Peters 3). Steals: Tennessee 8 (Johnson, Massengale, Burdick 2), Notre Dame 11 (Diggins 4). Attendance: 9,149 (sellout).

NOTES: Notre Dame is just the second school ever to defeat both Connecticut and Tennessee in consecutive seasons, duplicating the feat first pulled off by North Carolina in 2005-06 (77-54 vs. Connecticut, 75-63 vs. Tennessee) and 2006-07 (82-76 vs. Connecticut, 70-57 vs. Tennessee) and 2006-07 (82-76 vs. Connecticut, 70-57 vs. Tennessee) and Piting Irish move to 6-1 against tanked opponents this season, including a 4-1 mark against top-10 teams (all of which were ranked No. 8 or higher in the Associated Press poll at tipoff) ... Notre Dame posts its largest win ever against a top-10 opponent, besting the 84-57 victory it recorded against No. 6/4 Duke on Nov. 21, 1998, at Purcell Pavilion ... the Fighting Irish also set a school record for fewest points allowed to a top-10 opponent, with the old mark coming on Jan. 6, 2001, in a 67-46 win over No. 9/10 Rutgers at Purcell Pavilion ... Notre Dame earns its second consecutive series win against Tennessee after losing its first 20 meetings with the Lady Vols – the victory also was its first in nine series games at Purcell Pavilion ... Tennessee's 44 points were the fewest scored by the Lady Vols in head coach Pat Summitt's career ... the 28-point margin of defeat was the second-largest in the Summitt era ... Notre Dame has won seven of its last eight meetings with SEC opponents, including both this year against top-10 SEC foes ... Notre Dame reaches the 20-vin mark faster than any team in school history (in terms of calendar date), hitting that milestone eight days earlier than the 2000-01 Fighting Irish squad (Jan. 31, 2001 - 64-44 win at home over Providence) ... the Fighting Irish school necord with their 14th game of the season holding the opponent to 50 points or fewer (including the past four) ... Peters logged her fourth double-double of the year (15th of her career), adding a career-high 16 rebounds and career-best six assists ... Peters is the first Notre Dame player with 15 points/15 rebounds in a game since Jan. 31, 2009, when Lindsay Schrader pild up





2011-12 Box Scores



#2 Notre Dame 71, St. John's 56 January 28, 2012 Carnesecca Arena (Jamaica, N.Y.)

Player	min	fg-a	3fg-a	ft-a	reb	ast	pf	tp
Peters	34	8-12	0-0	2-2	15	2	4	18
Diggins	38	9-15	0-2	6-8	2	6	1	24
Novosel	34	6-17	1-2	2-2	5	2	3	15
Mallory	26	1-4	0-2	0-0	3	3	3	2
McBride	33	2-9	1-1	3-4	11	2	1	8
Holloway	1	0-0	0-0	0-0	0	0	0	0
Achonwa	18	2-5	0-0	0-0	3	0	0	4
Miller	10	0-2	0-0	0-0	1	0	2	0
Turner	2	0-0	0-0	0-0	0	0	1	0
Wright	1	0-0	0-0	0-0	0	0	0	0
Braker	3	0-0	0-0	0-0	0	0	1	0
Team					9			
Totals	200	28-64	2-7	13-16	49	15	16	71
101013	200	20-04	2-1	10-10	-13	.5	.0	

Player	min	fg-a	3fg-a	ft-a	reb	ast	pf	tp
Stevens	33	5-11	0-0	0-1	2	3	4	10
Nwachukwu	22	2-8	0-0	0-0	4	1	1	4
McKenith	32	4-11	1-3	0-0	7	4	4	9
McPherson	31	3-12	0-3	2-2	4	1	3	8
Smith	36	4-8	0-0	2-2	5	2	3	10
Thompson	8	0-2	0-0	3-4	2	0	0	3
Brown	6	0-0	0-0	0-0	0	0	0	0
Blanding	1	0-0	0-0	0-0	0	0	0	0
Langley	17	2-5	1-1	1-1	1	0	2	6
Jones	1	0-0	0-0	0-0	0	0	0	0
Harris	13	2-5	2-3	0-0	1	0	0	6
Team					3			
Totals	200	22-62	2 4-10	8-10	29	11	17	56
Notre Dame St. John's	•	43 28 23 33		71 56				

FG Pct: Notre Dame 43.8, St. John's 35.5. <u>3-PT FG Pct</u>: Notre Dame 28.6, St. John's 40.0. FT Pct: Notre Dame 81.3, St. John's 80.0. Turnovers: Notre Dame 19, St. John's 17. <u>Blocked</u> Shots: Notre Dame 9 (Peters 5), St. John's 6 (Nwachukwu 4). <u>Steals</u>: Notre Dame 11 (Peters 4), St. John's 9 (McPherson 4). <u>Attendance</u>: 1,808.

NOTES: The Fighting Irish reach the midpoint of the BIG EAST Conference season undefeated for the fourth time since joining the BIG EAST in 1995-96, and the first time since 2000-01... Notre Dame improves to 21-3 all-time against St. John's, earning its first win at Carnesecca Arena since Feb. 17, 2004 (a 69-56 triumph) ... the Fighting Irish are 51-5 (.911) all-time against teams from

with to darlese a hole is an e 51-5 (911) all-time against teams from the state of New York, including a 19-4 (826) record on the road ... the Fighting Irish grabbed 49 rebounds, their highest total in BIG EAST play this year and the 14th time in the past 16 games they have piled up at least 40 rebounds ... prior to the Jan. 23 Tennessee game, Notre Dame had gone more than three years without a player recording a 15-point/15-rebound game — now it has had a player do so in consecutive games ... Peters is the first Notre Dame player to post consecutive 15-point/15-rebound games, as well as consecutive 15-rebound games since Dec. 21 & 30, 1992, when Letitia Bowen had 16 points and 15 rebounds gainest Georgia, followed by 16 points and 15 rebounds gainest Georgia, followed by 16 points and 15 rebounds gainest Georgia, followed by 16 points and 15 rebounds gainest Georgia, followed by 16 points and 17 rebound games, as well as consecutive 15-rebound game e now it 5-rebound games in one season since Ruth Riley did so in 1998 - ... Peters also collected a season-high five blocked shots, the fifth time in her career she has posted a five-block outing ... Peters moved to ninth place on Notre Dame's career rebounding list with 750 boards, passing Shari Matvey (742 from 1979-83) ... for the second time this season, Diggins has strung together three consecutive 20-point games, following up on her 20-point afternoon against Villanova on Jan. 21, and 27 points two nights later against No. 7/9 Tennessee ... Diggins rose to 11th place on Notre Dame's all-time scoring list with 1,442 points, passing Jam in the U.S. Virgin Islands ... Diggins rose to 11th place on Notre Dame's all-time scoring list with 1,442 points, passing Jam in the U.S. Virgin Stands ... Diggins rose to 11th place on Notre Dame's all-time scoring list with 1,442 points, passing Jam in the U.S. Virgin Stands ... Diggins rose to 11th place on to 16th place on the Notre Dame career scoring list with 1,316 points, passing Margaret Nowin (1,312 from 1988-92) ...



#2 Notre Dame 71, #13/14 Rutgers 41 January 31, 2012 Louis Brown Athletic Center (Piscataway, N.J.)

▏▋▋╏┨┋┚┛┛┛

Notre Dan Player	min	fg-a	3fg-a	ft-a	reb	ast	pf	tp
Peters	26	4-9	0-0	2-2	17	4	1	10
Diggins	32	6-11	3-5	3-4	1	3	2	18
Novosel	15	2-7	1-1	1-2	3	2	2	6
Mallory	30	3-8	1-5	2-2	2	4	2	9
McBride	35	3-6	1-2	6-6	10	4	1	13
Holloway	2	0-0	0-0	0-0	0	0	0	0
Achonwa	24	6-8	0-0	3-4	7	0	1	15
Miller	13	0-3	0-0	0-1	2	2	1	0
Turner	15	0-6	0-3	0-0	3	0	1	0
Wright	7	0-0	0-0	0-0	3	0	0	0
Braker	3	0-0	0-0	0-0	1	0	0	0
Team					3			
Totals	200	24-58	6-16	17-21	52	19	11	71
Rutgers (4	1)							
	min	fg-a	3fg-a	ft-a	reb	ast	pf	tp
Player Evans	<u>min</u> 23	0-2	0-0	0-0	2	1	1	Ó
Player Evans Oliver	23 26	0-2 5-11	0-0 1-1	0-0 6-8	2 9	1 1	1 3	Ó 17
Player Evans Oliver Laney	23 26 27	0-2 5-11 1-4	0-0 1-1 0-0	0-0 6-8 2-2	2 9 3	1 1 1	1 3 3	Ó 17 4
Player Evans Oliver Laney Davis	min 23 26 27 26	0-2 5-11 1-4 1-6	0-0 1-1 0-0 0-0	0-0 6-8 2-2 0-0	2 9 3	1 1 1 0	1 3 3 3	0 17 4 2
Player Evans Oliver Laney Davis Canty	min 23 26 27 26 29	0-2 5-11 1-4 1-6 3-8	0-0 1-1 0-0 0-0 0-0	0-0 6-8 2-2 0-0 0-0	2 9 3 2 2	1 1 0 2	1 3 3 3 0	0 17 4 2 6
Player Evans Oliver Laney Davis Canty Wheeler	min 23 26 27 26 29 27	0-2 5-11 1-4 1-6 3-8 4-10	0-0 1-1 0-0 0-0 0-0 0-5	0-0 6-8 2-2 0-0 0-0 0-0	2 9 3 2 2 2	1 1 0 2 0	1 3 3 0 1	0 17 4 2 6 8
Player Evans Oliver Laney Davis Canty Wheeler Speed	min 23 26 27 26 29 27 9	0-2 5-11 1-4 1-6 3-8 4-10 0-1	0-0 1-1 0-0 0-0 0-0 0-5 0-0	0-0 6-8 2-2 0-0 0-0 0-0 0-0 0-0	2 9 3 2 2 2 2	1 1 0 2 0 0	1 3 3 0 1 2	0 17 4 2 6 8 0
Player Evans Oliver Laney Davis Canty Wheeler Speed Richardson	min 23 26 27 26 29 27 9 11	0-2 5-11 1-4 1-6 3-8 4-10 0-1 1-2	0-0 1-1 0-0 0-0 0-0 0-5 0-0 0-0	0-0 6-8 2-2 0-0 0-0 0-0 0-0 0-0 0-0	2 9 3 2 2 2 2 0	1 1 0 2 0 0	1 3 3 3 0 1 2 1	0 17 4 2 6 8 0 2
Player Evans Oliver Laney Davis Canty Wheeler Speed Richardson Sykes	min 23 26 27 26 29 27 9	0-2 5-11 1-4 1-6 3-8 4-10 0-1	0-0 1-1 0-0 0-0 0-0 0-5 0-0	0-0 6-8 2-2 0-0 0-0 0-0 0-0 0-0	2 9 3 2 2 2 2 0 1	1 1 0 2 0 0	1 3 3 0 1 2	0 17 4 2 6 8 0
Player Evans Oliver Laney Davis Canty Wheeler Speed Richardson Sykes Team	min 23 26 27 26 29 27 9 11 22	0-2 5-11 1-4 1-6 3-8 4-10 0-1 1-2 1-9	0-0 1-1 0-0 0-0 0-0 0-5 0-0 0-0 0-1	0-0 6-8 2-2 0-0 0-0 0-0 0-0 0-0 0-0 0-0	2 9 3 2 2 2 2 0 1	1 1 0 2 0 0 1 0	1 3 3 0 1 2 1 2	0 17 4 2 6 8 0 2 2
Player Evans Oliver Laney Davis Canty Wheeler Speed Richardson Sykes	min 23 26 27 26 29 27 9 11 22 200	0-2 5-11 1-4 1-6 3-8 4-10 0-1 1-2	0-0 1-1 0-0 0-0 0-0 0-5 0-0 0-0	0-0 6-8 2-2 0-0 0-0 0-0 0-0 0-0 0-0	2 9 3 2 2 2 2 0 1	1 1 0 2 0 0	1 3 3 0 1 2 1 2	0 17 4 2 6 8 0 2

FG Pct: Notre Dame 41.4, Rutgers 30.2. <u>3-PT FG Pct:</u> Notre Dame 37.5, Rutgers 14.3. <u>FT Pct:</u> Notre Dame 81.0, Rutgers 80.0. <u>Turnovers:</u> Notre Dame 17, Rutgers 17. <u>Blocked Shots:</u> Notre Dame 2 (Peters 2), Rutgers 8 (Oliver, Wheeler 2). <u>Steals:</u> Notre Dame 9 (Novose), Mallory, McBride 2), Rutgers 9 (Canty 3). <u>Attendance</u>: 3,530.

NOTES: Notre Dame improves to 7-1 against ranked opponents this season, including a 4-1 record away from home (3-1 on the floor of a Top 25 opponent) ... four of the seven Fighting Irish wins over ranked opponents have been by 20 points or more, including three by at least 28 points (two of those three on the road — 66-38 at No. 12/14 Purdue on Dec. 10; 71-41 at No. 13/14 Rutgers) ... the 30-point margin is the largest for Notre Dame ever on the home court of an Associated Press Top 25 opponent, topping the 28-point spread at Purdue earlier this year ... the margin also is the largest for the Fighting Irish against an AP Top 25 opponent since Feb. 25, 2004, when they defeated No. 21/19 Miami (Fla.), 93-58 at Purcell Pavilion ... Notre Dame sets a school record by holding its opponent to 50 points or fewer for the 15th time this year (old mark was 14, set last season) ... Notre Dame earns its third consecutive win in the series with Rutgers, the first time the Fighting Irish have downed the Scarlet Knights ... Notre Dame picks up its second consecutive win over Rutgers at the Louis Brown Athletic Center, the first time the Fighting Irish have downed the Scarlet Knights on back-to-back visits to Piscataway, N.J., since March 1, 1999 and Feb. 19, 2000 ... Notre Dame posts its largest margin of victory in the series with Rutgers and holds the Scarlet Knights to their lowest point total in the series... Notre Dame 52 rebounds were the most it has piled up in BIG EAST play this year, topping the 49-rebound effort at St. John's on Jan. 28 ... Notre Dame completes the month of January undefeated for the first time since 2000-01, and the fifth time in the 25-year Muffet McGraw era ... Peters posted her third consecutive double-double, the first Fighting Irish have to pull off that feat since March 21-27, 2004, when Jacqueline Batteast had three in a row in the NCAA Championship ... Peters also chalked up her third consecutive games during the program's ALAW Division III era ... Peters is the fifth Notre Dame player to





Holloway's Career Statistics (all games)

20 0

GP GS Min Avg FG FGA

20 0 207 10.4 10 34

207 10.4 10 34

Pct FG FGA

1 7

.294

.294

Pct FT FTA

<u>.143</u>

.143

4

4

Year

2011-12

TOTAL



5-4 • Freshman • Guard Plainfield, III. • Montini Catholic Nicknames: Whit, Shorty Major: First Year of Studies

As a Freshman (2011-12): Scored first career points during 22 minutes of action against Indiana State with a five-point effort and three steals • grabbed a pair of rebounds with two steals and six points in a win over Hartford • season-best four rebounds and four assists with two steals in a home rout of Marquette • four points, two assists and a pair of steals vs. UCF • two rebounds and two assists at Cincinnati.

F	Career Highs
-	Points6
	vs. Hartford (11/17/11)
	Rebounds4
	vs. Marquette (12/7/11)
	······································
	Assists 4
	vs. Marquette (12/7/11)
	Field Goals2 (three times)
	last vs. UCF (12/20/11)
	Field Goal Attempts 6
	vs. Indiana State (11/13/11)
	3-Point Field Goals 1 vs. Indiana State (11/13/11)
	3-Point Field Goal Attempts
	vs. Indiana State (11/13/11)
	Free Throws
	vs. Hartford (11/17/11)
	Free Throw Attempts 4
	at Seton Hall (1/4/12)
	Steals
	Blocked Shots
	Minutes Played 22
	vs. Indiana State (11/13/11)
	Tidbits
	Double-doubles
	Double-figure scoring games
	20-point games
	5-steal games
PF	
12 12	
14	<u> </u>

Holloway'	's Car	eer S	Statis	tics (BIG	EAST	games)																	
Year	GP	GS	Min	Avg	FG	FGA	Pct	FG	FGA	Pct	FT	FTA	Pct	Off	Def	Tot	Avg	PF	FO	Ast	то	Blk	Stl	Pts	Avg
2011-12	8	0	65	8.1	1	8	.125	0	1	.000	1	4	.250	0	10	10	1.3	6	0	10	8	0	4	3	0.4
TOTAL	8	0	65	8.1	1	8	.125	0	1	.000	1	4	.250	0	10	10	1.3	6	0	10	8	0	4	3	0.4

10

10

Pct

.400

.400

Off

5

5

Def Tot

20 25

20 25

Avg

1.3

1.3

Opponent	Date	GS	Min	FG	FGA	Pct	3FG	FGA	Pct	FT	FTA	Pct	Off	Def	Tot	Ava	PF	FO	Α	то	Blk	Stl	Pts	Avg
AKRON	11/11/11		8	0	1	.000	0	1	.000	0	0	.000	0	0	0	0.0	0	0	2	0		1	0	0.0
INDIANA STATE	11/13/11		22	2	6	.333	1	3	.333	0	0	.000	0	1	1	0.5	3	0	0	3	0	3	5	2.5
HARTFORD	11/17/11		14	2	3	.667	0	1	.000	2	2	1.000	1	1	2	1.0	0	0	1	0	0	2	6	3.7
vs USC	11/25/11		4	- 2	3	.333	0	0	.000	0	0	.000	1	0	1	1.0	0	0	0	0	0	0	2	3.3
				-	-		-	1		-	-		-	1	0		-	0	· ·	0	0	-		
PENN	12/02/11		17		5	.200	0	1	.000	0	0	.000		1	2	1.2	0	0	0	2	0	1	2	3.0
at Creighton	12/04/11		12	0	0	.000	0	0	.000	1	2	.500	1	0	1	1.2	1	0	1	0	0	0	_1_	2.7
MARQUETTE	12/07/11		15	0	3	.000	0	1	.000	0	0	.000	0	4	4	1.6	4	0	4	2	0	2	0	2.3
at Purdue	12/10/11		4	0	1	.000	0	0	.000	0	0	.000	0	2	2	1.6	0	0	0	1	0	0	0	2.0
KENTUCKY	12/18/11		0	0	0	.000	0	0	.000	0	0	.000	0	0	0	1.4	0	0	0	0	0	0	0	1.8
UCF	12/20/11		21	2	3	.667	0	0	.000	0	0	.000	1	0	1	1.4	2	0	2	1	0	2	4	2.0
LONGWOOD	12/28/11		18	1	2	.500	0	0	.000	0	0	.000	0	2	2	1.5	0	0	2	0	0	0	2	2.0
at Mercer	12/30/11		20	0	2	.000	0	0	.000	0	2	.000	0	3	3	1.6	0	0	3	4	0	2	0	1.8
at Seton Hall	01/04/12		11	0	0	.000	0	0	.000	1	4	.250	0	1	1	1.5	0	0	1	2	0	0	1	1.8
at Georgetown	01/10/12		0	0	0	.000	0	0	.000	0	0	.000	0	0	0	1.4	0	0	0	0	0	0	0	1.6
at Cincinnati	01/14/12		11	0	1	.000	0	0	.000	0	0	.000	0	2	2	1.5	0	0	2	2	0	0	0	1.5
PITTSBURGH	01/17/12		18	1	3	.333	0	0	.000	0	0	.000	0	3	3	1.6	1	0	3	1	0	1	2	1.6
VILLANOVA	01/21/12		7	0	1	.000	0	0	.000	0	0	.000	0	0	0	1.5	1	0	0	0	0	0	0	1.5
TENNESSEE	01/23/12		2	0	0	.000	0	0	.000	0	0	.000	0	0	0	1.4	0	0	0	0	0	0	0	1.4
at St. John's	01/28/12		1	0	0	.000	0	0	.000	0	0	.000	0	0	0	1.3	0	0	0	1	0	1	0	1.3
at Rutgers	01/31/12		2	0	0	.000	0	0	.000	0	0	.000	0	0	0	1.3	0	0	0	0	0	0	0	1.3
TOTAL		0	207	10	34	.294	1	7	.143	4	10	.400	5	20	25	1.3	12	0	21	19	0	15	25	1.3



4



5-9 • Junior • Guard South Bend, Ind. • Washington Nickname: Sky Major: Management-Entrepreneurship

2011-12 Honors: John R. Wooden Award Midseason Top 20 List • AP Preseason All-American ESPN.com Preseason All-American • BIG EAST Preseason Player of the Year • Candidate for State Farm	Career Highs
Wade Trophy and Naismith Trophy • Preseason All-BIG EAST (<i>unanimous</i>) • Two-time BIG EAST Player of the Week (Nov. 21, Jan. 9) • Preseason WNIT All-Tournament Team	vs. Vermont (3/23/10
Junkanoo Jam (Freeport Division) All-Tournament Team	Rebounds1
BIG EAST Weekly Honor Roll (Nov. 28, Jan. 2, Jan. 30)	vs. Gonzaga (12/29/10
As a Junior (2011-12): Ranks fourth in BIG EAST in scoring (17.0 ppg.), as well as first	Assists 1
n the league in assists (5.7 apg.) and assist/turnover ratio (2.3), fourth in steals (2.5	V3. UNIAI 10111A 10/20/1
spg.), fifth in free throw percentage (.831) and 10th in field goal percentage (.529) •	
scored 20+ points in four of the season's first six contests • named BIG EAST Player	
of the Week (Nov. 21) after averaging 21.0 points, 6.0 assists and 3.3 steals per game	
vith a .544 field goal percentage (31-of-57), .864 free throw percentage (19-of-22)	
and 1.5 assist-to-turnover ratio in leading Notre Dame to a runner-up finish in the	
Preseason WNIT • had 21 points and season-high eight assists vs. Akron • tallied 14	vs. Tennessee (1/23/1
points (6-9 FG), seven assists (no turnovers) and six steals against Indiana State •	
biled up 22 points (9-14 FG), six assists and four steals against Hartford • had season-	
high 27 points in Preseason WNIT title game at #1 Baylor • scored 22 points with five	
steals vs. USC • tallied 19 points and eight rebounds vs. #7/6 Duke, including game-	
ying layup with 13.9 seconds left • totaled five assists and five steals against Penn	
matched season high with eight assists at Creighton • filled the stat sheet against	
Marquette to open BIG EAST play with 17 points, seven assists and six of Notre	
Dame's 18 steals • had more assists (7) than Purdue's entire team (5) while scoring	, , , , , , , , , , , , , , , , , , ,
nine points with six rebounds against the 12th-ranked Boilermakers • registered third	
career double-double with 16 points and 11 assists vs. #8/7 Kentucky, becoming the	
irst Notre Dame player since 2001 to dish out at least seven assists in four straight	
contests • scored 14 points in 16 minutes vs. UCF • good for another double-double	last at St. John's (1/28/1
vith 11 points and 10 assists in only 18 minutes of action against Longwood • had 21	
points in 16 minutes at Mercer, becoming the first Fighting Irish player in seven years	
not to miss a shot from the floor (8-8 FG, 1-1 3FG, 4-4 FT) • perfect from the line (6-6	
T) and scored 14 points in 21 minutes at Seton Hall • recorded team-high 22 points	Lidbite
16 of which came in the second half and overtime - to help hand #2 Connecticut its	Double-doubles
irst BIG EAST defeat since 2008 • also had game-high four steals as the Irish forced	Double-figure scoring games
he Huskies to commit a season-high 27 turnovers en route to being named the BIG	
EAST Player of the Week for the second time on the season • scored over 20 points	
or the third time in four outings with 22 points (7-12 FG, 8-10 FT) with four assists	5-assist games
at #18/17 Georgetown • 11 steals, four steals and seven rebounds at Cincinnati •	5-steal games

Year	GP	GS	Min	Avg	FG	FGA	Pct	FG FGA	Pct	FT	FTA	Pct	Off	Def	Tot	Avg	PF	FO	Ast	то	Blk	Stl	Pts	Avg
<u>2009-10</u>	35	30	1028	29.4	169	385	.439	35 100	.350	111	142	.782	48	95	143	4.1	80	0	112	97	23	90	484	13.8
<u>2010-11</u>	39	38	1226	31.4	202	468	.432	36 108	.333	145	198	.732	42	114	156	4.0	72	0	186	155	17	75	585	15.0
<u>2011-12</u>	23	23	649	28.2	136	257	.529	21 52	.404	98	118	.831	23	43	66	2.9	39	0	131	56	12	57	391	17.0
TOTAL	97	91	2903	29.9	507	1110	.457	92 260	.354	354	458	.773	113	252	365	3.8	191	0	429	308	52	222 -	1460	15.1
Diggins' (Caree	r Sta	atistic	s (Bl	G EA	ST gai	mes)																	
Diggins' (Year	Caree GP					<u>ST gai</u> FGA		FG FGA	Pct	FT	FTA	Pct	Off	Def	Tot	Avg	PF	FO	Ast	то	Blk	Stl	Pts	Avg
								FG FGA 17 49	Pct .347	FT 53	FTA 70	Pct .757	Off 21	Def 38	Tot 59	Avg 3.7	PF 41	FO 0	Ast 50	TO 39	Blk 7	-	Pts 222	Avg 13.9
Year	GP	GS	Min	Avg	FG	FGA	Pct		-			-	-		-			-	-		Bik 7 6	36		
Year 2009-10	GP 16	GS 15	Min 479	Avg 29.9	FG	FGA 172	Pct .442	17 49	.347	53	70	.757	21	38	59	3.7	41	-	50	39	7	36	222	13.9

posted (continued) 20 points and four assists during a home victory vs. Villanova • matched a season-high mark with 27 points (including career-high 5-7 3FG) and added five rebounds, five assists and four steals in a home blowout win over #7 Tennessee • hit 9 of 15 shots from the field to total 24 points and had six assists while matching a career-best three blocks at St. John's • game-high 18 points at #13/14 Rutgers including three three-pointers during a 22-6 first-half spurt.

Opponent	Date	GS	Min	FG	FGA	Pct	3FG	FGA	Pct	FT	FTA	Pct	Off	Def	Tot	Avg	PF	FO	Α	то	Blk	Stl	Pts	Avg
AKRON	11/11/11	*	33	7	14	.500	1	3	.333	6	8	.750	2	0	2	2.0	2	0	8	5	2	2	21	21.0
INDIANA STATE	11/13/11	*	20	6	9	.667	1	1	1.000	1	1	1.000	1	0	1	1.5	1	0	7	0	0	6	14	17.5
HARTFORD	11/17/11	*	23	9	14	.643	0	2	.000	4	4	1.000	0	0	0	1.0	2	0	6	4	0	4	22	19.0
at Baylor	11/20/11	*	36	9	20	.450	1	3	.333	8	9	.889	3	1	4	1.8	4	0	3	7	0	1	27	21.0
vs USC	11/25/11	*	30	7	14	.500	1	3	.333	7	7	1.000	0	0	0	1.4	2	0	3	0	0	5	22	21.2
vs Duke	11/26/11	*	37	5	12	.417	1	3	.333	8	10	.800	2	6	8	2.5	3	0	3	4	0	1	19	20.8
PENN	12/02/11	*	22	3	8	.375	0	2	.000	2	3	.667	0	2	2	2.4	1	0	5	1	0	5	8	19.0
at Creighton	12/04/11	*	26	4	5	.800	0	1	.000	0	0	.000	0	0	0	2.1	2	0	8	3	2	2	8	17.6
MARQUETTE	12/07/11	*	25	6	11	.545	1	2	.500	4	4	1.000	2	1	3	2.2	0	0	7	3	0	6	17	17.6
at Purdue	12/10/11	*	31	4	8	.500	0	1	.000	1	2	.500	1	5	6	2.6	1	0	7	3	1	1	9	16.7
KENTUCKY	12/18/11	*	37	5	12	.417	1	1	1.000	5	8	.625	1	1	2	2.5	2	0	11	3	0	0	16	16.6
UCF	12/20/11	*	16	4	5	.800	0	0	.000	6	6	1.000	1	3	4	2.7	1	0	2	0	1	1	14	16.4
LONGWOOD	12/28/11	*	18	4	10	.400	1	2	.500	2	3	.667	4	1	5	2.8	1	0	10	1	1	3	11	16.0
at Mercer	12/30/11	*	16	8	8	1.000	1	1	1.000	4	4	1.000	0	0	0	2.6	2	0	4	1	0	1	21	16.4
at Seton Hall	01/04/12	*	21	3	6	.500	2	2	1.000	6	6	1.000	0	2	2	2.6	0	0	3	2	0	1	14	16.2
CONNECTICUT	01/07/12	*	42	7	19	.368	2	5	.400	6	8	.750	0	2	2	2.6	2	0	2	2	1	4	22	16.6
at Cincinnati	01/14/12	*	25	1	5	.200	0	0	.000	2	3	.667	2	5	7	2.8	1	0	11	2	0	4	4	16.2
PITTSBURGH	01/17/12	*	24	3	7	.429	0	2	.000	5	5	1.000	1	3	4	2.9	2	0	9	0	0	2	11	15.9
VILLANOVA	01/21/12	*	25	9	15	.600	0	1	.000	2	2	1.000	1	2	3	2.9	0	0	4	0	1	2	20	16.1
TENNESSEE	01/23/12	*	37	10	17	.588	5	7	.714	2	3	.667	1	4	5	3.0	3	0	5	5	0	4	27	16.6
at St. John's	01/28/12	*	38	9	15	.600	0	2	.000	6	8	.750	0	2	2	3.0	1	0	6	3	3	0	24	17.0
at Rutgers	01/31/12	*	32	6	11	.545	3	5	.600	3	4	.750	1	0	1	2.9	2	0	3	2	0	1	18	17.0
TOTAL		23	649	136	257	.529	21	52	.404	98	118	.831	23	43	66	2.9	39	0	131	56	12	57	391	17.0



Madison Cable

5

5-11 • Freshman • Guard Mt. Lebanon, Pa. • Mt. Lebanon Nickname: Maddie Major: First Year of Studies

As a Freshman (2011-12): Will miss the remainder of the season after suffering	g a				reer H	lighs		
stress fracture in her left foot during the preseason.		Points.						
		Rebou	nds					
		Assists	3					
		Field G	ioals					
		Field G	ioal At	tempt	S			
		3-Point	t Field	Goals				
		3-Point	t Field	Goal	Att			
		Free Th	nrows					
		Free Th	nrow A	ttemp	ts			
		Steals.						
		Blocke	d Sho	ts				
		Minute	s Play	ed				
					Tidbit	s		
		20-poir	nt gam	nes				
		5-block	k game	es				
		5-steal	game	S			·····	
Cable's 2011-12 Game-by-Game Results								
Opponent Date GS Min FG FGA Pct 3FG FGA Pct FT FTA Pct Off Def Tot Av	/g Pl	FO	Α	то	Blk	Stl	Pts	Avg
		-	-	-	-	-	-	-
Cable's Career Statistics (all games)								
Year GP GS Min Avg FG FGA Pct FG FGA Pct FT FTA Pct Off Def Tot Av 2011-12		FO -	Ast -	<u></u>	Blk -	Stl	Pts -	Avg
		-	-	-	-	-	-	-
Cable's Career Statistics (BIG EAST games)								
Year GP GS Min Avg FG FGA Pct FG FGA Pct FT FTA Pct Off Def Tot Av	/g Pl	FO	Ast	то				Avg
<u>2011-12 </u>		-	-	-	-	-	-	-



Natalie Achonwa

NATALIE UH•CHAWN•WUH 6-3 • Sophomore • Forward Guelph, Ontario • St. Mary's Catholic Nickname: Ace Major: Undeclared

As a Sophomore (2011-12): Second in BIG EAST with a .593 field goal percentage • ranks sixth in BIG EAST with .585 field goal percentage in conference games • missed first three games of season while recovering from preseason surgery to correct torr meniscus (suffered in preseason practice) • first action of the season came during a scoreless 12 minutes at Baylor which yielded four rebounds • eight points in 19 minutes against USC • seven points and seven rebounds in 13 minutes against Penr scorched Creighton for a career-high 20 points (8-11 FG) in 18 minutes off the bench • blocked two shots and scored 11 points at Purdue • scored 15 points with five rebounds vs. #8/7 Kentucky • collected a season-best eight rebounds and scored ir double digits (12) for the fourth time in five games vs. UCF • blocked two shots with eight points and five rebounds in a home win over Longwood • connected on nine of 10 free throws while totaling 13 points and three blocks in 12 minutes at Mercer • earned first career start vs. #2 Connecticut and produced four points, four rebounds and three assists in 20 minutes of action • seven points and seven rebounds a #18/17 Georgetown • matched a career-best with three blocks at Cincinnati, adding eight points and a pair of steals • dropped in 19 points (8-9 FG, career-high 2-3 3FG) and grabbed seven rebounds in just 17 minutes against Pittsburgh • needed 11 minutes against #7 Tennessee to record seven points and three assists • used a 6-of-8 shooting effort for 15 points at #13/14 Rutgers.

			Ca	reer H	ighs		
) J	Points.						20 12/4/11)
) 1 1	Rebour	nds					13 1/21/10)
e N	Assists						5 1/12/10)
))	Field G	oals					8 (twice) 1/17/12)
s t	Field G	oal Att					e times) 12/4/11)
) 3 1	3-Point	Field					2 1/17/12)
1	3-Point	Field	Goal A				3 1/17/12)
	Free Th	rows.					9 2/30/11)
	Free Th	now A	ttemp				0 (twice) 2/30/11)
	Steals.						3 1/26/10)
	Blocke	d Shot					3 (twice) 1/14/12)
	Minute	s Playe	ed				28 1/18/10)
	Double 20-poir Double	-figure nt gam -figure (game	les scori es rebo	ng gar und ga	mes ames		
PF 72	-	Ast	TO	17	Stl 22	270	Avg
<u>73</u> 37		<u>44</u> 25	<u>64</u> 31	<u>17</u> 18	<u>32</u> 11	270 172	<u>6.9</u> 8.6
11		69	95	35	43	442	7.5
PF 26		Ast 15	TO 23	Blk 5	<u>Stl</u> 6	Pts 106	Avg 6.6
<u> </u>		10	20	0	J	100	0.0

																-		- J							
Achonwa	's Car	reer	Statis	tics ((all g	ames)																			
Year	GP	GS	Min	Avg	FG	FGA	Pct	FG	FGA	Pct	FT	FTA	Pct	Off	Def	Tot	Avg	PF	FO	Ast	то	Blk	Stl	Pts	Avg
2010-11	39	0	713	18.3	112	198	.566	2	4	.500	44	77	.571	86	122	208	5.3	73	2	44	64	17	32	270	6.9
2011-12	20	1	331	16.6	67	113	.593	2	8	.250	36	54	.667	32	59	91	4.6	37	0	25	31	18	11	172	8.6
TOTAL	59	1	1044	17.7	179	311	.576	4	12	.333	80	131	.611	118	181	299	5.1	110	2	69	95	35	43	442	7.5
Achonwa	's Car	reer	Statis	tics ((BIG	EAST	games	5)																	
Year	GP	GS	Min	Avg	FG	FGA	Pct	FG	FGA	Pct	FT	FTA	Pct	Off	Def	Tot	Avg	PF	FO	Ast	то	Blk	Stl	Pts	Avg
2010-11	16	0	283	17.7	41	80	.513	1	3	.333	23	42	.548	30	49	79	4.9	26	0	15	23	5	6	106	6.6
2011-12	9	1	154	17.1	30	49	.612	2	5	.400	9	14	.643	11	26	37	4.1	14	0	11	16	7	6	71	7.9
TOTAL	25	1	437	17.5	71	129	.550	3	8	.375	32	56	.571	41	75	116	4.6	40	0	26	39	12	12	177	7.1

Achonwa's 2011-12 Game-by-Game Results																								
Opponent	Date	GS	Min	FG	FGA	Pct	3FG	FGA	Pct	FT	FTA	Pct	Off	Def	Tot	Avg	PF	FO	Α	то	Blk	Stl	Pts	Avg
at Baylor	11/20/11		12	0	2	.000	0	1	.000	0	0	.000	1	3	4	4.0	2	0	0	1	0	0	0	0.0
vs USC	11/25/11		19	4	6	.667	0	0	.000	0	0	.000	0	1	1	2.5	3	0	1	4	0	0	8	4.0
vs Duke	11/26/11		21	0	3	.000	0	0	.000	0	1	.000	1	6	7	4.0	3	0	0	0	0	1	0	2.7
PENN	12/02/11		13	3	8	.375	0	1	.000	1	2	.500	2	5	7	4.8	1	0	0	1	0	0	7	3.8
at Creighton	12/04/11		18	8	11	.727	0	0	.000	4	5	.800	0	4	4	4.6	2	0	1	1	2	0	20	7.0
MARQUETTE	12/07/11		15	3	5	.600	0	1	.000	0	0	.000	1	0	1	4.0	2	0	1	3	1	1	6	6.8
at Purdue	12/10/11		21	3	8	.375	0	1	.000	5	6	.833	3	3	6	4.3	2	0	2	4	2	0	11	7.4
KENTUCKY	12/18/11		19	5	6	.833	0	0	.000	5	6	.833	4	1	5	4.4	3	0	2	1	2	0	15	8.4
UCF	12/20/11		18	5	9	.556	0	0	.000	2	6	.333	3	5	8	4.8	2	0	2	0	0	1	12	8.8
LONGWOOD	12/28/11		13	4	5	.800	0	0	.000	0	2	.000	3	2	5	4.8	0	0	1	1	2	2	8	8.7
at Mercer	12/30/11		12	2	2	1.000	0	0	.000	9	10	.900	3	1	4	4.7	1	0	2	1	3	0	13	9.1
at Seton Hall	01/04/12		13	3	6	.500	0	0	.000	1	1	1.000	2	2	4	4.7	2	0	1	1	1	0	7	8.9
CONNECTICUT	01/07/12	*	20	2	2	1.000	0	0	.000	0	0	.000	0	4	4	4.6	2	0	3	1	1	0	4	8.5
at Georgetown	01/10/12		18	2	4	.500	0	0	.000	3	4	.750	0	7	7	4.8	2	0	1	3	1	0	7	8.4
at Cincinnati	01/14/12		19	4	8	.500	0	1	.000	0	0	.000	1	0	1	4.5	1	0	1	2	3	2	8	8.4
PITTSBURGH	01/17/12		17	8	9	.889	2	3	.667	1	3	.333	4	3	7	4.7	3	0	3	1	0	1	19	9.1
VILLANOVA	01/21/12		10	0	2	.000	0	0	.000	1	2	.500	0	3	3	4.6	1	0	1	0	0	0	1	8.6
TENNESSEE	01/23/12		11	3	4	.750	0	0	.000	1	2	.500	1	2	3	4.5	4	0	3	1	0	1	7	8.5
at St. John's	01/28/12		18	2	5	.400	0	0	.000	0	0	.000	0	3	3	4.4	0	0	0	1	0	1	4	8.3
at Rutgers	01/31/12		24	6	8	.750	0	0	.000	3	4	.750	3	4	7	4.6	1	0	0	4	0	1	15	8.6
TOTAL		1	331	67	113	.593	2	8	.250	36	54	.667	32	59	91	4.6	37	0	25	31	18	11	172	8.6



12 Fraderica Miller

FRUH•DARE•UH•KUH MILLER 5-10 • Senior • Guard Atlanta, Ga. • The Marist School Nickname: Fred Major: Marketing / Film, TV & Theater

Career Highs

As a Senior (2011-12): Had career-high seven steals in season opener vs. Akron • posted second career double-figure scoring game with 10 points (plus six rebounds and four steals) in Preseason WNIT quarterfinal win over Indiana State • sparked school record-tying 18-point second-half rally vs. #7/6 Duke by helping hold three starting Blue Devil guards (Shay Selby, Chloe Wells, Chelsea Gray) to a combined six points on 2-for-14 shooting with four turnovers in final 20 minutes • matched a career high with three assists vs. Marquette • scored 10 of Notre Dame's 40 bench points while chipping in five rebounds, three assists and five steals against Longwood • made first career start in homecoming game at Mercer with a career-high 11 rebounds in 27 minutes of action • two steals and two assists at Cincinnati • six rebounds and three steals vs. Villanova.

Points 11 vs. Arkansas-Pine Bluff (11/15/09) Rebounds..... 11 at Mercer (12/30/11) Assists...... 3 (six times) last vs. Pittsburgh (1/17/12) Field Goals 5 vs. Arkansas-Pine Bluff (11/15/09) Field Goal Attempts8 (twice) last vs. Longwood (12/28/11) 3-Point Field Goals-3-Point Field Goal Attempts-Free Throws 4 (twice) last at Mercer (12/30/11) Free Throw Attempts 6 (twice) last at Mercer (12/30/11) Steals 7 vs. Akron (11/11/11) Blocked Shots.....1 (four times) last at Mercer (12/30/11) Minutes Played 27 at Mercer (12/30/11) Tidbits Double-doubles Double-figure scoring games...... 3 20-point games.....-Double-figure rebound games 2 5-steal games 6

Year	GP	GS	Min	Avg	FG	FGA	Pct	FG	FGA	Pct	FT	FTA	Pct	Off	Def	Tot	Avg	PF	FO	Ast	то	Blk	Stl	Pts	Avg
2008-09	23	0	92	4.0	8	11	.727	0	0	.000	1	5	.200	6	7	13	0.6	25	0	8	5	0	15	17	0.7
2009-10	15	0	118	7.9	16	23	.696	0	0	.000	5	10	.500	16	14	30	2.0	13	0	9	17	2	16	37	2.5
2010-11	33	0	318	9.6	22	51	.431	0	0	.000	19	32	.594	27	42	69	2.1	47	0	25	25	2	48	63	1.9
2011-12	21	1	319	15.2	18	45	.400	0	0	.000	12	19	.632	28	39	67	3.2	55	2	30	30	2	43	48	2.3
TOTAL	92	4	847	9.2	64	130	.492	0	0	.000	37	66	.561	77	102	179	1.9	140	2	72	77	6	122	165	1.8
								•	•										_						
		Stat GS	istics		EAS	ST gam		-	FGA	Pct	FT	FTA	Pct	Off	Def	Tot	Avg	PF	FO	Ast	то	Blk		Pts	
Miller's C Year	areer		istics	(BIG	EAS	ST gar	nes)	-	FGA 0		FT 0				Def 4	Tot 6			_			Blk 0			
Miller's C Year 2008-09	areer GP	GS	istics Min	(BIG Avg	EAS FG	T gan FGA	nes) Pct	-	FGA 0 0	Pct	FT 0 2	FTA	Pct	Off			Avg	PF	FO	Ast	то	Bik 0		Pts	Avg
Miller's C Year 2008-09 2009-10	areer GP	GS	istics Min 43	(<i>BIG</i> Avg 3.3	EAS FG	T gan FGA	nes) Pct .667	-	0	Pct .000	FT 0 2 6	FTA 0	Pct .000	Off	4	6	Avg 0.5	PF 10	FO	Ast	TO 2	0	Stl 7	Pts 4	Avg 0.3
Miller's C	GP	GS	istics Min 43 5	(<i>BIG</i> Avg 3.3 5.0	EAS FG	57 gam FGA 3 1	nes) Pct .667 .000	FG 0	0	Pct .000 .000	0	FTA 0 2	Pct .000 1.000	Off 2 0	4	6 0	Avg 0.5 0.0	PF 10 0	FO 0 0	Ast 5 0	TO 2 0	0	Stl 7	Pts 4 2	Avg 0.3 2.0

Miller's 2011-1	2 Game-I	oy-G	ame	Res	ults																			
Opponent	Date	GS	Min	FG	FGA	Pct	3FG	FGA	Pct	FT	FTA	Pct	Off	Def	Tot	Avg	PF	FO	Α	то	Blk	Stl	Pts	Avg
AKRON	11/11/11		16	2	3	.667	0	0	.000	0	0	.000	0	1	1	1.0	4	0	2	3	0	7	4	4.0
INDIANA STATE	11/13/11		20	4	5	.800	0	0	.000	2	4	.500	3	3	6	3.5	3	0	3	0	0	4	10	7.0
HARTFORD	11/17/11		19	0	0	.000	0	0	.000	1	2	.500	0	3	3	3.3	4	0	2	2	0	3	1	5.0
at Baylor	11/20/11		16	0	1	.000	0	0	.000	1	2	.500	1	5	6	4.0	5	1	0	1	0	1	1	4.0
vs USC	11/25/11		6	1	2	.500	0	0	.000	0	0	.000	0	0	0	3.2	2	0	1	0	0	1	2	3.6
vs Duke	11/26/11		12	0	0	.000	0	0	.000	0	0	.000	1	1	2	3.0	2	0	0	1	0	0	0	3.0
PENN	12/02/11		11	0	1	.000	0	0	.000	0	0	.000	1	1	2	2.9	1	0	0	1	0	0	0	2.6
MARQUETTE	12/07/11		17	1	2	.500	0	0	.000	0	0	.000	1	1	2	2.8	2	0	3	2	0	1	2	2.5
at Purdue	12/10/11		12	1	3	.333	0	0	.000	1	1	1.000	2	0	2	2.7	5	1	2	1	0	3	3	2.6
KENTUCKY	12/18/11		8	0	1	.000	0	0	.000	0	0	.000	1	1	2	2.6	2	0	0	0	0	1	0	2.3
UCF	12/20/11		16	1	3	.333	0	0	.000	0	0	.000	3	1	4	2.7	2	0	1	3	1	0	2	2.3
LONGWOOD	12/28/11		20	4	8	.500	0	0	.000	2	2	1.000	4	1	5	2.9	3	0	3	1	0	5	10	2.9
at Mercer	12/30/11	*	27	2	4	.500	0	0	.000	4	6	.667	3	8	11	3.5	3	0	2	3	1	3	8	3.3
at Seton Hall	01/04/12		21	0	0	.000	0	0	.000	0	0	.000	2	1	3	3.5	4	0	2	4	0	2	0	3.1
at Georgetown	01/10/12		12	1	1	1.000	0	0	.000	0	0	.000	0	0	0	3.3	1	0	0	1	0	0	2	3.0
at Cincinnati	01/14/12		17	0	1	.000	0	0	.000	0	0	.000	0	1	1	3.1	2	0	2	0	0	2	0	2.8
PITTSBURGH	01/17/12		16	1	3	.333	0	0	.000	1	1	1.000	3	3	6	3.3	1	0	3	2	0	2	3	2.8
VILLANOVA	01/21/12		21	0	2	.000	0	0	.000	0	0	.000	1	5	6	3.4	3	0	1	3	0	3	0	2.7
TENNESSEE	01/23/12		9	0	0	.000	0	0	.000	0	0	.000	0	2	2	3.4	3	0	1	0	0	1	0	2.5
at St. John's	01/28/12		10	0	2	.000	0	0	.000	0	0	.000	0	1	1	3.3	2	0	0	2	0	3	0	2.4
at Rutgers	01/31/12		13	0	3	.000	0	0	.000	0	1	.000	2	0	2	3.2	1	0	2	0	0	1	0	2.3
TOTAL		1	319	18	45	.400	0	0	.000	12	19	.632	28	39	67	3.2	55	2	30	30	2	43	48	2.3



Devereaux

Peters

DEV•ER•OH PETERS 6-2• 5th-Year Sr. • Forward Chicago, III. • Fenwick Nickname: Dev Major: Graduate Studies

2011-12 Honors: AP Preseason All-American (honorable mention) • Candidate for State Farm Wade Trophy, John R. Wooden Award and Naismith Trophy • Preseason All-BIG EAST Team • BIG EAST Player of the Week (Jan. 23) • BIG EAST Weekly Honor Roll (Jan. 30)

As a Fifth-Year Senior (2011-12): Ranks fourth in BIG EAST in field goal percentage (.577) and fourth in rebounding (8.4 rpg.) • 26th in scoring (12.0 ppg.) • scored in double figures in season's first two games with Akron (10) and Indiana State (14) • grabbed six of eight rebounds on the offensive glass against Hartford • dodged foul trouble to collect eight points and seven rebounds vs. USC • hit six of nine shots and made each of her four free throws for 16 points in a home win over Penn • nearly notched a double-double at Creighton with 10 points and nine rebounds, reversing those numbers one game later vs. Marguette with nine points and 10 rebounds • chalked up first double-double of the season (and 12th of her career) with 16 points and a game-high 11 rebounds at #12 Purdue • second consecutive double-double came in a home win against #8/7 Kentucky after collecting 13 points, 13 rebounds and season-high three blocks • piled up 11 points, seven rebounds and two steals vs. UCF • joined Notre Dame's 1,000-point club while nabbing a third double-double in four outings after posting 19 points and 10 rebounds vs. Longwood • eight points and 10 rebounds with three steals at Seton Hall • outsanding all-around performance in a home win against #2 Connecticut with nine points, seven rebounds, five assists and two steals • posted 10 points and eight rebounds in a road win at #18/17 Georgetown • went 8-for-12 from the field at Cincinnati for 17 points to go along with six rebounds, two assists, two blocks and two steals • set the pace in dominating win over Pittsburgh with season-high 20 points (9-13 FG) in just 18 minutes • posted 19 points against Villanova, including 17 in the first half when she single-handedly outscored the Wildcats, 17-16 to earn BIG EAST Player of the Week (Jan. 23) honors • logged fourth double-double of the season behind 16 points, 16 rebounds and careerbest six assists vs. #7/9 Tennessee (first Notre Dame player since January 2009 with at least 15 points and 15 rebounds in a game) • second consecutive double-double came in the form of an 18-point, 15-rebound outing at St. John's to become the first Irish player to post consecutive 15-point/15-rebound games since Letitia Bowen did so in 1992 • added season-high five blocks and four steals against the Red Storm dominated #13/14 Rutgers with a career-best 17 rebounds along with 15 points

Career Highs Points 23 vs. New Hampshire (11/12/10) Rebounds...... 17 at Rutgers (1/31/12) Assists......6 (twice) last vs. Tennessee (1/23/12) Field Goals 11 vs. New Hampshire (11/12/10) Field Goal Attempts 17 at Purdue (12/10/11) Three-Point Field Goals Three-Point Field Goal Attempts 1 at Syracuse (1/30/10) Free Throws 8 at Richmond (1/2/08) Free Throw Attempts 10 (twice) last vs. Syracuse (2/1/11) Steals 7 vs. Villanova (1/16/08) Blocked Shots..... 6 (twice) last vs. Louisville (3/6/11) Minutes Played 37 at DePaul (2/28/11) Tidbits Double-doubles 17 Double-figure scoring games...... 60 20-point games..... 5 Double-figure rebound games 21 5-block games 5 5-steal games 3

Peters' Career Statistics (all games)

Year	GP	GS	Min	Avg	FG	FGA	Pct	FG	FGA	Pct	FT	FTA	Pct	Off	Def	Tot	Avg	PF	FO	Ast	то	Blk	Stl P	Pts	Avg
<u>2007-08</u>	23	2	468	20.3	82	157	.522	0	0	.000	42	56	.750	57	72	129	5.6	78	5	23	40	45	39 2	06	9.0
2008-09	3	1	61	20.3	11	16	.688	0	0	.000	0	3	.000	3	10	13	4.3	6	0	5	4	6	52	22	7.3
2009-10	25	0	455	18.2	67	139	.482	0	1	.000	33	60	.550	48	91	139	5.6	69	0	27	30	30	34 1	67	6.7
<u>2010-11</u>	39	39	953	24.4	195	329	.593	0	0	.000	75	103	.728	128	165	293	7.5	96	3	63	71	68	66 4	65	11.9
2011-12	23	23	506	22.0	116	201	.577	0	0	.000	44	66	.667	72	121	193	8.4	54	2	47	46	29	48 2	76	12.0
TOTAL	113	65	2443	21.6	471	842	.559	0	1	.000	194	288	.674	308	459	767	6.8	303	10	165	191	178	192 11	136	10.1
Peters' Ca				-		0				•"						• •			<u></u>		
Year		Stat GS	istics Min	<i>(BIG</i> Avg		T gan FGA	nes) Pct	FG	FGA	Pct	FT	FTA	Pct	Off	Def	Tot	Avg	PF	FO	Ast	то	Blk			Avg
				-		0		FG 0	FGA 0	Pct .000	FT 22	FTA 29	Pct .759	Off 18	Def 34	Tot 52	Avg 5.8	PF 37	FO 4	Ast 8	TO 15	Blk 13	-		Avg 9.1
Year			Min	Avg	FG	FGA	Pct		FGA 0 1	-				-						-	-		16 8	32	
Year 2007-08	GP 9	GS 2	Min 161	Avg 17.9	FG 30	FGA 58	Pct .517		FGA 0 1 0	.000	22	29	.759	18	34	52	5.8	37	4	8	15	13	16 8 19 1	32 09	9.1
Year 2007-08 2009-10	GP 9 16	GS 2 0	Min 161 297	Avg 17.9 18.6	FG 30 42	FGA 58 84	Pct .517 .500	0 0	FGA 0 1 0 0	.000 .000	22 25	29 39	.759 .641	18 30	34 62	52 92	5.8 5.8	37 45	4 0	8 12	15 20	13 18	16 8 19 1 28 2	32 09 06	9.1 6.8

(continued) • the effort against the Scarlet Knights made her the first Fighting Irish player to record three consecutive double-doubles since Jacqueline Batteast did so during the 2004 NCAA Tournament • the third straight 15-rebound game was a feat that no Notre Dame player has accomplished since Feb. 16-24, 1979, when Jane Politiski did so during the program's AIAW Division III era.

|--|

Opponent	Date	GS	Min	FG	FGA	Pct	3FG	FGA	Pct	FT	FTA	Pct	Off	Def	Tot	Avg	PF	FO	Α	то	Blk	Stl	Pts	Avg
AKRON	11/11/11	*	28	5	9	.556	0	0	.000	0	2	.000	3	5	8	8.0	3	0	4	7	1	4	10	10.0
INDIANA STATE	11/13/11	*	16	6	9	.667	0	0	.000	2	2	1.000	1	3	4	6.0	2	0	3	0	0	6	14	12.0
HARTFORD	11/17/11	*	18	1	6	.167	0	0	.000	5	8	.625	6	2	8	6.7	2	0	2	2	1	3	7	10.3
at Baylor	11/20/11	*	26	3	10	.300	0	0	.000	0	0	.000	3	5	8	7.0	4	0	2	3	2	1	6	9.3
vs USC	11/25/11	*	13	4	5	.800	0	0	.000	0	0	.000	2	5	7	7.0	3	0	0	2	0	0	8	9.0
vs Duke	11/26/11	*	11	1	2	.500	0	0	.000	2	2	1.000	1	1	2	6.2	5	1	0	1	1	0	4	8.2
PENN	12/02/11	*	18	6	9	.667	0	0	.000	4	4	1.000	3	3	6	6.1	0	0	2	1	0	0	16	9.3
at Creighton	12/04/11	*	22	5	7	.714	0	0	.000	0	0	.000	4	5	9	6.5	1	0	2	0	1	4	10	9.4
MARQUETTE	12/07/11	*	23	4	8	.500	0	0	.000	1	2	.500	2	8	10	6.9	1	0	1	4	1	2	9	9.3
at Purdue	12/10/11	*	27	8	17	.471	0	0	.000	0	0	.000	3	8	11	7.3	3	0	0	2	0	3	16	10.0
KENTUCKY	12/18/11	*	27	5	8	.625	0	0	.000	3	8	.375	5	8	13	7.8	5	1	2	0	3	0	13	10.3
UCF	12/20/11	*	14	5	11	.455	0	0	.000	1	4	.250	4	3	7	7.8	2	0	1	3	1	2	11	10.3
LONGWOOD	12/28/11	*	18	9	13	.692	0	0	.000	1	2	.500	4	6	10	7.9	1	0	2	1	2	4	19	11.0
at Mercer	12/30/11	*	10	2	2	1.000	0	0	.000	2	2	1.000	0	2	2	7.5	3	0	2	2	0	3	6	10.6
at Seton Hall	01/04/12	*	24	2	3	.667	0	0	.000	4	4	1.000	1	9	10	7.7	1	0	1	1	0	3	8	10.5
CONNECTICUT	01/07/12	*	30	3	7	.429	0	0	.000	3	5	.600	4	3	7	7.6	4	0	5	4	0	2	9	10.4
at Georgetown	01/10/12	*	24	3	4	.750	0	0	.000	4	4	1.000	2	6	8	7.6	4	0	1	2	2	0	10	10.4
at Cincinnati	01/14/12	*	23	8	12	.667	0	0	.000	1	3	.333	3	3	6	7.6	3	0	2	2	2	2	17	10.7
PITTSBURGH	01/17/12	*	18	9	13	.692	0	0	.000	2	2	1.000	1	2	3	7.3	0	0	1	1	1	1	20	11.2
VILLANOVA	01/21/12	*	22	7	12	.583	0	0	.000	5	8	.625	4	2	6	7.3	1	0	2	0	1	2	19	11.6
TENNESSEE	01/23/12	*	34	8	13	.615	0	0	.000	0	0	.000	5	11	16	7.7	1	0	6	2	3	2	16	11.8
at St. John's	01/28/12	*	34	8	12	.667	0	0	.000	2	2	1.000	4	11	15	8.0	4	0	2	5	5	4	18	12.1
at Rutgers	01/31/12	*	26	4	9	.444	0	0	.000	2	2	1.000	7	10	17	8.4	1	0	4	1	2	0	10	12.0
TOTAL		23	506	116	201	.577	0	0	.000	44	66	.667	72	121	193	8.4	54	2	47	46	29	48	276	12.0





5-8 • Junior • Guard Joilet, III. • Marian Catholic Nickname: K.T. Major: Psychology

As a Junior (2011-12): Logged over 20 minutes of action in five of first seven contests of the campaign • totaled six points and four assists in 20 minutes against Hartfor grabbed a career-high five rebounds against Penn
 dished out season-high five assists at Creighton • opened the BIG EAST portion of the schedule vs. Marquett with season-high eight points and three assists • scored 13 points (career-best-tyin 3 3FG) with game-high four assists and three steals vs. UCF • eight points and four steals vs. Longwood • had a career day at Mercer with 17 points while connecting o a trio of three-pointers • returned to double figures against Pittsburgh with 14 point on one of best shooting days of her career (6-8 FG, 2-4 3FG).

rd			Ca	reer H	ighs		
/e	Points.				Mor		17 2/30/11)
te				a			2/30/11)
ng	Rebour	nds					5
ur					vs. F	enn (12/2/11)
on	Accieta						6
ts	ASSISIS						2/30/10)
							,
	Field G	oals					6 1/17/12)
	Field G	oal Att	empt	5			13
							2/28/11)
	3-Point	Field	Goals			•	e times) 2/30/11)
	2 Doint	Field	Cool	A++	ata.		9
	3-P0I11	Field					2/28/11)
	Free Th	rows.					6
				at	Mer	cer (12	2/30/11)
	Free Th	row A	ttemn	ts			7
	1100 11		nomp				2/30/11)
	01						
	Steals.						5 (twice) 1/26/10)
						``	,
	Blocked	d Shot					1 (twice)
			la	ast at (reig	nton (12/4/11)
	Minutes	s Playe	ed				28
				V	s. IUF	PUI (1	1/26/10)
				Tidbit	e		
	Double	-doub					
							5
							 5
							5 2
		5			-		
PF	FO	Ast	то	Blk	Stl	Pts	Avg
8	0	18	12	0		39	1.9
<u>43</u> 38		<u>65</u> 29	<u>50</u> 15	<u>1</u> 1	<u>31</u> 19	<u>105</u> 91	<u>2.7</u> 4.0
 89		<u>112</u>	77	2	57	235	<u>4.0</u> 2.8

																				0					
Turner's C	Caree	r Sta	tistic	s (all	aam	es)																			
Year	GP	GS		Avg	<u> </u>		Pct	FG	FGA	Pct	FT	FTA	Pct	Off	Def	Tot	Avg	PF	FO	Ast	то	Blk	Stl	Pts	Avg
2009-10	21	0	128	6.1	15	36	.417	3	16	.188	6	10	.600	1	14	15	0.7	8	0	18	12	0	7	39	1.9
2010-11	39	0	617	15.8	31	103	.301	19	59	.322	24	29	.828	4	39	43	1.1	43	0	65	50	1	31	105	2.7
2011-12	23	0	354	15.4	32	104	.308	17	61	.279	10	11	.909	7	26	33	1.4	38	0	29	15	1	19	91	4.0
TOTAL	83	0	1099	13.2	78	243	.321	39	136	.287	40	50	.800	12	79	91	1.1	89	0	112	77	2	57	235	2.8
Turner's C	Caree	r Sta	tistic	s (BIC	<u>G EA</u>	ST ga	mes)																		
Year	GP	GS	Min	Avg	FG	FGA	Pct	FG	FGA	Pct	FT	FTA	Pct	Off	Def	Tot	Avg	PF	FO	Ast	то	Blk	Stl	Pts	Avg
2009-10	11	0	31	2.8	3	10	.300	0	4	.000	1	2	.500	0	5	5	0.5	2	0	4	2	0	1	7	0.6
<u>2010-11</u>	16	0	259	16.2	14	FGA Pct FG FGA Pct FT FTA Pct Off Def Tot Avg PF FO Ast TO Blk Stl Pts Avg 36 .417 3 16 .188 6 10 .600 1 14 15 0.7 8 0 18 12 0 7 39 1.9 103 .301 19 59 .322 24 29 .828 4 39 43 1.1 43 0 65 50 1 31 105 2.7 104 .308 17 61 .279 10 11 .909 7 26 33 1.4 38 0 29 15 1 19 91 4.0 243 .321 39 136 .287 40 50 .800 12 79 91 1.1 89 0 112 77																			
2011-12	9	0	125	13.9	12	FG FG<																			
TOTAL	36	0	415	11.5	29	94	.309	14	46	.304	11	14	.786	6	31	37	1.0	41	0	32	36	1	15	83	2.3

Turner's 2011-	12 Game-	by-	Game	Res	sults																			
Opponent	Date	GS	Min	FG	FGA	Pct	3FG	FGA	Pct	FT	FTA	Pct	Off	Def	Tot	Avg	PF	FO	Α	то	Blk	Stl	Pts	Avg
AKRON	11/11/11		20	1	5	.200	0	2	.000	0	0	.000	1	0	1	1.0	1	0	2	0	0	1	2	2.0
INDIANA STATE	11/13/11		21	1	4	.250	1	3	.333	2	2	1.000	0	0	0	0.5	0	0	2	0	0	1	5	3.5
HARTFORD	11/17/11		22	2	6	.333	2	4	.500	0	0	.000	1	2	3	1.3	3	0	4	0	0	0	6	4.3
at Baylor	11/20/11		3	0	1	.000	0	1	.000	0	0	.000	0	0	0	1.0	1	0	0	0	0	0	0	3.3
vs USC	11/25/11		20	2	5	.400	1	4	.250	0	0	.000	0	0	0	0.8	2	0	0	1	0	0	5	3.6
vs Duke	11/26/11		4	0	0	.000	0	0	.000	0	0	.000	1	0	1	0.8	0	0	0	1	0	0	0	3.0
PENN	12/02/11		25	0	6	.000	0	3	.000	0	0	.000	0	5	5	1.4	2	0	1	0	0	1	0	2.6
at Creighton	12/04/11		18	0	3	.000	0	2	.000	0	0	.000	0	0	0	1.3	2	0	5	1	1	2	0	2.3
MARQUETTE	12/07/11		22	3	8	.375	2	4	.500	0	0	.000	0	2	2	1.3	2	0	3	1	0	2	8	2.9
at Purdue	12/10/11		11	1	2	.500	0	1	.000	0	0	.000	0	3	3	1.5	2	0	0	2	0	2	2	2.8
KENTUCKY	12/18/11		7	1	2	.500	0	1	.000	0	0	.000	0	0	0	1.4	1	0	1	1	0	2	2	2.7
UCF	12/20/11		27	5	12	.417	3	8	.375	0	0	.000	0	2	2	1.4	1	0	4	1	0	3	13	3.6
LONGWOOD	12/28/11		25	3	13	.231	2	9	.222	0	0	.000	0	3	3	1.5	2	0	1	1	0	4	8	3.9
at Mercer	12/30/11		23	4	6	.667	3	4	.750	6	7	.857	0	3	3	1.6	3	0	1	2	0	0	17	4.9
at Seton Hall	01/04/12		22	1	5	.200	1	3	.333	0	0	.000	1	3	4	1.8	3	0	1	1	0	0	3	4.7
CONNECTICUT	01/07/12		8	0	2	.000	0	1	.000	0	0	.000	0	0	0	1.7	0	0	0	1	0	0	0	4.4
at Georgetown	01/10/12		4	0	0	.000	0	0	.000	0	0	.000	0	0	0	1.6	2	0	1	0	0	0	0	4.2
at Cincinnati	01/14/12		13	1	6	.167	0	2	.000	2	2	1.000	0	0	0	1.5	4	0	0	0	0	0	4	4.2
PITTSBURGH	01/17/12		20	6	8	.750	2	4	.500	0	0	.000	0	2	2	1.5	2	0	3	1	0	1	14	4.7
VILLANOVA	01/21/12		19	1	4	.250	0	2	.000	0	0	.000	0	1	1	1.5	3	0	0	0	0	0	2	4.6
TENNESSEE	01/23/12		3	0	0	.000	0	0	.000	0	0	.000	0	0	0	1.4	0	0	0	0	0	0	0	4.3
<u>at St. John's</u>	01/28/12		2	0	0	.000	0	0	.000	0	0	.000	0	0	0	1.4	1	0	0	0	0	0	0	4.1
at Rutgers	01/31/12		15	0	6	.000	0	3	.000	0	0	.000	3	0	3	1.4	1	0	0	1	0	0	0	4.0
TOTAL		0	354	32	104	.308	17	61	.279	10	11	.909	7	26	33	1.4	38	0	29	15	1	19	91	4.0



Natalie Novosel

NATALIE KNOW•VUH•SELL 5-11 • Senior • Guard Lexington, Ky. • Lexington Catholic Nickname: Nasty Major: Anthropology

2011-12 Honors: John R. Wooden Award Midseason Top 20 List • Candidate for State Farm Wade Trophy and Naismith Trophy • Preseason All-BIG EAST Lowe's Senior CLASS Award Finalist
 Junkanoo Jam (Freeport Division) MVP Preseason WNIT All-Tournament Team
 BIG EAST Player of the Week (Dec. 19) BIG EAST Weekly Honor Roll (Jan. 16) As a Senior (2011-12): Tied for ninth in BIG EAST in scoring at 15.0 points per

game and seventh in free throw percentage (.817) • scored in double figures in 21 games this season (27-game streak dating back to last year was second-longest in school history before ending Jan. 23 vs. #7/9 Tennessee) • tallied 1,000th career point on a free throw in second half of win over Indiana State • scored 20 points against Hartford on near-perfect shooting (6-7 FG, 2-2 3FG, 6-6 FT) • had career-high 28-point outburst (11-15 FT) with five rebounds at #1 Baylor in Preseason WNIT final good for 17 points (11-14 FT) against USC
 added 15 points vs. #7/6 Duke in the Junkanoo Jam title game, while also banking in the game-winner from the foul line at the buzzer • totaled 14 points against Penn • had 17 points (6-8 FG, 5-5 FT) at Creighton • chalked up 11 points in 11 minutes vs. Marquette • posted 17 points with five rebounds at #12 Purdue • scored team-high 23 points (7-13 FG, 8-8 FT) against #8/7 Kentucky • 12 points and three assist came in a home rout of UCF • matched a career-high with three buckets made from long range vs. Longwood • 13 points and five rebounds at Mercer, followed by a 13-point output at Seton Hall • totaled 20 points, three assists, three steals and sank 10 of 11 free throw attempts - including all six in overtime - during a home win over #2 Connecticut • filled the box score against #18/17 Georgetown with 21 points, seven rebounds, five assists, two steals and matched a career-best with two blocks • made 7-11 FG at Cincinnati (including first six of the game, along with 2-2 3FG and 5-5 FT) for game-high 21 points • hit 6-of-6 free throws and scored 10 points vs. Villanova • scored 15 points at St. John's.

Career Highs
Points
Rebounds8 (four times) last at South Florida (2/5/11)
Assists6 (three times) last vs. Indiana State (11/3/11)
Field Goals8 (four times) last at Baylor (11/20/11)
Field Goal Attempts
3-Point Field Goals
3-Point Field Goal Attempts7 at Kentucky (11/21/10)
Free Throws 11 (twice) last at Baylor (11/20/11)
Free Throw Attempts15 at Baylor (11/20/11)
Steals
Blocked Shots
Minutes Played41 vs. Connecticut (1/7/12)
Tidbits
Double-doubles Double-figure scoring games

5-assist games......9 5-steal games

3

11 75

8

Blk Stl Pts Avg 45 214

29 194 1322 10.3

47 176

27

Ast TO

75 102

232 271

47 60

61 60

49 49 6.9

5.0

588 15.1

344 15.0

Novosel's	s Care	er S	statist	t ics (a	ll gai	mes)													
Year	GP	GS	Min	Avg	FG	FGA	Pct	FG	FGA	Pct	FT	FTA	Pct	Off	Def	Tot	Avg	PF	FO
2008-09	31	0	638	20.6	74	150	.493	1	10	.100	65	90	.722	44	45	89	2.9	57	0
2009-10	35	4	527	15.1	59	138	.428	7	20	.350	51	67	.761	26	51	77	2.2	48	0
2010-11	39	39	1102	28.3	187	414	.452	31	75	.413	183	232	.789	47	110	157	4.0	64	1
2011-12	23	23	564	24.5	114	247	.462	22	51	.431	94	115	.817	27	56	83	3.6	38	1
TOTAL	128	66	2831	22.1	434	949	.457	61	156	.391	393	504	.780	144	262	406	3.2	207	2
Novosel's	s Care	er S	statist	t ics (E	BIG E	AST g	ames)												
Year	GP	GS	Min	Avg	FG	FGA	Pct	FG	FGA	Pct	FT	FTA	Pct	Off	Def	Tot	Avg	PF	FO
2000 00	16	0	0/1	01.0	40	05	404	0	-	000	04	10	700	20	00	11	0.0	24	0

Year	GP	GS	Min	Avg	FG	FGA	Pct	FG	FGA	Pct	FT	FTA	Pct	Off	Def	Tot	Avg	PF	FO	Ast	то	Blk	Stl	Pts	Avg
2008-09	16	0	341	21.3	42	85	.494	0	1	.000	34	48	.708	22	22	44	2.8	34	0	28	30	2	29	118	7.4
2009-10	16	0	233	14.6	28	61	.459	2	5	.400	16	21	.762	10	18	28	1.8	16	0	23	23	2	13	74	4.6
<u>2010-11</u>	16	16	470	29.4	73	169	.432	8	22	.364	77	102	.755	19	48	67	4.2	22	0	31	38	4	29	231	14.4
2011-12	9	9	225	25.0	43	96	.448	9	17	.529	35	39	.897	10	27	37	4.1	15	0	24	18	3	7	130	14.4
TOTAL	57	25	1269	22.3	186	411	.453	19	45	.422	162	210	.771	61	115	176	3.1	87	0	106	109	11	78	553	9.7

Novosel's 201	I-12 Gam	e-by	/-Gan	ne R	esults																			
Opponent	Date	GS	Min	FG	FGA	Pct	3FG	FGA	Pct	FT	FTA	Pct	Off	Def	Tot	Avg	PF	FO	Α	то	Blk	Stl	Pts	Avg
AKRON	11/11/11	*	25	5	14	.357	0	3	.000	3	6	.500	1	2	3	3.0	2	0	1	4	0	2	13	13.0
INDIANA STATE	11/13/11	*	21	3	10	.300	1	3	.333	3	4	.750	0	2	2	2.5	0	0	6	1	0	1	10	11.5
HARTFORD	11/17/11	*	22	6	7	.857	2	2	1.000	6	6	1.000	0	2	2	2.3	1	0	0	3	2	1	20	14.3
at Baylor	11/20/11	*	35	8	18	.444	1	5	.200	11	15	.733	4	1	5	3.0	5	1	1	3	0	1	28	17.8
vs USC	11/25/11	*	23	3	10	.300	0	2	.000	11	14	.786	1	2	3	3.0	3	0	1	1	0	3	17	17.6
<u>vs Duke</u>	11/26/11	*	32	6	20	.300	1	3	.333	2	5	.400	1	3	4	3.2	1	0	0	1	0	2	15	17.2
PENN	12/02/11	*	23	5	9	.556	1	3	.333	3	4	.750	0	0	0	2.7	1	0	2	1	0	3	14	16.7
at Creighton	12/04/11	*	23	6	8	.750	0	1	.000	5	5	1.000	1	3	4	2.9	2	0	1	1	0	1	17	16.8
MARQUETTE	12/07/11	*	11	5	9	.556	0	1	.000	1	1	1.000	0	3	3	2.9	3	0	3	2	0	0	11	16.1
at Purdue	12/10/11	*	26	6	10	.600	1	1	1.000	4	5	.800	2	3	5	3.1	0	0	3	3	0	0	17	16.2
KENTUCKY	12/18/11	*	30	7	13	.538	1	2	.500	8	8	1.000	5	2	7	3.5	4	0	1	8	2	1	23	16.8
UCF	12/20/11	*	17	4	7	.571	2	2	1.000	2	2	1.000	0	2	2	3.3	1	0	3	1	1	1	12	16.4
LONGWOOD	12/28/11	*	20	4	7	.571	3	5	.600	0	0	.000	1	2	3	3.3	0	0	2	1	0	2	11	16.0
at Mercer	12/30/11	*	19	6	10	.600	0	0	.000	1	1	1.000	1	4	5	3.4	0	0	1	1	0	1	13	15.8
at Seton Hall	01/04/12	*	17	6	10	.600	1	1	1.000	0	0	.000	2	1	3	3.4	0	0	2	1	0	0	13	15.6
CONNECTICUT	01/07/12	*	41	5	20	.250	0	1	.000	10	11	.909	2	3	5	3.5	1	0	3	5	0	3	20	15.9
at Georgetown	01/10/12	*	36	6	8	.750	2	4	.500	7	8	.875	1	6	7	3.7	4	0	5	3	2	2	21	16.2
at Cincinnati	01/14/12	*	26	7	11	.636	2	2	1.000	5	5	1.000	2	2	4	3.7	1	0	1	0	0	0	21	16.4
PITTSBURGH	01/17/12	*	18	4	8	.500	2	4	.500	3	4	.750	1	3	4	3.7	1	0	4	1	0	0	13	16.3
VILLANOVA	01/21/12	*	27	2	6	.333	0	1	.000	6	6	1.000	0	3	3	3.7	0	0	2	1	0	0	10	16.0
TENNESSEE	01/23/12	*	23	2	8	.250	0	2	.000	0	1	.000	0	1	1	3.6	3	0	3	2	0	1	4	15.4
at St. John's	01/28/12	*	34	6	17	.353	1	2	.500	2	2	1.000	1	4	5	3.6	3	0	2	3	1	0	15	15.4
at Rutgers	01/31/12	*	15	2	7	.286	1	1	1.000	1	2	.500	1	2	3	3.6	2	0	2	2	0	2	6	15.0
TOTAL		23	564	114	247	.462	22	51	.431	94	115	.817	27	56	83	3.6	38	1	49	49	8	27	344	15.0



Brittany Mallory

5-10 • 5th-Year Sr. • Guard Baltimore, Md. • McDonogh School Nicknames: Britt, Chip, Mom Major: Graduate Studies

As a Fifth-Year Senior (2011-12): Ranks seventh in BIG EAST in steals (2.3 spg.) • had five steals in opener vs. Akron • tied Purcell Pavilion record by going 4-for-4 from the three-point line (12 points) against Hartford • scored six points while adding four rebounds and three steals in Junkanoo Jam final vs. #7/6 Duke • matched her career high with six steals at Creighton • perfect from the field in BIG EAST opener against Marquette (including 3-for-3 from three-point land) for 11 points • recorded four steals at #12/14 Purdue • handed out three assists while scoring seven points against UCF • also had four steals against Longwood • 11 points, four steals and three assists at Mercer • posted nine points against #2 Connecticut with three rebounds and a pair of steals in a career-high 40 minutes played • locked down #18/17 Georgetown's Sugar Rodgers with a defensive effort that held the BIG EAST's leading scorer to 13 points on 3-for-18 shooting • chalked up 11 points (4-5 FG, 2-3 3FG) and four assists in victory over Pittsburgh • career-high two blocks vs. #7/9 Tennessee • posted nine points (seven in the opening six minutes) and four assists with a pair of steals at #13/14 Rutgers.

Career Highs
Points
Rebounds
Assists
Field Goals7 (three times) last vs. Oklahoma (3/26/11)
Field Goal Attempts
3-Point Field Goals6 vs. Oklahoma (3/26/11)
3-Point Field Goal Attempts 10 vs. Oklahoma (3/26/11)
Free Throws
Free Throw Attempts8 (twice) last vs. Tennessee (3/28/11)
Steals6 (twice) at Creighton (12/4/11)
Blocked Shots2 vs. Tennessee (1/23/12)
Minutes Played
Tidbits
Double-doubles 1 Double-figure scoring games

Mallory's Career Statistics (all games)																									
Year	GP	GS	Min	Avg	FG	FGA	Pct	FG F	GA	Pct	FT	FTA	Pct	Off	Def	Tot	Avg	PF	FO	Ast	то	Blk	Stl	Pts	Avg
2007-08	33	0	533	16.2	64	187	.342	34 1	22 .	279	46	57	.807	26	46	72	2.2	52	0	29	36	3	42	208	6.3
2008-09	7	3	154	22.0	21	45	.467	7 2	20.	350	8	13	.615	5	18	23	3.3	15	0	20	9	1	11	57	8.1
<u>2009-10</u>	35	2	676	19.3	76	206	.369	28 9	91.	308	49	66	.742	32	74	106	3.0	62	0	79	56	5	61	229	6.5
2010-11	37	35	1021	27.6	83	194	.428	45 1	12 .	402	50	68	.735	19	64	83	2.2	76	1	101	64	1	77	261	7.1
2011-12	23	23	618	26.9	44	113	.389	21 6	66.	318	18	26	.692	6	52	58	2.5	43	0	54	42	5	52	127	5.5
TOTAL	135	63	3002	22.2	288	745	.387	135 4	11 .	.328	171	230	.743	88	254	342	2.5	248	1	283	207	15	243	882	6.5
Mallory's	Caree	er St	atisti	cs (Bl	IG EA	AST aa	ames)																		
Year	GP	GS	Min	Avg	FG	FGA	Pct	FG F	GA	Pct	FT	FTA	Pct	Off	Def	Tot	Avg	PF	FO	Ast	то	Blk	Stl	Pts	Avg
2007-08	16	0	246	15.4	30	73	.411	21 5	55.	.382	24	30	.800	9	15	24	1.5	24	0	14	20	2	16	105	6.6
2009-10	16	2	320	20.0	25	90	.278	10 4	40.	250	26	32	.813	13	29	42	2.6	29	0	36	26	3	30	86	5.4
2010-11	16	16	466	29.1	41	82	.500	22 4	47.	468	17	24	.708	8	25	33	2.1	36	0	49	34	1	36	121	7.6
2011-12	9	9	252	28.0	21	44	.477	8 2	25.	.320	5	5	1.000	1	25	26	2.9	20	0	25	16	2	12	55	6.1
TOTAL	57	27	1284	22.5	117	289	.405	61 1	67.	365	72	91	.791	31	94	125	2.2	109	0	124	96	8	94	367	6.4

Mallory's 2011	-12 Game	e-by-	Gam	e Re	sults																			
Opponent	Date	GS	Min	FG	FGA	Pct	3FG	FGA	Pct	FT	FTA	Pct	Off	Def	Tot	Avg	PF	FO	Α	то	Blk	Stl	Pts	Avg
AKRON	11/11/11	*	22	1	4	.250	0	2	.000	0	0	.000	0	2	2	2.0	1	0	2	5	0	5	2	2.0
INDIANA STATE	11/13/11	*	14	2	3	.667	2	2	1.000	2	2	1.000	1	0	1	1.5	1	0	0	1	0	2	8	5.0
HARTFORD	11/17/11	*	26	4	4	1.000	4	4	1.000	0	0	.000	0	3	3	2.0	1	0	1	1	0	2	12	7.3
at Baylor	11/20/11	*	32	1	6	.167	0	5	.000	0	0	.000	1	3	4	2.5	4	0	4	1	0	2	2	6.0
vs USC	11/25/11	*	33	1	2	.500	1	2	.500	4	4	1.000	0	3	3	2.6	1	0	1	0	0	2	7	6.2
vs Duke	11/26/11	*	37	2	7	.286	1	4	.250	1	2	.500	1	3	4	2.8	3	0	1	2	0	3	6	6.2
PENN	12/02/11	*	22	1	3	.333	0	2	.000	0	3	.000	0	4	4	3.0	1	0	0	1	0	2	2	5.6
at Creighton	12/04/11	*	30	1	4	.250	1	1	1.000	0	0	.000	1	1	2	2.9	2	0	4	4	0	6	3	5.3
MARQUETTE	12/07/11	*	23	4	4	1.000	3	3	1.000	0	0	.000	0	2	2	2.8	1	0	3	2	1	2	11	5.9
at Purdue	12/10/11	*	32	1	6	.167	0	4	.000	0	0	.000	0	2	2	2.7	2	0	2	1	0	4	2	5.5
KENTUCKY	12/18/11	*	37	2	10	.200	1	3	.333	1	2	.500	0	4	4	2.8	3	0	2	2	0	2	6	5.5
UCF	12/20/11	*	18	3	5	.600	1	2	.500	0	2	.000	1	0	1	2.7	0	0	3	0	0	1	7	5.7
LONGWOOD	12/28/11	*	17	1	6	.167	1	4	.250	0	0	.000	0	0	0	2.5	1	0	4	2	1	4	3	5.5
at Mercer	12/30/11	*	18	3	5	.600	1	3	.333	4	4	1.000	0	1	1	2.4	2	0	3	1	0	4	11	5.9
at Seton Hall	01/04/12	*	25	2	5	.400	1	4	.250	0	0	.000	0	5	5	2.5	2	0	3	1	0	2	5	5.8
CONNECTICUT	01/07/12	*	40	3	5	.600	1	2	.500	2	2	1.000	1	2	3	2.6	4	0	1	3	1	2	9	6.0
at Georgetown	01/10/12	*	34	1	4	.250	0	2	.000	0	0	.000	0	3	3	2.6	4	0	4	0	0	1	2	5.8
at Cincinnati	01/14/12	*	27	1	5	.200	0	3	.000	0	0	.000	0	3	3	2.6	2	0	0	1	0	0	2	5.6
PITTSBURGH	01/17/12	*	21	4	5	.800	2	3	.667	1	1	1.000	0	3	3	2.6	2	0	4	1	0	1	11	5.8
VILLANOVA	01/21/12	*	26	2	4	.500	0	1	.000	0	0	.000	0	2	2	2.6	0	0	3	2	0	1	4	5.8
TENNESSEE	01/23/12	*	28	0	4	.000	0	3	.000	1	2	.500	0	1	1	2.5	1	0	2	5	2	1	1	5.5
at St. John's	01/28/12	*	26	1	4	.250	0	2	.000	0	0	.000	0	3	3	2.5	3	0	3	3	0	1	2	5.4
at Rutgers	01/31/12	*	30	3	8	.375	1	5	.200	2	2	1.000	0	2	2	2.5	2	0	4	3	0	2	9	5.5
TOTAL		23	618	44	113	.389	21	66	.318	18	26	.692	6	52	58	2.5	43	0	54	42	5	52	127	5.5



McBride's Career Statistics (all games)

Min Avg FG FGA

604 26.3 104 202

11 20

37 74

48 94

25 1056 25.1 172 324

68 122

452 23.8

104 20.8

237 26.3

341 24.4

McBride's Career Statistics (BIG EAST games) GP GS Min Avg FG FGA

Pct

.557 4 17

.515 9

.531

Pct

.550 1 1

.500

.511 6

FG FGA

13 44

FG FGA

9

5 8

27

Pct FT FTA

.235 25

.333 54 62

.295 79

Pct FT FTA

1.000 5

.625

.667 32

27

Pct

.862

.871

.868

Pct

.833

.931

.914

29

91

6

29

35

Off

20

37

57

Off

5

15

20

Def Tot

43 63

80 117

123 180

Def Tot

12 17

40

52

55

72

Avg

3.3

5.1

4.3

Avg

18

29

20 16 1

1

0

0 26 28 11 106 11.8

9.6

13 134

3.4

6.1

5.1

GP GS

21

0

19 4

23

42

5

9 8

14 8

Year

2010-11

2011-12

TOTAL

Year

2010-11

2011-12

TOTAL



5-11 • Sophomore • Guard Erie, Pa. • Villa Maria Academy Nickname: K-Mac Major: Undeclared

As a Sophomore (2011-12): Ranks fourth on team (12th in BIG EAST) with .515 field goal percentage • also fourth on team in scoring (11.8 ppg.) • third in BIG EAST ir overall free throw percentage (.871) while ranking second in conference play (.931 piled up 15 points, four steals and seven boards against Akron
 had near-perfect shooting day (6-7 FG, 2-2 3FG, 2-2 FT) en route to 16 points against Indiana State came back from first-half foul trouble to chip in 13 points and two steals in Preseasor WNIT final at #1 Baylor • scored 12 points in Junkanoo Jam title game agains #7/6 Duke, including key offensive rebound and free throw in final minute as Irish completed school record-tying 18-point comeback win • pulled down a career-high nine rebounds (five offensive) in win over Penn • one point short (19) of matching he career-high mark vs. Marquette (8-9 FG, 1-1 3FG, 2-2 FT) • dropped 17 points in a home win over #8/7 Kentucky • went 5-for-6 from the field for 11 points with three assists and three steals to help the Irish defeat UCF • checked out with 11 points and three steals at Mercer • hit 6-of-7 shots from the field and totaled 14 points a Seton Hall • registered first career double-double with 10 points and career-high 12 rebounds in a home win over #2 Connecticut - also made game-tying layup with 20.2 seconds left in regulation and clinching basket with 1:01 left in overtime • scorec in double figures for the fifth straight time with 16 points and seven rebounds a #18/17 Georgetown • drained each of her six free throw attempts and pulled dowr game-high six rebounds in a home win over Villanova • scored 17 points (including nine of team's first 11 on 4-4 FG) while adding six rebounds and career-best five assists in 38 minutes vs. #7 Tennessee • snatched 11 caroms and scored eight points at St. John's • second double-double of the season came at #13/14 Rutgers (13 points, 10 rebounds).

k	- · ·			reer H	-		
ר)	Points						20 2/30/10)
, t							
•	Rebour	ids					12 (1/7/12)
ו							、 ,
t 1	Assists.						5 1/23/12)
'n				10.1	ormio	, 0000	1/20/12/
r	Field G						
a		vs	. Loyc	na ivia	rymo	uni (1.	2/30/10)
9	Field G		•				14
S t		VS	. Loyc	ola Ma	rymo	unt (1	2/30/10)
2	3-Point	Field	Goals				2 (twice)
n		la	ast vs.	. India	na St	ate (1	1/13/11)
k	3-Point	Field	Goal	Attem	ots		4
t 1							1/25/11)
3	Free Th	rows					7
è		10110.					1/10/12)
5	Eroo Th	row A	ttomn	te			7
3	Tiee III	IOW A	ttemp				
	Ctoolo						4
	Stears.						4 1/11/11)
	Disalia		_			- <i>(</i> £.,	e times)
	Бюске	1 21101					(1/7/12)
	Minutes	s Playe	ed				38 1/23/12)
	Double	-doub		Tidbit	-		2
	Double	-figure	scori	ing gai	mes		23
							1 3
	5-assist	t game	es				
	5-steal	games	S				
PF		Ast 29	TO 33	Blk 3	Stl	Pts	Avg 8.7
22 45		<u>29</u> 49	43	2	18 32	165 271	<u> </u>
67	0	78	76	5	50	436	10.4
PF	FO	Ast 6	TO 12	Blk 0	Stl 2	Pts 28	Avg
	0	0	16	0	~	<u> </u>	0.0

McBride's 201 [.]	1-12 Gam	ie-by	y-Gar	ne R	esults	5																		
Opponent	Date	GS	Min	FG	FGA	Pct	3FG	FGA	Pct	FT	FTA	Pct	Off	Def	Tot	Avg	PF	FO	Α	то	Blk	Stl	Pts	Avg
AKRON	11/11/11	*	23	6	11	.545	1	1	1.000	2	3	.667	4	3	7	7.0	2	0	1	2	0	4	15	15.0
INDIANA STATE	11/13/11	*	20	6	7	.857	2	2	1.000	2	2	1.000	1	0	1	4.0	2	0	2	2	0	2	16	15.5
HARTFORD	11/17/11	*	24	6	9	.667	0	1	.000	2	3	.667	2	5	7	5.0	0	0	3	2	0	0	14	15.0
at Baylor	11/20/11	*	27	6	13	.462	1	3	.333	0	0	.000	3	1	4	4.8	3	0	0	1	0	2	13	14.5
vs USC	11/25/11	*	32	2	10	.200	0	4	.000	2	2	1.000	0	5	5	4.8	3	0	2	0	0	0	6	12.8
vs Duke	11/26/11	*	33	4	9	.444	0	2	.000	4	5	.800	0	1	1	4.2	2	0	1	1	1	1	12	12.7
PENN	12/02/11	*	24	5	11	.455	0	0	.000	0	0	.000	5	4	9	4.9	4	0	3	3	0	2	10	12.3
at Creighton	12/04/11	*	27	3	11	.273	0	2	.000	3	3	1.000	0	2	2	4.5	1	0	2	1	0	0	9	11.9
MARQUETTE	12/07/11	*	20	8	9	.889	1	1	1.000	2	2	1.000	1	3	4	4.4	3	0	1	1	0	1	19	12.7
at Purdue	12/10/11	*	28	3	6	.500	0	1	.000	0	0	.000	1	3	4	4.4	4	0	3	3	0	1	6	12.0
KENTUCKY	12/18/11	*	35	7	10	.700	0	1	.000	3	4	.750	1	2	3	4.3	3	0	3	7	0	0	17	12.5
UCF	12/20/11	*	18	5	6	.833	0	0	.000	1	1	1.000	3	3	6	4.4	0	0	3	3	0	3	11	12.3
LONGWOOD	12/28/11	*	21	4	8	.500	0	1	.000	0	0	.000	2	4	6	4.5	0	0	1	0	0	2	8	12.0
at Mercer	12/30/11		17	3	5	.600	0	1	.000	5	7	.714	0	1	1	4.3	3	0	0	1	0	3	11	11.9
at Seton Hall	01/04/12	*	26	6	7	.857	1	1	1.000	1	1	1.000	0	2	2	4.1	2	0	3	4	0	1	14	12.1
CONNECTICUT	01/07/12		35	4	12	.333	0	2	.000	2	3	.667	2	10	12	4.6	2	0	4	3		3	10	11.9
at Georgetown	01/10/12	*	36	5	11	.455	0	0	.000	6	6	1.000	0	7	7	4.8	2	0	2	4	0	0	16	12.2
at Cincinnati	01/14/12	*	18	3	6	.500	0	0	.000	1	1	1.000	0	1	1	4.6	3	0	2	2	0	1	7	11.9
PITTSBURGH	01/17/12	*	15	5	7	.714		1	1.000	0	0	.000	1		2	4.4	0	0	0	0	0	1	11	11.8
VILLANOVA	01/21/12	*	21	1	7	.143	0	0	.000	6	6	1.000	4	2	6	4.5	4	0	2	0	0	1	8	11.7
TENNESSEE	01/23/12	*	38	7	12	.583	0	0	.000	3	3	1.000	0	6	6	4.6	0	0	5	1	0	1	17	11.9
at St. John's	01/28/12	*	33	2	9	.222	1	1	1.000	3	4	.750	3	8	11	4.9	1	0	2	1	0	1	8	11.7
at Rutgers	01/31/12	*	33	3	6	.500	1	2	.500	6	6	1.000	4	6	10	5.1	1	0	4	1	0	2	13	11.8
TOTAL		21	604	104	202	.515	9	27	.333	54	62	.871	37	80	117	5.1	45	0	49	43	2	32	271	11.8





MARR•KEE•SHUH WRIGHT 6-2 • Freshman • Forward Des Moines, Iowa • Des Moines East Nickname: Kish Major: First Year of Studies

2011-12 Honors: BIG EAST Freshman of the Week (Jan. 2)	Career Highs
2011-12 Honors: BIG EAST Freshman of the Week (Jan. 2) As a Freshman (2011-12): Debuted with 12 points (5-10 FG) and seven rebounds against Akron • first career double-double came against Indiana State with 14 points (6-9 FG) and game-high 11 rebounds while adding two blocks • snared game-high eight rebounds in Junkanoo Jam win over USC • sank 5-6 FT against Penn • blocked two shots during a home rout of Marquette • scored eight points and pulled down four rebounds vs. Longwood • scored a career-high (and game-best) 24 points on 10-of-12 shooting and collected four rebounds in 20 minutes of action at Mercer • named BIG EAST Freshman of the Week (Jan. 2) after averaging 16.0 points and 4.0 rebounds with a .542 FG% in two games that week • went 5-for-6 at the FT line during a road win over Seton Hall • six points and seven rebounds at Cincinnati • tallied 11 points and season highs of three steals and two assists in win over Pittsburgh.	Points 24 at Mercer (12/30/11) Rebounds 11 vs. Indiana State (11/13/11) Assists 2 (three times) last vs. Pittsburgh (1/17/12) Field Goals 10 at Mercer (12/30/11) Field Goal Attempts 12 (twice) last at Mercer (12/30/11) 3-Point Field Goals - 3-Point Field Goal Attempts - Free Throws 5 (twice) last at Seton Hall (1/4/12)
	Free Throw Attempts7 vs. Indiana State (11/13/11)
	Steals
	Blocked Shots2 (twice) vs. Marquette (12/7/11)
	Minutes Played29 vs. Indiana State (11/13/11)
	Tidbits Double-doubles 1 Double-figure scoring games
Wright's Career Statistics (all games) Year GP GS Min Avg FG FGA Pct FG FGA Pct FT FTA Pct Off Def Tot Avg P	F FO Ast TO Bik Sti Pts Avg
Year GP GS Min Avg FG FGA Pct FG FGA Pct FT FTA Pct Off Def Tot Avg P 2011-12 23 0 296 12.9 37 78 .474 0 0 .000 36 53 .679 27 43 70 3.0 23 TOTAL 23 0 296 12.9 37 78 .474 0 0 .000 36 53 .679 27 43 70 3.0 23	3 0 11 17 7 8 110 4.8
Wright's Career Statistics (BIG EAST games)	
Year GP GS Min Avg FG FGA Pct FG FGA Pct FT FTA Pct Off Def Tot Avg P 2011-12 9 0 92 10.2 9 17 .529 0 0 .000 12 14 .857 7 17 24 2.7 2 TOTAL 9 0 92 10.2 9 17 .529 0 0 .000 12 14 .857 7 17 24 2.7 2	2 0 5 6 2 5 30 3.3

Wright's 2011-	12 Game	-by-(Game	Re	sults																			
Opponent	Date	GS	Min	FG	FGA	Pct	3FG	FGA	Pct	FT	FTA	Pct	Off	Def	Tot	Avg	PF	FO	Α	то	Blk	Stl	Pts	Avg
AKRON	11/11/11		19	5	10	.500	0	0	.000	2	2	1.000	5	2	7	7.0	2	0	2	0	0	1	12	12.0
INDIANA STATE	11/13/11		29	6	9	.667	0	0	.000	2	7	.286	4	7	11	9.0	1	0	2	2	2	0	14	13.0
HARTFORD	11/17/11		22	1	6	.167	0	0	.000	4	6	.667	1	1	2	6.7	1	0	0	0	1	0	6	10.7
at Baylor	11/20/11		13	1	1	1.000	0	0	.000	2	2	1.000	0	0	0	5.0	2	0	1	0	1	1	4	9.0
vs USC	11/25/11		15	0	0	.000	0	0	.000	1	4	.250	3	5	8	5.6	2	0	0	3	0	0	1	7.4
<u>vs Duke</u>	11/26/11		12	0	2	.000	0	0	.000	0	1	.000	1	1	2	5.0	2	0	0	1	0	0	0	6.2
PENN	12/02/11		15	1	3	.333	0	0	.000	5	6	.833	1	1	2	4.6	2	0	0	0	0	0	7	6.3
at Creighton	12/04/11		16	1	2	.500	0	0	.000	2	2	1.000	0	4	4	4.5	4	0	0	2	0	0	4	6.0
MARQUETTE	12/07/11		17	1	3	.333	0	0	.000	4	4	1.000	1	2	3	4.3	0	0	2	0	2	1	6	6.0
at Purdue	12/10/11		4	0		.000	0	0	.000	0	0	.000	0	0	0	3.9	0	0	0	1	0	0	0	5.4
KENTUCKY	12/18/11		0	0	0	.000	0	0	.000	0	0	.000	0	0	0	3.5	0	0	0	0	0	0	0	4.9
UCF	12/20/11		15	0	3	.000	0	0	.000	0	0	.000	1	0	1	3.3	2	0	0	1	1	0	0	4.5
LONGWOOD	12/28/11		14	3	12	.250	0	0	.000	2	4	.500	4	0	4	3.4	0	0	0	0	0	0	8	4.8
at Mercer	12/30/11		20	10	12	.833	0	0	.000	4	5	.800	0	4	4	3.4	2	0	1	0	0	1	24	6.1
at Seton Hall	01/04/12		11	0	3	.000	0	0	.000	5	6	.833	1	1	2	3.3	1	0	1	3	0	0	5	6.1
CONNECTICUT	01/07/12		9	0	0	.000	0	0	.000	0	0	.000	0	3	3	3.3	0	0	0	1	0	0	0	5.7
at Georgetown	01/10/12		1	0	0	.000	0	0	.000	0	0	.000	0	0	0	3.1	0	0	0	0	0	0	0	5.4
at Cincinnati	01/14/12		14	2	3	.667	0	0	.000	2	2	1.000	3	4	7	3.3	0	0	0	0	0	1	6	5.4
PITTSBURGH	01/17/12		21	5	7	.714	0	0	.000	1	1	1.000	1	3	4	3.4	1	0	2	1	0	3	11	5.7
VILLANOVA	01/21/12		11	1	1	1.000	0	0	.000	0	1	.000	1	1	2	3.3	0	0	0	1	0	0	2	5.5
TENNESSEE	01/23/12		10	0	0	.000	0	0	.000	0	0	.000	0	1	1	3.2	1	0	0	1	0	0	0	5.2
at St. John's	01/28/12		1	0	0	.000	0	0	.000	0	0	.000	0	0	0	3.0	0	0	0	0	0	0	0	5.0
at Rutgers	01/31/12		7	0	0	.000	0	0	.000	0	0	.000	0	3	3	3.0	0	0	0	0	0	0	0	4.8
TOTAL		0	296	37	78	.474	0	0	.000	36	53	.679	27	43	70	3.0	23	0	11	17	7	8	110	4.8



Braker's Career Statistics (all games)

26 0

20 0

46 0

14 0

7 0 57 8.1

21 0

Year

2010-11

2011-12

TOTAL

Year

2010-11

2011-12

TOTAL

GP GS Min Avg FG FGA

149 5.7

177 8.9

326 7.1

GP GS Min Avg FG FGA

63 4.5

120 5.7

Braker's Career Statistics (BIG EAST games)

12 34

14 31

26 65

0

10 14

10 21

7

Pct FG FGA

0

FG FGA

0

.000 0 0

.353 0

.452 0 0

.400 0 0

Pct

.714 0 0

.476 0

Pct

.000 17

.000 34 44

.000 51

Pct

.000

.000 12

.000 17 29

FT FTA

FT FTA

5

36

80

13

16

Pct

.472

.773

.638

Pct

.385

.750

.586

Off

25

27

52

Off

8

7

15

Def Tot

Def Tot

31

30 57

61 113

12 20

8 15

20 35

56

Avg

2.2

2.9

2.5

Avg

1.4

2.1 11

1.7 23

0 2 8

0 4 12

3 2 32 4.6

6 7 37 1.8



ARIEL BREAK•ERR 6-1 • Sophomore • Forward Grosse Pointe Woods, Mich. Grosse Pointe North Nickname: Earl Major: Undeclared

As a Sophomore (2011-12): Finished with three points, five rebounds and two blocks against Indiana State • scored four points with four rebounds vs. Hartford • tossed in season-high six points in BIG EAST opener vs. Marquette • tied career high with four steals and four free throws made while grabbing seven rebounds in win over UCF • matched a career-high with three blocks and set a personal-best with nine rebounds vs. Longwood • had four points and eight rebounds at Mercer • scored seven points in seven minutes at Cincinnati • collected five points against Pittsburgh • went 4-for-4 from the charity stripe and matched a career-best with 10 points to help the Irish down visiting Villanova.

s	Delate			reer H	-	-	0 (turing)
n	Points.						0 (twice) 1/21/12)
ır ●							,
s	Rebour	lds					
s				vs. Lo	ngwu	000 (1.	2/28/11)
4 n	Assists.						ur times) 2/30/11)
	Field G	oals					4 (twice) 2/20/10)
	Field G	oal Att	empt				6 1/26/10)
	Three-F	Point F	ield G	ioals			
	Three-F	Point F	ield G	ioal At	temp	ots	
	Free Th	rows.					e times) 1/21/12)
	Free Th						8 (1/2/11)
	Steals.						4 (twice) 2/20/11)
	Blocked	d Shot					3 (twice) 2/28/11)
	Minutes						7 (twice) 1/13/11)
				Tidbit	s		
	Double		les				
							2
	-						
	5-block	game	es	•			
	5-steal	game	S				
PF		Ast	<u>TO</u>	Blk	Stl	Pts	Avg
<u>17</u> 16		<u>7</u> 7	9 20	<u>14</u> 9	<u>13</u> 10	41 62	<u>1.6</u> 3.1
33		14	29	23	23	103	2.2
PF		Ast	то	Blk	Stl	Pts	Avg
12	0	2	4	3	5	5	0.4

Braker's 2011-12 Game-by-Game Results																								
Opponent	Date	GS	Min	FG	FGA	Pct	3FG	FGA	Pct	FT	FTA	Pct	Off	Def	Tot	Avg	PF	FO	Α	то	Blk	Stl	Pts	Avg
AKRON	11/11/11		6	1	3	.333	0	0	.000	0	0	.000	1	1	2	2.0	1	0	0	1	0	2	2	2.0
INDIANA STATE	11/13/11		17	0	0	.000	0	0	.000	3	4	.750	2	3	5	3.5	0	0	0	1	2	0	3	2.5
HARTFORD	11/17/11		10	1	2	.500	0	0	.000	2	4	.500	1	3	4	3.7	1	0	2	0	0	0	4	3.0
vs USC	11/25/11		5	0	1	.000	0	0	.000	2	2	1.000	1	1	2	3.3	1	0	0	0	0	0	2	2.8
vs Duke	11/26/11		1	0	0	.000	0	0	.000	0	0	.000	0	0	0	2.6	0	0	0	0	0	0	0	2.2
PENN	12/02/11		10	0	3	.000	0	0	.000	3	4	.750	2	0	2	2.5	0	0	0	0	1	1	3	2.3
at Creighton	12/04/11		8	1	2	.500	0	0	.000	2	2	1.000	1	1	2	2.4	0	0	0	2	0	0	4	2.6
MARQUETTE	12/07/11		12	2	2	1.000	0	0	.000	2	4	.500	1	2	3	2.5	4	0	1	2	1	0	6	3.0
at Purdue	12/10/11		4	0	0	.000	0	0	.000	0	0	.000	0	0	0	2.2	0	0	0	0	0	0	0	2.7
KENTUCKY	12/18/11		0	0	0	.000	0	0	.000	0	0	.000	0	0	0	2.0	0	0	0	0	0	0	0	2.4
UCF	12/20/11		20	0	1	.000	0	0	.000	4	6	.667	4	3	7	2.5	1	0	1	4	0	4	4	2.5
LONGWOOD	12/28/11		16	1	3	.333	0	0	.000	2	2	1.000	4	5	9	3.0	0	0	0	1	3	0	4	2.7
at Mercer	12/30/11		18	0	1	.000	0	0	.000	4	4	1.000	3	5	8	3.4	1	0	2	2	0	1	4	2.8
at Seton Hall	01/04/12		9	1	1	1.000	0	0	.000	2	3	.667	0	2	2	3.3	2	0	0	1	0	0	4	2.9
at Cincinnati	01/14/12		7	2	3	.667	0	0	.000	3	4	.750	2	0	2	3.2	1	0	0	1	0	0	7	3.1
PITTSBURGH	01/17/12		12	2	4	.500	0	0	.000	1	1	1.000	1	1	2	3.1	1	0	1	0	0	1	5	3.3
VILLANOVA	01/21/12		11	3	4	.750	0	0	.000	4	4	1.000	3	2	5	3.2	2	0	0	2	2	1	10	3.6
TENNESSEE	01/23/12		5	0	1	.000	0	0	.000	0	0	.000	1	0	1	3.1	0	0	0	1	0	0	0	3.4
at St. John's	01/28/12		3	0	0	.000	0	0	.000	0	0	.000	0	0	0	2.9	1	0	0	0	0	0	0	3.3
TOTAL		0	174	14	31	.452	0	0	.000	34	44	.773	27	29	56	2.9	16	0	7	18	9	10	62	3.3



Head Coach Muffet McGraw

25th season at Notre Dame 578-212 (.732) 30th season overall 666-253 (.725) Saint Joseph's (Pa.) '77

"If we searched for an entire year, I don't think we would find anyone better suited for our program."

With those words, former Notre Dame athletics director **Gene Corrigan** announced the hiring of **Muffet McGraw** as the third head coach of the Fighting Irish women's basketball program on May 18, 1987. Corrigan may not have realized it at the time, but he also ushered in an era of unparalleled success in women's basketball at Notre Dame, brought to life on the shoulders of a 5-foot-6 dynamo who accepts nothing less than the very best from herself, her players and her program.

Ask anyone familiar with women's basketball about McGraw and her Notre Dame program and inevitably, you'll hear the same two words — consistency and excellence. And it's no wonder, when you consider what McGraw and the Fighting Irish have achieved in the past quarter-century:

- The 2001 NCAA Championship, defeating Purdue in the title game, 68-66. McGraw is one of only eight active Division I coaches to guide her team to a national title.
- Two trips in the NCAA Division I national championship game, adding a berth in the 2011 final against Texas A&M. McGraw is one of just seven active Division I coaches (and 11 all-time) with multiple appearances in the NCAA national championship game — and one of only four active Division I coaches with multiple title-game berths AND a national championship to her credit.
- Three trips to the NCAA Women's Final Four (1997, 2001 and 2011). McGraw is one of just nine active Division I coaches to lead her team to three Women's Final Four appearances.
- Nine NCAA Sweet 16 trips, all in the past 15 seasons (1997-2011). The Fighting Irish are one of only eight programs in the nation that can make that claim.
- Ranks ninth among active NCAA Division I coaches with 666 career wins (reaching the 600-win milestone on Jan. 19, 2010, at Louisville in her 839th game, at the time tying for 10th-fastest to 600 wins in Division I history) and 18th among active Division I coaches with a .724 all-time winning percentage.
- 22 seasons with 20-or-more victories, including 18 in the past 19 years (1993-2012). Notre Dame also has posted eight 25-win seasons and three 30-win campaigns in the past 15 years (1997-2011).
- 18 NCAA tournament appearances, including a current string of 16 consecutive NCAA tournament berths (the sixth-longest active run of consecutive appearances and 10th-longest streak at any time in NCAA tournament history). During this current streak (1996-2011), Notre Dame has won at least one NCAA postseason game 14 times.
- 81 wins over ranked opponents, including 69 in the past 14 seasons alone (1998-2012). In addition, 27 of those wins have come against top-10 opponents, including six against top-five teams and three against No. 1-ranked squads.
- 229 appearances in the Associated Press Top 25 poll (including an active school-record streak of 90 consecutive weeks in the AP poll). McGraw is 11th among active Division I coaches and 20th all-time in terms of AP poll appearances (through the Jan. 30, 2012 poll). Notre Dame also has spent 116 weeks ranked among the top 10 teams in the nation, all in the past 14 seasons (1997-2012).
- 13 top-four finishes in the BIG EAST Conference during Notre Dame's first 16 years in that league (1995-96 through 2010-11). The Fighting Irish also won a share of the 2001 BIG EAST regular-season title.
- 15 consecutive top-20 recruiting classes, dating back to the incoming class of 1997 (and including the incoming class of 2011, ranked as high as No. 9 in the nation). Notre Dame is one of just three programs in the nation that owns an active streak of that length.
- Third on the all-time wins list (regardless of sport) in the 125-year history of Fighting Irish athletics, trailing only former men's/women's fencing coach Michael DeCicco (774-80 combined record from 1962-95) and the late men's tennis/wrestling coach Tom Fallon (579-268-4 combined from 1957-87).
- Far and away the winningest basketball coach (men's or women's) in school history, with noted men's skipper **Digger Phelps** second on that list (393 wins).
- A perfect 100-percent graduation rate for all players entering the program since 1987 who have completed their athletic and academic eligibility at Notre Dame (a spotless 64-for-64 success rate, including two 2011-12 fifth-year players who earned their diplomas in May 2011). The Fighting Irish have posted a perfect 100-percent NCAA Graduation Success Rate (GSR) score in each of the past five years, and they are one of only four programs in the country to record a perfect GSR and play for the national title in the same season.

Add it all up and you have the framework for a Hall of Fame career. And, on June 11, 2011, that's exactly what McGraw became, as she officially was the first Notre Dame representative to be inducted into the Women's Basketball Hall of Fame, an accomplishment now immortalized with a banner hanging in Purcell Pavilion.

Still, with all of those accomplishments in hand, McGraw has shown no signs of slowing down any time soon. In July 2008, the veteran head coach signed a contract extension that will keep her patrolling the Irish sidelines through the 2014-15 campaign.

"For nearly 25 years, Muffet has led our program with integrity and passion, and, of course, to much success," said **Rev. John I. Jenkins, C.S.C.**, Notre Dame's president. "As we look forward to many more years together, I am confident that the excellence she has achieved on and off the court will continue."

Under McGraw's guidance, the past 17 seasons (1995-96 to 2011-12) have been the most successful in Notre Dame's history. Since joining the BIG EAST prior to that '95-96 season, the Fighting Irish have compiled an impressive 419-132 (.760) record, including a sparkling 210-63 (.769) regular-season mark in conference play, the second-best winning percentage in BIG EAST history. Notre Dame also has averaged nearly 25 victories per year during that span, with three 30-win seasons and eight 25-win campaigns to its credit. The Fighting Irish have won at least one NCAA Tournament game 14 times in the past 16 years, advancing to the Sweet 16 nine times (1997, 1998, 2000, 2001, 2003, 2004, 2008, 2010, 2011), the Final Four three times (1997, 2001 and 2011), the NCAA national championship twice (2001 and 2011) and winning the 2001 NCAA title.

Success for McGraw also has meant coaching great players. During her illustrious career, the Notre Dame skipper has coached 13 All-Americans, including 2001 consensus National Player of the Year **Ruth Riley**, and three Fighting Irish players who have returned in 2011-12 — guards **Skylar Diggins** and **Natalie Novosel**, and forward **Devereaux Peters**. McGraw also has worked with seven players who have been selected for USA Basketball National Teams, with those players going on to win a total of 12 medals (highlighted by Riley's gold with the '04 U.S. Olympic Team). In addition, McGraw has coached 24 players who have earned all-conference recognition a total of 51 times, including 18 first-team picks who have been chosen a total of 30 times, and has helped shape several other national award winners, namely two Frances Pomeroy Naismith award recipients (**Niele Ivey** in 2001, **Megan Duffy** in 2006) and 2002 United States Basketball Writers Association (USBWA) National Freshman of the Year **Jacqueline Batteast**.

Another sign of McGraw's success has been her ability to prepare her players for the next level. No less than 22 Notre Dame cagers have gone on to play professionally (domestically or overseas), including nine who either have been drafted or signed as free agents with WNBA teams. The past 11 seasons have seen the greatest influx of Fighting Irish talent into the WNBA, with seven Notre Dame players having been selected in the league's annual draft since 2001. Four of those players — Riley, Ivey, **Kelley Siemon** and **Ericka Haney** — were starters on the '01 NCAA championship team, and five of the recent Fighting Irish WNBA draftees (Riley, Ivey, Batteast, Duffy and **Charel Allen**) earned All-America status during their careers at Notre Dame.

Dedicated to helping grow and further the sport in any way possible, McGraw has groomed 13 of her former players and/or assistant coaches who currently are serving on basketball staffs at either the high school or college level. Of those 13 proteges, five presently are Division I head coaches — 1988 Notre Dame graduate **Sandy Botham** (Wisconsin-Milwaukee), 1997 Notre Dame graduate and the school's all-time leading scorer **Beth (Morgan) Cunningham** (Virginia Commonwealth), **Bill Fennelly** (lowa State), **Kevin McGuff** (Washington) and 1991 Notre Dame graduate **Coquese Washington** (Penn State). McGuff and Washington (along with current Fighting Irish associate coach **Carol Owens**) comprised McGraw's assistant coaching staff on Notre Dame's 2001 NCAA national championship squad, while McGuff and Owens also were on staff for the Fighting Irish during their run to the 1997 NCAA Women's Final Four.

A native of West Chester, Pa., McGraw earned her bachelor's degree in sociology from Saint Joseph's University (Pa.) in 1977. Following graduation, she coached for two seasons at Archbishop Carroll High School (50-3 record) in the Philadelphia suburb of Radnor, and two more at her alma mater as an assistant coach under **Jim Foster** (now the head coach at Ohio State). In 1982, McGraw was named head coach at Lehigh University, her teams finishing 88-41 (.683) during her five-year tenure.

McGraw and her husband, **Matt**, celebrated their 34th wedding anniversary in 2011 and make their home in Granger, Ind. They are the proud parents of 21-yearold son **Murphy**, who now is in his senior year at Indiana University.