

Notre Dame 2007-08 Men's Basketball

Notre Dame (7-2, 0-0 BIG EAST)

San Francisco (4-7, 0-0 WCC)

Saturday, December 22, 2007 • 4:00 p.m. (EST) Joyce Center (11,418) • Notre Dame, Ind.

U.S. VIRGIN ISLANDS PARADISE JAM -

2007-08 Schedule

ST. AMBROSE (IA) - Exhibition

LONG ISLAND

ST. EDWARD'S (TX) - Exhibition

University of Virgin Islands - 5th place

(UVI	Sports and Fitness Center - Charlot	te Amalie, St. Thomas)
16	Monmouth	W, 76-33
18	Baylor	L, 64-68
19	Georgia Tech	L ,69-70
24	YOUNGSTOWN STATE	W, 87-57
26	COLGATE	W, 94-63

NOVEMBER

12

DECE	DECEMBER									
1	EASTERN MICHIGAN	W, 76-65								
4	Kansas State! (ESPN)	W, 68-59								
8	NORTHERN ILLINOIS	W, 108-62								
22	SAN FRANCISCO	4:00 p.m. (EST)								
29	BROWN	7:00 p.m. (EST)								
31	NORTH FLORIDA	1:00 p.m. (EST)								

JANUARY

3	WEST VIRGINIA* (ESPN2)	7:00 p.m. (EST)
5	CONNECTICUT* (ESPN)	9:00 p.m. (EST)
12	at Marguette*	2:00 p.m. (EST)
15	CINCINNATI* (ESPNU)	7:00 p.m. (EST)
19	at Georgetown*	12:00 p.m. (EST)
26	at Villanova*	12:00 p.m. (EST)
31	PROVIDENCE* (ESPN/ESPN2)	7:00 p.m. (EST)

FEBRUARY

2	DEPAUL* (ESPNC)	6:00 p.m. (EST)
6	at Seton Hall*	7:30 p.m. (EST)
9	MARQUETTE* (ESPN)	12:00 p.m. (EST)
13	at Connecticut* (ESPNU)	7:00 p.m. (EST)
17	at Rutgers*	12:00 p.m. (EST)
21	PITTSBURGH* (ESPN/ESPN2)	7:00 p.m. (EST)
24	SYRACUSE* (CBS)	2:00 p.m. (EST)
28	at Louisville* (ESPN/ESPN2)	7:00 p.m. (EST)

MARCH

at DEPAUL*	1:00 p.m. (EST)
ST. JOHN'S*	7:30 p.m. (EST)
at USF* (ESPN360)	7:00 p.m. (EST)
BIG EAST Championship	Madison Square Garden
	(New York, NY)
NCAA Championship - First	and Second Rounds
NCAA Championship - Req	
	ST. JOHN'S* at USF* (ESPN360) BIG EAST Championship NCAA Championship - First

APRIL		
5	NCAA Final Four - Semifinals	Alamo Dome
		(San Antonio, TX)
7	NCAA Championship - Final	

! - Jimmy V Classic (Madison Square Garden)

* - BIG EAST Conference game

() - indicates Associated Press and ESPN/USA Today poll rankings at time of game

MEDIA INFORMATION

Television: None

W. 109-53

W, 71-56

W, 82-50

Radio: Jack Nolan (play-by-play analyst) LaPhonso Ellis (color analyst)

Notre Dame Sports Properties originates the Notre Dame Radio Network which includes: WLS 890 AM in Chicago, III. (Chicagoland area and Midwest); WZOW 97.7 FM and 102.3 FM in South Bend, Ind.; ESPN 950 AM in Indianapolis, Ind.; WLYV 1450 AM in Fort Wayne, Ind. and Northeast, Ind.; WLUV 96.7 AM in Rockford and DeKalb, Ill., and Beloit and Janesville, Wis.; WLUV 1520 AM in Rockford and DeKalb, Ill., and Beloit and Janesville, Wis.; WEFM 95.9 FM in Michigan City and Gary, Ind.; ESPN (WRSW) 1480 AM in Warsaw, Ind.; WAMW 107.9 FM and 1580 AM in Washington, Ind., Sirius Satellite Radio Channel 159 and www.und.com.

Real-Time Stats: Live in-game statistics are available for all home games, via the Notre Dame athletic website (www.und.com).

Notre Dame vs. San Francisco

- Notre Dame returns from a two-week hiatus and final exams when it faces San Francisco in the first meeting between the two schools since November of 1989 and the 12th overall in the series. Coach Mike's Brey's squad is riding a five-game win streak and is playing its second of six consecutive home games.
- Saturday's matchup will be the first game for the Irish since their 108-62 victory over Northern Illinois on December 8.
- Notre Dame looks to extend its school record 25-game Joyce Center home win streak. After tying the school record of 24 straight victories against Eastern Michigan, the Irish broke the 30-plus year record with its win over Northern Illinois. The Irish have not lost at the Joyce Center since February 25, 2006 with an 80-72 loss to Marquette.
- Following the matchup with the Dons, Notre Dame will be off a week before closing out the month of December and its non-conference schedule with home games against Brown (December 29) and North Florida (December 31).
- The Irish open up BIG EAST play with home games against West Virginia (January 3) and Connecticut (January 5).
- Notre Dame's first BIG EAST road test will be on Saturday, January 12 when it travels to Milwaukee, Wis., to face Marguette.

Series Record vs. San Francisco

• The Irish and Dons are meeting for the 12th time and first since November 28, 1989 when Notre Dame earned an 84-64 victory. The Irish lead the series 6-5 and have won all six matchups between the two schools at the Joyce Center. The first meeting between the two schools took place more than 30 years ago on March 5, 1977 which resulted in a 93-82 Irish victory as the Irish handed top-ranked





San Francisco Series Record Notre Dame leads 6-5

Home: 6-0, Away: 0-1, Neutral: 0-4

Date	Site	Result	Score
3-5-77	Notre Dame, IN	W	93-82
1-10-78	Oakland, CA	L	70-79
1-18-79	Notre Dame, IN	W	88-69
1-8-80	Oakland, CA	L	59-67
2-11-80	Notre Dame, IN	W	78-66
1-13-81	Oakland, CA (ot)	L	63-66
1-21-81	Notre Dame, IN	W	80-75
1-12-82	Oakland, CA	L	55-57
2-2-82	Notre Dame, IN	W	75-66
1-7-89	San Francisco, CA	L	75-79
11-28-89	Notre Dame, IN	W	84-64

Scoring	Total	<u>Average</u>
Notre Dame	820	74.5
San Francisco	770	70.0

Current Streak: Notre Dame, 1 game

Brey vs. San Francisco: -

ND Biggest Win: 20 (84-64 on 11-28-89) San Francisco Biggest Win: 9 (79-70 on 1-10-78) ND Biggest Win Streak: 1 on six occasions

San Francisco Biggest Win Streak: 1 on five occasions

San Francisco, who came into the game undefeated at 29-0, its first loss. In an unprecedented move by NBC Sports, the Notre Dame student body was named the game's MVP. In an ironic twist in the series, Notre Dame has won all six of its homes when it has played the Dons, while San Francisco has been victorious each time the teams have either met in Oakland, Calif., or San Francisco, Calif. No team has won two consecutive games in the series. Notre Dame's last loss was on January 7, 1989 at San Francisco as the Dons took a 79-74 victory.

Irish vs. West Coast Conference

• Irish teams are 19-6 (.760) all-time versus teams from the West Coast Conference. Notre Dame has played San Francisco more than any other West Coast Conference school.

Now That's Something To Talk About

• Notre Dame's current record-setting 25-game home win streak current spans three seasons — the final two games played during the 2005-06 campaign, the entire 2006-07 season and five games in 2007-08. Here's a look at the dominance of the Irish during its present win streak:

	Notre Dame	<u>Opponents</u>
FG Percentage	720-1456 (.495)	578-1482 (.390)
3-FG Percentage	223-541 (.412)	158-466 (.339)
Points/Avg.	2,123 (84.9 ppg.)	1,579 (63.2 ppg.)
Margin of Victory	+544 points (+21.8)	

Notes: Notre Dame has shot .500 or better in 14 of 25 games

Notre Dame opponents have shot .500 or better in 3 of 25 games

19 wins by 10-plus points 11 win by 20-plus points 7 wins by 30-plus points 5 wins by 40-plus points 1 win by 50-plus points



TONIGHT'S PROBABLE STARTING LINEUP

2007-08 Statistics

No.	Player	Pos	Ht.	Wt.	Yr.	PPG.	RPG	Notes
31	Rob Kurz	F	6-9	232	Sr.	13.3	6.8	Third-leading scorer and second-leading rebounder
44	Luke Harnagody	F	6-8	251	Jr.	17.1	9.2	Leads team in scoring, rebounding and double-doubles
2	Tory Jackson	G	5-11	193	So.	6.6	3.7	Suffered sprained elbow in last outing versus Northern Illinois
23	Kyle McAlarney	G	6-0	196	Jr.	14.9	2.4	Has socred in double figures in a career-best five straight games
42	Ryan Ayers	G/F	6-8	210	Jr.	8.4	3.2	Fourth-leading scorer and netted double figures in three games

OFF THE BENCH

2007-08 Statistics

No.	Player	Pos	Ht.	Wt.	Yr.	PPG.	RPG	Notes
1	Tyrone Nash	G	6-8	220	Fr	1.8	2.8	Has played in four games
5	Tom Kopko	G	6-2	180	Fr.	1.7	0.7	First year walk-on
13	Ty Proffitt	G	6-4	206	Fr.	1.7	0.7	Missed the first four games with a groin injury
20	Jonathan Peoples	G	6-3	215	So.	3.9	1.9	Has played in all nine games and averaging 15.9 minutes per game
21	Tim Abromaitis	F	6-8	224	Fr.	2.4	1.2	Career-high seven points vs. Nothern Illinois
33	Zach Hillesland	F	6-9	233	Jr.	6.4	5.8	Has grabbed five or more rebounds in all nine games
34	Carleton Scott	F	6-7	198	Fr.			Has not played in a game this season
40	Luke Zeller	F/C	6-10	239	Jr.	5.9	2.7	Matched career-high with 14 points versus Colgate
41	Tim Andree	F	6-8	210	So.	1.3	1.0	Second-year walk-on; Father Tim played basketball at ND (1979-83)



2007-08 BIG EAST Preseason Coaches' Poll

	Pts.
1. Georgetown (8)	217
Louisville (8)	217
3. Marquette	191
4. Pittsburgh	170
5. Syracuse	153
6. Connecticut	149
7. Villanova	143
8. Providence	141
9. NOTRE DAME	122
10. West Virgnia	112
11. DePaul	79
12. Cincinnati	62
13. Seton Hall	56
14. St. John's	52
15. Rutgers	32
16. USF	23

First-place votes in parentheses



2007-08 Preseason All-BIG EAST Team

*Roy Hibbert, Georgetown
Jeff Adrien, Connecticut
Jonathan Wallace, Georgetown
David Padgett, Louisville
Terrence Williams, Louisville
Dominic James, Marquette
Jerel McNeal, Marquette
Geoff McDermott, Providence
Kentrell Gransberry, USF
Eric Devendorf, Syracuse
*Scottie Reynolds, Villanova
*unanimous

2007-08 Preseason All-BIG EAST Honorable Mention

Edgar Sosa, Louisville Levance Fields, Pittsburgh

2007-08 BIG EAST Player of the Year

Roy Hibbert, Georgetown

2006-07 Preseason BIG EAST Co-Rookies of the Year

Donte Green, Syracuse Jonny Flynn, Syracuse

Hot Stuff

• Since returning from the three games in the Virgin Islands where Notre Dame shot 33.9 percent against Baylor and 40.7 percent versus Georgia Tech in its final two games, Notre Dame has shot 155-302 (.513) from the field and 49-105 (.467) from three-point range. Against Northern Illinois two weeks ago, the Irish connected on a season-best 62. percent (36-58) from the field and a season-high 56.0 percent (14-25) from three-point range.

Valuing The Basketball

• In its two wins over Colgate and Eastern Michigan, Notre Dame committed just eight and nine turnovers, respectively, marking the first time this season that the Irish had fewer than 10 turnovers in back-to-back contests. Two of the strengths of Notre Dame basketball teams under head coach Mike Brey have been distributing and taking care of the basketball. The Irish are averaging 19.7 assists per game and 12.7 turnovers for a 1.5 assists-to-turnover ratio.

Record-Setting Home Performance

• Notre Dame put an exclamation point on its record-setting 25th consecutive win at the Joyce Center on December 8. In the 108-62 win over Northern Illinois, the 108 points were the most points scored by the Irish under head coach Mike Brey in a regulation games (ND scored 116 vs. Georgetown in a four overtime contest in 2002), while the 46-point margin of victory was the third-largest during the Brey era. In addition, Notre Dame shot a blistering 72.0 percent from the field in the first half which marked the best shooting performance by an Irish team in the first half under Brey. The Irish also owned a 52-27 advantage on the boards.

McAlarney Shines On The Big Stage

• Staten Island native **Kyle McAlarney** made his return to New York City and Madison Square Garden a happy one on December 4 as he led his Irish to a 68-59 victory over Kansas State. McAlarney finished with 18 points in the contest on 6-13 shooting from the field (2-5 from three-point range). He scored 14 points in the second, including nine straight in the final 2:10 of the contest. McAlarney nailed a three-pointer with 1:30 to play and converted four key free throws down the stretch.

Unstoppable Luke

• Luke Harangody leads the Irish in scoring and rebounding averaging 17.1 points and 9.2 rebounds. Harangody had a career outing in Notre Dame's 87-75 win against Youngstown State as he netted a personal best 25 points and grabbed 13 rebounds. Harangody was 12-17 from the field in addition to dishing off four assists in 27 minutes. In the last seven games, the 6-8 forward has been averaging 18.7 points and 10.3 boards. Harangody netted 20-plus points in three consecutive outings for the first time in his career against Baylor (22 points), Georgia Tech (22 points) and Youngstown State (25 points) and had back-to-back double-doubles for the first time in his career versus Yellow Jackets (22 points, 11 rebounds) and the Penguins. In the win over Eastern Michigan, he finished with 18 points and seven rebounds and then recorded his third double-double of the season with 19 points and a career-high 14 boards versus Kansas State. Harangody notched his fourth double-double in six games in the win over Northern Illinois as he finished with 14 points and 12 rebounds.

Twenty Something

• Luke Harangody's string of three consecutive games with 20-plus points ended against Colgate when he finished with 11 points and seven rebounds in 19 minutes of action. Prior to that game, he had registered 20-plus points in three consecutive games — Baylor (22), Georgia Tech (22) and Youngstown State (25) for the first time in his career.



2007-08 Notre Dame Men's Basketball Teleconferences

10:00 a.m. (EST) Phone Number: (317) 263-8800 Passcode: 401575

Thursday, December 27, 2007 Wednesday, January 2, 2008 Thursday, January 10, 2008 Thursday, January 24, 2008 Tuesday, January 29, 2008 Thursday, February 7, 2008 Wednesday, February 20, 2008 Tuesday, February 26, 2008 Tuesday, March 4, 2008

2007-08 BIG EAST Teleconferences

Call: (913) 381-5533

Jan. 10, Jan. 24, Feb. 7 and Feb. 21 11:00 a.m. Tom Crean (Marquette) 11:08 a.m. **Bob Huggins** (West Virginia) 11:16 a.m. Stan Heath (South Florida) 11:24 a.m. Jim Clahoun (Connecticut) 11:32 a.m. Norm Roberts (St. John's) 11:40 a.m. Tim Welch (Providence) 11:48 a.m. Bobby Gonzalez

11:56 a.m. Rick Pitino (Louisville)

(Seton Hall)

Jan. 17, Jan. 31, Feb. 14 and Feb. 28 11:00 a.m. Jay Wright (Villanova) 11:08 a.m. Mike Brey (Notre Dame) 11:16 a.m. Jerry Wainwright (DePaul) 11:24 a.m. John Thompson, III (Georgetown) 11:32 a.m. Mick Cronin (Cincinnati) 11:40 a.m. Jamie Dixon (Cincinnati) 11:48 a.m. Jim Boeheim (Syracuse)

Fred Hill (Rutgers)

11:56 a.m.

- **Kyle McAlarney** also had a three-game 20-plus point outing streak of his own that came to end against Kansas State. McAlarney registered his first 20-point outing of the season against Youngstown State when he tallied 23 points (a then career best). He followed that up with another career-high outing for the second time in as many games when tallied 25 points versus Colgate. In the Eastern Michigan outing, McAlarney led the Irish for the second straight game with a 21-point outing.
- The last Irish player to score 20-plus points in three consecutive outings was Russell Carter during the 2006-07 campaign when he netted 27 against Alabama, 21 versus Elon and 28 against Portland.
- The last Irish player to net 20-plus points in four consecutive outings was Chris Thomas in 2003-04 (his junior year) versus Pittsburgh (23 points), Connecticut (31 points), Seton Hall (26 points) and Syracuse (25 points).

McAlarney Finds The Range

• Since returning from St. Thomas, USVI, no Irish player is playing better than **Kyle McAlarney**. In the last five games, the Irish junior guard is averaging 20.8 points (104 points) and 3.0 assists. He has shot 34-58 (.586) percent from the field and 24-41 (.585) from three-point range. In back-to-back wins over Youngstown State and Colgate, McAlarney recorded back-to-back career-highs. In the 87-75 victory over the Penguins, he connected on 6-13 shots from the field and was 5-10 from three-points en route to a then personal best 23-point performance. He followed that up with a career-high 25-point effort against Colgate in the 94-63 win as he connected on 8-12 shots from the field and was 7-10 from three-point range and then was 8-10 from the field and 5-7 from beyond the stripe in the victory over Eastern Michigan and connected on 6-10 from the field and 5-9 from beyond the arc against Northern Illinois. His current five-game double-figure scoring streak is the longest of his career.

McAlarney was just 9-31 (.290) from the field and 5-17 (.294) from three-point range in Notre Dame's three games at the Paradise Jam.

One Is A Lonely Number

• **Rob Kurz** is the lone senior among the 14 players on this year's Irish roster. The last time Notre Dame had only one senior on the roster was during the 1983-84 when Cecil Rucker was the only senior member of that team that consisted of four juniors, five sophomores and three freshmen. The 1988-89 Irish squad featured no seniors on that team and was comprised of five juniors, two sophomores and five freshmen.

Elite Company

• Notre Dame joined an elite group last year when it registered its 1,600th win against Providence on February 15, 2007. In its 103rd season, Notre Dame has 1,612 victories. Only 12 other schools have reached the mark: Kentucky, North Carolina, Kansas, Duke, Syracuse, Temple, St. John's, Pennsylvania, Indiana, Utah and UCLA.

Eight Straight Postseason Appearances

• Notre Dame's appearance in last year's NCAA tournament field marks the fourth NCAA berth for the Irish in seven years. Since 2000, Notre Dame has appeared in either the NCAA or NIT tournaments each of the last eight years. The Irish played in the 2000 NIT and then earned consecutive NCAA tournament berths — 2001, '02, '03 — followed by NIT appearances in '04, '05 and '06. This current postseason streak matches the longest stretch since making eight straight from 1983-90 (NIT in 1983 and '84 and NCAA from 1985-90).

Four 20-Win Seasons Under His Belt

• Notre Dame's 24-8 campaign a year ago marked the fourth time in seven seasons under head coach Mike Brey that the Irish won 20-plus games. The 24 wins also equaled





Notre Dame's Records in 2007-08 when ...

DI 1.111 1 0 1	- ^
Played at the Joyce Center	
Played on the road	0-0
BIG EAST Conference record (all games)	
Non-Conference record	
Leading at halftime	
Trailing at halftime	
Tied at halftime	
Playing an overtime game	
Shoots .500 or better	
Shoots .500 or less	
Opponent shoots .500 or less	
Shoots better than opponent	
Shoots worse than opponent	
Shoots same as opponent	
Makes more free throws than opponent	
Makes less free throws than opponent	
Same number of free throws	
Outrebounds opponents	
Outrebounded by opponents	
Same number of rebounds	
Has more turnovers than opponent	
Has fewer turnovers than opponent	
Had same number of turnovers	
Bench outscores opponent's bench	
Outscored by opponent's bench	
Bench points are the same	
Plays a ranked opponent	
Makes 10 or more three-pointers	
No Notre Dame player fouls out	7-2
One Notre Dame player fouls out	
Two or more Notre Dame players foul out	0-0
	0-0 7-2
Two or more Notre Dame players foul out	0-0 7-2 0-0
Two or more Notre Dame players foul out	0-0 7-2 0-0 0-0 0-0
Two or more Notre Dame players foul out	0-0 7-2 0-0 0-0 0-0
Two or more Notre Dame players foul out	0-0 7-2 0-0 0-0 0-0 1-2
Two or more Notre Dame players foul out	0-0 7-2 0-0 0-0 0-0 1-2 0-2
Two or more Notre Dame players foul out	0-0 7-2 0-0 0-0 0-0 1-2 0-2 4-2
Two or more Notre Dame players foul out	0-0 7-2 0-0 0-0 1-2 0-2 4-2 3-0 0-0
Two or more Notre Dame players foul out	0-0 7-2 0-0 0-0 0-0 1-2 0-2 4-2 3-0 0-0
Two or more Notre Dame players foul out	0-0 7-2 0-0 0-0 0-0 1-2 0-2 4-2 3-0 0-0 0-0
Two or more Notre Dame players foul out	0-0 7-2 0-0 0-0 0-0 1-2 0-2 4-2 3-0 0-0 0-0 0-0
Two or more Notre Dame players foul out	0-0 7-2 0-0 0-0 1-2 0-2 4-2 3-0 0-0 0-0 0-0 7-2
Two or more Notre Dame players foul out	0-0 7-2 0-0 0-0 1-2 0-2 4-2 3-0 0-0 0-0 0-0 7-2 0-1
Two or more Notre Dame players foul out	0-0 7-2 0-0 0-0 1-2 0-2 4-2 3-0 0-0 0-0 0-0 7-2 0-1 2-1
Two or more Notre Dame players foul out	0-0 7-2 0-0 0-0 1-2 0-2 4-2 3-0 0-0 0-0 7-2 0-1 2-1 1-0
Two or more Notre Dame players foul out	0-0 7-2 0-0 0-0 1-2 0-2 4-2 3-0 0-0 0-0 0-0 7-2 0-1 2-1 1-0 0-0
Two or more Notre Dame players foul out	0-0 7-2 0-0 0-0 1-2 0-2 4-2 3-0 0-0 0-0 0-0 7-2 0-1 2-1 1-0 0-0
Two or more Notre Dame players foul out	0-0 7-2 0-0 0-0 1-2 0-2 4-2 3-0 0-0 0-0 0-0 7-2 0-1 1-0 0-0 1-0
Two or more Notre Dame players foul out	0-0 7-2 0-0 0-0 1-2 0-2 4-2 3-0 0-0 0-0 0-0 7-2 0-1 1-0 0-0 1-0 3-0
Two or more Notre Dame players foul out	0-0 7-2 0-0 0-0 0-0 1-2 0-2 4-2 3-0 0-0 0-0 0-0 7-2 1-0 0-0 1-0 3-0 0-0
Two or more Notre Dame players foul out	0-0 7-2 0-0 0-0 0-0 1-2 0-2 4-2 3-0 0-0 0-0 0-0 7-2 0-1 1-0 0-0 0-0 0-0 0-0 0-0 0-0
Two or more Notre Dame players foul out	0-0 7-2 0-0 0-0 1-2 0-2 4-2 3-0 0-0 0-0 0-0 7-2 0-1 1-0 0-0 1-0 3-0 0-2 0-2
Two or more Notre Dame players foul out	0-0 7-2 0-0 0-0 0-0 1-2 0-2 4-2 3-0 0-0 0-0 7-2 0-1 1-0 0-0 0-0 1-0 3-0 0-2 0-2 0-2 4-0
Two or more Notre Dame players foul out	0-0 7-2 0-0 0-0 0-0 1-2 0-2 4-2 3-0 0-0 0-0 0-0 7-2 0-1 1-0 0-0 0-0 1-0 0-0 0-0 0-0 0-0 0-0
Two or more Notre Dame players foul out	0-0 7-2 0-0 0-0 1-2 0-2 4-2 3-0 0-0 0-0 7-2 0-1 1-0 0-0 0-0 1-0 3-0 0-0 2-0 4-0 3-2 0-0
Two or more Notre Dame players foul out	0-0 7-2 0-0 0-0 0-0 1-2 4-2 3-0 0-0 0-0 0-0 7-2 0-1 1-0 0-0 0-0 1-0 3-0 0-0 2-0 4-0 3-2 0-0
Two or more Notre Dame players foul out	0-0 7-2 0-0 0-0 0-0 1-2 1-2 3-0 0-0 0-0 0-0 7-2 0-1 1-0 0-0 1-0 3-0 0-0 2-0 4-0 3-2 0-0 1-2
Two or more Notre Dame players foul out	0-0 7-2 0-0 0-0 0-0 1-2 1-2 3-0 0-0 0-0 0-0 7-2 0-1 1-0 0-0 1-0 3-0 0-0 2-0 4-0 3-2 0-0 1-2 2-1

the most for Notre Dame during the Brey era. Notre Dame's 20-win campaigns under Brey have been in 2000-01 (20-10), 2001-02 (22-11) and 2002-03 (24-10). In the 102-year history of the program, Notre Dame teams have won 20 or more games on 31 occasions.

"D" The Key Against Monmouth

• En route to its 76-33 victory over Monmouth on November 16, Notre Dame held the Hawks without a point in the final 10:31 of the contest and outscored Monmouth 23-0 down the stretch. In fact, the Irish held the Hawks to just eight points in the second half and just 11 points overall in the final 24:52 of the contest. Notre Dame also limited Monmouth to just nine field goal attempts (all misses) in the final 8:17 of the game.

Monmouth Notables

- The 33 points allowed by Notre Dame were the fewest ever under head coach Mike Brey and the eight points in the second half were the fewest ever by an Irish team in a half since the inception of the three-point shot.
- The 33 points allowed were also the fewest given up by a Notre Dame team since January 4, 1950 in a 54-33 win at home against Butler. It also marked the fewest points scored by an Irish opponent in a road or neutral site game since Kentucky's 34-28 win over the Irish on December 29, 1981 in Louisville, Ky.
- The 43-point margin of victory was the matched the seventh-highest for an Irish team under Mike Brev.

Defense Shines In First Two Games ...

• While offense has always been a staple under head coach Mike Brey, Notre Dame's defense keyed Notre Dame's first two wins. The Irish allowed just 41.5 points per game and held opponents to 27.2 percent shooting from the field and 20.5 percent from three-point range. Notre Dame owned a +19.5 advantage on the boards and outscored its first two opponents a combined 82-35 in the second half.

But Defense Struggles Against Baylor And Georgia Tech

• In Notre Dame's last two outings, which resulted in losses to Baylor and Georgia Tech, the Irish allowed 138 points (69.0 ppg.) and allowed the Bears and Yellow Jackets to shoot a combined 51-115 (.443) from the field and 18-39 (.462) from three-point range. The Irish also were outrebounded in both contests.

Irish Offense Struggled Against Bears and Yellow Jackets

- Notre Dame struggled on offense in its two losses versus Baylor and Georgia Tech. Against the Yellow Jackets, the Irish were just 20-59 from the field (.339) and connected on just 7-19 (.368) from three-point range. In the second half, Notre Dame was only 8-28 from the field (.286).
- In the loss to Georgia Tech, the Irish hit on 40.7 percent of its shots (22-54) and were only 5-16 (.313) from three-point range.
- Notre Dame averaged just 12.0 assists in the two games and turned the ball over 29 times (14.5).

Lost Leads Down The Stretch

- In its first two wins of the season, Notre Dame never trailed in either contest. In fact, the Irish have only trailed 7:04 of a possible 360 minutes this season.
- Against Baylor, the Irish led by as many as 14 points in the first half after jumping out to a 8-0 lead. The Bears took their first lead (61-60) of the contest with 3:15 remaining in the contest. It also marked the first time Notre Dame had trailed in a game all season long. The Irish regained the lead briefly at 62-61 with 1:33 left on the clock



Miscellaneous Irish Stats...

Career Games In Double Figures: Rob Kurz 33 Luke Harangody 36 Kyle McAlamey 17 Tory Jackson 12 Zach Hillesland 7 Luke Zeller 6 Ryan Ayers 2	7176
Career Games With 20-Plus Points: Luke Harangody 6 Rob Kurz 7 Kyle McAlarney 2 Tory Jackson 2	1
Career Games With 10-Plus Rebounds: Rob Kurz)
Career Games With 10-Plus Assists: Tory Jackson	1
Career Double-Doubles: Rob Kurz)
Number of Career Games Led Irish In Rob Kurz Scoring	1
Luke Zeller Rebounds)
Kyle McAlarney Assists 18 Scoring 5 Steals 6	5
Ryan Ayers Steals	5
Zach Hillesland Rebounds 5 Blocks 6 Steals 5 Assists 5	3
Luke Harangody 8 Scoring 8 Rebounds 16 Steals 7 Blocks 7 Steals 2	7 7
Tory Jackson Assists 24 Steals 21 Rebounds 2	1
Jonathan Peoples Steals	
Tyrone Nash Steals	
Tim Abromaitis Blocks	1

before the Bears closed the game with a 7-2 run to close the game.

- In the loss to Georgia Tech, the Yellow Jackets grabbed a four-point lead early on, but Notre Dame's basket at the 16:54 mark would give the Irish the advantage until the final two seconds of the contest. The Yellow Jackets trailed by nine (62-53) with 5:11 to play before outscoring Notre Dame 17-7 down the stretch.
- In Notre Dame's win over Youngstown State, the Irish led by 25 with 11:41 left in the game, but were outscored 31-18 in the final 11-plus minutes of the contest before holding on for the 87-75 victory.

Quietly Goes About His Business

• Perhaps no player in the Irish lineup is as steady as **Rob Kurz**. The senior forward is the team's third-leading scorer and second-leading rebounder and has scored in double figures in all but three contests. He has recorded two double-doubles and had a season-high 20-point performance against Colgate on 7-10 shooting from the field. In addition, he grabbed 10 boards. Kurz is shooting 52.9 percent (37-70) from the field and 50.0 (9-18) from three-point range.

Gody A Force

• Nine games into the 2007-08 campaign, **Luke Harangody** is averaging a team-leading 17.1 points and 9.2 rebounds (both career bests). He has scored in double figures in eight of nine contests. He also is shooting 56.4 percent (66-117) from the field. Harangody recorded his first double-double of the season against the Yellow Jackets when he finished with 22 points and 11 rebounds and then followed that up with 25 points and 13 rebounds against Youngstown State. He registered his third double-double of the season against Kansas State as he finished with 19 points and a personal best 14 boards and finished with 14 points and 12 boards versus Northern Illinois.

Zach Attack Off The Bench

• As he was a year ago, junior forward **Zach Hillesland** has been a spark for the Irish off the bench. He is averaging 6.4 points and 5.8 rebounds and has scored in double figures in two games and grabbed five or more rebounds in all nine contests. He recorded back-to-back double-figure scoring outings for the first time in his career against Georgia Tech (12 points) and Youngstown State (10 points). He had a season-high nine boards in the win over Kansas State. Hillesland is shooting 46.3 percent (19-41) from the field.

'AYERS' Ball

• Junior **Ryan Ayers** is off to the best start in his career shooting 47.4 percent from the field (27-57) and 52.9 percent (18-34) from three-point range. His 8.4 points per game also marks a career best. Last year, he began the season 0-12 from the field before hitting his first field goal in the sixth game of the year. Heading into this season, he owned a 38.5 career field goal percentage and 37.5 percent mark from three-point range. Ayers netted a career-high 13 points against Monmouth and has reached double figures in three games.

Zeller Matches Career High Against Colgate

• Luke Zeller had his second double-figure scoring outing of the season and the sixth of his career in Notre Dame's win over Colgate on November 26. He matched his career-high with 14 points as he finished 5-8 from the field and 4-5 from three-point range in 16 minutes off the bench. In addition, Zeller grabbed four rebounds in the contest. He is averaging 5.9 points and 2.7 rebounds this season.

Home Cookin'

 Notre Dame's 18-0 record at home last season marked just the third time since the opening of the Joyce Center in 1968-69 that an Irish team finished undefeated at home during the regular season. It also marked the most wins ever for a Notre Dame team in a





Free-Throw Shooting in Final Five Minutes and Overtime:

Tim Andree	0-0 (.000)
Tim Abromaitis	1-1 (1.000)
Ryan Ayers	0-1 (.000)
Luke Harangody	0-0 (.000)
Zach Hillesland	0-1 (.000)
Tory Jackson	
Rob Kurz	
Tom Kopko	
Kyle McAlarney	
Tyrone Nash	1-4 (.250)
Jonathan Peoples	
Ty Proffitt	
Carleton Scott	0-0 (.000)
Luke Zeller	0-0 (.000)
Total	20-30 (.667)
Opponents	12-20 (.600)

Irish On The Road Under Brey

	<u>Away</u>	<u>Neutral</u>	Overall
2007-08	0-0	2-2	3-2
2006-07	3-5	3-3	6-8
2005-06	4-7	0-2	4-9
2004-05	4-6	0-1	4-7
2003-04	6-5	2-1	8-6
2002-03	4-5	6-3	10-8
2001-02	8-4	5-3	13-7
2000-01	6-4	2-2	8-6
Totals	35-36	20-17	55-53
	(.492)	(.541)	(.509)

Live on UND.Com

During the 2007-08 basketball campaign, 10 men's basketball home games (exhibition and non-conference) will be televised live and free of charge on the school's official athletics web site through its Fighting Irish All-Access multimedia package. Each broadcast will originate from the Joyce Center with the video supplemented by the live radio feed from the Notre Dame Radio Network.

Remaining Games scheduled for und.com:

Dec. 22	San Francisco	4:00 p.m.
Dec. 29	Brown	7:00 p.m
Dec. 31	North Florida	1:00 p.m.

single season. Only two other Notre Dame squads ever completed a season undefeated at home — the 1973-74 and 1985-86 squads both finished their campaigns with identical 15-0 records. The Irish were the only BIG EAST team to finish the season undefeated at home. Dating back to 2005-06 campaign, Notre Dame has won 25 consecutive games at home following the win over Northern Illinois on December 8 — an active streak that is third among all Division I teams and is the longest in school history as well as the longest during Mike Brey's tenure

• Notre Dame's current streak dates back to the final two games of the 2005-06 campaign as Irish defeated DePaul (66-61) in the regular-season finale and Vanderbilt (79-69) in the first round of the NIT. Notre Dame's last loss at home was an 80-72 setback to Marquette on February 25, 2006.

Current NCAA Division I Home Court Win Streaks:

1. BYU	37	8. Kansas	13
2. Memphis	36	9. Valparaiso	12
3. NOTRE DAME	25	10. Georgetown	11
4. Indiana	24	Houston	11
5. Tennessee	22	San Diego State	11
6. Akron	14	Texas	11
Mississippi	14	14. Missouri	10
		Pittsburgh	10

Joyce Center Streakin'

- Notre Dame broke the Joyce Center home win streak mark on December 8 with its 108-62 win over Northern Illinois. Here's a look at the Joyce Center streaks:
 - 25 Began with a 66-61 win over DePaul on 3/4/06 (current streak)
- **24** Began with a 94-68 win over Xavier on 2/3/73 and ended with a 94-84 loss to Indiana on 12/11/74
- 22 Began with an 88-68 win over Pittsburgh on 1/26/77 and ended with a 69-68 overtime loss to DePaul on 2/12/78
- 16 Began with a 92-70 win over Fairfield on 12/9/82 and ended with a 51-47 loss to UCLA on 12/3/83
- **16** Began with an 89-76 win over West Virginia on 2/20/02 and ended with a 87-79 loss to Connecticut on 2/24/03.

What A Difference A Year Makes

• With its 11-5 record in BIG EAST play last season, Notre Dame's win total was five more than the 2005-06 team which finished with a 6-10 conference mark after beginning league play 1-8. Notre Dame's 24 wins also were eight more its total of 16 the previous season.

The Irish All-Time

• The 2007-08 men's basketball campaign marks the 103rd season of basketball and 13th as a member of the BIG EAST Conference. In 102-plus seasons, Irish teams have posted a 1612-887 record for a .645 winning percentage. In BIG EAST play, Notre Dame owns a 101-99 (.505) record all-time in conference regular-season play.

Always In It

• Since the 2005-06 campaign, Notre Dame's 24 losses have been by a combined 121 points for an average of 5.0 points per game. The 14 setbacks in '05-'06 were by a total of 59 points (4.2 points). The only double-digit loss was to North Carolina State (61-47). The Irish suffered 10 BIG EAST losses during the regular season and those were by a combined 35 points (3.5).

Putting Up The Points And Winning Impressively

• Notre Dame averaged 81.0 points per game last season, the best points per game average ever under Mike Brey. The Irish are just shy of that points per game game of a year



2007-08 BIG EAST STANDINGS

(through games of Dec. 20)

	Overall Record	BIG EAST Record
Pittsburgh	11-0	0-0
Georgetown	8-0	0-0
West Virginia	9-1	0-0
Marquette	8-1	0-0
Villanova	8-1	0-0
Connecticut	7-2	0-0
NOTRE DAME	7-2	0-0
Seton Hall	7-2	0-0
Syracuse	8-3	0-0
Providence	7-3	0-0
Louisville	6-3	0-0
Rutgers	7-4	0-0
USF	7-4	0-0
St. John's	4-3	0-0
Cincinnati	4-6	0-0
DePaul	2-6	0-0

Players of the Week

Nov. 19 - Sam Young (PU) Nov. 26 - Brian Laing (SHU) Dec. 3 - Draelon Burns (DU) Dec. 10 - Dominic James (MU) Dec. 17 - Joe Alexander (WVU)

Rookies of the Week

Nov. 19 - Donte Green (SU) Nov. 26 - Donte Green (SU) Dec. 3 - Dominique Jones (USF) Dec. 10 - Dominique Jones (USF) Dec. 17 - DeJuan Blair (PU)

Notre Dame Weekly Honor Roll Honorees

Luke Harangody (Nov. 26) Kyle McAlarney (Dec. 3) Luke Harangody (Dec. 10) ago as they are averaging 80.4 ppg. Notre Dame has topped 80-plus points on four occasions, 90-plus points twice and the century mark once.

Keeping It Close

• In the 80 losses suffered by Irish teams in Mike Brey's seven seasons, only 19 have been by 10 or more points and have been by a combined 520 for an average of 6.5 points per game. Notre Dame's 18-point loss (66-48) to Georgetown in 2006-07 was the largest ever for an Irish team under Brey.

18-Game BIG EAST Slate

• Notre Dame will play Connecticut, DePaul and Marquette twice as part of its 2007-08 18-game BIG EAST men's basketball conference slate. The league is employing an 18-game schedule this year with all teams playing each other at least once and three opponents twice (home and away). The BIG EAST utilized the 16-game slate since the 1999-00 campaign and has not played an 18-game conference schedule since 1998-99 when the league had 13 members. The format was used for eight years from 1991-99.

BIG EAST Formula For Success Under Brey

• Since his arrival at Notre Dame, Mike Brey has led Notre Dame to a 66-46 (.589) record in BIG EAST regular-season games and a 3-7 mark in tournament play for an overall record of 69-53 (.566) against league foes. In Brey's first season, the Irish posted their first-ever winning record in BIG EAST play and won the BIG EAST West Division title with an 11-5 mark. Prior to Brey's arrival at Notre Dame, Irish teams had a 35-53 (.398) regular-season record since joining the league in 1995-96.

279 And Counting

• Heading into today's game against San Francisco, Notre Dame has hit at least one three-pointer in 279 straight games, a mark that dates back to the 1998-99 campaign. The last time an Irish team failed to hit a three-pointer was a 101-70 loss to Connecticut at the Hartford Civic Center on Jan. 12, 1999 as Notre Dame finished 0-7 from beyond the arc in the game. The 2005-06 Irish squad set the single-season record with 288 three-pointers and fell just one field goal short of that mark (287) in 2006-07.

Home Sweet Home

• Since the inaugural season in 1968-69 at the Joyce Center, Notre Dame owns a 479-141 record all-time for a .773 winning percentage. The Irish are 94-27 (.777) at the Joyce Center during Mike Brey's seven-plus seasons, and since the 1996-97 campaign, they own a 141-43 mark for a .766 winning percentage. Notre Dame's 18 wins at home last season marked the ninth time in 10 years that the Irish won 10 or more home games. The Irish played their 600th game at the Joyce Center on Nov. 27, 2006 versus Lehigh.

Over The Century Mark

 Notre Dame topped the 100-point mark for the first time in 2007-08 in its last outing against Northern Illinois with a 108-62 victory against the Huskies. It marked the ninth time during head coach Mike Brey's tenure that the Irish have reached the 100-point mark.

Road Warriors

• In Mike Brey's seven-plus seasons, his Irish teams have compiled a road record of 55-53 (.509) that includes a 35-36 (.492) in true road games and a 20-17 mark (.541) in neutral site contests.





Associated Press

(Poll 7)

- 1. North Carolina
- 2. Memphis
- 3. Kansas
- 4. Texas
- 5. Georgetown
- 6. Duke
- 7. Washington State
- 8. UCLA
- 9. Michigan State
- 10. Marquette
- 11. Pittsburgh
- 12. Tennessee
- 13. Indiana
- 14. Texas A&M
- 15. Clemson
- 10. 0161113
- 16. Butler
- 17. Vanderbilt
- 18. Gonzaga
- 10. 0011245
- 19. Arizona
- 20. Villanova
- 21. Brigham Young
- 22. Miami (Fla.)
- 23. Oregon
- 24. West Virginia
- 24. VVESL V
- 25. USC

*bold indicates 2007-08 opponents

Team Basketball

ESPN/USA Today

1. North Carolina

4. Georgetown

6. Washington State

10. Michigan State

2. Memphis

3. Kansas

5. Texas

7. Duke

8. UCLA

9. Pittsburgh

11. Texas A&M

12. Tennessee

13. Marquette

14. Indiana

15. Clemson

16. Villanova

17. Vanderbilt

18. Butler

19. Arizona

21. Oregon

24. Xavier

25. Stanford

20. Gonzaga

22. Miami (Fla.)

23. Brigham Young

(Poll 7)

• Under Irish head coach Mike Brey, Notre Dame always has done a good job of distributing the basketball and shown great unselfishness as a team. That was again evident against Long Island in the season opener when the Irish dished off 28 assists on 35 baskets (a 0.8 assists-to-basket ratio). Notre Dame also enjoyed a strong assist-to-basket ratio versus Youngstown State (24 assists and 32 baskets), Colgate (25 assists on 32 baskets) and Northern Illinois (27 baskets Through nine games, the Irish are averaging 19.7 assists per game and have dished off 177 assists on 261 baskets for a .68 assist-to-basket ratio.

Zeller Down Under

• For the second straight summer in 2007, forward **Luke Zeller** played with Athletes In Action, joining them this year for an eight-game Australian tour. During the exhibition tour, he averaged 11.3 points and 6.6 rebounds and scored in double figures in five of those contests. The previous year, he traveled to Taipei City, Taiwan and was a member of the AIA squad that captured the gold medal at the 2006 William Jones Cup.

A BIG EAST Family

• The Kurz family name is family in BIG EAST circles this season. **Rob Kurz'** younger Laura is a member of the Villanova women's basketball team. She played for two years 2004-06 at Duke before tranferring to Villanova. After sitting out last season, the junior forward is posting identical numbers as her older brother Rob. Rob is currently the third-leading scorer for the Irish (13.3 ppg.) and second-leading rebounder (6.8), while Laura is the Wildcats' second-leading scorer (15.3 ppg.) and top rebounder (7.3).

A New Addition To The Irish Basketball Family

• Assistant coach Rod Balanis and his wife Liz welcomed their second son, Lukas Lowell, into their family on Tues., November 27 at 11:43 a.m. joining older brother Andrew George (now two years old). The baby was delivered just over 14 hours after the Irish had beaten Colgate 94-63 on Monday night.

Paradise Jam Recap

- Notre Dame finished fifth at the Paradise Jam in the eight-team field and Luke Harangody was named to the all-tournament team after averaging 17.3 points and 8.0 rebounds.
- The Irish opened up tournament play with an impressive 76-33 victory over Monmouth as Notre Dame shot 50.9 percent from the field and limited the Hawks to just 26.5 percent (13-49). Notre Dame also held a 46-18 advantage on the boards. **Rob Kurz** led all scorers with 15 points, while **Kyle McAlarney** and **Ryan Ayers** each added 13. Ayers' 13 points marked a career-high as he connected on 5-6 shots from the field and was 3-4 from three-point range.
- Luke Harangody scored a game-high and matched his career-high with a 22-point effort against Baylor as he finished 9-14 from the field and grabbed eight rebounds. The only other Irish player in double figures was **Rob Kurz** as he finished with 13 points and five rebounds. Notre Dame shot just 28.6 percent in the second half and 33.9 percent for the contest, while the Bears connected on 41.4 percent.
- Notre Dame led for all but the first three minutes of the game and the final two seconds when Georgia Tech's three-pointer lifted the Yellow Jackets to the win. Luke Harangody notched the fifth 20-plus point outing of his career and matched a his personal best for the second time in as many nights as he finished with 22 points and 11 rebounds. Harangody was one of four Irish players in double figures. Rob Kurz finished with 15 points and grabbed five rebounds, while Zach Hillesland added 12 points and Tory Jackson finished with 10 points as he netted double figures for the first time in four outings. Notre Dame shot 40.7 percent from the field, but allowed Georgia Tech to connect on 47.4 percent for the game and 58.8 percent (10-17) from three-point range.





The Joyce Center Renovation

On October 6, 2006, plans for the renovation of the Joyce Center arena — home to Notre Dame basketball — were announced and are scheduled to begin in September 2008.

The University has selected the architects for the project, and they currently are in the process of completing final design plans.

The first phase of the project, to begin next September, involves construction of a new three-story structure at the south end of the arena. That structure will include a new two-story lobby, the Notre Dame ticket operations (approximately 4,500 square feet) and a varsity shop to sell apparel and souvenirs (approximately 3,000 square feet), in addition to a new club seating and hospitality area.

Replacement of the Joyce Center arena seating, including installation of chair-back seating throughout the arena, is expected to take place after the University's Commencement Exercises in May 2009. The project is scheduled for completion in January 2010. The arena is expected to re-open by mid-October 2009, in time for the start of the basketball season.

The University announced last October that this \$26.3 million project has received a \$12.5 million leadership gift from Notre Dame alumnus and Trustee Philip J. Purcell III. A month later, another major gift of \$5 million came from Notre Dame graduate Vincent J. Naimoli.

The arena will be named Purcell Pavilion at the Joyce Center -- and the new club/hospitality area and two outdoor patios will be named for the Naimoli family.





Head Coach Mike Brey 2007 BIG EAST Coach of the Year

8th season at Notre Dame • 149-80 (.651) 13th season as a head coach • 247-132 (.652)

- Named the 17th head coach at the University of Notre Dame on July 14, 2000
- A 21-year veteran of the college ranks...
 - University of Notre Dame (head coach)
 2000-07 (seven seasons)
 - University of Delaware (head coach) 1995-2000 (five seasons)
 - Duke University (assistant coach) 1987-95 (eight seasons)

	<u>Overall</u>	BIG EAST (regular season)
2000-01	20-10	11-5 (1st place-West Division)
2001-02	22-11	10-6 (2nd place-West Division)
2002-03	24-10	10-6 (t3rd place-West Division)
2003-04	19-13	9-7 (7th place)
2004-05	17-12	9-7 (6th place)
2005-06	16-14	6-10 (t11th place)
2006-07	24-8	11-5 (4th place)
2007-08	7-2	0-0
	149-80 (.651)	66-46 (.589)

- Has guided six of his 12 teams to NCAA tournament play; 10 of those teams have advanced to the postseason (four NIT appearances)
- In his first season, led Notre Dame to the 2000-01 BIG EAST West Division championship (its first league regular-season title in school history). In 2002-03, guided the Irish to their first Sweet 16 appearance since 1987
- He is only coach in the program's history to lead his teams to three consecutive 20-win seasons and three straight NCAA tournament appearances in his first three seasons
- Spent eight years as an assistant coach under Mike Krzyzewski at Duke and during that time the Blue Devils advanced to the Final Four six times and won national championships in both 1991 and '92. While there, Duke compiled a 216-65 record
- Played at DeMatha High School under legendary coach Morgan Wootten and graduated from there in 1977. Also served as an assistant coach for Wootten from 1982-87
- Received DeMatha High School's Distinguished Alumnus Award in October 2003
- Awarded an honorary monogram by the Notre Dame Monogram Club in December of 2006 and inducted in University of Delaware Athletic Hall of Fame in November of 2007

- Recipient of 2003 Coaches vs. Cancer Champion Award in recognition of his fund-raising efforts for the Coaches vs. Cancer Program and a member of the CVC National Council
- Along with wife Tish received the Distinguised Service Award and the 2007 March of Dimes Franklin D. Roosvelt Award in 2,000. The couple has raised more than \$1 million for the South Bend/Michiana area.

Mike Brey vs. Ranked Opponents:

Overall: 21-43 at Notre Dame: 21-37

(2006-07: 4-2; 2005-06: 1-7; 2004-05: 2-5; 2003-04: 2-8; 2002-03: 5-6;

2001-02: 3-6; 2000-01: 4-3)

at Delaware: 0-6

Mike Brey in Overtime Games at Notre Dame:

Overali: 3-5	
at Georgetown (2/9/02)	116-111 (4 OT)
at Boston College (1/25/03)	101-96
vs. Georgetown (2/1/03)	93-92 (2OT)
at Pittsburgh (1/4/06)	97-100 (2OT)
vs. Georgetown (1/24/06)	82-85 (2OT)
at Louisville (2/4/06)	86-89
at Connecticut (2/21/06)	74-75
at Michigan (3/20/06)	84-87 (2OT)

Mike Brey Among BIG EAST's Best

Since his arrival, Mike Brey has compiled a 69-53 (.566) record in BIG EAST games (66-46 in regular season and 3-7 in tournament contests). Here's how the Irish coach ranks against some of the BIG EAST's best (both past and present)....

Jim Calhoun (UConn: 1986-)	254-141 (.643)
Mick Cronin (UC: 2006-	2-14 (.125)
Jerry Wainwright (DU: 2005-)	14-19 (.424)
John Thompson (GU: 1979-99)	231-123 (.653)
John Thompson III (GU: 2004-)	37-19 (.661)
Rick Pitino (PC: 1985-87 and UL (2005-)	55-50 (.523)
Paul Evans (UP: 1986-94)	76-70 (.524)
Ben Howland (UP: 1999-03)	46-29 (.613)
Jamie Dixon (UP: 2003-)	52-23 (.693)
Tom Crean (MU: 2005-)	21-14 (.600)
Pete Gillen (PC: 1994-98)	38-43 (.469)
Tim Welsh (PC: 1998-)	66-88 (.452)
Fred Hill (RU: 2006-)	3-13 (.188)
Lou Carnesecca (SJU: 1979-92)	139-80 (.635)
Mike Jarvis (SJU: 1998-03)	57-36 (.613)
Norm Roberts (2004-)	15-34 (.306)
P.J. Carlesimo (SH: 1982-94)	90-130 (.409)
Tommy Amaker (SH: 1997-01)	35-39 (.473)
Louis Orr (SH: 2001-06)	39-47 (.453)
Bobby Gonzalez (SH: 2000-	4-12 (.250)
Robert McCullum (USF: 2005-)	4-28 (.125)
Jim Boeheim (SU: 1979-)	333-181 (.648)
Rollie Massimino (VU: 1979-92)	123-92 (.572)
Steve Lappas (VU: 1992-01)	96-79 (.559)
Jay Wright (VU: 2001-)	61-47 (.565)
John Beilien (WVU: 2002-)	40-44 (.476)
Gale Catlett (WVU: 1995-02)	49-78 (.386)





Notre Dame Under Brey ...

	Overall	2007-08
Overall	149-80 (.651)	7-2 (.778)
At Home	94-27 (.777)	5-0 (1.000)
On the Road	35-36 (.493)	0-0 (.000)
Neutral Site	20-17 (.541)	2-2 (.500)
vs. BIG EAST (all games)	68-53 (.561)	0-0 (.000)
BIG EAST GAMES (regular season)	66-46 (.589)	0-0 (.000)
Home	40-16 (.714)	0-0 (.000)
Road	26-30 (.464)	0-0 (.000)
Non-Conference Teams (regular season)	73-20 (.785)	7-2 (.778)
Home	53-9 (.855)	5-0 (1.000)
Road	8-5 (.615)	0-0 (.000)
Neutral	12-6 (.667)	1-2 (.333)
Notre Dame Shoots 50% or better	59-2 (.967)	5-0 (1.000)
Notre Dame Shoots less than 50%	90-78 (.536)	1-2 (500)
Hold opponent to less than 50%	130-61 (.680)	7-2 (.778)
Hold opponent to less than 40%	84-10 (.894)	4-0 (1.000)
Outrebounds opponent	86-28 (.754)	7-0 (1.000)
Plays an overtime game	3-5 (.375)	0-0 (.000)
Plays a ranked opponent	21-37 (.362)	0-0 (.000)
Plays in November	30-5 (.857)	4-2(.667)
Plays in December	41-10 (.804)	3-0 (1.000)
Plays in January	31-26 (.544)	0-0 (.000)
Plays in February	29-21 (.580)	0-0 (.000)
Plays in March	18-18 (.500)	0-0 (.000)
Scores 50 points or less	0-3 (.000)	0-0 (.000)
Scores 50+ points	146-76 (.658)	7-2(.778)
Scores 60+ points	141-63 (.691)	7-2 (.778)
Scores 70+ points	119-38 (.758)	6-0 (1.000)
Scores 80+ points	73-12 (.859)	4-0 (1.000)
Scores 90+ points	33-1 (.971)	2-0 (1.000)
Scores 100+ points	9-0 (1.000)	1-0 (.000)
Season openers	8-0 (1.000)	1-0 (1.000)
Season openers at the Joyce Center	8-0 (1.000)	1-0 (1.000)
Record in first home game	8-0 (1.000)	1-0 (1.000)
Records in first road game (includes neutral)	4-4 (.500)	1-0 (1 .000)
Records in BIG EAST openers at home	2-1 (.667)	0-0 (.000)
Records in BIG EAST openers on the road	1-3 (.250)	0-0 (.000)
Best Record	24-8 (.750) (2006-07)	()
Worst Record	16-14 (.533) (2005-06)	
Most BIG EAST wins in a season	12 (2000-01)	
(regular season and tournament)	(======)	
Most BIG EAST losses in a season	11 (2005-06)	
Longest home winning streak	25 (2006-07)	
Longest road winning streak (includes neutral	` '	
Longest home losing streak	3 (2001-02)	
	- \-00.02/	

Irish Record Under Brey In Games Decided By

1 point	9-8
2 points	4-7
3 points	10-15
4 points	3-7
5 points	3-5
6 points	7-3
7 points	10-5
8 points	3-8
9 points	3-4
10 points	6-4
11-15 points	33-12
16-20 points	16-3
21-30 points	17-0
31-40 points	14-0
41-50 points	10-0
50+points	0-0
Total	149-80

Winning BIG EAST Regular Seasons Since 2000-01

Team	# of Winning Seasons	NCAA Bids
NOTRE DAME	6	4
Pittsburgh	6	6
Syracuse	6	5
Connecticut	5	5
*Marquette	5	4
*Cincinnati	5	5
Georgetown	4	3
*Louisville	4	4
Villanova	3	3
Seton Hall	3	2
Providence	2	2
*DePaul	2	1
West Virginia	2	1
St. John's	1	1
*USF	1	0
Rutgers	0	0

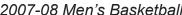
^{*} includes years in Conference USA

10-Win BIG EAST Regular Seasons Since 2000-01

Team	# of Winning Seasons
Pittsburgh	6
Syracuse	5
Connecticut	5
NOTRE DAME	4
Georgetown	3
*Marquette	2
Villanova	2
Providence	2
Seton Hall	2
Louisville	1
West Virginia	1

^{*} joined BIG EAST in 2005-06







Notre Dame Highs and Lows Under Mike Brey

Notre Dame – Team Game H	ligh (1st Half)
Points	
	24 vs. Syracuse (1/30/07)
Field Goals Attempted	
•	43 vs. Syracuse (11/30/07)
Field Goal Percentage	72.0% (18-25) vs. Northern Illinois (12/8/07)*
3 PT Field Goals Made	10 vs. Louisville (2/4/06)
	10 vs. Rider (12/28/06) *
3 PT Field Goals Attempted	21 vs. Rider (12/28/06)*
	80.0% (8-10) vs. Eastern Michigan (12/1/07)*13 vs. Northern Illinois (12/8/07)*
Total Rebounds	
	14 vs. Army (12/19/04)*
	14 vs. Providence (2/19/05)
Defensive Rebounds	
Assists	
r ouis	11 VS. VIIIdilova (1/0/05)
Notre Dame – Team Game H	ligh (2nd Half)
	68 vs. Georgetown (2/9/02)
	24 vs. Pittsburgh (1/4/06)
Field Goals Attempted	
	72.0% vs. Lafayette (11/14/06)
3 PT Field Goals Attempted	24 vs. Pittsburgh (1/4/06) 75.0% (6-8) vs. Connecticut (2/21/05)
-	100.0% (15-15) vs. Winston-Salem St. (11/29/06)*
	15 vs. Army (12/19/04)*
Defensive Rebounds	
ASSISIS	16 vs. Affily (12/19/04)
Turnovers	13 vs. Niagara (12/21/05)*
Fouls	
	16 vs. Winthrop (3/16/07)*
N . D . T . O . I	W. L. 677 (D)
Notre Dame – Team Game H	nign (Total)116 vs. Georgetown (2/9/02)
	42 vs. Canisius (12/19/00)*
	94 vs. Georgetown (2/9/02)
Field Goal Percentage	
3 PT Field Goals Made	
	17 vs. Louisville (2/4/06)#
3 PT Field Goals Attempted	17 vs. Louisville (2/4/06)# 44 vs. Canisius (12/22/00)
	72.7% (16-22) vs.Loyola-Chicago (11/22/00)*#
Free Throw Percentage	
riee illiow Percentage	
Total Rebounds	100% (19-19) vs. Villanova (1/8/05)#*64 vs. Georgetown (2/9/02)
Offensive Rebounds	24 vs. Seton Hall (1/8/01)
Defensive Rebounds	
Assists	32 vs. Canisius (12/19/00)*#
Steals	26 vs. New Hampshire (11/16/01)*#
Turnovers	
rouis	

Notre Dame – Team Game Lows (1st H	alf)
Points	
Field Goals Made	
Field Goals Attempted	21 vs. Canisius College (12/22/01)
Field Goal Percentage	
3 PT Field Goals Made	0 ve West Virginia (1/7/04)
3 PT Field Goals Made	5 vs. Virginia Tech (1/20/04)
31 11 leid Godis Attempted	5 vs. IPFW (11/23/04)*
3 PT Field Goals Percentage	0.0% (0.7) vs. West Virginia (1/7/04)*
3 FT Field Goals Fercentage	0.0% (0-10) vs. West Vilginia (177/04) 0.0% (0-10) vs. Michigan (12-3-05)*
Free Throws Made	0.0% (0-10) vs. Wildingair (12-3-05)
Free Throws Made	
Free Throws Attempted	
Free Throw Percentage	
Total Rebounds	10 vs. Pittsburgn (2/9/03)"
Offensive Rebounds	
56 . 5	1 vs. Rutgers (3/2/05)*
Defensive Rebounds	
Assists	
Steals	
Blocked Shots	
Turnovers	1 vs. Georgetown (3/4/04)*
Fouls	0 vs. Samford (12/30/04)*
Notre Dame – Team Game Lows (2nd H	falt)
Points	19 vs. Valparaiso (1/5/03)
Field Goals Made	
	6 vs. Harvard (11/19/04)*
Field Goals Attempted	
	19 vs. West Virgnia (1/9/07)*
Field Goal Percentage	21.4% (6-28) vs. Harvard (11/19/04)*
3 PT Field Goals Made	1 on six occasions
3 PT Field Goals Attempted	3 vs. Indiana (12/8/04)
3 PT Field Goals Percentage	.10.0% (1-10) vs. Seton Hall (1/12/03)*
Free Throws Made	0 vs. Pittsburgh (1/12/04)
Free Throws Attempted	2 vs. Pittsburgh (1/12/04)
•	2 vs. West Virginia (2/1/06)
Free Throw Percentage	0.0% (0-2) vs. Pittsburgh (1/12/04)
Total Rebounds	7 vs. Rutgers (3/1/03)
Offensive Rebounds	2 vs. Charleston Southern (11/26/04)
Defensive Rebounds	
Assists	
Steals	0 vs. Georgetown (3/4/04)*
	0 vs. Villanova (1/26/05)
Blocked Shots	0 on seven occasions
Turnovers	0 vs. West Virginia (3/10/04)
Fouls	3 vs. West Virginia (3/10/04)
rouis	3 vs. Hofstra (11/22/05)*
	3 vs. 11015tta (11/22/03)
Notre Dame – Team Game Lows (Total))
Points	
	48 vs. Georgetown (1/6/07)
Field Goals Made	13 vs. Rutgers (3/1/03)
Field Goals Attempted	
Field Goal Percentage	9.7% (19-64) vs. Connecticut (2/21/04)
3 PT Field Goals Made	1 ve Dittehurah (2/2/01)
3 PT Field Goals Attempted	8 ve Dittehurah (2/2/01)
3 DT Field Goals Personters	0 vs. Filisburgii (2/3/01)
3 PT Field Goals Percentage	
Free Throws Made	
Free Throws Attempted	
Free Throw Percentage	35.6% (b-17) vs. Syracuse (2/5/05)
Total Rebounds	21 vs. Rutgers (3/1/03)
Offensive Rebounds	3 vs. DePaul (12/14/02)*

Defensive Rebounds14 vs. DePaul (12/11/04)* Turnovers4 on three occasions



^{*} Indicates game played at the Joyce Center, Notre Dame, Ind. # Indicates school record





Opponent Highs and Lows Under Mike Brey

Opponent – Team Game High (1st Half)	
Points	
Field Goals Made	
Field Goals Attempted	
Field Goal Percentage	
3 PT Field Goals Made	
3 PT Field Goals Attempted	
3 PT Field Goal Percentage	
Free Throws Made	
Free Throws Attempted	
Free Throw Percentage	•
Total Rebounds	
Offensive Rebounds	
Defensive Rebounds	
Assists	,
Steals	
Blocked Shots	
	, , , , , , , , , , , , , , , , , , , ,
Fouls	16, Rulgers (2/14/01)
Opponent - Team Game High (2nd Half	F)
Points	
Field Goals Made	20, Pittsburgh (1/30/02)*
Field Goals Attempted	
Field Goal Percentage	
3 PT Field Goals Made	
3 PT Field Goals Attempted	
3 PT Field Goal Percentage	
Free Throws Made	
Free Throws Attempted	39, Pittsburgh (2 OT) (1/4/06)
Free Throw Percentage100.0%	
Total Rebounds	
Offensive Rebounds	
Defensive Rebounds	
Assists	
Steals	
Blocked Shots	, , , ,
Turnovers	,
Fouls	20, Seton Hall (2/18/06)
Opponent – Team Game High (Total)	
Points	
Field Goals Made	
Field Goals Attempted	
Field Goal Percentage	
3 PT Field Goals Made	
3 PT Field Goals Attempted	
3 PT Field Goal Percentage	
Free Throws Made	
Free Throws Attempted	
Free Throw Percentage94.1%	
Total Rebounds	
Offensive Rebounds	
Defensive Rebounds	
Assists	
Steals	
Blocked Shots	
Turnovers	30, New Hampshire (11/16/01)*

Fouls......31, Columbia (12/23/05)*

Opponent – Team Game Lows (1	et Half)
	12, The Citadel (11/19/06)*
	5, The Citadel (11/19/06)*
	2, Georgetown (2/9/02)
	0.0%, on seven occasions
	0, on 15 occasions
	0, on seven occasions
	0.0%, on 14 occasions
	8, Monmouth (11/16/07)
	0, Lafayette (11/14/06)
	5, Fordham, (12/28/05)*
	2, on four occasions
	0, on four occasions
	0, on 15 occasions
Turnovers	1, on two occasions
Fouls	1, Pittsburgh (2/12/05)
Opponent - Team Game Lows (2	nd Half)
	8, Monmouth (11/16/07)
	3, Monmouth (11/16/07)
	20, on four occasions
	0, on seven occasions
	3, on five occasions
	0.0% on seven occasions
•	
	0.0% (0-1), Monmouth (1/25/01)
	7, American (12/21/03)*
	1, Cincinnati (11/24/00)
	0, on four occasions
	0, on 10 occasions
Fouls	4, Syracuse (1/14/02)
0 , 1 , 0 , 1 , 1	D
Opponent – Team Game Lows (T	
	12, Bucknell (11/22/02)*
Field Goals Attempted	35, Rutgers (3/1/03)
Field Goal Percentage	21.1% (12-57), Bucknell (11/22/02)*
	1, on three occasions
3 PT Field Goals Attempted	
	5.9% (1-17), Cincinnati (11/24/00)
Free Throws Made	
	0.0% (0-0), Charleston Southern (11/26/04)*
	3, Army (12/19/04) *
	2 Most Virginia (2/1/06)

Defensive Rebounds13, Fordham (12/28/05)* Blocked Shots......0, on eight occasions



^{*} Indicates game played at the Joyce Center, Notre Dame, Ind.



Notre Dame Highs and Lows in a BIG EAST Game

Notre Dame – BIG EAST Team Game	Ligh (1st Lolf)
	61 vs. Syracuse (1/30/07)
	24 vs. Syracuse (1/30/07)
	43 vs. Syracuse (1/30/07)
Field Goal Percentage	67.7% (21-31) vs. Pittsburgh (1/30/02)*
3 PT Field Goals Made	
	10 vs. Syracuse (2/4/00)
3 PT Field Goals Attempted	
	70.0% (7-10) vs.West Virginia (2/1/06)
Free Throws Made	11 vs. Connecticut (2/9/04)*
Free Throw Percentage	100.0% (9-9) vs. Rutgers (1/14/03)*
1 100 Throw 1 Groomago	
	23 vs. West Virginia (2/1/06)
	14 vs. Providence (2/19/05)
	19 vs. Georgetown (3/4/04)*
	14 vs. Syracuse (1/11/06)*
	7 on three occasions
	7 vs. Connecticut (2/9/04)*
	7 vs. West Virginia (1/19/05)
Turnovers	12 vs. St. John's (1/23/07)
Fouls	11 vs. Villanova (1/8/05)*
	()
Notre Dame - BIG EAST Team Game	High (2 nd Half)
Points	
	24 vs. Pittsburgh (1/4/06)
Field Goals Attempted	
Field Goal Percentage	53.8% vs. Connecticut (2/21/05)
	11 vs. St. John's (3/6/04)
3 PT Field Goals Attempted	24 vs. Pittsburgh (1/4/06)
	71.4% (6-8) vs. Connecticut (2/21/05)
	27 vs. Seton Hall (2/18/06)
Free Throws Attempted	
	100.0% (13-13) vs. Villanova (1/8/05)*
	34 vs. Seton Hall (1/8/01)
Offensive Rebounds	18 vs. Seton Hall (1/8/01)
	27 vs. Georgetown (3/4/04)*
Steals	6 vs. Villanova (1/17/07)
	4 vs. Connecticut (3/11/04)
	vs. Villanova (1/8/05)*
Turnovers	9 vs. Marquette (2/25/06)*
Fouls	26 vs. Pittsburgh (1/4/06)
Notre Dame – BIG EAST Team Game	High (Total)
	116 vs. Georgetown (2/9/02)
	41 vs. Georgetown (2/9/02)
	94 vs. Georgetown (2/9/02)
Field Goal Percentage	66.7% (34-51) vs. Pittsburgh (1/30/02)*
3 PT Field Goals Made	
	17 vs. Ct. 30/11/3 (3/0/04)#
3 PT Field Goals Attempted	36 vs. Pittsburgh (1/4/06)
3 PT Field Goals Percentage	61.9% (13-21) vs. Providence (1/14/06)*
Free Throws Made	
Free Throws Attempted	
	. 100.0% (19-19) vs. Villanova (1/14/03)#*
Total Rebounds	
	24 vs. Seton Hall (1/8/01)
	30 vs. Syracuse (1/11/06)*
Assists	20 vs. St. John's (3/6/04)
Steals	10 on three occasions
Blocked Shots	
	20 vs. Syracuse (1/2/01)
Fouls	32 vs. Pittsburgh (1/4/06)

	2007-08 Men's Basketball
Notre Dame – BIG EAST Team Gar	ne Lows (1st Half)
	6 vs. Connecticut (2/21/04)
	24 on three occasions
Field Goal Percentage	18.8% (6-32) vs. Connecticut (2/21/04)
3 PT Field Goals Made	0 vs. West Virginia (1/7/04)
	0 vs. Connecticut (1/12/99)
3 PT Field Goals Attempted	5 vs. Virginia Tech (1/20/04)
3 PT Field Goals Percentage	
	0 on five occasions
	0 on five occasions
	0.0% on five occasions
Offensive Rebounds	0 on three occasions
Defensive Rebounds	7 vs. St. John's (1/23/07)
	1 vs. Villanova (1/27/07)*
Steals	0 vs. Pittsburgh (3/5/05)
	0 on eight occasions
	1 vs. Georgetown (3/4/04)*
Fouls	3 vs. DePaul (1/7/06)
Notre Dame – BIG EAST Team Gar	me Levie (2nd Helf)
	23 vs. Georgetown (1/6/07)
	7 vs. Syracuse (1/10/05)
Field Goals Attempted	19 vs. Georgetown (2/16/05)*
Fleid Goals Attempted	19 vs. Georgetown (2/10/03)
Field Goal Percentage	
3 DT Field Goals Made	0 vs. Connecticut (1/12/99)
	7 vs. Pittsburgh (1/12/04)
3 PT Field Goals Percentage	10.0% (1-10) vs. Seton Hall (1/12/03)*
Free Throws Made	0 vs. Pittsburgh (1/12/04)
Free Throws Attempted	2 vs. Pittsburgh (1/12/04)
1 100 Throwo / Mornplou	2 vs. West Virginia (2/1/06)
	0.0% (0-2) vs. Pittsburgh (1/12/04)
Total Rehounds	7 vs. Rutgers (3/1/03)
Offensive Rehounds	
	3 vs. Boston College (2/8/05)*
Defensive Rebounds	4 vs. Rutgers (3/1/03)
Assists	
Steals	0 vs. Georgetown (3/4/04)*
	0 on five occasions

Notre Dame – BIG EAST Team Game Lows (Total)		
Points		
E: 110 1 M 1	10 D (0/4/00)	

Notice Dainle - Big EAST Team Game Lows (Total)		
Points		
Field Goals Made		
	42 vs. Miami (2/26/00)	
	29.7% (19-64) vs. Connecticut (2/21/04)	
	0 vs. Connecticut (1/12/99)	
	2 vs. Syracuse (1/14/02)	
	4 vs. Pittsburgh (3/8/01)	
	7 vs. Rutgers (3/1/03)	
	7 vs. Pittsburgh (3/8/01)	
Steals	2 vs. Cincinnati (2-18-07)	
	0 vs. Georgetown (1/6/07)	
Turnovers	4 vs. Connecticut (2/9/04)*	
	6 vs. West Virginia (1/7/04)*	

*Indicates game played at the Joyce Center, Notre Dame, Ind. #Indicates school record





Opponent Highs and Lows in a BIG EAST Game

Opponent – BIG EAST Team Game H	ligh (1st Half)
Points	54, Connecticut (1/12/99)
	22, Syracuse (3/4/03)*
Field Goal Percentage	65.2% (15-23), Providence (2/21/96)*
	9 on three occasions
3 PT Field Goals Attempted	19, West Virginia (2/2/00)*
or rrioid Codio rittorriptod	19, Syracuse (1/11/06)*
3 PT Field Goals Percentage	100.0% (5-5), Connecticut (2/8/97)*
	21, Connecticut (1/12/99)
	21, Connecticut (1/12/99)
Free Throw Percentage	100.0% (7-7), Connecticut (3/11/04)
1	00.0% (8-8) Providence (3/2/02)*
Total Pohounds	
	14, Georgetown (3/8/03)
	21, Connecticut (3/11/04)
A:t-	
	12, Villanova (1/17/07)
	7, on three occasions
	14, Pittsburgh (1/6/03)
Fouls	14, Rutgers (1/31/04)
Opponent DIC EAST Team Come L	Jiah (2nd Holf)
Opponent – BIG EAST Team Game H	
Field Cool Percentage	00, Georgetown (2/9/02)
Fleid Goal Percentage	66.7 % (20-30), Pittsburgh (3/5/05)*
	20, Miami (2/23/02)
	83.3% (5-6), Boston College (3/1/97)
	24, Pittsburgh (1/4/06)
Free Throws Attempted	39, Pittsburgh (1/4/06)
Free Throw Percentage	100.0% (14-14), Miami (1/28/00)*
	30, Pittsburgh (1/6/03)
	13, Syracuse (2/16/04)
	13, Virginia Tech (1/20/04)
	26, Connecticut (2/21/04)
Steals	6, West Virginia (1/7/04)*
	6, Pittsburgh (2/9/03)*
Blocked Shots	6, Syracuse (1/11/06)*
Turnovers	10, Rutgers (1/31/04)
	20, Seton Hall (2/18/06)
Opponent – BIG EAST Team Game H	ligh (Total)
Fold Cools Made	
Field Coals Made	41, Syracuse (3/4/03)*
Field Goals Attempted	87, Georgetown (1/7/97)
	56.5% (34-60), Syracuse (1/17/04)*
3 PT Field Goals Made	14, Syracuse (1/16/00)
3 PT Field Goals Attempted	36, Boston College (1/2/00)*
	71.4% (5-7), Seton Hall (2/5/03)
	46, Pittsburgh (1/4/06)
Free Throw Percentage	94.4% (17-18), Miami (1/25/00)*
	59, Connecticut (2/21/04)
	32, Georgetown (1/7/97)
	30, Pittsburgh (1/4/06)
	24, Georgetown (2/10/99)*
Blocked Shots	19, Connecticut (OT) (2/21/06)
Fouls	
	·, · · · · · · · · · · · · · · · · · ·

Opponent – BIG EAST Team Game Low	e (1st Half)
Points	
Field Goals Made	
Field Goals Attempted	
Field Goal Percentage	
3 PT Field Goals Made	0 on six occasions
3 PT Field Goals Attempted	
3 PT Field Goals Percentage	0.0% (0-10), DePaul (2/20/07)*
Free Throws Made	
Free Throws Attempted	
	0, West Virginia (1/9/02)
Free Throw Percentage	
Total Rebounds Offensive Rebounds	
Defensive Rebounds	
Assists	
Steals	
	0, Georgetown (3/4/04)*
Blocked Shots	
Turnovers	1, Pittsburgh (1/12/04)
Fouls	3, Pittsburgh (2/7/04) *
	(0-411-10
Opponent – BIG EAST Team Game Low	
Points	21, Rutgers (1/14/03)"

Points	
Field Goals Made	
Field Goals Attempted	
Field Goal Percentage	
3 PT Field Goals Made	
3 PT Field Goals Attempted	
3 PT Field Goals Percentage	0.0% (0-3), Connecticut (2/26/01)
Free Throws Made	0, Pittsburgh (12/6/97)
	0, St. John's (1/23/07)
Free Throws Attempted	0, Pittsburgh (1/29/97)
	0, St. John's (1/23/07)
Free Throw Percentage	0.0% (0-0), Pittsburgh (1/29/97)
	0.0% (0-0), St. John's (1/23/07)
Total Rebounds	
Offensive Rebounds	
Defensive Rebounds	, 5
Assists	
Steals	, , ,
Blocked Shots	
Turnovers	
Fouls	2, Connecticut (2/21/05)
0	(T-4-1)
Opponent – BIG EAST Team Game Lows	(IOTAI)

Opponent - Bio EAST Team Game Lo	ws (10tal)
Points	48, Georgetown (3/4/04)*
Field Goals Made	
Field Goals Attempted	
Field Goal Percentage	
3 PT Field Goals Made	
	1, South Florida (2/15/06)*
3 PT Field Goals Attempted	7, Seton Hall (2/5/03)
3 PT Field Goals Percentage	9.5% (2-21), Seton Hall (2/6/99)
Free Throws Made	2, Connecticut (2/12/00)*
Free Throws Attempted	
Free Throw Percentage	
Total Rebounds	22, West Virginia (2/1/06)
Offensive Rebounds	4, West Virginia (2/18/03)
Defensive Rebounds	16, Pittsburgh (1/30/02)*
Assists	6, Syracuse (2/5/05)
Steals	
Blocked Shots	0, St. John's (3/6/04)
Turnovers	
Fouls	
	,







The Last Time ...

Notre Dame recorded a	
30-Point win	
40-Point win	
30 Point loss	
	was on 177733 - ND 02, Villanova 33 (31 points)
Notre Dame shot	was an 12/2/07 62 12/ /26 50) us Northern Illinois (ND 100 Northern Illinois 62)
65% on FGs	was on 12/8/07 - 62.1% (36-58) vs. Northern Illinois (ND 108 - Northern Illinois 62) was on 1/30/02 - 66.7% (34-51) vs. Pittsburgh (ND 89 - Pittsburgh 76)*
Notre Dame	was from 11/14/06 thru 1/3/07 - 12 straight
	was from 17/14/00 tirid 1/3/07 - 12 straight was from 12/31/53 thru 3/9/54 - 18 straight
Won 20 games in a row	never
Lost 5 games in a row	
	was on 12/8/07 (ND 108 - Northern Illinois 62)*
	adwas on 1/30/07 (ND 103 - Syracuse 91)
	ral sitewas on 3/12/78 (ND 100 - Houston 77) (NCAA First Round, Tulsa, OK)
	was on 1/6/07 vs. Georgetown (ND 48 - Georgetown 66)
	was on 11/16/07 vs. Monmouth (ND 76 - Monmouth 33)
	was on 3/20/06 vs. Michigan (ND 87 – Michigan 84 - 20T)
- Played in a Multi-Overtime C	Gamewas on 3/20/06 vs. Michigan (ND 87 – Michigan 84 - 2OT)
	was on 2/9/03 vs. Pittsburgh (ND 66 - Pittsburgh 64 - Torin Francis layup at 00:00.6)*
Had 5 double figure scorers	was on 2/20/07 vs. DePaul (ND 78 – DePaul 54)* Colin Falls 19, Rob Kurz 15, Luke Harangody 13, Tory Jackson 13, Russell Carter 13
Had 5 double figure scorers w	vas on 12/14/03 vs. DePaul (ND 82 - DePaul 69) Jordan Cornette 17, Chris Thomas 13, Colin Falls 12, Torin Francis 12, Chris Quinn 12, Rick Cornett 10
Had two double-figure rehounders	never
Had two double-lighte rebounders	eswas on 1/30/07 vs. Syracuse (ND 103 - Syracuse 91) Russell Carter (21 pts, 13 rebs), Zach Hillesland (14 pts, 10 rebs)
	blesnever
	was on 2/18/06 vs. Seton Hall (ND 102 - Seton Hall 91) Chris Quinn - 34, Colin Falls - 32
	was on was on 11/26/07 vs. Colgate (ND 94 - Colgate 63) Kyle McAlarney - 25, Rob Kurz - 20*
	was on 3/8/07 vs. Syracuse (ND 89 - Syracuse 83) Russell Carter 24, Luke Harangody 20, Colin Falls 23
	was on 12/8/07 – 14-25 (56.0%) vs. Northern Illinois (ND 108 – Northern Illinois 62) was on 12/1/07 – 9 turnovers vs. Eastern Michigan (ND 76 - Eastern Michigan 65)*
Committed 5 turnovers or less	was on 2/21/06 - 4 turnovers vs. Connecticut (ND 74 - Connecticut 75 - OT)
Committed 25 turnovers	was on 2/8/00 - 26 turnovers vs. Villanova (ND 69 - Villanova 86)
An Irish player had	
25+ points	was on 11/26/07 – Kyle McAlarney (25) vs. Colgate (ND 94 – Colgate 63)*
30+ points	was on 1/23/07 - Russell Carter (32) vs. St. John's (ND 68 - St. John's 71)
	was on 1/4/06 – Chris Quinn (37) vs. Pittsburgh (ND 97 – Pittsburgh 100 2OT)
40+ points	was on 11/28/93 - Monty Williams (42) vs. Valparaiso (ND 96 - Valparaiso 74)*
15 or more rebounds	was on 1/20/04 - Torin Francis (16) vs. Virginia Tech (ND 74 - Virginia Tech 63) was on 11/22/02 - Torin Francis (20) vs. Bucknell (ND 73 - Bucknell 42)*
	was on 11/24/07 – Luke Harangody (23 pts, 13 rebs) vs. Youngstown State (ND 87 – Youngstown State 75)*
20 points and 20 rebounds	was on 1/8/01 - Troy Murphy (25 pts, 20 rebs) vs. Seton Hall (ND 76 - Seton Hall 78)
	was on 2/3/07 - Tory Jackson (11) vs. South Florida (ND 63 - South Florida 69)
10 steals	
An opposing player had	
25+ points	
30+ points	
	was on 2/1/03 - Mike Sweetney (38), Georgetown (ND 93 - Georgetown 92 2OT)was on 2/8/87 - Danny Manning (40), Kansas (ND 60 - Kansas 70)
15 rebounds	
20 rebounds	
a "double-double"	was on 12/4/07 – Michael Beasley (19 pts, 13 rebs), Kansas State (ND 68 – Kansas State 59)
a "triple-double"	was on 2/21/06 - Marcus Williams (18 pts, 10 rebs, 13 asts) Connecticut (ND 74 - Connecticut 75 - OT)
20 points and 10 rebounds	was on 3/16/07 – Torrell Martin (20 pts, 11 rebs)Winthrop (ND 64 – Winthrop 74)
*indicates Notre Dame home game	e; #school record; @Joyce Center record
 	









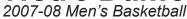
The Last Time In A BIG EAST Game...

Notre Dame Recorded a	The Last Time in A BIG EAST Game
	never
	never
	never
30-Point loss	was on 1/7/99 – ND 62, Villanova 93 (31 points)
Notre Dame Shot	
	was on 1/6/01 – 60.8% (31-51) vs. Rutgers (ND 87 – Rutgers 80)*
	was on 1/30/02 – 66.7% (34-51) vs. Pittsburgh (ND 89 - Pittsburgh 76)*
90% on FTs	
Notre Dame	0.45107.11010107.45.1.1.1.1
	was from 2/15/07 thru 3/3/07 (5 straight)
	nevel
	neve
Allowed 100 points	was on 1/17/07 vs. Villanova (ND 87 – Villanova 102
Scored less than 50 points	was on 1/6/07 vs. Georgetown (ND 48 - Georgetown 66)
Allowed less than 50 points	was on 3/4/04 vs. Georgetown (ND 61 – Georgetown 48)
-Played in a Multi-Overtime Game	
Won on a "last second" shot	was on 2/9/03 vs. Pittsburgh (ND 66 – Pittsburgh 64 – Torin Francis layup at 00:00.6)
	ul (ND 78 – DePaul 54)* – Colin Falls 19, Rob Kurz 15, Luke Harangody 13, Tory Jackson 13, Russell Carter 13
	nevel
Had figure scorers	never
	illustration was on was on 1750/07 vs. Syracuse (ND 105 - Syracuse 91) - Luke Harangody 15, Zach Hillesland (1 107 vs. Syracuse (ND 103 – Syracuse 91) – Luke Harangody (21 pts, 13 rebs), Zach Hillesland (14 pts, 10 rebs)
Had three players with double-doubleswas off 1/50/	
Had two 30-point scorers	
Had three 20-point scorers	was on 3/8/07 vs. Syracuse (ND 89 - Syracuse 83) - Russell Carter 24, Luke Harangody 20, Colin Falls 23
Made 10 three-point field goals	was on 3/9/07 – 10-26 (38.5%) vs. Georgetown (ND 82 – Georgetown 84)
Committed 10 turnovers or less	was on 3/3/07 – 9 turnovers vs. Rutgers (ND 73- Rutgers 66)
Commited 5 turnovers or less	was on 2/21/06 – 4 turnovers vs. Connecticut (ND 74 – Connecticut 75 - OT
	was on 2/8/00 – 26 turnovers vs. Villanova (ND 69 – Villanova 86)
Forced 25 turnovers	nevei
An Irish player had	
25+ points	was on 2/3/07 – Colin Falls (26) vs. South Florida (ND 63 – South Florida 69)
3U+ points	
40 - points	was on 1/4/06 – Chris Quinn (37) vs. Pittsburgh (ND 97 – Pittsburgh 100 - 20T
15 or more rehounds	was on 1/20/04 – Torin Francis (16) vs. Virginia Tech (ND 74 – Virginia Tech 63
20 rebounds	was on 1/20/04 = 10/11/11/20/04 = 10/11/11/20/04 = 10/11/11/20/04 = 10/11/11/20/04 = 10/11/11/20/04 = 10/11/11/20/04 = 10/11/11/20/04 = 10/11/11/20/04 = 10/11/11/20/04 = 10/11/11/20/04 = 10/11/11/20/04 = 10/11/11/20/04 = 10/11/20/04 =
a "double-double	was on 3/8/07 – Luke Harangody (20 pts, 10 rebs) vs. Syracuse (ND 89 – Syracuse 83
a "triple-double"	neve
20 points and 10 rebounds	was on 3/8/07 – Luke Harangody (20 pts, 10 rebs) vs. Syracuse (ND 89 – Syracuse 83
20 points and 20 rebounds	was on 1/8/01 – Troy Murphy (25 pts, 20 rebs) vs. Seton Hall (ND 76 – Seton Hall 78,
	nevel
10 steals	neve
An opposing player had	
5U+ POINTS	was on 3-9-07 – Jeff Green (30), Georgetown (ND 82 – Georgetown 84
oo+ points	was on 2/1/03 – Mike Sweetney (38), Georgetown (ND 93 – Georgetown 92 - 20T
40+ pullis	neve was on 2/3/07 - McHugh Mattis (16), South Florida (ND 63 - South Florida 69
20 rebounds	was on 3/8/07 - Nich lagh Mattis (10), South Flohida (ND 63 - South Flohida 69
a "double-double"	was on 3-9-07 – Jeff Green (30 pts, 12 rebs), Georgetown (ND 82 – Georgetown 84
a "triple-double"	was on 2/21/06 - Marcus Williams (18 pts, 10 rebs, 13 asts), Connecticut (ND 74 - Connecticut 75 - OT
20 points and 10 rebounds	was on 3-9-07 – Jeff Green (30 pts. 12 rebs). Georgetown (ND 82 – Georgetown 84
20 points and 10 rebounds	
20 points and 20 rebounds	was on 3-9-07 – Jeff Green (30 pts, 12 rebs), Georgetown (ND 82 – Georgetown 84) was on 2/9/02 - Mike Sweetney (35 pts,20 rebs), Georgetown (ND 116 - Georgetown 111 - 4OT) was on 2/21/05 – Marcus Williams (12), Connecticut (ND 74 – Connecticut 88)
20 points and 20 rebounds	was on 2/9/02 - Mike Sweetney (35 pts,20 rebs), Georgetown (ND 116 - Georgetown 111 - 40T

Note: Notre Dame began playing as a member of the BIG EAST Conference in 1995-96.

* indicates Notre Dame home game; @ indicates Joyce Center record; # indicates school record









Rob Kurz #31 Forward • Senior • 6-9 • 232 Lower Gwynedd, Pa. (Penn Charter)

SENIOR SEASON (2007-08):

Has started all nine contests for the Irish this season ... had team high 17 points against Northern Illinois (12/8) ... netted a season high 20 points

against Colgate (11/26) ... also brought down 10 rebounds against the Raiders to mark his second double-double of the season ... grabbed season high 11 rebounds vs. Youngstown State (11/24) ... played season high 31 minutes vs. Georgia Tech (11/19) ... was 3-of-5 behind the arc against the Yellow Jackets ... was perfect from the line (6-6) against Tech ... recorded 15 points against Monmouth in only 24 minutes of play (11/16) ... played 28 minutes vs. Long Island in season opener with a season high 19 points (11/12) ... recorded first double-double of the season (12th of career) ... was 8-of-12 from the field, tying career high eight field goals ... also had season high 10 rebounds vs. the Blackbirds ... recorded four blocked shots against Long Island, another season-high.

		Ca	reer S	tats	vs. Th	ne BIG	EAS	ST			
				3Pt.							
Opponent	G-GS	Min.	FG-	FG-	FT-	Reb.	Α	PF	BS	ST	Pts.
			FGA	FGA	FTA						
Cincinnati	1-1	29/29.0	1-3	0-0	3-5	7/7.0	0	3	0	0	5/5.0
Connecticut	2-0	27/13.5	2-5	2-2	0-2	7/3.5	0	2	0	1	6/6.0
DePaul	4-2	112/28.0	15-24	7-8	5-8	25/6.3	7	7	4	3	42/10.5
Georgetown	5-4	127/25.4	12-29	4-9	15-15	30/6.0	4	10	4	4	40/8.0
Louisville	2-1	47/23.5	2-11	1-4	8-10	13/6.5	7	8	3	0	13/6.5
Marquette	3-2	80/26.7	7-19	0-4	2-3	10/3.3	1	5	3	1	16/5.3
Pittsburgh	1-0	15/15.0	2-2	0-0	2-2	2/2.0	0	3	0	0	6/6.0
Providence	4-2	77/19.3	10-23	0-3	5-12	19/4.8	1	7	5	1	28/7.0
Rutgers	2-1	40/20.0	5-9	1-1	4-5	8/4.0	3	5	1	0	15/7.5
St. John's	1-1	27/27.0	1-8	0-3	5-6	9/9.0	0	3	2	1	7/7.0
Seton Hall	2-1	46/23.0	5-7	1-2	15-19	10/5.0	2	6	3	0	26/13.0
South Florida	3-1	75/25.0	8-16	3-3	12-14	22/7.3	1	7	7	2	31/10.3
Syracuse	2-2	53/26.5	5-17	1-2	12-15	11/5.5	1	2	2	1	17/8.5
Villanova	3-3	67/22.3	7-19	0-3	7-10	21/7.0	0	9	2	3	21/7.0
West Virginia	3-1	42/14.0	2-5	0-0	4-7	12/4.0	1	3	1	0	8/2.7

Career Highs	
Points	25 vs. Lehigh (11-27-06)
Field Goals8 vs. Lafayette (11-20-05) and	Long Island (11-12-07)
Field Goals Attempted13 vs. Alabama (12-7-0	06) and DePaul (2-8-07)
Field-Goal Percentage	1.000 on four occasions
Three-Point Field Goals	3 on three occasions
Three-Point Field Goals Attempted 5 vs. 0	Georgia Tech (11-19-07)
Three-Point Field Goal Percentage	1.000 on nine occasions
Free Throws	12 vs. Lehigh (11-27-06)
Free Throws Attempted 13 vs. Lehigh (11-27-0	6) and Rider (12-28-06)
Free-Throw Percentage	1.000 on 20 occasions
Rebounds	12 on three occasions
Assists	7 vs. Elon (12-16-06)
Blocked Shots	5 vs. Wofford (12-30-05)
Steals	3 on three occasions
Minutes43 vs	Georgetown (1-24-06)

		Total						Rebo	unds							
Орр.	Min.	FG-FGA	Pct.	3FG-FGA	Pct.	FT-FTA	Pct.	Off.	Def.	Total	PF	Α	TO	BLK	Stl.	Pts.
Long Island (S)	28	8-12	.667	1-3	.333	2-2	1.000	2	8	10	2	3	0	4	0	19
Monmouth (S)	24	5-9	.556	1-1	1.000	4-7	.571	2	3	5	2	3	4	1	0	15
Baylor (S)	27	2-11	.182	2-4	.500	7-8	.875	1	4	5	4	0	2	0	1	13
Georgia Tech (S)	31	3-6	.500	3-5	.600	6-6	1.000	2	3	5	4	4	3	2	1	15
Youngstown State (S)	26	3-5	.600	0-0	.000	2-3	.667	1	10	11	2	4	0	2	0	8
Colgate (S)	28	7-10	.700	0-2	.000	6-6	1.000	5	5	10	2	4	2	1	1	20
Eastern Michigan (S)	27	2-5	.400	0-0	.000	3-7	.429	2	4	6	3	4	2	3	0	7
Kansas State (S)	21	3-5	.600	0-1	.000	0-0	.000	0	3	3	2	0	4	1	1	6
Northern Illinois (S)	19	4-7	.571	2-2	1.000	7-8	.875	1	5	6	3	2	1	0	0	17

							Career Sta	tistics									
					3-Point				Reb	ounds							
YEAR	G-S	MIN/AVG	FG-FGA	PCT.	FG-FGA	PCT.	FT-FTA	PCT.	0	D	TOT	AVG.	AST.	STL	BLK	PF-D	PTS/AVG
2004-05	14-0	66/4.7	5-14	.357	1-3	.333	8-14	.571	8	8	16	1.1	3	1	2	9-1	19/1.4
BIG EAST	4-0	4/1.0	0-0	.000	0-0	.000	0-0	.000	0	0	0	0.0	0	0	0	0-0	0/0.0
2005-06	30-12	638/21.3	61-131	.466	11-25	.440	58-75	.773	55	97	152	5.1	19	15	26	76-3	191/6.4
BIG EAST	16-5	339/21.2	32-71	.451	6-13	.462	33-44	.750	25	50	75	4.7	6	7	11	37-1	103/6.5
2006-07	31-30	868/28.0	113-226	.500	21-49	.429	145-179	.810	94	154	248	8.0	53	24	46	85-1	392/12.6
BIG EAST	15-14	434/28.9	45-107	.421	10-25	.400	56-77	.727	43	64	107	7.1	19	6	23	41-0	156/10.4
2007-08	9-9	231/25.7	37-70	.529	9-18	.500	37-47	.787	16	45	61	6.8	24	4	14	24-0	120/13.3
BIG EAST	0-0	0/0.0	0-0	.000	0-0	.000	0-0	.000	0	0	0	0.0	0	0	0	0-0	0/0.0.0
TOTALS	84-51	1803/21.5	216-441	.490	42-95	.422	248-315	.787	173	304	477	5.7	99	44	88	194-5	722/8.6
BIG EAST	35-19	777/22.2	77-178	.432	16-38	.421	89-121	.735	68	115	182	5.2	25	13	34	78-1	259/7.4





Ryan Ayers #42 Guard/Forward • Junior • 6-7 • 210 Blue Bell, Pa. (Germantown Academy)

JUNIOR SEASON (2007-08):

Has been in the starting lineup for all nine games ... registered second double-figure scoring effort of the season (and third of his career) against

Eastern Michigan (12/1) when he finished with 12 points, hitting 4-5 shots from the field, including 3-4 from three-point range ... matched career-high with three assists vs. Youngstown State (11/24) ... netted a personal-best 13 points and five field goals against Monmouth (11/16) in addition to grabbing a career-high seven rebounds ... posted season-high 32 minutes against the Hawks ... made first career season-opener start with the Irish against Long Island (11/12) and second of his career.

		Ca	reer S	tats	vs. T	he BIG	EAS	ST			
				3Pt.							
Opponent	G-GS	Min.	FG-	FG-	FT-	Reb.	Α	PF	BS	ST	Pts.
			FGA	FGA	FTA						
Cincinnati	1-0	30/30.0	4-4	4-4	0-0	1/1.0	0	1	1	0	12/12.0
Connecticut	0-0	0/0.0	0-0	0-0	0-0	0/0.0	0	0	0	0	0/0.0
DePaul	3-0	28/9.3	2-4	2-4	0-0	3/3.0	1	0	0	0	3/1.0
Georgetown	2-0	14/7.0	0-1	0-1	0-0	0/0.0	0	0	0	1	0/0.0
Louisville	1-0	3/3.0	0-0	0-0	0-0	0/0.0	0	1	0	0	0/0.0
Marquette	3-0	18/6.0	1-3	0-2	2-2	2/0.7	0	1	0	2	4/1.3
Pittsburgh	1-0	6/6.0	0-0	0-0	0-0	0/0.0	0	1	0	0	0/0.0
Providence	2-1	21/10.5	2-4	1-1	0-0	2/1.0	1	2	0	1	5/2.5
Rutgers	2-0	13/6.5	2-3	2-3	0-0	1/0.5	0	1	0	0	6/3.0
St. John's	0-0	0/0.0	0-0	0-0	0-0	0/0.0	0	0	0	0	0/0.0
Seton Hall	2-0	17/8.5	2-2	2-2	0-0	1/0.5	1	0	0	0	6/3.0
South Florida	2-0	21/10.5	2-6	1-3	0-1	4/2.0	0	0	0	2	5/2.5
Syracuse	2-0	20/10.0	2-5	1-4	2-2	1/0.5	0	3	1	0	7/3.5
Villanova	2-0	18/9.0	2-5	2-5	2-3	1/1.0	0	1	1	0	8/4.0
\M+\/::-:-	0.0	E/0 E	4.4	4.4	0.0	0/0.0	0	0	0	٥	2/4 5

Career Hi	ghs
Points	13 vs. Monmouth (11-16-07)
Field Goals	5 vs. Monmouth (11-16-07)
Field Goals Attempted	8 on three occasions
Field-Goal Percentage	1.000 on five occasions
Three-Point Field Goals	4 vs. Cincinnati (2-18-07)
Three-Point Field Goals Attempted	4 on six occasions
Three-Point Field Goal Percentage	1.000 on seven occasions
Free Throws	3 vs. Stony Brook (12-30-06)
Free Throws Attempted	4 vs. Stony Brook (12-30-06)
Free-Throw Percentage	1.000 on six occasions
Rebounds 7 vs. Winston-Salem St	. (11-29-06) and Monmouth (11-16-07)
Assists	3 on three occasions
Blocked Shots	2 vs. Monmouth (11-16-07)
Steals	5 vs. Winthrop (3-16-07)
Minutes	34 vs. Michigan (3-20-06)

		Total						Rebo	unds							
Орр.	Min.	FG-FGA	Pct.	3FG-FGA	Pct.	FT-FTA	Pct.	Off.	Def.	Total	PF	Α	TO	BLK	Stl.	Pts.
Long Island (S)	24	3-8	.375	2-4	.500	0-0	.000	0	4	4	3	1	0	1	1	8
Monmouth (S)	32	5-6	.833	3-4	.750	0-0	.000	2	5	7	0	3	1	2	0	13
Baylor (S)	27	3-6	.500	3-5	.600	0-0	.000	1	2	3	3	1	1	0	0	9
Georgia Tech (S)	18	1-3	.333	1-2	.500	0-0	.000	1	1	2	0	0	0	0	1	3
Youngstown State (S)	26	2-8	.250	2-5	.400	0-0	.000	2	1	3	1	3	2	0	1	6
Colgate (S)	20	3-7	.429	1-4	.250	2-2	1.000	0	2	2	1	0	1	0	1	9
Eastern Michigan (S)	27	4-5	.800	3-4	.750	1-1	1.000	0	1	1	0	0	0	0	0	12
Kansas State (S)	30	2-8	.250	1-2	.500	0-1	.000	1	2	3	2	2	0	1	2	5
Northern Illinois (S)	19	4-6	.667	2-4	.500	1-3	.333	1	3	4	1	3	0	0	1	11

							Career Sta	atistics									
					3-Point				Rebo	ounds							
YEAR	G-S	MIN/AVG	FG-FGA	PCT.	FG-FGA	PCT.	FT-FTA	PCT.	0	D	TOT	AVG.	AST.	STL	BLK	PF-D	PTS/AVG
2005-06	18-0	123/6.8	6-22	.273	3-12	.250	4-4	1.000	3	9	12	0.7	3	3	2	11-0	19/1.1
BIG EAST	8-0	27/3.4	2-5	.400	1-2	.500	0-0	.000	0	1	1	0.3	0	3	0	5-0	5/0.6
2006-07	30-1	358/11.9	28-67	.418	18-48	.375	14-18	.778	9	32	41	1.4	13	15	5	29-0	88/2.9
BIG EAST	15-1	175/11.7	18-30	.600	15-25	.600	6-8	.750	2	11	13	.09	3	3	3	12-0	57/3.8
2007-08	9-9	223/24.8	27-57	.474	18-34	.529	4-7	.571	8	21	29	3.2	13	7	4	11-0	76/8.4
BIG EAST	0-0	0/0	0-0	.000	0-0	.000	0-0	.000	0	0	0	0.0	0	0	0	0-0	0/0.0
TOTAL	57-10	704/12.4	61-146	.418	39-94	.415	22-29	.759	20	62	82	1.4	29	25	11	51-0	183/3.2
BIG EAST	23-1	190/8.2	20-35	.5757	15-25	.600	6-8	.750	2	11	13	0.4	3	6	3	17-0	59/2.7

8/4.0 2/2.0





Zach Hillesland #33 Forward • Junior • 6-9 • 233 Toledo, Ohio (St. John's Jesuit)

JUNIOR SEASON (2007-08):

Versatile player that brings spark to the Irish off the bench ... has grabbed five or more rebounds in all nine contests ... was 6-of-8 from the line vs.

Northern Illinois, matching a career record six free throws (12/8) ... followed Georgia Tech performance with a 10-point performance vs. Youngtown State (11/24) to record first back-to-back double-figure scoring effort of his career ... netted 12 points for the Irish against Georgia Tech (11/19) while playing a season-high 27 minutes ... finished with nine points and six rebounds in win over Monmouth (11/16) ... grabbed a season-high nine rebounds versus scored eight points and grabbed a season-high seven rebounds vs. Long Island (11/12).

		Ca	reer S	itats v	/s. Tl	he BIG	EAS	ST			
				3Pt.							
Opponent	G-GS	Min.	FG-	FG-	FT-	Reb.	Α	PF	BS	ST	Pts.
			FGA	FGA	FTA						
Cincinnati	1-0	19/19.0	3-5	0-0	1-2	3/3.0	3	5	0	1	7/7.0
Connecticut	0-0	0/0.0	0-0	0-0	0-0	0/0.0	0	0	0	0	0/0.0
DePaul	2-0	32/16.0	2-6	0-0	0-0	4/2.0	5	4	1	2	4/2.0
Georgetown	2-0	36/18.0	4-6	0-0	1-2	9/4.5	0	3	0	3	9/4.5
Louisville	1-0	9/9.0	2-2	0-0	2-3	2/2.0	1	0	0	1	6/6.0
Marquette	2-0	22/11.0	2-3	0-0	1-4	5/2.5	2	4	1	1	5/2.5
Pittsburgh	1-0	1/1.0	0-0	0-0	0-0	0/0.0	0	0	0	0	0/0.0
Providence	2-0	36/18.0	7-11	0-0	0-3	8/4.0	3	3	0	2	14/7.0
Rutgers	2-0	23/11.5	2-4	0-0	0-0	8/4.0	3	4	0	0	4/2.0
St. John's	1-0	32/32.0	3-8	0-0	0-3	6/6.0	1	2	0	1	6/6.0
Seton Hall	2-0	25/12.5	6-10	0-0	0-1	10/5.0	8	1	1	2	12/6.0
South Florida	2-1	40/20.0	5-8	0-0	3-4	6/3.0	6	5	3	1	13/6.5
Syracuse	2-1	47/23.5	6-10	0-0	6-6	14/7.0	7	6	2	2	18/9.0

	Career Highs
Points	14 vs. Syracuse (1-30-07) and Provdience (2-15-07)
Field Goals	
Field Goals Attempted	11 vs. Providence (2-15-07)
Field-Goal Percentage	1.000 on eight occasions
Three-Point Field Goals	
Three-Point Field Goals At	tempted
Three-Point Field Goal Per	centage
Free Throws	6 vs. Syracuse (1-30-07) and Northern Illinois (12-8-07)
Free Throws Attempted	
Free-Throw Percentage	1.000 on seven occasions
Rebounds	12 vs. IPFW (11-10-06)
Assists	8 vs. Seton Hall (1-14-07)
Blocked Shots	2 vs. South Florida (1-21-07)
Steals	3 vs. Lafayette (11-14-06) and Northern Illinois (12-8-07)
Minutes	

Season Stats

Villanova

West Virginia 1-0

2-0 37/18.5

14/14.0

1-7 0-0 6-9

0-0 0-0 3/3.0

		Total						Rebo	unds							
Орр.	Min.	FG-FGA	Pct.	3FG-FGA	Pct.	FT-FTA	Pct.	Off.	Def.	Total	PF	Α	TO	BLK	Stl.	Pts.
Long Island	24	4-9	.444	0-0	.000	0-1	.000	2	5	7	1	3	1	1	1	8
Monmouth	15	3-6	.500	0-0	.000	3-3	1.000	3	3	6	1	0	2	0	2	9
Baylor	16	1-3	.333	0-0	.000	1-2	.500	2	3	5	1	1	1	0	0	3
Georgia Tech	27	4-5	.800	0-0	.000	4-6	.667	1	4	5	4	2	4	0	2	12
Youngstown State	18	4-5	.800	0-0	.000	2-3	.667	3	2	5	3	3	4	2	1	10
Colgate	18	0-3	.000	0-0	.000	4-4	1.000	2	2	4	3	2	2	0	0	4
Eastern Michigan	24	2-3	.667	0-0	.000	0-0	.000	2	4	6	0	1	0	0	0	4
Kansas State	22	0-4	.000	0-0	.000	0-0	.000	5	4	9	1	2	0	1	1	0
Northern Illinois	16	1-3	.333	0-0	.000	6-8	.750	0	5	5	1	4	1	0	3	8

							Career Sta	atistics									
YEAR	G-S	MIN/AVG	FG-FGA	PCT.	3-Point FG-FGA	PCT.	FT-FTA	PCT.	Reb O	ounds D	тот	AVG.	AST.	STL	BLK	PF-D	PTS/AVG
2005-06	13-0	29/2.2	3-6	.500	0-0	.000	2-2	1.000	0	3	3	0.2	3	0	0	5-0	8/0.6
BIG EAST	5-0	7/1.4	1-1	1.000	0-0	.000	0-0	.000	0	0	0	0.0	1	0	0	1-0	2/0.4
2006-07	32-4	628/19.6	70-121	.579	0-0	.000	44-76	.579	41	112	153	4.8	71	33	13	81-1	184/5.8
BIG EAST	16-2	339/21.2	40-76	.526	0-0	.000	20-36	.556	21	60	81	5.1	42	14	8	44-1	100/6.3
2007-08	9-0	180/20.0	19-41	.463	0-0	.000	20-27	.741	20	32	52	5.8	18	10	4	15-0	58/6.4
BIG EAST	0-0	0/0.0	0-0	.000	0-0	.000	0-0	.000	0	0	0	0.0	0	0	0	0-0	0/0.0
TOTALS	54-4	837/15.5	92-168	.548	0-0	.000	66-105	.629	61	147	208	3.9	92	43	17	101-1	250/4.6
BIG EAST	21-2	346/16.8	41-77	.532	0-0	.000	20-36	.555	21	60	81	3.8	45	14	8	41-1	102/4.8





Kyle McAlarney #23 Guard • Junior • 6-0 • 196 Staten Island, N.Y. (Moore Catholic)

JUNIOR SEASON (2007-08):

Scored Notre Dame's final nine points and finished with 18 points against Kansas State (12/4) ... named to the BIG EAST Weekly Honor Roll (12/3)

... recorded third consecutive 20-plus point outing vs. Eastern Michigan (12/1) hitting 8-10 from the field and 5-7 from beyond the arc ... set career-high 25 points, just two days after 23-point contest against Colgate (11/26) ... was 7-of-10 from behind the arc against the Raiders ... scored 23 points on 5-10 shooting from three-point range vs. Youngstown State (11/24) ... played 39 minutes against Baylor, a career high (11/18) ... posted 13 points against Monmouth (11/16) ... played 30-plus minutes in all eight games.

Career Stats vs. The BIG EAST													
Opponent	G-GS	Min.	FG-	3Pt. FG-	FT-	Reb.	Α	PF	BS	ST	Pts.		
			FGA	FGA	FTA					•			
Cincinnati	0-0	0/0.0	0-0	0-0	0-0	0/0.0	0	0	0	0	0/0.0		
Connecticut	1-1	10/10.0	1-2	0-1	0-0	1/1.0	2	1	0	0	2/2.0		
DePaul	2-0	32/16.0	3-7	2-5	0-0	3/1.5	2	2	0	0	8/4.0		
Georgetown	2-0	27/13.5	1-7	0-4	0-0	2/1.0	1	0	0	0	2/1.0		
Louisville	1-1	33/33.0	2-7	2-6	2-2	3/3.0	4	3	0	0	8/8.0		
Marquette	2-2	73/36.5	9-19	3-8	1-1	8/4.0	12	6	0	3	22/11.0		
Pittsburgh	1-0	18/18.0	1-2	1-2	0-0	1/1.0	1	5	0	0	3/3.0		
Providence	2-1	59/29.5	7-10	6-7	3-3	5/2.5	6	1	0	0	23/11.5		
Rutgers	1-1	34/34.0	2-6	2-6	0-0	2/2.0	8	1	0	2	6/6.0		
St. John's	0-0	0/0.0	0-0	0-0	0-0	0/0.0	0	0	0	0	0/0.0		
Seton Hall	1-1	15/15.0	0-0	0-0	0-0	2/2.0	4	2	0	0	0/0.0		
South Florida	1-1	26/26.0	1-4	1-3	3-4	1/0.0	2	0	0	1	6/6.0		
Syracuse	1-0	20/20.0	1-3	1-2	0-0	3/3.0	3	0	0	0	3/3.0		
Villanova	1-0	22/22.0	3-7	3-5	4-4	3/3.0	0	2	0	0	13/13.0		
West Virginia	1-0	27/27.0	1-2	1-2	0-0	1/1.0	3	0	0	0	3/3.0		

	Career Highs
Points	
Field Goals8	3 vs. Colgate (11-26-07) and Eastern Michigan (12-1-07)
Field Goals Attempted13 v	s. Youngstown State (11-24-07) and Kansas State (12-4-07)
Field-Goal Percentage	1.000 on three occasions
Three-Point Field Goals	7 vs. Rider (12-28-06) and Colgate (11-26-07)
Three-Point Field Goals Atter	mpted10 vs. Youngstown State (11-24-07) and Colgate (11-26-07)
Three-Point Field Goal Perce	entage1.000 on three occasions
Free Throws	.6 vs. Elon (12-16-06) and Youngstown State (11-24-07)
Free Throws Attempted	8 vs. Youngstown State (11-24-07)
	1.000 on 15 occasions
Rebounds	5 vs. Kansas State (12-4-07)
	12 vs. Lafayette (11-14-06)
Blocked Shots	
Steals	3 vs. Vanderbilt (3-15-06) and Portland (12-19-06)
Minutes	

		Total						Rebo	unds							
Орр.	Min.	FG-FGA	Pct.	3FG-FGA	Pct.	FT-FTA	Pct.	Off.	Def.	Total	PF	Α	TO	BLK	Stl.	Pts.
Long Island (S)	32	2-5	.400	1-3	.333	2-2	1.000	0	1	1	2	7	2	0	0	7
Monmouth (S)	30	5-12	.417	3-9	.333	0-0	.000	1	3	4	0	3	3	0	1	13
Baylor (S)	39	1-11	.091	1-4	.250	0-1	.000	0	4	4	4	3	2	0	0	3
Georgia Tech (S)	36	3-8	.375	1-4	.250	0-0	.000	1	1	2	1	4	3	0	2	7
Youngstown State (S)	33	6-13	.462	5-10	.500	6-8	.750	0	1	1	1	3	2	0	1	23
Colgate (S)	32	8-12	.667	7-10	.700	2-2	1.000	0	2	2	0	5	0	0	1	25
Eastern Michigan (S)	34	8-10	.800	5-7	.714	0-0	.000	0	1	1	2	4	2	0	1	21
Kansas State (S)	36	6-13	.462	2-5	.400	4-4	1.000	1	4	5	2	2	2	0	2	18
Northern Illinois (S)	27	6-10	.600	5-9	.556	0-0	.000	1	1	2	0	1	0	0	1	17

							Career Sta	atistics									
YEAR	G-S	MIN/AVG	FG-FGA	PCT.	3-Point FG-FGA	PCT.	FT-FTA	PCT.	Rebo	ounds D	тот	AVG.	AST.	STL	BLK	PF-D	PTS/AVG
2005-06	29-10	649/22.4	61-131	.466	40-93	.430	30-33	.909	11	37	48	1.7	72	16	1	37-1	192/6.6
BIG EAST	16-9	390/24.4	32-75	.427	22-55	.400	13-14	.929	8	27	35	2.2	48	6	0	23-1	99/6.2
2006-07	12-12	358/29.8	42-86	.488	26-56	.464	14-17	.824	7	20	27	2.3	65	13	0	6-0	124/10.3
BIG EAST	0-0	0/0.0	0-0	.000	0-0	.000	0-0	.000	0	0	0	0.0	0	0	0	0-0	0/0.0
2007-08	9-9	299/33.2	45-94	.479	30-61	.492	14-17	.824	4	18	22	2.4	32	9	0	12-0	134/14.9
BIG EAST	0-0	0/0.0	0-0	.000	0-0	.000	0-0	.000	0	0	0	0.0	0	0	0	0-0	0/0.0
TOTALS	50-31	1306/26.1	148-311	.476	96-210	.457	58-67	.866	22	75	97	1.9	169	38	1	55-1	450/9.0
BIG EAST	16-9	390/24.4	32-75	.427	22-55	.400	13-14	.929	8	27	35	2.2	48	6	0	23-1	99/6.2

2/0.5

7/2.3

13/4.3

14/4.7

2/1.0

0

3 0

0 0





Luke Zeller #40 Forward/Center • Junior • 6-10 • 239 Washington, Ind. (Washington)

JUNIOR SEASON (2007-08):

grabbed season-high five rebounds vs. Northern Illinois (12/8) ... nailed two key three-pointers in second half of win versus Kansas State (12/4) ...

matched career high 14 points in just 16 minutes of play against Colgate (11/26) ... knocked down four-of-five three point shots vs. the Raiders ... was five-of-six (.833) against Long Island in the season opener, posting 12 points for the Irish (11/12) ... comes off the bench to provide help down low, while also being able to find an outside shot.

		Ca	reer S	tats v	/s. Tl	ne BIG	EAS	ST			
				3Pt.							
Opponent	G-GS	Min.	FG- FGA	FG- FGA	FT- FTA	Reb.	Α	PF	BS	ST	Pts.
Cincinnati	1-0	4/4.0	0-0	0-0	0-0	0/0.0	0	1	0	0	0/0.0
Connecticut	1-0	6/6.0	2-4	1-3	0-0	2/2.0	0	0	0	0	5/5.0
DePaul	3-1	39/9.8	0-5	0-4	1-2	10/5.0	2	5	0	3	1/0.3
Georgetown	4-1	47/11.8	3-11	1-7	1-2	4/1.0	1	8	0	2	8/2.0
Louisville	2-1	25/12.5	4-8	2-5	0-0	7/3.5	2	5	0	0	10/5.0
Marquette	3-0	12/4.0	1-3	1-2	0-0	3/1.0	0	2	0	0	0/0.0
Pittsburgh	1-1	38/38.0	4-12	3-10	0-0	5/5.0	3	3	1	0	11/11.0
Providence	2-0	16/8.0	0-2	0-1	0-0	1/0.5	3	2	0	0	0/0.0
Rutgers	2-0	8/4.0	1-1	0-0	0-0	2/1.0	0	2	0	0	2/1.0
St. John's	1-0	9/9.0	0-1	0-1	0-0	1/1.0	0	3	0	0	0/0.0

1-2 0-1 0-0 0/0.0

3-8

4-11 5-8 0-0 12/4.0

5-12 3-9 1-2 3/1.0

1-6 0-0

0-1 0-0 2/1.0

8/2.7

0

6

0 5

Seton Hall

Villanova

South Florida 3-0

Syracuse 3-0

West Virginia 2-2

2-0 6/3.0

3-0

32/10.7

43/14.3

29/9.7

18/9.0

Career High	ghs
Points 14 vs. E	lon (12-16-06) and Colgate (11-26-07)
Field Goals	5 on four occasions
Field Goals Attempted	12 vs. Pittsburgh (1-4-06)
Field-Goal Percentage	1.000 on seven occasions
Three-Point Field Goals	4 vs. Colgate (11-26-07)
Three-Point Field Goals Attempted	
Three-Point Field Goal Percentage	1.000 on seven occasions
Free Throws	4 vs. Florida International (12-10-05)
Free Throws Attempted4 vs. Florida Interna	itional (12-10-05) and Lehigh (11-27-06)
Free-Throw Percentage	1.000 on four occasions
Rebounds	9 on three occasions
Assists	3 on four occasions
Blocked Shots	2 on three occasions
Steals	2 on three occasions
Minutes	

		Total						Rebo	unds							
Орр.	Min.	FG-FGA	Pct.	3FG-FGA	Pct.	FT-FTA	Pct.	Off.	Def.	Total	PF	Α	TO	BLK	Stl.	Pts.
Long Island	17	5-6	.833	2-3	.667	0-0	.000	0	3	3	0	1	0	0	1	12
Monmouth	19	1-4	.250	0-1	.000	0-0	.000	1	3	4	2	2	1	0	0	2
Baylor	15	2-4	.500	1-1	1.000	1-2	.500	1	2	3	0	0	0	0	0	6
Georgia Tech	8	0-1	.000	0-1	.000	0-0	.000	0	0	0	0	0	0	0	0	0
Youngstown State	15	2-4	.500	0-1	.000	0-0	.000	0	2	2	3	0	0	1	0	4
Colgate	16	5-8	.625	4-5	.800	0-0	.000	3	1	4	2	0	0	0	2	14
Eastern Michigan	13	1-2	.500	1-1	1.000	0-0	.000	0	2	2	2	0	1	0	0	3
Kansas State	9	2-4	.500	2-4	.500	0-0	.000	1	0	1	0	0	0	0	0	6
Northern Illinois	15	2-4	.500	1-3	.333	1-2	.500	1	4	5	1	2	0	0	0	6

							Career Sta	atistics									
YEAR	G-S	MIN/AVG	FG-FGA	PCT.	3-Point FG-FGA	PCT.	FT-FTA	PCT.	Rebo	ounds D	тот	AVG.	AST.	STL	BLK	PF-D	PTS/AVG
2005-06	27-9	371/13.7	32-88	.364	20-59	.339	8-17	.471	22	63	85	3.1	28	3	7	40-1	92/3.4
BIG EAST	14-3	165/11.8	13-42	.310	8-30	.267	2-4	.500	11	21	32	2.3	13	1	3	20-0	36/2.6
2006-07	32-16	398/12.4	46-94	.489	17-43	.395	12-18	.667	24	45	69	2.2	16	8	12	67-1	121/3.8
BIG EAST	16-3	150/9.4	14-33	.424	6-22	.273	1-2	.500	6	20	26	1.6	4	3	3	22-0	35/2.2
2007-08	9-0	127/14.1	20-37	.541	11-20	.550	2-4	.500	7	17	24	2.7	5	3	1	12-0	53/5.9
BIG EAST	0-0	0/0.0	0-0	.000	0-0	.000	0-0	.000	0	0	0	0.0	0	0	0	0-0	0/0.0
TOTALS	68-25	896/13.2	98-219	.447	48-122	.393	22-39	.564	53	125	178	2.6	49	14	20	119-2	266/3.9
BIG EAST	30-6	315/10.5	27-75	.360	14-52	.269	3-6	.500	17	41	58	1.9	17	4	6	42-0	71/2.4



2007-08 Men's Basketball





Luke Harangody #44 Forward • Sophomore • 6-8 • 251 Schererville, Ind. (Andrean)

SOPHOMORE SEASON (2007-08):

Leads team in scoring (17.1) and rebounding (9.2) ... despite suffering a torn ligament in his right thumb at the beginning of the season, has

been strong force inside for Notre Dame ... currently has a seven-game double-figure scoring ... recorded fourth double-double of the season vs. Northern Illinois with 14 points and 12 rebounds (12/8) ... finished with third double-double of season as he finished with 19 points and career-high 14 rebounds vs. Kansas State (12/4) ... tallied 18 points and grabbed seven rebounds against Eastern Michigan (12/1) ... recorded third consecutive 20-plus point outing vs. Youngstown State (11/24) ... with a career-high 25 points and registered second consecutive double-double with 13 boards vs. the Penguins ... scored 22 points in back-to-back outings against Baylor (11/18) and Georgia Tech (11/19) at the Paradise Jam ... recorded first double-double of the season against the Yellow Jackets with 11 rebounds ... also played 35 minutes for a career high against Georgia Tech ... led the Irish in points (22), rebounds (11), steals (3) and blocked shots (3) vs. the Yellow Jackets ... started first career home-opener against Long Island, posting 15 points ... named to all-tournament team at Paradise Jam ... two-time member of BIG EAST Weekly Honor Roll (11/26) and (12/10).

		Ca	reer S	tats	vs. Tl	ne BIG	EAS	ST			
				3Pt.							
Opponent	G-GS	Min.	FG-	FG-	FT-	Reb.	Α	PF	BS	ST	Pts.
			FGA	FGA	FTA						
Cincinnati	1-1	27/27.0	5-8	0-0	1-2	8/8.0	4	2	0	1	11/11.0
Connecticut	0-0	0/0.0	0-0	0-0	0-0	0/0.0	0	0	0	0	0/0.0
DePaul	2-2	43/21.5	7-22	0-0	4-6	16/8.0	3	2	0	3	18/9.0
Georgetown	2-1	36/18.0	4-12	0-0	8-10	5/2.5	3	9	0	2	16/8.0
Louisville	1-0	21/21.0	7-11	0-0	1-1	6/6.0	0	1	0	0	15/15.0
Marquette	1-1	29/29.0	6-12	1-1	8-11	7/7.0	7	2	0	2	21/21.0
Pittsburgh	0-0	0/0.0	0-0	0-0	0-0	0/0.0	0	0	0	0	0/0.0
Providence	1-1	12/12.0	3-5	0-0	0-0	2/2.0	1	4	0	0	6/6.0
Rutgers	1-1	28/28.0	4-13	0-0	2-3	7/7.0	1	4	1	2	10/10.0
St. John's	1-1	12/12.0	0-2	0-0	1-2	3/3.0	0	3	0	0	1/1.0
Seton Hall	1-1	22/22.0	5-11	0-0	2-4	5/5.0	1	3	1	0	12/12.0
South Florida	2-2	41/20.5	5-13	0-0	4-5	14/7.0	1	7	1	0	14/7.0
Syracuse	2-2	63/31.5	15-33	0-0	11-12	24/12.0	0	7	1	1	41/20.5
Villanova	2-2	56/28.0	6-14	0-0	5-6	11/5.5	1	6	2	2	17/8.5
West Virginia	1-0	19/19.0	4-7	0-0	3-4	5/5.0	1	0	0	0	11/11.0

	Career Highs
Points	25 vs. Youngtown State (11-24-07)
Field Goals	12 vs. Youngstown State (11-24-07)
Field Goals Attempted	
Field-Goal Percentage	
Three-Point Field Goals	
Three-Point Field Goals Attempt	ed—
Three-Point Field Goal Percenta	ge—
Free Throws	8 vs. Portland (12-19-06) and Marquette (2-24-07)
	9 on three occasions
	1.000 on 15 occasions
Rebounds	14 vs. Kansas State (12-4-07)
	a. Army (12-21-06) and Youngstown State (11-24-07)
Steals	3 on four occasions
Minutes	

		lotal						Rebo	unds							
Орр.	Min.	FG-FGA	Pct.	3FG-FGA	Pct.	FT-FTA	Pct.	Off.	Def.	Total	PF	Α	TO	BLK	Stl.	Pts.
Long Island (S)	24	7-12	.583	0-0	.000	1-4	.250	1	5	6	3	3	5	2	1	15
Monmouth (S)	22	4-6	.667	0-0	.000	0-0	.000	1	4	5	2	2	0	0	0	8
Baylor (S)	29	9-14	.643	0-0	.000	4-5	.800	5	3	8	3	0	4	0	1	22
Georgia Tech (S)	35	8-19	.421	0-0	.000	6-9	.667	5	6	11	2	1	3	3	3	22
Youngstown State (S)	27	12-17	.706	0-0	.000	1-2	.500	1	12	13	2	4	1	0	1	25
Colgate (S)	19	5-11	.455	0-0	.000	1-1	1.000	2	5	7	3	1	0	0	1	11
Eastern Michigan (S)	25	7-12	.583	0-0	.000	4-4	1.000	3	4	7	3	3	1	1	1	18
Kansas State (S)	31	9-19	.474	0-0	.000	1-1	1.000	7	7	14	3	1	2	0	1	19
Northern Illinois (S)	21	5-7	.714	0-0	.000	4-4	1.000	4	8	12	2	2	3	2	0	14

							Career Sta	atistics									
\/=+B					3-Point				Rebo	ounds					D1.14		D=0/41/0
YEAR	G-S	MIN/AVG	FG-FGA	PCT.	FG-FGA	PCT.	FT-FTA	PCT.	0	<u> </u>	TOT	AVG.	AST.	STL	BLK	PF-D	PTS/AVG
2006-07	32-16	658/20.6	133-290	.459	0-1	.000	93-114	.816	85	112	197	6.2	38	28	15	83-3	359/11.2
BIG EAST	16-13	354/22.1	62-149	.416	0-0	.000	39-52	.750	46	60	106	6.6	13	13	7	45-1	163/10.2
2007-08	9-9	233/25.9	66-117	.564	0-0	.000	22-30	.733	29	54	83	9.2	17	9	8	23-0	154/17.1
BIG EAST	0-0	0/0.0	0-0	.000	0-0	.000	0-0	.000	0	0	0	0.0	0	0	0	0-0	0/0.0
TOTALS	41-25	891/21.7	199-407	.489	0-1	.000	115-144	.799	114	166	280	6.8	55	37	23	106-3	513/12.5
BIG EAST	16-13	354/22.1	62-149	.416	0-0	.000	39-52	.750	46	60	106	6.6	13	13	7	45-1	163/10.2







Tory Jackson #2 Guard • Sophomore • 5-11 • 193 Saginaw, Mich. (Buena Vista)

SOPHOMORE SEASON (2007-08):

Has started 29 consecutive games ... despite struggling with his shot, has continued to put in quallity minutes for the Irish at guard ... made four

assists in just 11 minutes of play vs. Northern Illinois (12/8) ... had a season-high 12 points vs. Kansas State (12/4) ... recorded seven assists against Colgate (11/26) ... had one of his best all-around outings to date with nine points, six rebounds and six assists vs. Youngstown State (11/24) ... scored 10 points against Georgia Tech (11/19) ... did not commit any turnovers against Baylor (11/18) ... started in first season-opener against Long Island, leading the Irish with eight assists ... missed the second half of the Northern Illinois game (12/8) after suffering a sprained right elbow in the first half.

		Ca	reer S	tats	vs. Th	ne BIG	EAS	ST			
				3Pt.							
Opponent	G-GS	Min.	FG- FGA	FG- FGA	FT- FTA	Reb.	Α	PF	BS	ST	Pts.
Cincinnati	1-1	34/34.0	3-9	2-4	2-2	2/2.0	6	3	0	0	10/10.0
Connecticut	0-0	0/0.0	0-0	0-0	0-0	0/0.0	0	0	0	0	0/0.0
DePaul	2-2	76/38.0	11-18	1-3	2-4	13/6.5	9	2	0	2	25/12.5
Georgetown	2-2	74/37.0	10-24	1-3	4-5	12/6.0	8	5	0	1	25/12.5
Louisville	1-1	35/35.0	5-8	0-2	4-7	5/5.0	4	2	0	3	14/14.0
Marquette	1-1	40/40.0	6-12	1-1	8-11	7/2.0	7	2	0	2	21/21.0
Pittsburgh	0-0	0/0.0	0-0	0-0	0-0	0/0.0	0	0	0	0	0/0.0
Providence	1-1	35/35.0	3-7	1-3	3-4	1/1.0	4	4	1	4	10/10.0
Rutgers	1-1	37/37.0	1-5	0-2	4-4	6/6.0	9	3	0	1	6/6.0
St. John's	1-1	38/38.0	3-9	0-1	0-2	2/2.0	8	2	0	4	6/6.0
Seton Hall	1-1	36/36.0	2-6	0-1	0-0	4/4.0	5	4	0	1	4/4.0
South Florida	2-2	68/34.0	7-17	0-2	3-7	9/4.4	16	8	0	2	17/8.5
Syracuse	2-2	75/37.5	6-13	1-4	14-18	8/4.0	16	6	0	7	27/13.5
Villanova	2-2	65/32.5	3-12	1-6	6-6	4/2.0	12	7	0	4	13/6.5
West Virginia	1-1	26/26.0	0-2	0-1	0-0	2/2.0	6	1	0	3	0/0.0

Career Highs	
Points	21 vs. Marquette (2-24-07)
Field Goals	8 vs. Georgetown (3-9-07)
Field Goals Attempted	16 vs. Georgetown (3-9-07)
Field-Goal Percentage	1.000 on three occasions
Three-Point Field Goals	2 vs. Cincinnati (2-18-07)
Three-Point Field Goals Attempted	4 on four occasions
Three-Point Field Goal Percentage	1.000 on three occasions
Free Throws	11 vs. Syracuse (1-30-07)
Free Throws Attempted	14 vs. Syracuse (1-30-07)
Free-Throw Percentage	1.000 on five occasions
Rebounds	9 vs. DePaul (2-20-07)
Assists	11 vs. South Florida (2-3-07)
Blocked Shots	1 on three occasions
Steals 5 vs. Winston-Salem St. (11-	-29-06) and Maryland (12-3-06)
Minutes	40 on three occsions

		lotal						Rebo	unds							
Орр.	Min.	FG-FGA	Pct.	3FG-FGA	Pct.	FT-FTA	Pct.	Off.	Def.	Total	PF	Α	TO	BLK	Stl.	Pts.
Long Island (S)	28	2-4	.500	0-1	.000	0-0	.000	0	6	6	1	8	3	1	2	4
Monmouth (S)	33	1-6	.167	1-4	.250	0-1	.000	1	5	6	1	4	3	1	3	3
Baylor (S)	27	2-8	.250	0-4	.000	2-3	.667	0	2	2	3	3	0	0	3	6
Georgia Tech (S)	37	3-11	.273	0-3	.000	4-8	.500	1	3	4	3	3	5	0	2	10
Youngstown State (S)	33	2-4	.500	0-0	.000	5-8	.625	4	2	6	2	6	6	0	1	9
Colgate (S)	28	2-3	.667	0-0	.000	0-0	.000	1	2	3	2	7	1	0	3	4
Eastern Michigan (S)	34	3-10	.300	1-3	.333	0-1	.000	1	1	2	1	4	1	0	0	7
Kansas State (S)	36	5-14	.357	0-4	.000	2-4	.500	1	2	3	1	5	7	0	2	12
Northern Illinois (S)	11	2-2	1.000	0-0	.000	0-2	.000	0	1	1	0	4	2	0	0	4

							Career Sta	atistics									
					3-Point				Reb	ounds							
YEAR	G-S	MIN/AVG	FG-FGA	PCT.	FG-FGA	PCT.	FT-FTA	PCT.	0	D	TOT	AVG.	AST.	STL	BLK	PF-D	PTS/AVG
2006-07	32-20	891/27.8	84-202	.416	13-54	.241	68-108	.630	35	70	105	3.3	139	59	11	80-1	249/7.8
BIG EAST	16-16	560/35.0	50-121	.413	7-31	.226	43-61	.705	20	42	62	3.9	96	28	1	44-1	150/9.4
2007-08	9-9	267/29.7	22-62	.355	2-19	.105	13-27	.481	9	24	33	3.7	44	16	2	14-0	59/6.6
BIG EAST	0-0	0/0	0-0	.000	0-0	.000	0-0	.000	0	0	0	0.0	0	0	0	0-0	0/0
TOTALS	41-29	1158/28.2	106-264	.402	15-73	.205	81-135	.600	44	94	138	3.4	183	75	3	94-1	308/7.5
BIG EAST	16-16	560/35.0	50-121	.413	7-31	.226	43-61	.705	20	42	62	3.9	96	28	1	44-1	150/9.4

17/8.5

21/7.0

8/2.7





Jonathan Peoples #20 Guard Sophomore • 6-3 • 215 Bellwood, III. (St. Joseph)

SOPHOMORE SEASON (2007-08):

Reserve guard off the bench and serves as backup to McAlarney and Jackson ... matched career-high four assists vs. Northern Illinois (12/8)

... set career high assists with four against Colgate (11/26) ... posted career high 20 minutes against Baylor (11/18) ... was 3-of-4 from the field (2-of-2 from behind the arc) against Monmouth, posting a season high eight points (11/16).

		Ca	reer S	tats	vs. Th	ne BIG	EAS	ST			
				3Pt.							
Opponent	G-GS	Min.	FG-	FG-	FT-	Reb.	Α	PF	BS	ST	Pts.
			FGA	FGA	FTA						
Cincinnati	1-1	29/29.0	1-3	0-0	3-5	7/7.0	0	3	0	0	5/5.0
Connecticut	2-0	27/13.5	2-5	2-2	0-2	7/3.5	0	2	0	1	6/6.0
DePaul	4-2	112/28.0	15-24	7-8	5-8	25/6.3	7	7	4	3	42/10.5
Georgetown	5-4	127/25.4	12-29	4-9	15-15	30/6.0	4	10	4	4	40/8.0
Louisville	2-1	47/23.5	2-11	1-4	8-10	13/6.5	7	8	3	0	13/6.5
Marquette	3-2	80/26.7	7-19	0-4	2-3	10/3.3	1	5	3	1	16/5.3
Pittsburgh	1-0	15/15.0	2-2	0-0	2-2	2/2.0	0	3	0	0	6/6.0
Providence	4-2	77/19.3	10-23	0-3	5-12	19/4.8	1	7	5	1	28/7.0
Rutgers	2-1	40/20.0	5-9	1-1	4-5	8/4.0	3	5	1	0	15/7.5
St. John's	1-1	27/27.0	1-8	0-3	5-6	9/9.0	0	3	2	1	7/7.0
Seton Hall	2-1	46/23.0	5-7	1-2	15-19	10/5.0	2	6	3	0	26/13.0
South Florida	3-1	75/25.0	8-16	3-3	12-14	22/7.3	1	7	7	2	31/10.3

12-15 11/5.5

4-7 12/4.0

21/7.0

Syracuse 2-2 Villanova 3-3

West Virginia 3-1

Villanova

53/26.5

67/22.3

42/14.0

5-17 1-2 7-10

7-19 0-3

0-0

	Career Highs
Points	9 vs. Seton Hall (1-14-07)
Field Goals	3 vs. Monmouth (11-16-07) and Northern Illinois (12-8-07)
Field Goals Attempted	
Field-Goal Percentage	1.000 on seven occasions
	2 vs. Seton Hall (1-14-07) and Monmouth (11-16-07)
Three-Point Field Goals Att	tempted 4 vs. Colgate (11-26-07)
Three-Point Field Goal Per	centage1.000 on six occasions
	3 vs. Eastern Michigan (12-1-07)
Free Throws Attempted	4 on three occasions
Free-Throw Percentage	1.000 on three occasions
Rebounds	5 vs. South Florida (1-21-07)
Assists	4 vs. Colgate (11-26-07) and Northern Illinois (12-8-07)
Blocked Shots	
Steals	3 vs. Villanova (1-17-07)
Minutes	20 vs. Baylor (11-18-07) and Northern Illinois (12-8-07)

		Total						Rebo	unds							
Орр.	Min.	FG-FGA	Pct.	3FG-FGA	Pct.	FT-FTA	Pct.	Off.	Def.	Total	PF	Α	TO	BLK	Stl.	Pts.
Long Island	15	2-6	.333	1-3	.333	0-0	.000	3	0	3	0	1	0	0	1	5
Monmouth	13	3-4	.750	2-2	1.000	0-0	.000	0	1	1	2	1	0	0	0	8
Baylor	20	0-2	.000	0-1	.000	22	1.000	2	1	3	3	2	0	0	1	2
Georgia Tech	8	0-1	.000	0-1	.000	0-0	.000	0	0	0	0	0	1	0	0	0
Youngstown State	18	1-2	.500	0-1	.000	0-2	.000	0	2	2	0	1	1	0	1	2
Colgate	18	1-8	.125	1-4	.250	1-2	.500	2	1	3	0	4	0	0	0	4
Eastern Michigan	16	0-1	.000	0-1	.000	4-4	1.000	1	0	1	1	2	1	0	0	4
Kansas State	15	1-5	.200	0-3	.000	0-0	.000	1	2	3	0	0	0	0	0	2
Northern Illinois	20	3-4	.750	1-2	.500	1-2	.500	0	1	1	1	4	2	0	0	8

							Career Sta	atistics									
YEAR	G-S	MIN/AVG	FG-FGA	PCT.	3-Point FG-FGA	PCT.	FT-FTA	PCT.	Reb	ounds	тот	AVG.	AST.	STL	BLK	PF-D	PTS/AVG
2006-07	26-0	166/6.4	16-34	.471	8-17	.471	8-10	.800	2	18	20	0.8	19	8	1	10-0	48/1.8
BIG EAST	16-0	110/6.9	9-19	.474	5-10	.500	3-4	.750	2	11	13	0.9	15	6	1	8-0	26/1.6
2007-08	9-0	143/15.9	11-33	.333	5-18	.278	8-10	.800	9	8	17	1.9	15	3	0	7-0	35/3.9
BIG EAST	0-0	0/0.0	0-0	.000	0-0	.000	0-0	.000	0	0	0	0.0	0	0	0	0-0	0/0.0
TOTALS	35-0	309/8.8	27-67	.403	13-35	.371	16-20	.800	11	26	37	1.1	34	11	1	17-0	83/2.4
BIG EAST	16-0	110/6.9	9-19	.474	5-10	.500	3-4	.750	2	11	13	0.9	15	6	1	8-0	26/1.6



0 0

0/0 0/0 0/0 0/0





Tim Abromaitis #21 Forward • Freshman • 6-8 • 224 Unionville, Conn. (Farmington)

FRESHMAN SEASON (2007-08):

Has seen game action five times as a newcomer \dots set season high sesven points in 13 minutes of play against Northern Illinois (12/8) \dots recorded

three points and three rebounds in only four minutes of play against Monmouth (11/16) ... scored first collegiate points on only field goal attempt in season opener vs. Long Island (11/12).

		Ca	reer S	tats v	/s. Th	ne BIG	EAS	ST			
				3Pt.							
Opponent	G-GS	Min.	FG-	FG-	FT-	Reb.	Α	PF	BS	ST	Pts.
			FGA	FGA	FTA						
Cincinnati	0-0	00/00	0-0	0-0	0-0	0-0	0	0	0	0	0/0
Connecticut	0-0	00/00	0-0	0-0	0-0	0-0	0	0	0	0	0/0
DePaul	0-0	00/00	0-0	0-0	0-0	0-0	0	0	0	0	0/0
Georgetown	0-0	00/00	0-0	0-0	0-0	0-0	0	0	0	0	0/0
Louisville	0-0	00/00	0-0	0-0	0-0	0-0	0	0	0	0	0/0
Marquette	0-0	00/00	0-0	0-0	0-0	0-0	0	0	0	0	0/0
Pittsburgh	0-0	00/00	0-0	0-0	0-0	0-0	0	0	0	0	0/0
Providence	0-0	00/00	0-0	0-0	0-0	0-0	0	0	0	0	0/0
Rutgers	0-0	00/00	0-0	0-0	0-0	0-0	0	0	0	0	0/0
St. John's	0-0	00/00	0-0	0-0	0-0	0-0	0	0	0	0	0/0
Seton Hall	0-0	00/00	0-0	0-0	0-0	0-0	0	0	0	0	0/0

0-0 0-0 0-0

0-0 0-0 0-0

South Florida 0-0

West Virginia 0-0

0-0 00/00

0-0 00/00

Syracuse

Villanova

00/00

00/00

0-0 0-0

0-0 0-0

0-0 0-0

0-0

Career	Highs
Points	
Field Goals	
Field Goals Attempted	6 vs. Northern Illinois (12-8-07)
Field-Goal Percentage	1.000 vs Long Island (11-12-07)
Three-Point Field Goals	
Three-Point Field Goals Attempted	
Three-Point Field Goal Percentage	
Free Throws	
Free Throws Attempted	
Free-Throw Percentage1.000 vs. Monmouth	n (11-16-07) and vs. Northern Illinois (12-8-07)
Rebounds	3 vs. Monmouth (11-16-07)
Assists	
Blocked Shots	
Steals	1 vs. Colgate (11-26-07)
Minutes	

		Total						Rebo	unds							
Орр.	Min.	FG-FGA	Pct.	3FG-FGA	Pct.	FT-FTA	Pct.	Off.	Def.	Total	PF	Α	TO	BLK	Stl.	Pts.
Long Island	4	1-1	1.000	0-0	.000	0-0	.000	0	0	0	0	0	0	0	0	2
Monmouth	4	1-2	.500	0-1	.000	1-1	1.000	1	2	3	0	0	1	0	0	3
Baylor	DNP															
Georgia Tech	DNP															
Youngstown State	1	0-0	.000	0-0	.000	0-0	.000	0	0	0	0	0	1	0	0	0
Colgate	4	0-3	.000	0-2	.000	0-0	.000	1	1	2	0	0	1	1	1	0
Eastern Michigan	DNP															
Kansas State	DNP															
Northern Illinois	13	2-6	.333	1-2	.500	2-2	1.000	0	1	1	3	1	0	0	0	7
Eastern Michigan Kansas State	DNP	2-6	.333	1-2		2-2	1.000	0	1	1	3	1	0	0	0	7

							Career Sta	atistics									
YEAR	G-S	MIN/AVG	FG-FGA	PCT.	3-Point FG-FGA	PCT.	FT-FTA	PCT.	Reb O	ounds D	тот	AVG.	AST.	STL	BLK	PF-D	PTS/AVG
2007-08	5-0	26/5.2	4-12	.333	1-5	.200	3-3	1.000	2	4	6	1.2	1	1	1	3-0	12/2.4
BIG EAST	0-0	0/0.0	0-0	.000	0-0	.000	0-0	.000	0	0	0	0.0	0	0	0	0-0	0/0.0
TOTALS	5-0	26/5.2	4-12	.333	1-5	.200	3-3	1.000	2	4	6	1.2	1	1	1	3-0	12/2.4
BIG EAST	0-0	0/0.0	0-0	.000	0-0	.000	0-0	.000	0	0	0	0.0	0	0	0	0-0	0/0.0





Tyrone Nash #1 Guard • Freshman • 6-7 • 220 Queens, N.Y. (Lawrence Woodmere Academy/ **Northfield Mount Hermon)**

FRESHMAN SEASON (2007-08):

Had season-high six points vs. Northern Illinois (12/8) ... recorded 11 minutes of play against Colgate (11/26) ... had one blocked shot and two assists (season highs) vs. the Raiders ... recorded six rebounds in just four minutes of play in the season opener against Long Island (11/12) .. also scored a basket in the final minutes of the contest with the Blackbirds.

Career Stats vs. The BIG EAST												
				3Pt.								
Opponent	G-GS	Min.	FG- FGA	FG- FGA	FT- FTA	Reb.	A	PF	BS	ST	Pts.	
Cincinnati	0-0	00/00	0-0	0-0	0-0	0-0	0	0	0	0	0/0	
Connecticut	0-0	00/00	0-0	0-0	0-0	0-0	0	0	0	0	0/0	
DePaul	0-0	00/00	0-0	0-0	0-0	0-0	0	0	0	0	0/0	
Georgetown	0-0	00/00	0-0	0-0	0-0	0-0	0	0	0	0	0/0	
Louisville	0-0	00/00	0-0	0-0	0-0	0-0	0	0	0	0	0/0	
Marquette	0-0	00/00	0-0	0-0	0-0	0-0	0	0	0	0	0/0	
Pittsburgh	0-0	00/00	0-0	0-0	0-0	0-0	0	0	0	0	0/0	
Providence	0-0	00/00	0-0	0-0	0-0	0-0	0	0	0	0	0/0	
Rutgers	0-0	00/00	0-0	0-0	0-0	0-0	0	0	0	0	0/0	
St. John's	0-0	00/00	0-0	0-0	0-0	0-0	0	0	0	0	0/0	
Seton Hall	0-0	00/00	0-0	0-0	0-0	0-0	0	0	0	0	0/0	
South Florida	0-0	00/00	0-0	0-0	0-0	0-0	0	0	0	0	0/0	
Syracuse	0-0	00/00	0-0	0-0	0-0	0-0	0	0	0	0	0/0	
Villanova	0-0	00/00	0-0	0-0	0-0	0-0	0	0	0	0	0/0	
West Virginia	0-0	00/00	0-0	0-0	0-0	0-0	0	0	0	0	0/0	

Caree	r Highs
Points	
Field Goals	
Field Goals Attempted	5 vs. Long Island (11-12-07)
Field-Goal Percentage	1.000 vs. Northern Illinois (12-8-07)
Three-Point Field Goals	
Three-Point Field Goals Attempted	
Three-Point Field Goal Percentage	
Free Throws	1 vs. Colgate (11-26-07)
Free Throws Attempted	2 vs. Colgate (11-26-07)
Free-Throw Percentage	
Rebounds	6 vs. Long Island (11-12-07)
Assists	2 vs. Colgate (11-26-07)
Blocked Shots	1 vs. Colgate (11-26-07)
Steals	
Minutes	

	Total						Rebo	unds							
Min.	FG-FGA	Pct.	3FG-FGA	Pct.	FT-FTA	Pct.	Off.	Def.	Total	PF	Α	TO	BLK	Stl.	Pts.
4	1-5	.200	0-0	.000	0-0	.000	4	2	6	0	1	0	0	0	2
4	0-0	.000	0-0	.000	0-0	.000	0	0	0	0	1	0	0	0	0
DNP															
DNP															
3	0-0	.000	0-0	.000	0-0	.000	0	0	0	0	0	0	0	1	0
11	0-2	.000	0-0	.000	1-2	.500	0	3	3	3	2	0	1	0	1
DNP															
DNP															
18	3-3	1.000	0-0	.000	0-4	.000	1	4	5	2	1	2	0	0	6
	4 DNP DNP 3 11 DNP DNP	Min. FG-FGA 4 1-5 4 0-0 DNP DNP 3 0-0 11 0-2 DNP DNP	Min. FG-FGA Pct. 4 1-5 .200 4 0-0 .000 DNP DNP 3 0-0 .000 11 0-2 .000 DNP DNP	Min. FG-FGA Pct. 3FG-FGA 4 1-5 .200 0-0 4 0-0 .000 0-0 DNP 0.000 0-0 0-0 11 0-2 .000 0-0 DNP 0.000 0-0 0-0	Min. FG-FGA Pct. 3FG-FGA Pct. 4 1-5 .200 0-0 .000 4 0-0 .000 0-0 .000 DNP .000 0-0 .000 .000 3 0-0 .000 0-0 .000 11 0-2 .000 0-0 .000 DNP DNP	Min. FG-FGA Pct. 3FG-FGA Pct. FT-FTA 4 1-5 .200 0-0 .000 0-0 4 0-0 .000 0-0 .000 0-0 DNP DNP 0-0 .000 0-0 .000 0-0 11 0-2 .000 0-0 .000 1-2 DNP DNP 0-0 .000 1-2	Min. FG-FGA Pct. 3FG-FGA Pct. FT-FTA Pct. 4 1-5 .200 0-0 .000 0-0 .000 4 0-0 .000 0-0 .000 0-0 .000 DNP DNP 0-0 .000 0-0 .000 0-0 .000 11 0-2 .000 0-0 .000 1-2 .500 DNP DNP	Min. FG-FGA Pct. 3FG-FGA Pct. FT-FTA Pct. Off. 4 1-5 .200 0-0 .000 0-0 .000 4 4 0-0 .000 0-0 .000 0-0 .000 0 DNP 000 0-0 .000 0-0 .000 0 3 0-0 .000 0-0 .000 0-0 .000 0 11 0-2 .000 0-0 .000 1-2 .500 0 DNP DNP 0 0 0 0 0 0 0	Min. FG-FGA Pct. 3FG-FGA Pct. FT-FTA Pct. Off. Def. 4 1-5 .200 0-0 .000 0-0 .000 4 2 4 0-0 .000 0-0 .000 0-0 .000 0 0 DNP 0 0 0 0 0 0 0 0 0 3 0-0 .000 0-0 .000 0-0 .000 0 0 0 0 11 0-2 .000 0-0 .000 1-2 .500 0 3 DNP DNP 0 </td <td>Min. FG-FGA Pct. 3FG-FGA Pct. FT-FTA Pct. Off. Def. Total 4 1-5 .200 0-0 .000 0-0 .000 4 2 6 4 0-0 .000 0-0 .000 0 0 0 0 DNP DNP 0 .000 0-0 .000 0 0 0 0 0 11 0-2 .000 0-0 .000 1-2 .500 0 3 3 DNP DNP 0 0 0 0 3 3</td> <td>Min. FG-FGA Pct. 3FG-FGA Pct. FT-FTA Pct. Off. Def. Total PF 4 1-5 .200 0-0 .000 0-0 .000 4 2 6 0 4 0-0 .000 0-0 .000 0 0 0 0 0 0 DNP DNP 3 0-0 .000 0-0 .000 0-0 .000 0<</td> <td>Min. FG-FGA Pct. 3FG-FGA Pct. FT-FTA Pct. Off. Def. Total PF A 4 1-5 .200 0-0 .000 0-0 .000 4 2 6 0 1 4 0-0 .000 0-0 .000 0 0 0 0 0 0 1 DNP DNP 3 0-0 .000 0-0 .000 0-0 .000 0<</td> <td>Min. FG-FGA Pct. 3FG-FGA Pct. FT-FTA Pct. Off. Def. Total PF A TO 4 1-5 .200 0-0 .000 0-0 .000 4 2 6 0 1 0 4 0-0 .000 0-0 .000 0 0 0 0 0 1 0 DNP DNP 3 0-0 .000 0-0 .000 0-0 .000 0</td> <td>Min. FG-FGA Pct. 3FG-FGA Pct. FT-FTA Pct. Off. Def. Total PF A TO BLK 4 1-5 .200 0-0 .000 0-0 .000 4 2 6 0 1 0 0 4 0-0 .000 0-0 .000 0 0 0 0 0 1 0 0 DNP DNP 0</td> <td>Min. FG-FGA Pct. 3FG-FGA Pct. FT-FTA Pct. Off. Def. Total PF A TO BLK Stl. 4 1-5 .200 0-0 .000 0-0 .000 4 2 6 0 1 0 0 0 4 0-0 .000 0-0 .000 0 0 0 0 0 1 0 0 0 DNP DNP 0</td>	Min. FG-FGA Pct. 3FG-FGA Pct. FT-FTA Pct. Off. Def. Total 4 1-5 .200 0-0 .000 0-0 .000 4 2 6 4 0-0 .000 0-0 .000 0 0 0 0 DNP DNP 0 .000 0-0 .000 0 0 0 0 0 11 0-2 .000 0-0 .000 1-2 .500 0 3 3 DNP DNP 0 0 0 0 3 3	Min. FG-FGA Pct. 3FG-FGA Pct. FT-FTA Pct. Off. Def. Total PF 4 1-5 .200 0-0 .000 0-0 .000 4 2 6 0 4 0-0 .000 0-0 .000 0 0 0 0 0 0 DNP DNP 3 0-0 .000 0-0 .000 0-0 .000 0<	Min. FG-FGA Pct. 3FG-FGA Pct. FT-FTA Pct. Off. Def. Total PF A 4 1-5 .200 0-0 .000 0-0 .000 4 2 6 0 1 4 0-0 .000 0-0 .000 0 0 0 0 0 0 1 DNP DNP 3 0-0 .000 0-0 .000 0-0 .000 0<	Min. FG-FGA Pct. 3FG-FGA Pct. FT-FTA Pct. Off. Def. Total PF A TO 4 1-5 .200 0-0 .000 0-0 .000 4 2 6 0 1 0 4 0-0 .000 0-0 .000 0 0 0 0 0 1 0 DNP DNP 3 0-0 .000 0-0 .000 0-0 .000 0	Min. FG-FGA Pct. 3FG-FGA Pct. FT-FTA Pct. Off. Def. Total PF A TO BLK 4 1-5 .200 0-0 .000 0-0 .000 4 2 6 0 1 0 0 4 0-0 .000 0-0 .000 0 0 0 0 0 1 0 0 DNP DNP 0	Min. FG-FGA Pct. 3FG-FGA Pct. FT-FTA Pct. Off. Def. Total PF A TO BLK Stl. 4 1-5 .200 0-0 .000 0-0 .000 4 2 6 0 1 0 0 0 4 0-0 .000 0-0 .000 0 0 0 0 0 1 0 0 0 DNP DNP 0

							Career Sta	atistics									
YEAR	G-S	MIN/AVG	FG-FGA	PCT.	3-Point FG-FGA	PCT.	FT-FTA	PCT.	Reb	ounds D	тот	AVG.	AST.	STL	BLK	PF-D	PTS/AVG
2007-08	5-0	40/8.0	4-10	.400	0-0	.000	1-6	.167	5	9	14	2.8	5	1	1	5-0	9/1.8
BIG EAST	0-0	0/0.0	0-0	.000	0-0	.000	0-0	.000	0	0	0	0.0	0	0	0	0-0	0/0.0
TOTALS	5-0	40/8.0	4-10	.400	0-0	.000	1-6	.167	5	9	14	2.8	5	1	1	5-0	9/1.8
BIG EAST	0-0	0/0.0	0-0	.000	0-0	.000	0-0	.000	0	0	0	0.0	0	0	0	0-0	0/0.0







Ty Proffitt #13 Guard • Freshman • 6-4 • 206 London, Ky. (South Laurel)

FRESHMAN SEASON (2007-08):

Missed the first four games of the season after suffering a groin injury in practice \dots scored two points in four minutes of play against Colgate

(11/26) ... played in his first collegaite game vs. Youngstown State (11/24).

		Ca	areer S	tats v	/s. Th	ne BIG	EAS	ST			
Opponent	G-GS	Min.	FG-	3Pt. FG-	FT-	Reb.	Α	PF	BS	ST	Pts.
Орронон	0 00		FGA	FGA	FTA	11001				•	1 101
Cincinnati	0-0	00/00	0-0	0-0	0-0	0-0	0	0	0	0	0/0
Connecticut	0-0	00/00	0-0	0-0	0-0	0-0	0	0	0	0	0/0
DePaul	0-0	00/00	0-0	0-0	0-0	0-0	0	0	0	0	0/0
Georgetown	0-0	00/00	0-0	0-0	0-0	0-0	0	0	0	0	0/0
Louisville	0-0	00/00	0-0	0-0	0-0	0-0	0	0	0	0	0/0
Marquette	0-0	00/00	0-0	0-0	0-0	0-0	0	0	0	0	0/0
Pittsburgh	0-0	00/00	0-0	0-0	0-0	0-0	0	0	0	0	0/0
Providence	0-0	00/00	0-0	0-0	0-0	0-0	0	0	0	0	0/0
Rutgers	0-0	00/00	0-0	0-0	0-0	0-0	0	0	0	0	0/0
St. John's	0-0	00/00	0-0	0-0	0-0	0-0	0	0	0	0	0/0
Seton Hall	0-0	00/00	0-0	0-0	0-0	0-0	0	0	0	0	0/0
South Florida	0-0	00/00	0-0	0-0	0-0	0-0	0	0	0	0	0/0
Syracuse	0-0	00/00	0-0	0-0	0-0	0-0	0	0	0	0	0/0
Villanova	0-0	00/00	0-0	0-0	0-0	0-0	0	0	0	0	0/0
West Virginia	0-0	00/00	0-0	0-0	0-0	0-0	0	0	0	0	0/0


Career	· Highs
Points	
Field Goals1 vs. Colgate (1:	1-26-07) and vs. Northern Illinois (12-8-07)
Field Goals Attempted	
Field-Goal Percentage	
Three-Point Field Goals	
Three-Point Field Goals Attempted	
Three-Point Field Goal Percentage	
Free Throws	
Free Throws Attempted	—
Free-Throw Percentage	—
Rebounds	
Assists	
Blocked Shots	
Steals	1 vs. Northern Illinois (12-8-07)
Minutes	

		Total						Rebo	unds							
Орр.	Min.	FG-FGA	Pct.	3FG-FGA	Pct.	FT-FTA	Pct.	Off.	Def.	Total	PF	Α	TO	BLK	Stl.	Pts.
Long Island	DNP-Inj.															
Monmouth	DNP-Inj.															
Baylor	DNP-Inj.															
Georgia Tech	DNP-Inj.															
Youngstown State	1	0-0	.000	0-0	.000	0-0	.000	0	0	0	0	0	0	0	0	0
Colgate	4	1-2	.500	0-1	.000	0-0	.000	0	0	0	0	0	0	0	0	2
Eastern Michigan	DNP															
Kansas State	DNP															
Northern Illinois	10	1-3	.333	1-2	.500	0-0	.000	0	2	2	0	2	0	0	1	3

							Career Sta	atistics									
YEAR	G-S	MIN/AVG	FG-FGA	PCT.	3-Point FG-FGA	PCT.	FT-FTA	PCT.	Reb O	ounds D	тот	AVG.	AST.	STL	BLK	PF-D	PTS/AVG
2007-08	3-0	14/4.7	2-5	.400	1-3	.333	0-0	.000	0	2	2	0.7	2	1	0	0-0	5/1.7
BIG EAST	0-0	0/0.0	0-0	.000	0-0	.000	0-0	.000	0	0	0	0.0	0	0	0	0-0	0/0.0
TOTALS	3-0	14/4.7	2-5	.400	1-3	.333	0-0	.000	0	2	2	0.7	2	1	0	0-0	5/1.7
BIG EAST	0-0	0/0.0	0-0	.000	0-0	.000	0-0	.000	0	0	0	0.0	0	0	0	0-0	0/0.0







Carleton Scott #34 Forward • Freshman • 6-7 • 194 San Antonio, Texas (James Madison)

FRESHMAN SEASON (2007-08):
Has not seen game time with the Irish this season.

		Ca	areer S	tats v	/s. TI	ne BIG	EAS	ST			
				3Pt.							
Opponent	G-GS	Min.	FG- FGA	FG- FGA	FT- FTA	Reb.	A	PF	BS	ST	Pts.
Cincinnati	0-0	00/00	0-0	0-0	0-0	0-0	0	0	0	0	0/0
Connecticut	0-0	00/00	0-0	0-0	0-0	0-0	0	0	0	0	0/0
DePaul	0-0	00/00	0-0	0-0	0-0	0-0	0	0	0	0	0/0
Georgetown	0-0	00/00	0-0	0-0	0-0	0-0	0	0	0	0	0/0
Louisville	0-0	00/00	0-0	0-0	0-0	0-0	0	0	0	0	0/0
Marquette	0-0	00/00	0-0	0-0	0-0	0-0	0	0	0	0	0/0
Pittsburgh	0-0	00/00	0-0	0-0	0-0	0-0	0	0	0	0	0/0
Providence	0-0	00/00	0-0	0-0	0-0	0-0	0	0	0	0	0/0
Rutgers	0-0	00/00	0-0	0-0	0-0	0-0	0	0	0	0	0/0
St. John's	0-0	00/00	0-0	0-0	0-0	0-0	0	0	0	0	0/0
Seton Hall	0-0	00/00	0-0	0-0	0-0	0-0	0	0	0	0	0/0
South Florida	0-0	00/00	0-0	0-0	0-0	0-0	0	0	0	0	0/0
Syracuse	0-0	00/00	0-0	0-0	0-0	0-0	0	0	0	0	0/0
Villanova	0-0	00/00	0-0	0-0	0-0	0-0	0	0	0	0	0/0
West Virginia	0-0	00/00	0-0	0-0	0-0	0-0	0	0	0	0	0/0

Career Highs
Points
Field Goals
Field Goals Attempted
Field-Goal Percentage
Three-Point Field Goals
Three-Point Field Goals Attempted
Three-Point Field Goal Percentage
Free Throws
Free Throws Attempted
Free-Throw Percentage
Rebounds
Assists
Blocked Shots
Steals
Minutes

		Total						Rebou	unds							
Орр.	Min.	FG-FGA	Pct.	3FG-FGA	Pct.	FT-FTA	Pct.	Off.	Def.	Total	PF	Α	TO	BLK	Stl.	Pts.
Long Island	DNP															
Monmouth	DNP															
Baylor	DNP															
Georgia Tech	DNP															
Youngstown State	DNP															
Colgate	DNP															
Eastern Michigan	DNP															
Kansas State	DNP															
Northern Illinois	DNP															

							Career Sta	atistics									
YEAR	G-S	MIN/AVG	FG-FGA	PCT.	3-Point FG-FGA	PCT.	FT-FTA	PCT.	Reb O	ounds D	тот	AVG.	AST.	STL	BLK	PF-D	PTS/AVG
2007-08	0-0	0/0.0	0-0	.000	0-0	.000	0-0	.000	0	0	0	0.0	0	0	0	0-0	0/0.0
BIG EAST	0-0	0/0.0	0-0	.000	0-0	.000	0-0	.000	0	0	0	0.0	0	0	0	0-0	0/0.0
TOTALS	0-0	0/0.0	0-0	.000	0-0	.000	0-0	.000	0	0	0	0.0	0	0	0	0-0	0/0.0
BIG EAST	0-0	0/0.0	0-0	.000	0-0	.000	0-0	.000	0	0	0	0.0	0	0	0	0-0	0/0.0









Tim Andree #41 Forward • Sophomore • 6-7 • 210 Colts Neck, N.J. (Christian Brothers Academy)

SOPHOMORE SEASON (2007-08):

Returns as second-year walk-on ... saw game time against Monmouth at the Paradise Jam, scoring two points in only two minutes of play (11/16).

Caree	er Highs
Points	2 on three occasions
Field Goals	1 on three occasions
Field Goals Attempted	2 vs. Army (2-21-06)
Field-Goal Percentage 1.000 vs. Monmou	uth (11-16-07) and vs. Northern Illinois (12-8-07)
Three-Point Field Goals	
Three-Point Field Goals Attempted	
Three-Point Field Goal Percentage	
Free Throws Attempted	
Free-Throw Percentage	
Rebounds	3 vs. Northern Illinois (12-8-07)
	1 vs. Northern Illinois (12-8-07)
Blocked Shots	
Steals	
Minutes	6 vs. Northern Illinois (12-8-07)

Season Stats

		Total						Rebo	unds							
Орр.	Min.	FG-FGA	Pct.	3FG-FGA	Pct.	FT-FTA	Pct.	Off.	Def.	Total	PF	Α	TO	BLK	Stl.	Pts.
Monmouth	2	1-1	1.000	0-0	.000	0-0	.000	0	0	0	0	0	0	0	0	2
Colgate	1	0-0	.000	0-0	.000	0-0	.000	0	0	0	0	0	0	0	0	0
Northern Illinois	6	1-1	1.000	0-0	.000	0-0	.000	1	2	3	1	1	0	1	0	2

							Career Sta	tistics									
					3-Point				Rebo	ounds							
YEAR	G-S	MIN/AVG	FG-FGA	PCT.	FG-FGA	PCT.	FT-FTA	PCT.	0	D	TOT	AVG.	AST.	STL	BLK	PF-D	PTS/AVG
2006-07	5-0	9/1.8	1-2	.500	0-0	.000	0-2	.000	1	0	1	0.2	0	0	0	1-0	2/0.4
BIG EAST	0-0	0/0.0	0-0	.000	0-0	.000	0-0	.000	0	0	0	0.0	0	0	0	0-0	0/0.0
2007-08	3-0	9/3.0	2-2	1.000	0-0	.000	0-0	.000	1	2	3	1.0	1	0	1	1-0	4/1.3
BIG EAST	0-0	0/0.0	0-0	.000	0-0	.000	0-0	.000	0	0	0	0.0	0	0	0	0-0	0/0.0
TOTALS	8-0	18/2.3	3-4	.750	0-0	.000	0-2	.000	2	2	4	0.5	1	0	1	2-0	6/.08
BIG EAST	0-0	0/0.0	0-0	.000	0-0	.000	0-0	.000	0	0	0	0.0	0	0	0	0-0	0/0.0



Tom Kopko #5 Guard • Freshman • 6-7 • 210 Chicago, III. (St. Laurence)

FRESHMAN SEASON (2007-08):

First-year walk on ... recorded season-high five points against Northem Illinois (12/8) ... saw game time against Monmouth at the Paradise Jam,

recording two rebounds in just two minutes of play (11/16).

Caree	er Highs
Points	5 vs. Northern Illinois (12-8-07)
Field Goals	
Field Goals Attempted	
Field-Goal Percentage	1.000 vs. Northern Illinois (12-8-07)
Three-Point Field Goals	
Three-Point Field Goals Attempted	
Three-Point Field Goal Percentage	1.000 vs. Northern Illinois (12-8-07)
Free Throws	
Free Throws Attempted	1 vs. Monmouth (11-16-07)
Free-Throw Percentage	
Rebounds	2 vs. Monmouth (11-16-07)
Assists	
Blocked Shots	
Steals	
Minutes	5 vs. Northern Illinois (12-8-07)

		lotal						Rebo	unds							
Орр.	Min.	FG-FGA	Pct.	3FG-FGA	Pct.	FT-FTA	Pct.	Off.	Def.	Total	PF	Α	TO	BLK	Stl.	Pts.
Monmouth	2	0-1	.000	0-1	.000	0-1	.000	1	1	2	0	0	0	0	0	0
Colgate	1	0-0	.000	0-0	.000	0-0	.000	0	0	0	0	0	0	0	0	0
Northern Illinois	5	2-2	1.000	1-1	1.000	0-0	.000	0	0	0	1	0	0	0	0	5

							Career Sta	atistics									
YEAR	G-S	MIN/AVG	FG-FGA	PCT.	3-Point FG-FGA	PCT.	FT-FTA	PCT.	Rebo O	ounds D	тот	AVG.	AST.	STL	BLK	PF-D	PTS/AVG
2007-08	3-0	8/2.7	2-3	.667	1-2	.500	0-1	.000	1	1	2	0.7	0	0	0	1-0	5/1.7
BIG EAST	0-0	0/0	0-0	.000	0-0	.000	0-0	.000	0	0	0	0.0	0	0	0	0-0	0/0.0
TOTALS BIG EAST	3-0 0-0	8/2.7 0/0.0	2-3 0-0	.667 .000	1-2 0-0	.500 .000	0-1 0-0	.000 .000	1 0	1 0	2 0	0.7 0.0	0 0	0	0	1-0 0-0	5/1.7 0/0.0

2007-08 Box Scores

Notre Dame 82, Long Island 50

Game 1

Baylor 68, Notre Dame 64 November 18, 2007

Game 3

University of the Virgin Islands Sports & Fitness Center — St. Thomas, USVI

		3-pt										
Baylor	FG-A	FG-A	FT-A	REB	PF	TP	Α	TO	BK	ST	MIN	
Aaron Bruce	5-12	3-6	1-2	3-1-4	2	14	1	2	0	1	27	
Kevin Rogers	1-3	0-0	0-1	2-3-5	5	2	1	3	1	2	13	
Josh Lomers	5-8	0-0	2-5	1-3-4	3	12	1	1	1	1	18	
Curtis Jerrells	3-8	2-5	9-10	2-5-7	0	17	2	4	1	1	30	
Henry Dugat	2-5	0-1	0-0	0-4-4	0	4	1	3	0	0	17	
LaceDarius Dunn	2-9	2-6	0-0	1-5-6	4	6	1	1	0	2	22	
Diibril Thiam	1-2	0-0	0-0	1-3-4	2	2	0	0	1	0	27	
Mark Shepherd	0-0	0-0	0-1	2-1-3	4	0	2	1	0	0	22	
Tweety Carter	5-11	1-4	0-1	2-1-3	1	11	2	0	0	1	24	
Team				1-0-1								
TOTALS	24-58	8-22	12-20	15-26-41	21	68	11	15	4	8	200	
EC0/ . 1 at 11 alf 10 20	400. 2nd Hal	f 10 00	120. Car	no 111.2 D	T0/ · 16	+ Half	E 11	257.	and L	Jolf 2	0 27	G . /

FG%: 1st Half 12-30, 400; 2nd Half 12-28, 429; Game .414; 3-PT%: 1st Half 5-14, .357; 2nd Half 3-8, .375; Game .364; FT%: 1st Half 3-8, .375; 2nd Half 9-12, .750; Game .600; Deadball: 4.

		3-pt									
Notre Dame	FG-A	FG-A	FT-A	REB	PF	TP	Α	TO	BK	ST	MIN
Rob Kurz	2-11	2-4	7-8	1-4-5	4	13	0	2	0	1	27
Luke Harangody	9-14	0-0	4-5	5-3-8	3	22	0	4	0	1	29
Tory Jackson	2-8	0-4	2-3	0-2-2	3	6	3	0	0	3	27
Kyl e McAlarney	1-11	1-4	0-1	0-4-4	4	3	3	2	0	0	39
Ryan Ayers	3-6	3-5	0-0	1-2-3	3	9	1	1	0	0	27
Jonathan Peoples	0-2	0-1	2-2	2-1-3	3	2	2	0	0	1	20
Zach Hillesland	1-3	0-0	1-2	2-3-5	1	3	1	1	0	0	16
Luke Zeller	2-4	1-1	1-2	1-2-3	0	6	0	0	0	0	15
Team				4-1-5							
TOTALS	320-59	7-19	17-23	16-22-38	21	64	10	10	0	6	200
FG%: 1st Half 12-31, .	387; 2nd Hal	f 8-28, .	.286; Game	:.339; 3-PT	%: 1st	Half	6-12, .5	500; 2	nd Ha	alf 1-7	', .143; Ga

.368: FT%: 1st Half 8-9. .889: 2nd Half 9-144. .643: Game .739: Deadball: 3.

SCORE BY PERIODS	1	2	F
Baylor	32	36	68
Notre Dame	38	26	64
OFFICIALS: Jamie Luckie, Jim	Haney, Tim	Kelly	

TECHNICALS: None

ATTENDANCE: 2, 339

Notes: Luke Harangody matched his career-high with 22-point effort with a career-high nine field goals ... It marked the fourth 20-plus point outing of his career ... Notre Dame led for the entire game until the Bears took the lead with 3:15 remaining before the Irish regained the lead briefly ... With the score tied at 62-62, Baylor outscored the Irish 8-2 in the final 1:19 of the contest.

November 12, 2007 Joyce Center - Notre Dame, Ind.

		3-pt									
Long Island	FG-A	FG-A	FT-A	REB	PF	TP	Α	TO	BK	ST	MIN
Eugene Kotorobai	2-6	1-5	1-2	0-4-4	3	6	3	1	1	0	26
Ron Manigault	0-4	0-0	0-0	2-2-4	2	0	1	1	0	0	12
Aurimas Adomaitis	0-3	0-0	0-0	2-0-2	2	0	0	0	0	0	10
Jaytornah Wisseh	2-9	0-4	2-2	1-6-7	1	6	2	3	0	1	28
David Hicks	1-10	0-6	0-0	0-1-1	1	2	0	2	0	1	27
Kyle Johnson	3-8	3-4	3-3	0-4-4	2	12	3	1	1	1	31
Alan Mozee	1-1	1-1	0-0	0-0-0	1	3	1	1	0	0	10
Tyrone Mattison	1-5	1-4	0-0	0-2-2	0	3	2	0	0	0	17
lke Udanoh	1-3	0-0	0-0	1-0-1	0	2	0	0	2	0	15
Kellen Allen	7-16	0-0	2-2	4-2-6	0	16	1	2	0	0	24
Team				3-3-6							
TOTALS	18-65	6-24	8-9	13-24-37	12	50	13	12	4	3	200

FG%: 1st Half 9-34, .265; 2nd Half 9-31, .290; Game .277; 3-PT%: 1st Half 3-16, .188; 2nd Half 3-8, .375; Game .250; FT%: 1st Half 2-2, 1.000; 2nd Half 6-7, .857; Game .889; Deadball: 0.

		3-pt										
Notre Dame	FG-A	FG-A	FT-A	REB	PF	TP	Α	TO	BK	ST	MIN	
Rob Kurz	8-12	1-3	2-2	2-8-10	2	19	3	0	4	0	28	
Luke Harangody	7-12	0-0	1-4	1-5-6	3	15	3	5	2	1	24	
Tory Jackson	2-4	0-1	0-0	0-6-6	1	4	8	3	1	2	28	
Kyl e McAlarney	2-5	1-3	2-2	0-1-1	2	7	7	2	0	0	32	
Ryan Ayers	3-8	2-4	0-0	0-4-4	3	8	1	0	1	1	24	
Týrone Nash	1-5	0-0	0-0	4-2-6	0	2	1	0	0	0	4	
Jónathan Peoples	2-6	1-3	0-0	3-0-3	0	5	1	0	0	1	15	
Tim Abromaitis	1-1	0-0	0-0	0-0-0	0	2	0	0	0	0	4	
Zach Hillesland	4-9	0-0	0-1	2-5-7	1	8	3	1	1	1	24	
Luke Zeller	5-6	2-3	0-0	0-3-3	0	12	1	0	0	1	17	
Team				1-1-2								
TOTALS	35-68	7-17	5-9	13-35-48	12	82	28	11	9	7	200	
FG%: 1st Half 17-33	515: 2nd Hal	f 18-35.	.514: Gar	ne .515: 3-P	T%: 1s	t Half	3-83	375: 2	nd Ha	alf 4-9)444: (Ga

Game .412; FT%: 1st Half 2-5, .400; 2nd Half 3-4, .750; Game .556; Deadball: 0.

SCORE BY PERIODS 2 Long Island 23 39 50 82 43 Notre Dame OFFICIALS: Mike Roberts, Glenn Mayborg, Doug Simmons TECHNICALS: None

ATTENDANCE: 8,873

Notes: Notre Dame extended its home win streak dating back to the 2005-06 campaign to 21 games ... Rob Kurz recorded his 12th career double-double with his 19 points and 10 rebounds ... Ryan Ayers made his second career start ... Luke Zeller scored in double figures for the fourth time in his career ... Note Dame improved to 8-0 under head coach Mike Brey and to 85-18 (.852) all-time ... Luke Harangody netted double figures for the 21st time in his career.

Notre Dame 76, Monmouth 33 Game 2 November 16, 2007 University of the Virgin Islands Sports & Fitness Center — St. Thomas, USVI Paradise Jam

		3-pt										
Monmouth	FG-A	FG-A	FT-A	REB	PF	TP	Α	TO	BK	ST	MIN	
J Hett	1-4	0-2	0-0	1-1-2	2	2	2	3	0	1	30	
George Barbour	0-2	0-0	0-0	0-1-1	3	0	0	0	0	0	15	
Dutch Gaitley	0-0	0-0	0-0	0-2-2	0	0	1	1	1	1	17	
Jhamar Youngblood	4-10	0-3	0-0	1-1-2	1	8	0	2	0	4	28	
Whitney Coleman	2-7	1-5	2-2	0-0-0	1	7	2	5	0	0	28	
Yaniv Simpson	0-1	0-1	0-0	0-0-0	1	0	0	0	0	0	3	
Alex Nunner	2-6	2-4	0-0	0-3-3	1	6	1	0	0	1	18	
K Schaefer	0-1	0-1	0-0	0-0-0	1	0	0	0	0	0	4	
Rickie Crews	2-6	0-2	0-0	1-0-1	1	4	0	2	0	0	12	
R.J. Rutledge	0-4	0-2	0-0	0-1-1	2	0	0	2	0	0	25	
Nick DelTufo	2-6	00	2-3	0-1-1	2	6	0	0	1	0	14	
Shawn Barlow	0-0	0-0	0-0	0-1-1	1	0	0	0	0	0	3	
Adam Dobriansky	0-2	0-0	0-0	0-1-1	0	0	0	0	0	0	3	
Team				1-2-3				1				
TOTALS	13-49	3-20	4-5	4-14-18	16	33	6	16	2	7	200	

FG%: 1st Half 10-26, .385; 2nd Half 3-23, .130; Game .265; 3-PT%: 1st Half 2-9, .222; 2nd Half 1-11, .091; Game .150; FT%: 1st Half 3-3, 1.000; 2nd Half 1-2, .500; Game .800; Deadball: 1.

		3-pt										
Notre Dame	FG-A	FG-A	FT-A	REB	PF	TP	Α	TO	BK	ST	MIN	
Rob Kurz	5-9	1-1	4-7	2-3-5	2	14	3	4	1	0	24	
Luke Harangody	4-6	0-0	0-0	1-4-5	2	8	2	0	0	0	22	
Tory Jackson	1-6	1-4	0-1	1-5-6	1	3	4	3	1	3	33	
Kylé McAlarney	5-12	3-9	0-0	1-3-4	0	13	3	3	0	1	30	
Ryan Ayers	5-6	3-4	0-0	2-5-7	0	13	3	1	2	0	32	
Tyrone Nash	0-0	0-0	0-0	0-0-0	0	0	1	0	0	0	4	
Tom Kopko	0-1	0-1	0-1	1-1-2	0	0	0	0	0	0	2	
Jonathan Peoples	3-4	2-2	0-0	0-1-1	2	8	1	0	0	0	13	
Tim Abromitis	1-2	0-1	1-1	1-2-3	0	3	0	1	0	0	4	
Zach Hillesland	3-6	0-0	3-3	3-3-6	1	9	0	2	0	2	15	
Luke Zeller	1-4	0-1	0-0	1-3-4	2	2	2	1	0	0	19	
Tim Andree	1-1	0-0	0-0	0-0-0	0	2	0	0	0	0	2	
Team				2-1-3								
TOTALS	29-57	10-23	8-13	15-31-46	10	76	19	15	4	6	200	

FG%: 1st Half 13-27, .481; 2nd Half 16-30, .533; Game .509; 3-PT%: 1st Half 7-12, .583; 2nd Half 3-11, .273; Game .435; FT%: 1st Half 4-8, .500; 2nd Half 4-5, .800; Game .615; Deadball: 2.

SCORE BY PERIODS Monmouth Notre Dame 33 76 39 OFFICIALS: NA TECHNICALS: None

ATTENDANCE: 2,132

Notes: Notre Dame held Monmouth without a field goal in the final 10:31 of the contest and outscored the Hawks 23-0 down the stretch ... The Irish also held the Hawks to just 11 points in the final 24:52 of the game ... The 33 points were the fewest ever allowed under head coach Mike Brey and the fewest given up by a Notre Dame team since January 4, 1950 in a 54-33 win at home against Butler ... The 43-point margin of victory matched the seventh-highest for an Irish team under Brey.

Georgia Tech 70, Notre Dame 69 Game 4 November 19, 2007 University of the Virgin Islands Sports & Fitness Center - St. Thomas, USVI Paradise Jam

		3-pt										
Georgia Tech	FG-A	FG-A	FT-A	REB	PF	TP	Α	TO	BK	ST	MIN	
Jeremis Smith	4-9	0-0	4-6	3-10-13	2	12	5	3	1	4	31	
Alade Aminu	5-11	0-0	1-3	3-2-5	4	11	1	4	0	0	28	
Lewis Clinch	4-7	4-5	0-0	0-1-1	2	12	1	2	0	0	25	
D'Andre Bell	2-3	0-0	0-0	0-0-0	4	4	3	1	0	0	17	
Anthony Morrow	5-12	2-5	0-0	1-4-5	1	12	1	0	0	2	29	
Matt Causey	4-7	3-5	0-0	0-0-0	3	11	5	3	0	2	23	
Lance Storrs	1-2	1-1	0-0	1-1-2	3	3	0	4	0	0	14	
Mouhammad Faye	1-4	0-1	0-0	0-0-0	1	2	0	1	0	0	13	
Gani Lawal	0-0	0-0	1-2	0-1-1	3	1	1	1	0	0	17	
Brad Sheehan	1-2	0-0	0-0	0-1-1	3	2	0	1	0	0	3	
Team				2-3-5								
TOTALS	27-57	10-17	6-11	10-23-33	26	70	17	20	1	8	200	
EC0/ - 1 at Llaff 12 20	464 2nd Hal	f 1 / 20	102. Cal	ma 171.2 D	T0/ · 16	+ LLalf	26 2	22. 2	nd Lla	If O	14 707	7.

FG%: 1st Half 13-28, .464; 2nd Half 14-29, .483; Game .474; 3-PT%: 1st Half 2-6, .333; 2nd Half 8-11, .727; Game .588; FT%: 1st Half 2-5, .400; 2nd Half 4-6, .667; Game .545; Deadball: 6.

		3-pt									
Notre Dame	FG-A	FG-A	FT-A	REB	PF	TP	Α	TO	BK	ST	MIN
Rob Kurz	3-6	3-5	6-6	2-3-5	4	15	4	3	2	1	31
Luke Harangody	8-19	0-0	6-9	5-6-11	2	22	1	3	3	3	35
Tory Jackson	3-11	0-3	4-8	1-3-4	3	10	3	5	0	2	37
Kyl e McAlarney	3-8	1-4	0-0	1-1-2	1	7	4	3	0	2	36
Ryan Ayers	1-3	1-2	0-0	1-1-2	0	3	0	0	0	1	18
Jónathán Peoples	0-1	0-1	0-0	0-0-0	0	0	0	1	0	0	8
Zach Hillesland	4-5	0-0	4-6	1-4-5	4	12	2	4	0	2	27
Luke Zeller	0-1	0-1	0-0	0-0-0	2	0	0	0	0	0	8
Team				2-1-3							
TOTALS	22-54	5-16	20-29	13-19-32	16	69	14	19	5	11	200

FG%: 1st Half 10-27, .370; 2nd Half 12-27, .444; Game .407; 3-PT%: 1st Half 3-9, .333; 2nd Half 2-7, .286; Game .313; FT%: 1st Half 9-12, .750; 2nd Half 11-17, .647; Game .690; Deadball: 2.

SCORE BY PERIODS 2 Georgia Tech 30 40
Notre Dame 32 37
OFFICIALS: Ray Perone, Tony Dawkins, Tim Kelly
TECHNICALS: None 70 69

Notes: For the second consecutive game, Luke Harangody tossed in 22 points (matching his career-high) and grabbed 11 rebounds to record his seventh career double-double... Rob Kurz is the only Irish player who has scored in double figures in all four games... Georgia Tech's three-pointer with two seconds remaining in the contest was just its second lead of the game... Up to that point, the Yellow Jackets had not led since the 16-54 mark of the first half wheem Notre Dame went up 7-6.

Game 7

Game 8



2007-08 Box Scores

Notre Dame 87, Youngstown State 75 Game 5 November 24, 2007 Joyce Center - Notre Dame, Ind.

		3-pt									
Youngstown State	FG-A	FG-A	FT-A	REB	PF	TP	Α	TO	BK	ST	MIN
John Barber	7-14	3-4	2-2	2-10-12	1	19	3	3	0	1	35
Jack Liles	7-11	0-0	3-8	3-5-8	4	17	2	1	0	0	26
Vance Cooksey	5-15	3-6	0-0	0-2-2	2	13	8	4	0	2	36
Byron Davis	5-17	3-6	1-2	1-3-4	2	14	2	2	0	0	34
Výtas Sulskis	0-3	0-1	0-0	1-1-2	2	0	2	0	0	0	17
Dwight Holmes	1-1	0-0	0-0	0-0-0	1	2	0	1	0	0	5
George Cotal	0-0	0-0	0-0	1-0-1	1	0	0	0	0	0	5
Mikko Nieme	0-0	0-0	0-0	0-0-0	1	0	1	0	0	0	4
Alek Mrozik	0-0	0-0	0-0	0-0-0	1	0	0	0	0	0	1
Dan Boulder	1-3	0-0	0-2	1-1-2	2	2	1	0	0	0	14
Mel Johnson	3-6	2-4	0-0	2-0-2	4	8	1	1	0	4	23
Team				1-0-1							
TOTALS	29-70	11-21	6-14	12-22-34	21	75	20	12	0	7	200

FG%: 1st Half 11-31, .355; 2nd Half 18-39, .462; Game. 414; 3-PT%: 1st Half 6-13, .462; 2nd Half 5-8, .625; Game .524; FT%: 1st Half 3-6, .500; 2nd Half 3-8, .375; Game .429; Deadball: 4.

Notre Dame	FG-A	3-pt FG-A	FT-A	REB	PF	TP	Α	то	вк	ST	MIN
Rob Kurz	3-5	0-0	2-3	1-10-11	- 2	8	4	0	2	0	26
Luke Harangody	12-17	0-0	1-2	1-12-13	2	25	4	Ĩ	0	1	27
Tory Jackson	2-4	0-0	5-8	4-2-6	2	9	6	6	Ō	1	33
Kyl e McAlarney	6-13	5-10	6-8	0-1-1	1	23	3	2	0	1	33
Ryan Ayers	2-8	2-5	0-0	2-1-3	1	6	3	2	0	1	26
Týrone Nash	0-0	0-0	0-0	0-0-0	0	0	0	0	0	0	3
Ty Proffitt	0-0	0-0	0-0	0-0-0	0	0	0	0	0	0	1
Jonathan Peoples	1-2	0-1	0-0	0-2-2	0	2	1	1	0	1	18
Tim Abromaitis	0-0	0-0	0-0	0-0-0	0	0	0	1	0	0	1
Zach Hillesland	4-5	0-0	2-3	3-2-5	3	10	3	4	2	1	18
Luke Zeller	2-4	0-1	0-0	0-2-2	3	4	0	0	1	0	16
Team				0-1-1							
TOTALS	32-58	7-17	16-24	11-33-44	14	87	24	17	5	7	200
FG%: 1st Half 21-346	18: 2nd Hal	f 11-24.	.458: Gar	ne .552: 3-P	T%: 1s	t Half	6-10.	.600:	2nd F	lalf 1	-7143: C

.412; FT%: 1st Half 5-8, .625; 2nd Half 11-16, .688; Game .667; Deadball: 1.

SCORE BY PERIODS 2 44 Youngstown State 31 44
Notre Dame 53 34
OFFICIALS: Bob Donato, Paul Faia, Bill Laubenstein
TECHNICALS: None
ATTENDANCE: 7,461 75 87

ATTENDANCE: 7.461

Notes: Notro Dame extended its home win streak dating back to the 2005-06 campaign to 22 games ... Luke Harangody's 25 points were a career high and marked the third straight game with 20-plus points (a first in his career) ... His 13 boards were one shy of a personal high as he recorded a double-double for the second consecutive outing ... Kyle McAlarney's 23 points were a career-high as he hit on a personal best five three-pointers ... Zach Hillesland registered double figures for the second time in as many games with first think the productive death of the production of the second consecutive outing ... (the first time that he has registered back-to-back double-figure scoring outings).

Game 6

Joyce Center - Notre Dame, Ind.

Notre Dame 94, Colgate 63

November 26, 2007

-		3-pt									
Colgate	FG-A	FG-A	FT-A	REB	PF	TP	Α	TO	BK	ST	MIN
Kendall Chones	4-7	0-0	0-0	1-0-1	3	8	1	0	2	0	19
Kyle Roemer	3-7	3-6	4-6	1-2-3	1	13	3	2	0	1	31
Peter Minchella	2-5	0-0	2-2	0-2-2	3	6	0	2	1	0	21
Tim Pounds	0-1	0-0	1-2	0-0-0	3	1	1	1	0	0	11
Daniel Waddy	4-7	1-3	1-1	1-3-4	0	10	3	6	0	1	26
Kyle Chones	3-4	2-3	0-0	0-3-3	1	8	1	0	0	0	11
Alex Woodhouse	0-5	0-0	2-2	1-3-4	1	2	1	1	3	1	20
Joe Hoban	0-0	0-0	0-0	0-0-0	0	0	0	1	0	0	3
Trevaron Vinson	0-2	0-0	0-0	0-2-2	0	0	1	1	0	0	14
Willie Morse	2-6	2-5	0-0	0-2-2	1	6	1	1	0	0	24
Ben Jonson	1-3	0-0	2-2	1-2-3	1	4	1	0	1	0	15
Alex English	2-4	0-0	1-2	2-1-3	0	5	0	1	0	0	5
Team				1-0-1							
TOTALS	21-51	8-17	13-17	8-20-28	14	63	13	17	7	3	200

FG%: 1st Half 12-26, 462; 2nd Half 9-25, 360; Game .412; 3-PT%: 1st Half 6-11, .545; 2nd Half 2-6, .333; Game .471; FT%: 1st Half 3-5, .600; 2nd Half 10-12, .833; Game .765; Deadball: 2.

		3-pt										
Notre Dame	FG-A	FG-A	FT-A	REB	PF	TP	Α	TO	BK	ST	MIN	
Rob Kurz	7-10	0-2	6-6	5-5-10	2	20	4	2	1	1	28	
Luke Harangody	5-11	0-0	1-1	2-5-7	3	11	1	0	0	1	19	
Tory Jackson	2-3	0-0	0-0	1-2-3	2	4	7	1	0	3	28	
Kyl e McAlarney	8-12	7-10	2-2	0-2-2	0	25	5	0	0	1	32	
Ryan Ayers	3-7	1-4	2-2	0-2-2	1	9	0	1	0	1	20	
Týrone Nash	0-2	0-0	1-2	0-3-3	3	1	2	0	1	0	11	
Tóm Kopko	0-0	0-0	0-0	0-0-0	0	0	0	0	0	0	1	
Ty Proffitt	1-2	0-1	0-0	0-0-0	0	2	0	0	0	0	4	
Jonathan Peoples	1-8	1-4	1-2	2-1-3	0	4	4	0	0	0	18	
Tim Abromaitis	0-3	0-2	0-0	1-1-2	0	0	0	1	1	1	4	
Zach Hillesland	0-3	0-0	4-4	2-2-4	3	4	2	2	0	0	18	
Luke Zeller	5-8	4-5	0-0	3-1-4	2	14	0	0	0	2	16	
Tim Andree	0-0	0-0	0-0	0-0-0	0	0	0	0	0	0	1	
Team				2-0-2								
TOTALS	32-69	13-28	17-19	18-24-42	16	94	25	8	3	10	200	

FG%: 1st Half 15-32, .469; 2nd Half 17-37, .459; Game .464; 3-PT%: 1st Half 6-13, .462; 2nd Half 7-15, .467; Game .464; FT%: 1st Half 10-11, .909; 2nd Half 7-8, .875; Game .895; Deadball: 1

SCORE BY PERIODS 1 33 46 Colgate 30 63 94 Notre Dame 46 48
OFFICIALS: Tony Green, Wally Rutecki, Tim Cloughtery
TECHNICALS: None

ATTENDANCE: 8,977

Notes: Kyle McAlarney scored a career-high 25 points as he connected on a career-high eight field goals and matched his career-best with seven three-pointers ... Luke Zeller scored in double figures for the second time as he matched his career-best with 14 points ... Rob Kurz posted second double-double of the season and 13th of his career as he netted 20-plus points for the first time this season .. Notre Dame won its 23rd straight game at home — second-longest win streak since the opening of the Joyce Center.

Notre	Dame	78,	Eastern	Michigan	65
Decer	nber 1	. 20	07	•	

Joyce Center - Notre Dame Ind

Joyce Center — I	volle Dali		١.									
Eastern Michigan	FG-A	3-pt FG-A	FT-A	REB	PF	TP	Α	то	BK	ST	MIN	
Justin Dobbins	12-19	0-0	2-5	1-0-1	1	28	1	1	0	0	34	
Carlos Medlock	3-8	2-6	0-0	1-2-3	0	8	6	0	0	0	33	
William Cooper	0-5	0-0	0-0	1-1-2	0	0	1	2	1	0	13	
Wendale Farrow	1-2	0-0	0-0	1-1-2	2	2	1	0	0	0	12	
Jesse Bunkley	2-4	2-4	0-0	0-1-1	3	6	2	2	0	0	32	
Tyler Jones	0-3	0-0	2-4	3-1-4	3	2	1	1	0	0	14	
Járred Axon	1-4	1-3	0-0	0-0-0	2	3	1	0	0	0	17	
Zane Gay	5-5	2-2	2-2	2-2-4	2	14	1	0	0	1	23	
Travis Lewis	0-0	0-0	2-2	1-3-4	1	2	1	1	0	0	16	
Kyle Dodd	1-2	0-0	0-0	0-1-1	1	2	0	1	1	0	6	
Téam				1-3-4				1				
TOTALS	25-52	7-15	8-13	11-15-26	15	65	15	9	2	1	200	
FG%: 1st Half 13-25	520: 2nd Hal	f 12-27.	.444: Gar	ne .461: 3-P	T%: 1s	t Half	2-65	533: 2	2nd Ha	alf 5-9	556:	Ga

.467; FT%: 1st Half 4-4, 1.000; 2nd Half 4-9, .444; Game .615; Deadball: 2.

		3-pt										
Notre Dame	FG-A	FG-A	FT-A	REB	PF	TP	Α	TO	BK	ST	MIN	
Rob Kurz	2-5	0-0	3-7	2-4-6	3	7	4	2	3	0	27	
Luke Harangody	7-12	0-0	4-4	3-4-7	3	18	3	1	1	1	25	
Tory Jackson	3-10	1-3	0-1	1-1-2	1	7	4	1	0	0	34	
Kyl e McAlarney	8-10	5-7	0-0	0-1-1	2	21	4	2	0	1	34	
Ryan Ayers	4-5	3-4	1-1	0-1-1	0	12	0	0	0	0	27	
Jonathan Peoples	0-1	0-1	4-4	1-0-1	1	4	2	1	0	0	16	
Zach Hillesland	2-3	0-0	0-0	2-4-6	0	4	1	0	0	0	24	
Luke Zeller	1-2	1-1	0-0	0-2-2	2	3	0	1	0	0	13	
Team				0-2-2								
TOTALS	27-48	10-16	12-17	9-19-28	12	76	18	9	4	2	200	

FG%: 1st Half 16-26, .615; 2nd Half 11-22, .500; Game .563; 3-PT%: 1st Half 8-10, .800; 2nd Half 2-6, .333; Game .625; FT%: 1st Half 3-4, .750; 2nd Half 9-13, .692 Game .706; Deadball: 2.

SCORE BY PERIODS	1	2	F
Eastern Michigan	32	33	65
Notre Dame	43	33	76
OFFICIAL O. P. II. I. C.O.		1111	

OFFICIALS: Jim Haney, Jeff Clark, Todd Williams TECHNICALS: None

ATTENDANCE: 9,277

Notes: Note Dame tied the school record for consecutive wins at the Joyce Center with its 24th straight victory ... Kyle McAlamey topped the 20-plus point mark for the third straight game with his 21-point effort ... Luke Harangody recorded double figures for the sixth time in seven games ... Ryan Ayers netted double figures for the second time in 2007-08 with his 12-point performance ... Notre Dame's 62.5 percent shooting from three-point range was the best for an Irish team under Mike Brey ... The Irish turned the ball over fewer than 10 times for the second straight game.

Notre Dame 68, Kansas State 59 December 4, 2007

Madison Square Garden — New York, NY Jimmy V Classic

omming a oracord	•										
•		3-pt									
Kansas State	FG-A	FG-A	FT-A	REB	PF	TP	Α	TO	BK	ST	MIN
Andre Gilbert	2-7	0-3	0-0	2-1-3	5	4	3	2	0	1	28
Michael Beasley	8-20	0-3	3-5	3-10-13	1	19	1	5	3	1	35
Ron Anderson	1-2	0-0	0-0	1-0-1	1	2	0	0	0	0	8
Jacob Pullen	1-4	0-1	0-0	0-1-1	0	2	1	1	0	0	17
Blake Young	4-10	2-6	1-2	1-3-4	1	11	1	1	0	1	32
Fred Brown	0-1	0-1	0-0	0-0-0	0	0	0	0	0	0	3
Clent Stewart	2-7	1-5	0-0	2-4-6	2	5	3	2	0	1	30
Bill Walker	6-11	0-1	2-2	2-4-6	4	14	0	5	2	2	33
Chris Merriewether	1-1	0-0	0-0	1-0-1	0	2	0	0	0	0	5
Darren Kent	0-0	0-0	0-0	0-1-1	0	0	1	1	0	0	7
Luis Colon	0-1	0-0	0-0	0-0-0	0	0	0	0	0	0	2
Team				3-2-5				1			
TOTALS	25-64	3-20	6-9	15-26-41	14	59	10	17	5	6	200
EC0/ - 1 at Half 15 27	10E: 2nd Hal	f 10 07	270. Cal	ma 201.2 D	T0/ · 1/	+ Half	2 12	250.	2nd L	Jalf N	0 00

%: 1st Half 15-37, .405; 2nd Half 10-27, .370; Game .391; 3-PT%: 1st Half 3-12, .250; 2nd Half 0-8, .000; Game .150; FT%: 1st Half 1-3, .333; 2nd Half 5-6, .833; Game .667; Deadball: 3.

		J-br										
Notre Dame	FG-A	FG-A	FT-A	REB	PF	TP	Α	TO	BK	ST	MIN	
Rob Kurz	3-5	0-1	0-0	0-3-3	2	6	0	4	1	1	21	
Luke Harangody	9-19	0-0	1-1	7-7-14	3	19	1	2	0	1	31	
Tory Jackson	5-14	0-4	2-4	1-2-3	1	12	5	7	0	2	36	
Kyl e McAlarney	6-13	2-5	4-4	1-4-5	2	18	2	2	0	2	36	
Ryan Ayers	2-8	1-2	0-1	1-2-3	2	5	2	0	1	2	30	
Jónathán Peoples	1-5	0-3	0-0	1-2-3	0	2	0	0	0	0	15	
Zach Hillesland	0-4	0-0	0-0	5-4-9	1	0	2	0	1	1	22	
Luke Zeller	2-4	2-4	0-0	1-0-1	0	6	0	0	0	0	9	
Team				2-1-3								
TOTALS	28-72	5-19	7-10	19-25-44	11	68	12	15	3	9	200	

FG%: 1st Half 16-42, .615; 2nd Half 12-30, .400; Game .389; 3-PT%: 1st Half 1-11, .091; 2nd Half 4-8, .500; Game .263; FT%: 1st Half 3-3, 1.000; 2nd Half 4-7, .571 Game .700; Deadball: 1.

SCORE BY PERIODS 1 2 Kansas State 34 36 25 32 Notre Dame 36 32 OFFICIALS: Mike Kitts, Bryan Kersly, Gary Maxwell 68

TECHNICALS: Kansas State-Michael Beasley; Notre Dame-None ATTENDANCE: 8,300

Notes: Klyle McAlarney scored Notre Dame's final nine points and registered double figures for the fourth straight game ... Luke Harangody registered his third double-double of the season with 19 points and a career-high 14 boards ... Zach Hillesland finished with a season-high nine rebounds ... Notre Dame improved to 51-38 (.573) all-time at Madison Square Garden.







2007-08 Box Scores

Notre Dame 108, Northern Illinois 62 December 8, 2007 Joyce Center - Notre Dame, Ind.

Game 9

		3-pt										
Northern Illinois	FG-A	FG-A	FT-A	REB	PF	TP	Α	TO	BK	ST	MIN	
Egan Grafel	4-6	0-0	0-0	2-0-0	4	8	0	0	0	0	15	
Shaun Logan	4-7	2-4	0-0	1-3-4	4	10	3	0	0	0	21	
Michael Patton	4-11	4-9	0-0	0-1-1	1	12	1	1	0	0	28	
Jeremy Landers	3-8	0-1	0-1	0-1-1	1	6	2	6	0	2	29	
Darion Anderson	1-8	0-5	2-2	0-1-1	3	4	4	1	Ó	1	24	
Najul Ervin	1-4	0-0	0-2	2-1-3	2	2	0	1	Ó	1	10	
Jarvis Nichols	3-12	1-6	1-1	0-3-3	2	8	4	3	Ó	3	26	
Sean Smith	0-4	0-0	0-0	0-1-1	0	Ó	0	Ó	Ó	Ó	9	
Bristan Kelley	0-1	0-0	1-2	1-2-3	2	1	1	Ó	Ó	Ó	11	
Ben Rand	1-1	0-0	0-1	0-0-0	0	2	0	1	Ó	Ó	7	
Michael Hart	2-5	0-0	5-8	2-4-6	3	9	0	0	1	0	20	
Team				2-0-2	-	-	-	-		-		
TOTALS	23-67	7-25	9-17	10-17-27	22	62	15	13	1	7	200	_

TOTALS 23-67 7-25 9-17 10-17-27 22 62 15 13 1 7 200 FG%: 1st Half 10-36, .278; 2nd Half 13-31, .419; Game .343; 3-PT%: 1st Half 2-12, .167; 2nd Half 5-13, .385; Game .280; FT%: 1st Half 3-7, .429; 2nd Half 6-10, .600; Game .529; Deadball: 1.

		3-pt										
Notre Dame	FG-A	FG-A	FT-A	REB	PF	TP	Α	TO	BK	ST	MIN	
Rob Kurz	4-7	2-2	7-8	1-5-6	3	17	2	1	0	0	19	
Luke Harangody	5-7	0-0	4-4	4-8-12	2	14	2	3	2	0	21	
Tory Jackson	2-2	0-0	0-2	0-1-1	0	4	4	2	0	0	11	
Kyl e McAlarney	6-10	5-9	0-0	1-1-2	0	17	1	0	Ó	1	27	
Rvan Avers	4-6	2-4	1-3	1-3-4	1	11	3	Ó	Ó	1	19	
Tvrone Nash	3-3	0-0	0-4	1-4-5	2	6	1	2	Ó	0	18	
Tom Kopko	2-2	1-1	0-0	0-0-0	1	5	0	0	Ó	0	5	
Tv Proffitt	1-3	1-2	0-0	0-2-2	0	3	2	0	0	1	10	
Jonathan Peoples	3-4	1-2	1-2	0-1-1	Ĭ	8	4	2	Õ	Ó	20	
Tim Abromaitis	2-6	1-2	2-2	0-1-1	3	7	1	0	Õ	Õ	13	
Zach Hillesland	1-3	0-0	6-8	0-5-5	Ĭ	8	4	Ĭ	Õ	3	16	
Luke Zeller	2-4	1-3	1-2	1-4-5	1	Ğ.	2	Ó	Õ	Õ	15	
Tim Andree	1-1	0-0	0-0	1-2-3	1	2	1	Õ	Ĭ	Õ	6	
Team		- 0	- 0	1-4-5		-		-		,	,	
TOTALC	26.50	1/1.25	22.25	11_/1_52	16	100	27	11	2	6	200	_

Team
1.4-5
TOTALS
36-58
14-25
22-35
11-41-52
16
108
27
11
3
6
200
FG%: 1st Half 18-25, .720; 2nd Half 18-33, .545; Game .621; 3-PT%: 1st Half 8-12, .667; 2nd Half 6-13, .462; Game .560; FT%: 1st Half 13-20, .650; 2nd Half 9-15, .600; Game .629; Deadball: 7.

SCORE BY PERIODS
1
2
F
Northern Illinois
225
37
62
Notre Dame
57
51
108
OFFICIALS: John Gaffney, James Breeding, William Bush
TECHNICALS: None
ATTENDANCE: 10,142
Notes: Notre Dame won its 25th straight home game to set the Joyce Center win streak mark ... The 108 points scored by the Irish were the most by a Notre Dame team in regulation under head coach Mike Brey ... Luke Harangody registered his fourth double-double in six games ... Kyle McAlarney extended his double-figure scoring streak to a career-high five games ... Notre Dame's 72.0 percent shooting in the first half was the best percentage by an Irish team in a first half under Brey,



Notre Dame 2007-08 Men's Basketball



2007-08 Game-By-Game Statistics

	Overall		3-Point										
Opponent	FG-A	Pct.	FG-A	Pct.	FT-A	Pct.	O-D-Tot.	PF	Α	TO	В	S	Pts
Long Island	18-65	.277	6-24	.250	8-9	.889	13-24-37	12	13	12	4	3	50
Notre Dame	35-68	.515	7-17	.412	5-9	.556	13-35-48	12	28	11	9	7	82
Monmouth	13-49	.265	3-20	.150	4-5	.800	4-14-18	16	6	16	2	7	33
Notre Dame	29-57	.509	10-23	.432	8-13	.615	15-31-46	10	15	15	4	6	76
Baylor	24-58	.414	8-22	.364	12-20	.600	15-26-41	21	11	15	4	8	68
Notre Dame	20-59	.339	7-19	.368	17-23	.739	16-22-38	21	10	10	0	6	64
Georgia Tech	27-57	.474	10-17	.588	6-11	.546	10-23-33	26	17	20	1	8	70
Notre Dame	29-57	.509	10-23	.432	20-29	.690	13-19-32	16	14	19	5	11	69
Youngstown State	29-70	.414	11-21	.524	6-14	.429	12-22-34	21	20	12	0	7	75
Notre Dame	32-58	.552	7-17	.412	16-24	.667	11-33-44	14	24	17	5	7	87
Colgate	21-51	.412	8-17	.471	13-17	.766	8-20-28	14	13	17	7	3	63
Notre Dame	32-69	.464	13-28	.464	17-19	.895	18-24-42	16	25	8	3	10	94
Eastern Michigan	25-52	.481	7-15	.467	8-13	.615	11-15-26	15	15	9	2	1	65
Notre Dame	27-48	.563	10-16	.625	12-17	.706	9-19-28	12	18	9	4	2	76
Northern Illinois	23-67	.343	7-25	.280	9-17	.529	10-17-27	22	15	13	1	7	62
Notre Dame	36-58	.621	14-25	.560	22-35	.629	11-41-52	16	27	11	3	6	108