VIRGINIA TECH 2016 FIDTRALL

AMERICA'S LONGEST ACTIVE BOWL STREAK - 24 STRAIGHT | 11 CONFERENCE TITLES - 4 ACC TITLES | HOME OF THE #LPD - 773.0 SACKS & 354 INTS LEAD FBS SINCE 1996 | 100% GRADUATION RATE OF SENIORS SINCE 2012



HOKIES MAKE DEBUT VS. NOTRE DAME

- The Hokies face Notre Dame for the first time as the Hokies visit the Fighting Irish on Saturday (11/19).

 A State of the Hokies of the Hokies visit the Fighting Irish on Saturday (11/19).

 The Hokies face Notre Dame for the first time as the Hokies visit the Fighting Irish on Saturday (11/19).

 The Hokies face Notre Dame for the first time as the Hokies visit the Fighting Irish on Saturday (11/19).

 The Hokies visit the Fighting Irish on Saturday (11/19).

 The Hokies visit the Fighting Irish on Saturday (11/19).

 The Hokies visit the Fighting Irish on Saturday (11/19).

 The Hokies Visit the Fighting Irish on Saturday (11/19).

 The Hokies Visit the Fighting Irish on Saturday (11/19).

 The Hokies Visit the Fighting Irish on Saturday (11/19).

 The Hokies Visit the Fighting Irish on Saturday (11/19).

 The Hokies Visit the Fighting Irish on Saturday (11/19).

 The Hokies Visit the Fighting Irish on Saturday (11/19).

 The Hokies Visit the Fighting Irish on Saturday (11/19).

 The Hokies Visit the Fighting Irish on Saturday (11/19).

 The Hokies Irish the Fighting Irish on Saturday (11/19).

 The Hokies Irish the Fighting Irish on Saturday (11/19).

 The Hokies Irish the Fighting Irish on Saturday (11/19).

 The Hokies Irish the Fighting Irish on Saturday (11/19).

 The Hokies Irish the Fighting Irish on Saturday (11/19).

 The Hokies Irish the Fighting Irish the Irish the
- VT owns America's longest active bowl streak recognized by the NCAA at 24 straight seasons.
- The Hokies have won six of their last eight contests.
- In three games against common foes, both VT and ND beat Miami. The Hokies defeated Duke and lost to Syracuse, while ND beat Syracuse & lost to Duke.
- VT has won six of its last seven road games and owns a 10-5 road mark dating back to 2014.
- ND is seeking back-to-back wins for the first time since enjoying a six-game victory string in 2015, while VT is seeking to avoid consecutive losses for the first time under Justin Fuente.
- VT most recently visited the state of Indiana last year, winning a 51-24 decision at Purdue (9/19/15).
- Notre Dame will make its initial appearances at Lane Stadium (10/13/18 & 10/9/21), while Virginia Tech will return to Notre Dame (11/2/19).

ROAD, SCORING STATS ON HOKIES, IRISH

- The Hokies are 3-1 on the road under Fuente.
- Under Brian Kelly, the Irish are 18-6 (.750) against ACC foes, including a 2-2 mark in 2016.
- The Irish are 1-1 at home against ACC foes in 2016, losing a 38-35 decision vs. Duke (9/24) and winning a 30-27 contest vs. Miami (10/29).
- All four of ND's 2016 home games against P5 opponents have been decided by eight points or less.
- Virginia Tech has outscored its foes by a 39.0-15.1 ppg margin in its seven wins in 2016.
- Overall, the Hokies outscored its opponents by a 33.4-21.2 ppg margin this season.
- Notre Dame owns a 40.8-19.0 scoring edge in its four wins. The Irish have been outscored 29.8-25.0 ppg in their six losses.
- The Irish went 39-13 from 2012-15, owning a 30.0-22.0 scoring edge in those 52 games.
- VT is 62-1 (.984) when holding non-con foes to 17 points or less dating back to 1996 under Bud Foster.
- Notre Dame has lost its last three games when being held to 17 points or fewer.
- Virginia Tech is on pace to score 434 points over 13 games. The school single-season record of 474 was set in 2010.
- VT is outscoring foes 166-107 in the first half and has led at halftime in all seven of its wins. The Hokies have trailed at halftime in their three losses.
- Notre Dame has outscored its foes 116-30 in the first half of its four wins and has been outscored 81-69 in the first half of its five losses.

TEAM RECORDS IN DANGER UNDER FUENTE

- Virginia Tech is just one TD pass away from tying the team singleseason record of 24 set in 2004 and matched in 2010.
- Projecting the Hokies' current stats over 13 games, at its current pace Tech will be within striking distance of several key records.

Stat	10 Gms	13 Gms	Current Record
Pass TDs	23	30	24 in 2004 & 2010
Points	334	434	474 in 2010
Total TDs	40	52	61 in 1999
Off TDs	38	49	55 in 2000
Yards	4,437	5,768	5,782 in 2011
YPG	443.1	443.1	451.8 in 1999

RECORD-BREAKING PACE FOR OB JEROD EVANS

• QB Jerod Evans is also on pace to break or challenge several VT single-season records. Here's a look . . .

Stat	10 Gms	13 Gms	Curre	nt Record
Pass TDs	22	28	24	Tyrod Taylor in 2010
Total TDs	28	36	30	Logan Thomas in 2014
Comp %	63.1	63.1	63.7	Bryan Randall in 2002
Pass YPG	251.9	251.9	294.8	Don Strock in 1972
Pass Yds	2,519	3,275	3,243	Don Strock in 1972
YPG Off	312.7	312.7	288.2	Don Strock in 1972
Total Off	3,127	4,065	3,500	Logan Thomas in 2012
Rating	155.8	155.8	154.8	Tyrod Taylor in 2010
TD/INT	5.5	5.5	4.8	Tyrod Taylor in 2010

VT RECORD BOOK - TD PASSES, SEASON

TDs	Player	Year	Rate	YPG
24	Tyrod Taylor	2010	154.8	195.9
22	Jerod Evans	2016	155.8	251.9
22	Maurice Deshazo	1993	157.5	189.1

TURNOVER STATS ON HOKIES, IRISH

- Virginia Tech is +7 (14 takes/7 gives) in its seven wins and -9 (2 takes/11 gives) in its three losses.
- Since joining the ACC in 2004, Tech is 25-1 on the road when forcing three or more takeaways, including 16 straight wins.
- ND is -5 (11 takes/16 gives) in 2016, going -2 (3 takes/5 gives) in four wins & -3 (8 takes/11 gives) in four losses.
- ND is 8-14 under Kelly when throwing two or more INTs.

THE #LPD STANDS THE TEST OF TIME

 Dating back to the 1996 season, no FBS team has registered more sacks (773.0) or INTs (354) than the Lunch Pail D or a lower third-down conversion rate (31.5%).

P5 DEFENSIVE LEADERS - 1996-PRESENT

Team	Sacks	INTs	3rd Downs
Virginia Tech	773.0 (1)	354 (1)	31.5 (1)
Florida State	769.0 (2)	٠,	31.8 (2)
USC	754.0 (3)		35.0 (16)

P5 rank from 1996-present in parentheses

- The Hokies are 14-0 on the road against non-conference foes since 1996 when registering 3.0 or more sacks, doing it most recently in a 35-21 win at Ohio State (9/6/14).
- ND is 0-4 when allowing 3.0 or more sacks this season.
- VT is 37-3 (.925) on the road since 1996 when forcing two or more INTs, including a 23-1 mark since 2003 and a streak of 13 straight wins dating back to 2010.
- Among P5 teams, only Michigan (19.7) & Wisconsin (26.9) own lower conversion rates on third down than Virginia Tech (27.5). Notre Dame ranks 52nd among FBS squads, allowing foes to convert 38.4% on third down.
- Virginia Tech (184.9 ypg) is second in the ACC and sixth in the P5 in pass defense, while ranking second in ACC and ninth in the P5 in defensive pass efficiency (105.8).
- The Hokies have allowed the fewest first downs in the ACC (160), ranking eighth in the P5. Only five P5 teams have allowed fewer passing first downs than the Hokies (76).
- DT Woody Baron is tied for second in the ACC and fifth among P5 players with 16.0 TFLs. CB Greg Stroman is second in the ACC, averaing 1.22 PDs per game. Stroman & Terrell Edmunds are tied for fifth in the ACC with three INTs.
- The Hokies rank third in the ACC in Red Zone defense with a 75.9 scoring pct., trailing only WF (70.6) & Clemson (74.2).
- Only Miami (14) has permitted fewer Red Zone TDs than Virginia Tech (16) and Duke (16) in the ACC.

THE BIG 3 - FORD, HODGES & PHILLIPS

- WRs Isaiah Ford (1st), Cam Phillips (4th) and TE Bucky Hodges (7th) all rank in VT's career top 10 in receptions.
- That trio owns 71.4% of VT's receptions (140), 75.4% of its rec. yards (1,942) and 60.9% of its TD receptions (14) in 2016.
- Ford set the VT career receptions mark vs. GT (11/12), while Phillips registered a career-high 10 catches in last week's game.

VT RECORD BOOK - CAREER RECEIVING

No.	Player	Yards	Rank	TDs	Rank
189	Isaiah Ford	2,668	2nd	24	1st
184	Jarrett Boykin	2,884	1st	18	T3rd
165	Danny Coale	2,658	2nd	8	
135	Cam Phillips	1,713	11th	7	
126	Ernest Wilford	2,052	5th	11	T11th
122	Josh Morgan	1,817	9th	16	5th
121	Bucky Hodges	1,570	13th	18	T3rd

- Ford/Phillips join Etta-Tawo/Phillips of Syracuse as the only ACC duo to rank in the league's top 10 in both receptions/rec. yards per game.
- Ford is tied for second in the ACC with seven TD catches, ranks third in receiving YPG (79.5) and fifth in receptions per game (5.8).

SLYE STATS, OTHER HOKIES' NUGGETS

- K Joey Slye (60) is nine made FGs shy of breaking the VT career record of 68 set by longtime NFL K Shayne Graham (68). His 17 made FGs on the season are tied for third in the P5.
- Slye (291) also needs nine more points to become the fifth player in Tech history to hit the 300-point plateau. His 88 points lead all ACC kickers and are third among all players.
- LB Tremaine Edmunds is tied for fifth in the ACC with 65 tackles and is third with 11.5 TFLs. Duke LB Ben Humphreys is the only ACC sophomore with more tackles (67).

MOST ACC CHAMPIONSHIPS SINCE 2004

VIRGINIA TECH

FLORIDA STATE





CLEMSON



VIRGINIA TECH FOOTBALL **CONFERENCE CHAMPIONSHIPS**

Year	Record	Conference	Coach
1909	6-1	South Atlantic	Branch Bocock
1916	7-2	South Atlantic	Jack Ingersoll
1918	7-0	South Atlantic	Charles Bernier
1963	8-2	Southern	Jerry Claiborne
1995	10-2	Big East	Frank Beamer
1996	10-2	Big East	Frank Beamer
1999	11-1	Big East	Frank Beamer
2004	10-3	ACC	Frank Beamer
2007	11-3	ACC	Frank Beamer
2008	10-4	ACC	Frank Beamer
2010	11-3	ACC	Frank Beamer











4 STRAIGHT

As recognized by the NCAA

TOP 5 ALL-TIME LONGEST BOWL STREAKS

	School	Seasons	Started	Ended
1.	Nebraska	35	1969	2003
2.	Michigan	33	1975	2007
3.	Alabama	25	1959	1983
4.	Virginia Tech	24^	1993	present
	Florida State	24	1982	2005*

^{^ -} Eligible for a 24th this season





^{* -} Streak snapped due to bowl appearance vacated by NCAA

BROADCAST INFORMATION

Television play-by-playanalystsideline	Dan Hicks
National Radio - Sirius	VM Channala
Sirius	
XM	Channel 129
Internet (Tech)	
Local Radio Virginia play-by-playanalystsideline	Jon Laaser Mike Burnop Andrew Allegretta

ACC STANDINGS

Digital......Hokies Xtra & Tuneln (VTfeed; free on downloaded apps)

through Nov. 6

COASTAL	Conf.	Overall
Virginia Tech	5-2	7-3
North Carolina	5-2	7-3
Miami	3-3	6-4
Pittsburgh	3-3	6-4
Georgia Tech	3-4	6-4
Duke	1-5	4-6
Virginia	1-4	2-8

ATLANTIC	Conf.	Overall
Louisville	7-1	9-1
Clemson	6-1	9-1
Florida State	4-3	7-3
Wake Forest	3-3	6-4
NC State	2-4	5-5
Syracuse	2-4	4-6
Boston College	1-6	4-6

ACC SCHEDULE

Week 12

Thursday, Nov. 17

Louisville (9-1) at Houston (8-2)

Saturday, Nov. 19

Virginia (2-8, 1-5) at Georgia Tech (6-4, 3-4) Miami (6-4, 3-3) at NC State (5-5, 2-4) Connecticut (3-7) at B. College (4-6) Duke (4-6, 1-5) at Pittsburgh (6-4, 3-3) Florida State (7-3, 4-3) at Syracuse (4-6, 2-4) The Citadel (10-0) at North Carolina (7-3) Virginia Tech (7-3) at Notre Dame (4-6) Clemson (9-1, 6-1) at Wake Forest (6-4, 3-3)

Non-conference Opponents

Liberty (6-4) at Coastal Carolina (8-2) Tennessee (7-3) vs. Missouri (3-7) East Carolina (3-7) vs. Navy (7-2) Notre Dame (4-6) vs. Virginia Tech (7-3)

TODAY'S COACHING MATCHUP

Virginia Tech	School	Notre Dame
	Coach	
Murray State (1999)	Alma Mater	Assumption (1983)
7-3 (First Season)	Record at School	59-29 (Seventh Season)
33-26 (Fifth Season)	Overall Record	230-86-2 (26th Season)
0-0	Record vs. Opponent	0-1
0-0	Record vs. Coach	0-0

TECH VS. NOTRE DAME

Games Played - in the series:

This will be the first ever meeting between the two schools.

TODAY IN TECH FOOTBALL HISTORY

Games Played - on this date, Nov. 19: 7

Overall Record: 5-2		Home: 3-1	Away: 2-1
Last 10 times: 5-2 (b	oelow)	Neutral: 0-0	* ACC: 1-0
Date	Tech Rank	Opponent	Score
Saturday, 2005	7	at Virginia	W, 52-14
Saturday, 1994	14	#16 Virginia	L, 23-42
Saturday, 1988	-	James Madison	W, 27-6
Saturday, 1983	-	at Virginia	W, 48-0
Saturday, 1977	-	Wake Forest	W, 28-10
Saturday, 1921	-	Roanoke College	W, 35-0
Saturday, 1904	-	at Navy	L, 0-11

	<u>recn</u>	Opponent
Total Points (Average)	213 (30)	83 (12)
Most Points Scored	52 (2005)	42 (1994)
Fewest Points Scored	0 (1904)	0 (1983)
Shutouts By	2 (1983)	1 (1904)
Largest Margin of Victory	48 (1983)	19 (1994)
Smallest Margin of Victory	18 (1977)	11 (1904)

<u>LARGEST COMEBACKS</u>

1987 - PRESENT

Biggest Second-Half Comeback Wins:

15 points Virginia (1995) trailed 29-14 after 3rd won 36-29 14 points North Carolina (2008) trailed 17-3 in 3rd won 20-17

11 points Louisville (2004) trailed 24-13 in 4th won 35-24

Biggest Total Comeback Victory:

20 points Duke (2012) trailed 20-0 in 1st won 41-20

TECH IN OVERTIME (6-6

<u>Date</u>	Opponent	<u>Tech</u>	Opp	Result
9/19/98	at Miami	27	20	WOT
11/9/02	at Syracuse	42	50	L3OT
11/15/03	at Temple	24	23	WOT
1/3/12	vs. Michigan	20	23	LOT
9/3/12	Georgia Tech	20	17	WOT
11/17/12	at B. College	30	23	WOT
12/28/12	vs. Rutgers	13	10	WOT
9/21/13	Marshall	29	21	W3OT
11/16/13	Maryland	24	27	LOT
11/22/14	at Wake Fores	t 3	6	L2OT
10/24/15	Duke	43	45	L4OT
11/21/15	North Carolina	27	30	LOT

JUSTIN FUENTE ** @CoachFuente

HEAD COACH



THE FUENTE FILE

Coaching Exp.: 1	6th season, 1st at Tech
Head Coach:	5th season, 1st at Tech
Record at Memph	is: 26-23
Record at Tech:	7-3
Overall Record:	33-26
Hometown:	Tulsa, Oklahoma
High School:	Union (1995)
College:	Murray State (1999)
Playing Exp:	Oklahoma (1995-96)
ľ	Murray State (1997-98)
Family:	Wife - Jenny
Daughters - Ced	cilia, Caroline, Charlotte

COACHING HISTORY

1	Year	School	Position
2	2016	Virginia Tech	Head Coach
2	2012-15	Memphis	Head Coach
2	2009-11	TCU	Co-Offensive
			Coordinator/QBs
2	2007-08	TCU	Running Backs
2	2004-06	Illinois State	Offensive
			Coordinator/QBs
2	2001-03	Illinois State	Quarterbacks

BOWL GAMES/PLAYOFF COACHED (8 GAMES)

OOAOII	LD (U UAN	ILU)
2015	Birmingham*	Memphis
2014	Miami Beach	Memphis
2011	Poinsettia	TCU
2010	Rose	TCU
2009	Fiesta	TCU
2008	Poinsettia	TCU
2007	Texas	TCU
2006	FCS Playoffs	Illinois St.

*Joined VT prior to bowl game

PLAYING HIGHLIGHTS

- Was recruited to the University of Oklahoma by Howard Schnellenberger and played two seasons for the Sooners.
- Saw duty in 20 games at OU and led the Sooners to a 30-27 upset in win overtime against No. 25 Texas in the Red River Shootout (10/12/96) in the inaugural Big 12 contest between the two longtime rivals. Also set an OU freshman record with 11 TD passes that season.
- Transferred to Murray State, the same school that Frank Beamer coached prior accepting the Virginia Tech job in 1987.
- Set 11 schools records during his two-year career at Murray State, completing 458 of 794 passes (57.7%) for 6,372 yards with 50 touchdowns and 20 interceptions, good for a 140.8 rating. Also scored two rushing TDs and had a 15-yard reception.
- Posted a career-high 553 yards at Southern Illinois (9/11/99) and threw for 470 yards and five TDs in his final game against Kentucky Wesleyan (11/20/99), leading the Racers to a 53-0 victory.
- Named the 1999 Ohio Valley Conference Offensive Player of the Year and was a finalist for the Walter Payton Award.
- Played professionally for the Arena Football League's Oklahoma Wranglers before embarking on his coaching career.

PROMINENT QB PUPILS

Paxton Lynch (Memphis)
D1-2016 (26th overall) – Denver
Completed 555 of 856 (64.8%) of his
passes for 6,807 yards with 50 TDs and 13
INTs in 2014-15.

Andy Dalton (TCU) D2-2011 (35th overall) - Cincinnati

Two-time Pro Bowler completed 63.8 percent (408 of 639) of his passes for 5,613 yards with 50 TDs and 14 INTs at TCU (2009-10). In 77 career NFL regular season starts, entering 2016, has thrown for 18,008 yards with 124 TDs and 73 INTs, leading the Bengals to five straight playoff berths.

Casey Pachall (TCU)

Completed 66.5 percent of his throws (228 of 343) with 25 TDs and seven INTs in 2011.



THE MEMPHIS TURNAROUND

- Compiled a 19-6 record in his final two seasons at Memphis, guiding the Tigers to back-to-back bowl berths after inheriting a program that went 5-31 in three years before his arrival.
- Unanimous selection as 2014 American Athletic Conference Coach of the Year when he led Memphis to its first conference title since 1971.
- Guided Memphis to a 15-game winning streak that included a 37-24 win over No. 13 Ole Miss (10/17/15).
- The Tigers concluded a 10-3 season in 2014 with a 55-48 double-OT triumph over BYU in the Miami Beach Bowl, the first 10-win season for the Tigers since 1938.

- Memphis posted a 9-3 regular season mark in 2015, capped by a 63-0 win vs. SMU in Fuente's finale as the Tigers' head coach.
- Fuente's final game as Memphis head coach was a 63-0 win vs. SMU (11/28/15). QB Paxton Lynch tied an FBS record with seven touchdown passes in the first half of that game. Lynch threw for a school-record 28 TD passes on the 2015 season.
- Memphis outscored its opponents by an average margin of 20.7 points per game during a run of 15 consecutive wins from 2014-15, scoring 652 points (43.5 ppg), while allowing only 341 (22.7 ppg).
- Memphis scored 471 points in 2014,

- shattering the old school record of 430 points set in 2004, while allowing a mere 19.5 points per game, a figure that ranked 11th among FBS squads.
- The Tigers went +11 (31 takeaways/20 giveaways) in the turnover column in 2014, finishing the campaign ranked in both the AP Top 25 and in the USA Today/Amway Coaches Polls, a first in school history.
- Fuente's squad led Conference USA in total defense in league games in 2012, giving up just 331.6 ypg.
- The Tigers also excelled on special teams under Fuente as Tom Hornsey won the 2013 Ray Guy Award as the nation's top collegiate punter.

YOUNGEST POWER FIVE COACHES

• Tech head coach Justin Fuente is the currently the youngest coach in the ACC by four years over NC State's Dave Doeren and the youngest by 10 years in the Coastal (UVa's Bronco Mendenhall).

Below is where he stacks up among Power 5 coaches.

	Coach	School	Age
1.	Matt Campbell	Iowa State	36
2.	Kliff Kingsbury	Texas Tech	37
3.	D.J. Durkin	Maryland	38
4.	Barry Odom	Missouri	39
5.	Justin Fuente	Virginia Tech	40

IN A VERY RARE CLASS

- Coach Fuente is now currently tied for the third-most wins as a first-year head coach at Virginia Tech with four other men (see chart below) and is just two shy of the top spot.
- His seven victories this year are better than the previous seven coaches, whose highest win total in their first years at the school was four.

	Head Coach	Season	Win Total
1.	C.P. Miles	1905	9
2.	Henry B. Redd	1932	8
3.	Justin Fuente	2016	7
	H.M. McEver*	1942	
	B.C. Cubbage	1921	
	Jack Ingersoll	1916	
	C.R. Williams	1907	

FUENTE VS. SCHOOLS

	Virgin	ia Tech	Men	nphis	Ove	erall
Opponent	W-L	PCT	W-L	PCT	W-L	PCT
Arkansas State			1-1	.500	1-1	.500
Austin Peay			1-0	1.000	1-0	1.000
Boston College	1-0	1.000			1-0	1.000
Bowling Green			1-0	1.000	1-0	1.000
BYU			1-0	1.000	1-0	1.000
Cincinnati			2-1	.667	2-1	.667
Connecticut			1-1	.500	1-1	.500
Duke	1-0	1.000	0-2	.000	1-2	.333
East Carolina	1-0	1.000	0-1	.000	1-1	.500
Georgia Tech	0-1	.000			0-1	.000
Houston			0-3	.000	0-3	.000
Kansas			1-0	1.000	1-0	1.000
Liberty	1-0	1.000			1-0	1.000
Louisville			0-1	.000	0-1	.000
Marshall			0-1	.000	0-1	.000
Miami (Fla.)	1-0	1.000			1-0	1.000
Middle Tennessee	,		1-2	.333	1-2	.333
Missouri State			1-0	1.000	1-0	1.000
Navy			0-1	.000	0-1	.000
North Carolina	1-0	1.000			1-0	1.000
Notre Dame						
Ole Miss			1-1	.500	1-1	.500
Pitt	1-0	1.000			1-0	1.000
Rice			1-0	1.000	1-0	1.000
SMU			2-2	.500	2-2	.500
Southern Miss			1-0	1.000	1-0	1.000
Syracuse	0-1	.000			0-1	.000
Temple			1-2	.333	1-2	.333
Tennessee	0-1	.000			0-1	.000
Tennessee Martin			1-1	.500	1-1	.500
Tulane			3-0	1.000	3-0	1.000
Tulsa			2-0	1.000	2-0	1.000
UAB			1-0	1.000	1-0	1.000
UCF			0-2	.000	0-2	.000
USF			3-0	1.000	3-0	1.000
UCLA			0-1	.000	0-1	.000
Virginia						
Totals	7-3	.700	26-23	.531	33-26	.559

FUENTE VS. HEAD COACHES

FUENIE V	5. HEAD GUAU	H	F 9	
Head Coach	School (s)	W	L	Pct.
Addazio, Steve	Boston College	1	0	1.000
Babers, Dino	Syracuse/Bowling Green*	1	1	.500
Bailiff, David	Rice*	1	0	1.000
Blankenship, Bill	Tulsa*	1	0	1.000
Beaty, Dave	Kansas*	1	0	1.000
Cannon, Kirby	Austin Peay*	1	0	1.000
Cutcliffe, David	Duke*	1	2	.333
Diaco, Bob	Connecticut*	1	0	1.000
Fedora, Larry	North Carolina	1	0	1.000
Freeze, Hugh	Ole Miss*	1	1	.500
Gil, Turner	Liberty	1	0	1.000
Harsin, Bryan	Arkansas State*	1	0	1.000
Herman, Tom	Houston*	0	1	.000
Holliday, John	Marshall*	0	1	.000
Johnson, Curtis	Tulane*	3	0	1.000
Johnson, Ellis	Southern Miss*	1	0	1.000
Johnson, Paul	Georgia Tech	0	1	.000
Jones, Butch	Tennessee	0	1	.000
Jones, June	SMU*	1	2	.333
Kelly, Brian	Notre Dame	0	0	
Levine, Tony	Houston*	0	2	.000
Malzahn, Gus	Arkansas State*	0	1	.000
McGee, Garrick	UAB*	1	0	1.000
McNeill, Ruffin	East Carolina*	0	1	.000
Mendenhall, Bronco	Virginia/BYU*	1	0	1.000
Montgomery, Philip	Tulsa*	1	0	1.000
Montgomery, Scottie	East Carolina	1	0	1.000
Mora, Him	UCLA*	0	1	.000
Morris, Chad	SMU*	1	0	1.000
Narduzzi, Pat	Pitt	1	0	1.000
Niumatalolo, Ken	Navy*	0	1	.000
O'Leary, George	UCF*	0	2	.000
Petrino, Bobby	Louisville*	0	1	.000
Richt, Mark	Miami	1	0	1.000
Rhule, Matt	Temple*	1	2	.333
Simpson, Jason	Tenn. Martin*	1	1	.500
Steckel, Dave	Missouri State*	1	0	1.000
Stockstill, Rick	Middle Tenn.*	1	2	.333
Taggart, Willie	USF*	3	0	1.000
Tuberville, Tommy	Cincinnati*	2	1	.667
Weist, T.J.	Connecticut*	0	1	.000
At Memphis* - Four se	asons (2012-15)	26	23	.531
At Tech - First season (7	3	.700
Overall - Five seasons	(2012-pres.)	33	26	.559

FUENTE IN THE STATE OF

	Virgin	ia Tech	Men	nphis	Ov	erall
Opponent	W-L	PCT	W-L	PCT	W-L	PCT
Alabama			1-0	1.000	1-0	1.000
Arkansas			0-1	.000	0-1	.000
California			0-1	.000	0-1	.000
Connecticut			0-1	.000	0-1	.000
Florida			3-0	1.000	3-0	1.000
Indiana						
Kansas			1-0	1.000	1-0	1.000
Kentucky			0-1	.000	0-1	.000
Louisiana			1-0	1.000	1-0	1.000
Mississippi			0-1	.000	0-1	.000
New York	0-1	.000			0-1	.000
North Carolina	2-0	1.000	0-2	.000	2-2	.500
Ohio			2-0	1.000	2-0	1.000
Oklahoma			1-0	1.000	1-0	1.000
Pennsylvania	1-0	1.000	1-1	.500	2-1	.667
Tennessee	0-1	.500	15-11	.577	15-12	.556
Texas			1-3	.250	1-3	.250
Virginia	4-1	.800			4-1	.800
West Virginia			0-1	.000	0-1	.000
Totals	7-3	.700	26-23	.531	33-26	.559

CAREER/ACTIVE STARTS CHART

	<u>2016</u>	Streak	Career
Chung, K.	2	-	3
Conte, A.	10	23	33
Evans, J.	10	10	10
Ford, I.	10	14	33
Gallo, E.	8	7	21
Hodges, B.	10	25	33
McLaughlin, J.	10	23	45
McMillian, T.	7	4	14
Motley, B.	-	-	6
Nijman, Y.	10	10	10
Peoples, S.	5	-	5
Pettit, C.	2	-	2
Phillips, C.	10	10	29
Rogers, S.	8	3	21
Teller, W.	8	8	26
Williams, M.	-	-	8

STARTED EVERY GAME IN 2016

Seven Hokies: Conte, Evans, Ford, Hodges, McLaughlin, Nijman, and Phillips.

LONGEST ACTIVE STREAKS

Hodges	25
Conte	23
McLaughlin	23

TIGHT END CHARTS

Top four tights ends in school history

	Rec.	<u>TDs</u>	<u>Yards</u>
Bucky Hodges (2013-)	121	18	1,570
Mike Burnop (1970-72)	90	5	1,141
Steve Johnson (1984-87)	84	8	1,058
Ken Barefoot (1965-67)	68	8	752

ACC Career TD Receptions list

Name, School	Years	TDs
1. Heath Miller, UVA	2002-04	20
2. Bucky Hodges, VT	2013-	18
3. Nick O'Leary, FSU	2011-14	17
4. Jordan Leggett, CU	2013-	15
5. Three tied at		12

THE OFFENSE

Hokies' offensive production, 450+ yards six times, 500+ twice

- In 10 games this season, Tech has turned in at least 450 yards of total offense in six of them including back-to-back games with at least 500 523 vs. Miami (10/20/16) and 556 at Pittsburgh (10/27)- and has 4,437 total yards of offense.
- This year marks just the fourth time in the last 30 years that a Tech offense produced six games with at least 450 total yards in a game 1993, 1999 and 2000. Each of those teams finished the regular season with those six games with at least 450 total yards.
- That 1993 squad also had the most 500+ total yard games with five during the regular season, while the 1992, 1999 and 2000 teams all ended the regular season with three games with at least 500.
- Currently, Tech is averaging 443.7 yards per game, and only three times a Tech team has average 425.0 ypg or better 1999 (451.8), 1993 (444.1) and 2000 (426.4). Of note, in those three seasons only 11 games counted, so none of them are in the top six for total yards in a season because there was not a league title game back then and bowl game stats didn't count either.

Tech rushes and passes its way to wins over Miami and at Pittsburgh

- The 523 total yards of offense vs. Miami (10/20) included 251 yards on the ground the ninth-best rushing attack for the Hokies in an ACC game. The last time they had more than 250 on the ground vs. an ACC team was 269 against Duke (10/13/12).
- The offense also had 272 passing yards, marking the 49th time in the last 30 years, and the third time this season, the team has had at least 200 yards of both rushing and passing. The Hokies are 44-5 in such games and have won 26 straight.
- Tech improved to 51-8 since joining the ACC when rushing for 150 or more yards with their 150 at Pittsburgh (10/27), to go along with 406 passing yards for a total of 556 yards.
- It was only the second time in the last 30 seasons that Tech passed for 400 or more yards in a game 504 in an overtime loss at Syracuse (11/9/02).

Evans turns in one of top Tech QB performances at Pittsburgh

- QB Jerod Evans finished the game at Pittsburgh (10/27) with 406 passing yards and 33 net rushing yards for 439 total yards offense, the most ever for a Tech QB (passing and total yards) in an ACC game and the third best mark ever. The top ACC game prior was Logan Thomas at Boston College (11/2/13), who had 391 passing yards and 429 total yards.
- The top two marks ever for a Hokies' QB were by Don Strock vs. Houston (10/7/72) as he passed for 527 yards and had 516 total yards and Bryan Randall at Syracuse (11/9/02) in a three-overtime contest. Randall had 504 passing yards and 495 total yards.

Tech used running game in rain for victory at UNC

- The Hokies rushed for 189 yards in the 34-3 win at UNC (10/8) on 66 rushing attempts. That was the third-most rushing attempts by the team in the past 30 years. The most was 72 at Pittsburgh (9/11/93) followed by 71 at Cincinnati (10/15/88) which were both victories.
- Ironically, over the past 10 seasons, the most rushing attempts was 57, done twice, in wins at North Carolina (10/4/14) and vs. Virginia (11/24/12).
- Since 1987, the Hokies have had more than 60 rushing attempts just 15 times and are 14-1 in those games, while those 66 rushes helped Tech control the clock. They held the ball for 39:59 in the game, the third best mark over the past 30 seasons 41:26 vs. Wake Forest (10/16/10) and 41:03 at North Carolina (10/4/14).

Hodges moving up the charts for tight ends

- TE Bucky Hodges holds several Tech records for TEs (see chart on left) as he passed Tech Hall of Famer and color analyst for Tech's radio broadcast Mike Burnop for the top spot in receptions and yards this year, while reaching the TD mark early last season.
- For career numbers in the conference, Hodges currently sits in the number two slot for touchdowns (chart left) and has started moving up the top 10 in receptions and yards.
- He is fifth on the ACC's TE receptions list, with NC State's George Bryan (126, 2008-11) next on the list and he's sixth on the receiving yards list, with FSU's Nick O'Leary (1,591, 2011-14) and Maryland's Ferrell Edmunds (1,641, 1984-87) within reach today.

2016 Starters Game By Game											
Opponent	QB	RB	RB	WR	WR	TE	LT	LG	С	RG	RT
Liberty	Evans	Rogers	Peoples	Ford	Phillips	Hodges	Nijman	Pettit	Gallo	Conte	McLaughlin
Tennessee	Evans	Rogers	McMillian	Ford	Phillips	Hodges	Nijman	Pettit	Chung	Conte	McLaughlin
B. College	Evans	Rogers	McMillian	Ford	Phillips	Hodges	Nijman	Teller	Chung	Conte	McLaughlin
E. Carolina	Evans	Peoples	McMillian	Ford	Phillips	Hodges	Nijman	Teller	Gallo	Conte	McLaughlin
N. Carolina	Evans	Rogers	Peoples	Ford	Phillips	Hodges	Nijman	Teller	Gallo	Conte	McLaughlin
Syracuse	Evans	Rogers	Peoples	Ford	Phillips	Hodges	Nijman	Teller	Gallo	Conte	McLaughlin
Miami	Evans	McMillian	Peoples	Ford	Phillips	Hodges	Nijman	Teller	Gallo	Conte	McLaughlin
Pitt	Evans	McMillian	Rogers	Ford	Phillips	Hodges	Nijman	Teller	Gallo	Conte	McLaughlin
Duke	Evans	McMillian	Rogers	Ford	Phillips	Hodges	Nijman	Teller	Gallo	Conte	McLaughlin
G. Tech	Evans	McMillian	Rogers	Ford	Phillips	Hodges	Nijman	Teller	Gallo	Conte	McLaughlin
Notre Dame											_
Virginia											

Tech Career TD Receptions list						
Na	me	Years	TDs			
1.	Isaiah Ford	2014-	24			
2.	Antonio Freeman	1991-94	22			
3.	Bucky Hodges	2014-	18			
	Jarrett Boykin	2008-11	18			
	Ricky Scales	1972-74	18			
	Andre Davis	1998-01	18			
7.	Josh Morgan	2004-07	16			

Tech Career Receiving yards list

Nar	ne	Years	Yards
1.	Jarrett Boykin	2008-11	2,884
2.	Isaiah Ford	2014-	2,668
3.	Danny Coale	2008-11	2,658
4.	Ricky Scales	1972-74	2,272
5.	Antonio Freeman	1991-94	2,200
10.	Eddie Royal	2004-07	1,778
11.	Cam Phillips	2014-	1,713
12.	Bucky Hodges	2014-	1,570
13.	Myron Richardson	1986-89	1,541

Tech Career Receptions list

Na	me	Years	Rec.
1.	Isaiah Ford	2014-	189
2.	Jarrett Boykin	2008-11	184
3.	Danny Coale	2008-11	165
4.	Cam Phillips	2014-	135
5.	Ernest Wilford	2000-03	126
6.	Josh Morgan	2004-07	122
7.	Bucky Hodges	2014-	121
8.	Antonio Freeman	1991-94	120

Ford sets season records, school records, and now school career records

- WR Isaiah Ford did a lot at Tech through his first two seasons. Just a sample, Ford became the fastest player at Tech to reach 10 career TD receptions (19 games), fastest player to 1,000 career receiving yards (17 games) and fastest player to 100 career receptions (22 games).
- After setting single-season records last year in receptions (75), yards (1,164) and TDs (11), Ford is quickly climbing the charts on those three career charts (see left).
- Ford had caught at least TWO passes in every game of his career (30), which was a school record previously held by Danny Coale (22, from 10/16/10 to 1/3/12). The record for catching at least one pass was held by Ernest Wilford (8/25/02 to 12/26/03) at 27 straight games, before Ford broke that record as well.
- However, his streak ended at UNC (10/8), the first time in his career he did not catch a pass.
- Ford also holds school records for consecutive games with a receiving touchdown (5) and consecutive 100-yard receiving games (5).

Phillips, Hodges gives Hokies three career 1,000-yard receivers

- WR Cam Phillips and TE Bucky Hodges are also climbing in Tech's history books.
- Before last year, no Hokie had ever caught more than 70 career passes before his junior season and only three had ever gone over 1,000 career receiving yards. Ford, Phillips and Hodges all eclipsed those marks during the 2015 season.
- The 2016 season marked the first time in school history three players entered the year with more than 1,000 career receiving yards. During the 2007 season a total of four Hokies ended the year with 1,000-plus yards, the only other time Tech had three-plus 1,000-yard receivers on the same field.

Seven Hokies register their first career reception this season

- Coming into the season, not one other WR on Tech's roster other than Phillips and Ford had a reception to his name, or even played in a game.
- WRs C.J. Carroll, Henri Murphy and Devin Wilson each notched their first collegiate catches in the game against Liberty, with Carroll getting two. RB Shai McKenzie also had his first two career pass catches in the opener for 11 yards.
- Since the opener, WRs Jaylen Bradshaw and Divine Deablo, RB Steven Peoples and TE Chris Cunningham have each notched their first career receptions as well.

Cunningham becoming Red Zone weapon

- TE Chris Cunningham has caught just five passes this season for a total of 43 yards.
- However, three of those receptions have gone for TDs, with his longest TD reception going for 11 yards. His season long is a 13-yard catch vs. ECU (9/24).

Hokies tie school record for most consecuitve quarters scoring in ACC game

- Before being held to no poins in the third quarter at Duke (11/5), Tech had scored in a school record-tying 12 straight ACC quarters (single season, non-OT) which during the third quarter at Syracuse (10/15) through the second quarter against the Blue Devils.
- The record was first set at 12 straight during the 2005 season when the Hokies scored in every quarter from the first quarter at NC State (9/4) to the fourth quarter vs. Georgia Tech (9/24).

Offensive line brought back quartet with experience

- Not since the Hokies returned 93 starts on the offensive line for the start of the 2011 season has Tech seen so much experience coming back up front.
- Led by RT Jonathan McLaughlin, who had 35 career starts entering the season, the Hokies returned 90 career starts, just one of 19 teams in the NCAA with that many. Only North Carolina (131) had more career starts on the OL than the Hokies among ACC teams.
- McLaughlin started in every game he played, while offensive lineman Augie Conte returned with 23 career starts. Linemen Wyatt Teller (18), Eric Gallo (13) and Kyle Chung (1) also owned starts.
- In 2011, Blake DeChristopher (37), Jaymes Brooks (28), Greg Nosal (14) and Andrew Lanier (14), along with Andrew Miller, helped the Hokies to register 186.9 yards rushing per game, 226.1 yards passing per game and allowed just 17 sacks during an 11-3 season.
- October 12, the Foundation for Teamwork announced its midseason Joe Moore Award Honor Roll, which identifies notable performances by offensive line units in games played through October 8 and the Hokies' line was one of 17 recognized.

TOP 21 CONSECUTIVE SCORING TEAMS

Virginia Tech has scored in **279** straight games dating back to the 1995 season.

That is the 10th-longest streak ever in the history of the NCAA by an FBS school & the sixth-longest active streak.

Sch	iool	Years	Games
1.	Michigan	1984-14	365
2.	BYU	1975-03	361
3.	Florida	1988-	357
4.	TCU	1992-	303
5.	Air Force	1992-	295
6.	Tennessee	1994-	282
	Texas	1980-04	282
8.	Ohio State^	1993-	281
9.	Washington State	1984-08	280
10.	Virginia Tech	1995-	279
11.	Georgia	1995-	272
12.	Washington	1981-04	271
13.	Nebraska	1996-	268
14.	Oregon	1985-07	267
15.	Boise State	1997-	248
16.	Georgia Tech	1997-	247
17.	Texas Tech	1997-	243
18.	Colorado	1988-08	242
19.	Oklahoma	1998-	237
20.	Kansas State	1996-15	234
21.	UCLA	1971-92	233
	Nebraska	1974-91	233

Bold = active streak ^ = 13 games vacated by NCAA

TEAM RESULTS FOR QBS SINCE 1987

Over the past 30 seasons, the Hokies have seen 20 men start a game at quarterback. Below are their results, ranked by wins.

below are their res	below are their results, ranked by wins.							
Name	Years	Record	Pct.					
Taylor, Tyrod	2007-10	34-8	.810					
Randall, Bryan	2002-04	26-12	.684					
Thomas, Logan	2011-13	26-14	.650					
Vick, Michael	1999-00	21-1	.955					
Druckenmiller, Jim	1995-96	20-4	.833					
DeShazo, Maurice	1992-94	19-14-1	.586					
Glennon, Sean	2006-08	18-8	.692					
Furrer, Will	1988-91	16-18-1	.486					
Clark, Al	1997-98	12-7	.632					
Vick, Marcus	2005	11-2	.846					
Noel, Grant	2001-02	10-4	.714					
Brewer, Michael	2014-15	11-9	.550					
Evans, Jerod	2016-	7-3	.700					
Sorensen, Nick	1997-98	3-1	.750					
Motley, Brende	n 2015-	3-3	.500					
Young, Cam	1988-89	3-3	.500					
Meyer, Dave	1998-00	2-1	.667					
Chapman, Erik	1987	2-9	.182					
Wooten, Rodd	1989, 91	1-2	.333					
Koel, Treg	1992	0-1	.000					
Totals	245	-124-2	-663					

CAREER/ACTIVE STARTS CHART

	2016	Streak	Career
Alexander, A.	1	1	9
Baron, W.	10	10	18
Clark, C.	10	33	36
Edmunds, Te.	9	-	17
Edmunds, Tr.	10	11	12
Ekanem, K.	9	3	35
Facyson, B.	10	10	32
Greene, D.	-	-	1
Hill, T.	1	-	1
Huelskamp, S.	-	-	2
Mihota, V.	10	10	11
Motuapuaka, A.	10	19	25
Reynolds, M.	10	10	11
Shegog, A.	1	1	6
Stroman, G	9	-	15
Walker, R.	4	4	4
Williams, N.	6	-	16

STARTED EVERY GAME IN 2016

Seven Hokies: Baron, Clark, Tr. Edmunds, Facyson, Mihota, Motuapuaka, Reynolds

LONGEST ACTIVE STREAKS

Clark	33
Motuapuaka	19

DEFENSIVE SCORES

1987 - PRESENT

88 Total TDs scored by the defense 58 pass interceptions last Andrew Motuapuaka (18 yds) vs. Furman (9/12/15)

28 fumble returns last Chuck Clark (20 yds) at Purdue (9/19/15)

2 fumble recoveries last Carl Bradley (in End Zone) at Rutgers (8/30/97)

11 Total safeties registered by the defense last vs. East Carolina (9/24/16)

THE DEFENSE

The Return of #Sacksburg - they pile up against Miami and in Lane

- For the first time in three years and for just the ninth time in the past 30 seasons, the Tech defense produced at least 8.0 sacks in a game in the win over Miami (10/20).
- It was also just the third time in an ACC contest they had 8.0 sacks in a game, with the other two times vs. Pittsburgh (10/12/13) and vs. Duke (9/16/06).
- The most sacks the team has notched in a single game over the last 30 seasons was at Pittsburgh (10/30/99), Tech's last win (30-17) in the Steel City before its Thursday's 39-36 win (10/27).
- Adding that effort to a 6.0-sack effort against East Carolina (9/24), Tech has recorded 16.0 of its 24.0 sacks this season in Lane Stadium.

Four Hokies with at 10.0 tackles vs. Georgia Tech, first time since 2003

- In their loss to Georgia Tech (11/12), the Hokies had four players LB Andrew Motuapuaka (14), LB Tremaine Edmunds (12), DT Woody Baron (10) and DE Vinny Mihota (10) with double figures in tackles in the same game for the first time since vs. Boston College (11/22/03) with Mikal Baaqee (15), Brandon Manning (14), DeAngelo Hall (13), Vegas Robinson (12) and Michael Crawford (12).
- For Baron and Mihota, it was a season and career high, while Baron added 3.0 TFLs to give him a team-high 16.0 for the season and 25.0 for his career.
- Motuapuaka, who leads the team 85 tackles, registered his eighth game this season and 19th game of his career with at least seven tackles and it was his third game this season and ninth game of his career with at least 10.

Eight Hokies with at least five tackles at Duke, four notch career highs

- In their win at Duke (11/5), a total of eight Hokies registered at least five tackles, led by Terrell Edmund's career-high 14 the third-highest total for a Tech player this season while his brother Tremaine Edmunds notched his third 10+ tackle game of the year with 10.
- Woody Baron had nine, Chuck Clark and Andrew Motuapuaka each tallied eight. Mook Reynolds had seven, Trevon Hill had a career high six and Brandon Facyson tied his career high with five tackles.

Two Hokies get first career starts, Baron steps up for injured starters

- For the first time this year in the Miami win (10/20), the Hokies needed to use a different starting 11 due to injuries to DE Ken Ekanem and DT Nigel Williams. RDE Trevon Hill and NT Ricky Walker notched their first career starts for Tech while NT Woody Baron moved over to the DT position for the first time this season and all turned in career performances.
 - Hill had five tackles including 1.5 sacks and Walker added three tackles and a half sack.
- It was the senior Baron, though, that turned a historic performance up front, tying for the most tackles-for-loss (4.5) for a single Hokie player in a single game in the last 30 years with Barry Booker at Virginia (11/24/07).
- He set a then career high with six total tackles, while his 24 TFL yards was the sixth most for a player in a single game in the same span.

Hokies pitch shutout against Boston College

- For the first time since the Hokies' game against Bowling Green (9/22/12), Bud Foster's defense shut out an opponent, when Tech registered the 49-0 victory against Boston College (9/17) in the team's ACC opener at Lane Stadium.
- The shutout, the 31st for Tech in the Foster era, also marked the first blanking of an ACC opponent since the team's 38-0 win at Virginia (11/26/11) and the first home shutout win over an ACC team since a 17-0 win over Virginia (11/25/06).
- The defense helped Tech register a 49-point win, which was the largest by the Hokies in an ACC game since a 45-point win at Duke (45-0, 9/10/05) and a 44-point win at home vs. Georgia Tech (51-7, 9/24/05). It tied the largest ever win in an ACC game at 49 points in the Hokies' 55-6 win over Maryland (11/18/04).

Defense features plenty of experience on the first team

- Led by DE Ken Ekanem (entering season with 26 consecutive starts) and S Chuck Clark (23 straight starts), the defense had a combined 15 Hokies returning that had 142 combined starts under their belts and included 126 for the players listed at first string.
 - The Hokies had a total of five players with at least 10-plus starts on the field to start the Liberty

2016 Starters Game By Game											
Opponent	RDE	NT	DT	LDE	WHIP	MLB	LOLB	RCB	FR	ROV	LCB
Liberty	Ekanem	Baron	Williams	Mihota	Reynolds	Motuapuaka	Tr. Edmunds	Stroman	Clark	Te. Edmunds	Facyson
Tennessee	Ekanem	Baron	Williams	Mihota	Reynolds	Motuapuaka	Tr. Edmunds	Stroman	Clark	Te. Edmunds	Facyson
B. College	Ekanem	Baron	Williams	Mihota	Reynolds	Motuapuaka	Tr. Edmunds	Stroman	Clark	Te. Edmunds	Facyson
E. Carolina	Ekanem	Baron	Williams	Mihota	Reynolds	Motuapuaka	Tr. Edmunds	Stroman	Clark	Te. Edmunds	Facyson
N. Carolina	Ekanem	Baron	Williams	Mihota	Reynolds	Motuapuaka	Tr. Edmunds	Stroman	Clark	Te. Edmunds	Facyson
Syracuse	Ekanem	Baron	Williams	Mihota	Reynolds	Motuapuaka	Tr. Edmunds	Stroman	Clark	Te. Edmunds	Facyson
Miami	Hill	Walker	Baron	Mihota	Reynolds	Motuapuaka	Tr. Edmunds	Stroman	Clark	Te. Edmunds	Facyson
Pitt	Ekanem	Walker	Baron	Mihota	Reynolds	Motuapuaka	Tr. Edmunds	Stroman	Clark	Te. Edmunds	Facyson
Duke	Ekanem	Walker	Baron	Mihota	Reynolds	Motuapuaka	Tr. Edmunds	Stroman	Clark	Te. Edmunds	Facyson
G. Tech	Ekanem	Walker	Baron	Mihota	Shegog	Motuapuaka	Tr. Edmunds	Alexander	Clark	Reynolds	Facyson
Notre Dame										_	<u> </u>
Virginia											

game, which included cornerback Brandon Facyson (now 23), linebacker Andrew Motuapuaka (16) and tackle Nigel Williams (11).

• Tech started the same 11 men through the first six games until the Miami game (10/20).

Stroman back to defense full time, picks off two in opener

- During the 2014 Military Bowl, DB Greg Stroman worked for the first time on the offensive side of the ball, rushing twice for four yards and catching one pass for six.
- Last season, he was used occasionally on offense and actually started one game NC State (10/9/15) as a wide receiver. He rushed seven times last year for 12 yards.
- For the 2016 campaign, Stroman is now solely a DB, making a start in the season opener and doubled his output for career INTs as he entered the game with two picks.
- He became the first Hokie since Brandon Facyson at East Carolina (9/14/13) to pick off two passes in the game with his effort in the season opener.

Stroman and Alexander are individual streak stoppers

- Stroman has a total of three INTs this season, five in his career, getting his third at UNC (10/8) while also ending UNC's Mitch Trubisky's streak of 243 straight pass attempts without a pick and UNC's interception streak for the season, which reached 185 pass attempts.
- DB Adonis Alexander, who had four INTs last year as a freshman and has one this year a second quarter pick against Boston College (9/18) sealed Tech's win over NC State last season (10/9/15) by ending Wolfpack quarterback Jacoby Brissett's streak of 241 straight passes without an interception with a pick in the fourth quarter.

Clark and Edmunds are tackling machines

- For the first time since the Hokies joined the ACC, a DB reached the century mark for total tackles. In 2015, S Chuck Clark recorded 107, highlighted by his 16 straight games with at least five and his four games a year ago with at least 10 (five for his career).
- In the last 36 games, Clark has notched at least five tackles 27 times, at least seven 21 times and has six games with at least 10, including a season-high 11 against ECU (9/24).
- LB Tremaine Edmunds had notched five straight games with at least seven tackles before the Pitt game (10/27) and led the team at Syracuse (10/15) with 16, and vs. Miami (10/20) with 10. He had 10 more at Duke (11/5) and has four 10+ tackle games this season.
- In fact, his 16.0 tackles against the Orange is tied for the second-most ever in an ACC game behind Jack Tyler (9/3/12) and Chase Williams (9/20/14), who each had 17 against Georgia Tech in Lane Stadium.

Motuapuaka and Stroman are in rare company

• LB Andrew Motuapuaka and CB Greg Stroman have each scored three TDs in their Tech careers either on defense or special teams. Below is where they rank since 1987.

DeAngelo Hall
 Macho Harris
 André Davis
 Andrew Motuapuaka
 Greg Stroman
 Xavier Adibi
 lke Charlton
 DeAngelo Hall
 7 (5 PR/1 FR/ 1 INT)
 4 (4 PR)
 4 (4 PR)
 3 (1 INT/2 FR)
 3 (1 FR/2 PR)
 3 (2 INT/1 FR)
 3 (2 INT/1 FR)

Ricky Hall 3 (1 PR/1 BPR/1 RBP)

Jason Lallis 3 (2 FR/1 INT)

Eddie Royal 3 (3 PR)

LUNCH PAIL D





The famed Virginia Tech Lunch Pail has come to symbolize the blue-collar approach of the Hokies' defense under longtime defensive coordinate Bud Foster.



In 1995, Foster served as co-defensive coordinator with Rod Sharpless, whose mother-in-law found the original Lunch Pail in Mercerville, New Jersey. The pail once belonged to a coal miner and after a record-setting defensive season, the Lunch Pail became an iconic part of Hokies' lore.



The Pail travels wherever the Hokies go and its care is only entrusted to a defensive leader.



Before the start of every season, a signed mission statement from the defense is placed in The Pail. Then every week, unit goals, team goals and keys to success are placed in The Pail, plus the turf from any road victories.



Since 2007, The Pail has also contained the names of the 32 fallen Hokies taken in the April 16 tragedy.



Corey Moore – whose jersey No. 56 is retired by Tech – is the only player who has ever earned lifetime possession of an incarnation of The Pail from Foster.

LONGEST TENURED FBS ASSISTANTS

ACTIVE and CONTINUOUS

Only nine assistant coaches in the country have been at their schools since 1996, and Virginia Tech has two of them.

- 1. 1983 Gary Campbell Oregon RB
- 2. 1987 *Bud Foster Virginia Tech Assoc. HC, DC
- 3. 1993 Jerry Brown Northwestern Asst. HC, DB

1993 Don Pellum - Oregon LB

 1994 Odell Haggins - Florida State Assoc. HC, DT

1994 Mo Latimore - Kansas State DL

7. 1996 Charley Wiles - Virginia Tech DL

1996 Andy Hill - Missouri Assoc. HC. WR

1996 Dale Pehrson - Navy DC, DL

* - Tech's Foster, who became the Hokies' defensive coordinator in 1995, is also the nation's longest-tenured DC. Ohio State's Luke Fickell is the second-longest, taking over the Buckeyes' DC duties in 2005.

courtesy of CoachingSearch.com's Chris Vannini

TECH AMONG FBS LEADERS

1996 - PRESENT

Rank	Category	No.
1st	Sacks	773.0
1st	Sack Yards	-5,333
1st	Interceptions	354
1st	INT Pct.	4.5
1st	Third-Down Pct.	31.5
1st	Completion Pct.	50.4
T-1st	INT Return TDs	44
2nd	TD/INT Ratio	0.76
2nd	Passer Rating	106.0
2nd	Pass Defense	187.7 ypg
3rd	Total Defense	304.0 ypg
3rd	Takeaways	569
6th	Rush Defense	116.4 ypg

THE LUNCH PAIL D

BY THE NUMBERS UNDER FOSTER

- 92-1 when holding foes to 10 points or fewer
- 67 defensive TDs
- 48 different Hokies have scored defensive TDs
- 40 players selected in NFL Draft
- 41 games with three or more INTs
- 31 shutouts
- 9 players drafted in first or second rounds
- 3 players earned Super Bowl rings LB Cornell Brown, S Pierson Prioleau, S Kam Chancellor
- 3 Pro Bowlers S Kam Chancellor, CB Brandon Flowers, CB DeAngelo Hall

CAREER/ACTIVE STARTS CHART

	2016	Streak	Career
Bynum (H)	10	10	10
Ludwig (P)	10	10	10
Slye, J. (PK/KO)	10	36	36
Taylor, C. (LS)	10	12	12

STARTED EVERY GAME IN 2016

Four Hokies: Bynum, Ludwig, Slye, Taylor.

LONGEST ACTIVE STREAKS

36

Slye

SPECIAL TEAM SCORES

1987 - PRESENT

57 Total TDs scored by special teams

21 punt returns

last Greg Stroman (87 yds) vs. East Carolina (9/24/16)

20 blocked punts last Anthony Shegog (19 yds) at Purdue (9/19/15)

9 kickoff returns last Demitri Knowles (93 yds)

at North Carolina (10/6/12) 5 blocked field goals

last Adonis Alexander (75 yds) at Duke (11/5/16)

1 fumble recovery last Tee Butler (in End Zone) vs. Syracuse (10/16/99)

1 fumble return last Andrew Motuapuaka (on KO)

vs. Western Michigan (9/27/14)
11 Total safeties resulted on special teams
last vs. Liberty (9/3/16)

BLOCK PARTY

- Over the past 30 seasons, Tech special teams have blocked 68 punts, 44 field goal attempts and 28 point-after attempts for a total of 140 in 371 games - approx. 1 every 2.65 games.
- Tech has blocked three FGA this year, the most since the team blocked three during the 2004 season.
- The four total blocks this season (includes a punt) marks the most since 2008, when the Hokies had five blocks which included 2 PATs, 2 FGAs and 1 punt.
- In Tech's win vs. East Carolina (9/24), the Hokies blocked both a FGA and a punt, which had last happened vs. Marshall (9/21/13).
- Credited with the block on the 26-yard FGA was DT Tim Settle, while WR Cam Phillips was the player who blocked the punt.
- At Syracuse (10/15), Vinny Mihota blocked a 53-yard FGA in the second quarter for the Hokies' second blocked FGA this season.
- Greg Stroman notched the 30-yard FGA at Duke (11/5) that was returned for a TD by Adonis Alexander.

SPECIAL TEAMS

Beamer's retired No. 25 makes a return to the field

- Head coach Justin Fuente and the Hokies will pay homage to Frank Beamer and Virginia Tech's legacy of excellence on special teams this season by selecting a special teams player of the week who will wear No. 25.
- With Coach Beamer's blessing, his retired No. 25 will be worn by a player who exemplifies the role special teams played during Virginia Tech's rise to national prominence.
- "I'm so very humbled by this thoughtful gesture by Coach Fuente," Beamer said. "I'm grateful that he reached out for my blessing to use the number 25 in this way.
- "I'm really honored that a member of the special teams will get to wear my old number every week. Of course, it's not just a recognition of me, it's about all those coaches and kids who made special teams part of our identity at Virginia Tech."

"25" Game By Game					
Opponent	Honoree				
Liberty	FB Steven Peoples				
Tennessee	LB Sean Huelskamp				
B. College	DT Tim Settle				
E. Carolina	DB Greg Stroman				
N. Carolina	WR Cam Phillips				
Syracuse	K Joey Slye				
Miami	WHIP Anthony Shegog				
Pitt	WR Divine Deablo				
Duke	S Chuck Clark				
Ga. Tech	CB Adonis Alexander				
Notre Dame					
Virginia					

Stroman takes punt to the house in win over ECU, joins Motuapuaka

- Greg Stroman's 87-yard punt return for a TD vs. East Carolina (9/24) was tied for the third-longest in school history and was the second longest in Lane Stadium. It's also the second longest in the nation this year FSU's Jesus Wilson had an 89-yard return.
- It was Stroman's second career punt return for a TD and his third career defensive or special teams TD. He is now one of 10 Hokies (since 1987) to have three or more defensive or special teams TDs in a Tech career (see chart last page).

Stroman 1 of 4 players in the nation with 200+ punt, 400+ kickoff return yards

- Greg Stroman has 221 punt return yards and 460 kick return yards, making him just one of four players in the country with over 200 punt return and 400 kickoff return yards.
- The only other players in the country that can claim that is Arizona State's Tim White (246, 514), USC's Adoree' Jackson (220, 464) and Iowa's Desmond King (201, 600).

Stroman climbing charts for punt returners

- Stroman is already third all-time in the school's record book for career punt returns with 92 and his 711 return yards rank him eighth.
- In Tech's history, only two men have ever returned more than 100 punts, John Ludlow (136, 1979-82) and Eddie Royal (111, 2004-07), while Royal is the only man to go over 900 yards in punt returns finishing his career with 1,296 punt return yards.

Slye's six FGs, 21 points puts him in ACC, school record books

- In the Hokies' win at Pittsburgh, K Joey Slye connected on a career-high six FG attempts and also made three extra points, giving him 21 points in the 39-36 victory.
- The 21 points broke the school record for most points in a game by kicking set by Mickey Thomas with 18 vs. Vanderbilt (11/4/89).
- The six FGs made tied a single game record for makes at Tech set by Thomas with six in that Vanderbilt game and in the ACC now done five times. The last player to do it was Clemson's Richard Jackson vs. Boston College (9/19/09).
- Slye has made at least two FGs in a game four times this year, 18 times in his career; three in a
 game twice this year, nine times in career; and four in a game once this year and three times in career.

Slye moving up all-time schools lists in field goals made and scoring

- Last season, Tech kicker Joey Slye was 23 of 30 on field goal attempts, and in his career is now 60 of 80. His 23 makes in 2015 tied the school record set by Dustin Keys in 2008. The junior is eight shy of Shayne Graham's school record of 68, currently ranking second.
 - On Tech's all-time scoring list, Slye is fifth with 289 points and fourth among kickers.

Lastly, Slye's 17 made FGs this season is currently third in the nation among Power 5 kickers.
 Tech Career Scoring Leaders
 Power 5 Leaders - Made FG

Tech Career FG Leaders			ng Leader	S	Power 5 Leaders - Made FGs		
Years	FGs	Name, pos.	Years	Pts	Name, School	FGs	
1996-99	68	1. Shayne Graham, I	K1996-99	371	1. Zane Gonzalez, Arizona State	22	
2014-	60				Daniel Carlson, Auburn	20	
2003-06	58	Carter Warley, K	2000-03	307	3. Gary Wunderlich, Ole Miss	19	
1985-88	47	5. Joey Slye, K	2014-	291	T4. Joey Slye, Virginia Tech	17	
	Years 1996-99 2014- 2003-06	Years FGs 1996-99 68	Years FGs Name, pos. 1996-99 68 1. Shayne Graham, I 2014- 60 2003-06 58 4. Carter Warley, K	Years FGs Name, pos. Years 1996-99 68 1. Shayne Graham, K 1996-99 2014- 60 2003-06 58 4. Carter Warley, K 2000-03	Years FGs Name, pos. Years Pts 1996-99 68 1. Shayne Graham, K 1996-99 371 2014- 60 4. Carter Warley, K 2000-03 307	Years FGs Name, pos. Years Pts Name, School I 1996-99 68 1. Shayne Graham, K 1996-99 371 1. Zane Gonzalez, Arizona State 2014- 60 2. Daniel Carlson, Auburn 2003-06 58 4. Carter Warley, K 2000-03 307 3. Gary Wunderlich, Ole Miss	

Slye almost automatic inside 40 yards, is perfect from inside 30

- In his career, Joey Slye is 42 of 46 (91.3 percent) from inside 40 yards and had made 24 straight dating back to a 37-yard attempt at East Carolina (9/26/15) before his first miss this season from that distance 34 yards at Duke (11/5). He is a perfect 21 for 21 in his career from inside of 30 yards.
- Of note, Slye's career long is 49 yards, and so has never made a kick over 50 (missed all eight attempts). Inside of 50 yards, Slye is 60 of 72 (83.3 percent) from inside 50.

Alexander scores first Tech TD on blocked FG return

- At Duke (11/5), Adonis Alexander scooped up a blocked 30-yard FGA by AJ Reed, which was blocked by Greg Stroman, and raced 75-yards for a TD his first career touchdown at Tech
- It was Tech's first FG block return for a TD since D.J. Parker (78 yards) vs. Georgia Tech (9/24/05) and fifth in last 30 seasons. It was also Tech's fourth blocked kick of the season (see "Block Party" left).

Tech returns to the national rankings - was in Top 20 in College Football Playoff rankings

- During its 23 straight bowl appearances streak, last season was the only time the Hokies were never ranked in the AP Top 25 poll at any point during the season.
 - The Hokies not only returned to the Top 25 this season in the AP rankings, but were also among the top 20 in the CFP rankings.
- The last time Tech was ranked this late in a season (during the month of November) was 2011, when the Hokies rose to No. 5 in the AP rankings and played in the ACC Championship game against Clemson and earned a spot in a BCS Bowl the Sugar.

	Pre	2	3	4	5	6	7	8	9	10	11	12	13	14	15	F
AP	-	-	-	RV	RV	25	17	RV	25	23	18	-				
Coaches	; -	-	-	-	RV	RV	19	RV	RV	21	22	-				
CFP	-	-	-	-	-	-	-	-	-	19	14					

The Record Book Watch

- Jerod Evans is having one of the best seasons ever for a quarterback at the school. He is either currently leading or approaching the top five best marks ever for a single season
 - Check out the categories and where he currently stands below.

Passing Stats			Total Yards		
Quarterback	Season	Comp.	Quarterback	Season	Yds.
1. Michael Brewer	2014	262	1. Logan Thomas	2012	3,500
2. Logan Thomas	2012	234	2. Logan Thomas	2011	3,482
3. Don Strock	1972	228	3. Tyrod Taylor	2010	3,402
4. Logan Thomas	2013	227	4. Logan Thomas	2013	3,251
5. Logan Thomas	2011	220	5. Don Strock	1972	3,170
Jerod Evans	2016	188	Jerod Evans	2016	3,127
Quarterback	Season	Att.	Total Touchdowns		
1. Michael Brewer	2014	441	Quarterback	Season	TDs (P/R)
2. Logan Thomas	2012	429	1. Logan Thomas	2011	30 (19/11)
3. Don Strock	1972	427	2. Tyrod Taylor	2010	29 (24/5)
4. Logan Thomas	2013	402	3. Jerod Evans	2016	28 (22/6)
5. Logan Thomas	2011	391	4. Logan Thomas	2012	27 (18/9)
Jerod Evans	2016	298	5. Maurice DeShazo	1993	25 (22/3)
Quarterback	Season	Yds.	TD/INT Ratio		
1. Don Strock	1972	3,243	Quarterback	Season	Ratio
2. Logan Thomas	2011	3,013	1. Jerod Evans	2016	5.50
3. Logan Thomas	2012	2,976	2. Tyrod Taylor	2010	4.80
4. Logan Thomas	2013	2,907	3. Jim Drunkenmiller	1996	3.40
5. Tyrod Taylor	2010	2,743	4. Al Clark	1997	3.33
Jerod Evans	2016	2,519	5. Maurice DeShazo	1993	3.14
Quarterback	Season	TDs	Most Yards per Att.		
1. Tyrod Taylor	2010	24	Quarterback	Season	Yds/Att.
2. Jerod Evans	2016	22	1. Tyrod Taylor	2009	9.51
Maurice DeShazo	1993	22	2. Maurice DeShazo	1993	9.04
4. Bryan Randall	2004	21	3. Tyrod Taylor	2010	8.71
5. Will Furrer	1990	19	4. Bryan Randall	2002	8.60
Logan Thomas	2011	19	5. Jerod Evans	2016	8.45
Quarterback	Season	Pct.	Touchdown Percentage	-	
Bryan Randall	2002	63.7	Quarterback	Season	TD%
2. Jerod Evans	2016	63.1	1. Frank Eastman	1959	14.7
3. Marcus Vick	2005	61.2	2. Maurice DeShazo	1993	9.6
4. Bryan Randall	2003	61.2	3. Tyrod Taylor	2010	7.6
5. Sean Glennon	2007	60.9	4. Jerod Evans	2016	7.4
o. coun diamen	2007	00.0	5. Steve Casey	1980	7.3
Rushing Stats			o. G.o.o Gues,		
Quarterback	Season	Att.	Interception Percentag	ie	
1. Logan Thomas	2012	174	Quarterback	Season	INT%
2. Bryan Randall	2002	171	1. Jerod Evans	2016	1.3
3. Logan Thomas	2013	162	2. Al Clark	1997	1.6
4. Bob Schweickert	1963	155	3. Tyrod Taylor	2010	1.6
5. Logan Thomas	2011	153	4. Jim Drunkenmiller	1996	2.0
Jerod Evans	2016	132	5. Tyrod Taylor	2009	2.1
Quarterback	Season	Yds.	Interceptionless Streat	k	
Bob Schweickert	1963	839	Quarterback	Season	Streak
2. Tyrod Taylor	2008	738	1. Sean Glennon	2007	149
3. Tyrod Taylor	2010	659	2. Michael Brewer	2014	134
4. Michael Vick	2000	617	3. Tyrod Taylor	2010	125
5. Jerod Evans	2016	608	4. Logan Thomas	2011	119
6. Michael Vick	1999	585	5. Jerod Evans	2016	118*
O. MICHAEL VIOR	. 555	000	O. FO. GG ETGIIS	_0.0	

^{* -} his longest streak this season

2016 HONORS LIST

DT Woody Baron

ACC Player of the Week at DL, Pro Football Focus (11/8) ACC Defensive Line Player of the Week, ACC (10/24)

S Chuck Clark

Bednarik Award Preseason Watch List

ACC Preseason Third Team Defense, Athlon Sports

Reese's Senior Bowl Watch List

Offensive Coordinator Brad Cornelsen

Offensive coordinator Coach of the Week, CoachingSearch.com (10/30)

LB Tremaine Edmunds

ACC Defensive Linebacker Player of the Week, ACC (10/24)

ROV Terrell Edmunds

ACC Defensive Back Player of the Week, ACC (10/24)

DE Ken Ekanem

ACC Defensive Line Player of the Week, ACC (9/26)

Nagurski Trophy Preseason Watch List

ACC Preseason Second Team Defense, Athlon Sports

Reese's Senior Bowl Watch List

QB Jerod Evans

Davey O'Brien National Quarterback of the Year Semifinalist (11/10)

ACC X-factor of the Week, Southern Pigstaff.com (10/30)

Davey O'Brien "Great 8" Quarterback of the Week (10/30)

Manning Award Star of the Week, sponsored by Allstate Sugar Bowl (10/24)

Davey O'Brien "Great 8" Quarterback of the Week (10/24)

Maxwell Award Watch List addition (10/19)

Manning Award Watch List addition, sponsored by Allstate Sugar Bowl (10/12)

Manning Award Star of the Week, sponsored by Allstate Sugar Bowl (9/29)

Earl Campbell Tyler Rose Award, Player of the Week Honorable Mention (9/27)

Earl Campbell Tyler Rose Award, Player of the Week Honorable Mention (9/20)

CB Brandon Facyson

ACC Preseason Fourth Team Defense, Athlon Sports

WR Isaiah Ford

ACC Player of the Week at WR, Pro Football Focus (9/7)

Herbie Nominee: Best Kept Secret

All-ACC Preseason Football Team

Biletnikoff Award Preseason Watch List Maxwell Award Preseason Watch List

Preseason All-America Second Team, Athlon Sports

ACC Preseason First Team Offense, Athlon Sports

Defensive Coordinator Bud Foster

Linebackers Coach of the Week, CoachingSearch.com (10/16)

Defensive Coordinator of the Week, Athlon Sports (10/9)

Head Coach Justin Fuente

ESPN Midseason Coach of the Year via Mark Schlabach (10/19)

CampusInsiders Midseason Coach of the Year via Jonathan Bass (10/21)

C Eric Gallo

Rimington Trophy Preseason Watch List

TE Bucky Hodges

John Mackey Award Semifinalst (11/14)

John Mackey Tight End of the Week, Honorable Mention (11/1)

John Mackey Tight End of the Week (10/26) John Mackey Award Midseason Watch List

John Mackey Award Preseason Watch List

ACC Preseason Second Team Offense, Athlon Sports

OL Jonathan McLaughlin

ACC Preseason Fourth Team Offense, Athlon Sports

RB Travon McMillian

Maxwell Award Preseason Watch List

ACC Preseason Third Team Offense, Athlon Sports

LB Andrew Motuapuaka

Team of the Week honoree, Pro Football Focus (10/11)

Tech Offensive Line

Joe Moore Midseason Honor Roll (10/12)

P Mitchell Ludwig

National Punter of the Week, Pro Football Focus (10/25)

FB Sam Rogers Midseason All-America Team, Pro Football Focus (10/27)

Dante Hall Award Watch List

Herbie Nominee: Unsung Hero

Preseason FBS Second Team All-American, Football Gameplan

Wuerffel Trophy Preseason Watch List

Reese's Senior Bowl Watch List

Coach James Shibest

Special Teams Coordinator of the Week, CoachingSearch.com (9/25)

K Joey Slye

ACC Specialist of the Week (10/31)

ACC Special Teams Player of the Week, Southern Pigstaff.com (10/30)

Groza Award Preseason Watch List

DB Greg Stroman

ESPN.com's midseason All-ACC team, via Andrea Adelson (10/19)

ACC Player of the Week at DB, Pro Football Focus (9/7)

OL Wyatt Teller

National Player of the Week at Guard, Pro Football Focus (11/8)

Outland Trophy Preseason Watch List

ACC Preseason Third Team Offense, Athlon Sports

DT Ricky Walker

ACC Player of the Week at DL, Pro Football Focus (11/8)

Italics = preseason honor

HOKIES/NOTRE DAME TIES

There is not a single player on the Virginia Tech football roster that hails from the Hoosier State, but former punter A.J. Hughes, who graduated last year was from Terre Haute.

On the Notre Dame roster, Jalen Elliott is the only Fighting Irish player from Virginia (Richmond). He played and graduated from the same high school as current Hokie Shawn Payne - Lloyd C Bird in Chesterfield, but never on the same team. The pair, though, did help coach David Bedwell and the Skyhawks win three straight state championships from 2012-14 becoming just the eighth school in the history of the Virginia High School League to accomplish that and the first school from Richmond to do it since Hopewell in 1951.

HOKIES ARE STREAK STOPPERS

Significant Winning Streaks Stopped By Tech

The Hokies have ended some significant win streaks by teams over the years and added one more this season with their victory at North Carolina this year. Check out the streak stoppers below.

Streak	School	Tech win	When
39 regular win streak	#2 Miami	31-7	Nov. 1, 2003
29 home non-con win streak	#19 Texas A&M	13-3 Se	ept. 21, 2002
25 regular win streak	#8 Ohio State	35-21	Sept. 6, 2014
9 unbeaten streak	#9 Texas	28-10 D	ec. 31, 1995
9 home win streak	#17 North Carolina	34-3	Oct. 8, 2016

HOKIES UNVEIL NEW EQUIPMENT TRUCK

The latest addition to the Virginia Tech football roster rolled into Blacksburg Aug. 31 morning on 18 wheels. In partnership with Lawrence Transportation, this 53-foot-long semi trailer will transport tons of equipment, gear and supplies as the Hokies travel this year.

Conder Flag Company of Roanoke performed the wrapping of the trailer that features the same updated graphics and wordmarks featured prominently in the Hokies' football facility.

Head coach Justin Fuente's signature terms Hard Smart Tough are also part of the trailer design. It took approximately 16 hours to complete the wrap process over a two-week period.

According to Tech's associate director of equipment services, Sam Nichols, the trailer features LED interior lighting, a 4,000-pound liftgate and walking boards.



Tanna Undan Frants	0010	C
Teams Under Fuente		
Road		
Neutral		
Grass Artificial Turf		
Won Coin Toss		
Lost Coin Toss Fuente Teams' Record When	5-1	19-12
	- 4	04.40
Leading after the 1st quarter		
Trailing after the 1st quarter	0-2	9-15
Tied after the 1st quarter	2-0	3-1
Leading at halftime		
Trailing at halftime		
Tied at halftime		
Leading after 3rd quarter		
Trailing after 3rd quarter	0-3	1-22
Tied after 3rd quarter		
Leading with less than 2:00 to play		
Trailing with less than 2:00 to play	0-3	1-23
Tied with less than 2:00 to play		
Scores first		
Opponent scores first	0-2	13-15
Scores 20+ points		
Opponent scores 20+ points	2-3	10-24
Holds opponent to 20 points or less	5-0	23-2
Game is decided by 3 points or less	2-0	4-3
Game is decided by 10 points or less	s0-1	6-11
Fuente Teams' Record When		
Less than 150 yards rushing	0-1	5-19
150+ yards rushing		
200+ yards passing		
300+ yards passing		
300+ yards total offense		
400+ yards total offense		
500+ yards total offense		
70+ total plays		
80+ total plays		
Fuente Teams' Record When		
Allowing less than 150 yards rushing	5-0	26-12
150+ yards rushing		
200+ yards passing	9-1	11-18
300+ yards passing	9-1	9-10
300+ yards total offense		
	1-3	
		17-23
400+ yards total offense	2-1	17-23 8-12
400+ yards total offense	2-1 1-1	17-23 8-12 5-6
400+ yards total offense 500+ yards total offense 70+ total plays	2-1 1-1 2-2	17-23 8-12 5-6 14-18
400+ yards total offense	2-1 1-1 2-2	17-23 8-12 5-6 14-18
400+ yards total offense	2-1 1-1 2-2 1-1	17-23 8-12 5-6 14-18 9-6
400+ yards total offense	2-1 1-1 2-2 1-1	17-23 8-12 5-6 14-18 9-6
400+ yards total offense	2-1 1-1 2-2 1-1 5-0	17-23 8-12 5-6 14-18 9-6 20-7 4-16
400+ yards total offense	2-1 1-1 2-2 1-1 5-0 0-3	17-23 8-12 5-6 14-18 9-6 20-7 4-16
400+ yards total offense	2-1 1-1 2-2 1-1 5-0 0-3 2-0 6-1	17-23 8-12 5-6 14-18 9-6 20-7 4-16 9-3
400+ yards total offense	2-1 1-1 2-2 1-1 5-0 0-3 2-0 6-1	17-23 8-12 5-6 14-18 9-6 20-7 4-16 9-3 18-7
400+ yards total offense	2-1 1-1 2-2 1-1 5-0 0-3 2-0 6-1 1-1	17-23 8-12 5-6 14-18 9-6 20-7 4-16 9-3 18-7 15-18
400+ yards total offense	2-1 1-1 2-2 1-1 5-0 2-0 6-1 1-1 0-1	17-23 8-12 5-6 14-18 9-6 4-16 9-3 18-7 15-18
400+ yards total offense	2-1 1-1 2-21-1 5-0 0-3 2-0 6-1 1-1 0-1 7-1	17-23 8-12 5-6 14-18 9-6 20-7 4-16 9-3 18-7 15-18 0-1
400+ yards total offense	2-1 1-1 2-2 1-1 5-0 2-0 6-1 1-1 0-1 7-1 7-1	17-23 8-12 5-6 14-18 9-6 20-7 4-16 9-3 18-7 15-18 0-1 22-10
400+ yards total offense	2-12-12-25-02-02-02-12-12-76-17-17-17-17-27-37-47-57-57-1	17-23 8-12 5-6 14-18 9-6 20-7 4-16 9-3 18-7 15-18 0-1 22-10 11-16
400+ yards total offense	2-12-12-25-00-32-06-10-17-17-17-27-17-27-37-17-27-17-27-27-27-17-2	17-23 8-12 5-6 14-18 9-6 20-7 18-7 18-7 15-18 0-1 22-10 11-16
400+ yards total offense	2-12-12-25-02-06-10-17-10-27 marks3820	17-238-125-614-189-620-74-169-318-715-180-122-1025656
400+ yards total offense	2-12-12-25-02-06-10-17-17-17-27-19-2	17-238-125-614-189-620-74-169-318-715-180-122-105656
400+ yards total offense	2-12-12-25-02-06-10-17-17-17-27-19-2	17-238-125-614-189-620-74-169-318-715-180-122-105656
400+ yards total offense	2-12-12-25-02-06-10-17-10-27-10-2	17-238-125-614-189-620-74-169-318-715-180-122-1011-165656
400+ yards total offense	2-12-12-25-00-32-06-10-17-10-2 r Marks20 89 89 100 55	17-238-125-614-189-620-74-169-318-715-180-122-1011-1628974856
400+ yards total offense	2-12-12-25-00-32-06-10-10-10-27-10-2	17-238-125-614-189-620-74-169-318-715-180-122-1011-16562897489750
400+ yards total offense	2-12-12-25-00-32-06-10-10-10-27-10-2	17-238-125-614-189-620-74-169-318-715-180-122-1011-16562897489750
400+ yards total offense	2-1	17-238-125-614-189-620-74-169-315-180-122-1011-16562897480038°
400+ yards total offense	2-1	17-238-125-614-189-620-74-169-315-180-122-1011-169756979738°38°
400+ yards total offense	2-1	17-238-125-614-189-620-74-169-315-180-122-1011-165697489738°38°17-1316-13
400+ yards total offense	2-1	17-238-125-614-189-620-74-169-315-180-122-1011-165628974838°38°17-1316-13
400+ yards total offense	2-1	17-238-125-614-189-620-74-169-318-715-180-122-1011-16562897485038°17-135-6
400+ yards total offense	2-1	17-238-125-614-189-620-74-169-315-180-122-1011-16562897489038°17-1316-133-3
400+ yards total offense	2-1	17-238-125-614-189-620-74-169-318-715-180-122-1011-16562897481005094°38°17-1316-135-69-410-6
400+ yards total offense	2-1	17-238-125-614-189-620-74-169-315-180-122-1011-16562897481005094°38°17-135-69-410-65-4

TAKING OVER A WINNING PROGRAM

Virginia Tech head coach Justin Fuente became the seventh head coach in FBS history to take over a program that had at least 23 consecutive winning seasons before taking the reins. Below is the complete list and the wins for the new coach in his first season.

Years	School	Prior Coaches	New Coach	Wins
36	Nebraska	Bob Devaney/Tom Osborne	Frank Solich	9
33*	Florida State	Bobby Bowden	Jimbo Fisher	10
25	Alabama	Bear Bryant	Ray Perkins	8
23	Oklahoma	Jim Mackenzie/Chuck Fairbanks/Barry Switzer	Gary Gibbs	7
23	Michigan	Bo Schembechler/Gary Moeller/Lloyd Carr	Rich Rodriguez	3
23	Florida	Six coaches during the span^	Will Muschamp	7
23	Virginia Tech	Frank Beamer	Justin Fuente	7

- ^ Galen Hall, Gary Darnell, Steve Spurrier, Ron Zook, Charlie Strong, Urban Meyer
- * Due to NCAA sanctions, the 2006 and 2007 seasons resulted in vacated wins, but were winning seasons before the penalties.

HOKIES = RATINGS

- During Week 2 of the College Football season, ABC received the top three overnights across all its networks and was led by the Hokies' game against Tennessee with the Battle at Bristol getting a 3.8 overnight rating.
- Meanwhile, ESPN's stream of the Battle at Bristol was the network's most-streamed game of the week (86,000 AMA & 403,000 unique viewers).
- The Hokies have brought ESPN a couple other ratings successes, which includes a pair of Top Opening Weekend games and the Most Watched Regular Season CFB Games on ESPN according to SportsMediaWatch.com.

ESPN/ABC Top 5 Opening Weekend CFB Games					
Rating	* Date	Game	Network	1	
1. 7.2	Mon, 9/5/05	Miami at Florida State	ABC	-	
2. 6.7	Mon, 9/6/10	Boise State vs. Virginia Tech	ESPN	ç	
3. 6.6	Mon, 9/7/15	Ohio State at Virginia Tech	ESPN	9	
4. 6.1	Mon, 9/4/06	Florida State at Miami	ESPN	ç	
5. 5.8	Sat., 9/2/06	Notre Dame at Georgia Tech	ABC	ç	
		* - over	night rating		

Most Watched Reg. Season Games on ESPN				
Date	Game	Viewers		
11/29/14	Auburn-Alabama	13.53M		
9/12/09	USC-Ohio State	10.59M		
9/7/15	Ohio State-Virginia Tech	10.59M		
9/6/10	Boise State-Virginia Tech	9.89M		
9/4/06	Miami-Florida State	9.12M		

TECH RECEIVES TOP RANKINGS

The Princeton Review came out with its annual college rankings last Wednesday and the publication ranked Virginia Tech at No. 1 in both "Best Quality of Life" and "Their Students Love These Colleges" among 381 colleges and universities nationwide.

The Princeton Review is a college admission services company that offers test preparation services, tutoring and admissions resources, online courses and other various other resources for students. It has been in existence for more than 30 years.

Tech also ranked No. 4 in "Best Campus Food" and No. 7 in the categories of "Happiest Students," "Lots of Race/Class Interaction," and "Town-Gown Relations are Great."

Here is a listing of where Virginia Tech ranked:

THE BEST 381 COLLEGES

Best Quality of Life	#1
Their Students Love These Colleges	#1
Best Campus Food	#4
Happiest Students	#7
Lots of Race/Class Interaction	#7
Town-Gown Relations are Great	#7
Best Alumni Network	#10
Colleges That Pay You Back w/o Aid	#18

WHAT'S A HOKIE?

That's the most frequently asked question regarding Virginia Tech athletics. The answer leads back to 1896 when Virginia Agricultural and Mechanical College changed its name to Virginia Polytechnic Institute. With the change came the necessity for writing a new cheer and a contest for such a purpose was held by the student body. Senior O.M. Stull won first prize for his "Old Hokie" yell which still is used today.

Later, when asked if "Hokie" had any special meaning, Stull explained the words he used had no hidden or symbolic meaning, but had been thought up in an effort to get attention. Hokie soon became a nickname for all Tech teams and for those people loyal to Tech athletics. Following is the "Old Hokie" yell in its original form:

Hoki, Hoki, Hoki Hy! Tech! Tech! V.P.I.! Sola-Rex Sola-Rah Polytech-Vir-gin-i-a!! Rae, Ri, V.P.I.

HOKIES ON CURRENT NFL ROST ERS - 15

(as of Nov. 14, 2016)

OL	Nick Becton (IR)	Chicago
T	Duane Brown	Houston
S	Kam Chancellor	Seattle
S	Antone Exum, Jr. (IR)	Minnesota
CB	Brandon Flowers	San Diego
CB	Kendall Fuller	Washington
WR	Corey Fuller	Detroit
CB	Kyle Fuller (IR)	Chicago
OT	Laurence Gibson (PS)	N.Y. Giants
CB	DeAngelo Hall (IR)	Washington
LB	Dadi Nicolas	Kansas City
G	Vinston Painter	Washington
WR	Eddie Royal	Chicago
DE	Darryl Tapp	New Orleans
QB	Tyrod Taylor	Buffalo

IR - Injured Reserve PS - Practice Squad

PUP - Reserve/Physically unable to perform

NFL WEEK 10 HIGHLIGHTS

There are currently 15 Hokies on NFL rosters in 2016. Below are some of their efforts during the 10th week of the NFL season.

Duane Brown - Houston Texans

 Brown made his fifth start of the NFL season at left tackle in Houston's 24-21 win over Jacksonville.

Kam Chancellor - Seattle Seahawks

• Chancellor appeared in his first game since week four and finished third on the team in tackles, racking up eight total stops in Seattle's 31-24 win over New England in a Super Bowl rematch. Chancellor recorded four solo tackles and one pass defended on Sunday night. He also forced a fumble that led to Seattle's fourth-quarter touchdown.

Brandon Flowers - San Diego Chargers

• Flowers recorded two solo stops in San Diego's 31-24 loss against Miami.

Kendall Fuller - Washington Redskins

• Fuller recorded six tackles, including four solo stops, and one pass defended in Washington's 26-20 victory over Minnesota.

Eddie Royal - Chicago Bears

 Royal appeared in his first game since week six and finished with one reception for 24 yards in Chicago's 36-10 loss at Tampa Bay.

Darryl Tapp - New Orleans Saints

• Tapp tallied two tackles in New Orleans' 25-23 loss vs. Denver.

THE REAL #DBU

No school can boast more career INTs by active NFL defensive backs than Virginia Tech. Below are the most current numbers as of games played entering Nov. 14.

1. Virginia Tech	80
2. South Carolina	
3. Florida	65
4. Texas	61
5. Alabama	58

ACTIVE HOKIES	INTS
DeAngelo Hall	43
Brandon Flowers	21
Kam Chancellor	10
Kyle Fuller	6

TWO-TIME NFL COACH OF THE YEAR

Bruce Arians took a long and winding path before finally becoming an NFL head coach. This former Tech quarterback has a penchant for getting the best out of passers at the pro level with his notable pupils including Super Bowl champions Peyton Manning and Ben Roethlisberger, as well as the likes of Carson Palmer and Andrew Luck.

BRUCE ARIANS

Quarterback - Virginia Tech (1972-74)

Head Coach – Arizona Cardinals (2013-present)

Assistant Offensive Line

- Associated Press NFL Coach of the Year Indianapolis Colts (2012)
- Associated Press NFL Coach of the Year Arizona Cardinals (2014)



Bruce Arians pictured (left) as a Virginia Tech quarterback, and most recently as head coach of the Arizona Cardinals, proudly sporting his Hokies' swag.



OTHER HOKIES IN NFL ROLES

Malcolm Blacken Washington Director of Player Development **Eugene Chung** Philadelphia Assistant O-Line/Tight Ends/Run Game **Keith Gray** Philadelphia Assistant Strength & Conditioning **Anthony Midget** Houston **Assistant Secondary** Chris Peduzzi Philadelphia Head Athletic Trainer Nick Rapone Arizona **Defensive Backs Nick Sorensen** Seattle Asst. Special Teams/Asst. DBs

EUGENE CHUNG



Todd Washington Baltimore

LANE STADIUM

A TRUE HOMEFIELD ADVANTAGE



NO. 1

Best Homefield Advantage in College Football (Rivals.com)

Lane Stadium doesn't blow people away by the brute strength of a massive stadium, but with knowledgeable fans that always reach a frenzied pitch at the right time, the Hokies make the most of their numbers.

Every good stadium has at least one end designed for deafening noise levels, and the enclosed South End Zone at Lane Stadium fits the bill perfectly. Holding more than 11,000 screaming Virginia Tech fans, the section amplifies noise and renders audibles useless. That's not to mention the isolation factor. With the nearest major airport nearly 45 minutes away, opponents' fans are never out in force at Lane Stadium.

NO. 2

Best College Football Town in America (USA Today Survey)

NO. 2

Scariest Venue for Opposing Teams (ESPN the Magazine)

The two loudest places I've ever seen a game are Lane Stadium and the Orange Bowl, but the Hokies' home crowd is a lot more consistent. The whole place rocks when they crank up "Enter Sandman." I remember watching a decent BC team go there on a Thursday night and completely melt down.

NO. 2

Best Entrances in College Footbal (Sports Illustrated)

This entrance is one of the purest slices of Americana you will ever experience.

NO. 6

College Football Stadium & Tailgate Fans Should Visit Before They Die (Bleacher Report)

NO. 7

Loudest College Football Stadium (Bleacher Report)

LANE STADIUM FAST FACTS

Capacity	66,233
Seasons	
Inaugural Season	1965
Construction Began	April 1964
New Press Box/West Side Cor	npleted 2006
South End Zone Expansion Co	mpleted2002
Longest Tech Win Streak	16 games
(9/4	/99 – 10/13/01)
Elevation Above Sea Level	2,057 feet

LANE STADIUM - HOME OF THE HOKIES

Rising high into the mountainous sky of the New River Valley, Virginia Tech's Lane Stadium enters its 51st year of football competition in 2015. The Tech football team has enjoyed over two decades of success, going to 23 straight bowl games and winning 10 or more games eight straight seasons from 2004-11. A big part of that success is the home-field advantage the Hokies enjoy at Lane Stadium/Worsham Field.

Sitting at roughly 2,057 feet above sea level, the stadium is the second-highest among all FBS schools in the eastern United States, trailing only Appalachian State (3,300). Completed in 1965, Lane Stadium/Worsham Field has gone through numerous changes, renovations and additions. But through it all, it has always been regarded as one of the finest places to watch – and toughest places for opponents to play – a college football game.

THE HOKIE STONE

Before each home football game, Virginia Tech football players and coaching staff enter Lane Stadium through a tunnel. On the stadium-side entrance to Worsham Field, they pass beneath a Hokie Stone, which they touch for good luck and is flanked by these words: "For those who have passed. For those to come .. Reach for Excellence."

ENTER SANDMAN

The history behind Virginia Tech's use of Metallica's "Enter Sandman" started during the 2000 season. That summer Tech added a new scoreboard to Lane Stadium and the athletics marketing team decided to use the scoreboard for an entrance video. The group considered "Welcome to the Jungle" by Guns N' Roses and "Sirius" by the Alan Parsons Project before settling on "Enter Sandman." It has been the entrance song for the Hokies ever since.

MILESTONE GAMES

Inaugural Game & Win	DATE 10/2/65	OPPONENT William & Mary	RESULT W 9-7
First Televised Game	10/29/66	Florida State	W 23-21
First Night Game	11/25/82	Virginia	W 21-14
First Win Under Beamer	10/3/87	Navy	W 31-11
First ESPN Game	11/24/90	Virginia	W 38-13
Worsham Field Dedicated	9/5/92	James Madison	W 49-10
First BIG EAST Game	9/26/92	West Virginia	L 16-7
First BIG EAST Win	10/16/93	Temple	W 55-7
100th Win	9/22/94	West Virginia	W 34-6
First Thursday Night Game	9/22/94	West Virginia	W 34-6
Program's 1,000th Game	9/4/99	James Madison	W 47-0
First College Gameday			
Appearance	10/16/99	Syracuse	W 62-0
First ACC Game & Win	9/18/04	Duke	W 41-17
200th Win	10/13/12	Duke	W 41-20
Beamer's Final Home Win	10/9/15	N.C. State	W 28-13
Beamer's Final Home Game	11/21/15	North Carolina	L 30-27 OT
300th Game	11/20/16	Miami	W, 37-16

2016 VIRGINIA TECH FOOTBALL NUMERICAL

1	#	NAMEPOS	#	NAME	VL	POS	нт	WT	YR	HOMETOWN	HS/LAST SCHOOL
17 Jahgue Alleyne		-									
58											
15 Sinkk Banks				-	2					•	
				_		DE		260		•	
14 Tavaníe Backett			4	Jerod Evans	-			238		•	Mansfield
Mook Reynolds		-		Cam Phillips	2					•	
27										,	
Pair				-							
15 Jaylen Bradshaw WR 8 Nigel Williams 3 DT 6'.2" 297 ~5x. Richmond, Va. Benedictine 189 Wright Byruum LS 9 Khall Ladler 9 Khall Ladler 180						WR					
8					3					•	•
By Wright Bynum				-							
52					2						-
15										•	_
Be December Dece	36		11	Houshun Gaines	-	DE		248	r-Fr.		•
10		•	12	Henri Murphy	-	WR		175	So.	-	
65 Kglr Chung			13		-	TE		223			
19 Chuck Clark.				Tavante Beckett	-	LB		214			Indian River
19 Druck Clark DB 1 Jack (Circk DB 17 Jahrque Alleyre 1 FS 61 11 193 r.Fr.			15	Jaylen Bradshaw	-	WR		202	r-So.	•	Oscar Smith
11 Jack Click.				•	-						
22 Augie Conte.			17	Jahque Alleyne	1	FS		177	So.		Ocean Lakes
Sear Daniel.						_				_	
Sean Daniel					_						
Billowing Deablo				,	_	_					
Samuel Denmark. WR 21 Reggie Floyd - DB 6'0" 20'5 Fr. Manassas, Va. Stonewall Jackson Dar Wood Samuel Denmark. WR 21 Reggie Floyd - DB 6'0" 20'5 Fr. Manassas, Va. Stonewall Jackson Dar Wood Samuel Denmark. WR 21 Reggie Floyd - DB 6'0" 20'5 Fr. Manassas, Va. Stonewall Jackson Dar Wood Samuel Denmark. WR 21 Reggie Floyd - DB 6'0" 20'5 Fr. Manassas, Va. Dan River D					3					,	
Samuel Denmark										•	
Seth Dooley										-	
13					1					'	
Part											
AB Tremaine Edmunds. LB 26 Jovonn Cuillen - DB 6 ° 0" 176 Fr. Hampton, Va. Hampton A Ken Ekanem DE 27 Dominic Benson - DB 6 ° 0" 176 Fr. Hampton, Va. Woodbridge, Va. Woodbridge, Va. C. Brid Simple Moodbridge, Va. C. Amelia, Va. Amelia County Moodbridge, Va. Callax, Va. Amelia County Moodbridge, Va. Callax, Va. Galax, Va										,	
4				• • • •						,	
A Jerod Evans											•
Brandon Facyson CB 28 Shai McKenzie 1 RB 5' 11" 215 r-So. Washington, Pa. Amelia, Va. A										_	
21 Reggie Floyd											
1 saiah Ford. WR 29 DuWayne Johnson CB 6' 1" 185 r-Fr. Washington, D.C. H.D. Woodson										_	_
16 Coleman Fox											
Darius Fullwood										_	
Houshun Gaines										•	
37 Johnathan Galante. LB 32 Steven Peoples 1 FB 5'9" 218 So. Galax, Va. Galax											
Eric Gallo											•
23 Der'Woun Greene											
48 Daniel Griffith											
80 Casey HarmanTE 35 Michael Santamaria - K 5' 9" 174 r-So. Athens, Ga. Athens Academy					<u>'</u>						
41 Kevin Henry					_					'	
1											-
Trevon Hill										•	•
7 Bucky Hodges										_	
76 Jarrett Hopple OL 39 Tyrone Thornton - DB 5' 9" 193 r-Fr. Boston, Mass. Newton South 75 Zachariah Hoyt OL 40 Emmanuel Belmar - LB 6' 2" 228 Fr. Suwanee, Ga. Collins Hill 44 Tre Hubbard LB 41 Kevin Henry - WR 5' 10" 165 Fr. Greensboro, N.C. Jireh Prep 56 Sean Huelskamp LB 41 John Jennings - DB 5' 11" 165 Fr. Greensboro, N.C. Jireh Prep 56 Sean Huelskamp LB 41 John Jennings - DB 5' 11" 165 Fr. Wytheville, Va. Centreville 56 T.J. Jackson OL 42 Elisha Boyd - CB 6' 2" 185 r-Fr. Wytheville, Va. Heritage 30 Jordan Jefferson WR 42 Marshawn Williams 1 RB 6' 0"											
75 Zachariah Hoyt OL 40 Émmanuel Belmar - LB 6' 2" 228 Fr. Suwanee, Ga. Collins Hill 44 Tre Hubbard LB 41 Kevin Henry - WR 5' 10" 165 Fr. Greensboro, N.C. Jireh Prep 56 Sean Huelskamp LB 41 John Jennings - DB 5' 11" 165 So. Clifton, Va. Centreville 12 Josh Jackson OB 41 Trey Skeens - FB 5' 11" 216 r-Fr. Wytheville, Va. George Wythe 56 T.J. Jackson OL 42 Elisha Boyd - CB 6' 2" 185 r-So. Newport News, Va. Heritage 30 Jordan Jefferson WR 42 Marshawn Williams 1 RB 6' 0" 227 r-So. Hampton, Va. Phoebus 41 John Jennings DB 43 Seth Dooley 2 DE 6' 5" 2											
44 Tre Hubbard LB 41 Kevin Henry - WR 5' 10" 165 Fr. Greensboro, N.C. Jireh Prep 56 Sean Huelskamp LB 41 John Jennings - DB 5' 11" 165 So. Clifton, Va. Centreville 12 Josh Jackson QB 41 Trey Skeens - FB 5' 11" 216 r-Fr. Wytheville, Va. George Wythe 56 T.J. Jackson OL 42 Elisha Boyd - CB 6' 2" 185 r-So. Newport News, Va. Heritage 30 Jordan Jefferson WR 42 Marshawn Williams 1 RB 6' 0" 227 r-So. Hampton, Va. Phoebus 41 John Jennings DB 43 Seth Dooley 2 DE 6' 5" 252 r-Jr. Salem, Va. Glenvar 9 DuWayne Johnson P 44 Tre Hubbard - LB 5' 11" 230										'	
56Sean HuelskampLB41John Jennings-DB5'11"165So.Clifton, Va.Centreville12Josh JacksonQB41Trey Skeens-FB5'11"216r-Fr.Wytheville, Va.George Wythe56T.J. JacksonQL42Elisha Boyd-CB6'2"185r-So.Newport News, Va.Heritage30Jordan JeffersonWR42Marshawn Williams1RB6'0"227r-So.Hampton, Va.Phoebus41John JenningsDB43Seth Dooley2DE6'5"252r-Jr.Salem, Va.Glenvar93Brian JohnsonP44Tre Hubbard-LB5'11"233Fr.Virginia Beach, Va.Ocean Lakes29DuWayne JohnsonCB45Sam Rogers3RB5'11"230Sr.Mechanicsville, Va.Hanover50Patrick KearnsOL46Joey Slye2K5'11"210Jr.Stafford, Va.North Stafford68Connor KishOL47Darius Fullwood-DE6'3"252r-Fr.College Park, Md.Our Lady of Good Counsel70Kevin KishOL48Daniel Griffith-LB6'0"216Fr.Suffolk Academy70KoshutaLB48D.J. Reid-RB6'1"235r-So.Chester, Va.Thomas Dale <td></td>											
12 Josh Jackson				,						•	•
56 T.J. Jackson											
Jordan JeffersonWR John JenningsDB John John JenningsDB John Jenni				-							
41 John Jennings										-	
93 Brian Johnson										-	
DuWayne JohnsonCB 45 Sam Rogers 3 RB 5'11" 230 Sr. Mechanicsville, Va. Hanover 50 Patrick KearnsOL 46 Joey Slye 2 K 5'11" 210 Jr. Stafford, Va. North Stafford 68 Connor KishOL 47 Darius Fullwood - DE 6'3" 252 r-Fr. College Park, Md. Our Lady of Good Counsel Kevin KishOL 48 Daniel Griffith - LB 6'0" 216 Fr. Suffolk, Va. Nansemond-Suffolk Academy 50 Fr. Suffolk, Va. Nansemond-Suffolk Academy 51 Joe KoshutaWR 52 Khalil LadlerWR 53 Eric KumahWR 54 Tremaine Edmunds 55 Patrick Kearns - OL 6'5" 288 Fr. Adairsville, Ga. Darlington School 56 Summerville 57 Bodhi Long				•							
50 Patrick KearnsOL 68 Connor KishOL 70 Kevin KishOL 61 Joe KoshutaBB 63 Eric KumahWR 9 Khalil LadlerCB 50 Patrick Kearns 70 L 50 Daniel Griffith 50 Patrick Kearns 51 Hundley McCurry 52 Austin Cannon 53 Patrick Kearns 54 So. Danville, Va. Dan River 55 Patrick Kearns 56 Patrick Kearns 57 Danville, Va. Dan River 58 Patrick Kearns 59 Mitchell LudwigP 50 Mitchell LudwigP 51 Austin Cannon 52 R Bodhi Long											
68 Connor Kish				_							
70 Kevin Kish										•	
61 Joe Koshuta											•
83 Eric Kumah					-						,
9 Khalil Ladler	61										
87 Bodhi LongLS 51 Hundley McCurry - LS 5'11" 190 Fr. Summerville, S.C. Summerville 52 Austin Cannon - OL 6'2" 302 Fr. Mechanicsville, Va. Atlee	83				1						
90 Mitchell LudwigP 52 Austin Cannon - OL 6'2" 302 Fr. Mechanicsville, Va. Atlee	9				-			288	Fr.	Adairsville, Ga.	
90 Mitchell LudwigP 52 Austin Cannon - OL 6' 2" 302 Fr. Mechanicsville, Va. Atlee	87		51	Hundley McCurry	-			190	Fr.	Summerville, S.C.	
	90		52	Austin Cannon	-	OL	6' 2"	302	Fr.	Mechanicsville, Va.	Atlee
	33		52	Clay Dean	-	DL	6' 2"	260	Fr.	Purcellville, Va.	Woodgrove

#	NAME	POS	#	NAME	VL	POS	нт	WT	YR	HOMETOWN	HS/LAST SCHOOL
51	Hundley McCurry		53	Wayne Mutter	-	Р	5' 9"	160	Sr.	Grundy, Va.	Grundy
28	Shai McKenzie		53	Trent Young	1	LB	5' 10"	214	r-So.	Richmond, Va.	Douglas Freeman
71	Jonathan McLaughlin		54	Andrew Motuapuaka		LB	6' 0"	233	r-Jr.	Virginia Beach, Va.	Salem
34	Travon McMillian		55	Jarrod Hewitt	-	DL	6' 1"	299	Fr.	Venice, Fla.	Venice
99	Vinny Mihota		56	Sean Huelskamp	2	LB	6' 1"	222	r-Jr.	Centreville, Va.	Chantilly
18	Raymon Minor		56	T.J. Jackson	_	OL	6' 6"	324	Fr.	Cumberland, Va.	Cumberland County
66	Billy Ray Mitchell		57	Wyatt Teller	2	OL	6' 5"	308	r-Jr.	Bealeton, Va.	Liberty
95	Chaska Moon		58	Colt Pettit	_	OL	6' 3"	298	r-So.	Deshler, Ohio	Patrick Henry
77	Demetri Moore		58	Zack Treser	_	LB	6' 5"	225	r-Fr.	Blacksburg, Va.	Blacksburg
9	Brenden Motley		60	Woody Baron	3	DT	6' 2"	280	Sr.	Nashville, Tenn.	Brentwood Academy
54	Andrew Motuapuaka		61	Kyle Chung	-	OL	6' 3"	290	r-Jr.	Ponte Vedra Beach, Fla.	Ponte Vedra
18	Chase Mummau		61	Joe Koshuta	_	LB	6' 1"	255	r-Fr.	Vienna, Va.	Madison
12	Henri Murphy		62	D'Andre Plantin	_	OL	6' 5"	295	r-Fr.	Norcross, Ga.	Norcross
53	Wayne Mutter		63	Daniel Bailey	_	OL	6' 3"	301	r-Fr.	Abingdon, Va.	Abingdon
20	Deon Newsome		64	Eric Gallo	2	OL	6' 2"	295	Jr.	Richboro, Pa.	Council Rock South
69	Yosuah Nijman		65	Matt Christ	-	OL	6' 3"	274	r-Fr.	Sterling, Va.	Dominion
67	Parker Osterloh		66	Billy Ray Mitchell	_	OL	6' 4"	285	r-So.	Westwood, N.J.	Paramus Catholic
8	Phil Patterson		67	Parker Osterloh	1	OL	6' 8"	326	r-Jr.	Williamsburg, Va.	Warhill
27	Shawn Payne		68	Connor Kish	-	OL	6' 2"	280	r-Fr.	Oceanside, Calif.	El Camino
32	Steven Peoples		69	Yosuah Nijman	1	OL	6' 7"	300	So.	Maplewood, N.J.	Columbia
58	Colt Pettit		70	Kevin Kish	-	OL	6' 2"	286	r-Fr.	Oceanside, Calif.	El Camino
74	Braxton Pfaff		71	Jonathan McLaughlin		OL	6' 5"	294	Sr.	Mauldin, S.C.	Mauldin
5	Cam Phillips		72	Augie Conte	3	OL	6' 6"	305	r-Sr.	Richmond, Va.	Blessed Sacrament Hugueno
62	D'Andre Plantin		72 74	Braxton Pfaff	-	OL	6' 5"	293	r-So.	Lynchburg, Va.	Liberty Christian Acaden
			7 4 75		_	OL	6' 5"	285	Fr.		Salem
26 48	Jovonn Quillen D.J. Reid		75 76	Zachariah Hoyt	-	OL	6' 7"	293	гг. Fr.	Salem, Va.	
92	Matt Reinhart		76 77	Jarrett Hopple Demetri Moore	_	OL	6' 6"	303	гг. Jr.	Suffolk, Va.	Nansemond River Huffman
			77 79			OL	6' 3"	295	r-Fr.	Fairborn, Ohio	
6	Mook Reynolds			Tyrell Smith	-	TE	6' 3"			North Brunswick, N.J.	Don Bosco Prep
2	Tyree Rodgers		80	Casey Harman	-			245	r-Fr.	Swords Creek, Va.	Honaker
90	Dalton Roe		81	Samuel Denmark	-	WR	6' 0"	183	Fr.	Hanahan, S.C.	Huger
45	Sam Rogers		82	Xavier Burke	-	TE	6' 3"	255	r-Fr.	Lawrenceville, Va.	Brunswick
35	Michael Santamaria		83	Eric Kumah	-	WR	6' 2"	210	Fr.	Woodbridge, Va.	Forest Park
97	Tim Settle		85	Chris Cunningham	-	TE	6' 2"	236	r-Fr.	Jacksonville, Fla.	Atlantic Coast
24	Anthony Shegog		86	C.J. Carroll	-	WR	5' 8"	167	r-So.	Olney, Md.	Our Lady of Good Couns
41	Trey Skeens		87	Bodhi Long	-	WR	6' 3"	200	Fr.	Richmond, Va.	Douglas Freeman
46	Joey Slye		87	Colton Taylor	1	LS	6' 1"	220	r-Jr.	Salem, Va.	Salem
79	Tyrell Smith		88	Divine Deablo	-	WR	6' 3"	208	Fr.	Winston-Salem, N.C.	Mount Tabor
91	Steve Sobczak		89	Wright Bynum	-	LS	6' 4"	233	r-Fr.	Columbia, S.C.	Ben Lippen
3	Greg Stroman		89	Devin Wilson	-	WR	6' 3"	206	Jr.	McKees Rocks, Pa.	Montour
87	Colton Taylor		90	Mitchell Ludwig	2	P	5' 11"	198	r-Jr.	Abingdon, Va.	Abingdon
96	Jimmie Taylor	DE	90	Dalton Roe	-	DT	6' 1"	263	r-Jr.	Williamsburg, Va.	Jamestown
57	Wyatt Teller		91	Steve Sobczak	-	DT	6' 1"	287	r-So.	Milford, Va.	Massaponax
39	Tyrone Thornton		92	Matt Reinhart	-	LB	6' 2"	228	r-Fr.	Shoemakersville, Pa.	Berks Catholic
58	Zack Treser		92	Robert Warfel	-	K	5' 10"	164	Sr.	Woodgrove, Va.	Paeonian Springs
98	Ricky Walker		93	Brian Johnson	-	Р	6' 1"	161	Fr.	Washington, D.C.	Gonzaga
92	Robert Warfel	K	94	Trevon Hill	-	DE	6' 3"	240	r-Fr.	Virginia Beach, Va.	Salem
28	Curtis Williams	_	95	Chaska Moon	-	LS	5' 10"	227	r-Fr.	Wake Forest, N.C.	Wake Forest
42	Marshawn Williams	RB	96	Jimmie Taylor	-	DE	6' 2"	240	Fr.	Jacksonville, N.C.	Southwest-Onslow
8	Nigel Williams	DT	97	Tim Settle	-	DT	6' 3"	328	r-Fr.	Manassas, Va.	Stonewall Jackson
89	Devin Wilson	WR	98	Ricky Walker	1	DT	6' 2"	282	r-So.	Hampton, Va.	Bethel
53	Trent Young	LB	99	Vinny Mihota	1	DL	6' 5"	264	r-So.	Fredericksburg, Va.	Massaponax

IN-GAME STAFF

Justin Fuente	Head Coach
Bud Foster	Assoc. Head Coach/
Defensiv	ve Coordinator/Linebackers
Charley Wiles	Defensive Line
Vance Vice	Offensive Line
James Shibes	Special Teams/Tight Ends
Holmon Wiggins	Wide Receivers
Galen Scott	Assistant HC/Safeties

IN THE PRESS BOX

Zohn Burden	Running Backs
Brad Cornelsen	Offensive Coordinator/
	Quarterbacks
Brian Mitchell	Cornerbacks

PRONUNCIATION GUIDE

ı	
	JAHQUE ALLEYEjah-KAY ALLEN
	ZOHN Burden (Coach)ZONN
	Augie CONTECON-tee
	Brad CORNELSEN (Coach)CORNELL-son
	Terrell Edmundstuh-RELL
	Ken EKANEMee-CAN-um
	JEROD Evansjuh-ROD
	Brandon FACYSONFAY-sun
	Johnathan GALANTEguh-LAHN-tay
	DER'WOUN GreeneDARE-ee-on
	Sean HUELSKAMPHULES-camp
	DuWAYNE JohnsonDwayne
	Joe KOSHUTACO-SHOOT-uh
	KHALIL Ladlerkuh-LEAL

SHAI McKenzie.	SHY
Travon McMILLIA	Nmick-MILL-en
Vinny MIHOTA	muh-HOE-ta
Andrew MOTUA	PUAKA
	mo-TOO-uh-poo-WAH-kuh
Chase MUMMAL	ИМОО-та
YOSUAH NIJMA	N YOSH-u-ah NYJ-man
Parker OSTERLO	OHOH-ster-low
Colt PETTIT	PEH-tit
Braxton PFAFF	FAFF
Anthony SHEGO	Gshih-GOG James
SHIBEST (Coac	n)SHE-best
Steve SOBCZA	SOB-check

Unofficial Depth Chart (as of 11/14/16)

FS

19 Clark 6-0 • 205 • Sr.

23 Greene 5-10 • 196 • r-Sr. **DEFENSE**

LCB

31 Facyson 6-2 197 r-Jr.

36 Alexander 6-3 • 193 • So.

RCB

Stroman 6-0 • 180 • Jr. -OR-

36 Alexander 6-3 • 193 • So.

WHIP

Reynolds 6-0 · 183 · So.

24 Shegog 6-2 • 213 • r-Jr. MLB

54 Motuapuaka 6-0 • 233 • r-Jr.

56 Huelskamp 6-1 • 222 • r-Jr.

LOLB

49 Tr. Edmunds 6-5 • 236 • So.

ROVER

22 Te. Edmunds

20 Newsome

6-2 • 210 • r-So.

5-11 • 193 • r-Jr.

14 Beckett 5-10 • 214 • Fr.

RDE

Ekanem 6-3 • 260 • r-Sr.

94 Hill 6-3 • 240 • r-Fr. NT

60 Baron 6-2 • 280 • Sr.

98 Walker 6-2 • 282 • r-So. Dī

N. Williams 6-2 · 297 · r-Sr.

97 Settle 6-3 • 328 • r-Fr. LDE

99 Mihota 6-5 • 264 • r-So.

43 Dooley 6-5 • 252 • r-Jr.

OFFENSE

WR

Ford 6-2 • 195 • Jr.

15 Bradshaw 6-1 • 202 • r-So.

69 Nijman 6-7 • 300 • So.

79 T. Smith 6-3 • 295 • r-Fr LG

57 Teller 6-5 • 308 • r-Jr. 58 Pettit

6-3 • 298 • r-So.

64 Gallo 6-2 • 295 • Jr.

C

61 Chung 6-3 • 290 • r-Jr. RG

72 Conte 6-6 • 305 • r-Sr.

74 Pfaff 6-5 • 293 • r-So. RT

71 McLaughlin 6-5 • 294 • Sr.

67 Osterloh 6-8 • 326 • r-Jr. WR

Hodges 6-7 • 245 • r-Jr.

88 Deablo 6-3 • 208 • Fr.

WR

Phillips 6-0 • 199 • Jr.

86 Carroll 5-8 • 167 • r-So. RB

45 Rogers 5-11 • 230 • Sr.

34 McMillian 6-0 • 205 • r-So. QB

Evans 6-3 - 238 - Jr.

Motley 6-4 • 230 • r-Sr. =

Cunningham 6-2 • 236 • r-Fr.

82 Burke 6-3 • 255 • r-Fr.

SPECIALISTS

	K	P	KR	PR	КО	Н	PS	KS
46							87 Taylor 6-1 • 220 • r-Jr.	
93	Johnson 6-1 • 161 • Fr.	46 Slye 5-11 • 210 • Jr.	23 Greene 5-10 • 196 • r-Sr.	86 Carroll 5-8 • 167 • r-So.	93 Johnson 6-1 • 161 • Fr.	86 Carroll 5-8 • 167 • r-So.	89 Bynum 6-4 • 233 • r-Fr.	89 Bynum 6-4 • 233 • r-Fr.



PASSING											RI	JSHINO	3		
SEASON	GP	GS	EFFIC.	COMP	ATT	PCT.	YDS	TD	LNG	INT	ATT	YDS	AVG	LNG	TD
2016	10	10	155.77	188	298	63.1	2519	22	55	4	132	608	4.6	55	6

- Davey O'Brien Award Semifinalist
- Maxwell Award Watch List Manning Award Midseason Watch List
- Manning Award Star of the Week (9/26) Davey O'Brien Award "Great 8" performance
- (Week 8. Week 9)
- Ranks third in the ACC and eighth in the Power Five with a 155.8 passer rating.
 Ranks third in the ACC with 28 total offensive TDs and
- is tied for third with 22 TD passes. Ranks fourth in the Power Five with an 5.50 TD/INT ratio and ranks 10th with a 9.3 TD pct.
- His 22 TD passes are tied for the second-most in a single season in program history.
- Leads the team with 608 yards rushing.

 Tossed 118 consecutive passes without an INT the
- fifth-longest streak at Tech in the past 30 seasons.
- Threw for 316 yards on 32 of 45 passing and ran for 75
- yards with two rushing TDs vs Georgia Tech (11/12). Had a team-high 83 rushing yards with a seven-yard TD run and 192 yards on 15 of 27 passing at Duke
- Threw for a *career-high 403 yards* on 24 of 44
- passing with two TD passes at Pitt (10/27). His 403-passing yard performance was only the second 400-yard passing game by a VT QB in the
- Passed for 259 yards with two passing TDS and rushed for a *career-high 98 yards* vs. Miami (10/20).
- Threw for 307 yards on 20 of 33 passing and led the team with 61 rushing yards at Syracuse (10/15).

- Had an one-yard rushing TD on a season-high 21 attempts and went 7 for 17 with two passing TDs at North Carolina (10/8).
- Threw for 282 yards on 13 of 20 passing and led the team with 97 yards on the ground, including a *career*-
- long 55-yard TD run, vs. East Carolina (9/24). Went 16 for 28 for 253 yards and five TD passes to go along with 48 yards on the ground vs. Boston College (9/17).
- Tied the program's single-game record with five TD passes first set by Bryan Randall at Syracuse (11/9/02).
- Completed 20 of 28 passes for 214 yards and TD pass vs. Tennessee (9/10).
- Is the only QB in Tech history to throw for at least 200 yards in his four starts.
- Set a school record with four touchdown passes for a Tech QB in his first start vs. Liberty (9/3) and also had
- a team-high 46 rushing yards. Won the starting job after a three-way quarterback battle in training camp. Is the first junior college quarterback to start for the
- Hokies in the modern era.
- Played the last two seasons at Trinity Valley CC after beginning his career at the Air Force Academy.
- 2015 Southwest Junior College Football
- Conference MVP.
 - 2015 First Team SWJCFC.



	PASSING											RL	SHINO	ì	
SEASON	GP	GS	EFFIC.	COMP	ATT	PCT.	YDS	TD	LNG	INT	ATT	YDS	AVG	LNG	TD
2013	1	0	0.00	0	0	0.0	0	0	0	0	0	0	0.0	0	0
2014	4	0	80.93	1	3	33.3	17	0	17	0	14	72	5.1	24	0
2015	10	6	128.85	92	164	56.1	1155	11	61	7	88	224	2.5	22	3
2016	6	0	62.92	7	17	41.2	44	0	12	0	15	92	6.1	26	2
Career	21	6	121.98	100	184	54.3	1216	11	61	7	117	388	3.3	26	5

- Replaced an injured Jerod Evans in the second half and rushed seven times for 24 yards at Pitt (10/27).
- Saw reserve duty at North Carolina (10/8).
- Rushed for 68 yards on eight attempts vs. East Carolina (9/24)
- Ran the ball twice for 37 yards and had his fourth career rushing TD vs. Boston College (9/17).
- Completed five of nine passes for 31 yards vs. Liberty (9/3).
- Started six games after QB Michael Brewer's injury vs. Ohio State (9/7/15) and went 3-3.
- Set career-highs in attempts (35), completions (20), yards (281), rush attempts (19), rush yards (85) at ECU (9/26/15).
- Went 14 for 23 for 136 yards and a touchdown and ran 11 times for 26 yards at Miami (10/17/15).
- Went 14 for 28 for 158 yards with a career-high three TD passes and ran nine times for 44 yards vs. NC State (10/9/15)
- Went 15 for 23 for 230 yards and two TDs at Purdue (9/19/15). Ran 15 times for 24 yards and a five-yard



	PASSING											R	USHING	1	
SEASON	GP	GS	EFFIC.	COMP	ATT	PCT.	YDS	TD	LNG	INT	ATT	YDS	AVG	LNG	TD
2016	0	0	0	0	0	0	0	0	0	0	0	0	0	0	0

- Rated as a 4-star recruit by ESPN Football Recruiting and the 184th player in the 2016 ESPN Top 300.
- Also ranked as the No. 9 dual-threat quarterback and the No. 4 player in the state by ESPN.
- Rivals listed him No. 22 by position and No. 12 overall in the state.
- Father, Fred Jackson, has been a football coach for more than 40 years, including 23 seasons at Michigan.
- Fred was an all-conference quarterback at Jackson State after leading the conference in passing as a senior.
- Brother, Jeremy, was a wide receiver at Michigan from 2010-13.



			RUSHII	NG				RECEIVING				
SEASON	GP	GS	ATT	YDS	AVG	LONG	TD	NO	YDS	AVG	LONG	TD
2013	13	2	5	9	1.8	3	0	12	78	6.5	18	0
2014	13	6	32	140	4.4	17	0	20	230	11.5	26	1
2015	13	5	61	260	4.3	29	2	16	193	12.1	51	2
2016	10	8	42	138	3.3	9	0	13	192	14.8	52	3
CAREER	49	21	140	547	3.9	29	2	61	693	11.4	52	6

- Pro Football Focus Midseason All-American
- Dante Hall Award Watch List
- Herbie Nominee: Unsung Hero
- Wuerffel Trophy Preseason Watch List
- Reese's Senior Bowl Watch List
- Carried the ball eight times for 22 yards at Duke (11/5).
- Caught two passes for a career-best 72 yards and tossed his first career TD pass for a 13-yard score to FB Steven Peoples vs. Miami (10/20).
- Rushed eight times for 21 yards at Syracuse (10/15).
- Caught a TD pass for the third consecutive game, a 22-yard reception, at North Carolina (10/8).
- Caught a four yard TD pass vs. Boston College (9/17).
- Caught three passes for 47 yards and a seven yard TD catch vs. Tennessee (9/10).
- Rushed for 23 yards on seven carries in the season-opener vs. Liberty (9/3)
- Had a career-high 12 carries for 52 yards and two catches for 36 yards vs. North Carolina (11/21/15).
- Had eight carries for a career-best 57 yards vs. NC State (10/9/15).



			RUSHI	NG					R	ECEIVII	NG	
SEASON	GP	GS	ATT	YDS	AVG	LONG	TD	NO	YDS	AVG	LONG	TD
2015	13	7	200	1043	5.2	63	7	12	64	5.3	19	1
2016	10	6	123	566	4.6	69	4	9	81	9.0	22	2
CAREER 23 13 323 1609 5.0 69 1							11	21	145	6.9	22	3

- Maxwell Award Preseason Watch List
- Athlon Sports Preseason Third Team Offense
- Ranks 25th in program history with 1,570 career rushing yards.
- Turned in 72 yards rushing on 15 carries and a 14-yard TD run at Duke (11/5).
- Had a season-high 131 rushing yards on 18 carries vs. Miami (10/20).
- Led the team with 76 rushing yards on 17 carries and a rushing TD at North Carolina (10/8).
- Caught a 13-yard TD pass, his second receving TD of the season, vs. East Carolina (9/24).
- Posted a 15-yard TD reception and a seven-yard TD run vs. Boston College (9/17).
- Rushed for 127 yards, including a career-long 69-yard TD run, on 14 carries vs. Tennessee (9/10), his fourth career 100-yard rushing game.
- Had 13 carries for 39 yards vs. Liberty (9/3).
- Had 16 carries for 81 yards and two touchdowns in the Independence Bowl vs. Tulsa (12/26/15).
- Had 29 carries for a *career-high 142 yards* and two touchdowns and one catch for two yards vs. Duke
- Had a career-high 33 carries for 105 yards at Boston College (10/31/15).
- Had 11 carries for 96 yards and a touchdown and two catches for 16 yards vs. NC State (10/9/15).
- Started and had 16 carries for 99 yards and three catches for 16 yards and a touchdown at Miami



	RECEIVING											
SEASON	GP	GS	NO	YDS	AVG	LONG	TD					
2014	13	11	56	709	12.7	33	6					
2015	13	12	75	1164	15.5	75	11					
2016	10	10	58	795	13.7	47	7					
Career	36	33	189	2668	14.1	75	24					

- 2016 Preseason All-ACC
- Biletnikoff Award Preseason Watch List
 - Maxwell Award Preseason Watch List Herbie Nominee: Best Kent Secret
- Ranks third in the ACC with 79.5 receiving ypg and ranks fourth with seven TD catches.
- His 24 career TD catches are the most among active ACC players and are the most in VT history, surpassing the previous mark of 22 held by Antonio Freeman.
- Ranks second all-time in career receiving yards at Tech with 2 668
- Caught eight passes for 85 yards with a five-yard TD catch vs Georgia Tech (11/12).
 Passed Jarrett Boykin for first on the Hokies' all-time receptions list with 189.
- Racked up a team-high 62 yards receiving on four catches at Duke (11/5).
- Had 10 catches and 143 receiving yards, both season-highs, with a TD reception and a career-long 26-yard rush at Pitt (10/27).
 Caught eight passes for 83 yards and had a 12-yard TD
- catch at Syracuse (10/15). Caught four passes for 117 yards and a 24-yard TD catch vs. East Carolina (9/24).

- Caught four passes for 91 yards and two TD catches for eight and 30 yards vs. Boston College (9/17). Caught 11 passes for 117 yards in the win vs. Liberty

- Set a school record with 30 consecutive games with at least one reception (8/30/14-9/24/16)
- Had five straight games with a receiving TD (11/12/15-9/3/16), four straight 100-yard receiving games (11/21/15-9/3/16); both school records.
- Has eight career 100-yard receiving games. Set the school single-season record with 11 TD catches in 2015 (Andre Davis/Antonio Freeman, 9
- TD catches). Set the school record for catches in a season with 75
- (prev. Jarrett Boykin with 61 in 2011).
- First Virginia Tech player to have more than 1,000 receiving yards in a single season.

 Led the ACC in TD receptions (11), receiving yards and
- receiving yards per game in 2015. Set two *career-highs* and *program bowl game*
- records with 12 catches and 227 yards receiving in the Independence Bowl vs. Tulsa (12/26/15) Had a *career-best three TD catches* vs. NC State



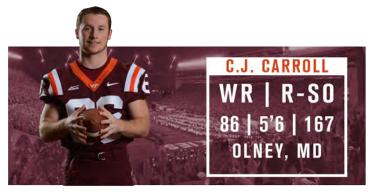
	RECEIVING											
SEASON	GP	GS	NO	YDS	AVG	LONG	TD					
2016	7	0	3	25	8.3	10	0					

- Caught three passes for 25 yards vs. East Carolina (9/24).
- Made his Tech debut in the season-opening victory over Liberty (9/3).
- Did not see playing time last season after redshirting as a true freshman.
- A first-team 6A all-state selection by VirginiaPreps at wide receiver.
- A 2013 American Family Insurance First-Team All-USA Virginia Football selection.
- Led South Hampton Roads' public school players in receiving during the regular season and finished with 65 catches for 1,102 yards and 18 touchdowns .



	RECEIVING											
SEASON	GP	GS	NO	YDS	AVG	LONG	TD					
2014	13	9	40	498	12.5	36	3					
2015	13	10	49	582	11.9	60	2					
2016	10	10	46	633	13.8	55	2					
Career	36	29	135	1713	12.7	60	7					

- Ranks fourth in the program's record book with 135 receptions and ranks 11th with 1,713 receiving
- Racked up a career-high 10 catches for 82 yards vs. Georgia Tech (11/12).
- Tallied three catches for 37 yards at Duke (11/5).
- Caught six passes for a career-high 109 yards and had a team-high 43 rushing yards at Pitt (10/27).
- Had seven catches for 64 yards vs. Miami (10/20).
- Had three catches for 83 yards at Syracuse (10/15).
- Had 42 all-purpose yards and recorded a tackle on special teams at North Carolina (10/8).
- Caught a 55-yard TD, blocked a punt and was credited with a half sack on a fake punt attempt vs. East Carolina (9/24).
- Had two receptions for 53 yards vs. Boston College (9/17).
- Matched his career-high with seven receptions for 77 yards vs. Tennessee (9/10).
- Caught five passes for 53 yards with a 23-yard TD in the season-opener vs. Liberty (9/3).
- His 122 career receptions are tied for fifth in the school's record book.
- Ranked second on the team in receptions and receiving yards in 2015.



RECEIVING											
SEASON	GP	GS	NO	YDS	AVG	LONG	TD				
2015	2	0	0	0	0	0	0				
2016	10	0	14	173	12.4	29	0				
Career	12	0	14	173	12.4	29	0				

- Set career-highs with five catches and 65 receiving yards vs. Georgia Tech (11/12).
- Racked up 27 receiving yards on three catches at Duke (11/5).
- Had two catches and 33 receiving yards at Syracuse (10/15).
- Had 39 yards receiving including a 27-yard reception vs. Boston College (9/17).
- Rushed for 24 yards on two attempts and collected his first career catches vs. Liberty (9/3).
- Appeared in games vs. Furman (9/12/15) and at Purdue (9/19/15).
- Redshirted and worked on the scout team as a freshman.



	RECEIVING												
SEASON	GP	GS	NO	YDS	AVG	LONG	TD						
2014	13	10	45	526	11.7	50	7						
2015	13	13	40	530	13.3	46	6						
2016	10	10	36	514	14.3	36	5						
Career	36	33	121	1570	13.0	50	18						

- Mackey Award Semifinalist
- Mackey Award Midseason Tight End of the Week Honorable Mention (11/2)
- Mackey Award Midseason Watch List
- Mackey Award Preseason Watch List
- Athlon Sports Preseason Second Team Offense
- 2014 Freshman All-American (USA Today)
- Caught two passes for 24 yards at Duke (11/5).
- Ranks seventh in program history with 121 receptions, ranks 12th with 1,570 receiving yards and is tied for third with 18-career TD catches.
- Has started in 25 consecutive games, the longest active streak on the offense.
- Had six receptions and a career-high 145 receiving yards at Pitt (10/27).
- Caught a career-high seven passes for 66 yards and had two TD grabs vs. Miami (10/20).
- Had 79 receiving yards on five catches and had a 10-yard TD reception at Syracuse (10/15).
- Caught a game-long 28 yard pass at North Carolina (10/8).
- Caught two passes for 47 yards vs. East Carolina (9/24).
- Had four receptions for 48 yards vs. Boston College (9/17).
- Had three catches and four rushes for 22 yards vs. Tennessee (9/10), becoming the program's all-time tight end leader with 91 receptions.
- Registered his third career multi-TD receiving game with scoring grabs of 18 and 20 yards vs. Liberty (9/3).
- Set a career-high with three touchdown catches vs. Duke (10/24/15).



	RECEIVING											
SEASON	GP	GS	NO	YDS	AVG	LONG	TD					
2016	10	0	1	8	8.0	8	0					

- Forced a fumble and had two tackles wearing Frank Beamer's No. 25 on special teams at Pitt (10/27).
- Registered his first career reception for eight yards vs. East Carolina (9/24).
- Made his collegiate debut vs. Liberty (9/3).
- Rated as a 4-star recruit by ESPN and the 172nd player in the 2016 ESPN Top 300.
- Ranked the No. 9 player in the state of North Carolina and the No. 22 wide receiver in the country by ESPN.
- Rivals listed him No. 70 by position and No. 20 overall in the state.



	RECEIVING											
SEASON	GP	GS	NO	YDS	AVG	LONG	TD					
2016	10	1	5	43	8.6	13	3					

- Caught an 11-yard TD pass at Pitt (10/27).
- Hauled in an 11-yard reception vs. Miami (10/20).
- Caught a two-point conversion at Syracuse (10/15).
- Had a one-yard TD catch at North Carolina (10/8).
- Had one reception for 13 yards vs. East Carolina (9/24).
- Caught his first career pass, a seven-yard TD reception, vs. Boston College (9/17).
- Saw duty at TE in his first career game vs. Liberty (9/3).
- Redshirted as a true freshman.
- Ranked as the No. 11 tight end in the country and the No. 104 player in his state by ESPN Recruiting Nation.
- Ranked as the No. 53 tight end in the country by 247Sports.
- Listed as the No. 45 tight end in the country by Scout.
- Majoring in property management.



RECEIVING											
SEASON	GP	GS	NO	YDS	AVG	LONG	TD				
2015	1	0	0	0	0	0	0				
2016	6	0	0	0	0	0	0				
Career	7	0	0	0	0	0	0				

- Saw the field in Tech's victory vs. Liberty (9/3).
- Appeared in one game at East Carolina (9/26/15) and later redshirted.
- Signed with Virginia Tech in 2014, but spent a semester at Fork Union.
- Enrolled at Tech in January 2015.
- Rated the No. 7 Prep School Recruit in the country by the 247Sports Composite Rankings.
- Listed as the No. 1 prep tight end and the No. 3 prep player in Virginia by 247Sports.



				FIELD	GOALS						X-PTS	DOINTS
SEASON	GAMES	MDE-ATT	PCT	1-19	20-29	30-39	40-49	50+	LNG	BLKD	MDE-ATT	POINTS
2014	13	20-28	71.4	0-0	10-10	6-8	4-6	0-4	49	2	33-34	93
2015	13	23-30	76.7	0-0	2-2	8-9	13-16	0-3	48	0	41-42	110
2016	10	17-22	77.3	0-0	9-9	7-8	1-4	0-1	47	1	37-38	88
Career	36	60-80	75.0	0-0	21-21	21-25	18-26	0-8	49	3	111-114	291

- Lou Groza Award Preseason Watch List
 - 2015 Lou Groza Award Semifinalist
- Eight made FGs shy of tying Shayne Graham's school record of 68.
- Ranks fifth on the school's all-time scoring list with 291 career points.
- Set career-highs with six made FGs and 21 points, a program single-game record, at Pitt (10/27).
- His six made FGs at Pitt tied an ACC and program single game record.
- Went 3 for 4 on FGs, including a season-long 47 yarder, and 4 for 4 on PATs vs. Miami (10/20).
- Booted a 26 yard FG at Syracuse (10/15).
- Was 2 for 2 on FGs and 4 for 4 on extra points at North Carolina (10/8).
- Ranks sixth all-time at Tech with 246 career points
- Kicked a 20-field field goal and converted seven extra points, matching his career-high for the third time, vs. East Carolina (9/24).
- Went seven for seven on extra points vs. Boston College (9/17).
- Hit a 26-yard field goal and three PATs vs. Tennessee (9/10)
- Went two for three on field goals and four for four on extra points in the season-opening win vs. Liberty (9/3).
- Went two of two on field goals and a career-best seven-of-seven on extra points in the Independence Bowl vs. Tulsa (12/16/15).



			RUSHI	NG					R	ECEIVII	VG	
SEASON	GP	GS	ATT	YDS	AVG	LONG	TD	NO	YDS	AVG	LONG	TD
2014	9	8	124	475	3.8	42	4	4	18	4.5	14	0
2016	8	0	51	216	4.2	19	2	1	2	2.0	2	0
CAREER	17	8	175	691	3.9	42	6	5	20	4.0	14	0

- Had a two-yard TD run at Pitt (10/27).
- Carried the ball six times for 28 yards vs. Miami (10/20).
- Rushed five times for 23 yards at Syracuse (10/15).
- Had 10 carries for 30 yards at North Carolina (10/8).
- Registered a six-yard TD run, his first since 2014, vs. East Carolina (9/24).
- Had 15 carries for 81 yards in his first appearance of the season vs. Boston College (9/17).
- Sat out 2015 as a redshirt.
- Rushed for a career-best 119 yards on 14 carries vs. Western Michigan (9/27/14).



				PUI	NTING				
SEASON	GAMES	NO.	YDS	AVG	LONG	TB	FC	I-20	50+
2016	10	48	1,878	39.1	61	2	23	21	8

- Placed three punts inside the 20 at Pitt (10/27).
- Averaged a season-best 47.6 yards per punt, booted a career-long 61 yard punt and placed four balls inside the 20 vs. Miami (10/20).
- Averaged 41.6 yards per punt and placed two punt inside the 20 yard line at Syracuse (10/15).
- Had a career-long 58-yard punt with one touchback at North Carolina (10/8).
- Placed three punts inside the 20 vs. East Carolina (9/24).
- Punted four balls inside the 20-yard line vs. Boston College (9/17).
- Booted a 43-yard punt with two fair catches vs. No. 17 Tennessee (9/10).
- Averaged 39 yards per punt including a 52-yarder in his first game as a punter vs. Liberty (9/3).
- Did not see playing time last season.
- Joined the program as an invited walk-on.




SEASON	GP	GS
2015	12	0
2016	10	10
Career	22	10

- Made his 10th straight start at left tackle vs. Georgia Tech (11/12).
- Started at left tackle vs. Tennessee (9/10).
- Registered his first-career start at left tackle vs. Liberty (9/3).
- Appeared in 12 games as a freshman.
- His parents are originally from Suriname, a country in South America.
- Was a top-flight shot put competitor at Columbia High School.



	SEASON	GP	GS
I	2016	10	0

- Spent last season redshirting.
- A 2013 All-New Jersey second-team selection.
- A first-team all-state selection by the Star-Ledger following his senior season.
- A second-team all-state choice by MSG Varsity as a senior.
- Listed as the No. 27 prospect in New Jersey by Rivals coming out of high school.



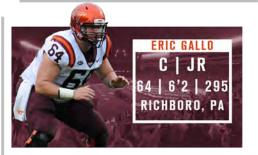
SEASON	GP	GS
2015	1	0
2016	10	2
Career	11	2

- Started at left guard vs. Tennessee (9/10).
- Registered his first career start at left guard vs. Liberty (9/3).
- Redshirted as a true freshman.
- Dressed for several games early on but sustained an injury in practice the week of the Georgia Tech game.
- Later underwent season-ending surgery on his left shoulder.
- Majoring in consumer studies.



SEASON	GP	GS
2014	13	6
2015	13	12
2016	10	8
Career	36	26

- Pro Football Focus National Guard of the Week
- Outland Trophy Preseason Watch List
- Athlon Sports ACC Preseassn Third Team Offense
- Started at left guard vs. Boston College (9/17).
- Played in all 13 games with 12 starts at left guard as a sophomore.



SEASON	GP	GS
2014	3	0
2015	13	13
2016	9	8
Career	25	21

- Rimington Trophy Preseason Watch List
- Started and played 13 games at center in 2015.
- Majoring in finance.



SEASON	GP	GS
2014	1	0
2015	4	1
2016	4	2
Career	9	3

- Appeared at guard in the win at Duke (11/5).
- Made his second consecutive start at center vs. Boston College (9/17).
- Started at center vs. Tennessee (9/10)
- Made first career start vs. NC State (10/9/15).
- Father, Eugene, was an All-American offensive lineman at Virginia Tech and an NFL player who now coaches in the NFL with the Philadelphia Eagles



SEASON	GP	GS
2013	5	0
2014	13	10
2015	13	13
2016	10	10
Career	41	33

- Has started in 23 consecutive games, tied for the secondlongest streak on the offense.
- Started and played in all 13 games at right guard in 2015.



SEASON	GP	GS
2014	1	0
2015	2	0
2016	7	0
Career	10	0

- Saw the field in the win vs. Liberty (9/3)
- Played in two games in 2015.



SEASON	GP	GS
2013	13	13
2014	9	9
2015	13	13
2016	10	10
Career	45	45

- Athlon Sports ACC Preseason Fourth Team Offense
- Has started all 10 games at right tackle this season.
- His 45 career starts are the most on the team.
- Has started in 23 consecutive games on the offensive line dating back to last season, tied for the second-longest streak on the offense.
- Started and played all 13 games at left tackle in 2015.



SEASON	GP	GS
2014	5	0
2015	12	0
2016	5	0
Career	22	0

- Played in 12 games last season.
- Appeared on special teams in six games.



		T/	CKL	ES.			SACKS	PAS	S DE	FENSE		PUN	T RETU	RNS	
SEASON	GP	GS	UA	Α	TTL	TFL-YDS	NO-YDS	INT	BU	PD	NO.	YDS	AVG	TD	LONG
2014	13	1	2	1	3	0.0-0	0.0-0	0	1	1	36	249	6.9	0	38
2015	13	6	16	8	24	0.5-1	0.0-0	2	5	7	31	241	7.8	1	67
2016	9	9	5	6	11	0.0-0	0.0-0	3	8	11	25	221	8.8	1	87
Career	35	16	23	15	38	0.5-1	0.0-0	5	14	19	92	711	7.7	2	87

- Midseason ESPN.com All-ACC
- DNP vs. Georgia Tech (11/12) due to an ankle injury.
- The only FBS player with 350 KO return yards, 175 punt return yards and multiple INTs.
- Leads the ACC with 25 punt returns and ranks second with 221 punt return yards.
- His 221 punt return yards ranks ninth in the FBS while his 460 KO return yards is tied for 35th.
- Ranks 14th in the FBS with 681 combined punt/KO return yards.
- Tied for third with 11 passes defended and tied fifth with three INTs in the ACC.
- Blocked a 30-yard FG attempt that was returned by CB Adonis Alexander for a 75-yard TD at Duke (11/5).
- Picked up a tackle and two pass breakups at Pitt (10/27).
- Had two tackles, a pass breakup and 90 KO return yards at Syracuse (10/15).
- Attempted the first two punts of his career to go along with an INT a career-best three pass breakups at North Carolina (10/8).
- Returned a punt 87 yards for a TD, a career-long the third-longest in program history, and had a pass breakup vs. East Carolina (9/24).
- Had two tackles vs. Boston College (9/17).
- Averaged 21.2 yards per kick on returns vs. Tennessee (9/10).
- Set a career-high with two interceptions and had three passes defended vs. Liberty (9/3).
- Set a career-high with 132 punt return yards in the Independence Bowl vs. Tulsa (12/21/15).
- Returned a *career-high* of *five punt returns* with four tackles in his start at Purdue (9/19/15).



		ī	ACKLES	3			SACKS	PAS	S DEFI	NSE
SEASON	GP	GS	UA	Α	TTL	TFL-YDS	NO-YDS	INT	BU	PD
2013	12	9	20	7	27	2.0-8	0.0-0	5	8	13
2014	3	3	5	1	6	0.0-0	0.0-0	0	5	5
2015	13	10	20	11	31	1.0-1	0.0-0	0	10	10
2016	10	10	23	9	32	3.0-13	0.0-0	0	8	8
Career	38	32	68	28	96	6.0-22	0.0-0	5	31	36

- Athlon Sports ACC Preseason Fourth Team Defense
- 2013 Third Team All-ACC
- Was in on a TFL vs. Georgia Tech (11/12).
- Had five tackles and a pass breakup at Duke (11/5).
- Matched his career-high of five tackles for a third time and had a TFL at Pitt (10/27).
- Had two tackles and forced a fumble vs. Miami (10/20).
- Tallied three tackles and two pass breakups at Syracuse (10/15).
- Had 0.5 TFL and forced a fumble at North Carolina (10/8).
- Tallied four tackles, a TFL and three pass breakups vs. Boston College (9/17).
- Had two tackles vs. Tennessee (9/10).
- Broke up two passes and had three tackles vs. Liberty (9/3).
- Collected two tackles, a pass breakup and pass defended vs. Ohio State (9/7/15).
- Made three tackles with a breakup and pass defended vs. Pittsburgh (10/3/15).
- Set career-highs with four pass breakups and four passes defended vs. NC State (10/9/15).



	2014 0 0 0 0 0 0								SS DI	EFENSE
SEASON	GP	GS	UA	Α	TTL	TFL-YDS	NO-YDS	INT	BU	PD
2014	0	0	0	0	0	0	0	0	0	0
2015	1	0	0	0	0	0	0	0	0	0
2016	9	0	1	2	3	0.0-0	0.0-0	0	0	0
Career	10	0	1	2	3	0.0-0	0.0-0	0	0	0

- Had a tackle on special teams at Pitt (10/27).
- Recorded two tackles, the first of his career, vs. Boston College (9/17).
- Saw first action of the season and a fielded a punt vs. Liberty (9/3)
- Appeared in one game last season, his collegiate debut, against Furman (9/12/15).
- Majoring in building construction and real estate.



		TAC	KLES				SACKS	PA	SS DEFE	NSE
SEASON	GP	GS	UA	Α	TTL	TFL-YDS	NO-YDS	INT	BU	PD
2016	0	0	0	0	0	0	0	0	0	0

- Rated as a three-star recruit by 247Sports, Scout and Rivals.
- Scout ranked him No. 2 by position in the state of New Jersey, while Rivals had him ranked the No. 21 overall athlete in the state and 247Sports has him No. 28.
- As a quarterback, threw for 1,569 yards and 13 touchdowns his senior season (to only six interceptions) and ran for 262 yards and four scores.
- On defense, had 16 tackles, five interceptions and four pass break-ups.



		T/	ACKLES				SACKS	PA	SS DEF	ENSE
SEASON	GP	GS	UA	Α	TTL	TFL-YDS	NO-YDS	INT	BU	PD
2013	12	2	8	14	22	0.0-0	0.0-0	0	0	0
2014	13	11	50	23	73	8.5-21	1.5-9	1	11	12
2015	13	13	65	42	107	3.0-10	1.0-8	1	8	9
2016	10	10	37	31	68	2.5-5	0.0-0	0	2	2
Career	48	36	160	110	270	14.0-36	2.5-17	2	21	23

- Bednarik Award Preseason Watch List
- Athlon Sports ACC Preseason Third Team Defense
- Reese's Senior Bowl Watch List
- Ranks third on the squad and ranks 21st in the ACC with 68 tackles.
- Tallied eight total tackles and 0.5 TFL at Duke (11/5).
- Had seven total tackles and a TFL at Pitt (10/27).
- Ranked second on the team with nine total tackles vs. Miami (10/20).
- Recorded seven total tackles at Syracuse (10/15).
- Had three total tackles and a TFL at North Carolina (10/8).
- Had a team-best 11 tackles and a pass defended vs. East Carolina (9/24).
- Forced the first fumble of his career vs. Boston College (9/17).
- Registered his eighth straight game of five tackles or more after tallying eight vs. Tennessee (9/10).
- Tied for the team-high with seven total tackles vs. Liberty (9/3).
- Registered a career-high of 13 tackles vs. Furman (9/12/15)
- Made six tackles with a career-high three passes defended at Boston College (10/31/15).



	013 13 0 5 3 8 0.0-0								S DEFE	NSE
SEASON	GP	GS	UA	Α	TTL	TFL-YDS	NO-YDS	INT	BU	PD
2013	13	0	5	3	8	0.0-0	0.0-0	0	1	1
2014	9	1	1	3	4	0.0-0	0.0-0	0	0	0
2015	11	0	5	3	8	0.0-0	0.0-0	0	0	0
2016	8	0	2	1	3	0.0-0	0.0-0	0	0	0
Career	41	1	13	10	23	0.0-0	0.0-0	0	1	1

- Returned two kicks for 40 yards at Duke (11/5).
- Returned a kick off 15 yards at Syracuse (10/15).
- Recovered a fumble on special teams vs. East Carolina (9/24).
- Had two tackles vs. Tennessee (9/10).
- Had two kickoff returns for 75 total yards including a 39-yard return in the Independence Bowl vs. Tulsa (12/26/15).
- Recorded a career-high five tackles vs. Furman (9/12/15).
- Returned a kickoff for a *career-long 82 yards* with two additional returns at Purdue (9/19/15).
- Had three kickoff returns for 58 yards with a long of 24 at Miami (10/17/15).
- Had a 41-yard kickoff return at Virginia (11/28/15).



		TAC	KLES				SACKS	PAS	S DEF	ENSE
SEASON	GP	GS	UA	Α	TTL	TFL-YDS	NO-YDS	INT	BU	PD
2015	13	8	16	18	34	1.5-2	0.0-0	0	7	7
2016	9	9	34	27	61	1.5-3	0.0-0	3	3	6
Career	23	17	50	45	95	3.0-5	0.0-0	3	10	13

- ACC Defensive Back of the Week (10/24).
- Tied for fifth in the ACC with three INTs.
- Led the team with a career-high 14 total tackles at Duke (11/5).
- Led the team with 10 tackles to go along with a TFL and PB at Pitt (10/27).
- Had an INT and seven tackles vs. Miami (10/20).
- Had two tackles and his second INT of the season at Syracuse (10/15).
- Tallied four tackles, a pass breakup and recovered a fumble at East Carolina (10/8).
- Ranks third on the team with 24 tackles (11 solo).
- Posted eight tackles and 0.5 TFL vs. East Carolina (9/24).
- Had four tackles vs. Boston College (9/17).
- Racked up seven tackles with a pass breakup vs. Tennessee (9/10).
- Tallied his first career interception and had five tackles vs. Liberty (9/3).



		1	TACKLES	3			SACKS	PAS	SS DEF	ENSE
SEASON	GP	GS	UA	Α	TTL	TFL-YDS	NO-YDS	INT	BU	PD
2014	12	0	2	2	4	0.0-0	0.0-0	0	0	0
2015	6	0	1	0	1	0.0-0	0.0-0	0	0	0
2016	8	0	0	2	2	0.0-0	0.0-0	0	0	0
Career	26	0	3	4	7	0.0-0	0.0-0	0	0	0

- Assisted on a tackle vs. Tennessee (9/10)
- Recorded a tackle vs. NC State (10/9/15).
- Father, Myron, played football at Vrginia Tech.
- Cousin of former Hokie player Tyrel Wilson.
- Majoring in residential environments and design.



		1	TACKLE	S			SACKS		PASS	DEFEN	SE
SEASON	GP	GS	UA	Α	TTL	TFL-YDS	NO-YDS	INT	BU	PD	QBH
2013	11	0	1	2	3	0.0-0	0.0-0	0	0	0	0
2014	13	13	26	27	53	14.5-83	9.5-72	0	1	1	19
2015	13	13	18	21	39	9.5-38	4.5-18	0	3	3	6
2016	9	9	12	11	23	5.5-29	4.5-28	0	2	2	8
Career	46	35	57	61	118	29.5-150	18.5-118	0	6	6	33

- Nagurski Trophy Preseason Watch List
- Athlon Sports Preseason Second Team Defense
- Reese's Senior Bowl Watch List
- ACC Defensive Player of the Week (9/26).
- Had two tackles and a QB hurry vs. Georgia Tech (11/12).
- Tied for the team lead with 4.5 sacks.
- Did not play due to injury vs. Miami (10/20).
- Tallied a pass breakup at North Carolina (10/8).
- Had 2.0 sacks, five total tackles and two QB hurries vs. East Carolina (9/24).
- Posted three tackles, a TFL and two QB hurries vs. Boston College (9/17).
- Had 1.5 sacks and a broke up a pass vs. Tennessee (9/10).
- Turned in four tackles, a QB hurry and a sack vs. Liberty (9/3).
- Had two tackles and a sack in the Independence Bowl vs. Tulsa (12/26/15).
- Posted a career-high nine tackles with 2.5 tackles for loss, 1.5 sacks and one pass defended vs. NC State (10/9/15).
- Tallied a *career-high three sacks* vs. North Carolina (10/4/14).
- Career-high 3.5 tackles for loss came vs. East Carolina (9/13/14)



			TACKLES	3			SACKS	I	PASS	DEFE	NSE
SEASON	GP	GS	UA	Α	TTL	TFL-YDS	NO-YDS	INT	BU	PD	QBH
2014	0	0	0	0	0	0	0	0	0	0	0
2015	12	1	4	8	12	2.5-9	1.0-5	0	0	0	0
2016	10	10	18	21	39	7.0-23	2.0-16	0	0	0	3
Career	22	11	22	29	51	9.5-32	3.0-21	0	0	0	3

- Had a career-high 10 tackles vs. Georgia Tech (11/12).
- Racked up four tackles and 0.5 TFL at Pitt (10/27).
- Had a career-high 2.5 TFL and 2.0 sacks vs. Miami (10/20).
- Tallied six total tackles, 1.5 TFL and blocked a FG attempt at Syracuse (10/15).
- Posted 2.0 TFL at North Carolina (10/8).
- Had two tackles and 0.5 TFL vs. Boston College (9/17).
- Recorded four tackles and two QB hurries vs. Liberty (9/3).
- His older brother, Anthony, was a starting center for Virginia's football team



			TACKLES	S			SACKS		PASS	DEFEN	ISE
SEASON	GP	GS	UA	Α	TTL	TFL-YDS	NO-YDS	INT	BU	PD	QBH
2016	10	1	10	16	26	4.5-16	1.5-9	0	0	0	3

- Had 0.5 TFL vs. Georgia Tech (11/12).
- Racked up a *career-best six total tackles* at Duke (11/5).
- Registered 1.5 sacks in his first career start vs. Miami (10/20).
- Had four total tackles at Syracuse (10/15).
- Set a *career-high* with 2.0 TFL vs. East Carolina (9/24).
- Had two tackles and 0.5 TFL, the first of his career, vs. Boston College (9/17).
- Posted two tackles and a QB hurry in his Tech debut vs. Liberty (9/3).
- Spent last season redshirting.
- Listed as the No. 21 weakside defensive end in the nation and the No. 17 prospect in the state by Rivals
- Ranked as the No. 231 prospect in the country, the No. 4 weakside defensive end in the country and the No. 12 player in his state by 247Sports.
- Was listed as the No. 46 defensive end in the country and the No. 8 defensive end in the East by Scout.
- Ranked as the No. 30 defensive end in the country, the No. 39 player in his region and the No. 13
 player in the state by ESPN Recruiting Nation.



			TACKLE	S			SACKS		PASS [EFEN	SE
SEASON GP GS UA A TTL TFL-YDS							NO-YDS	INT	BU	PD	QBH
2014	13	0	3	2	5	0.0-0	0.0-0	0	0	0	0
2015	11	0	0	4	4	0.0-0	0.0-0	0	0	0	0
2016	8	0	2	1	3	1.5-7	0.5-4	0	0	0	0
Career	32	0	5	7	12	1.5-7	0.5-4	0	0	0	0

- Assisted on his first-career sack at Duke (11/5).
- Recorded his first-career TFL vs. East Carolina (9/24).
- Appeared in 11 games as a redshirt sophomore.
- Recorded first tackle of the season vs. Furman (9/12/15).
- Tied a career high two tackles vs. NC State (10/9/15).
- Made one tackle vs. Duke (10/24/15).



			TACKLE		SACKS	PAS	SS DEI	FENSE		
SEASON	GP	GS	UA	Α	TTL	TFL-YDS	NO-YDS	INT	BU	PD
2015	13	2	20	10	30	4.0-17	0.0-0	0	1	1
2016	10	10	25	20	45	3.5-11	0.0-0	2	5	7
Career	23	12	45	30	75	7.5-28	0.0-0	2	6	8

- Racked up five total tackles vs. Georgia Tech (11/12).
- Had seven tackles, two PBs and a QB hurry at Duke (11/5).
- Tallied six tackles, a TFL and an INT at Pitt (10/27).
- Ranked second on the team with nine total tackles and has a pass breakup at Syracuse (10/15).
- Posted three total tackles vs. Miami (10/20).
- Tallied two tackles and a TFL at North Carolina (10/8).
- Had three total tackles and a QB hurry vs. East Carolina (9/24).
- Turned in four tackles and 0.5 TFL vs. Boston College (9/17)
- Had a TFL and his first career interception vs. Tennessee (9/10).
- Matched the team-lead with two pass breakups vs. Liberty (9/3).
- Had two tackles and recovered a fumble in his collegiate debut vs. Ohio State (9/7/15),
- Collected four tackles with 1.0 tackle for loss and one fumble recovery at East Carolina (9/26/15).
- Had a career-best 2.0 tackles for loss vs. NC State (10/9/15).
- Broke up and defended one pass each with two tackles at Miami (10/17/15).
- Had eight tackles and a TFL vs. Duke (10/24/15).
- Made a career-high nine tackles in the Independence Bowl vs. Tulsa (12/26/15).



		T/	CKLES	3			SACKS	PAS	S DEFI	ENSE
SEASON	GP	GS	UA	Α	TTL	TFL-YDS	NO-YDS	INT	BU	PD
2014	6	0	1	2	3	0.0-0	0.0-0	0	0	0
2015	13	5	16	13	29	0.5-1	0.0-0	0	2	2
2016	10	1	4	8	12	2.0-6	0.5-1	0	2	2
Career	29	6	21	23	44	2.5-7	0.5-1	0	4	4

- Had three tackles, 0.5 TFL, a PBU and a fumble recovery in his first start of the season vs. Georgia Tech (11/12).
- Had a pass breakup at Pitt (10/27).
- Posted 0.5 sacks, 1.5 TFL and four total tackles vs. East Carolina (9/24).
- Had two tackles vs. Tennessee (9/10).
- Credited with an assisted tackle vs. Liberty (9/3).
- Started and had seven tackles in the Independence Bowl vs. Tulsa (12/26/15).
- Recovered a fumble against Ohio State (9/7/15).
- Tallied three tackles in his first collegiate start at Boston College (10/31/15).
- Collected four tackles and a pass defended after starting at Georgia Tech (11/12/15).
- Recorded a career-high eight tackles and one fumble recovery vs. North Carolina (11/21/15).
- Was in on his first-career tackle for loss at Virginia (11/28/15).



		1	TACKLI	ES			SACKS	PAS	S DEFE	NSE
SEASON	GP	GS	UA	Α	TTL	TFL-YDS	NO-YDS	INT	BU	PD
2014	12	4	27	27	54	4.0-11	2.0-8	0	0	0
2015	11	11	41	32	73	11.5-49	4.0-39	1	3	4
2016	10	10	40	45	85	5.0-18	2.0-11	1	4	5
Career	33	25	108	104	212	20.5-78	8.0-58	2	7	9

- Pro Football Focus National Team of the Week (10/11).
- Leads the team and ranks 12th in the ACC with 85 total tackles (40 solo).
- Led the team with 14 tackles and had a sack vs. Georgia Tech (11/12).
- Racked up eight tackles and 0.5 TFL at Duke (11/5).
- Registered four tackles, 0.5 TFL and a forced fumble at Pitt (10/27).
- Had two tackles and tied his career-high with two pass breakups vs. Miami (10/20).
 Tallied eight tackles and a pass breakup at Syracuse (10/15).
- Had a team-high 12 tackles, 1.5 TFL, 0.5 sacks and an INT at North Carolina (10/8).
- Racked up eight tackles and a half sack vs. East Carolina (9/24).
- Posted seven tackles and his fourth-career fumble recovery vs. Boston College (9/17). Had a *career-high 15 tackles* with a TFL vs. Tennessee (9/10).
- Has posted seven or more tackles in eight-consecutive games.
- Shared the team-high with seven tackles vs. Liberty (9/3).
- Had a season-high of 12 tackles, *tying a career-high 2.5 tackles for loss* at Georgia Tech (11/12/15).
- Career-high two sacks came at Wake Forest (11/22/14).




		TAC	KLES				SACKS	PAS	S DEFE	NSE
SEASON	GP	GS	UA	Α	TTL	TFL-YDS	NO-YDS	INT	BU	PD
2014	2	0	1	1	2	0.0-0	0.0-0	0	0	0
2015	4	2	7	6	13	3.5-11	1.0-8	1	0	1
2016	10	0	2	3	5	0.0-0	0.0-0	0	0	0
Career	16	2	10	10	20	3.5-11	1.0-8	1	0	1

- Picked up a tackle vs. Georgia Tech (11/12).
- Was in on two tackles vs. Tennessee (9/10).
- Posted two tackles vs. Liberty (9/3).
- Collected two tackles vs. Furman (9/12/15).
- Made one tackle, defended one pass and recorded his first-career interception at Purdue (9/19/15).
- Set career-highs with 10 tackles and 3.5 tackles for loss at East Carolina (9/26/15).



		TAC	CKLES				SACKS	PAS	S DEFE	NSE
SEASON	GP	GS	UA	Α	TTL	TFL-YDS	NO-YDS	INT	BU	PD
2015	13	2	6	5	11	2.5-7	0.0-0	0	0	0
2016	10	10	41	38	79	15.0-55	4.5-27	0	1	1
Career	23	12	47	43	90	17.5-62	4.5-27	0	1	1

- ACC Linebacker of the Week (10/24)
- Ranks second on the team and tied for fourth in the ACC with 15.0 TFLs.
- Ranks second on the team and 13th in the conference with 79 total tackles.
- Registered two TFL, 12 tackles and forced a fumble vs. Georgia Tech (11/12).
- Had 10 tackles and a sack at Duke (11/5).
- Collected three tackles and a TFL at Pitt (10/27).
- Had a team-high 10 total tackles with two TFLs and one sack vs. Miami (10/20).
- Led the team and set a career-high with 16 total tackles with 1.5 TFL at Syracuse (10/15).
- Posted seven tackles, 1.5 TFL, a sack and a pass breakup at North Carolina (10/8).
- Had nine tackles and a career-high 1.5 sacks vs. East Carolina (9/24).
- Had seven tackles and *matched his career-high* with *2.5 TFL* vs. Boston College (9/17).
- Recorded two tackles and 0.5 tackles for loss vs. Tennessee (9/10).
- Recovered a fumble, had three tackles and a TFL vs. Liberty (9/3).
- Collegiate debut came vs. Ohio State (9/7/15).
- Had five tackles and 2.5 tackles for loss in the Independence Bowl vs. Tulsa (12/26/15).
- Recorded first collegiate tackle at Purdue (9/19/15).
- Made first collegiate start at Georgia Tech (11/12/15).



		T	ACKLES				SACKS	I	PASS	DEFE	NSE
SEASON	GP	GS	UA	Α	TTL	TFL-YDS	NO-YDS	INT	BU	PD	QBH
2013	13	0	4	4	8	0.0-0	0.0-0	0	0	0	4
2014	12	2	1	6	7	1.0-1	0.5-1	0	0	0	2
2015	13	5	16	12	28	8.0-31	3.0-22	0	0	0	1
2016	10	10	32	14	46	16.0-60	4.5-25	0	0	0	4
Career	48	17	53	36	89	25.0-92	8.0-48	0	0	0	11

- Pro Football Focus ACC Team of the Week (week 10)
- ACC Defensive Lineman of the Week (10/24)
- Tied for second in the ACC and ranks fifth among Power Five players with 16.0 TFL.
- Set a career-high with 10 tackles and had 3.0 TFL vs. Georgia Tech (11/12).
- Collected nine tackles, with 3.5 TFL and 0.5 sacks at Duke (11/5).
- Set career-highs with 4.5 TFLs and 2.5 sacks vs. Miami (10/20).
- Had five tackles, 2.0 TFL and a sack at Syracuse (10/15).
- Racked up three tackles, a half sack and a nine-yard fumble recovery at North Carolina (10/8).
- Posted a TFL vs. East Carolina (9/24).
- Had two tackles, including a TFL, vs. Boston College (9/17).
- Had three total tackles and 0.5 TFL vs. Tennessee (9/10).
- Had five total tackles vs. Liberty (9/3).



ı			TAC	CKLES				SACKS	PAS	S DEFE	NSE
	SEASON	GP	GS	UA	Α	TTL	TFL-YDS	NO-YDS	INT	BU	PD
	2015	12	8	37	18	55	0.5-1	0.0-0	4	6	10
	2016	9	1	14	8	22	1.0-1	0.0-0	1	4	5
	Career	21	9	51	26	77	1.5-2	0.0-0	5	10	15

- Had a tackle and a PBU in his first start of the season vs. Georgia Tech (11/12).
- Returned a blocked FG for a 75-yard TD to go along with three tackles and a PB at Duke (11/5).
- Had four tackles, including three solo stops, at Pitt (10/27).
- Tallied three total tackles, a pass defended and recovered a blocked FG vs. East Carolina (9/24).
- Had four tackles, two passes defended and his first interception of the season vs. Boston College (9/17)
- Posted two tackles in his first appearance of the season vs. Tennessee (9/10).
- Had a *career-high nine tackles* including 0.5 TFL vs. Duke (10/24/15).
- Picked off a pass and tallied a career-high three passes defended vs. Virginia (11/28/15).



		T	ACKLES				SACKS		PASS	DEFE	ISE
SEASON	SEASON GP GS UA A TTL TFL-YDS									PD	QBH
2014	11	0	1	8	9	1.0-5	0.0-0	0	0	0	0
2015	0	0	0	0	0	0	0	0	0	0	0
2016	10	3	10	14	24	5.5-23	1.5-14	0	4	4	2
Career	areer 21 3 11 22 33 6.5-28								4	4	2

- Pro Football Focus ACC Team of the Week (week 10)
- Registered four tackles vs. Georgia Tech (11/12).
- Had two tackles and a sack at Duke (11/5).
- Had three tackles, a TFL and a pass breakup at Pitt (10/27).
- Tallied three tackles and 0.5 sacks in his first career start vs. Miami (10/20).
- Had a career-high four tackles and a pass breakup at Syracuse (10/15).
- Posted three tackles and had a personal-best 2.5 TFL vs. East Carolina (9/24).
- Had three tackles, 0.5 TFL and his first-career pass breakup vs. Boston College (9/17).
- Tallied his first tackle of the season vs. Tennessee (9/10).
- Appeared in the season-opener vs. Liberty (9/3) and registered a QB hurry.
- Redshirted last season
- Played in 11 games as a true freshman.



		TA	CKLES				SACKS	F	PASS	DEFE	NSE
SEASON	GP	GS	UA	Α	TTL	TFL-YDS	NO-YDS	INT	BU	PD	QBH
2013	13	0	7	7	14	7.0-23	2.0-9	0	0	0	4
2014	13	10	15	19	34	9.5-46	4.5-31	0	0	0	10
2015	13	0	5	3	8	1.5-2	0.0-0	0	1	1	0
2016	8	7	6	4	10	2.0-4	0.5-1	0	1	1	1
Career	47	17	33	33	66	20.0-75	7.0-41	0	2	2	15

- Saw time at DT and on special teams vs. Georgia Tech (11/12).
- Did not play due to an ankle injury vs. Miami (10/20), at Pitt (10/27), at Duke (11/5).
- Had 0.5 TFL and a pass breakup at North Carolina (10/8).
- Had two tackles, including a TFL, vs. East Carolina (9/24).
- Tallied two tackles, vs. Boston College (9/17).
- Had a half sack and four total tackles vs. Tennessee (9/10).
- Collected three total tackles, including two solo stops, vs. Liberty (9/3).
- Logged one pass breakup and defended a pass vs. Furman (9/12/15).
- Recorded a season-high three tackles with 1.0 tackle for loss at Georgia Tech (11/12/15).
- Registered a career-high two sacks at Wake Forest (11/22/14).
- Last matched his career-high of five tackles vs. Virginia (11/28/15)



			TACKLI	ES			SACKS	F	PASS	DEFEN	ISE
SEASON	GP	GS	UA	Α	TTL	TFL-YDS	NO-YDS	INT	BU	PD	QBH
2016	10	0	4	9	13	3.5-7	0.0-0	0	0	0	1

- Collected two tackles and 0.5 TFL vs. Georgia Tech (11/12).
- Had two tackles and 0.5 TFL vs. Miami (10/20).
- Tallied two tackles, 0.5 TFL and a QB hurry at North Carolina (10/8).
- Had two tackles, 0.5 TFL and blocked a 26-yard FG attempt vs. East Carolina (9/24).
- Registered his first-career TFL and finished with 1.5 vs. Tennessee (9/10).
- Made his Tech debut vs. Liberty (9/3).
- Spent last season redshirting.
- Now weighs 328 pounds after dropping a significant amount of weight in the offseason.
- Ranked as the No. 19 overall player in the country, the No. 4 defensive tackle in the country, the No. 2 player in his region and the No. 2 player in the state by ESPN Recruiting Nation.
- Rated as the No. 39 overall player in the country by PrepStar.
- Listed as the No. 174 player nationally, the No. 17 defensive tackle in the country and the No. 10 prospect in Virginia by Rivals.



LANE STADIUM • BLACKSBURG, VA. • SEPT. 3, 2016 • ATT: 62,234

Virginia Tech quarterback Jerod Evans threw for 221 yards and four touchdowns to lead the Hokies to a 36-13 season-opening victory over Liberty on Saturday, handing head coach Justin Fuente his first victory.

Fuente, who spent the previous four seasons at Memphis, took over in January for Frank Beamer, who retired after 29 years as Tech's head coach.

Evans, a junior-college transfer from Texas who enrolled this past January, completed 20 of 32 passes. The Hokies trailed 13-10 in the second quarter before Evans threw touchdown passes to Isaiah Ford and Bucky Hodges on the Hokies' last two possessions of the first half.

Ford caught 11 passes for 117 yards and Hodges caught two touchdown passes. Joey Slye hit two field goals of 34 yards.

Liberty amassed just 160 yards of offense, scoring all of its points off of Tech turnovers. The Hokies lost four fumbles - their only blemishes on the day. **BIGGEST PLAYS**

- Tech trailed 13-10 in the second guarter and faced a fourth-and-1 from the Liberty 43. Fuente elected to go for it and Evans went 37 yards on a keeper to the Liberty 6. Two plays later, Evans hit Ford for the go-ahead 5-yard touchdown pass.
- Evans and Hodges connected on a third-down conversion toward the end of the first half. Tech faced third-and-10 from the Liberty 41 and Evans hit Hodges for a 20-yard gain to the Liberty 21. Four plays later, Evans found Hodges for an 18-yard TD that gave the Hokies a 24-13 lead with 24 seconds left in the first half.
- Terrell Edmunds had an interception and He and Johnathan Galante tackled a Liberty punt returner in the end zone for a safety. On the ensuing possession, Evans found Hodges for a 20-yard touchdown play.

FUENTE ON HIS FIRST GAME

- "The atmosphere here is fantastic. It's what college football is all about. People at Virginia Tech take a lot of pride in the game-day atmosphere, and they should. It was incredible
- "My thought process coming into the game was how would our kids handle this? How do they respond when things don't go well. There were some times when things were kind of ugly looking, but I liked the way our kids dug in there and plowed away. The atmosphere was fantastic and I'm please with the way the kids responded to adversity.

IMPORTANT NOTES

- Fuente became the first Tech coach to win his debut since Jerry Claiborne opened his tenure with a victory over William & Mary in 1961.
- Ford's 117 yards receiving marked the fourth straight game in which he has recorded more than 100 yards receiving - a school record.
- Ford has caught at least two passes in 27 straight games, tying a school record for consecutive games with at least one reception (Ernest Wilford, 2002-03).
- Ford's touchdown reception marked the 18th of his career, tying him for second place on Tech's career touchdown receptions list with Jarrett Boykin (2008-11), Ricky Scales (1972-74) and André Davis (1998-2001).
- Greg Stroman's two interceptions gave him four for his career.

SCORING	1	2	3	4		F
Liberty	6	7	0	0	-	13
Virginia Tech	7	17	9	3	-	36
VT (10:50 - 1st) -	Phillips 2	23 pass f	rom Eva	ns (Sl	ye kid	ck)
LU (2:47 - 1st) -	Macon 2	run (Rol	bert kick	failed)	
VT (14:15 - 2nd) -	Slye 34	FG				
LU (12:40 - 2nd) -	Jalloh 71	fumble	return (R	obert	kick)	
VT (3:31 - 2nd) -	Ford 5 p	ass from	Evans (Slye k	ick)	
VT (:24 - 2nd) -	Hodges	18 pass	from Eva	ans (S	lye k	ick)
VT (12:50 - 3rd) -	Team sat	fety				
VT (10:10 - 3rd) -	Hodges	20 pass	from Eva	ans (S	lye k	ick)
VT (8:46 - 4th) -	Slye 34	FG				
TEAM STATS	VT		LU			
First downs	24		11			
Rushing yds.	48-206		35-90			
Passing yds.	252		70			
Return yds.	83		0			
Passes	25-41-0		9-27-3			
Punts-avg.	5-39.0		8-40.0			
Fumbles-lost	5-4		1-1			
Penalties-yds.	4-33		13-75			
Time of poss.	33:42		26:18			
INDIVIDUAL STATS						

Rushing - VT: Evans 5-46, McMillian 13-39, McClease 8-27, Carroll 2-24, Rogers 7-23, McKenzie 4-22, Phillips 5-14, Motley 1-5, Hodges 1-4, Murphy 1-3, Team 1 (-11); LU: Mosley 9-47, Macon 12-34, Masha 9-13, Hickson 3-9, Calvert 1-1, Team 1 (-14).

Passing - VT: Evans 20-32-0 221, Motley 5-9-0 31; LU: Masha 9-25-2 70, Calvert 0-2-1 0. Receiving - VT: Ford 11-117, Phillips 5-53, Hodges 3-42, McKenzie 2-11, Carroll 2-9, Murphy 1-12, Wilson 1-8; LU: Farrow 2-24, Parker 2-15, King 2-7, Shells 1-15, Couamin 1-6, Smith 1-3



VIRGINIA TECH

45

GAME TWO

17 TENNESSEE

BRISTOL MOTOR SPEEDWAY - BRISTOL, TENN. - SEPT. 10, 2016 - ATT: 156,990

Virginia Tech got off to a great start in its game against the No. 17 Tennessee Volunteers, but turnovers and penalties turned out to be its undoing, as the Hokies fell to the Volunteers 45-24 on Saturday night at Bristol Motor Speedway.

The long-anticipated event drew a crowd of 156,990 fans and broke college football's single-game attendance record, surpassing the 115,109 fans who witnessed Michigan and Notre Dame at Michigan Stadium in 2013.

Tennessee quarterback Josh Dobbs threw three touchdown passes and rushed for two more, as the Volunteers rallied from a 14-0 deficit to knock off the Hokies in the first regular-season meeting between the two teams since 1937.

Virginia Tech (1-1) jumped out to a 14-0 lead in the first quarter on a 7-yard touchdown pass from quarterback Jerod Evans to Sam Rogers and a 69-yard touchdown run by tailback Travon McMillian. But an Evans fumble led to a 5-yard touchdown pass from Dobbs to Jauan Jennings early in the second quarter and that started a Volunteers' string of 31 unanswered points.

Dobbs completed 10 of 19 for 91 yards, with three touchdowns and an interception. He also ran for 106 yards.

McMillian paced the Hokies with 127 yards rushing and the score. Evans completed 20 of 28 for 208 yards and a touchdown.

- Virginia Tech out-gained Tennessee (400-330), ran more plays (73-65) and had the time of possession advantage (31:44-28:16).
- Tech turned the ball over five times in the game and Tennessee scored 21 points off those turnovers. All five were fumbles. The Hokies have now lost nine fumbles
- The momentum of the game changed when a poor snap from center Kyle Chung threw off the timing of a handoff between Evans and C.J. Carroll early in the second quarter. Tennessee recovered at the Tech 5 and scored on the next play.
- The Hokies cut the Tennessee lead to 31-17 on a field goal by Joey Sive late in the third quarter, but three of their next four possessions ended in fumbles.
- The Hokies were penalized eight times for 101 yards.
- McMillian's touchdown run marked the longest run of his career. His 100-yard performance marked the fourth of his career.
- Shai McKenzie's 2-yard touchdown run in the fourth quarter marked the fourth of his career and his first since Sept. 27, 2014 against Western Michigan. **FUENTE QUOTES**

"Well, obviously (the turnovers) reared its head in huge ways the first two ball games. We've got to do a better job. We've obviously got to do a better job either teaching or understanding or emphasizing ball security. We're inadequate to say the least right now. We'll look at it and come up with a plan, but what we're doing, what we've done in the past, hasn't been an issue. Obviously, we need to change or modify it in order to give ourselves a chance."

"At times, we lacked discipline out there, which is very disappointing. That falls on me.".

SCORING		1	2	3	4		F
Virginia Tech		14	0	3	7	-	24
Tennessee		0	24	7	14	-	45
VT (4:32 - 1st)	-	Rogers 7	pass fro	om Evai	ns (Sly	e kicl	k)
VT (2:48 - 1st)	-	McMillian	69 run	(Slye ki	ck)		
UT (14:43 - 2nd)	-	Jennings 5	pass f	from Do	bbs (N	/ledle	y kick)
UT (9:42 - 2nd)	-	Malone 38	B pass t	from Do	bbs (N	/ledle	y kick)
UT (5:30 - 2nd)	-	Medley 34	FG				
UT (:39 - 2nd)	-	Dobbs 5 r	un (Me	dley kic	k)		
UT (7:04 - 3rd)	-	Kamara 23	3 pass	from Do	bbs (N	∕ ledle	y kick)
VT (3:41 - 3rd)	-	Slye 34 FG					
UT (6:45 - 4th)	-	Dobbs 27	run (M	edley k	ick)		
UT (6:32 - 4th)	-	Kelly 4 rur	(Medle	ey kick)			
VT (3:28 - 4th)	-	McKenzie	2 run (Slye kic	k)		
TEAM STATS		VT		UT			
First downs		21		16			
Rushing yds.		45-186	4	16-239			
Passing yds.		208		91			
Return yds.		104		16			
Passes		20-28-0	1	0-19-1			
Punts-avg.		5-34.4		6-42.5			
Fumbles-lost		5-5		2-0			
Penalties-yds.		8-95		6-60			
Time of poss.		31:44		28:16			

INDIVIDUAL STATS

Rushing — VT: McMillian 13-127, Hodges 4-22, McKenzie 5-21, Rogers 4-20, Evans 16-18, Carroll 1 (-1), Team 1 (-21); UT: Dobbs 14-106, Hurd 22-99, Fils-Aime 4-19, Kamara 3-9, Byrd 1-5, Kelly 1-4, Dowdy 1 (-3).

Passing - VT: Evans 20-28-0 208; UT: Dobbs 10-19-1 91.

Receiving — VT: Phillips 7-77, Ford 5-51, Rogers 3-47, Hodges 3-13, McKenzie 1-17, McMillian 1-3; UT: Kamara 3-25, Malone 2-46, Jennings 2-7, Croom 1-9, Smith 1-3, Hurd 1-1



LANE STADIUM • BLACKSBURG, VA. • SEPT. 17, 2016 • ATT: 60,054

Virginia Tech quarterback Jerod Evans tied a school record with five touchdowns passes and the Hokies' defense recorded the team's first shutout since 2012, as the Hokies blanked Boston College 49-0 on Saturday in Tech's ACC opener.

Tech moved to 2-1 overall on the season and 1-0 in the ACC. The win marked the second consecutive for the Hokies over BC (1-2, 0-2 ACC) and the seventh in the past nine meetings. The shutout marked the first by Tech since it beat Bowling Green 37-0 in 2012. It marked the Hokies' first shutout of an ACC foe since 2011 when they won 38-0 at Virginia. The shutout marked Tech's first ACC shutout at home since it won 17-0 over UVA in 2006.

Virginia Tech's defense put forth a dominating effort, holding the Eagles to 124 yards. The Hokies forced a three-and-out on 10 BC possessions.

Evans' five scoring tosses tied the mark held by former quarterback Bryan Randall, who threw five touchdown passes in Tech's 50-42 triple overtime loss at Syracuse in 2002. Offensively, the Hokies amassed 476 yards, including 223 on the ground. Marshawn Williams, playing in his first game since tearing his ACL in 2014, led the way with 81 yards.

Evans threw a 15-yard scoring pass to Travon McMillian on the Hokies' second possession to open the scoring and then added touchdown passes of 8 and 30 yards to Isaiah Ford. The latter came with 1:42 left in the first half and gave the Hokies a 21-0 lead, which they took into the locker room.

BIG PLAYS

- Greg Stroman's 29-yard punt return set up Ford's 30-yard touchdown reception. It
 marked Stroman's longest punt return of the season and the seventh of his career
 of 20 yards or more.
- Bucky Hodges hauled in two 17-yard receptions on the same possession in the second quarter and that led to the 8-yard touchdown pass to Ford.
- Evans' 36-yard pass to Cam Phillips on the Hokies' first possession of the second half led to the 7-yard touchdown pass from Evans to Cunningham.
- Leading 28-0 and facing a fourth-and-1 from the BC 20, Tech went for it and Evans gained 12 yards on a keeper leading to his TD pass to Sam Rogers for a 35-0 lead.
- Evans' 47-yard pass to Ford on Tech's final possession of the third quarter led to McMillian's 7-yard touchdown run and gave the Hokies a 42-0 lead.

FUENTE QUOTES

"I don't pay too much attention to (Evans') numbers. I pay more attention to the grade sheet in terms of our decisions on a play-by-play basis. He certainly made some good plays out there and missed a few. I will say this, the last three weeks, he has approached it with a great mindset. It is obviously important for him to play well. You can see that by his preparation. He is a good listener and tries to do what we ask him to do and sometimes he does it on a consistent basis."

"If we eliminate mistakes and stay healthy and do a great job of preparing and doing the things that good teams do, then we'll have that opportunity. My caution to our kids is that you have to do this every day. Do we have a chance to play well on Saturdays regardless of the opponent? Absolutely. That doesn't mean we'll win every game. But it's up to us to give ourselves that opportunity and we gave ourselves that opportunity this week, and in turn, we got some good results."

	٠.		• • •	_	٠.	١
0	^	0	DI	ы	c	
-	·	v	ĸι	IA	u	

0001111101			_	_			
Boston College		0	0	0	0	-	0
Virginia Tech		14	7	21	7	-	49
VT (9:17 - 1st)	-	McMillian 1	5 pas	s from E	vans (Slye	kick)
VT (1:15 - 1st)	-	Ford 8 pas	s from	Evans (Slye k	ick)	
VT (1:42 - 2nd)	-	Ford 30 pass from Evans (Slye kick)					
VT (11:42 - 3rd)	-	Cunningham 7 pass from Evans (Slye kick)					
VT (7:15 - 3rd)	-	Rogers 4 pass from Evans (Slye kick)					
VT (2:25 - 3rd)	-	McMillian 7	run (Slye kick	()		
VT (10:33 - 4th)	_	Motley 26	un (SI	vo kick)			

(10:33 - 4111)	- Wolley 26 ru	ii (Siye kick)
TEAM STATS	VT	LU
First downs	25	6
Rushing yds.	50-223	28-44
Passing yds.	253	80
Return yds.	105	46
Passes	16-27-1	9-29-1
Punts-avg.	6-36.7	13-41.3
Fumbles-lost	0-0	1-1
Penalties-yds.	7-55	12-93
Time of noss	35:15	24.45

INDIVIDUAL STATS

Rushing — VT: Williams 15-81, Evans 9-48, Motley 2-37, McMillian 12-36, Rogers 3-15, Reid 3-11, Click 2-1, Team 2 (-3), McKenzie 2 (-3); BC: Jones 5-17, Towles 5-17, Rouse 2-8, Wade 2-4, Hilliman 10-2, Walker 1-0, Willis 3 (-4).

Passing — VT: Evans 16-23-1 253, Motley 0-3-0 0, Click 0-1-0 0; BC: Towles 9-28-1 80, Wade 0-1-0 0.

Receiving — VT: Ford 4-91, Hodges 4-48, Phillips 2-53, Carroll 2-39, McMillian 2-11, Cunningham 1-7, Rogers 1-4; BC: Sweeney 2-30, Garrison 2-14, Smith 2-14, Walker 1-13, Callinan 1-5, Jones 1-4



GAME FOUR

EAST CAROLINA VIRGINIA TECH

LANE STADIUM • BLACKSBURG, VA. • SEPT. 24, 2016 • ATT: 63,712

Virginia Tech quarterback Jerod Evans threw three touchdown passes and ran for a score, and the Hokies made three big plays on special teams, as they scuttled the East Carolina Pirates 54-17 in a non-conference game Saturday afternoon.

The Hokies (3-1) scored on their final five possessions of the first half, including all four of their second-quarter possessions. They jumped out to a 38-0 halftime lead, overwhelming East Carolina (2-2) and snapping a two-game losing streak to the Piratea.

Evans completed 13 of 20 passes for a career-high 282 yards and rushed for a career-high 97 more. He entered the game having thrown an ACC-best 10 touchdown passes and has thrown just one interception on the season. He threw touchdown passes of 24 yards to Isaiah Ford, 13 yards to Travon McMillian and 45 yards to Cam Phillips.

Three of the big special teams plays came in the first half. Greg Stroman scored the Hokies' first touchdown on an 87-yard punt return in the first quarter, and a blocked field goal led to a touchdown pass from Evans to Ford. Phillips blocked a punt by East Carolina punter Worth Gregory in the second quarter, and the Hokies took advantage, scoring on a 13-yard pass from Evans to McMillian.

ECU quarterback Phillip Nelson had 362 yards passing and two touchdown tosses to Jimmy Williams. The Pirates had 443 yards of offense, but committed the three special teams mistakes, fumbled once and were sacked six times..

OF NOT

- Stroman's punt returned tied for the third-longest punt return in the modern era (post-1950) and the second career punt return for a touchdown.
- Stroman became just one of 10 Hokies since 1987 to score three or more touchdowns on defense or special teams in his career.
- Ford caught four passes for 117 yards and a TD. The touchdown reception marked the 21st of his career, leaving him one shy of Antonio Freeman's school record.
- Tech's two blocks marked the first time the Hokies had blocked two kicks in the same game since a win over Marshall on Sept. 21, 2013.
- The Hokies scored at least 49 points in back-to-back games for the first time since 1999 when they scored 58 against Rutgers and 62 against Syracuse.

FUENTE QUOTES

"I think our guys are learning how we want them to prepare. That doesn't guarantee that we'll jump out on everyone like that. I do think we have a good mindset and have a good plan. We've got intelligent players who can make adjustments when we need to. I see our team continuing to understand what we're shooting for, so to speak and how we want to play and how we want to prepare.'

"I think he's pretty good. He's been judicious with the ball and he's going to the right place most of the time. He had a couple of balls that I wish he had given us a little better chance to catch today, but he made some plays. He made a big play with his feet in the second half. He's been pretty efficient."

SCORING		1	2	3	4		F
East Carolina		0	0	14	3	-	17
Virginia Tech		14	24	9	7	-	54
VT (10:38 - 1st)	-	Stroman 8	7 punt	return (Slye ki	ck)	
VT (1:46 - 1st)	-	Williams 6 run (Slye kick)					
VT (10:31 - 2nd)	-	Ford 24 pass from Evans (Slye kick)					
VT (9:06 - 2nd)	-	McMillian 13 pass from Evans (Slye kick)					
VT (4:40 - 2nd)	-	Slye 20 FC	à				
VT (1:05 - 2nd)	_	Philline 13	nace f	rom Eva	ne (Sl	انا مر	~k)

VT (4:51 - 3rd) - Williams 75 pass from Nelson (Verity kick)
VT (4:51 - 3rd) - Team Safety

VT (4:31 - 3rd) - Team Sarety **VT (4:27 - 3rd)** - Evans 55 run (Slye kick)

ECU (3:17 - 3rd) - Williams 70 pass from Nelson (Verity kick)

VT (12:21 - 4th) - Motley 1 run (Slye kick) ECU (6:32 - 4th) - Verity 27 FG

ECU TEAM STATS First downs 18 16 Rushing yds. 45-167 35-81 Passing yds. 362 295 Return yds. 156 57 Passes 15-23-0 17-34-0 Punts-avg. 6-45.3 6-38.3 Fumbles-lost 0-0 1-1

4-28

30:03

Penalties-yds. Time of poss. INDIVIDUAL STATS

Rushing — VT: Evans 10-97, Rogers 9-29, Motley 5-26, McKenzie 4-11, McMillian 9-10, Williams 3-8, Ford 1-1, Team 4 (-15); ECU: Scott 14-69, Summers 10-34, Anderson 2-5, Team 1 (-1), Nelson 7 (-11), Gregory 1 (-15).

5-43

29:57

Passing — VT: Evans 13-20-0 282, Motley 2-2-0 13, Ford 0-1-0 0; ECU: Nelson 17-34-0 362. Receiving — VT: Ford 4-117, Bradshaw 3-25, Hodges 2-47, Phillips 1-55, Cunningham 1-13, McMillian 1-13, Rogers 1-12, Deablo 1-8, Wilson 1-5; ECU: Jones 10-115, Williams 3-179, Johnson 2-44, Bishop 1-14, Scott 1-10.

25 VIRGINIA TECH 34 17 NORTH CAROLINA 3

KENAN MEMORIAL STADIUM • CHAPEL HILL, N.C. • OCT. 8, 2016 • ATT: 33,000

Playing in a downpour courtesy of Hurricane Matthew, Jerod Evans threw two touchdown passes and rushed for a score, and Virginia Tech's defense forced four turnovers, as the No. 25 Hokies rolled to a 34-3 victory over No. 17 North Carolina on Saturday in an ACC game played at Kenan Stadium.

The win marked Tech's first as a ranked team since 2014 when the Hokies beat Duke in Durham, North Carolina. Tech moved to 4-1 overall on the season, 2-0 in the ACC, and the Hokies also moved to 6-1 against the Tar Heels in games in Chapel Hill since they joined the ACC for the 2004-05 season.

North Carolina had its nine-game home winning streak snapped and fell to 4-2, 2-1 ACC. The Tar Heels failed to score a touchdown in a game for the first time since a 13-0 loss to NC State in Raleigh, North Carolina in 2011.

The four North Carolina turnovers led to 20 Virginia Tech points, and a dropped snap by North Carolina punter Tom Sheldon also led to a Tech touchdown.

North Carolina's first two turnovers led to field goals by Hokies' kicker Joey Slye. Arguably the biggest play in the game came on the Tar Heels' first possession of the second half when quarterback Mitch Trubisky fumbled, and Tech's Woody Baron recovered. That turnover led to a 22-yard touchdown pass from Evans to Sam Rogers that gave the Hokies a 20-3 lead.

Trubisky, who came into the game leading the nation in completion percentage (76.0) and ninth in passing yards per game (342.2), completed just 13 of 33 for 58 yards, with two interceptions.

Evans completed 7 of 17 for 75 yards. He also rushed for 49 yards on a careerhigh 21 carries. Tailback Travon McMillian rushed for 76 yards, as the Hokies amassed 189 of their 264 total yards on the ground.

BIG PLAYS

- Andrew Motuapuaka's second career INT led to the Hokies' final TD, which came on a 4-vard run by McMillian, his third of the season and the 10th of his career.
- Sheldon dropped a snap early in the third quarter, and Tech's Cam Phillips tackled him at the UNC 4. Tech later went for it on fourth down, and Evans scored on a 1-yard run – his second rushing touchdown of the season.
- Greg Stroman's third interception of the season came in the first quarter at the North Carolina 20 and led to a 35-yard field goal by Joey Slye for the Hokies' first score.
 The interception marked the fifth of Stroman's career.
- Slye's second FG also came about because of a North Carolina turnover. Tech's Brandon Facyson stripped Khris Francis of the ball, and the Hokies' Terrell Edmunds recovered at the North Carolina 39. That turnover led to a 28-yard field goal by Slye.
- Tech led 6-3 late in the first half before Evans found Bucky Hodges for a 28-yard gain to the North Carolina 1. That marked Hodges' first – and only – reception of the game and led to Evans' touchdown pass to Cunningham.

FUENTE QUOTE

"I'm awfully proud of our guys in all phases of the game to come in here and pull off the victory. Obviously, it wasn't perfect, but it was a great team effort. We beat a very talented, very well coached, very tough North Carolina team that we have a tremendous amount of respect for. The on thing I will say about the weather is at least you knew that it was going to be something like this leading up to it. I don't know if there is anything schematically that you can do, but at least emotionally we were prepared for whatever Mother Nature threw at us."

prepared for wha	ieve	r Mother Natu	re m	irew at us	S.		
SCORING		1	2	3	4		F
Virginia Tech		6	7	14	7	-	34
North Carolina		0	3	0	0	-	3
VT (9:33 - 1st)	-	Slye 35 FG					
VT (5:23 - 1st)	-	Slye 28 FG					
NC (10:59 - 2nd)	-	Weiler 28 FC	a .				
VT (1:50 - 2nd)	-	Cunningham	1 pa	ass from	Evans	s (Sly	e kick)
VT (12:43 - 3rd)	-	Rogers 22 p	ass t	from Eva	ns (Sl	ye ki	ck)
VT (10:13 - 3rd)	-	Evans 1 run	(Slye	e kick)			
VT (6:13 - 4th)	-	McMillian 7 run (Slye kick)					
TEAM STATS		VT		NC			
First downs		18		8			
Rushing yds.		66-189		29-73			
Passing yds.		75		58			
Return yds.		25		39			
Passes		7-17-0	1	3-33-2			
Punts-avg.		5-37.6		6-45.7			
Fumbles-lost		7-2		3-2			
Penalties-yds.		5-29		8-49			
Time of poss.		39:59		20:01			
DIRECTOR OF A	_						

INDIVIDUAL STATS

Rushing — VT: McMillian 17-76, Evans 21-49, Williams 10-30, McKenzie 5-25, Phillips 4-22, Carroll 1-10, Rogers 1-1, Ludwig 1-(-11), Team 6 (-13); NC: Logan 14-67, Francis 3-26, Brown 3-0, Trubisky 8-(-2), Sheldon 1-(18).

Passing — VT: Evans 7-17-0 75; NC: Trubisky 13-33-2 58.

Receiving — VT: Phillips 2-20, McMillian 2-4, Hodges 1-28, Rogers 1-22, Cunningham 1-1; NC: Logan 6-30, Hollins 2-8, Switzer 2-2, Howard 1-12, Proehl 1-7, Bargas 1-(-1).



GAME SIX 17 VIRGINIA TECH 17

31

SYRACUSE

CARRIER DOME - SYRACUSE, N.Y. - OCT. 15, 2016 - ATT: 33,838

Virginia Tech quarterback Jerod Evans threw for a career-best 307 yards, but it wasn't enough as the No. 17 Hokies fell 31-17 to Syracuse in an ACC game.

With the loss, the Hokies fell to 4-2 overall, 2-1 in the ACC. Tech is now 2-7 at the Carrier Dome. Syracuse moved to 3-4 overall, 1-2 in the ACC.

"First of all, congratulations to Coach [Dino] Babers and his kids," Virginia Tech coach Justin Fuente said. "They played really, really well today. They beat us in all three phases of the game. That falls on me, and we obviously didn't play as well as we should have. That's obviously my responsibility."

The Hokies trailed for much of the game, but tied it early in the fourth quarter on a 10-yard touchdown pass from Evans to receiver Bucky Hodges. The touchdown cut the lead to 17-15, but the Hokies went for two points and converted when Evans found Chris Cunningham for the two, tying the game at 17 with 13:53 remaining.

But Syracuse scored touchdowns on back-to-back possessions to seal the win. Quarterback Eric Dungey's 1-yard run with 7:56 remaining gave the Orangemen a 24-17 lead, and less than three minutes later, Deontae Strickland's 16-yard touchdown run pushed the lead to 31-17.

The game featured more than 1,000 yards of total offense. Unfortunately for the Hokies, Syracuse racked up 561 yards, with Dungey throwing for 311 yards and running for 106. He also threw for a touchdown and ran for one.

Evans completed 20 of 33, with two touchdown passes and one interception, as the Hokies finished with 468 total yards.

BIG PLAYS

- Virginia Tech appeared to cut the game to 14-10 following a 17-yard TD run by Jerod Evans on fourth-and-1 from the Syracuse 17. The officials, though, called a holding penalty on the play, negating the TD, and Slye missed a 45-yard FGA.
- Tech's impressive drive to start the second half was highlighted by a 21-yard pass from Evans to receiver Cam Phillips that gave the Hokies a first down at the Syracuse 12. On the next play, Evans found Ford for the score.
- Evans threw a ball short of Hodges on the first play of the fourth quarter, but Hodges adjusted on it and came up with it for a 27-yard gain to the Syracuse 25. That ultimately led to Evans' 10-yard touchdown pass to Hodges.
- On Syracuse's next drive, it marched into Tech territory and faced a fourth-and-2 from the Tech 37. The Orangemen went for it, and Dungey found Ervin Phillips for a 5-yard gain that gave them the first down. Syracuse went on to score what would be the winning touchdown moments later on Dungey's 1-yard run with 7:56 left.

 GAME NOTES
- Evans tied his career high for completions and set a career high for attempts.
- Ford recorded his 22nd career touchdown reception when he hauled in the 12yard score from Evans. With that reception, he tied former Tech receiver Antonio Freeman for the school record in career touchdown receptions.
- Hodges' touchdown reception marked the 16th of his career. He is now tied for sixth on the all-time list with former receiver Josh Morgan (2004-07).
- Right tackle Jonathan McLaughlin started his 41st career game.
- Defensive end Ken Ekanem started his 32nd consecutive game the longest such streak on the squad.

Virginia Tech		3	0	6	8	-	17		
Syracuse		7	10	0	14	-	31		
SYR (13:11 - 1st)	-	Philips 58	pass fro	om Dur	ngey (N	/lurph	ny kick)		
VT (6:13 - 1st)	-	Slye 36 F	Ġ						
SYR (14:49 - 2nd)	-	Estime 84	pass fr	om Str	ickland	(Mu	rphy kicl	()	
SYR (:04 - 2nd)	-	Murphy 5	l FG						
VT (11:19 - 3rd)	-	Ford 12 p	ass fron	n Evans	s (Slye	kick	blocked)	
VT (13:53 - 4th)	-	Hodges 1	0 pass t	from Ev	ans (C	unni	ngham f	rom Eva	ans)
SYR (7:56 - 4th)	-	Dungey 1	run (Mu	ırphy ki	ck)				

Strickland 16 run (Murphy kick)

TEAM STATS	VT	SYR
First downs	21	32
Rushing yds.	39-161	45-156
Passing yds.	307	405
Return yds.	118	41
Passes	20-33-1	30-55-1
Punts-avg.	5-41.6	3-48.7
Fumbles-lost	1-1	1-0
Penalties-yds.	7-53	8-55

26:35

Time of poss. INDIVIDUAL STATS

SYR (5:23 - 4th)

Rushing — VT: Evans 11-61, McMillian 9-39, Williams 5-23, Rogers 8-21, Phillips 2-9, Hodges 1-6, Carroll 3-2; SYR: Dungey 24-106, Strickland 16-69, Neal 2-0, Team 2-(-9), Philips 1-(-10).

Passing — VT: Evans 20-33-1 307; SYR: Dungey 28-53-1 311, Strickland 1-1-0 84, Philips 1-1-0 10.

33:25

Receiving — VT: Ford 8-83, Hodges 5-79, Phillips 3-83, Carroll 2-33, Peoples 1-27, Williams 1-2; SYR: Philips 11-139, Estime 8-131, Ishmael 6-81, Etta-Towa 5-54.



MIAMI

VIRGINIA TECH

16 37

LANE STADIUM • BLACKSBURG, VA. • OCT. 20, 2016 • ATT: 63,507

Paced by quarterback Jerod Evans' 259 yards passing, Travon McMillian's 131 yards rushing and a defense that recorded a season-high eight sacks, Virginia Tech rolled to a 37-16 victory over Miami in an ACC game played Thursday night.

Joey Slye added three field goals for the Hokies, who moved to 5-2 overall, 3-1 in the ACC. Tech snapped a two-game losing streak to Miami, which fell to 4-3 overall,

Despite playing without starting defensive linemen Ken Ekanem and Nigel Williams, the Hokies' defense played one of its most productive games of the season, holding Miami to 42 yards rushing in addition to getting the eight sacks. Miami quarterback Brad Kaaya threw for 323 yards, but was sacked the eight times.

The Hokies led 16-9 at halftime thanks to three field goals from Slye and a touchdown pass from Evans to Bucky Hodges. Tech then broke things open with two touchdowns in the third quarter, scoring on a 12-yard pass from Evans to Hodges and a 13-yard touchdown strike from running back Sam Rogers to fullback Steven Peoples. The latter gave the Hokies a 30-16 lead with 4:01 left in the third.

McMillian rushed a season-high 18 times and finished with the second-most rushing yards in his career. The game marked his second 100-yard performance of the season (Tennessee) and was the biggest chunk of an evening in which Tech rushed for a season-high 251 yards.

Evans, who sealed the game with a 34-yard, fourth-quarter touchdown run, completed 21 of 33, with two touchdowns and no interceptions, and he also rushed for 98 yards. The Hokies finished with 523 yards of offense.

BIG PLAYS

- Sam Rogers' career-long 52-yard reception in the second quarter set up Hodges' 7-yard touchdown reception. The touchdown was the only one of the half for the Hokies, and Rogers' reception broke his previous career long of 51 yards, which came last season against Ohio State.
- Tech faced third-and-7 from the Miami 38 late in the first half when Evans found Isaiah Ford for a 9-yard gain to the Miami 29. The drive stalled after that, but the play led to a 38-yard field goal by Slye to give the Hokies a 16-3 lead.
- Miami cut the Tech lead to 23-16 midway through the third quarter, but the Hokies answered with a 75-yard drive. An 11-yard pass from Evans to Hodges on thirdand-9 kept the drive going and ultimately led to a 13-yard touchdown pass from Sam Rogers to Steven Peoples that gave the Hokies a 30-16 lead.
- Miami's best chance in the fourth ended at the Tech 25. The Canes faced a thirdand-14, and Tech's Trevon Hill sacked Kaaya on the play for a 6-yard loss. Kaaya's pass on fourth down fell incomplete, giving the Hokies the ball with 5:51 to go.

FUENTE QUOTE

"We didn't have time to dwell on what happened last week, as much as we didn't like it. We had to pour all of our focus into the game because it was coming quickly. I felt good about our plan and the way we practiced heading into the game. I felt confident in our ability to attack the short week. I think our kids sensed that and accepted the plan in terms of what we were going to do offensively and defensively - and went out

and excedica it for j from						
SCORING	1	2	3	4		F
Miami	3	6	7	0	-	16

Virginia Tech 7 - 37 3 13 14 Slye 47 FG VT (10:45 - 1st)

UM (1:42 - 1st) Badgley 29 FG VT (8:35 - 2nd) Slye 27 FG

VT (5:51 - 2nd) Hodges 7 pass from Evans (Slye kick)

VT (1:28 - 2nd) Slye 38 FG

UM (:19 - 2nd) Berrios 25 pass from Kaaya (Badgley kick) VT (10:01 - 3rd) Hodges 12 pass from Evans (Slye kick) UM (7:57 - 3rd) Herndon 35 pass from Kaaya (Badgley kick) Peoples 13 pass from Rogers (Slye kick) VT (4:01 - 3rd)

VT (2:45 - 4th) Evans 34 run (Slve kick)

TEAM STATS	VT	UM
First downs	28	15
Rushing yds.	44-251	29-42
Passing yds.	272	323
Return yds.	5	0
Passes	22-34-0	23-38-1
Punts-avg.	5-47.6	8-42.1
Fumbles-lost	0-0	1-0
Penalties-yds.	2-25	6-62
Time of poss.	30:32	29:28

INDIVIDUAL STATS

Rushing - VT: McMillian 18-131, Evans 13-98, Williams 6-28, Carroll 1-9, Rogers 1-0, Phillips 1-(-1), Team 3-(-11), Ford 1-(-11); UM: Yearby 9-59, Walton 11-38, Kaaya 9-(55). Passing - VT: Evans 21-33-0 259, Rogers 1-1-0 13; UM: Kaaya 23-38-1 323. Receiving - VT: Hodges 7-66. Phillips 7-64, Ford 4-46, Rogers 2-72, Peoples 1-13,

Cunningham 1-11; UM: Coley 5-49, Herndon 4-53, Richards 3-78, Njoku 3-69, Walton 3-11, Berrios 2-25, Lewis 2-25, Harris 1-13.

GAME EIGHT

PITTSBURGH

25 VIRGINIA TECH

36

HEINZ FIELD - PITTSBURGH, PA. - OCT. 27, 2016 - ATT: 40,254

Virginia Tech kicker Joey Slye tied a school and ACC record with six field goals and Jerod Evans threw for 406 yards and two touchdowns, lifting the Hokies to a 39-36 victory over Pittsburgh in an ACC game Thursday night. With the win, the Hokies moved to 6-2 overall, 4-1 in the ACC and stayed in position with North Carolina in the battle for the Coastal Division crown. The Hokies also won in Pittsburgh for the first time since 1999 and won at Heinz Field for the first time.

Pittsburgh (5-3, 2-2 ACC) tied the game at 29 on a 5-yard TD run by offensive lineman Brian O'Neill and two-point conversion pass from Nathan Peterman to James Conner with 13:25 left in the game. But the Hokies took a 32-29 lead on Slye's sixth field goal, which came with 9:39 to go, and then Evans threw a 16-yard touchdown pass to Isaiah Ford with 7:20 remaining, giving the Hokies a 39-29 lead.

The TD reception capped a string in which Tech scored on six straight drives The Panthers scored on a TD pass from Peterman to Jester Weah with 2:31 left, but the Hokies got a first down on the ensuing possession and ran out the clock.

Tech finished with 556 yards of offense. Evans completed 24 of 40, and Ford, Bucky Hodges and Cam Phillips all finished with more than 100 yards receiving marking the first time in school history that three players have caught more than 100 yards worth of passes in a single game.

Pittsburgh's James Conner rushed for 141 yards and three touchdowns. The Panthers finished with 458 yards.

 After taking a 3-0 lead on a 31-yard FG by Slye, Tech's second score came courtesy of a Pittsburgh turnover. On the ensuing kickoff, Pittsburgh's Quadree Henderson was stripped by Divine Deablo, and Tech's Jovon Quillen recovered. That led to a 21-yard field goal by Slye to give the Hokies a 6-0 lead.

A costly Pittsburgh penalty helped the Hokies score toward the end of the first half. Ryan Lewis and Bucky Hodges got tangled up near the goal line and Lewis received a flag for pass interference, giving the Hokies a first down at the Pittsburgh 21. That ultimately led to an 11-yard touchdown pass from Evans to Chris Cunningham.

• Evans' best pass of the game came late in the third quarter when he completed a beautiful ball to Cam Phillips for a 35-yard gain to the Pittsburgh 2. On the next play, Marshawn Williams scored, giving the Hokies a 29-21 lead.

• Tech's final TD came on a three-play drive. It started with a 41-yard pass to Phillips and ended with Ford's 23rd career TD catch, breaking the school record.

FUENTE QUOTE

"I'm awfully proud of our guys for the way they played," Tech coach Justin Fuente said of his team. "Obviously, it wasn't perfect, but we played a really good football team - a good football team in all three phases of the game. Every time we got a stop, or every time we gained yards, they were hard earned. Our kids did a great job battling through the ups and downs and ebbs and flows of the ball game. We found a way to get the job done, and I'm awfully proud of kids. It was a great team effort."

SCORING	1	2	3	4		F
Virginia Tech	6	10	13	10	-	39
Pittsburgh	0	14	7	15	-	36

VT (11:05 - 1st) Sive 31 FG VT (8:05 - 1st) Slye 21 FG VT (13:08 - 2nd) Slye 22 FG

Conner 6 run (Blewitt kick) PITT (4:14 - 2nd)

VT (2:00 - 2nd) Cunningham 11 pass from Evans (Slye kick)

PITT (:14 - 2nd) Conner 1 run (Blewitt kick) PITT (11:27 - 3rd) -Conner 1 run (Blewitt kick)

VT (7:00 - 3rd) Slye 26 FG VT (2:44 - 3rd) Slye 37 FG

VT (:07 - 3rd) Williams 2 run (Slye kick)

PITT (13:25 - 4th) -O'Neill 5 run (Conner from Peterman)

VT (9:39 - 4th) Slye 22 FG

VT (7:20 - 4th) Ford 16 pass from Evans (Slye kick) PITT (2:31 - 4th) Weah 7 pass from Peterman (Blewitt kick)

TEAM STATS	VT	PITT
First downs	29	17
Rushing yds.	39-150	32-180
Passing yds.	406	278
Return yds.	98	57
Passes	24-43-0	14-23-1
Punts-avg.	3-31.3	6-39.8
Fumbles-lost	1-0	3-1
Penalties-yds.	4-35	9-63
Time of poss.	33:17	26:43

INDIVIDUAL STATS

Rushing - VT: Phillips 5-43, Evans 11-33, Williams 8-29, Ford 1-26, Motley 7-24, Team 1-(-1), McMillian 6-(-3); PITT: Conner 19-141, Peterman 5-33, O'Neill 1-5, Aston 1-4, Ford 1-1, Henderson 5-(-4). Passing — VT: Evans 24-40-0 406. Motley 0-3-0 0: PITT: Peterman 13-22-1 267: Tipton 1-1-0 11. Receiving - VT: Ford 10-143, Hodges 6-145, Phillips 6-109, Cunningham 1-11, Rogers 1- (-2); PITT: Weah 4-46, Henderson 3-47, Ford 3-59, Orndoff 2-96, Peterman 1-11, Tipton 1-19.



GAME NINE

23 VIRGINIA TECH 24

DUKE 21

BROOKS FIELD AT WWS - DURHAM, N.C. - NOV. 5, 2016 - ATT: 38,217

Virginia Tech QB Jerod Evans accounted for 275 yards, Tech's defense got just enough stops, and the Hokies' offense held the ball for the final 4:06 of the game in lifting the No. 23 Hokies to a hard-fought 24-21 victory over Duke.

The win moved Tech to 7-2 overall, 5-1 in the ACC and kept the Hokies tied with North Carolina atop the Coastal Division. Tech holds the tiebreaker over the Tar Heels by virtue of its victory over North Carolina earlier this season.

The Hokies weren't the offensive juggernaut that they were the past two games, finishing with 399 yards. Defensively, they allowed 227 yards rushing. But they cobbled enough plays together to hold off a stubborn Duke team.

The Hokies – who have won seven straight in Durham going back to 1982 – led 21-7 at halftime, thanks to TD runs by Travon McMillian and Evans and a blocked field goal returned for a touchdown by Adonis Alexander. But the Blue Devils cut the lead to 24-21 on a 2-yard touchdown run by QB Daniel Jones with 7:10 left.

Tech went three-and-out on the ensuing possession, but the Hokies' defense forced a Duke punt, giving them the ball with 4:06 left. Tech never gave up the ball, converting twice on third down to drain the clock for the win.

Evans completed 15 of 27 for 192 yards and he also rushed for 83 yards and a touchdown. McMillian rushed for 72 yards, as Tech finished with 207 yards rushing. **BIG PLAYS**

- Ford caught just four passes, but made the biggest catch of the game when he hauled in a 15-yard pass from Evans on third-and-4 on Tech's final drive. Evans' 4-yard run in third-and-3 a few plays later enabled Tech to run out the clock
- Duke tried to climb back into the game early in the second half, driving to the Tech 20, but the Hokies got sacks from Ken Ekanem and Woody Baron in a three-play span and that forced the Blue Devils to punt.
- On the Hokies' final scoring drive of the first half, they converted twice on third down before Evans scored in a fourth-down run. With the Hokies facing a thirdand-9 from the Tech 48, Evans rushed for 10 yards and a first down at the Duke 42. With them facing a third-and-7 from the Duke 39, Evans completed a 23-yard pass to Cam Phillips for a first down at the Duke 16.
- Evans' 20-yard pass to Bucky Hodges in the second quarter gave the Hokies a first down at the Duke 16. Two plays later, McMillian scored on a 14-yard run.

GAME NOTES

- Greg Stroman's blocked FG marked the Hokies' fourth blocked kick of the season (three FGs and a punt). The last time Tech blocked four kicks in a season was 2008 when it blocked five and last blocked three FGs in one season in 2004.
- Terrell Edmunds finished with a career-high 14 tackles, while Woody Baron had 3.5 TFLs and has 13 on the year. He and Tremaine Edmunds are tied for the team lead.
- "I think the elite teams and the good teams, where we want to be, those teams find a way to win, no matter when it's ugly, or how ugly it looks," Tech receiver Isaiah Ford said. "When adversity hits, they find a way to win, and that's what we did tonight."
- "I'm proud of our kids and the way they finished the ball game," Tech coach Justin Fuente said. "We knew it was going to be tough coming in here. Duke is much better than their record. They're very well coached, and they play hard. I'm awfully happy to find a way to win the game. We knew it was going to be hard from the start. We faced some adversity and responded."

SCORING	1	2	3	4		F
Virginia Tech	7	14	0	3	-	24
Duke	7	0	7	7	-	21
VT (7:35 - 1et)	- McMillian	1 / run /	'Slva ki	ck)		

VT (7:35 - 1st) - McMillian 14 run (Slye kick)

DU (3:55 - 1st) - Wilson 3 run (Reed kick)

VT (12:40 - 2nd) - Alexander 75 blocked FG return (Slye kick)

VT (6:57 - 2nd) - Evans 7 run (Slye kick) **DU (4:00 - 3rd)** - Jones 7 run (Reed kick)

VT (14:09 - 4th) - Slye 27 FG
DU (7:10 - 4th) - Jones 2 run (Reed

) (7:10 - 4ui)	-	Jones 2 run (Reed kick)		
TEAM STATS		VT	DU	
First downs		23	24	
Rushing yds.		52-207	45-227	
Passing yds.		192	148	
Return yds.		82	27	
Passes		15-27-0	18-31-0	
Punts-avg.		6-35.0	7-40.3	
Fumbles-lost		0-0	1-0	
Penalties-yds.		6-58	6-46	
Time of poss.		30:02	29:58	

INDIVIDUAL STATS

Rushing — VT: Evans 18-83, McMillian 15-72, Rogers 8-22, Peoples 2-13, Williams 3-13, Phillips 3-8, Hodges 1-0, Team 2-(-4); DU: Jones 18-99, Wilson 21-76, Ajeigbe 6-52. **Passing** — VT: Evans 15-27-0 192; DU: Jones 18-31-0 148.

Receiving — VT: Ford 4-62, Phillips 3-37, Carroll 3-27, McMillian 2-33, Hodges 2-24, Murphy 1-9; DU: Taylor 6-31, Young 4-48, Schneider 2-19, Ajeigbe 2-1, Helm 1-22, Chambers 1-19, Wilson 1-5, Koppenhaver 1-3.



GEORGIA TECH

30

8 VIRGINIA TECH 20

LANE STADIUM • BLACKSBURG, VA. • NOV. 12, 2016 • ATT: 65,632

Jerod Evans threw for a touchdown and ran for two scores, but Virginia Tech turned the ball over four times and that was its undoing, as the No. 18 Hokies fell 30-20 to Georgia Tech at Lane Stadium on Saturday.

With the loss, the Hokies fell to 7-3 overall, 5-2 in the ACC. Georgia Tech moved to 6-4 overall, 3-4 in league play. Virginia Tech still can clinch the Coastal Division crown with a win over Virginia in the regular-season finale.

The Hokies played one of their worst games of the season. They turned the ball over four times, botched a short field-goal attempt, had a terrible snap right before halftime that ultimately led to a Georgia Tech touchdown right before halftime, allowed five sacks and gave up more than 300 yards rushing.

The Hokies cut a 20-0 deficit to 20-7 on a 5-yard touchdown pass from Evans to Isaiah Ford with 12:30 left in the third quarter. They were in position to cut into it even more on their next possession, driving to the Georgia Tech 35. But Evans threw his second interception, ending the threat.

An Evans fumble in the fourth quarter led to a 56-yard touchdown run by Marcus Marshall. The Yellow Jackets scored 17 points off turnovers.

Marshall rushed for 143 yards for the Yellow Jackets. Backup quarterback Matthew Jordan, playing in place of an injury.

Evans threw for 316 yards and rushed for 75 to pace the Hokies.

GAME NOTES

- Virginia Tech had four players linebacker Andrew Motuapauaka (14), linebacker Tremaine Edmunds (12), defensive tackle Woody Baron (10) and defensive end Vinny Mihota (10) with double figures in tackles in the same game for the first time since the Boston College game on Nov. 22, 2003. In that game, Mikal Baaqee (15), Brandon Manning (14), DeAngelo Hall (13), Vegas Robinson (12) and Michael Crawford (12) all were in double figures.
- Evans now has 22 touchdown passes on the season and needs just three more to pass Tyrod Taylor (24, 2010) for the Tech single-season record. He is now responsible for 28 touchdowns and needs just three more to pass Logan Thomas' single-season mark (30, 2011).
- Evans saw his streak of consecutive passes without an interception end at 118 the fifth-longest such streak in the past 30 seasons.
- Ford caught eight passes for 85 yards and the touchdown. With the eight receptions, he broke Jarrett Boykin's record (184, 2008-11) for career receptions. He now has 189 in his career.
- Ford also moved into second place on the list for career receiving yardage, passing Danny Coale (2,658, 2008-11). He now has 2,668 and needs 217 yards to pass Boykin's all-time mark of 2,884.
- Cam Phillips set a career high with 10 receptions and now has 135 for his career a number that moved him into fourth place on the all-time list.
- Both DB Adonis Alexander and WHIP Anthony Shegog made their first starts of the season, but have nine and six starts respectively in their Tech careers.

FUENTE QUOTE

"We turned the ball over right from the start [on the opening kickoff] and never got anything going," Virginia Tech coach Justin Fuente said. "In the end, we didn't play well enough. We didn't deserve to win the ball game. They did. Credit to them."."

well enough. We	didn't	deserve to	win the	ball ga	ame. T	hey d	lid. Cr
SCORING		1	2	3	4		F
Georgia Tech		6	14	0	10	-	30
Virginia Tech		0	0	7	13	-	20
GT (10:49 - 1st)	-	Butker 40	FG				
GT (2:01 - 1st)	-	Butker 39	FG				
GT (8:56 - 2nd)	-	Jordan 53	run (Bu	tker kid	ck)		
GT (:30 - 2nd)	-	Jordan 3 r	un (Butl	ker kick	:)		
VT (12:40 - 3rd)	-	Ford 5 pas	ss from	Evans	(Slye k	ick)	
GT (11:01 - 4th)	-	Butker 35	FG				
GT (9:16 - 4th)	-	Marshall 56 run (Butker kick)					
VT (4:37 - 4th)	-	Evans 8 run (Slye kick)					
VT (:37 - 4th)	-	Evans 7 ru	ın (Evan	s run fa	ailed)		
TEAM STATS	;	GT		VT			
First downs		15		25			
Rushing yds.		58-309	3	3-121			
Passing yds.		34		316			
Return yds.		19		107			
Passes		2-7-0	32	2-45-2			
Punts-avg.		6-42.5	4	4-40.3			
Fumbles-lost		4-1		3-2			
Penalties-yds.		7-35		4-35			

Time of poss. INDIVIDUAL STATS

Rushing — VT: Evans 18-75, McMillian 10-39, Phillips 1-12, Rogers 1-7, Williams 1-4, Carroll 1-2, Team 1-(-18); GT: Marshall 19-143, Jordan 32-121, Lynch 2-24, Willis 3-21, Team 2-1.

24:05

Passing — VT: Evans 32-45-2 316, Team 0-2-0 0; GT: Jordan 2-7-0 34.

Receiving — VT: Phillips 10-82, Ford 8-85, Carroll 5-65, Rogers 4-37, Hodges 3-22, McMillian 1-17, Murphy 1-8; GT: Jeune 1-24, Stewart 1-20.

THE LAST TIME

		_	_		_	
-	- 1	_		Ν.		
		_	<i>5</i> 78	W		
		_	# W	М	/ -	
		_		N.	ш	

ILAW	
Scored 90+ points	99, vs. Emory & Henry, 1919
Scored 80-89 points	86, vs. Roanoke College, 1905
Scored 70-79 points	77, vs. Akron, 1995
Scored 60-69 points	66, vs. Appalachian State, 2011
Scored 50-59 points	54, vs. East Carolina, 2016
Scored 40-49 points	49, vs. Boston College, 2016
Back-to-back 40+ games	vs. BC (49), vs. ECU (54), 2016
	(41), vs. CMU (45), vs. WF (52), 2010
Four straight 40+ gamesNCSU (41),	CMU (45), WF (52), Duke (44), 2010
Rushed for 500+ yards	500, at Pittsburgh, 1993
Rushed for 400-499 yards	444, vs. Marshall, 2009
Rushed for 300-399 yards	308, vs. Western Michigan, 2014
Rushed for 200-299 yards	251, vs. Miami, 2016
Passed for 500+ yards	504, at Syracuse, 2002
Passed for 400-499 yards	406, at Pittsburgh, 2016
Passed for 300-399 yards	316 vs Georgia Tech, 2016
Passed for 200-299 yards	207, at Duke, 2016
Rushed/Passed for 200+ yards	vs. Miami 2016
	251 rush, 272 pass
Had 600+ yards in total offense	605, vs. Wake Forest, 2010
Had 500-599 yards in total offens	, , , , , , , , , , , , , , , , , , , ,
Scored on first offensive play	at Pittsburgh, 2016
	Joey Slye 31yd FG
Won on final offensive play	vs. Virginia, 2012
	Cody Journell 29 yd FG
Lost on final offensive play	North Carolina, 2015
	5-yd pass from Marquise Williams (OT)
Won in overtime	29-21, vs. Marshall, 2013
Lost in overtime	30-27 (OT), vs. North Carolina, 2015
Recorded a safety	vs. East Carolina, 2016
Recorded two defensive TDs	at Boston College, 2008
Zero punts in a game	vs. James Madison, 2010
Zero sacks allowed in a game	vs. East Carolina, 2016
Recorded a shutout	vs. Boston College, 2016
Held opp. to 0 yards or less rushing	-15, vs. Florida State, 2012
Blocked two kicks in a game	vs. East Carolina, 2016
Scored special teams TD	vs. East Carolina, 2016
Scored defensive & special teams TD	
Played an overtime game	vs. Duke [4 OT], 2015

INDIVIDUAL

•
253, Darren Evans, vs. Maryland, 2008
157, J.C. Coleman, vs. Cincinnati, 2014
yards NC State, 2010
Darren Evans, 160 yds. & Tyrod Taylor, 121 yds.)
yards at South Carolina, 1974
20), Roscoe Coles (111) & George Heath (104)
42, Cyrus Lawrence, vs. Memphis St., 1981
33, Travon McMillian, at Boston College, 2015
21, Travon McMillian, North Carolina, 2015
arries Logan Thomas (23) &
Trey Edmunds (22) vs. Marshall, 2013
Tommy Francisco, vs. VMI, 1966
Lee Suggs, at UCF, 2000
Trey Edmunds, at Miami, 2013
David Wilson, vs. Appalachian State, 2011
Jerod Evans, vs Georgia Tech, 2016
504, Bryan Randall, at Syracuse, 2002
316, Jerod Evans, vs Georgia Tech, 2016
259, Jerod Evans, vs. Miami, 2016
+ yards vs. Appalachian State, 2011
Logan Thomas, 149 yds. & Mark Leal, 113 yds.)

Passed for 5 TDs	Jerod Evans, vs Boston College, 2016
Passed for 4 TDs	Jerod Evans, vs. Liberty, 2016
Passed for 3 TDs	Jerod Evans, vs. East Carolina, 2016
Passed for 2 TDs	Jerod Evans, at Pittsburgh , 2016
Two QBs with 2 TD passes api	ece Logan Thomas and Mark Leal
	vs. Appalachian State, 2011
Had 50+ pass attempts	56, Michael Brewer, vs. East Carolina, 2014
Had 40-49 pass attempts	45, Jerod Evans, vs Georgia Tech, 2016
Had 30-39 pass attempts	33, Jerod Evans, Miami, 2016
Had 20-29 pass attempts	20, Jerod Evans vs. East Carolina, 2016
Had 30+ pass completions	32, Jerod Evans, vs. Georgia Tech, 2016
Had 20-29 pass comps	27, Jerod Evans, at Duke, 2016
QB rush/pass for 100 yards	Jerod Evans, vs Georgia Tech, 2016
Had 401 recentions	(101 rush, 316 pass)
Had 10+ receptions	10, Cam Phillips, vs Georgia Tech, 2016
Had 250+ yards receiving	279, Ernest Wilford, at Syracuse, 2002
Had 200-249 yards receiving	227, Isaiah Ford, vs. Tulsa, 2015 117, Isaiah Ford, vs. East Carolina, 2016
Had 100+ yards receiving Three players with 100+ rec	
	Bucky Hodges (145), Cam Phillips (109)
Had 4 TD receptions	Ernest Wilford at Syracuse, 2002
Had 3 TD receptions	Bucky Hodges, vs. Duke (4 OT), 2015
Had 2 TD receptions	Isaiah Ford, vs Boston College, 2016
Intercepted 3 passes	Kendall Fuller, vs. Duke, 2013
Intercepted 2 passes	Greg Stroman, vs Liberty, 2016
Returned a KO for TD	Demitri Knowles, at North Carolina, 2012
Returned punt for TD	Greg Stroman, vs. East Carolina, 2016
Returned an INT for TD	Andrew Motuapuaka, vs. Furman, 2015
	andrew Motuapuaka at Boston College, 2015
Returned blocked punt for TD	Adonis Alexander, at Purdue, 2015
Returned blocked FG for TD	D.J. Parker, vs. Georgia Tech, 2005
Returned blocked PAT for 2 pts	
Blocked an extra point	Dadi Nicolas, vs. Miami, 2014
Blocked a FG	Greg Stroman, at Duke, 2016
Blocked a punt	Cam Phillips, vs. East Carolina, 2016
Scored a def. and special team	
VS.	Arkansas St., 2002 (49-yd. INT & 69-yd. PR)
Returned two punts for TDs	DeAngelo Hall
	vs. Syracuse, 2003 (58 & 60 yds.)
Successful 2-point conversion	vs. Duke (4 OT), 2015
	Travon McMillian, rush
Made 6 FGs	Joey Slye, at Pittsburgh, 2016
Made 5 FGs	Chris Kinzer, vs. Vanderbilt, 1986
Made 4 FGs	Joey Slye, at Boston College, 2015
Made 3 FGs	Joey Slye, vs Miami, 2016
Kicked a 60+ FG	61, Wayne Latimer, vs. Florida State, 1975
Kicked a 50-59 FG	56, Cody Journell, at Boston College, 2013
Kicked a 40-49 FG	47, Joey Slye, vs. Miami, 2016
Kicked two 40+ yards FGs in c	
Kicked a 70+ punt	75, Michael Branthover, at Duke, 2011
Kicked a 60-69 punt	61. Mitchell Ludwig, vs. Miami, 2016



THE LAST TIME - OPPONENT

-		_	_	_
т	 _		100	
		//	- 11	7.1
		ш		V/III
	_		- 111	7 1

0	FF Al-l 10F0
Scored 70+ points	77, Alabama 1973
Scored 60-69 points	66, Washington & Lee, 1951
Scored 50-59 points	52 ,Tulsa, 2015
Scored 40-49 points	45, Tennessee, 2016
Rushed for 500+ yards	748, Alabama, 1973
Rushed for 400-499 yards	461, Alabama, 1972
Rushed for 300-399 yards	309, Georgia Tech, 2016
Rushed for 200-299 yards	227, Duke, 2016
Had 50-99 yards rushing	73, North Carolina, 2016
Had FEWER than 50 yards rushing	42, Miami, 2016
Passed for 500+ yards	NEVER
Passed for 400-499 yards	450, Syracuse, 2016
Passed for 350-399 yards	362, East Carolina, 2016
Had 50-99 yards passing	58, North Carolina, 2016
• • •	58, North Carolina, 2016 34, Georgia Tech, 2016
Had 50-99 yards passing Had FEWER than 50 yards passing	
Had FEWER than 50 yards passing	34, Georgia Tech, 2016
Had FEWER than 50 yards passing Had 800+ yards in total offense	
Had FEWER than 50 yards passing Had 800+ yards in total offense Had 700-799 yards in total offense	34, Georgia Tech, 2016 833, Alabama, 1973 NEVER
Had FEWER than 50 yards passing Had 800+ yards in total offense Had 700-799 yards in total offense Had 600-699 yards in total offense	34, Georgia Tech, 2016 833, Alabama, 1973 NEVER 604, Syracuse, 2002
Had FEWER than 50 yards passing Had 800+ yards in total offense Had 700-799 yards in total offense	34, Georgia Tech, 2016 833, Alabama, 1973 NEVER
Had FEWER than 50 yards passing Had 800+ yards in total offense Had 700-799 yards in total offense Had 600-699 yards in total offense Had 500-599 yards in total offense	34, Georgia Tech, 2016 833, Alabama, 1973 NEVER 604, Syracuse, 2002 563, vs. Tulsa, 2015
Had FEWER than 50 yards passing Had 800+ yards in total offense Had 700-799 yards in total offense Had 600-699 yards in total offense Had 500-599 yards in total offense Recorded a safety	34, Georgia Tech, 2016 833, Alabama, 1973 NEVER 604, Syracuse, 2002 563, vs. Tulsa, 2015 Boston College [2], 2008
Had FEWER than 50 yards passing Had 800+ yards in total offense Had 700-799 yards in total offense Had 600-699 yards in total offense Had 500-599 yards in total offense Recorded a safety Recorded a defensive TD	34, Georgia Tech, 2016 833, Alabama, 1973 NEVER 604, Syracuse, 2002 563, vs. Tulsa, 2015 Boston College [2], 2008 Georgia Tech, 2015
Had FEWER than 50 yards passing Had 800+ yards in total offense Had 700-799 yards in total offense Had 600-699 yards in total offense Had 500-599 yards in total offense Recorded a safety Recorded a defensive TD Shut out Tech	34, Georgia Tech, 2016 833, Alabama, 1973
Had FEWER than 50 yards passing Had 800+ yards in total offense Had 700-799 yards in total offense Had 600-699 yards in total offense Had 500-599 yards in total offense Recorded a safety Recorded a defensive TD Shut out Tech Blocked two kicks in a game	34, Georgia Tech, 2016 833, Alabama, 1973
Had FEWER than 50 yards passing Had 800+ yards in total offense Had 700-799 yards in total offense Had 600-699 yards in total offense Had 500-599 yards in total offense Recorded a safety Recorded a defensive TD Shut out Tech Blocked two kicks in a game Scored a special teams TD	34, Georgia Tech, 2016 833, Alabama, 1973
Had FEWER than 50 yards passing Had 800+ yards in total offense Had 700-799 yards in total offense Had 600-699 yards in total offense Had 500-599 yards in total offense Recorded a safety Recorded a defensive TD Shut out Tech Blocked two kicks in a game	34, Georgia Tech, 2016 833, Alabama, 1973

INDIVIDUAL

Had 250+ yards receiving

INDIVIDUAL	
Rushed for 200+ yards	249, Duke Johnson, Miami, 2014
Rushed for 150-199 yards	169, James Summers, East Carolina, 2015
Rushed for 100-149 yards	146, J. Connor, Pittsburgh, 2016
Two players rushed for 100 y	ards Georgia Tech, 2016
	Marshall (143) & Matthew Jordan (142)
Three players rushed for 100 yas	
Had 40+ carries	44, Paul Palmer, Temple, 1986
Had 35-39 carries	38, Derrick Knight, Boston College, 2003
Rushed for 6 TDs	Willis McGahee, Miami, 2002
Rushed for 5 TDs	NEVER
Rushed for 4 TDs	Chris Brantley, Rutgers, 1992
Rushed for 3 TDs	J. Connor, Pittsburgh, 2016
Rushed for 2 TDs	Matthew Jordan, Georgia Tech, 2016
December 500 to souls	NEVED.
Passed for 500+ yards Passed for 400-499 yards	NEVER 427, Shane Carden, East Carolina, 2014
Passed for 300-399 yards	323, Brad Kaaya, Miami, 2016
Passed for 5 TDs	NEVER
Passed for 4 TDs	Thomas Sirk, Duke (4 OT), 2011
Passed for 3 TDs	Josh Dobbs, Tennessee, 2016
Had 50+ pass attempts	53, Eric Dungey, Syracuse, 2016
Had 40-49 pass attempts	44, Dane Evans, Tulsa, 2015
Had 30-39 pass attempts	31, Daniel Jones, Duke, 2016
Had 30+ pass completions	30, Dominique Davis, East Carolina, 2010
Had 20-29 pass comps	23, Brad Kaaya, Miami, 2016
QB rush/pass for 100 yards	Eric Dungey, Syracuse, 2016
	311 yds passing, 109 yds rushing
Had 11+ receptions	11, Ervin Phillips, Syracuse, 2016
-	

Had 200-249 yards receiving	
	179, Jimmy Williams, East Carolina, 2016
Two players w/100+ yards	receiving Syracuse, 2016
	Ervin Phillips, 139 & Brisley Estime, 131
Had 4 TD receptions	Chris Brantley, Rutgers, 1992
Had 3 TD receptions	Coby Fleener, Stanford, 2011
Had 2 TD receptions	Jimmy Williams, East Carolina, 2016
Intercepted 3 passes	Aaron Beasley, West Virginia, 1994
Intercepted 2 passes	Arti Burns, Miami, 2015
Returned a KO for TD	Christion Jones, Alabama, 2013
Returned punt for TD	William Likely, Maryland, 2013
Returned an INT for TD	David Dean, Virginia, 2014
Returned/recovered a fum	ble for TD Alpha Jalloh, Liberty, 2016
Returned blocked punt for TD	T.J. Lee, East Carolina, 2008
Returned blocked FG for TD	NEVER
Returned blocked PAT for 2 pt	ts Nigel Bradham, Florida State, 2010
Blocked an extra point	Richard Ash, Western Michigan, 2014
Blocked a FG	Jaquan Johnson, Miami, 2016
Blocked a punt	Gabriel Terry, Miami, 2012
2-point conversion	Pittsburgh, 2016
	Nathan Peterman pass to James Conner

Made 6 FGs	NEVER
Made 5 FGs	Alex Henery, Nebraska, 2009
Made 4 FGs	Will Snyderwine, Duke, 2009
Made 3 FGs	Harrison Butker, Georgia Tech, 2016
Kicked a 60+ FG	NEVER
Kicked a 50-59 FG	51, Cole Murphy, Syracuse, 2016
Kicked two 50+ FGs	51 & 53, Ross Martin, Duke, 2013
Kicked a 40-49 FG	40, Harrison Butker, Georgia Tech, 2016

Kicked a 70+ punt 76, Alex Henery, Nebraska, 2009
Kicked a 60-69 punt 62, Worth Gregory, East Carolina, 2016

TURNOVERS

THE LAST TIME TECH...

NEVER

Lost two fumbles	at North Carolina, 2016
Lost three fumbles	vs. Miami, 2014
Lost four fumbles	vs. Liberty, 2016
Lost five or more fumbles	5, vs. Tennesse, 2016

Threw three interceptions	at Miami, Brenden Motley, 2015
Threw four interceptions	vs. Duke, 2013
Threw five interceptions	vs. Virginia, 1994
Threw six or more interceptions	7, vs. Florida St., 1959

THE LAST TIME AN OPPONENT...

Lost two fumbles	North Carolina, 2016
Lost three fumbles	North Carolina (OT), 2015
Lost four fumbles	Arkansas St., 2002
Lost five or more fumbles	5, Clemson, 1985
Threw three interceptions	Ohio State, 2014
Threw four interceptions	Duke, 2013
Threw five interceptions	Georgia Tech, 2007
Threw six or more interceptions	6, Rutgers, 1998

VIRGINIA TECH FOOTBALL 2016 SEASON - AS OF NOVEMBER 13

RECORD	OVERALL	HOME	AWAY	NEUTRAL
ALL GAMES	7-3	4-1	3-1	0-1
CONFERENCE	5-2	2-1	3-1	0-0
NON-CONFERENCE	2-1	2-0	0-0	0-1

	DATE	OPPONENT	LOCATION	TV	SC	ORE	ATTEND
	Sep 03, 2016	Liberty	Blacksburg, Va.	ACC NETWORK	W	W 36-16	
!	Sep 10, 2016	vs. (17/14) Tennessee	Bristol Motor Speedway	ABC	L	24-45	156,990
*	Sep 17, 2016	Boston College	Blacksburg, Va.	ESPNU	W	49-0	60,054
	Sep 24, 2016	East Carolina	Blacksburg, Va.	ACC NETWORK	W	54-17	63,712
*	Oct 08, 2016	at (17/16) North Carolina	Chapel Hill, N.C.	ABC/ESPN2	W	34-3	33,000
*	Oct 15, 2016	at Syracuse	Syracuse, N.Y.	ESPNU	L	17-31	33,838
*	Oct 20, 2016	Miami	Blacksburg, Va.	ESPN	W	37-16	63,507
*	Oct 27, 2016	at Pittsburgh	Pittsburgh, Pa.	ESPN	W	37-16	63,507
*	Nov 05, 2016	at Duke	Durham, N.C.	ESPNU	W	24-21	38,217
*	Nov 12, 2016	Georgia Tech	Blacksburg, Va.	ESPNU	L	20-30	65,632
	Nov 19, 2016	at Notre Dame	Notre Dame, Ind.	NBC	3:30) PM	
*	Nov 26, 2016	Virginia	Blacksburg, Va.		T	BA	
%	Dec 03, 2016	Atantic vs. Coastal	Camping World Stadium		T	BA	
* -	Atlantic Coast Conferenc	e Game	Rankings: (AP/Coaches)				
!-	Battle at Bristol (Bristol,	Tenn.)					
% .	ACC Championship (Orl	ando, Fla.)					

RUSHING	GP	ATT	GAIN	LOSS	NET	AVG	TD	LONG	AVG/G
Jerod Evans	10	132	748	140	608	4.6	6	55	60.8
Travon McMillian	10	123	604	38	566	4.6	4	69	56.6
Marshawn Williams	8	51	219	3	216	4.2	2	19	27.0
Sam Rogers	10	42	139	1	138	3.3	0	9	13.8
Cam Phillips	10	21	108	1	107	5.1	0	20	10.7
Brenden Motley	6	15	92	0	92	6.1	2	26	15.3
Shai McKenzie	6	20	82	6	76	3.8	1	9	12.7
C.J. Carroll	10	9	50	4	46	5.1	0	16	4.6
Bucky Hodges	10	7	32	0	32	4.6	0	7	3.2
Deshawn McClease	1	8	28	1	27	3.4	0	7	27.0
Isaiah Ford	10	3	27	11	16	5.3	0	26	1.6
Steven Peoples	10	2	13	0	13	6.5	0	7	1.3
D.J. Reid	4	3	11	0	11	3.7	0	5	2.8
Henri Murphy	9	1	3	0	3	3.0	0	3	0.3
Jack Click	1	2	2	1	1	0.5	0	2	1.0
Mitchell Ludwig	10	1	0	11	-11	-11.0	0	0	-1.1
TEAM	10	21	0	80	-80	-3.8	0	0	-8.0
TOTAL	10	461	2158	297	1861	4.0	15	69	186.1
OPPONENTS	10	382	1780	339	1441	3.8	16	56	144.1

PASSING	GP	EFFIC	ATT-CMP-INT	PCT	YDS	TD	LONG	AVG/G
Jerod Evans	10	155.77	188-298-4	63.1	2519	22	55	251.9
Brenden Motley	6	62.92	7-17-0	41.2	44	0	12	7.3
TEAM	10	0.00	0-2-0	0.0	0	0	0	0.0
Isaiah Ford	10	0.00	0-1-0	0.0	0	0	0	0.0
Jack Click	1	0.00	0-1-0	0.0	0	0	0	0.0
Sam Rogers	10	539.20	1-1-0	100.0	13	1	13	1.3
TOTAL	10	150.09	196-320-4	61.2	2576	23	55	257.6
OPPONENTS	10	105.85	145-296-10	49.0	1849	10	84	184.9

DECEMBRO	0.0	NO	VDO	AVO		LONG	AVO/0
RECEIVING	GP	NO.	YDS	AVG	TD	LONG	AVG/G
Isaiah Ford	10	58	795	13.7	7	47	79.5
Cam Phillips	10	46	633	13.8	2	55	63.3
Bucky Hodges	10	36	514	14.3	5	36	51.4
C.J. Carroll	10	14	173	12.4	0	29	17.3
Sam Rogers	10	13	192	14.8	3	52	19.2
Travon McMillian	10	9	81	9.0	2	22	8.1
Chris Cunningham	10	5	43	8.6	3	13	4.3
Henri Murphy	9	3	29	9.7	0	12	3.2
Shai McKenzie	6	3	28	9.3	0	17	4.7
Jaylen Bradshaw	7	3	25	8.3	0	10	3.6
Steven Peoples	10	2	40	20.0	1	27	4.0
Devin Wilson	5	2	13	6.5	0	8	2.6
Divine Deablo	10	1	8	8.0	0	8	0.8
Marshawn Williams	8	1	2	2.0	0	2	0.2
TOTAL	10	196	2576	13.1	23	55	257.6
OPPONENTS	10	145	1849	12.8	10	84	184.9

TEAM STATISTICS	HOKIES	
SCORING	334	212
Points Per Game	33.4	21.2
Points Off Turnovers	44	54
FIRST DOWNS	232	160
Rushing	92	67
Passing	124	76
Penalty	16	17
RUSHING YARDAGE	1861	1441
Yards gained rushing	2158	1780
Yards lost rushing	297	339
Rushing Attempts	461	382
Average Per Rush	4.0	3.8
Average Per Game	186.1	144.1
TDs Rushing	15	16
PASSING YARDAGE	2576	1849
Comp-Att-Int	196-320-4	145-296-10
Average Per Pass	8.1	6.2
Average Per Catch	13.1	12.8
Average Per Game	257.6	184.9
TDs Passing	23	10
TOTAL OFFENSE	4437	3290
Total Plays	781	678
Average Per Play	5.7	4.9
Average Per Game	443.7	329.0
KICK RETURNS: #-Yards	29-594	14-254
PUNT RETURNS: #-Yards	34-282	10-43
INT RETURNS: #-Yards	10-19	4-22
KICK RETURN AVERAGE	20.5	18.1
PUNT RETURN AVERAGE INT RETURN AVERAGE	8.3	4.3
	1.9	5.5
FUMBLES-LOST	22-14	17-7
PENALTIES-Yards	51-446	80-581
Average Per Game	44.6	58.1
PUNTS-Yards	50-1958	69-2875
Average Per Punt	39.2	41.7
Net punt average	37.5	36.1
KICKOFFS-Yards	66-4230	47-2948
Average Per Kick	64.1	62.7
Net kick average	40.5	41.0
TIME OF POSSESSION/Game	31:31	28:29
3RD-DOWN Conversions	62/153	41/149
3rd-Down Pct	41%	28%
4TH-DOWN Conversions	6/11	7/18
4th-Down Pct	55%	39%
SACKS BY-Yards	24-156	22-112
MISC YARDS	112	9
	40	27
TOUCHDOWNS SCORED		
TOUCHDOWNS SCORED FIELD GOALS-ATTEMPTS	17-23	8-13
		8-13 0-0
FIELD GOALS-ATTEMPTS	17-23	
FIELD GOALS-ATTEMPTS On-side Kicks	17-23 0-1	0-0

ATTENDANCE	HOKIES	OPPONENT
TOTAL	315139	145309
Games/Avg Per Game	5/63028	4/36327
Neutral Site Games		1/156990

SCORE BY QUARTERS	1ST	2ND	3RD	4TH	TOTAL
Virginia Tech	74	92	96	72	334
Opponents	29	78	42	63	212

PUNT RETURNS	NO.	YDS	AVG	TD	LONG
Greg Stroman	25	221	8.8	1	87
C.J. Carroll	6	70	11.7	0	19
Cam Phillips	1	1	1.0	0	0
Curtis Williams	1	-8	-8.0	0	0
TEAM	1	-2	-2.0	0	0
Adonis Alexander	0	0	0.0	0	0
TOTAL	34	282	8.3	1	87
OPPONENTS	10	43	4.3	0	20

INTERCPETIONS	NO.	YDS	AVG	TD	LONG
Greg Stroman	3	0	0.0	0	0
Terrell Edmunds	3	15	5.0	0	15
Mook Reynolds	2	4	2.0	0	3
Adonis Alexander	1	0	0.0	0	0
Andrew Motuapuaka	1	0	0.0	0	0
TOTAL	10	19	1.9	0	15
OPPONENTS	4	22	5.5	0	19

KICK RETURNS	NO.	YDS	AVG	TD	LONG
Greg Stroman	22	460	20.9	0	37
Der'Woun Greene	5	113	22.6	0	37
Sam Rogers	1	15	15.0	0	15
Tim Settle	1	6	6.0	0	4
Adonis Alexander	0	0	0.0	0	0
TOTAL	29	594	20.5	0	37
OPPONENTS	14	254	18.1	0	31

FUMBLE RETURNS	NO.	YDS	AVG	TD	LONG
Andrew Motuapuaka	1	9	9.0	0	9
Woody Baron	1	9	9.0	0	9
Adonis Alexander	0	0	0.0	1	0
TOTAL	2	18	9.0	1	9
OPPONENTS	1	71	71.0	1	71

FG SEQUENCE	VIRGINIA TECH	OPPONENTS
Liberty	52,(34),(34)	-
Tennessee	47,(26)	(34),47
Boston College	-	-
East Carolina	(20)	[26],(27)
North Carolina	(35),(28)	(28)
Syracuse	(36),45	[53],(51),51
Miami	(47),(27),(38),[42]	(29)
Pitt	(31),(21),(22),(26),(37),(22)	-
Duke	34,(27)	[30]
Georgia Tech	[38]	(40),(39),(35)
Notre Dame		
Virginia		
ACC Championship		
Numbers in (nevertheese)	indicate field and was made	

Numbers in (parentheses) indicate field goal was made. Numbers in [brackets] indicate field goal was blocked.

PUNTING	NO.	YDS	AVG	LONG	TB	FC	120	50+	BLKD
Mitchell Ludwig	48	1878	39.1	61	2	23	21	8	0
Greg Stroman	2	80	40.0	45	0	0	1	0	0
TOTAL	50	1958	39.2	61	2	23	22	8	0
OPPONENTS	69	2875	41.7	62	5	16	13	11	1

KICKOFFS	NO.	YDS	AVG	TB	OB	RETN	NET	YDLN
Joey Slye	66	4230	64.1	52	0	254	40.5	24
TOTAL	66	4230	64.1	52	0	254	40.5	24
OPPONENTS	47	2948	62.7	17	1	594	41.0	23

				PA	TS				
SCORING	TD	FGS	KICK	RUSH	RCV	PASS	DXP	SAFETY	POINTS
Joey Slye	0	17-22	37-38	0-0	0	0-0	0	0	88
Isaiah Ford	7	0-0	0-0	0-0	0	0-0	0	0	42
Travon McMillian	6	0-0	0-0	0-0	0	0-0	0	0	36
Jerod Evans	6	0-0	0-0	0-1	0	1-1	0	0	36
Bucky Hodges	5	0-0	0-0	0-0	0	0-0	0	0	30
Chris Cunningham	3	0-0	0-0	0-0	1	0-0	0	0	20
Sam Rogers	3	0-0	0-0	0-0	0	0-0	0	0	18
Cam Phillips	2	0-0	0-0	0-0	0	0-0	0	0	12
Marshawn Williams	2	0-0	0-0	0-0	0	0-0	0	0	12
Brenden Motley	2	0-0	0-0	0-0	0	0-0	0	0	12
Shai McKenzie	1	0-0	0-0	0-0	0	0-0	0	0	6
Greg Stroman	1	0-0	0-0	0-0	0	0-0	0	0	6
Adonis Alexander	1	0-0	0-0	0-0	0	0-0	0	0	6
Steven Peoples	1	0-0	0-0	0-0	0	0-0	0	0	6
TEAM	0	0-1	0-0	0-0	0	0-0	0	2	4
TOTAL	40	17-23	37-38	0-1	1	1-1	0	2	334
OPPONENTS	27	8-13	24-26	0-0	1	1-1	0	0	212

TOTAL OFFENSE	G	PLAYS	RUSH	PASS	TOTAL	AVG/G
Jerod Evans	10	430	608	2519	3127	312.7
Travon McMillian	10	123	566	0	566	56.6
Marshawn Williams	8	51	216	0	216	27.0
Sam Rogers	10	43	138	13	151	15.1
Brenden Motley	6	32	92	44	136	22.7
Cam Phillips	10	21	107	0	107	10.7
Shai McKenzie	6	20	76	0	76	12.7
C.J. Carroll	10	9	46	0	46	4.6
Bucky Hodges	10	7	32	0	32	3.2
Deshawn McClease	1	8	27	0	27	27.0
Isaiah Ford	10	4	16	0	16	1.6
Steven Peoples	10	2	13	0	13	1.3
D.J. Reid	4	3	11	0	11	2.8
Henri Murphy	9	1	3	0	3	0.3
Jack Click	1	3	1	0	1	1.0
Mitchell Ludwig	10	1	-11	0	-11	-1.1
TEAM	10	23	-80	0	-80	-8.0
TOTAL	10	781	1861	2576	4437	443.7
OPPONENTS	10	678	1441	1849	3290	329.0

01-19 20-29

LIELD GOVES		I UIVI-I UIA	rui	01-10	20-20	00-00	70-70	30-33	24	9.10
Joey Slye		17-22	77.3	0-0	9-9	7-8	1-4	0-1	47	1
TEAM		0-1	0.0	0-0	0-0	0-1	0-0	0-0	0	1
ALL PURPOSE	G	RUSH	RE	C	PR	KOR	IR	TOT	A۱	VG/G
Isaiah Ford	10		79	5	0	0	0	811		81.1
Cam Phillips	10	107	63	3	1	0	0	741		74.1
Greg Stroman	9	0	1	0	221	460	0	681		75.7
Travon McMillian	10		8	1	0	0	0	647		64.7
Jerod Evans	10			0	0	0	0	608		60.8
Bucky Hodges	10		514		0	0	0	546		54.6
Sam Rogers	10		193		0	15	0	345		34.5
C.J. Carroll	10		173	3	70	0	0	289		28.9
Marshawn Williams	8	216		2	0	0	0	218		27.2
Der'Woun Greene	8	0		0	0	113	0	113		14.1
Shai McKenzie	6		2	8	0	0	0	104		17.3
Brenden Motley	6	92		0	0	0	0	92		15.3
Steven Peoples	10	13	4	0	0	0	0	53		5.3
Chris Cunningham	10	0	4:		0	0	0	43		4.3
Henri Murphy	9	_	2	9	0	0	0	32		3.6
Deshawn McClease	1	27		0	0	0	0	27		27.0
Jaylen Bradshaw	7		2		0	0	0	25		3.6
Terrell Edmunds	9	_		0	0	0	15	15		1.7
Devin Wilson	5		1	3	0	0	0	13		2.6
D.J. Reid	4	11		0	0	0	0	11		2.8
Adonis Alexander	9	_		0	0	0	0	10		1.1
Divine Deablo	10	0		8	0	0	0	8		0.8
Tim Settle	10			0	0	6	0	6		0.6
Mook Reynolds	10	0		0	0	0	4	4		0.4
Jack Click	1	1		0	0	0	0	1		1.0
Curtis Williams	9	-		0	-8	0	0	-8		-0.9
Mitchell Ludwig	10			0	0	0	0	-11		-1.1
TEAM	10			0	-2	0	0	-82		-8.2
TOTAL	10		257		282	594	19	5342		534.2
OPPONENTS	10	1441	184	9	43	254	22	3609	3	360.9

DEFENSIVE STATISTICS

DEFENSIVE STATISTICS			TACKLES	3		SACKS		PASS DEF		FUM	BLES	BLKD	
LEADERS	GP-GS	SOLO	AST	TOTAL	TFL/YDS	NO-YARDS	INT-YDS	BRUP	QBH	RCV-YDS	FF	KICK	SAFETY
54 Andrew Motuapuaka	10	40	45	85	5.0-18	2.0-11	1-0	4	4	1-9	1		
49 Tremaine Edmunds	10	41	38	79	15.0-55	4.5-27		1	7	1-0	1		
19 Chuck Clark	10	37	31	68	2.5-5			2			1		
22 Terrell Edmunds	10	34	27	61	1.5-3		3-15	3		1-0			
60 Woody Baron	10	32	14	46	16.0-60	4.5-25			4	1-9			
6 Mook Reynolds	10	25	20	45	3.5-11		2-4	5	3				
99 Vinny Mihota	10	18	21	39	7.0-23	2.0-16			3			1	
31 Brandon Facyson	10	23	9	32	3.0-13			8			2		
94 Trevon Hill	10	10	16	26	4.5-16	1.5-9			3				
98 Ricky Walker	10	10	14	24	5.5-23	1.5-14		4	2				
4D Ken Ekanem	9	12	11	23	5.5-29	4.5-28		2	8				
25 Adonis Alexander	9	14	8	22	1.0-1		1-0	4					
97 Tim Settle	10	4	9	13	3.5-7				1			1	
24 Anthony Shegog	10	4	8	12	2.0-6	0.5-1		2	1	1-0			
3 Greg Stroman	9	5	6	11			3-0	8				1	
8 Nigel Williams	8	6	4	10	2.0-4	0.5-1		1	1				
56 Sean Huelskamp	10	2	3	5									
14 Tavante Beckett	10	1	3	4									
2D Curtis Williams	9	1	2	3									
5 Cam Phillips	10		3	3	1.0-17	0.5-8						1	
91 Steve Sobczak	8		3	3	0.5-4	0.5-4							
11 Houshun Gaines	8		3	3	0.5-1	0.5-1							
88 Divine Deablo	10	2	1	3							1		
43 Seth Dooley	8	2	1	3	1.5-7	0.5-4							
23 Der'Woun Greene	8	2	1	3						1-0			
20 Deon Newsome	8		2	2									
32 Steven Peoples	10		2	2									
90 Mitchell Ludwig	10	1	1	2									
26 Jovonn Quillen	8	1	1	2						1-0			
96 Jimmie Taylor	2		2	2	0.5-1								
46 Joey Slye	10	1		1									
50 Jamieon Moss	1	1		1									
44 Tre Hubbard	3	1		1							1		
38 Alden Carpenter	1	1		1									
42 Marshawn Williams	8		1	1									
37 Johnathan Galante	9		1	1									
21 Reggie Floyd	9		1	1	0.5-7	0.5-7							
TM TEAM	10												2
TOTAL	10	331	312	643	82-311	24-156	10-19	44	37	7-18	7	4	2
OPPONENTS	10	406	406	812	63.0-213	22-112	4-22	22	28	14-71	11	3	

RHS	HIN	G T	ΔCK	LES

PLAYER	NO.
Andrew Motuapuaka	65
Tremaine Edmunds	57
Chuck Clark	46
Terrell Edmunds	37
Woody Baron	37
Vinny Mihota	34
Ricky Walker	21
Trevon Hill	21
Mook Reynolds	21
Ken Ekanem	16
Tim Settle	12
Brandon Facyson	11
Nigel Williams	9
Adonis Alexander	8
Anthony Shegog	7
Tavante Beckett	4
Sean Huelskamp	4
Greg Stroman	3
Der'Woun Greene	3
Steve Sobczak	2
Curtis Williams	2
Houshun Gaines	2

PLAYER	NO.
Deon Newsome	2
Jimmie Taylor	2
Marshawn Williams	1
Jamieon Moss	1
Seth Dooley	1
TOTALS	429

	PASSING IACI	NLES
ı	PLAYER	NO.
	Mook Reynolds	23
	Terrell Edmunds	21

LEATER	110.
Mook Reynolds	23
Terrell Edmunds	21
Brandon Facyson	18
Chuck Clark	16
Andrew Motuapuaka	16
Tremaine Edmunds	16
Adonis Alexander	14
Greg Stroman	8
Woody Baron	3
Trevon Hill	3
Vinny Mihota	2
Tim Settle	1
Ken Ekanem	1
Cam Phillips	1
Ricky Walker	1
Seth Dooley	1
TOTALS	145

SPECIAL TEAMS TACKLES

PLAYER	TOTAL	KO	PUNT
Chuck Clark	5	5	0
Anthony Shegog	4	2	2
Terrell Edmunds	3	0	3
Steven Peoples	2	2	0
Divine Deablo	2	2	0
Jovonn Quillen	2	2	0
Mitchell Ludwig	2	0	2
Alden Carpenter	1	1	0
Mook Reynolds	1	0	1
Johnathan Galante	1	0	1
Joey Slye	1	0	1
Sean Huelskamp	1	0	1
Curtis Williams	1	1	0
TOTALS	26	15	11



RED ZONE ANALYSIS

١	/	R	G	11	V	Α	T	Е	С	ŀ	1

	IIA ILCII			TIME	TIMES	TOTAL		RUSH	PASS	FG		FAILED TO SCORE INSIDE RZ						
DATE	OPPONENT	8	CORE	IN RZ	SCORED	PTS	TDS	TDS	TDS	MADE	FG ATT	DOWNS	INT	FUMB	HALF	GAME		
Sep 03	Liberty	W	36-13	6	5	27	3	0	3	2	0	0	0	1	0	0		
Sep 10	vs. Tennessee	L	24-45	3	3	17	2	1	1	1	0	0	0	0	0	0		
Sep 17	Boston College	W	49-0	5	5	35	5	1	4	0	0	0	0	0	0	0		
Sep 24	East Carolina	W	54-17	5	4	24	3	2	1	1	0	1	0	0	0	0		
Oct 08	at North Carolina	W	34-3	6	5	27	3	2	1	2	0	0	0	1	0	0		
Oct 15	at Syracuse	L	17-31	5	3	17	2	0	2	1	1	0	1	0	0	0		
Oct 20	Miami	W	37-16	4	4	24	3	0	3	1	0	0	0	0	0	0		
Oct 27	at Pittsburgh	W	39-36	9	9	39	3	1	2	6	0	0	0	0	0	0		
Nov O5	at Duke	W	24-21	4	3	17	2	2	0	1	1	0	0	0	0	0		
Nov 12	Georgia Tech	L	20-30	4	3	20	3	2	1	0	1	0	0	0	0	0		
Nov 19	at Notre Dame																	
Nov 26	Virginia																	
Dec 03	Atantic vs. Costal																	
	Totals 44 of 51 (86.3%)				44	247	29	11	18	15	3	1	1	2	0	0		

OPPONENT

OFFOI	TIME TIMES TOTAL RUSH PASS FG FAILED TO SCORE INSIDE RZ																
		1		TIME				RUSH	PASS								
DATE	OPPONENT	8	CORE	IN RZ	SCORED	PTS	TDS	TDS	TDS	MADE	FG ATT	DOWNS	INT	FUMB	HALF	GAME	
Sep 03	Liberty	W	36-13	1	1	6	1	1	0	0	0	0	0	0	0	0	
Sep 10	vs. Tennessee	L	24-45	5	5	31	4	2	2	1	0	0	0	0	0	0	
Sep 17	Boston College	W	49-0	0	0	0	0	0	0	0	0	0	0	0	0	0	
Sep 24	East Carolina	W	54-17	3	1	3	0	0	0	1	1	1	0	0	0	0	
Oct 08	at North Carolina	W	34-3	2	1	3	0	0	0	1	0	1	0	0	0	0	
Oct 15	at Syracuse	L	17-31	3	2	14	2	2	0	0	0	1	0	0	0	0	
Oct 20	Miami	W	37-16	2	1	3	0	0	0	1	0	1	0	0	0	0	
Oct 27	at Pittsburgh	W	39-36	5	5	36	5	4	1	0	0	0	0	0	0	0	
Nov 05	at Duke	W	24-21	5	3	21	3	3	0	0	1	1	0	0	0	0	
Nov 12	Georgia Tech	L	20-30	3	3	13	1	1	0	2	0	0	0	0	0	0	
Nov 19	at Notre Dame																
Nov 26	Virginia																
Dec 03	Atantic vs. Costal																
	Totals 22 of 29 (75.9%)				22	130	16	13	3	6	2	5	0	0	0	0	

36

26 46

6 9

MONEY PLAYS

Money plays are defined as plays resulting in first down or a touchdown.

RECEPTIONS Isaiah Ford

Bucky Hodges

Cam Phillips

C.J. Carroll

Sam Rogers

Travon McMillian

Chris Cunningham

RUSHERS	1ST	TD	NO.	ATT
Jerod Evans	37	6	40	109
Travon McMillian	22	4	23	123
Marshawn Williams	8	2	10	51
Cam Phillips	6	0	6	21
Shai McKenzie	5	1	6	20
Brenden Motley	4	2	5	15
Sam Rogers	3	0	3	42
C.J. Carroll	3	0	3	9
Isaiah Ford	1	0	1	3
Deshawn McClease	1	0	1	8
D.J. Reid	1	0	1	3
Steven Peoples	1	0	1	2
TOTALS	92	15	100	439
1st DOWN TOTALS	22	7	28	207

2nd DOWN TOTALS 37 4 38 145

2

2 5

29 78

3rd DOWN TOTALS 29

4th DOWN TOTALS 4

oteven i cohico				
Shai McKenzie	2	0	2	3
Jaylen Bradshaw	2	0	2	3
Henri Murphy	2	0	2	3
Devin Wilson	1	0	1	2
			400	400
TOTALS	124	23	133	196
TOTALS	124	23	133	196
1st DOWN TOTALS	41	11	133	81
	41			
1st DOWN TOTALS	41	11	45	81

4th DOWN TOTALS 1 0 1 1

24 5 26

26

9 0 9 14

6

3 9 13

2

3 5 5

	HOKIES		OPPOI	NENTS
OBTAINED	#	AVG	#	AVG
Kickoff	47	25.6	67	24.7
Punt	69	32.6	50	24.6
Field goal	5	33.6	6	28.7
Fumble	7	69.3	14	53.4
Interception	10	50.8	4	36.2
Downs	11	38.5	5	36.4
All drives	1/10	33 8	1/6	28.3

DRIVE START AVERAGES

SUPERLATIVES

Rushes	21	Jerod Evans at North Carolina (Oct 08, 2016)
Yards Rushing	131	Travon McMillian vs Miami (Oct 20, 2016)
TD Rushes	2	Jerod Evans vs Georgia Tech (Nov 12, 2016)
Long Rush	69	Travon McMillian vs Tennessee (Sep 10, 2016)
Pass attempts	45	Jerod Evans vs Georgia Tech (Nov 12, 2016)
Pass completions	32	Jerod Evans vs Georgia Tech (Nov 12, 2016)
Yards Passing	406	Jerod Evans at Pitt (Oct 27, 2016)
TD Passes	5	Jerod Evans vs Boston College (Sep 17, 2016)
Long Pass	55	Jerod Evans vs East Carolina (Sep 24, 2016)
Receptions	11	Isaiah Ford vs Liberty (Sep 03, 2016
Yards Receiving	145	Bucky Hodges at Pitt (Oct 27, 2016)
TD Receptions	2	Bucky Hodges vs Liberty (Sep 03, 2016)
		Isaiah Ford vs Boston College (Sep 17, 2016)
		Bucky Hodges vs Miami (Oct 20, 2016)
Long Reception	55	Cam Phillips vs East Carolina (Sep 24, 2016)
Field Goals	6	Joey Slye at Pitt (Oct 27, 2016)
Long Field Goal	47	Joey Slye vs Miami (Oct 20, 2016)
Punts	6	Mitchell Ludwig vs Boston College (Sep 17, 2016)
		Mitchell Ludwig vs East Carolina (Sep 24, 2016)
		Mitchell Ludwig at Duke (Nov 05, 2016)
Punting Avg	47.6	Mitchell Ludwig vs Miami (Oct 20, 2016)
Long Punt	61	Mitchell Ludwig vs Miami (Oct 20, 2016)
Punts inside 20	4	Mitchell Ludwig vs Boston College (Sep 17, 2016)
		Mitchell Ludwig vs Miami (Oct 20, 2016)
Long Punt Return	87	Greg Stroman vs East Carolina (Sep 24, 2016)
Long Kickoff Return	37	Greg Stroman at Syracuse (Oct 15, 2016)
		Der'Woun Greene vs Georgia Tech (Nov 12, 2016)
Tackles	16	Tremaine Edmunds at Syracuse (Oct 15, 2016)
Sacks	2.5	Woody Baron vs Miami (Oct 20, 2016)
Tackles For Loss	4.5	Woody Baron vs Miami (Oct 20, 2016)
Interceptions	2	Greg Stroman vs Liberty (Sep 03, 2016)
		Mitchell Ludwig at Duke (Nov 05, 2016)
Punting Avg	47.6	Mitchell Ludwig vs Miami (Oct 20, 2016)
Long Punt	61	Mitchell Ludwig vs Miami (Oct 20, 2016)
Punts inside 20	4	Mitchell Ludwig vs Boston College (Sep 17, 2016)
		Mitchell Ludwig vs Miami (Oct 20, 2016)
Long Punt Return	87	Greg Stroman vs East Carolina (Sep 24, 2016)
Long Kickoff Return	37	Greg Stroman at Syracuse (Oct 15, 2016)
Tackles	16	Tremaine Edmunds at Syracuse (Oct 15, 2016)
Sacks	2.5	Woody Baron vs Miami (Oct 20, 2016)
Tackles For Loss	4.5	Woody Baron vs Miami (Oct 20, 2016)
Interceptions	2	Greg Stroman vs Liberty (Sep 03, 2016)

TEA	ΝЛ	CAI	м	ш	GHS
IEA	IVI	GAI		п	GUS

IEAW GAWE HI	апо	
Rushes	66	at North Carolina (Oct 08, 2016)
Yards Rushing	251	vs Miami (Oct 20, 2016)
Yards Per Rush	5.7	vs Miami (Oct 20, 2016)
TD Rushes	3	vs East Carolina (Sep 24, 2016)
Pass attempts	47	vs Georgia Tech (Nov 12, 2016)
Pass completions	32	vs Georgia Tech (Nov 12, 2016)
Yards Passing	406	at Pitt (Oct 27, 2016)
Yards Per Pass	12.8	vs East Carolina (Sep 24, 2016)
TD Passes	5	vs Boston College (Sep 17, 2016)
Total Plays	89	vs Liberty (Sep 03, 2016)
Total Offense	556	at Pitt (Oct 27, 2016)
Yards Per Play	6.8	vs East Carolina (Sep 24, 2016)
Points	54	vs East Carolina (Sep 24, 2016)
Sacks By	8	vs Miami (Oct 20, 2016)
First Downs	29	at Pitt (Oct 27, 2016)
Penalties	8	vs Tennessee (Sep 10, 2016)
Penalty Yards	95	vs Tennessee (Sep 10, 2016)
Turnovers	5	vs Tennessee (Sep 10, 2016)
Interceptions By	3	vs Liberty (Sep 03, 2016)
Punts	6	vs Boston College (Sep 17, 2016)
		vs East Carolina (Sep 24, 2016)
		at Duke (Nov 05, 2016)
Punting Avg	47.6	vs Miami (Oct 20, 2016)
Long Punt	61	vs Miami (Oct 20, 2016)
Punts inside 20	4	vs Boston College (Sep 17, 2016)
		vs Miami (Oct 20, 2016)
Long Punt Return	87	vs Fast Carolina (Sen 24, 2016)

OPPONENT INDIVIDUAL GAME HIGHS

Rushes	32	Jordan, M., vs Georgia Tech (Nov 12, 2016)
Yards Rushing	143	Marshall, M., vs Georgia Tech (Nov 12, 2016)
TD Rushes	3	Conner, J., at Pitt (Oct 27, 2016)
Long Rush	56	Marshall, M., vs Georgia Tech (Nov 12, 2016)
Pass attempts	53	Dungey, E., at Syracuse (Oct 15, 2016)
Pass completions	28	Dungey, E., at Syracuse (Oct 15, 2016)
Yards Passing	362	NELSON, Philip, vs East Carolina (Sep 24, 2016)
TD Passes	3	Dobbs, J., vs Tennessee (Sep 10, 2016)
Long Pass	84	Strickland, D., at Syracuse (Oct 15, 2016)
Receptions	11	Philips, E., at Syracuse (Oct 15, 2016)
Yards Receiving	179	WILLIAMS, Jimmy, vs East Carolina (Sep 24, 2016)
TD Receptions	2	WILLIAMS, Jimmy, vs East Carolina (Sep 24, 2016)
Long Reception	84	Estime, B., at Syracuse (Oct 15, 2016)
Field Goals	3	Butker, H., vs Georgia Tech (Nov 12, 2016)
Long Field Goal	51	Murphy, C., at Syracuse (Oct 15, 2016)
Punts	13	Knoll,M, vs Boston College (Sep 17, 2016)
Punting Avg	48.7	Hofrichter, S., at Syracuse (Oct 15, 2016)
Long Punt	62	GREGORY, Worth, vs East Carolina (Sep 24, 2016)
Punts inside 20	4	Rodwell, R., vs Georgia Tech (Nov 12, 2016)
Long Punt Return	20	Estime, B., at Syracuse (Oct 15, 2016)
Long Kickoff Return	31	Willis,M, vs Boston College (Sep 17, 2016)
Tackles	16	Humphreys, B, at Duke (Nov 05, 2016)
Sacks	2.0	Saint-Amour, A., vs Georgia Tech (Nov 12, 2016)
Tackles For Loss	3.0	Price, E., at Pitt (Oct 27, 2016)
Interceptions	2	Austin, Law., vs Georgia Tech (Nov 12, 2016)

OPPONENT TEAM GAME HIGHS

| Dischara | Vs Georgia Tech (Nov 12, 2016) |

Rushes	58	vs Georgia Tech (Nov 12, 2016)
Yards Rushing	309	vs Georgia Tech (Nov 12, 2016)
Yards Per Rush	5.6	at Pitt (Oct 27, 2016)
TD Rushes	4	at Pitt (Oct 27, 2016)
Pass attempts	55	at Syracuse (Oct 15, 2016)
Pass completions	30	at Syracuse (Oct 15, 2016)
Yards Passing	405	at Syracuse (Oct 15, 2016)
Yards Per Pass	12.1	at Pitt (Oct 27, 2016)
TD Passes	3	vs Tennessee (Sep 10, 2016)
Total Plays	100	at Syracuse (Oct 15, 2016)
Total Offense	561	at Syracuse (Oct 15, 2016)
Yards Per Play	8.3	at Pitt (Oct 27, 2016)
Points	45	vs Tennessee (Sep 10, 2016)
Sacks By	5	vs Georgia Tech (Nov 12, 2016)
First Downs	32	at Syracuse (Oct 15, 2016)
Penalties	13	vs Liberty (Sep 03, 2016)
Penalty Yards	93	vs Boston College (Sep 17, 2016)
Turnovers	4	vs Liberty (Sep 03, 2016)
		at North Carolina (Oct 08, 2016)
Interceptions By	2	vs Georgia Tech (Nov 12, 2016)
Punts	13	vs Boston College (Sep 17, 2016)
Punting Avg	48.7	at Syracuse (Oct 15, 2016)
Long Punt	62	vs East Carolina (Sep 24, 2016)
Punts inside 20	4	vs Georgia Tech (Nov 12, 2016)
Long Punt Return	20	at Syracuse (Oct 15, 2016)

LONG PLAYS BY THE NUMBERS

LONG PLAYS BY YARDS	NO.	TD
100+	0	0
90-99	0	0
80-89	1	1
70-79	0	0
60-69	1	1
50-59	4	2
40-49	3	0
30-39	15	2
20-29	49	5

LONG PLAYS BY TYPE	NO.	TD
Rushing	12	4
Passing	42	6
Punt returns	3	1
Kick returns	16	0
Interceptions	0	0
Fumble returns	0	0
Other	1	1
TOTAL	74	12

LONGEST PLAYS OF THE YEAR

Rushi	ng	
69	Travon McMillian vs Tennessee	Sept. 10

Rus	hing Touchdown	
69	Travon McMillian vs Tennessee	Sent 10

ı as	ally	
55	Cam Phillips from Jerod Evans	
	vs East Carolina	Sept. 2

газа	Silly Touchuown	
55	Cam Phillips from Jerod Evans	
	vs East Carolina	Sent. 24

	t Hotain	
87	Greg Stroman vs East Carolina	Sept. 24

Kick	Return	
37	Der'Woun Greene vs Georgia Tech	Nov. 12
37	Greg Stroman vs Syracuse	Oct. 15

INTE	erception Keturn	
15	Terrell Edmunds vs Liberty	Sept. 3

Fumble Return

· uiii	DIC ROLLIN	
9	Andrew Motuapuaka vs Boston College	Sept. 17
9	Woody Baron vs North Carolina	Oct. 8

Field	d Goal Return	
75	Adonis Alexander vs Duke	Nov. S

Tunt	
61 Mitchell Ludwig vs Miami	Oct. 20

Field	d Goal	
47	Joey Slye vs Miami	Oct. 20

20-Y	ARD	PLAYS
YARDS	TYPE	PLAYER(S)

YARDS	TYPE	PLAYER(S)	OPPONENT
*87	PR	Greg Stroman	East Carolina
*75	FGR	Adonis Alexander	Duke
*69	Rush	Travon McMillian	Tennessee
*55	Rush	Jerod Evans	East Carolina
*55	Pass	Cam Phillips from Jerod Evans	East Carolina
52	Pass	Sam Rogers from Jerod Evans	Miami
52	Pass	Cam Phillips from Jerod Evans	Syracuse
47	Pass	Isaiah Ford from Jerod Evans	Boston College
45	Pass	Isaiah Ford from Jerod Evans	East Carolina
41	Pass	Cam Phillips from Jerod Evans	Pitt
39	Pass	Isaiah Ford from Jerod Evans	East Carolina
37	Rush	Jerod Evans	Liberty
37	KR	Greg Stroman	Syracuse
37	KR	Der'Woun Greene	Georgia Tech
36	Pass	Bucky Hodges from Jerod Evans	Pitt
36	Pass	Cam Phillips from Jerod Evans	Boston College
35	Pass	Cam Phillips from Jerod Evans	Pitt
35	Pass	Bucky Hodges from Jerod Evans	East Carolina
34	Rush	Travon McMillian	Miami
*34	Rush	Jerod Evans	Miami
34	KR	Greg Stroman	Tennessee
33	KR	Greg Stroman	Liberty
31	Pass	Bucky Hodges from Jerod Evans	Pitt
*30	Pass	Isaiah Ford from Jerod Evans	Boston College
30	Pass	Sam Rogers from Jerod Evans	Tennessee
		,	
29	Pass	C.J. Carroll from Jerod Evans	Syracuse
29	PR	Greg Stroman	Boston College
28	Pass	Bucky Hodges from Jerod Evans	North Carolina
28	KR	Greg Stroman	Liberty
28	KR	Greg Stroman	Tennessee
27	Pass	Isaiah Ford from Jerod Evans	Pitt
27	Pass	Steven Peoples from Jerod Evans	Syracuse
27	Pass	C.J. Carroll from Jerod Evans	Boston College
27	Pass	Bucky Hodges from Jerod Evans	Syracuse

YARDS	TYPE	PLAYER(S)	OPPONENT
26	Pass	Isaiah Ford from Jerod Evans	Pitt
*26	Rush	Brenden Motley	Boston College
26	KR	Greg Stroman+Greg Stroman	North Carolina
26	KR	Greg Stroman	East Carolina
26	Rush	Isaiah Ford	Pitt
25	Pass	Isaiah Ford from Jerod Evans	Liberty
*24	Pass	Isaiah Ford from Jerod Evans	East Carolina
24	Pass	Isaiah Ford from Jerod Evans	Pitt
24	Pass	C.J. Carroll from Jerod Evans	Georgia Tech
23	Pass	Cam Phillips from Jerod Evans	Duke
*23	Pass	Cam Phillips from Jerod Evans	Liberty
23	Pass	Bucky Hodges from Jerod Evans	Pitt
22	Pass	Isaiah Ford from Jerod Evans	Duke
*22	Pass	Sam Rogers from Jerod Evans	North Carolina
22	KR	Greg Stroman	East Carolina
22	Pass	Travon McMillian from Jerod Evans	Duke
22	Rush	Travon McMillian	Miami
22	Pass	Isaiah Ford from Jerod Evans	Liberty
21	KR	Greg Stroman	Tennessee
21	Rush	Travon McMillian	Duke
21	Pass	Cam Phillips from Jerod Evans	Syracuse
21	KR	Greg Stroman	Boston College
21	KR	Greg Stroman	Duke
21	KR	Der'Woun Greene	Georgia Tech
21	KR	Greg Stroman	Syracuse
20	KR	Der'Woun Greene	Duke
20	Pass	Bucky Hodges from Jerod Evans	Pitt
20	Pass	Cam Phillips from Jerod Evans	Miami
20	Pass	Sam Rogers from Jerod Evans	Georgia Tech
20	Pass	C.J. Carroll from Jerod Evans	Georgia Tech
20	Pass	Sam Rogers from Jerod Evans	Miami
20	Rush	Travon McMillian	Miami
20	Pass	Bucky Hodges from Jerod Evans	Syracuse
20	Pass	Isaiah Ford from Jerod Evans	Liberty
20	Rush	Jerod Evans	Miami
20	KR	Der'Woun Greene	Duke
*20		Bucky Hodges from Jerod Evans	Liberty
		Cam Phillips	Pitt
20	Rush	Laili Fillilips	FILL
20 20	Rush	Bucky Hodges from Jerod Evans	Duke

^{*} Touchdown Scored On Play

20-YARD PLUS PLAYS BY PLAYER

PLAYER	NO.		RUSH	PASS	KR	PR	IR	FR
Greg Stroman	15	1	0	0	12	3	0	0
Isaiah Ford	13	2	1	12	0	0	0	0
Cam Phillips	10	2	1	9	0	0	0	0
Bucky Hodges	10	1	0	10	0	0	0	0
Travon McMillian	6	1	5	1	0	0	0	0
Sam Rogers	5	1	0	5	0	0	0	0
Jerod Evans	4	2	4	0	0	0	0	0
Der'Woun Greene	4	0	0	0	4	0	0	0
C.J. Carroll	4	0	0	4	0	0	0	0
Brenden Motley	1	1	1	0	0	0	0	0
Adonis Alexander	1	1	0	0	0	0	0	1
Steven Peoples	1	0	0	1	0	0	0	0
TOTAL	74	12	12	42	16	3	0	1

2016 VIRGINIA TECH SCORING DRIVES

Πŧr	Ωnn	Scoring Play	Plays-YdsTOP
u ur. 1	Opp. Liberty	Phillips, C 23 Pass From Evans, J (Slye, Joey)	2-24-0:33
2	Liberty	FG Slye, Joey 34	10-54-3:27
2	Liberty	Ford, 1 5 Pass From Evans, J (Slye, Joey)	9-63-2:50
2	Liberty	Hodges, B 18 Pass From Evans, J (Slye, Joey)	8-70-2:16
3	Liberty	Team Safety	-
3	Liberty	Hodges, B 20 Pass From Evans, J (Slye, Joey)	7-50-2:40
4	Liberty	FG Slye, Joey 34	17-80-6:36
1	Tennessee	Rogers, S 7 Pass From Evans, J (Slye, Joey)	8-62-3:11
1	Tennessee	McMillian, T 69 Rush (Slye, Joey)	2-77-0:47
3	Tennessee	FG Slye, Joey 26	7-42-3:16
4	Tennessee	McKenzie, S 2 Rush (Slye, Joey)	10-79-3:00
1	Boston College	McMillian, T 15 Pass From Evans, J (Slye, Joey)	8-58-2:37
1	Boston College	Ford, I 8 Pass From Evans, J (Slye, Joey)	7-55-3:21
2	Boston College	Ford, I 30 Pass From Evans, J (Slye, Joey)	1-30-0:07
3	Boston College	Cunningham, C 7 Pass From Evans, J (Slye, Joey)	6-77-2:16
3	Boston College	Rogers, S 4 Pass From Evans, J (Slye, Joey)	7-42-2:57
3	Boston College	McMillian, T 7 Rush (Slye, Joey)	6-80-2:34
4 1	Boston College East Carolina	Motley, B 26 Rush (Slye, Joey) Stroman, G 87 Punt Return (Slye, Joey)	10-82-4:17 -
1	East Carolina	Williams, M 6 Rush (Slye, Joey)	6-66-2:13
2	East Carolina	Ford, I 24 Pass From Evans, J (Slye, Joey)	6-57-2:06
2	East Carolina	McMillian, T 13 Pass From Evans, J (Slye, Joey)	3-24-1:07
2	East Carolina	FG Slye, Joey 20	5-52-2:21
2	East Carolina	Phillips, C 55 Pass From Evans, J (Slye, Joey)	5-70-1:38
3	East Carolina	Team Safety	-
3	East Carolina	Evans, J 55 Rush (Slye, Joey)	1-50-0:17
4	East Carolina	Motley, B 1 Rush (Slye, Joey)	3-15-0:54
1	North Carolina	FG Slye, Joey 35	4-3-0:49
1	North Carolina	FG Slye, Joey 28	9-28-3:47
2	North Carolina	Cunningham, C 1 Pass From Evans, J (Slye, Joey)	6-41-1:55
3	North Carolina	Rogers, S 22 Pass From Evans, J (Slye, Joey)	1-22-0:06
3	North Carolina	Evans, J 1 Rush (Slye, Joey)	4-4-1:48
4	North Carolina	McMillian, T 4 Rush (Slye, Joey)	4-29-2:01
1	Syracuse	FG Slye, Joey 36	9-49-3:40
3	Syracuse	Ford, I 12 Pass From Evans, J (kick blocked)	9-83-3:41
4 1	Syracuse Miami	Hodges, B 10 Pass From Evans, J (Cunningham, C pass)	8-66-2:43
2	Miami	FG Slye, Joey 47 FG Slye, Joey 27	8-35-2:40 6-35-2:15
2	Miami	Hodges, B 7 Pass From Evans, J (Slye, Joey)	3-83-0:51
2	Miami	FG Slye, Joey 38	10-51-2:44
3	Miami	Hodges, B 12 Pass From Evans, J (Slye, Joey)	4-70-1:34
3	Miami	Peoples, S 13 Pass From Rogers, S (Slye, Joey)	9-75-3:56
4	Miami	Evans, J 34 Rush (Slye, Joey)	6-75-3:06
1	Pittsburgh	FG Slye, Joey 31	10-76-4:01
1	Pittsburgh	FG Slye, Joey 21	7-15-2:54
2	Pittsburgh	FG Slye, Joey 22	9-46-4:05
2	Pittsburgh	Cunningham, C 11 Pass From Evans, J (Slye, Joey)	7-76-2:14
3	Pittsburgh	FG Slye, Joey 26	12-70-4:27
3	Pittsburgh	FG Slye, Joey 37	7-50-2:03
3	Pittsburgh	Williams, M 2 Rush (Slye, Joey)	5-68-1:37
4	Pittsburgh	FG Slye, Joey 22	10-70-3:46
4	Pittsburgh	Ford, I 16 Pass From Evans, J (Slye, Joey)	3-57-0:31
1	Duke	McMillian, T 14 Rush (Slye, Joey)	6-54-2:17
2	Duke	Alexander 75 yd Blocked Field Goal Return (Slye, Joey)	- 10 CC 4-01
2	Duke	Evans, J 7 Rush (Slye, Joey)	12-66-4:31
4 3	Duke Georgia Tech	FG Slye, Joey 27 Ford, I 5 Pass From Evans, J (Slye, Joey)	14-68-4:46 7-26-2:16
3 4	Georgia Tech	Evans, J 8 Rush (Slye, Joey)	7-26-2:16 13-80-3:1/
4	Georgia Tech	Evans, J 7 Rush	13-89-3:14 12-93-2:25
7	Totals	Lyano, O 1 Naon	388-3032-140:04
	Average Scoring D	rive	6.9 plays-54.1 yd:
	go oooning D	···· ·	5.5 p.ujo 54.1 yu

VIRGINIA TECH SCORING

59 Total Scores (15 Run, 23 Pass, 17 FG, 1 S.T., 2 Safety, 0 Defense)
14 First Quarter Scores (3 Run, 4 Pass, 6 FG, 1 S.T., 0 Safety, 0 Defense)
15 Second Quarter Scores (1 Run, 9 Pass, 5 FG, 0 S.T., 0 Safety, 0 Defense)
17 Third Quarter Scores (4 Run, 8 Pass, 3 FG, 2 S.T., 2 Safety, 0 Defense)
12 Fourth Quarter Scores (7 Run, 2 Pass, 3 FG, 0 S.T., 0 Safety, 0 Defense)
0 Overtime Scores (0 Run, 0 Pass, 0 FG, 0 S.T., 0 Safety, 0 Defense)

Most plays in a scoring drive:

17 plays - vs. Liberty (17-80-6:36 FG)
Longest scoring drive:
93 yards - vs. Georgia Tech (12-93-2:25 TD)
Longest TOP scoring drive:
6:36 - vs. Liberty (17-80-6:36 FG)
Average TOP on offensive scoring drives:
2:30

OPPONENTS

Most plays in a scoring drive:	17 plays - vs. Syracuse (17-75-5:57 TD)
Longest scoring drive:	85 yards - vs. Duke (11-85-4:00 TD)
Longest TOP scoring drive:	7:27 - vs. Georgia Tech (13-47-7:27 TD)
Average TOP on offensive scoring drives:	2:26

TEAM GAME-BY-GAME

<u>virgin</u>	<u>IA TECH</u>																					
			RUSHI	NG			RIAVAI	VING		PAS	SSING				KICK R	3 (U)	N		PUNT F	RETURN		TOT
DATE	OPPONENT	NO.	YDS	TD	LG	NO.	YDS	TD	LG	CMP-ATT-INT	YDS	TD	LG	NO	YDS	TD	LG	NO	YDS	TD	LG	OFF
Sep 03	Liberty	48	206	0	37	25	252	4	25	25-41-0	252	4	25	2	61	0	33	5	16	0	19	458
Sep 10	vs. Tennessee	45	186	2	69	20	214	1	30	20-28-0	214	1	30	5	106	0	34	1	-2	0	0	400
Sep 17	Boston College	50	223	2	26	16	253	5	47	16-27-1	253	5	47	1	21	0	21	9	84	0	29	476
Sep 24	East Carolina	45	167	3	55	15	295	3	55	15-23-0	295	3	55	3	61	0	26	3	95	1	87	462
Oct 08	at North Carolina	66	189	2	15	7	75	2	28	7-17-0	75	2	28	1	26	0	26	1	-1	0	0	264
	at Syracuse	39	161	0	16	20	307	2	52	20-33-1	307	2	52	5	105	0	37	2	13	0	14	468
Oct 20	Miami	44	251	1	34	22	272	3	52	22-34-0	272	3	52	0	0	0	0	3	5	0	6	523
Oct 27	at Pittsburgh	39	150	1	26	24	406	2	41	24-43-0	406	2	41	5	64	0	18	4	33	0	20	556
Nov 05	at Duke	52	207	2	21	15	192	0	23	15-27-0	192	0	23	4	77	0	21	3	5	0	5	399
Nov 12	Georgia Tech	33	121	2	17	32	316	1	24	32-47-2	316	1	24	3	73	0	37	3	34	0	16	437
Nov 19	at Notre Dame																					
Nov 26	Virginia																					
Dec 03	Atantic vs. Costal																					
	Totals	461	1861	15	69	196	2576	23	55	196-320-4	2576	23	55	29	594	0	37	34	282	1	87	4437
	Opponent	382	1441	16	56	145	1849	10	84	145-296-10	1849	10	84	14	254	0	31	10	43	0	20	3290

GAMES: 10 AVG/RUSH: 4.0 AVG/CATCH: 13.1 PASS EFFIC: 150.09 KR AVG: 20.5 PR AVG: 8.3

ALL PURPOSE AVG/GAME: 534.2 TOTAL OFFENSE AVG/GM: 443.7

			ì	TACKLES		SACKS	FUN	MBLE	PA	SS DEFEN	SE	BLKD	PA	T ATTEMP	TS		
DATE	OPPONENT	SOLO	AST	TOTAL	TFL-YDS	NO-YDS	FF	FR-YDS	INT-YDS	QBH	BRK	KICK	KICK	RUN	RCV	SAF	PTS
Sep 03	Liberty	28	26	54	2.0-7	1.0-6	0	1-0	3-15	5	5	0	4-4	0	0	1	36
Sep 10	vs. Tennessee	33	36	69	7.0-29	2.0-10	0	0-0	1-3	0	3	0	3-3	0	0	0	24
Sep 17	Boston College	17	40	57	8.0-18	0.0-0	1	1-9	1-0	8	6	0	7-7	0	0	0	49
Sep 24	East Carolina	28	48	76	16.0-63	6.0-40	0	1-0	0-0	6	4	2	7-7	0	0	1	54
Oct 08	at North Carolina	30	20	50	10.0-38	2.0-12	1	2-9	2-0	2	7	0	4-4	0	0	0	34
Oct 15	at Syracuse	47	28	75	5.0-15	1.0-2	0	0-0	1-0	7	6	1	1-0	0	1	0	17
Oct 20	Miami	35	24	59	12.0-69	8.0-57	1	0-0	1-0	3	2	0	4-4	0	0	0	37
Oct 27	at Pittsburgh	34	20	54	7.0-17	0.0-0	3	1-0	1-1	2	5	0	3-3	0	0	0	39
Nov 05	at Duke	45	32	77	7.0-34	3.0-23	0	0-0	0-0	2	4	1	3-3	0	0	0	24
Nov 12	Georgia Tech	34	38	72	8.0-21	1.0-6	1	1-0	0-0	2	2	0	2-2	0	0	0	20
Nov 19	at Notre Dame																
Nov 26	Virginia																
Dec 03	Atantic vs. Costal																
	Totals	331	312	643	82.0-311	24.0-156	7	7-18	10-19	37	44	4	38-37	0	1	2	334
	Opponent	406	406	812	63.0-213	22.0-112	11	14-71	4-22	28	22	3	26-24	0	1	0	212

						PUNTING					FIEL	D GOALS			ŀ	KICKOFFS		
DATE	OPPONENT	NO	YDS	AVG	LG	BLKD	TB	FC	50+	120	ATT-MADE	LG	BLKD	NO	YDS	AVG	TB	OB
Sep 03	Liberty	5	195	39.0	52	0	0	2	1	1	3-2	34	0	7	455	65.0	7	0
Sep 10	vs. Tennessee	5	172	34.4	43	0	0	2	0	1	2-1	26	0	5	325	65.0	5	0
Sep 17	Boston College	6	220	36.7	45	0	0	4	0	4	0-0	0	0	8	534	66.8	6	0
Sep 24	East Carolina	6	272	45.3	57	0	0	2	1	3	1-1	20	0	9	585	65.0	6	0
Oct 08	at North Carolina	5	188	37.6	58	0	1	0	1	1	2-2	35	0	7	455	65.0	5	0
Oct 15	at Syracuse	5	208	41.6	51	0	0	3	2	2	2-1	36	0	4	260	65.0	3	0
Oct 20	Miami	5	238	47.6	61	0	1	1	2	4	4-3	47	1	8	520	65.0	8	0
Oct 27	at Pittsburgh	3	94	31.3	37	0	0	2	0	3	6-6	37	0	10	635	63.5	6	0
Nov 05	at Duke	6	210	35.0	43	0	0	5	0	2	2-1	27	0	5	324	64.8	4	0
Nov 12	Georgia Tech	4	161	40.2	52	0	0	2	1	1	1-0	0	1	3	137	45.7	2	0
Nov 19	at Notre Dame																	
Nov 26	Virginia																	
Dec 03	Atantic vs. Costal																	
	Totals	50	1958	39.2	61	0	2	23	8	22	23-17	47	2	66	4230	64.1	52	0
	Opponent	69	2875	41.7	62	1	5	16	11	13	13-8	51	3	47	2948	62.7	17	1

TEAM GAME-BY-GAME OPPONENTS

OPPON	LNIS		RUSHI	MC			REVEN	MMC		DAG	SSING				KICK R	Hallo	M		PUNT F	ETHON		TOT
				_								_				_	_					
DATE	OPPONENT	NO.	YDS	TD	LG	NO.	YDS	TD	LG	CMP-ATT-INT	YDS	TD	LŒ	NO	YDS	TD	LG	NO	YDS	TD	LG	OFF
Sep 03	Liberty	35	90	1	12	9	70	0	15	9-27-3	70	0	15	0	0	0	0	1	-2	0	0	160
Sep 10	vs. Tennessee	46	239	3	40	10	91	3	38	10-19-1	91	3	38	0	0	0	0	2	16	0	14	330
Sep 17	Boston College	28	44	0	9	9	80	0	22	9-29-1	80	0	22	2	46	0	31	0	0	0	0	124
Sep 24	East Carolina	35	81	0	25	17	362	2	75	17-34-0	362	2	75	3	61	0	25	2	-4	0	0	443
Oct 08	at North Carolina	29	73	0	23	13	58	0	12	13-33-2	58	0	12	2	39	0	21	0	0	0	0	131
Oct 15	at Syracuse	45	156	2	18	30	405	2	84	30-55-1	405	2	84	1	21	0	21	1	20	0	20	561
Oct 20	Miami	29	42	0	41	23	323	2	48	23-38-1	323	2	48	0	0	0	0	1	0	0	0	365
Oct 27	at Pittsburgh	32	180	4	40	14	278	1	71	14-23-1	278	1	71	4	57	0	20	0	0	0	0	458
Nov 05	at Duke	45	227	3	29	18	148	0	30	18-31-0	148	0	30	1	22	0	22	1	5	0	5	375
Nov 12	Georgia Tech	58	309	3	56	2	34	0	24	2-7-0	34	0	24	1	8	0	8	2	8	0	9	343
Nov 19	at Notre Dame																					
Nov 26	Virginia																					
Dec 03	Atantic vs. Costal																					
	Opponent totals	382	1441	16	56	145	1849	10	84	145-296-10	1849	10	84	14	254	0	31	10	43	0	20	3290
	Virginia Tech	461	1861	15	69	196	2576	23	55	196-320-4	2576	23	55	29	594	0	37	34	282	1	87	4437

GAMES: 10 AVG/RUSH: 3.8 AVG/CATCH: 12.8 PASS EFFIC: 105.85 KR AVG: 18.1 PR AVG: 4.3

ALL PURPOSE AVG/GAME: 360.9 TOTAL OFFENSE AVG/GM: 329.0

			i	TACKLES		SACKS	FUN	MBLE	PA	SS DEFEN	SE	BLKD	PA	T ATTEMP	TS		
DATE	OPPONENT	SOLO	AST	TOTAL	TFL-YDS	NO-YDS	FF	FR-YDS	INT-YDS	QBH	BRK	KICK	KICK	RUN	RCV	SAF	PTS
Sep 03	Liberty	48	44	92	3.0-15	1.0-11	3	4-71	0-0	10	3	0	2-1	0	0	0	13
Sep 10	vs. Tennessee	50	30	80	8.0-25	3.0-15	2	5-0	0-0	2	2	0	6-6	0	0	0	45
Sep 17	Boston College	33	62	95	5.0-21	1.0-10	0	0-0	1-19	2	1	0	0-0	0	0	0	0
Sep 24	East Carolina	24	56	80	6.0-13	0.0-0	0	0-0	0-0	0	0	0	2-2	0	0	0	17
Oct 08	at North Carolina	31	62	93	6.0-34	2.0-19	1	2-0	0-0	2	5	0	0-0	0	0	0	3
Oct 15	at Syracuse	52	10	62	5.0-11	1.0-2	1	1-0	1-0	1	1	1	4-4	0	0	0	31
Oct 20	Miami	34	42	76	8.0-26	3.0-8	0	0-0	0-0	3	2	1	2-1	0	0	0	16
Oct 27	at Pittsburgh	45	28	73	8.0-20	3.0-10	1	0-0	0-0	2	3	0	4-4	0	1	0	36
Nov 05	at Duke	45	42	87	7.0-20	3.0-11	0	0-0	0-0	2	3	0	3-3	0	0	0	21
Nov 12	Georgia Tech	45	28	73	7.0-28	5.0-26	3	2-0	2-3	4	2	1	3-3	0	0	0	30
Nov 19	at Notre Dame																
Nov 26	Virginia																
Dec 03	Atantic vs. Costal																
	Opponent totals	406	406	812	63.0-213	22.0-112	11	14-71	4-22	28	22	3	26-24	0	1	0	212
	Virginia Tech	331	312	643	82.0-311	24.0-156	7	7-18	10-19	37	44	4	38-37	0	1	2	334

						PUNTING					FIEL	D GOALS			ŀ	(ICKOFFS		
DATE	OPPONENT	NO	YDS	AVG	LG	BLKD	TB	FC	50+	120	ATT-MADE	LG	BLKD	NO	YDS	AVG	TB	OB
Sep 03	Liberty	8	320	40.0	52	0	0	1	1	1	0-0	0	0	4	263	65.8	1	1
Sep 10	vs. Tennessee	6	255	42.5	53	0	1	3	1	2	2-1	34	0	8	516	64.5	3	0
Sep 17	Boston College	13	537	41.3	51	0	1	1	1	0	0-0	0	0	1	63	63.0	0	0
Sep 24	East Carolina	6	230	38.3	62	1	0	1	2	1	2-1	27	1	5	311	62.2	2	0
Oct 08	at North Carolina	6	274	45.7	53	0	1	1	2	0	1-1	28	0	2	126	63.0	1	0
Oct 15	at Syracuse	3	146	48.7	56	0	0	1	1	0	3-1	51	1	6	372	62.0	1	0
Oct 20	Miami	8	337	42.1	55	0	0	3	2	3	1-1	29	0	4	260	65.0	4	0
Oct 27	at Pittsburgh	6	239	39.8	46	0	0	1	0	0	0-0	0	0	6	342	57.0	1	0
Nov 05	at Duke	7	282	40.3	48	0	2	2	0	2	1-0	0	1	4	253	63.2	0	0
Nov 12	Georgia Tech	6	255	42.5	54	0	0	2	1	4	3-3	40	0	7	442	63.1	4	0
Nov 19	at Notre Dame																	
Nov 26	Virginia																	
Dec 03	Atantic vs. Costal																	
	Opponent totals	69	2875	41.7	62	1	5	16	11	13	13-8	51	3	47	2948	62.7	17	1
	Virginia Tech	50	1958	39.2	61	0	2	23	8	22	23-17	47	2	66	4230	64.1	52	0

<u>OFFENSE</u>	GAME-B	Y-GAME	<u> </u>											
RUSHING	NO-YDS/TD	LIBERTY	TENN.	BC	ECU	UNC	SYRACUSE	MIAMI	PITT	DUKE	GT	ND	VA	ACC CHAMP
Evans, J QB	132-608/6	5-46/0	16-18/0	9-48/0	10-97/1	21-49/1	11-61/0	13-98/1	11-33/0	18-83/1	18-75/2			
McMillian, T RB	123-566/4	13-39/0	14-127/1	12-36/1	9-10/0	17-76/1	9-39/0	18-131/0	63/0	15-72/1	10-39/0			
Williams, M RB	51-216/2	DNP	DNP	15-81/0	3-8/1	10-30/0	5-23/0	6-28/0	8-29/1	3-13/0	1-4/0			
Rogers, S RB	42-138/0	7-23/0	4-20/0	3-15/0	9-29/0	1-1/0	8-21/0	1-0/0	-	8-22/0	1-7/0			
Phillips, C WR	21-107/0	5-14/0	-	-	-	4-22/0	2-9/0	11/0	5-43/0	3-8/0	1-12/0			
Motley, B QB	15-92/2	1-5/0	DNP	2-37/1	5-26/1	-	DNP	-	7-24/0	DNP	DNP			
McKenzie, S RB	20-76/1	4-22/0	5-21/1	23/0	4-11/0	5-25/0	-	DNP	DNP	DNP	DNP			
Carroll, C.J. WR	9-46/0	2-24/0	11/0	-	-	1-10/0	3-2/0	1-9/0	-	-	1-2/0			
Hodges, B TE	7-32/0	1-4/0	4-22/0	-	-	-	1-6/0	-	-	1-0/0	-			
McClease, D RB	8-27/0	8-27/0	DNP	DNP	DNP	DNP	DNP	DNP	DNP	DNP	DNP			
Ford, I WR	3-16/0	-	-	-	1-1/0	-	-	111/0	1-26/0	-	-			
Peoples, S FB	2-13/0	-	-	-	-	-	-	-	-	2-13/0	-			
Reid, D.J. RB	3-11/0	-	-	3-11/0	DNP	DNP	-	DNP	DNP	DNP	DNP			
Murphy, H WR	1-3/0	1-3/0	DNP	-	-	-	-	-	-	-	-			
Click, J QB	2-1/0	DNP	DNP	2-1/0	DNP	DNP	DNP	DNP	DNP	DNP	DNP			
Ludwig, M	111/0	-	-	-	-	111/0	-	-	•	-	-			
TEAM	2180/0	11/0	121/0	23/0	415/0	613/0	-	33/0	12/0	24/0	118/0			
														•

RECEIVING	NO-YDS/TD	LIBERTY	TENN.	BC	ECU	UNC	SYRACUSE	MIAMI	PITT	DUKE	GT	ND	VA	ACC CHAMP
Ford, I WR	58-795/7	11-117/1	5-51/0	4-91/2	4-117/1	-	8-83/1	4-46/0	10-143/1	4-62/0	8-85/1			
Phillips, C WR	46-633/2	5-53/1	7-77/0	2-53/0	1-55/1	2-20/0	3-83/0	7-64/0	6-109/0	3-37/0	10-82/0			
Hodges, B TE	36-514/5	3-42/2	3-13/0	4-48/0	2-47/0	1-28/0	5-79/1	7-66/2	6-145/0	2-24/0	3-22/0			
Rogers, S RB	13-192/3	-	3-47/1	1-4/1	1-12/0	1-22/1	-	2-72/0	12/0	•	4-37/0			
Carroll, C.J. WR	14-173/0	2-9/0	-	2-39/0	-	-	2-33/0	-	-	3-27/0	5-65/0			
McMillian, T RB	9-81/2	•	1-3/0	2-11/1	1-13/1	2-4/0	-	-	-	2-33/0	1-17/0			
Cunningham, C TE	5-43/3	-	-	1-7/1	1-13/0	1-1/1	-	1-11/0	1-11/1		•			
Peoples, S FB	2-40/1	-	-	-	-	-	1-27/0	1-13/1	-	-	-			
Murphy, H WR	3-29/0	1-12/0	DNP	-	-	-	-	-	-	1-9/0	1-8/0			
McKenzie, S RB	3-28/0	2-11/0	1-17/0	-	-	-	-	DNP	DNP	DNP	DNP			
Bradshaw, J WR	3-25/0	-	-	-	3-25/0	-	-	-	DNP	DNP	DNP			
Wilson, D WR	2-13/0	1-8/0	-	-	1-5/0	DNP	-	DNP	DNP	DNP	DNP			
Deablo, D WR	1-8/0	-	-	-	1-8/0	-	-	-	-	•	•			
Williams, M RB	1-2/0	DNP	DNP	-	-	-	1-2/0	-	-	-	-			

PASSING										
#4 EVANS, J	ATT	COMP	INT	PCT	YARDS	TD	LONG	SACK	YDS	EFFIC
Liberty	32	20	0	62.5	221	4	25	1	11	161.8
Tennessee	28	20	0	71.4	208	1	30	3	15	145.6
Boston College	23	16	1	69.6	253	5	47	1	10	225.0
East Carolina	20	13	0	65.0	282	3	55	0	0	232.9
North Carolina	17	7	0	41.2	75	2	28	2	19	117.1
Syracuse	33	20	1	60.6	307	2	52	1	2	152.7
Miami	33	21	0	63.6	259	2	52	3	8	149.6
Pitt	40	24	0	60.0	406	2	41	3	10	161.8
Duke	27	15	0	55.6	192	0	23	3	11	115.3
Georgia Tech	45	32	2	71.1	316	1	24	5	26	128.5
TOTALS	298	188	4	63.1	2519	22	55	22	112	155.8

#9 MOTLEY, B	ATT	COMP	INT	PCT	YARDS	TD	LONG	SACK	YDS	EFFIC
Liberty	9	5	0	55.6	31	0	12	0	0	84.5
Boston College	3	0	0	0.0	0	0	0	0	0	0.0
East Carolina	2	2	0	100.0	13	0	8	0	0	154.6
Pitt	3	0	0	0.0	0	0	0	0	0	0.0
TOTALS	17	7	0	41.2	44	0	12	0	0	62.9

#45 ROGERS, S	ATT	COMP	INT	PCT	YARDS	TD	LONG	SACK	YDS	EFFIC
Miami	1	1	0	100.0	13	1	13	0	0	539.2
TOTALS	1	1	0	100.0	13	1	13	0	0	539.2

#TM TEAM	ATT	COMP	INT	PCT	YARDS	TD	LONG	SACK	YDS	EFFIC
Georgia Tech	2	0	0	0.0	0	0	0	0	0	0.0
TOTALS	2	0	0	0.0	0	0	0	0	0	0.0

#1 FORD, I	ATT	COMP	INT	PCT	YARDS	TD	LONG	SACK	YDS	EFFIC
East Carolina	1	0	0	0.0	0	0	0	0	0	0.0
TOTALS	1	0	0	0.0	0	0	0	0	0	0.0

#11 CLICK, J	ATT	COMP	INT	PCT	YARDS	TD	LONG	SACK	YDS	EFFIC
Boston College	1	0	0	0.0	0	0	0	0	0	0.0
TOTALS	1	0	0	0.0	0	0	0	0	0	0.0

DEFENSE	GAME-	BY-GAN	1E												
TACKLES	UA-A	TOT	LIBERTY	TENN.	BC	ECU	UNC	SYRACUSE	MIAMI	PITT	DUKE	GT	ND	VA	ACC CHAMP
Motuapuaka, A LB	40-45	85	2-5	9-6	2-5	2-6	7-5	4-4	2-0	2-2	4-4	6-8			
Edmunds, Tr LB	41-38	79	3-0	0-2	1-6	2-7	5-2	10-6	7-3	2-1	4-6	7-5			
Clark, C DB	37-31	68	4-3	6-3	1-3	3-8	3-0	3-4	6-3	5-2	5-3	1-2			
Edmunds, Te	34-27	61	3-2	3-4	1-3	4-4	2-2	2-0	5-2	6-4	8-6	DNP			
Baron, W DT	32-14	46	1-4	1-2	2-0	1-0	2-1	5-0	5-1	1-1	7-2	7-3			
Reynolds, M	25-20	45	1-2	1-2	2-2	0-3	2-0	6-3	2-1	4-2	5-2	2-3			
Mihota, V DL	18-21	39	1-3	1-0	0-2	1-0	2-3	4-2	1-4	2-2	1-0	5-5			
Facyson, B CB	23-9	32	3-0	1-1	3-1	3-1	2-1	3-0	2-0	4-1	2-3	0-1			
Hill, T DE	10-16	26	0-2	1-1	0-2	2-1	1-0	1-3	1-4	-	4-2	0-1			
Walker, R DT	10-14	24	-	0-1	0-3	2-1	1-0	2-2	1-2	1-2	2-0	1-3			
Ekanem, K DE	12-11	23	3-1	3-2	1-2	1-4	-	2-0	DNP	1-0	1-0	0-2			
Alexander, A CB	14-8	22	DNP	1-1	2-2	2-1	0-1	3-0	1-0	3-1	1-2	1-0			
Settle, T DT	4-9	13	-	2-1	0-1	0-2	1-1	0-1	1-1	-	-	0-2			
Shegog, A LB	4-8	12	1-0	0-2	-	1-3	-	1-0	0-1	-	-	1-2			
Stroman, G DB	5-6	11	2-0	-	0-2	0-1	0-1	0-2	1-0	1-0	1-0	DNP			
Williams, N DT	6-4	10	2-1	2-2	-	2-0	0-1	-	DNP	DNP	-	-			
Huelskamp, S LB	2-3	5	1-1	0-2	-	-	-	-	-	-	-	1-0			
Beckett, T CB	1-3	4	-	0-1	1-2	-	-	-	-	-	-	-			
Gaines, H DE	0-3	3	DNP	DNP	-	0-1	0-1	-	0-1	-	-	-			
Phillips, C	0-3	3	-	-	-	0-1	0-1	-	-	-	0-1	-			
Sobczak, S DT	0-3	3	-	DNP	-	0-1	-	0-1	0-1	DNP	-	-			
Deablo, D	2-1	3	-	-	-	-	1-0	-	-	1-1	-	-			
Greene, D	2-1	3	-	2-0	0-1	-	-	-	DNP	DNP	-	-			
Williams, C CB	1-2	3	-	-	1-1	-	-	-	DNP	0-1	-	-			
Dooley, S DE	2-1	3	-	DNP	-	1-0	-	-	-	DNP	0-1	1-0			
Taylor, J DE	0-2	2	0-1	0-1	DNP	DNP	DNP	DNP	DNP	DNP	DNP	DNP			
Newsome, D	0-2	2	-	0-1	0-1	-	DNP	DNP	-	-	-	-			
Peoples, S	0-2	2	-	-	-	0-2	-	-	-	-	-	-			
Ludwig, M	1-1	2	-	0-1	_	-	-	1-0	-		-				
Quillen, J DB	1-1	2	_	DNP	0-1	DNP	1-0	-	-	-	_	_			
Carpenter, A	1-0	1	DNP	DNP	DNP	1-0	DNP	DNP	DNP	DNP	DNP	DNP			
Galante, J CB	0-1	1	0-1	DINP -	DINP -	1-0	DINE	DNP	DINP -	DINF	DINF	DINP -			
Williams, M	0-1 0-1	1	DNP	- DNP			-					- 0-1			
,		<u> </u>			-	-	-	-	-	-	-				
Slye, Joey	1-0	1	-	- DUD	- DUD	-	- PND	- PND	-	-	-	1-0			
Moss, J LB	1-0	1	1-0	DNP	DNP	DNP	DNP	DNP	DNP	DNP	DNP	DNP			
Hubbard, T LB	1-0	1	DNP	DNP	DNP	DNP	DNP	DNP	-	1-0	-	DNP			
Floyd, R DB	0-1	1	-	-	-	0-1	-	-	-	-	-	DNP			

SACKS	UA-A	TOT	LIBERTY	TENN.	BC	ECU	UNC	SYRACUSE	MIAMI	PITT	DUKE	GT	ND	VA	ACC CHAMP
Ekanem, K DE	3-3	4.5	1.0-6	1.5-9	-	2.0-13	-	-	DNP	-	-	-			
Baron, W DT	3-3	4.5	-	-	-	-	0.5-3	1.0-2	2.5-16	-	0.5-4	-			
Edmunds, Tr LB	4-1	4.5	-	-	-	1.5-8	1.0-6	-	1.0-8	-	1.0-5	-			
Mihota, V DL	1-2	2.0	-	-	-	-	-	-	2.0-16	-	-	-			
Motuapuaka, A LB	1-2	2.0	-	-	-	0.5-2	0.5-3	-	-	-	-	1.0-6			
Walker, R DT	1-1	1.5	-	-	-	-	-	-	0.5-4	-	1.0-10	-			
Hill, T DE	1-1	1.5	-	-	-	-	-	-	1.5-9	-	-	-			
Williams, N DT	0-1	0.5	-	0.5-1	-	-	-	-	DNP	DNP	-	-			
Gaines, H DE	0-1	0.5	DNP	DNP	-	0.5-1	-	-	-	-	-	-			
Phillips, C	0-1	0.5	-	-	-	0.5-8	-	-	-	-	-	-			
Shegog, A LB	0-1	0.5	-	-	-	0.5-1	-	-	-	-	-	-			
Sobczak, S DT	0-1	0.5	-	DNP	-	-	-	-	0.5-4	DNP	-	-			
Dooley, S DE	0-1	0.5	-	DNP	-	-	-	-	-	DNP	0.5-4	-			
Floyd, R DB	0-1	0.5	-	-	-	0.5-7	-	-	-	-	-	DNP			

DEFENSE G	AME-B	<u>Y-GAME</u>													
TACKLES FOR LOSS	UA-A	TOT	LIBERTY	TENN.	BC	ECU	UNC	SYRACUSE	MIAMI	PITT	DUKE	GT	ND	VA	ACC CHAMP
Baron, W DT	14-4	16.0	-	0.5-3	1.0-3	1.0-2	0.5-3	2.0-3	4.5-24	-	3.5-14	3.0-8			
Edmunds, Tr LB	11-8	15.0	1.0-1	0.5-2	2.5-5	2.0-9	1.5-6	1.5-11	2.0-10	1.0-3	1.0-5	2.0-3			
Mihota, V DL	3-8	7.0	-	-	0.5-1	-	2.0-3	1.5-1	2.5-17	0.5-1	-	-			
Ekanem, K DE	3-5	5.5	1.0-6	1.5-9	1.0-1	2.0-13	-	-	DNP	-	-	-			
Walker, R DT	3-5	5.5	-	-	0.5-2	2.5-5	-	-	0.5-4	1.0-2	1.0-10	-			
Motuapuaka, A LB	3-4	5.0	-	1.0-5	-	0.5-2	1.5-4	-	-	0.5-1	0.5-0	1.0-6			
Hill, T DE	3-3	4.5	-	-	0.5-2	2.0-4	-	-	1.5-9	-	-	0.5-1			
Settle, T DT	1-5	3.5	-	1.5-4	-	0.5-1	0.5-1	-	0.5-1	-	-	0.5-0			
Reynolds, M	3-1	3.5	-	1.0-4	0.5-2	-	1.0-1	-	-	1.0-4	-	-			
Facyson, B CB	2-2	3.0	-	-	1.0-2	-	0.5-9	-	-	1.0-1	-	0.5-1			
Clark, C DB	2-1	2.5	-	-	-	-	1.0-1	-	-	1.0-3	0.5-1	-			
Shegog, A LB	1-2	2.0	-	-	-	1.5-4	-	-	-	-	-	0.5-2			
Williams, N DT	1-2	2.0	-	0.5-1	-	1.0-3	0.5-0	-	DNP	DNP	-	-			
Edmunds, Te	0-3	1.5	-	-	-	0.5-1	-	-	-	1.0-2	-	DNP			
Dooley, S DE	1-1	1.5	-	DNP	-	1.0-3	-	-	-	DNP	0.5-4	-			
Phillips, C	0-2	1.0	-	-	-	0.5-8	0.5-9	-	-	-	-	-			
Alexander, A CB	0-2	1.0	DNP	-	0.5-0	-	0.5-1	-	-	-	-	-			
Gaines, H DE	0-1	0.5	DNP	DNP	-	0.5-1	-	-	-	-	-	-			
Sobczak, S DT	0-1	0.5	-	DNP	-	-	-	-	0.5-4	DNP	-	-			
Taylor, J DE	0-1	0.5	-	0.5-1	DNP	DNP	DNP	DNP	DNP	DNP	DNP	DNP			
Floyd, R DB	0-1	0.5	-	-	-	0.5-7	-	-	-	-	-	DNP			

RETURNS 6	AME-B	-GAME												
PUNT RETURNS	NO-YDS	LIBERTY	TENN.	BC	ECU	UNC	SYRACUSE	MIAMI	PITT	DUKE	GT	ND	VA	ACC CHAMP
Stroman, G	25-221	3-22	-	7-50	2-94	11	2-13	3-5	4-33	3-5	DNP			
Carroll, C.J.	6-70	1-2	-	2-34	-	-	-	-	-	-	3-34			
Phillips, C	1-1	-	-	-	1-1	-	-	-	-	-	-			
TEAM	12	-	12	-	-	-	-	-	-	-	-			
Williams C	18	18	-	-	-	_	-	NNP	_	_	_			

KICK RETURNS	NO-YDS	LIBERTY	TENN.	BC	ECU	UNC	SYRACUSE	MIAMI	PITT	DUKE	GT	ND	VA	ACC CHAMP
Stroman, G	22-460	2-61	5-106	1-21	3-61	1-26	4-90	-	4-58	2-37	DNP			
Greene, D	5-113	-	-	-	-	-	1-15	DNP	DNP	2-40	2-58			
Rogers, S	1-15	-	-	-	-	-	-	-	-	-	1-15			
Settle, T	1-6	-	-	-	-	-	-	-	1-6	-	-			

INT. RETURNS	NO-YDS	LIBERTY	TENN.	BC	ECU	UNC	SYRACUSE	MIAMI	PITT	DUKE	GT	ND	VA	ACC CHAMP
Stroman, G	3-0	2-0	-	-	-	1-0	-	-	-	-	DNP			
Edmunds, Te	3-15	1-15	-	-	-	-	1-0	1-0	-	-	DNP			
Reynolds, M	2-4	-	1-3	-	-	-	-	-	1-1	-	-			
Motuapuaka, A	1-0	-	-	-	-	1-0	-	-	-	-	-			
Alexander, A	1-0	DNP	-	1-0	-	-	-	-	-	-	-			

FUMBLE RETURNS	NO-YDS	LIBERTY	TENN.	BC	ECU	UNC	SYRACUSE	MIAMI	PITT	DUKE	GT	ND	VA	ACC CHAMP
Baron, W	1-9	-	-	-	-	1-9	-	-	-	-	-			
Motuapuaka, A	1-9	-	-	1-9	-	-	-	-	-	-	-			

NO.	MES PLAYEI Name	GP/GS	LIBERTY	TENN.	BC	ECU	UNC	SYRACUSE	MIAMI	PITT	DUKE	GT	ND	VA	ACC CHAMP
36	Alexander, A	9/1		XXX	XXX	XXX	XXX	XXX	XXX	XXX	XXX	START	ND	VA.	
	Alleyne, J	1/-										XXX			
35	Banks, E	2/-				XXX	XXX								
60	Baron, W	10/10	START	START	START	START	START	START	START	START	START	START			
14	Beckett, T	10/-	XXX	XXX	XXX	XXX	XXX	XXX	XXX	XXX	XXX	XXX			
15	Bradshaw, J	7/-	XXX	XXX	XXX	XXX	XXX	XXX	XXX						
82	Burke, X	6/-	XXX	XXX	XXX	XXX	XXX	XXX							
8H	Bynum, W	10/-	XXX	XXX	XXX	XXX	XXX	XXX	XXX	XXX	XXX	XXX			
38	Carpenter, A	1/-				XXX									
86	Carroll, C.J.	10/-	XXX	XXX	XXX	XXX	XXX	XXX	XXX	XXX	XXX	XXX			
61	Chung, K	4/2	 OTADT	START	START	XXX	 OTADT	 CTADT	 CTADT	 OTADT	XXX	 CTADT			
19 10	Clark, C Click, J	10/10 1/-	START	START	START XXX	START	START	START	START	START	START	START			
72	Conte, A	10/10	START	START	START	START	START	START	START	START	START	START			
85	Cunningham, C	10/10	XXX	XXX	XXX	XXX	XXX	XXX	XXX	XXX	START	XXX			
88	Deablo, D	10/-	XXX	XXX	XXX	XXX	XXX	XXX	XXX	XXX	XXX	XXX			
43	Dooley, S	8/-	XXX		XXX	XXX	XXX	XXX	XXX		XXX	XXX			
13	Durkin, C	3/-	XXX		XXX		XXX								
22	Edmunds, Te	9/9	START	START	START	START	START	START	START	START	START	XXX			
49	Edmunds, Tr	10/10	START	START	START	START	START	START	START	START	START	START			
4D	Ekanem, K	9/9	START	START	START	START	START	START		START	START	START			
4	Evans, J	10/10	START	START	START	START	START	START	START	START	START	START			
31	Facyson, B	10/10	START	START	START	START	START	START	START	START	START	START			
21	Floyd, R	9/-	XXX	XXX	XXX	XXX	XXX	XXX	XXX	XXX	XXX				
1	Ford, I	10/10	START	START	START	START	START	START	START	START	START	START			
11	Gaines, H	8/-			XXX	XXX	XXX	XXX	XXX	XXX	XXX	XXX			
37	Galante, J	9/-	XXX	XXX	XXX	XXX	XXX		XXX	XXX	XXX	XXX			
64	Gallo, E	9/8	START	 WW	XXX	START	START	START	START	START	START	START			
23	Greene, D	8/-	XXX	XXX	XXX	XXX	XXX	XXX			XXX	XXX			
94	Hill, T	10/1	XXX	XXX	XXX	XXX	XXX	XXX	START	XXX	XXX	XXX			
7	Hodges, B Hubbard, T	10/10 3/-	START	START	START	START	START	START	START XXX	START XXX	START XXX	START			
44 56	Huelskamp, S	10/-	XXX	XXX	XXX	XXX	XXX	XXX	XXX	XXX	XXX	XXX			
83	Kumah, E	9/-	XXX		XXX	XXX	XXX	XXX	XXX	XXX	XXX	XXX			
90	Ludwig, M	10/-	XXX	XXX	XXX	XXX	XXX	XXX	XXX	XXX	XXX	XXX			
33	McClease, D	1/-	XXX			7001									
28	McKenzie, S	6/-	XXX	XXX	XXX	XXX	XXX	XXX							
71	McLaughlin, J	10/10	START	START	START	START	START	START	START	START	START	START			
34	McMillian, T	10/6	XXX	START	START	START	XXX	XXX	START	START	XXX	START			
99	Mihota, V	10/10	START	START	START	START	START	START	START	START	START	START			
66	Mitchell, B	2/-			XXX	XXX									
95	Moon, C	1/-				XXX									
50	Moss, J	1/-	XXX												
9	Motley, B	6/-	XXX		XXX	XXX	XXX		XXX	XXX					
54	Motuapuaka, A	10/10	START	START	START	START	START	START	START	START	START	START			
	Murphy, H	9/-	XXX		XXX	XXX	XXX	XXX	XXX	XXX	XXX	XXX			
	Newsome, D	8/-	XXX	XXX	XXX	XXX			XXX	XXX	XXX	XXX			
	Nijman, Y	10/10	START	START	START	START	START	START	START	START	START	START			
67		5/-			 VVV		XXX	XXX		XXX	XXX	XXX			
	Payne, S Peoples, S	2/- 10/5	XXX START	XXX	XXX	START	START	START	START	XXX	XXX	XXX			
	Peoples, S Pettit, C	10/5	START	START	XXX	XXX	XXX	XXX	XXX	XXX	XXX	XXX			
	Pfaff, B	7/-	XXX	XXX	XXX	XXX	XXX	XXX	XXX						
5	Phillips, C	10/10	START	START	START	START	START	START	START	START	START	START			
	Plantin, D	1/-			XXX										
	Quillen, J	8/-	XXX		XXX		XXX	XXX	XXX	XXX	XXX	XXX			
48	Reid, D.J.	4/-	XXX	XXX	XXX			XXX							
6	Reynolds, M	10/10	START	START	START	START	START	START	START	START	START	START			
	Rogers, S	10/8	START	START	START	XXX	START	START	XXX	START	START	START			
97		10/-	XXX	XXX	XXX	XXX	XXX	XXX	XXX	XXX	XXX	XXX			
	Shegog, A	10/1	XXX	XXX	XXX	XXX	XXX	XXX	XXX	XXX	XXX	START			
46	Slye, Joey	10/-	XXX	XXX	XXX	XXX	XXX	XXX	XXX	XXX	XXX	XXX			
79	Smith, T	10/-	XXX	XXX	XXX	XXX	XXX	XXX	XXX	XXX	XXX	XXX			
	Sobczak, S	8/-	XXX		XXX	XXX	XXX	XXX	XXX		XXX	XXX			
	Stroman, G	9/9	START	START	START	START	START	START	START	START	START				
	Taylor, C	9/-	XXX	XXX	XXX	XXX	XXX		XXX	XXX	XXX	XXX			
	Taylor, J	2/-	XXX	XXX											
	Teller, W	10/8	XXX	XXX	START	START	START	START	START	START	START	START			
	Walker, R	10/4	XXX	XXX	XXX	XXX	XXX	XXX	START	START	START	START			
	Williams, C	9/-	XXX	XXX	XXX	XXX	XXX	XXX		XXX	XXX	XXX			
	Williams, M	8/-	 CTADT	 OTADT	XXX	XXX	XXX	XXX	XXX	XXX	XXX	XXX			
	Williams, N	8/6	START	START	START	START	START	START			XXX	XXX			
κu	Wilson, D	5/-	XXX	XXX	XXX	XXX		XXX							1



BY-QUARTER STATISTIC

3RD-DOWN CONVERSIONS															
DATE	OPPONENT		SCORE	OVE	RALL	1ST	QTR	2ND	QTR	3RD	QTR	4TH	QTR	OT	QTR
Sep 03	Liberty	W	36-13	10-20	50.0%	1-3	33.3%	3-7	42.9%	2-4	50.0%	4-6	66.7%		
Sep 10	vs. Tennessee	L	24-45	6-13	46.2%	4-5	80.0%	0-3	0.0%	0-3	0.0%	2-2	100.0%		
Sep 17	Boston College	W	49-0	7-14	50.0%	2-4	50.0%	0-3	0.0%	1-2	50.0%	4-5	80.0%		
Sep 24	East Carolina	W	54-17	5-14	35.7%	1-4	25.0%	1-2	50.0%	2-5	40.0%	1-3	33.3%		
Oct 08	at North Carolina	W	34-3	8-20	40.0%	1-6	16.7%	3-5	60.0%	1-4	25.0%	3-5	60.0%		
Oct 15	at Syracuse	L	17-31	4-13	30.8%	1-5	20.0%	2-5	40.0%	1-2	50.0%	0-1	0.0%		
Oct 20	Miami	W	37-16	4-13	30.8%	0-3	0.0%	1-4	25.0%	1-2	50.0%	2-4	50.0%		
Oct 27	at Pittsburgh	W	39-36	4-14	28.6%	2-5	40.0%	0-2	0.0%	0-2	0.0%	2-5	40.0%		
Nov 05	at Duke	W	24-21	8-18	44.4%	2-4	50.0%	3-6	50.0%	1-3	33.3%	2-5	40.0%		
Nov 12	Georgia Tech	L	20-30	6-14	42.9%	1-2	50.0%	1-4	25.0%	2-4	50.0%	2-4	50.0%		
Nov 19	at Notre Dame														
Nov 26	Virginia														
Dec 03	Atantic vs. Costal														
	Virginia Tech				40.5%	15-41	36.6%	14-41	34.1%	11-31	35.5%	22-40	55.0%	0-0	0.0%
	Opponents			41-149	27.5%	10-40	25.0%	10-40	25.0%	12-40	30.0%	9-29	31.0%	0-0	0.0%

4TH-DC	WN CONVERSIONS	š

DATE	OPPONENT		SCORE	OVE	RALL	1ST	QTR	2ND	QTR	3RD	QTR	4TH	QTR	OT	QTR
Sep 03	Liberty	W	36-13	1-1	100.0%	0-0	0.0%	1-1	100.0%	0-0	0.0%	0-0	0.0%		
Sep 10	vs. Tennessee	L	24-45	0-0	0.0%	0-0	0.0%	0-0	0.0%	0-0	0.0%	0-0	0.0%		
Sep 17	Boston College	W	49-0	1-1	100.0%	0-0	0.0%	0-0	0.0%	1-1	100.0%	0-0	0.0%		
Sep 24	East Carolina	W	54-17	0-2	0.0%	0-0	0.0%	0-0	0.0%	0-1	0.0%	0-1	0.0%		
Oct 08	at North Carolina	W	34-3	1-2	50.0%	0-0	0.0%	0-0	0.0%	1-2	50.0%	0-0	0.0%		
Oct 15	at Syracuse	L	17-31	0-1	0.0%	0-0	0.0%	0-1	0.0%	0-0	0.0%	0-0	0.0%		
Oct 20	Miami	W	37-16	0-0	0.0%	0-0	0.0%	0-0	0.0%	0-0	0.0%	0-0	0.0%		
Oct 27	at Pittsburgh	W	39-36	0-0	0.0%	0-0	0.0%	0-0	0.0%	0-0	0.0%	0-0	0.0%		
Nov 05	at Duke	W	24-21	2-2	100.0%	0-0	0.0%	1-1	100.0%	1-1	100.0%	0-0	0.0%		
Nov 12	Georgia Tech	L	20-30	1-2	50.0%	0-0	0.0%	0-0	0.0%	0-1	0.0%	1-1	100.0%		
Nov 19	at Notre Dame														
Nov 26	Virginia														
Dec 03	Atantic vs. Costal														
	Virginia Tech			6-11	54.5%	0-0	0.0%	2-3	66.7%	3-6	50.0%	1-2	50.0%	0-0	0.0%
	Opponents			7-18	38.9%	2-4	50.0%	1-3	33.3%	3-7	42.9%	1-4	25.0%	0-0	0.0%

TIME OF POSSESSION

DATE	OPPONENT		SCORE	OVERALL	1ST QTR	2ND QTR	3RD QTR	4TH QTR
Sep 03	Liberty	W	36-13	33:42	5:50	9:10	7:19	11:23
Sep 10	vs. Tennessee	L	24-45	31:44	10:53	7:32	6:01	7:18
Sep 17	Boston College	W	49-0	35:15	8:27	7:46	7:58	11:04
Sep 24	East Carolina	W	54-17	30:03	6:36	7:12	9:02	7:13
Oct 08	at North Carolina	W	34-3	39:59	9:05	9:47	7:41	13:26
Oct 15	at Syracuse	L	17-31	26:35	8:36	7:10	7:30	3:19
Oct 20	Miami	W	37-16	30:32	6:26	7:21	8:15	8:30
Oct 27	at Pittsburgh	W	39-36	33:17	10:20	6:22	8:07	8:28
Nov 05	at Duke	W	24-21	30:02	7:42	7:38	6:40	8:02
Nov 12	Georgia Tech	L	20-30	24:05	3:30	5:18	7:42	7:35
Nov 19	at Notre Dame							
Nov 26	Virginia							
Dec 03	Atantic vs. Costal							
	Virginia Tech			315:14	77:25	75:16	76:15	86:18
				31:31	7:44	7:31	7:37	8:37
				284:46	72:35	74:44	73:45	63:42
	Opponents	Avg.		28:28	7:15	7:28	7:22	6:22

NCAA Statistics

Virginia Tech - 2016-17 Football Ranking Summary thru games 11/12/2016

0.00	National	Conference		No. 20 and and		Conference	
Statistic	Rank	Rank	Value	National Leader	Value	Leader	Value
3rd Down Conversion Pct (128 ranked)	_	10	0.405	Western Mich.	0.563	Clemson	0.503
3rd Down Conversion Pct Defense (128 ranked)	5		0.275	Michigan	0.197	Virginia Tech	0.275
4th Down Conversion Pct (128 ranked)	53		0.545	South Fla.	0.929	Louisville	0.778
4th Down Conversion Pct Defense (128 ranked)	26		0.389	Duke	0.182	Duke	0.182
Blocked Kicks (60 ranked)	8	2	4	Texas St.	6	Miami (FL)	5
Blocked Kicks Allowed (128 ranked)	100	11	3	39 teams tied	0	Virginia	0
Blocked Punts (16 ranked)	16	3	1	5 teams tied	3	Miami (FL)	3
Blocked Punts Allowed (126 ranked)	1	1	0	79 teams tied	0	9 teams tied	0
Completion Percentage (128 ranked)	39	6	0.613	Washington St.	0.741	North Carolina	0.708
Defensive TDs (29 ranked)				Alabama	9	4 teams tied	3
Fewest Penalties (128 ranked)	27	4	51	Navy	22	Georgia Tech	41
Fewest Penalties Per Game (128 ranked)	27	4	5.10	Navy	2.44	Georgia Tech	4.10
Fewest Penalty Yards (128 ranked)	24	4	452	Navy	166	Georgia Tech	333
Fewest Penalty Yards Per Game (128 ranked)	23	4	45.20	Navy	18.44	Georgia Tech	33.30
First Downs Defense (128 ranked)	13	1	160	Michigan Florida	133 133	Virginia Tech	160
First Downs Offense (128 ranked)	30	4	232	Texas Tech	318	Louisville	270
Fumbles Lost (128 ranked)	126	13	14	Nevada lowa	1	Miami (FL)	3
Fumbles Recovered (127 ranked)	48	8	7	Eastern Mich.	13	Wake Forest	12
				Tulane Minnesota	13 13		
Kickoff Return Defense (128 ranked)	18	3	18.14	Memphis	15.32	Florida St.	17.16
Kickoff Returns (128 ranked)		13	20.48	Pittsburgh	30.17	Pittsburgh	30.17
Net Punting (128 ranked)	63		37.50	Utah	45.31	Virginia	41.18
Passes Had Intercepted (128 ranked)	_	2	4	Western Mich.	1	Georgia Tech	3
Passes Intercepted (124 ranked)	42		10	San Diego St.	19	Clemson	15
Passing Offense (128 ranked)	41		258.2	Texas Tech	473.1	Clemson	346.2
Passing Vards Allowed (128 ranked)	14		184.9	Michigan	131.6	Louisville	182.5
Passing Yards per Completion (128 ranked)	42		13.17	Air Force	26.67	Georgia Tech	19.52
Punt Return Defense (128 ranked)	16		4.30	North Carolina	0.17	North Carolina	0.17
Punt Returns (128 ranked)	56		8.29	Texas A&M	31.09	Syracuse	17.00
Red Zone Defense (128 ranked)	23		0.759	Michigan	0.647	Wake Forest	0.706
Red Zone Offense (128 ranked)	45		0.863	Western Mich.	0.958	Florida St.	0.957
Rushing Defense (128 ranked)	40		144.1	Alabama	68.8	North Carolina St.	99.4
			-	New Mexico			
Rushing Offense (128 ranked)	52 78		186.1		347.8	Louisville	270.0
Sacks Allowed (128 ranked)			2.20	Troy	0.33	Pittsburgh	0.80
Scoring Defense (128 ranked)	24		21.2	Michigan	11.0	Clemson	18.4
Scoring Offense (128 ranked)	45		33.4	Louisville	49.6	Louisville	49.6
Tackles for Loss Allowed (128 ranked)	_	10	6.30	Missouri	2.70	Clemson	4.80
Team Passing Efficiency (128 ranked)	21		150.25	Oklahoma	192.18	Louisville	160.35
Team Passing Efficiency Defense (128 ranked)	12		105.85	Ohio St.	88.23	Clemson	101.80
Team Sacks (128 ranked)		10	2.40	Alabama	4.00	Clemson	3.50
Team Tackles for Loss (128 ranked)	6	3	8.2	Miami (FL) Michigan Texas A&M	9.0 9.0 9.0	Miami (FL)	9.0
Time of Possession (128 ranked)	42	6	31:31	Wisconsin	35:06	Florida St.	33:33
Total Defense (128 ranked)	15		329.0	Michigan	244.7	Louisville	285.2
Total Offense (128 ranked)	43		444.3	Louisville	583.2	Louisville	583.2
Turnover Margin (128 ranked)	70		-0.10	Washington Western Mich. Old Dominion	1.50 1.50 1.50	Wake Forest	0.90
Turnovers Gained (128 ranked)	46	7	17	Utah	25	Wake Forest	23
Turnovers Lost (128 ranked)	_	10	18	Western Mich.	4	Miami (FL)	10
Winning Percentage (127 ranked)	27		0.700	Alabama	1.000	Clemson	0.900
5g- (Western Mich.	1.000	Louisville	0.900

		National	Conference				Conference	
Statistic	Player	Rank	Rank	Value	National Leader	Value	Leader	Value
All Purpose (200 ranked)	Isaiah Ford	193	20	81.10	Joe Mixon, Oklahoma	193.89	Dalvin Cook, Florida St.	164.20
Blocked Kicks (4 ranked)					Trey Hendrickson, Fla. Atlantic Vincent Taylor, Oklahoma St. Anthony D, Taylor, Texas St.	3 3 3	RJ McIntosh, Miami (FL)	2
Combined Kick Returns (200 ranked)	Greg Stroman	15	3	681	Charles Nelson, Oregon	970	Quadree Henderson, Pittsburgh	888
Completion Percentage (107 ranked)	Jerod Evans	29	4	0.631	Luke Falk, Washington St.	0.739	Mitch Trubisky, North Carolina	0.706
Completions Per Game (100 ranked)	Jerod Evans	45	9	18.80	Luke Falk, Washington St.	35.40	Deshaun Watson, Clemson	25.60
Field Goal Percentage (108 ranked)	Joey Slye	48	6	0.773	Rigoberto Sanchez, Hawaii	1.000	Harrison Butker, Georgia Tech	0.833
Field Goals Per Game (132 ranked)	Joey Slye	7	1	1.70	Zane Gonzalez, Arizona St. Austin Rehkow, Idaho	2.20 2.20	Joey Slye, Virginia Tech Mike Weaver, Wake Forest	1.70 1.70
Forced Fumbles (47 ranked)					Harold Landry, Boston College	0.60	Harold Landry, Boston College	0.60
Fumbles Recovered (15 ranked)					Keishawn Bierria, Washington	5	Cameron Glenn, Wake Forest Connor Strachan, Boston College	3 3
Interceptions Per Game (143 ranked)	Terrell Edmunds Greg Stroman Mook Reynolds	48 48 143	5 5 14	0.3 0.3 0.2	Blace Brown, Troy	0.8	Tarvarus McFadden, Florida St.	0.7
Kickoff Return TDs (5 ranked)					Quadree Henderson, Pittsburgh	3	Quadree Henderson, Pittsburgh	3
Kickoff Returns (115 ranked)	Greg Stroman	85	13	20.9	Kylen Towner, Western Ky.	34.1	Quadree Henderson, Pittsburgh	33.0
Passes Defended (30 ranked)	Greg Stroman	25	2	1.2	Rashard Fant, Indiana	1.8	Breon Borders, Duke	1.4
Passing Efficiency (107 ranked)	Jerod Evans	13	3	155.9	Baker Mayfield, Oklahoma	195.2	Mitch Trubisky, North Carolina	161.1
Passing TDs (147 ranked)	Jerod Evans	16	3	22	Logan Woodside, Toledo	37	Lamar Jackson, Louisville Deshaun Watson, Clemson	27 27
Passing Yards (130 ranked)	Jerod Evans	32	7	2,525	Patrick Mahomes, Texas Tech	4,230	Deshaun Watson, Clemson	3,077
Passing Yards Per Game (130 ranked)	Jerod Evans	36	7	252.5	Patrick Mahomes, Texas Tech	423.0	Deshaun Watson, Clemson	307.7
Passing Yards per Completion (107 ranked)	Jerod Evans	29	4	13.43	Trace McSorley, Penn St.	15.93	Lamar Jackson, Louisville	15.75
Points Responsible For (192 ranked)	Jerod Evans Joey Slye	15 101	3 13	170 88	Lamar Jackson, Louisville	278	Lamar Jackson, Louisville	278
Points Responsible For Per Game (200 ranked)	Jerod Evans Joey Slye	18 111	3 13	17.0 8.8	Lamar Jackson, Louisville	28.0	Lamar Jackson, Louisville	28.0
Punt Return TDs (6 ranked)	Greg Stroman	6	1	1	Christian Kirk, Texas A&M	3	5 players tied	1
Punt Returns (68 ranked)	Greg Stroman	36	8	8.8	Eddie Jackson, Alabama	23.0	Brisly Estime, Syracuse	17.3
Punting (113 ranked)	Mitchell Ludwig	97	11	39.1	Mitch Wishnowsky, Utah	48.8	Nicholas Conte, Virginia	44.8
Receiving TDs (194 ranked)	Isaiah Ford Bucky Hodges Chris Cunningham Sam Rogers	40 90 194 194	4 13 27 27	7 5 3 3	Carlos Henderson, Louisiana Tech	16	Deon Cain, Clemson	9
Receiving Yards (200 ranked)	Isaiah Ford Cam Phillips Bucky Hodges	32 84 142	3 9 17	795 633 514	Zay Jones, East Carolina	1,473	Amba Etta-Tawo, Syracuse	1,246
Receiving Yards Per Game (200 ranked)	Isaiah Ford Cam Phillips Bucky Hodges	36 88 150	3 9 18	79.5 63.3 51.4	Zay Jones, East Carolina	147.3	Amba Etta-Tawo, Syracuse	124.6
Receptions Per Game (199 ranked)	Isaiah Ford Cam Phillips Bucky Hodges	32 88 169	5 9 21	5.8 4.6 3.6	Zay Jones, East Carolina	13.9	Amba Etta-Tawo, Syracuse	7.9
Rush Yards Per Carry (176 ranked)	Jerod Evans Travon McMillian	115 117	11 12	4.61 4.60	Teriyon Gipson, New Mexico	8.97	Lamar Jackson, Louisville	7.25
Rushing TDs (188 ranked)	Jerod Evans Travon McMillian	111 188	13 25	6 4	Lamar Jackson, Louisville	19	Lamar Jackson, Louisville	19
Rushing Yards (199 ranked)	Jerod Evans Travon McMillian	111 130	10 13	608 566	Donnel Pumphrey, San Diego St.	1,779	Lamar Jackson, Louisville	1,334
Rushing Yards Per Game (200 ranked)	Jerod Evans Travon McMillian	123 135	11 13	60.8 56.6	D'Onta Foreman, Texas	179.2	Lamar Jackson, Louisville	133.4
Sacks (81 ranked)					Hunter Dimick, Utah	1.20	Harold Landry, Boston College Demarcus Walker, Florida St.	1.10 1.10
Scoring (176 ranked)	Joey Slye	29	3	8.8	Jeremy McNichols, Boise St.	13.2	Lamar Jackson, Louisville	11.4
Solo Tackles (41 ranked)					Nate Holley, Kent St.	8.9	Quin Blanding, Virginia	6.0
Tackles For Loss (33 ranked)	Woody Baron Tremaine Edmunds	7 12	2	1.6 1.5	Takkarist McKinley, UCLA	2.0	Bradley Chubb, North Carolina St.	
Total Interceptions (43 ranked)	Terrell Edmunds Greg Stroman	43 43	5	3	Tarvarus McFadden, Florida St.	7	Tarvarus McFadden, Florida St.	7
Total Offense (200 ranked)	Jerod Evans	18	5	313.3	Patrick Mahomes, Texas Tech	449.8	Lamar Jackson, Louisville	423.2
Total Points Scored (148 ranked)	Joey Slye	27	3	88	Jeremy McNichols, Boise St.	132	Lamar Jackson, Louisville	114
Total Tackles (145 ranked)	Andrew Motuapuaka Tremaine Edmunds	53 86	12 13	8.5 7.9	Rodney Butler, New Mexico St.	14.2	Micah Kiser, Virginia	11.4
Total Touchdowns (142 ranked)	Isaiah Ford	142	15	7	Jeremy McNichols, Boise St.	22	Lamar Jackson, Louisville	19
Yards per Pass Attempt (107 ranked)	Jerod Evans	15	3	8.47	Baker Mayfield, Oklahoma	10.85	Lamar Jackson, Louisville	9.23
Yards per Reception (200 ranked)	Bucky Hodges Cam Phillips Isaiah Ford	147 172 176	18 23 24	14.28 13.76 13.71	Jalen Robinette, Air Force	27.14	Jaylen Smith, Louisville	22.14

AT NOTRE DAME WEEK - MEDIA SCHEDIILE

Monday	Tuesday	Wednesday	Thursday	Saturday	Sunday
Media Luncheon 11:30-1 p.m.	Media Interviews Approximately 6 p.m.	ACC Teleconference 11:50 a.m.	No availability	GAME DAY at Notre Dame - 3:30 p.m.	No availability
Coach Fuente along with selected players	Coach Foster, QB Jerod Evans and others after practice	Coach Fuente	Friday No availability	Postgame Coaches Fuente, Foster & select players	

VIRGINIA TECH MEDIA INFORMATION

MONDAY - MEDIA LUNCHEON

Mondays, media members are invited to the Veatch Family Lounge, which is located on the second floor of the Jamerson Athletic Center, to take part in a joint press conference with Coach Justin Fuente and selected players in the football player's lounge. A light lunch is served at 11:30 a.m. with interviews beginning at 12 p.m., with Coach Fuente starting at the podium. The players and coaches who come to Monday's media luncheon will not be available post-practice on Tuesday.

A video feed of the press conference is available for free, both live and archived, on hokiesportscom. Media may watch this feed outside of the Veatch Family Lounge, but can not ask questions.

Media may ONLY park in the softball/track lot without a visitor's pass. Tickets will be the responsibility of the offender.

TUESDAY - MEDIA INTERVIEWS

Tuesdays, selected individuals will be available post practice. These interviews will take place outside the Veatch Family Lounge at approximately 6 p.m.

Media members are asked to wait in the basketball work area located in Cassell Coliseum until a member of the Strategic Communications staff brings the media members to the lounge area.

Media coming for campus for post-practice interviews do not need a visitor's parking pass (after 5 p.m.). If members plan to come on campus during normal business hours (8 a.m. to 5 p.m.), they must stop at the Visitor's Center and get a parking pass Tickets will be the responsibility of the offender.

WEDNESDAY - ACC TELECONFERENCE

The ACC football coaches will be featured on a weekly teleconference, beginning Wednesday, Aug. 31 and continuing each Wednesday until Nov. 22. Each coach will be available for 10 minutes, with Coach Justin Fuente scheduled to start at 11:50 a.m.

Members of the media can secure the number by contacting the ACC office at (336) 851-6062.

ACC VIDEO CLIP SERVICE

ACC Advanced Media will utilize the ACC Video Clip Service (AVCS) to provide football highlights and press conference excerpts to broadcast media across the conference footprint. This service will provide video content to media outlets in a more timely fashion, in an easy to access and download format, at no cost. To register for the AVCS contact Scott McBurney, Assistant Commissioner/ACC Advanced Media, at smcburney@theacc.org or call 336.369.4646.

WWW.HOKIESPORTS.COM

The official web site of Virginia Tech athletics is home to all the football knowledge you need. Schedules, results, rosters, bios, stats, general releases and game notes can be found here and are always up to date. The Gameday section (only available for home games) has live stats, radio and television coverage information and other pertinent information.

HOKIESPORTS.COM/MEDIA

This media-only, password-protected web site is designed to make the media's job easier. Here you will find high-resolution, color head shots of every Tech football player and coach available to download, along with logos and other information.

HOKIESPORTS.COM/MEDIA/CREDENTIALS

Tech's online site to request single-game press box or photo credentials. No email requests please! WWW.THEACC.COM

Updated standings, results, schedules, stats and notes are on the site each week during the season.

WWW.COLLEGEPRESSBOX.COM

collegepressbox.com is the official media web site for ACC football. Access and download weekly game notes, quotes, stats, media guides and more for the conference and each of its 12 member schools. Login information will be distributed to accredited media or you can apply for a password by sending an e-mail to password@collegepressbox.com.

JUST VIRGINIA TECH, PLEASE

While the full name of the school is Virginia Polytechnic Institute and State University, the school is commonly referred to as "Virginia Tech."

Founded in 1872, as Virginia Agricultural and Mechanical College, the university changed its named to Virginia Polytechnic Institute in 1896.

Fans of the athletic department, as well as media covering the Hokies, shortened the name to VPI, but it eventually became Virginia Tech.

The "State University" was added in 1970 to bring the official title to what it is today.

Those covering Hokie athletics are asked to refer to the university as simply "Virginia Tech."

Virginia Tech University, VPI and SU, VPI&SU, VT or VA Tech are not recognized names and should not be used.

WHO TO CONTACT

STRATEGIC COMMUNICATIONS OFFICE

21 Beamer Way

Room 460, Jamerson Athletic Center Blacksburg, Va. 24061

Office: (540) 231-6726 • Fax: (540) 231-6984

Virginia Tech Football Contacts

Requests for Coaches, Players Associate AD, Strategic Communications

540.231.9965 | morisvt@vt.edu

Requests for Credentials

Associate Dir., Strategic Communications Marc Mullen

540.231.1894 | marcm@vt.edu

Assistant Dir., Strategic Communications 540.231.3387 | lpeter@vt.edu

Requests for Photographs

Director, Photography and Design Dave Knachel

540.231.1838 | dknachel@vt.edu

Requests for Virginia Tech Radio

Assistant Director of Broadcast Services Andrew Allegretta

540.961.7604 ext. 5

andrew.allegretta@img.com

VIRGINIA TECH FOOTBALL SOCIAL MEDIA



FACEBOOK

facebook.com/hokiesports



TWITTER

@VT Football



INSTAGRAM

vthokiefootball



SNAPCHAT

HokieSports

