

2009-10 NOTRE DAME MEN'S BASKETBALL

2009-10 Schedule

Data	Owners	Time
Date 11/1	Opponent LEWIS COLLEGE#	W, 70-54
11/6	QUINCY#	W, 70-34 W, 75-54
11/6	NORTH FLORIDA	W, 75-54 W, 86-65
11/14	SAINT FRANCIS (PA)	W, 95-72
	LONG BEACH STATE	
11/19	LIBERTY!	W, 82-62
11/22		W, 91-72
11/24	(23/-) KENNESAW STATE!	W, 80-62
11/27	(23/-) Northwestern!	8:30 p.m.
11/28	(23/-) Saint Louis or Iowa State!	TBA
12/1	IDAHO STATE	7:30 p.m.
12/6	UCF	Noon
12/9	IUPUI	7:30 p.m.
12/12	LOYOLA MARYMOUNT	7:00 p.m.
12/19	UCLA (CBS)	2:00 p.m.
12/22	BUCKNELL	7:00 p.m.
12/30	PROVIDENCE* (BEN)	9:00 p.m.
1/2	at Connecticut* (ESPNU)	Noon
1/5	at USF* (ESPNU)	7:00 p.m.
1/9	WEST VIRGINIA* (ESPNU)	8:00 p.m.
1/16	at Cincinnati* (ESPNU)	4:00 p.m.
1/18	SYRACUSE* (ESPN)	7:00 p.m.
1/23	DEPAUL* (BEN)	2:00 p.m.
1/27	at Villanova* (ESPN)	7:00 p.m.
1/30	at Rutgers* (ESPN2)	6:00 p.m.
2/4	CINCINNATI* (ESPN/ESPN2)	9:00 p.m.
2/7	USF* (BEN)	Noon
2/11	at Seton Hall* (ESPNU)	7:00 p.m.
2/14	ST. JOHN'S* (BEN)	7:30 p.m.
2/17	at Louisville* (ESPN2)	7:00 p.m.
2/24	PITTSBURGH* (ESPN2)	7:00 p.m.
2/27	at Georgetown* (CBS)	Noon
3/3	CONNECTICUT* (ESPN)	7:00 p.m.
3/6	at Marquette* (BEN)	2:00 p.m.
3/9-13	BIG EAST Championship	•
3/18-21	NCAA First & Second Rounds	
3/25-28	NCAA Championship	
	·	

- Exhibition Game

4/3

4/5

- ! Chicago Invitational Challenge
- * BIG EAST Conference Game

Home events in bold All times are EST

() - indicates Associated Press and ESPN/USA Today rankings at time of game

NCAA Final Four - Semifinals

NCAA Final Four - Final

Game 6 vs.

No. 23/- Notre Dame (5-0) vs. Northwestern (3-1) Friday, Nov. 27, 2009 • 8:30 p.m.
Chicago Invitational Challenge
UIC Pavilion (8,000)
Chicago, Ill.

TV: Big Ten Network

Dave Revsine (play-by-play analyst) Shon Morris (color analyst)

Radio: Jack Nolan (play-by-play analyst)

Jordan Cornette (color analyst)

Notre Dame Sports Properties originates the Notre Dame Radio Network which includes: WSBT AM 960 (South Bend, Ind.); WLS AM 890 (Chicago, Ill.); WXNT-AM 1420 in Indianapolis, Ind.; WEFM FM 95.9 (Michigan City, Ind.); WLYV AM 1450 (Ft. Wayne, Ind.); ESPN AM 1480 – WRSW (Warsaw, Ind.); WLUV AM 1520 (Rockford, Ill.); WVIL FM 101.3 (Jacksonville, Ill.); KWOC AM 930 (Poplar Bluff, Mo.); WJLS AM 560 (Beckley, W. Va.); WKKX AM 1600 (Wheeling, W. Va.); SIRIUS Satellite (159) and XM Radio (117); and www.und.com

Real-Time Stats: Live in-game statistics are available for all home games via the Notre Dame athletic website (www.und.com).

Notre Dame vs. Northwestern

- Notre Dame (5-0) continues play in the Chicago Invitational Challenge as the Irish face Northwestern (3-1) in the first meeting between the two schools in 29 years. It marks the first time this season that the Irish will be playing away from the friendly confines of Purcell Pavilion.
- Notre Dame leads the all-time series 63-23-1. The last time the two teams met was on Nov. 24, 1984 with the Irish coming away with a 79-61 victory.
- The Irish are off to a 5-0 start for the second time during the 10-year tenure of head coach Mike Brey. The last time Notre Dame began the season 5-0 was in 2001-02 when that team started the campaign with a 7-0 record.
- Following the Northwestern game, Notre Dame will play either Saint Louis or Iowa State on Saturday night.
- Notre Dame owns a 228-200-1 record all-time against teams from the Big Ten Conference. The Irish were 1-2 last season against the Big Ten. The win came against Indiana, 88-50, at the Maui Invitational. The Irish lost to Ohio

					PF	ROBABL	E STAR	TING LINEUP
2009-10 Statistics								
No.	Player	Pos	Ht.	Wt.	Yr.	PPG.	RPG	Notes
1	Tyrone Nash	F	6-8	220	Jr.	7.2	3.0	Scored a career-high 12 points in win over Liberty
44	Luke Harangody	F	6-8	246	Sr.	27.2	10.4	Collected his 1,000th career rebound in win over Kennesaw State
3	Tory Jackson	G	5-11	195	Sr.	9.6	4.4	29 assists and 7 turnovers (4.14 assist-to-turnover ratio)
20							Has scored in double figures in two of first five games	
23	Ben Hansbrough	G	6-3	206	Sr.	11.8	2.6	Shooting .586 from the field (17-29) and .667 (12-18) from 3-pt. range
						О	FF THE B	BENCH
						20	009-10 St	tatistics
No.	Player	Pos	Ht.	Wt.	Yr.	PPG.	RPG	Notes
5	Tom Kopko	G	6-2	183	Jr.	0.7	0.0	Scored two points against Liberty
14	Scott Martin	G	6-8	219	Jr.			Will miss entire season with a torn ACL
21	Tim Abromaitis	F	6-8	235	Jr.	13.4	3.4	Has scored in double figures in every game this season
25	Tom Knight	F	6-9	251	Fr.			Missed first four games of season with a sprained ankle
32	Joey Brooks	G	6-5	215	Fr.	1.8	1.0	Career bests of four points, four rebounds and two steals vs. Liberty
33	Mike Broghammer	F	6-9	245	Fr.	1.6	1.2	Scored five points and played nine minutes in season opener
34	Carleton Scott	F	6-7	217	Jr.	4.4	4.4	Hauled in a career-high 11 rebounds against Kennesaw State
41	Tim Andree	F	6-8	210	Sr.	0.7	0.7	Fourth-year walk-on; father Tim played basketball at ND (1979-83)
45	Jack Cooley	F	6-9	244	Fr.	0.8	2.0	Notched two points and four rebounds against Kennesaw State

State 67-62 during the regular season and dropped a 67-59 contest to Penn State in the semifinals of the National Invitation Tournament.

- Notre Dame improved to 5-0 on the season with an 80-62 victory over Kennesaw State on Tuesday night. **Luke Harangody** recorded his second double-double of the season as he finished with 29 points and 15 rebounds. **Tim Abromaitis** netted double figures for the fifth consecutive game, the only other player besides Harangody who has scored 10-plus points in all five games, as he finished with 12 points. **Carleton Scott** had his best outing in an Irish uniform as he matched his personal bests with seven points and two assists and grabbed a careerhigh 11 boards while playing a career-high 22 minutes.
- Notre Dame appeared in the polls for the first time this season as the Irish are ranked 23rd in this week's Associated Press poll.
- Northwestern enters the contest with a 3-1 record following a 59-63 win over Liberty on Tuesday night in the second game of the Chicago Invitational Challenge.

Ironmen

- Irish seniors **Luke Harangody**, **Tory Jackson** and **Jonathan Peoples** have logged heavy playing time in their Irish careers. The trio has played in a combined 310 contests and been in the starting lineup on 187 occasions.
- Harangody has made 88 consecutive starts in the 104 contests he has played as he earned a spot in the starting lineup in the 16th game of his freshman season. He has averaged 28.3 mintues per game throughout his playing career. He missed the only two games of his career last season when he was diagnosed with pneumonia.
- Jackson has never missed a game during his collegiate career (106 contests) and started 92 games while averaging 31.7 minutes per game.
- Peoples played in his 100th career outing on Tuesday night and made his seventh career start in Notre Dame's victory over Kennesaw State.

A New Era In Notre Dame Basketball — Purcell Pavilion at the Joyce Center

- Notre Dame basketball gets a facelift in 2009-10 as the largest renovation in Joyce Center history signals the opening of Purcell Pavilion. The \$26.3-million project, which began with groundbreaking ceremonies in September 2008, was made possible by lead gifts from Philip J. Purcell III, Vincent J. Naimoli and Mike Leep, Sr. The renovation encompasses construction of a new three-story structure at the south end of the arena that will include a new three-story lobby, the Notre Dame ticket operations (approximately 4,500 square feet) and a varsity shop to sell apparel and souvenirs (approximately 3,000 square feet), in addition to a new club seating and hospitality area. Replacement of the existing Joyce Center arena seating, including the installation of chair-back seating throughout the arena, took place during the summer of 2009 following Commencement Exercises in May. The entire project is scheduled for completion in January 2010.
- The arena is Purcell Pavilion at the Joyce Center and the new club/hospitality area (and two outdoor patios) will be named the Naimoli Family Sports Club Room. The new varsity shop will be named the Mike Leep Sr. Varsity Shop, while the three-story atrium is named after former Notre Dame athletic director Dick Rosenthal.

Class of 2010 Aims For History

• The Irish senior class of Luke Harangody, Tory Jackson, Jonathan Peoples and Tim Andree enters its final season looking to become the all-time winningest class in career and BIG EAST Conference victories at Notre Dame. The quartet has a 75-31 record for a .708 winning percentage and is 33-19 (.635) overall in BIG EAST play. They need 18 wins to surpass the 92 wins from the 1975-79 and 1977-81 classes. The most BIG EAST wins are 40 set by Irish teams from 2000-04 and 2004-08.



Harangody Tops Associated Press Preseason All-America Team

- Luke Harangody was the leading vote-getter on the Associated Press Preseason All-America Team that was announced Nov. 2. Harangody received 57 votes from the 65-member media panel. Joining him on the preseason AP All-America team was junior Cole Aldrich of Kansas (49 votes), senior Sherron Collins of Kansas (39 votes), junior Patrick Patterson of Kentucky (35 votes) and junior Kyle Singler of Duke (30 votes).
- Harangody also was one of nine BIG EAST players named to the 50-person 2009-10 Naismith Trophy Preseason Watch List that was announced by the Atlanta Tipoff Club.
- In August, Harangody was named to the John R. Wooden All-America Team Preseason Top 50 List. Among the 50 returnees, he is the only two-time member of that squad having earned a spot on the 10-member team in both 2008 and 2009.
- Harangody also was named as one of 30 candidates in men's basketball for the Lowe's Senior CLASS Award.

Same Game, New Number

• Irish fans will not see the familiar No. 2 worn by **Tory Jackson** in his first three seasons as he has switched jersey numbers and is wearing No. 3 in 2009-10.

Points a Plenty

• Through its first five games, Notre Dame is averaging 86.8 points per game and yielding just 66.6 to its opponents. The Irish have opened up the season scoring 80 or more points in all five games. The last time Notre Dame topped the 80-point mark in the first five games of a season was in 1978-79. No Irish team has begun the season by scoring 80 or more points in six consecutive games.

Notre Dame Rolls Under Brey in November

• Notre Dame teams have traditionally played well under had coach Mike Brey during the month of November. During his 10 seasons on the Irish bench, his teams have compiled a 40-6 (.869) record. Notre Dame is looking to close out the month of November without a loss under Brey. The last time that was done was during the 2001-02 campaign when that squad posted a 6-0 mark in November.

Busy Start to Season

• When Notre Dame finishes play on Saturday night either against Saint Louis or Iowa State, the Irish will have played seven games in the first 14 days of the season.

Irish Aim For Fourth Straight 20-Win Season

• Notre Dame will be looking for its fourth straight 20-win season in 2009-10. The Irish recorded a 24-8 record in 2006-07, finished 25-8 in 2008-09 and posted a 21-15 mark in 2008-09. Notre Dame last had three consecutive 20-win campaigns in head coach Mike Brey's first three seasons from 2000-03. The last time Irish teams reached the 20-win mark in four straight campaigns was from 1983-89 when those Notre Dame squads under former head coach Digger Phelps had six consecutive 20-win seasons.

Postseason Stretch

- Notre Dame has earned appearances in the postseason in each of the last 10 years it's the longest stretch in school history. The Irish have been in the NCAA Tournament on five occasions and in the National Invitation Tournament five times during this current stretch.
- Under 10th-year head coach Mike Brey, Notre Dame has played in the NCAA five times and NIT four times. The Irish advanced to the NCAA Sweet 16 in 2003.

Non-Conference Home Win Streak

• With its win on Tuesday night against Kennesaw State, Notre Dame extended its home win streak versus non-conference opponents to 42 games. The Irish last lost to a non-conference opponent at home when they suffered a 71-57 setback to Michigan on Dec. 3, 2005.

The Captains

• Seniors Luke Harangody, Tory Jackson and Jonathan Peoples have been voted captains for the 2009-10 season.

Harangody Tabbed as BIG EAST Preseason Player of the Year

• For the second straight year, **Luke Harangody** was named the 2009-10 Preseason BIG EAST player of the year by a vote of the league's head coaches. Harangody was chosen for the honor prior to his junior season after earning the conference's player-of-the-year accolade in 2008. Last season, he became the first player in league history to lead the conference in both scoring (25.2) and rebounding (12.8). Harangody is one of only four players in Notre Dame history with 1,800 career points and

National Polls (Preseason)

AP Top 25

- 1. Kansas
- 2. Michigan State
- 3. Texas
- 4. Villanova
- 5. Kentucky
- 6. Purdue
- 7. Duke

8. West Virginia

- 9. Tennessee
- 10. Syracuse
- 11. North Carolina
- 12. Butler

13. Connecticut

- 14. Washington
- 15. Michigan
- 16. Louisville
- 17. Ohio State

18. Georgetown

- 19. Clemson
- 20. Illinois
- 21. Maryland
- 22. Minnesota
- 23. Notre Dame
- 24. Vanderbilt
- 25. Oklahoma

ESPN/USA Today Coaches Poll

- 1. Kansas
- 2. Michigan State
- 3. Texas

4. Villanova

- 5. Kentucky
- 6. Purdue
- 7. Duke

8. West Virginia

- 9. Syracuse
- 10. Butler
- 11. Tennessee
- 12. North Carolina

13. Connecticut

- 14. Washington
- 15. Ohio State
- **16.** Minnesota

Louisville

- 18. Ohio State
- 19. Georgetown
- 20. Clemson
- 21. Illinois
- 22. Maryland
- 23. California
- 24. Vanderbilt
- 25. Georgia Tech



900 rebounds, ranking eighth all-time with 1,842 points and standing fifth with 956 rebounds. In his three-year BIG EAST career, he has scored 1,031 points (19.9 ppg.) in 52 league contests. Only three other players in BIG EAST history -- Ray Allen (Connecticut), Richard Hamilton (Connecticut) and Pat Garrity (Notre Dame) -- scored more than 1,000 points in three seasons.

Harangody Approaching Unique Milestone

- Luke Harangody is approaching a milestone never before achieved by an Irish basketball player 2,000 points and 1,000 rebounds. Heading into Friday night's contest against Northwestern, Harangody is just 41 points shy of reaching that mark with 1,959 points and 1,001 rebounds in 104 career outings. He reached the 1,000-rebound mark with his 15 boards against Kennesaw State to become only the fifth player in the 105-history of the program to accomplish that feat.
- Only four other players in Notre Dame history have scored 1,000 points and grabbed 1,000 rebounds:

Tom Hawkins (1956-59):1,746 points, 1,318 rebounds Bob Whitmore (1966-69): 1,580 points, 1,043 rebounds LaPhonso Ellis (1988-92): 1,505 points, 1,075 rebounds Walter Sahm (1962-65): 1,077 points, 1,146 rebounds

Elder Statesman

• Mike Brey is in his 10th season along the Irish sidelines and is the third-longest tenured coach in the BIG EAST, behind only Jim Boeheim of Syracuse and Jim Calhoun of Connecticut. Brey stands seventh all-time in the BIG EAST win 92 victories (92-69 overall that includes regular-season and tournament contests). He needs just six wins to move ahead of Steve Lappas, who coached at Villanova, on the career wins list and is eight wins shy of becoming just the sixth coach in BIG EAST history to record 100 conference wins.

BIG EAST All-Time Winningest Coaches By Victories (Includes conference regular-season and championship games)

7. Mike Brey, Notre Dame	92
6. Steve Lappas, Villanova	97
5. Rollie Massimino, Villanova	123
4. Lou Carnesecca, St. John's	139
3. John Thompson, Georgetown	231
2. Jim Calhoun, Connecticut	282
1. Jim Boeheim, Syracuse	356

Jackson Set to Become 50th 1,000-Point Scorer in Notre Dame History

- Tory Jackson is looking to become the 50th player in program history to score 1,000 career points and needs just 58 to reach that mark. He owns a scoring average of 8.9 points and has played in all 106 games of his Irish career.
- With 538 career assists, he would become just the fourth player in school history with 1,000 career points and 500 assists.
- The current three players with 1,000 points and 500 assists include:

Chris Thomas (2001-05): 2,195 points, 833 assists David Rivers (1984-88): 2,011 points, 586 assists Elmer Bennett (1956-59): 1,488 points, 516 assists

2009-10 BIG EAST	Preseason Coaches' Po	II
	Pts.	
1. Villanova (10)	218	
2.West Virginia (5)	215	
3.Connecticut (1)	185	
4.Louisville	179	
5.Georgetown	161	
6.Syracuse	152	
7.Cincinnati	135	
8.NOTRE DAME	132	
9.Pittsburgh	119	
10.Seton Hall	110	
11.St. John's	82	
12.Marquette	78	
13.Providence	52	
14.USF	44	
15.Rutgers	43	
16.DePaul	15	
*First-place votes in	narentheses	

*First-place votes in parentheses

BIG EAST Preseason Player of the Year Luke Harangody, Notre Dame

BIG EAST Preseason Rookie of the Year Lance Stephenson, Cincinnati

Preseason All-BIG EAST First Team

Luke Harangody, Notre Dame Deonta Vaughan, Cincinnati Greg Monroe, Georgetown Lazar Hayward, Marquette Scott Reynolds, Villanova Da'Sean Butler, West Virginia

Preseason All-BIG EAST Second Team

Jerome Dyson, Connecticut Kemba Walker, Connecticut Samardo Samuels, Louisville Jeremy Hazell, Seton Hall Dominique Jones, USF Devin Ebanks, West Virgnia

* a tie in the balloting created six positions

Preseason All-BIG EAST Honorable Mention

Stanley Robinson, Connecticut Arinze Onuaku, Syracuse

An Elite Club

• With 1,959 points and 1,001 rebounds in 104 career outings, **Luke Harangody** is one of just four players in the 105-year history of the Notre Dame basketball program to score 1,800 points and grab 800 rebounds. The others to reach this milestone have been:

Adrian Dantley (1973-76): 2,223 points, 843 rebounds Troy Murphy (1998-01): 2,011 points, 924 rebounds Tom Hawkins (1956-59): 1,820 points, 1,318 rebounds



A BEN-e-ful Debut

- Senior guard **Ben Hansbrough** had a successful debut in an Irish uniform against North Florida in the season opener as he scored 19 points and dished off four assists in 31 minutes. Hansbrough was 5-6 from the field in the contest.
- He finished 5-5 from three-point range and in the process tied a Purcell Pavilion record for three-point field goal percentage.
- Hansbrough followed that performance up with 18 points and seven assists against St. Francis.
- Hansbrough scored in double figures in Notre Dame's first three games — the second time in his career that he netted 10plus points in three straight contests. As a freshman at Mississippi State, he scored in double figures in four straight games.

En Fuego

• As a team, Notre Dame is shooting 52.4 percent (153-292) from the field and 45.8 percent (44-96) from three-point range. Leading the way from the field and from the perimeter are **Ben Hansbrough** and **Tim Abromaitis**. Hansbrough is shooting 58.6 percent from the field (17-29) and 66.7 percent (12-18) from three-point range, while Abromaitis has connected on 66.7 percent of his shots (24-36) and 61.9 percent from the perimeter (13-21).

Making It Count

- Junior forward **Tim Abromaitis**, who played in just 12 games as a freshman in 2007-08 and did not play at all during the 2008-09 campaign, has had timely contributions in Notre Dame's first five games as he is averaging 13.4 points and 3.4 rebounds.
- In the season opener against North Florida, Abromaitis came off the bench and registered then personal-bests of 21 minutes and 13 points (first career game in double figures) as he connected on 5-6 shots from the field and was 3-4 from three-point range.
- In Notre Dame's second outing of the season, he eclipsed his career best with a 17-point performance that also included grabbing a personal best five rebounds.
- Abromaitis has scored in double figures in Notre Dame's first five games and is the only player besides Luke Harangody who has reached double digits in all five games.

Rock Solid

- Notre Dame's new backcourt tandem of seniors **Tory Jackson** and **Ben Hansbrough** have combined for 53 assists and turned the ball over just 13 times.
- Jackson owns an 4.14 assist-to-turnover ratio (29 assists, 7 turnovers), while Hansbrough stands at 4.00 (24 assists, 6 turnovers)
- Jackson is averaging a turnover every 24.1 minutes, while Hansbrough is averaging a turnover every 25.3 minutes.
- Against Kennesaw State, the duo accounted for nine of Notre Dame's 19 assists and neither one committed a turnover in the contest. Jackson played 37 minutes and dished off five assists, while Hansbrough had four assists in 30 minutes.

Teleconference Schedules

2009-10 Notre Dame Men's Basketball Teleconference

Phone Number: 877-674-0006

Passcode: 517886

Thurs, Dec. 3 10:00 a.m. (ET)
Thurs., Dec. 17 10:00 a.m. (ET)
Thurs., Jan. 7 10:00 a.m. (ET)
Thurs., Jan. 2 10:00 a.m. (ET)
Wed., Jan. 20 10:00 a.m. (ET)
Tues., Feb. 2 10:00 a.m. (ET)
Tues., Feb. 16 10:00 a.m. (ET)
Mon., Mar. 1 10:00 a.m. (ET)

2009-10 BIG EAST Teleconferences

(Contact the BIG EAST Conference for teleconference number information) Jan. 7, Jan. 21, Feb. 4 and Feb. 18

11:00 a.m. Jay Wright, Villanova 11:08 a.m. Keno Davis, Providence

11:16 a.m. Stan Heath, USF 11:24 a.m. Jim Calhoun, Connecticut

11:32 a.m. Norm Roberts, St. John's 11:40 a.m. Jerry Wainwright, DePaul

11:48 a.m. John Thompson, III, Georgetown11:56 a.m. Bobby Gonzalez, Seton Hall

Jan. 17, Jan. 21, Feb. 4 and Feb. 18

11:00 a.m. Buzz Williams, Marquette
11:08 a.m. Mike Brey, Notre Dame
11:16 a.m. Bob Huggins, West Virginia

11:24 a.m. Fred Hill, Rutgers

11:32 a.m. Jamie Dixon, Pittsburgh
11:40 a.m. Mick Cronin, Cincinnati
11:48 a.m. Jim Boeheim, Syracuse
11:56 a.m. Rick Pitino, Louisville

The Peoples' Choice

• Senior guard **Jonathan Peoples** has started the first five games of the 2009-10 campaign and six for his career. In the season-opening win over North Florida, he played a careerhigh 30 minutes in the contest and notched his third career double-figure outing as he scored 11 points on 4-7 shooting, including a 3-5 performance from three-point range.

A Coming Out Party

• Junior forward **Carleton Scott** had his best outing in an Irish uniform on Tuesday night against Kennesaw State as he matched his career best with seven points and two assists and grabbed a career-high 11 rebounds playing a personal-high 22 minutes.

Statistical Champions

• Notre Dame finished first nationally in 2008-09 in two statistical categories — turnovers (9.5) and assist to turnovers (1.75).



Notre Dame's Records in 2009-10 when	
Played at the Purcell Pavilion	
Played on the road	
Played at a neutral site	
BIG EAST Conference record (all games)	0-0
Non-conference record	
Leading at halftime	
Trailing at halftime	
Tied at halftime	
Playing an overtime game	0-0
Shoots .500 or better	
Shoots .500 or less	
Opponents shoots .500 or less	
Shoots better than opponent	
Shoots worse than opponent	
Shoots same as opponent	
Makes more free throws than opponent	
Makes less free throws than opponent	
Same number of free throws	
Outrebounds opponents	
Outrebounded by opponent	1-0
Same number of rebounds	
Has more turnovers than opponent	
Has fewer turnovers than opponent	4-0
Has same number of turnovers	
Bench outscores opponent's bench	
Outscored by opponent's bench	
Bench points are the same	
Plays a ranked opponent	
Makes 10 or more three-pointers	
No Notre Dame player fouls out	
One Notre Dame player fouls out	0-0
T N. D. I. (I.	0.0
Two or more Notre Dame players foul out	
Wears White Uniforms	5-0
Wears White Uniforms	5-0 0-0
Wears White Uniforms	5-0 0-0
Wears White Uniforms Wears Blue Uniforms Wears Gold Uniforms Wears Black Uniforms	5-0 0-0 0-0
Wears White Uniforms Wears Blue Uniforms Wears Gold Uniforms Wears Black Uniforms Plays in an In-Season Tournament	5-0 0-0 0-0 0-0
Wears White Uniforms Wears Blue Uniforms Wears Gold Uniforms Wears Black Uniforms Plays in an In-Season Tournament Plays on Television	5-0 0-0 0-0 2-0 0-0
Wears White Uniforms Wears Blue Uniforms Wears Gold Uniforms Wears Black Uniforms Plays in an In-Season Tournament Plays on Television Plays in November	5-0 0-0 0-0 2-0 0-0
Wears White Uniforms Wears Blue Uniforms Wears Gold Uniforms Wears Black Uniforms Plays in an In-Season Tournament Plays on Television Plays in November Plays in December	5-0 0-0 0-0 2-0 0-0 5-0
Wears White Uniforms Wears Blue Uniforms Wears Gold Uniforms Wears Black Uniforms Plays in an In-Season Tournament Plays on Television Plays in November Plays in December Plays in January	5-0 0-0 0-0 2-0 5-0 0-0
Wears White Uniforms Wears Blue Uniforms Wears Gold Uniforms Wears Black Uniforms Plays in an In-Season Tournament Plays on Television Plays in November Plays in December Plays in January Plays in February	5-0 0-0 0-0 2-0 5-0 0-0 0-0
Wears White Uniforms Wears Blue Uniforms Wears Gold Uniforms Wears Black Uniforms Plays in an In-Season Tournament Plays on Television Plays in November Plays in December Plays in January Plays in February Plays in March	5-0 0-0 0-0 2-0 5-0 0-0 0-0
Wears White Uniforms Wears Blue Uniforms Wears Gold Uniforms Wears Black Uniforms Plays in an In-Season Tournament Plays on Television Plays in November Plays in December Plays in January Plays in February Plays in March Plays in Day Games	5-0 0-0 0-0 2-0 0-0 5-0 0-0 0-0 0-0
Wears White Uniforms Wears Blue Uniforms Wears Gold Uniforms Wears Black Uniforms Plays in an In-Season Tournament Plays on Television Plays in November Plays in December Plays in January Plays in February Plays in March Plays in Day Games Plays in Night Games	5-0 0-0 0-0 0-0 0-0 5-0 0-0 0-0 0-0 0-0 0-0
Wears White Uniforms Wears Blue Uniforms Wears Gold Uniforms Wears Black Uniforms Plays in an In-Season Tournament Plays on Television Plays in November Plays in December Plays in January Plays in February Plays in March Plays in Day Games Plays in Night Games Plays on Sundays	5-0 0-0 0-0 0-0 0-0 0-0 0-0 0-0 0-0 0-0 1-0
Wears White Uniforms Wears Blue Uniforms Wears Gold Uniforms Wears Black Uniforms Plays in an In-Season Tournament Plays on Television Plays in November Plays in December Plays in January Plays in February Plays in March Plays in Day Games Plays in Night Games Plays on Sundays Plays on Mondays	5-00-00-00-00-00-00-00-00-00-00-01-01-0
Wears White Uniforms Wears Blue Uniforms Wears Gold Uniforms Wears Black Uniforms Plays in an In-Season Tournament Plays on Television Plays in November Plays in December Plays in January Plays in February Plays in March Plays in Day Games Plays in Night Games Plays on Sundays Plays on Mondays. Plays on Tuesdays	5-00-00-00-00-00-00-00-00-00-01-01-01-0
Wears White Uniforms Wears Blue Uniforms Wears Gold Uniforms Wears Black Uniforms Plays in an In-Season Tournament Plays on Television Plays in November Plays in December Plays in January Plays in February Plays in March Plays in Day Games Plays in Night Games Plays on Sundays Plays on Mondays Plays on Tuesdays Plays on Wednesdays	5-00-00-00-00-00-00-00-00-00-00-01-01-01-0
Wears White Uniforms Wears Blue Uniforms Wears Gold Uniforms Wears Black Uniforms Plays in an In-Season Tournament Plays on Television Plays in November Plays in December Plays in January Plays in February Plays in March Plays in Day Games Plays in Night Games Plays on Sundays Plays on Mondays Plays on Tuesdays Plays on Wednesdays Plays on Wednesdays Plays on Thursdays	5-00-00-00-00-00-00-00-00-00-01-01-01-01-0
Wears White Uniforms Wears Blue Uniforms Wears Gold Uniforms Wears Black Uniforms Plays in an In-Season Tournament Plays on Television Plays in November Plays in December Plays in January Plays in February Plays in March Plays in Day Games Plays in Night Games Plays on Sundays Plays on Mondays Plays on Tuesdays Plays on Wednesdays Plays on Thursdays Plays on Fridays	5-00-00-00-00-00-00-00-00-00-01-01-01-01-00-0
Wears White Uniforms Wears Blue Uniforms Wears Gold Uniforms Wears Black Uniforms Plays in an In-Season Tournament Plays on Television Plays in November Plays in December Plays in January Plays in February Plays in March Plays in Day Games Plays in Night Games Plays on Sundays Plays on Mondays Plays on Tuesdays Plays on Wednesdays Plays on Thursdays Plays on Fridays Plays on Fridays Plays on Saturdays	5-00-00-00-00-00-00-00-00-00-01-01-01-01-01-01-0
Wears White Uniforms Wears Blue Uniforms Wears Gold Uniforms Wears Black Uniforms Plays in an In-Season Tournament Plays on Television Plays in November Plays in December Plays in January Plays in February Plays in March Plays in Day Games Plays in Night Games Plays on Sundays Plays on Mondays. Plays on Tuesdays Plays on Wednesdays Plays on Thursdays Plays on Fridays Plays on Saturdays Final Margin is 5 points or less	5-00-00-00-00-00-00-00-00-00-01-01-01-01-01-00-0
Wears White Uniforms Wears Blue Uniforms Wears Gold Uniforms Wears Black Uniforms Plays in an In-Season Tournament Plays on Television Plays in November Plays in December Plays in January Plays in February Plays in March Plays in Day Games Plays in Night Games Plays on Sundays Plays on Mondays. Plays on Tuesdays Plays on Wednesdays Plays on Thursdays Plays on Fridays Plays on Saturdays Final Margin is 5 points or less Final Margin is 6-10 points	5-05-00-00-00-00-00-00-00-00-01-01-01-01-01-00-00-0
Wears White Uniforms Wears Blue Uniforms Wears Gold Uniforms Wears Black Uniforms Plays in an In-Season Tournament Plays on Television Plays in November Plays in December Plays in January Plays in February Plays in February Plays in March Plays in Day Games Plays in Night Games Plays on Sundays Plays on Mondays. Plays on Tuesdays Plays on Wednesdays Plays on Thursdays Plays on Fridays Plays on Saturdays Final Margin is 5 points or less Final Margin is 6-10 points	5-00-00-00-00-00-00-00-00-00-01-01-01-01-00-00-00-00-01-0
Wears White Uniforms Wears Blue Uniforms Wears Gold Uniforms Wears Black Uniforms Plays in an In-Season Tournament Plays on Television Plays in November Plays in December Plays in January Plays in February Plays in February Plays in March Plays in Night Games Plays on Sundays Plays on Mondays Plays on Tuesdays Plays on Tuesdays Plays on Thursdays Plays on Fridays Plays on Saturdays Plays on Saturdays Plays on Saturdays Plays on Fridays Plays on Fridays Plays on Fridays Plays on Saturdays Final Margin is 5 points or less Final Margin is 11-20 points Final Margin is 20-plus points	5-00-00-00-00-00-00-00-00-01-01-01-01-00-01-00-01-0
Wears White Uniforms Wears Blue Uniforms Wears Gold Uniforms Wears Black Uniforms Plays in an In-Season Tournament Plays on Television Plays in November Plays in December Plays in January Plays in February Plays in February Plays in March Plays in Night Games Plays on Sundays Plays on Sundays Plays on Tuesdays Plays on Tuesdays Plays on Thursdays Plays on Fridays Plays on Fridays Plays on Saturdays Plays on Saturdays Final Margin is 5 points or less Final Margin is 6-10 points Final Margin is 11-20 points Final Margin is 20-plus points Has a player score 20-plus points	5-00-00-00-00-00-00-00-00-01-01-01-01-00-01-0
Wears White Uniforms Wears Blue Uniforms Wears Gold Uniforms Wears Black Uniforms Plays in an In-Season Tournament Plays on Television Plays in November Plays in December Plays in January Plays in February Plays in February Plays in March Plays in Day Games Plays on Sundays Plays on Sundays Plays on Tuesdays Plays on Tuesdays Plays on Tuesdays Plays on Thursdays Plays on Fridays Plays on Fridays Plays on Saturdays Final Margin is 5 points or less Final Margin is 6-10 points Final Margin is 11-20 points Final Margin is 20-plus points Has a player score 20-plus points Has a player score 30-plus points	5-00-00-00-00-00-00-00-00-01-01-01-01-00-01-00-01-00-01-00-00-00-00-00-00-00-00-00-00-00-00-0
Wears White Uniforms Wears Blue Uniforms Wears Gold Uniforms Wears Black Uniforms Plays in an In-Season Tournament Plays on Television Plays in November Plays in December Plays in January Plays in February Plays in February Plays in March Plays in Night Games Plays on Sundays Plays on Sundays Plays on Tuesdays Plays on Tuesdays Plays on Tuesdays Plays on Fridays Plays on Fridays Plays on Fridays Plays on Saturdays Final Margin is 5 points or less Final Margin is 11-20 points Final Margin is 20-plus points Has a player score 20-plus points Has a player score 30-plus points Scores 59 points or less	5-00-00-00-00-00-00-00-00-01-01-01-00-01-01-00-01-00-01-00-00-00-00-0
Wears White Uniforms Wears Blue Uniforms Wears Gold Uniforms. Wears Black Uniforms. Plays in an In-Season Tournament. Plays on Television Plays in November Plays in December Plays in January Plays in February Plays in February Plays in March. Plays in Day Games. Plays in Night Games Plays on Sundays Plays on Tuesdays. Plays on Tuesdays. Plays on Tuesdays Plays on Thursdays Plays on Fridays Plays on Fridays Plays on Saturdays Final Margin is 5 points or less Final Margin is 11-20 points Final Margin is 20-plus points Has a player score 20-plus points Has a player score 30-plus points Scores 59 points or less Scores 60-69 points	5-00-00-00-00-00-00-00-00-01-01-01-01-01-01-00-01-00-01-00-00-00-00-00-00-0
Wears White Uniforms Wears Blue Uniforms Wears Gold Uniforms Wears Black Uniforms Plays in an In-Season Tournament Plays on Television Plays in November Plays in December Plays in January Plays in February Plays in February Plays in March Plays in Day Games Plays in Night Games Plays on Sundays Plays on Tuesdays Plays on Tuesdays Plays on Tuesdays Plays on Thursdays Plays on Fridays Plays on Fridays Plays on Fridays Plays on Saturdays Final Margin is 5 points or less Final Margin is 11-20 points Final Margin is 20-plus points Has a player score 20-plus points Has a player score 30-plus points Scores 59 points or less Scores 60-69 points Scores 70-79 points	5-00-00-00-00-00-00-00-00-01-01-01-01-01-01-00-01-00-00-00-00-00-00-00-00-0
Wears White Uniforms Wears Blue Uniforms Wears Gold Uniforms. Wears Black Uniforms. Plays in an In-Season Tournament. Plays on Television Plays in November Plays in December Plays in January Plays in February Plays in February Plays in March. Plays in Day Games. Plays in Night Games Plays on Sundays Plays on Tuesdays. Plays on Tuesdays. Plays on Tuesdays Plays on Thursdays Plays on Fridays Plays on Fridays Plays on Saturdays Final Margin is 5 points or less Final Margin is 11-20 points Final Margin is 20-plus points Has a player score 20-plus points Has a player score 30-plus points Scores 59 points or less Scores 60-69 points	5-05-00-00-00-00-00-00-00-01-01-01-01-00-01-00-01-00-01-00-01-00-01-00-01-01-00-01-0

• In 2007-08, the Irish led the nation in assists with 18.4 per game.

105 Years Young

• The 2009-10 campaign marks the 105th season of basketball at Notre Dame and the 15th season as a member of the BIG EAST Conference. Notre Dame teams have posted a 1656-908 record for a .646 winning percentage. In 14 seasons as a member of the BIG EAST, the Irish own a 123-113 (.521) record all-time in conference regular-season play.

Free-Throw Shooting in Final Five Minutes and Overtime:

Tim Abromaitis	0-0 (.000)
Tim Andree	0-0 (.000)
Joey Brooks	1-2 (.500)
Mike Broghammer	2-4 (.500)
Jack Cooley	0-2 (.000)
Luke Harangody	4-4 (1.000)
Ben Hansbrough	2-2 (.000)
Tory Jackson	0-0 (.000)
Tom Knight	0-0 (.000)
Tom Kopko	0-0 (.000)
Tyrone Nash	0-1 (.000)
Jonathan Peoples	0-0 (.000)
Carleton Scott	0-0 (.000)
Total	9-15 (.600)
Opponents	5-9 (.556)

BIG EAST Turnaround

• During head coach **Mike Brey's** tenure, Notre Dame has had only two losing seasons in BIG EAST play — 6-10 in 2005-06 and 8-10 in 2008-09. Since the '05-'06 campaign when the Irish finished 6-10 after beginning the BIG EAST campaign with a 1-8 record, Notre Dame has gone 38-21 (.644) over the last 59 regular-season league games.

BIG EAST Formula For Success

• Since his arrival at Notre Dame, **Mike Brey** has led the Irish to an 88-60 (.594) record in BIG EAST regular-season games and a 4-9 mark in tournament play for an overall record of 92-69 (.571) against league foes. In Brey's first season, the Irish posted their first-ever winning record in BIG EAST play and won the league's West Division title with an 11-5 mark. Prior to Brey's arrival at Notre Dame, Irish teams had a 35-53 (.398) regular-season record from 1995-2000.

344 And Counting

• Entering tonight's contest against Northwestern, Notre Dame has hit at least one three-pointer in 344 straight games, a mark that dates back to the 1998-99 campaign. The last time an Irish team failed to hit a three-pointer in a game was in a 101-70 loss to Connecticut at the Hartford Civic Center on Jan. 12, 1999 as Notre Dame finished 0-7 from beyond the arc. In 2008-09, the Irish set a single-season three-point record with 319.

Living Large At The Line

• Notre Dame is shooting 69.4 percent from the charity, led by **Luke Harangody's** 90.2 percent accuracy as he has connected on 37-41 from the charity stripe. As a team, the Irish have outscored their opponents 84-37 from the line, while attempting 47 more free throws (9.4 per game). Notre Dame is 84-121 from the free-throw line for a 69.4 percentage, while opponents have made 68.5 percent (37-54).

Now That's Something To Talk About

• Notre Dame has won 57 of its last 60 home games that included



a school-record 45-game win streak from 2006-09. The Irish also tied a BIG EAST mark by winning 20 straight conference home games during that time period. Notre Dame became the first BIG EAST team in conference history to record back-to-back undefeated seasons at home after finishing 17-0 in '06-'07 and 18-0 in '07-'08. Here's a look at the dominance of the Irish over the course of the last 60 contests at home:

	Notre Dame	Opponents
FG Pct.	1682-3587 (.469)	1476-3672 (.402)
3-FG Pct.	530-1310 (.405)	403-1236 (.326)
Points/Avg.	4,934 (82.2 ppg.)	3,903 (65.1 ppg.)
Margin of Vict	tory +1031 points (+17.1)	

Notre Dame has shot .500 or better in 23 of 60 games; opponents have shot .500 or better in 4 of 60 games. There have been 40 wins by 10-plus points; 22 wins by 20-plus points; 14 wins by 30-plus points; 5 wins by 40-plus points; and 1 win by 50-plus points.

In the Spotlight

• Notre Dame will appear on national television 14 times during the 2009-10 campaign that includes two games on CBS (UCLA and Georgetown), seven contests on either ESPN or ESPN2 and five games on ESPNU. The Irish appeared on national television a school-record 23 times in 2008-09.

Irish Sign Three Guards In Early Signing Period

• Irish head coach Mike Brey signed a trio of guards during the early signing period in November: Eric Atkins (Columbia, Md./Mount St. Joseph/6-1, 170); Alex Dragicevich (Northbrook, Ill./Glenbrook North/6-6, 210) and Jerian Grant (Bowie, Md./DeMatha/6-5, 180). Atkins averaged 23.4 points, 6.0 assists, 5.1 rebounds and 3.2 steals en route to earning Baltimore Catholic League player-of-the-year honors and first team all-Baltimore Metor accolades. Dragicevich led his Glenbrook North squad to a 23-5 record in 2008-09 while averaging 20.9 points, 6.9 rebounds and 3.5 assists and being selected as the Central Suburban League North Player of the Year. Grant will be one of three members from the current Notre Dame men's basketball family who attended DeMatha, which also is the

Irish On	The Road	Under I	Brey
	Away	Neutra	l Overall
2008-09	3-8	3-4	6-12
2007-08	5-4	3-4	8-8
2006-07	3-5	3-3	6-8
2005-06	4-7	0-2	4-9
2004-05	4-6	0-1	4-7
2003-04	6-5	2-1	8-6
2002-03	4-5	6-3	10-8
2001-02	8-4	5-3	13-7
2000-01	6-4	2-2	8-6
Totals	43-48	24-23	67-71
	(.473)	(.511)	(.486)

alma mater of Brey and assistant Rod Balanis. As a junior, he averaged 7.1 points, 6.2 rebounds and 6.0 assists and led his team to a final 32-4 mark and the Washington Catholic Athletic Conference regular-season and tournament titles.

It's Academic

• When the Irish finished with a 3.168 grade point average following the 2009 spring semester, it marked the ninth time in 11 semesters that head coach Mike Brey's squad had fin-

Watch the Irish on UND.com ...

UND.com, the official web site of the University of Notre Dame athletics department, will feature a free broadcast for all Notre Dame non-conference home games during the 2009-10 season. The live streaming feed will feature the official radio play-by-play call from Jack Nolan and LaPhonso Ellis. Here is the list of games that will be carried by und.com ...

Dec. 1	Idaho State	7:30 p.m. (ET)
Dec. 6	Central Florida	Noon (ET)
Dec. 9	IUPUI	7:30 p.m. (ET)
Dec. 12	Loyola Marymount	7:00 p.m. (ET)
Dec. 22	Bucknell	7:00 p.m. (ET)

2009-10 BIG EAST STANDINGS

(as of games played on Nov. 24)

	Overall	BIG EAST
	Record	Record
Notre Dame	5-0	0-0
Syracuse	5-0	0-0
Villanova	5-0	0-0
Cincinnati	4-0	0-0
Louisville	4-0	0-0
Marquette	4-0	0-0
Connecticut	3-0	0-0
Georgetown	3-0	0-0
Seton Hall	3-0	0-0
St. John's	3-0	0-0
West Virginia	2-0	0-0
Pittsburgh	4-1	0-0
Providence	4-1	0-0
USF	4-1	0-0
DePaul	3-1	0-0
Rutgers	2-1	0-0

Players of the Week

Nov. 23 - Wes Johnson (SU)

Rookies of the Week

Nov. 23 - Lance Stephenson (UC)

Notre Dame Weekly Honor Roll Honorees

Luke Harangody (Nov. 23)



ished with a 3.00 grade index or higher.

- Members of the 2008-09 Irish squad earned a 3.151 following the 2008 fall semester, and, for the academic year, produced a 3.165 GPA. With the completion of the '09 spring semester, Notre Dame players had a cumulative 3.105 grade point average, the highest ever. It also marked the 10th consecutive semester that the team has earned a cumulative GPA of above a 3.00.
- Notre Dame won the BIG EAST Academic Sport Excellence Award for men's basketball for the second time in as many years. The BIG EAST began recognizing the highest collective grade-point averages in each conference sport in 2008. The Irish men's basketball team has won it each of the two years it has been presented and joined two other Notre Dame squads (men's swimming and diving and women's tennis) as recipients in 2009.
- Seven players were named to the 2008-09 BIG EAST Academic All-Star Team, while 10 of the 14 members of the squad earned a grade point average of 3.00 or better in the spring semester.

Trends Under Brey

• Under Irish head coach Mike Brey, Notre Dame always has been a team that has had a high number of assists and very few turnovers. Here's a look a the Irish under Brey: ...

·	<u>FGs</u>	Assts	TOs	Asst/Bskt	Asst/TO
2000-01	814	527	434	.647	1.21
2001-02	934	629	435	.673	1.45
2002-03	917	558	446	.609	1.25
2003-04	766	434	329	.567	1.32
2004-05	671	415	341	.618	1.22
2005-06	772	468	364	.606	1.29
2006-07	869	552	414	.635	1.33
2007-08	914	608	429	.665	1.42
2008-09	988	601	343	.608	1.75
2009-10	153	94	62	.614	1.52

Series Records ...

Iowa State

Notre Dame leads 1-0

Home: 1-0, Away: 0-0, Neutral: 0-0

Date Site Result Score 12-3-79 Notre Dame, IN W 87-77

Northwestern

Notre Dame leads 63-23-1

Home: 26-7, Away: 25-11-1, Neutral: 12-5

Date	Site	Result	Score	
12-21-21	Evanston, IL	L		16-18
2-11-22	Notre Dame, IN	W		30-20
1-2-23	Evanston, IL	W		20-13
12-19-23	Notre Dame, IN	W		25-16
12-19-24	Evanston, IL	W		22-13
12-30-24	Notre Dame, IN	W		36-15
12-15-25	Evanston, IL	W		30-20
12-30-25	Notre Dame, IN	W		38-21
12-30-26	Notre Dame, IN	W		28-20
1-3-27	Evanston, IL	W		27-21

12-20-27	Notre Dame, IN	W	28-22
12-29-27	Evanston, IL	Ĺ	23-25
12-18-28	Notre Dame, IN	L	14-18
1-26-29	Evanston, IL	L	24-27
12-19-29	Notre Dame, IN (ot)		28-30
12-31-29	Evanston, IL	W	22-19
12-12-30	Notre Dame, IN	L	29-44
1-3-31	Evanston, IL	L	17-20
12-21-31	Notre Dame, IN	W	32-25
12-31-31	Evanston, IL	W	22-21
12-19-32	Notre Dame, IN	W	28-25
12-31-32	Evanston, IL	L	29-33
12-9-33	Notre Dame, IN	W	28-24
12-30-33	Evanston, IL	W	37-21
12-18-34	Notre Dame, IN	L	25-26
2-9-35	Evanston, IL	W	28-26
12-16-35	Evanston, IL	W	40-29
12-31-35	Notre Dame, IN	T	20-20
12-16-36	Evanston, IL	L	19-38
12-31-36	Notre Dame, IN	W	24-23
12-18-37	Evanston, IL	W	30-27
12-31-37	Notre Dame, IN	W	40-29
12-22-38	Evanston, IL	W	48-30
12-31-38	Notre Dame, IN	L	39-43
12-30-39	Evanston, IL	L	37-47
1-27-40	Notre Dame, IN	W	56-27
12-31-40	Evanston, IL	L W	36-46
2-8-41	Notre Dame, IN	W	47-36
12-31-41 1-21-42	Evanston, IL Notre Dame, IN	W	40-36 61-43
12-12-42	Chicago, IL*	W	53-44
1-16-43	Chicago, IL*	W	49-36
12-18-43	Chicago, IL*	L	32-48
1-21-44	Chicago, IL*	L	36-43
2-3-45	Chicago, IL*	W	56-37
2-27-45	Notre Dame, IN	W	71-66
2-2-46	Chicago, IL*	L	55-56
2-26-46	Notre Dame, IN	W	57-50
2-11-47	Chicago, IL*	W	52-44
3-1-47	Chicago, IL*	W	55-53
12-13-47	Chicago, IL*	W	61-55
1-24-48	Chicago, IL* (ot)	W	59-48
12-11-48	Chicago, IL*	W	55-44
3-5-49	Chicago, IL*	W	59-56
12-17-49	Chicago, IL*	L	56-66
1-28-50	Chicago, IL*	W	64-57
12-16-50	Chicago, IL*	W	82-76
12-30-50	Evanston, IL	W	76-73
12-11-51	Notre Dame, IN	W	65-54
2-4-52	Evanston, IL	W	75-69
12-31-52	Evanston, IL	W	62-57
2-21-53	Notre Dame, IN	W	83-67
12-8-53	Evanston, IL	W	75-66
12-31-53	Evanston, IL	W	52-50
12-8-54	Notre Dame, IN	W	79-69
1-15-55	Evanston, IL	W	82-74
12-10-55	Evanston, IL	W	71-61
1-16-56	Notre Dame, IN	W	86-72
12-10-56	Notre Dame, IN	L	60-75



1-7-57	Evanston, IL	W	82-61
12-31-57	Evanston, IL	W	71-66
12-8-58	Notre Dame, IN	L,	63-68
12-31-58	Evanston, IL	L	67-102
12-9-59	Evanston, IL (2ot)	W	93-88
12-31-60	Evanston, IL	L	56-59
12-4-61	Notre Dame, IN (ot)	W	59-58
12-21-63	Evanston, IL	W	70-68
12-10-70	Chicago, IL*	W	94-88
12-6-73	Evanston, IL	W	98-74
12-4-74	Notre Dame, IN	W	100-84
12-7-76	Notre Dame, IN	W	105-78
12-7-77	Evanston, IL	W	88-48
12-6-78	Notre Dame, IN	W	101-57
12-5-79	Evanston, IL	W	73-56
3-17-83	Chicago, IL#	L	57-71
12-7-83	Evanston, IL (ot)	L	36-40
11-29-84	Notre Dame, IN	W	79-61

^{*-}Game played at Chicago Stadium

St. Louis

Notre Dame leads 16-14 Home: 11-4, Away: 4-9, Neutral: 1-1 Date Site Result So

Date	Site	Result	Score	
2-1-38	Notre Dame, IN	W		50-25
12-6-41	Notre Dame, IN	W		51-22
12-19-45	Notre Dame, IN	W		60-45
1-14-46	St. Louis, MO	W		51-48
1-3-47	St. Louis, MO	W		48-46
3-5-47	Notre Dame, IN	W		65-43
1-17-48	St. Louis, MO	L		40-42
2-9-48	Notre Dame, IN	L		51-68
2-12-49	St. Louis, MO	L		44-61
3-7-49	Notre Dame, IN	L		59-68
2-11-50	St. Louis, MO	L		45-55
2-23-50	Notre Dame, IN	W		55-52
1-5-51	St. Louis, MO	L		47-56
2-13-51	Notre Dame, IN	W		77-70
2-9-52	St. Louis, MO	L		58-80
1-17-53	St. Louis, MO	L		81-86
2-14-53	Chicago, IL*	L		77-78
2-20-61	Notre Dame, IN	L		60-74
12-27-61	St. Louis, MO	L		72-81
2-15-64	Notre Dame, IN	W		82-73
1-11-65	St. Louis, MO	L		67-75
12-14-68	St. Louis, MO	W		101-76
12-13-69	Notre Dame, IN	W		65-53
12-12-70	St. Louis, MO	W		68-67
12-11-71	Notre Dame, IN	L		80-92
12-9-72	St. Louis, MO	L		58-60
12-8-73	Notre Dame, IN	W		94-65
12-8-79	Notre Dame, IN	W		93-65
1-30-85	Notre Dame, IN	W		48-42
3-22-04	Fort Wayne, IN&	W		77-66

&- NIT Second Round, Allen County War Memorial Coliseum

*-Chicago Stadium



^{#-}Postseason NIT

Irish Record Watch (Career)

		IIISII KECUIU
SCORING		
1. Austin Carr	1968-71	2,560
2. Adrian Dantley	1973-76	2,223
3. Chris Thomas	2001-05	2,195
4. Pat Garrity	1994-98	2,085
David Rivers	1984-88	2,058
6. Troy Murphy	1998-01	2,011
7. Luke Harangody	2006-09	1,959
8. Matt Carroll	1999-03	1,850
9. Tom Hawkins	1956-59	1,820
10. David Graves	1998-02	1,746
SCORING AVERAGE		
1. Austin Carr	1968-71	34.6
2. Adrian Dantley	1973-76	25.8
3. Tom Hawkins	1956-59	23.0
4. John Shumate	1972-74	22.6
5. Troy Murphy	1998-01	21.4
6. Bob Arnzen	1966-69	20.3
7. Ron Reed	1962-65	18.9
8. Pat Garrity	1994-98	18.8
Robert Whitmore	1966-69	18.8
Luke Harangody	2006-09	18.8
11. Larry Sheffield	1962-65	18.7
12. David Rivers	1984-88	17.4
12. David Rivers	1304-00	17.4
FIELD GOALS MADE		
1. Austin Carr	1968-71	1,017
2. Adrian Dantley	1973-76	804
Pat Garrity	1994-98	748
4. Luke Harangody	2006-09	739
Chris Thomas	2001-05	713
6. Tom Hawkins	1956-59	710
7. David Rivers	1984-88	704
8. Troy Murphy	1998-01	680
9. Bob Arnzen	1966-69	666
10. Kelly Tripucka	1977-81	629
FIELD GOALS ATTEMP	PTFD	
1. Austin Carr	1968-71	1,925
2. Chris Thomas	2001-05	1,863
3. Tom Hawkins	1956-59	1,636
4. David Rivers	1984-88	1,593
5. Luke Harangody	2006-09	1,551
6. Pat Garrity	1994-98	1,534
7. Adrian Dantley	1973-76	1,430
8. Matt Carroll	1999-03	1,412
9. Richard Rosenthal	1951-54	1,412
10. Bob Arnzen	1966-69	1,374
TO, BOD ATTIZET	1900-09	1,3/4
FREE THROWS MADE		
1. Adrian Dantley	1973-76	615
2. Troy Murphy	1998-01	587
3. David Rivers	1984-88	583
4. Austin Carr	1968-71	526
5. Pat Garrity	1994-98	489
6. Chris Thomas	2001-05	467
5. C5 IIIOIII45	_00.00	107

 Kelly Tripucka Luke Harangody 	1977-81 2006-09	461 459				
9. Donald Royal10. Jack Stephens	1983-87 1952-55	449 426				
FREE THROWS ATTEMPTED						
1. Adrian Dantley	1973-76	769				
2. Troy Murphy	1998-01	755				
3. David Rivers	1984-88	717				
4. Jack Stephens	1952-55	686				
5. Pat Garrity	1994-98	655				
6. Austin Carr	1968-71	646				
7. Tom Hawkins	1956-59	583				
8. Luke Harangody	2006-09	582				
9 Kelly Tripucka	1977-81	578				
10. Donald Royal	1983-87	576				
REBOUNDS						
1. Tom Hawkins	1956-59	1,318				
2. Walter Sahm	1962-65	1,146				
3. LaPhonso Ellis	1988-92	1,075				
4. Robert Whitmore	1966-69	1,043				
5. Luke Harangody	2006-09	1,001				
6. Bob Arnzen	1966-69	944				
7. Troy Murphy	1998-01	924				
8. Michael Graney	1957-60	893				
9. Collis Jones	1968-71	884				
10. Ron Reed	1962-65	872				
REBOUNDING AVERA		16.0				
1. Walter Sahm	1962-65	16.9				
 Walter Sahm Tom Hawkins 	1962-65 1956-59	16.7				
 Walter Sahm Tom Hawkins Ron Reed 	1962-65 1956-59 1962-65	16.7 14.3				
 Walter Sahm Tom Hawkins Ron Reed Michael Graney 	1962-65 1956-59 1962-65 1957-60	16.7 14.3 13.3				
 Walter Sahm Tom Hawkins Ron Reed Michael Graney Robert Whitmore 	1962-65 1956-59 1962-65 1957-60 1966-69	16.7 14.3 13.3 12.4				
 Walter Sahm Tom Hawkins Ron Reed Michael Graney Robert Whitmore John Shumate 	1962-65 1956-59 1962-65 1957-60 1966-69 1972-74	16.7 14.3 13.3 12.4 11.6				
 Walter Sahm Tom Hawkins Ron Reed Michael Graney Robert Whitmore John Shumate Bob Arnzen 	1962-65 1956-59 1962-65 1957-60 1966-69 1972-74 1966-69	16.7 14.3 13.3 12.4 11.6 11.5				
 Walter Sahm Tom Hawkins Ron Reed Michael Graney Robert Whitmore John Shumate Bob Arnzen LaPhonso Ellis 	1962-65 1956-59 1962-65 1957-60 1966-69 1972-74 1966-69 1988-92	16.7 14.3 13.3 12.4 11.6 11.5				
 Walter Sahm Tom Hawkins Ron Reed Michael Graney Robert Whitmore John Shumate Bob Arnzen LaPhonso Ellis Collis Jones 	1962-65 1956-59 1962-65 1957-60 1966-69 1972-74 1966-69 1988-92 1968-71	16.7 14.3 13.3 12.4 11.6 11.5 11.1				
 Walter Sahm Tom Hawkins Ron Reed Michael Graney Robert Whitmore John Shumate Bob Arnzen LaPhonso Ellis Collis Jones Ryan Humphrey 	1962-65 1956-59 1962-65 1957-60 1966-69 1972-74 1966-69 1988-92 1968-71 2000-02	16.7 14.3 13.3 12.4 11.6 11.5 11.1 10.4 10.0				
 Walter Sahm Tom Hawkins Ron Reed Michael Graney Robert Whitmore John Shumate Bob Arnzen LaPhonso Ellis Collis Jones Ryan Humphrey Troy Murphy 	1962-65 1956-59 1962-65 1957-60 1966-69 1972-74 1966-69 1988-92 1968-71 2000-02 1998-01	16.7 14.3 13.3 12.4 11.6 11.5 11.1 10.4 10.0 9.8				
 Walter Sahm Tom Hawkins Ron Reed Michael Graney Robert Whitmore John Shumate Bob Arnzen LaPhonso Ellis Collis Jones Ryan Humphrey Troy Murphy Adrian Dantley 	1962-65 1956-59 1962-65 1957-60 1966-69 1972-74 1966-69 1988-92 1968-71 2000-02 1998-01 1973-76	16.7 14.3 13.3 12.4 11.6 11.5 11.1 10.4 10.0 9.8 9.8				
 Walter Sahm Tom Hawkins Ron Reed Michael Graney Robert Whitmore John Shumate Bob Arnzen LaPhonso Ellis Collis Jones Ryan Humphrey Troy Murphy Adrian Dantley Luke Harangody 	1962-65 1956-59 1962-65 1957-60 1966-69 1972-74 1966-69 1988-92 1968-71 2000-02 1998-01 1973-76 2006-09	16.7 14.3 13.3 12.4 11.6 11.5 11.1 10.4 10.0 9.8 9.8 9.6				
 Walter Sahm Tom Hawkins Ron Reed Michael Graney Robert Whitmore John Shumate Bob Arnzen LaPhonso Ellis Collis Jones Ryan Humphrey Troy Murphy Adrian Dantley Luke Harangody Armand Reo 	1962-65 1956-59 1962-65 1957-60 1966-69 1972-74 1966-69 1988-92 1968-71 2000-02 1998-01 1973-76	16.7 14.3 13.3 12.4 11.6 11.5 11.1 10.4 10.0 9.8 9.8				
 Walter Sahm Tom Hawkins Ron Reed Michael Graney Robert Whitmore John Shumate Bob Arnzen LaPhonso Ellis Collis Jones Ryan Humphrey Troy Murphy Adrian Dantley Luke Harangody Armand Reo 	1962-65 1956-59 1962-65 1957-60 1966-69 1972-74 1966-69 1988-92 1968-71 2000-02 1998-01 1973-76 2006-09 1959-62	16.7 14.3 13.3 12.4 11.6 11.5 11.1 10.4 10.0 9.8 9.8 9.6 9.3				
 Walter Sahm Tom Hawkins Ron Reed Michael Graney Robert Whitmore John Shumate Bob Arnzen LaPhonso Ellis Collis Jones Ryan Humphrey Troy Murphy Adrian Dantley Luke Harangody Armand Reo ASSISTS Chris Thomas 	1962-65 1956-59 1962-65 1957-60 1966-69 1972-74 1966-69 1988-92 1968-71 2000-02 1998-01 1973-76 2006-09 1959-62	16.7 14.3 13.3 12.4 11.6 11.5 11.1 10.4 10.0 9.8 9.8 9.6 9.3				
 Walter Sahm Tom Hawkins Ron Reed Michael Graney Robert Whitmore John Shumate Bob Arnzen LaPhonso Ellis Collis Jones Ryan Humphrey Troy Murphy Adrian Dantley Luke Harangody Armand Reo ASSISTS Chris Thomas David Rivers 	1962-65 1956-59 1962-65 1957-60 1966-69 1972-74 1966-69 1988-92 1968-71 2000-02 1998-01 1973-76 2006-09 1959-62	16.7 14.3 13.3 12.4 11.6 11.5 11.1 10.4 10.0 9.8 9.8 9.8 9.6 9.3				
 Walter Sahm Tom Hawkins Ron Reed Michael Graney Robert Whitmore John Shumate Bob Arnzen LaPhonso Ellis Collis Jones Ryan Humphrey Troy Murphy Adrian Dantley Luke Harangody Armand Reo Chris Thomas David Rivers Tim Singleton 	1962-65 1956-59 1962-65 1957-60 1966-69 1972-74 1966-69 1988-92 1968-71 2000-02 1998-01 1973-76 2006-09 1959-62	16.7 14.3 13.3 12.4 11.6 11.5 11.1 10.4 10.0 9.8 9.8 9.6 9.3				
 Walter Sahm Tom Hawkins Ron Reed Michael Graney Robert Whitmore John Shumate Bob Arnzen LaPhonso Ellis Collis Jones Ryan Humphrey Troy Murphy Adrian Dantley Luke Harangody Armand Reo ASSISTS Chris Thomas David Rivers Tim Singleton Tory Jackson 	1962-65 1956-59 1962-65 1957-60 1966-69 1972-74 1966-69 1988-92 1968-71 2000-02 1998-01 1973-76 2006-09 1959-62 2001-05 1984-88 1987-91 2006-09	16.7 14.3 13.3 12.4 11.6 11.5 11.1 10.4 10.0 9.8 9.8 9.8 9.6 9.3				
 Walter Sahm Tom Hawkins Ron Reed Michael Graney Robert Whitmore John Shumate Bob Arnzen LaPhonso Ellis Collis Jones Ryan Humphrey Troy Murphy Adrian Dantley Luke Harangody Armand Reo ASSISTS Chris Thomas David Rivers Tim Singleton Tory Jackson Martin Ingelsby 	1962-65 1956-59 1962-65 1957-60 1966-69 1972-74 1966-69 1988-92 1968-71 2000-02 1998-01 1973-76 2006-09 1959-62 2001-05 1984-88 1987-91 2006-09 1997-01	16.7 14.3 13.3 12.4 11.6 11.5 11.1 10.4 10.0 9.8 9.8 9.6 9.3				
 Walter Sahm Tom Hawkins Ron Reed Michael Graney Robert Whitmore John Shumate Bob Arnzen LaPhonso Ellis Collis Jones Ryan Humphrey Troy Murphy Adrian Dantley Luke Harangody Armand Reo ASSISTS Chris Thomas David Rivers Tim Singleton Tory Jackson Martin Ingelsby Elmer Bennett 	1962-65 1956-59 1962-65 1957-60 1966-69 1972-74 1966-69 1988-92 1968-71 2000-02 1998-01 1973-76 2006-09 1959-62 2001-05 1984-88 1987-91 2006-09 1997-01 1988-92	16.7 14.3 13.3 12.4 11.6 11.5 11.1 10.4 10.0 9.8 9.8 9.6 9.3				
 Walter Sahm Tom Hawkins Ron Reed Michael Graney Robert Whitmore John Shumate Bob Arnzen LaPhonso Ellis Collis Jones Ryan Humphrey Troy Murphy Adrian Dantley Luke Harangody Armand Reo ASSISTS Chris Thomas David Rivers Tim Singleton Tory Jackson Martin Ingelsby Elmer Bennett Rich Branning 	1962-65 1956-59 1962-65 1957-60 1966-69 1972-74 1966-69 1988-92 1968-71 2000-02 1998-01 1973-76 2006-09 1959-62 2001-05 1984-88 1987-91 2006-09 1997-01 1988-92 1976-80	16.7 14.3 13.3 12.4 11.6 11.5 11.1 10.4 10.0 9.8 9.8 9.6 9.3 833 586 549 538 526 516 466				
 Walter Sahm Tom Hawkins Ron Reed Michael Graney Robert Whitmore John Shumate Bob Arnzen LaPhonso Ellis Collis Jones Ryan Humphrey Troy Murphy Adrian Dantley Luke Harangody Armand Reo ASSISTS Chris Thomas David Rivers Tim Singleton Tory Jackson Martin Ingelsby Elmer Bennett Rich Branning Chris Quinn 	1962-65 1956-59 1962-65 1957-60 1966-69 1972-74 1966-69 1988-92 1968-71 2000-02 1998-01 1973-76 2006-09 1959-62 2001-05 1984-88 1987-91 2006-09 1997-01 1988-92 1976-80 2002-06	16.7 14.3 13.3 12.4 11.6 11.5 11.1 10.4 10.0 9.8 9.8 9.6 9.3 833 586 549 538 526 516 466 428				
 Walter Sahm Tom Hawkins Ron Reed Michael Graney Robert Whitmore John Shumate Bob Arnzen LaPhonso Ellis Collis Jones Ryan Humphrey Troy Murphy Adrian Dantley Luke Harangody Armand Reo ASSISTS Chris Thomas David Rivers Tim Singleton Tory Jackson Martin Ingelsby Elmer Bennett Rich Branning 	1962-65 1956-59 1962-65 1957-60 1966-69 1972-74 1966-69 1988-92 1968-71 2000-02 1998-01 1973-76 2006-09 1959-62 2001-05 1984-88 1987-91 2006-09 1997-01 1988-92 1976-80	16.7 14.3 13.3 12.4 11.6 11.5 11.1 10.4 10.0 9.8 9.8 9.6 9.3 833 586 549 538 526 516 466				



ASSISTS AVERAGE		
1. Chris Thomas	2001-05	6.5
2. Doug Gottlieb	1995-96	5.7
3. Jackie Meehan	1968-71	5.3
4. Tory Jackson	2006-09	5.1
5. David Rivers	1984-88	5.0
6. Tim Singleton	1987-91	4.9
7. Martin Ingelsby	1997-01	4.3
8. Elmer Bennett	1988-92	4.2
9. Rich Branning	1976-80	4.1
0		3.7
10. John Paxson	1979-83	3./
BLOCKED SHOTS		
 Jordan Cornette 	2001-05	201
2. LaPhonso Ellis	1988-92	200
3. Ryan Humphrey	2000-02	166
4. Torin Francis	2002-06	157
5. Troy Murphy	1998-91	126
6. Rob Kurz	2004-08	122
7. Matt Gotsch	1993-97	97
8. Phil Hickey	1995-99	84
9. Luke Harangody	2006-09	79
8 /		
BLOCKED SHOT AVE		
1. Ryan Humphrey	2000-02	2.8
2. LaPhonso Ellis	1988-92	2.1
Jordan Cornette	2001-04	1.6
4. Torin Francis	2002-05	1.4
5. Troy Murphy	1998-01	1.3
6. Rob Kurz	2004-08	1.1
7. Matt Gotsch	1993-97	1.0
8. Phil Hickey	1995-99	0.8
Luke Harangody	2006-08	8.0
10. Tracy Jackson	1977-81	0.7
CTEALC		
STEALS	2001.05	244
1. Chris Thomas	2001-05	244
 Chris Thomas David Graves 	1998-02	202
 Chris Thomas David Graves David Rivers 	1998-02 1984-88	202 201
 Chris Thomas David Graves David Rivers Tory Jackson 	1998-02 1984-88 2006-09	202 201 169
 Chris Thomas David Graves David Rivers Tory Jackson Chris Quinn 	1998-02 1984-88 2006-09 2002-06	202 201 169 155
 Chris Thomas David Graves David Rivers Tory Jackson Chris Quinn Elmer Bennett 	1998-02 1984-88 2006-09 2002-06 1988-92	202 201 169 155 152
 Chris Thomas David Graves David Rivers Tory Jackson Chris Quinn Elmer Bennett Ryan Hoover 	1998-02 1984-88 2006-09 2002-06 1988-92 1992-96	202 201 169 155 152 145
 Chris Thomas David Graves David Rivers Tory Jackson Chris Quinn Elmer Bennett Ryan Hoover Tim Singleton 	1998-02 1984-88 2006-09 2002-06 1988-92	202 201 169 155 152
 Chris Thomas David Graves David Rivers Tory Jackson Chris Quinn Elmer Bennett Ryan Hoover 	1998-02 1984-88 2006-09 2002-06 1988-92 1992-96	202 201 169 155 152 145
 Chris Thomas David Graves David Rivers Tory Jackson Chris Quinn Elmer Bennett Ryan Hoover Tim Singleton 	1998-02 1984-88 2006-09 2002-06 1988-92 1992-96 1987-91	202 201 169 155 152 145 144
 Chris Thomas David Graves David Rivers Tory Jackson Chris Quinn Elmer Bennett Ryan Hoover Tim Singleton Martin Ingelsby John Paxson 	1998-02 1984-88 2006-09 2002-06 1988-92 1992-96 1987-91 1997-01	202 201 169 155 152 145 144
 Chris Thomas David Graves David Rivers Tory Jackson Chris Quinn Elmer Bennett Ryan Hoover Tim Singleton Martin Ingelsby John Paxson STEALS AVERAGE	1998-02 1984-88 2006-09 2002-06 1988-92 1992-96 1987-91 1997-01 1979-83	202 201 169 155 152 145 144 136 133
 Chris Thomas David Graves David Rivers Tory Jackson Chris Quinn Elmer Bennett Ryan Hoover Tim Singleton Martin Ingelsby John Paxson STEALS AVERAGE Chris Thomas 	1998-02 1984-88 2006-09 2002-06 1988-92 1992-96 1987-91 1997-01 1979-83	202 201 169 155 152 145 144 136 133
 Chris Thomas David Graves David Rivers Tory Jackson Chris Quinn Elmer Bennett Ryan Hoover Tim Singleton Martin Ingelsby John Paxson STEALS AVERAGE Chris Thomas David Rivers 	1998-02 1984-88 2006-09 2002-06 1988-92 1992-96 1987-91 1997-01 1979-83	202 201 169 155 152 145 144 136 133
 Chris Thomas David Graves David Rivers Tory Jackson Chris Quinn Elmer Bennett Ryan Hoover Tim Singleton Martin Ingelsby John Paxson Chris Thomas David Rivers Tory Jackson 	1998-02 1984-88 2006-09 2002-06 1988-92 1992-96 1987-91 1997-01 1979-83	202 201 169 155 152 145 144 136 133
 Chris Thomas David Graves David Rivers Tory Jackson Chris Quinn Elmer Bennett Ryan Hoover Tim Singleton Martin Ingelsby John Paxson Chris Thomas David Rivers Tory Jackson David Graves 	1998-02 1984-88 2006-09 2002-06 1988-92 1992-96 1987-91 1997-01 1979-83 2001-04 1984-88 2006-09 1998-02	202 201 169 155 152 145 144 136 133
 Chris Thomas David Graves David Rivers Tory Jackson Chris Quinn Elmer Bennett Ryan Hoover Tim Singleton Martin Ingelsby John Paxson Chris Thomas David Rivers Tory Jackson David Graves Doug Gottlieb 	1998-02 1984-88 2006-09 2002-06 1988-92 1992-96 1987-91 1997-01 1979-83 2001-04 1984-88 2006-09 1998-02 1995-96	202 201 169 155 152 145 144 136 133
 Chris Thomas David Graves David Rivers Tory Jackson Chris Quinn Elmer Bennett Ryan Hoover Tim Singleton Martin Ingelsby John Paxson Chris Thomas David Rivers Tory Jackson David Graves Doug Gottlieb Ryan Hoover 	1998-02 1984-88 2006-09 2002-06 1988-92 1992-96 1987-91 1997-01 1979-83 2001-04 1984-88 2006-09 1998-02 1995-96	202 201 169 155 152 145 144 136 133 1.7 1.6 1.6 1.3 1.3
 Chris Thomas David Graves David Rivers Tory Jackson Chris Quinn Elmer Bennett Ryan Hoover Tim Singleton Martin Ingelsby John Paxson Chris Thomas David Rivers Tory Jackson David Graves Doug Gottlieb Ryan Hoover Chris Quinn 	1998-02 1984-88 2006-09 2002-06 1988-92 1992-96 1987-91 1997-01 1979-83 2001-04 1984-88 2006-09 1998-02 1995-96 1992-96 2002-05	202 201 169 155 152 145 144 136 133 1.7 1.6 1.6 1.3 1.3
 Chris Thomas David Graves David Rivers Tory Jackson Chris Quinn Elmer Bennett Ryan Hoover Tim Singleton Martin Ingelsby John Paxson Chris Thomas David Rivers Tory Jackson David Graves Doug Gottlieb Ryan Hoover 	1998-02 1984-88 2006-09 2002-06 1988-92 1992-96 1987-91 1997-01 1979-83 2001-04 1984-88 2006-09 1998-02 1995-96	202 201 169 155 152 145 144 136 133 1.7 1.6 1.6 1.3 1.3

Miscellaneous Irish Stats...

Career	Games	In	Double	Figures
--------	-------	----	---------------	----------------

Luke Harangody	91
Tory Jackson	41
n il I	20 /

Ben Hansbrough 28 (3 at Notre Dame)

Jonathan Peoples 4
Tim Abromaitis 4
Tyrone Nash 2

Career Games With 30-Plus Points

Luke Harangody 10

Career Games With 20-Plus Points

Luke Harangody 50 Tory Jackson 3

Career Games With 20-Plus Rebounds

Luke Harangody 1

Career Games With 10-Plus Rebounds

Luke Harangody 54
Tory Jackson 1
Tyrone Nash 1
Carleton Scott 1

Career Games With 10-Plus Assists

Tory Jackson 6

Career Double-Doubles

Luke Harangody 52 Tory Jackson 3

Number of Career Games ... Led Irish In

Tim Abromaitis		Jonathan Pe	oples
Blocks	1	Steals	10
		Assists	3
Luke Harangody		Blocks	4
Scoring	56		
Rebounds	63	Carleton Sco	ott
Blocks	33	Blocks	3
Steals	13	Steals	1
Assists	5		

Tory Jackson

Scoring	5
Assists	80
Steals	54
Rebounds	3
Blocks	10

Tyrone Nash

Steals	5
Blocks	7
Rebounding	2

Ben Hansbrough

_		 . 0	
Scorii	ng		1
Assist	S		1



Notre Dame Highs and Lows Under Mike Brey

Notre Dame Highs and Lows Under Mike Brey
Notre Dame – Team Game Highs (1st Half) Points 62 vs. Loyola-Chicago (11/22/00) Field Goals Made 24 vs. IPFW (11/10/06)* 24 vs. Syracuse (1/30/07) Field Goals Attempted 43 vs. New Hampshire (11/16/01)*
43 vs. Syracuse (1/30/07) Field Goal Percentage72.0% (18-25) vs. Northern Illinois (12/8/07)* 3 PT Field Goals Made
Free Throws Made
Notre Dame – Team Game Highs (2nd Half)
Points
11 vs. North Carolina (11/26/08) 3 PT Field Goals Attempted
Free Throw Percentage
Assists
Fouls
Notre Dame – Team Game Highs (Total) Points
Free Throws Made
Total Rebounds. .64 vs. Georgetown (2/9/02) Offensive Rebounds .24 vs. Seton Hall (1/8/01) Defensive Rebounds .41 vs. Northern Illinois (12/8/07)* Assists .32 vs. Canisius (12/19/00)*# Steals .26 vs. New Hampshire (11/16/01)*# Blocked Shots .19 vs. Belmont (12/17/02)*#
Blocked Shots

Notre Dame – Team Game Lows (1st Half)
Points
Field Goals Attempted
Field Goal Percentage 18.8% (6-32) vs. Connecticut (2/21/04) 3 PT Field Goals Made 0 vs. West Virginia (1/7/04)
3 PT Field Goals Attempted 5 on five occasions
3 PT Field Goals Percentage 0.0% (0-7) vs. West Virginia (1/7/04)* 0.0% (0-10) vs. Michigan (12/3/05)* Free Throws Made
Free Throws Made 0 on eight occasions
Free Throws Attempted
Free Throw Percentage
Offensive Rebounds
Defensive Rebounds
Steals
Blocked Shots
Turnovers
1 vs. Brown (12/29/07)* Fouls
Notre Dame – Team Game Lows (2nd Half)
Points
6 vs. Harvard (11/19/04)*
Field Goals Attempted
19 vs. West Virginia (1/9/07)* Field Goal Percentage 21.4% (6-28) vs. Harvard (11/19/04)*
3 PT Field Goals Made 0 vs. Loyola Marymount (11/22/08)
0 vs. Providence (1/31/08)* 3 PT Field Goals Attempted 3 vs. Loyola Marymount (11/22/08)
3 vs. Indiana (12/8/04)
3 PT Field Goals Percentage 0.0% (0-6) vs. Providence (1/31/08)* Free Throws Made 0 vs. Pittsburgh (1/12/04)
0 vs. Indiana (11/24/08)
Free Throws Attempted
Total Rebounds
Offensive Rebounds
Defensive Rebounds
Steals
Blocked Shots
Fouls
Notre Dame – Team Game Lows (Total)
Points
Field Goals Made
Field Goals Attempted
Field Goal Percentage 24.5% (13-53) vs. Washington State (3/22/08) 3 PT Field Goals Made
3 PT Field Goals Attempted
3 PT Field Goals Percentage 10.5% vs. Rutgers (2/14/02)
Free Throws Made
Free Throw Percentage 20.0% (1-5) vs. Connecticut (2/28/09)
Total Rebounds
Defensive Rebounds14 vs. DePaul (12/11/04)*
Assists
Blocked Shots
Turnovers
Todis 0 OII tillee occasions

^{*} Indicates game played at the Joyce Center, Notre Dame, Ind. # Indicates school record



Opponent Highs and Lows Under Mike Brey

Opponent riighs and	Lows Olider Mike Brey
Opponent – Team Game Highs	
Points	53, Arizona (3/27/03)
Field Goals Made	23, Arizona (3/27/03)
	44, Georgetown (3/4/01)*
Field Goal Percentage	60.7% (17-28), UCLA (2/7/09)
	9, Syracuse (1/11/06)*
	9, Lehigh (11/27/06)*
3 PT Field Goals Attempted	19, Syracuse (1/11/06)*
	81.8% (9-11), Lehigh (11/26/06)*
	14, Sacred Heart (11/18/00)*
	19, Sacred Heart (11/18/00)*
	16, Northern Illinois (11/24/03)*
	14, Arizona (3/27/03)
Steals	
	9, Marquette (1/12/08)
	10, Connecticut (2/21/04)
	16, Loyola (Chicago) (11/22/00)*
Fouls	16, twice
Opponent – Team Game Highs	
	68, Georgetown (4 OT) (2/9/02)
Field Goals Made	21, Syracuse (2/24/08)*
	49, Syracuse (2/24/08)*
	.2% (15-22), American (12/21/03)*
3 PT Field Goals Made	9, Texas (12/8/02)
	22, Tennessee Tech (12/17/00)*
3 PT Field Goal Percentage	. 100.0% (3-3), Seton Hall (2/5/03)
	24, Pittsburgh (2 OT) (1/4/06)
Free Throws Attempted	39, Pittsburgh (2 OT) (1/4/06)
Free Throw Percentage	
Total Rebounds	38, Georgetown (4 OT) (2/9/02)
	16, Syracuse (2/24/08)*
	27, Georgetown (4 OT) (2/9/02)
	19, Pittsburgh (2 OT) (1/4/06)
	9, on two occasions
	11, Georgetown (4 OT) (2/9/02)
	15, New Hampshire (11/16/01)*
	20, Seton Hall (2/18/06)
Opponent – Team Game Highs	(Total)
	111, Georgetown (4 OT) (2/9/02)
Field Goals Made	41, Syracuse (3/4/03)*
Field Goals Attempted	82, Syracuse (2/24/08)*
Field Goal Percentage 63	.0% (29-46), American (12/21/03)*
3 PT Field Goals Made	14, Texas (12/7/02)
	14, Lehigh (11/27/06)*
3 PT Field Goals Attempted	35, Tennessee Tech (12/17/00) *
	73.7% (14-19), Lehigh (11/27/06)*
	46, Pittsburgh (2 OT) (1/4/06)
	tt.) 100%, West Virginia (8-8)
	(2/2/00)*
	%, Savannah State (8-8) (12/22/08)*
	27, Loyola (Chicago) (11/22/00)*
	30, Pittsburgh (2 OT) (1/4/06)
	19, Connecticut (OT) (2/21/06)
	30, New Hampshire (11/16/01)*31, Columbia (12/23/05)*
	5 L. COIUIIIDIA (12/23/05)*

Opponent – Team Game Lows (1st Half) 12, The Citadel (11/19/06)* Field Goals Made 5, The Citadel (11/19/06)* Field Goals Made 19, Army (12/21/06)* Field Goal Percentage 20.7% (6-29), Pittsburgh (17/2/02) 3 PT Field Goals Made 0, on 10 occasions 3 PT Field Goals Attempted 2, Georgetown (2/9/02) 3 PT Field Goal Percentage 0.0%, on 10 occasions Free Throws Made 0, on 24 occasions Free Throw Percentage 0.0%, on 24 occasions Free Throw Percentage 0.0%, on 24 occasions Total Rebounds 8, Monmouth (11/16/07) Offensive Rebounds 0, Lafayette (11/14/06) Defensive Rebounds 5, Fordham, (122/8/05)* Assists 2, on six occasions Steals 0, on seven occasions Steals 0, on seven occasions Steals 0, on seven occasions Steals 0, on nevern occasions Steals 0, on seven occasions Steals 0, on seven occasions Field Soals Made 3, Monmouth (11/16/07) Pristburgh (27/20/5) 3, on five occasions	
Field Goals Made	
Field Goals Attempted	
Field Goal Percentage	Field Goals Made
3 PT Field Goals Attempted	Field Goals Attempted
3 PT Field Goals Attempted	2 PT Field Coals Made 20.7% (6-29), Pittsburgh (1/12/02)
3 PT Field Goal Percentage	
Free Throws Made	
Free Throws Attempted	
Free Throw Percentage	
Total Rebounds	Free Throw Percentage
Defensive Rebounds	Total Rebounds
Assists	
Steals	
Blocked Shots	
Turnovers	
Fouls	
DePaul (12/31/08) Opponent - Team Game Lows (2nd Half) Points	
Opponent – Team Game Lows (2nd Half) Points 8, Monmouth (11/16/07) Field Goals Made 3, Monmouth (11/16/07) Field Goals Attempted 20, on five occasions Field Goal Percentage 13.0% (3-23), Monmouth (11/16/07) 3 PT Field Goals Attempted 3, on five occasions 3 PT Field Goal Percentage 0.0% on nine occasions 5 PT Field Goal Percentage 0.0% on mouth (1/25/01) 6 Free Throws Attempted 1, Monmouth (1/25/01) 7 Free Throws Attempted 1, Monmouth (1/25/01) 7 Free Throw Percentage 0.0% (0-1), Monmouth (1/25/01) 10 Total Rebounds 7, American (12/21/03)* Offensive Rebounds 0, Kentucky (3/25/09)* Defensive Rebounds 3, Virginia Tech (2/22/03)* Assists 1, UAB (3/17/09)* Steals 0, on 15 occasions Blocked Shots 0, on 15 occasions Turnovers 0, West Virginia (3/10/04) 10 West Virginia (3/10/04) 10 10 West Virginia (3/10/04) 10 10 Goals Made 12, Bucknell (11/22/02)* 12 Field Goals Made 12, Bucknell (11/22/02)* <	
Points	
Points	Opponent – Team Game Lows (2nd Half)
Field Goals Attempted	Points
Field Goal Percentage	
3 PT Field Goals Made	Field Goals Attempted
3 PT Field Goals Attempted	
3 PT Field Goal Percentage	
Free Throws Made	
Free Throws Attempted	
Free Throw Percentage	
Total Rebounds	Free Throw Percentage 0.0% (0-1) Monmouth (1/25/01)
Offensive Rebounds	
Defensive Rebounds	Offensive Rebounds
Steals 0, on six occasions Blocked Shots 0, on 15 occasions Turnovers 0, West Virginia (3/10/04) 0, Pittsburgh (1/31/09) 0, Pittsburgh (1/31/09) Fouls 4, on four occasions Opponent – Team Game Lows (Total) 33, Monmouth (11/16/07) Field Goals Made 12, Bucknell (11/22/02)* Field Goals Attempted 35, Rutgers (3/1/03) Field Goal Percentage 21.1% (12-57), Bucknell (11/22/02)* 3 PT Field Goals Made 1, on five occasions 3 PT Field Goals Attempted 7, Seton Hall (2/5/03) 3 PT Field Goal Percentage 5.9% (1-17), Cincinnati (11/24/00) Free Throws Made 0, Charleston Southern (11/26/04)* Free Throws Attempted 0, Charleston Southern (11/26/04)* Free Throw Percentage 0.0% (0-0), Charleston Southern (11/26/04)* Total Rebounds 19, Winston-Salem St. (11/29/06)* Offensive Rebounds 3, Army (12/19/04)* Total Rebounds 13, Fordham (12/28/05)* Total Rebounds 13, Fordham (12/28/05)* Assists 5, Bucknell (11/22/02)* Steals 1, Connecticut (3/11/04)	Defensive Rebounds3, Virginia Tech (2/22/03)*
Blocked Shots	Assists
Turnovers	
Opponent – Team Game Lows (Total) Points	
Fouls	
Opponent – Team Game Lows (Total) Points 33, Monmouth (11/16/07) Field Goals Made 12, Bucknell (11/22/02)* Field Goals Attempted 35, Rutgers (3/1/03) Field Goal Percentage 21.1% (12-57), Bucknell (11/22/02)* 3 PT Field Goals Made 1, on five occasions 3 PT Field Goal Percentage 5.9% (1-17), Cincinnati (11/24/00) Free Throws Made 0, Charleston Southern (11/26/04)* Free Throw Percentage 0.0% (0-0), Charleston Southern (11/26/04)* Total Rebounds 19, Winston-Salem St. (11/29/06)* Offensive Rebounds 3, Army (12/19/04)* Total Rebounds 13, Fordham (12/28/05)* Offensive Rebounds 13, Fordham (12/28/05)* Total Rebounds <td< td=""><td></td></td<>	
Points 33, Monmouth (11/16/07) Field Goals Made 12, Bucknell (11/22/02)* Field Goals Attempted 35, Rutgers (3/1/03) Field Goal Percentage 21.1% (12-57), Bucknell (11/22/02)* 3 PT Field Goals Made 1, on five occasions 3 PT Field Goal Percentage 5.9% (1-17), Cincinnati (11/24/00) Free Throws Made 0, Charleston Southern (11/26/04)* Free Throw Percentage 0.0% (0-0), Charleston Southern (11/26/04)* Total Rebounds 19, Winston-Salem St. (11/29/06)* Offensive Rebounds 3, Army (12/19/04)* Total Rebounds 13, Fordham (12/28/05)* Offensive Rebounds 13, Fordham (12/28/05)* Total Rebounds 13, Winston-Salem St. (11/29/06) Assists 5, Bucknell (11/22/02)* Steals 1, Connecticut (3/11/04)	Fouls4, on four occasions
Points 33, Monmouth (11/16/07) Field Goals Made 12, Bucknell (11/22/02)* Field Goals Attempted 35, Rutgers (3/1/03) Field Goal Percentage 21.1% (12-57), Bucknell (11/22/02)* 3 PT Field Goals Made 1, on five occasions 3 PT Field Goal Percentage 5.9% (1-17), Cincinnati (11/24/00) Free Throws Made 0, Charleston Southern (11/26/04)* Free Throw Percentage 0.0% (0-0), Charleston Southern (11/26/04)* Total Rebounds 19, Winston-Salem St. (11/29/06)* Offensive Rebounds 3, Army (12/19/04)* Total Rebounds 13, Fordham (12/28/05)* Offensive Rebounds 13, Fordham (12/28/05)* Total Rebounds 13, Winston-Salem St. (11/29/06) Assists 5, Bucknell (11/22/02)* Steals 1, Connecticut (3/11/04)	Opponent – Team Game Lows (Total)
Field Goals Made	
Field Goal Percentage	
3 PT Field Goals Made	
3 PT Field Goals Attempted	Field Goal Percentage 21.1% (12-57), Bucknell (11/22/02)*
3 PT Field Goal Percentage5.9% (1-17), Cincinnati (11/24/00) Free Throws Made0, Charleston Southern (11/26/04)* Free Throws Attempted0, Charleston Southern (11/26/04)* Free Throw Percentage 0.0% (0-0), Charleston Southern (11/26/04)* Total Rebounds19, Winston-Salem St. (11/29/06)* Offensive Rebounds3, Army (12/19/04) * 3, West Virginia (2/1/06) Defensive Rebounds13, Fordham (12/28/05)* 13, Winston-Salem St. (11/29/06) Assists5, Bucknell (11/22/02)* Steals1, Connecticut (3/11/04) 1, Eastern Michigan (12/1/07)* Blocked Shots0, on 10 occasions Turnovers3, Marquette, (1/26/09)* Fouls7, Connecticut (1/24/09)*	
Free Throws Made	
Free Throws Attempted	3 PT Field Goal Percentage5.9% (1-17), Cincinnati (11/24/00)
Free Throw Percentage 0.0% (0-0), Charleston Southern (11/26/04)* Total Rebounds	
Total Rebounds	
Offensive Rebounds 3, Army (12/19/04) * 3, West Virginia (2/1/06) Defensive Rebounds 13, Fordham (12/28/05)* 13, Winston-Salem St. (11/29/06) Assists 5, Bucknell (11/22/02)* Steals 1, Connecticut (3/11/04) 1, Eastern Michigan (12/1/07)* Blocked Shots 0, on 10 occasions Turnovers 3, Marquette, (1/26/09)* Fouls 7, Connecticut (1/24/09)*	
3, West Virginia (2/1/06) Defensive Rebounds	Offensive Rehaunds 3 Army (12/19/04) *
Defensive Rebounds 13, Fordham (12/28/05)* 13, Winston-Salem St. (11/29/06) Assists 5, Bucknell (11/22/02)* Steals 1, Connecticut (3/11/04) 1, Eastern Michigan (12/1/07)* Blocked Shots 0, on 10 occasions Turnovers 3, Marquette, (1/26/09)* Fouls 7, Connecticut (1/24/09)*	
13, Winston-Salem St. (11/29/06) Assists	
Assists	
Steals 1, Connecticut (3/11/04) 1, Eastern Michigan (12/1/07)* Blocked Shots 0, on 10 occasions Turnovers 3, Marquette, (1/26/09)* Fouls 7, Connecticut (1/24/09)*	
1, Eastern Michigan (12/1/07)* Blocked Shots	Steals
Turnovers	1, Eastern Michigan (12/1/07)*
Fouls	

^{*} Indicates game played at the Joyce Center, Notre Dame, Ind.



Notre Dame Highs and Lows in a BIG EAST Game

Notre Dame – BIG EAST Team Game Highs (1st Half)
<i>g</i> · (· · · · ,
Points
Field Goals Made24 vs. Syracuse (1/30/07
Field Goals Attempted43 vs. Syracuse (1/30/07
Field Goal Percentage 67.7% (21-31) vs. Pittsburgh (1/30/02)
3 PT Field Goals Made
3 PT Field Goals Attempted
3 PT Field Goals Percentage 70.0% (7-10) vs. West Virginia (2/1/06
Free Throws Made
11 vs. Seton Hall (1/10/09)
Free Throws Attempted
Free Throw Percentage
Total Rebounds
Offensive Rebounds
Defensive Rebounds
Assists
ASSISIS
Steals
Blocked Shots
7 vs. West Virginia (1/19/05
Turnovers
Fouls
N (D DICEACTE C III I (0 III I)
Notre Dame – BIG EAST Team Game Highs (2nd Half) Points
Field Goals Made
Field Goals Attempted
Field Goal Percentage
3 PT Field Goals Made
3 PT Field Godls Middle
3 PT Field Goals Attempted
3 PT Fleid Goals Percentage / 1.4% (6-8) vs. Connecticut (2/21/05
Free Throws Made
Free Throws Attempted
Free Throw Percentage 100.0% (13-13) vs. Villanova (1/8/05)
100.0% (4-4) vs. Marquette (1/26/09) ²
Total Rebounds
Offensive Rebounds
Defensive Rebounds27 vs. Georgetown (3/4/04)
Assists
Steals 6 vs. Villanova (1/17/07
Blocked Shots4 on three occasions
Turnovers
Turnovers

*Indicates game played at t	he Joyce	Center,	Notre I	Dame, i	Ind.
#Indicates school record	,				

N. A. D. DIGGISTT C. J. (4.411.10
Notre Dame – BIG EAST Team Game Lows (1st Half)
Points
Field Goals Attempted
Field Goal Percentage 18.8% (6-32) vs. Connecticut (2/21/04)
3 PT Field Goals Made 0 vs West Virginia (1/7/04)
0 vs. Connecticut (1/12/99)
3 PT Field Goals Attempted5 on three occasions
3 PT Field Goals Percentage 8.3% (1-12) vs. Providence (1/21/03)
Free Throws Made
Free Throws Attempted 0 on six occasions
Free Throw Percentage
Total Rebounds
Offensive Rebounds
Defensive Rebounds
Assists
Blocked Shots
Turnovers
Fouls
2 vs. vvest viiginia (2/10/05)
Notre Dame – BIG EAST Team Game Lows (2nd Half)
Points
Field Goals Made7 vs. Syracuse (1/10/05)
Field Goals Attempted19 vs. Georgetown (2/16/05)*
19 vs. West Virgnia (1/9/07)*
Field Goal Percentage28.0% (7-25) vs. Syracuse (1/10/05)
3 PT Field Goals Made
0 vs. Providence (1/31/08)*
3 PT Field Goals Attempted
3 PT Field Goals Percentage 0.0% (0-6) vs. Providence(1/31/08)*
Free Throws Made
Free Throws Attempted
Free Throw Percentage
Total Rebounds
Defensive Rebounds
Assists
Steals
Blocked Shots
Turnovers
Fouls
Notre Dame – BIG EAST Team Game Lows (Total)
Points
Field Goals Made
Field Goals Attempted
3 PT Field Goals Made
3 PT Field Goals Attempted
3 PT Field Goals Percentage
Free Throws Made
Free Throws Attempted
4 vs. Connecticut (1/24/09)*
Free Throw Percentage 20.0% (1-5) vs. Connecticut (2/28/09)
Total Rebounds
Offensive Rebounds4 vs. Pittsburgh (2/9/03)*
Defensive Rebounds
Assists
7 vs. Pittsburgh (3/8/01)
Steals
Blocked Shots 0 vs. Georgetown (1/6/07)
Turnovers
4 vs. Connecticut (OT) (2/21/06)
Fouls 6 vs. West Virginia (1/7/04)*

^{*}Indicates game played at the Joyce Center, Notre Dame, Ind. #Indicates school record



Opponent Highs and Lows in a BIG EAST Game

Opponent – BIG EAST Team Game High (1st Half)
Points
Field Goals Made22, Syracuse (3/4/03)*
Field Goals Attempted44, Georgetown (3/4/01)*
Field Goal Percentage65.2% (15-23), Providence (2/21/96)*
3 PT Field Goals Made9 on three occasions
3 PT Field Goals Attempted
19, Syracuse (1/11/06)*
3 PT Field Goals Percentage 100.0% (5-5), Connecticut (2/8/97)*
Free Throws Made21, Connecticut (1/12/99)
Free Throws Attempted23, Connecticut (1/12/99)
Free Throw Percentage100.0% on five occasions
Total Rebounds33, Connecticut (2/21/04)
Offensive Rebounds14, Georgetown (3/8/03)
Defensive Rebounds21, on three occasions
Assists
Steals
Blocked Shots
Turnovers
Fouls
Opponent BIC EAST Team Came High (2nd Half)

Opponent – BIG EAST leam Gam	e High (2nd Halt)
Points	68, Georgetown (2/9/02)
Field Goals Made	
Field Goals Attempted	
Field Goal Percentage 66	o.7 % (20-30), Pittsburgh (3/5/05)*
3 PT Field Goals Made	
3 PT Field Goals Attempted	20, Miami (2/23/02)
3 PT Field Goals Percentage 83.	3% (5-6), Boston College (3/1/97)
Free Throws Made	
Free Throws Attempted	39, Pittsburgh (1/4/06)
Free Throw Percentage1	100.0% (14-14), Miami (1/28/00)*
Total Rebounds	31, Syracuse (2/24/08)*
Offensive Rebounds	16, Syracuse (2/24/08)*
Defensive Rebounds	
Assists	19, Pittsburgh (1/4/06)
Steals	
Blocked Shots	
	6, Connecticut (1/5/08)*
Turnovers	
Fouls	20, Seton Hall (2/18/06)

Opponent – BIG EAST Team Ga	me High (Total)
	111, Georgetown (2/9/02)
Field Goals Made	41, Syracuse (3/4/03)*
Field Goals Attempted	87, Georgetown (1/7/97)
Field Goal Percentage	56.5% (34-60), Syracuse (1/17/04)*
3 PT Field Goals Made	14, Syracuse (1/16/00)
3 PT Field Goals Attempted	36, Boston College (1/2/00)*
3 PT Field Goals Percentage	71.4% (5-7), Seton Hall (2/5/03)
Free Throws Made	32, Connecticut (1/12/99)
Free Throws Attempted	
Free Throw Percentage	94.4% (17-18), Miami (1/25/00)*
	59, Connecticut (2/21/04)
Offensive Rebounds	32, Georgetown (1/7/97)
Defensive Rebounds	
Assists	30, Pittsburgh (1/4/06)
Steals	24, Georgetown (2/10/99)*
	19, Connecticut (OT) (2/21/06)
	23, Villanova (1/6/02)*

Opponent – BIG EAST Team Gar	ne Lows (1st Half)
Points	
Field Goals Made	
Field Goals Attempted	
Field Goal Percentage	21.9% (7-32). Syracuse (3/4/03)*
3 PT Field Goals Made	0 on eight occasions
3 PT Field Goals Attempted	
3 PT Fleid Goals Percentage	0.0% on three occasions
Free Inrows Made	0 on seven occasions
Free Inrows Attempted	
Free Inrow Percentage	
lotal Rebounds	10, West Virginia (2/1/06)
Offensive Rebounds	
Defensive Rebounds	
A:-(-	7, West Virginia (1/3/08)*
ASSISTS	
	0 on four occasions
	0 on six occasions
Turnovers	
FOUIS	1, DePaul (12/31/08)
Opposent DIC EAST Toom Con	no Louis (2nd Holf)
Opponent – BIG EAST Team Gar	21, Rutgers (1/14/03)*
Field Coals Made	5, West Virginia (1/9/02)
Field Coals Made	
Field Goal Parameters	
2 DT Field Cools Made	22.7%, West Virginia (1/9/02)
3 PT Field Goals Made	
3 PT Field Goals Attempted	
5 PT Field Goals Percentage	.0.0% (0-3), Connecticut (2/26/01)
Free Inrows Made	
For a Thomas of Attainment and	0, St. John's (1/23/07) 0, Pittsburgh (1/29/97)
Free Inrows Attempted	
F Th D	0, St. John's (1/23/07)
Free Inrow Percentage	0.0% (0-0), Pittsburgh (1/29/97)
Total Dalaguada	0.0% (0-0), St. John's (1/23/07) 9, West Virginia (3/10/04)
iotai Rebounds	
Offensive Rehaunde	9, Virginia Tech (2/22/03)* 1, West Virginia (3/10/04)
Defensive Rebounds	3, Virginia Tech (2/22/03)*
ASSISIS	
Placked Chate	
Turnovers	
turnovers	0, West Virginia (3/10/04) 0, Pittsburgh (1/31/09)
Fouls	
rouis	2, Connecticut (2/21/05)
Opponent – BIG EAST Team Ga	mo Louis (Total)
	17, Rutgers (1/20/96) *
rield Goals Made	17, Rutgers (1/20/96)
Field Goals Attempted	
Field Goals Attempted	
Field Goals Attempted	1. Georgetown (2/7/98)
3 PT Field Goals Made	
3 PT Field Goals Made 3 PT Field Goals Attempted	1, Georgetown (2/7/98) 1, South Florida (2/15/06)* 7, Seton Hall (2/5/03)
3 PT Field Goals Made	1, Georgetown (2/7/98) 1, South Florida (2/15/06)* 7, Seton Hall (2/5/03) 9.5% (2-21), Seton Hall (2/6/99)
3 PT Field Goals Made 3 PT Field Goals Attempted 3 PT Field Goals Percentage Free Throws Made	
3 PT Field Goals Made	
3 PT Field Goals Made	
3 PT Field Goals Made	
3 PT Field Goals Made	
3 PT Field Goals Made	
3 PT Field Goals Made	
3 PT Field Goals Made	
3 PT Field Goals Made	
3 PT Field Goals Made	



^{*} Indicates game played at the Joyce Center, Notre Dame, Ind.

The Last Time ...

Notre Dame recorded a	me last time
40 Dointin	was on 2/12/09 - ND 90, Louisville 57 (33 points)*
40-POINT WIN	
	was on 12/28/06 - ND 101, Rider 51 (50 points)
30-Point loss	
Notre Dame shot	
90% on FTs	was on 1/5/09 – 93.8% (93.8) vs. Georgetown (ND 73 - Georgetown 67)*
Notre Dame	(44/04/07 d 4/7/00/40 4 1 1 4
Won 10 games in a row	
Won 20 games in a row	never
Lost 5 games in a row	
Scored 100 points	was on 2/21/09 (ND 103 - Providence 84)
- Scored 100 points on the road	
- Scored 100 points at a neutral site	was on 3/12/78 (ND 100 - Houston 77) (NCAA First Round, Iulsa, OK)
- Scored 100 points and lost	was on 3/20/71 (ND 106 - Houston 119) (NCAA Regional Semi-finals at Wichita, KS)
Allowed 100 points	was on 11/26/08 vs. North Carolina (ND 87 – North Carolina 102)
Scored less than 50 points	was on 3/22/08 vs. Washington State (ND 41 - Washington State 61)
Allowed less than 50 points	was on 12/22/08 vs. Savannah State (ND 81 - Savannah State 49)*
Played an Overtime Game	
- Played in a Multi-Overtime Game	
Won on a "last second" shot	was on 3/19/09 vs. New Mexico (ND 70 - Pittsburgh 68 - Tory Jackson layup at 00:02)*
Had 5 double figure scorers was on 11/19/09 vs.	Long Beach State (ND 82 – Long Beach St. 62) Luke Harangody 29, Tory Jackson 13, Ben Hansbrough
	11, Tim Abromaitis 11, Jonathan Peoples 10*
	vs. DePaul (ND 82 - DePaul 69) Jordan Cornette 17, Chris Thomas 13, Colin Falls 12, Torin Francis 12, Chris
	Quinn 12, Rick Cornett 10never
Had 7 double figure scorers	never
Had two double-figure rebounders was on 11/	24/09 vs. Kennesaw State (ND 80 - Kennesaw State 62) Carleton Scott 11, Luke Harangody 15
Had two players with double-doubles wa	s on 2/21/08 vs. Pittsburgh (ND 82 - Pittsburgh 70) Luke Harangody (23 pts, 12 rebs), Tory Jackson (16 pts, 13
	relos)*
Had three players with double-doubles	rebs)* never
Had two 30-point scorers	was on 2/18/06 vs. Seton Hall (ND 102 - Seton Hall 91) Chris Quinn - 34, Colin Falls - 32
Had two 20-point scorerswas	s on 2/21/09 vs. Providence (ND 103 - Providence 84) Ryan Ayers - 28, Kyle McAlarney - 25
Had three 20-point scorerswas on 3/8/	'07 vs. Syracuse (ND 89 - Syracuse 83) Russell Carter 24, Luke Harangody 20, Colin Falls 23
Made 10 three-point field goals	was on 11/16/09 – 12-23 (.522) vs. Saint Francis (PA) (ND 95 – Saint Francis 72)*
Committed 10 turnovers or less	was on 11/22/09 – 10 turnovers vs. Liberty (ND 91 – Liberty 72)*
Committed 5 turnovers or less	
	was on 2/8/00 - 26 turnovers vs. Villanova (ND 69 - Villanova 86)
Forced 25 turnovers	
An Irish player had	
25+ points	was on 11/24/09 - Luke Harangody (29) vs. Kennesaw State (ND 80 - Kennesaw State 62)*
30+ points	was on 11/21/09 - Edike Hartangody (25) vs. Liberty (ND 91 - Liberty 72)*
35+ points	was on 12/2/08 - Ryan Ayers (35) vs. South Dakota (ND 102 - South Dakota 76)*
	was on 2/28/08 - Luke Harangody (40) vs. Louisville (ND 85 - Louisville 90)
	was on 11/24/09 - Luke Harangody (15) vs. Kennesaw State (ND 80 - Kennesaw State 62)*
20 rehounds	was on 3/22/08 - Luke Harangody (22) vs. Washington State (ND 41 - Washington State 61)
	/24/09 - Luke Harangody (29 pts., 15 rebs.) vs. Kennesaw State (ND 80 - Kennesaw State 62)
a "triple-double" was on 11/16/01	- Chris Thomas (24 pts, 11 ast, 11 steals) vs. New Hampshire (ND 99 - New Hampshire 53)*
	/24/09 - Luke Harangody (29 pts., 15 rebs.) vs. Kennesaw State (ND 80 - Kennesaw State 62)
20 points and 20 rebounds	was on 1/8/01 - Troy Murphy (25 pts, 20 rebs) vs. Seton Hall (ND 76 - Seton Hall 78)
10 assists	was on 12/2/08 - Tory Jackson (10) vs. South Dakota (ND 102 - South Dakota 76)*
	was on 11/17/02 - Jordan Cornette (11) vs. Belmont (ND 76 - Belmont 48)*#
10 steals	was on 11/16/01 - Chris Thomas (11) vs. New Hampshire (ND 99, New Hampshire 53)*#
	was on 11/10/01 cims monas (11/10/11/14/11/14/11/14/11/14/11/14/11/14/11/14/11/14/11/14/11/14/11/14/11/14
An opposing player had	
25+ points	was on 3/11/09 - Alex Ruoff (25), West Virginia (ND 62 - West Virginia 74)
30+ points	was on 2/21/09 -Weyinmi Efejuku (31), Providence (ND 103 - Providence 84)
35+ points	was on 2/1/03 - Mike Sweetney (38), Georgetown (ND 93 - Georgetown 92 2OT)
40+ points	was on 2/8/87 - Danny Manning (40), Kansas (ND 60 - Kansas 70)
	was on 11/19/09 - Eugene Phelps (18), Long Beach State (ND 82 - Long Beach St. 62)*
20 rebounds	was on 1/31/09 - DeJuan Blair (22), Pittsburgh (ND 80 - Pittsburgh 93)
a "double-double"	was on 3/31/09 - Andrew Jones (16 pts., 15 rebs.), Penn State (ND 59 - Penn State 67)
a "triple-double" was on 2/2	1/06 - Marcus Williams (18 pts, 10 rebs, 13 asts) Connecticut (ND 74 - Connecticut 75 - OT)
	was on 1/31/09 - DeJuan Blair (23 pts., 22 rebs.), Pittsburgh (ND 80 - Pittsburgh 93)
	was on 1/31/09 - DeJuan Blair (23 pts., 22 rebs.), Pittsburgh (ND 80 - Pittsburgh 93)
10 assists	was on 11/26/08 - Ty Lawson (11) North Carolina (ND 87 - North Carolina 102)
	was on 1/5/08 - Hasheem Thabeet (10), Connecticut (ND 73 - Connecticut 67)*
10 steals	was on 1/29/89 - Mark Macon (11), Temple (ND 64 - Temple 60)*
*indicates Notre Dame home game; #school re	cord; @Joyce Center record

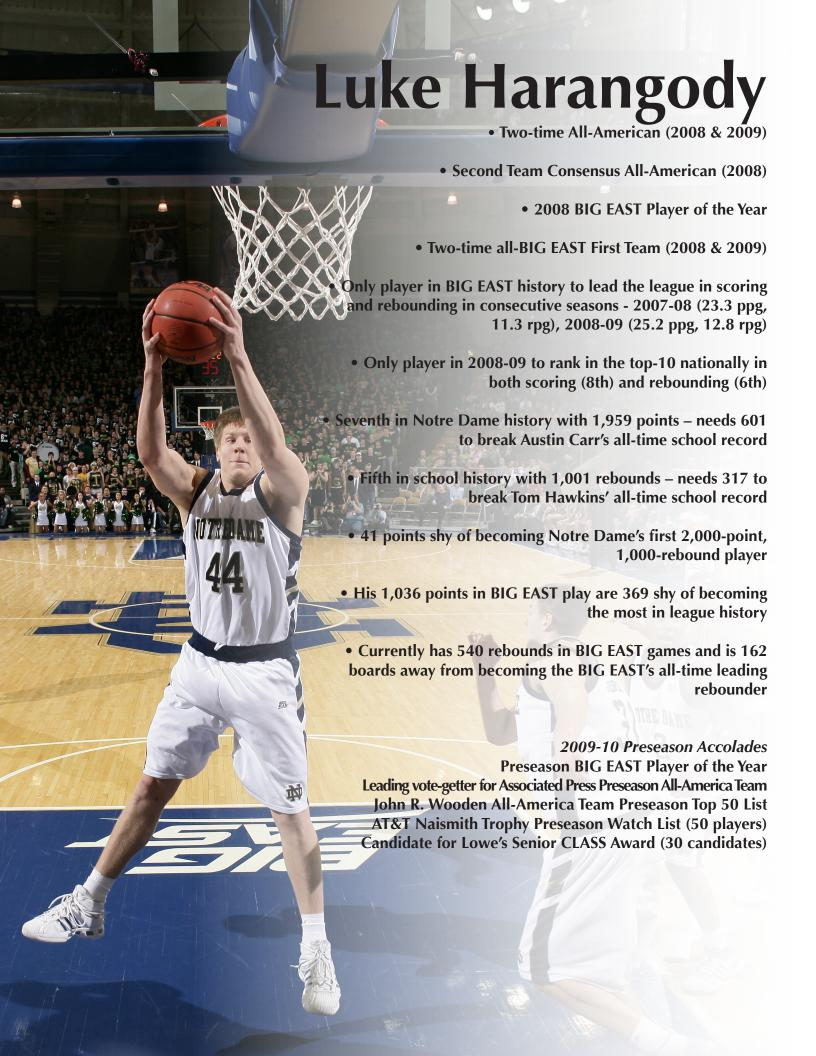


The Last Time In A BIG EAST Game...

	una an 2/12/00 NID 00 Lauigyilla E7 /22 nainta\
	was on 2/12/09 - ND 90, Louisville 57 (33 points)neve
	neve
	was on 1/7/99 – ND 62, Villanova 93 (31 point
Notre Dame Chat	
Notre Dame Shot	was on 1/6/01 – 60.8% (31-51) vs. Rutgers (ND 87 - Rutgers 80)
50 /6 Off FGs	was off 1/0/01 = 00.0 /0 (31-31) vs. Ruigets (ND 07 - Ruigets 00)
90% on FTs	was on 1/30/02 – 66.7% (34-51) vs. Pittsburgh (ND 89 - Pittsburgh 76) was on 1/5/09 – 93.8% (15-16) vs. Georgetown (ND 73 - Georgetown 67)
70 70 011 13	33.070 (13 10) V3. George com (12 73 George com
Notre Dame	
Non 10 PIC EAST games in a roy	vwas from 1/26/08 thru 2/9/08 (5 straigh owneve
act F DIC FACT games in a rou	
Scored 100 points	was non 1/12/09 tillu 2/4/09 - (0 straight was on 2/21/09 (ND 103 - Providence 8 ²
- Scored 100 points on the	road
-Scored 100 points on the r	neutral siteneve
-Scored 100 points and lost	neve
Allowed 100 points	was on 1/17/07 vs. Villanova (ND 87 - Villanova 102
Scored less than 50 points	was on 1/6/07 vs. Georgetown (ND 48 - Georgetown 66
Allowed less than 50 points	was on 3/4/04 vs. Georgetown (ND 61 - Georgetown 48)
Played an Overtime Game	was on 1/12/09 vs. Louisville (ND 73 - Louisville 87 - O1
-Played in a Multi-Overtime	e Game
Non on a "last second" shot	was on 2/9/03 vs. Pittsburgh (ND 66 - Pittsburgh 64 - Torin Francis lavup at 00:00.6)
Had 5 double figure scorers	was on 2/4/09 vs.Cincinnati (ND 83 – Cincinnati 93) Luke Harangody 28, Ryan Ayers 14, Kyle McAlarney 13, Zac
	Hillesland 11, Tory Jackson 1
Had 6 double figure scorers	Hillestand 11, fory Jackson 1neve
∃ad / double figure scorers	neve
Had two double figure rebounde	erswas on 2/21/08 vs. Pittsburgh (ND 82 - Pittsburgh 70) Tory Jackson 13, Luke Harangody 12
Had two players with double-dou	ubles was on 2/21/08 vs. Pittsburgh (ND 82 - Pittsburgh 70) Luke Harangody (23 pts, 12 rebs), Tory Jackson (16 pt
	13 rebs; loublesneve
lad three players with double-d	loublesneve
lad two 30-point scorers	
ad two 20-point scorers	was on 2/21/09 vs. Providence (ND 103 - Providence 84) Ryan Ayers - 28, Kyle McAlarney - 2
ad three 20-point scorers	was on 3/8/07 vs. Syracuse (ND 89 - Syracuse 83) - Russell Carter 24, Luké Harangodý 20, Colin Falls 2
Made 10 three-point field goals.	
Committed To turnovers or less	was on 3/11/09 – 8 turnovers vs. West Virginia (ND 62 - West Virginia 74 was on 2/21/06 - 4 turnovers vs. Connecticut (ND 74 - Connecticut 75 - OT
Committed 25 turnovers	was on 2/8/00 - 4 turnovers vs. Connecticut (ND 74 - Connecticut 73 - On
	neve
An Irish player had	
25+ points	was on 3/11/09 - Luke Harangody (27) vs. West Virginia (ND 62 - West Virginia 74
25+ points	
25+ points 30+ points 35+ points 40+ points 40+ points 5 or more rebounds 6 "double-double" 7 "triple-double" 80 points and 10 rebounds 10 assists 10 blocks 10 steals 80+ points 80+ point	

Note: Notre Dame began playing as a member of the BIG EAST Conference in 1995-96.
* indicates Notre Dame home game; @ indicates Joyce Center record; # indicates school record 2009-10 Notre Dame Men's Basketball





Harangody Record Watch

		8 /		
SCORING			_ 8. Luke Harangody	2006-09
1. Austin Carr	1968-71	2,560	9. Donald Royal	1983-87
2. Adrian Dantley	1973-76	2,223	10. Jack Stephens	1952-55
Chris Thomas	2001-05	2,195		
4. Pat Garrity	1994-98	2,085	FREE THROWS ATTEM	PTED
David Rivers	1984-88	2,058	1. Adrian Dantley	1973-76
6. Troy Murphy	1998-01	2,011	2. Troy Murphy	1998-01
7. Luke Harangody	2006-09	1,959	3. David Rivers	1984-88
8. Matt Carroll	1999-03	1,850	4. Jack Stephens	1952-55
9. Tom Hawkins	1956-59	1,820	5. Pat Garrity	1994-98
10. David Graves	1998-02	1,746	6. Austin Carr	1968-71
		,	7. Tom Hawkins	1956-59
SCORING AVERAGE			_ 8. Luke Harangody	2006-09
1. Austin Carr	1968-71	34.6	9. Kelly Tripucka	1977-81
2. Adrian Dantley	1973-76	25.8	10. Donald Royal	1983-87
3. Tom Hawkins	1956-59	23.0	11. Torin Francis	2002-05
4. John Shumate	1972-74	22.6	12. Robert Whitmore	1966-69
5. Troy Murphy	1998-01	21.4	12. Robert Williamore	1900-09
6. Bob Arnzen			BEROLINDS	
	1966-69	20.3	REBOUNDS 1. Tom Hawkins	1056 50
7. Ron Reed	1962-65	18.9		1956-59
8. Pat Garrity	1994-98	18.8	2. Walter Sahm	1962-65
Robert Whitmore	1966-69	18.8	3. LaPhonso Ellis	1988-92
Luke Harangody	2006-09	18.8	4. Robert Whitmore	1966-69
11. Larry Sheffield	1962-65	18.7	5. Luke Harangody	2006-09
12. David Rivers	1984-88	17.4	6. Bob Arnzen	1966-69
			7. Troy Murphy	1998-01
FIELD GOALS MADE			_ 8. Michael Graney	1957-60
1. Austin Carr	1968-71	1,017	9. Collis Jones	1968-71
2. Adrian Dantley	1973-76	804	10. Ron Reed	1962-65
3. Pat Garrity	1994-98	748		
4. Luke Harangody	2006-09	739	REBOUNDING AVERA	\GE
5. Chris Thomas	2001-05	713	1. Walter Sahm	1962-65
6. Tom Hawkins	1956-59	710	2. Tom Hawkins	1956-59
7. David Rivers	1984-88	704	3. Ron Reed	1962-65
8. Troy Murphy	1998-01	680	4. Michael Graney	1957-60
9. Bob Arnzen	1966-69	666	5. Robert Whitmore	1966-69
10. Kelly Tripucka	1977-81	629	6. John Shumate	1972-74
-			7. Bob Arnzen	1966-69
FIELD GOALS ATTEMP	TFD		_ 8. LaPhonso Ellis	1988-92
1. Austin Carr	1968-71	1,925	9. Collis Jones	1968-71
2. Chris Thomas	2001-05	1,863	10. Ryan Humphrey	2000-02
3. Tom Hawkins	1956-59	1,636	11. Troy Murphy	1998-01
4. David Rivers	1984-88	1,593	Adrian Dantley	1973-76
5. Luke Harangody	2006-09	1,593 1,551	13. Luke Harangody	2006-09
	1994-98		14. Armand Reo	1959-62
6. Pat Garrity		1,534	14. AIIIIdiiu Keu	1333-04
7. Adrian Dantley	1973-76	1,430	DIOCKED SHOTS	
8. Matt Carroll	1999-03	1,412	BLOCKED SHOTS	2001.05
9. Richard Rosenthal	1951-54	1,408	1. Jordan Cornette	2001-05
10. Bob Arnzen	1966-69	1,374	2. LaPhonso Ellis	1988-92
			3. Ryan Humphrey	2000-02
FREE THROWS MADE			_ 4. Torin Francis	2002-06
1. Adrian Dantley	1973-76	615	5. Troy Murphy	1998-91
	1998-01	587	6. Rob Kurz	2004-08
2. Troy Murphy	1330 01		7. Matt Gotsch	1993-97
, , ,	1984-88	583	7. Matt Gotsen	
3. David Rivers		583 526	8. Phil Hickey	1995-99
3. David Rivers 4. Austin Carr	1984-88		8. Phil Hickey	
3. David Rivers 4. Austin Carr 5. Pat Garrity	1984-88 1968-71 1994-98	526 489	8. Phil Hickey 9. Luke Harangody	1995-99 2006-09
 Troy Murphy David Rivers Austin Carr Pat Garrity Chris Thomas Kelly Tripucka 	1984-88 1968-71	526	8. Phil Hickey	1995-99



459 449 426

1,318 1,146 1,075 1,043 **1,001** 944 924 893 884 872

16.9 16.7 14.3 13.3 12.4 11.6 11.5 11.1 10.4 10.0 9.8 9.8 **9.6** 9.3



1. Ryan Humphrey	2000-02	2.8
2. LaPhonso Ellis	1988-92	2.1
3. Jordan Cornette	2001-04	1.6
4. Torin Francis	2002-05	1.4
5. Troy Murphy	1998-01	1.3
6. Rob Kurz	2004-08	1.1
7. Matt Gotsch	1993-97	1.0
8. Luke Harangody	2006-08	8.0
Phil Hickey	1995-99	0.8
10. Tracy Jackson	1977-81	0.7

Double-Doubles (Career)

Player	Games	Seasons
1. ĹaPhonso Ellis	56	1988-92
2. Robert Whitmore	53	1966-69
3. Bob Arnzen	52	1966-69
Luke Harangody	52	2006-present
5. Troy Murphy	45	1998-2001
Collis Jones	45	1968-71

Double-Doubles (Season)

Player	Games	Season
1. Luke Harangody	25	2008-09
2. Robert Whitmore	24	1967-68
3. LaPhonso Ellis	23	1991-92
Collis Jones	23	1970-71
5. Ryan Humphrey	22	2001-02
6. Troy Murphy	20	1999-00
7. Luke Harangody	19	2007-08
Bob Arnzen	19	1966-67
Collis Jones	19	1969-70
10. Robert Whitmore	18	1966-67

20+ Point Performances (Career)

Player	Games	Seasons
1. Austin Carr	70	1968-71
2. Adrian Dantley	63	1973-76
3. Troy Murphy	53	1998-2001
4. Luke Harangody	50	2006-present
5. Pat Garrity	48	1994-98
6. David Rivers	47	1984-88
Bob Arnzen	47	1966-69
8. Chris Thomas	46	2001-05
9. John Shumate	40	1972-74
10. Robert Whitmore	35	1966-69

20+ Point Performances (Season)

Player	Games	Season
1. Austin Carr	29	1969-70
Austin Carr	29	1970-71
3. Adrian Dantley	25	1974-75
Adrian Dantley	25	1975-76
Luke Harangody	25	2008-09
6. Troy Murphy	24	1999-00
7. John Shumate	22	1973-74
Collis Jones	22	1970-71
9. David Rivers	18	1987-88
Pat Garrity	18	1996-97
Pat Garrity	18	1997-98
Luke Harangody	18	2007-08

30+ Point Performances (Career)

301 I dilit I ci i di liui le ce (cu		
Player	Games	Seasons
1. Austin Carr	48	1968-71
2. Adrian Dantley	33	1973-76
3. Troy Murphy	17	1998-01
4. Bob Arnzen	12	1966-69
5. Luke Harangody	10	2006-present
6. Monty Williams	7	1989-90, 1992-94
Pat Garrity	7	1994-98
8. Collis Jones	6	1968-71
Bob Whitmore	6	1966-68
10. David Rivers	5	1984-88
Chris Thomas	5	2001-05
John Shumate	5	1972-74
Kyle McAlarney	5	2005-2009

30+ Point Performances (Season)

Player	Games	Seasons
1. Austin Carr	23	1969-70
Austin Carr	23	1970-71
3. Adrian Dantley	19	1974-75
4. Adrian Dantley	13	1975-76
5. Troy Murphy	8	1999-00
6. Bob Arnzen	7	1966-67
7. Troy Murphy	6	2000-01
Luke Harangody	6	2008-09
9. David Rivers	5	1987-88
Bob Whitmore	5	1967-68



Head Coach Mike Brey


2007 & 2008 BIG EAST Coach of the Year Third Longest Tenured Coach in BIG EAST Record at Notre Dame: 193-101 (.656)

Overall Record: 292-153 (.656)

22-year veteran of the college ranks...
 University of Notre Dame (head coach)
 2000-10 (10th season)
 University of Delaware (head coach)
 1995-2000 (five seasons)
 Duke University (assistant coach)
 1987-95 (eight seasons)

	Overall	BIG EAST (regular season)
2000-01	20-10	11-5 (1st place-West Division)
2001-02	22-11	10-6 (2ndplace-West Division)
2002-03	24-10	10-6 (t3rdplace-West Division)
2003-04	19-13	9-7 (7th place)
2004-05	17-12	9-7 (6th place)
2005-06	16-14	6-10 (t11th place)
2006-07	24-8	11-5 (4th place)
2007-08	25-8	14-4 (t2nd place)
2008-09	21-15	8-10 (t9th place)
2009-10	5-0	•
	193-101 (.656)	88-60 (.595)

- Has guided seven of his 14 teams to NCAA tournament play; 10 of those teams have advanced to the postseason (five NIT appearances)
- Has mentored two BIG EAST Player of the Year honorees — Troy Murphy (2001) and Luke Harangody (2008)
 — and nine first-team all-BIG EAST honorees
- Spent eight years as an assistant coach under Mike Krzyzewski at Duke and during that time the Blue Devils advanced to the Final Four six times and won national championships in both 1991 and '92
- Played at DeMatha High School under legendary coach Morgan Wootten and graduated from there in 1977. Also served as an assistant coach for Wootten from 1982-87
- Received DeMatha High School's Distinguished Alumnus Award in October 2003
- Awarded an honorary monogram by the Notre Dame Monogram Club in December of 2006 and inducted in University of Delaware Athletic Hall of Fame in November of 2007
- Recipient of 2003 Coaches vs. Cancer Champion Award in recognition of his fund-raising efforts for the Coaches vs. Cancer Program and a member of the CVC National Council
- Along with wife Tish received the Distinguished Service Award and the 2007 March of Dimes Franklin D. Roosvelt Award. The couple has raised nearly \$2 million for the South Bend/Michiana area



Mike Brey vs. Ranked Opponents:

Overall: 26-58

at Notre Dame: 26-51

(2008-09: 3-9; 2007-08: 2-6; 2006-07: 4-2; 2005-06: 1-7; 2004-05: 2-5; 2003-04: 2-8; 2002-03: 5-6; 2001-02: 3-6;

2000-01: 4-3) at Delaware: 0-6

Mike Brey in Overtime Games at Notre Dame:

Overall: 4-6

at Georgetown (2/9/02)	116 111 (4 OT)
at Boston College (1/25/03)	101-96
vs. Georgetown (2/1/03)	93-92 (2OT)
at Pittsburgh (1/4/06)	97-100 (2OT)
vs. Georgetown (1/24/06)	82-85 (2OT)
at Louisville (2/4/06)	86-89
at Connecticut (2/21/06)	74-75
at Michigan (3/20/06)	84-87 (2OT)
vs. Providence (1/31/08)	81-74
vs. Louisville (1/12/09)	73-87

Irish Record Under Brey In Games Decided By

irish Record Under Brey in G	iames Decided
1 point	10-8
2 points	5-7
3 points	12-15
4 points	3-6
5 points	4-7
6 points	10-5
7 points	15-7
8 points	4-10
9 points	6-4
10 points	10-6
11-15 points	37-17
16-20 points	25-7
21-30 points	21-2
31-40 points	21-0
41-50 points	10-0
50+points	0-0
Total	193-101



BIG EAST Coaching Percentage Regular Season and BIG EAST Tournament

3	W-L	Pct.	Yrs. Tour.	
1. Jamie Dixon, Pittsburgh	81-35	.698	6 11-5 .68	8
2. John Thompson, Georgetown	231-123	.653	20 33-13 .71	7
3. Jim Calhoun, Connecticut	282-151	.651	23 28-17 .62	2
4. Buzz Williams, Marquette	13-7	.650	1 1-1 .50	0
5. Jim Boeheim, Syracuse	356-200	.640	30 45-25 .64	3
6. John Thompson III, Georgetown	61-35	.635	5 8-4 .66	7
7. Lou Carnesecca, St. John's	139-80	.635	13 12-11 .52	2
8. Mike Jarvis, St. John's	57-36	.613	5 7-4 .63	6
9. Rick Pitino, Providence/Louisville	e 70-40	.636	6 5-5 .50	0
10. Tom Crean, Marquette	34-22	.607	3 3-3 .50	0
11. Ben Howland, Pittsburgh	43-29	.597	4 8-3 .72	7
12. Bob Huggins, West Virginia	25-17	.595	2 4-2 .66	7
13. Jay Wright, Villanova	85-63	.574	8 8-8 .50	0
14. Rollie Massimino, Villanova	123-92	.572	1213-1252	0
15. Mike Brey, Notre Dame	92-69	.571	9 4-9 .30	8

BIG EAST Coaching Wins Regular Season and BIG EAST Tournament

	W-L	Pct.	Yrs.	Tour	
1. Jim Boeheim, Syracuse	356-200	.640	30	45-25	.643
2. Jim Calhoun, Connecticut	282-151	.651	23	28-17	.622
3. John Thompson, Georgetown	231-123	.653	20	33-13	.717
4. Lou Carnesecca, St. John's	139-80	.635	13	12-11	.522
5. Rollie Massimino, Villanova	123-92	.572	12	13-12	.520
6. Steve Lappas, Villanova	97-79	.551	9	10-8	.556
7. Mike Brey, Notre Dame	92-69	.571	9	4-9	.308
8. P.J. Carlesimo, Seton Hall	90-130	.409	9	13-10	.565
9. Jay Wright, Villanova	85-63	.574	8	8-8	.500
10. Jamie Dixon, Pittsburgh	81-35	.698	6	11-5	.688





41 • TIM ANDREE

6-8 • 214 • FORWARD • SR.





As a Senior (2009-10)

- Played two minutes in season opener against North Florida
- Saw two minutes of action against Liberty
- Added two points against Kennesaw State

2009-	10 G	ame	-By-Ga	me	Stati	isti	CS
FG	3FG	FT	O-D-R	PF	Pts	Α	T

Opponent	FG	3FG	FT	O-D-R	PF	Pts.	Α	TO	В	S	Min.
North Florida	0-0	0-0	0-0	0-0-0	0	0	0	1	0	0	2
Saint Francis	DNP										
Long Beach State	DNP										
Liberty	0-1	0-0	0-0	0-0-0	0	0	0	0	0	0	2
Kennesaw State	1-1	0-0	0-0	1-1-2	0	2	0	0	0	0	2
Northwestern											

Idaho State UCF IUPUI Loyola Marymount

UČLA

Bucknell Providence Connecticut

West Virginia Cincinnati Syracuse DePaul Villanova Rutgers Cincinnati USF

Seton Hall St. John's Louisville

Pittsburgh Georgetown Connecticut

Marquette

		(Career	Stats vs	. The	BIG EAST					
Opponent	GP-GS	Min.	FG-A	3PT-A	FT-A	Reb.	Α	PF	В	S	Pts.
Cincinnati	0-0	0	0-0	0-0	0-0	0/0.0	0	0	0	0	0
Connecticut	2-0	2	0-0	0-0	0-0	0/0.0	0	0	0	0	0
DePaul	0-0	0	0-0	0-0	0-0	0/0.0	0	0	0	0	0
Georgetown	0-0	0	0-0	0-0	0-0	0/0.0	0	0	0	0	0
Louisville	1-0	1	0-0	0-0	0-0	0/0.0	0	0	0	0	0
Marquette	0-0	0	0-0	0-0	0-0	0/0.0	0	0	0	0	0
Pittsburgh	0-0	0	0-0	0-0	0-0	0/0.0	0	0	0	0	0
Providence	1-0	0	0-0	0-0	0-0	0/0.0	0	0	0	0	0
Rutgers	0-0	0	0-0	0-0	0-0	0/0.0	0	0	0	0	0
St. John's	1-0	1	0-0	0-0	0-0	0/0.0	0	0	0	0	0
Seton Hall	0-0	0	0-0	0-0	0-0	0/0.0	0	0	0	0	0
USF	0-0	0	0-0	0-0	0-0	0/0.0	0	0	0	0	0
Syracuse	0-0	0	0-0	0-0	0-0	0/0.0	0	0	0	0	0
Villanova	0-0	0	0-0	0-0	0-0	0/0.0	0	0	0	0	0
West Virginia	a 0-0	0	0-0	0-0	0-0	0/0.0	0	0	0	0	0

Career Highs

Career Highs
Points
Field Goals 1, five times
FG Att
FG Pct1.000, five times
3-Pt. Field Goals
3-Pt.FG Att
3-Pt. FG Pct
Free Throws
FT Att
FT Pct1.000 vs. Brown, 12/29/07
Rebounds 3 vs. Northern Illinois, 12/8/07
Assists1 vs. Northern Illinois, 12/8/07
Blocks1 vs. Northern Illinois, 12/8/07
Steals 1 vs. South Dakota, 12/2/08
Minutes 6 vs. Northern Illinois, 12/8/07

Career Statistics

	TOTAL	24-0	45	7-11	.636	0-0	.000	2-4	.500	10/0.4	1	1	1	6-0	16/0.7
,	2009-10	3-0	6	1-2	.500	0-0	.000	0-0	.000	2/0.7	0	0	0	0-0	2/0.7
	2008-09	11-0	17	3-5	.600	0-0	.000	0-0	.000	3/0.3	0	1	0	3-0	6/0.5
•	2007-08	5-0	13	2-2	1.000	0-0	.000	2-2	1.000	4/0.8	1	0	1	2-0	6/1.2
,	2006-07	5-0	9	1-2	.500	0-0	.000	0-2	.000	1/0.2	0	0	0	1-0	2/0.4
	Season	GP-GS	MP	FG-FGA	PCT.	3PT-A	PCT.	FT-FTA	PCT.	REB./AVG.	Α	S	В	PF-D	PTS/AVG

TOTAL	6-0	5	0-0	.000	0-0	.000	0-0	.000	0/0.0	_	0	_	0-0	0/0.0
2009-10														
2008-09	5-0	4	0-0	.000	0-0	.000	0-0	.000	0/0.0	0	0	0	0-0	0/0.0
2007-08	1-0	1	0-0	.000	0-0	.000	0-0	.000	0/0.0	0	0	0	0-0	0/0.0
2006-07	0-0	0	0-0	.000	0-0	.000	0-0	.000	0/0.0	0	0	0	0-0	0/0.0
Season	GP-GS	MP	FG-FGA	PCT.	3PT-A	PCT.	FT-FTA	PCT.	REB./AVG.	Α	S	В	PF-D	PTS/AVG.



23 • BEN HANSBROUGH

6-3 • 206 • Guard • Sr.
Poplar Bluff, Mo. (Poplar Bluff)



As a Senior (2009-10)

- Scored 19 points in Irish debut vs. North Florida and tied a Purcell Pavilion record by going 5-5 from three-point range
- Tallied 18 points and seven assists against Saint Francis
- Scored 11 points on 5-6 shooting against Long Beach State
- Totaled six points, two rebounds and two assists against Liberty
- Added five points and four assists agaisnt Kennesaw State

2009-	10 Ga	ame	-By-Ga	me	Stati	isti	CS
FG	3FG	FT	O-D-R	PF	Pts.	Α	T

Opponent	FG	3FG	FI	O-D-R	ΡF	Pts.	Α	10	B	5	Mın.
North Florida*	5-6	5-5	4-4	0-2-2	0	19	4	2	0	1	31
Saint Francis*	5-10	4-6	4-8	2-2-4	1	18	7	1	0	0	36
Long Beach State*	5-6	1-2	0-0	0-3-3	2	11	7	1	0	2	22
Liberty*	1-4	1-3	3-3	0-2-2	3	6	2	2	0	1	21
Kennesaw State*	1-3	1-2	2-4	0-2-2	2	5	4	0	0	0	30

Northwestern Idaho State

UCF IUPUI

Loyola Marymount

UCLA

Bucknell

Providence

Connecticut

USF

West Virginia Cincinnati

Syracuse

. DePaul

Villanova

Rutgers

Cincinnati

USF

Seton Hall

St. John's

Louisville

Pittsburgh

Georgetown

Connecticut Marquette

Marque

^{*} indicates games started

		(Career S	Stats vs	. The	BIG EAST					
Opponent	GP-GS	Min.	FG-A	3PT-A	FT-A	Reb.	Α	PF	В	S	Pts.
Cincinnati	0-0	0	0-0	0-0	0-0	0/0.0	0	0	0	0	0
Connecticut	0-0	0	0-0	0-0	0-0	0/0.0	0	0	0	0	0
DePaul	0-0	0	0-0	0-0	0-0	0/0.0	0	0	0	0	0
Georgetown	0-0	0	0-0	0-0	0-0	0/0.0	0	0	0	0	0
Louisville	0-0	0	0-0	0-0	0-0	0/0.0	0	0	0	0	0
Marquette	0-0	0	0-0	0-0	0-0	0/0.0	0	0	0	0	0
Pittsburgh	0-0	0	0-0	0-0	0-0	0/0.0	0	0	0	0	0
Providence	0-0	0	0-0	0-0	0-0	0/0.0	0	0	0	0	0
Rutgers	0-0	0	0-0	0-0	0-0	0/0.0	0	0	0	0	0
St. John's	0-0	0	0-0	0-0	0-0	0/0.0	0	0	0	0	0
Seton Hall	0-0	0	0-0	0-0	0-0	0/0.0	0	0	0	0	0
USF	0-0	0	0-0	0-0	0-0	0/0.0	0	0	0	0	0
Syracuse	0-0	0	0-0	0-0	0-0	0/0.0	0	0	0	0	0
Villanova	0-0	0	0-0	0-0	0-0	0/0.0	0	0	0	0	0
West Virginia	a 0-0	0	0-0	0-0	0-0	0/0.0	0	0	0	0	0

Career Highs

career riigiis
Points 23 vs. Texas A&M-Corpus Christi,
12/2/06
Field Goals6, four times
FG Att13 vs. South Alabama, 12/15/07
FG Pct.
.857 vs. Texas A&M-Corpus Christi,
12/2/06
3-Pt. Field Goals5, three times
3-Pt.FG Att
10 vs. South Alabama, 12/15/07
3-Pt. FG Pct1.000, twice
Free Throws
7 vs. Mississippi Valley St., 3/13/07
FT Att
FT Pct1.000, 23 times
Reb7, three times
Assists
8 vs. Texas A&M-Corpus Christi,12/2/06
Blocks
Steals4, twice
Minutes 44 vs. Vanderbilt, 3.5.08

Career Statistics

Season	GP-GS	MP	FG-FGA	PC1.	3PI-A	PCI.	FI-FIA	PCI.	REB./AVG.	Α	5	В	PF-D	PIS/AVG.
2006-07	35-9	827	75-175	.429	47-114	.440	58-74	.784	98/2.8	112	35	0	60-1	255/7.3
2007-08	30-28	1005	98-236	.415	62-173	.358	56-71	.789	115/3.5	77	31	2	68-2	314/10.5
2008-09	Did No	t Play (NCAA Trar	nsfer Ru	ules)									
2009-10	5-5	152	17-29	.586	12-18	.667	13-19	.684	13/2.6	24	4	0	8-0	59/11.8
TOTAL	70-42	1984	190-440	.432	121-310	390	127-164	1.774	226/3.2	213	70	2	136-3	628/8.9

Career SEC Statistics

Season Gr-GS	IVIE	ru-rua	rci.	JF I-A	rci.	FI-FIA	rci.	KED./AVG	. A	3	D	rr-D	ris/AvG.
2006-07 16-1	337	27-69	.391	21-50	.420	13-18	.722	31/1.9	48	11	0	20-0	88/5.5
2007-08 12-10	421	40-93	.430	27-69	.391	20-26	.769	47/3.9	29	9	0	25-1	127/10.6
TOTAL 28-11	758	67-162	.414	48-119	.403	33-44	.750	78/2.8	77	20	2	45-1	215/7.7

Career BIG EAST Statistics

Season GP-GS MP FG-FGA PCT. 3PT-A PCT. FT-FTA PCT. REB./AVG. A S B PF-D PTS/AVG. 2008-09 Did not play (NCAA Transfer Rules)

TOTAL



44 • LUKE HARANGODY

6-8 • 246 • FORWARD • SR. SCHERERVILLE, IND. (ANDREAN)



As a Senior (2009-10)

- AP Preseason All-American
- Named to Naismith Trophy Preseason Watch List
- Candidate for Lowe's Senior CLASS Award
- Currently ranks seventh all-time in program history with 1,959 points
- Ranks fifth in Notre Dame history with 1,001 rebounds
- Played in 100th career game vs. North Florida
- Has made 87 consecutive starts
- Registered 47th career 20+-point performance against Saint Francis with 27 points
- Notched 51st career double-double with 29 points and 12 rebounds against Long Beach State
- Earned 10th career 30+-point performance with 32 points against
- BIG EAST Weekly Honor Roll (11/23)

Career Highs

Free Throws 14 vs. Seton Hall, 1/10/09

FT Att.16 vs. Seton Hall, 1/10/09 FT Pct......1.000, 27 times Reb......22 vs. Washington St., 3/22/08 Assists...... 6 vs. Syracuse, 1/17/08 Blocks 5 vs. Boston Univ., 12/13/08 Steals......5 vs. Indiana, 11/24/08

Minutes45 vs. Louisville , 1/12/09

• Became Notre Dame's fifth player to record 1,000 rebounds against Kennesaw State

Career Stats vs. The BIG EAST														
Opponent	Opponent GP-GS Min. FG-A 3PT-A FT-A Reb. A PF B S Pts.													
Cincinnati	3-3	96	21-43	1-1	21-27	29/9.7	10	9	1	2	64/21.3			
Connecticut	4-4	135	35-88	2-6	12-15	46/11.5	5	13	4	0	84/21.0			
DePaul	5-5	134	38-80	0-1	21-27	55/11.0	10	7	3	4	97/19.4			
Georgetown	4-3	96	18-44	0-0	24-27	24/6.0	6	18	1	4	60/15.0			
Louisville	4-3	133	50-88	3-5	12-17	48/12.0	8	13	5	4	115/28.8			
Marquette	5-5	159	38-83	1-3	34-42	60/12.0	7	17	6	3	111/22.2			
Pittsburgh	2-2	70	19-44	0-2	12-14	23/11.5	5	3	2	3	50/25.0			
Providence	3-3	70	19-36	0-0	17-20	24/8.0	4	12	1	2	55/18.3			
Rutgers	4-4	116	19-71	0-0	9-14	41/10.3	5	13	3	5	47/11.8			
St. John's	4-4	110	34-60	2-4	10-16	35/8.8	5	12	2	4	80/20.0			
Seton Hall	3-3	94	23-49	0-0	18-24	34/8.5	7	4	3	4	64/16.0			
USF	4-4	112	20-41	1-1	13-15	42/10.5	6	12	4	0	54/13.5			
Syracuse	4-4	133	30-74	1-3	19-23	54/13.5	6	11	3	1	80/20.0			
Villanova	4-4	122	22-44	0-0	16-24	28/7.0	4	10	4	2	60/15.0			
West Virgini	a4-3	126	36-65	1-5	20-27	42/10.5	5	3	3	2	93/23.3			

2009-10 Game-By-Game Statistics

Opponent	FG	3FG	FT	Ó-D-R	PF	Pts.	Α	TO	В	S	Min.
North Florida*	5-13	0-3	9-9	1-6-7	0	19	4	0	2	0	26
Saint Francis*	8-17	3-6	8-11	3-6-9	3	27	2	4	2	0	36
Long Beach State	*13-23	0-2	3-3	1-11-12	0	29	2	5	0	0	37
Liberty*	10-14	2-2	10-10	3-6-9	2	32	1	0	0	2	28
Kennesaw State*	11-22	0-3	7-8	5-10-15	3	29	4	3	0	0	35

Northwestern Idaho State

UCF

IUPUI

Loyola Marymount

UČLA

Bucknell

Providence

Connecticut

USF

West Virginia Cincinnati

Syracuse

DePaul Villanova

Rutgers

Cincinnati

USF

Seton Hall St. John's

Louisville

Pittsburgh

Georgetown

Connecticut

Marquette

Career Statistics

Points 40 vs. Louisville, 2/28/08	Season	GP-GS	MP	FG-FGA	PCT.	3PT-A	PCT.	FT-FTA	PCT.	REB./AVG.	. A	S B	PF-D	PTS/AVG.
Field Goals 16 vs. Louisville, 2/28/08	2006-07	32-16	658	133-290	.459	0-1	.000	93-114	.816	197/6.2	38	28 15	83-3	359/11.2
FG Att28, three times	2007-08	33-33	958	259-518	.500	3-9	.333	39-52	.750	351/10.6	55	26 29	85-2	672/20.4
FG Pct778 vs. The Citadel, 11/19/06	2008-09	34-34	1164	300-653	.459	14-38	.368	178-229	.777	401/11.8	70	31 31	77-2	792/23.3
3-Pt. Field Goals3 vs. Louisville, 2/28/08	2009-10	5-5	162	47-89	.528	5-16	.313	37-41	.902	52/10.4	13	2 4	8-0	136/27.2
3-Pt.FG Att	TOTAL	104-88	2941	739-1551	.476	22-64	.344	459-582	2.789	1001/9.6	176	87 79	253-7	1959/18.8
3 Pt FC Pct 1 000 four times														

Career BIG EAST Statistics

Season GP-	GS MP	FG-FGA	PCT.	3PT-A	PCT.	FT-FTA	PCT.	REB./AVG.	Α	S B	PF-D	PTS/AVG.
2006-07 16-1	3 354	62-149	.416	0-0	.000	39-52	.750	106/6.6	13	13 7	45-1	163/10.2
2007-08 18-1	8 556	155-311	.498	3-8	.375	106-138	3.768	203/11.3	31	14 20	45-1	419/23.3
2008-09 18-1	8 656	176-377	.467	8-21	.381	94-119	.790	231/12.8	45	12 17	7 53-2	454/25.2
2009-10												

TOTAL 52-49 1566 393/837 .470 11-29 .379 239-309.773 540/10.4 89 39 44 143-4 1036/19.9

^{*} indicates games started



3 • Tory Jackson

5-11 • 195 • GUARD • SR.

SAGINAW, MICH. (BUENA VISTA)

Opponent

Liberty*

North Florida*

Saint Francis*

Northwestern

FG

3-4

4-8

Long Beach State*4-11 1-4

Kennesaw State* 3-7

1-3

3-8 0-1



36

32

0 3

2

2009-10 Game-By-Game Statistics

0-0 1-1-2 0

0-0 3-4-7

4-6 1-3-4

3-6 0-4-4

1-3 1-3 1-4-5

3FG FT O-D-R PF Pts. A TO B

1

1

9

13 4 3 1

As a Senior (2009-10)

- Has played in all 106 games during his career
- Stands fourth on all-time career assists list with 538
- Totaled nine points, nine assists and seven rebounds against Saint Francis
- Scored 13 points and added four assists against Long Beach State
- Recorded nine points, four rebounds, four assists and three steals against Liberty
- Notched eight points, five rebounds and five assists against Kennesaw State

Idaho State
UCF
IUPUI
Loyola Marymount
UČLA
Bucknell
Providence
Connecticut
USF
West Virginia
Cincinnati
Syracuse
DePaul
Villanova
Rutgers
Cincinnati
USF
Seton Hall
St. John's
Louisville

Pittsburgh Georgetown Connecticut Marquette

	Career Stats vs. The BIG EAST													
Opponent	Opponent GP-GS Min. FG-A 3PT-A FT-A Reb. A PF B S Pts.													
Cincinnati	3-3	100	8-24	2-6	7-7	3/3.0	20 10	0	1	25/8.3				
Connecticut	4-4	142	17-38	6-11	5-6	26/6.5	24 11	1	6	45/11.3				
DePaul	5-5	182	23-47	1-4	7-12	29/5.8	27 9	0	8	54/10.8				
Georgetown	4-4	143	15-37	2-8	8-11	24/6.0	18 11	1	3	40/10.0				
Louisville	4-4	146	15-40	2-8	8-13	19/4.8	19 10	1	9	40/10.0				
Marquette	5-5	176	21-58	7-18	12-22	28/5.6	34 17	2	10	61/12.2				
Pittsburgh	2-2	68	6-14	1-4	3-4	17/8.5	11 4	1	3	16/8.0				
Providence	3-3	82	9-20	1-5	7-10	8/2.7	12 9	1	6	26/8.7				
Rutgers	4-4	146	19-36	4-8	12-15	23/5.8	27 12	0	5	53/13.3				
St. John's	4-4	140	14-32	2-6	3-6	16/4.0	23 10	1	6	33/8.3				
Seton Hall	3-3	110	11-37	0-1	9-10	18/4.5	21 7	0	5	31/7.8				
South Florid	a 4-4	145	12-35	2-6	4-12	17/4.3	26 13	1	5	30/7.5				
Syracuse	4-4	140	11-29	3-11	19-26	15/3.8	23 11	0	10	44/11.0				
Villanova	4-4	135	6-25	1-9	13-17	12/3.0	25 15	0	6	26/6.5				
West Virgini	a 4-4	120/	9-26	4-11	2-9	8/2.0	10 12	0	6	24/6.0				

* indicates games started

Career Highs

Points21, twice
Field Goals 10 vs. Indiana, 11/24/08
FG Att 17 vs. Indiana, 11/24/08
FG Pct 1.000, three times
3-Pt. Field Goals2, six times
3-Pt.FG Att 6 vs. Marquette, 3/13/08
3-Pt. FG Pct 1.000, seven times
Free Throws 11 vs. Syracuse, 1/30/07
FT Att 14 vs. Syracuse, 1/30/07
FT Pct1.000, 15 times
Reb13 vs. Pittsburgh, 2/2/08
Assists11, twice
Blocks 1, nine times
Steals
Minutes43 vs. Louisville, 1/12/09

										REB./AVG.					
e	2006-07	32-20	891	84-202	.416	13-54	.241	68-108	.630	105/3.3	139	59	1	80-1	249/7.8
O	2007-08	33-33	1083	97-251	386	19-63	302	52-100	520	168/5 1	193	58	8	79-2	365/8.0
ö	2008-09	36-34	1220	142-340	.418	29-81	.358	67-105	.638	158/4.4	177	43	5	100-1	380/10.6
:5	2009-10) 5-5	169	17-38	.447	6-15	.400	8-15	.533	22/4.4	29	9	2	5-0	48/9.6
·S	TOTAL	10(02	2262	240 022	400	(7.014	212	105 220	FOF	452/42	F 2 0	1(0	11/	2644	0.43 /0.0

Career Statistics

Season	GP-GS	MP	FG-FGA	PCT.	3PT-A	PCT.	FT-FTA	PCT.	REB./AVG.	Α.	S	В	PF-D	PTS/AVG.
2006-07	7 16-16	560	50-121	.413	7-31	.226	43-61	.705	62/3.9	96	28	1	44-1	150/9.4
2007-08	3 18-18	616	60-143	.420	12-30	.400	32-59	.542	99/5.5	107	35	4	47-1	164/9.1
2008-09	9 18-17	616	65-172	.378	14-41	.241	34-47	.723	83/4.6	88	14	4	55-0	178/8.9
2009-10)													
TOTAL	52-51	1792	175-436	.401	33-102	.324	109-167	7.653	244/4.7	291	77	9	146-2	492/9.5



20 • JONATHAN PEOPLES

6-3 • 207 • GUARD • SR. BELLWOOD, ILL. (ST. JOSEPH)



As a Senior (2009-10)

- Registered double figures for third time in his career with 11 points in season opener against North Florida
- Tied a career high with three steals against Saint Francis
- Scored 10 points in a career-high 34 minutes Long Beach State
- Notched eight points against Liberty
- Added eight points and three rebounds against Kennesaw State

Opponent	FG	3FG	FT	O-D-R	PF	Pts.	Α	TO	В	S	Min.
North Florida*	4-7	3-5	0-0	1-2-3	0	11	3	2	0	1	30
Saint Francis*	2-4	0-1	0-0	1-0-1	1	4	0	1	1	3	24
Long Beach State ³	*4-7	1-3	1-2	2-2-4	0	10	3	2	0	0	34
Liberty*											
Kennesaw State*	3-5	2-3	0-2	0-3-3	3	8	1	5	0	1	25

Northwestern Idaho State

UCF

IUPUI

Loyola Marymount

UĆLA

Bucknell

Providence

Connecticut

USF

West Virginia

Cincinnati Syracuse

Syracuse

DePaul

Villanova

Rutgers

Cincinnati

USF

Seton Hall St. John's

Louisville

Pittsburgh

Georgetown

Connecticut

Marquette

^{*} indicates games started

		(Career	Stats vs	. The I	BIG EAST					
Opponent	GP-GS	Min.	FG-A	3PT-A	FT-A	Reb.	Α	PF	В	S	Pts.
Cincinnati	2-1	29	4-6	1-1	3-4	4/2.0	1	1	0	2	12/6.0
Connecticut	4-0	44	4-10	1-3	2-2	6/1.5	1	3	0	2	11/3.7
DePaul	5-0	34	3-8	0-3	1-1	8/1.6	6	2	0	1	7/1.4
Georgetown	3-0	30	7-11	3-4	0-0	5/1.3	0	0	0	0	17/8.5
Louisville	4-0	35	0-3	0-1	2-4	5/1.3	5	1	0	1	2/0.5
Marquette	5-1	57	4-10	3-4	8-8	11/2.2	4	2	1	0	19/3.8
Pittsburgh	2-1	18	2-3	2-3	0-0	1/0.5	2	1	0	0	6/3.0
Providence	3-0	38	5-8	2-3	2-3	4/1.3	9	3	0	1	14/4.7
Rutgers	4-0	43	2-7	0-2	0-0	8/2.0	3	2	0	0	4/1.0
St. John's	4-0	33	3-7	1-4	0-0	2/0.5	4	3	0	2	7/1.8
Seton Hall	3-0	32	4-6	2-3	3-4	4/1.3	4	2	0	0	13/3.6
South Florida	4-0	31	1-4	0-1	0-0	5/1.3	3	2	1	0	2/0.5
Syracuse	3-0	26	5-7	2-2	0-1	5/1.7	3	1	0	0	13/4.0
Villanova	4-0	51	2-12	0-8	2-4	8/2.0	2	3	0	3	6/1.5
West Virginia	4-0	45	4-8	1-2	1-2	7/1.8	3	4	1	1	10/2.5

Career Highs

Points14 vs. Providence, 2/21/09
Field Goals5, twice
FG Att
FG Pct1.000, 16 times
3-Pt. Field Goals
3-Pt.FG Att
3-Pt. FG Pct1.000, 15 times
Free Throws 4 vs. Marquette, 2/9/08
FT Att 4, five times
FT Pct1.000, 10 times
Reb 6 vs. Furman, 11/30/08
Assists
Blocks
Steals3, three times
Minutes 34 vs. Long Beach St., 11/19/09

Career Statistics

Season GP-GS	MP	FG-FGA	PCT.	3PT-A	PCT.	FT-FTA	PCT.	REB./AVG.	Α	S	В	PF-D	PTS/AVG.
2006-07 26-0	166	16-34	.471	8-17	.471	8-10	.800	20/0.8	19	8	1	10-0	48/1.8
2007-08 33-0	381	34-77	.442	13-36	.361	27-32	.844	52/1.6	37	7	1	24-0	108/3.3
2008-09 36-2	508	45-119	.378	17-50	.340	9-16	.563	82/2.3	44	15	5	28-0	116/3.2
2009-10 5-5	104	12-21	.571	0-0	.000	12-20	.600	15/3.0	7	5	3	13-0	36/7.2
TOTAL 100-7	1205	5 111-259	.429	45-118	.381	46-64	.719	166/1.7	109	37	8	67-0	313/3.1

Season GP-GS	MP	FG-FGA	PCT.	3PT-A	PCT.	FT-FTA	PCT.	REB./AVG	. A	S	В	PF-D	PTS/AVG.
2006-07 16-0	110	9-19	.474	5-10	.500	3-4	.750	13/0.9	15	6	1	8-0	26/1.6
2007-08 18-0	175	18-33	.545	5-11	.455	13-15	.867	31/1.7	15	3	1	11-0	54/3.0
2008-09 18-2	234	23-53	.434	8-21	.381	8-12	.667	37/2.1	20	4	0	130	62/3.4
2009-10													
TOTAL 52-2	519	50-105	.476	18-42	.429	24-31	.774	81/1.6	50	13	2	32-0	142/2.7



21 • TIM ABROMAITIS

6-8 • 235 • FORWARD • JR. Unionville, Conn. (Farmington)



As a Junior (2009-10)

- Posted career highs of 13 points and four rebounds vs. North Florida while playing a career-high 21 minutes
- Set new career highs with 17 points and five rebounds in 27 minutes against Saint Francis
- Tied a career high with three three-pointers and scored 11 points against Long Beach State
- Scored 12 points in 20 minutes against Liberty
- Added 14 points against Kennesaw State

2009-10	Game-B	y-Game	Statistics
---------	--------	--------	-------------------

Opponent	FG	3FG	FT	O-D-R	PF	Pts.	Α	TO	В	S	Min.
North Florida	5-6	3-4	0-0	2-2-4	1	13	0	0	0	O	21
Saint Francis	6-10	3-6	2-2	2-3-5	2	17	2	1	1	0	27
Long Beach State	4-5	3-3	0-0	1-3-4	2	11	1	1	0	O	22
Liberty	4-6	2-3	2-2	0-2-2	3	12	2	2	0	1	20
Kennesaw State	5-9	2-5	2-2	1-1-2	2	14	0	1	0	0	19

Northwestern Idaho State

UCF

IUPUI

Loyola Marymount

UCLA

Bucknell

Providence

Connecticut

West Virginia Cincinnati

Syracuse

DePaul

Villanova

Rutgers

Cincinnati

USF

Seton Hall St. John's

Louisville

Pittsburgh

Georgetown

Connecticut

Marquette

		(Career S	Stats vs.	. The I	BIG EAST					
Opponent	GP-GS	Min.	FG-A	3PT-A	FT-A	Reb.	Α	PF	В	S	Pts.
Cincinnati	0-0	0	0-0	0-0	0-0	0/0.0	0	0	0	0	0/0.0
Connecticut	0-0	0	0-0	0-0	0-0	0/0.0	0	0	0	0	0/0.0
DePaul	0-0	0	0-0	0-0	0-0	0/0.0	0	0	0	0	0/0.0
Georgetown	1-0	0	0-0	0-0	2-2	0/0.0	0	0	0	0	2/2.0
Louisville	0-0	0	0-0	0-0	0-0	0/0.0	0	0	0	0	0/0.0
Marquette	1-0	3	1-2	0-1	0-0	0/0.0	1	0	0	0	2/2.0
Pittsburgh	0-0	0	0-0	0-0	0-0	0/0.0	0	0	0	0	0/0.0
Providence	0-0	0	0-0	0-0	0-0	0/0.0	0	0	0	0	0/0.0
Rutgers	0-0	0	0-0	0-0	0-0	0/0.0	0	0	0	0	0/0.0
St. John's	0-0	0	0-0	0-0	0-0	0/0.0	0	0	0	0	0/0.0
Seton Hall	1-0	1	0-0	0-0	0-0	0/0.0	0	1	0	0	0/0.0
South Florida	0-0	0	0-0	0-0	0-0	0/0.0	0	0	0	0	0/0.0
Syracuse	0-0	0	0-0	0-0	0-0	0/0.0	0	0	0	0	0/0.0
Villanova	0-0	0	0-0	0-0	0-0	0/0.0	0	0	0	0	0/0.0
West Virginia	0-0	0	0-0	0-0	0-0	0/0.0	0	0	0	0	0/0.0

Career Highs

Points	17 vs. Saint Francis, 11/16/09	
	6 vs. Saint Francis, 11/16/09	
	*	
	10 vs. Saint Francis, 11/16/09	
FG Pct 1	.000 vs. Long Island, 11/12/07	
3-Pt. Field 0	Goals3, three times	
3-Pt.FG Att.	6 vs.Saint Francis, 11/16/09	
3-Pt. FG Pct	t1.000 vs. Long Beach State,	
	11/14/09	
Free Throws	2,six times	
	2,31X tilles	
	2, six times	
FT Att	,	
FT Att FT Pct	2, six times	
FT Att FT Pct Reb	2, six times	
FT Att FT Pct Reb Assists	2, six times 1.000, seven times 5 vs. Saint Francis, 11/16/09	
FT Att FT Pct Reb Assists Blocks	2, six times 1.000, seven times 5 vs. Saint Francis, 11/16/09 2 vs. Saint Francis, 11/16/09	
FT Att FT Pct Reb Assists Blocks Steals		

Career Statistics

	Season	GP-GS	MP	FG-FGA	PCT.	3PT-A	PCT.	FT-FTA	PCT.	REB./AVG.	Α	S	В	PF-D	PTS/AVG.
	2007-08	3 12-0	40	6-21	.286	1-8	.125	7-7	1.000	12/1.0	3	1	1	5-0	20/1.7
	2008-09	Did not	play												
	2009-10	5-0	109	24-36	.667	13-21	.619	6-6	1.000	17/3.4	5	1	1	10-0	67/13.4
١	TOTAL	17-0	149	30-57	.526	14-29	.483	13-13	1.000	29/1.7	8	2	2	15-0	87/5.1
		•									-	_	_	0	2.70.

Season	GP-GS	MP	FG-FGA	PCT.	3PT-A	PCT.	FT-FTA	PCT. REB./AVG.	Α	S	В	PF-D	PTS/AVG.
2007-08	3-0	5/1.7	1-2	.500	0-1	.000	2-2	1.000 0/0.0	1	0	0	0-0	4/1.3
2008-09	Did not	play											
2009-10													
TOTAL	3-0	5/1.7	1-2	.500	0-1	.000	2-2	1.000 0/0.0	1	0	0	0-0	4/1.3



5 • Том Корко

6-2 • 183 • Guard • Jr. CHICAGO, ILL. (ST. LAURENCE)



As a Junior (2009-10)

- Third-year walk-on played in season opener against North Florida
- Scored two points in two minutes against Liberty
- Saw one minute of action against Kennesaw State

2009-10	Game-B	y-Game	Statistics
---------	--------	--------	-------------------

2003 To Game By Game Statistics													
Opponent	FG	3FG	FT	O-D-R	PF	Pts.	Α	TO	В	S	Min.		
North Florida	0-0	0-0	0-0	0-0-0	0	0	0	1	0	0	2		
Saint Francis	DNP												
Long Beach State	DNP												
Liberty	1-1	0-0	0-0	0-0-0	0	2	0	0	0	0	2		
Kennesaw State	0-1	0-1	0-0	0-0-0	0	0	0	0	0	0	1		
Northwestern													
Idaho State													
UCF													

IUPUI Loyola Marymount UCLA Bucknell

Providence Connecticut

West Virginia Cincinnati Syracuse DePaul Villanova Rutgers Cincinnati USF Seton Hall St. John's Louisville

Pittsburgh

Georgetown Connecticut

Marquette

Career Stats vs. The BIG EAST													
Opponent	GP-GS	Min.	FG-A	3PT-A	FT-A	Reb.	Α	PF	В	S	Pts.		
Cincinnati	0-0	0	0-0	0-0	0-0	0/0.0	0	0	0	0	0/0.0		
Connecticut	0-0	0	0-0	0-0	0-0	0/0.0	0	0	0	0	0/0.0		
DePaul	0-0	0	0-0	0-0	0-0	0/0.0	0	0	0	0	0/0.0		
Georgetown	0-0	0	0-0	0-0	0-0	0/0.0	0	0	0	0	0/0.0		
Louisville	0-0	0	0-0	0-0	0-0	0/0.0	0	0	0	0	0/0.0		
Marquette	0-0	0	0-0	0-0	0-0	0/0.0	0	0	0	0	0/0.0		
Pittsburgh	0-0	0	0-0	0-0	0-0	0/0.0	0	0	0	0	0/0.0		
Providence	0-0	0	0-0	0-0	0-0	0/0.0	0	0	0	0	0/0.0		
Rutgers	0-0	0	0-0	0-0	0-0	0/0.0	0	0	0	0	0/0.0		
St. John's	0-0	0	0-0	0-0	0-0	0/0.0	0	0	0	0	0/0.0		
Seton Hall	0-0	0	0-0	0-0	0-0	0/0.0	0	0	0	0	0/0.0		
South Florida	0-0	0	0-0	0-0	0-0	0/0.0	0	0	0	0	0/0.0		
Syracuse	0-0	0	0-0	0-0	0-0	0/0.0	0	0	0	0	0/0.0		
Villanova	0-0	0	0-0	0-0	0-0	0/0.0	0	0	0	0	0/0.0		
West Virginia	0-0	0	0-0	0-0	0-0	0/0.0	0	0	0	0	0/0.0		

Career Statistics

Points 5 vs. No. Illinois, 12/8/07	Season	GP-GS	MP	FG-FGA	PCT.	3PT-A	PCT.	FT-FTA	PCT.	REB./AVG.	Α	S	В	PF-D	PTS/AVG.
Field Goals2 vs. No. Illinois, 12/8/07	2007-08	5-0	11	2-4	.500	1-3	.333	0-1	.000	2/0.4	0	0	0	1-0	5/1.0
FG Att3 vs. South Dakota, 12/2/08	2008-09	6-0	12	3-7	.429	0-3	.000	1-2	.500	0/0.0	3	2	0	0-0	7/1.2
FG Pct 1.000, twice	2009-10	3-0	5	1-2	.500	0-1	.000	0-0	.000	0/0.0	0	0	0	0-0	2/0.7
3-Pt. Field Goals1 vs. No. Illinois, 12/8/07	TOTAL	14-0	28	6-13	.462	1-7	.143	1-3	.333	2/0.1	3	2	0	1-0	14/1.0
3-Pt.FG Att															

5 1 th 6 / ttt
3-Pt. FG Pct
1.000 vs. No. Illinois, 12/8/07
Free Throws 1 vs. Savannah St., 12/22/08
FT Att2 vs. Savannah St., 12/22/08
FT Pct500 vs. Savannah St., 12/22/08
Reb2 vs. Monmouth, 11/16/07
Assists

Career Highs

/ 1331313
Blocks
Steals 1 vs. USC Upstate, 11/16/08
Minutes

Season	GP-GS	MP	FG-FGA	PCT.	3PT-A	PCT.	FT-FTA	PCT.	REB./AVG	. A	S	В	PF-D	PTS/AVG.
2007-08	1-0	1	0-0	.000	0-0	.000	0-0	.000	0/0.0	0	0	0	0-0	0/0.0
2008-09	0-0	0	0-0	.000	0-0	.000	0-0	.000	0/0.0	0	0	0	0-0	0/0.0
2009-10)													
TOTAL	1-0	1	0-0	000	0-0	000	0-0	000	0/0.0	0	0	0	0-0	0/0.0



TYRONE NASH

6-8 • 232 • FORWARD • JR. QUEENS, N.Y. (LAWRENCE WOODMERE/ Northfield Mt. Hermon)



As a Junior (2009-10)

- Made second career start in season opener against North Florida and matched career high with three steals
- Scored a career-high 11 points against Saint Francis
- Totaled six points and three rebounds in a career high 27 minutes against Long Beach State
- Set a new career high with 12 points against Liberty
- Added three points, four rebounds and a career-high three assists against Kennesaw State

2009-10	Game-By-Game	Statistics
---------	--------------	-------------------

Opponent	FG	3FG	FT	O-D-R	PF	Pts.	Α	TO	В	S	Min.
North Florida*	1-2	0-0	2-4	0-3-3	2	4	1	1	1	3	24
Saint Francis*	5-6	0-0	1-1	2-1-3	4	11	0	3	0	1	18
Long Beach State	*2-3	0-0	2-3	0-3-3	3	6	2	2	0	1	27
Liberty*	4-7	0-0	4-8	1-1-2	3	12	1	2	1	0	17
Kennesaw State*	0-3	0-0	3-4	1-3-4	1	3	3	0	1	0	18

Northwestern Idaho State

UCF

IUPUI

Loyola Marymount

UĆLA

Bucknell

Providence

Connecticut

West Virginia Cincinnati

Syracuse

DePaul Villanova

Rutgers

Cincinnati

USF

Seton Hall

St. John's

Louisville Pittsburgh

Georgetown

Connecticut

Marquette

^{*} indicates games started

Career Stats vs. The BIG EAST													
Opponent	GP-GS	Min.	FG-A	3PT-A	FT-A	Reb.	Α	PF	В	S	Pts.		
Cincinnati	0-0	0	0-0	0-0	0-0	0/0	0	0	0	0	0/0		
Connecticut	2-0	22	6-9	0-0	0-4	11/5.5	1	2	0	1	12/6.0		
DePaul	1-0	0	0-0	0-0	0-0	0/0	0	0	0	0	0/0		
Georgetown	2-0	0	0-0	0-0	0-0	0/0	0	0	0	0	0/0		
Louisville	1-0	14	0-1	0-0	0-2	6/6.0	1	1	0	0	0/0		
Marquette	2-0	11	1-1	0-0	0-0	2/1.0	0	2	0	0	2/1.0		
Pittsburgh	1-0	12	0-1	0-0	0-0	1/1.0	0	3	1	1	0/0.0		
Providence	1-0	12	4-6	0-0	0-0	2/2.0	0	5	0	0	8/8.0		
Rutgers	1-0	8	3-3	0-0	1-4	2/0	0	1	0	0	7/7.0		
St. John's	2-0	27	0-2	0-0	0-0	5/2.5	3	1	1	2	0/0.0		
Seton Hall	1-0	4	0-1	0-1	2-4	2/2.0	0	0	0	0	2/2.0		
South Florida	a 2-0	11	3-3	0-0	2-2	3/1.5	0	3	0	1	8/4.0		
Syracuse	2-0	2	0-0	0-0	0-0	0/0.0	0	0	0	0	0/0.0		
Villanova	1-1	25	1-3	0-0	2-6	11/11.0	1	4	0	1	4/4.0		
West Virginia	a 2-0	29	0-3	0-0	1-2	11/5.5	9	3	0	0	1/0.5		

Career Highs

Points12 vs. Liberty, 11/22/09
Field Goals 5 vs. Saint Francis, 11/16/09
FG Att7, twice
FG Pct 1.000, seven times
3-Pt. Field Goals
3-Pt.FG Att 1 vs. Seton Hall, 2/6/08
3-Pt. FG Pct
Free Throws 6 vs. Delaware St., 12/20/08
FT Att
FT Pct
Reb11 vs. Villanova, 3/2/09
Assists 3 vs. Kennesaw State, 11/24/09
Blocks
Steals
Minutes 27 vs. Long Beach St., 11/19/09

Career Statistics

Season	GP-GS	MP	FG-FGA	PCT.	3PT-A	PCT.	FT-FTA	PCT.	REB./AVG.	Α	S	В	PF-D	PTS/AVG.
2007-08	15-0	59	6-13	.462	0-1	.000	3-11	.273	20/1.3	5	2	1	6-0	15/1.0
2008-09	34-1	384	37-73	.507	0-0	.000	27-50	.540	121/3.6	23	15	6	52-2	101/3.0
2009-10	5-5	104	12-21	.571	0-0	.000	12-20	.600	15/3.0	7	5	3	13-0	36/7.2
TOTAL	54-6	545	55-107	.514	0-1	.000	42-81	.519	156/2.9	35	22	10	71-2	152/2.8

Season	GP-GS	MP	FG-FGA	PC I.	3PI-A	PCI.	FI-FIA	PCI.	KEB./AV	J. A	5	B	۲ ۴-D	PIS/AVG.
2007-08	6-0	9	1-2	.500	0-1	.000	2-4	.500	2/0.4	0	0	0	0-0	4/0.7
2008-09	16-1	148	17-30	.567	0-0	.000	5-18	.278	47/2.9	7	6	2	25-1	39/2.4
2009-10														
TOTAL	22-1	157	18-32	.563	0-1	.000	7-22	.318	29/2.2	7	6	2	25-1	43/2.0



34 • CARLETON SCOTT

6-7 • 217 • FORWARD • JR. SAN ANTONIO, TEXAS (JAMES MADISON)



As a Junior (2009-10)

- Scored four points in season opener vs. North Florida
- Totaled five points on 2-2 shooting against Saint Francis and had four rebounds
- Scored two points against Long Beach State
- Notched four points and six rebounds against Liberty
- •Set career highs with 11 rebounds in 22 minutes against Kennesaw State

2009-1	10 G	ame	-By-Ga	me	Stati	istic	CS
r.c	250	ET	ODD	DE	D4.		т

Opponent	FG	3FG	FT	O-D-R	PF	Pts.	Α	TO	В	S	Min.
North Florida	2-6	0-3	0-0	0-1-1	2	4	1	3	0	0	15
Saint Francis	2-2	1-1	0-0	0-4-4	1	5	0	1	0	1	16
Long Beach State	1-2	0-1	0-0	0-0-0	2	2	0	1	0	1	7
Liberty	2-5	0-2	0-0	3-3-6	2	4	2	0	0	2	17
Kennesaw State	2-3	0-0	3-4	6-5-11	0	7	2	2	1	1	22

Northwestern Idaho State

UCF

IUPUI

Loyola Marymount

UČLA

Bucknell

Providence

Connecticut

West Virginia Cincinnati

Syracuse

DePaul Villanova

Rutgers

Cincinnati

USF

Seton Hall

St. John's

Louisville

Pittsburgh

Georgetown Connecticut

Marquette

Career stats vs. The big EAST													
Opponent (GP-GS	Min.	FG-A	3PT-A	FT-A	Reb.	Α	PF	В	S	Pts.		
Cincinnati	0-1	6	2-3	0-0	0-0	2/2.0	0	3	0	0	4/4.0		
Connecticut	2-0	2	0-1	0-1	0-0	1/1.0	0	0	0	0	0/0.0		
DePaul	0-0	0	0-0	0-0	0-0	0/0	0	0	0	0	0/0		
Georgetown	0-0	0	0-0	0-0	0-0	0/0	0	0	0	0	0/0		
Louisville	2-0	3	0-0	0-0	0-0	1/0.5	0	0	1	0	0/0.0		
Marquette	0-0	0	0-0	0-0	0-0	0/0	0	0	0	0	0/0		
Pittsburgh	0-0	0	0-0	0-0	0-0	0/0	0	0	0	0	0/0		
Providence	1-0	0	0-0	0-0	0-0	1/1.0	0	0	0	0	0/0.0		
Rutgers	0-0	0	0-0	0-0	0-0	0/0	0	0	0	0	0/0		
St. John's	1-0	1	1-1	0-0	0-0	0/0	0	0	0	0	2/2.0		
Seton Hall	0-0	0	0-0	0-0	0-0	0/0	0	0	0	0	0/0		
South Florida	0-0	0	0-0	0-0	0-0	0/0	0	0	0	0	0/0		
Syracuse	1-0	1	0-0	0-0	0-0	0/0	0	0	0	0	0/0		
Villanova	1-0	2	0-0	0-0	0-0	0/0	0	0	0	0	0/0		
West Virginia	1-0	1	1-1	1-1	0-0	0/0	0	0	0	0	3/3.0		
1												- 1	

Career State vs. The RIC FAST

Career Statistics

Career riigiis	Season	GP-GS	MP	FG-FGA	PCT.	3PT-A	PCT.	FT-FTA	PCT.	REB./AVG	. A	S	В	PF-D	PTS/AVG.
Points/, three times	2007-08	Did not	play												
Points 7, three times Field Goals 3, twice FG Att 7 vs. UCLA, 2/7/09 FG Pct 1.000, 6 times 3-Pt Field Goals 1 three times	2008 00	20.0	90	20.31	6.15	3 7	420	7.0	778	23/1.2	7		3	10.0	50/2.5
FG Att 7 vs UCLA 2/7/09	2000-03	20-0	90	20-31	.043	3-/	.423	7-3	./ / 0	23/1.2				10-0	30/2.3
EC Det 1,000 6 times	2009-10	5-0	77	9-18	.500	1-7	.143	3-4	.750	22/4.4	5	5	1	7-0	22/4.4
ru ru	TOTAL	25-0	168	29-49	592	4-14	286	10-13	769	45/1 8	12	10	4	17-0	72/2 9
3-Pt Field Coals 1 three times	IOIAL	23-0	100	2J-7J	.332	7-17	.200	10-13	.703	T3/ 1.0	14	10	-	17-0	1212.3

FG Att	7 vs. UCLA, 2/7/09
FG Pct	1.000, 6 times
3-Pt. Field Goals	1,three times
3-Pt.FG Att	3 vs. Furman, 11/30/08
3-Pt. FG Pct	1.000, three times
Free Throws	. 3 vs. Kennesaw State,
	11/24/09
ET Au 4 1/	CI-1- 11/04/00

Career Highs

FT Att. 4 vs. Kennesaw State, 11/24/09 FT Pct......1.000, three times Reb.......11 vs. Kennesaw State, 11/24/09 Assists......2, four times Blocks 2 vs. South Dakota, 12/2/08

Steals......2 vs. Liberty, 11/22/09 Minutes 22 vs Kennesaw State, 11/24/09

Season	GP-GS	MP	FG-FGA	PCT.	3PT-A	PCT.	FT-FTA	PCT.	REB./AVG.	Α	S	В	PF-D	PTS/AVG.
2007-08	Did not	play												
2008-09	11-0	16	4-6	.667	1-2	.500	0-0	.000	5/0.5	0	0	1	3-0	9/0.8
2009-10														
TOTAL	11-0	16	4-6	.667	1-2	.500	0-0	.000	5/0.5	0	0	1	3-0	9/0.8



33 • MIKE BROGHAMMER

6-9 • 243 • FORWARD • FR. ORONO, MINN. (HOPKINS)



As a Freshman (2009-10)

- Played nine minutes in first collegiate outing and finished with five points and two rebounds versus North Florida
- Scored two points against Saint Francis
- Saw one minute of action against Long Beach State
- Grabbed three rebounds in 11 minutes against Liberty
- Scored one point against Kennesaw State

Opponent	FG	3FG	FT	O-D-R	PF	Pts.	Α	TO	В	S	Min.
North Florida	2-3	0-0	1-2	2-0-2	1	5	0	0	0	0	9
Saint Francis	1-1	0-0	0-0	0-0-0	0	2	0	0	0	0	2
Long Beach State	0-0	0-0	0-0	0-0-0	0	0	0	0	0	0	1
Liberty	0-5	0-1	0-0	2-1-3	2	0	0	0	0	1	11
Kennesaw State	0-1	0-0	1-2	1-0-1	0	1	0	0	0	0	5

Northwestern Idaho State **UCF**

IUPUI

Loyola Marymount

UČLA

Bucknell

Providence

Connecticut

West Virginia Cincinnati

Syracuse

DePaul

Villanova

Rutgers

Cincinnati

USF

Seton Hall

St. John's

Louisville

Pittsburgh

Georgetown Connecticut

Marquette

Career Stats vs. The BIG EAST															
Opponent	··														
Cincinnati	0-0	0	0-0	0-0	0-0	0/0.0	0	0	0	0	0				
Connecticut	0-0	0	0-0	0-0	0-0	0/0.0	0	0	0	0	0				
DePaul	0-0	0	0-0	0-0	0-0	0/0.0	0	0	0	0	0				
Georgetown	0-0	0	0-0	0-0	0-0	0/0.0	0	0	0	0	0				
Louisville	0-0	0	0-0	0-0	0-0	0/0.0	0	0	0	0	0				
Marquette	0-0	0	0-0	0-0	0-0	0/0.0	0	0	0	0	0				
Pittsburgh	0-0	0	0-0	0-0	0-0	0/0.0	0	0	0	0	0				
Providence	0-0	0	0-0	0-0	0-0	0/0.0	0	0	0	0	0				
Rutgers	0-0	0	0-0	0-0	0-0	0/0.0	0	0	0	0	0				
St. John's	0-0	0	0-0	0-0	0-0	0/0.0	0	0	0	0	0				
Seton Hall	0-0	0	0-0	0-0	0-0	0/0.0	0	0	0	0	0				
USF	0-0	0	0-0	0-0	0-0	0/0.0	0	0	0	0	0				
Syracuse	0-0	0	0-0	0-0	0-0	0/0.0	0	0	0	0	0				
Villanova	0-0	0	0-0	0-0	0-0	0/0.0	0	0	0	0	0				
West Virginia	a 0-0	0	0-0	0-0	0-0	0/0.0	0	0	0	0	0				

Career Statistics

C 11' I	1					C	areer	Statisti	CS					
Career Highs	Season	GP-GS	MP	FG-FGA	PCT.	3PT-A	PCT.	FT-FTA	PCT.	REB./AVC	i. A	S	B PF-D	PTS/AVG.
Points 5 vs. North Florida, 11/14/09	2009-10	5-0	28	3-10	300	0-1	.000						0 3-0	
Field Goals 2 vs. North Florida, 11/14/09 FG Att 5 vs. Liberty, 11/22/09	TOTAL	5-0	28	3-10	.300		.000	2-4	.500	6/1.2	0	1	0 3-0	8/1.6
1 G Att 3 VS. Liberty, 11/22/09														

Career BIG EAST Statistics


Season GP-GS MP FG-FGA PCT. 3PT-A PCT. FT-FTA PCT. REB./AVG. A S B PF-D PTS/AVG. 2009-10

TOTAL

3-Pt. Field Goals.....-3-Pt.FG Att. 1 vs. Liberty, 11/22/09 3-Pt. FG Pct. . . . -Free Throws1, twice FT Att.2, twice FT Pct.....500, twice Reb...... 3 vs. Liberty, 11/22/09 Assists....-Blocks -

Steals...... 1 vs. Liberty, 11/22/09 Minutes 11 vs. Liberty, 11/22/09

FG Pct. ... 1.000 vs. Saint Francis, 11/16/09



32 • JOEY BROOKS

6-5 • 215 • GUARD • FR. HOUSTON, TEXAS (STRAKE JESUIT)



As a Freshman (2009-10)

- Scored two points in first career outing vs. North Florida
- Notched two points against Saint Francis
- Recorded a steal in one minute against Long Beach State
- Set season high with four points and four rebounds in 12 minutes against Liberty
- Scored one point in three minutes against Kennesaw State

Opponent	FG	3FG	FT	O-D-R	PF	Pts.	Α	TO	В	S	Min.
North Florida	1-2	0-1	0-0	0-0-0	1	2	0	0	0	1	4
Saint Francis	1-1	0-0	0-0	0-0-0	0	2	0	0	0	0	2
Long Beach State	0-0	0-0	0-0	0-0-0	0	0	0	1	0	1	1
Liberty	2-4	0-1	0-2	3-1-4	0	4	0	1	0	2	12
Kennesaw State	0-2	0-0	1-2	1-0-1	0	1	0	0	0	0	3

Northwestern Idaho State **UCF**

IUPUI

Loyola Marymount

UCLA

Bucknell

Providence

Connecticut

West Virginia Cincinnati

Syracuse

DePaul

Villanova Rutgers

Cincinnati

USF

Seton Hall

St. John's Louisville

Pittsburgh

Georgetown

Connecticut

Marquette

Career Stats vs. The BIG EAST											
Opponent	GP-GS	Min.	FG-A	3PT-A	FT-A	Reb.	Α	PF	В	S	Pts.
Cincinnati	0-0	0	0-0	0-0	0-0	0/0.0	0	0	0	0	0
Connecticut	0-0	0	0-0	0-0	0-0	0/0.0	0	0	0	0	0
DePaul	0-0	0	0-0	0-0	0-0	0/0.0	0	0	0	0	0
Georgetown	0-0	0	0-0	0-0	0-0	0/0.0	0	0	0	0	0
Louisville	0-0	0	0-0	0-0	0-0	0/0.0	0	0	0	0	0
Marquette	0-0	0	0-0	0-0	0-0	0/0.0	0	0	0	0	0
Pittsburgh	0-0	0	0-0	0-0	0-0	0/0.0	0	0	0	0	0
Providence	0-0	0	0-0	0-0	0-0	0/0.0	0	0	0	0	0
Rutgers	0-0	0	0-0	0-0	0-0	0/0.0	0	0	0	0	0
St. John's	0-0	0	0-0	0-0	0-0	0/0.0	0	0	0	0	0
Seton Hall	0-0	0	0-0	0-0	0-0	0/0.0	0	0	0	0	0
USF	0-0	0	0-0	0-0	0-0	0/0.0	0	0	0	0	0
Syracuse	0-0	0	0-0	0-0	0-0	0/0.0	0	0	0	0	0
Villanova	0-0	0	0-0	0-0	0-0	0/0.0	0	0	0	0	0
West Virginia	a 0-0	0	0-0	0-0	0-0	0/0.0	0	0	0	0	0

Career Statistics

2/00	Season	GP-GS	MP	FG-FGA	PCT.	3PT-A	PCT.	FT-FTA	PCT.	REB./AVG	. A	S	В	PF-D	PTS/AVG.
2/09	2009-10	5-0	22	4-9	.444	0-2	.000	1-4	.250	5/1.0	0	4	0	1-0	4/0.8
2/09	TOTAL	5-0	22	4-9	.444	0-2	.000	1-4	.250	5/1.0	0	4	0	1-0	4/0.8 4/0.8

Career BIG EAST Statistics

Season GP-GS MP FG-FGA PCT. 3PT-A PCT. FT-FTA PCT. REB./AVG. A S B PF-D PTS/AVG. 2009-10

TOTAL

Career Highs	١.
Points 4 vs. Liberty, 11/22/09	ľ
Field Goals 2 vs. Liberty, 11/22/09	ľ
FG Att4 vs. Liberty, 11/22/09	
FG Pct1.000 vs. Saint Francis, 11/16/09	
3-Pt. Field Goals	
3-Pt.FG Att	ŀ
3-Pt. FG Pct	
Free Throws 1 vs. Kennesaw State,	:
11/24/09	
FT Att2, twice	
FT Pct500 vs. Kennesaw State,	
11/24/09	
Reb4, vs. Liberty, 11/22/09	
Assists	
Blocks	
Steals	
Minutes 12 vs. Liberty, 11/22/09	



45 • JACK COOLEY

6-9 • 244 • FORWARD • FR.





As a Freshman (2009-10)

- Made collegiate debut vs. North Florida and grabbed two re-
- Played two minutes against Saint Francis
- Saw one minute of action against Long Beach State
- Scored the first two points of his Irish career against Liberty
- Added two points and a season-high four rebounds against Kennesaw State

2009-10	Game-By	y-Game	Statistics
---------	---------	--------	-------------------

Opponent	FG	3FG	FT	O-D-R	PF	Pts.	Α	TO	В	S	Min.
North Florida	0-1	0-0	0-0	1-1-2	1	0	1	0	1	1	9
Saint Francis	0-2	0-0	0-0	1-0-1	0	0	0	0	0	0	2
Long Beach State	0-0	0-0	0-0	0-0-0	0	0	0	0	0	0	1
Liberty	1-4	0-0	0-0	2-1-3	2	2	0	0	0	0	9
Kennesaw State	1-2	0-0	0-2	3-1-4	0	2	0	1	0	0	3

Northwestern Idaho State

UCF IUPUI

Loyola Marymount

UČLA

Bucknell

Providence

Connecticut

West Virginia Cincinnati

Syracuse

DePaul

Villanova

Rutgers

Cincinnati

USF

Seton Hall

St. John's Louisville

Pittsburgh

Georgetown

Connecticut

Marquette

Career Stats vs. The BIG EAST											
Opponent	GP-GS	Min.	FG-A	3PT-A	FT-A	Reb.	Α	PF	В	S	Pts.
Cincinnati	0-0	0	0-0	0-0	0-0	0/0.0	0	0	0	0	0
Connecticut	0-0	0	0-0	0-0	0-0	0/0.0	0	0	0	0	0
DePaul	0-0	0	0-0	0-0	0-0	0/0.0	0	0	0	0	0
Georgetown	0-0	0	0-0	0-0	0-0	0/0.0	0	0	0	0	0
Louisville	0-0	0	0-0	0-0	0-0	0/0.0	0	0	0	0	0
Marquette	0-0	0	0-0	0-0	0-0	0/0.0	0	0	0	0	0
Pittsburgh	0-0	0	0-0	0-0	0-0	0/0.0	0	0	0	0	0
Providence	0-0	0	0-0	0-0	0-0	0/0.0	0	0	0	0	0
Rutgers	0-0	0	0-0	0-0	0-0	0/0.0	0	0	0	0	0
St. John's	0-0	0	0-0	0-0	0-0	0/0.0	0	0	0	0	0
Seton Hall	0-0	0	0-0	0-0	0-0	0/0.0	0	0	0	0	0
USF	0-0	0	0-0	0-0	0-0	0/0.0	0	0	0	0	0
Syracuse	0-0	0	0-0	0-0	0-0	0/0.0	0	0	0	0	0
Villanova	0-0	0	0-0	0-0	0-0	0/0.0	0	0	0	0	0
West Virginia	a 0-0	0	0-0	0-0	0-0	0/0.0	0	0	0	0	0

Career Statistics

Career riigns	Season	GP-GS	MP	FG-FGA	PCT.	3PT-A	PCT.	FT-FTA	PCT.	REB./AV	G. A	S	В	PF-D	PTS/AVG.
Points2, twice	2009-10	5-0	24	2-9	.222	0-0	.000	0-2	.000	10/2.0	1	1	1	3-0	4/0.8
Field Goals1 vs. Liberty, 11/22/09	TOTAL	5-0	24	2-9	.222		.000			10/2.0					
FG Att4 vs. Liberty, 11/22/09											-	_	-		
FG Pct500 vs. Kennesaw State, 11/24/09															

Career BIG EAST Statistics

Season GP-GS MP FG-FGA PCT. 3PT-A PCT. FT-FTA PCT. REB./AVG. A S B PF-D PTS/AVG. 2009-10

TOTAL

Free Throws-FT Att. 2 vs. Kennesaw State, 11/24/09 FT Pct. -Reb...... 4 vs. Kennesaw State, 11/24/09 Assists......... 1 vs. North Florida, 11/14/09 Blocks 1 vs. North Florida, 11/14/09

Steals........... 1 vs. North Florida, 11/14/09 Minutes9, twice

3-Pt. Field Goals....--



25 • TOM KNIGHT

6-9 • 251 • FORWARD • FR. DIXFIELD, ME. (DIRIGO)



As a Freshman (2009-10)

• Missed first five games of the season with a sprained ankle

2009-10 Game-By-Game Statistics

Opponent FG 3FG FT O-D-R PF Pts. A TO B S Min.

North Florida DNP- Inj.
Saint Francis DNP-Inj.
Long Beach State DNP-Inj.
Liberty DNP-Inj.
Kennesaw State DNP-Inj.

Northwestern Idaho State UCF IUPUI

Loyola Marymount UCLA

Bucknell Providence Connecticut

West Virginia Cincinnati Syracuse DePaul Villanova Rutgers

Cincinnati USF Seton Hall St. John's Louisville Pittsburgh

Georgetown Connecticut Marquette

Career Stats vs. The BIG EAST											
Opponent	GP-GS	Min.	FG-A	3PT-A	FT-A	Reb.	Α	PF	В	S	Pts.
Cincinnati	0-0	0	0-0	0-0	0-0	0/0.0	0	0	0	0	0
Connecticut	0-0	0	0-0	0-0	0-0	0/0.0	0	0	0	0	0
DePaul	0-0	0	0-0	0-0	0-0	0/0.0	0	0	0	0	0
Georgetown	0-0	0	0-0	0-0	0-0	0/0.0	0	0	0	0	0
Louisville	0-0	0	0-0	0-0	0-0	0/0.0	0	0	0	0	0
Marquette	0-0	0	0-0	0-0	0-0	0/0.0	0	0	0	0	0
Pittsburgh	0-0	0	0-0	0-0	0-0	0/0.0	0	0	0	0	0
Providence	0-0	0	0-0	0-0	0-0	0/0.0	0	0	0	0	0
Rutgers	0-0	0	0-0	0-0	0-0	0/0.0	0	0	0	0	0
St. John's	0-0	0	0-0	0-0	0-0	0/0.0	0	0	0	0	0
Seton Hall	0-0	0	0-0	0-0	0-0	0/0.0	0	0	0	0	0
USF	0-0	0	0-0	0-0	0-0	0/0.0	0	0	0	0	0
Syracuse	0-0	0	0-0	0-0	0-0	0/0.0	0	0	0	0	0
Villanova	0-0	0	0-0	0-0	0-0	0/0.0	0	0	0	0	0
West Virginia	a 0-0	0	0-0	0-0	0-0	0/0.0	0	0	0	0	0

FT Pct.....-

Assists..... Blocks Steals Minutes -

Career Statistics

Season GP-GS MP FG-FGA PCT. 3PT-A PCT. FT-FTA PCT. REB./AVG. A S B PF-D PTS/AVG. 2009-10

Reb......TOTAL

2009-10 Game-By-Game Statistics

Opponent North Florida Notre Dame	Overall FG-A 27-55 28-50	Pct. .491 .560	3-Point FG-A 7-15 14-25	Pct467 .560	FT-A 4-5 16-19	Pct800 .842	O-D-Tot. 7-15-22 8-21-29	PF 14 8	A 16 21	TO 12 11	B 1 4	S 6 7	Pts 65 86
Saint Francis	26-54	.481	13-19	.684	7-10	.700	6-15-21	24	16	16	1	7	72
Notre Dame	34-61	.557	12-23	.522	15-22	. 682	16-24-40	13	20	13	4	8	95
Long Beach State	26-63	.413	4-15	.267	6-11	.545	12-21-33	15	13	17	0	9	62
Notre Dame	33-57	.579	6-15	.400	10-14	.714	5-27-32	11	19	16	1	8	82
Liberty	25-51	.490	7-18	.389	15-20	.750	7-25-32	22	12	19	3	4	72
Notre Dame	31-65	.477	6-16	.375	23-33	.697	15-23-38	19	15	10	1	14	91
Kennesaw State	24-67	.358	9-28	.321	5-8	.625	11-20-31	22	13	7	1	6	62
Notre Dame	27-59	.458	6-17	.353	20-33	.606	20-33-53	12	19	12	3	2	80



2009-10 Box Scores

Game 1

Notre Dame 86, North Florida 65 November 14, 2009

Purcell Pavilion at the Joyce Center - Notre Dame, Ind.

North Florida	FG-A	FG-A	FT-A	REB	PF	TP	Α	TO	BK	ST	MIN
Andy Diaz	5-10	0-0	0-0	2-0-2	4	10	3	1	0	1	21
David Jeune	3-5	0-1	0-0	0-2-2	1	6	1	1	0	0	19
Brad Haugabrook	2-5	0-0	0-0	1-3-4	0	4	0	2	0	0	21
Jeron Granberry	5-9	2-3	1-1	0-0-0	1	13	3	2	0	0	25
Stan Januska	5-6	4-5	0-0	0-2-2	4	14	3	1	0	0	17
William Wilson	3-4	1-1	0-0	1-2-3	0	7	3	0	0	5	26
Matt Sauey	1-3	0-0	3-4	0-1-1	3	5	2	1	1	0	14
Eni Cuka	0-6	0-4	0-0	0-1-1	1	0	0	1	0	0	16
Germaine Sparks	1-3	0-0	0-0	0-1-1	0	2	1	0	0	0	17
Zach Riggins	1-3	0-1	0-0	0-0-0	0	2	0	1	0	0	16
Kyle Groothius	1-1	0-0	0-0	1-2-3	0	2	0	0	0	0	8
Team				2-1-3				2			
TOTALS	27-55	7-15	4-5	7-15-22	14	65	15	12	1	6	200
FG%: 1st Half 7-2	4292:	2nd Ha	alf 20-3	31645: 0	Game	e .49	1: 3-	PT%	: 1st	На	lf 2-7.

FG%: 1st Half 7-24, .292; 2nd Half 20-31, .645; Game .491; 3-PT%: 1st Half 2-7, .286; 2nd Half 5-8, .625; Game .467; FT%: 1st Half 0-0, .00; 2nd Half 4-5, .800; Game .800; Deadhall: 1

Notre Dame	FG-A	FG-A	FT-A	REB	PF	TP	Α	TO	BK	ST	MIN
Tyrone Nash	1-2	0-0	2-4	0-3-3	2	4	1	1	1	3	24
Luke Harangody	5-13	0-3	9-9	1-6-7	0	19	4	0	2	0	26
Tory Jackson	3-4	3-4	0-0	1-1-2	0	9	7	1	0	0	27
Jonathan Peoples	4-7	3-5	0-0	1-2-3	0	11	3	2	0	1	30
Ben Hansbrough	5-6	5-5	4-4	0-2-2	0	19	4	2	0	1	31
Tom Kopko	0-0	0-0	0-0	0-0-0	0	0	0	1	0	0	2
Tim Abromaitis	5-6	3-4	0-0	2-2-4	1	13	0	0	0	0	21
Joey Brooks	1-2	0-1	0-0	0-0-0	1	2	0	0	0	1	4
Mike Broghammer	2-3	0-0	1-2	2-0-2	1	5	0	0	0	0	9
Carleton Scott	2-6	0-3	0-0	0-1-1	2	4	1	3	0	0	15
Tim Andree	0-0	0-0	0-0	0-0-0	0	0	0	1	0	0	2
Jack Cooley	0-1	0-0	0-0	1-1-2	1	0	1	0	1	1	9
Team				0-3-3							
TOTALC		440=	46 40		_		~ -			_	

TOTALS28-50 14-25 16-19 8-21-29 8 86 21 11 4 7 200
FG%: 1st Half 14-23, .609; 2nd Half 14-27, .519; Game .560; 3-PT%: 1st Half 8-13, .615; 2nd Half 6-12, .500; Game .560; FT%: 1st Half 11-13, .846; 2nd Half 5-6, .833; Game .842; Deadball: 2.

SCORE BY PERIODS	1	2	F
North Florida	16	49	65
Notre Dame	47	39	86

OFFICIALS: Mike Stuart, Brent Hampton, Todd Williams

TECHNICALS: North Florida - None. Notre Dame - None

ATTENDANCE: 8,048

Notes: Notre Dame improved to 2-0 versus North Florida and 7-0 versus teams from the Atlantic Sun Conference ... The Irish improved to 87-18 (829) all-time in season openers and 36-6 (.857) at Purcell Pavilion at the Joyce Center ... Notre Dame is 10-0 in season openers under Mike Brey ... Ben Hansbrough tied a Purcell Pavilion record as he went 5-5 from three-point range en route to a 19-point performance in his Notre Dame debut ... Tim Abromaitis scored a career-high 13 points and registered double figures for the first time in his career ... Luke Harangody scored in double figures for the 87th time in his career ... Tory Jackson's seven assists moved him into a tie for fifth-place on the all-time career assist list with 516.

Game 2

Notre Dame 95, Saint Francis (PA) 72 November 16, 2009

Purcell Pavilion at the Joyce Center - Notre Dame, Ind.

Saint Francis	FG-A	FG-A	FT-A	REB	PF	TP	Α	TO	BK	ST	MIN
Cedric Latimer	5-7	1-3	1-1	2-0-2	5	12	2	4	0	0	18
Kurt Hoffman	0-1	0-0	2-2	1-3-4	3	2	2	4	0	1	22
Devin Sweeney	6-13	2-2	2-5	0-4-4	4	16	2	4	1	1	30
Chris Johnson	0-4	0-0	0-0	0-1-1	1	0	6	0	0	2	18
Sorena Orandi	2-4	2-3	2-2	0-1-1	0	8	1	0	0	1	18
Chris McFarland	0-0	0-0	0-0	0-0-0	0	0	0	0	0	0	1
Austin Fowler	1-2	1-1	0-0	0-0-0	0	3	1	0	0	2	10
Umar Shannon	7-11	4-6	0-0	0-0-0	1	18	0	0	0	0	25
Anthony Ervin	4-8	2-3	0-0	0-0-0	2	10	1	1	0	0	22
Tony Peters	0-1	0-0	0-0	1-1-2	3	0	0	0	0	0	13
Will Felder	1-3	1-1	0-0	1-3-4	5	3	1	3	0	0	21
Ron Johnson	0-0	0-0	0-0	0-1-1	0	0	0	0	0	0	2
Team				1-1-2				2			
TOTALS	26-54	12_10	7-10	6-15-21	24	72	16	16	1	7	200

TOTALS 26-54 13-19 7-10 6-15-21 24 72 16 16 1 7 200 FG%: 1st Half 13-26, .500; 2nd Half 13-28, .464; Game .481; 3-PT%: 1st Half 7-11, .636; 2nd Half 6-8, .750; Game .684; FT%: 1st Half 5-8 .625; 2nd Half 2-2, 1.000; Game .700; Deadball: 1

Notre Dame	FG-A	FG-A	FT-A	REB	PF	TP	Α	то	BK	ST	MIN
Tyrone Nash	5-6	0-0	1-1	2-1-3	4	11	0	3	0	1	18
Luke Harangody	8-17	3-6	8-11	3-6-9	3	27	2	4	2	0	36
Tory Jackson	4-8	1-3	0-0	3-4-7	1	9	9	1	0	3	37
Jonathan Peoples	2-4	0-1	0-0	1-0-1	1	4	0	1	1	3	24
Ben Hansbrough	5-10	4-6	4-8	2-2-4	1	18	7	1	0	0	36
Tim Abromaitis	6-10	3-6	2-2	2-3-5	2	17	2	1	1	0	27
Joey Brooks	1-1	0-0	0-0	0-0-0	0	2	0	0	0	0	2
Mike Broghammer	1-1	0-0	0-0	0-0-0	0	2	0	0	0	0	2
Carleton Scott	2-2	1-1	0-0	0-4-4	1	5	0	1	0	1	16
Jack Cooley	0-2	0-0	0-0	1-0-1	0	0	0	0	0	0	2
Team				2-4-6							
TOTALS	34-61	12-23	15-22	16-24-40	13	95	20	13	4	8	200

FG%: 1st Half 14-26, .538; 2nd Half 20-35, .571; Game .557; 3-PT%: 1st Half 7-13, .538; 2nd Half 5-10, .500; Game .522; FT%: 1st Half 10-13, .769; 2nd Half 5-9, .556; Game .682; Deadball: 3

SCORE BY PERIODS	1	2	F
Saint Francis	38	34	72
Notre Dame	45	50	95
		_	

OFFICIALS: Ed Corbett, Chris Beaver, Evon Burroughs **TECHNICALS:** Saint Francis - None. Notre Dame - None

ATTENDANCE: 7,512

Notes: With the victory, Notre Dame now leads the all-time series 11-0 ...The Irish improved to 23-0 all-time versus teams from the Northeast Conference ... Notre Dame extended it non-conference win streak to 39 games ... Luke Harangody moved into seventh on the all-time career scoring list with 1,869 career points ... Harangody recorded his 47th career game with 20-plus points ... Tim Abromaitis registered his second consecutive double-figure outing (first time in his career) ... Tyrone Nash's 11 points marked a career high and was the second time in his career in double figures.



2009-10 Box Scores

Game 3

Notre Dame 82, Long Beach State 62 November 19, 2009

Purcell Pavilion at the Joyce Center - Notre Dame, Ind.

Long Beach State	FG-A	FG-A	FT-A	REB	PF	TP	Α	TO	BK	ST	MIN
Eugene Phelps	4-9	0-0	1-2	10-8-18	4	9	2	5	0	0	36
T.J. Robinson	7-10	0-0	2-4	0-6-6	2	16	0	2	0	0	32
Larry Anderson	9-15	1-2	1-3	1-3-4	1	20	5	4	0	3	37
Casper Ware	2-10	0-0	2-2	0-2-2	3	6	3	3	0	1	36
Stephan Gilling	0-4	0-3	0-0	0-0-0	4	0	1	0	0	0	15
Greg Plater	4-13	3-10	0-0	0-0-0	1	11	1	2	0	4	30
Arturas Lazdauskas	5 0-2	0-0	0-0	1-1-2	0	0	1	0	0	0	9
Lin Chang	0-0	0-0	0-0	0-1-1	0	0	0	0	0	0	2
Jerramy King	0-0	0-0	0-0	0-0-0	0	0	0	0	0	1	1
Kyle Richardson	0-0	0-0	0-0	0-0-0	0	0	0	1	0	0	1
Andrew Fleming	0-0	0-0	0-0	0-0-0	0	0	0	0	0	0	1
Team				0-0-0							
TOTALS	26-63	4-15	6-11	12-21-33	15	62	13	17	0	9	200

FG%: 1st Half 15-34, .441; 2nd Half 11-29, .379; Game .413; 3-PT%: 1st Half 3-7, .429; 2nd Half 1-8, .125; Game .267; FT%: 1st Half 2-3, .667; 2nd Half 4-8, .500; Game .545; Deadball: 3.

Notre Dame	FG-A	FG-A	FT-A	REB	PF	TP	Α	то	BK	ST	MIN
Tyrone Nash	2-3	0-0	2-3	0-3-3	3	6	2	2	0	1	27
Luke Harangody	13-23	0-2	3-3	1-11-12	0	29	2	5	0	0	37
Tory Jackson	4-11	1-4	4-6	1-3-4	2	13	4	3	1	3	36
Jonathan Peoples	4-7	1-3	1-2	2-2-4	0	10	3	2	0	0	34
Ben Hansbrough	5-6	1-2	0-0	0-3-3	2	11	7	1	0	2	34
Tim Abromaitis	4-5	3-3	0-0	1-3-4	2	11	1	1	0	0	22
Joey Brooks	0-0	0-0	0-0	0-0-0	0	0	0	1	0	1	1
Mike Broghammer	0-0	0-0	0-0	0-0-0	0	0	0	0	0	0	1
Carleton Scott	1-2	0-1	0-0	0-0-0	2	2	0	1	0	1	7
Jack Cooley	0-0	0-0	0-0	0-0-0	0	0	0	0	0	0	1
Team				0-2-2							
TOTALS	33-57	6-15	10-14	5-27-32	11	82	19	16	1	Я	200

FG%: 1st Half 15-29, .517; 2nd Half18-28, .643; Game .579; 3-PT%: 1st Half 4-10, ..400; 2nd Half 2-5, .400; Game .400; FT%: 1st Half 3-5, .600; 2nd Half 7-9, .778; Game .714; Deadball: 2.

 SCORE BY PERIODS
 1
 2
 F

 Long Beach State
 35
 27
 62

 Notre Dame
 37
 45
 82

OFFICIALS: Jim Burr, J.D. Collins, Mike Roberts

TECHNICALS: Long Beach State - None. Notre Dame - None **ATTENDANCE:** 7,876

Notes: This was the first-ever meeting between the Irish and Long Beach State ... Notre Dame extended its home streak against non-conference opponents to 40 games ... Notre Dame improved to 4-0 versus teams from the Big West Conference ... Luke Harangody recorded his 51st career double-double and moved into fourth on the all-time career field goals made list with 718 ... Harangody also notched his 48th career game with 20-plus points ... Tory Jackson moved into fourth on the all-time career assist list with 529 ... Tyrone Nash's 27 minutes of playing time marked a personal best.

Game 4

Notre Dame 91, Liberty 72 November 22, 2009

Purcell Pavilion at the Joyce Center - Notre Dame, Ind.

Liberty	FG-A	FG-A	FT-A	REB	PF	TP	Α	TO	BK	ST	MIN
Patrick Konan	4-4	0-0	2-4	3-2-5	5	10	0	1	0	1	22
Carter McMasters	2-9	1-3	5-6	2-5-7	4	10	2	0	1	0	30
Kyle Ohman	5-12	3-6	0-0	0-5-5	3	13	0	6	0	1	21
David Minaya	4-6	1-3	2-3	0-0-0	3	11	0	3	0	1	25
Jesse Sanders	2-3	0-0	0-0	0-6-6	1	4	8	4	0	1	36
Chris Perez	1-3	0-0	2-2	1-1-2	0	4	0	2	1	0	12
Johnny Stephene	0-0	0-0	0-0	0-0-0	0	0	0	1	0	0	7
James Spencer	0-0	0-0	0-0	0-1-1	0	0	0	0	0	0	1
Evan Gordan	5-10	2-5	0-0	0-3-3	0	12	2	2	0	0	26
Jeremy Anderson	0-1	0-1	2-3	0-1-1	4	2	0	0	1	0	13
Antwan Burrus	2-3	0-0	2-2	0-1-1	2	6	0	0	0	0	4
Bill Weaver	0-0	0-0	0-0	0-0-0	0	0	0	0	0	0	3
Team				1-0-1							
TOTALS	25-51	7-18	15-20	7-25-32	22	72	12	19	3	4	200

FG%: 1st Half 14-27, .519; 2nd Half 11-24, .458; Game .490; 3-PT%: 1st Half 6-11, .545; 2nd Half 1-7, .143; Game .389; FT%: 1st Half 5-7, .714; 2nd Half 10-13, .769; Game .750; Deadball: 1.

Notre Dame	FG-A	FG-A	FT-A	REB	PF	TP	Α	TO	BK	ST	MIN
Tyrone Nash	4-7	0-0	4-8	1-1-2	3	12	1	2	1	0	17
Luke Harangody	10-14	2-2	10-10	3-6-9	2	32	1	0	0	2	28
Tory Jackson	3-8	0-1	3-6	0-4-4	1	9	4	2	0	3	32
Jonathan Peoples	3-6	1-3	1-2	0-1-1	1	8	3	1	0	2	29
Ben Hansbrough	1-4	1-3	3-3	0-2-2	3	6	2	2	0	1	21
Tom Kopko	1-1	0-0	0-0	0-0-0	0	2	0	0	0	0	2
Tim Abromaitis	4-6	2-3	2-2	0-2-2	3	12	2	2	0	1	20
Joey Brooks	2-4	0-1	0-2	3-1-4	0	4	0	1	0	2	12
Mike Broghammer	0-5	0-1	0-0	2-1-3	2	0	0	0	0	1	11
Carleton Scott	2-5	0-2	0-0	3-3-6	2	4	2	0	0	2	17
Tim Andree	0-1	0-0	0-0	0-0-0	0	0	0	0	0	0	2
Jack Cooley	1-4	0-0	0-0	2-1-3	2	2	0	0	0	0	9
Team				1-1-2							

TOTALS 31-65 6-16 23-33 15-23-38 19 91 15 10 1 14 200 FG%: 1st Half 12-23, .522; 2nd Half 19-42, .452; Game .477; 3-PT%: 1st Half 5-10, .500; 2nd Half 1-6, .167; Game .375; FT%: 1st Half 18-24, .750; 2nd Half 5-9, .556; Game .697; Deadball: 4.

SCORE BY PERIODS	1	2	F
Liberty	39	33	72
Notre Dame	47	44	91

OFFICIALS: Tim Kelly, Tim Corner, Jerry Heater

TECHNICALS: Liberty - Konan, Patrick Notre Dame - None

ATTENDANCE: 7,682

Notes: Notre Dame is 4-0 for the second consecutive year ... With the win over Liberty, the Irish have now won 41 straight games against non-conference foes ... Luke Harangody topped the 30-point mark in his career for the 10th time ... Notre Dame is now 3-1 versus teams from the Big South Conference ... This is the first time that an Irish team has opened the season scoring 80-plus points since the 1978-79 campaign ... Harangody was the 13th player in Notre Dame history to shoot 1.000 from the free-throw line in a single game (minimum 10 attempts) ... Tyrone Nash's 12 points marked a career high ... Carleton Scott six rebounds were a career best.



Game 5

Notre Dame 80, Kennesaw State 62

November 24, 2009

Purcell Pavilion at the Joyce Center - Notre Dame, Ind.

Kennesaw State	FG-A	FG-A	FT-A	REB	PF	TP	Α	TO	BK	ST	MIN
Markeith Cumming	gs5-16	0-4	2-3	1-0-1	4	12	3	1	0	2	30
Matt Heramb	4-8	2-4	0-0	2-1-3	4	10	0	1	1	0	24
Jon-Michael Nickerso	n 3-10	0-1	1-3	2-7-9	2	7	3	2	0	1	31
Kurtis Woods	6-15	4-9	2-2	1-3-4	0	18	1	1	0	0	36
Kelvin McConnell	1-4	1-3	0-0	0-0-0	3	3	4	0	0	2	28
Spencer Dixon	2-5	1-3	0-0	0-0-0	0	5	0	0	0	0	12
LaDaris Dreen	1-3	0-0	0-0	1-6-7	5	2	0	1	0	0	15
Cortez Irby	0-2	0-2	0-0	1-1-2	1	0	0	0	0	0	5
Artie Marine	0-0	0-0	0-0	0-0-0	0	0	0	0	0	0	0+
Jonathan Whipple	2-4	1-2	0-0	1-1-2	2	5	2	1	0	1	19
Team				2-1-3							
TOTALC	04.67	0.00	- 0	44 00 04	22	60	40	-	-4	_	200

24-67 9-28 5-8 11-20-31 22 62 13 7 1 6 200 FG%: 1st Half 10-32, .313; 2nd Half 14-35, .400; Game .358; 3-PT%: 1st Half 4-14, .286; 2nd Half 5-14, .357; Game .321; FT%: 1st Half 0-1, .000; 2nd Half 5-7, .714; Game .625; Deadball: 2.

Notre Dame	FG-A	FG-A	FT-A	REB	PF	TP	Α	то	BK	ST	MIN
Tyrone Nash	0-3	0-0	3-4	1-3-4	1	3	3	0	1	0	18
Luke Harangody	11-22	0-3	7-8	5-10-15	3	29	4	3	0	0	35
Tory Jackson	3-7	1-3	1-3	1-4-5	1	8	5	0	1	0	37
Jonathan Peoples	3-5	2-3	0-2	0-3-3	3	8	1	5	0	1	25
Ben Hansbrough	1-3	1-2	2-4	0-2-2	2	5	4	0	0	0	30
Tom Kopko	0-1	0-1	0-0	0-0-0	0	0	0	0	0	0	1
Tim Abromaitis	5-9	2-5	2-2	1-1-2	2	14	0	1	0	0	19
Joey Brooks	0-2	0-0	1-2	1-0-1	0	1	0	0	0	0	3
Mike Broghammer	0-1	0-0	1-2	1-0-1	0	1	0	0	0	0	5
Carleton Scott	2-3	0-0	3-4	6-5-11	0	7	2	2	1	1	22
Tim Andree	1-1	0-0	0-0	1-1-2	0	2	0	0	0	0	2
Jack Cooley	1-2	0-0	0-2	3-1-4	0	2	0	1	0	0	3
Team				0-2-2							
TOTAL	~		~ ~ ~ ~						~	_	~ ~ ~

27-59 6-17 20-33 20-33-53 12 80 19 12 3 2 200 FG%: 1st Half 11-27, .407; 2nd Half 16-32, .500; Game .458; 3-PT%: 1st Half 3-10, .300; 2nd Half 3-7, .429; Game .353; FT%: 1st Half 8-15, .533; 2nd Half 12-18, .667; Game .606; Deadball: 5.

SCORE BY PERIODS 2 F Kennesaw State 24 38 62 Notre Dame 33 47

OFFICIALS: J.D. Collins, Bob Testa, Michael Berry

TECHNICALS: Kennesaw State - TEAM. Notre Dame - None

ATTENDANCE: 7,015

Notes: Luke Harangody became the fifth player in school history to reach 1,000 rebounds ... Harangody recorded his 52nd career double-double, tying him for third on the all-time career list and the 50th career outing with 20-plus points ... Notre Dame played its second Atlantic Sun Conference opponent and improved to 8-0 all-time versus those teams ... The Irish have scored 80-plus points in the first five games of the season for the first time since 1978-79 ... Notre Dame has made at least five threepointers in 20 consecutive games \dots Carleton Scott matched his career-high with seven points and established a personal best with 11 rebounds.



2009-10 Notre Dame Men's Basketball Notre Dame Combined Team Statistics (as of Nov 24, 2009) All games

RECORD:	OVERALL	HOME	AWAY	NEUTRAL
ALL GAMES	5-0	5-0	0-0	0-0
CONFERENCE	0-0	0-0	0-0	0-0
NON-CONFERENCE	5-0	5-0	0-0	0-0

					Total		3-Poi	nt	F-Throw		Rebounds											
##	Player	gp-gs	min	avg	fg-fga	fg%	3fg-fga	3fg%	ft-fta	ft%	off	def	tot	avg	pf	dq	a	to	blk	stl	pts	avg
44	HARANGODY, Luke	5-5	162	32.4	47-89	.528	5-16	.313	37-41	.902	13	39	52	10.4	8	0	13	12	4	2	136	27.2
21	ABROMAITIS, Tim	5-0	109	21.8	24-36	.667	13-21	.619	6-6	1.000	6	11	17	3.4	10	0	5	5	1	1	67	13.4
23	HANSBROUGH, Ben	5-5	152	30.4	17-29	.586	12-18	.667	13-19	.684	2	11	13	2.6	8	0	24	6	0	4	59	11.8
03	JACKSON, Tory	5-5	169	33.8	17-38	.447	6-15	.400	8-15	.533	6	16	22	4.4	5	0	29	7	2	9	48	9.6
20	PEOPLES, Jonathan	5-5	142	28.4	16-29	.552	7-15	.467	2-6	.333	4	8	12	2.4	5	0	10	11	1	7	41	8.2
01	NASH, Tyrone	5-5	104	20.8	12-21	.571	0-0	.000	12-20	.600	4	11	15	3.0	13	0	7	8	3	5	36	7.2
34	SCOTT, Carleton	5-0	77	15.4	9-18	.500	1-7	.143	3-4	.750	9	13	22	4.4	7	0	5	7	1	5	22	4.4
32	BROOKS, Joey	5-0	22	4.4	4-9	.444	0-2	.000	1-4	.250	4	1	5	1.0	1	0	0	2	0	4	9	1.8
33	BROGHAMMER, Mike	5-0	28	5.6	3-10	.300	0-1	.000	2-4	.500	5	1	6	1.2	3	0	0	0	0	1	8	1.6
45	COOLEY, Jack	5-0	24	4.8	2-9	.222	0-0	.000	0-2	.000	7	3	10	2.0	3	0	1	1	1	1	4	0.8
41	ANDREE, Tim	3-0	6	2.0	1-2	.500	0-0	.000	0-0	.000	1	1	2	0.7	0	0	0	1	0	0	2	0.7
05	KOPKO, Tom	3-0	5	1.7	1-2	.500	0-1	.000	0-0	.000	0	0	0	0.0	0	0	0	1	0	0	2	0.7
	Team										3	13	16					1				
	Total	5	1000		153-292	.524	44-96	.458	84-121	.694	64	128	192	38.4	63	0	94	62	13	39	434	86.8
	Opponents	5	1000		128-290	.441	40-95	.421	37-54	.685	43	96	139	27.8	97	4	70	71	6	32	333	66.6

TEAM STATISTICS	ND	OPP
SCORING	434	333
Points per game	86.8	66.6
Scoring margin	+20.2	-
FIELD GOALS-ATT	153-292	128-290
Field goal pct	.524	.441
3 POINT FG-ATT	44-96	40-95
3-point FG pct	.458	.421
3-pt FG made per game	8.8	8.0
FREE THROWS-ATT	84-121	37-54
Free throw pct	.694	.685
F-Throws made per game	16.8	7.4
REBOUNDS	192	139
Rebounds per game	38.4	27.8
Rebounding margin	+10.6	-
ASSISTS	94	70
Assists per game	18.8	14.0
TURNOVERS	62	71
Turnovers per game	12.4	14.2
Turnover margin	+1.8	-
Assist/turnover ratio	1.5	1.0
STEALS	39	32
Steals per game	7.8	6.4
BLOCKS	13	6
Blocks per game	2.6	1.2
ATTENDANCE	38133	0
Home games-Avg/Game	5-7627	0-0
Neutral site-Avg/Game	-	0-0

Score by Periods	1st	2nd	Totals
Notre Dame	209	225	434
Opponents	152	181	333

Date	Opponent		Score	Att.
11-14-09	NORTH FLORIDA	W	86-65	8048
11-16-09	ST. FRANCIS (PA)	W	95-72	7512
11-19-09	LONG BEACH STATE	W	82-62	7876
11-22-09	LIBERTY	W	91-72	7682
11-24-09	KENNESAW STATE	W	80-62	7015

^{* -} Conference game

2009-10 Notre Dame Men's Basketball Notre Dame Season Box Score (as of Nov 24, 2009) All games

RI	ECORD:		OVERALL HOME AWAY										NE	JTR	AL		_					
Αl	L GAMES				5-0			5-0				0-0					0-0			_		
C	ONFERENCE				0-0			0-0				0-0					0-0					
N	ON-CONFERENCI	E			5-0			5-0				0-0					0-0					
					Total		3-Poi	nt	F-Thro	OW		Rebou	ınds									
##	Player	gp-gs	min	avg	fg-fga	fg%	3fg-fga	3fg%	ft-fta	ft%	off	def	tot	avg	pf	dq	a	to	blk	stl	pts	avg
44	HARANGODY, Luke	5-5	162	32.4	47-89	.528	5-16	.313	37-41	.902	13	39	52	10.4	8	0	13	12	4	2	136	27.2
21	ABROMAITIS, Tim	5-0	109	21.8	24-36	.667	13-21	.619	6-6	1.000	6	11	17	3.4	10	0	5	5	1	1	67	13.4
23	HANSBROUGH, Ben	5-5	152	30.4	17-29	.586	12-18	.667	13-19	.684	2	11	13	2.6	8	0	24	6	0	4	59	11.8
03	JACKSON, Tory	5-5	169	33.8	17-38	.447	6-15	.400	8-15	.533	6	16	22	4.4	5	0	29	7	2	9	48	9.6
20	PEOPLES, Jonathan	5-5	142	28.4	16-29	.552	7-15	.467	2-6	.333	4	8	12	2.4	5	0	10	11	1	7	41	8.2
01	NASH, Tyrone	5-5	104	20.8	12-21	.571	0-0	.000	12-20	.600	4	11	15	3.0	13	0	7	8	3	5	36	7.2
34	SCOTT, Carleton	5-0	77	15.4	9-18	.500	1-7	.143	3-4	.750	9	13	22	4.4	7	0	5	7	1	5	22	4.4
32	BROOKS, Joey	5-0	22	4.4	4-9	.444	0-2	.000	1-4	.250	4	1	5	1.0	1	0	0	2	0	4	9	1.8
33	BROGHAMMER, Mike	5-0	28	5.6	3-10	.300	0-1	.000	2-4	.500	5	1	6	1.2	3	0	0	0	0	1	8	1.6
45	COOLEY, Jack	5-0	24	4.8	2-9	.222	0-0	.000	0-2	.000	7	3	10	2.0	3	0	1	1	1	1	4	0.8
41	ANDREE, Tim	3-0	6	2.0	1-2	.500	0-0	.000	0-0	.000	1	1	2	0.7	0	0	0	1	0	0	2	0.7
05	KOPKO, Tom	3-0	5	1.7	1-2	.500	0-1	.000	0-0	.000	0	0	0	0.0	0	0	0	1	0	0	2	0.7
	Team										3	13	16					1				
	Total	5	1000	_	153-292	.524	44-96	.458	84-121	.694	64	128	192	38.4	63	0	94	62	13	39	434	86.8
	Opponents	5	1000		128-290	.441	40-95	.421	37-54	.685	43	96	139	27.8	97	4	70	71	6	32	333	66.6

Score by Periods	1st	2nd	Totals
Notre Dame	209	225	434
Opponents	152	181	333

2009-10 Notre Dame Men's Basketball Notre Dame Season Schedule/Results & Leaders (as of Nov 24, 2009) All games

RECORD:	OVERALL	HOME	AWAY	NEUTRAL
ALL GAMES	5-0	5-0	0-0	0-0
CONFERENCE	0-0	0-0	0-0	0-0
NON-CONFERENCE	5-0	5-0	0-0	0-0

Date	Opponent		Score	Att.	High Points	High Rebounds
11-14-09	NORTH FLORIDA	W	86-65	8048	(19)HANSBROUGH, Ben	(7)HARANGODY, Luke
					(19)HARANGODY, Luke	
11-16-09	ST. FRANCIS (PA)	W	95-72	7512	(27)HARANGODY, Luke	(9)HARANGODY, Luke
11-19-09	LONG BEACH STATE	W	82-62	7876	(29)HARANGODY, Luke	(12)HARANGODY, Luke
11-22-09	LIBERTY	W	91-72	7682	(32)HARANGODY, Luke	(9)HARANGODY, Luke
11-24-09	KENNESAW STATE	W	80-62	7015	(29)HARANGODY, Luke	(15)HARANGODY, Luke

^{* -} Conference game

Attendance Summary	Games	Attend	Avg/Game
Home	5	38133	7627
Away	0	0	0
Neutral	0	0	0
Total	5	38133	7627

2009-10 Notre Dame Men's Basketball Notre Dame Extended Season Box Score (as of Nov 24, 2009) All games

RECORD:		O۷	'ERA	LL		HOME	Ξ		AWA				NEU		\L										
ALL GAMES			5-0			5-0			0-0)			C)-0											
CONFERENCE			0-0			0-0			0-0)			C)-0											
NON-CONFERENCE			5-0			5-0			0-0)			C)-0											
				Total		3-Poir	nt	F-Thro	F-Throw Rebour			unds													
## Player	gp-gs	min	avg	fg-fga	fg%	3fg-fga	3fg%	ft-fta	ft%	off	def	tot	avg	pf	dq	a	a/g	to	to/g	a/to	blk	blk/g	stl stl/g	pts	avg
44 HARANGODY, Luke	5-5	162	32.4	47-89	.528	5-16	.313	37-41	.902	13	39	52	10.4	8	0	13	2.60	12	2.40	1.08	4	0.80	2 0.40	136	27.2
21 ABROMAITIS, Tim	5-0	109	21.8	24-36	.667	13-21	.619	6-6	1.000	6	11	17	3.4	10	0	5	1.00	5	1.00	1.00	1	0.20	1 0.20	67	13.4
23 HANSBROUGH, Ben	5-5	152	30.4	17-29	.586	12-18	.667	13-19	.684	2	11	13	2.6	8	0	24	4.80	6	1.20	4.00	0	0.00	4 0.80	59	11.8
03 JACKSON, Tory	5-5	169	33.8	17-38	.447	6-15	.400	8-15	.533	6	16	22	4.4	5	0	29	5.80	7	1.40	4.14	2	0.40	9 1.80	48	9.6
20 PEOPLES, Jonathan	5-5	142	28.4	16-29	.552	7-15	.467	2-6	.333	4	8	12	2.4	5	0	10	2.00	11	2.20	0.91	1	0.20	7 1.40	41	8.2
01 NASH, Tyrone	5-5	104	20.8	12-21	.571	0-0	.000	12-20	.600	4	11	15	3.0	13	0	7	1.40	8	1.60	0.88	3	0.60	5 1.00	36	7.2
34 SCOTT, Carleton	5-0	77	15.4	9-18	.500	1-7	.143	3-4	.750	9	13	22	4.4	7	0	5	1.00	7	1.40	0.71	1	0.20	5 1.00	22	4.4
32 BROOKS, Joey	5-0	22	4.4	4-9	.444	0-2	.000	1-4	.250	4	1	5	1.0	1	0	0	0.00	2	0.40	0.00	0	0.00	4 0.80	9	1.8
33 BROGHAMMER, Mike	5-0	28	5.6	3-10	.300	0-1	.000	2-4	.500	5	1	6	1.2	3	0	0	0.00	0	0.00	0.00	0	0.00	1 0.20	8	1.6
45 COOLEY, Jack	5-0	24	4.8	2-9	.222	0-0	.000	0-2	.000	7	3	10	2.0	3	0	1	0.20	1	0.20	1.00	1	0.20	1 0.20	4	0.8
41 ANDREE, Tim	3-0	6	2.0	1-2	.500	0-0	.000	0-0	.000	1	1	2	0.7	0	0	0	0.00	1	0.33	0.00	0	0.00	0 0.00	2	0.7
05 KOPKO, Tom	3-0	5	1.7	1-2	.500	0-1	.000	0-0	.000	0	0	0	0.0	0	0	0	0.00	1	0.33	0.00	0	0.00	0 0.00	2	0.7
Total	5	1000		153-292	.524	44-96	.458	84-121	.694	64	128	192	38.4	63	0	94	18.80	62	12.40	1.52	13	2.60	39 7.80	434	86.8

.685 43 96 139 27.8 97 4 70 14.00 71 14.20 0.99 6 1.20 32 6.40 333 66.6

Score by Periods	1st	2nd	Totals
Notre Dame	209	225	434
Opponents	152	181	333

Opponents.....

1000

128-290 .441 40-95

.421 37-54

2009-10 Notre Dame Men's Basketball Notre Dame Overall Team Statistics (as of Nov 24, 2009) All games

TEAM STATISTICS	ND	OPP
SCORING	434	333
Points per game	86.8	66.6
Scoring margin	+20.2	-
FIELD GOALS-ATT	153-292	128-290
Field goal pct	.524	.441
3 POINT FG-ATT	44-96	40-95
3-point FG pct	.458	.421
3-pt FG made per game	8.8	8.0
FREE THROWS-ATT	84-121	37-54
Free throw pct	.694	.685
F-Throws made per game	16.8	7.4
REBOUNDS	192	139
Rebounds per game	38.4	27.8
Rebounding margin	+10.6	-
ASSISTS	94	70
Assists per game	18.8	14.0
TURNOVERS	62	71
Turnovers per game	12.4	14.2
Turnover margin	+1.8	-
Assist/turnover ratio	1.5	1.0
STEALS	39	32
Steals per game	7.8	6.4
BLOCKS	13	6
Blocks per game	2.6	1.2
WINNING STREAK	5	-
Home win streak	5	-
ATTENDANCE	38133	0
Home games-Avg/Game	5-7627	0-0
Neutral site-Avg/Game	-	0-0

Score by Periods	1st	2nd	Totals
Notre Dame	209	225	434
Opponents	152	181	333

2009-10 Notre Dame Men's Basketball Notre Dame Team Game-by-Game Comparison (as of Nov 24, 2009) All games

Opponent	1st	2nd	Score	Mar	Total FG	FG Pct	3-Pointers	3FG Pct	Free Throws	FT Pct	Rebo	unds	Assist	T/Over	Block	Steal	Fouls
NORTH FLORIDA	47/16	39/49	86-65	+21	28-50/27-55	.560/.491	14-25/7-15	.560/.467	16-19/4-5	.842/.800	29/22	+7	21/16	11/12	4/1	7/6	8/14
ST. FRANCIS (PA)	45/38	50/34	95-72	+23	34-61/26-54	.557/.481	12-23/13-19	.522/.684	15-22/7-10	.682/.700	40/21	+19	20/16	13/16	4/1	8/7	13/24
LONG BEACH STATE	37/35	45/27	82-62	+20	33-57/26-63	.579/.413	6-15/4-15	.400/.267	10-14/6-11	.714/.545	32/33	(1)	19/13	16/17	1/0	8/9	11/15
LIBERTY	47/39	44/33	91-72	+19	31-65/25-51	.477/.490	6-16/7-18	.375/.389	23-33/15-20	.697/.750	38/32	+6	15/12	10/19	1/3	14/4	19/22
KENNESAW STATE	33/24	47/38	80-62	+18	27-59/24-67	.458/.358	6-17/9-28	.353/.321	20-33/5-8	.606/.625	53/31	+22	19/13	12/7	3/1	2/6	12/22

Note: Game totals are displayed in the format TEAM/OPPONENT for each category

2009-10 Notre Dame Men's Basketball Notre Dame Points-Rebounds-Assists (as of Nov 24, 2009) All games

				01	03	05	20	21	23	32
Opponent	Date	Score		NASH,TYRON	JACKSON,TO	KOPKO,TOM	PEOPLES,JO	ABROMAITIS	HANSBROUGH	BROOKS,JOE
NORTH FLORIDA	11-14-09	86-65	W	4-3-1	9-2-7	0-0-0	11-3-3	13-4-0	19-2-4	2-0-0
ST. FRANCIS (PA)	11-16-09	95-72	W	11-3-0	9-7-9	DNP	4-1-0	17-5-2	18-4-7	2-0-0
LONG BEACH STATE	11-19-09	82-62	W	6-3-2	13-4-4	DNP	10-4-3	11-4-1	11-3-7	0-0-0
LIBERTY	11-22-09	91-72	W	12-2-1	9-4-4	2-0-0	8-1-3	12-2-2	6-2-2	4-4-0
KENNESAW STATE	11-24-09	80-62	W	3-4-3	8-5-5	0-0-0	8-3-1	14-2-0	5-2-4	1-1-0
				33	34	41	44	45		
Opponent	Date	Score		BROGHAMME	SCOTT,CARL	ANDREE,TIM	HARANGODY,	COOLEY,JAC	_	
NORTH FLORIDA	11-14-09	86-65	W	5-2-0	4-1-1	0-0-0	19-7-4	0-2-1		
ST. FRANCIS (PA)	11-16-09	95-72	W	2-0-0	5-4-0	DNP	27-9-2	0-1-0		
LONG BEACH STATE	11-19-09	82-62	W	0-0-0	2-0-0	DNP	29-12-2	0-0-0		
LIBERTY	11-22-09	91-72	W	0-3-0	4-6-2	0-0-0	32-9-1	2-3-0		
KENNESAW STATE	11-24-09	80-62	W	1-1-0	7-11-2	2-2-0	29-15-4	2-4-0		

2009-10 Notre Dame Men's Basketball Notre Dame Team High/Low Analysis (as of Nov 24, 2009) All games

Notre Dame - TEAM GAME HIGHS

POINTS	95		ST. FRANCIS (PA) (11-16-09)
	91		LIBERTY (11-22-09)
	86		NORTH FLORIDA (11-14-09)
	82		LONG BEACH STATE (11-19-09)
	80		KENNESAW STATE (11-24-09)
FIELD GOALS MADE	34		ST. FRANCIS (PA) (11-16-09)
	33		LONG BEACH STATE (11-19-09)
FIELD GOAL ATTEMPTS	65		LIBERTY (11-22-09)
	61		ST. FRANCIS (PA) (11-16-09)
FIELD GOAL PERCENTAGE	.579	(33-57)	LONG BEACH STATE (11-19-09)
	.560	(28-50)	NORTH FLORIDA (11-14-09)
3 PT FIELD GOALS MADE	14		NORTH FLORIDA (11-14-09)
	12		ST. FRANCIS (PA) (11-16-09)
3 PT FG ATTEMPTS	25		NORTH FLORIDA (11-14-09)
	23		ST. FRANCIS (PA) (11-16-09)
3 PT FG PERCENTAGE	.560	(14-25)	NORTH FLORIDA (11-14-09)
	.522	(12-23)	ST. FRANCIS (PA) (11-16-09)
FREE THROWS MADE	23		LIBERTY (11-22-09)
	20		KENNESAW STATE (11-24-09)
FREE THROW ATTEMPTS	33		KENNESAW STATE (11-24-09)
	33		LIBERTY (11-22-09)
FREE THROW PERCENTAGE	.842	(16-19)	NORTH FLORIDA (11-14-09)
	.714	(10-14)	LONG BEACH STATE (11-19-09)
REBOUNDS	53		KENNESAW STATE (11-24-09)
	40		ST. FRANCIS (PA) (11-16-09)
ASSISTS	21		NORTH FLORIDA (11-14-09)
	20		ST. FRANCIS (PA) (11-16-09)
STEALS	14		LIBERTY (11-22-09)
	8		LONG BEACH STATE (11-19-09)
	8		ST. FRANCIS (PA) (11-16-09)
BLOCKED SHOTS	4		ST. FRANCIS (PA) (11-16-09)
	4		NORTH FLORIDA (11-14-09)
TURNOVERS	16		LONG BEACH STATE (11-19-09)
	13		ST. FRANCIS (PA) (11-16-09)
FOULS	19		LIBERTY (11-22-09)
	13		ST. FRANCIS (PA) (11-16-09)

2009-10 Notre Dame Men's Basketball Notre Dame High/Low Analysis (as of Nov 24, 2009) All games

Opponent - GAME HIGHS

65 NORTH FLORIDA (11-14-09) 62 KENNESAW STATE (11-24-09) 62 LONG BEACH STATE (11-19-09) FIELD GOALS MADE 27 NORTH FLORIDA (11-14-09) 26 LONG BEACH STATE (11-19-09) 27 NORTH FLORIDA (11-14-09) 28 ST. FRANCIS (PA) (11-16-09) FIELD GOAL ATTEMPTS 29 LONG BEACH STATE (11-24-09) FIELD GOAL ATTEMPTS 61 KENNESAW STATE (11-24-09) FIELD GOAL PERCENTAGE 491 (27-55) NORTH FLORIDA (11-14-09) FIELD GOALS MADE 13 ST. FRANCIS (PA) (11-16-09) 3 PT FIELD GOALS MADE 13 ST. FRANCIS (PA) (11-16-09) 3 PT FG ATTEMPTS 28 KENNESAW STATE (11-24-09) 3 PT FG ATTEMPTS 28 KENNESAW STATE (11-24-09) 3 PT FG PERCENTAGE 684 (13-19) ST. FRANCIS (PA) (11-16-09) 3 PT FG PERCENTAGE 684 (13-19) ST. FRANCIS (PA) (11-16-09) FREE THROWS MADE 15 LIBERTY (11-22-09) FREE THROW ATTEMPTS 20 LIBERTY (11-22-09) FREE THROW PERCENTAGE 800 (4-5) NORTH FLORIDA (11-14-09) FREE THROW PERCENTAGE 800 (4-5) NORTH FLORIDA (11-14-09) FREE THROW PERCENTAGE 801 (4-5) NORTH FLORIDA (11-14-09) FREE THROW PERCENTAGE 802 (1-5-20) LIBERTY (11-22-09) ASSISTS 16 ST. FRANCIS (PA) (11-16-09) ASSISTS 16 ST. FRANCIS (PA) (11-16-09) TEALS 9 LONG BEACH STATE (11-19-09) ST. FRANCIS (PA) (11-16-09) TO ST. FRANCIS (PA) (11-16-09)	POINTS	72		LIBERTY (11-22-09)
62 KENNESAW STATE (11-24-09)		72		ST. FRANCIS (PA) (11-16-09)
FIELD GOALS MADE		65		NORTH FLORIDA (11-14-09)
FIELD GOALS MADE 26		62		KENNESAW STATE (11-24-09)
26 LONG BEACH STATE (11-19-09) 26 ST. FRANCIS (PA) (11-16-09) FIELD GOAL ATTEMPTS 67 KENNESAW STATE (11-24-09) 63 LONG BEACH STATE (11-19-09) FIELD GOAL PERCENTAGE .491 (27-55) NORTH FLORIDA (11-14-09) 3 PT FIELD GOALS MADE 13 ST. FRANCIS (PA) (11-16-09) 3 PT FIELD GOALS MADE 9 KENNESAW STATE (11-24-09) 3 PT FG ATTEMPTS 28 KENNESAW STATE (11-24-09) 3 PT FG ATTEMPTS 19 ST. FRANCIS (PA) (11-16-09) 3 PT FG PERCENTAGE .684 (13-19) ST. FRANCIS (PA) (11-16-09) 467 (7-15) NORTH FLORIDA (11-14-09) FREE THROWS MADE 15 LIBERTY (11-22-09) FREE THROW ATTEMPTS 20 LIBERTY (11-22-09) FREE THROW PERCENTAGE .800 (4-5) NORTH FLORIDA (11-14-09) FREE THROW PERCENTAGE .800 (4-5) NORTH FLORIDA (11-14-09) FREE THROW PERCENTAGE .800 (4-5) NORTH FLORIDA (11-14-09) ST. FRANCIS (PA) (11-16-09) ASSISTS 16 ST. FRANCIS (PA) (11-16-09) STEALS 9 LONG BEACH STATE (11-19-09) STEALS 9 LONG BEACH STATE (11-19-09) STEALS 9 LONG BEACH STATE (11-19-09) BLOCKED SHOTS 3 LIBERTY (11-22-09) ASSISTS 16 NORTH FLORIDA (11-14-09) STEALS 9 LONG BEACH STATE (11-19-09) STEALS 9 LONG BEACH STATE (11-19-09) STEALS 10 NORTH FLORIDA (11-14-09) STEALS 11 KENNESAW STATE (11-24-09) ST. FRANCIS (PA) (11-16-09)		62		LONG BEACH STATE (11-19-09)
FIELD GOAL ATTEMPTS 67 KENNESAW STATE (11-24-09) 63 LONG BEACH STATE (11-19-09) FIELD GOAL PERCENTAGE 491 (27-55) NORTH FLORIDA (11-14-09) FIELD GOALS MADE 13 ST. FRANCIS (PA) (11-16-09) 3 PT FIELD GOALS MADE 13 ST. FRANCIS (PA) (11-16-09) 9 KENNESAW STATE (11-24-09) 3 PT FG ATTEMPTS 28 KENNESAW STATE (11-24-09) 3 PT FG PERCENTAGE 684 (13-19) ST. FRANCIS (PA) (11-16-09) 467 (7-15) NORTH FLORIDA (11-14-09) FREE THROWS MADE 15 LIBERTY (11-22-09) FREE THROW ATTEMPTS 20 LIBERTY (11-22-09) FREE THROW ATTEMPTS 20 LIBERTY (11-22-09) FREE THROW PERCENTAGE 800 (4-5) NORTH FLORIDA (11-14-09) FREE THROW PERCENTAGE 800 (4-5) NORTH FLORIDA (11-14-09) FREE THROW PERCENTAGE 800 (5-20) LIBERTY (11-22-09) REBOUNDS 33 LONG BEACH STATE (11-19-09) REBOUNDS 35 LONG BEACH STATE (11-19-09) ASSISTS 16 ST. FRANCIS (PA) (11-16-09) STEALS 9 LONG BEACH STATE (11-19-09) STEALS 9 LONG BEACH STATE (11-19-09) BLOCKED SHOTS 3 LIBERTY (11-22-09) 1 KENNESAW STATE (11-22-09) 1 KENNESAW STATE (11-22-09) 1 KENNESAW STATE (11-14-09) TURNOVERS 19 LIBERTY (11-22-09) 1 NORTH FLORIDA (11-14-09) TURNOVERS 19 LIBERTY (11-22-09)	FIELD GOALS MADE	27		NORTH FLORIDA (11-14-09)
FIELD GOAL ATTEMPTS 67 KENNESAW STATE (11-24-09) 63 LONG BEACH STATE (11-19-09) FIELD GOAL PERCENTAGE .491 (27-55) NORTH FLORIDA (11-14-09) .490 (25-51) LIBERTY (11-22-09) 3 PT FIELD GOALS MADE 13 ST. FRANCIS (PA) (11-16-09) 9 KENNESAW STATE (11-24-09) 3 PT FG ATTEMPTS 28 KENNESAW STATE (11-24-09) 3 PT FG PERCENTAGE .684 (13-19) ST. FRANCIS (PA) (11-16-09) 467 (7-15) NORTH FLORIDA (11-14-09) FREE THROWS MADE 15 LIBERTY (11-22-09) FREE THROW ATTEMPTS 20 LIBERTY (11-22-09) FREE THROW PERCENTAGE .800 (4-5) NORTH FLORIDA (11-14-09) FREE THROW PERCENTAGE .800 (4-5) NORTH FLORIDA (11-14-09) FREE THROW DERCENTAGE .801 LIBERTY (11-22-09) REBOUNDS 33 LONG BEACH STATE (11-19-09) REBOUNDS 33 LONG BEACH STATE (11-19-09) ASSISTS 16 ST. FRANCIS (PA) (11-16-09) BLOCKED SHOTS 16 NORTH FLORIDA (11-14-09) STEALS 9 LONG BEACH STATE (11-19-09) BLOCKED SHOTS 3 LIBERTY (11-22-09) A ST. FRANCIS (PA) (11-16-09) BLOCKED SHOTS 3 LIBERTY (11-22-09) A KENNESAW STATE (11-19-09) TURNOVERS 19 LIBERTY (11-22-09) TURNOVERS 19 LIBERTY (11-22-09) TURNOVERS 19 LIBERTY (11-22-09)		26		LONG BEACH STATE (11-19-09)
FIELD GOAL ATTEMPTS 63 63 LONG BEACH STATE (11-24-09) LONG BEACH STATE (11-19-09) FIELD GOAL PERCENTAGE 490 (25-51) LIBERTY (11-22-09) 3 PT FIELD GOALS MADE 3 ST. FRANCIS (PA) (11-16-09) KENNESAW STATE (11-24-09) 3 PT FG ATTEMPTS 28 KENNESAW STATE (11-24-09) 3 PT FG PERCENTAGE 684 (13-19) 3 PT FG PERCENTAGE 684 (13-19) 3 PT FG PERCENTAGE 7 ST. FRANCIS (PA) (11-16-09) FREE THROWS MADE 15 LIBERTY (11-22-09) FREE THROW ATTEMPTS 20 LIBERTY (11-22-09) LIBERTY (11-22-09) FREE THROW PERCENTAGE 800 (4-5) NORTH FLORIDA (11-14-09) FREE THROW PERCENTAGE 10 ST. FRANCIS (PA) (11-16-09) FREE THROW PERCENTAGE 11 LONG BEACH STATE (11-19-09) REBOUNDS 32 LIBERTY (11-22-09) LIBERTY (11-22-09) ASSISTS 16 ST. FRANCIS (PA) (11-16-09) STEALS 9 LONG BEACH STATE (11-19-09) STEALS 9 LONG BEACH STATE (11-19-09) STEALS 9 LONG BEACH STATE (11-19-09) STEALS 10 NORTH FLORIDA (11-14-09) STEALS 11 KENNESAW STATE (11-19-09) TURNOVERS 12 LIBERTY (11-22-09) LIBERTY (11-22-09) LIBERTY (11-22-09) LONG BEACH STATE (11-19-09) STEALS 10 LONG BEACH STATE (11-19-09) STEALS 11 KENNESAW STATE (11-14-09) LIBERTY (11-22-09) LIBERTY (11-22-09) LIBERTY (11-22-09) LIBERTY (11-22-09) LONG BEACH STATE (11-19-09) LONG BEACH STATE (11-19-09) LIBERTY (11-22-09)		26		ST. FRANCIS (PA) (11-16-09)
FIELD GOAL PERCENTAGE	FIELD GOAL ATTEMPTS	67		
A90		63		LONG BEACH STATE (11-19-09)
3 PT FIELD GOALS MADE 9 KENNESAW STATE (11-24-09) 3 PT FG ATTEMPTS 28 KENNESAW STATE (11-24-09) 3 PT FG PERCENTAGE 684 (13-19) ST. FRANCIS (PA) (11-16-09) 467 (7-15) NORTH FLORIDA (11-14-09) FREE THROWS MADE 15 LIBERTY (11-22-09) FREE THROW ATTEMPTS 20 LIBERTY (11-22-09) FREE THROW PERCENTAGE 800 (4-5) NORTH FLORIDA (11-14-09) FREE THROW PERCENTAGE 800 (4-5) NORTH FLORIDA (11-14-09) FREE THROW PERCENTAGE 801 (15-20) LIBERTY (11-22-09) REBOUNDS 32 LIBERTY (11-22-09) ASSISTS 16 ST. FRANCIS (PA) (11-16-09) NORTH FLORIDA (11-14-09) STEALS 9 LONG BEACH STATE (11-19-09) STEALS 9 LONG BEACH STATE (11-19-09) BLOCKED SHOTS 3 LIBERTY (11-22-09) 1 KENNESAW STATE (11-19-09) 1 ST. FRANCIS (PA) (11-16-09) 1 ST. FRANCIS (PA) (11-14-09) 1 URNOVERS 19 LIBERTY (11-22-09) 1 LIBERTY (11-22-09)	FIELD GOAL PERCENTAGE	.491	(27-55)	NORTH FLORIDA (11-14-09)
3 PT FIELD GOALS MADE 9 KENNESAW STATE (11-24-09) 3 PT FG ATTEMPTS 28 KENNESAW STATE (11-24-09) 3 PT FG PERCENTAGE 684 (13-19) ST. FRANCIS (PA) (11-16-09) 467 (7-15) NORTH FLORIDA (11-14-09) FREE THROWS MADE 15 LIBERTY (11-22-09) FREE THROW ATTEMPTS 20 LIBERTY (11-22-09) FREE THROW PERCENTAGE 800 (4-5) NORTH FLORIDA (11-14-09) FREE THROW PERCENTAGE 800 (4-5) NORTH FLORIDA (11-14-09) FREE THROW PERCENTAGE 801 (15-20) LIBERTY (11-22-09) REBOUNDS 32 LIBERTY (11-22-09) ASSISTS 16 ST. FRANCIS (PA) (11-16-09) NORTH FLORIDA (11-14-09) STEALS 9 LONG BEACH STATE (11-19-09) STEALS 9 LONG BEACH STATE (11-19-09) BLOCKED SHOTS 3 LIBERTY (11-22-09) 1 KENNESAW STATE (11-19-09) 1 ST. FRANCIS (PA) (11-16-09) 1 ST. FRANCIS (PA) (11-14-09) 1 URNOVERS 19 LIBERTY (11-22-09) 1 LIBERTY (11-22-09)		.490	(25-51)	LIBERTY (11-22-09)
3 PT FG ATTEMPTS 19 ST. FRANCIS (PA) (11-16-09) 3 PT FG PERCENTAGE .684 (13-19) ST. FRANCIS (PA) (11-16-09) .467 (7-15) NORTH FLORIDA (11-14-09) FREE THROWS MADE 15 LIBERTY (11-22-09) FREE THROW ATTEMPTS 20 LIBERTY (11-22-09) 11 LONG BEACH STATE (11-19-09) FREE THROW PERCENTAGE .800 (4-5) NORTH FLORIDA (11-14-09) .750 (15-20) LIBERTY (11-22-09) REBOUNDS 32 LIBERTY (11-22-09) ASSISTS 16 ST. FRANCIS (PA) (11-16-09) STEALS 9 LONG BEACH STATE (11-19-09) ST. FRANCIS (PA) (11-16-09) BLOCKED SHOTS 1 KENNESAW STATE (11-24-09) 1 ST. FRANCIS (PA) (11-16-09) 1 NORTH FLORIDA (11-14-09) TURNOVERS 19 LIBERTY (11-22-09) LIBERTY (11-22-09) 1 UBERTY (11-22-09) 1 NORTH FLORIDA (11-14-09)	3 PT FIELD GOALS MADE	13	,	
19 ST. FRANCIS (PA) (11-16-09) 3 PT FG PERCENTAGE .684 (13-19) ST. FRANCIS (PA) (11-16-09) .467 (7-15) NORTH FLORIDA (11-14-09) FREE THROWS MADE 15 LIBERTY (11-22-09) FREE THROW ATTEMPTS 20 LIBERTY (11-22-09) FREE THROW PERCENTAGE .800 (4-5) NORTH FLORIDA (11-14-09) FREE THROW PERCENTAGE .800 (4-5) NORTH FLORIDA (11-14-09) .750 (15-20) LIBERTY (11-22-09) REBOUNDS 33 LONG BEACH STATE (11-19-09) ASSISTS 16 ST. FRANCIS (PA) (11-16-09) STEALS 9 LONG BEACH STATE (11-19-09) STEALS 9 LONG BEACH STATE (11-19-09) STEALS 9 LONG BEACH STATE (11-19-09) BLOCKED SHOTS 3 LIBERTY (11-22-09) BLOCKED SHOTS 1 KENNESAW STATE (11-24-09) TURNOVERS 19 LIBERTY (11-22-09) TURNOVERS 19 LIBERTY (11-22-09) TURNOVERS 19 LIBERTY (11-22-09) TURNOVERS 19 LIBERTY (11-22-09)		9		KENNESAW STATE (11-24-09)
3 PT FG PERCENTAGE	3 PT FG ATTEMPTS	28		KENNESAW STATE (11-24-09)
3 PT FG PERCENTAGE		19		ST. FRANCIS (PA) (11-16-09)
FREE THROWS MADE 7 ST. FRANCIS (PA) (11-16-09) FREE THROW ATTEMPTS 20 LIBERTY (11-22-09) 11 LONG BEACH STATE (11-19-09) FREE THROW PERCENTAGE 800 (4-5) NORTH FLORIDA (11-14-09) .750 (15-20) LIBERTY (11-22-09) REBOUNDS 33 LONG BEACH STATE (11-19-09) ASSISTS 16 ST. FRANCIS (PA) (11-16-09) STEALS 9 LONG BEACH STATE (11-19-09) STEALS 9 LONG BEACH STATE (11-19-09) STEALS 9 LONG BEACH STATE (11-19-09) ST. FRANCIS (PA) (11-16-09) BLOCKED SHOTS 1 KENNESAW STATE (11-24-09) 1 ST. FRANCIS (PA) (11-16-09) 1 NORTH FLORIDA (11-14-09) TURNOVERS 19 LIBERTY (11-22-09) TURNOVERS 19 LIBERTY (11-22-09) TURNOVERS 10 LONG BEACH STATE (11-19-09)	3 PT FG PERCENTAGE	.684	(13-19)	
7 ST. FRANCIS (PA) (11-16-09) FREE THROW ATTEMPTS 20 LIBERTY (11-22-09) 11 LONG BEACH STATE (11-19-09) FREE THROW PERCENTAGE .800 (4-5) NORTH FLORIDA (11-14-09) .750 (15-20) LIBERTY (11-22-09) REBOUNDS 33 LONG BEACH STATE (11-19-09) 32 LIBERTY (11-22-09) ASSISTS 16 ST. FRANCIS (PA) (11-16-09) 16 NORTH FLORIDA (11-14-09) STEALS 9 LONG BEACH STATE (11-19-09) STEALS 9 LONG BEACH STATE (11-19-09) BLOCKED SHOTS 3 LIBERTY (11-22-09) 1 KENNESAW STATE (11-24-09) 1 ST. FRANCIS (PA) (11-16-09) 1 NORTH FLORIDA (11-14-09) TURNOVERS 19 LIBERTY (11-22-09) 1 LIBERTY (11-22-09) 1 NORTH FLORIDA (11-14-09) TURNOVERS 19 LIBERTY (11-22-09)		.467	(7-15)	NORTH FLORIDA (11-14-09)
FREE THROW ATTEMPTS 20 LIBERTY (11-22-09) 11 LONG BEACH STATE (11-19-09) FREE THROW PERCENTAGE 800 (4-5) NORTH FLORIDA (11-14-09) .750 (15-20) LIBERTY (11-22-09) REBOUNDS 33 LONG BEACH STATE (11-19-09) 4 SSISTS 16 ST. FRANCIS (PA) (11-16-09) NORTH FLORIDA (11-14-09) STEALS 9 LONG BEACH STATE (11-19-09) STEALS 9 LONG BEACH STATE (11-19-09) BLOCKED SHOTS 3 LIBERTY (11-22-09) 1 KENNESAW STATE (11-24-09) 1 ST. FRANCIS (PA) (11-16-09) 1 NORTH FLORIDA (11-16-09) 1 NORTH FLORIDA (11-14-09) TURNOVERS 19 LIBERTY (11-22-09) 1 LONG BEACH STATE (11-19-09)	FREE THROWS MADE	15	, ,	LIBERTY (11-22-09)
11 LONG BEACH STATE (11-19-09) FREE THROW PERCENTAGE		7		ST. FRANCIS (PA) (11-16-09)
FREE THROW PERCENTAGE	FREE THROW ATTEMPTS	20		LIBERTY (11-22-09)
1		11		LONG BEACH STATE (11-19-09)
REBOUNDS 33 LONG BEACH STATE (11-19-09) 32 LIBERTY (11-22-09) ASSISTS 16 ST. FRANCIS (PA) (11-16-09) STEALS 9 LONG BEACH STATE (11-19-09) ST. FRANCIS (PA) (11-16-09) T BLOCKED SHOTS 3 LIBERTY (11-22-09) 1 KENNESAW STATE (11-24-09) 1 ST. FRANCIS (PA) (11-16-09) 1 NORTH FLORIDA (11-14-09) TURNOVERS 19 LIBERTY (11-22-09) 17 LONG BEACH STATE (11-19-09)	FREE THROW PERCENTAGE	.800	(4-5)	NORTH FLORIDA (11-14-09)
32 LIBERTY (11-22-09) ASSISTS 16 ST. FRANCIS (PA) (11-16-09) 16 NORTH FLORIDA (11-14-09) STEALS 9 LONG BEACH STATE (11-19-09) TORNOVERS 1 KINDESAW STATE (11-24-09) 1 ST. FRANCIS (PA) (11-16-09) 1 ST. FRANCIS (PA) (11-16-09) 1 NORTH FLORIDA (11-14-09) 1 URNOVERS 19 LIBERTY (11-22-09) 1 LONG BEACH STATE (11-19-09)		.750	(15-20)	LIBERTY (11-22-09)
ASSISTS 16 ST. FRANCIS (PA) (11-16-09) 16 NORTH FLORIDA (11-14-09) STEALS 9 LONG BEACH STATE (11-19-09) 7 ST. FRANCIS (PA) (11-16-09) BLOCKED SHOTS 3 LIBERTY (11-22-09) 1 KENNESAW STATE (11-24-09) 1 ST. FRANCIS (PA) (11-16-09) 1 NORTH FLORIDA (11-14-09) TURNOVERS 19 LIBERTY (11-22-09) LONG BEACH STATE (11-19-09)	REBOUNDS	33		LONG BEACH STATE (11-19-09)
16 NORTH FLORIDA (11-14-09) STEALS 9 LONG BEACH STATE (11-19-09) 7 ST. FRANCIS (PA) (11-16-09) BLOCKED SHOTS 3 LIBERTY (11-22-09) 1 KENNESAW STATE (11-24-09) 1 ST. FRANCIS (PA) (11-16-09) 1 NORTH FLORIDA (11-14-09) TURNOVERS 19 LIBERTY (11-22-09) 1 LONG BEACH STATE (11-19-09)		32		LIBERTY (11-22-09)
STEALS 9 LONG BEACH STATE (11-19-09) 7 ST. FRANCIS (PA) (11-16-09) BLOCKED SHOTS 3 LIBERTY (11-22-09) 1 KENNESAW STATE (11-24-09) 1 ST. FRANCIS (PA) (11-16-09) 1 NORTH FLORIDA (11-14-09) TURNOVERS 19 LIBERTY (11-22-09) 17 LONG BEACH STATE (11-19-09)	ASSISTS	16		ST. FRANCIS (PA) (11-16-09)
7 ST. FRANCIS (PA) (11-16-09) BLOCKED SHOTS 3 LIBERTY (11-22-09) 1 KENNESAW STATE (11-24-09) 1 ST. FRANCIS (PA) (11-16-09) 1 NORTH FLORIDA (11-14-09) TURNOVERS 19 LIBERTY (11-22-09) 1 LONG BEACH STATE (11-19-09)		16		NORTH FLORIDA (11-14-09)
BLOCKED SHOTS 3 LIBERTY (11-22-09) 1 KENNESAW STATE (11-24-09) 1 ST. FRANCIS (PA) (11-16-09) 1 NORTH FLORIDA (11-14-09) TURNOVERS 19 LIBERTY (11-22-09) 17 LONG BEACH STATE (11-19-09)	STEALS	9		LONG BEACH STATE (11-19-09)
1 KENNESAW STATÉ (11-24-09) 1 ST. FRANCIS (PA) (11-16-09) 1 NORTH FLORIDA (11-14-09) TURNOVERS 19 LIBERTY (11-22-09) 17 LONG BEACH STATE (11-19-09)		7		ST. FRANCIS (PA) (11-16-09)
1 ST. FRANCIS (PA) (11-16-09) 1 NORTH FLORIDA (11-14-09) TURNOVERS 19 LIBERTY (11-22-09) 17 LONG BEACH STATE (11-19-09)	BLOCKED SHOTS	3		LIBERTY (11-22-09)
1 NORTH FLORIDA (11-14-09) TURNOVERS 19 LIBERTY (11-22-09) 17 LONG BEACH STATE (11-19-09)		1		KENNESAW STATE (11-24-09)
TURNOVERS 19 LIBERTY (11-22-09) 17 LONG BEACH STATE (11-19-09)		1		ST. FRANCIS (PA) (11-16-09)
17 LONG BEACH STATE (11-19-09)		1		NORTH FLORIDA (11-14-09)
,	TURNOVERS	19		LIBERTY (11-22-09)
FOULS 24 ST. FRANCIS (PA) (11-16-09)		17		LONG BEACH STATE (11-19-09)
	FOULS	24		ST. FRANCIS (PA) (11-16-09)
22 KENNESAW STATE (11-24-09)		22		KENNESAW STATE (11-24-09)
22 LIBERTY (11-22-09)		22		LIBERTY (11-22-09)

2009-10 Notre Dame Men's Basketball Notre Dame High/Low Analysis (as of Nov 24, 2009) All games

Notre Dame - GAME LOWS

POINTS	80		KENNESAW STATE (11-24-09)
	82		LONG BEACH STATE (11-19-09)
	86		NORTH FLORIDA (11-14-09)
	91		LIBERTY (11-22-09)
	95		ST. FRANCIS (PA) (11-16-09)
FIELD GOALS MADE	27		KENNESAW STATE (11-24-09)
	28		NORTH FLORIDA (11-14-09)
FIELD GOAL ATTEMPTS	50		NORTH FLORIDA (11-14-09)
	57		LONG BEACH STATE (11-19-09)
FIELD GOAL PERCENTAGE	.458	(27-59)	KENNESAW STATE (11-24-09)
	.477	(31-65)	LIBERTY (11-22-09)
3 PT FIELD GOALS MADE	6	,	LONG BEACH STATE (11-19-09)
	6		LIBERTY (11-22-09)
	6		KENNESAW STATE (11-24-09)
3 PT FG ATTEMPTS	15		LONG BEACH STATE (11-19-09)
	16		LIBERTY (11-22-09)
3 PT FG PERCENTAGE	.353	(6-17)	KENNESAW STATE (11-24-09)
	.375	(6-16)	LIBERTY (11-22-09)
FREE THROWS MADE	10		LONG BEACH STATE (11-19-09)
	15		ST. FRANCIS (PA) (11-16-09)
FREE THROW ATTEMPTS	14		LONG BEACH STATE (11-19-09)
	19		NORTH FLORIDA (11-14-09)
FREE THROW PERCENTAGE	.606	(20-33)	KENNESAW STATE (11-24-09)
	.682	(15-22)	ST. FRANCIS (PA) (11-16-09)
REBOUNDS	29		NORTH FLORIDA (11-14-09)
	32		LONG BEACH STATE (11-19-09)
ASSISTS	15		LIBERTY (11-22-09)
	19		LONG BEACH STATE (11-19-09)
	19		KENNESAW STATE (11-24-09)
STEALS	2		KENNESAW STATE (11-24-09)
	7		NORTH FLORIDA (11-14-09)
BLOCKED SHOTS	1		LONG BEACH STATE (11-19-09)
	1		LIBERTY (11-22-09)
TURNOVERS	10		LIBERTY (11-22-09)
	11		NORTH FLORIDA (11-14-09)
FOULS	8		NORTH FLORIDA (11-14-09)
	11		LONG BEACH STATE (11-19-09)

2009-10 Notre Dame Men's Basketball Notre Dame High/Low Analysis (as of Nov 24, 2009) All games

Opponent - GAME LOWS

POINTS	62		LONG BEACH STATE (11-19-09)
	62		KENNESAW STATE (11-24-09)
	65		NORTH FLORIDA (11-14-09)
	72		ST. FRANCIS (PA) (11-16-09)
	72		LIBERTY (11-22-09)
FIELD GOALS MADE	24		KENNESÁW STATÉ (11-24-09)
	25		LIBERTY (11-22-09)
FIELD GOAL ATTEMPTS	51		LIBERTY (11-22-09)
	54		ST. FRANCIS (PA) (11-16-09)
FIELD GOAL PERCENTAGE	.358	(24-67)	KENNESAW STATE (11-24-09)
	.413	(26-63)	LONG BEACH STATE (11-19-09)
3 PT FIELD GOALS MADE	4		LONG BEACH STATE (11-19-09)
	7		NORTH FLORIDA (11-14-09)
	7		LIBERTY (11-22-09)
3 PT FG ATTEMPTS	15		NORTH FLORIDA (11-14-09)
	15		LONG BEACH STATE (11-19-09)
3 PT FG PERCENTAGE	.267	(4-15)	LONG BEACH STATE (11-19-09)
	.321	(9-28)	KENNESAW STATE (11-24-09)
FREE THROWS MADE	4		NORTH FLORIDA (11-14-09)
	5		KENNESAW STATE (11-24-09)
FREE THROW ATTEMPTS	5		NORTH FLORIDA (11-14-09)
	8		KENNESAW STATE (11-24-09)
FREE THROW PERCENTAGE	.545	(6-11)	LONG BEACH STATE (11-19-09)
	.625	(5-8)	KENNESAW STATE (11-24-09)
REBOUNDS	21		ST. FRANCIS (PA) (11-16-09)
	22		NORTH FLORIDA (11-14-09)
ASSISTS	12		LIBERTY (11-22-09)
	13		LONG BEACH STATE (11-19-09)
	13		KENNESAW STATE (11-24-09)
STEALS	4		LIBERTY (11-22-09)
	6		NORTH FLORIDA (11-14-09)
	6		KENNESAW STATE (11-24-09)
BLOCKED SHOTS	0		LONG BEACH STATE (11-19-09)
	1		NORTH FLORIDA (11-14-09)
	1		ST. FRANCIS (PA) (11-16-09)
	1		KENNESAW STATE (11-24-09)
TURNOVERS	7		KENNESAW STATE (11-24-09)
	12		NORTH FLORIDA (11-14-09)
FOULS	14		NORTH FLORIDA (11-14-09)
	15		LONG BEACH STATE (11-19-09)

2009-10 Notre Dame Men's Basketball Notre Dame Player High/Low Analysis (as of Nov 24, 2009) All games

Notre Dame - INDIVIDUAL GAME HIGHS

Points	32		HARANGODY, Luke vs Liberty (11-22-09)
1 Onto	29		HARANGODY, Luke vs Kennesaw State (11-24-09)
	29		HARANGODY, Luke vs Long Beach State (11-19-09)
	27		HARANGODY, Luke vs St. Francis (PA) (11-16-09)
	19		HANSBROUGH, Ben vs North Florida (11-14-09)
	19		HARANGODY, Luke vs North Florida (11-14-09)
Field Goals Made	13		HARANGODY, Luke vs Long Beach State (11-19-09)
Tield Goals Made	11		HARANGODY, Luke vs Kennesaw State (11-13-09)
Field Goal Att.	23		HARANGODY, Luke vs Long Beach State (11-19-09)
ricia Goarria.	22		HARANGODY, Luke vs Kennesaw State (11-24-09)
FG Pct (min 5 made)	.833	(5-6)	HANSBROUGH, Ben vs Long Beach State (11-19-09)
1 G 1 ct (min 5 made)	.833	(5-6)	NASH, Tyrone vs St. Francis (PA) (11-16-09)
	.833	(5-6)	HANSBROUGH, Ben vs North Florida (11-14-09)
	.833	(5-6)	ABROMAITIS, Tim vs North Florida (11-14-09)
3-Point FG Made	.005	(3-0)	HANSBROUGH, Ben vs North Florida (11-14-09)
3-1 Ollit i G iviade	4		HANSBROUGH, Ben vs St. Francis (PA) (11-16-09)
3-Point FG Att.	6		HANSBROUGH, Ben vs St. Francis (PA) (11-16-09)
5-1 OIIIL'I O Att.	6		HARANGODY, Luke vs St. Francis (PA) (11-16-09)
	6		ABROMAITIS, Tim vs St. Francis (PA) (11-16-09)
3-Pt FG Pct (min 2 made)	1.000	(5-5)	HANSBROUGH, Ben vs North Florida (11-14-09)
3-1 (1 G 1 ct (IIIII 2 IIIade)	1.000	(3-3)	ABROMAITIS, Tim vs Long Beach State (11-19-09)
	1.000	(2-2)	HARANGODY, Luke vs Liberty (11-22-09)
Free Throws Made	1.000	(2-2)	HARANGODY, Luke vs Liberty (11-22-09)
Tiee Tillows Made	9		HARANGODY, Luke vs Liberty (11-22-03) HARANGODY, Luke vs North Florida (11-14-09)
Free Throw Att.	11		HARANGODY, Luke vs St. Francis (PA) (11-16-09)
Free Tillow Att.	10		
FT Pct (min 3 made)	1.000	(10-10)	HARANGODY, Luke vs Liberty (11-22-09) HARANGODY, Luke vs Liberty (11-22-09)
F1 FCt (IIIII 3 IIIaue)	1.000	(9-9)	HARANGODY, Luke vs Liberty (11-22-09) HARANGODY, Luke vs North Florida (11-14-09)
	1.000	(4-4)	HANSBROUGH, Ben vs North Florida (11-14-09)
	1.000	(3-3)	HANSBROUGH, Ben vs Liberty (11-22-09)
	1.000	(3-3)	HARANGODY, Luke vs Long Beach State (11-19-09)
Rebounds	1.000	(0 0)	HARANGODY, Luke vs Kennesaw State (11-24-09)
Robbando	12		HARANGODY, Luke vs Long Beach State (11-19-09)
Assists	9		JACKSON, Tory vs St. Francis (PA) (11-16-09)
, todioto	7		HANSBROUGH, Ben vs Long Beach State (11-19-09)
	7		HANSBROUGH, Ben vs St. Francis (PA) (11-16-09)
	7		JACKSON, Tory vs North Florida (11-14-09)
Steals	3		JACKSON, Tory vs Liberty (11-22-09)
	3		JACKSON, Tory vs Long Beach State (11-19-09)
	3		PEOPLES, Jonathan vs St. Francis (PA) (11-16-09)
	3		JACKSON, Tory vs St. Francis (PA) (11-16-09)
	3		NASH, Tyrone vs North Florida (11-14-09)
Blocked Shots	2		HARANGODY, Luke vs St. Francis (PA) (11-16-09)
2.00.00.00.00.00	2		HARANGODY, Luke vs North Florida (11-14-09)
Turnovers	5		PEOPLES, Jonathan vs Kennesaw State (11-24-09)
	5		HARANGODY, Luke vs Long Beach State (11-19-09)
Fouls	4		NASH, Tyrone vs St. Francis (PA) (11-16-09)
	3		PEOPLES, Jonathan vs Kennesaw State (11-24-09)
	3		HARANGODY, Luke vs Kennesaw State (11-24-09)
	3		NASH, Tyrone vs Liberty (11-22-09)
	3		ABROMAITIS, Tim vs Liberty (11-22-09)
	3		HANSBROUGH, Ben vs Liberty (11-22-09)
	3		NASH, Tyrone vs Long Beach State (11-19-09)

2009-10 Notre Dame Men's Basketball Notre Dame Opponent High/Low Analysis (as of Nov 24, 2009) All games

OPPONENT INDIVIDUAL GAME HIGHS

Points	20		Anderson, Larry vs Long Beach State (11-19-09)
	18		WOODS, Kurtis vs Kennesaw State (11-24-09)
	18		SHANNON, Umar vs St. Francis (PA) (11-16-09)
	16		Robinson, T.J. vs Long Beach State (11-19-09)
	16		SWEETNEY, Devin vs St. Francis (PA) (11-16-09)
Field Goals Made	9		Anderson, Larry vs Long Beach State (11-19-09)
	7		Robinson, T.J. vs Long Beach State (11-19-09)
	7		SHANNON, Umar vs St. Francis (PA) (11-16-09)
Field Goal Att.	16		CUMMINGS, Markeith vs Kennesaw State (11-24-09)
	15		WOODS, Kurtis vs Kennesaw State (11-24-09)
	15		Anderson, Larry vs Long Beach State (11-19-09)
FG Pct (min 5 made)	.833	(5-6)	JANUSKA, Stan vs North Florida (11-14-09)
	.714	(5-7)	LATIMER, Cedric vs St. Francis (PA) (11-16-09)
3-Point FG Made	4		WOODS, Kurtis vs Kennesaw State (11-24-09)
	4		SHANNON, Umar vs St. Francis (PA) (11-16-09)
	4		JANUSKA, Stan vs North Florida (11-14-09)
3-Point FG Att.	10		Plater, Greg vs Long Beach State (11-19-09)
	9		WOODS, Kurtis vs Kennesaw State (11-24-09)
3-Pt FG Pct (min 2 made)	1.000	(2-2)	SWEETNEY, Devin vs St. Francis (PA) (11-16-09)
	.800	(4-5)	JANUSKA, Stan vs North Florida (11-14-09)
Free Throws Made	5		MCMASTERS, Carter vs Liberty (11-22-09)
	3		SAUEY, Matt vs North Florida (11-14-09)
Free Throw Att.	6		MCMASTERS, Carter vs Liberty (11-22-09)
	4		KONAN, Patrick vs Liberty (11-22-09)
	4		Robinson, T.J. vs Long Beach State (11-19-09)
	4		SWEETNEY, Devin vs St. Francis (PA) (11-16-09)
	4		SAUEY, Matt vs North Florida (11-14-09)
FT Pct (min 3 made)	.833	(5-6)	MCMASTERS, Carter vs Liberty (11-22-09)
	.750	(3-4)	SAUEY, Matt vs North Florida (11-14-09)
Rebounds	18		Phelps, Eugene vs Long Beach State (11-19-09)
	9		NICKERSON, Jon-Micha vs Kennesaw State (11-24-09)
Assists	8		SANDERS, Jesse vs Liberty (11-22-09)
	6		JOHNSON, Chris vs St. Francis (PA) (11-16-09)
Steals	5		WILSON, William vs North Florida (11-14-09)
	4		Plater, Greg vs Long Beach State (11-19-09)
Blocked Shots	1		HERAMB, Matt vs Kennesaw State (11-24-09)
	1		MCMASTERS, Carter vs Liberty (11-22-09)
	1		PEREZ, Chris vs Liberty (11-22-09)
	1		ANDERSON, Jeremy vs Liberty (11-22-09)
	1		SWEETNEY, Devin vs St. Francis (PA) (11-16-09)
	1		SAUEY, Matt vs North Florida (11-14-09)
Turnovers	6		OHMAN, Kyle vs Liberty (11-22-09)
	5		Phelps, Eugene vs Long Beach State (11-19-09)
Fouls	5		DREEN, LaDaris vs Kennesaw State (11-24-09)
	5		KONAN, Patrick vs Liberty (11-22-09)
	5		FELDER, Will vs St. Francis (PA) (11-16-09)
	5		LATIMER, Cedric vs St. Francis (PA) (11-16-09)