

2001 NGAA Champions • 1997 NGAA Final Four 6 NOM Sweet 16 Berths • 18 NOM Tourney Appearances

2006-07 Schedule

2006-07 ND Women's Basketball: Game 16

♦TICKETS:

Notre Dame Fighting Irish (11-4 / 2-0 BIG EAST) vs. South Florida Bulls (12-4 / 2-1 BIG EAST)

Notre Dame has won five consecutive BIG

EAST Conference games, and three in a row

The Irish are 19-4 all-time vs. Florida schools, including a 10-1 record on the road.

cr the first time in nearly three seasons,

contest against BIG EAST foe South Florida.

Tipoff from the Sun Dome is scheduled for noon

(ET) and the game will be broadcast live as

part of the BIG EAST-Regional Sports Network

(RSN) Game of the Week package (see page 9

of these notes for a complete listing for outlets

past 10 games on Wednesday night with an

81-70 victory over Cincinnati at the Joyce Cen-

ter. After a brief stumble in the game's open-

ing minutes, the Irish moved in front and never

trailed again, keeping a double-digit lead on the Bearcats for much of the second half. Notre

Notre Dame picked up its eighth win in the

Notre Dame will visit the state of Florida

when it travels to Tampa for a Saturday

on the road, dating back to last season.

♦DATE: January 13, 2007 **♦TIME**: Noon ET ◆AT: Tampa, Fla. Sun Dome (10,411) **♦SERIES**: ND leads 3-1

♦1ST MTG: 12/13/97 (ND 73-50) **♦LAST MTG**: 3/4/06 (ND 73-66)

Storylines

carrying the game).

♦RADIO: ESPN Radio 1490 AM Sean Stires, p-b-p **◆TV**· BIG EAST TV (live)

Al Keck, p-b-p Leah Secondo, color ◆LIVE STATS: www.GoUSFBulls.com (800) 462-8557



♦ Notre Dame: http://www.und.com ◆ South Florida: http://www.GoUSFBulls.com

Setting The Standard

Under the guidance of 20th-year head coach Muffet McGraw, Notre Dame has evolved into one of the country's leading women's basketball powers. The Irish have appeared in 13 NCAA Tournaments (including a current streak of 11 in a row) and advanced to the NCAA Sweet 16 six times in the previous 10 years. Notre Dame also has reached the NCAA Women's Final Four twice, winning college basketball's ultimate prize with the 2001 national championship.

In its history, Notre Dame has developed eight All-Americans, nine WNBA players (including six draft picks in the past six years) and four USA Basketball veterans (eight medals won). Now in their 30th season in 2006-07, the Irish own an all-time record of 604-270 (.691).

Notre Dame Head Coach Muffet McGraw Saint Joseph's '77

- ◆ 20th season at Notre Dame
 - 440-171 (.720) at Notre Dame.
- 528-212 (.714) in 25 years as head coach.
- ◆ 2001 consensus National Coach of the Year
- ◆ Four-time Naismith Coach of the Year finalist ◆ Four-time conference Coach of the Year
- BIG EAST Conference (2001)
 - Midwestern Collegiate Conference (1991)
 - North Star Conference (1988)
 - East Coast Conference (@ Lehigh) (1983)

Web Sites

◆ BIG EAST: http://www.bigeast.org

Dame also benefitted from an aggressive de-
fense that forced 25 turnovers and turned those
giveaways into 31 points.
Junior guard Tulyah Gaines scored a ca-
reer-high 27 points, including 17 in the second
half, to lead the Irish to the win. Classmate and

Rankings

- Notre Dame is not ranked.
- South Florida is receiving votes in the Associated Press and ESPN/USA Today polls.

backcourt partner Charel Allen chipped in 19

points and seven rebounds for Notre Dame.

031	Lake Superior St. (extilo.)	vv, oz-55
N5	Northwood (exhibition)	W, 82-35
N10	Central Michigan	W, 88-66
N13	Bowling Green	W, 85-81 ^{OT}
N16	@ Penn State ^{CSTV}	L, 49-75
N19	Western Michigan	W, 87-67
N24	@ USC	L, 58-69
N28	Richmond	W, 87-66
D1	@ Michigan	W, 61-58
D3	Indiana	L, 51-54
D6	Purdue (10/9) ^{CL}	W, 67-58
D16	IUPUI	W, 75-65
D19	@ Valparaiso ^{WHME}	W, 60-59
D28	Prairie View A&M	W, 94-55
D30	@ Tennessee (4/4) ^{CSS}	L, 54-78
J2	@ Seton Hall	W, 64-61
J10	Cincinnati	W, 81-70
J13	@ South Florida ^{BETV}	Noon ET
J16	St. John's	7:00 ET
J20	Syracuse	2:00 ET
J23	@ Marquette ^{CSTV}	8:00 CT
J27	@ Connecticut ^{CPTV}	7:00 ET
J31	@ Pittsburgh	7:00 ET
F4	West Virginia ESPNU	5:30 ET
F7	Louisville	7:00 ET
F11	DePaul ^{ESPN2}	5:30 ET
F13	@ Villanova	7:30 ET
F17	@ Providence	2:00 ET
F21	Georgetown	7:00 ET
F24	Rutgers ^{BETV}	Noon ET
F26	@ DePaul ^{CSTV}	8:00 CT
M3	BIG EAST First Round1-BETV	TBD
M4	BIG EAST Quarterfinal 1-ESPNU	TBD
M5	BIG EAST Semifinal ^{1-ESPNU}	6/8:00 ET
M6	BIG EAST Final ^{1-ESPN2}	7:00 ET
M17	NCAA First Round ²	TBD
M18		
M19	NCAA Second Round ²	TBD
M20		
M24	NCAA Regional Semifinals ³	TBD
M25	. <u> </u>	
M26	NCAA Regional Finals ³	TBD
M27		
A1	NCAA National Semifinals ⁴	7/9:30 ET
A3	NCAA Championship Game ⁴	8:30 ET
, 10	140, V. Orian ipionomip danie	0.00 L1

11-4 / 2-0 BIG EAST

O31 Lake Superior St. (exhib.)

W. 82-55

Notre Dame's Probable Starting Lineup (c = captain)

NO	Name	Pos	Hτ	Yr	PPG	RPG	Otner	Notes
34	Crystal Erwin	F	6-2	Sr.	5.7	3.5	0.9 apg	 Posting .700 FG% in BIG EAST play
33	Melissa D'Amico	С	6-5	Jr.	10.1	5.3	1.2 bpg	Averaging 6.3 rebounds in past 9 gms
1	Tulyah Gaines (C)	G	5-7	Jr.	11.1	2.3	3.5 apg	Career-high 27 points vs. Cincinnati
_2	Charel Allen	G	5-11	Jr.	14.7	6.1	2.5 spg	 16.0 ppg., 7.8 rpg. in past 5 games
32	Breona Gray (C)	G	5-9	Sr.	7.0	2.9	2.0 apg	 One of 4 ND players with 25+ steals
Off	the Bench For the I	lrish						
<u>11</u>	Amanda Tsipis	G	5-9	Jr.	0.3	0.3	0.3 spg	• Played in last 4 gms (2p, 2r vs. PVAMU)
20	Ashley Barlow	G	5-9	Fr.	10.5	5.4	2.3 spg	• Eighth in nation in FT% (.914)
23	Melissa Lechlitner	G	5-7	Fr.	4.2	2.1	2.4 apg	• 1.18 assist/turnover ratio as freshman
24	Lindsay Schrader	G	6-0	So.	_	-		• Will miss '06-07 season (torn right ACL)
31	Danielle Ben-Tsvulun	F	6-3	Fr.	0.9	0.6	0.1 bpg	First career FG, block vs. Prairie View
52	Erica Williamson	С	6-4	Fr.	6.5	5.2	1.4 bpg	• 8.5 ppg., 6.0 rpg722 FG% in past 4

(x) = numbers before opponent name indicate ND rank in AP/ ESPN-USA Today polls; numbers after are opponent rank.

- = BIG EAST Conference game
- 1 = BIG EAST Championship (Hartford, Conn.)
- 2 = Sites include: Austin, East Lansing, Hartford, Los Angeles, Minneapolis, Pittsburgh, Raleigh and Stanford
- 3 = Sites include: Dallas, Dayton, Fresno and Greensboro

4 = NCAA Women's Final Four (Cleveland, Ohio)

FSPN2/FSPNLL = Game to be televised on FSPN2/FSPNLL CSTV = Game to be televised on College Sports Television CPTV = Game to be televised on Connecticut Public Television CSS = Game televised on Comcast/Charter Sports SE CL = Game televised on Comcast Local (Detroit) BETV = Game to be televised on BIG EAST TV package WHME = Game televised on WHME-TV in South Bend

All times local to site and subject to change





A Quick Look At The Fighting Irish

Just two months into the 2006-07 season, the growth of the Notre Dame women's basketball team already is evident, and the best may be yet to come.

With a young and inexperienced roster that has only two seniors and is missing its top returning scorer from a year ago, the Irish have had to learn on the run - and run is exactly what they have done this season. Notre Dame is averaging 70.7 points per game thus far, a significant improvement over the previous five Irish squads, none of which has averaged better than 66.3 points per night.

Of course, the Irish have traditionally hung their hat on their defense, a trait that is much harder to master and takes a bit longer. On the one hand, Notre Dame's aggressive style has rattled opponents, causing 21.9 turnovers per game (including a BIG EAST-best 12.3 steals per night). However, the flip side has seen the Irish allow opponents to shoot .416 from the floor (.382 from the three-point line), while the Irish claim just a 1.3 rpg. edge on the boards), two areas Notre Dame will continue to focus on during the BIG EAST season.

Junior guard Charel Allen has been one of the main offensive catalysts for the Irish to this point, averaging a team-high 14.7 ppg., while scoring in double figures in 13 of 15 outings to date. The Monessen, Pa., native, who was limited last year while recovering from knee surgery in the summer of 2005, also is collecting team highs of 6.1 rebounds and 2.5 steals per game and has twice been named to the BIG EAST Weekly Honor Roll (Dec. 4, Jan. 8).

Allen's classmate and backcourt running

LAST IRISH GAME

Notre Dame 81, Cincinnati 70 January 10, 2007 Joyce Center (Notre Dame, Ind.)

Cincinnati (70	J)
----------------	----

Player	miń	fg-a	3fg-a	ft-a	reb	ast	pf	tp
Bellman	37	5-11	2-3	1-2	10	7	3	13
Jones	27	3-4	0-0	0-0	3	2	2	6
Jacobs	34	5-10	3-4	0-2	1	4	1	13
Twehues	28	5-13	4-9	0-2	6	0	1	14
Humphries	24	7-14	1-4	0-0	3	2	4	15
Ogide	14	2-6	0-0	1-2	5	1	3	5
Morgan	24	0-0	0-0	0-0	2	2	3	0
Stephens	12	1-1	0-0	2-2	1	1	0	4
Team					2			
Totals	200	28-59	10-20	4-10	33	19	17	70

Notre Dame (81)

Player	min	fg-a	3fg-a	ft-a	reb	ast	pf	tp
Erwin	13	3-3	1-1	0-0	1	0	2	7
D'Amico	21	3-5	0-0	2-2	6	Ō	3	8
Gaines	34	8-14	0-0	11-12	3	5	ĩ	27
Allen	36	9-20	1-1	0-0	7	3	0	19
Gray	31	1-3	0-0	0-0	3	1	2	2
Tsipis	0+	0-0	0-0	0-0	0	0	0	0
Barlow	23	3-6	1-1	0-0	1	2	3	7
Lechlitner	23	1-6	0-2	1-1	1	0	0	3
Ben-Tsvulun	1	0-0	0-0	0-0	0	0	0	0
Williamson	18	2-4	0-0	4-5	7	1	3	8
Team					3			
Totals	200	30-61	3-5	18-20	32	12	14	81
Cincinnati		34 36	_	70				

FG Pct: Cincinnati 47.5, Notre Dame 49.2. 3-PT FG Pct: Cincinnati 50.0, Notre Dame 60.0. FT Pet: Cincinnati 40.0, Notre Dame 90.0. Turnovers: Cincinnati 25, Notre Dame 18. Blocked Shots: Cincinnati 0, Notre Dame 5 (Allen 2). Steals: Cincinnati 10 (Twehues 3), Notre Dame 14 (Gaines 4). Attendance: 5,388.

partner, Tulyah Gaines, is a candidate as one of the conference's most improved players. The speedy Gaines assumed the large footprint left at the point by All-American (and WNBA Draft pick) Megan Duffy and has stoked the Notre Dame offensive fire to an even hotter level, averaging 11.1 points and 3.5 assists per game with a .492 field goal percentage. Gaines, who came into the season with a 3.7 ppg. career scoring average, has scored 20 points in a game three times this year, including a career-high 27 points on Wednesday night in a win over Cincinnati.

Another Irish junior, 6-foot-5 center Melissa D'Amico, continues to make strides in the post. The second-year starter is averaging 10.1 points and 5.3 rebounds per game with a .547 field goal percentage. She also earned a spot on the BIG EAST Weekly Honor Roll on Dec. 18.

The most pleasing contributions of the year for Notre Dame to this point have come from its freshmen, three of whom have seen significant playing time. Guard Ashley Barlow is third on the team in scoring (10.5 ppg.) and second in steals (2.3 spg.), and came up with a careerhigh 21 points and nine rebounds on Dec. 28 vs. Prairie View A&M. Center Erica Williamson (6.5 ppg., 5.2 rpg., 1.4 bpg.) is proving to be a capable understudy to D'Amico, amassing a season-high 15 points vs. Prairie View A&M. And, guard Melissa Lechlitner (4.2 ppg., 2.4 apg.) has shown little drop off at the point behind Gaines, registering at least five assists in a game three times this year, and carding a season-high 11 points (3-of-4 3FG) at Penn State.

Potent Notables About The Irish

Notre Dame is among the nation's winningest programs during the past 11 seasons (1996-97 to present), ranking seventh with 258 victories in that

Notre Dame's incoming class of

269 Purdue Old Dominion 266 **\$258** NOTRE DAME 253 UC Santa Barbara 252 Texas Tech 2007 (announced

341

333

305

291

Winningest Teams

(1996-97 to present)

Connecticut

Tennessee

Louisiana Tech

Duke

Nov. 8) has been ranked 11th in the nation by Blue Star Basketball, marking the 11th consecutive season that the Irish have had a top-25 recruiting class. Notre Dame is one of only three schools (along with Connecticut and Tennessee) to have an active streak of that length. A thumbnail sketch of the newest Irish signees can be found on page 8 of these notes.

- Notre Dame currently is ranked 10th nationally in attendance (6,372 fans per game). Last season marked the sixth consecutive campaign the Irish were among the national top 20 in attendance (No. 11 ranking). Notre Dame also has attracted 5,000-or-more fans to 87 of its last 89 home games, including three Joyce Center sellouts of 11,418 (most recently on Dec. 31, 2005 vs. Tennessee).
- For the sixth time in school history, Notre Dame has been selected to host NCAA Tournament action, as the Joyce Center will be the site of NCAA Tournament first- and

Notre Dame Sports Information

C112 Joyce Center, Second Floor Notre Dame, IN 46556 phone (574) 631-7516 // fax (574) 631-7941 Chris Masters, Asst. Sports Information Director (WBB) masters.5@nd.edu // cell (574) 532-4166

Media Services

The official Notre Dame athletics web site contains schedules, rosters, updated statistics and historical information from previous seasons. High-resolution color headshots and action photos of Notre Dame players, coaches and staff are available upon request.

Official Notre Dame athletics web site:

http://www.und.com

In-Season Interview Policy

All requests for Notre Dame player, coach or staff interviews must be made through Chris Masters and 24 hours' notice is appreciated. Please be aware that student-athletes' academic obligations always take precedence before any interview requests.

Media members also may speak to Irish team personnel before or after practice sessions. While most practices are open to the media, some may be closed at the coaching staff's discretion - contact Chris Masters for the latest practice schedule and availability.

On game days, no interviews will be granted with any Notre Dame player or coach prior to competition.

Credentials / Parking

Season credentials will be issued to all media covering the Irish on a regular basis. Please note - any Notre Dame men's basketball season credentials also offer access to all Irish women's basketball games.

For single-game credentials, contact Chris Masters no less than 24 hours before tipoff. Credential requests must be submitted via fax on official letterhead. Passes are left at the media will call entrance (Gate 1) of the Joyce Center.

Parking is free for all Irish women's basketball games. Credentials remain the property of the University of

Notre Dame and may be revoked at any time.

Game Notes

Notre Dame's game notes package is completed and made available on-line through the official Irish athletics web site during the season, usually at least one day prior to tipoff. Notre Dame's game notes are in Adobe PDF format and will be distributed via electronic means only (e-mail or web). Fax distribution is by request only.

Please contact Chris Masters if you wish to be added to the e-mail distribution list for Notre Dame's regular women's basketball release.

Gameday Services

Gameday packages containing game notes, flipcards and other information will be available on press row prior to all home contests. A pre-game meal also is served in the arena level media room (exit court via Gate 8 ramp behind visitors' bench, make first right, enter first door on right) beginning 75 minutes before tipoff.

A bank of statistics monitors is located on press row for the media's convenience. Final statistics books include an official NCAA box score and play-by-play. Telephone, copier and fax services are available on a first-come, firstserved basis. The Jovce Center also offers wireless Internet capability - check with Chris Masters for access.

Post-Game Press Conferences

Following each Notre Dame home game, Irish head coach Muffet McGraw and selected players, followed by the visiting head coach and selected players, will be available to speak with the media. Post-game press conferences are held in the Joyce Center auditorium, located near Gate 1 on the first floor of the arena (exit floor via Gate 1 ramp to right of press row, go straight and turn right at WBB office).

Media members should submit player requests for post-game interviews to Chris Masters at the final media timeout of the second half.



Around

Ħe

BEG

EAST



2006-07 Standings

	BIG E	EAST	Ove	erall
	W	L	W	L
(7/5) Connecticut	3	0	13	1
♦NOTRE DAME	2	0	11	4
(17/16) Louisville	3	1	17	1
(16/17) Marquette	3	1	15	2
Rutgers	3	1	8	5
Providence	2	1	12	4
South Florida	2	1	12	4
Syracuse	2	2	8	9
(rv/23) Pittsburgh	1	1	13	2
(24/24) DePaul	1	2	11	5
Villanova	1	2	7	9
Cincinnati	1	3	10	5
Georgetown	1	3	11	6
Seton Hall	1	3	9	6
West Virginia	1	3	9	7
St. John's	0	3	4	10

Through games of Jan. 12

(n) Ranking in Associated Press/ESPN-USA Today polls

Player of the Week

Nov. 20	Shantia Grace, South Florida
Nov. 27	Shavonte Zellous, Pittsburgh
Dec. 4	Angel McCoughtry, Louisville
Dec. 11	Allie Quigley, DePaul
Dec. 18	Angel McCoughtry, Louisville
Dec. 27	Angel McCoughtry, Louisville
Jan. 2	Jessica Dickson, South Florida
Jan. 8	Catherine Bove, Providence

Freshman of the Week

Nov. 20	Epiphanny Prince, Rutgers
Nov. 27	Nicole Michael, Syracuse
Dec. 4	Nicole Michael, Syracuse
Dec. 11	Ashley Booker, Seton Hall
Dec. 18	Epiphanny Prince, Rutgers
Dec. 27	Tina Charles, Connecticut
Jan. 2	. Kaili McLaren, Connecticut
Jan. 8	Nicole Michael, Syracuse

Upcoming BIG EAST Games

Saturday January 13

Noon
1:30p
2:00p
2:00p
2:00p
8:00p
5:30p
7:00p
7:00p
7:00p
7:00p
7:00p

7:00p

7:30p

7:00p

7:00p

Xavier at Cincinnati

• = BIG EAST Conference game

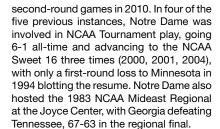
•Seton Hall at West Virginia

Connecticut at Providence

All times Eastern and subject to change

•Georgetown at Rutgers

Wednesday, January 17



- The Irish have become a regular fixture in the WNBA Draft in recent years, as six Notre Dame players have been selected in the past six seasons. All-America guard Megan Duffy was the most recent Irish player to be chosen, going to the Minnesota Lynx in the third round (31st overall pick) of the 2006 WNBA Draft. Other active Notre Dame players in the WNBA during the 2006 season included Ruth Riley and Jacqueline Batteast (league champion Detroit Shock), while Niele Ivey sat out this year as a free agent, rehabilitating an injury after previously playing with Indiana, Detroit and Phoenix. Riley's WNBA title with Detroit was her second (she was the 2003 WNBA Finals MVP), while Batteast earned her first pro crown this year.
- Notre Dame has been an elite program in the classroom as well. The Irish posted a perfect 100-percent Graduation Success Rate (GSR), according to figures released by the NCAA in October 2006. Notre Dame was one of 16 Division I-A programs to achieve this distinction, and one of only two BIG EAST programs (Syracuse is the other). Furthermore, since **Muffet McGraw** became the Irish head coach in 1987, every Notre Dame women's basketball player that has completed her athletic and academic eligibility at the University has graduated.

A Quick Look At South Florida

Last season was a landmark campaign for South Florida, with the Bulls breaking through for their first-ever NCAA Tournament appearance in their inaugural season as a member of the BIG EAST Conference. Now, with four starters and seven letterwinners back in the fold, USF is hoping that things are even better the second time around.

The early returns have been particularly favorable for South Florida, as the Bulls are 12-4 this season (2-1 in the BIG EAST), including an impressive 9-1 record at home. In fact, three of USF's four losses have come at the hands of nationally-ranked opponents (No. 20/18 Michigan State, No. 12 Vanderbilt and No. 6 LSU). The Bulls also have won three in-season tournaments this year and continue to boast a high-octane offense that averages 76.1 points per game.

USF is coming off an uncharacteristic offensive dry spell in its last outing, a 62-36 loss at Rutgers on Tuesday night. Due in part to the Scarlet Knights' suffocating defense, the Bulls struggled to find their rhythm, finishing with a .210 field goal percentage. Senior forward **Jessica Dickson** was the only USF player to reach double figures, posting a double-double with 13 points and 12 rebounds.

Dickson, the nation's No. 9 scorer entering the week, is averaging 20.5 points per game this season, while ranking second on the squad with 7.2 rebounds a night. Sophomore guard **Shantia Grace** has been a strong complement to Dickson this season, averaging 17.1 points and 4.9 assists per game with a solid .361 three-point percentage.

Head coach **Jose Fernandez** is in his seventh season at USF with a 91-99 (.479) record piloting the Bulls. He is 1-1 all-time against Notre Dame.

The Notre Dame-South Florida Series

The series between Notre Dame and South Florida is still in its infancy, with the teams having played only four times previously. The Irish lead the all-time series with USF, 3-1, including a victory in their only prior matchup in Tampa (83-63 on Dec. 19, 1998).

Saturday's game will be the first for Notre Dame against the Bulls at the Sun Dome since USF joined the BIG EAST prior to last season.

The Last Time Notre Dame and South Florida Met

Megan Duffy scored all 16 of her points in the second half, including the last eight of the game, to lead Notre Dame to a 73-66 win over South Florida in the first round of the BIG EAST Championship on March 4, 2006 at the Hartford Civic Center.

Lindsay Schrader finished with 14 points for the 10th-seeded Fighting Irish (18-10), while Tulyah Gaines and Charel Allen each had 12 points and Courtney LaVere added 10 points for Notre Dame.

Shantia Grace led the Bulls (19-11) with 24 points and was 4-of-5 from three-point range. **Jessica Dickson**, the nation's leading scorer added 16. Dickson's jumper in traffic with 4:34 left put the Bulls up 64-61, but then it was all Duffy and the Irish.

After an Allen layup got Notre Dame within a point, Schrader put the Irish up for good at 65-64 with a pair of free throws with 3:19 left. Duffy drove the lane for a layup on Notre Dame's next possession. She then added a pair of free throws for a 69-64 Irish lead. Grace hit a layup for the Bulls with 1:45 left for their final bucket.

Duffy, the BIG EAST's leading free throw shooter, was perfect down the stretch hitting 6-of-6 to ice the game. The Bulls had their chances in the final minute, but threw the ball away twice beneath their basket.

The Last Time Notre Dame and South Florida Met In Tampa

Danielle Green scored a game-high 16 points as No. 6 Notre Dame opened a four-game road trip with an 83-63 victory over South Florida on Dec. 19, 1998 at the Sun Dome in Tampa.

Sherisha Hills added 15 points as the Fighting Irish had five different players score in double-figures. **Sonya Swick** topped South Florida with 14 points and **Avia Lee** added 13 off the bench.

Notre Dame (8-1) used a 24-11 run to start the second half and break open a four-point



Polls

Waste Basterd





LAST IRISH GAME vs. SOUTH FLORIDA

Notre Dame 73, South Florida 66 BIG EAST Championship — First Round March 4, 2006 Hartford Civic Center (Hartford, Conn.)

Notre Dame (73)

Dui	,. ,	-,						
Player	min	fg-a	3fg-a	ft-a	reb	ast	pf	tp
LaVere	35	5-10	0-0	0-2	5	2	3	10
Gaines	29	4-4	0-0	4-6	7	5	1	12
Duffy	34	4-12	1-4	7-7	2	1	2	16
Schrader	31	4-7	0-0	6-8	5	0	2	14
Gray	24	0-4	0-2	0-0	5	2	1	0
Allen	29	5-15	0-2	2-2	5	0	3	12
D'Amico	5	1-2	0-0	1-2	0	0	1	3
Erwin	13	2-4	0-0	2-2	4	0	3	6
Team					6			
Totals	200	25-58	1-8	22-29	39	10	16	73

South Florida (66)

	/	,						
Player Player	min	fg-a	3fg-a	ft-a	reb	ast	pf	tp
Parsons	39	2-4	0-0	2-2	8	3	3	6
Dickson	40	6-21	3-8	1-3	10	3	4	16
Cambridge	25	0-6	0-1	4-6	3	0	3	4
Sheats	28	4-5	0-0	0-0	3	2	5	8
Grace	40	7-13	4-5	6-8	4	5	2	24
Jackson	12	1-3	1-3	0-0	0	1	2	3
Okpaleke	1	0-0	0-0	0-0	0	0	0	0
Miller	15	2-5	0-0	1-2	2	1	4	5
Team					4			
Totals	200	22-57	8-17	14-21	34	15	23	66

Notre Dame 31 42 -- 73 South Florida 31 35 -- 66

FG Pct: Notre Dame 43.1, South Florida 38.6. 3-PT FG Pct: Notre Dame 12.5, South Florida 47.1. FT Pct: Notre Dame 75.9, South Florida 66.7. Turnovers: Notre Dame 13, South Florida 19. Blocked Shots: Notre Dame 7 (LaVere 4), South Florida 7 (Parsons 3). Steals: Notre Dame 8 (Allen, Duffy, Schrader 2), South Florida 3. Attendance: 9,148.

game. **Niele Ivey** hit two 3-pointers and **Ruth Riley** added four baskets from the low post during the run. Hills then had two long-range shots, including one with 12 minutes left that put the Irish up 60-43.

Riley and Ivey finished with 12 points apiece. **Shelia McMillen** contributed 13 for the visitors.

South Florida trailed twice by 10 points in the first half, but battled back within 36-32 at halftime. Lee had 10 points, including two three-pointers, during the opening 20 minutes.

Other Notre Dame-South Florida Series Tidbits

- In each of Notre Dame's three series wins, the Irish have topped the 70-point mark.
- Last spring's matchup in the BIG EAST Championship marked the first time Notre Dame and South Florida met in postseason play in any sport. The Irish and Bulls would subsequently meet in the conference baseball and women's tennis tournaments, with Notre Dame winning all three postseason encounters with USF.
- Notre Dame sophomore guard Lindsay Schrader (Bartlett, III./Bartlett HS) and USF sophomore guard Shantia Grace (Sarasota, Fla./Riverview HS) were named the 2005 Gatorade High School Player of the Year in their respective states. Schrader is sitting out this season while rehabilitating from an October knee injury and resulting surgery.
- The greater Tampa Bay area and Florida Gulf Coast was the site as three Notre Dame teams won BIG EAST Conference titles in 2006. The Irish women's tennis team opened

Notre Dame In the Polls

Associated Press Poll

			Week	s Ranked
Week	Points	Rank	06-07	All Time
Preseason	0	_	_	139
Nov. 13, 2006	0	_	_	139
Nov. 20, 2006	0	_	_	139
Nov. 27, 2006	0	_	_	139
Dec. 4, 2006	0	_	_	139
Dec. 11, 2006	1	_	_	139
Dec. 18, 2006	2	_	_	139
Dec. 25, 2006	1	_	_	139
Jan. 1, 2007	0	_	_	139
Jan. 8, 2007	0			139
SEASON HIGHS	2	_		

ESPN/USA Today Coaches' Poll

			Weeks	Ranked
Week	Points	Rank	06-07	All Time
Preseason	0	_	_	131
Nov. 14, 2006	0	_	_	131
Nov. 21, 2006	0	_	_	131
Nov. 28, 2006	0	_	_	131
Dec. 5, 2006	0	_	_	131
Dec. 12, 2006	0	_	_	131
Dec. 19, 2006	0	_	_	131
Dec. 26, 2006	0	_	_	131
Jan. 2, 2007	0	_	_	131
Jan. 9, 2007	0	_	_	131
SEASON HIGHS	-	-		

matters in late April by claiming the league crown by defeating USF, 4-1 on its home courts in the final. The Notre Dame men's golf team followed suit days later at the Lake Jovita Golf & Country Club in Dade City, Fla., rallying from 12 shots back in the final round to defeat Louisville on the first hole of a sudden-death playoff. Less than a month later, the Irish baseball team completed the trifecta by winning its fifth consecutive BIG EAST postseason title with a 7-0 whitewash of Louisville at Bright House Networks Field in Clearwater, Fla. (the spring training home of the Philadelphia Phillies).

 Notre Dame has had seven Florida natives suit up in the program's 29-year history. The most recent Sunshine State product to don the Irish uniform was Pembroke Pines resident **Le'Tania Severe**, who played for Notre Dame from 2000-04, helping the Irish to three NCAA Sweet 16 berths and the 2001 NCAA title.

Sunshine State Success

Notre Dame is 19-4 (.826) all-time against Florida-based schools, including a 12-1 (.923) record against

Sunshine State teams away from home (road/neutral combined), and a 10-1 (.909) mark on their opponent's home court. The only true road loss the Irish have taken in the

Overall	_
Overall	Away
1-0	1-0
1-0	1-0
14-3	8-1
3-1	2-0
19-4	12-1
(.826)	(.923)
	1-0 1-0 14-3 3-1 19-4

state of Florida came on Feb. 3, 1998 at Miami, when the Hurricanes edged Notre Dame, 77-76 on **Octavia Blue's** free throw after time expired.

Notre Dame also is 13-2 (.867) when playing in the state of Florida, regardless of the

Associated Press Poll Jan. 8, 2007: Poll #10 Team

• J	an. 8, 2007: Poll #10			
	Team	Rec	Pts	LW
1	Maryland (47)	17-0	1,247	1
2	North Carolina (1)	17-0	1,198	2
2 3 4	Duke (2)	16-0	1,149	3
4	♦Tennessee	14-1	1,102	4
5	LSU	15-1	1,008	6
6	Ohio State	13-1	968	7
7	♦ Connecticut	12-1	948	5
8	Oklahoma	12-1	935	8
9	Baylor	15-1	882	g
10	Stanford	11-3	778	12
11	Arizona State	14-2	708	13
12	George Washington	11-2	621	16
13	♦Purdue	14-3	604	10
14	Vanderbilt	14-2	600	11
15	Georgia	13-3	558	15
16	◆Marquette	15-1	514	18
17	♦Louisville	16-1	485	13
18	♦Bowling Green	12-2	300	24
<u>19</u>	Texas A&M	10-3	284	17
20	Michigan State	12-3	255	19
21	Middle Tennessee	12-3	200	_
22	California	11-4	161	21
23	Texas	11-4	119	_
24	♦DePaul	11-4	85	23
25	Arkansas	15-3	75	20
Oth	ners Receiving Votes: Kansas	State 60,	♦Pittsb	urgh
60	Washington 54 Nebraska	47. New	Mexico	38

Others Receiving Votes: Kansas State 60, ◆Pittsburgh 60, Washington 54, Nebraska 47, New Mexico 38, ◆South Florida 32, Missouri 22, ◆Rutgers 22, Montana 21, Delaware 19, Hofstra 16, Mississipi 15, TCU 12, Wisconsin-Green Bay 12, Kentucky 9, Iowa State 6, ◆Indiana 5, Florida State 4, James Madison 3, UTEP 3, Arkansas State 2, Army 2, Davidson 1, Wyoming 1.

ESPN/USA Today Coaches' Poll

• J	an. 9, 2007: Poll #10				
	Team		Rec	Pts	LW
1	Maryland (29)		17-0	773	1
2	North Carolina (1)		18-0	744	2
3	Duke (1)		16-0	712	
4	♦Tennessee		14-1	684	3 4
5	♦ Connecticut		12-1	622	5
6	LSU		15-1	615	6
7	Oklahoma		12-1	587	6 7
8	Ohio State		13-1	575	8
9	Baylor		15-1	541	9
10	Stanford		12-3	479	12
11	Arizona State		14-2	437	14
12	Vanderbilt		14-2	418	10
13	♦Purdue		14-3	375	11
14	George Washington		11-2	372	16
15	Georgia		13-3	342	15
16	♦Louisville		16-1	326	13
17	◆Marquette		15-1	274	20
18	♦Bowling Green		12-2	255	19
19	Texas A&M		10-3	191	17
20	Michigan State		12-3	185	18
21	Middle Tennessee		12-3	138	25
22	California		11-4	94	21
23	◆Pittsburgh		12-2	52	22
24	♦ DePaul		11-4	45	24
25	TCU		12-4	42	_
Oth	ners Receiving Votes:	♦ South	Florida 3	39, Texa	s 27,

Others Receiving Votes: ◆South Florida 39, Texas 27, Montana 22, Nebraska 21, Delaware 11, Missouri 11, Arkansas 10, Florida State 7, Kansas State 7, Mississippi 7, Washington 7, New Mexico 6, Iowa State 5, James Madison 5, Oklahoma State 4, ◆Rutgers 3, Wisconsin-Green Bay 3, Arkansas State 1, ◆Indiana 1.

LW = last week

◆ = 2006-07 Notre Dame opponent



South Florida Series





Notre Dame Leads Series 3-1

Date	Site	Result	Score
12/13/97	Notre Dame	W	73-50
12/19/98	Tampa	W	83-63
1/28/06	Notre Dame	L	64-68 (ot)
3/4/06	Hartford, Conn.1	W	73-66

1 = BIG EAST Championship

Series Scoring	Total	Average
Notre Dame	293	73.3
South Florida	247	61.8

Current Win Streak: Notre Dame - 1 game Muffet McGraw vs. South Florida: 3-1 Jose Fernandez vs. Notre Dame: 1-1 McGraw vs. Fernandez: Series tied 1-1 ND Biggest Win: 23 (73-50 on 12/13/97) USF Biggest Win: 4 (68-64 on 1/28/06) ND Longest Win Streak: 2 (1997-98) USF Longest Win Streak: 1 (2006)

THE TALE OF THE TAPE

	ND	USF
Overall/BIG EAST record	11-4/2-0	12-4/2-1
AP/ESPN-USA Today rank	_	rv/rv
SCORING		
Points scored per game	70.7	76.1
Points allowed per game	65.5	61.2
Field goal percentage	.436	.411
Three-point percentage	.295	.332
Free throw percentage	.779	.688
REBOUNDING		
Rebounds per game	36.8	44.5
Opponent rebs. per game	35.5	40.8
Rebounding margin	+1.3	+3.7
OTHER		
Assists per game	14.0	14.6
Turnovers per game	18.3	14.4
Assist/turnover ratio	0.76	1.01
Blocked shots per game	3.7	5.9
Steals per game	12.3	10.3

rv = receiving votes

opposition, with the only other loss coming to James Madison, 53-51, on Jan. 3, 1986 at Miami's Burger King Classic in Coral Gables (JMU won on a three-point play with four seconds left).

Saturday's game will be Notre Dame's first visit to the state of Florida since Jan. 28, 2004, when the Irish defeated No. 17/16 Miami, 59-50 at the Hurricanes' new on-campus Convocation Center (now known as the BankUnited Center).

Allen Returns To BIG EAST Honor Roll

Junior guard **Charel Allen** has earned a place on the BIG EAST Conference Weekly Honor Roll, the league office announced Monday. It's the second time this season that Allen has been chosen for the distinction, following up her Dec. 4 selection. Allen's honor also is the fourth this year for a Notre Dame player, with senior guard **Breona Gray** (Dec. 11) and junior center **Melissa D'Amico** (Dec. 18) also receiving recognition on the BIG EAST Honor Roll.

In Notre Dame's only game last week, Allen registered her first career double-double with 16 points and a career-high 10 rebounds as the Irish earned a 64-61 victory at Seton Hall. Allen put Notre Dame ahead for good on a foul-line jumper with 3:09 to play, then added a key insurance bucket at the 1:55 mark. In addition, the 5-11 wing collected three crucial defensive rebounds while leading an Irish defense that held Seton Hall scoreless on four of its final six possessions.

Clutch When It Counts

Notre Dame is shooting 75 percent from the foul line (54-of-72) this season inside the final five minutes of regulation and overtime.

Upon closer inspection, the Irish have gotten some of their most critical free throw production from their freshmen — guards Ashley Barlow and Melissa

Lechlitner are a combined 17-of-18 (.944) at the charity stripe down the stretch.

Poise Under Pressure

The Irish are 6-1 this season in games decided by 10 points or less, including a 4-1 record when the

margin is five points or fewer. Going back the previous two seasons (2004-05 to present), Notre Dame is 12-5 in five-point games and 26-8 in 10-point contests — with three of those eight losses coming in overtime.

In addition, four times this season, the Irish have sent a player to the free throw line with less than five sec-

'06-07 ND Free Throws In Final Five Seconds Ashley Barlow Nov. 13 2-2 vs. BG; ND up 2 with :03.8 left in overtime Tulyah Gaines Dec. 1 2-2* @ Mich; ND down 1 with :03.3 left in 2nd half Charel Allen Dec. 1 2-2* @ Mich; ND up 1 with :00.7 left in 2nd half Breona Gray Dec. 19 1-2 @ Valpo; ND tied with :01.2 left in 2nd half * = one-and-one situation

ND Free Throws In

Final 5 Minutes + OT

4-4 1.000

7-8

3-6

1-2

3-7

54-72

16-21

6-6 1.000

.917

.875

762

.500

.500

.500

.429

.750

Barlow

Allen

Gray

Smith

TOTAL

Williamson

Gaines

D'Amico

Lechlitner 11-12

Ben-Tsvulun 3-6

onds remaining in regulation or overtime and the game hanging in the balance. In those clutch

situations, Notre Dame is 7-for-8 at the charity stripe, with the only miss being a semi-intentional one by senior guard **Breona Gray** on the second of two tries with 1.2 seconds to go in a 60-59 win at Valparaiso on Dec. 19.

Junior Achievement

The common basketball adage holds that college players make their biggest improvement between their freshman and sophomore seasons. However, for Notre Dame, it's been the time between the sophomore and junior years that has been conducive to the most development.

Three of the top four Irish scorers this season are juniors and all three are posting the best scoring averages of their careers — guards **Charel Allen** (14.7 ppg.) and **Tulyah Gaines** (11.1 ppg.), and center **Melissa D'Amico** (10.1 ppg.). Allen came into the year with an 8.1 ppg. career average, while D'Amico had a two-year ratio of 4.0 ppg., and Gaines was averaging 3.7 ppg. Between them, the junior trio had a combined 37 double-figure scoring games in two seasons entering the 2006-07 campaign — so far through this year, they have 27 double-digit efforts.

Birthday Presents

Senior guard **Breona Gray** celebrated her 22nd birthday in style on Jan. 2, scoring 14 points in

a 64-61 Irish victory at Seton Hall. Gray also canned 2-of-3 threepointers, including a left-handed shot from midcourt at the halftime horn

norn.
Gray's performance
helped continue a
unique trend for Notre
Dame this season. Four

ND Post-Birthday Victories In 2006-07

Nov. 10 vs. C. Michigan (J. Tsipis — Nov. 6) Dec. 6 vs. #10/9 Purdue (McGraw — Dec. 5) Jan. 2 at Seton Hall (Erwin — Jan. 1) (Gray — Jan. 2)

times, an Irish player or coach has celebrated a birthday during the 2006-07 campaign, and each time, Notre Dame has registered a win in its next game.

Other Irish players/coaches with upcoming inseason birthdays include: associate head coach Coquese Washington (Jan. 17), freshman guard Melissa Lechlitner (Jan. 24) and sophomore guard Lindsey Schrader (Feb. 24).

Spread The Wealth

The Irish have fielded at least three double-figure scorers in nine games this season, going 8-1 in those contests (only loss was at Penn State). The Dec. 28 Prairie View A&M game marked the third time this year Notre Dame had five players crack double digits in the same contest.

Keeping The Home Fires Burning

Notre Dame has been largely solid at home this season, going 8-1 due in part to a crisp offense that has averaged 79.4 points per game on the Joyce Center hardwood. Led by junior guard **Charel Allen** (14.4 ppg.), the Irish also have four players scoring in double figures through their nine home games and are shooting .474 from the floor in front of the Notre Dame faithful.

Contribute Early, Contribute Often

Notre Dame's freshman class has wasted little





time in making its presence felt this season. Three of the Irish rookies — guards **Ashley Barlow** and **Melissa Lechlitner**, and center **Erica Williamson** — make up the team's primary bench rotation, with all three averaging at least 15 minutes per game, all three having scored in double figures at least twice, and Barlow has posted a double-double already this season (19 points, 10 rebounds vs. Bowling Green).

Barlow also is third on the team in scoring (10.5 ppg.) and ranks among the BIG EAST Conference leaders in both free throw percentage (.914, also eighth in NCAA) and steals (2.3 spg.). Williamson is carding 6.5 points, 5.2 rebounds and 1.4 blocks per game. And, Lechlitner is logging 4.2 points and 2.4 assists per night with six three-pointers (fifth on the squad).

The Five-Finger Discount

Notre Dame's aggressive defense has forced 21.9 turnovers per game this season, logging 20-or-more takeaways in 11 games. In addition, the Irish caused an opponent season-high 30 turnovers at Michigan on Dec. 1, the first 30-turnover outing by the Notre Dame defense since Feb. 25, 2004 (37 turnovers by Miami at the Joyce Center).

The Irish also lead the BIG EAST Conference (and rank 21st in the nation) with 12.3 steals per night. In fact, Notre Dame has posted double-digit steal totals in 11 games this season (and never fewer than seven in one game), with junior guard **Charel Allen** committing the most larcenies to date (37, 2.47 per game, fifth in BIG EAST) and leading four Irish players with at least 25 steals this season — with all four ranking among the top 15 in the BIG EAST in that category.

In addition, freshman guard **Ashley Barlow** recorded a combined 11 steals vs. Western Michigan (six) and at USC (five). That made her the first Notre Dame player with back-to-back five-steal games since March 30-April 1, 2001, when **Niele Ivey** did so against Connecticut (five) and Purdue (six) at the NCAA Women's Final Four in St. Louis.

Game #15 Recap: Cincinnati

Junior guard **Tulyah Gaines** poured in a career-high 27 points, including 17 in the second half, to help Notre Dame post an 81-70 BIG EAST Conference victory over Cincinnati on Wednesday night at the Joyce Center. Gaines also collected five assists and four steals for the Irish, who forced the visiting Bearcats into 25 turnovers and parlayed those takeaways into 31 points.

Junior guard **Charel Allen** gave Notre Dame a first-half boost with 15 of her 19 points in the period. Allen also shared team-high rebounding honors with freshman center **Erica Williamson**, as both players grabbed seven caroms. As a team, the Irish shot 49.2 percent from the floor and 90 percent from the foul line en route to their eighth win in the past 10 games.

Coming off its third week-long break in the past month, Notre Dame (11-4, 2-0 BIG EAST)

looked a bit rusty in the early going, turning the ball over twice and missing three of its first four shots. **Treasure Humphries** scored the first five points of the night, and as it turned out, those markers gave the Bearcats their largest lead less than a minute into the game. However, the Irish fired back with seven unanswered points, going in front on a three-pointer by senior forward **Crystal Erwin** at the 16:43 mark.

After UC scored six straight to regain an 11-7 lead, the Notre Dame offense kicked into gear on the back of a relentless defense that caused 17 Bearcat turnovers in the first half alone. The Irish went on an 11-2 run during the next five minutes, with Allen and Gaines accounting for all but two of the points in the spurt. Cincinnati (10-5, 2-2) got back to within 20-18 on **Carla Jacobs'** trey with 8:10 to go in the period, but again Notre Dame counterpunched, this time on a 7-0 spree in an 80-second span that cracked open the largest lead of the first half for the Irish.

The teams traded baskets for the balance of the opening 20 minutes before the Bearcats made a late run behind some defensive pressure of their own. The Irish turned the ball over five times in the closing four minutes and allowed Cincinnati to get as close as 33-32 on Humphries' fast break layup with 2:12 to go. Notre Dame wobbled, but never surrendered the lead, eventually taking a 37-34 edge to the locker room

The Irish regained their footing early in the second half, as junior center **Melissa D'Amico** dropped in a pair of buckets to spark a 14-6 run by the hosts, pushing Notre Dame's lead into double figures for the first time with little more than six minutes gone. The two sides then seemed content to trade baskets for the next four minutes as the lead hovered between eight and 12 points. The Irish then mounted an 11-3 charge, getting seven points from Gaines and running out to a 77-58 lead with 3:57 remaining. Cincinnati made a handful of late field goals against the Notre Dame second unit to trim the margin to 11 by the final horn.

Noting The Cincinnati Win

- Notre Dame's 81 points were the most for the Irish against a BIG EAST opponent since Feb. 26, 2005, when they defeated West Virginia, 82-57 on Senior Day at the Joyce Center.
- Notre Dame is unbeaten in three series games against Cincinnati, with Wednesday's game the first between the Irish and Bearcats in South Bend since Feb. 13, 1982 (nearly 25 years ago).
- Notre Dame has won six of its last eight BIG EAST home openers.
- Notre Dame just missed its best foul-shooting night of the year, with Wednesday's 90-percent outing topped only by a 90.9-percent showing (10-of-11) vs. Indiana on Dec. 3.
- The past three Notre Dame games all have featured final rebounding margin of +1, with the Irish winning the first two board battles (at Tennessee and Seton Hall) before Cincinnati claimed Wednesday's tally.

Day of the Week Sunday Monday Tuesday Wednesday Thursday Friday Saturday	
Sunday	1-
Monday	1-
Tuesday	3-
Wednesday	1-
Thursday	1-
Friday	2-
Saturday	1-
Time of Game	
Day games (before 6 p.m local time)	4-
Night games (6 p.m. or later local time)	6-
Location	
Home games	7-
Road games	3-
Neutral site games	0-
Halftime score	
Leading at the half	6-
Tied at the half	2-
Trailing at the half	2-
Rebounding margin	
Grab more rebounds than opponents	7-
Grab same number of rebounds as opponents	0-
Grab fewer rebounds than opponents	3-
Field goal shooting	
Higher pct. than opponent	6-
Lower pct. than opponent	4-
Shoot 45% or better	6-
Shoot less than 45%	4-
Hold opponent under 40%	4-
Free throw margin	
Make more free throws	9-
Make same number of free throws	0-
Make fewer free throws	1-
Water lower need throwe	
Turnovers Commit fewer turnovers	6-
	2-
Commit same number of turnovers	2-
Commit more turnovers	
Miscellaneous	
Vs. Top 25 (AP or ESPN/USA Today polls)	1-
On television	2-
In white jerseys	6-
In alternate white jerseys	1-
In blue jerseys	3-
In green jerseys	0-
In overtime games	1-
Margin of Victory	
1-5 points	4-
6-10 points	2-
11-15 points	0-
16-20 points	1-
21+ points	3-
Conference Affiliation	

Atlantic 10 1-0 **BIG EAST** 1-0 Big Ten Mid-American 3-0 Mid-Continent 2-0 Pac-10 0-1 Southeastern 0 - 1SWAC 1-0 Month 4-2 November 5-2 December 1-0 January

February

March



0-0



The BIG EAST Conference women's basketball coaches will hold five media teleconferences during the 2006-07 season. With the expansion of the BIG EAST to 16 teams last year, the teleconference schedule now features all 16 head coaches every other Monday during conference play (with the exception of the final call which will occur prior to the BIG EAST Championship). Each head coach will be available for 5-8 minutes in a scheduled format. Media representatives wishing to participate in the teleconference should call (913) 981-5533 to enter the call. Notify the operator that you are part of the BIG EAST Women's Basketball Conference Call.

Teleconferences for this season will begin at 11 a.m. (ET) and will be held on: Jan. 8, Jan. 22, Feb. 5, Feb. 19 and March 1 (pre-championship).

Here is a complete listing of the times when each BIG EAST coach will be available (all times Eastern and subject to change):

11:00 a.m. - Phyllis Mangina, Seton Hall

11:06 a.m. - Jose Fernandez, South Florida

11:12 p.m. - Muffet McGraw, Notre Dame

11:18 a.m. - Quentin Hillsman, Syracuse

11:24 a.m. - Tom Collen, Louisville

11:30 a.m. - Harry Perretta, Villanova

11:36 a.m. - Phil Seymore, Providence

11:42 a.m. - Agnus Berenato, Pittsburgh

11:48 p.m. - Geno Auriemma, Connecticut

11:54 p.m. - Laurie Pirtle, Cincinnati

12:00 p.m. - Terri Williams-Flournoy, Georgetown

12:06 p.m. - Doug Bruno, DePaul

12:12 p.m. - Mike Carey, West Virginia

12:18 p.m. - Kim Barnes Arico, St. John's

12:24 p.m. - Terri Mitchell, Marquette

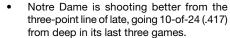
12:30 p.m. - C. Vivian Stringer, Rutgers

Once again this season, the coaches' teleconference will be available via the BIG FAST Conference web site. Users can listen to the question and answer session live or replayed in conjunction with CSTV Online. Check the BIG EAST web site at: http://www.bigeast.tv. A special replay number also is available 24 hours a day after the calls are completed. Dial (402) 222-9928 for the replay and enter the passcode 1461463.

Top Joyce Center Crowds

10	, ooyoc	Ochitch Orderus	,				
Rk.	Date	Opponent	Result	Atten.			
T1.	1/15/01	#1 Connecticut	W, 92-76	11,418*			
<u>T1.</u>	2/24/01	Georgetown	W, 65-53	11,418*			
T1.	12/31/05	#1 Tennessee	L, 51-62	11,418*			
4.	2/10/02	#16 Boston College	W, 60-44	9,676			
5.	3/19/01	Michigan (NCAA)	W, 88-54	9,597			
6.	12/3/06	Indiana	L, 51-54	9,494			
7.	1/4/03	#7 Purdue	L, 54-71	9,483			
8.	1/26/02	#16 Virginia Tech	W, 64-57	8,878			
9.	2/14/04	Providence	W, 81-51	8,760			
10.	1/13/04	#4 Connecticut	W, 66-51	8,574			
11.	1/29/02	Syracuse	W, 71-46	8,571			
12.	3/17/01	Alcorn St. (NCAA)	W, 98-49	8,553			
13.	1/20/03	#3 Connecticut	L, 53-72	8,265			
14.	2/19/06	#8 Connecticut	L, 64-79	8,193			
<u>15.</u>	1/12/92	#2 Tennessee	L, 82-85	8,134			
16.	11/18/01	Valparaiso	W, 42-35	7,960			
<u>17.</u>	2/26/05	West Virginia	W, 82-57	7,935			
18.	1/5/02	Providence	W, 72-66	7,804			
19.	2/26/02	Villanova	L, 45-48	7,785			
20.	2/19/02	West Virginia	W, 72-63	7,709			
* = in	* = indicates capacity crowd // rankings from AP poll						

Boldface indicates game played this season



- Tulyah Gaines scored a career-high 27 points, the most by an Irish player this season, and two more than her previous best set against Bowling Green in an overtime win on Nov. 13 at the Joyce Center; Gaines also set personal bests for free throws made and attempted (tied) and was one steal off her career high (five vs. IUPUI on Dec. 16).
- Crvstal Erwin's first-half three-pointer pushed her past the 500-point mark for her

Injury Bug Bites Irish Early

Sophomore guard Lindsay Schrader will miss the 2006-07 season after suffering a torn ACL in her right knee during practice on Oct. 15. Schrader underwent corrective surgery on Oct. 27, with the normal rehabilitation timeline extending 6-9 months.

Schrader was to be Notre Dame's top returning scorer and rebounder this season, after averaging 10.5 points and 5.4 rebounds per game during her rookie campaign in 2005-06.

2006-07: The Anniversary Season

- 2006-07 marks the 30th season of Notre Dame women's basketball, with the Irish having compiled an all-time record of 604-270 (.691) since making their varsity debut in 1977-78. Actually, Notre Dame spent its first three seasons at the Division III level, playing under the banner of the Association of Intercollegiate Athletics for Women (AIAW) before making the move to Division I status in 1980-81 (the NCAA began sponsoring a women's basketball championship the following season). The Irish have an overall Division I record of 555-250 (.689).
- This year also represents Muffet McGraw's 20th season as the head women's basketball coach at Notre Dame and her 25th campaign overall, including her five-year run at Lehigh (1982-87). McGraw's record is a stellar one - she is 440-171 (.720) at the helm of the Irish and has a career record of 528-212 (.714) in her silver anniversary season on the sidelines.
- In addition, Notre Dame is celebrating the 35th anniversary of women's athletics at

the University during the 2006-07 season. All Irish women's sports teams will hold events to commemorate this milestone during their respective seasons. What's more, all Notre Dame women's



teams are sporting 35th anniversary logo patches on their uniforms for the '06-07 campaign.

Notre Dame Ranked 11th In Preseason BIG EAST Coaches' Poll

According to a preseason poll of the BIG EAST Conference coaches, Notre Dame will finish 11th in the conference this season. Those were the results released at the league's annual Media Day Oct. 26 at the ESPN Zone in New York's Times Square. The Irish earned 108 points, while reigning BIG EAST Championship victor, Connecticut (221 points, 11 first-place votes) was tabbed first, ahead of regular-sea-

son champion Rutgers (215 points, five firstplace votes). The BIG EAST sent 11 teams to the postseason last year, including seven NCAA Tournament qualifiers (Notre Dame was one).

The Irish now are in their 12th season as a member of the **BIG EAST Conference** in 2006-07. The Irish have gone 147-39 (.790) all-time in reqular-season conference games, posting the best winning percent-

2006-07 BIG EAST						
Preseason F	Poll					
Team (1st-place)	Points					
Connecticut (11)	221					
Rutgers (5)	215					
DePaul	179					
Louisville	176					
Pittsburgh	152					
St. John's	148					
South Florida	136					
Marquette	123					
West Virginia	117					
Villanova	110					
♦NOTRE DAME	108					
Cincinnati	82					
Georgetown	57					
Providence	45					
Syracuse	30					
Seton Hall	21					

age in league history. Connecticut is second with a .785 success rate (303-83). Notre Dame also has finished among the top three in the final BIG EAST regular-season standings nine times in its first 11 seasons in the conference, including a share of the BIG EAST title in 2000-

Half And Half

During the past seven seasons, Notre Dame has been nearly unbeatable when it has the lead at halftime. The Irish are 116-10 (.921) since the start of the 2000-01 campaign when they go into the dressing room with the lead, including wins in 44 of their last 48 such contests. Seven times this year, Notre Dame has led at the break, going on to win each time (Central Michigan, Western Michigan, Richmond, IUPUI, Valparaiso, Prairie View A&M and Cincinnati).

The Best Offense Is A Good Defense...

During the past 12 seasons, Notre Dame has discovered that a solid defensive effort can almost certainly guarantee a victory. In fact, since the beginning of the 1995-96 season (Notre Dame's first in the BIG EAST Conference), the Irish have an amazing 163-10 (.942) record when they hold their opponents below 60 points in a game. Notre Dame has held five foes to less than 60 points, and is 4-1 in those games (wins over Michigan, Purdue, Valparaiso and Prairie View A&M; loss to Indiana).

...But Sometimes You Have To Score If **You Want To Win**

Not resting solely on its defensive laurels, Notre Dame also seemingly has found the magic mark when it comes to outscoring its opponents. During the past 12 seasons (1995-96 to present), the Irish are 97-3 (.970) when they score at least 80 points in a game. The only blemishes on that record are a pair of overtime losses to Texas A&M (88-84) and Michigan State (87-83) in 1995 and a 106-





81 loss to Connecticut in 1998. Notre Dame has topped the 80-point mark six times this season, winning on each occasion (Central Michigan, Bowling Green, Western Michigan, Richmond, Prairie View A&M and Cincinnati).

The six 80-point games are the most for the Irish in a single season since 2000-01, when Notre Dame reached that level 15 times during its run to the national championship.

Now That's A Home Court Advantage

One of the hallmarks of Notre Dame's success has been its stellar play at home. In fact, the Irish have been virtually untouchable at home in recent years, winning 143 of their last 160 games (.894) at the 11,418-seat Joyce Center, including winning streaks of 51 and 25 games in that span. Notre Dame also has an 81-12 (.871) record in BIG EAST Conference play at the Joyce Center, sporting a 31-game league winning streak at home before it ended with a 48-45 loss to Villanova in the '02 home finale.

The Irish have been particularly strong when it comes to non-conference games at home, winning 64 of their last 69 non-BIG EAST contests (.928) at the Joyce Center, dating back to the 1994-95 season. Four of the losses in that span came at the hands of Big Ten Conference opponents — Wisconsin in 1996 (81-69), Purdue in 2003 (71-54), Michigan State in 2004 (82-73 OT) and Indiana this year (54-51), with the fifth defeat coming to Tennessee last year (62-51). The Purdue loss also snapped a 33-game non-conference home winning streak which began after the UW setback.

Since its inaugural season in 1977-78, Notre Dame has played all of its games at the Joyce Center, posting a 293-78 (.790) record at the venerable facility. Three times (1999-2000, 2000-01 and 2003-04), the Irish went a perfect 15-0 at home, setting a school record for home wins in a season. The 2006-07 campaign will tie for the most regular-season home games (16) in school history, although in 2004-05, the Irish played host to all four rounds of the Preseason WNIT before its regular 12-game home slate began.

Jammin' The Joyce

Beginning with its national championship season of 2000-01, Notre Dame has ranked among the top 20 in the nation in attendance each of the past six years. This season looks to be no exception, as the Irish currently are 10th in the nation in average attendance (6,372 fans per game), according to the latest unofficial weekly rankings compiled by the University of Wisconsin Sports Information Office.

What's more, each of the top 20 women's basketball crowds in Joyce Center history have occurred during the 20-year tenure of head coach **Muffet McGraw** (1987-present), with 19 of those 20 occurring in the past seven seasons (2000-01 to present). Lastly, the Irish have attracted at least 5,000 fans to 87 of their last 89 home games, including 15 contests with at least 8,000 fans and the first three sellouts in the program's history (two in 2000-01, one in 2005-06).

Oh Captain, My Captain

Senior guard **Breona Gray** and junior guard **Tulyah Gaines** will serve as team captains for the 2006-07 season. Both players are serving as captains for the first time in their respective careers, and each received the captain's honor following a vote of their teammates prior to the season.

States of Grace

Notre Dame is one of 12 schools in the country to have more than one player on its roster who was named a high school Player of the Year in their home state. Irish junior guard Tulyah Gaines was tapped as the 2004 Gatorade Nevada Player of the Year, while sophomore guard Lindsay Schrader was chosen as the 2005 Illinois

Year On '06-07 Ros	- 1
Duke	9
Maryland	6
Georgia	4
Michigan	4
Tennessee	4
Louisiana Tech	3
♦NOTRE DAME	2
Canisius	2
Colgate	2
Marquette	2
Michigan State	2
Purdue	2
Research by Matt Reitnour, Canisius	College

Miss Basketball and Illinois Gatorade Player of the Year.

Notre Dame On The Small Screen

Notre Dame will have 11 of its regular-season games televised during the 2006-07 season. Highlighting this year's television docket are five nationally-televised Irish women's basketball contests, including a pair of games on the ESPN family of networks a week apart in early February.

This year's TV slate continues a recent trend that has seen the Irish become a regular fixture on television. Beginning with the NCAA championship season of 2000-01 and continuing through this year, Notre Dame has played in 75 televised games, including 46 that were broadcast nationally.

Notre Dame made its 2006-07 television debut Nov. 16 when its road opener at Penn State aired live on College Sports Television (CSTV). That was the first of three Irish women's basketball broadcasts for the national cable network, with the second coming Jan. 23 at Marquette (8 p.m. CT tip) and the third coming in the regular-season finale on Feb. 26 at DePaul (8 p.m. CT). The latter two contests are part of the BIG EAST-CSTV Game of the Week package, now in its second season. Counting the Penn State contest, CSTV now has aired 12 Notre Dame women's basketball games during the past five seasons, with the first being that network's inaugural broadcast of any sport (a Feb. 2003 game at

The Irish also are scheduled to make two appearances on the ESPN family of networks, beginning with a Feb. 4 home game against West Virginia that will be broadcast live on ESPNU and will start at 5:30 p.m. (ET). The following Sunday (Feb. 11), Notre Dame will play host to DePaul for a 5:30 p.m. (ET) game that will air on ESPN2 as part of that network's "February Frenzy" split-national coverage designed to preview a similar coverage pat-

University of Notre Dame head women's basketball coach Muffet McGraw announced Nov. 8 that three of the country's top high school student-athletes have chosen to continue their academic and athletic careers with the Irish, each signing a National Letter of Intent to attend Notre Dame beginning in the fall of 2007. Becca Bruszewski, a 6-1 forward from Valparaiso, Ind. (Wheeler High School), Brittany Mallory, a 5-10 guard from Baltimore, Md. (McDonogh School) and Devereaux Peters, a 6-2 forward from Chicago, Ill. (Fenwick High School) all made their official commitments to the Irish during the early signing period.

All three student-athletes are rated among the top 100 players in the country by *Blue Star Basketball*, with that outlet also ranking the Notre Dame incoming class of 2007 as the No. 11 group in the nation. It marks the 11th consecutive year that the Irish have attracted a Top 25 recruiting class, a streak only two other programs in the country (Connecticut and Tennessee) can match.

"I think we've done a tremendous job of addressing our needs with the addition of these three ladies," McGraw said. "We're getting some very skilled offensive players who will fit well into our system. There's a good balance between perimeter shooting and rebounding, and I think rebounding was the area that we felt was our biggest need. What I also like about these players is that they're smart, competitive athletes who catch on to new ideas and concepts quickly. They're all should complement our current team very well and we're excited to have them join our program next year."

A capsule look at the three newest additions to the Irish women's basketball team follows, with complete bios available on-line at the following web address: http://und.cstv.com/sports/w-baskbl/spec-rel/110806aab.html

BECCA BRUSZEWSKI (broo-SHEFF-skee) 6-1, F (Valparaiso, Ind./Wheeler)

18.3 ppg., 9.7 rpg., 2.3 bpg. in her three-year career at Wheeler High School in Valparaiso, Ind. ... 22.5 ppg., 10.1 rpg., 3.1 spg., 2.5 apg., 2.2 bpg. last season with three triple-doubles to her credit; also second-ranked scorer in Indiana Class 2A ... holds school records for single-season points (457), rebounds (269) and blocked shots (103), as well as Porter County freshman scoring record ... first player in school history to average a double-double, doing so as both a sophomore (2004-05) and junior (2005-06) ... ranked 44th in nation (10th among small forwards) by Dan Olson Collegiate Girls Basketball Report ... ranked 58th in nation by Blue Star Basketball ... ranked No. 19 wing forward in nation by All-Star Girls Report (ASGR) ... two-time Street & Smith's preseason honorable mention All-American ... two-time honorable mention all-state selection ... three-time all-area pick ... three-time all-Lake Athletic Conference (Blue) choice, including two-time Player of the Year ... 2006 Indiana Junior All-Star Core Team ... preseason candidate for 2007 Indiana Miss Basketball.

BRITTANY MALLORY, 5-10, G (Baltimore, Md./McDonogh) 19.6 ppg., 7.0 rpg., 3.5 apg., 4.1 spg. during the past two seasons at McDonogh School in Owings Mills, Md. ... 20.1 ppg.,

7.8 apg., 3.2 spg., 4.6 spg. and 52 three-pointers made as a sophomore in 2004-05, leading McDonogh to a 23-6 record ... came back with 19.1 ppg., 6.2 rpg., 3.8 apg. and 3.5 spg. last season as a junior while helping Eagles to a 20-8 record ... has scored 1,356 points in her three-year prep career ... played for Maryland Choice AAU squad that reached semifinals at 2005 Junior Olympics ... ranked 96th in nation by Blue Star Basketball ... two-time all-state selection, as well as two-time first-team all-metro choice by the Baltimore Sun ... made IAAM All-Star Team past two seasons.

DEVEREAUX PETERS, 6-2, F (Chicago, III./Fenwick)

11.3 ppg., 6.6 rpg., .583 field goal percentage in three years at Fenwick High School in Oak Park, III. ... averaged 12.9 ppg.. team-bests of 7.7 rpg., 2.7 bpg. and a .605 field goal percentage (178-of-294) last season ... had 12.7 ppg., 7.7 rpg. and a .598 field goal percentage (186-of-311) as sophomore ... team has posted a 99-9 (.917) record since she first suited up for the Friars ... played AAU ball with Chicago Hoops Express ... ranked 21st in nation (fourth among power forwards) by Dan Olson Collegiate Girls Basketball Report ... ranked 24th in nation by Blue Star Basketball ... ranked 31st in nation (seventh among power forwards) by All-Star Girls Report (ASGR) ... ranked 35th in nation (12th among forwards) by Scout.com ... 2006-07 USA Today Super 25 Preseason Team ... three-time Street & Smith's honorable mention All-American (2004-06) ... two-time adidas Top Ten Camp All-Star ... 2006 all-state selection ... '06 East Suburban Catholic Conference Most Valuable Player ... two-time all-conference choice (2005, 2006).



Acade



Notre Dame Student-Athletes Rank Among Nation's Best

Whether measured by the federal government in its Department of Education report or by the NCAA through its newer Graduation Success Rate (GSR) numbers, graduation rates for Notre Dame student-athletes again rank among the national leaders in all major categories among all Division I-A football-playing colleges and universities, according to statistics released Nov. 9 by the NCAA.

The federally-mandated NCAA Graduation-Rates Report, the 16th such survey issued by the association, covers students who enrolled between 1996 and 1999 at all Division I institutions. The NCAA bases graduation rates on the raw percentage of student-athletes who entered an institution and graduated within six years. Students who leave or transfer are considered non-graduates. All those receiving athletics aid are included in the statistics.

Using the federal formula, Notre Dame graduated a fouryear average of 89 percent, behind Duke at 90 percent, and ahead of Stanford and Northwestern (88 percent).

Notre Dame ranks second among Division I-A football schools (and also among all 318 I-A programs) on another scale, called the GSR, which was instituted two years ago by the NCAA. The University's 98 percent GSR for all its student-athletes is second only to the 99 percent of the United States Naval Academy, which is exempt from the federal survey because it does not offer grants-in-aid to student-athletes.

The GSR was created to more accurately reflect actual graduation rates by including transfer data in the calculation. College and university presidents asked the NCAA to develop a new methodology that takes into account the mobility among students in today's higher education environment.

Among 627 student-athletes who completed all four years of athletic eligibility at Notre Dame from among those entering over a 10-year period from 1990-91 through 1999-2000, 99 percent earned their degrees.

Notre Dame graduated 94 percent of all women competing in varsity athletics, to rank second (tied with Duke), behind only Northwestern's 95 percent rate among its peer institutions based on the federal calculations. Notre Dame also graduated 75 percent of its black student-athletes.

In the GSR standings, Notre Dame finished second among all student-athletes at 98 percent (behind only the U.S. Naval Academy at 99), fourth among black student-athletes at 91 percent (behind the Naval Academy at 96, Northwestern at 93 and Wake Forest at 93) and tied for fourth among female student-athletes at 99 percent (Vanderbilt, Northwestern and the Naval Academy finished at 100).

Academic All-Americans

Entering the 2006-07 academic year, Notre Dame ranks second in the nation with 176 Academic All-America® selections, including 14 last year alone. The Academic All-America® Program is administered by the College Sports Information Directors of America (CoSIDA), whose membership votes on the award winners, and the program is sponsored this year by ESPN The Magazine.

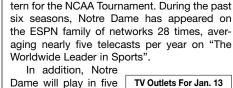
The Notre Dame women's basketball program has produced five Academic All-America® honorees in its 30-year history, with those five players winning a total of seven citations. In addition, two-time first-team Academic All-America® pick **Ruth Riley** was tapped as the 2001 Academic All-America® Women's Basketball Team Member of the Year, as well as the Academic All-America® Team Member of the Year. Riley also is one of only 10 student-athletes in Notre Dame history to earn All-American and Academic All-America® honors twice in her career.

Last year, Megan Duffy was named a first-team Academic All-America® selection, becoming the second Irish player ever to attain that distinction. Duffy graduated in May 2006 with a 3.576 grade-point average (GPA) and a degree in psychology and computer applications from Notre Dame's College of Arts and Letters. She also garnered Dean's List honors in four of her final five semesters (spring 2004, fall 2004, spring 2005, fall 2005).

ND Women's Basketball Academic All-Americans

2006 (First Team)
, 1981 (Second Team)
1981 (Second Team)
00, 2001* (First Team)
1983 (Second Team)

^{* =} also Academic All-America® Women's Basketball Team Member of the Year and Academic All-America® Team Member of the Year



In addition, Notre Dame will play in five regionally-televised games this season. The first of those took place Dec. 6, when the Irish defeated No. 10/9 Purdue at the Joyce Center in a game seen live on Comcast Local (based in Detroit). On Dec. 30, Notre Dame visited Tennessee in a contest at Thompson-Boling Arena that was seen live on Comcast/

TV Outlets For Jan. 13 Notre Dame-USF Game

Live
SBT2 (South Bend)
Catch 47 (Tampa)
SportsNet New York
Fox Sports New England
Comcast/Charter Sports SE
Ohio News Network
Time Warner Wisconsin
Cox Sports TV (LA, FL, TX)

<u>Delay (Jan. 15)</u> Mid-America Sports Network Fox Sports Pittsburgh

Charter Sports Southeast. And, on Jan. 27, the Irish will visit Connecticut for a 7 p.m. (ET) matchup that will be carried live on Connecticut Public Television (CPTV).

Notre Dame will appear twice on the BIG EAST-Regional Sports Network (RSN) package this season with contests at South Florida (Saturday, noon ET) and home against Rutgers (Feb. 24, noon ET). SportsNet New York will serve as the flagship for the BIG EAST package, with additional clearances to be announced during the week leading to tipoff.

The other televised game for the Irish was a local broadcast (WHME-TV in South Bend/Lakeshore Public Television in Chicagoland) of the Dec. 19 contest at Valparaiso.

Notre Dame On The Airwaves

For the 11th consecutive season, every Irish women's basketball game (home and away) will air on commercial radio in South Bend, and for the seventh year in a row, Notre Dame can be heard on the flagship station of the Artistic Media Partners (AMP) Network — WDND-AM (ESPN Radio 1490) in South Bend. Veteran broadcaster and AMP sports director **Sean Stires** is now in his seventh season handling the play-by-play for Notre Dame. The Irish also can be heard free of charge on the Internet at Notre Dame's official athletics web site (www.und.com).

Irish Debut Free Video Coverage

In the latest instance of the wide-ranging media avenues afforded the Notre Dame women's basketball program, the Irish will have several of their 2006-07 home games televised free of charge through the official Notre Dame athletics web site (www.und.com). Thanks to the considerable efforts of CSTV Online (based in Carlsbad, Calif.) and its new Fighting Irish All-Access package, fans of Notre Dame women's basketball can watch every minute of exciting action at the Joyce Center live from the comfort of their own homes. The video will be supplemented by an audio simulcast of the Notre Dame radio broadcast, led by veteran sportscaster Sean Stires.

This free service is limited to those home games that have not been selected for broadcast by other TV outlets. The Irish have been

televised on und.com three times this season (Indiana, IUPUI and Cincinnati), with the remainder of this year's Internet video broadcast schedule to include home games vs. St. John's (Jan. 16), Syracuse (Jan. 20), Louisville (Feb. 7) and Georgetown (Feb. 21).

Joyce Center Arena Renovation On Tap

On Oct. 5, Notre Dame announced plans for a nearly \$25 million renovation of the Joyce Center arena, including new chairback seating, a four-sided digital video scoreboard, and a club/hospitality area (as part of a new two-story addition to be built on the south side of the facility).

The \$24.7 million renovation project has been underwritten with a \$12.5 million leadership gift from **Philip J. Purcell III**, a Notre Dame alumnus and Trustee, and the retired chairman and CEO of Morgan Stanley. Upon completion, the arena will be known as Purcell Pavilion at the Joyce Center. The Purcell gift, combined with other benefactions, including a \$5 million gift from 1959 Notre Dame graduate and Tampa Bay Devil Rays owner **Vince Naimoli**, brings the total contributions to the project to \$22 million.

In accordance with University policies for new construction, work on the renovation will begin after the project is fully funded and designed. The University is actively seeking additional contributions.

Promotional Corner

Here's a rundown of some upcoming promotions and giveaways at future Notre Dame women's basketball games this season. Tickets may be purchased in advance at the Irish athletics ticket office (second floor of the Joyce Center through Gate 1; 574-631-7356), on game day at the Gate 10 ticket windows of the Joyce Center, or via the Internet at Notre Dame's official athletics web site (www.und.com/tickets). Please note — additional promotions and giveaways may be added at a later date, so consult the Notre Dame promotions web site (www.notredamepromotions.com) for the latest information:

Jan. 16 vs. St. John's — Leprechaun Fest (pre-game photos with Irish leprechaun on the upper arena concourse); all fans dressing like a leprechaun will be admitted free ... Notre Dame women's basketball dinner placemats to first 1,000 fans, courtesy of Damon's ... post-game autograph session on upper arena concourse with selected Irish players.

Next Game: St. John's

The Irish come back home for a pair of games next week, beginning Tuesday with a 7 p.m. (ET) matchup vs. St. John's at the Joyce Center. Notre Dame will be seeking to avenge its first-ever loss to the Red Storm, a 66-63 setback last year in Queens.

Coming off its first NCAA Tournament appearance since 1988, SJU (4-10, 0-3 BIG EAST) has been plagued by injuries to key personnel this season and have lost five games by 10 points or less. The Red Storm had a bye earlier this week and get back into action Saturday when they visit Pittsburgh for a 1:30 p.m. (ET) tipoff.







Notre Dame on the BIG EAST Conference and NCAA statistical leaderboards

Individual Statistics							
		В	IG EAST - All Games		NCAA Division I	BIG EA	ST - BIG EAST Games Only
Category		Rank	Leader	Rank	Leader		Leader
Scoring (Top 30 BIG EAST /	Top 50 NC	AA)					
Charel Allen	14.7	16	21.9, Angel McCoughtry, UL	_	25.6, Carrie Moore, W. Michigan	17.5, t-10	23.5, Angel McCoughtry, UL
Tulyah Gaines	11.1					17.5, t-10	
Rebounding (Top 20 BIG EAS	ST / Top 3	0 NCA	A)				
Charel Allen	6.1		11.4, Angel McCoughtry, UL		16.5, Lachelle Lyles, SE Missouri	8.5, 9	14.8, Angel McCoughtry, UL
Assists (Top 15 BIG EAST / T	op 30 NC	AA)					
Tulyah Gaines	3.53		5.07, Renee Montgomery, UCON	<u>N</u> —	7.9, Amanda Rego, San Diego	4.50, t-6	5.00, two players tied
Field Goal Percentage (Top 1	5 BIG EAS						
Melissa D'Amico	.547	7	.615, Charde Houston, UCON	1N —	.777, Crystal Langhorne, Maryland		
Crystal Erwin	.459	_				.700, 2	.714, Charde Houston, UCONN
Free Throw Percentage (Top							
Ashley Barlow	.914		.938, Mel Thomas, UCONN	8	.951, Julie Briody, New Mexico	_	
Charel Allen	.833	6				_	
Tulyah Gaines	.797	9			.846	(11-13), t-7	
Steals (Top 15 BIG EAST / To	•	,					
Charel Allen	2.47	5	3.06, Angel McCoughtry, UL	_	4.6, Whitney Tossie, Appalachian St.	2.50, t-6	3.50, Tulyah Gaines, ND
Ashley Barlow	2.27	7				_	
Tulyah Gaines	2.13	9				3.50, 1	
Breona Gray	1.87	14				2.50, t-6	
3-Point Field Goal Percentag							
Breona Gray	.318		.500, Chelsea Marandola, PC		.550, Kaylynn Fager, Idaho St66	67 (2-3), t-1	two players tied
Blocked Shots (Top 15 BIG E			,				
Erica Williamson	1.36		2.77, Kia Vaughn, RU	_	4.8, Allyssa DeHaan, Michigan St.	_	
Melissa D'Amico	1.20	15					0.75 16: 14 1 1511
Charel Allen	0.67					1.50, t-11	2.75, Kia Vaughn, RU
Offensive Rebounds (Top 15		,	4.70				
Ashley Barlow		t-15	4.72, Angel McCoughtry, UL		not kept		0.50 Marriada Wallon DITT
Melissa D'Amico	1.87					3.00, t-10	6.50, Marcedes Walker, PITT
Defensive Rebounds (Top 15			C 00 Jackie Ademakiel VIII		and loans	0.50.4	0.00 Asset McCauseletes III
Charel Allen	4.53		6.88, Jackie Adamshick, VU		not kept	0.50, 4	9.00, Angel McCoughtry, UL
Minutes Played (Top 15 BIG I Charel Allen	34.33	_	26.07 Chalasa Marandala Di	_	not kent	26.50.0	40.00 Chavente Zelleve DITT
			36.27, Chelsea Marandola, Po		not kept	30.5U, 9	42.00, Shavonte Zellous, PITT
Conference stats through Jan. 12	// NCAA	stats th	rough Jan. 7	324 D	livision I teams		

Conference stats through Jan. 12 // NCAA stats through Jan. 7 **bold** = BIG EAST leader OR NCAA Top 20

Team	Statisti	c

roum Gtationeo		P	IG EAST - All Games		NCAA Division I	BIG EA	ST - BIG EAST Games Only
Category			Leader	Rank	Leader		Leader
Scoring Offense	70.7		80.9, Louisville	78			84.3, Connecticut
Scoring Defense	65.5	14	50.1, Connecticut	190	43.6, LSU	65.5, 7	42.7, Connecticut
Scoring Margin	+5.2	9	+30.8, Connecticut	102	+41.9, North Carolina	+7.0, 4	+41.7, Connecticut
FT Percentage	.779 (239-307)	1	.779, Notre Dame	11	.809, Northern Illinois	.821 (23-28), 1	.821, Notre Dame
FG Percentage	.436 (388-889)	7	.504, Connecticut	67	.536, Maryland	.457 (58-127), 2	.525, Connecticut
FG Pct. Defense	.416 (353-849)	15	.314, Connecticut	206	.289, LSU	.457 (53-116), 15	.295, Connecticut
3-Point FG Pct.	.295 (46-156)	13	.362, Rutgers	_	.429, Montana	.429 (6-14), 1	.429, Notre Dame
3-Point FG Pct. Def.	.382 (86-225)	16	.251, Louisville		not kept	.400 (10-25), 16	.190, Marquette
3-Point FG Made	3.07	14	8.56, DePaul	301	10.2, Santa Clara	3.00, t-12	8.67, DePaul
Rebounding	36.8	12	48.8, Louisville		not kept	35.5, 13	49.0, Louisville
Opponent Reboundin	g 35.5	6	31.4, Connecticut		not kept	35.5, 4	32.0, Connecticut
Rebounding Margin	+1.3	11	+16.4, Connecticut	123	+17.4, Connecticut	+0.0, 10	+13.7, Connecticut
Offensive Rebounds	13.13	10	17.72, Louisville		not kept	13.50, 11	18.50, Louisville
Defensive Rebounds	23.67	15	31.14, Connecticut		not kept	22.00, 15	30.50, Louisville
Blocked Shots	3.67	8	6.77, Rutgers	98	8.1, Baylor	3.50, t-9	7.75, Rutgers
Assists	14.00	t-9	19.29, Connecticut	115	20.9, Arizona State	12.00, 12	18.67, Connecticut
Steals	12.33	1	12.33, Notre Dame	21	17.6, North Carolina	12.50, 1	12.50, Notre Dame
Turnover Margin	+3.60	2	+5.88, South Florida		not kept	+3.50, 3	+4.33, Providence
Turnover Average	18.33		not kept	164	12.1, Villanova		not kept
Assist/Turnover Ratio	0.76	12	1.26, Connecticut		not kept	0.65, 14	1.24, Villanova
Personal Fouls	17.67		not kept	165	12.1, Fordham		not kept

Conference stats through Jan. 12 // NCAA stats through Jan. 7

bold = BIG EAST leader OR NCAA Top 20

324 Division I teams





Feb. 21

Feb. 24

Feb. 26



2006-07 University of Notre Dame Women's Basketball Results

Overall Record: 11-4 (Home: 8-1, Away: 3-3, Neutral: 0-0); BIG EAST Conference Record: 2-0

	Notre	Dame	Highs		
--	-------	------	-------	--	--

								Notic Bullic Highs			
Date ND	NR Opp NR	Opponent	Time/Result	Streak	Record	BEC	Scorer	Rebounder	Assists	<u>Attendance</u>	
Nov. 10		CENTRAL MICHIGAN	W 88-66	W1	1-0		D'Amico-16	Williamson-8	Lechlitner-5	6,702	
Nov. 13		BOWLING GREEN	W 85-81 (ot)	W2	2-0		Gaines-25	Barlow-10	Barlow-4	5,746	
Nov. 16		at Penn State ^{CSTV}	L 49-75	L1	2-1		two with 12	two with 5	two with 2	5,573	
Nov. 19		WESTERN MICHIGAN	W 87-67	W1	3-1		Barlow-17	D'Amico-7	Gaines-9	6,145	
Nov. 24		at USC	L 58-69	L1	3-2		Allen-13	Williamson-9	Barlow-3	2,208	
Nov. 28		RICHMOND	W 87-66	W1	4-2		Allen-22	Williamson-7	Gaines-4	5,629	
Dec. 1		at Michigan	W 61-58	W2	5-2		Allen-15	Barlow-7	Lechlitner-2	3,817	
Dec. 3		INDIANA	L 51-54	L1	5-3		Allen-17	D'Amico-10	Gaines-5	9,494	
Dec. 6	10/9	PURDUECL	W 67-58	W1	6-3		Gray-22	two with 7	two with 5	6,250	
Dec. 16		IUPUI	W 75-65	W2	7-3		D'Amico-20	Barlow-9	Gray-5	5,540	
Dec. 19		at ValparaisoWHME	W 60-59	W3	8-3		Allen-18	two with 8	Barlow-4	1,472	
Dec. 28		PRAIRIE VIEW A&M	W 94-55	W4	9-3		Barlow-21	Barlow-9	Lechlitner-6	6,456	
Dec. 30	4/4	at Tennessee ^{CSS}	L 54-78	L1	9-4		Allen-16	Williamson-7	Gaines-4	19,092	
Jan. 2		 at Seton Hall 	W 64-61	W1	10-4	1-0	Allen-16	Allen-10	Gaines-4	516	
Jan. 10		 CINCINNATI 	W 81-70	W2	11-4	2-0	Gaines-27	two with 7	Gaines-5	5,388	
Jan. 13		 at South Florida^{BETV} 	Noon ET								
Jan. 16		 ST. JOHN'S 	7 p.m. ET								
Jan. 20		 SYRACUSE 	2 p.m. ET								
Jan. 23		 at Marquette^{CSTV} 	8 p.m. CT								
Jan. 27		 at Connecticut^{CPTV} 	7 p.m. ET								
Jan. 31		at Pittsburgh	7 p.m. ET								
Feb. 4		 WEST VIRGINIA^{ESPNU} 	5:30 p.m. ET								
Feb. 7		 LOUISVILLE 	7 p.m. ET								
Feb. 11		DePAUL ^{ESPN2}	5:30 p.m. ET								
Feb. 13		 at Villanova 	7:30 p.m. ET								
Feb. 17		 at Providence 	2 p.m. ET								

BIG EAST Championship (Hartford, Conn. - Hartford Civic Center)

GEORGETOWN

RUTGERS^{BETV}

at DePaul^{CSTV}

 March 3
 BIG EAST First RoundBETV
 TBD

 March 4
 BIG EAST QuarterfinalsESPNU
 TBD

 March 5
 BIG EAST SemifinalsESPNU
 6/8 p.m. ET

 March 6
 BIG EAST FinalESPNU
 7 p.m. ET

NCAA Tournament — First & Second Rounds (Sites: Austin, East Lansing, Hartford, Los Angeles, Minneapolis, Pittsburgh, Raleigh and Stanford)

7 p.m. ET

Noon ET

8 p.m. CT

March 17-18First Round ESPN/ESPN/2TBDMarch 19-20Second Round ESPN/ESPN/2TBD

NCAA Tournament - Regionals (Sites: Dallas, Dayton, Fresno and Greensboro)

March 24-25 Regional Semifinals^{ESPN/ESPN2} TBD March 26-27 Regional Finals^{ESPN/ESPN2} TBD

NCAA Women's Final Four - Cleveland, Ohio (Quicken Loans Arena)

April 1 National Semifinals^{ESPN} 7/9:30 p.m. ET
April 3 National Championship^{ESPN} 8:30 p.m. ET

• = indicates BIG EAST Conference game

NR = national ranking (listed as Associated Press/ESPN-USA Today)
ESPNI/ESPN2/ESPNU = Game to be televised live on ESPN, ESPN2 or ESPNU
CSTV = Game to be televised live on College Sports Television (CSTV)
CSS = Game televised live on Comcast/Charter Sports Southeast
CL = Game televised live on Comcast Local

BETV = Game to be televised live as part of BIG EAST regional package

WHME = Game televised live on WHME-TV in South Bend

Home games listed in ALL CAPS and played at Joyce Center (capacity 11,418)

2	006-07	ATTEN	DANCE
	Totals	Avg.	High
All Games:	90,028	6,002	19,092 (12/30 - UT)
Home:	57,350	6,372	9,494 (12/3 - IU)
Away:	32,678	5,446	19,092 (12/30 - UT)
Neutral:	0		,







2006-07 Notre Dame Women's Basketball Statistics — All Games **Overall Record: 11-4 (Home: 8-1, Away: 3-3, Neutral: 0-0)**

Player	GP-GS	MinAvg.	FG-A	Pct.	3FG-A	Pct.	FT-A	Pct.	OR	DR	Tot.	Avg.	PF-DQ	Α	T	В	S	Pts.	Avg.
Allen, Charel	15-15	515-34.3	90-210	.429	10-39	.256	30-36	.833	23	68	91	6.1	30-0	29	38	10	37	220	14.7
Gaines, Tulyah	15-15	455-30.3	58-118	.492	0-5	.000	51-64	.797	7	28	35	2.3	42-0	53	59	1	32	167	11.1
Barlow, Ashley	15-0	385-25.7	48-112	.429	8-24	.333	53-58	.914	39	42	81	5.4	34-1	31	36	2	34	157	10.5
D'Amico, Melissa	15-15	357-23.8	64-117	.547	0-0	.000	24-31	.774	28	51	79	5.3	37-0	13	20	18	12	152	10.1
Gray, Breona	15-15	418-27.9	36-103	.350	14-44	.318	19-26	.731	15	28	43	2.9	22-0	30	35	1	28	105	7.0
Williamson, Erica	14-0	216-15.4	34-62	.548	0-0	.000	23-42	.548	26	47	73	5.2	35-0	6	21	19	8	91	6.5
Erwin, Crystal	15-15	294-19.6	34-74	.459	8-20	.400	9-10	.900	17	36	53	3.5	35-2	13	30	2	7	85	5.7
Lechlitner, Melissa	14-0	310-22.1	16-67	.239	6-23	.261	21-26	.808	5	25	30	2.1	17-0	33	28	0	22	59	4.2
•Smith, Chandrica	5-0	40-8.0	6-19	.316	0-0	.000	5-6	.833	4	2	6	1.2	8-0	2	2	1	3	17	3.4
Ben-Tsvulun, Daniell	e 7-0	18-2.6	1-5	.200	0-0	.000	4-8	.500	1	3	4	0.6	4-0	0	3	1	0	6	0.9
Tsipis, Amanda	7-0	17-2.4	1-2	.500	0-1	.000	0-0	.000	2	0	2	0.3	1-0	0	0	0	2	2	0.3
Team									30	25	55	3.7			3				
Notre Dame	15	3025	388-889	.436	46-156	.295	239-307	.779	197	355	552	36.8	265-3	210	275	55	185	1061	70.7
Opponents	15	3025	353-849	.416	86-225	.382	190-269	.706	191	341	532	35.5	249-2	228	329	54	127	982	65.5

Deadball Rebounds: Notre Dame 32, Opponents 28 // • = no longer on team

Score by Periods	1st	2nd	ОТ	Total
Notre Dame	474	580	7	- 1061
Opponents	447	532	3	- 982

2006-07 Notre Dame Women's Basketball Statistics — BIG EAST Games **Overall Record: 2-0 (Home: 1-0, Away: 1-0)**

Player	GP-GS	MinAvg.	FG-A	Pct.	3FG-A	Pct.	FT-A	Pct.	OR	DR	Tot.	Avg.	PF-DQ	Α	Т	В	s	Pts.	Avg.
Allen, Charel	2-2	73-36.5	16-36	.444	1-2	.500	2-2	1.000	4	13	17	8.5	2-0	6	5	3	5	35	17.5
Gaines, Tulyah	2-2	69-34.5	12-24	.500	0-0	.000	11-13	.846	0	8	8	4.0	3-0	9	7	0	7	35	17.5
Gray, Breona	2-2	67-33.5	6-14	.429	2-3	.667	2-2	1.000	1	3	4	2.0	2-0	2	7	1	5	16	8.0
Barlow, Ashley	2-0	55-27.5	6-15	.400	2-4	.500	1-2	.500	3	3	6	3.0	5-0	5	7	0	3	15	7.5
Erwin, Crystal	2-2	32-16.0	7-10	.700	1-2	.500	0-0	.000	5	2	7	3.5	5-0	0	4	0	2	15	7.5
D'Amico, Melissa	2-2	49-24.5	6-15	.400	0-0	.000	2-2	1.000	6	7	13	6.5	6-0	0	3	2	2	14	7.0
Williamson, Erica	2-0	30-15.0	4-6	.667	0-0	.000	4-6	.667	3	6	9	4.5	5-0	2	1	1	0	12	6.0
Lechlitner, Melissa	ı 1-0	23-23.0	1-6	.167	0-2	.000	1-1	1.000	1	0	1	1.0	0-0	0	2	0	1	3	3.0
Ben-Tsvulun, Daniell	e 1-0	1-1.0	0-0	.000	0-0	.000	0-0	.000	0	0	0	0.0	0-0	0	0	0	0	0	0.0
Tsipis, Amanda	2-0	1-0.5	0-1	.000	0-1	.000	0-0	.000	0	0	0	0.0	0-0	0	0	0	0	0	0.0
Team									4	2	6	3.0			1				
Notre Dame	2	400	58-127	.457	6-14	.429	23-28	.821	27	44	71	35.5	28-0	24	37	7	25	145	72.5
Opponents	2	400	53-116	.457	10-25	.400	15-26	.577	25	46	71	35.5	30-0	32	44	5	18	131	65.5

Deadball Rebounds: Notre Dame 3, Opponents 3

Score by Periods	1st	2nd		Total
Notre Dame	67	78	_	145
Opponents	64	67	_	131







2006-07 Notre Dame Women's Basketball Statistics — Home GamesOverall Record: 8-1

Player	GP-GS	MinAvg.	FG-A	Pct.	3FG-A	Pct.	FT-A	Pct.	OR	DR	Tot.	Avg.	PF-DQ	Α	Т	В	S	Pts.	Avg.
Allen, Charel	9-9	298-33.1	53-121	.438	7-21	.333	17-19	.895	15	38	53	5.9	12-0	23	24	7	22	130	14.4
Gaines, Tulyah	9-9	275-30.6	43-74	.581	0-1	.000	39-45	.867	5	17	22	2.4	24-0	40	31	1	17	125	13.9
D'Amico, Melissa	9-9	218-24.2	47-71	.662	0-0	.000	23-28	.821	18	31	49	5.4	21-0	11	14	11	9	117	13.0
Barlow, Ashley	9-0	235-26.1	28-67	.418	6-12	.500	45-47	.957	23	28	51	5.7	18-0	18	16	1	19	107	11.9
Gray, Breona	9-9	246-27.3	24-58	.414	9-25	.360	11-13	.846	8	18	26	2.9	18-0	24	23	1	17	68	7.6
Erwin, Crystal	9-9	182-20.2	22-48	.458	5-14	.357	9-10	.900	7	22	29	3.2	15-0	9	16	1	5	58	6.4
Williamson, Erica	8-0	116-14.5	19-33	.576	0-0	.000	13-20	.650	16	27	43	5.4	16-0	3	11	14	4	51	6.4
•Smith, Chandrica	3-0	24-8.0	5-14	.357	0-0	.000	5-6	.833	4	1	5	1.7	6-0	0	0	1	2	15	5.0
Lechlitner, Melissa	9-0	198-22.0	9-40	.225	2-13	.154	16-20	.800	3	16	19	2.1	9-0	27	20	0	17	36	4.0
Ben-Tsvulun, Daniell	e 5-0	17-3.4	1-5	.200	0-0	.000	4-8	.500	1	3	4	8.0	4-0	0	3	1	0	6	1.2
Tsipis, Amanda	5-0	16-3.2	1-1	1.000	0-0	.000	0-0	.000	2	0	2	0.4	1-0	0	0	0	2	2	0.4
Team									21	14	35	3.9			3				
Notre Dame	9	1825	252-532	.474	29-86	.337	182-216	.843	123	215	338	37.6	144-0	155	161	38	114	715	79.4
Opponents	9	1825	218-519	.420	54-138	.391	92-130	.708	108	176	284	31.6	166-2	149	202	19	75	582	64.7

Deadball Rebounds: Notre Dame 17, Opponents 14 // • = no longer on team

Score by Periods	1st	2nd	ОТ		<u>Total</u>
Notre Dame	316	392	7	_	715
Opponents	270	309	3	_	582

2006-07 Notre Dame Women's Basketball Statistics — Away Games Overall Record: 3-3 (Away: 3-3, Neutral: 0-0)

Player	GP-GS	MinAvg.	FG-A	Pct.	3FG-A	Pct.	FT-A	Pct.	OR	DR	Tot.	Avg.	PF-DQ	Α	Т	В	S	Pts.	Avg.
Allen, Charel	6-6	217-36.2	37-89	.416	3-18	.167	13-17	.765	8	30	38	6.3	18-0	6	14	3	15	90	15.0
Barlow, Ashley	6-0	150-25.0	20-45	.444	2-12	.167	8-11	.727	16	14	30	5.0	16-1	13	20	1	15	50	8.3
Gaines, Tulyah	6-6	180-30.0	15-44	.341	0-4	.000	12-19	.632	2	11	13	2.2	18-0	13	28	0	15	42	7.0
Williamson, Erica	6-0	100-16.7	15-29	.517	0-0	.000	10-22	.455	10	20	30	5.0	19-0	3	10	5	4	40	6.7
Gray, Breona	6-6	172-28.7	12-45	.267	5-19	.263	8-13	.615	7	10	17	2.8	4-0	6	12	0	11	37	6.2
D'Amico, Melissa	6-6	139-23.2	17-46	.370	0-0	.000	1-3	.333	10	20	30	5.0	16-0	2	6	7	3	35	5.8
Lechlitner, Melissa	5-0	112-22.4	7-27	.259	4-10	.400	5-6	.833	2	9	11	2.2	8-0	6	8	0	5	23	4.6
Erwin, Crystal	6-6	112-18.7	12-26	.462	3-6	.500	0-0	.000	10	14	24	4.0	20-2	4	14	1	2	27	4.5
•Smith, Chandrica	2-0	16-8.0	1-5	.200	0-0	.000	0-0	.000	0	1	1	0.5	2-0	2	2	0	1	2	1.0
Ben-Tsvulun, Daniell	e 2-0	1-0.5	0-0	.000	0-0	.000	0-0	.000	0	0	0	0.0	0-0	0	0	0	0	0	0.0
Tsipis, Amanda	2-0	1-0.5	0-1	.000	0-1	.000	0-0	.000	0	0	0	0.0	0-0	0	0	0	0	0	0.0
Team									9	11	20	3.3							
Notre Dame	6	1200	136-357	.381	17-70	.243	57-91	.626	74	140	214	35.7	121-3	55	114	17	71	346	57.7
Opponents	6	1200	135-330	.409	32-87	.368	98-139	.705	83	165	248	41.3	83-0	79	127	35	52	400	66.7

Deadball Rebounds: Notre Dame 15, Opponents 14 // • = no longer on team

Score by Periods	1st	2nd		Total
Notre Dame	158	188	_	346
Opponents	177	223	_	400







2006-07 Single Game Highs & Lows

Team Superlatives

NOTRE DAME HIGH	NOTRE DAME LOW	CATEGORY	OPPONENT HIGH	OPPONENT LOW
94 vs. Prairie View A&M (12/28/06)	49 at Penn State (11/16/06)	Points/Game	81 by Bowling Green (11/13/06)	54 by Indiana (12/3/06)
53 (2nd) vs. Richmond (11/28/06)	22, twice (MR: 1st vs. Indiana, 12/3/06)	Points/Half	49 (2nd) by Tennessee (12/30/06)	19 (1st) by Prairie View A&M (12/28/06)
7 vs. Bowling Green (11/13/06)	7 vs. Bowling Green (11/13/06)	Points/OT	3 by Bowling Green (11/13/06)	3 by Bowling Green (11/13/06)
33 vs. Prairie View A&M (12/28/06)	15 at Penn State (11/16/06)	Field Goals Made	29 by IUPUI (12/16/06	20, twice (MR: by Indiana, 12/3/06)
67 vs. Bowling Green (11/13/06)	50 vs. Purdue (12/6/06)	Field Goal Attempts	64 by Western Michigan (11/19/06)	41 by Penn State (11/16/06)
.544 vs. Richmond (11/28/06)	.268 at Penn State (11/16/06)	FG Percentage	.488 by Penn State (11/16/06)	.368, twice (MR: by PVAMU, 12/28/06)
7 vs. Richmond (11/28/06)	0 vs. Prairie View A&M (12/28/06)	3-Point FG Made	11 by Bowling Green (11/13/06)	0 by Seton Hall (1/2/07)
20 at Michigan (12/1/06)	1 vs. Prairie View A&M (12/28/06)	3-Point FG Attempts	23 by Bowling Green (11/13/06)	5 by Seton Hall (1/2/07)
.600 vs. Cincinnati (1/10/07)	.000 vs. Prairie View A&M (12/28/06)	3-Point FG Percentage	.556 by Central Michigan (11/10/06)	.000 by Seton Hall (1/2/07)
28 vs. Prairie View A&M (12/28/06)	5 at Seton Hall (1/2/07)	Free Throws Made	29 by Penn State (11/16/06)	4 by Cincinnati (1/10/07)
34 vs. Prairie View A&M (12/28/06)	8 at Seton Hall (1/2/07)	Free Throw Attempts	33 by Penn State (11/16/06)	6 by IUPUI (12/16/06)
.909 vs. Indiana (12/3/06)	.412 at USC (11/24/06)	FT Percentage	.923 by Western Michigan (11/19/06	.400 by Cincinnati (1/10/07)
45 vs. Bowling Green (11/13/06)	28 at Penn State (11/16/06)	Rebounds	54 by USC (11/24/06)	27 by Indiana (12/3/06)
27 vs. Western Michigan (11/19/06)	4 at Michigan (12/1/06)	Assists	22 by IUPUI (12/16/06)	10 by Michigan (12/1/06)
18 vs. Prairie View A&M (12/28/06)	7 at Valparaiso (12/19/06)	Steals	16 by Tennessee (12/30/06)	5, twice (MR: by IUPUI, 12/16/06)
9 vs. Central Michigan (11/10/06)	1 vs. Indiana (12/3/06)	Blocked Shots	12 by Tennessee (12/30/06)	0, twice (MR: by Cincinnati, 1/10/07)
29 at Tennessee (12/30/06)	14 at Penn State (11/16/06)	Turnovers	30 by Michigan (12/1/06)	15, twice (MR: by Tennessee, 12/30/06)
26 at Penn State (11/16/06)	11 vs. Purdue (12/6/06)	Fouls	22, twice (MR: by PVAMU, 12/28/06)	10 by Tennessee (12/30/06)

Individual Superlatives

	NOTRE DAME	OPPONENT
Points Scored	27 by Tulyah Gaines vs. Cincinnati (1/10/07)	22 by two players (MR: Candace Parker of Tennessee, 12/30/06)
Field Goals Made	10 by Charel Allen vs. Richmond (11/28/06)	8 by Betsy Rietema of Valparaiso (12/19/06)
Field Goal Attempts	20, twice (MR: by Charel Allen vs. Cincinnati, 1/10/07)	19 by Katie Gearlds of Purdue (12/6/06)
Highest FG Percentage (min. 5 made)	.875 (7-8) by Erica Williamson vs. Prairie View A&M (12/28/06)	.750 (6-8) by Megan Thorburn of Bowling Green (11/13/06)
3-Point Field Goals Made	4 by Breona Gray vs. Purdue (12/6/06)	5 by two players (MR: Shannon Bobbitt of Tennessee, 12/30/06)
3-Point Field Goal Attempts	7 by two players (MR: Breona Gray vs. Purdue, 12/6/06)	9 by Karen Twehues of Cincinnati (1/10/07)
3-Point FG Percentage (min. 2 made)	.750 (3-4) by two players (MR: Ashley Barlow vs. WMU, 11/19/06)	1.000** (4-4) by Candace Wilson of Central Michigan (11/10/06)
Free Throws Made	13 by Ashley Barlow vs. Prairie View A&M (12/28/06)	12 by Kate Achter of Bowling Green (11/13/06)
Free Throw Attempts	13 by Ashley Barlow vs. Prairie View A&M (12/28/06)	14 by Kate Achter of Bowling Green (11/13/06)
Free Throw Percentage (min. 3 made)	1.000 (13-13*) by Ashley Barlow vs. Prairie View A&M (12/28/06)	1.000 (10-10) by Tyra Grant of Penn State (11/16/06)
Rebounds	10 by three players (MR: Charel Allen at Seton Hall, 1/2/07)	17 by Shay Murphy of USC (11/24/06)
Assists	9 by Tulyah Gaines vs. Western Michigan (11/19/06)	9 by Kate Achter of Bowling Green (11/13/06)
Steals	6 by Ashley Barlow vs. Western Michigan (11/19/06)	5 by two players (MR: Lindsay Wisdom-Hylton of Purdue, 12/6/06)
Blocked Shots	5 by Erica Williamson vs. Central Michigan (11/10/06)	5 by Candace Parker of Tennessee (12/30/06)
Turnovers	7 by Ashley Barlow at Michigan (12/1/06)	9 by Carrie Moore of Western Michigan (11/19/06)
Minutes Played	40 by Charel Allen vs. Bowling Green (11/13/06)	43 by Ali Mann of Bowling Green (11/13/06)

^{* =} tied school and Joyce Center records // ** = Joyce Center opponent record







2006-07 Notre Dame Game-By-Game Team Statistics

	Ove	erall	3-P	oint			Rebs.						
Opponent (Attendance)	FG-A	Pct.	FG-A	Pct.	FT-A	Pct.	Off-Def-Tot	PF-DQ	Α	TO	В	S	Pts
NOTRE DAME (6,702)	29-60	.483	4-7	.571	26-31	.839	20-19-39	21-0	14	17	9	11	88
vs. Central Michigan	22-54	.407	5-9	.556	17-20	.850	15-14-29	20-2	13	22	3	8	66
NOTRE DAME (5,746)	29-67	.433	4-14	.286	23-28	.821	18-27-45	22-0	13	19	6	14	85
vs. Bowling Green	25-57	.439	11-23	.478	20-28	.714	10-23-33	21-0	18	19	5	9	81
Notre Dame	15-56	.268	3-14	.214	16-23	.696	10-18-28	26-1	7	14	2	13	49
at PENN STATE (5,573)	20-41	.488	6-14	.429	29-33	.879	6-33-39	18-0	13	21	6	6	75
NOTRE DAME (6,145)	31-58	.534	5-10	.500	20-23	.870	9-24-33	15-0	27	17	2	15	87
vs. Western Michigan	25-64	.391	5-19	.263	12-13	.923	16-20-36	19-0	17	24	1	10	67
Notre Dame	25-66	.379	1-12	.083	7-17	.412	14-24-38	24-0	10	19	3	16	58
at USC (2,208)	24-63	.381	5-16	.313	16-25	.640	21-33-54	16-0	15	27	7	5	69
NOTRE DAME (5,629)	31-57	.544	7-17	.412	18-22	.818	9-26-35	18-0	17	16	3	9	87
vs. Richmond	25-58	.431	7-15	.467	9-19	.471	12-19-31	22-0	18	21	0	6	66
NOTRE DAME	22-62	.355	5-20	.250	12-17	.706	15-17-32	20-0	4	17	2	15	61
at Michigan (3,817)	21-49	.429	6-15	.400	10-20	.500	17-28-45	14-0	10	30	4	8	58
Notre Dame (9,494)	20-58	.345	1-14	.071	10-11	.909	15-26-41	16-0	14	21	1	8	51
vs. INDIANA	20-48	.417	4-11	.364	10-12	.833	4-23-27	12-0	12	20	2	9	54
NOTRE DAME (6,250)	24-50	.480	4-9	.444	15-17	.882	11-26-37	11-0	18	23	2	14	67
vs. Purdue	23-59	.390	5-18	.278	7-10	.700	12-16-28	14-0	15	20	3	10	58
NOTRE DAME (5,540)	25-57	.439	1-9	.111	24-30	.800	11-22-33	12-0	17	15	5	11	75
vs. IUPUI	29-63	.460	2-9	.222	5-6	.833	12-24-36	19-0	22	23	2	5	65
NOTRE DAME	24-53	.453	1-5	.200	11-17	.647	10-27-37	15-0	11	16	3	7	60
at Valparaiso (1,472)	21-57	.368	7-18	.389	10-16	.625	12-21-33	12-0	11	15	1	9	59
NOTRE DAME (6,456)	33-64	.516	0-1	.000	28-34	.824	17-26-43	15-0	23	15	5	18	94
vs. Prairie View A&M	21-57	.368	5-14	.357	8-12	.667	13-18-31	22-0	15	28	3	8	55
Notre Dame	22-54	.407	4-10	.400	6-9	.667	11-29-40	22-2	11	29	5	9	54
at TENNESSEE (19,092)	24-63	.381	8-19	.421	22-29	.759	16-23-39	10-0	17	15	12	16	78
•NOTRE DAME	28-66	.424	3-9	.333	5-8	.625	14-25-39	14-0	12	19	2	11	64
at Seton Hall (516)	25-57	.439	0-5	.000	11-16	.688	11-27-38	13-0	13	19	5	8	61
•NOTRE DAME (5,388)	30-61	.492	3-5	.600	18-20	.900	13-19-32	14-0	12	18	5	14	81
vs. Cincinnati	28-59	.475	10-20	.500	4-10	.400	14-19-33	17-0	19	25	0	10	70

Winners listed in ALL CAPS // Attendance listed next to home team (where applicable) // • = BIG EAST Conference game 1 = BIG EAST Championship (Hartford, Conn.)







2006-07 Notre Dame Points-Rebounds-Assists

Opponent	Gaines	Allen	Tsipis	Barlow	Smith^	Lechlitner	Schrader*	Ben-Tsvulun	Gray	D'Amico	Erwin	Williamson
CENTRAL MICHIGAN	5-1-4	15-1-2	0-0-0	7-2-1	11-4-0	7-2-5		0-0-0	13-4-1	16-5-1	8-6-0	6-8-0
BOWLING GREEN	25-6-2	21-6-1	DNP	19-10-4	0-0-0	0-1-1		DNP	6-2-3	2-1-0	8-6-1	4-4-1
at Penn State	12-1-2	12-3-0	DNP	2-3-1	0-1-2	11-5-1		DNP	2-3-0	2-1-0	2-5-1	6-4-0
WESTERN MICHIGAN	8-2-9	12-5-2	0-0-0	17-4-1	4-1-0	6-4-5		0-1-0	10-1-5	16-7-3	14-5-2	DNP
at USC	6-2-2	13-8-2	DNP	7-6-3	2-0-0	4-0-0		0-0-0	0-3-2	7-4-0	7-3-1	12-9-0
RICHMOND	7-3-4	22-6-1	0-0-0	11-5-3	DNP	10-3-3		3-2-0	0-2-2	15-4-2	10-2-1	9-7-1
at Michigan	11-1-0	15-3-0	DNP	14-7-1	DNP	3-1-2		DNP	3-3-1	4-6-0	3-3-0	8-5-0
INDIANA	4-2-5	17-9-3	DNP	6-6-1	DNP	2-4-2		DNP	7-1-1	15-10-2	0-2-0	0-3-0
PURDUE	20-1-5	9-6-5	DNP	8-5-3	DNP	0-1-2		DNP	22-7-2	8-7-0	0-3-1	0-2-0
IUPUI	16-2-3	4-5-2	DNP	11-9-1	DNP	4-1-3		DNP	4-4-5	20-5-2	7-2-1	9-4-0
at Valparaiso	1-0-1	18-8-0	DNP	12-6-4		3-3-3		DNP	9-3-0	12-8-1	2-3-1	3-3-1
PRAIRIE VIEW A&M	13-2-3	11-8-4	2-2-0	21-9-2		4-2-6		3-1-0	4-2-4	17-4-1	4-2-3	15-8-0
at Tennessee	4-4-4	16-6-1	0-0-0	7-3-1		2-2-0		0-0-0	9-4-2	4-4-1	5-4-1	7-7-1
•at Seton Hall	8-5-4	16-10-3	0-0-0	8-5-3	•	DNP		DNP	14-1-1	6-7-0	8-6-0	4-2-1
•CINCINNATI	27-3-5	19-7-3	0-0-0	7-1-2		3-1-0		0-0-0	2-3-1	8-6-0	7-1-0	8-7-1

Home games in ALL CAPS DNP = did not play

^{* =} will miss 2006-07 season (injury)

 $^{^{\}wedge}$ = no longer on team

^{• =} BIG EAST Conference game

^{1 =} BIG EAST Championship (Hartford, Conn.)





2006-07 Miscellaneous Statistics

ALL GAMESvs. BIG EAST OPPONENTSMost First Half Points Scored48 vs. Prairie View A&M (12/28)37 vs. Cincinnati (1/10)Most First Half Points Allowed38 by Bowling Green (11/13)34 by Cincinnati (1/10)

Most Second Half Points Scored53 vs. Richmond (11/28)44 vs. Cincinnati (1/10)Most Second Half Points Allowed49 by Tennessee (12/30)36 by Cincinnati (1/10)

Fewest First Half Points Scored22, twice (MR: vs. Indiana, 12/3)30 at Seton Hall (1/2)Fewest First Half Points Allowed19 by Prairie View A&M (12/28)30 by Seton Hall (1/2)

Fewest Second Half Points Scored27, twice (MR: at Tennessee, 12/30)34 at Seton Hall (1/2)Fewest Second Half Points Allowed24 by Purdue (12/6)31 by Seton Hall (1/2)

Largest Leads

Notre Dame: 41, twice — 92-51 (3:54, 2nd) and 94-53 (1:38, 2nd) vs. Prairie View A&M (ND 94-55), 12/28

Opponent: 34 - 74-40 (4:30, 2nd) by Tennessee (UT 78-54), 12/30

Biggest Deficit Overcome in a Win: 13 - 27-14 (6:15, 1st) vs. Bowling Green (ND 85-81 - ot), 11/13

Biggest Halftime Deficit Overcome in a Win: 8 – 34-26 vs. Purdue (ND 67-58), 12/6 Biggest Lead Surrendered in a Loss: 8 – 41-33 (11:54, 2nd) vs. Indiana (IU 54-51), 12/3

Biggest Halftime Lead Surrendered in a Loss: None

Halftime Leads: ND: 7 (ND Record - 7-0; 1-0 vs. BIG EAST) // Opponents: 6 (ND Record - 2-4; 0-0 vs. BIG EAST) // Ties: 2 (ND Record - 2-0; 1-0 vs. BIG EAST)

Rebound Advantage: ND: 9 (ND Record — 7-2; 1-0 vs. BIG EAST) // Opponents: 6 (ND Record — 3-3; 1-0 vs. BIG EAST)

Bench Scoring Advantage: ND: 12 (ND Record — 10-2; 1-0 vs. BIG EAST) // Opponents: 3 (ND Record — 1-2; 1-0 vs. BIG EAST)

Notre Dame Margin: +107 points, +7.1 ppg. (ND — 332 pts., 22.1 ppg.; Opponents — 225 pts., 15.0 ppg.)

Point Differential	1_	3	4	9	10	11	20	21	22	24	26	39
Notre Dame Wins	1	2	1	1	1	1	1	1	1	0	0	1
Notre Dame Losses	0	1	0	0	0	1	0	0	0	1	1	0

Starting Lineups (F-C-G-G) & W-L Marks ALL GAMES vs. BIG EAST OPPONENTS

Erwin, D'Amico, Gaines, Allen, Gray2-0

Complete Games Played: 0 // Opponents: 3

Most Minutes (Overtime Game): 40, Charel Allen vs. Bowling Green, 11/13 Most Minutes (Regulation Game): 40-, Tulyah Gaines at Tennessee, 12/30

Scoring

Double-Figure Games: 45 (Allen 13, Barlow 7, D'Amico 7, Gaines 7, Gray 4, Erwin 2, Lechlitner 2, Williamson 2, Smith 1) // Opponents: 44

20-29-Point Games: 8 (Gaines 3, Allen 2, Barlow 1, D'Amico 1, Gray 1) // Opponents: 3

30-39-Point Games: 0 // Opponents: 0

Game-High Honors*: 8 (Allen 3, Gaines 2, Barlow 1, D'Amico 1, Gray 1) Team-High Honors*: 16 (Allen 8, Gaines 3, Barlow 2, D'Amico 2, Gray 1)

Rebounding

Double-Figure Games: 3 (Allen 1, Barlow 1, D'Amico 1) // Opponents: 6 **Game-High Honors***: 8 (Allen 2, Barlow 2, D'Amico 2, Williamson 2)

Team-High Honors*: 18 (D'Amico 5, Williamson 5, Barlow 4, Allen 3, Erwin 1, Gray 1, Lechlitner 1)

Assists

Double-Figure Games: 0 // Opponents: 0

Game-High Honors*: 9 (Gaines 5, Lechlitner 2, Allen 1, Barlow 1)

Team-High Honors*: 17 (Gaines 8, Barlow 3, Lechlitner 3, Allen 1, Gray 1, Smith 1)

Double-Doubles

Points/Rebounds: 3 (Allen 1 - SHU; Barlow 1 - BG; D'Amico 1 - IU) // Opponents: 4



^{* =} totals may not add up to games played due to ties





The Last Time It Happened...

```
Notre Dame recorded a .....
30-point win ..... was on 12/28/06 - ND 94, Prairie View A&M 55 (39 points)*
40-point win ..... was on 11/26/02 - ND 107, Cleveland State 65 (42 points)*
50-point win ..... was on 3/4/01 - ND 89, Georgetown 33 (56 points) (BIG EAST Championship Quarterfinal at Storrs, Conn.)
30-point loss ..... was on 3/17/02 - Tennessee 89, ND 50 (39 points) (NCAA Mideast Region Second Round at Knoxville, Tenn.)
Notre Dame shot .....
60% on FGs ..... was on 12/11/04 - 60.4% (29-48) vs. Washington (ND 72-58)*
65% on FGs ..... was on 2/12/97 - 68.0% (34-50) vs. Boston College (ND 91-64)*
90% on FTs ..... was on 1/10/07 - 90.0% (18-20) vs. Cincinnati (ND 81-70)*
won 10 games in a row ..... was from 1/16/05 thru 2/15/05 - 10 straight
won 15 games in a row ..... was from 11/17/00 thru 2/14/01 - 23 straight
won 20 games in a row ..... was from 11/17/00 thru 2/14/01 - 23 straight
lost 5 games in a row ..... was from 3/21/91 thru 11/24/91 — 5 straight (across two seasons)
    • lost 5 games in a row (one season) ..... was from 2/16/82 thru 3/6/82 — 5 straight
scored 100 points ..... was on 11/26/02 (ND 107, Cleveland State 65)*
    • scored 100 points on the road ..... never
    • scored 100 points at a neutral site ..... was on 11/24/89 vs. Liberty (ND 113-35) (Rotary Classic at Orlando, Fla.)
    • scored 100 points & lost ..... never
allowed 100 points ..... was on 12/8/98 (Connecticut 106, ND 81)*
scored less than 50 points ..... was on 11/16/06 (Penn State 75, ND 49)
allowed less than 50 points ..... was on 2/4/06 (ND 66, Providence 48)*
played an overtime game ..... was on 11/13/06 (ND 85, Bowling Green 81 - ot)*
    • played a multiple-overtime game ..... was on 11/30/97 (ND 93, UCLA 91 - 2ot)
rallied from a double-digit deficit to win ..... was on 1/2/07 - 10 points (8-18, 11:13, 1st) at Seton Hall (ND 64-61)
won on a "last second" shot ..... was on 1/10/06 (ND 67, Marquette 65 - ot - Megan Duffy layup at 0:00 in overtime)*
lost on a "last second" shot ..... was on 1/12/02 (Villanova 60, ND 59 - Mimi Riley jumper at 0:00.4)
had five double-figure scorers ..... was on 12/28/06 (ND 94, Prairie View A&M 55) - Ashley Barlow 21, Melissa D'Amico 17, Erica Williamson 15, Tulyah Gaines 13, Charel Allen 11*
had six double-figure scorers ..... was on 11/12/04 (ND 92, Illinois State 73) — Courtney LaVere 18, Megan Duffy 15, Charel Allen 14, Jacqueline Batteast 13, Teresa Borton 11,
   Crystal Erwin 10* (Preseason WNIT First Round at Notre Dame, Ind.)
had seven double-figure scorers ..... was on 2/6/97 (ND 90, Syracuse 73) — Rosanne Bohman 16, Mollie Peirick 15, Katryna Gaither 14, Kari Hutchinson 11, Sheila McMillen 11,
   Beth Morgan 11, Jeannine Augustin 10
had no double-figure scorers ..... was on 2/8/04 (Seton Hall 51, ND 45)
had two double-figure rebounders ..... was on 1/26/05 (ND 72, St. John's 65) - Jacqueline Batteast 10, Crystal Erwin 10*
had two players with "double-doubles" ..... was on 1/26/05 (ND 72, St. John's 65) - Crystal Erwin (14 pts., 10 reb.), Megan Duffy (14 pts., 10 asst.) & Jacqueline Batteast (10
   pts., 10 reb.)*
had three players with "double-doubles" ..... was on 1/26/05 (ND 72, St. John's 65) — Crystal Erwin (14 pts., 10 reb.), Megan Duffy (14 pts., 10 asst.) & Jacqueline Batteast (10
   pts.. 10 reb.)*
had two 20-point scorers ..... was on 12/6/06 (ND 67, Purdue 58) - Breona Gray 22, Tulyah Gaines 20*
had three 20-point scorers ..... was on 1/7/99 (ND 111, West Virginia 90) — Danielle Green 28, Sheila McMillen 26, Ruth Riley 23*
made 10 three-point field goals ..... was on 3/3/02 (Syracuse 84, ND 79) - 10-26 (38.5%) on threes (BIG EAST Championship Quarterfinal at Piscataway, N.J.)
committed 10 turnovers or less ..... was on 3/19/06 (Boston College 78, ND 61) - 8 turnovers (NCAA Albuquerque Region First Round at West Lafayette, Ind.)
committed 25 turnovers or more ..... was on 12/30/06 (Tennessee 78, ND 54) — 29 turnovers
forced 25 turnovers or more ..... was on 1/10/07 (ND 81, Cincinnati 70) - 25 turnovers*
An Irish player had .....
25 points ..... was on 1/10/07 — Tulyah Gaines (27) vs. Cincinnati (ND 81-70)*
30 points ..... was on 1/10/06 - Megan Duffy (32) vs. Marquette (ND 67-65 - ot)*
35 points ..... was on 2/22/00 - Ruth Riley (36) vs. Miami (ND 83-68)*
40 points ..... was on 1/30/99 - Ruth Riley (41) at Providence (ND 97-59) (school record)
15 rebounds ..... was on 2/23/03 — Jacqueline Batteast (18) at Connecticut (UC 77-59)
20 rebounds ..... was on 1/20/88 — Heidi Bunek (20) at DePaul (DPU 80-77)
10 assists ..... was on 2/26/05 - Megan Duffy (10) vs. West Virginia (ND 82-57)*
5 blocks ..... was on 11/10/06 - Erica Williamson (5) vs. Central Michigan (ND 88-66)*
5 steals ..... was on 12/28/06 - Charel Allen (5) vs. Prairie View A&M (ND 94-55)*
a "double-double" ..... was on 1/2/07 — Charel Allen (16 pts., 10 reb.) at Seton Hall (ND 64-61)
a "triple-double" ..... was on 2/15/90 — Sara Liebscher (17 pts., 12 reb., 10 asst.) vs. Detroit (ND 99-58)* (only triple-double in school history)
20 pts & 10 rebs ..... was on 2/9/05 - Jacqueline Batteast (23 pts., 10 reb.) at Providence (ND 75-57)
20 pts & 20 rebs ..... was on 1/20/88 — Heidi Bunek (25 pts., 20 reb.) at DePaul (DPU 80-77)
a 4-point play ..... was on 2/16/03 - Alicia Ratay (2:24, 1st) at Providence (ND 67-61)
a halfcourt shot ..... was on 1/2/07 - Breona Gray (0:00, 1st) at Seton Hall (ND 64-61)
An opposing player had .....
25 points ..... was on 2/12/06 — Allie Quigley (26), DePaul (DPU 79-50)
30 points ..... was on 1/28/98 - Jen Beisel (30), Villanova (VU 70-54)*
35 points ..... was on 1/16/95 — Angela Simpson (37), Northwestern State (La.) (NSU 103-93) (NWIT Semifinal at Amarillo, Texas)
10 rebounds ..... was on 12/30/06 — Candace Parker (10), Tennessee (UT 78-54)
15 rebounds ..... was on 11/24/06 — Shay Murphy (17), USC (USC 69-58)
20 rebounds ..... was on 1/8/89 - Wendy Scholtens (20), Vanderbilt (VU 86-64)
10 assists ..... was on 2/7/06 - Liad Suez-Karni (10), Villanova (VU 69-65 - ot)*
5 blocks ..... was on 12/30/06 — Candace Parker (5), Tennessee (UT 78-54)
5 steals ..... was on 12/6/06 - Lindsay Wisdom-Hylton (5), Purdue (ND 67-58)*
a "double-double" ..... was on 1/10/07 - Shelly Bellman (13 pts., 10 reb.), Cincinnati (ND 81-70)*
a "triple-double" ..... was on 2/7/06 - Liad Suez-Karni (14 pts., 10 reb., 10 asst.), Villanova (VU 69-65 - ot)*
```

* = indicates Notre Dame home game





2006-07 Notre Dame Women's Basketball Box Scores



Notre Dame 88, Central Michigan 66 November 10, 2006 Joyce Center (Notre Dame, Ind.)

Central Michigan (66)

Player	min	fg-a	3fg-a	ft-a	reb	ast	pf	tp
Westover	33	3-13	0-0	0-0	2	3	4	6
Skufca	23	2-5	1-2	1-1	5	1	5	6
Verhoff	18	0-1	0-0	0-0	2	0	1	0
Wilson	31	4-8	4-4	5-6	2	3	0	17
Hurd	32	5-13	0-1	5-5	7	0	1	15
Houghton	16	3-4	0-0	2-2	2	0	5	8
Holman	4	0-1	0-0	0-0	0	1	0	0
Luckett	13	0-1	0-0	1-2	3	0	1	1
Chan	22	4-7	0-2	2-2	1	5	2	10
Heike	8	1-1	0-0	1-2	1	0	1	3
Team					4			
Totals	200	22-54	5-9	17-20	29	13	20	66

Notre Dame (88)

HOU Dun	10 100	"						
Player	min	fg-a	3fg-a	ft-a	reb	ast	pf	tp
Erwin	20	3-6	0-0	2-2	6	0	1	8
D'Amico	15	5-8	0-0	6-6	5	1	4	16
Gaines	27	2-5	0-0	1-1	1	4	3	5
Allen	27	4-8	1-3	6-6	1	2	0	15
Gray	32	4-8	2-3	3-4	4	1	2	13
Tsipis	3	0-0	0-0	0-0	0	0	0	0
Barlow	20	3-5	1-1	0-0	2	1	3	7
Smith	9	4-10	0-0	3-4	4	0	4	11
Lechlitner	24	2-5	0-0	3-4	2	5	0	7
Ben-Tsvulun	3	0-1	0-0	0-0	0	0	1	0
Williamson	20	2-4	0-0	2-4	8	0	3	6
Team					6			
Totals	200	29-60	4-7	26-31	39	14	21	88

Central Michigan 22 44 **Notre Dame** 49

FG Pct: Central Michigan 40.7, Notre Dame 48.3. 3-PT FG Pct: Central Michigan 55.6, Notre Dame 57.1. FT Pct: Central Michigan 85.0, Notre Dame 83.9. Turnovers: Central Michigan 22, Notre Dame 17. Blocked Shots: Central Michigan 3, Notre Dame 9 (Williamson 5). Steals: Central Michigan 8 (Skufca 3), Notre Dame 11 (four with 2). Attendance: 6,702.

NOTES: Notre Dame now is 22-8 (.733) all-time in season openers, including a 12-game winning streak that corresponds exactly with the program's membership in the BIG EAST Conference ... the Irish are 28-14 (.667) against Mid-American Conference schools, with a 17-4 (.807) against wind-American Conference schools, with a 17-4 (.810) mark at home; Notre Dame also has won its last 11 games against current MAC members ... the 88 points scored by the Irish are their highest point total since Nov. 12, 2004, when they defeated Illinois State, 92-73 in the opening round of the Preseason WNIT at the Joyce Center; coincidentally, the block of the Preseason WNIT at the Joyce Center; coincidentally, that also was the earliest season opener in program history prior to this evening ... Notre Dame's .839 free throw percentage was its best with a minimum of 10 attempts since Feb. 19, 2005, when the Irish connected at an .857 rate (18-of-21) in a loss at Rutgers .. Notre Dame improves to 110-10 (.917) when leading at the half since the start of the 2000-01 season ... the Irish also are now 92-3 (.968) when scoring at least 80 points during the past 11-plus seasons (1995-96 to present) ... Notre Dame's crowd of 6,702 was the second-largest season-opening audience in program history, topped only by a gathering of 7,960 on Nov. 18, 2001 vs. Valparaiso (the day the Irish raised their 2001 NCAA championship banner to the rafters) ... Notre Dame is 58-4 (.935) against non-conference opponents at the Joyce Center, dating back to the 1994-95 season ... junior center Melissa D'Amico registered the second "point-a-minute" game of her career — she had a career-high 20 points in 18 minutes vs. Arkansas State on Dec. 17, 2005 at the buel in the Desert in Las Vegas; sophomore forward Chandrica Smith was just as efficient with a career-high 11 points, but her nine minutes played just missed the minimum threshold of 10 minutes to qualify for record-keeping ... Smith's previous scoring high was nine points at Rutgers on Jan. 24, 2006.

Notre Dame 85, Bowling Green 81 (OT) November 13, 2006 Joyce Center (Notre Dame, Ind.)

Bowling Green (81)

Player	min	`fg-a	3fg-a	ft-a	reb	ast	pf	tp
Honegger	36	4-8	4-6	0-0	5	1	4	12
Horne	37	6-17	2-8	2-3	7	0	4	16
Mann	43	4-7	0-0	6-10	5	2	2	14
Thorburn	40	6-8	5-6	0-1	3	3	4	17
Achter	38	4-10	0-1	12-14	5	9	4	20
Taylor	10	0-0	0-0	0-0	0	0	0	0
McCall	7	0-3	0-0	0-0	1	2	2	0
Flynn	14	1-4	0-2	0-0	3	1	1	2
Team					4			
Totals	225	25-57	11-23	20-28	33	18	21	81

Notre Dame (85)

Notre Dame

Player	min	fg-a	3fg-a	ft-a	reb	ast	pf	tp
Erwin	24	3-7	1-1	1-1	6	1	2	8
D'Amico	16	1-2	0-0	0-0	1	0	2	2
Gaines	38	8-15	0-1	9-11	6	2	4	25
Allen	40	9-20	3-7	0-0	6	1	2	21
Gray	38	2-8	0-3	2-3	2	3	3	6
Barlow	34	4-11	0-1	11-12	10	4	3	19
Smith	2	0-0	0-0	0-0	0	0	1	0
Lechlitner	18	0-1	0-1	0-0	1	1	1	0
Williamson	15	2-3	0-0	0-1	4	1	4	4
Team					9			
Totals	225	29-67	4-14	23-28	45	13	22	85
Bowling Gre Notre Dame		38 40 31 47	3 7	- 81 - 85				

FG Pct: Bowling Green 43.9, Notre Dame 43.3. 3-PT FG Pct: Bowling Green 47.8, Notre Dame 28.6. FT Pct: Bowling Green 71.4, Notre Dame 82.1. Turnovers: Bowling Green 19, Notre Dame 19. Blocked Shots: Bowling Green 5 (Honegger 4), Notre Dame 6 (Allen 2). Steals: Bowling Green 9 (Achter 5), Notre Dame 14 (Allen 4). Attendance: 5,746.

NOTES: The double-digit comeback was Notre Dame's first since Feb. 28, 2006, when the Irish climbed from a 15-point hole to defeat Pittsburgh, 72-65 on Senior Night at the Joyce Center ... this was Notre Dame's fifth overtime game in its last 19 outings, with the Irish going 3-2 in extended play over that span ... Notre Dame is 7-5 all-time in overtime games at the Joyce Center, but this win snapped a two-game home OT losing streak for the Irish (first win since Jan. 10, 2006 — a 67-65 conquest of Marquette) ... Notre Dame improves to 3-0 all-time against Bowling Green, including a 2-0 mark in South Bend ... in their three series wins over the Falcons, the Irish have shot a combined .605 from the field (52-of-86) in the second half, with a .500 percentage (15-of-30) on Monday night ... Notre Dame is 64-16 (.800) lifetime against Ohio schools, including a 31-7 (.816) record at the Joyce Center; the Irish also have won 12 consecutive home games against the Buckeye State, dating back more than 13 years ... Notre Dame is 29-14 (.674) against the current Mid-American Conference alignment (18-4, .818, at home) and has won its last 12 games against that league's present membership ... during the past 12 seasons (1995-96 to present), the Irish are 93-3 (.969) when they score at least 80 points ... Notre Dame has scored 80 points in consecutive games for the first time since Dec. 14 & 21, 2002, when they defeated Temple (84-61) and IPFW (82-54) at the Joyce Center ... the Irish have opened the season with back-to-back 80-point efforts for the first time since Nov. 24 & 26, 1995, when they won at Indiana (82-73) and back home vs. Bowling Green (92-67) ... Notre Dame had two 20-point scorers in the same game for the first time since March 21, 2005, when Megan Duffy scored 24 and Jacqueline Batteast tallied 20 in a 70-61 loss to Arizona State in the second round of the NCAA Tournament at Fresno, Calif. ... Ashley Barlow's 19 points narrowly missed giving the Irish three 20-point scorers for the first time since Jan. 7, 1999 vs. West Virginia (Danielle Green 28, Sheila McMillen 26, Ruth Riley 23 in 111-90 win) ... Tulyah Gaines' previous career scoring high was 14 points in an overtime win at Cincinnati on Feb. 25, 2006 ... Charel Allen's previous career scoring high was 17 points at Syracuse on Jan. 19, 2005.

Penn State 75. Notre Dame 49 November 16, 2006 Bryce Jordan Center (University Park, Pa.)

Notre Dame (49)

Player	min	fg-a	3fg-a	ft-a	reb	ast	pf	tp
Erwin	16	1-3	0-0	0-0	5	1	5	2
D'Amico	16	1-4	0-0	0-0	1	0	3	2
Gaines	31	3-7	0-0	6-9	1	2	4	12
Allen	34	4-14	0-4	4-4	3	0	3	12
Gray	25	0-8	0-4	2-2	3	0	0	2
Barlow	17	1-6	0-2	0-0	3	1	3	2
Smith	12	0-1	0-0	0-0	1	2	2	0
Lechlitner	31	3-9	3-4	2-2	5	1	2	11
Williamson	18	2-4	0-0	2-6	4	0	4	6
Team					2			
Totals	200	15-56	3-14	16-23	28	7	26	49

Penn State (75)

Player	min ´	fg-a	3fg-a	ft-a	reb	ast	pf	tp
Renfro	16	1-2	0-0	0-0	1	1	2	2
Brown	31	2-2	0-0	8-10	8	5	2	12
O'Rourke	27	3-5	1-2	2-2	1	3	2	9
Squire	20	3-6	3-5	0-0	5	0	2	9
Gissendanne	r 25	4-10	1-4	4-4	5	0	2	13
Grant	22	4-8	1-3	10-10	4	3	1	19
Williams	23	2-6	0-0	4-5	5	0	3	8
Molinaro	10	0-1	0-0	0-0	1	0	1	0
Quinn	4	0-0	0-0	0-0	0	0	0	0
Mark	17	0-0	0-0	1-2	3	1	3	1
Monroe	5	1-1	0-0	0-0	1	0	0	2
Team					5			
Totals	200	20-41	6-14	29-33	39	13	18	75

Notre Dame Penn State

FG Pct: Notre Dame 26.8, Penn State 48.8. 3-PT FG Pct: Notre Dame 21.4, Penn State 42.9. **FT Pct**: Notre Dame 69.6, Penn State 87.9. **Turnovers**: Notre Dame 14, Penn State 21. **Blocked Shots**: Notre Dame 2, Penn State 6 (Brown, Grant 2). **Steals**: Notre Dame 13 (Gaines 4), Penn State 6 (Grant, Williams 2). Attendance: 5,573.

NOTES: Notre Dame falls to 0-5 all-time against Penn State and 0-2 in University Park ... the Irish lose their second consecutive game to a Big Ten Conference opponent after winning five of the previous six, dating back two seasons ... Notre Dame suffers a rare November loss, as the PSU setback snapped a 14-game Irish winning streak in the year's penultimate month (last loss: Nov. 30, 2003 — an 83-59 defeat at third-ranked Tennessee) ... Not. 30, 2003 — an 35-39 deteat at third-rainted termlessee; Notre Dame's .268 field goal percentage was its lowest since Feb. 12, 2006, when the Irish shot 25 percent (17-of-68) at DePaul ... Penn State's .879 free throw percentage was the best for a Notre Dame opponent since March 7, 2004, when Rutgers converted on 88.9 percent of its free throws (16-of-18) in the quarterfinals of the BIG EAST Championship at the Hartford Civic Center ... the Lady Lions' 29 free throws made equaled the same number converted by Boston College against the lrish in the opening round of last year's NCAA Tournament (BC was 29-of-36, 806) ... Notre Dame collected 13 steals at PSU, the third time in as many games this season that the Irish have come away with double-digit thefts (averaging 12.7 per game this year); junior guard Tulyah Gaines tied her career high with four steals (done twice before) ... the Irish had a season-low 14 turnovers and are averaging 16.7 giveaways per game this season, with a current 15-game run of less than 20 turnovers in a game since a 22-giveaway night at Rutgers on Jan. 24, 2006 ... conversely, the Notre Dame defense caused 21 PSU turnovers (including two shot clock violations), just topping their season average of 20.7 takeaways ... Gaines scored in double figures for the second consecutive game, the first time in her career she has put together back-to-back double-digit outings ... junior guard Charel Allen has scored in double figures 11 times in the past 15 games, dating back to last season ... freshman guard Melissa Lechlitner became the seventh different Notre Dame player to score in double digits this season, tossing in a personal-best 11 points.







GAME

Notre Dame 87, Western Michigan 67 November 19, 2006 Joyce Center (Notre Dame, Ind.)

Western Michigan (67)

Player	min	fg-a	['] 3fg-a	ft-a	reb	ast	pf	tp
Brown	22	4-11	0-0	0-0	11	0	4	8
Parker	14	3-6	3-4	2-2	1	1	3	11
DeLaHoussaye	38	3-8	0-0	0-0	2	7	2	6
Dreher	27	2-6	0-1	3-4	1	3	2	7
Moore	38	5-11	1-3	7-7	7	3	4	18
Ciba	5	1-4	0-2	0-0	0	0	1	2
Dwyer	15	3-5	1-3	0-0	3	1	0	7
Vest	6	1-2	0-1	0-0	0	0	0	2
Thelen	2	0-0	0-0	0-0	0	0	0	0
Watkins	14	2-6	0-3	0-0	1	2	1	4
Smith	2	0-0	0-0	0-0	1	0	0	0
Loney	11	1-4	0-2	0-0	2	0	1	2
Owens	4	0-1	0-0	0-0	3	0	1	0
DeNooyer	2	0-0	0-0	0-0	0	0	0	0
Team					4			
Totals	200	25-64	5-19	12-13	36	17	19	67

Notre Dame (87)

Dan	,	,						
Player	min	fg-a	3fg-a	ft-a	reb	ast	pf	tp
Erwin	23	5-9	0-0	4-5	5	2	1	14
D'Amico	33	6-9	0-0	4-4	7	3	2	16
Gaines	29	2-2	0-0	4-4	2	9	2	8
Allen	31	6-11	0-1	0-0	5	2	2	12
Gray	20	4-10	2-5	0-0	1	5	2	10
Tsipis	2	0-0	0-0	0-0	0	0	1	0
Barlow	25	7-10	3-4	0-0	4	1	3	17
Smith	13	1-4	0-0	2-2	1	0	1	4
Lechlitner	22	0-3	0-0	6-6	4	5	0	6
Ben-Tsvulun	2	0-0	0-0	0-0	1	0	1	0
Team					3			
Totals	200	31-58	5-10	20-23	33	27	15	87

Western Michigan 36 31 - 67 Notre Dame 37 50 - 87

FG Pct: Western Michigan 39.1, Notre Dame 53.4. 3-PT FG Pct: Western Michigan 26.3, Notre Dame 50.0. FT Pct: Western Michigan 92.3, Notre Dame 87.0. Turnovers: Western Michigan 94, Notre Dame 17. Blocked Shots: Western Michigan 1, Notre Dame 2 (D'Amico 2). Steals: Western Michigan 10 (DeLaHoussaye 4), Notre Dame 15 (Barlow 6). Attendance: 6,145.

NOTES: Notre Dame is off to a 3-1 start (or better) for the 10th time in the past 14 seasons ... the Irish topped the 80-point mark for the third time in four games this year, the first time they have had such a high-scoring stretch since Dec. 7-21, 2002, when they won at Arizona State (81-52), lost at DePaul (59-75), then won at home vs. Temple (84-61) and IPFW (82-54) ... Notre Dame scored 50 second-half points against Western

(99-75), then won at nome vs. Temple (84-61) and IPFW (82-63). Notre Dame scored 50 second-half points against Western Michigan, their first 50-point period since Jan. 16, 2005, when they hung 54 points in the opening half against Purdue at the Joyce Center ... the Irish posted a .534 field goal percentage, its best since Jan. 4, 2006, when they shot 56 percent from the floor in a loss at St. John's ... Notre Dame had 31 field goals, its highest mark since Dec. 17, 2005, when it sank 32 baskets in a win over Arkansas State at the Duel in the Desert in Las Vegas ... the Irish dished out 27 assists, their highest total since Nov. 12, 2004, when they had 29 assists in a victory over Illinois State at the Joyce Center in the first round of the Preseason WNIT ... Notre Dame shot .870 from the free throw line, their best outing from the charity stripe since Nov. 30, 2004, when they converted a school-record 18-of-18 foul shots at Valparaiso ... the Irish had five double-digit scorers for the first time since March 4, 2006, when they also had a double-figure quintet against South Florida in the first round of the BIG EAST Championship ... Notre Dame was credited with 15 steals, their fourth consecutive double-digit steal total ... the Irish also caused an opponent season-high 24 turnovers, the best effort by the Notre Dame defense since Jan. 2, 2005, when they forced 24 Seton Hall turnovers in a win at the Joyce Center ... in addition to her 17 points, freshman guard Ashley Barlow also came up with six steals, the most for an Irish player since Nov. 27, 2005, when the Joyce Center) ... senior guard Breona Gray tied her career best with five assists, previously hitting that mark against Purdue on Jan. 16, 2005 to Jan. 16, 2005 and 16 points, also vs. Central Michigan) and snared a season-best seven rebounds ... Junior guard Manda Tsipis swiped the first two steals of her career late in the second half.

П	
-2	
	Ѿ.
9	

USC 69, Notre Dame 58 November 24, 2006 Galen Center (Los Angeles, Calif.)

Notre Dame (58)

Player	min	fg-a	3fg-a	ft-a	reb	ast	pf	tp
Erwin	21	3-6	1-2	0-0	3	1	4	7
D'Amico	20	3-9	0-0	1-2	4	0	3	7
Gaines	29	3-6	0-1	0-0	2	2	1	6
Allen	37	6-13	0-2	1-5	8	2	4	13
Gray	24	0-6	0-4	0-2	3	2	1	0
Barlow	28	1-5	0-2	5-5	6	3	4	7
Smith	4	1-4	0-0	0-0	0	0	0	2
Lechlitner	17	2-7	0-1	0-0	0	0	3	4
Ben-Tsvulun	1	0-0	0-0	0-0	0	0	0	0
Williamson	19	6-10	0-0	0-3	9	0	4	12
Team					3			
Totals	200	25-66	1-12	7-17	38	10	24	58

USC (69)

000 (00)								
Player	min	fg-a	3fg-a	ft-a	reb	ast	pf	tp
Jaskowiak	20	2-8	0-2	0-0	6	1	2	4
Kerr	29	6-13	0-0	0-2	7	3	4	12
Hagiya	32	3-6	3-5	3-5	3	5	1	12
Dunham	28	3-6	0-2	6-6	3	2	1	12
Murphy	34	5-13	1-5	4-4	17	2	1	15
Jelks	10	1-3	0-1	0-0	2	0	0	2
Hughes	17	1-3	1-1	1-2	1	1	4	4
Parker	11	1-4	0-0	2-5	5	0	1	4
Medlock	19	2-7	0-0	0-1	4	1	2	4
Team					6			
Totals	200	24-63	5-16	16-25	54	15	16	69
Notre Dame	e :	24 34	_	58				

FG Pct: Notre Dame 37.9, USC 38.1. 3-PT FG Pct: Notre Dame 8.3, USC 31.3. FT Pct: Notre Dame 41.2, USC 64.0. Turnovers: Notre Dame 19, USC 27. Blocked Shots: Notre Dame 3 (D'Amico 2), USC 7 (Kerr 4). Steals: Notre Dame 16 (Barlow 5), USC 5. Technical Foul: Erwin (ND). Attendance: 2,208.

NOTES: Notre Dame's last (and only prior) loss to USC came on Jan. 2, 1985 in a 69-53 neutral site decision at Fullerton, Calif. ... that 1985 game also set the series standards for most points by USC (tied this year) and fewest points by the lrish (this year's total of 58 was second on the chart) ... Notre Dame lost for only the fourth time in its last 18 games against Pac-10 Conference opponents ... the Irish forced an opponent season-high 27 turnovers, the most for Notre Dame since Nov. 22, 2004, when Colorado State had 29 turnovers in a 69-47 Irish win at the Joyce Center... it's also the fourth time in five games this year Notre Dame has come up with 20-or-more takeaways ... in addition, the Irish recorded double-digit steals for the fifth time in as many games this season, with their 16 thefts the most by a Notre Dame club since March 21, 2005, when they had 17 steals in an NCAA Tournament second-round loss to Arizona State in Fresno, Calif. ... junior guard Ashley Barlow came up with five more steals against USC, following a six-steal effort against Western Michigan on Nov. 19; she's the first Irish player with back-to-back five-steal games since March 30-April 1, 2001, when Niele Ivey did it against Connecticut (5) and Purdue (6) in the NCAA Women's Final Four ... freshman center Erica Williamson became the ninth different Irish player to score in double figures this season ... Notre Dame had shot better than 80 percent from the foul line in three of its first four games this year before its 7-of-17 (.412) showing at USC ... senior forward Crystal Erwin was attempting to inbound after a made basket in the second half.



Notre Dame 87, Richmond 66 November 28, 2006 Joyce Center (Notre Dame, Ind.)

Richmond (66)

Player	mın	tg-a	3fg-a	tt-a	reb	ast	pt	tp
Thomas	11	1-2	0-0	0-0	4	1	1	2
Campion	30	5-8	2-4	1-3	5	2	3	13
Powell	25	1-2	1-1	1-3	1	3	2	4
Hawkins	35	3-13	0-1	0-2	3	4	2	6
McKnight	19	6-10	2-2	0-0	3	0	2	14
Morrow	3	0-0	0-0	0-0	0	1	0	0
Hendrix	17	1-5	0-1	0-0	4	2	1	2
Holzer	20	4-6	0-0	1-1	3	1	4	9
Williams	25	3-8	2-4	2-4	2	2	2	10
Bell	13	1-4	0-2	3-4	2	2	4	5
Zygaite	2	0-0	0-0	1-2	0	0	1	1
Team					4			
Totals	200	25-58	7-15	9-19	31	18	22	66

Notre Dame (87)

Player	min	fg-a	3fg-a	ft-a	reb	ast	pf	tp
Erwin	23	4-6	2-3	0-0	2	1	1	10
D'Amico	20	6-7	0-0	3-4	4	2	4	15
Gaines	23	2-2	0-0	3-4	3	4	3	7
Allen	32	10-18	2-4	0-0	6	1	1	22
Gray	19	0-4	0-3	0-0	2	2	3	0
Tsipis	4	0-0	0-0	0-0	0	0	0	0
Barlow	31	2-7	1-2	6-6	5	3	1	11
Lechlitner	28	3-7	2-5	2-2	3	3	1	10
Ben-Tsvulun	4	0-0	0-0	3-4	2	0	1	3
Williamson	16	4-6	0-0	1-2	7	1	3	9
Team					1			
Totals	200	31-57	7-17	18-22	35	17	18	87

Richmond 31 35 - 60 Notre Dame 34 53 - 80

FGPct: Richmond 43.1, Notre Dame 54.4. 3-PTFGPct: Richmond 46.7, Notre Dame 41.2. FT Pct: Richmond 47.4, Notre Dame 81.8. Turnovers: Richmond 21, Notre Dame 16. Blocked Shots: Richmond 0, Notre Dame 3. Steals: Richmond 6 (Williams 2), Notre Dame 9 (Lechlitner 3). Attendance: 5,629.

NOTES: Notre Dame played its first Atlantic 10 Conference opponent in nearly two years (Dayton, Dec. 9, 2004) and improved to 63-18 (.778) all-time against that league's present configuration; the Irish also have won 10 in a row against current Atlantic 10 members, including six straight at the Joyce Center ... Notre Dame topped the 85-point mark for the fourth time in as many home games this season ... the Irish shot a season-best 54.4 percent from the floor, passing the .534 percentage they shot in their last home game (Nov. 19 vs. Western Michigan) ... Notre Dame had five double-digit scorers for the second consecutive home game and the third time in its last nine outings, dating back to last season (also March 4, 2006 vs. USF in the first round of the BIG EAST Conference Championship) ... the Irish forced 21 Richmond turnovers, the fifth time in six games this season that Notre Dame has hassled its opponent into 20-or-more turnovers (the Irish had 19 takeaways in the other contest vs. Bowling Green) ... after shooting .083 from the three-point line and .412 from the foul line in its last game at USC, Notre Dame reversed course against Richmond with a .412 three-point ratio and an .818 free throw percentage (the fourth time this year the Irish have shot better than 80 percent at the stripe) ... Notre Dame scored a season-high 53 points in the second half, its second 50-point period of the season after scoring exactly a half-century in the final 20 minutes vs. Western Michigan ... the Irish improved to 112-10 (.918) when leading at the half since 2000-01, and 95-3 (.969) when scoring a least 80 points during the past 12 seasons ... Notre Dame's bench has outscored the opposition in five of six games this year and is averaging 26.3 points per game this season ... senior forward Crystal Erwin had not made a three-pointer in her career prior to this season (and had attempted only one), but has made four of six shots from downtown through her first six games this year, including a career-high two treys vs. Richmo







GAME

Notre Dame 61, Michigan 58 December 1, 2006 Crisler Arena (Ann Arbor, Mich.)

Notre Dame (61)

Player	min	fg-a	3fg-a	ft-a	reb	ast	pf	tp
Erwin	14	1-2	1-2	0-0	3	0	3	<u>tp</u> 3
D'Amico	25	2-7	0-0	0-0	6	0	1	4
Gaines	30	3-9	0-1	5-7	1	0	4	11
Allen	35	5-14	1-4	4-4	3	0	4	15
Gray	25	1-7	1-5	0-0	3	1	1	3
Barlow	31	6-12	1-5	1-2	7	1	2	14
Lechlitner	25	1-5	1-3	0-0	1	2	2	3
Williamson	15	3-6	0-0	2-4	5	0	3	8
Team					3			
Totals	200	22-62	5-20	12-17	32	4	20	61

Michigan (58)

Player	`mín	fg-a	3fg-a	ft-a	reb	ast	pf	tp
Whitfield	16	1-3	0-0	1-2	2	1	1	3
Skrba	21	3-6	0-1	2-3	10	0	0	8
Phillips	21	4-9	1-1	1-5	5	1	3	10
Minnfield	27	1-4	1-3	0-0	6	2	0	3
Cooper	30	4-7	2-3	1-2	5	1	1	11
Bass	13	0-1	0-1	1-4	2	1	1	1
Benson	23	2-6	2-5	2-2	2	0	3	8
McPherson	15	3-4	0-0	2-2	3	1	0	8
Helvey	8	0-0	0-0	0-0	0	1	2	0
Dierdorf	9	2-6	0-0	0-0	4	0	1	4
Walker	10	1-3	0-1	0-0	1	1	1	2
Queen	7	0-0	0-0	0-0	1	1	1	0
Team					4			
Totals	200	21-49	6-15	10-20	45	10	14	58

Notre Dame 27 34 - 61 Michigan 27 31 - 58

FG Pct: Notre Dame 35.5, Michigan 42.9. 3-PT FG Pct: Notre Dame 25.0, Michigan 40.0. FT Pct: Notre Dame 70.6, Michigan 50.0. Turnovers: Notre Dame 17, Michigan 30. Blocked Shots: Notre Dame 2 (Williamson 2), Michigan 4 (Phillips, Skrba 2). Steals: Notre Dame 15 (Allen, Barlow, Gaines 3), Michigan 8 (Cooper, Helvey 2). Attendance: 3,817.

NOTES: Notre Dame earned its first win over Michigan at Crisler Arena since Dec. 12, 1982, when the Irish earned a 62-58 victory behind 15 points from Trena Keys ... Notre Dame now leads the series with Michigan, 8-6, and has won four of the last five meetings, but the 14-game series' aggregate point total remains razor thin (ND 934, UM 932) ... of the eight Irish wins against Michigan, seven have come when Notre Dame held the Wolverines to less than 60 points ... the winning margin was the closest in the series since UM took a 66-60 overtime win on Dec. 8, 1979 at the Joyce Center ... the Irish have won six of their last nine games against Big Ten Conference opponents ... Notre Dame forced 30 Michigan turnovers, the most by an Irish opponent since Feb. 25, 2004, when Miami (Fla) was charged with 37 turnovers in a 93-58 Notre Dame victory at the Joyce Center ... the Irish have hassled opponents into 20-plus turnovers in six of seven games thus far, with the Michigan game marking the third 15-steal effort for the Irish defense this season, all in the past four outings (also 15 vs. Western Michigan and 16 at USC) ... conversely, Notre Dame had 17 turnovers, stretching its streak of games with fewer than 20 turnovers to 19 in a row ... only once this year has Notre Dame failed to have at least three double-digit scorers (two at USC), with Allen, Barlow and Gaines doing the honors at Michigan ... Notre Dame's second platoon at Michigan, which consisted of three freshmen (Barlow, Williamson, Lechlitner), outscored the Wolverine bench, 25-23, making it six times in seven games that the Irish reserves have outpointed the opposition (ND is 5-1 in those games).

GAME **8**

Indiana 54, Notre Dame 51 December 3, 2006 Joyce Center (Notre Dame, Ind.)

Indiana (54)

Player	min	fg-a	3fg-a	ft-a	reb	ast	pf	tp
Thomas	31	0-6	0-0	0-0	9	4	3	Ó
Smith, C.	15	2-3	0-0	0-0	0	0	2	4
Smith, N.	37	6-11	2-5	4-4	2	1	2	18
Enterline	36	1-6	0-1	6-6	3	5	1	8
Roberson	29	5-10	2-5	0-1	2	0	3	12
Braun	18	2-4	0-0	0-0	3	1	0	4
Carr	7	0-2	0-0	0-0	2	1	1	0
Smart	1	0-0	0-0	0-0	0	0	0	0
McKay	26	4-6	0-0	0-1	2	0	0	8
Team					4			
Totals	200	20-48	4-11	10-12	27	12	12	54

Notre Dame (51)

Notic Dai	110 (0	''						
Player	min	fg-a	3fg-a	ft-a	reb	ast	pf	tp
Erwin	20	0-5	0-4	0-0	2	0	0	Ó
D'Amico	35	6-11	0-0	3-4	10	2	0	15
Gaines	37	2-7	0-0	0-0	2	5	3	4
Allen	37	7-16	0-3	3-3	9	3	3	17
Gray	19	2-4	1-1	2-2	1	1	2	7
Barlow	23	2-9	0-2	2-2	6	1	2	6
Lechlitner	24	1-5	0-4	0-0	4	2	3	2
Williamson	5	0-1	0-0	0-0	3	0	3	0
Team					4			
Totals	200	20-58	1-14	10-11	41	14	16	51
Indiana		27 27	_	54				

Indiana 27 27 - 54 Notre Dame 22 29 - 51

FG Pct: Indiana 41.7, Notre Dame 34.5. 3-PT FG Pct: Indiana 36.4, Notre Dame 7.1. FT Pct: Indiana 83.3, Notre Dame 90.9. Turnovers: Indiana 20, Notre Dame 21. Blocked Shots: Indiana 2, Notre Dame 1. Steals: Indiana 9 (Thomas 3), Notre Dame 8 (Lechlitner 3). Attendance: 9,494.

NOTES: All three Irish losses this season have come to teams that were receiving votes in both national polls at tipoff (Indiana was earning 14 votes in the AP poll and 15 votes in the ESPN/USA Today coaches poll) ... Notre Dame had been averaging 86.8 points and shooting. 496 from the floor in its first four home games ... the Irish held Indiana to an opponent season-low 54 points

... the Irish held Indiana to an opponent season-low 54 points (previous: 58 by Michigan on Dec. 1) ... Notre Dame forced 20 IU turnovers, the seventh time in eight games this year the Irish defense has come up with 20 or more takeaways, although Notre Dame had a season-low eight steals vs. Indiana ... the Irish were tabbed with 21 turnovers — it was the most giveaways for Notre Dame since Jan. 24, 2006 (22 at Rutgers) ... the .345 field goal percentage for the Irish was their second-lowest of the seasons (.268 at Penn State) and their lowest at home (previous: .433 vs. Bowling Green) ... Notre Dame's rebounding margin (+14) was its best since Jan. 4, 2006 at St. John's, when they outrebounded the Red Storm by a 41-21 spread (also the fewest rebounds by a Notre Dame opponent prior to the IU game) ... the Irish shot a season-best .909 from the foul line, their best mark since Nov. 30, 2004, when they set a school record by going 18-of-18 from the stripe at Valparaiso ... D'Amico's only other previous double-double came on Nov. 27, 2005 against USC at the Joyce Center (13 points, 10 rebounds); it's also the second double-double of the year for Notre Dame after Barlow's 19-point, 10-rebound effort vs. Bowling Green ... D'Amico also previously had 10 rebounds at Georgetown on Jan. 21, 2006 ... Allen grabbed a career-high nine rebounds for the fourth time in her collegiate tenure, most recently doing so against Utah on Dec. 18, 2005 at the Duel in the Desert in Las Vegas ... the Indiana game marked just the second time all year the Irish didn't have at least three double-figure scorers (also at USC on Nov. 24) ... the Notre Dame bench was held to a season-low eight points and was outscored for just the second time all year (Irish have lost both games) ... the crowd of 9,494 was the sixth-largest in program history and the 15th time Notre Dame has drawn a crowd of 8,000 fans or more.



Notre Dame 67, #10/9 Purdue 58 December 6, 2006 Joyce Center (Notre Dame, Ind.)

Purdue (58)

Player	min	fg-a	3fg-a	ft-a	reb	ast	pf	tp
Wisdom-Hylton	40	7-17	0-1	1-2	8	0	1	15
Lawless	28	2-4	0-0	0-0	7	2	4	4
Campbell	16	3-4	0-0	3-4	2	1	2	9
Howell	27	4-7	3-6	0-0	1	2	2	11
Gearlds	40	6-19	2-7	1-2	3	4	2	15
Mioton	5	0-0	0-0	0-0	1	0	0	0
Malone	30	1-7	0-4	2-2	1	5	2	4
Freeman	14	0-1	0-0	0-0	2	1	1	0
Team					3			
Totals	200	23-59	5-18	7-10	28	15	14	58

Notre Dame (67)

Player	min	fg-a	3fg-a	ft-a	reb	ast	pf	tp
Erwin	13	0-1	0-1	0-0	3	1	2	Ó
D'Amico	34	4-5	0-0	0-0	7	0	4	8
Gaines	37	8-12	0-0	4-5	1	5	2	20
Allen	35	2-8	0-1	5-6	6	5	1	9
Gray	35	8-12	4-7	2-2	7	2	1	22
Barlow	27	2-6	0-0	4-4	5	3	1	8
Lechlitner	13	0-3	0-0	0-0	1	2	0	0
Williamson	6	0-3	0-0	0-0	2	0	0	0
Team					5			
Totals	200	24-50	4-9	15-17	37	18	11	67

Purdue 34 24 - 58 Notre Dame 26 41 - 67

FG Pct: Purdue 39.0, Notre Dame 48.0. 3-PT FG Pct: Purdue 27.8, Notre Dame 44.4. FT Pct: Purdue 70.0, Notre Dame 88.2. Turnovers: Purdue 20, Notre Dame 2. Blocked Shots: Purdue 3 (Wisdom-Hylton 2), Notre Dame 2. Steals: Purdue 10 (Wisdom-Hylton 5), Notre Dame 14 (Allen, Barlow, Gray 3). Attendance: 6,250.

NOTES: Notre Dame's last win over a ranked opponent (and a top-10 foe) came on Jan. 17, 2006 (78-75 vs. DePaul at the Joyce Center) ... the Irish have defeated 41 ranked opponents in the past eight-plus seasons, with nearly half of those wins (20) coming against top-10 opponents ... Wednesday's victory was the 550th for Notre Dame as a Division I member (1980-81 to present), as well as the program's 599th overall win in its 799th all-time game during its 30th season ... the Irish have won four of the past five games vs. Purdue at the Joyce Center ... Notre Dame held Purdue to its lowest point total ever in the series, topping a 73-60 Irish win on March 15, 1996 in the first round of the NCAA Tournament at Lubbock, Texas (Notre Dame's first-ever NCAA Tournament victory) ... the Irish defeated their highest-ranked Purdue squad since April 1, 2001, when Notre Dame downed the No, 9/8 Boilers, 68-66 in the NCAA national championship game at the Savvis Center in St. Louis ... the Irish have defeated 14 of their last 16 in-state opponents, with their only losses coming to Purdue (Jan. 2003) and Indian (Dec. 2006) ... the Purdue win was the second this season for the Irish when rallying from a double-digit deficit — they trailed by 13 points in the first half vs. Bowling Green on Nov. 13, but came back to defeat the Falcons in overtime, 85-81 at the Joyce Center ... Notre Dame had two 20-point scorers in the same game for the second time this year — Tulyah Gaines had 25 and Charel Allen had 21 vs. Bowling Green on Nov. 13 ... Breona Gray's previous career scoring high was 17 points vs. Syracuse (Jan. 5, 2005) and she had made a career-high two

... Breona Gray's previous career scoring ħigh was 17 points vs. Syracuse (Jan. 5, 2005) and she had made a career-high two three-pointers on eight different occasions (most recently vs. Western Michigan on Nov. 19, 2006) ... Gray's seven rebounds also were one off her career high (eight vs. USC on Nov. 27, 2005) ... Tulyah Gaines posted her second 20-point game of the year after coming in with a career high of 14 points and just five double-figure scoring games in her career ... Charel Allen was held to single-digit scoring for the first time all season, but contributed in other ways, including a career-high five assists (previous: four on three times, last vs. Providence on Feb. 4, 2006) ... Notre Dame debuted new alternate home uniforms (white with green trim and blue lettering), marking the first time the Irish had ever played a regular-season home game with green on their uniforms — they did sport all green jerseys for their NCAA Tournament openers in 2000 (vs. San Diego) and 2001 (vs. Alcorn State), both of which were played at the Joyce Center and both of which took place on St. Patrick's Day.







10 game

Notre Dame 75, IUPUI 65 December 16, 2006 Joyce Center (Notre Dame, Ind.)

II J	PUI	(65)

Player ` ´	min	fg-a	3fg-a	ft-a	reb	ast	pf	tp
Mays	37	3-8	0-0	3-4	6	5	3	9
Cann	39	6-15	0-2	1-1	12	5	2	13
Cook	18	1-4	0-1	0-0	2	4	4	2
Booyer	35	6-10	1-3	1-1	4	6	1	14
Tate	19	2-2	0-0	0-0	2	2	1	4
Cunningham	9	2-3	1-2	0-0	0	0	2	5
Thomas	4	0-1	0-1	0-0	0	0	1	0
Warfield	0+	0-0	0-0	0-0	0	0	0	0
Mingo	8	1-3	0-0	0-0	2	0	0	2
Bess	1	0-0	0-0	0-0	0	0	0	0
Finkton	23	7-12	0-0	0-0	2	0	3	14
Whitted	7	1-5	0-0	0-0	2	0	2	2
Team					4			
Totals	200	29-63	2-9	5-6	36	22	19	65

Notre Dame (75)

Dan	.~ (.	ν,							
Player	min	fo	ı-a	3fg-a	ft-a	reb	ast	pf	tp
Erwin	19	3	-5	1-3	0-0	2	1	4	7
D'Amico	26	8-	10	0-0	4-7	5	2	1	20
Gaines	29	6-	10	0-0	4-4	2	3	3	16
Allen	35	2-	10	0-1	0-0	5	2	2	4
Gray	27	2	-7	0-3	0-0	4	5	0	4
Barlow	29	1	-5	0-1	9-10	9	1	1	11
Lechlitner	19	1	-6	0-1	2-3	1	3	1	4
Williamson	16	2	-4	0-0	5-6	4	0	0	9
Team						1			
Totals	200	25	-57	1-9	24-30	33	17	12	75
IUPUI		29	36	_	65				
Notre Dame	•	42	33	-	75				

FG Pct: IUPUI 46.0, Notre Dame 43.9. <u>3-PT FG Pct</u>: IUPUI 22.2, Notre Dame 11.1. <u>FT Pct</u>: IUPUI 83.3, Notre Dame 80.0. <u>Turnovers</u>: IUPUI 23, Notre Dame 15. <u>Blocked Shots</u>: IUPUI 2, Notre Dame 5 (D'Amico 3). <u>Steals</u>: IUPUI 5 (Cann 2), Notre Dame 11 (Gaines 5). <u>Technical Foul</u>: IUPUI bench. <u>Attendance</u>: 5,540.

NOTES: Notre Dame becomes the 43rd NCAA Division I women's basketball program to record 600 all-time wins ... Notre Dame has opened with at least a 7-3 record for the third consecutive year, fourth time in five seasons and the ninth time in the 12-year Irish membership with the BIG EAST Conference ... Notre Dame has won 12 consecutive home games against first-time opponents and is 32-5 (.865) overall against new opponents since joining the BIG EAST in 1995-96; IUPUI is the 171st different opponent in Irish women's basketball history. and the first of two new faces this year (also Prairie View A&M on Dec. 28) ... Notre Dame improves to 21-0 all-time against the current Mid-Continent Conference alignment, including an 11-0 mark at home ... the aggressive Irish defense was out in force again, causing 23 IUPUI turnovers (the ninth time in 10 games this year Notre Dame has come up with 20-or-more games this year Notre Dame has come up with 250-imburst takeaways) ... the Irish also logged double-digit steals for the eighth time this season (6-2 record) ... the Irish are 4-0 this year when leading at halftime and 113-10 (919) in such games during the past seven seasons ... Notre Dame shot 80 percent from the foul line for the seventh time in 10 games (6-1 record) ... Notre Dame scored a season-high 42 points in the first half against IUPUI (previous high was 39 in the season opener vs. Central Michigan on Nov. 10) ... the Irish bench outscored the IUPUI reserves, 24-23, marking the eighth time in 10 games this year the Notre Dame second unit has topped its counterparts (7-1 record) ... Melissa D'Amico's previous 20-point outing came against Arkansas State on Dec. 17, 2005 at the Duel in the Desert in Las Vegas ... D'Amico also tied her career best with three blocks (done twice before; most recently vs. Indiana on Dec. 3, 2006) ... Tulyah Gaines' previous high for steals in a game was four, which she set on three occasions (last: at Penn State on Nov. 16, 2006) ... Breona Gray tied her career high with five assists, matching the mark she set twice before (most recently back on Nov. 19, 2006, vs. Western Michigan) ... Erica Williamson converted a career-best five free throws.

GAME

Notre Dame 60, Valparaiso 59 December 19, 2006 Athletics-Recreation Ctr. (Valparaiso, Ind.)

Notre Dame (60)

Player	min	fg-a	3fg-a	ft-a	reb	ast	pf	tp
Erwin	21	1-3	0-0	0-0	3	1	0	2
D'Amico	27	6-12	0-0	0-1	8	1	3	12
Gaines	15	0-2	0-1	1-2	0	1	4	1
Allen	37	9-17	0-2	0-0	8	0	3	18
Gray	34	2-4	1-1	4-6	3	0	1	9
Barlow	27	6-10	0-0	0-0	6	4	0	12
Lechlitner	27	0-2	0-1	3-4	3	3	1	3
Williamson	12	0-3	0-0	3-4	3	1	3	3
Team					3			
Totals	200	24-53	1-5	11-17	37	11	15	60

Valparaiso (59)

Player	min	fg-a	3fg-a	ft-a	reb	ast	pf	tp
Rietema	37	8-18	2-3	4-7	4	4	0	22
Ott	40	1-5	0-2	3-4	6	2	0	5
Braun	23	1-7	0-0	0-2	4	0	3	2
Myers	16	3-4	3-4	0-0	0	0	0	9
Kulaga	34	3-8	1-3	3-3	5	2	4	10
Helenius	5	2-2	0-0	0-0	0	0	0	4
Hochstetler	11	0-2	0-1	0-0	0	1	1	0
Peller	2	0-0	0-0	0-0	0	0	0	0
Taylor	7	1-3	0-0	0-0	2	1	0	2
Litka	19	2-6	1-5	0-0	4	0	2	5
Comans	6	0-2	0-0	0-0	2	1	2	0
Team					6			
Totals	200	21-57	7-18	10-16	33	11	12	59

Notre Dame 28 32 - 59 Valparaiso 24 35 - 60

FG Pct: Notre Dame 45.3, Valparaiso 36.8. 3-PT FG Pct: Notre Dame 20.0, Valparaiso 38.9. FT Pct: Notre Dame 64.7, Valparaiso 62.5. Turnovers: Notre Dame 16, Valparaiso 15. Blocked Shots: Notre Dame 3, Valparaiso 1. Steals: Notre Dame 7 (Allen, Barlow 2), Valparaiso 9 (Kulaga 3). Attendance: 1,472.

NOTES: Coming into the game, Breona Gray had attempted just two foul shots inside the final five minutes of a game this season — and she had missed them both ... four times this season, Notre Dame has had a player step to the line in the final four seconds of regulation or overtime with the game in her hands, and she has come through every time (Ashley Barlow 2-2 FT with 3.8 seconds left in OT vs. Bowling Green; Tulyah Gaines 2-2 FT and Charel Allen 2-2 FT in final 3.3 seconds at Michigan; Breona Gray 1-2 FT with 1.2 seconds left at Valparaiso) ... Notre Dame has won five of its last six games against Valparaiso by 10 points or less, including its last three visits to northwest Indiana ... the Irish have been responsible for three of the Crusaders' 14 home losses (in 69 home games) in the past six seasons ... Notre Dame goes into the Christmas break on a winning note for the 11th consecutive season ... the Irish have held four of their last five opponents to less than 60 points after not doing so once in their first six games of the year ... Notre Dame limited Valparaiso to an opponent season-low .368 field goal percentage ... conversely, the Irish posted their best road field goal percentage ... conversely, the Irish posted their best road field goal percentage ... conversely, the Irish posted their best road field goal percentage bench outscored its Valparaiso counterparts by an 18-11 count, marking the ninth time in 11 games the Irish have won the battle of second units (8-1 record) ... Notre Dame concludes a four-game stretch against in-state opponents with a 3-1 record, defeating Purdue, IUPUI and Valparaiso, while losing a narrow three-point decision to Indiana.

12

Notre Dame 94, Prairie View A&M 55 December 28, 2006 Joyce Center (Notre Dame, Ind.)

Prairie View A&M (55)

Player	min	fg-a	3fg-a	ft-a	reb	ast	pf	tp
Werema	17	5-13	1-1	2-2	5	0	2	13
Marshall	29	3-5	1-1	0-0	2	2	4	7
Smith	33	4-10	1-4	4-7	2	3	1	13
Sauls	26	3-11	0-1	0-0	4	2	3	6
Thomas	23	3-10	1-5	2-2	5	8	1	9
Warrior	4	0-0	0-0	0-1	1	0	0	0
Barefield	22	3-4	1-2	0-0	4	0	3	7
Williams	15	0-1	0-0	0-0	1	0	2	0
Scott	1	0-0	0-0	0-0	0	0	0	0
Price	5	0-0	0-0	0-0	0	0	4	0
Holman	21	0-3	0-0	0-0	4	0	2	0
Walker	4	0-0	0-0	0-0	0	0	0	0
Team					3			
Totals	200	21-57	5-14	8-12	31	15	22	55

Notre Dame (94)

<u>Player</u>	min	fg-a	3fg-a	ft-a	reb	ast	pf	tp
Erwin	27	1-6	0-1	2-2	2	3	2	4
D'Amico	18	8-14	0-0	1-1	4	1	1	17
Gaines	21	5-7	0-0	3-4	2	3	3	13
Allen	25	4-10	0-0	3-4	8	4	1	11
Gray	25	1-2	0-0	2-2	2	4	3	4
Tsipis	7	1-1	0-0	0-0	2	0	0	2
Barlow	23	4-8	0-0	13-13	9	2	1	21
Lechlitner	27	1-4	0-0	2-4	2	6	3	4
Ben-Tsvulun	7	1-4	0-0	1-2	1	0	1	3
Williamson	20	7-8	0-0	1-2	8	0	0	15
Team					3			
Totals	200	33-64	0-1	28-34	43	23	15	94

Prairie View A&M 19 36 — 55 Notre Dame 48 46 — 94

FG Pct: Prairie View A&M 36.8, Notre Dame 51.6. 3-PT FG Pct: Prairie View A&M 35.7, Notre Dame 0.0. FT Pct: Prairie View A&M 66.7, Notre Dame 82.4. Turnovers: Prairie View A&M 28, Notre Dame 15. Blocked Shots: Prairie View A&M 3 (Thomas 2), Notre Dame 5 (Williamson 4). Steals: Prairie View A&M 8 (Smith, Sauls, Thomas 2), Notre Dame 18 (Allen 5). Attendance: 6,456.

NOTES: Notre Dame's 94 points were the most scored by the Irish since Nov. 26, 2002, when they downed Cleveland State, 107-65 at the Joyce Center ... that game also marked the last time Notre Dame had a larger margin of victory than they did vs. Prairie View A&M ... Ashley Barlow's 13-for-13 free throw performance tied Ruth Riley's school and arena records, set on Jan. 15, 2001 in a 92-76 victory over top-ranked Connecticut; ironically, Riley was in attendance, working as a color commentator on the Notre Dame radio broadcast ... the Irish held the Lady Panthers to 55 points, their second-best defensive effort of the year (54 by Indiana on Dec. 3) ... PVAMU's .368 field goal percentage tied a Notre Dame opponent season-low, previously set in the Dec. 19 game by Valparaiso ... the Irish recorded a season-high 18 steals, their highest theft total since Nov. 22, 2004 when they notched 20 steals vs. Colorado State ... Notre Dame's defense caused 28 turnovers, the 10th time in 12 games they have come up with 20-or-more takeaways ... the Irish logged season bests of 28 free throws made and 34 attempts ... Notre Dame did not make a three-pointer for the first time since Jan. 31, 2006 (0-of-4 at Syracuse) ... the Irish had five double-figure scorers for the third time this year (also Western Michigan and Richmond) ... Notre Dame topped the 80-point mark for the fifth time this year, the most 80-point games the Irish have had in one season since Jan. 21, 2006, when Georgetown scored 18 points in the opening 20 minutes of a 54-52 Notre Dame win ... Melissa Lechlitner's six assists and four steals were personal highs ... the Irish inprove to 33-5 (.868) against first-time opponents in the past 12 seasons, including a 13-1 (.929) record since 2000-01.







13

#4/4 Tennessee 78, Notre Dame 54 December 30, 2006 Thompson-Boling Arena (Knoxville, Tenn.)

Motro	Dame	(54)
notre	Dame	(54)

<u>Player</u>	min	fg-a	3fg-a	ft-a	reb	ast	pf	tp
Erwin	21	2-5	1-1	0-0	4	1	5	5
D'Amico	23	2-4	0-0	0-0	4	1	3	4
Gaines	40-	2-10	0-1	0-0	4	4	3	4
Allen	37	6-15	2-5	2-2	6	1	2	16
Gray	28	4-9	1-2	0-1	4	2	1	9
Tsipis	0+	0-0	0-0	0-0	0	0	0	0
Barlow	15	3-3	0-0	1-2	3	1	5	7
Lechlitner	12	1-4	0-1	0-0	2	0	0	2
Ben-Tsvulun	0+	0-0	0-0	0-0	0	0	0	0
Williamson	24	2-4	0-0	3-4	7	1	3	7
Team					6			
Totals	200	22-54	4-10	6-9	40	11	22	54

Tennessee (78)

Player	min	fg-a	3fg-a	ft-a	reb	ast	pf	tp
Spencer	29	5-11	3-7	4-5	7	0	2	17
Parker	33	7-12	0-0	8-13	10	4	0	22
Anosike	31	3-11	0-0	2-2	6	2	2	8
Bobbitt	32	5-9	5-7	2-2	2	2	1	17
Hornbuckle	28	2-8	0-3	0-0	3	6	1	4
McMahan	2	0-0	0-0	0-0	0	0	1	0
Curry	2	0-0	0-0	2-2	0	0	0	2
Redding	11	1-4	0-2	2-3	3	1	1	4
Auguste	16	1-5	0-0	0-0	3	1	2	2
Fuller	16	0-3	0-0	2-2	3	1	0	2
Team					2			
Totals	200	24-63	8-19	22-29	39	17	10	78

Notre Dame 27 27 - 54 Tennessee 29 49 - 78

FG Pct: Notre Dame 40.7, Tennessee 38.1. 3-PT FG Pct: Notre Dame 40.0, Tennessee 42.1. FT Pct: Notre Dame 66.7, Tennessee 75.9. Turnovers: Notre Dame 29, Tennessee 15. Blocked Shots: Notre Dame 5 (D'Amico, Williamson 2), Tennessee 12 (Parker 5). Steals: Notre Dame 9 (Allen 3), Tennessee 16 (Hornbuckle 4). Attendance: 19,092.

NOTES: The Irish are 1-1 against ranked opponents this season (d. #10/9 Purdue, 67-58 on Dec. 6), although they also downed Bowling Green, 85-81 in overtime on Nov. 13 (before the Falcons moved into the Top 25 of both polls) ... Notre Dame held Tennessee to both its second-closest halftime margin of the season and its second-lowest field goal percentage of the year; the Lady Vols trailed 40-25 at the break at No. 2 North Carolina on Dec. 3 Vols trailed 40-25 at the break at No. 2 North Carolina on Dec. 3 and wound up shooting a season-low .362 in that game ... the Irish have dropped their last two games in Knoxville by the exact same 24-point margin (83-59 in 2003) ... Notre Dame isn't alone among talented teams who lost to UT by 20+ points this year —#20/21 UCLA (83-60), Middle Tennessee (88-64), #21/19 George Washington (85-62) and #23/24 Texas (67-46) also have fallen to the Lady Vols in 2006-07 ... Notre Dame lost for only the second time this season when outrebounding its opponent (6-2 record) and second time when its bench outscores the opposition (now 9-2) ... the Irish lost for the first time all season when outshooting their opponent (now 6-1) ... Notre Dame has limited four of its last five opponents to less than 40 percent shooting, including top-10 opponents Purdue (.390) and Tennessee (.381) ... the Irish posted season lows with six free throws made on nine attempts ... Notre Dame's 29 turnovers were its highest total since Nov. 15, 2003, when the Irish had 30 giveaways in an overtime loss at Colorado ... Tennessee's 16 steals were the most by a Notre Dame opponent since Feb. 19, 2005, when Rutgers also recorded 16 thefts ... the Lady Vols had 12 blocks, the most for an Irish opponent since March 1, 2005, when Seton Hall was credited with 12 rejections ... the crowd of 19,092 was the third-largest ever to see a Notre Dame women's basketball game and biggest since March 30 and April 1, 2001, when the Irish played before matching crowds of 20,551 at the NCAA Women's Final Four inside St. Louis' Savvis Center ... Notre Dame finishes with at least nine regular-season non-conference wins for the third consecutive year.

4

Notre Dame 64, Seton Hall 61 January 2, 2007 Walsh Gym (South Orange, N.J.)

Notre Dame (64)

Player	min	fg-a	3fg-a	ft-a	reb	ast	pf	tp
Erwin	19	4-7	0-1	0-0	6	0	3	8
D'Amico	28	3-10	0-0	0-0	7	0	3	6
Gaines	35	4-10	0-0	0-1	5	4	2	8
Allen	37	7-16	0-1	2-2	10	3	2	16
Gray	36	5-11	2-3	2-2	1	1	0	14
Tsipis	1	0-1	0-1	0-0	0	0	0	0
Barlow	32	3-9	1-3	1-2	5	3	2	8
Williamson	12	2-2	0-0	0-1	2	1	2	4
Team					3			
Totals	200	28-66	3-9	5-8	39	12	14	64

Seton Hall (61)

<u>Player</u>	min	fg-a	3fg-a	ft-a	reb	ast	pf	tp
Blake	29	4-7	0-0	6-8	4	2	2	14
Korpivaara	30	7-11	0-2	0-0	3	1	0	14
Booker	35	5-8	0-0	0-0	5	3	1	10
Mukosiej	20	1-5	0-0	0-0	4	1	2	2
Rhodin	33	2-10	0-2	3-4	7	1	4	7
Harris	11	2-3	0-0	0-0	1	1	1	4
Womack	22	3-8	0-0	2-4	3	1	1	8
Labadie	5	0-0	0-0	0-0	0	1	0	0
Emery	16	1-5	0-1	0-0	1	2	2	2
Team					10			
Totals	200	25-57	0-5	11-16	38	13	13	61

Notre Dame 30 34 - 64 Seton Hall 30 31 - 61

FG Pct: Notre Dame 42.4, Seton Hall 43.9. 3-PT FG Pct: Notre Dame 33.3, Seton Hall 0.0. FT Pct: Notre Dame 62.5, Seton Hall 68.8. Turnovers: Notre Dame 19, Seton Hall 19. Blocked Shots: Notre Dame 2, Seton Hall 5. Steals: Notre Dame 11 (Gaines, Gray 3). Seton Hall 8 (Blake, Womack 2). Attendance: 516.

NOTES: Notre Dame tips off the BIG EAST season with a win for the eighth time in its 12-year conference membership ... the Irish improve to 15-4 all-time against Seton Hall, including a 7-2 record at Walsh Gym ... the past four series games played at Seton Hall have been decided by an average of five points per game ... the 64 points scored by Notre Dame were the most they have registered against the Pirates since Feb. 2, 2002, when they have registered against the Pirates since Feb. 2, 2002, when they won 65-60 in South Orange ... Notre Dame continues its recent success in close games, moving to 4-1 this season in games decided by five points or less (12-5 in such contests dating back to the start of the 2004-05 season) ... since a minus-12 rebound margin at Michigan on Dec. 1, the Irish now have outrebounded six of their last seven opponents (lone exception: minus-3 vs. IUPUI on Dec. 16) ... Notre Dame erased a 10-point first-half deficit, marking the third time this season the Irish have climbed out of a double-figure hole to win (also Bowling Green and Purdue) ... Notre Dame notched double-digit steals for the 10th time this season. The tree throws made and attempted (5-of-8) ... Charel Allen's first-ever double-double was aided by a career-high 10 rebounds, one more than her previous best that had been set four times (most recently vs. Indiana on Dec. 3) ... Breona Gray tied her career high with three steals ... Gray had struggled on the road this season, going 3-of-16 from three-point range prior to the Seton Hall game (she was 2-of-3 vs. the Pirates) ... Gray's shot from midcourt at the first half horn was the first for an Irish player since Jan. 26, 2002, when Alicia Ratay pulled off the feat going into the break of a 64-57 win vs. No. 16/17 Virginia Tech at the Joyce Center.

15

Notre Dame 81, Cincinnati 70 January 10, 2007 Joyce Center (Notre Dame, Ind.)

Cincinnati (70)

Player	mın	tg-a	उातु-a	π-a	reb	ast	pt	tp
Bellman	37	5-11	2-3	1-2	10	7	3	13
Jones	27	3-4	0-0	0-0	3	2	2	6
Jacobs	34	5-10	3-4	0-2	1	4	1	13
Twehues	28	5-13	4-9	0-2	6	0	1	14
Humphries	24	7-14	1-4	0-0	3	2	4	15
Ogide	14	2-6	0-0	1-2	5	1	3	5
Morgan	24	0-0	0-0	0-0	2	2	3	0
Stephens	12	1-1	0-0	2-2	1	1	0	4
Team					2			
Totals	200	28-59	10-20	4-10	33	19	17	70

Notre Dame (81)

Player	min	fg-a	3fg-a	ft-a	reb	ast	pf	tp
Erwin	13	3-3	1-1	0-0	1	0	2	7
D'Amico	21	3-5	0-0	2-2	6	0	3	8
Gaines	34	8-14	0-0	11-12	3	5	1	27
Allen	36	9-20	1-1	0-0	7	3	0	19
Gray	31	1-3	0-0	0-0	3	1	2	2
Tsipis	0+	0-0	0-0	0-0	0	0	0	0
Barlow	23	3-6	1-1	0-0	1	2	3	7
Lechlitner	23	1-6	0-2	1-1	1	0	0	3
Ben-Tsvulun	1	0-0	0-0	0-0	0	0	0	0
Williamson	18	2-4	0-0	4-5	7	1	3	8
Team					3			
Totals 200 30-61		3-5	18-20	32	12	14	81	
Cincinnati		24 26		70				

Cincinnati 34 36 - 70 Notre Dame 37 44 - 81

FG Pct: Cincinnati 47.5, Notre Dame 49.2. 3-PT FG Pct: Cincinnati 50.0, Notre Dame 60.0. FT Pct: Cincinnati 40.0, Notre Dame 90.0. Turnovers: Cincinnati 25, Notre Dame 18. Blocked Shots: Cincinnati 0, Notre Dame 5 (Allen 2). Steals: Cincinnati 10 (Twehues 3), Notre Dame 14 (Gaines 4). Attendance: 5,388.

NOTES: Notre Dame's 81 points were the most for the Irish against a BIG EAST opponent since Feb. 26, 2005, when they defeated West Virginia, 82-57 on Senior Day at the Joyce Center ... Notre Dame also notched its sixth 80-point game of the season, the most for the Irish since they had 15 80-point nights en route to the NCAA national championship in 2000-01. Notre Dame is unbeaten in three series games against Cincinnati, with this year's game the first between the Irish and Bearcats in South Bend since Feb. 13, 1982 (nearly 25 years ago). Notre Dame has won six of its last eight BIG EAST home openers ... the Irish also won their 13th consecutive home game against an Ohio-based opponent, dating back to the 1992-93 season ... Notre Dame just missed its best foul-shooting night of the year, with the 90-percent outing vs. Cincinnati topped only by a 90.9-percent showing (10-of-11) vs. Indiana on Dec. 3 ... the Irish defense forced 25 opponent turnovers for the fourth time this season and logged double-figure steals for the 11th time in the campaign ... the past three Notre Dame games all have featured final rebounding margin of +1, with the Irish winning the first two board battles (at Tennessee and Seton Hall) before Cincinnati came out ahead ... Notre Dame is shooting better from the three-point line of late, going 10-of-24 (.417) from deep in its last three games ... the Irish are 7-0 this season when leading at the half ... Tulyah Gaines scored a career-high 27 points, the most by an Irish player this season, and two more than her previous best set against Bowling Green in an overtime win on Nov. 13 at the Joyce Center ... Gaines also set personal bests for free throws made and attempted (tied) and was one steal off her career high (five vs. IUPUI on Dec. 16) ... Crystal Erwin's first-half three-pointer pushed her past the 500-point mark for her career.



*1 Tulyah Gaines

Guard • 5-7 • Jr.-2V • North Las Vegas, Nev. (Cheyenne HS)

2006-07 Highlights

- Has started all 15 games this season, averaging 11.1 points (second on team) and 3.5 assists per game (tops on team/14th in BIG EAST) with a .492 field goal percentage (third on team) ... ranks ninth in BIG EAST in both steals (2.1 spg.) and free throw percentage (.797).
- Tallied five points and four assists in season-opening win over Central Michigan.
- Scored (then) career-high 25 points (8-15 FG, 9-11 FT) and added six rebounds in overtime victory against Bowling Green.
- Shared team-high scoring honors at Penn State with 12 points, while also matching (then) career best with four steals.
- Dished out career-high nine assists to go along with eight points in victory over Western Michigan.
- Collected six points and three steals at USC.
- Registered seven points and four assists in 23 minutes vs. Richmond.
- Scored 11 points, including two game-winning FT with 3.3 seconds left at Michigan.
- Delivered four points and game-high five assists vs. Indiana.
- In victory over No. 10/9 Purdue, rang up 16 of her 20 points (8-12 FG) in second half, including eight in the final 1:45, while adding game-best five assists.
- Tallied 16 points (6-10 FG) and career-high five steals in win over IUPUI.
- Notched 13 points (5-7 FG) and three steals against Prairie View A&M.
- Came up with eight points, five rebounds, four assists and three steals at Seton Hall.
- Poured in career-high 27 points (8-14 FG, 11-12 FT) along with five assists and four steals in win vs. Cincinnati.



Career Highs

Points

Career......27 vs. Cincinnati (1/10/07)

Rebounds

Career......... 11 at Cincinnati (2/25/06)

Assists

Career..... 9 vs. W. Michigan (11/19/06)

Field Goals

Career.....8, three times (MR: vs. Cincinnati, 1/10/07)

Field Goal Attempts

Career.... 15 vs. Bowling Green (11/13/06)

Three-Point Field Goals

Career.....None

Three-Point Field Goal Attempts

Career.... 1, four times (MR: at Tenn., 12/30/06)

Free Throws

Career......11 vs. Cincinnati (1/10/07)

Free Throw Attempts

Career.... 12, twice (MR: vs. Cincinnati, 1/10/07)

Steals

Career.....5 vs. IUPUI (12/16/06)

Blocked Shots

Career.....1, four times (MR: vs. BGSU, 11/13/06)

Minutes Played

Career......40 at Tennessee (12/30/06)

Miscellaneous

Double-doubles	0/1
Double-figure scoring games	7/12
20-point games	3/3
Double-figure assist games	0/0
5-assist games	4/7
5-steal games	1/1
(noted in season/career format)	

Gaines' Career Statistics

Season	GP-GS	MinAvg.	FG-FGA	Pct.	3FG-3FGA	Pct.	FT-FTA	Pct.	Off	Def	Tot	Avg.	PF-DQ	Α	Т	В	s	Pts	Avg.
2004-05	29-0	398-13.7	21-63	.333	0-0	.000	27-42	.643	17	40	57	2.0	39-0	31	56	1	24	69	2.4
2005-06	29-20	618-21.3	42-108	.389	0-0	.000	59-88	.670	29	65	94	3.2	59-0	50	65	2	28	143	4.9
2006-07	15-15	455-30.3	58-118	.492	0-5	.000	51-64	.797	7	28	35	2.3	42-0	53	59	1	32	167	11.1
TOTALS	73-35	1471-20.2	121-289	.419	0-5	.000	137-194	.706	53	133	186	2.5	140-0	134	180	4	84	379	5.2

Date Opponent	Min	FG-FGA	3FG-FGA	FT-FTA	Off	Def	Tot	PF	Α	TO	Blk	Stl	Pts
N10 Central Michigan [^]	27	2-5	0-0	1-1	0	1	1	3	4	1	0	0	5
N13 Bowling Green^	38	8-15	0-1	9-11	1	5	6	4	2	5	1	1	25
N16 @ Penn State^	31	3-7	0-0	6-9	1	0	1	4	2	1	0	4	12
N19 Western Michigan^	29	2-2	0-0	4-4	0	2	2	2	9	3	0	2	8
N24 @ USC^	29	3-6	0-1	0-0	0	2	2	1	2	6	0	3	6
N28 Richmond [^]	23	2-2	0-0	3-4	2	1	3	3	4	2	0	0	7
D1 @ Michigan^	30	3-9	0-1	5-7	0	1	1	4	0	4	0	3	11
D3 Indiana^	37	2-7	0-0	0-0	1	1	2	3	5	4	0	0	4
D6 #10/9 Purdue^	37	8-12	0-0	4-5	0	1	1	2	5	5	0	2	20
D16 IUPUI^	29	6-10	0-0	4-4	1	1	2	3	3	5	0	5	16
D19 @ Valparaiso^	15	0-2	0-1	1-2	0	0	0	4	1	5	0	1	1
D28 Prairie View A&M^	21	5-7	0-0	3-4	0	2	2	3	3	5	0	3	13
D30 @ #4/4 Tennessee^	40-	2-10	0-1	0-0	1	3	4	3	4	6	0	1	4
J2 • @ Seton Hall^	35	4-10	0-0	0-1	0	5	5	2	4	6	0	3	8
J10 • Cincinnati^	34	8-14	0-0	11-12	0	3	3	1	5	1	0	4	27
J13 • @ South Florida													
J16 • St. John's													
J20 • Syracuse													
J23 • @ Marquette													
J27 • @ Connecticut													
J31 • @ Pittsburgh													
F4 • West Virginia													
F7 • Louisville													
F11 • DePaul													
F13 • @ Villanova													
F17 • @ Providence													
F21 • Georgetown													
F24 • Rutgers													
F26 • @ DePaul													

F26 • @ DePaul
• = indicates BIG EAST Conference game // ^ = indicates game started

Gaines in the BIG EAST Conference

Season	GP-GS	MinAvg.	FG-FGA	Pct.	3FG-3FGA	Pct.	FT-FTA	Pct.	Off	Def	Tot	Avg.	PF-DQ	Α	Т	В	S	Pts	Avg.
2004-05	16-0	221-13.8	11-33	.333	0-0	.000	11-19	.579	10	25	35	2.2	21-0	17	24	1	13	33	2.1
2005-06	16-14	380-23.8	23-61	.377	0-0	.000	34-50	.680	18	38	56	3.5	37-0	35	39	1	17	80	5.0
2006-07	2-2	69-34.5	12-24	.500	0-0	.000	11-13	.846	0	8	8	4.0	3-0	9	7	0	7	35	17.5
TOTALS	34-16	670-19.7	46-118	.390	0-0	.000	56-82	.683	28	71	99	2.9	61-0	61	70	2	37	148	4.4

***2 Charel Allen**

Guard • 5-11 • Jr.-2V • Monessen, Pa. (Monessen HS)

Awards/Honors

Two-time BIG EAST Weekly Honor Roll selection (Dec. 4, Jan. 8).

2006-07 Highlights

- Started all 15 games this season (after previously making only one start in her career) ...
 averaging team highs of 14.7 points (16th in BIG EAST), 6.1 rebounds and 2.47 steals per
 game (fifth in BIG EAST), along with .833 free throw percentage (sixth in BIG EAST).
- Dropped in 15 points (13 in first half) against Central Michigan in season opener.
- Registered (then) career-high 21 points, six rebounds and four steals in career-best 40 minutes of OT win over Bowling Green ... also gave Irish a two-point lead late in regulation on jumper with 26.7 seconds to play.
- Shared team-high scoring honors at Penn State with 12 points.
- Collected 12 points and five rebounds in win vs. Western Michigan.
- Scored team-high 13 rebounds and grabbed eight rebounds at USC.
- Rang up career-best 22 points (10-18 FG) and plucked six rebounds vs. Richmond.
- ◆ Logged game-high 15 points, including two key FT with :00.7 seconds left at Michigan.
- Tallied team-high 17 points and nine rebounds vs. Indiana.
- In win vs. No. 10/9 Purdue, was held to single-digit scoring for first time all season (nine points), but helped in other ways with six rebounds and career-high five assists.
- Returned to double figures with team-high 18 points and eight rebounds at Valparaiso.
- Stuffed the stat sheet vs. Prairie View A&M, finishing with 11 points, eight rebounds, career-high-tying five steals and four assists.
- Scored team-high 16 points and grabbed six rebounds at No. 4 Tennessee.
- Registered first career double-double with 16 points and career-high 10 rebounds at Seton
 Hall ... also hit go-ahead jumper with 3:09 left.
- Carded 19 points and seven rebounds in victory over Cincinnati.
- Has scored in double figures in 21 of past 27 games, dating back to last season ... averaging 12.6 points per game (339 total) in that span (16.0 ppg. in past five games).



Career Highs

Points

Career..... 22 vs. Richmond (11/28/06)

Rebounds

Career.......... 10 at Seton Hall (1/2/07)

Assists

Career...... 5 vs. Purdue (12/6/06)

Field Goals

Career..... 10 vs. Richmond (11/28/06)

Field Goal Attempts

Career.... 20, twice (MR: vs. Cincinnati, 1/10/07)

Three-Point Field Goals

Career....3 vs. Bowling Green (11/13/06)

Three-Point Field Goal Attempts

Career.... 7, twice (MR: vs. BGSU, 11/13/06)

Free Throws

Career...... 8 at Seton Hall (3/1/05)

Free Throw Attempts

Career.... 8, three times (MR: vs. USC, 11/27/05)

Steals

Career.... 5, twice (MR: vs. Prairie View, 12/28/06)

Blocked Shots

Career......3 vs. South Florida (3/4/06)

Minutes Played

Career.... 40 vs. Bowling Green (11/13/06)

Miscellaneous

Double-doubles	1/1
Double-figure scoring games	13/36
20-point games	2/2
Double-figure rebound games	1/1
5-assist games	1/1
5-steal games	1/2
(noted in season/career format)	

Allen's Career Statistics

Season	GP-GS	MinAvg.	FG-FGA	Pct.	3FG-3FGA	Pct.	FT-FTA	Pct.	Off	Def	Tot	Avg.	PF-DQ	Α	Т	В	s	Pts	Avg.
2004-05	33-0	794-24.1	87-199	.437	7-16	.438	72-85	.847	48	89	137	4.2	63-1	47	60	11	39	253	7.7
2005-06	30-1	737-24.6	104-285	.365	15-57	.263	32-53	.604	39	91	130	4.3	45-0	39	41	16	41	255	8.5
2006-07	15-15	515-34.3	90-210	.429	10-39	.256	30-36	.833	23	68	91	6.1	30-0	29	38	10	37	220	14.7
TOTALS	78-16	2046-26.2	281-694	.405	32-112	.286	134-174	.770	110	248	358	4.6	138-1	115	139	37	117	728	9.3

2006-07 Game-By-Gan	ne Statis	tics — Cl	harel Alle	n									
Date Opponent	Min	FG-FGA	3FG-FGA	FT-FTA	Off	Def	Tot	PF	Α	то	Blk	StI	Pts
N10 Central Michigan^	27	4-8	1-3	6-6	1	0	1	0	2	0	1	2	15
N13 Bowling Green^	40	9-20	3-7	0-0	1	5	6	2	1	5	2	4	21
N16 @ Penn State^	34	4-14	0-4	4-4	0	3	3	3	0	2	0	2	12
N19 Western Michigan^	31	6-11	0-1	0-0	0	5	5	2	2	2	0	1	12
N24 @ USC^	37	6-13	0-2	1-5	2	6	8	4	2	0	0	3	13
N28 Richmond [^]	32	10-18	2-4	0-0	1	5	6	1	1	1	1	1	22
D1 @ Michigan^	35	5-14	1-4	4-4	1	2	3	4	0	2	0	3	15
D3 Indiana^	37	7-16	0-3	3-3	5	4	9	3	3	6	0	2	17
D6 #10/9 Purdue^	35	2-8	0-1	5-6	0	6	6	1	5	3	0	3	9
D16 IUPUI^	35	2-10	0-1	0-0	2	3	5	2	2	5	1	1	4
D19 @ Valparaiso^	37	9-17	0-2	0-0	2	6	8	3	0	1	1	2	18
D28 Prairie View A&M^	25	4-10	0-0	3-4	4	4	8	1	4	0	0	5	11
D30 @ #4/4 Tennessee^	37	6-15	2-5	2-2	0	6	6	2	1	6	1	3	16
J2 • @ Seton Hall^	37	7-16	0-1	2-2	3	7	10	2	3	3	1	2	16
J10 • Cincinnati^	36	9-20	1-1	0-0	1	6	7	0	3	2	2	3	19
J13 • @ South Florida													
J16 • St. John's													
J20 • Syracuse													
J23 • @ Marquette													
J27 • @ Connecticut													
J31 • @ Pittsburgh													
F4 • West Virginia													
F7 • Louisville													
F11 • DePaul													
F13 • @ Villanova													
F17 • @ Providence													
F21 • Georgetown													
F24 • Rutgers													
E26 • @ DoPaul													

 $[\]frac{F26}{\bullet = \text{indicates BIG EAST Conference game // } ^{\text{}} = \text{indicates game started}$

Allen in the BIG EAST Conference

Season	GP-GS	MinAvg.	FG-FGA	Pct.	3FG-3FGA	Pct.	FT-FTA	Pct.	Off	Def	Tot	Avg.	PF-DQ	Α	Т	В	S	Pts	Avg.
2004-05	16-0	403-25.2	50-97	.515	4-7	.571	32-38	.842	26	51	77	4.8	24-0	22	31	2	18	136	8.5
2005-06	16-1	412-25.8	66-179	.369	10-36	.278	10-22	.455	24	42	66	4.1	21-0	19	21	11	25	152	9.5
2006-07	2-2	73-36.5	16-36	.444	1-2	.500	2-2	1.000	4	13	17	8.5	2-0	6	5	3	5	35	17.5
TOTALS	34-3	888-26.1	132-312	.423	15-45	.333	44-62	.710	54	106	160	4.7	47-0	47	57	16	48	323	9.5

*11 Amanda Tsipis

Guard • 5-9 • Jr.-2V • Perry, Ohio (Perry HS)

2006-07 Highlights

- Has appeared in seven games this season (including past four contests), averaging 0.3 points, 0.3 rebounds and 0.3 steals per game.
- Played three minutes vs. Central Michigan (did not score).
- Recorded first two steals of her career in victory over Western Michigan.
- Logged season-high four minutes against Richmond.
- Scored first points since her freshman season with putback against Prairie View A&M;
 finished with career-high two points and two rebounds in personal-best seven minutes.
- Made brief appearance late in game at No. 4 Tennessee.
- Saw action late in first half at Seton Hall, missing only shot attempt (a three-point try).
- Got into game vs. Cincinnati in final minute, but did not log any stats.



Career Highs

Points

Career.....2, four times (MR: vs. Prairie View, 12/28/06)

Rebounds

Career..... 2 vs. Prairie View (12/28/06)

Assists

Career...... 1 at Dayton (12/9/04)

Field Goals

Career....1, three times (MR: vs. Prairie View, 12/28/06)

Field Goal Attempts

Career.... 1, eight times (MR: at Seton Hall, 1/2/07)

Three-Point Field Goals

Career.....None

Three-Point Field Goal Attempts

Career.... 1, twice (MR: at Seton Hall, 1/2/07)

Free Throws

Career......2 at Northern Illinois (12/30/04)

Free Throw Attempts

Career......2 at Northern Illinois (12/30/04)

Steals

Career.....2 vs. W. Michigan (11/19/06)

Blocked Shots

Career.....None

Minutes Played

Career..... 7 vs. Prairie View (12/28/06)

Miscellaneous

Double-doubles 0/0	0
Double-figure scoring games 0/0	0
20-point games0/0	0
Double-figure assist games 0/0	0
5-assist games 0/0	0
5-steal games0/0	
(noted in season/career format)	

Tsipis' Career Statistics

Season	GP-GS	MinAvg.	FG-FGA	Pct.	3FG-3FGA	Pct.	FT-FTA	Pct.	Off	Def	Tot	Avg.	PF-DQ	Α	Т	В	S	Pts	Avg.
2004-05	12-0	32-2.7	2-5	.400	0-0	.000	2-2	1.000	1	0	1	0.1	1-0	1	2	0	0	6	0.5
2005-06	7-0	14-2.0	0-1	.000	0-1	.000	0-0	.000	0	0	0	0.0	1-0	0	0	0	0	0	0.0
2006-07	7-0	17-2.4	1-2	.500	0-1	.000	0-0	.000	2	0	2	0.3	1-0	0	0	0	2	2	0.3
TOTALS	26-0	63-2.4	3-8	.375	0-2	.000	2-2	1.000	3	0	3	0.1	3-0	1	2	0	2	8	0.3

2006-07 Game-By-Gam	ne Statis	tics — Aı	manda Ts	ipis										
Date Opponent	Min	FG-FGA	3FG-FGA	FT-FTA	Off	Def	Tot	PF	Α	то	Blk	Stl	Pts	
N10 Central Michigan	3	0-0	0-0	0-0	0	0	0	0	0	0	0	0	0	
N13 Bowling Green			Did not play	1										
N16 @ Penn State			Did not play	1										
N19 Western Michigan	2	0-0	0-0	0-0	0	0	0	1	0	0	0	2	0	
N24 @ USC			Did not play	1										
N28 Richmond	4	0-0	0-0	0-0	0	0	0	0	0	0	0	0	0	
D1 @ Michigan Did not play D3 Indiana Did not play														
D3 Indiana Did not play														
D6 #10/9 Purdue Did not play														
D16 IUPUI Did not play														
D19 @ Valparaiso Did not play														
D28 Prairie View A&M	7	1-1	0-0	0-0	2	0	2	0	0	0	0	0	2	
D30 @ #4/4 Tennessee	0+	0-0	0-0	0-0	0	0	0	0	0	0	0	0	0	
J2 • @ Seton Hall	1	0-1	0-1	0-0	0	0	0	0	0	0	0	0	0	
J10 • Cincinnati	0+	0-0	0-0	0-0	0	0	0	0	0	0	0	0	0	
J13 • @ South Florida														
J16 • St. John's														
J20 • Syracuse														
J23 • @ Marquette														
J27 • @ Connecticut														
J31 • @ Pittsburgh														
F4 • West Virginia														
F7 • Louisville														
F11 • DePaul														
F13 • @ Villanova														
F17 • @ Providence														
F21 • Georgetown														
F24 • Rutgers														
F26 • @ DePaul														

Tsipis in the BIG EAST Conference

Season	GP-GS	MinAvg.	FG-FGA	Pct.	3FG-3FGA	Pct.	FT-FTA	Pct.	Off	Def	Tot	Avg.	PF-DQ	Α	Т	В	s	Pts	Avg.
2004-05	4-0	11-2.8	1-3	.333	0-0	.000	0-0	.000	1	0	1	0.3	1-0	0	2	0	0	2	0.5
2005-06	3-0	4-1.3	0-0	.000	0-0	.000	0-0	.000	0	0	0	0.0	0-0	0	0	0	0	0	0.0
2006-07	2-0	1-0.5	0-1	.000	0-1	.000	0-0	.000	0	0	0	0.0	0-0	0	0	0	0	0	0.0
TOTALS	9-0	16-1.8	1-4	.250	0-1	.000	0-0	.000	1	0	1	0.1	1-0	0	2	0	0	2	0.2

*20 Ashley Barlow

Guard • 5-9 • Fr.-HS • Indianapolis, Ind. (Pike HS)

2006-07 Highlights

- Has come off the bench in all 15 games this season ... third on team in scoring (10.5 ppg.)
 and second in rebounding (5.4 rpg.) ... ranks second in BIG EAST/eighth in NCAA in free
 throw percentage (.914), while standing seventh in the conference in steals (2.27 spg.).
- Made college debut vs. Central Michigan, scoring seven points in 20 minutes.
- ◆ Notched first career double-double with 19 points (11-12 FT) and game-high 10 rebounds in overtime victory over Bowling Green ... scored six of team's seven points in extra period, including two game-clinching free throws with 3.8 seconds left.
- ◆ Scored 14 of her team-high 17 points in second half vs. Western Michigan, hitting 7-of-10 shots from the field in the game (3-4 3FG) ... also registered personal-best six steals.
- Had seven points, six rebounds and team highs of three assists and five steals at USC; first Irish player to have back-to-back five-steal games since March 30-April 1, 2001 (Niele Ivey vs. Connecticut and Purdue in NCAA Women's Final Four).
- Tallied 11 points, including seven in second-half run to help team pull past Richmond.
- Posted 14 points and team-high seven rebounds at Michigan, including key three-pointer with 47.3 seconds left that ignited game-ending 10-2 run.
- Battled through cold shooting day vs. Indiana with six points and six rebounds.
- Scored eight points and snared five rebounds in win over No. 10/9 Purdue.
- Nearly came up with second double-double of year with 11 points (9-10 FT) and team-high nine rebounds vs. IUPUI.
- Logged 12 points, six rebounds and career-high-tying four assists in win at Valparaiso.
- Notched career-high 21 points and nine rebounds in 23 minutes vs. Prairie View A&M; also tied school and Joyce Center records by going 13-13 from free throw line (mark currently best by any freshman in the country this season).
- Hampered by foul trouble at No. 4 Tennessee, scoring seven points (3-3 FG) in 15 minutes before fouling out for first time in career.
- Tallied eight points and five rebounds in BIG EAST debut at Seton Hall.
- Registered seven points in win against Cincinnati.



Career Highs

Points

Career....21 vs. Prairie View (12/28/06)

Rehounds

Career.... 10 vs. Bowling Green (11/13/06)

Assists

Career....4, twice (MR: at Valparaiso, 12/19/06)

Field Goals

Career..... 7 vs. W. Michigan (11/19/06)

Field Goal Attempts

Career......12 at Michigan (12/1/06)

Three-Point Field Goals

Career..... 3 vs. W. Michigan (11/19/06)

Three-Point Field Goal Attempts

Career.....5 at Michigan (12/1/06)

Free Throws

Career.... 13 vs. Prairie View (12/28/06)

Free Throw Attempts

Career.... 13 vs. Prairie View (12/28/06)

Steals

Career..... 6 vs. W. Michigan (11/19/06)

Blocked Shots

Career....1, twice (MR: vs. Purdue, 12/6/06)

Minutes Played

Career.... 34 vs. Bowling Green (11/13/06)

Miscellaneous

Double-doubles	1/1
Double-figure scoring games	7/7
20-point games	1/1
Double-figure rebound games	1/1
5-assist games	0/0
5-steal games	2/2
(noted in season/career format)	

Barlow's Career Statistics

Season	GP-GS	MinAvg.	FG-FGA	Pct.	3FG-3FGA	Pct.	FT-FTA	Pct.	Off	Def	Tot	Avg.	PF-DQ	Α	T	В	S	Pts	Avg.
2006-07	15-0	385-25.7	48-112	.429	8-24	.333	53-58	.914	39	42	81	5.4	34-1	31	36	2	34	157	10.5
TOTALS	15-0	385-25.7	48-112	.429	8-24	.333	53-58	.914	39	42	81	5.4	34-1	31	36	2	34	157	10.5

20 34 17 25	3-5 4-11 1-6	1-1 0-1	0-0	2								
17					0	2	3	1	0	0	1	7
	1-6		11-12	6	4	10	3	4	2	0	2	19
25		0-2	0-0	1	2	3	3	1	3	0	1	2
	7-10	3-4	0-0	2	2	4	3	1	2	0	6	17
28	1-5	0-2	5-5	3	3	6	4	3	3	1	5	7
31	2-7	1-2	6-6	2	3	5	1	3	0	0	0	11
31	6-12	1-5	1-2	5	2	7	2	1	7	0	3	14
23	2-9	0-2	2-2	2	4	6	2	1	2	0	2	6
27	2-6	0-0	4-4	0	5	5	1	3	3	1	3	8
29	1-5	0-1	9-10	3	6	9	1	1	1	0	1	11
27	6-10	0-0	0-0	3	3	6	0	4	1	0	2	12
23	4-8	0-0	13-13	5	4	9	1	2	1	0	3	21
15	3-3	0-0	1-2	2	1	3	5	1	4	0	2	7
32	3-9	1-3	1-2	2	3	5	2	3	2	0	2	8
23	3-6	1-1	0-0	1	0	1	3	2	5	0	1	7
	31 23 27 29 27 23 15	31 6-12 23 2-9 27 2-6 29 1-5 27 6-10 23 4-8 15 3-3 32 3-9	31 6-12 1-5 23 2-9 0-2 27 2-6 0-0 29 1-5 0-1 27 6-10 0-0 23 4-8 0-0 15 3-3 0-0 32 3-9 1-3	31 6-12 1-5 1-2 23 2-9 0-2 2-2 27 2-6 0-0 4-4 29 1-5 0-1 9-10 27 6-10 0-0 0-0 23 4-8 0-0 13-13 15 3-3 0-0 1-2 32 3-9 1-3 1-2	31 6-12 1-5 1-2 5 23 2-9 0-2 2-2 2 27 2-6 0-0 4-4 0 29 1-5 0-1 9-10 3 27 6-10 0-0 0-0 3 23 4-8 0-0 13-13 5 15 3-3 0-0 1-2 2 32 3-9 1-3 1-2 2	31 6-12 1-5 1-2 5 2 23 2-9 0-2 2-2 2 4 27 2-6 0-0 4-4 0 5 29 1-5 0-1 9-10 3 6 27 6-10 0-0 0-0 3 3 23 4-8 0-0 13-13 5 4 15 3-3 0-0 1-2 2 1 32 3-9 1-3 1-2 2 3	31 6-12 1-5 1-2 5 2 7 23 2-9 0-2 2-2 2 4 6 27 2-6 0-0 4-4 0 5 5 29 1-5 0-1 9-10 3 6 9 27 6-10 0-0 0-0 3 3 6 23 4-8 0-0 13-13 5 4 9 15 3-3 0-0 1-2 2 1 3 32 3-9 1-3 1-2 2 3 5	31 6-12 1-5 1-2 5 2 7 2 23 2-9 0-2 2-2 2 4 6 2 27 2-6 0-0 4-4 0 5 5 1 29 1-5 0-1 9-10 3 6 9 1 27 6-10 0-0 0-0 3 3 6 0 23 4-8 0-0 13-13 5 4 9 1 15 3-3 0-0 1-2 2 1 3 5 32 3-9 1-3 1-2 2 3 5 2	31 6-12 1-5 1-2 5 2 7 2 1 23 2-9 0-2 2-2 2 4 6 2 1 27 2-6 0-0 4-4 0 5 5 1 3 29 1-5 0-1 9-10 3 6 9 1 1 27 6-10 0-0 0-0 3 3 6 0 4 23 4-8 0-0 13-13 5 4 9 1 2 15 3-3 0-0 1-2 2 1 3 5 1 32 3-9 1-3 1-2 2 3 5 2 3	31 6-12 1-5 1-2 5 2 7 2 1 7 23 2-9 0-2 2-2 2 4 6 2 1 2 27 2-6 0-0 4-4 0 5 5 1 3 3 29 1-5 0-1 9-10 3 6 9 1 1 1 27 6-10 0-0 0-0 3 3 6 0 4 1 23 4-8 0-0 13-13 5 4 9 1 2 1 15 3-3 0-0 1-2 2 1 3 5 1 4 32 3-9 1-3 1-2 2 3 5 2 3 2	31 6-12 1-5 1-2 5 2 7 2 1 7 0 23 2-9 0-2 2-2 2 4 6 2 1 2 0 27 2-6 0-0 4-4 0 5 5 1 3 3 1 29 1-5 0-1 9-10 3 6 9 1 1 1 0 27 6-10 0-0 0-0 3 3 6 0 4 1 0 23 4-8 0-0 13-13 5 4 9 1 2 1 0 15 3-3 0-0 1-2 2 1 3 5 1 4 0 32 3-9 1-3 1-2 2 3 5 2 3 2 0	31 6-12 1-5 1-2 5 2 7 2 1 7 0 3 23 2-9 0-2 2-2 2 4 6 2 1 2 0 2 27 2-6 0-0 4-4 0 5 5 1 3 3 1 3 29 1-5 0-1 9-10 3 6 9 1 1 1 0 1 27 6-10 0-0 0-0 3 3 6 0 4 1 0 2 23 4-8 0-0 13-13 5 4 9 1 2 1 0 3 15 3-3 0-0 1-2 2 1 3 5 1 4 0 2 32 3-9 1-3 1-2 2 3 5 2 3 2 0 2

 $[\]frac{F26}{\bullet = \text{indicates BIG EAST Conference game // } ^{\text{}} = \text{indicates game started}$

Barlow in the BIG EAST Conference

Season	GP-GS	MinAvg.	FG-FGA	Pct.	3FG-3FGA	Pct.	FT-FTA	Pct.	Off	Def	Tot	Avg.	PF-DQ	Α	T	В	S	Pts	Avg.
2006-07	2-0	55-27.5	6-15	.400	2-4	.500	1-2	.500	3	3	6	3.0	5-0	5	7	0	3	15	7.5
TOTALS	2-0	55-27.5	6-15	.400	2-4	.500	1-2	.500	3	3	6	3.0	5-0	5	7	0	3	15	7.5

*23 Melissa Lechlitner

Guard • 5-7 • Fr.-HS • Mishawaka, Ind. (South Bend St. Joseph's HS)

2006-07 Highlights

- ◆ Has seen significant playing time as reserve point guard in 14 games ... averaging 4.2 points, 2.4 assists and 1.6 steals per game with a 1.18 assist/turnover ratio.
- Tallied seven points and a game-high five assists in college debut vs. Central Michigan.
- Had three steals in 18 minutes against Bowling Green.
- Cracked double figures for the first time in her career, finishing with 11 points (including 3-of-4 3FG) in 31 minutes at Penn State.
- Registered six points (6-6 FT) and five assists vs. Western Michigan.
- Rolled up 10 points and three steals in victory over Richmond.
- Matched season best with three steals and grabbed four rebounds against Indiana.
- Scored four points and delivered three assists in win vs. IUPUI.
- Recorded career highs of six assists and four steals against Prairie View A&M.
- Did not play at Seton Hall after suffering sprained right ankle at No. 4 Tennessee.
- Returned to action vs. Cincinnati, converting three-point play in 23 minutes.



Career Highs

Points

Career......11 at Penn State (11/16/06)

Rebounds

Career...... 5 at Penn State (11/16/06)

Assists

Career..... 6 vs. Prairie View (12/28/06)

Field Goals

Career....3, twice (MR: vs. Richmond, 11/28/06)

Field Goal Attempts

Career...... 9 at Penn State (11/16/06)

Three-Point Field Goals

Career...... 3 at Penn State (11/16/06)

Three-Point Field Goal Attempts

Career...... 5 vs. Richmond (11/28/06)

Free Throws

Career.....6 vs. Western Michigan (11/19/06)

Free Throw Attempts

Career.....6 vs. Western Michigan (11/19/06)

Steals

Career..... 4 vs. Prairie View (12/28/06)

Blocked Shots

Career.....None

Minutes Played

Career..... 31 at Penn State (11/16/06)

Miscellaneous

Double-doubles	0/0
Double-figure scoring games	2/2
20-point games	0/0
Double-figure assist games	0/0
5-assist games	3/3
5-steal games	0/0
(noted in season/career format)	

Lechlitner's Career Statistics

Season	GP-GS	MinAvg.	FG-FGA	Pct.	3FG-3FGA	Pct.	FT-FTA	Pct.	Off	Def	Tot	Avg.	PF-DQ	Α	Т	В	S	Pts	Avg.
2006-07	14-0	310-22.1	16-67	.239	6-23	.261	21-26	.808	5	25	30	2.1	17-0	33	28	0	22	59	4.2
TOTAL S	14-0	310-22 1	16-67	239	6-23	261	21-26	808	5	25	30	21	17-0	33	28	0	22	59	42

Date Opponent	Min	FG-FGA	3FG-FGA	FT-FTA	Off	Def	Tot	PF	Α	TO	Blk	Stl	Pts
N10 Central Michigan	24	2-5	0-0	3-4	1	1	2	0	5	4	0	1	7
N13 Bowling Green	18	0-1	0-1	0-0	1	0	1	1	1	2	0	3	0
N16 @ Penn State	31	3-9	3-4	2-2	0	5	5	2	1	2	0	2	11
N19 Western Michigan	22	0-3	0-0	6-6	0	4	4	0	5	3	0	0	6
N24 @ USC	17	2-7	0-1	0-0	0	0	0	3	0	1	0	0	4
N28 Richmond	28	3-7	2-5	2-2	0	3	3	1	3	4	0	3	10
D1 @ Michigan	25	1-5	1-3	0-0	0	1	1	2	2	1	0	2	3
D3 Indiana	24	1-5	0-4	0-0	0	4	4	3	2	1	0	3	2
D6 #10/9 Purdue	13	0-3	0-0	0-0	0	1	1	0	2	2	0	1	0
D16 IUPUI	19	1-6	0-1	2-3	0	1	1	1	3	1	0	1	4
D19 @ Valparaiso	27	0-2	0-1	3-4	1	2	3	1	3	2	0	1	3
D28 Prairie View A&M	27	1-4	0-0	2-4	0	2	2	3	6	1	0	4	4
D30 @ #4/4 Tennessee	12	1-4	0-1	0-0	1	1	2	0	0	2	0	0	2
J2 • @ Seton Hall		Did	not play (inju	ured)									
J10 • Cincinnati	23	1-6	0-2	1-1	1	0	1	0	0	2	0	1	3
J13 • @ South Florida													
J16 • St. John's													
J20 • Syracuse													
J23 • @ Marquette													
J27 • @ Connecticut													
J31 • @ Pittsburgh													
F4 • West Virginia													
F7 • Louisville													
F11 • DePaul													
F13 • @ Villanova													
F17 • @ Providence													
F21 • Georgetown													
F24 • Rutgers													

Lechlitner in the BIG EAST Conference

Season	GP-GS	MinAvg.	FG-FGA	Pct.	3FG-3FGA	Pct.	FT-FTA	Pct.	Off	Def	Tot	Avg.	PF-DQ	Α	Т	В	S	Pts	Avg.
2006-07	1-0	23-23.0	1-6	.167	0-2	.000	1-1	1.000	1	0	1	1.0	0-0	0	2	0	1	3	3.0
TOTALS	1-0	23-23.0	1-6	.167	0-2	.000	1-1	1.000	1	0	1	1.0	0-0	0	2	0	1	3	3.0

*24 Lindsay Schrader

Guard • 6-0 • So.-1V • Bartlett, III. (Bartlett HS)

2006-07 Highlights

Will miss 2006-07 season with knee injury (torn right ACL) suffered during practice on Oct.
 15 ... had corrective surgery on Oct. 27 and is in the midst of rehabilitation.



Career Highs

Points

Career....29 vs. Boston College (3/19/06)

Rebounds

Career...... 14 vs. Michigan (11/18/05)

Assists

Career......4, four times (MR: at Cin., 2/25/06)

Field Goals

Career....12 vs. Boston College (3/19/06)

Field Goal Attempts

Career....23 vs. Boston College (3/19/06)

Three-Point Field Goals

Career...1, four times (MR: vs. BC, 3/19/06)

Three-Point Field Goal Attempts

Career...... 2 at Rutgers (1/24/06)

Free Throws

Career..........6, twice (MR: vs. USF, 3/4/06)

Free Throw Attempts

Career...... 10 at Syracuse (1/31/06)

Steals

Career.... 3, twice (MR: vs. USF, 1/28/06)

Blocked Shots

Career...... 3 vs. Connecticut (3/5/06)

Minutes Played

Career......40 vs. Villanova (2/7/06)

Miscellaneous

Double-doubles	0/2
Double-figure scoring games	0/14
20-point games	0/3
Double-figure rebound games	0/3
5-assist games	0/0
5-steal games	0/0
(noted in season/career format)	

Schrader's Career Statistics

Season	GP-GS	MinAvg.	FG-FGA	Pct.	3FG-3FGA	Pct.	FT-FTA	Pct.	Off	Def	Tot	Avg.	PF-DQ	Α	т	В	s	Pts	Avg.
2005-06	30-27	858-28.6	127-287	.443	4-7	.571	58-111	.523	36	126	162	5.4	55-1	52	57	11	33	316	10.5
2006-07		٧	Vill not play	(injure	d)														
TOTALS	30-27	858-28.6	127-287	.443	4-7	.571	58-111	.523	36	126	162	5.4	55-1	52	57	11	33	316	10.5

2006-07 Game-By-Gar	me Statis	tics — Lindsay Sc	chrader									
Date Opponent	Min	FG-FGA 3FG-FGA	FT-FTA	Off	Def	Tot	PF	Α	то	Blk	StI	Pts
N10 Central Michigan		Did not play (inj	jured)									
N13 Bowling Green		Did not play (inj	jured)									
N16 @ Penn State		Did not play (inj	jured)									
N19 Western Michigan		Did not play (inj	jured)									
N24 @ USC		Did not play (inj	jured)									
N28 Richmond		Did not play (inj	jured)									
D1 @ Michigan		Did not play (inj	jured)									
D3 Indiana		Did not play (inj	jured)									
D6 #10/9 Purdue		Did not play (inj	jured)									
D16 IUPUI		Did not play (inj	jured)									
D19 @ Valparaiso		Did not play (inj	jured)									
D28 Prairie View A&M		Did not play (inj	jured)									
D30 @ #4/4 Tennessee		Did not play (inj	jured)									
J2 • @ Seton Hall		Did not play (inj	jured)									
J10 • Cincinnati		Did not play (inj	jured)									
J13 • @ South Florida												
J16 • St. John's												
J20 • Syracuse												
J23 • @ Marquette												
J27 • @ Connecticut												
J31 • @ Pittsburgh												
F4 • West Virginia												
F7 • Louisville												
F11 • DePaul												
F13 • @ Villanova												
F17 • @ Providence												
F21 • Georgetown												
F24 • Rutgers												
F26 • @ DePaul												

F26 • @ DePaul
• = indicates BIG EAST Conference game // ^ = indicates game started

Schrader in the BIG EAST Conference

Season	GP-GS	MinAvg.	FG-FGA	Pct.	3FG-3FGA	Pct.	FT-FTA	Pct.	Off	Def	Tot	Avg.	PF-DQ	Α	Т	В	S	Pts	Avg.
2005-06	16-13	442-27.6	63-151	.417	2-5	.400	34-60	.567	19	64	83	5.2	25-0	28	27	5	16	162	10.1
2006-07		٧	Vill not play	(injured	d)														
TOTALS	16-13	442-27.6	63-151	.417	2-5	.400	34-60	.567	19	64	83	5.2	25-0	28	27	5	16	162	10.1

*31 Danielle Ben-Tsvulun

Forward • 6-3 • Fr.-HS • Fort Wayne, Ind. (Harding HS)

2006-07 Highlights

- Has appeared in seven games for the Irish this season, averaging 0.9 points and 0.6 rebounds per night.
- Played three minutes in season opener vs. Central Michigan (0-1 FG).
- Grabbed one rebound and attempted two free throws against Western Michigan.
- Registered three points (3-4 FT) and grabbed two rebounds in win over Richmond.
- Converted first career field goal and added first blocked shot against Prairie View A&M, ending up with three points in career-high seven minutes.
- Saw action late in game at No. 4 Tennessee and vs. Cincinnati in BIG EAST debut.



Career Highs

Points

Career.... 3, twice (MR: vs. Prairie View, 12/28/06)

Rebounds

Career...... 2 vs. Richmond (11/28/06)

Assists

Career.....None

Field Goals

Career..... 1 vs. Prairie View (12/28/06)

Field Goal Attempts

Career..... 4 vs. Prairie View (12/28/06)

Three-Point Field Goals

Three-Point Field Goal Attempts

Career.....None

Free Throws

Career...... 3 vs. Richmond (11/28/06)

Free Throw Attempts

Career...... 4 vs. Richmond (11/28/06)

Steals

Career.....None

Blocked Shots

Career..... 1 vs. Prairie View (12/28/06)

Minutes Played

Career..... 7 vs. Prairie View (12/28/06)

Miscellaneous

Double-doubles 0/0)
Double-figure scoring games 0/0)
20-point games0/0)
Double-figure rebound games 0/0)
5-assist games 0/0)
5-steal games 0/0)
(noted in season/career format)	

Ben-Tsyulun's Career Statistics

Season	GP-GS	MinAvg.	FG-FGA	Pct.	3FG-3FGA	Pct.	FT-FTA	Pct.	Off	Def	Tot	Avg.	PF-DQ	Α	Т	В	s	Pts	Avg.
2006-07	7-0	18-2.6	1-5	.200	0-0	.000	4-8	.500	1	3	4	0.6	4-0	0	3	1	0	6	0.9
TOTALS	7-0	18-2.6	1-5	.200	0-0	.000	4-8	.500	1	3	4	0.6	4-0	0	3	1	0	6	0.9

Date Opponent	Min	FG-FGA	3FG-FGA	FT-FTA	Off	Def	Tot	PF	Α	TO	Blk	Stl	Pts
N10 Central Michigan	3	0-1	0-0	0-0	0	0	0	1	0	0	0	0	0
N13 Bowling Green]	Did not play	1									
N16 @ Penn State]	Did not play	1									
N19 Western Michigan	2	0-0	0-0	0-2	1	0	1	1	0	0	0	0	0
N24 @ USC	1	0-0	0-0	0-0	0	0	0	0	0	0	0	0	0
N28 Richmond	4	0-0	0-0	3-4	0	2	2	1	0	1	0	0	3
D1 @ Michigan]	Did not play	1									
D3 Indiana]	Did not play	1									
D6 #10/9 Purdue]	Did not play	1									
D16 IUPUI]	Did not play	1									
D19 @ Valparaiso			Did not play	1									
D28 Prairie View A&M	7	1-4	0-0	1-2	0	1	1	1	0	2	1	0	3
D30 @ #4/4 Tennessee	0+	0-0	0-0	0-0	0	0	0	0	0	0	0	0	0
J2 • @ Seton Hall]	Did not play	1									
J10 • Cincinnati	1	0-0	0-0	0-0	0	0	0	0	0	0	0	0	0
J13 • @ South Florida													
J16 • St. John's													
J20 • Syracuse													
J23 • @ Marquette													
J27 • @ Connecticut													
J31 • @ Pittsburgh													
F4 • West Virginia													
F7 • Louisville													
F11 • DePaul													
F13 • @ Villanova													
F17 • @ Providence													
F21 • Georgetown													
F24 • Rutgers													
F26 • @ DePaul													

Ben-Tsyulun in the BIG EAST Conference

Season	GP-GS	MinAvg.	FG-FGA	Pct.	3FG-3FGA	Pct.	FT-FTA	Pct.	Off	Def	Tot	Avg.	PF-DQ	Α	Т	В	s	Pts	Avg.
2006-07	1-0	1-1.0	0-0	.000	0-0	.000	0-0	.000	0	0	0	0.0	0-0	0	0	0	0	0	0.0
TOTALS	1-0	1-1.0	0-0	.000	0-0	.000	0-0	.000	0	0	0	0.0	0-0	0	0	0	0	0	0.0

*32 Breona Gray

Guard • 5-9 • Sr.-3V • Las Vegas, Nev. (Bishop Gorman HS)

Awards/Honors

◆ BIG EAST Weekly Honor Roll (Dec. 11).

2006-07 Highlights

- Has started all 15 games this year, averaging 7.0 points, 2.9 rebounds and 1.9 steals per game (latter total is 14th in BIG EAST).
- Opened season with strong 13-point effort (4-8 FG, 2-3 3FG) against Central Michigan.
- Registered six points, three assists and three steals in career-high 38 minutes of overtime win vs. Bowling Green.
- Collected career-high three steals for second consecutive game at Penn State.
- Scored all 10 of her points vs. Western Michigan in second half, while also delivering career-high-tying five assists.
- Was driving force behind win over No. 10/9 Purdue, setting new career highs for points (22), field goals made (8), three-pointers made (4), three-pointers attempted (7) and steals (tied 3) ... scored seven points in game-turning 11-0 run late in second half, including go-ahead three-pointer with three minutes to play.
- Tied career high with five assists in victory vs. IUPUI.
- Scored nine points at Valparaiso, including game-winning free throw with 1.2 seconds remaining.
- Logged nine points and four rebounds at No. 4 Tennessee.
- Registered 14 points in BIG EAST opener at Seton Hall ... canned pair of three-pointers, including left-handed (her off hand) mid-court shot at halftime horn first bucket from center stripe by Irish player in nearly five years (Alicia Ratay vs. Va. Tech, 1/26/02).



Career Highs

D.	۸i	n	łc	
г.	vi		LΞ	•

Career......22 vs. Purdue (12/6/06)

Rebounds

Career...... 8 vs. USC (11/27/05)

Assists

Career.... 5, three times (MR: vs. IUPUI, 12/16/06)

Field Goals

Career.....8 vs. Purdue (12/6/06)

Field Goal Attempts

Career...... 13 vs. Nebraska (11/14/04)

Three-Point Field Goals

Career.....4 vs. Purdue (12/6/06)

Three-Point Field Goal Attempts

Career......7 vs. Purdue (12/6/06)

Free Throws

Career...5, twice (MR: vs. West Va., 3/6/05)

Free Throw Attempts

Career...... 7 vs. Syracuse (1/5/05)

Steals

Career....3, eight times (MR: at Seton Hall, 1/2/07)

Blocked Shots

Career......2 at Wisconsin (12/4/05)

Minutes Played

Career.... 38 vs. Bowling Green (11/13/06)

Miscellaneous

Double-doubles	0/0
Double-figure scoring games	4/17
20-point games	1/1
Double-figure rebound games	0/0
5-assist games	2/3
5-steal games	0/0
(noted in season/career format)	

Gray's Career Statistics

Season	GP-GS	MinAvg.	FG-FGA	Pct.	3FG-3FGA	Pct.	FT-FTA	Pct.	Off	Def	Tot	Avg.	PF-DQ	Α	Т	В	S	Pts	Avg.
2003-04	29-0	330-11.4	24-58	.414	0-10	.000	17-27	.630	13	32	45	1.6	25-0	8	25	2	13	65	2.2
2004-05	33-33	788-23.9	69-188	.367	2-6	.333	40-57	.702	35	75	110	3.3	31-0	54	54	2	41	180	5.5
2005-06	30-22	687-22.9	48-136	.353	21-63	.333	18-23	.783	21	47	68	2.3	35-0	38	39	3	26	135	4.5
2006-07	15-15	418-27.9	36-103	.350	14-44	.318	19-26	.731	15	28	43	2.9	22-0	30	35	1	28	105	7.0
TOTALS	107-70	2223-20.8	177-485	.365	37-123	.301	94-133	.707	84	182	266	2.5	113-0	130	153	8	108	485	4.5

Date Opponent	Min	FG-FGA	3FG-FGA	FT-FTA	Off	Def	Tot	PF	Α	TO	Blk	Stl	Pts
N10 Central Michigan [^]	32	4-8	2-3	3-4	0	4	4	2	1	5	0	1	13
N13 Bowling Green^	38	2-8	0-3	2-3	2	0	2	3	3	2	0	3	6
N16 @ Penn State^	25	0-8	0-4	2-2	1	2	3	0	0	1	0	3	2
N19 Western Michigan^	20	4-10	2-5	0-0	0	1	1	2	5	2	0	2	10
N24 @ USC^	24	0-6	0-4	0-2	3	0	3	1	2	4	0	2	С
N28 Richmond [^]	19	0-4	0-3	0-0	0	2	2	3	2	1	0	2	С
D1 @ Michigan^	25	1-7	1-5	0-0	1	2	3	1	1	0	0	1	3
D3 Indiana^	19	2-4	1-1	2-2	0	1	1	2	1	2	0	1	7
D6 #10/9 Purdue^	35	8-12	4-7	2-2	4	3	7	1	2	2	0	3	22
D16 IUPUI^	27	2-7	0-3	0-0	2	2	4	0	5	2	0	2	4
D19 @ Valparaiso^	34	2-4	1-1	4-6	1	2	3	1	0	2	0	0	g
D28 Prairie View A&M^	25	1-2	0-0	2-2	0	2	2	3	4	4	0	1	2
D30 @ #4/4 Tennessee^	28	4-9	1-2	0-1	0	4	4	1	2	1	0	2	ç
J2 • @ Seton Hall^	36	5-11	2-3	2-2	1	0	1	0	1	4	0	3	14
J10 • Cincinnati^	31	1-3	0-0	0-0	0	3	3	2	1	3	1	2	2
J13 • @ South Florida													
J16 • St. John's													
J20 • Syracuse													
J23 • @ Marquette													
J27 • @ Connecticut													
J31 • @ Pittsburgh													
F4 • West Virginia													
F7 • Louisville													
F11 • DePaul													
F13 • @ Villanova													
F17 • @ Providence													
F21 • Georgetown													
F24 • Rutgers													
F26 • @ DePaul													

Gray in the BIG EAST Conference

Season	GP-GS	MinAvg.	FG-FGA	Pct.	3FG-3FGA	Pct.	FT-FTA	Pct.	Off	Def	Tot	Avg.	PF-DQ	Α	Т	В	S	Pts	Avg.
2003-04	15-0	191-12.7	13-31	.419	0-1	.000	8-13	.615	4	10	14	0.9	18-0	6	12	2	7	34	2.3
2004-05	16-16	356-22.3	28-86	.326	0-3	.000	20-29	.690	17	35	52	3.3	9-0	19	19	1	16	76	4.8
2005-06	16-11	352-22.0	25-63	.397	13-32	.406	6-10	.600	11	21	32	2.0	21-0	19	18	1	14	69	4.3
2006-07	2-2	67-33.5	6-14	.429	2-3	.667	2-2	1.000	1	3	4	2.0	2-0	2	7	1	5	16	8.0
TOTALS	49-29	966-19.7	72-194	.371	15-39	.385	36-54	.667	33	69	102	2.1	50-0	46	56	5	42	195	4.0

*33 Melissa D'Amico

Center • 6-5 • Jr.-2V • Manorville, N.Y. (William Floyd HS)

Awards/Honors

◆ BIG EAST Weekly Honor Roll (Dec. 18).

2006-07 Highlights

- Has started all 15 games this year, averaging 10.1 points (fourth on team), 5.3 rebounds (third on team) and 1.2 blocks per game (second on team/15th in BIG EAST), with a .547 field goal percentage (second on team/seventh in BIG EAST).
- Scored 16 points (5-8 FG, 6-6 FT) against Central Michigan, despite being limited to 15 minutes due to foul trouble ... was second "point-a-minute" game of her career.
- Had two points in 16 minutes vs. Bowling Green and at Penn State.
- Registered 16 points (6-9 FG, 4-4 FT) and seven rebounds, along with career-best three assists against Western Michigan.
- Notched seven points, four rebounds and two blocks at USC.
- Was almost perfect from the field vs. Richmond, going 6-of-7 and scoring 15 points.
- Snared six rebounds and tied career high with two steals at Michigan.
- Recorded second career double-double with 15 points (6-11 FG) and career-high-tying 10 rebounds in personal-best 35 minutes vs. Indiana.
- ◆ Had eight points (4-5 FG) and team-high seven rebounds in win vs. No. 10/9 Purdue.
- Tied career highs with 20 points (8-10 FG) and three blocks against IUPUI.
- Collected 12 points and eight rebounds in victory at Valparaiso.
- Posted third consecutive double-digit scoring game (and fourth in five games) with 17 points in 18 minutes vs. Prairie View A&M.
- Had eight points and six rebounds in 21 minutes against Cincinnati.



Career Highs

Points

Career....20, twice (MR: vs. IUPUI, 12/16/06)

Rebounds

Career... 10, three times (MR: at Indiana, 12/3/06)

Assists

Career..... 3 vs. W. Michigan (11/19/06)

Field Goals

Career.. 10 vs. Arkansas St. (12/17/05)

Field Goal Attempts

Career.... 14 vs. Prairie View (12/28/06)

Three-Point Field Goals

Career.....None

Three-Point Field Goal Attempts

Career.....None

Free Throws

Career.....6 vs. Central Michigan (11/10/06)

Free Throw Attempts

Career.....10 vs. Utah (12/18/05)

Steals

Career....2, six times (MR: vs. Cincinnati, 1/10/07)

Blocked Shots

Career....3, three times (MR: vs. IUPUI, 12/16/06)

Minutes Played

Career.....35 vs. Indiana (12/3/06)

Miscellaneous

Double-doubles	1/2
Double-figure scoring games	. 7/16
20-point games	1/2
Double-figure rebound games	1/3
5-block games	0/0
(noted in season/career format)	

D'Amico's Career Statistics

Season	GP-GS	MinAvg.	FG-FGA	Pct.	3FG-3FGA	Pct.	FT-FTA	Pct.	Off	Def	Tot	Avg.	PF-DQ	Α	Т	В	s	Pts	Avg.
2004-05	26-0	159-6.1	21-48	.438	0-0	.000	7-16	.438	15	22	37	1.4	34-0	4	14	12	3	49	1.9
2005-06	30-17	561-18.7	72-154	.468	0-0	.000	33-61	.541	38	72	110	3.7	61-0	14	49	35	12	177	5.9
2006-07	15-15	357-23.8	64-117	.547	0-0	.000	24-31	.774	28	51	79	5.3	37-0	13	20	18	12	152	10.1
TOTALS	71-32	1077-15.2	157-319	.492	0-0	.000	64-108	.593	81	145	226	3.2	132-0	31	83	65	27	378	5.3

2006-07 Game-By-Gan	ne Statis	tics — M	lelissa D' <i>l</i>	Amico									
Date Opponent	Min	FG-FGA	3FG-FGA	FT-FTA	Off	Def	Tot	PF	Α	TO	Blk	Stl	Pts
N10 Central Michigan^	15	5-8	0-0	6-6	4	1	2	4	1	1	2	2	16
N13 Bowling Green^	16	1-2	0-0	0-0	0	1	1	2	0	0	1	0	2
N16 @ Penn State^	16	1-4	0-0	0-0	1	0	1	3	0	1	1	0	2
N19 Western Michigan^	33	6-9	0-0	4-4	2	5	7	2	3	1	2	1	16
N24 @ USC^	20	3-9	0-0	1-2	1	3	4	3	0	1	2	1	7
N28 Richmond [^]	20	6-7	0-0	3-4	0	4	4	4	2	3	1	0	15
D1 @ Michigan^	25	2-7	0-0	0-0	3	3	6	1	0	0	0	2	4
D3 Indiana^	35	6-11	0-0	3-4	4	6	10	0	2	2	0	0	15
D6 #10/9 Purdue^	34	4-5	0-0	0-0	1	6	7	4	0	2	1	2	8
D16 IUPUI^	26	8-10	0-0	4-7	1	4	5	1	2	1	3	1	20
D19 @ Valparaiso^	27	6-12	0-0	0-1	2	6	8	3	1	3	1	0	12
D28 Prairie View A&M^	18	8-14	0-0	1-1	2	2	4	1	1	1	0	1	17
D30 @ #4/4 Tennessee^	23	2-4	0-0	0-0	1	3	4	3	1	1	2	0	4
J2 • @ Seton Hall^	28	3-10	0-0	0-0	2	5	7	3	0	0	1	0	6
J10 • Cincinnati^	21	3-5	0-0	2-2	4	2	6	3	0	3	1	2	8
J13 • @ South Florida													
J16 • St. John's													
J20 • Syracuse													
J23 • @ Marquette													
J27 • @ Connecticut													
J31 • @ Pittsburgh													
F4 • West Virginia													
F7 • Louisville													
F11 • DePaul													
F13 • @ Villanova													
F17 • @ Providence													
F21 • Georgetown													
F24 • Rutgers													
E26 • @ DoPaul													

F26 • @ DePaul

• = indicates BIG EAST Conference game // ^ = indicates game started

D'Amico in the BIG EAST Conference

Season	GP-GS	MinAvg.	FG-FGA	Pct.	3FG-3FGA	Pct.	FT-FTA	Pct.	Off	Def	Tot	Avg.	PF-DQ	Α	Т	В	s	Pts	Avg.
2004-05	11-0	47-4.3	7-13	.538	0-0	.000	2-4	.500	2	8	10	0.9	11-0	2	5	3	0	16	1.5
2005-06	16-6	273-17.1	28-72	.389	0-0	.000	7-17	.412	13	32	45	2.8	24-0	10	24	17	6	63	3.9
2006-07	2-2	49-24.5	6-15	.400	0-0	.000	2-2	1.000	6	7	13	6.5	6-0	0	3	2	2	14	7.0
TOTALS	29-8	369-12.7	41-100	.410	0-0	.000	11-23	.478	21	47	68	2.3	41-0	12	32	22	8	93	3.2

*34 Crystal Erwin

Forward • 6-2 • Sr.-3V • Rancho Cucamonga, Calif. (St. Paul HS)

2006-07 Highlights

- Starter for all 15 games this year, averaging 5.7 points and 3.5 rebounds per game.
- Collected eight points and six rebounds in season opener vs. Central Michigan.
- Repeated that effort against Bowling Green, while also canning first three-pointer of her career.
- Claimed share of team-high rebounding honors with five boards at Penn State.
- ◆ Scored 14 points (5-9 FG, 4-5 FT) and grabbed five rebounds vs. Western Michigan ... was her highest scoring output since Jan. 26, 2005 (14 points vs. St. John's).
- Tallied seven points (including second career trey) at USC.
- ◆ Returned to double figures with 10 points (4-6 FG, 2-3 3FG) vs. Richmond ... two treys were a career high.
- Scored seven points (3-5 FG) vs. IUPUI and five points at No. 4 Tennessee.
- Logged eight points and six rebounds in BIG EAST opener at Seton Hall.
- Knocked down all three shots vs. Cincinnati, ending with seven points in 13 minutes.



Career Highs

Points

Career....24 vs. Washington (12/11/04)

Rebounds

Career........... 12 at St. John's (1/4/06)

Assists

Career.... 3, four times (MR: vs. Prairie View, 12/28/06)

Field Goals

Career...... 9, twice (MR: vs. Wash., 12/11/04)

Field Goal Attempts

Career.... 15 vs. Michigan State (12/2/04)

Three-Point Field Goals

Career...... 2 vs. Richmond (11/28/06)

Three-Point Field Goal Attempts

Career.....4 vs. Indiana (12/3/06)

Free Throws

Career......7 vs. Dayton (12/13/03)

Free Throw Attempts

Career.... 9, twice (MR: vs. St. John's, 1/26/05)

Steals

Career....4, twice (MR: vs. DePaul, 1/17/06)

Blocked Shots

Career.....2 at Wisconsin (12/4/05)

Minutes Played

Career....34 vs. Washington (12/11/04)

Miscellaneous

Double-doubles	0/2
Double-figure scoring games	2/14
20-point games	0/2
Double-figure rebound games	0/3
5-assist games	0/0
5-steal games	0/0
(noted in season/career format)	

Erwin's Career Statistics

Season	GP-GS	MinAvg.	FG-FGA	Pct.	3FG-3FGA	Pct.	FT-FTA	Pct.	Off	Def	Tot	Avg	PF-DQ	Α	Т	В	S	Pts	Avg
2003-04	32-0	353-11.0	42-94	.447	0-0	.000	22-42	.524	26	41	67	2.1	72-2	15	45	7	23	106	3.3
2004-05	33-17	579-17.5	67-162	.414	0-0	.000	40-71	.563	51	75	126	3.8	82-4	29	55	8	18	174	5.3
2005-06	30-19	600-20.0	50-129	.388	0-1	.000	40-66	.606	58	96	154	5.1	83-3	28	57	7	24	140	4.7
2006-07	15-15	294-19.6	34-74	.459	8-20	.400	9-10	.900	17	36	53	3.5	35-2	13	30	2	7	85	5.7
TOTALS	110-51	1826-16.6	193-459	.420	8-21	.381	111-189	.587	152	248	400	3.6	272-11	85	187	24	72	505	4.6

2006-07 Game-By-Gan	ne Statis	tics — Ci	rystal Erv	vin									
Date Opponent	Min	FG-FGA	3FG-FGA	FT-FTA	Off	Def	Tot	PF	Α	TO	Blk	StI	Pts
N10 Central Michigan^	20	3-6	0-0	2-2	1	5	6	1	0	1	0	0	8
N13 Bowling Green^	24	3-7	1-1	1-1	1	5	6	2	1	0	1	0	8
N16 @ Penn State^	16	1-3	0-0	0-0	3	2	5	5	1	3	1	1	2
N19 Western Michigan^	23	5-9	0-0	4-5	3	2	5	1	2	4	0	1	14
N24 @ USC^	21	3-6	1-2	0-0	1	2	3	4	1	2	0	0	7
N28 Richmond [^]	23	4-6	2-3	0-0	0	2	2	1	1	3	0	2	10
D1 @ Michigan^	14	1-2	1-2	0-0	0	3	3	3	0	0	0	0	3
D3 Indiana^	20	0-5	0-4	0-0	0	2	2	0	0	2	0	0	0
D6 #10/9 Purdue^	13	0-1	0-1	0-0	1	2	3	2	1	4	0	0	0
D16 IUPUI^	19	3-5	1-3	0-0	0	2	2	4	1	0	0	0	7
D19 @ Valparaiso^	21	1-3	0-0	0-0	1	2	3	0	1	2	0	0	2
D28 Prairie View A&M^	27	1-6	0-1	2-2	0	2	2	2	3	1	0	1	4
D30 @ #4/4 Tennessee^	21	2-5	1-1	0-0	1	3	4	5	1	4	0	0	5
J2 • @ Seton Hall^	19	4-7	0-1	0-0	4	2	6	3	0	3	0	1	8
J10 • Cincinnati^	13	3-3	1-1	0-0	1	0	1	2	0	1	0	1	7
J13 • @ South Florida													
J16 • St. John's													
J20 • Syracuse													
J23 • @ Marquette													
J27 • @ Connecticut													
J31 • @ Pittsburgh													
F4 • West Virginia													
F7 • Louisville													
F11 • DePaul													
F13 • @ Villanova													
F17 • @ Providence													
F21 • Georgetown													
F24 • Rutgers													
EGG • @ DoBoul													

 $[\]frac{F26}{\bullet = \text{indicates BIG EAST Conference game // } ^{\text{}} = \text{indicates game started}$

Erwin in the BIG EAST Conference

Season	GP-GS	MinAvg.	FG-FGA	Pct.	3FG-3FGA	Pct.	FT-FTA	Pct.	Off	Def	Tot	Avg	PF-DQ	Α	Т	В	S	Pts	Avg
2003-04	16-0	177-11.1	24-47	.511	0-0	.000	7-12	.583	9	21	30	1.9	31-1	6	21	4	7	55	3.4
2004-05	16-10	256-16.0	20-71	.282	0-0	.000	26-44	.591	24	36	60	3.8	31-2	16	27	2	7	66	4.1
2005-06	16-8	322-20.1	28-72	.389	0-0	.000	17-29	.586	29	51	80	5.0	40-1	15	32	4	14	73	4.6
2006-07	2-2	32-16.0	7-10	.700	1-2	.500	0-0	.000	5	2	7	3.5	5-0	0	4	0	2	15	7.5
TOTALS	50-20	787-15.7	79-200	.395	1-2	.500	50-85	.588	67	110	177	3.5	107-4	37	84	10	30	209	4.2

***52 Erica Williamson**

Center • 6-4 • Fr.-HS • Charlotte, N.C. (South Mecklenburg HS)

2006-07 Highlights

- Has been effective reserve, appearing in 14 games this season, averaging 6.5 points,
 5.2 rebounds and 1.4 blocks per game (10th in BIG EAST) with team-high .548 field goal percentage.
- Contributed six points, eight rebounds and five blocks during her debut game vs. Central Michigan.
- Notched four points and four rebounds against Bowling Green.
- Tossed in six points and four rebounds at Penn State.
- Turned in solid game at USC with 12 points (6-10 FG) and nine rebounds.
- Collected nine points (4-6 FG) and game-high seven rebounds vs. Richmond.
- Charted eight points, five rebounds and two blocks at Michigan.
- Scored nine points and plucked four rebounds vs. IUPUI.
- Tallied career-high 15 points (7-8 FG), eight rebounds and four blocks vs. Prairie View A&M.
- Stood tall at No. 4 Tennessee with seven points, team-high seven rebounds and two blocks in career-best 24 minutes.
- Logged eight points and team-high seven rebounds in win over Cincinnati.
- Averaging 8.5 points, 6.0 rebounds and 1.8 blocks with .722 field goal percentage (13-of-18) in four games since Christmas break.



Career Highs

Points

Career.... 15 vs. Prairie View (12/28/06)

Rebounds

Career...... 9 at USC (11/24/06)

Assists

Career....1, five times (MR: vs. Cincinnati, 1/10/07)

Field Goals

Career..... 7 vs. Prairie View (12/28/06)

Field Goal Attempts

Career......10 at USC (11/24/06)

Three-Point Field Goals

Career.....None

Three-Point Field Goal Attempts

Career.....None

Free Throws

Career.....5 vs. IUPUI (12/16/06)

Free Throw Attempts

Career....6, twice (MR: vs. IUPUI, 12/16/06)

Steals

Career....2 vs. Central Michigan (11/10/06)

Blocked Shots

Career....5 vs. Central Michigan (11/10/06)

Minutes Played

Career......24 at Tennessee (12/30/06)

Miscellaneous

Double-doubles	0/0
Double-figure scoring games	2/2
20-point games	
Double-figure rebound games	0/0
5-block games	1/1
(noted in season/career format)	

Williamson's Career Statistics

Season	GP-GS	MinAvg.	FG-FGA	Pct.	3FG-3FGA	Pct.	FT-FTA	Pct.	Off	Def	Tot	Avg.	PF-DQ	Α	Т	В	S	Pts	Avg.
2006-07	14-0	216-15.4	34-62	.548	0-0	.000	23-42	.548	26	47	73	5.2	35-0	6	21	19	8	91	6.5
TOTALS	14-0	216-15.4	34-62	.548	0-0	.000	23-42	.548	26	47	73	5.2	35-0	6	21	19	8	91	6.5

2006-07 Game-By-Game Statistics — Erica Williamson													
Date Opponent	Min	FG-FGA	3FG-FGA	FT-FTA	Off	Def	Tot	PF	Α	то	Blk	StI	Pts
N10 Central Michigan	20	2-4	0-0	2-4	3	5	8	3	0	4	5	2	6
N13 Bowling Green	15	2-3	0-0	0-1	1	3	4	4	1	2	1	1	4
N16 @ Penn State	18	2-4	0-0	2-6	2	2	4	4	0	0	0	0	6
N19 Western Michigan		Did	not play (inju	ured)									
N24 @ USC	19	6-10	0-0	0-3	3	6	9	4	0	1	0	1	12
N28 Richmond	16	4-6	0-0	1-2	3	4	7	3	1	1	1	1	9
D1 @ Michigan	15	3-6	0-0	2-4	4	1	5	3	0	3	2	1	8
D3 Indiana	5	0-1	0-0	0-0	0	3	3	3	0	2	1	0	0
D6 #10/9 Purdue	6	0-3	0-0	0-0	2	0	2	0	0	2	0	0	0
D16 IUPUI	16	2-4	0-0	5-6	1	3	4	0	0	0	1	0	9
D19 @ Valparaiso	12	0-3	0-0	3-4	0	3	3	3	1	0	1	1	3
D28 Prairie View A&M	20	7-8	0-0	1-2	3	5	8	0	0	0	4	0	15
D30 @ #4/4 Tennessee	24	2-4	0-0	3-4	1	6	7	3	1	5	2	1	7
J2 • @ Seton Hall	12	2-2	0-0	0-1	0	2	2	2	1	1	0	0	4
J10 • Cincinnati	18	2-4	0-0	4-5	3	4	7	3	1	0	1	0	8
J13 • @ South Florida													
J16 • St. John's													
J20 • Syracuse													
J23 • @ Marquette													
J27 • @ Connecticut													
J31 • @ Pittsburgh													
F4 • West Virginia													
F7 • Louisville													
F11 • DePaul													
F13 • @ Villanova													
F17 • @ Providence													
F21 • Georgetown													
F24 • Rutgers													
F26 • @ DePaul													
• = indicates BIG EAST Conference game	// ^ = indicates of	game started											

Williamson in the BIG EAST Conference

Season	GP-GS	MinAvg.	FG-FGA	Pct.	3FG-3FGA	Pct.	FT-FTA	Pct.	Off	Def	Tot	Avg.	PF-DQ	Α	Т	В	S	Pts	Avg.
2006-07	2-0	30-15.0	4-6	.667	0-0	.000	4-6	.667	3	6	9	4.5	5-0	2	1	1	0	12	6.0
TOTALS	2-0	30-15.0	4-6	.667	0-0	.000	4-6	.667	3	6	9	4.5	5-0	2	1	1	0	12	6.0