

2009-10 NOTRE DAME MEN'S BASKETBALL

2009-10 Schedule

Date	Opponent	Time
11/1	LEWIS COLLEGE#	W, 70-54
11/6	QUINCY#	W, 75-54
11/14	NORTH FLORIDA	2:00 p.m.
11/16	SAINT FRANCIS (PA)	7:30 p.m.
11/19	LONG BEACH STATE	7:30 p.m.
11/22	LIBERTY!	7:00 p.m.
11/24	KENNESAW STATE!	7:30 p.m.
11/27	Northwestern!	8:30 p.m.
11/28	Saint	TBA
12/1	IDAHO STATE	7:30 p.m.
12/6	UCF	Noon
12/9	IUPUI	7:30 p.m.
12/12	LOYOLA MARYMOUNT	7:00 p.m.
12/19	UCLA (CBS)	2:00 p.m.
12/22	BUCKNELL	7:00 p.m.
12/30	PROVIDENCE* (BEN)	9:00 p.m.
1/2	at Connecticut* (ESPNU)	Noon
1/5	at USF* (ESPNU)	7:00 p.m.
1/9	WEST VIRGINIA* (ESPNU)	8:00 p.m.
1/16	at Cincinnati* (ESPNU)	4:00 p.m.
1/18	SYRACUSE* (ESPN)	7:00 p.m.
1/23	DEPAUL* (BEN)	2:00 p.m.
1/27	at Villanova* (ESPN)	7:00 p.m.
1/30	at Rutgers* (ESPN2)	6:00 p.m.
2/4	CINCINNATI* (ESPN/ESPN2)	9:00 p.m.
2/7	USF* (BEN)	Noon
2/11	at Seton Hall* (ESPNU)	7:00 p.m.
2/14	ST. JOHN'S* (BEN)	7:30 p.m.
2/17	at Louisville* (ESPN2)	7:00 p.m.
2/24	PITTSBURGH* (ESPN2)	7:00 p.m.
2/27	at Georgetown* (CBS)	Noon
3/3	CONNECTICUT* (ESPN)	7:00 p.m.
3/6	at Marquette* (BEN)	2:00 p.m.
3/9-13	BIG EAST Championship	•
3/18-21	NCAA First & Second Rounds	

- Exhibition Game

4/3

- ! Chicago Invitational Challenge
- * BIG EAST Conference Game

3/25-28 NCAA Championship

NCAA Final Four - Semifinals

NCAA Final Four - Final

Home events in bold All times are EST

Game 1

VS.





Notre Dame (0-0) vs. North Florida (0-0) Saturday, Nov. 14, 2009 • 2:00 p.m. Purcell Pavilion at the Joyce Center (9,149) Notre Dame, Ind.

TV: None

Radio: Jack Nolan (play-by-play analyst) LaPhonso Ellis (color analyst)

Notre Dame Sports Properties originates the Notre Dame Radio Network which includes: WSBT AM 960 (South Bend, Ind.); WLS AM 890 (Chicago, Ill.); WXNT-AM 1423 in Indianapolis, Ind.; WEFM FM 95.9 (Michigan City, Ind.); WLYV AM 1450 (Ft. Wayne, Ind.); ESPN AM 1480 – WRSW (Warsaw, Ind.); WLUV AM 1520 (Rockford, Ill.); WVIL FM 101.3 (Jacksonville, Ill.); KWOC AM 930 (Poplar Bluff, Mo.); WJLS AM 560 (Beckley, W. Va.); WKKX AM 1600 (Wheeling, W. Va.); SIRIUS Satellite Radio; and www.und.com

Real-Time Stats: Live in-game statistics are available for all home games via the Notre Dame athletic website (www.und.com).

Notre Dame vs. North Florida

- Notre Dame opens up the 2009-10 campaign and its 105th season of basketball in program history against the Ospreys of North Florida. It marks a busy start for the Irish with four games in the first eight days of the season for Irish head coach Mike Brey and his squad.
- Saturday's contest is the second meeting ever between the Irish and Ospreys. The only matchup, won by Notre Dame 77-58, was played on Dec, 31, 2007.
- A member of the Atlantic Sun Conference, Notre Dame owns a 6-0 record all-time against teams from that conference. Today's contest marks the second consecutive year that the Irish have opened up the season against a team from the Atlantic Sun Conference. Last season, Notre Dame defeated USC Upstate in the season opener.
- In its two exhibition contests, Notre Dame posted wins over Divison II and Great Lake Valley Conference foes Lewis (70-54) and Quincy (75-54).

Ironmen

- Luke Harangody will be playing in his 100th career outing today, while fellow teammate Tory Jackson will be appearing in 101st contest. Jackson has never missed a game during his Irish career. Classsmate Jonathan Peoples has played in 95 career outings.
- Harangody has made 83 consecutive starts in the games he has played. He missed the only two games of his career last season when he was diag-

					PI	ROBABI	E STAR	TING LINEUP
						20	008-09 Si	tatistics
No.	No. Player Pos Ht. Wt. Yr. PPG. RPG Notes						Notes	
1	Tyrone Nash	F	6-8	220	Jr.	3.0	3.6	Posted career-high averages in points and rebounds last season
14	Luke Harangody	F	6-8	246	Sr.	23.3	11.8	Preseason BIG EAST Player of the Year
3	Tory Jackson	G	5-11	195	Sr.	10.6	4.4	His 87 career starts are the most on the team
20	Jonathan Peoples	G	6-3	207	Sr.	3.2	2.3	Played in all 36 games last season
23	Ben Hansbrough	G	6-3	206	Sr.			Sat out last season after transferring from Mississippi State
						0	FF THE E	BENCH
							008-09 Si	
No.	Player	Pos	Ht.	Wt.	Yr.	PPG.	RPG	Notes
5	Tom Kopko	G	6-2	183	Jr.	1.2	0.0	Third-year walk-on, has played in 11 games during his career
14	Scott Martin	G	6-8	219	Jr.			Will miss entire season with a torn ACL
21	Tim Abromaitis	F	6-8	235	Jr.			Did not play last season; has played in 12 career games
25	Tom Knight	F	6-9	251	Fr.			Hails from Dixfield, Maine
32	Joey Brooks	G	6-5	215	Fr.			Irish newcomer from Houston, Texas
33	Mike Broghammer	F	6-9	245	Fr.			Native of Orono, Minnesota
34	Carleton Scott	F	6-7	217	Jr.	2.5	1.2	Played in 20 games one season ago
41	Tim Andree	F	6-8	210	Sr.	0.5	0.3	Fourth-year walk-on; father Tim played basketball at ND (1979-8)
45	Jack Cooley	F	6-9	244	Fr.			A native of Glenview, Illinois

nosed with pneumonia. Jackson has started 87 contests during his three-year career.

A New Era In Notre Dame Basketball — Purcell Pavilion at the Joyce Center

- Notre Dame basketball gets a facelift in 2009-10 as the largest renovation in Joyce Center history signals the opening of Purcell Pavilion. The \$26.3-million project, which began with groundbreaking ceremonies in September 2008, was made possible by lead gifts from Philip J. Purcell III, Vincent J. Naimoli and Mike Leep, Sr. The renovation encompasses construction of a new three-story structure at the south end of the arena that will include a new three-story lobby, the Notre Dame ticket operations (approximately 4,500 square feet) and a varsity shop to sell apparel and souvenirs (approximately 3,000 square feet), in addition to a new club seating and hospitality area. Replacement of the existing Joyce Center arena seating, including the installation of chair-back seating throughout the arena, took place during the summer of 2009 following Commencement Exercises in May. The entire project is scheduled for completion in January 2010.
- The arena is Purcell Pavilion at the Joyce Center -- and the new club/hospitality area (and two outdoor patios) will be named the Naimoli Family Sports Club Room. The new varsity shop will be named the Mike Leep Sr. Varsity Shop, while the three-story atrium is named after former Notre Dame athletic director Dick Rosenthal.

Irish Preview

• Notre Dame's two returning starters from last year's squad — Luke Harangody and Tory Jackson — have played in a combined 200 contests and made a combined 170 starts during their careers. Jackson has played in every game to date, while Harangody has missed just two contests (both in 2008-09 due to pneumonia). Harangody has led the Irish in scoring and rebounding each of the last two seasons and became the first player in BIG EAST Conference history to lead the conference in both of these categories. Last season, he averaged 23.3 points and 11.8 rebounds in Notre Dame's 36 games, while netting 25.2 points and 12.8 boards in 18 league con-2009-10 Notre Dame Men's Basketball

tests. Jackson averaged 10.8 points (fourth on the team), 4.4 rebounds and was the team leader in assists (4.9) and steals (1.2).

- Senior **Ben Hansbrough**, who sat out last year after transferring from Mississippi State, will be paired with Jackson in the backcourt. In two seasons at Mississippi State, he averaged 8.8 points and 2.9 assists.
- Senior guard **Jonathan Peoples** will likely get the starting job on the wing, while junior forward Tyrone Nash will join Harangody in the frontcourt. Peoples played in 36 contests a year ago and earned two starts while averaging 3.2 points and 2.3 rebounds. Nash played in 34 games and earned one start while averaging 3.0 points and 3.6 rebounds.
- With the graduation of nearly 47.0 percent of Notre Dame's scoring from a year ago, several new faces will emerge this season as potential starters and top reserves. Junior forwards **Tim Abromaitis** and **Carleton Scott** are likely to play key roles for the Irish. Scott sat out his freshman season in 2007-08, and in his first season of action, played in 20 games and averaged 2.5 points and 1.2 boards. Abromaitis played as a freshman, but did not see action in his sophomore season.
- Junior guard **Scott Martin**, who transferred to Notre Dame from Purdue in June 2008, was expected to be a starter in the lineup, but he went down with an ACL injury in early October that will keep out him for the season.
- Freshmen forwards **Mike Broghammer**, **Jack Cooley** and **Tom Knight**, as well as guard **Joey Brooks** provide depth in the frontcourt and backcourt.

Class of 2010 Aims For History

• The Irish senior class of **Luke Harangody**, **Tory Jackson**, **Jonathan Peoples** and **Tim Andree** enter its final season looking to become the all-time winningest class in career and BIG EAST Conference victories at Notre Dame. Heading into the 2009-10 campaign, the quartet has a 70-31 record for a .693 winning percentage and is 33-19 (.635) overall in BIG EAST play. They will need 23 wins to surpass the 92 wins from the 1975-79 and 1977-81 classes. The most BIG EAST wins are 40 set by Irish teams from 2000-04 and 2004-08.

Harangody Tops Associated Preseason All-America Team

- Luke Harangody was the leading vote-getter on the Associated Press Preseason All-America Team that was announced earlier this week. Harangody received 57 votes from the 65-member media panel. Joining him on the preseason AP All-America team was junior Cole Aldrich of Kansas (49 votes), senior Sherron Collins of Kansas (39 votes), junior Patrick Patterson of Kentucky (35 votes) and junior Kyle Singler of Duke (30 votes).
- Harangody also was one of nine BIG EAST players named to the 50-person 2009-10 Naismith Trophy Preseason Watch List that was announced by the Atlanta Tipoff Club.
- In August, Harangody was named to the John R. Wooden All-America Team Preseason Top 50 List. Among the 50 returnees, he is the only two-time member of that squad having earned a spot on the 10-member team in both 2008 and 2009.
- Harangody also was named as one of 30 candidates in men's basketball for the Lowe's Senior CLASS Award.

Same Game, New Number

• Irish fans will not see the familiar No. 2 worn by **Tory Jackson** in his first three seasons as he has switched jersey numbers and is wearing No. 3 in 2009-10.

Irish In Season Openers

• Notre Dame owns an all-time record of 86-18 (.827) all-time in season openers and have won all nine openers under head coach Mike Brey. Since the opening of Purcell Pavilion (formerly the Joyce Center), Notre Dame teams are 35-6 (.854). The last time Notre Dame lost a season opener at home was against Miami of Ohio on November 13, 1998.

Notre Dame Rolls Under Brey in November

• Notre Dame teams have traditionally played well under had coach Mike Brey during the month of November. During his eight seasons on the Irish bench, his teams have compiled a 35-6 (.853) record.

Busy Start To Season

• Notre Dame faces a busy opening to the season with seven games in 14 days. The Irish open up on Sat., Nov. 14 and are set to play five home games in the span of eight days before traveling to Chicago, Ill., for the Chicago Invitational for two contests. Notre Dame plays seven games during the month of December all at Purcell Pavilion.

Irish Aim For Fourth Straight 20-Win Season

• Notre Dame will begin the 2009-10 campaign looking for its fourth straight 20-win season. The Irish recorded a 24-8 record in 2006-07, finished 25-8 in 2008-09 and posted a 21-15 mark in 2008-09. Notre Dame last had three consecutive 20-win campaigns in head coach Mike Brey's first three seasons from 2000-03. The last time Irish teams reached the 20-win mark in four straight campaigns was from 1983-89 when those Notre Dame squads under former head coach Digger Phelps had six consecutive 20-win seasons.

Non-Conference Home Win Streak

• Notre Dame begins the season with a 37-game home win streak versus non-conference opponents at Purcell Pavilion. The Irish last lost to a non-conference opponent at home when they suffered a 71-57 setback to Michigan on Dec. 3, 2005.

The Captains

• Seniors Luke Harangody, Tory Jackson and Jonathan Peoples have been voted captains for the 2009-10 season.

Harangody Tabbed as BIG EAST Preseason Player of the Year

• For the second straight year, **Luke Harangody** has named the 2009-10 Preseason BIG EAST player of the year by a vote of the league's head coaches. Harangody was chosen for the honor prior to his junior season after earning the conference's player-of-the-year accolade in 2008. Last season, he became the first player in league history to lead the conference in both scoring (25.2) and rebounding (12.8). Harangody is one of only four players in Notre Dame history with 1,800 career points and 900 rebounds, ranking eighth all-time with 1,823 points and standing fifth with 949 rebounds. In his three-year BIG EAST career, he has scored 1,031 points (19.9 ppg.) in 52 league contests. Only three other players in BIG EAST history -- Ray Allen (Connecticut), Richard Hamilton (Connecticut) and Pat Garrity (Notre Dame) -- scored more than 1,000 points in three seasons.

Elder Statesman

• Mike Brey begins his 10th season along the sidelines and is the third-longest tenured coach in the BIG EAST, behind only

National Polls (Preseason)

AP Top 25

1. Kansas

2. Michigan State

3. Texas

4. Kentucky

5. Villanova

6. North Carolina

7. Purdue

8. West Virginia

9. Duke

10. Tennessee

11. Butler

12. Connecticut

13. California

14. Washington

15. Michigan

16. Ohio State

17. Oklahoma

18. Mississippi State

19. Louisville

20. Georgetown

21. Dayton

22. Georgia Tech

23. Illinois

24. Clemson

25. Minnesota

ESPN/USA Today

Coaches Poll

1. Kansas

2. Michigan State

3. Texas

4. North Carolina

5. Kentucky

6. Villanova

7. Purdue

8. Duke

9. West Virginia

10. Butler

11. Tennessee

12. California

13. Washington

14. Connecticut

15. Michigan

16. Oklahoma

17. Ohio State

18. Minnesota

19. Mississippi State

19. Mississippi Stat

20. Georgia Tech21. Georgetown

21. Georgen

22. Dayton

23. Louisville 24. Clemson

2 T. Cicinson

25. Syracuse



Jim Boeheim of Syracuse and Jim Calhoun of Connecticut. Brey stands seventh all-time in the BIG EAST win 92 victories (92-69 overall that includes regular-season and tournament contests). He needs just six wins to move ahead of Steve Lappas, who coached at Villanova, on the career wins list and is eight wins shy of becoming just the sixth coach in BIG EAST history to record 100 conference wins.

BIG EAST All-Time Winningest Coaches By Victories (Includes conference regular-season and championship games)

7. Mike Brey, Notre Dame	92
6. Steve Lappas, Villanova	97
5. Rollie Massimino, Villanova	123
4. Lou Carnesecca, St. John's	139
3. John Thompson, Georgetown	231
2. Jim Calhoun, Connecticut	282
1. Jim Boeheim, Syracuse	356

Jackson Set to Become 50th 1,000-Point Scorer in Notre Dame History

• **Tory Jackson** begins the season needing just 106 points to become the program's 50th player to score 1,000 points. He owns a scoring average of 8.9 points and has played in all 101 games of his Irish career.

An Elite Club

• With 1,823 points and 949 rebounds in 99 career outings, **Luke Harangody** is one of just four players in the 104-history of the Notre Dame basketball program to score 1,800 points and grab 800 rebounds. The others to reach this milestone have been:

Adrian Dantley (1973-76): 2,223 points, 843 rebounds Troy Murphy (1998-01): 2,011 points, 924 rebounds Tom Hawkins (1956-59): 1,820 points, 1,318 rebounds

Statistical Champions

- Notre Dame finished first nationally in 2008-09 in two statistical categories turnovers (9.5) and assist to turnovers (1.75).
- In 2007-08, the Irish led the nation in assists with 18.4 per game.

105 Years Young

• The 2009-10 campaign marks the 105th season of basketball at Notre Dame and the 15th season as a member of the BIG EAST Conference. Notre Dame teams have posted a 1651-908 record for a .645 winning percentage. In 14 seasons as a member of the BIG EAST, the Irish own a 123-113 (.521) record all-time in conference regular-season play.

BIG EAST Turnaround

• During head coach **Mike Brey's** tenure, Notre Dame has had only two losing seasons in BIG EAST play — 6-10 in 2005-06 and 8-10 in 2008-09. Since the '05-'06 campaign when the Irish finished 6-10 after beginning the BIG EAST campaign with a 1-8 record. Since that 1-8 start, Notre Dame has gone 38-21 (.644) over the last 59 regular-season league games.

2009-10 BIG EAST Preseason Coaches' Poll Pts.

1. Villanova (10)	218
2.West Virginia (5)	215
3.Connecticut (1)	185
4.Louisville	179
5.Georgetown	161
6.Syracuse	152
7. Ćincinnati	135
8.NOTRE DAME	132
9.Pittsburgh	119
10.Seton Hall	110
11.St. John's	82
12.Marquette	78
13.Providence	52
14.USF	44
15.Rutgers	43
16 DePaul	15

*First-place votes in parentheses

BIG EAST Preseason Player of the Year

Luke Harangody, Notre Dame

BIG EAST Preseason Rookie of the Year

Lance Stephenson, Cincinnati

Preseason All-BIG EAST First Team

Luke Harangody, Notre Dame Deonta Vaughan, Cincinnati Greg Monroe, Georgetown Lazar Hayward, Marquette Scott Reynolds, Villanova Da'Sean Butler, West Virginia

Preseason All-BIG EAST Second Team

Jerome Dyson, Connecticut Kemba Walker, Connecticut Samardo Samuels, Louisville Jeremy Hazell, Seton Hall Dominique Jones, USF Devin Ebanks, West Virgnia

* a tie in the balloting created six positions

Preseason All-BIG EAST Honorable Mention

Stanley Robinson, Connecticut Arinze Onuaku, Syracuse

BIG EAST Formula For Success

• Since his arrival at Notre Dame, **Mike Brey** has led the Irish to an 88-60 (.594) record in BIG EAST regular-season games and a 4-9 mark in tournament play for an overall record of 92-69 (.571) against league foes. In Brey's first season, the Irish posted their first-ever winning record in BIG EAST play and won the league West Division title with an 11-5 mark. Prior to Brey's arrival at Notre Dame, Irish teams had a 35-53 (.398) regular-season record from 1995-2000.

339 And Counting

• Entering the 2009-10 campaign, Notre Dame has hit at least one three-pointer in 339 straight games, a mark that dates back to the 1998-99 campaign. The last time an Irish team failed to hit a three-pointer in a game was in a 101-70 loss to Connecticut

at the Hartford Civic Center on Jan. 12, 1999 as Notre Dame finished 0-7 from beyond the arc. In 2008-09, the Irish set a single-season three-point with 319.

Now That's Something To Talk About

• Notre Dame has won 52 of its last 55 home games that included a school-record 45-game win streak from 2006-09. The Irish also tied a BIG EAST mark by winning 20 straight conference home games during that time period. Notre Dame became the first BIG EAST team in conference history to record back-to-back undefeated seasons at home after finishing 17-0 in '06-'07 and 18-0 in '08-'09. Here's a look at the dominance of the Irish over the course of the last 55 contests at home:

	Notre Dame	Opponents
FG Pct.	1529-3295 (.464)	1348-3382 (.399)
3-FG Pct.	486-1214 (.400)	363-1141 (.318)
Points/Avg.	4,500 (81.8 ppg.)	3,570 (64.9 ppg.)
Margin of Vict	tory +954 points (+17.3)	

Notre Dame has shot .500 or better in 20 of 55 games; opponents have shot .500 or better in 4 of 55 games. There have been 35 wins by 10-plus points; 19 wins by 20-plus points; 14 wins by 30-plus points; 5 wins by 40-plus points; and 1 win by 50-plus points.

In the Spotlight

• Notre Dame will appear on national television 14 times during the 2009-10 campaign that includes two games on CBS (UCLA and Georgetown), seven contests on either ESPN or ESPN2 and five games on ESPNU. The Irish appeared on national television a school-record 23 times in 2008-09.

Irish Sign Three Guards In Early Signing Period

• Irish head coach Mike Brey signed a trio of guards during the early signing period in November: Eric Atkins (Columbia, Md./Mount St. Joseph/6-1, 170); Alex Dragicevich (Northbrook, Ill./Glenbrook North/6-6, 210) and Jerian Grant (Bowie, Md./DeMatha/6-5, 180). Atkins averaged 23.4 points, 6.0 assists, 5.1 rebounds and 3.2 steals en route to earning Baltimore Catholic League player-of-the-year honors and first tam all-Baltimore Metor accolades. Dragicevich led his Glenbrook North squad to a 23-5 record in 2008-09 while averaging 20.9 points, 6.9 rebounds and 3.5 assists and being selected as the Central Suburban League North Player of the Year. Grant will be one of three members from the current Notre Dame men's basketball family who attended DeMatha, which also is the alma mater of Brey and assistant Rod Balanis. As a junior, he averaged 7.1 points, 6.2 rebounds and 6.0 assists and led his team to a final 32-4 mark and the Washington Catholic Athletic Conference regular-season and tournament titles.

It's Academic

- When the Irish finished with a 3.168 grade point average following the 2009 spring semester, it marked the ninth time in 11 semesters that head coach Mike Brey's squad had finished with a 3.00 grade index or higher.
- Members of the 2008-09 Irish squad earned a 3.151 follow-

Teleconference Schedules

2009-10 Notre Dame Men's Basketball Teleconference

Phone Number: 877-674-0006

Passcode: 517886

Thurs, Dec. 3	10:00 a.m. (ET)
Thurs., Dec. 17	10:00 a.m. (ET)
Thurs., Dec. 31	Noon (ET)
Thurs., Jan. 7	10:00 a.m. (ET)
Wed., Jan. 20	10:00 a.m. (ET)
Tues., Feb. 2	10:00 a.m. (ET)
Tues., Feb. 16	10:00 a.m. (ET)
Mon., Mar. 1	10:00 a.m. (ET)

2009-10 BIG EAST Teleconferences

(Contact the BIG EAST Conference for teleconference number information)
Jan. 7, Jan. 21, Feb. 4 and Feb. 18
11:00 a.m. Jay Wright, Villanova
11:08 a.m. Keno Davis, Providence
11:16 a.m. Stan Heath, USF

11:24 a.m. Jim Calhoun, Connecticut
11:32 a.m. Norm Roberts, St. John's
11:40 a.m. Jerry Wainwright, DePaul
11:48 a.m. John Thompson, III, Georgetown

11:56 a.m. John Inompson, III, Georgetow 11:56 a.m. Bobby Gonzalez, Seton Hall

Jan. 17, Jan. 21, Feb. 4 and Feb. 18 11:00 a.m. Buzz Williams, Marquette Mike Brey, Notre Dame 11:08 a.m. 11:16 a.m. Bob Huggins, West Virginia Fred Hill, Rutgers 11:24 a.m. Jamie Dixon, Pittsburgh 11:32 a.m. Mick Cronin, Cincinnati 11:40 a.m. Jim Boeheim, Syracuse 11:48 a.m. Rick Pitino, Louisville 11:56 a.m.

ing the 2008 fall semester, and, for the academic year, produced a 3.165 GPA. With the completion of the '09 spring semester, Notre Dame players had a cumulative 3.105 grade point average, the highest ever. It also marked the 10th consecutive semester that the team has earned a cumulative GPA of above a 3.00.

- Notre Dame won the BIG EAST Academic Sport Excellence Award for men's basketball for the second time in as many years. The BIG EAST began recognizing the highest collective grade-point averages in each conference sport in 2008. The Irish men's basketball team has won it each of the two years it has been presented and joined two other Notre Dame squads (men's swimming and diving and women's tennis) as recipients in 2009.
- Seven players were named to the 2008-09 BIG EAST Academic All-Star Team, while 10 of the 14 members of the squad earned a grade point average of 3.00 or better in the spring semester.



Notre Dame's Records in 2009-10 when ...

Played at the Joyce Center0-0
Played on the road0-0
Played at a neutral site0-0
BIG EAST Conference record (all games)0-0
Non-conference record
Leading at halftime
Trailing at halftime
Tied at halftime0-0
Playing an overtime game
Shoots .500 or less
Opponents shoots .500 or less
Shoots better than opponent
Shoots worse than opponent0-0
Shoots same as opponent
Makes more free throws than opponent0-0
Makes less free throws than opponent0-0
Same number of free throws0-0
Outrebounds opponents
Outrebounded by opponent
Same number of rebounds0-0
Has more turnovers than opponent0-0
Has fewer turnovers than opponent0-0
Has same number of turnovers0-0
Bench outscores opponent's bench0-0
Outscored by opponent's bench0-0
Bench points are the same0-0
Plays a ranked opponent0-0
Makes 10 or more three-pointers0-0
No Notre Dame player fouls out0-0
One Notre Dame player fouls out0-0
Two or more Notre Dame players foul out0-0
Wears White Uniforms0-0
Wears Blue Uniforms0-0
Wears Gold Uniforms0-0
Wears Black Uniforms0-0
Plays in an In-Season Tournament0-0
Plays on Television0-0
Plays in November0-0
Plays in December0-0
Plays in January0-0
Plays in February0-0
Plays in March0-0
Plays in Day Games
Plays in Night Games
Plays on Sundays
Plays on Mondays
Plays on Tuesdays
Plays on Wednesdays
Plays on Fridays
Plays on Saturdays
Final Margin is 5 points or less0-0
Final Margin is 6-10 points0-0
Final Margin is 11-20 points
Final Margin is 20-plus points0-0
Has a player score 20-plus points0-0
Has a player score 30-plus points0-0
Scores 59 points or less0-0
Scores 60-69 points
Scores 70-79 points
Scores 80-89 points
Scores 90-plus points0-0
• •

Watch the Irish on UND.com ...

UND.com, the official web site of the University of Notre Dame athletics department, will feature a free broadcast for all Notre Dame non-conference home games during the 2009-10 season. The live streaming feed will feature the official radio play-by-play call from Jack Nolan and LaPhonso Ellis. Here is the list of games that will be carried by und.com ...

Nov. 1 Nov. 6	Lewis (exhibition) Quincy (exhibition)	7:00 p.m. (ET) 7:30 p.m. (ET)
Nov. 14	North Florida	7:00 p.m. (ET)
Nov. 16	St. Francis (Pa.)	7:30 p.m. (ET)
Nov. 19	Long Beach State	7:30 p.m. (ET)
Nov. 22	Liberty	7:00 p.m. (ET)
Nov. 24	Kennesaw State	7:30 p.m. (ET)
Dec. 1	Idaho State	7:30 p.m. (ET)
Dec. 6	Central Florida	Noon (ET)
Dec. 9	IUPUI	7:30 p.m. (ET)
Dec. 12	Loyola Marymount	7:00 p.m. (ET)
Dec. 22	Bucknell	7:00 p.m. (ET)

Trends Under Brey

• Under Irish head coach Mike Brey, Notre Dame always has been a team that has had a high number of assists and very few turnovers. Here's a look a the Irish under Brey:

	FGS	Assts	TOs	Asst/Bskt	Asst/TO
2000-01	814	527	434	.647	1.21
2001-02	934	629	435	.673	1.45
2002-03	917	558	446	.609	1.25
2003-04	766	434	329	.567	1.32
2004-05	671	415	341	.618	1.22
2005-06	772	468	364	.606	1.29
2006-07	869	552	414	.635	1.33
2007-08	914	608	429	.665	1.42
2008-09	988	601	343	.608	1.75

Irish On The Road Under Brey					
	Away	Neutral	Overall		
2008-09	3-8	3-4	6-12		
2007-08	5-4	3-4	8-8		
2006-07	3-5	3-3	6-8		
2005-06	4-7	0-2	4-9		
2004-05	4-6	0-1	4-7		
2003-04	6-5	2-1	8-6		
2002-03	4-5	6-3	10-8		
2001-02	8-4	5-3	13-7		
2000-01	6-4	2-2	8-6		
Totals	43-48	24-23	67-71		
	(.473)	(.511)	(.486)		



Irish Record Watch (Career)

SCORING 1908-71 2,560 2,247 449 449 2,447 449 2,447 449 2,447 449 2,447 449 2,447 449 2,447 449 2,447 449 2,447 449 2,447 449 2,447 449 2,447 449 2,447 449 2,447 449 2,447 449 2,447 4,447			IIISII KECOIU	(Career)		
2. Adrian Dantley 1973-76 2,223 3. Chris Thoms 2001-05 2,195 5. David Rivers 1994-98 2,085 5. David Rivers 1994-88 2,058 6. Iroy Murphy 1998-01 2,011 7. Matt Carroll 1999-03 1,850 1,820 1,840 1,840 1,94	SCORING			7. Kelly Tripucka	1977-81	461
3. Chris Thomas 2001-05 2,195 2,085 5. David Rivers 1984-88 2,085 6. Troy Murphy 1990-01 2,011 7. Matt Carroll 1999-03 1,850 8. Luke Harangody 2006-09 1,823 3. David Rivers 1984-88 7.5	1. Austin Carr	1968-71	2,560	8. Donald Royal	1983-87	449
A. Bat Garrity 1994-98 2,085 5, David Rivers 1984-88 2,058 6, Troy Murphy 1998-01 2,011 1, Adrian Dantley 1973-76 765	2. Adrian Dantley	1973-76	2,223	9. Jack Stephens	1952-55	426
A. Bat Garrity 1994-98 2,085 5, David Rivers 1984-88 2,058 6, Troy Murphy 1998-01 2,011 1, Adrian Dantley 1973-76 765	3. Chris Thomas	2001-05	2,195	10. Luke Harangody	2006-09	422
5. David Rivers 1984-88 2.058 FREETHROWS AITEMPTED	4. Pat Garrity	1994-98		,		
6. Froy Murphy	,	1984-88		FREE THROWS ATTEM	IPTED	
7. Mait Caroll 1999-03 1,850 2. Troy Murphy 1998-01 755 9. Tom Hawkins 1956-59 1,820 3. David Rivers 1984-88 717 9. Tom Hawkins 1956-59 1,820 4. Jack Stephens 1952-55 686 5. Ozolid Graves 1998-02 1,766 655 686 655 SCORING AVERGE 7 7. Tom Hawkins 1956-59 583 8. Kelly Tripucka 1977-81 578 3. Tom Hawkins 1956-59 23.0 9. Donald Royal 1934-37 576 4. John Shumate 1972-74 22.6 10. Torin Francis 2002-05 554 4. John Shumate 1922-74 22.6 11. Robert Whitmore 1966-69 20.3 7. Ron Reed 1962-65 18.9 18.8 1. Lord Harangody 2006-09 18.4 1. Lord Harangody 2006-09 18.4 2. Walter Sahm 1956-59 1,318 1. Lord Harangody 2006-09 18.4 4. Robert Whitmore 1966-69 1,49 1. Austin	6. Troy Murphy	1998-01		1. Adrian Dantley	1973-76	769
8. Luke Harangody 2006-09 1,823 3. David Rivers 1984-88 717 917 717 918		1999-03			1998-01	755
9. Forn Hawkins 1956-59 1,820 1,746 1,3 ck Stephens 1952-55 686 1,0 David Graves 1998-02 1,746 1,0 David Graves 1998-02 1,746 1,0 David Graves 1998-02 1,746 1,0 David Graves 1998-02 1,7 def			,			
1, David Graves 1998-02	0 /					
Corner			,			
SCORING AVERAGE			1,1.10			
1. Austin Carr 1968-71 34.6 8. Kelly Tripucka 1977-81 578	SCORING AVERAGE					
2. Adrian Dantley 1973-76 25.8 9. Donald Royal 1983-87 576 4. John Shumate 1972-74 22.6 11. Robert Whitmore 1966-69 543 5. Troy Murphy 1998-01 21.4 12. Luke Harangody 2006-09 541 6. Bob Arnzen 1966-69 20.3 7. Ron Reed 1962-65 18.9 18.8 1. Tom Hawkins 1956-59 1,318 Robert Whitmore 1966-69 18.8 2. Walter Sahm 1962-65 1,146 10. Larry Sheffield 1962-65 18.7 3. LaPhonso Ellis 1988-92 1,075 11. Luke Harangody 2006-09 18.4 4. Robert Whitmore 1966-69 1,043 12. David Rivers 1984-88 17.4 4. Robert Whitmore 1966-69 9,49 1. Luke Harangody 2006-09 18.4 4. Robert Whitmore 1966-69 9,49 1. Luke Harangody 2006-09 18.4 4. Robert Whitmore 1966-69 9,44 1. Luke Harangody 2006-09 194 6. Bob Arnzen		1968-71	34.6	1		
3. Tom Hawkins						
4. John Shumate 1972-74 22.6 11. Robert Whitmore 1966-69 543 5. Troy Murphy 1998-01 21.4 21.4 5. Troy Murphy 1998-01 21.4 6. Bob Amzen 1966-69 20.3 7. Ron Reed 1962-65 18.9 8. Pat Garrity 1994-98 18.8 Robert Whitmore 1966-69 18.8 10. Larry Sheffield 1962-65 18.7 10. Larry Sheffield 1962-65 10. Larry Sheffield 1966-69 10. Robot Marbitror 1966-69 10. Robot Marbitror 1966-69 10. Kelly Tripucka 1973-76				1		
5. Troy Murphy 1998-01 21.4 12. Luke Harangody 2006-09 541 6. Bob Arnzen 1966-69 20.3 REBOUNDS 13.18 7. Ron Reed 1962-65 18.9 REBOUNDS 1,318 8. Pat Garrity 1994-98 18.8 1. Tom Hawkins 1962-65 1,146 10. Larry Sheffield 1962-65 18.7 3. LaPhonso Ellis 1988-92 1,075 11. Luke Harangody 2006-09 18.4 4. Robert Whitmore 1966-69 1,043 12. David Rivers 1984-88 17.4 5. Luke Harangody 2006-09 944 12. David Rivers 1984-88 17.4 5. Luke Harangody 2006-09 944 15. Tom Hawkins 1977-76 804 9. Collis Jones 1966-69 944 1. Chris Thomas 2001-05 713 7. Tuke Harangody 2006-09 692 2. Tom Hawkins 1962-65 872 1. Luke Harangody 2006-09 692 2. Tom Hawkins 1962-65 16.9 1. Luke Harangody				1		
6. Bob Arnzen 1966-69 1. Ron Reed 1962-65 1. Ron Reed 1962-65 1. Ron Reed 1962-65 1. Ron Reed 1962-65 1. Ron Reed 1962-69 1. Ron Reed 1962-69 1. Ron Reed 1962-69 1. Ron Reed 1962-65 1. Ron Hawkins 1962-65 1. Ron Reed 1962-69 1. Ron Reed 1962-69 1. Ron Reed 1962-69 1. Ron Reed 1966-69 1. Ron Reed 1966-69 1. Ron Reed 1966-69 1. Ron Reed 1966-69 1. Ron Reed 1962-65				1		
7. Ron Reed 1962-65 18.9 REBOUNDS 8. Rat Garrity 1994-98 18.8 1. Tom Hawkins 1956-59 1,148 10. Larry Sheffield 1962-65 18.7 3. LaPhonso Ellis 1988-92 1,075 11. Luke Harangody 2006-09 18.4 4. Robert Whitmore 1966-69 1,043 12. David Rivers 1984-88 17.4 5. Luke Harangody 2006-09 949 12. David Rivers 1984-88 17.4 5. Luke Harangody 2006-09 944 FIELD GOALS MADE 1. J.017 8. Michael Graney 1956-69 944 1. Austin Carr 1968-71 1,017 8. Michael Graney 1957-60 893 2. Adrian Dantley 1973-76 804 9. Collis Jones 1968-71 884 3. Pat Garrity 1994-98 748 10. Ron Reed 1962-65 872 4. Chris Thomas 2001-05 713 710 60 10. Ron Reed 1962-65 16.9 7. Luke Harangody 2006-09 692 2				12. Luke Harangoay	2000 03	311
8. Pat Carrity 1994-98 18.8 1. Tom Hawkins 1956-59 1,318 Robert Whitmore 1966-69 18.8 2. Walter Sahm 1962-65 1,146 10. Larry Sheffield 1962-65 18.7 3. LaPhonso Ellis 1988-92 1,075 11. Luke Harangody 2006-09 18.4 4. Robert Whitmore 1966-69 1,043 12. David Rivers 1984-88 17.4 5. Luke Harangody 2006-09 949 6. Bob Arnzen 1966-69 944 7. Adrian Dantley 1973-76 804 9. Collis Jones 1958-71 884 8. A Chris Thomas 2001-05 713 10. Ron Reed 1962-65 872 8. Tom Hawkins 1956-59 710 710 8. Michael Graney 1957-60 893 9. Broy Murphy 1998-01 680 3. Ron Reed 1962-65 16.9 7. Tuke Harangody 2006-09 692 2. Tom Hawkins 1956-59 16.7 8. Tom Hawkins 1977-81 629 5. Robert Whitmore 1962-65 14.3 9. Bob Arnzen 1966-69 666				REPOLINDS		
Robert Whitmore 1966-69 18.8 2. Walter Sahm 1962-65 1,146					1956-59	1 318
10. Larry Sheffield 1962-65 18.7 3. LaPhonso Ellis 1988-92 1,075	,			1		
1. Luke Harangody 2006-09 18.4 4. Robert Whitmore 1966-69 1.043 12. David Rivers 1984-88 17.4 5. Luke Harangody 2006-09 944 1. Austin Carr 1968-71 1.017 8. Michael Graney 1957-60 893 2. Adrian Dantley 1973-76 804 9. Collis Jones 1968-71 884 3. Pat Garrity 1994-98 748 10. Ron Reed 1962-65 872 4. Chris Thomas 2001-05 713 5. Tom Hawkins 1956-59 710 6. David Rivers 1984-88 704 1. Walter Sahm 1962-65 16.9 7. Luke Harangody 2006-09 692 2. Tom Hawkins 1956-59 16.7 8. Troy Murphy 1998-01 680 3. Ron Reed 1962-65 16.9 9. Collis Jones 1968-65 16.9 7. Luke Harangody 2006-09 692 2. Tom Hawkins 1956-59 16.7 8. Troy Murphy 1998-01 680 3. Ron Reed 1962-65 14.3 9. Bob Arnzen 1966-69 666 4. Michael Graney 1957-60 13.3 10. Kelly Tripucka 1977-81 629 5. Robert Whitmore 1966-69 12.4 6. John Shumate 1972-74 11.6 7. Bob Arnzen 1966-69 11.5 8. LaPhonso Ellis 1988-92 11.1 9. Collis Jones 1968-71 10.4 1. Austin Carr 1968-71 1,430 4. Adrian Dantley 1973-76 1,430 8. Matt Carroll 1999-03 1,412 9. Richard Rosenthal 1951-54 1,408 10. Bob Arnzen 1966-69 1,374 1. Luke Harangody 1973-76 9.8 1. Adrian Dantley 1973-76 615 4. Martin Ingelsby 1997-01 526 2. Troy Murphy 1998-01 587 5. Elmer Bennett 1988-92 516 1. Adrian Dantley 1973-76 615 5. Elmer Bennett 1988-92 516 2. Troy Murphy 1998-01 587 5. Elmer Bennett 1988-92 516 3. David Rivers 1984-88 583 6. Tory Jackson 2002-06 428 4. Adrian Dantley 1973-76 615 61				1		,
12. David Rivers 1984-88 17.4 6. Bob Arnzen 1966-69 949						,
Company						
Troy Murphy	12. David Rivers	1301 00	17.1			
1. Austin Carr 1968-71 1,017 8. Michael Graney 1957-60 893 2. Adrian Dantley 1973-76 804 9. Collis Jones 1968-71 884 3. Pat Garrity 1994-98 748 10. Ron Reed 1962-65 872 4. Chris Thomas 2001-05 713 713 710 71	FIFLD GOALS MADE					
2. Adrian Dantley 1973-76 804 9. Collis Jones 1968-71 884 3. Pat Garrity 1994-98 748 10. Ron Reed 1962-65 872 4. Chris Thomas 2001-05 713 5. Tom Hawkins 1956-59 710 6. David Rivers 1984-88 704 1. Walter Sahm 1962-65 16.9 7. Luke Harangody 2006-09 692 2. Tom Hawkins 1956-59 16.7 8. Troy Murphy 1998-01 680 3. Ron Reed 1962-65 14.3 9. Bob Arnzen 1966-69 666 4. Michael Graney 1957-60 13.3 10. Kelly Tripucka 1977-81 629 5. Robert Whitmore 1966-69 12.4 6. John Shumate 1972-74 11.6 6. John Shumate 1972-74 11.6 7. Bob Arnzen 1966-69 11.5 1. Austin Carr 1968-71 1.925 2. Chris Thomas 2001-05 1.863 3. Tom Hawkins 1956-59 1.636 4. Michael Graney 1957-60 13.3 3. Tom Hawkins 1956-59 1.636 4. Joavid Rivers 1984-88 1.593 5. Pat Garrity 1994-98 1.534 6. Luke Harangody 2006-09 1.461 10. Ron Reed 1962-65 872 4. Adrian Dantley 1973-76 1.430 1. Walter Sahm 1962-65 16.9 2. Tom Hawkins 1956-59 16.7 3. David Rivers 1984-88 1.593 11. Troy Murphy 1998-01 9.8 4. Austin Carroll 1999-03 1.412 9. Richard Rosenthal 1951-54 1.408 10. Bob Arnzen 1966-69 1.374 1. Chris Thomas 2001-05 833 2. David Rivers 1984-88 586 6. Tery Jackson 2006-09 509 5. Rich Branning 1976-80 466 5. Pat Garrity 1994-98 489 8. Chris Thomas 2001-05 428 6. Chris Thomas 2001-05 467 9. John Paxson 1979-83 411	•	1968-71	1 017			
3. Pat Garrity 1994-98 748 10. Ron Reed 1962-65 872 4. Chris Thomas 2001-05 713 5. Tom Hawkins 1956-59 710 6. David Rivers 1984-88 704 1. Walter Sahm 1962-65 16.9 7. Luke Harangody 2006-09 692 2. Tom Hawkins 1956-59 16.7 8. Troy Murphy 1998-01 680 3. Ron Reed 1962-65 14.3 9. Bob Arnzen 1966-69 666 4. Michael Graney 1957-60 13.3 10. Kelly Tripucka 1977-81 629 5. Robert Whitmore 1966-69 12.4 FIELD GOALS ATTEMPTED 6. John Shumate 1972-74 11.6 FIELD GOALS ATTEMPTED 7. Bob Arnzen 1966-69 11.5 2. Chris Thomas 2001-05 1,863 9. Collis Jones 1968-71 10.4 3. Tom Hawkins 1956-59 1,636 10. Ryan Humphrey 2000-02 10.0 4. David Rivers 1984-88 1,593 11. Troy Murphy 1998-01 9.8 6. Luke Harangody 2006-09 1,461 13. Luke Harangody 2006-09 9.6 7. Adrian Dantley 1973-76 1,430 8. Matt Carroll 1999-03 1,412 9. Richard Rosenthal 1951-54 1,408 10. Bob Arnzen 1966-69 11. Says Sisses 1984-88 586 FREE THROWS MADE 8. To Chris Thomas 2001-05 833 2. David Rivers 1984-88 583 6. Tory Jackson 2006-09 509 1. Adrian Dantley 1973-76 615 2. Troy Murphy 1998-01 587 5. Elmer Bennett 1988-92 516 5. Pat Garrity 1994-98 489 8. Chris Quinn 2002-06 428 6. Chris Thomas 2001-05 467 9. John Paxson 1979-83 411			*			
4. Chris Thomas 2001-05 713 5. Tom Hawkins 1956-59 710 6. David Rivers 1984-88 704 7. Luke Harangody 2006-09 692 8. Troy Murphy 1998-01 680 9. Bob Arnzen 1966-69 666 10. Kelly Tripucka 1977-81 629 5. Robert Whitmore 1966-69 12.4 6. John Shumate 1972-74 11.6 11.6 1966-69 11.6 FIELD GOALS ATTEMPTED 1,925 8. LaPhonso Ellis 1988-92 11.1 1. Austin Carr 1968-71 1,925 8. LaPhonso Ellis 1988-92 11.1 2. Chris Thomas 2001-05 1,863 9. Collis Jones 1968-71 10.4 3. Tom Hawkins 1956-59 1,636 10. Ryan Humphrey 2000-02 10.0 4. David Rivers 1984-88 1,593 11. Troy Murphy 1998-01 9.8 5. Pat Garrity 1994-98 1,461 13. Luke Harangody 2006-09 9.6 7. Adria	,			1		
5. Tom Hawkins 1956-59 710 REBOUNDING AVERAGE 6. David Rivers 1984-88 704 1. Walter Sahm 1962-65 16.9 7. Luke Harangody 2006-09 692 2. Tom Hawkins 1956-59 16.7 8. Troy Murphy 1998-01 680 3. Ron Reed 1962-65 14.3 9. Bob Arnzen 1966-69 666 4. Michael Graney 1957-60 13.3 10. Kelly Tripucka 1977-81 629 5. Robert Whitmore 1966-69 12.4 6. Lokelly Tripucka 1977-81 629 5. Robert Whitmore 1966-69 12.4 6. Lokelly Tripucka 1977-81 629 5. Robert Whitmore 1966-69 12.4 6. John Shumate 1972-74 11.6 7. Bob Arnzen 1966-69 11.5 1. Austin Carr 1968-71 1,925 8. LaPhonso Ellis 1988-92 11.1 2. Chris Thomas 2001-05 1,863 9. Collis Jones 1968-71 10.4 3. Tom Hawkins 1996-99 1,636 10. Ryan Hu				To. Ron Reed	1302 03	07 2
6. David Rivers 1984-88 704 I. Walter Sahm 1962-65 16.9 7. Luke Harangody 2006-09 692 2. Tom Hawkins 1956-59 16.7 8. Troy Murphy 1998-01 680 3. Ron Reed 1962-65 14.3 9. Bob Arnzen 1966-69 666 4. Michael Graney 1957-60 13.3 10. Kelly Tripucka 1977-81 629 5. Robert Whitmore 1966-69 12.4 6. John Shumate 1972-74 11.6 11.6 11.6 11.5 11.5 FIELD GOALS ATTEMPTED 1,925 8. LaPhonso Ellis 1988-92 11.5 1. Austin Carr 1968-71 1,925 8. LaPhonso Ellis 1988-92 11.1 2. Chris Thomas 2001-05 1,863 9. Collis Jones 1966-69 11.5 3. Tom Hawkins 1956-59 1,636 10. Ryan Humphrey 2000-02 10.0 4. David Rivers 1984-88 1,593 11. Troy Murphy 1998-01 9.8 5. Pat Garrity 1994-98				DEDOLINDING AVED	ACE.	
7. Luke Harangody 2006-09 692 2. Tom Hawkins 1956-59 16.7 8. Troy Murphy 1998-01 680 3. Ron Reed 1962-65 14.3 9. Bob Arnzen 1966-69 666 4. Michael Graney 1957-60 13.3 10. Kelly Tripucka 1977-81 629 5. Robert Whitmore 1966-69 12.4 Kelly Tripucka 1972-781 629 5. Robert Whitmore 1966-69 12.4 Luke Harangoty 1968-71 1,925 8. LaPhonso Ellis 1972-74 11.6 1. Austin Carr 1968-71 1,925 8. LaPhonso Ellis 1988-92 11.1 2. Chris Thomas 2001-05 1,863 9. Collis Jones 1968-71 10.4 3. Tom Hawkins 1956-59 1,636 10. Ryan Humphrey 2000-02 10.0 4. David Rivers 1984-88 1,593 11. Troy Murphy 1998-01 9.8 5. Pat Garrity 1994-98 1,461 13. Luke Harangody 2006-09 9.6 7. Adrian Dantley 1973-76 <td></td> <td></td> <td></td> <td></td> <td></td> <td>16.0</td>						16.0
8. Troy Murphy 1998-01 680 3. Ron Reed 1962-65 14.3 9. Bob Arnzen 1966-69 666 4. Michael Graney 1957-60 13.3 10. Kelly Tripucka 1977-81 629 5. Robert Whitmore 1966-69 12.4 6. John Shumate 1972-74 11.6 6. John Shumate 1972-74 11.6 7. Bob Arnzen 1966-69 11.5 1. Austin Carr 1968-71 1,925 8. LaPhonso Ellis 1988-92 11.1 2. Chris Thomas 2001-05 1,863 9. Collis Jones 1968-71 10.4 3. Tom Hawkins 1956-59 1,636 10. Ryan Humphrey 2000-02 10.0 4. David Rivers 1984-88 1,593 11. Troy Murphy 1998-01 9.8 5. Pat Garrity 1994-98 1,534 Adrian Dantley 1973-76 9.8 6. Luke Harangody 2006-09 1,461 13. Luke Harangody 2006-09 9.6 7. Adrian Dantley 1973-76 1,430 14. Armand Reo 1959-62 9.3 8. Matt Carroll 1999-03 1,412 9. Richard Rosenthal 1951-54 1,408 10. Bob Arnzen 1966-69 1,374 1. Chris Thomas 2001-05 833 FREE THROWS MADE 1. Adrian Dantley 1973-76 615 2. David Rivers 1984-88 586 586 5. Elmer Bennett 1988-92 516 5. Pat Garrity 1994-98 489 489 6. Chris Thomas 2001-05 467 9. John Paxson 1979-83 411						
9. Bob Arnzen 1966-69 666 4. Michael Graney 1957-60 13.3 10. Kelly Tripucka 1977-81 629 5. Robert Whitmore 1966-69 12.4 6. John Shumate 1972-74 11.6 11.6 11.6 11.6 11.6 11.6 11.6 11.				1		
10. Kelly Tripucka 1977-81 629 5. Robert Whitmore 1966-69 12.4 FIELD GOALS ATTEMPTED 1. Austin Carr 1968-71 1,925 8. LaPhonso Ellis 1988-92 11.1 2. Chris Thomas 2001-05 1,863 9. Collis Jones 1968-71 10.4 3. Tom Hawkins 1956-59 1,636 10. Ryan Humphrey 2000-02 10.0 4. David Rivers 1984-88 1,593 11. Troy Murphy 1998-01 9.8 5. Pat Garrity 1994-98 1,534 Adrian Dantley 1973-76 9.8 6. Luke Harangody 2006-09 1,461 13. Luke Harangody 2006-09 9.6 7. Adrian Dantley 1973-76 1,430 14. Armand Reo 1959-62 9.3 8. Matt Carroll 1999-03 1,412 9. Collis Thomas 2001-05 833 2. David Rivers 1984-88 586 FREE THROWS MADE 1. Adrian Dantley 1973-76 6.15 2. Troy Murphy 1998-01 587 5. Elmer Bennett 1988-92 516 3. David Rivers 1984-88 583 6. Tory Jackson 2006-09 509 4. Austin Carr 1968-71 526 7. Rich Branning 1976-80 466 5. Pat Garrity 1994-98 489 8. Chris Quinn 2002-06 428 6. Chris Thomas 2001-05 467 9. John Paxson 1979-83 411						
FIELD GOALS ATTEMPTED				,		
The color of the	10. Kelly Hipucka	1977-01	029			
1. Austin Carr 1968-71 1,925 8. LaPhonso Ellis 1988-92 11.1 2. Chris Thomas 2001-05 1,863 9. Collis Jones 1968-71 10.4 3. Tom Hawkins 1956-59 1,636 10. Ryan Humphrey 2000-02 10.0 4. David Rivers 1984-88 1,593 11. Troy Murphy 1998-01 9.8 5. Pat Garrity 1994-98 1,534 Adrian Dantley 1973-76 9.8 6. Luke Harangody 2006-09 1,461 7. Adrian Dantley 1973-76 1,430 14. Armand Reo 1959-62 9.3 8. Matt Carroll 1999-03 1,412 9. Richard Rosenthal 1951-54 1,408 10. Bob Arnzen 1966-69 1,374 1. Chris Thomas 2001-05 833 2. David Rivers 1984-88 586 586 5. Erner Bennett 1988-92 516 2. Troy Murphy 1998-01 587 5. Elmer Bennett 1988-92 516 3. David Rivers 1984-88 583 6. Tory Jackson 2006-09 509 4. Austin Carr 1968-71 526 7. Rich Branning 1976-80 466 5. Pat Garrity 1994-98 489 8. Chris Quinn 2002-06 428 6. Chris Thomas 2001-05 467 9. John Paxson 1979-83 411	EIELD COALS ATTEMI	DTED				
2. Chris Thomas 2001-05 1,863 9. Collis Jones 1968-71 10.4 3. Tom Hawkins 1956-59 1,636 10. Ryan Humphrey 2000-02 10.0 4. David Rivers 1984-88 1,593 11. Troy Murphy 1998-01 9.8 5. Pat Garrity 1994-98 1,534 Adrian Dantley 1973-76 9.8 6. Luke Harangody 2006-09 1,461 13. Luke Harangody 2006-09 9.6 7. Adrian Dantley 1973-76 1,430 14. Armand Reo 1959-62 9.3 8. Matt Carroll 1999-03 1,412 9. Richard Rosenthal 1951-54 1,408 10. Bob Arnzen 1966-69 1,374 1. Chris Thomas 2001-05 833 2. David Rivers 1984-88 586 FREE THROWS MADE 1. Adrian Dantley 1973-76 615 4. Martin Ingelsby 1997-01 526 2. Troy Murphy 1998-01 587 5. Elmer Bennett 1988-92 516 3. David Rivers 1984-88 583 6. Tory Jackson 2006-09 509 4. Austin Carr 1968-71 526 7. Rich Branning 1976-80 466 5. Pat Garrity 1994-98 489 8. Chris Quinn 2002-06 428 6. Chris Thomas 2001-05 467 9. John Paxson 1979-83 411			1 025			
3. Tom Hawkins 1956-59 1,636 10. Ryan Humphrey 2000-02 10.0 4. David Rivers 1984-88 1,593 11. Troy Murphy 1998-01 9.8 5. Pat Garrity 1994-98 1,534 Adrian Dantley 1973-76 9.8 6. Luke Harangody 2006-09 1,461 13. Luke Harangody 2006-09 9.6 7. Adrian Dantley 1973-76 1,430 14. Armand Reo 1959-62 9.3 8. Matt Carroll 1999-03 1,412 9. Richard Rosenthal 1951-54 1,408 19. Richard Rosenthal 1951-54 1,408 19. Bob Arnzen 1966-69 1,374 1. Chris Thomas 2001-05 833 2. David Rivers 1984-88 586 1987-91 549 1987-91 549 1987-91 549 1987-91 526 1987						
4. David Rivers 1984-88 1,593 1. Troy Murphy 1998-01 9.8 5. Pat Garrity 1994-98 1,534 Adrian Dantley 1973-76 9.8 6. Luke Harangody 2006-09 1,461 13. Luke Harangody 2006-09 9.6 7. Adrian Dantley 1973-76 1,430 14. Armand Reo 1959-62 9.3 8. Matt Carroll 1999-03 1,412 19. Richard Rosenthal 1951-54 1,408 10. Bob Arnzen 1966-69 1,374 1. Chris Thomas 2001-05 833 EREE THROWS MADE 1973-76 615 2. David Rivers 1984-88 586 FREE THROWS Marphy 1998-01 587 5. Elmer Bennett 1988-92 516 3. David Rivers 1984-88 583 6. Tory Jackson 2006-09 509 4. Austin Carr 1968-71 526 7. Rich Branning 1976-80 466 5. Pat Garrity 1994-98 489 8. Chris Quinn 2002-06 428 6. Chris Thomas 2001-05 467 9. John Paxson 1979-83 411			,	-		
5. Pat Garrity 1994-98 1,534 Adrian Dantley 1973-76 9.8 6. Luke Harangody 2006-09 1,461 13. Luke Harangody 2006-09 9.6 7. Adrian Dantley 1973-76 1,430 14. Armand Reo 1959-62 9.3 8. Matt Carroll 1999-03 1,412 1959-62 9.3 9. Richard Rosenthal 1951-54 1,408 1. Chris Thomas 2001-05 833 10. Bob Arnzen 1966-69 1,374 1. Chris Thomas 2001-05 833 2. David Rivers 1984-88 586 5EREE THROWS MADE 3. Tim Singleton 1987-91 549 1. Adrian Dantley 1973-76 615 4. Martin Ingelsby 1997-01 526 2. Troy Murphy 1998-01 587 5. Elmer Bennett 1988-92 516 3. David Rivers 1984-88 583 6. Tory Jackson 2006-09 509 4. Austin Carr 1968-71 526 7. Rich Branning 1976-80 466 5. Pat Garrity 1994-98 489 8. Chris Quinn 2002-06 428						
6. Luke Harangody 2006-09 1,461 13. Luke Harangody 2006-09 9.6 7. Adrian Dantley 1973-76 1,430 14. Armand Reo 1959-62 9.3 8. Matt Carroll 1999-03 1,412 1951-54 1,408 1951-54 1,408 9. Richard Rosenthal 1951-54 1,408 1,374 1. Chris Thomas 2001-05 833 10. Bob Arnzen 1966-69 1,374 1. Chris Thomas 2001-05 833 2. David Rivers 1984-88 586 3. Tim Singleton 1987-91 549 4. Martin Ingelsby 1997-01 526 2. Troy Murphy 1998-01 587 5. Elmer Bennett 1988-92 516 3. David Rivers 1984-88 583 6. Tory Jackson 2006-09 509 4. Austin Carr 1968-71 526 7. Rich Branning 1976-80 466 5. Pat Garrity 1994-98 489 8. Chris Quinn 2002-06 428 6. Chris Thomas 2001-05 467 9. John Paxson 1979-83 411						
7. Adrian Dantley 1973-76 1,430 14. Armand Reo 1959-62 9.3 8. Matt Carroll 1999-03 1,412 9. Richard Rosenthal 1951-54 1,408 10. Bob Arnzen 1966-69 1,374 1. Chris Thomas 2001-05 833 2. David Rivers 1984-88 586 FREE THROWS MADE 3. Tim Singleton 1987-91 549 1. Adrian Dantley 1973-76 615 4. Martin Ingelsby 1997-01 526 2. Troy Murphy 1998-01 587 5. Elmer Bennett 1988-92 516 3. David Rivers 1984-88 583 6. Tory Jackson 2006-09 509 4. Austin Carr 1968-71 526 7. Rich Branning 1976-80 466 5. Pat Garrity 1994-98 489 8. Chris Quinn 2002-06 428 6. Chris Thomas 2001-05 467 9. John Paxson 1979-83 411						
8. Matt Carroll 1999-03 1,412 9. Richard Rosenthal 1951-54 1,408 10. Bob Arnzen 1966-69 1,374 1. Chris Thomas 2001-05 833 2. David Rivers 1984-88 586 3. Tim Singleton 1987-91 549 1. Adrian Dantley 1973-76 615 4. Martin Ingelsby 1997-01 526 2. Troy Murphy 1998-01 587 5. Elmer Bennett 1988-92 516 3. David Rivers 1984-88 583 6. Tory Jackson 2006-09 509 4. Austin Carr 1968-71 526 7. Rich Branning 1976-80 466 5. Pat Garrity 1994-98 489 8. Chris Quinn 2002-06 428 6. Chris Thomas 2001-05 467 9. John Paxson 1979-83 411				O ,		
9. Richard Rosenthal 1951-54 1,408 ASSISTS 10. Bob Arnzen 1966-69 1,374 1. Chris Thomas 2001-05 833 2. David Rivers 1984-88 586 3. Tim Singleton 1987-91 549 4. Adrian Dantley 1973-76 615 4. Martin Ingelsby 1997-01 526 2. Troy Murphy 1998-01 587 5. Elmer Bennett 1988-92 516 3. David Rivers 1984-88 583 6. Tory Jackson 2006-09 509 4. Austin Carr 1968-71 526 7. Rich Branning 1976-80 466 5. Pat Garrity 1994-98 489 8. Chris Quinn 2002-06 428 6. Chris Thomas 2001-05 467 9. John Paxson 1979-83 411	,			14. Armand Reo	1959-62	9.3
10. Bob Arnzen 1966-69 1,374 1. Chris Thomas 2001-05 833 2. David Rivers 1984-88 586 FREE THROWS MADE 3. Tim Singleton 1987-91 549 1. Adrian Dantley 1973-76 615 4. Martin Ingelsby 1997-01 526 2. Troy Murphy 1998-01 587 5. Elmer Bennett 1988-92 516 3. David Rivers 1984-88 583 6. Tory Jackson 2006-09 509 4. Austin Carr 1968-71 526 7. Rich Branning 1976-80 466 5. Pat Garrity 1994-98 489 8. Chris Quinn 2002-06 428 6. Chris Thomas 2001-05 467 9. John Paxson 1979-83 411						
2. David Rivers 1984-88 586 FREE THROWS MADE 1. Adrian Dantley 1973-76 615 4. Martin Ingelsby 1997-01 526 2. Troy Murphy 1998-01 587 5. Elmer Bennett 1988-92 516 3. David Rivers 1984-88 583 6. Tory Jackson 2006-09 509 4. Austin Carr 1968-71 526 7. Rich Branning 1976-80 466 5. Pat Garrity 1994-98 489 8. Chris Quinn 2002-06 428 6. Chris Thomas 2001-05 467 9. John Paxson 1979-83 411						
FREE THROWS MADE 3. Tim Singleton 1987-91 549 1. Adrian Dantley 1973-76 615 4. Martin Ingelsby 1997-01 526 2. Troy Murphy 1998-01 587 5. Elmer Bennett 1988-92 516 3. David Rivers 1984-88 583 6. Tory Jackson 2006-09 509 4. Austin Carr 1968-71 526 7. Rich Branning 1976-80 466 5. Pat Garrity 1994-98 489 8. Chris Quinn 2002-06 428 6. Chris Thomas 2001-05 467 9. John Paxson 1979-83 411	10. Bob Arnzen	1966-69	1,3/4			
1. Adrian Dantley 1973-76 615 4. Martin Ingelsby 1997-01 526 2. Troy Murphy 1998-01 587 5. Elmer Bennett 1988-92 516 3. David Rivers 1984-88 583 6. Tory Jackson 2006-09 509 4. Austin Carr 1968-71 526 7. Rich Branning 1976-80 466 5. Pat Garrity 1994-98 489 8. Chris Quinn 2002-06 428 6. Chris Thomas 2001-05 467 9. John Paxson 1979-83 411						
2. Troy Murphy 1998-01 587 5. Elmer Bennett 1988-92 516 3. David Rivers 1984-88 583 6. Tory Jackson 2006-09 509 4. Austin Carr 1968-71 526 7. Rich Branning 1976-80 466 5. Pat Garrity 1994-98 489 8. Chris Quinn 2002-06 428 6. Chris Thomas 2001-05 467 9. John Paxson 1979-83 411						
3. David Rivers 1984-88 583 6. Tory Jackson 2006-09 509 4. Austin Carr 1968-71 526 7. Rich Branning 1976-80 466 5. Pat Garrity 1994-98 489 8. Chris Quinn 2002-06 428 6. Chris Thomas 2001-05 467 9. John Paxson 1979-83 411	 Adrian Dantley 	1973-76	615			
4. Austin Carr 1968-71 526 7. Rich Branning 1976-80 466 5. Pat Garrity 1994-98 489 8. Chris Quinn 2002-06 428 6. Chris Thomas 2001-05 467 9. John Paxson 1979-83 411		1998-01				
5. Pat Garrity 1994-98 489 8. Chris Quinn 2002-06 428 6. Chris Thomas 2001-05 467 9. John Paxson 1979-83 411						
6. Chris Thomas 2001-05 467 9. John Paxson 1979-83 411	4. Austin Carr	1968-71	526			
01 01110 111011140 2001 00	Pat Garrity	1994-98	489	· ·		
¹ 10. Jackie Meehan 1969-71 395	6. Chris Thomas	2001-05	467			
				10. Jackie Meehan	1969-71	395



ASSISTS AVERAGE		
1. Chris Thomas	2001-05	6.5
2. Doug Gottlieb	1995-96	5.7
3. Jackie Meehan	1968-71	5.3
4. Tory Jackson	2006-09	5.0
David Rivers	1984-88	5.0
	1987-91	4.9
6. Tim Singleton		
7. Martin Ingelsby	1997-01	4.3 4.2
8. Elmer Bennett	1988-92	
9. Rich Branning	1976-80	4.1
10. John Paxson	1979-83	3.7
BLOCKED SHOTS		
1. Jordan Cornette	2001-05	201
LaPhonso Ellis	1988-92	200
3. Ryan Humphrey	2000-02	166
4. Torin Francis	2002-06	157
5. Troy Murphy	1998-91	126
6. Rob Kurz	2004-08	122
7. Matt Gotsch	1993-97	97
8. Phil Hickey	1995-99	84
9. Tracy Jackson	1977-81	75
Luke Harangody	2006-09	75 75
Luke Harangouy	2000-03	7.3
BLOCKED SHOT AVE	RAGE	
 Ryan Humphrey 	2000-02	2.8
LaPhonso Ellis	1988-92	2.1
3. Jordan Cornette	2001-04	1.6
4. Torin Francis	2002-05	1.4
Troy Murphy	1998-01	1.3
6. Rob Kurz	2004-08	1.1
7. Matt Gotsch	1993-97	1.0
8. Luke Harangody	2006-08	0.8
Phil Hickey ,	1995-99	0.8
10. Tracy Jackson	1977-81	0.7
STEAL		
1. Chris Thomas	2001-05	244
2. David Graves	1998-02	202
3. David Rivers	1984-88	201
	2006-09	160
4. Tory Jackson		155
5. Chris Quinn	2002-06	
6. Elmer Bennett	1988-92	152
7. Ryan Hoover	1992-96	145
8. Tim Singleton	1987-91	144
9. Martin Ingelsby	1997-01	136
10. John Paxson	1979-83	133
STEALS AVERAGE		
1. Chris Thomas	2001-04	1.9
2. David Rivers	1984-88	1.7
3. Tory Jackson	2006-09	1.6
David Graves	1998-02	1.6
5. Doug Gottlieb	1995-96	1.3
_	1992-96	1.3
Ryan Hoover	2002-05	1.3
Chris Quinn		1.3
Tim Singleton	1987-91	
Bill Hanzlik	1976-80	1.3

Miscellaneous Irish Stats...

Career Games In	Double Figures
Luke Harangody	86
Tory Jackson	40
Jonathan Peoples	2
Tyrone Nash	1

Career Games With 30-Plus Points

Luke Harangody 9

Career Games With 20-Plus Points

Luke Harangody 46 Tory Jackson 3

Career Games With 20-Plus Rebounds

Luke Harangody

Career Games With 10-Plus Rebounds

Luke Harangody 52 Tory Jackson 1 Tyrone Nash 1

Career Games With 10-Plus Assists

Tory Jackson 6

Career Double-Doubles

Luke Harangody 50 Tory Jackson 3

Number of Career Games ... Led Irish In

Tim Abromai	tis	Jonathan Peopl	es
Blocks	1	Steals	8
		Assists	3
Luke Harange	ody	Blocks	4
Scoring	51		
Rebounds	58	Carleton Scott	
Blocks	32	Blocks	2
Steals	13		
Assists	5	F Th Ch4	•

Tory Jackson Scoring 5 Assists 76 Steals 51 Free-Throw Shooting in Final Five Minutes and Overtime: Tim Abromaitis 0-0 (.000) Tim Andree 0-0 (.000)

3

8

4
5
2

Rebounds

Blocks

Tillal Tive Millutes and	Over time.
Tim Abromaitis	0-0 (.000)
Tim Andree	0-0 (.000)
Joey Brooks	0-0 (.000)
Mike Broghammer	0-0 (.000)
Jack Cooley	0-0 (.000)
Luke Harangody	0-0 (.000)
Ben Hansbrough	0-0 (.000)
Tory Jackson	0-0 (.000)
Tom Knight	0-0 (.000)
Tom Kopko	0-0 (.000)
Tyrone Nash	0-0 (.000)
Jonathan Peoples	0-0 (.000)
Carleton Scott	0-0 (.000)
Total	0-0 (.000)
Opponents	0-0 (.000)

2008-09 Notre Dame Final Results

Record: 21-15 (Home: 15-3, Away: 3-8, Neutral: 3-4) BIG EAST Conference 8-10 (T-9th) NIT Semifinalist

Overall Statistics – Won 21, Lost 15																			
Player	GP-GS	MinAvg.	FG-A	Pct.	3FG-A	Pct.	FT-A	Pct.	0	D	Tot.	Avg.	PF-D	Α	Т	В	S	Pts.	Avg.
Luke Harangody	34-34	1164-34.2	300-653	.459	14-38	.368	178-229	.777	119	282	401	11.8	77-2	70	62	31	31	792	23.3
Kyle McAlarney	36-36	1329-36.9	177-437	.405	124-293	.423	61-69	.884	7	86	93	2.6	52-1	124	68	3	23	539	15.0
Ryan Ayers	36-33	1147-31.9	137-313	.438	94-219	.429	31-39	.795	30	97	127	3.5	75-3	51	23	25	28	399	11.1
Tory Jackson	36-34	1220-33.9	142-340	.418	29-81	.358	67-105	.638	44	114	158	4.4	100-1	177	84	5	43	380	10.6
Luke Zeller	36-7	527-14.6	65-164	.396	38-111	.342	8-13	.615	32	67	99	2.8	60-3	22	18	8	6	176	4.9
Zach Hillesland	35-33	827-23.6	59-141	.418	0-0	.000	43-77	.558	54	119	173	4.9	86-4	80	42	9	23	161	4.6
Jonathan Peoples	36-2	508-14.1	45-119	.378	17-50	.340	9-16	.563	30	52	82	2.3	28-0	44	26	5	15	116	3.2
Tyrone Nash	34-1	384-11.3	37-73	.507	0-0	.000	27-50	.540	51	70	121	3.6	52-2	23	13	6	15	101	3.0
Carleton Scott	20-0	90-4.5	20-31	.645	3-7	.429	7-9	.778	6	17	23	1.2	10-0	7	2	3	5	50	2.5
Tom Kopko	6-0	12-2.0	3-7	.429	0-3	.000	1-2	.500	0	0	0	0.0	0-0	3	1	0	2	7	1.2
Tim Andree	11-0	17-1.5	3-5	.600	0-0	.000	0-0	.000	2	1	3	0.3	3-0	0	0	0	1	6	0.5
Team									65	59	124		1-0		4				
Notre Dame	36	7225	988-2283	.433	319-802	.398	432-609	.709	440	964	1404	39.0	544-16	601	343	95	192	2727	75.8
Opponents	36	7225	958-2233	.429	227-682	.333	401-596	.673	423	953	1376	38.2	573-0	498	370	147	185	2544	70.7
										_									
	on oo						<u>rence -</u>								_	_			
Player	GP-GS	MinAvg.	FG-A	Pct.	3FG-A	Pct.	FT-A	Pct.	0	D	Tot.	Avg.	PF-D	A	<u>T</u>		<u> </u>	Pts.	Avg.
Luke Harangody	18-18	656-36.4	176-377	.467	8-21	.381	94-119	.790	72	159	231	12.8	53-2	45		17	12	454	25.2
Kyle McAlarney	18-18	686-38.7	87-225	.387	56-143	.392	29-36	.806	4	55	59	3.3	32-0	68	43	2	12	259	14.4
Ryan Ayers	18-15	592-32.9	66-147	.449	48-112	.429	17-20	.850	15	43	58	3.2	46-2	27	11		12	197	10.9
Tory Jackson	18-17	616-34.2	65-172	.378	14-41	.341	34-47	.723	23	60	83	4.6	55-0	88	44	4	14	178	9.9
Luke Zeller	18-4	251-13.9	29-72	.403	17-51	.333	5-6	.833	11	28	39	2.2	35-2	9	9	3	2	80	4.4
Zach Hillesland	17-15	412-24.2	26-66	.394	0-0	.000	20-36	.556	25	53	78	4.6	42-3	33	20	4	10	72	4.2
Jonathan Peoples	18-2	234-13.0	23-53	.434	8-21	.381	8-12	.667	14	23	37	2.1	13-0	20	9	0	4	62	3.4
Tyrone Nash	16-1	148-9.3	17-30	.567	0-0	.000	5-18	.278	21	26	47	2.9	25-1	7	2	2	6	39	2.4
Carleton Scott	11-0	16-1.5	4-6	.667	1-2	.500	0-0	.000	0	5	5	0.5	3-0	0	0	1	0	9	0.8
Tim Andree	5-0	4-0.8	0-0	.000	0-0	.000	0-0	.000	0	0	0	0.0	1-0	0	0	0	0	0	0.0
<u>Team</u>		252	100 1110	400	450 004	200	212 221	=0.4	34	29	63		20= 40	20=	1			40.00	
Notre Dame	18	3625 3625	493-1148	.429	152-391	.389	212-294 230-352	.721 .653	219 226	481	700 703	38.9 39.1	305-10	297	179	50	72	1350	75.0 75.1
Opponents	18	3625	505-1140	.443	111-342	.325	230-352	.653	226	477	/03	39.1	269-0	255	161	04	102	1351	/5.1
				Ν	IT Tou	rnam	ent - V	Von 3	, Lo	st 1									
Player	GP-GS	MinAvg.	FG-A	Pct.	3FG-A	Pct.	FT-A	Pct.	0	D	Tot.	Avg.	PF-D	Α	T	В	S	Pts.	Avg.
Luke Harangody	4-4	141-35.2	32-76	.421	3-10	.300	28-36	.778	6	36	42	10.5	8-0	8	6	2	6	95	23.8
Kyle McAlarney	4-4	149-37.2	13-41	.317	9-26	.346	12-12	1.000	2	6	8	2.0	5-0	10	5	0	2	47	11.8
Tory Jackson	4-4	134-33.5	15-34	.441	5-14	.357	9-11	.818	4	10	14	3.5	13-1	16	6	1	4	44	11.0
Ryan Ayers	4-4	137-34.2	11-33	.333	8-25	.320	3-4	.750	3	13	16	4.0	9-1	5	2	2	4	33	8.3
Jonathan Peoples	4-0	58-14.5	8-15	.533	6-9	.667	0-0	.000	2	6	8	2.0	4-0	5	7	1	4	22	5.5
Carleton Scott	1-0	1-1.0	1-1	1.000	1-1	1.000	0-0	.000	0	1	1	1.0	0-0	0	0	0	0	3	3.0
Zach Hillesland	4-4	77-19.3	3-9	.333	0-0	.000	5-6	.833	5	10	15	3.8	9-0	4	4	3	1	11	2.8
Tyrone Nash	4-0	70-17.5	4-11	.364	0-0	.000	3-5	.600	7	18	25	6.3	9-1	4	3	2	0	11	2.8
Luke Zeller	4-0	33-8.3	4-12	.333	2-8	.250	0-0	.000	2	4	6	1.5	5-0	0	1	1	0	10	2.5
<u>Team</u>									8	7	15				2				
N. A. B.		000	04.000	200	24.00	266	60 T 4	044						=0				0.00	



276

266 66.5

69.0

800

91-232

800 100-227

.392 34-93

.441 21-69

.366

.304

60-74

45-74

.811

.608

39 11

36 110

150 37.5

146 36.5

62-3 52 36 12 21

46 35 12 18

64-0

Notre Dame

Opponents

Notre Dame Highs and Lov Notre Dame – Team Game Hi	1	Notre Dame – Team G Points
Notre Dame – Team Game Hi Pointe	gns (18t Hall) 62 vs. Loyola-Chicago (11/22/00)	Field Goals Made
Field Goals Made	24 vs. IPFW (11/10/06)* 24 vs. Syracuse (1/30/07)	Field Goals Attempted
Field Goals Attempted	43 vs. New Hampshire (11/16/01)* 43 vs. Syracuse (1/30/07)	Field Goal Percentage. 3 PT Field Goals Made
Field Goal Percentage72 0% (18-25) vs. Northern Illinois (12/8/07)*	3 PT Field Goals Attem 3 PT Field Goals Perce
3 PT Field Goals Made		3 FT Field Goals Ferce
	23 vs. South Dakota (12/2/08)*	Free Throws Made
3 PT Field Goals Percentage	80.0% (8-10) vs. Eastern Michigan	Free Throws Attempted
(12/1/07)*		Free Throw Percentage
Free Throws Made	13 vs. Northern Illinois (12/8/07)*	Total Rebounds
Free Throws Attempted	20 vs. Northern Illinois (12/8/07)*	Offensive Rebounds
Free Throw Percentage		Defensive Rebounds
Offensive Released	30 vs. Savannah State (12/22/08)*	Assists
Offensive Rebounds	15 vs. Savannah State (12/22/08)* 24 vs. Northern Illinois (12/8/07)*	Steals
Acciete	24 vs. Northern fillions (12/6/07) 	Blocked Shots
	12 vs. New Hampshire (11/16/01)*	Turnovers
Blocked Shots	12 vs. New Hampshire (11/10/01)	Fouls
		1 Ouis
Fouls	11 vs. Villanova (1/8/05*)	Notre Dame – Team G
		Points
Notre Dame – Team Game Hi		Field Goals Made
Points		Field Ceels Attended
Field Goals Made		Field Goals Attempted
Field Goals Attempted Field Coal Percentage		Field Goal Percentage.
PT Field Goals Made	72.0% vs. Lafayette (11/14/06)11 vs. St. John's (3/6/04)	3 PT Field Goals Made
7 1 1 Tela Goals Made	11 vs. North Carolina (11/26/08)	
3 PT Field Goals Attempted		(1/12/99)
3 PT Field Goals Percentage. 7	75.0% (6-8) vs. Connecticut (2/21/05)	(1/31/08)*
Free Throws Made	27 vs. Seton Hall (2/18/06)	3 PT Field Goals Attem
Free Throws Attempted	30 vs. Seton Hall (2/18/06)	
ree Throw Percentage	100.0% on three occasions	3 PT Field Goals Perce
		Free Throws Made
Offensive Rebounds		Eroo Throug Attomptod
Jeiensive Rebounds Acciete	25 vs. Sacred Heart (11/18/00)*	Free Throws Attempted Free Throw Percentage
9551515 Staals	16 vs. Army (12/19/04)*14 vs. New Hampshire (11/16/01)*	Total Rebounds
Blocked Shots	6 vs. Belmont (11/17/02)	Offensive Rebounds
		Defensive Rebounds
	13 vs. Marquette (1/12/08)	Assists
⁼ ouls		Steals
		Blocked Shots
Notre Dame – Team Game Hi		Turnovers
Field Goals Made		Fouls
	94 vs. Georgetown (2/9/02)	Notre Dame – Team G
	6.7% (34-51) vs. Pittsburgh (1/30/02)*	Points
3 PT Field Goals Made	19 vs. South Dakota (12/2/08)*#	Field Goals Made
3 PT Field Goals Attempted	44 vs. Canisius (12/22/00)	
	72.7% (16-22) vs.Loyola Chicago	Field Goals Attempted
(11/22/00)*#		Field Goal Percentage
		3 PT Field Goals Made
Free Throws Attempted		3 PT Field Goals Atten
rree mrow Percentage	100% (5-5) vs. Illinois (3/22/03) 100% (19-19) vs. Villanova (1/8/05)#*	3 PT Field Goals Perce Free Throws Made
Total Rehounds	64 vs. Georgetown (2/9/02)	Free Throws Made
Offensive Rehounds		
	41 vs. Northern Illinois (12/8/07)*	Free Throw Percentage
		Total Rebounds
Steals	26 vs. New Hampshire (11/16/01)*#	Offensive Rebounds
Blocked Shots		Defensive Rebounds
Turnovers	24 vs. Marquette (1/12/08)	Assists
Fouls	26 vs. Georgetown (2/9/02)	Steals
		Blocked Shots

Notre Dame – Team Game Lows (1st Half)
Points
Field Goals Attempted
3 PT Field Goals Attempted
Free Throws Attempted
Defensive Rebounds 7 vs. St. John's (1/23/07) Assists 1 vs. Villanova (1/27/07)* Steals 0 on three occasions Blocked Shots 0 on 24 occasions
Turnovers
Notre Dame – Team Game Lows (2nd Half)
Points
6 vs. Harvard (11/19/04)* Field Goals Attempted
Field Goal Percentage
(1/12/99)
3 vs. Indiana (12/8/04) 3 PT Field Goals Percentage 0.0% (0-6) vs. Providence(1/31/08)* Free Throws Made
Free Throws Attempted
Offensive Rebounds 2 vs. Charleston Southern (11/26/04) Defensive Rebounds 4 vs. Rutgers (3/1/03) Assists 0 vs. Harvard (11/19/04) Steals 0 on nine occasions
Blocked Shots
Notre Dame – Team Game Lows (Total)
Points
Field Goals Attempted
3 PT Field Goals Attempted 8 vs. Pittsburgh (2/3/01) 3 PT Field Goals Percentage 10.5% vs. Rutgers (2/14/02) Free Throws Made 1, vs. Connecticut (2/28/09) Free Throws Attempted 4 vs. Pittsburgh (3/8/01)
A vs. Connecticut (1/24/09)* Free Throw Percentage
Defensive Rebounds 14 vs. DePaul (12/11/04)* Assists 6 vs. Mississippi (3/18/01) Steals 1 on three occasions
Blocked Shots 0 on four occasions Turnovers 4 on four occasions Fouls 6 on three occasions
* Indicates game played at the Joyce Center, Notre Dame, Ind. # Indicates school record



Opponent Highs and Lows Under Mike Brey

,
Opponent – Team Game Highs (1st Half)
Points
Field Goals Made
Field Goals Attempted
Field Goal Percentage
3 PT Field Goals Made
9, Lehigh (11/27/06)* 3 PT Field Goals Attempted19, Syracuse (1/11/06)*
3 PT Field Goal Percentage81.8% (9-11), Lehigh (11/26/06)*
Free Throws Made
Free Throws Attempted
Free Throw Percentage
Total Rebounds
Offensive Rebounds
Defensive Rebounds
Assists
Steals
9, Marquette (1/12/08) Blocked Shots
Turnovers
Fouls
rouis16, Rutgers (2/14/01)
Opponent – Team Game Highs (2nd Half)
Points
Field Goals Made
Field Goals Attempted
Field Goal Percentage
3 PT Field Goals Made
3 PT Field Goals Attempted
3 PT Field Goal Percentage 100.0% (3-3), Seton Hall (2/5/03)
Free Throws Made24, Pittsburgh (2 OT) (1/4/06)
Free Throws Attempted
Free Throw Percentage
Total Rebounds
Offensive Rebounds
Defensive Rebounds27, Georgetown (4 OT) (2/9/02)
Assists
Steals
Blocked Shots11, Georgetown (4 OT) (2/9/02)
Turnovers
Fouls
Opponent – Team Game Highs (Total)
Points
Field Goals Made41, Syracuse (3/4/03)*
Field Goals Attempted82, Syracuse (2/24/08)*
Field Goal Percentage 63.0% (29-46), American (12/21/03)*
3 PT Field Goals Made
14, Lehigh (11/27/06)*
3 PT Field Goals Attempted 35, Tennessee Tech (12/17/00) *
3 PT Field Goal Percentage73.7% (14-19), Lehigh (11/27/06)*
Free Throws Made
Free Throws Attempted
Free Throw Percentage (min. 8 att.) 100%, West Virginia (8-8)
(2/2/00)* 1000/ Savannah State (8.8) (12/22/08)*
Total Rebounds
Defensive Rebounds
Assists
Steals
Blocked Shots
Turnovers
Fouls

Opponent – Team Game Lows (1st Half)
Points
Field Goals Made
Field Goals Attempted 19, Army (12/21/06) ³
Field Goal Percentage 20.7% (6-29), Pittsburgh (1/12/02)
3 PT Field Goals Made
3 PT Field Goals Attempted
3 PT Field Goal Percentage
Free Throws Made
Free Throws Attempted0, on 13 occasions
Free Throw Percentage0.0%, on 23 occasions
Total Rebounds8, Monmouth (11/16/07)
Offensive Rebounds 0, Lafayette (11/14/06
Defensive Rebounds
Assists2, on six occasions
Steals
Blocked Shots0, on 21 occasions
Turnovers
Fouls
1, DePaul (12/31/08)
Opponent – Team Game Lows (2nd Half)
Points
Field Goals Made
Field Goals Attempted
Field Goal Percentage 13.0% (3-23), Monmouth (11/16/07)
3 PT Field Goals Made
3 PT Field Goals Attempted
3 PT Field Goal Percentage0.0% on nine occasions
Free Throws Made0, Monmouth (1/25/01
Free Throws Attempted
Free Throw Percentage
Total Rebounds
Offensive Rebounds
Defensive Rebounds3, Virginia Tech (2/22/03)
Assists
Steals
Blocked Shots
Turnovers
Fouls4, on four occasions
Onnonent Toom Come Louis (Total)
Opponent – Team Game Lows (Total) Points
Field Goals Made
Field Goals Attempted
3 PT Field Goals Made
3 PT Field Goals Attempted
3 PT Field Goal Percentage5.9% (1-17), Cincinnati (11/24/00
Free Throws Made
Free Throws Attempted
Free Throw Percentage 0.0% (0-0), Charleston Southern (11/26/04)
Total Rebounds
Offensive Rebounds
2 14/ 11/1 1 1 /2 /4 /2 /
3, West Virginia (2/1/06 Defensive Rebounds
13, Winston-Salem St. (11/29/06
Assists5, Bucknell (11/22/02) ³
Steals
1, Eastern Michigan (12/1/07) ³
Blocked Shots
Turnovers
Fouls 7 Connecticut (1/24/09)



Notre Dame Highs and Lows in a BIG EAST Game

Notre Dame – BIG EAST Team Game Highs (1st Half)
Points
Field Goals Made24 vs. Syracuse (1/30/07)
Field Goals Attempted43 vs. Syracuse (1/30/07)
Field Goal Percentage 67.7% (21-31) vs. Pittsburgh (1/30/02)*
3 PT Field Goals Made
3 PT Field Goals Attempted22 vs. Pittsburgh (1/31/09)
3 PT Field Goals Attempted
3 PT Field Goals Percentage 70.0% (7-10) vs. West Virginia (2/1/06)
Free Throws Made
Free Throws Attempted14 vs. Connecticut (2/9/04)*
Free Throw Percentage100.0% on eight occasions
Total Rebounds
Offensive Rebounds
Defensive Rebounds
Assists
Steals 7 on four occasions
Blocked Shots
7 vs. West Virginia (1/19/05) Turnovers
lurnovers
Fouls
Notro Domo DIC EAST Toom Como Highs (2nd Holf)
Notre Dame – BIG EAST Team Game Highs (2nd Half)
Points
Field Goals Made
Field Goals Attempted
Field Goal Percentage69.2% vs. Cincinnati (1/25/08)*
3 PT Field Goals Made11 vs. St. John's (3/6/04)
3 PT Field Goals Attempted
3 PT Field Goals Percentage 71.4% (6-8) vs. Connecticut (2/21/05)
Free Throws Made
Free Throws Attempted 30 vs. Seton Hall (2/18/06)
Free Throw Percentage 100.0% (13-13) vs. Villanova (1/8/05)*
Free Throw Percentage 100.0% (13-13) vs. Villanova (1/8/05)*
Total Rebounds
Offensive Rebounds
Defensive Rebounds
Defensive Rebounds
Assists
Steals
Blocked Shots4 on three occasions
Turnovers
Fouls
NA D. DICERCET C. USI (TAI)
Notre Dame – BIG EAST Team Game Highs (Total)
Points
Field Goals Made
Field Goals Attempted
Field Goal Percentage 66.7% (34-51) vs. Pittsburgh (1/30/02)*
3 PT Field Goals Made17 vs. St. John's (3/6/04)#
17 vs. Louisvillo (2/4/06)#
3 PT Field Goals Attempted
3 PT Field Goals Attempted
3 PT Field Goals Percentage61.9% (13-21) vs. Providence
3 PT Field Goals Percentage

^{*}Indicates game played at the Joyce Center, Notre Dame, Ind. #Indicates school record

D. L. (2/11/22)
Points
Field Goals Made
6 vs. Cincinnati (1/15/08)*
Field Goals Attempted
Field Goal Percentage 18.8% (6-32) vs. Connecticut (2/21/04)
3 PT Field Goals Made 0 vs. West Virginia (1/7/04)
0 vs. Connecticut (1/12/99)
3 PT Field Goals Attempted5 on three occasions
3 PT Field Goals Percentage 8.3% (1-12) vs. Providence (1/21/03)
Free Throws Made
Free Throws Attempted 0 on six occasions
Free Throw Percentage
Total Rebounds
Offensive Rebounds0 on three occasions
Defensive Rebounds
Assists
Steals
Blocked Shots
Turnovers
Fouls
Notre Dame – BIG EAST Team Game Lows (2nd Half)
Points
Field Goals Made
Field Goals Attempted
19 vs. West Virgnia (1/9/07)* Field Goal Percentage28.0% (7-25) vs. Syracuse (1/10/05)
3 PT Field Goals Made
0 vs. Providence (1/31/08)*
3 PT Field Goals Attempted5 vs. Pittsburgh (1/31/09)
3 PT Field Goals Percentage 0.0% (0-6) vs. Providence(1/31/08)*
Free Throws Made
Free Throws Attempted
Free Throw Percentage
Total Rebounds 7 vs. Rutgers (3/1/03)
Offensive Rebounds
D (' D /2/4/02)

Notre Dame - BIG EAST Team Game Lows (Total)

Notre Dame – big EAST leam Ga	me Lows (Total)
Points	48 vs. Georgetown (1/7/06)
Field Goals Made	
Field Goals Attempted	42 vs. Miami (2/26/00)
Field Goal Percentage 29.7%	(19-64) vs. Connecticut (2/21/04)
3 PT Field Goals Made	0 vs. Connecticut (1/12/99)
3 PT Field Goals Attempted	
3 PT Field Goals Percentage	10.5% vs. Rutgers (2/14/02)
Free Throws Made	1 vs. Connecticut (2/28/09)
Free Throws Attempted	4 vs. Pittsburgh (3/8/01)
	4 vs. Connecticut (1/24/09)*
Free Throw Percentage 20.0)% (1-5) vs. Connecticut (2/28/09)
Total Rebounds	21 vs. Rutgers (3/1/03)
Offensive Rebounds	4 vs. Pittsburgh (2/9/03)*
Defensive Rebounds	18 on three occasions
Assists	7 vs. Rutgers (3/1/03)
	7 vs. Pittsburgh (3/8/01)
Steals	1 vs. Marquette (1/26/09)*
	1 vs. Cincinnati (2/4/09)
Blocked Shots	0 vs. Georgetown (1/6/07)
Turnovers	4 vs. Connecticut (2/9/04)*
	4 vs. Connecticut (OT) (2/21/06)
Fouls	6 vs. West Virginia (1/7/04)*

 Defensive Rebounds
 4 vs. Rutgers (3/1/03)

 Assists
 2 vs. Boston College (2/4/04)

 Steals
 0 on eight occasions

 Blocked Shots
 0 on seven occasions

 Turnovers
 0 vs. West Virginia (3/10/04)

 Fouls
 3 vs. West Virginia (1/7/04)*





^{*}Indicates game played at the Joyce Center, Notre Dame, Ind. #Indicates school record

Opponent Highs and Lows in a BIG EAST Game	Opponent – BIG EAST Team Game Lows (1st Half)
	Points
Opponent – BIG EAST Team Game High (1st Half)	Field Goals Made
Points	Field Goals Attempted
Field Goals Made22, Syracuse (3/4/03)*	Field Goal Percentage
Field Goals Attempted44, Georgetown (3/4/01)*	3 PT Field Goals Made
Field Goal Percentage65.2% (15-23), Providence (2/21/96)*	3 PT Field Goals Attempted
3 PT Field Goals Made	3 PT Field Goals Percentage0.0% on three occasions
3 PT Field Goals Attempted19, West Virginia (2/2/00)*	Free Throws Made
19, Syracuse (1/11/06)*	Free Throws Attempted
3 PT Field Goals Percentage 100.0% (5-5), Connecticut (2/8/97)*	Free Throw Percentage
Free Throws Made	Total Rebounds
Free Throws Attempted	Defensive Rebounds 7, Seton Hall (1/12/03)*
Free Throw Percentage	7, West Virginia (1/3/08)*
Total Rebounds	Assists
Offensive Rebounds	Steals
Defensive Rebounds	Blocked Shots
Assists	Turnovers
Steals	Fouls
Blocked Shots	1 outs
Turnovers	Opponent – BIG EAST Team Game Lows (2nd Half)
Fouls	Points
Opponent - RIC FAST Team Came High (2nd Half)	Field Goals Made
Opponent – BIG EAST Team Game High (2nd Half) Points	Field Goals Attempted
Field Goals Made	Field Goal Percentage
Field Goals Attempted	3 PT Field Goals Made
Field Goal Percentage	3 PT Field Goals Attempted
3 PT Field Goals Made	3 PT Field Goals Percentage0.0% (0-3), Connecticut (2/26/01)
3 PT Field Goals Attempted	Free Throws Made
3 PT Field Goals Percentage 83.3% (5-6), Boston College (3/1/97)	0, St. John's (1/23/07)
Free Throws Made	Free Throws Attempted
Free Throws Attempted	0, St. John's (1/23/07)
Free Throw Percentage	Free Throw Percentage
Total Rebounds	0.0% (0-0), St. John's (1/23/07)
Offensive Rebounds	Total Rebounds
Defensive Rebounds26, Connecticut (2/21/04)	9, Virginia Tech (2/22/03)*
Assists	Offensive Rebounds
Steals	Defensive Rebounds3, Virginia Tech (2/22/03)*
Blocked Shots	Assists
6, Connecticut (1/5/08)*	Steals
Turnovers	Blocked Shots
Fouls	Turnovers
Opponent – BIG EAST Team Game High (Total)	rouis2, Connecticut (2/21/03)
Points	Opponent – BIG EAST Team Game Lows (Total)
Field Goals Made41, Syracuse (3/4/03)*	Points
Field Goals Attempted87, Georgetown (1/7/97)	Field Goals Made
Field Goal Percentage 56.5% (34-60), Syracuse (1/17/04)*	Field Goals Attempted
3 PT Field Goals Made 14, Syracuse (1/16/00)	Field Goal Percentage28.1% (18-64), Georgetown (3/4/04)*
3 PT Field Goals Attempted	3 PT Field Goals Made
3 PT Field Goals Percentage 71.4% (5-7), Seton Hall (2/5/03)	4 6 1 51 (0.4 5 (0.5))
Free Throws Made32, Connecticut (1/12/99)	1, South Florida (2/15/06)* 3 PT Field Goals Attempted
Free Throws Attempted	3 PT Field Goals Percentage 9.5% (2-21), Seton Hall (2/6/99)
Free Throw Percentage94.4% (17-18), Miami (1/25/00)*	Free Throws Made
Total Rebounds	
Offensive Rebounds32, Georgetown (1/7/97)	Free Throws Attempted 3, Connecticut (2/12/00)*
Defensive Rebounds42, Connecticut (1/24/09)*	
Assists	Free Throw Percentage
Steals	Total Rebounds22, West Virginia (2/1/06)
Blocked Shots	Offensive Rebounds4, West Virginia (2/18/03)
Turnovers	Defensive Rebounds
Fouls	Assists
	Steals
	Blocked Shots0 on three occasions
	Turnovers
	Fouls
	* Indicates game played at the lovce Center Notre Dame Ind



* Indicates game played at the Joyce Center, Notre Dame, Ind.

The Last Time ...

Notre Dame recorded a	
30-Point win	
40-Point winw	vas on 12/8/07 - ND 108, Northern Illinois 62 (46 points)*
50-Point win	was on 12/28/06 - ND 101, Rider 51 (50 points)
30-Point loss	was on 1/7/99 - ND 62, Villanova 93 (31 points)*
Notre Dame shot	
60% on FGs	(6-58) vs. Northern Illinois (ND 108 - Northern Illinois 62)
65% on FGs	
90% on FTs	- 93.8% (93.8) vs. Georgetown (ND 73 - Georgetown 67)*
	33.070 (33.0) 13. deolgetomi (112 73 deolgetomi 07)
Notre Dame	(44/04/07 (4/15/00 (40 (1 1 1)
Won 10 games in a row	was from 11/24/0/ thru 1/5/08 (10 straight)
vvon 15 games in a row	was from 12/31/53 thru 3/9/54 (18 straight)
Won 20 games in a row	never
Lost 5 games in a row	
Scored 100 points	was on 2/21/09 (ND 103 - Providence 84)
- Scored 100 points at a neutral site was on 3/12/	78 (ND 100 - Houston 77) (NCAA First Round Tulsa OK)
- Scored 100 points and lost	Houston 119) (NCAA Regional Semi-finals at Wichita, KS)
Allowed 100 points was on 1	1/26/08 vs. North Carolina (ND 87 – North Carolina 102)
Scored less than 50 pointswas on 3/2	22/08 vs. Washington State (ND 41 - Washington State 61)
Allowed less than 50 points was on 7	12/22/08 vs. Savannah State (ND 81 - Savannah State 49)*
Played an Overtime Game	was on 1/12/09 vs. Louisville (ND 73 - Louisville 87)
- Played in a Multi-Overtime Game w	vas on 3/20/06 vs. Michigan (ND 87 - Michigan 84 - 2OT)
Won on a "last second" shotwas on 3/19/09 vs. New Mex	cico (ND 70 - Pittsburgh 68 - Tory Jackson layup at 00:02)*
Had 5 double figure scorers was on 2/4/09 vs.Cincinnati (ND 83 – Cincinnati 93	3) Luke Harangody 28, Ryan Ayers 14, Kyle McAlarney 13, Zach
	Hillesland 11, Tory Jackson 11
Had 6 double figure scorers was on 12/14/03 vs. DePaul (ND 82 - DePaul 69) Jordan	
Had 7 double figure scorers	Quinn 12, Rick Cornett 10
Had two double-figure rebounders was on 3/22/08 vs. George Mason (ND 68 - G	never
Had two players with double-doubles was on 2/21/08 vs. Pittsburgh (ND 82 - Pitts	burgh 70) Luke Harangock (22 pts. 12 robs) Ton Jackson (16 pts. 12
. ,	mbs)*
Had three players with double-doubles	never
Had two 30-point scorers was on 2/18/06 vs. Seton Hall (N	ND 102 - Seton Hall 91) Chris Quinn - 34, Colin Falls - 32
Had two 20-point scorerswas on 2/21/09 vs. Providence (ND 1	03 - Providence 84) Rvan Avers - 28. Kyle McAlarney - 25
Had three 20-point scorerswas on 3/8/07 vs. Syracuse (ND 89 - Syracuse	e 83) Russell Carter 24, Luké Harangodý 20, Colin Fálls 23
Made 10 three-point field goalswas on 3/2	25/09 – 12-25 (48.0) vs. Kentucky (ND 77 – Kentucky 67)*
Committed 10 turnovers or lesswas on 3/3	31/09 – 8 turnovers vs. Penn State (ND 59 – Penn State 67)
Committed 5 turnovers or less was on 12/20/08 – 4 t	
Committed 25 turnoverswas on	2/8/00 - 26 turnovers vs. Villanova (ND 69 - Villanova 86)
Forced 25 turnovers	rnovers vs. New Hampshire (ND 95 - New Hampshire 53)
An Irish player had	
25+ pointswas on 3/25/09	9 - Luke Harangody (30) vs. Kentucky (ND 77 - Kentucky)*
30+ pointswas on 3/25/09	9 - Luke Harangodý (30) vs. Kentucký (ND 77 - Kentucký)*
35+ pointswas on 12/2/08 - Ryan	Ayers (35) vs. Šouth Dakota (ND 102 - South Dakota 76)*
40+ points	Luke Harangody (40) vs. Louisville (ND 85 - Louisville 90)
15 or more rebounds was on 2/25/09	9 - Luke Harangody (15) vs. Rutgers (ND 70 - Rutgers 65)*
20 rebounds was on 3/22/08 - Luke Harangody	
a "double-double" was on 3/31/09 - Luke Harangod	y (1/ pts., 11 rebs.) vs. Penn State (ND 59 - Penn State 6/)
a "triple-double" was on 11/16/01 - Chris Thomas (24 pts, 11 ast, 11 ast	steals) vs. New Hampsnire (ND 99 - New Hampsnire 53)*
20 points and 10 rebounds	by (30 pts., 11 rebs.) vs. Kentucky (ND // - Kentucky 6/)*
10 assistswas on 12/2/08 - Tory Ja	
10 blockswas on 12/2/00 - 10/y ja	
10 steals	s (11) vs. New Hampshire (ND 99, New Hampshire 53)*#
	1 2 (2 2 2 7 2 2 7 2 2 7 2 7 2 7 2 7 2 7
An opposing player had	Alex Desert (25) March Vinninia (NID 62) March Vinninia 74)
25+ points	
30+ points	eyillili Elejuku (51), Providence (ND 105 - Providence 64)
35+ points	2/8/87 - Danny Manning (40) Kansas (ND 60 - Kansas 70)
40+ points	8/17/09 - Lawrence Kinnard (15), UAR (ND 70 - UAR 64)*
20 rebounds	/09 - Deluan Blair (22), Pittsburgh (ND 80 - Pittsburgh 93)
a "double-double"	ones (16 pts., 15 rebs.), Penn State (ND 59 - Penn State 67)
a "triple-double" was on 2/21/06 - Marcus Williams (18 pts, 10	rebs, 13 asts) Connecticut (ND 74 - Connecticut 75 - OT)
20 points and 10 rebounds was on 1/31/09 - DeJuan	
20 points and 20 rebounds was on 1/31/09 - DeJuan	Blair (23 pts., 22 rebs.), Pittsburgh (ND 80 - Pittsburgh 93)
10 assistswas on 11/26/08 - Ty I	Lawson (11) North Carolina (ND 87 - North Carolina 102)
10 blockswas on 1/5/08 - Hash	
10 stealswas on 1	1/29/89 - Mark Macon (11), Temple (ND 64 - Temple 60)*
*indicates Notre Dame home game; #school record; @Joyce Center record	

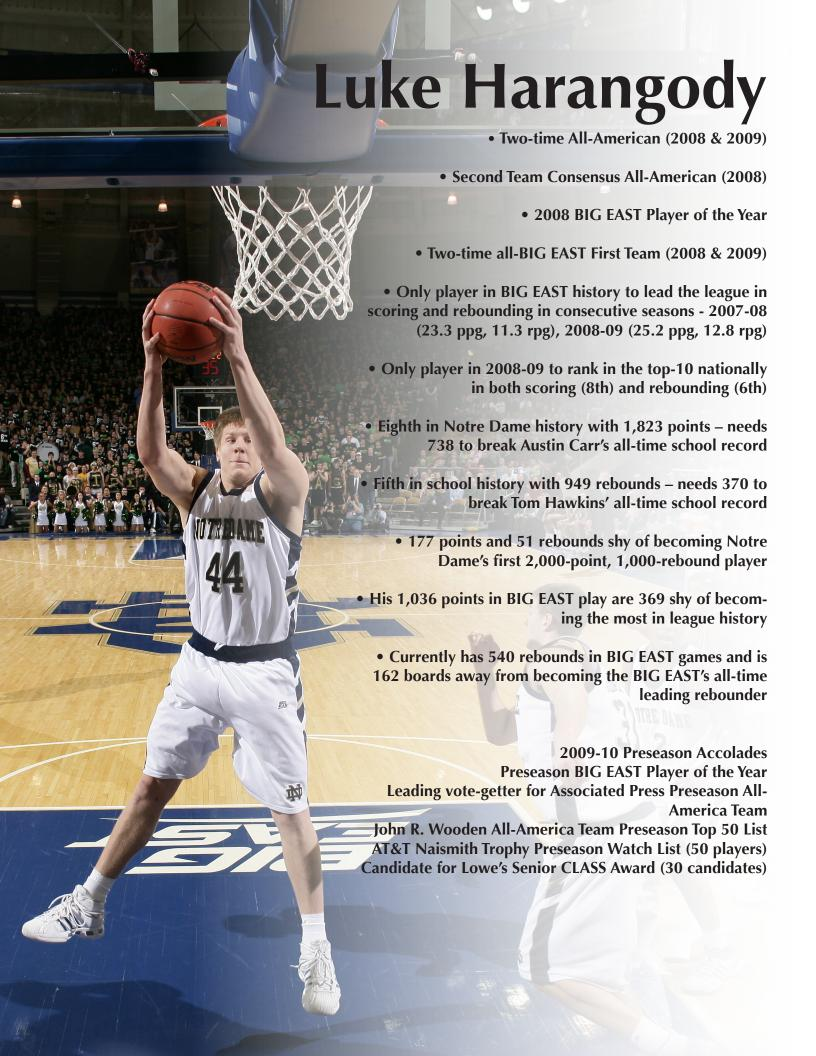


The Last Time In A BIG EAST Game...

	una an 2/12/00 NID 00 Lauigyilla E7 /22 nainta\
	was on 2/12/09 - ND 90, Louisville 57 (33 points)neve
	neve
	was on 1/7/99 – ND 62, Villanova 93 (31 point
Notre Dame Chat	
Notre Dame Shot	was on 1/6/01 – 60.8% (31-51) vs. Rutgers (ND 87 - Rutgers 80)
50 /6 Off FGs	was off 1/0/01 = 00.0 /0 (31-31) vs. Ruigets (ND 07 - Ruigets 00)
90% on FTs	was on 1/30/02 – 66.7% (34-51) vs. Pittsburgh (ND 89 - Pittsburgh 76) was on 1/5/09 – 93.8% (15-16) vs. Georgetown (ND 73 - Georgetown 67)
70 70 011 13	33.070 (13 10) V3. George com (12 73 George com
Notre Dame	
Non 10 PIC EAST games in a roy	vwas from 1/26/08 thru 2/9/08 (5 straigh owneve
act F DIC FACT games in a rou	
Scored 100 points	was non 1/12/09 tiliu 2/4/09 - (0 straight was on 2/21/09 (ND 103 - Providence 8 ²
- Scored 100 points on the	road
-Scored 100 points on the r	neutral siteneve
-Scored 100 points and lost	neve
Allowed 100 points	was on 1/17/07 vs. Villanova (ND 87 - Villanova 102
Scored less than 50 points	was on 1/6/07 vs. Georgetown (ND 48 - Georgetown 66
Allowed less than 50 points	was on 3/4/04 vs. Georgetown (ND 61 - Georgetown 48)
Played an Overtime Game	was on 1/12/09 vs. Louisville (ND 73 - Louisville 87 - O1
-Played in a Multi-Overtime	e Game
Non on a "last second" shot	was on 2/9/03 vs. Pittsburgh (ND 66 - Pittsburgh 64 - Torin Francis lavup at 00:00.6)
Had 5 double figure scorers	was on 2/4/09 vs.Cincinnati (ND 83 – Cincinnati 93) Luke Harangody 28, Ryan Ayers 14, Kyle McAlarney 13, Zac
	Hillesland 11, Tory Jackson 1
Had 6 double figure scorers	Hillestand 11, fory Jackson 1neve
∃ad / double figure scorers	neve
Had two double figure rebounde	erswas on 2/21/08 vs. Pittsburgh (ND 82 - Pittsburgh 70) Tory Jackson 13, Luke Harangody 12
Had two players with double-dou	ubles was on 2/21/08 vs. Pittsburgh (ND 82 - Pittsburgh 70) Luke Harangody (23 pts, 12 rebs), Tory Jackson (16 pt
	13 rebs; loublesneve
lad three players with double-d	loublesneve
lad two 30-point scorers	
ad two 20-point scorers	was on 2/21/09 vs. Providence (ND 103 - Providence 84) Ryan Ayers - 28, Kyle McAlarney - 2
ad three 20-point scorers	was on 3/8/07 vs. Syracuse (ND 89 - Syracuse 83) - Russell Carter 24, Luké Harangodý 20, Colin Falls 2
Made 10 three-point field goals.	
Committed To turnovers or less	was on 3/11/09 – 8 turnovers vs. West Virginia (ND 62 - West Virginia 74 was on 2/21/06 - 4 turnovers vs. Connecticut (ND 74 - Connecticut 75 - OT
Committed 25 turnovers	was on 2/8/00 - 4 turnovers vs. Connecticut (ND 74 - Connecticut 73 - On
	neve
An Irish player had	
25+ points	was on 3/11/09 - Luke Harangody (27) vs. West Virginia (ND 62 - West Virginia 74
25+ points	
25+ points 30+ points 35+ points 40+ points 40+ points 5 or more rebounds 6 "double-double" 6 points and 10 rebounds 6 a ssists 6 blocks 6 blocks 7 points 8	

Note: Notre Dame began playing as a member of the BIG EAST Conference in 1995-96.
* indicates Notre Dame home game; @ indicates Joyce Center record; # indicates school record 2009-10 Notre Dame Men's Basketball





Harangody Record Watch

		Turungou) T			
<u>SCORING</u>			8. Donald Royal	1983-87	449
1. Austin Carr	1968-71	2,560	9. Jack Stephens	1952-55	426
Adrian Dantley	1973-76	2,223	10. Luke Harangody	2006-09	422
3. Chris Thomas	2001-05	2,195			
4. Pat Garrity	1994-98	2,085	FREE THROWS ATTEM	PTED	
David Rivers	1984-88	2,058	1. Adrian Dantley	1973-76	769
6. Troy Murphy	1998-01	2,011	2. Troy Murphy	1998-01	755
7. Matt Carroll	1999-03	1,850	3. David Rivers	1984-88	717
8. Luke Harangody	2006-09	1,823	4. Jack Stephens	1952-55	686
9. Tom Hawkins	1956-59	1,820	5. Pat Garrity	1994-98	655
10. David Graves	1998-02	1,746	6. Austin Carr	1968-71	646
			7. Tom Hawkins	1956-59	583
SCORING AVERAGE			8. Kelly Tripucka	1977-81	578
1. Austin Carr	1968-71	34.6	9. Donald Royal	1983-87	576
2. Adrian Dantley	1973-76	25.8	10. Torin Francis	2002-05	554
3. Tom Hawkins	1956-59	23.0	11. Robert Whitmore	1966-69	543
4. John Shumate	1972-74	22.6	12. Luke Harangody	2006-09	541
5. Troy Murphy	1998-01	21.4	0 7		
6. Bob Arnzen	1966-69	20.3	REBOUNDS		
7. Ron Reed	1962-65	18.9	1. Tom Hawkins	1956-59	1,318
8. Pat Garrity	1994-98	18.8	2. Walter Sahm	1962-65	1,146
Robert Whitmore	1966-69	18.8	3. LaPhonso Ellis	1988-92	1,075
10. Larry Sheffield	1962-65	18.7	4. Robert Whitmore	1966-69	1,043
11. Luke Harangody	2006-09	18.4	5. Luke Harangody	2006-09	949
12. David Rivers	1984-88	17.4	6. Bob Arnzen	1966-69	944
			7. Troy Murphy	1998-01	924
FIELD GOALS MADE			8. Michael Graney	1957-60	893
1. Austin Carr	1968-71	1,017	9. Collis Jones	1968-71	884
2. Adrian Dantley	1973-76	804	10. Ron Reed	1962-65	872
3. Pat Garrity	1994-98	748	10. Non Reed	1302 03	0, 2
4. Chris Thomas	2001-05	713	REBOUNDING AVERA	AGF	
5. Tom Hawkins	1956-59	710	1. Walter Sahm	1962-65	16.9
6. David Rivers	1984-88	704	2. Tom Hawkins	1956-59	16.7
7. Luke Harangody	2006-09	692	3. Ron Reed	1962-65	14.3
8. Troy Murphy	1998-01	680	4. Michael Graney	1957-60	13.3
9. Bob Arnzen	1966-69	666	5. Robert Whitmore	1966-69	12.4
		629	6. John Shumate	1972-74	
10. Kelly Tripucka	1977-81	029	7. Bob Arnzen		11.6
EIELD COALS ATTEM)TED		8. LaPhonso Ellis	1966-69	11.5
FIELD GOALS ATTEME 1. Austin Carr		1 025		1988-92	11.1
	1968-71	1,925	9. Collis Jones	1968-71	10.4
2. Chris Thomas	2001-05	1,863	10. Ryan Humphrey	2000-02	10.0
3. Tom Hawkins	1956-59	1,636	11. Troy Murphy	1998-01	9.8
4. David Rivers	1984-88	1,593	Adrian Dantley	1973-76	9.8
5. Pat Garrity	1994-98	1,534	13. Luke Harangody	2006-09	9.6
6. Luke Harangody	2006-09	1,461	14. Armand Reo	1959-62	9.3
7. Adrian Dantley	1973-76	1,430	BLOCKED SHOTS		
8. Matt Carroll	1999-03	1,412	BLOCKED SHOTS	2001.05	201
9. Richard Rosenthal	1951-54	1,408	1. Jordan Cornette	2001-05	201
10. Bob Arnzen	1966-69	1,374	2. LaPhonso Ellis	1988-92	200
FREE TUROUS			3. Ryan Humphrey	2000-02	166
FREE THROWS MADE			4. Torin Francis	2002-06	157
1. Adrian Dantley	1973-76	615	5. Troy Murphy	1998-91	126
2. Troy Murphy	1998-01	587	6. Rob Kurz	2004-08	122
3. David Rivers	1984-88	583	7. Matt Gotsch	1993-97	97
4. Austin Carr	1968-71	526	8. Phil Hickey	1995-99	84
5. Pat Garrity	1994-98	489	9. Tracy Jackson	1977-81	75
6. Chris Thomas	2001-05	467	Luke Harangody	2006-09	75
7. Kelly Tripucka	1977-81	461			



RΙ	OCk	ED	CHU.	T A\/	ERAGE
DL	.C.C.I	LU	3110	1 AV	

1. Ryan Humphrey	2000-02	2.8
2. LaPhonso Ellis	1988-92	2.1
3. Jordan Cornette	2001-04	1.6
4. Torin Francis	2002-05	1.4
5. Troy Murphy	1998-01	1.3
6. Rob Kurz	2004-08	1.1
7. Matt Gotsch	1993-97	1.0
8. Luke Harangody	2006-08	0.8
Phil Hickey	1995-99	0.8
10. Tracy Jackson	1977-81	0.7

Double-Doubles (Career)

Player	Games	Seasons
1. LaPhonso Ellis	56	1988-92
2. Robert Whitmore	53	1966-69
3. Bob Arnzen	52	1966-69
4. Luke Harangody	50	2006-present
5. Troy Murphy	45	1998-2001
Collis Jones	45	1968-71

Double-Doubles (Season)

Player	Games	Season
1. Luke Harangody	25	2008-09
2. Robert Whitmore	24	1967-68
3. LaPhonso Ellis	23	1991-92
Collis Jones	23	1970-71
5. Ryan Humphrey	22	2001-02
6. Troy Murphy	20	1999-00
7. Luke Harangody	19	2007-08
Bob Arnzen	19	1966-67
Collis Jones	19	1969-70
10. Robert Whitmore	18	1966-67

20+	Point	Performances	(Career)
2UT	1 (7)1111	r en formant es	III aleel)

Player	Games	Seasons
1. Austin Carr	70	1968-71
2. Adrian Dantley	63	1973-76
3. Troy Murphy	53	1998-2001
4. Pat Garrity	48	1994-98
5. David Rivers	47	1984-88
Bob Arnzen	47	1966-69
7. Chris Thomas	46	2001-05
Luke Harangody	46	2006-present
9. John Shumate	40	1972-74
10. Robert Whitmore	35	1966-69

20+ Point Performances (Season)

Player	Games	Season
1. Austin Carr	29	1969-70
Austin Carr	29	1970-71
3. Adrian Dantley	25	1974-75
Adrian Dantley	25	1975-76
Luke Harangody	25	2008-09
6. Troy Murphy	24	1999-00
7. John Shumate	22	1973-74
Collis Jones	22	1970-71
9. David Rivers	18	1987-88
Pat Garrity	18	1996-97
Pat Garrity	18	1997-98
Luke Harangody	18	2007-08

30+ Point Performances (Career)

Player	Games	Seasons
1. Austin Carr	48	1968-71
2. Adrian Dantley	33	1973-76
3. Troy Murphy	17	1998-01
4. Bob Arnzen	12	1966-69
5. Luke Harangody	9	2006-present
6. Monty Williams	7	1989-90, 1992-94
Pat Garrity	7	1994-98
8. Collis Jones	6	1968-71
Bob Whitmore	6	1966-68
10. David Rivers	5	1984-88
Chris Thomas	5	2001-05
John Shumate	5	1972-74
Kyle McAlarney	5	2005-2009

30+ Point Performances (Season)

Player	Games	Seasons
1. Austin Carr	23	1969-70
Austin Carr	23	1970-71
3. Adrian Dantley	19	1974-75
4. Adrian Dantley	13	1975-76
5. Troy Murphy	8	1999-00
6. Bob Arnzen	7	1966-67
7. Troy Murphy	6	2000-01
Luke Harangody	6	2008-09
9. David Rivers	5	1987-88
Bob Whitmore	5	1967-68

Head Coach Mike Brey


2007 & 2008 BIG EAST Coach of the Year Third Longest Tenured Coach in BIG EAST Record at Notre Dame: 188-101 (.651)

Overall Record: 287-153 (.652)

22-year veteran of the college ranks...
 University of Notre Dame (head coach)
 2000-10 (10th season)
 University of Delaware (head coach)
 1995-2000 (five seasons)
 Duke University (assistant coach)
 1987-95 (eight seasons)

	Overall	BIG EAST (regular season)
2000-01	20-10	11-5 (1st place-West Division)
2001-02	22-11	10-6 (2ndplace-West Division)
2002-03	24-10	10-6 (t3rdplace-West Division)
2003-04	19-13	9-7 (7th place)
2004-05	17-12	9-7 (6th place)
2005-06	16-14	6-10 (t11th place)
2006-07	24-8	11-5 (4th place)
2007-08	25-8	14-4 (t2nd place)
2008-09	21-15	8-10 (t9th place)
	188-101 (.651)	88-60 (.595)

- Has guided seven of his 14 teams to NCAA tournament play; 10 of those teams have advanced to the postseason (five NIT appearances)
- Has mentored two BIG EAST Player of the Year honorees — Troy Murphy (2001) and Luke Harangody (2008) — and nine first-team all-BIG EAST honorees
- Spent eight years as an assistant coach under Mike Krzyzewski at Duke and during that time the Blue Devils advanced to the Final Four six times and won national championships in both 1991 and '92.
- Played at DeMatha High School under legendary coach Morgan Wootten and graduated from there in 1977. Also served as an assistant coach for Wootten from 1982-87
- Received DeMatha High School's Distinguished Alumnus Award in October 2003
- Awarded an honorary monogram by the Notre Dame Monogram Club in December of 2006 and inducted in University of Delaware Athletic Hall of Fame in November of 2007
- Recipient of 2003 Coaches vs. Cancer Champion Award in recognition of his fund-raising efforts for the Coaches vs. Cancer Program and a member of the CVC National Council
- Along with wife Tish received the Distinguished Service Award and the 2007 March of Dimes Franklin D. Roosvelt Award. The couple has raised nearly \$2 million for the South Bend/Michiana area



Mike Brey vs. Ranked Opponents:

Overall: 26-58

at Notre Dame: 26-51

(2008-09: 3-9; 2007-08: 2-6; 2006-07: 4-2; 2005-06: 1-7; 2004-05: 2-5; 2003-04: 2-8; 2002-03: 5-6; 2001-02: 3-6;

2000-01: 4-3) at Delaware: 0-6

Mike Brey in Overtime Games at Notre Dame:

Overall: 4-6

at Georgetown (2/9/02)	116-111 (4 OT)
at Boston College (1/25/03)	
vs. Georgetown (2/1/03)	
at Pittsburgh (1/4/06)	97-100 (2OT)
vs. Georgetown (1/24/06)	82-85 (2OT)
at Louisville (2/4/06)	86-89
at Connecticut (2/21/06)	74-75
at Michigan (3/20/06)	84-87 (2OT)
vs. Providence (1/31/08)	
vs. Louisville (1/12/09)	73-87

Irish Record Under Brey In Games Decided By

men necesia emaci bioj in cames beciaca by	
1 point	10-8
2 noints	5-7
3 points	12-15
4 points	3-6
3 points	4-7
6 points	10-5
7 points	15-7
8 points	4-10
8 points	6-4
10 points	10-6
11-15 points	37-17
16-20 points	
21-30 points	
31-40 points	21-0
41-50 points	10-0
50+points	0-0
Total	188-100





41 • TIM ANDREE

6-8 • 214 • FORWARD • SR.





As a Senior (2009-10)

• Fourth-year walk-on

Opponent GP-GS

Connecticut 2-0

Georgetown 0-0

Providence 1-0

0-0

0-0

1-0

0-0

0-0

0-0

1-0

0-0

0-0

0-0

0-0

Cincinnati

DePaul

Louisville

Marquette

Pittsburgh

Rutgers

St. John's

Syracuse

Villanova

West Virginia 0-0

Seton Hall

- Saw action in 11 games last season
- Scored six points and grabbed 11 rebounds

FG-A

0-0

0-0

0-0

0-0

0-0

0-0

0-0

0-0

0-0

0-0

0-0

0-0

0-0

0-0

3PT-A FT-A

0-0

0-0

0-0

0-0

0-0

0-0

0-0

0-0

0-0

0/0.0

0-0

0-0 0-0

0-0

0-0 0-0

0 - 0

0-0

0-0 0-0

0-0

0-0

0-0 0-0

0-0 0-0

0-0

0-0 0-0

0-0

Min.

0

2

0

0

1

0

0

0

0

0

0

0

0 0 0 0

2009-10 Game-By-Game Statistics

FG 3FG FT O-D-R PF Pts. A TO B S Min. Opponent 10-12 6-9 2-2 5-9-16 3 30 10 14 10 22 30 North Florida

Saint Francis

Long Beach State

Liberty

Kennesaw State

Northwestern

Idaho State

UCF

IUPUI

Loyola Marymount

UCLA

Bucknell

Providence

Connecticut

USF

West Virginia

Cincinnati Syracuse

DePaul

Villanova

Rutgers

Cincinnati

USF Seton Hall

St. John's

Louisville

Pittsburgh

Georgetown

Connecticut

Marquette

Career Highs

	0
Points	2, six times
Field Goals	1, four times
FG Att	2. vs. Army, 2/21/06
FG Pct	1.000, four times
3-Pt. Field Goals	
3-Pt.FG Att	
3-Pt. FG Pct	
Free Throws	2 vs. Brown, 12/29/07
FT Att	2, twice
FT Pct1.000	vs. Brown, 12/29/07
Rebounds 3 vs. Nor	thern Illinois, 12/8/07
Assists1 vs. Nor	thern Illinois, 12/8/07
Blocks1 vs. Nor	thern Illinois, 12/8/07
Steals 1 vs. So	outh Dakota, 12/2/08
Minutes 6 vs. Nort	thern Illinois, 12/8/07

Career Statistics

					_									
Season	GP-GS	MP	FG-FGA	PCT.	3PT-A	PCT.	FT-FTA	PCT.	REB./AVG.	Α	S	В	PF-D	PTS/AVG.
2006-07	7 5-0	9	1-2	.500	0-0	.000	0-2	.000	1/0.2	0	0	0	1-0	2/0.4
2007-08	3 5-0	13	2-2	1.000	0-0	.000	2-2	1.000	4/0.8	1	0	1	2-0	5/1.2
2008-09	9 11-0	17	3-5	.600	0-0	.000	0-0	.000	3/0.3	0	1	0	3-0	6/0.5
2009-10)													
TOTAL	99-83	2780	692-1461	.474	17-48	.354	422-54	1.780	949/9.6	163	85	75	245-7	1823/18.4

Career BIG EAST Statistics

Season	GP-GS	MP	FG-FGA	PCT.	3PT-A	PCT.	FT-FTA	PCT.	REB./AVG.	Α	S	В	PF-D	PTS/AVG.
2006-07	0-0	0	0-0	.000	0-0	.000	0-0	.000	0/0.0	0	0	0	0-0	0/0.0
2007-08	1-0	1	0-0	.000	0-0	.000	0-0	.000	0/0.0	0	0	0	0-0	0/0.0
2008-09	5-0	4	0-0	.000	0-0	.000	0-0	.000	0/0.0	0	0	0	0-0	0/0.0
2009-10														

TOTAL 52-49 1566 393/837 .470 11-29 .379 239-309.773 540/10.4 89 39 44 143-4 1036/19.9



23 • BEN HANSBROUGH

6-3 • 206 • Guard • Sr.
Poplar Bluff, Mo. (Poplar Bluff)



As a Senior (2009-10)

• Sat out last season due to NCAA Transfer Rules

2009-10 Game-By-Game Statistics

Opponent North Florida FG 3FG FT O-D-R PF Pts. A TO B S Min. 10-12 6-9 2-2 5-9-16 3 30 10 14 10 22 30

Saint Francis

Long Beach State

Liberty

Kennesaw State

Northwestern

Idaho State

UCF

IUPUI

Loyola Marymount

UCLA

Bucknell

Providence

Connecticut

LISE

West Virginia

Cincinnati

Syracuse

DePaul

Villanova

Rutgers

Cincinnati

USF

Seton Hall St. John's

Louisville

Pittsburgh

Georgetown

Connecticut

Marquette

Career Stats vs. The BIG EAST

Opponent GP-GS Min. FG-A 3PT-A FT-A Reb. A PF B S Pts.

Career Highs

Points
Field Goals
FG Att.
FG Pct.
3-Pt. Field Goals
3-Pt.FG Att.
3-Pt. FG Pct.
Free Throws
FT Att.
FT Pct.
Reb.
Assists
Blocks

Steals Minutes

Career Statistics

Season GP-GS MP FG-FGA PCT. 3PT-A PCT. FT-FTA PCT. REB./AVG. A S B PF-D PTS/AVG. 2008-09 Did Not Play (NCAA Transfer Rules)

2009-10

TOTAL

Career BIG EAST Statistics

Season GP-GS MP FG-FGA PCT. 3PT-A PCT. FT-FTA PCT. REB./AVG. A S B PF-D PTS/AVG. 2008-09 Did Not Play (NCAA Transfer Rules)

2009-10

TOTAL



44 • LUKE HARANGODY

6-8 • 246 • FORWARD • SR. SCHERERVILLE, IND. (ANDREAN)



As a Senior (2009-10)

- AP Preseason All-American
- Named to Naismith Trophy Preseason Watch List
- Candidate for Lowe's Senior CLASS Award
- 2009-10 Team Captain
- Currently ranks eighth all-time in program history with 1,823 points
- Ranks fifth in Notre Dame history with 949 rebounds
- Averaged 23.3 points and 11.8 rebounds a year ago
- Two-time Second Team All-American

Opponent FG 3FG FT O-D-R PF Pts. A TO B S Min. North Florida 10-12 6-9 2-2 5-9-16 3 30 10 14 10 22 30

Saint Francis

Long Beach State

Liberty

Kennesaw State

Northwestern

Idaho State

UCF

IUPUI

Loyola Marymount

UCLA

Bucknell

Providence

Connecticut

USF

West Virginia Cincinnati

Syracuse

Syracuse

DePaul

Villanova

Rutgers

Cincinnati

USF

Seton Hall

St. John's Louisville

Pittsburgh

Georgetown

Connecticut

Marquette

	Career Stats vs. The BIG EAST													
Opponent	GP-GS	Min.	FG-A	3PT-A	FT-A	Reb.	Α	PF	В	S	Pts.			
Cincinnati	3-3	96	21-43	1-1	21-27	29/9.7	10	9	1	2	64/21.3			
Connecticut	4-4	135	35-88	2-6	12-15	46/11.5	5	13	4	0	84/21.0			
DePaul	5-5	134	38-80	0-1	21-27	55/11.0	10	7	3	4	97/19.4			
Georgetown	4-3	96	18-44	0-0	24-27	24/6.0	6	18	1	4	60/15.0			
Louisville	4-3	133	50-88	3-5	12-17	48/12.0	8	13	5	4	115/28.8			
Marquette	5-5	159	38-83	1-3	34-42	60/12.0	7	17	6	3	111/22.2			
Pittsburgh	2-2	70	19-44	0-2	12-14	23/11.5	5	3	2	3	50/25.0			
Providence	3-3	70	19-36	0-0	17-20	24/8.0	4	12	1	2	55/18.3			
Rutgers	4-4	116	19-71	0-0	9-14	41/10.3	5	13	3	5	47/11.8			
St. John's	4-4	110	34-60	2-4	10-16	35/8.8	5	12	2	4	80/20.0			
Seton Hall	3-3	94	23-49	0-0	18-24	34/8.5	7	4	3	4	64/16.0			
USF	4-4	112	20-41	1-1	13-15	42/10.5	6	12	4	0	54/13.5			
Syracuse	4-4	133	30-74	1-3	19-23	54/13.5	6	11	3	1	80/20.0			
Villanova	4-4	122	22-44	0-0	16-24	28/7.0	4	10	4	2	60/15.0			
West Virgini	a 4-3	126	36-65	1-5	20-27	42/10.5	5	3	3	2	93/23.3			

Career Statistics

TOTAL					4- 4-	~					~	~	
2009-10)												
2008-09	34-34	1164	300-653	.459	14-38	.368	178-229	.777	401/11.8	70	31 31	77-2	792/23.3
2007-08	33-33	958	259-518	.500	3-9	.333	39-52	.750	351/10.6	55	26 29	85-2	672/20.4
2006-07	32-16	658	133-290	.459	0-1	.000	93-114	.816	197/6.2	38	28 15	83-3	359/11.2
Season	GP-GS	MP	FG-FGA	PCT.	3PI-A	PCT.	FI-FIA	PCT.	REB./AVG.	Α	SB	PF-D	PTS/AVG.

TOTAL 99-83 2780 692-1461 .474 17-48 .354 422-541 .780 949/9.6 163 85 75 245-7 1823/18.4

Career BIG EAST Statistics

Season GP-	GS MP	FG-FGA	PCT.	3PT-A	PCT.	FT-FTA	PCT.	REB./AVG.	Α	S B	PF-D	PTS/AVG.
2006-07 16-1	3 354	62-149	.416	0-0	.000	39-52	.750	106/6.6	13	13 7	45-1	163/10.2
2007-08 18-1	8 556	155-311	.498	3-8	.375	106-138	3.768	203/11.3	31	14 20	45-1	419/23.3
2008-09 18-1	8 656	176-377	.467	8-21	.381	94-119	.790	231/12.8	45	12 17	7 53-2	454/25.2
2009-10												

TOTAL 52-49 1566 393/837 .470 11-29 .379 239-309.773 540/10.4 89 39 44 143-4 1036/19.9

Career Highs

Points 40 vs. Louisville, 2/28/08
Field Goals 16 vs. Louisville, 2/28/08
FG Att28, three times
FG Pct778 vs. The Citadel, 11/19/06
3-Pt. Field Goals 3 vs. Louisville, 2/28/08
3-Pt.FG Att
3-Pt. FG Pct 1.000, three times
Free Throws14 vs. Seton Hall, 1/10/09
FT Att16 vs. Seton Hall, 1/10/09
FT Pct1.000, 26 times
Reb22 vs. Washington St., 3/22/08
Assists 6 vs. Syracuse, 1/17/08
Blocks 5 vs. Boston Univ., 12/13/08
Steals5 vs. Indiana, 11/24/08
Minutes45 vs. Louisville , 1/12/09



3 • Tory Jackson

5-11 • 195 • GUARD • SR.

SAGINAW, MICH. (BUENA VISTA)



As a Senior (2009-10)

- 2009-10 Team Captain
- Averaged 10.6 points and 4.92 assists per game last season

2009-10 Game-By-Game Statistics

FG 3FG FT O-D-R PF Pts. A TO B S Min. Opponent North Florida 10-12 6-9 2-2 5-9-16 3 30 10 14 10 22 30 Saint Francis

Long Beach State

Liberty

Kennesaw State

Northwestern Idaho State

UCF

IUPUI

Loyola Marymount

UĆLA

Bucknell

Providence

Connecticut

West Virginia Cincinnati

Syracuse

DePaul Villanova

Rutgers

Cincinnati

USF

Seton Hall

St. John's Louisville

Pittsburgh

Georgetown

Connecticut

Marquette

Career Stats vs. The BIG EAST													
Opponent	GP-GS	Min.	FG-A	3PT-A	FT-A	Reb.	A PF	В	S	Pts.			
Cincinnati	3-3	100	8-24	2-6	7-7	3/3.0	20 10	0	1	25/8.3			
Connecticut	4-4	142	17-38	6-11	5-6	26/6.5	24 11	1	6	45/11.3			
DePaul	5-5	182	23-47	1-4	7-12	29/5.8	27 9	0	8	54/10.8			
Georgetowr	1 4-4	143	15-37	2-8	8-11	24/6.0	18 11	1	3	40/10.0			
Louisville	4-4	146	15-40	2-8	8-13	19/4.8	19 10	1	9	40/10.0			
Marquette	5-5	176	21-58	7-18	12-22	28/5.6	34 17	2	10	61/12.2			
Pittsburgh	2-2	68	6-14	1-4	3-4	17/8.5	11 4	1	3	16/8.0			
Providence	3-3	82	9-20	1-5	7-10	8/2.7	12 9	1	6	26/8.7			
Rutgers	4-4	146	19-36	4-8	12-15	23/5.8	27 12	0	5	53/13.3			
St. John's	4-4	140	14-32	2-6	3-6	16/4.0	23 10	1	6	33/8.3			
Seton Hall	3-3	110	11-37	0-1	9-10	18/4.5	21 7	0	5	31/7.8			
South Florid	la 4-4	145	12-35	2-6	4-12	17/4.3	26 13	1	5	30/7.5			
Syracuse	4-4	140	11-29	3-11	19-26	15/3.8	23 11	0	10	44/11.0			
Villanova	4-4	135	6-25	1-9	13-17	12/3.0	25 15	0	6	26/6.5			
West Virgini	a 4-4	120/	9-26	4-11	2-9	8/2.0	10 12	0	6	24/6.0			

Career Highs

3-Pt.FG Att. 6 vs. Marquette, 3/13/08 3-Pt. FG Pct...... 1.000, seven times Free Throws 11 vs. Syracuse, 1/30/07

FT Att. 14 vs. Syracuse, 1/30/07 FT Pct......1.000, 15 times Reb......13 vs. Pittsburgh, 2/2/08 Assists......11, twice Blocks1, eight times

Minutes43 vs. Louisville, 1/12/09

Career Statistics

- Carcer riigiis	Season	GP-GS	MP	FG-FGA	PCT.	3PT-A	PCT.	FT-FTA	PCT.	REB./AVG.	A S	B PF-D	PTS/AVG.
Points	2006 07	22.20	0.01	04.202	110	12 54	2.41	(0.100	(20	105/2 2	120 50	1 00 1	240/7.0
Field Goals 10 vs. Indiana, 11/24/08	2007-08	33-33	1083	97-251	.386	19-63	.302	52-100	.520	168/5.1	193 58	8 79-2	365/8.0
Field Goals 10 vs. Indiana, 11/24/08 FG Att	2008-09	36-34	1220	142-340	.418	29-81	.358	67-105	.638	158/4.4	177 43	5 100-1	380/10.6
2. Pt. Field Coals 2. six times	2009-10												
3-Pt. Field Goals	TOTAL	101-87	3194	323-793	.407	61-198	.308	187-313	.597	431/4.3	509 160	14 259-4	894/8.9

Career BIG EAST Statistics

	Season	GP-GS	MP	FG-FGA	PCT.	3PT-A	PCT.	FT-FTA	PCT.	REB./AVG.	Α	S	В	PF-D	PTS/AVG.
	2006-07	16-16	560	50-121	.413	7-31	.226	43-61	.705	62/3.9	96	28	1	44-1	150/9.4
	2007-08	3 18-18	616	60-143	.420	12-30	.400	32-59	.542	99/5.5	107	35	4	47-1	164/9.1
1	2008-09	18-17	616	65-172	.378	14-41	.241	34-47	.723	83/4.6	88	14	4	55-0	178/8.9
1	2009-10)													
	TOTAL	52-51	1792	175-436	.401	33-102	.324	109-167	.653	244/4.7	291	77	9	146-2	492/9.5



20 • JONATHAN PEOPLES

6-3 • 207 • GUARD • SR. BELLWOOD, ILL. (ST. JOSEPH)



As a Senior (2009-10)

- 2009-10 Team Captain
- Averaged 3.2 points and 2.3 rebounds per game a year ago

2009-10 Game-By-Game Statistics

FG 3FG FT O-D-R PF Pts. A TO B S Min. Opponent North Florida 10-12 6-9 2-2 5-9-16 3 30 10 14 10 22 30

Saint Francis

Long Beach State

Liberty

Kennesaw State

Northwestern Idaho State

UCF

IUPUI

Loyola Marymount

UČLA

Bucknell

Providence

Connecticut

West Virginia Cincinnati

Syracuse

DePaul

Villanova

Rutgers

Cincinnati

USF

Seton Hall

St. John's Louisville

Pittsburgh

Georgetown

Connecticut

Marquette

			Career	Stats vs	The F	BIG EAST					
Opponent	GP-GS	Min.	FG-A	3PT-A	FT-A	Reb.	Α	PF	В	S	Pts.
Cincinnati	2-1	29	4-6	1-1	3-4	4/2.0	1	1	0	2	12/6.0
Connecticut	4-0	44	4-10	1-3	2-2	6/1.5	1	3	0	2	11/3.7
DePaul	5-0	34	3-8	0-3	1-1	8/1.6	6	2	0	1	7/1.4
Georgetown	3-0	30	7-11	3-4	0-0	5/1.3	0	0	0	0	17/8.5
Louisville	4-0	35	0-3	0-1	2-4	5/1.3	5	1	0	1	2/0.5
Marquette	5-1	57	4-10	3-4	8-8	11/2.2	4	2	1	0	19/3.8
Pittsburgh	2-1	18	2-3	2-3	0-0	1/0.5	2	1	0	0	6/3.0
Providence	3-0	38	5-8	2-3	2-3	4/1.3	9	3	0	1	14/4.7
Rutgers	4-0	43	2-7	0-2	0-0	8/2.0	3	2	0	0	4/1.0
St. John's	4-0	33	3-7	1-4	0-0	2/0.5	4	3	0	2	7/1.8
Seton Hall	3-0	32	4-6	2-3	3-4	4/1.3	4	2	0	0	13/3.6
South Florida	4-0	31	1-4	0-1	0-0	5/1.3	3	2	1	0	2/0.5
Syracuse	3-0	26	5-7	2-2	0-1	5/1.7	3	1	0	0	13/4.0
Villanova	4-0	51	2-12	0-8	2-4	8/2.0	2	3	0	3	6/1.5
West Virginia	4-0	45	4-8	1-2	1-2	7/1.8	3	4	1	1	10/2.5

2007-08 18-0

2008-09 18-2

TOTAL 52-2

2009-10

175

234

18-33

23-53

519 50-105

.545

.434 8-21

5-11

Career Statistics

Career Highs	Season	GP-GS	MP	FG-FGA	PCT.	3PT-A	PCT.	FT-FTA	PCT.	REB./AVG.	Α	S	B PF-D	PTS/AVG.
Points14 vs. Providence, 2/21/09	2006-07		166	16-34		8-17		8-10		20/0.8	19	Ω	1 10-0	48/1.8
Field Goals5, twice												0		
,	2007-08	33-0	381	34-77	.442	13-36	.361	27-32	.844	52/1.6	37	7	1 24-0	108/3.3
FG Att	2008-09	36-2	508	45-119	378	17-50	340	9-16	563	82/2.3	44	15	5 28-0	116/3.2
FG Pct1.000, 16 times	2009-10		500	.55	.570	., 50	.5 .0	3.0	.5 05	02/210			200	
3-Pt. Field Goals														
•	TOTAL	95-2	1055	95-230	413	38-103	369	44-58	759	154/1.6	100	30	7 62-0	272/2.9
3-Pt.FG Att	IOIAL	JJ- <u>L</u>	1033	33-230	.413	30-103	.505	44-50	., 33	134/1.0	100	30	02-0	27 27 2.3
3-Pt.FG Att	IOIAL	33-2	1033	JJ-230	.413	30-103	.505	44-30	.7 3 3	134/1.0	100	30	02-0	27 27 2.3
,	IOIAL	33- <u>2</u>	1033	33-230				EAST S			100	30	02-0	27272.5
3-Pt. FG Pct	Season	GP-GS		FG-FGA		Career	BIG	EAST S	tatisti					PTS/AVG.
3-Pt. FG Pct		GP-GS			PCT.	Career	BIG PCT.	EAST S	tatisti	CS				

.455

.381

.476 18-42 .429 24-31

13-15

8-12

.867

.667

31/1.7

37/2.1

.774 81/1.6

15 3 1

20 4 0

50 13 2 32-0

11-0

13--0

54/3.0

62/3.4

142/2.7

	,
3-Pt. FG Pct	1.000, 15 times
Free Throws	4 vs. Marquette, 2/9/08
FT Att	4, five times
FT Pct	1.000, 10 times
Reb	6 vs. Furman, 11/30/08
Assists	9 vs. Providence, 2/21/09
Blocks	1, four times
Steals	3, twice
Minutes	28 vs. Providence, 2/21/09

Career Highs



21 • TIM ABROMAITIS

6-8 • 235 • FORWARD • JR. Unionville, Conn. (Farmington)



As a Junior (2009-10)

- Did not play last season
- Scored 20 points and notched 12 rebounds in 12 career games with the Irish

2009-10 Game-By-Game Statistics

FG 3FG FT O-D-R PF Pts. A TO B S Min. Opponent North Florida 10-12 6-9 2-2 5-9-16 3 30 10 14 10 22 30

Saint Francis

Long Beach State

Liberty

Kennesaw State

Northwestern

Idaho State

UCF

IUPUI

Loyola Marymount

UČLA

Bucknell

Providence

Connecticut

West Virginia Cincinnati

Syracuse

DePaul

Villanova Rutgers

Cincinnati

USF

Seton Hall

St. John's Louisville

Pittsburgh

Georgetown

Connecticut

Marquette

Career Stats vs. The BIG EAST													
Opponent	GP-GS	Min.	FG-A	3PT-A	FT-A	Reb.	Α	PF	В	S	Pts.		
Cincinnati	0-0	0	0-0	0-0	0-0	0/0.0	0	0	0	0	0/0.0		
Connecticut	0-0	0	0-0	0-0	0-0	0/0.0	0	0	0	0	0/0.0		
DePaul	0-0	0	0-0	0-0	0-0	0/0.0	0	0	0	0	0/0.0		
Georgetown	1-0	0	0-0	0-0	2-2	0/0.0	0	0	0	0	2/2.0		
Louisville	0-0	0	0-0	0-0	0-0	0/0.0	0	0	0	0	0/0.0		
Marquette	1-0	3	1-2	0-1	0-0	0/0.0	1	0	0	0	2/2.0		
Pittsburgh	0-0	0	0-0	0-0	0-0	0/0.0	0	0	0	0	0/0.0		
Providence	0-0	0	0-0	0-0	0-0	0/0.0	0	0	0	0	0/0.0		
Rutgers	0-0	0	0-0	0-0	0-0	0/0.0	0	0	0	0	0/0.0		
St. John's	0-0	0	0-0	0-0	0-0	0/0.0	0	0	0	0	0/0.0		
Seton Hall	1-0	1	0-0	0-0	0-0	0/0.0	0	1	0	0	0/0.0		
South Florida	0-0	0	0-0	0-0	0-0	0/0.0	0	0	0	0	0/0.0		
Syracuse	0-0	0	0-0	0-0	0-0	0/0.0	0	0	0	0	0/0.0		
Villanova	0-0	0	0-0	0-0	0-0	0/0.0	0	0	0	0	0/0.0		
West Virginia	0-0	0	0-0	0-0	0-0	0/0.0	0	0	0	0	0/0.0		

Career Highs

Career Statistics

C	Career statistics												
Career Highs	Season GP-GS	MP	FG-FGA	PCT.	3PT-A	PCT.	FT-FTA	PCT. REB./	AVG. A	S	ΒF	PF-D	PTS/AVG.
Points	2007-08 12-0	40	6-21	.286		.125		1.000 12/1.		1	1 5	5-0	20/1.7
Field Goals 2 vs. No. Illinois, 12/8/07	といいの・いう い・い	0	0-0	.000	0-0	.000	0-0	.000 0/0.0	0	0	0 0)-()	0/0.0
FG Att 6 vs. No. Illinois, 12/8/07	2009-10												
FG Pct 1.000 vs. Long Island, 11/12/07	TOTAL 12-0	40	6-21	.286	1_8	.125	7-7	1.000 12/1.) 3	1	1 5	5-0	20/1 7
3-Pt. Field Goals1 vs. No. Illinois, 12/8/07	101/12 12 0	10	0 2 1	.200	1 0	.123	, ,	1.000 12/1.	, ,			, 0	20/1./
3-Pt.FG Att													
3-Pt. FG Pct500 vs. No. Illinois, 12/8/07													

Free Throws2, three times								tatistics					
FT Att	Season GP-GS	MP	FG-FGA	PCT.	3PT-A	PCT.	FT-FTA	PCT. REB./AVG	. A	S	В	PF-D	PTS/AVG.
FT Pct1.000, four times	2007-08 3-0	5/1.7	1-2	.500	0-1	.000	2-2	1.000 0/0.0	1	0	0	0-0	4/1.3
Reb3, twice	2008-09 0-0	0	0-0	.000	0-0	.000	0-0	.000 0/0.0	0	0	0	0-0	0/0.0
Assists	2009-10												
Blocks 1 vs. Colgate, 11/26/07	TOTAL 3-0	5/1.7	1-2	.500	0-1	.000	2-2	1.000 0/0.0	1	0	0	0-0	4/1.3
Steals 1 vs. Colgate, 11/26/07													



5 • Том Корко

6-2 • 183 • Guard • Jr. CHICAGO, ILL. (ST. LAURENCE)



As a Junior (2009-10)

- Third-year walk-on
- Played in six games before suffering a season-ending injury (broken hand)

2009-10 Game-By-Game Statistics

FG 3FG FT O-D-R PF Pts. A TO B S Min. Opponent North Florida 10-12 6-9 2-2 5-9-16 3 30 10 14 10 22 30

Saint Francis

Long Beach State

Liberty

Kennesaw State

Northwestern Idaho State

UCF

IUPUI

Loyola Marymount

UCLA

Bucknell

Providence

Connecticut

West Virginia Cincinnati

Syracuse

DePaul

Villanova

Rutgers

Cincinnati

USF

Seton Hall

St. John's Louisville

Pittsburgh

Georgetown

Connecticut

Marquette

	Opponent	GP-GS	Min.	FG-A	3PT-A	FT-A	Reb.	Α	PF	В	S	Pts.
	Cincinnati	0-0	0	0-0	0-0	0-0	0/0.0	0	0	0	0	0/0.0
	Connecticut	0-0	0	0-0	0-0	0-0	0/0.0	0	0	0	0	0/0.0
	DePaul	0-0	0	0-0	0-0	0-0	0/0.0	0	0	0	0	0/0.0
	Georgetown	0-0	0	0-0	0-0	0-0	0/0.0	0	0	0	0	0/0.0
	Louisville	0-0	0	0-0	0-0	0-0	0/0.0	0	0	0	0	0/0.0
	Marquette	0-0	0	0-0	0-0	0-0	0/0.0	0	0	0	0	0/0.0
	Pittsburgh	0-0	0	0-0	0-0	0-0	0/0.0	0	0	0	0	0/0.0
	Providence	0-0	0	0-0	0-0	0-0	0/0.0	0	0	0	0	0/0.0
	Rutgers	0-0	0	0-0	0-0	0-0	0/0.0	0	0	0	0	0/0.0
	St. John's	0-0	0	0-0	0-0	0-0	0/0.0	0	0	0	0	0/0.0
	Seton Hall	0-0	0	0-0	0-0	0-0	0/0.0	0	0	0	0	0/0.0
	South Florida	0-0	0	0-0	0-0	0-0	0/0.0	0	0	0	0	0/0.0
	Syracuse	0-0	0	0-0	0-0	0-0	0/0.0	0	0	0	0	0/0.0
	Villanova	0-0	0	0-0	0-0	0-0	0/0.0	0	0	0	0	0/0.0
	West Virginia	0-0	0	0-0	0-0	0-0	0/0.0	0	0	0	0	0/0.0
- 1												

Career Stats vs. The BIG EAST

Career Statistics

Points 5 vs. No. Illinois, 12/8/0/	Season GP-GS	MP	FG-FGA	PC I.	3P I-A	PC I.	FI-FIA	PC I.	KER'/WAR	. A	5	В	PF-D	PTS/AVG.
Field Goals2 vs. No. Illinois, 12/8/07	2007-08 5-0	11	2-4	.500	1-3	.333	0-1	.000	2/0.4	0	0	0	1-0	5/1.0
FG Att3 vs. South Dakota, 12/2/08									0/0.0					7/1.2
FG Pct 1.000 vs. No. Illinois, 12/8/07	2009-10													
3-Pt. Field Goals1 vs. No. Illinois, 12/8/07	TOTAL 11-0	23	5-11	.455	1-6	.167	1-3	.333	2/0.2	3	2	0	1-0	12/1.1

3-Pt. FG Pct
1.000 vs. No. Illinois, 12/8/07
Free Throws 1 vs. Savannah St., 12/22/08
FT Att2 vs. Savannah St., 12/22/08
FT Pct500 vs. Savannah St., 12/22/08
Reb2 vs. Monmouth, 11/16/07
Assists
Blocks -

Steals...... 1 vs. USC Upstate, 11/16/08 Minutes5 vs. No. Illinois, 12/8/07

Career Highs

Points

	Career BIG EAST Statistics														
Season	GP-GS	MP	FG-FGA	PCT.	3PT-A	PCT.	FT-FTA	PCT.	REB./AVG.	Α	S	В	PF-D	PTS/AVG	
2007-08	1-0	1	0-0	.000	0-0	.000	0-0	.000	0/0.0	0	0	0	0-0	0/0.0	
2008-09	0-0	0	0-0	.000	0-0	.000	0-0	.000	0/0.0	0	0	0	0-0	0/0.0	
2009-10															
TOTAL	1-0	1	0-0	.000	0-0	.000	0-0	.000	0/0.0	0	0	0	0-0	0/0.0	



TYRONE NASH

6-8 • 232 • FORWARD • JR. QUEENS, N.Y. (LAWRENCE WOODMERE/ Northfield Mt. Hermon)



As a Junior (2009-10)

Steals......3 vs. South Dakota, 12/2/08

- Played in 34 games last season
- Averaged 3.0 points and 3.6 rebounds per contest
- Earned first career start against Villanova

2009-10 Game-By-Game Statistics

3FG FT O-D-R PF Pts. A TO B S Min. Opponent

North Florida Saint Francis Long Beach State Liberty Kennesaw State Northwestern Idaho State

UCF IUPUI Loyola Marymount

UČLA

Bucknell Providence

Connecticut

West Virginia Cincinnati

Syracuse DePaul

Villanova

Rutgers

Cincinnati

USF

Seton Hall

St. John's

Louisville

Pittsburgh

Georgetown

Connecticut

Marquette

	Career Stats vs. The BIG EAST														
Opponent	GP-GS	Min.	FG-A	3PT-A	FT-A	Reb.	Α	PF	В	S	Pts.				
Cincinnati	0-0	0	0-0	0-0	0-0	0/0	0	0	0	0	0/0				
Connecticut	2-0	22	6-9	0-0	0-4	11/5.5	1	2	0	1	12/6.0				
DePaul	1-0	0	0-0	0-0	0-0	0/0	0	0	0	0	0/0				
Georgetown	2-0	0	0-0	0-0	0-0	0/0	0	0	0	0	0/0				
Louisville	1-0	14	0-1	0-0	0-2	6/6.0	1	1	0	0	0/0				
Marquette	2-0	11	1-1	0-0	0-0	2/1.0	0	2	0	0	2/1.0				
Pittsburgh	1-0	12	0-1	0-0	0-0	1/1.0	0	3	1	1	0/0.0				
Providence	1-0	12	4-6	0-0	0-0	2/2.0	0	5	0	0	8/8.0				
Rutgers	1-0	8	3-3	0-0	1-4	2/0	0	1	0	0	7/7.0				
St. John's	2-0	27	0-2	0-0	0-0	5/2.5	3	1	1	2	0/0.0				
Seton Hall	1-0	4	0-1	0-1	2-4	2/2.0	0	0	0	0	2/2.0				
South Florida	a 2-0	11	3-3	0-0	2-2	3/1.5	0	3	0	1	8/4.0				
Syracuse	2-0	2	0-0	0-0	0-0	0/0.0	0	0	0	0	0/0.0				
Villanova	1-1	25	1-3	0-0	2-6	11/11.0	1	4	0	1	4/4.0				
West Virginia	a 2-0	29	0-3	0-0	1-2	11/5.5	9	3	0	0	1/0.5				

Career Statistics

C 11:-	Career Statistics													
Career Highs	Season GP-GS	MP	FG-FGA	PCT.	3PT-A	PCT.	FT-FTA	PCT.	REB./AVG	i. A	S	В	PF-D	PTS/AVG.
Points 10 vs. Delaware St., 12/20/08	2007-08 15-0	59	6-13	.462	0-1	.000	3-11	.273	20/1.3	5	2	1	6-0	15/1.0
Field Goals4, twice	2008-09 34-1	384	37-73	.507	0-0	.000	27-50	.540	121/3.6	23	15	6	52-2	101/3.0
FG Att7 vs. South Dakota, 12.2/08	2000 10													
FG Pct	TOTAL 49-1	443	43-86	.500	0-1	000	30-61	492	141/2.9	28	17	7	58-2	116/2.4
3-Pt. Field Goals	101/12 43-1	113	43-00	.500	0-1	.000	30-01	.472	141/2.3	20	• /	,	30-2	110/2.4
3-Pt.FG Att1 vs. Seton Hall, 2/6/08														
3-Pt. FG Pct														
Free Throws 6 vs. Delaware St., 12/20/08					Career	BIG	EAST S	tatisti	CS					

Free Throws6 vs. Delaware St., 12/20/08					Career	BIG	east s	tatisti	CS				
FT Att 8 vs. Delaware, St., 12/20/08	Season GP-GS	MP	FG-FGA	PCT.	3PT-A	PCT.	FT-FTA	PCT.	REB./AVG.	Α	S	B PF-D	PTS/AVG.
FT Pct 1.000, twice	2007-08 6-0	9	1-2	.500	0-1	.000	2-4	.500	2/0.4	0	0	0 0-0	4/0.7
Reb11 vs. Villanova, 3/2/09	2008-09 16-1	148	17-30	.567	0-0	.000	5-18	.278	47/2.9	7	6	2 25-1	39/2.4
Assists	2009-10												
Blocks	TOTAL 22-1	157	18-32	.563	0-1	.000	7-22	.318	29/2.2	7	6	2 25-1	43/2.0



34 • CARLETON SCOTT

6-7 • 217 • FORWARD • JR. SAN ANTONIO, TEXAS (JAMES MADISON)



As a Junior (2009-10)

- Saw action in 20 games for the Irish a year ago
- Averaged 2.5 points and 1.2 rebounds last season

2009-10 Game-By-Game Statistics

3FG FT O-D-R PF Pts. A TO B S Opponent

North Florida Saint Francis

Long Beach State

Liberty

Kennesaw State

Northwestern Idaho State

UCF

IUPUI

Loyola Marymount

UČLA

Bucknell

Providence

Connecticut

West Virginia

Cincinnati Syracuse

DePaul

Villanova

Rutgers

Cincinnati

USF Seton Hall

St. John's

Louisville

Pittsburgh

Georgetown Connecticut

Marquette

		(Career S	Stats vs.	The I	BIG EAST					
Opponent (GP-GS	Min.	FG-A	3PT-A	FT-A	Reb.	Α	PF	В	S	Pts.
Cincinnati	0-1	6	2-3	0-0	0-0	2/2.0	0	3	0	0	4/4.0
Connecticut	2-0	2	0-1	0-1	0-0	1/1.0	0	0	0	0	0/0.0
DePaul	0-0	0	0-0	0-0	0-0	0/0	0	0	0	0	0/0
Georgetown	0-0	0	0-0	0-0	0-0	0/0	0	0	0	0	0/0
Louisville	2-0	3	0-0	0-0	0-0	1/0.5	0	0	1	0	0/0.0
Marquette	0-0	0	0-0	0-0	0-0	0/0	0	0	0	0	0/0
Pittsburgh	0-0	0	0-0	0-0	0-0	0/0	0	0	0	0	0/0
Providence	1-0	0	0-0	0-0	0-0	1/1.0	0	0	0	0	0/0.0
Rutgers	0-0	0	0-0	0-0	0-0	0/0	0	0	0	0	0/0
St. John's	1-0	1	1-1	0-0	0-0	0/0	0	0	0	0	2/2.0
Seton Hall	0-0	0	0-0	0-0	0-0	0/0	0	0	0	0	0/0
South Florida	0-0	0	0-0	0-0	0-0	0/0	0	0	0	0	0/0
Syracuse	1-0	1	0-0	0-0	0-0	0/0	0	0	0	0	0/0
Villanova	1-0	2	0-0	0-0	0-0	0/0	0	0	0	0	0/0
West Virginia	1-0	1	1-1	1-1	0-0	0/0	0	0	0	0	3/3.0

Career Statistics

Season	GP-GS	MP	FG-FGA	PCT.	3PT-A	PCT.	FT-FTA	PCT.	REB./AVG.	Α	S	В	PF-D	PTS/AVG.
2007-08	0-0	0	0-0	.000	0-0	.000	0-0	.000	0/0.0	0	0	0	0-0	0/0.0
2008-09	20-0	90	20-31	.645	3-7	.429	7-9	.778	23/1.2	7	5	3	10-0	50/2.5
2009-10	1													
TOTAL	20-0	90	20-31	.645	3-7	.429	7-9	.778	23/1.2	7	5	3	10-0	50/2.5

3-Pt. Field Goals......1, twice 3-Pt.FG Att. 3 vs. Furman, 11/30/08 3-Pt. FG Pct......1.000, twice FT Att. 3 vs. South Dakota, 12/2/08 FT Pct...... 1.000, three times

Career Highs Points7, twice Field Goals......3, twice FG Att.....7 vs. UCLA, 2/7/09 FG Pct......1.000, 5 times

Reb	4, twice
Assists	2, twice
Blocks2	vs. South Dakota, 12/2/08
Steals	1, three times
Minutes	18 vs. Furman, 11/30/08

Career BIG EAST Statistics

Season	GP-GS	MP	FG-FGA	PCT.	3PT-A	PCT.	FT-FTA	PCT.	REB./AVG.	Α	S	В	PF-D	PTS/AVG.
2007-08	0-0	0	0-0	.000	0-0	.000	0-0	.000	0/0.0	0	0	0	0-0	0/0.0
2008-09	11-0	16	4-6	.667	1-2	.500	0-0	.000	5/0.5	0	0	1	3-0	9/0.8
2009-10)													
TOTAL	11-0	16	4-6	.667	1-2	.500	0-0	.000	5/0.5	0	0	1	3-0	9/0.8



33 • MIKE BROGHAMMER

6-9 • 243 • FORWARD • FR. ORONO, MINN. (HOPKINS)



As a Freshman (2009-10)

- Averaged 15.1 points, 8.7 rebounds and 3.3 blocks per game as a senior at Hopkins a year ago
- Earned MVP honors while playing on the Howard Pulley European Basketball Tour

2009-10 Game-By-Game Statistics

3FG FT O-D-R PF Pts. A TO B S Opponent

North Florida

Saint Francis

Long Beach State

Liberty

Kennesaw State

Northwestern

Idaho State

UCF

IUPUI

Loyola Marymount

UCLA

Bucknell

Providence

Connecticut

West Virginia

Cincinnati Syracuse

DePaul

Villanova Rutgers

Cincinnati

USF

Seton Hall

St. John's Louisville

Pittsburgh

Georgetown


Connecticut

Marquette

Career Stats vs. The BIG EAST Opponent GP-GS Min. FG-A 3PT-A FT-A Reb. A PF B S Pts.

Assists.....-Blocks-Minutes - **Career Statistics**

Career Highs Season GP-GS MP FG-FGA PCT. 3PT-A PCT. FT-FTA PCT. REB./AVG. A S B PF-D PTS/AVG. Points 2009-10 Field Goals..... TOTAL FG Att.... 3-Pt. Field Goals....-3-Pt.FG Att.-Career BIG EAST Statistics 3-Pt. FG Pct.....-Season GP-GS MP FG-FGA PCT. 3PT-A PCT. FT-FTA PCT. REB./AVG. A S B PF-D PTS/AVG. Free Throws -2009-10 **TOTAL** FT Pct.



32 • JOEY BROOKS

6-5 • 215 • GUARD • FR. HOUSTON, TEXAS (STRAKE JESUIT)



PTS/AVG.

As a Freshman (2009-10)

- Averaged 22.3 points, 7.3 rebounds, 2.0 steals and 1.6 assists as a senior at Strake Jesuit
- Selected to play in the Capital Classic High School All-Star Game in Washington, D.C.

2009-10 Game-By-Game Statistics

3FG FT O-D-R PF Pts. A TO B S Min. Opponent

North Florida Saint Francis

Long Beach State

Liberty

Kennesaw State

Northwestern Idaho State

UCF

IUPUI

Loyola Marymount

UČLA

Bucknell

Providence

Connecticut

West Virginia Cincinnati

Syracuse

DePaul

Villanova

Rutgers

Cincinnati

USF Seton Hall

St. John's

Louisville

Pittsburgh

Georgetown

Connecticut

Marquette

Career Stats vs. The BIG EAST A PF B S Pts. Opponent GP-GS Min. FG-A 3PT-A FT-A Reb.

Career Highs

Reb.....-Assists.....-Blocks -Steals.....-Minutes -

Career Statistics Season GP-GS MP FG-FGA PCT. 3PT-A PCT. FT-FTA PCT. REB./AVG. A S B PF-D

D : 4	Season	GP-G5	MP	FG-FGA	PC I.	3P I-A	PC1.	FI-FIA	PC I.	KEB./AVG.	Α	5 B	PF-D	PTS/AVG.
Points	2009-10													
Field Goals														
	TOTAL													
FG Att														
FG Pct														
3-Pt. Field Goals						Caroor	RIC	EAST S	aticti	CC				
2 Dt EC Att														
3-Pt.FG Att	Season	GP-GS	MP	FG-FGA	PCT	3PT-A	PCT	FT-FTA	PCT	REB./AVG.	Α	S B	PF-D	PTS/AVG.
3-Pt. FG Pct						3				KEDI/ W GI		0 0		
	2009-10													
Free Throws	TOTAL	52-2	519	50-105	476	18-42	429	24-31	774	81/1 6	50	13 2	32-0	142/2.7
FT Att	IOIAL	32-2	313	30-103	.47 0	10-42	.423	24-31	•,,,,,	01/1.0	30	13 2	32-0	142/2./
FT Pct														



45 • JACK COOLEY

6-9 • 244 • FORWARD • FR. GLENVIEW, ILL. (GLENBROOK SOUTH)



PTS/AVG.

As a Freshman (2009-10)

- Averaged 20.5 points, 13.5 rebounds and 4.5 blocked shots before injuring his thumb as a senior at Glenbrook South
- Nominated for McDonald's All-American team in 2009

2009-10 Game-By-Game Statistics

3FG FT O-D-R PF Pts. A TO B S Min. Opponent

North Florida Saint Francis

Long Beach State

Liberty

Kennesaw State

Northwestern

Idaho State

UCF

IUPUI

Loyola Marymount

UCLA

Bucknell

Providence

Connecticut

West Virginia

Cincinnati Syracuse

DePaul

Villanova

Rutgers

Cincinnati

USF

Seton Hall

St. John's Louisville

Pittsburgh

Georgetown

Connecticut

Marquette

Career Stats vs. The BIG EAST A PF B S Pts. Opponent GP-GS Min. FG-A 3PT-A FT-A

Career Highs

Assists.....-Blocks-Minutes -

Career Statistics Season GP-GS MP FG-FGA PCT. 3PT-A PCT. FT-FTA PCT. REB./AVG. A S B PF-D

Points 2009-10 Field Goals..... TOTAL FG Att..... 3-Pt. Field Goals....-3-Pt.FG Att.-Career BIG EAST Statistics Free Throws-Season GP-GS MP FG-FGA PCT. 3PT-A PCT. FT-FTA PCT. REB./AVG. A S B PF-D PTS/AVG. FT Att. 2009-10 FT Pct. -TOTAL Reb.....



25 • TOM KNIGHT

6-9 • 251 • FORWARD • FR. **DIXFIELD, ME. (DIRIGO)**



As a Freshman (2009-10)

- Averaged 22.9 points, 11.6 rebounds, 3.5 blocked shot, 3.0 assists and 2.5 steals per game as a senior at Dirigo
- Maine's Mr. Basketball

2009-10 Game-By-Game Statistics

3FG FT O-D-R PF Pts. A TO B S Min. Opponent

North Florida Saint Francis

Long Beach State

Liberty

Kennesaw State

Northwestern

Idaho State **UCF**

IUPUI

Loyola Marymount

UČLA

Bucknell

Providence

Connecticut

West Virginia Cincinnati

Syracuse

DePaul

Villanova

Rutgers

Cincinnati

USF

Seton Hall

St. John's

Louisville

Pittsburgh

Georgetown

Connecticut

Marquette

Career Stats vs. The BIG EAST Opponent GP-GS Min. FG-A 3PT-A FT-A Reb. A PF B S Pts.

Blocks -Steals....--Minutes - **Career Statistics**

Career Highs Season GP-GS MP FG-FGA PCT. 3PT-A PCT. FT-FTA PCT. REB./AVG. A S B PF-D PTS/AVG. Points 2009-10 Field Goals-**TOTAL** 3-Pt. Field Goals.....-3-Pt.FG Att.-3-Pt. FG Pct....--Free Throws -Career BIG EAST Statistics FT Att. -Season GP-GS MP FG-FGA PCT. 3PT-A PCT. FT-FTA PCT. REB./AVG. A S B PF-D PTS/AVG. FT Pct.....-2009-10 Reb.....-**TOTAL** Assists.....-