2009-10 NOTRE DAME MEN'S BASKETBALL

2009-10 Schedule

Date	Opponent	Time
11/1	LEWIS COLLEGE#	W, 70-54
11/6	QUINCY#	W, 75-54
11/14	NORTH FLORIDA	W, 86-65
11/16	SAINT FRANCIS (PA)	W, 95-72
11/19	LONG BEACH STATE	W, 82-62
11/22	LIBERTY!	W, 91-72
11/24	(23/-) KENNESAW STATE!	W, 80-62
11/27	(23/-) Northwestern!	L, 58-72
11/28	(23/-) Saint Louis!	W, 64-52
12/1	IDAHO STATE	W, 80-70
12/6	UCF	W, 90-72
12/9		W, 93-70
12/12		L, 85-87
12/19	UCLA (CBS)	W, 84-73
12/22		W, 101-69
12/30	PROVIDENCE* (BEN)	W, 93-78
1/2	at Connecticut* (10/10) (ESPNU)	L, 70-82
1/5	at USF* (ESPNU)	W, 74-73
1/9	WEST VIRGINIA* (8/8) (ESPNU)	W, 70-68
1/16	at Cincinnati* (ESPNU)	L, 58-60
1/18	SYRACUSE* (5/5) (ESPN)	L, 71-84
1/23		W, 87-77
1/27	at Villanova* (3/3) (ESPN)	L, 72-90
1/30	at Rutgers* (ESPN2)	L, 73-74
2/4	CINCINNATI* (ESPN)	W, 83-65
2/7	USF* (BEN)	W, 65-62
2/11	at Seton Hall* (ESPNU)	L, 87-90
2/14	ST. JOHN'S* (BEN)	L, 68-69
2/17		9-91 (2OT)
2/24	PITTSBURGH* (12/16) (ESPN2)	W, 68-53
2/27	at Georgetown* (11/13) (CBS)	W, 78-64
3/3	CONNECTICUT* (ESPN)	7:00 p.m.
3/6	at Marquette* (BEN)	2:00 p.m.
3/9-13	BIG EAST Championship	
3/18-21	NCAA First & Second Rounds	
3/25-28	NCAA Regionals	
4/3	NCAA Final Four - Semifinals	
4/5	NCAA FInal Four - Final	
	bition Game	
! - Chica	go Invitational Challenge	

! - Chicago Invitational Challenge
 * - BIG EAST Conference Game

Home games in **BOLD CAPS**

All times are EST

() - indicates Associated Press and ESPN/USA Today rankings at time of game Game 30



Notre Dame (19-10, 8-8) vs. Connecticut (17-12, 7-9) Wednesday, March 3, 2010 • 7:00 p.m. Purcell Pavilion at the Joyce Center (9,154) Notre Dame, Ind.

TV: ESPN

Rece Davis (play-by-play analyst) Bob Knight and Digger Phelps (color analysts) Holly Rowe (sideline reporter)

Radio: Jack Nolan (play-by-play analyst) Jordan Cornette (color analyst)

Notre Dame Sports Properties originates the Notre Dame Radio Network which includes: WSBT AM 960 (South Bend, Ind.); WLS AM 890 (Chicago, III.); WXNT-AM 1430 in Indianapolis, Ind.; WEFM FM 95.9 (Michigan City, Ind.); WLYV AM 1450 (Ft. Wayne, Ind.); ESPN AM 1480 – WRSW (Warsaw, Ind.); WLUV AM 1520 (Rockford, III.); WVIL FM 101.3 (Jacksonville, III.); KWOC AM 930 (Poplar Bluff, Mo.); WJLS AM 560 (Beckley, W. Va.); WKKX AM 1600 (Wheeling, W. Va.); SIRIUS Satellite (159) and XM Radio (117); and www.und.com.

Real-Time Stats: Live in-game statistics are available for all home games via the Notre Dame athletic website (www.und.com).

Notre Dame vs. Connecticut

• Notre Dame (19-10, 8-8) plays its final regular-season home game of the 2009-10 campaign on Wednesday night against Connecticut as the Irish look to extend their BIG EAST win streak to three games. The matchup will be the second of the season between the Irish and Huskies. Connecticut won the first game, 82-70, played between the two teams in Hartford, Conn.

• Notre Dame is coming off its most impressive week of the season after beating two ranked opponents. The Irish beat then No. 12/16 Pittsburgh at home, 68-53 on Feb. 24, and then defeated then No. 11/13 Georgetown 78-64 on the road on Saturday afternoon. It marked the first time since December of 2002 that a Notre Dame team defeated ranked opponents in back-to-back outings. During that stretch, the Irish beat three ranked foes, No. 13/10 Marquette, No. 9/8 Maryland and No. 2/2 Texas in a six-day span.

• A win tonight over the Huskies would give the Irish their fourth straight 20-win season and would mark the seventh time in 10 seasons that Irish have won 20 or more games. It also would be the first time in his head-coaching career both at Notre Dame and Delaware that Irish head coach

	PROBABLE STARTING LINEUP									
2009-10 Statistics										
No.	o. Player Pos Ht. Wt. Yr. PPG. RPG Notes									
1	Tyrone Nash	F	6-8	220	Jr.	8.0	5.4	Averaging career-high figures in points and rebounds		
21	Tim Abromaitis	F	6-8	235	Jr.	17.4	4.8	Has netted 20+ points in eight games this season		
34	Carleton Scott	F	6-7	217	Jr.	4.0	3.8	Scored a career-high 17 points against Georgetown		
3	Tory Jackson	G	5-11	195	Sr.	9.3	2.7	Has scored in double figures in four of last six games		
23	Ben Hansbrough	G	6-3	206	Sr.	12.5	4.0	Carries an eight-game double-figure scoring streak		
	OFF THE BENCH									
						20	009-10 St	tatistics		
No.	Player	Pos	Ht.	Wt.	Yr.	PPG.	RPG	Notes		
5	Tom Kopko	G	6-2	183	Jr.	1.0	0.0	Matched a season-high total with three points vs. Bucknell		
14	Scott Martin	G	6-8	219	Jr.			Will miss entire season with a torn ACL		
20	Jonathan Peoples	G	6-3	207	Sr.	3.9	1.9	Has started 11 games this season		
25	Tom Knight	F	6-9	251	Fr.			Has not played this season		
32	Joey Brooks	G	6-5	215	Fr.	2.3	0.5	Scored a season-high 12 points versus Bucknell (Dec. 22)		
33	Mike Broghammer	F	6-9	245	Fr.	1.8	1.1	Played 10 minutes and scored two points against Louisville		
41	Tim Andree	F	6-8	210	Sr.	0.6	0.4	Fourth-year walk-on; father Tim played basketball at ND (1979-83)		
44	Luke Harangody	F	6-8	246	Sr.	24.1	10.0	Has missed past two games after suffering a deep right knee bruise		
45	Jack Cooley	F	6-9	244	Fr.	0.9	1.8	Notched four points and three rebounds against Georgetown		

Mike Brey has had four consecutive 20-win seasons.

• The last time Irish teams reached the 20-win mark four straight seasons was from 1983-89 when those Notre Dame squads under former head coach Digger Phelps had six consecutive 20-win seasons.

• Connecticut leads the all-time series 16-6 with all 22 meeting coming as BIG EAST foes. Twenty of those matchups have come during the conference regular season.

• Connecticut has won four straight over the Irish and six of the last seven meetings.

• The Huskies are 5-4 at Purcell Pavilion.

• Mike Brey is 3-11 all-time versus Connecticut.

• A win tonight would give Notre Dame its first three-game BIG EAST win streak since the 2007-08 campaign.

• Notre Dame is coming off a 78-64 road win at Georgetown on Saturday. The Irish were led by three players in double figures as Ben Hansbrough recorded his third 20-plus point outing of the season and second in the last three games as he finished with a game-high 21 points. Hansbrough was 7-10 from the field and connected on three of his five three-point attempts, in addition to dishing off four assists. Tim Abromaitis scored in double figures for the 26th time this season as he netted 19 points, while Carleton Scott registered double figures for the first time in his career as he finished with 17 points and matched his season-high with nine rebounds. He also blocked three shots. Tory Jackson finished with nine points and played all 40 minutes, while Tyrone Nash scored eight points and grabbed six rebounds. Notre Dame shot 57.1 percent from the field for the game and 71.4 percent in the second half. The Irish also outrebounded the Hoyas 29-20 in the contest.

• Notre Dame was without the services of All-American **Luke Harangody** for the fourth straight game in the win over Georgetown. Harangody suffered a deep bone bruise in his right knee in the second half of the Feb. 11 contest at Seton Hall, a 90-87 loss. The injury occurred with 8:42 remaining in the game and he returned with 6:18 to play, but was unable to play for the final 4:40 of the contest. Harangody is not expected to play against the Huskies this evening.

• Notre Dame's win over Georgetown was the first for an Irish team over a ranked opponent on the road since the 2007-08 campaign when they beat then No. 18 Villanova (90-80) at the Wachovia Center on Jan. 26, 2008.

Series vs. Connecticut								
Connecticut leads 16-6								
Home: 5-4, Away: 1-10, Neutral: 0-2								
DateSiteResultScore								
12-6-95	Notre Dame, IN	L	65-85					
2-17-96	Storrs, CT*	L	65-85					
2-8-97	Notre Dame, IN (ot)	W	71-65					
1-3-98	Hartford, CT#	L	58-84					
2-17-98	Notre Dame, IN	L	79-88					
1-12-99	Hartford, CT#	L	70-101					
1-5-00	Hartford, CT#	W	75-70					
2-12-00	Notre Dame, IN	W	68-66					
2-26-01	Hartford, CT#	L	59-75					
3-8-02	New York, NY\$	L	77-82					
2-24-03	Notre Dame, IN	L	79-87					
2-9-04	Notre Dame, IN	W	80-74					
2-23-04	Hartford, CT#	L	50-61					
3-11-04	New York, NY\$	L	58-66					
1-30-05	Notre Dame, IN	W	78-74					
2-21-05	Hartfrod, CT#	L	74-88					
2-21-06	Hartford, CT# (ot)	L	74-75					
1-5-08	Notre Dame, IN	W	73-67					
2-13-08	Storrs, CT*	L	78-84					
1-24-09	Notre Dame, IN	L	61-69					
2-28-09	Storrs, CT*	L	65-72					
1-2-10	1-2-10 Hartford, CT# L 70-82							
*–Game played at Gampel Pavilion								
#-Game played at XL Center								
\$-BIG EAST TO	\$–BIG EAST Tournament							

• A win tonight would give Notre Dame its 17th home win of the season (second most in school history) and would match the win total of the 2007-08 squad when that team finished 17-0 at Purcell Pavilion.

• The win over Georgetown on Saturday marked the third time this season that Notre Dame has defeated a ranked opponent. The Irish topped No. 8/8 West Virginia 70-68 on Jan. 9 at Purcell Pavilion and No. 12/16 Pittsburgh 68-53 on Feb. 24. Notre Dame is 3-3 this season against ranked foes. The



losses have come on the road against No. 10 Connecticut (82-70) and No. 3 Villanova (90-72) and at home to No. 5 Syracuse (84-71).

• With the win Saturday, Notre Dame's senior class of **Tim Andree**, **Luke Harangody**, **Tory Jackson** and **Jonathan Peoples** became the all-time winningest Irish class in BIG EAST regular-season play. This year's senior class is 41-27 (.603) to date in BIG EAST regular-season play.

• Notre Dame is 3-2 versus its BIG EAST repeat opponents (USF, Cincinnati, Connecticut) this season. The Irish posted a season sweep of USF. Notre Dame finished 1-1 against Cincinnati and lost an 82-70 decision at Connecticut in Hartford on Jan. 2.

• With the win over Georgetown on Saturday, Mike Brey collected his 100th BIG EAST win (includes conference regularseason and championship contests). He ranks sixth for most career wins in the league and is just the sixth coach in BIG EAST history win 100 victories.

• Notre Dame has won 68 of its last 74 (.919) home games and is 30-5 (.857) in its last 35 BIG EAST regular-season home contests.

• Notre Dame is 4-13 in its last 17 BIG EAST regular-season road games.

Checking The National Statistics

• **Luke Harangody** currently is second nationally with a 24.1 scoring average and is 22nd in rebounding (10.0).

• **Ben Hansbrough** is ninth nationally in assist-to-turnover ratio (2.78), while **Tory Jackson** is 13th nationally in assist-toturnover ratio (2.67). Jackson also is 23rd in assists (5.6).

• **Tim Abromaitis** is third nationally in three-point field goal percentage (.473) and tied for 19th in free-throw percentage (.884).

• As a team in the national statistics, Notre Dame ranks first in assist-to-turnover ratio (1.69), third in assists (17.8), 19th in field goal percentage (.480), 20th in scoring offense (79.1) and fourth in three-point field goal percentage (.413).

Ring Of Honor

• Prior to the Pittsburgh contest on Feb. 24, Notre Dame senior forward **Luke Harangody** was inducted into Notre Dame's Ring of Honor, beginning a new tradition at Purcell Pavilion at the Joyce Center. A banner honoring Harangody's number 44 was unveiled and now will permanently hang in the rafters of Purcell Pavilion. Beginning in 2010-11, the Notre Dame Athletics Department plans to honor annually additional former and present men's and women's basketball and volleyball players who have made distinguished and noteworthy contributions throughout their careers while student-athletes at the University.

Notre Dame Basketball Raises \$250,000 For Haiti

• Fundraising efforts held in conjunction with the Notre Dame men's basketball game against DePaul (Jan. 23) and women's basketball contest versus West Virginia (Jan. 24) raised more than \$250,000 in donations for the relief efforts in Haiti in the aftermath of the devastating earthquake. Notre Dame donated full gate receipts and net concession revenue from both games. In addition, a collection organized by the Notre Dame Student-Athlete Advisory Council raised more than \$25,000 from fans and alumni who contributed during the games. The Notre Dame Monogram Club also added a \$10,000 matching gift to the student total.

The Trifecta - Brey Gets Wins No. 100, No. 200, No. 300

• Notre Dame's win over Providence on Dec. 30 gave head coach Mike Brey his 200th win with the Irish. In his 10th season along the Irish sidelines, he owns a 207-111 (.651) record. He is one of only three coaches in school history with 200 career wins. George Keogan (1923-43) won 327 games during his tenure, while Digger Phelps (1971-91) earned 393 victories during his 20-year tenure. Brey's 100th win with the Irish came on Feb. 16, 2005 in a 70-64 victory at home against Georgetown.

• Brey picked up his 300th career win against USF on Jan. 5. He owns a 306-163 (.652) ledger in 15 seasons as head coach.

• On Saturday, Brey became the sixth coach in BIG EAST history to reach 100 career wins (regular-season and tournament games). In 10 seasons, he owns a 100-77 (.565) record.

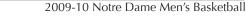
Another Honor For Harangody

• Luke Harangody has been named as one of 10 finalists for the Lowe's Senior CLASS Award. To be eligible, a studentathlete must be classified as an NCAA Division I senior and have notable achievements in four areas of excellence classroom, character, community service and competition. An acronym for Celebrating Loyalty and Achievement for Staying in School, the Lowe's Senior CLASS award focuses on the total student-athlete and encourages students to use their platform in athletics to make a positive impact as teachers in their communities.

• Joining Harangody as one of the 10 finalists are Matt Bouldin (Gonzaga), Da'Sean Butler (West Virginia), Marquis Hall (Lehigh), Damion James (Texas), Adam Koch (Northern Iowa), Chris Kramer (Purdue), Raymar Morgan (Michigan State), Jon Scheyer (Duke) and Josh Young (Drake).

• The winner will be announced at the 2010 Men's Final Four in April.

National Polls (March 1)					
AP Top 25	ESPN/USA Today Coaches Poll				
1. Syracuse	1. Syracuse				
2. Kansas	2. Kansas				
3. Kentucky	3. Kentucky				
4. Duke	4. Duke				
5. Kansas State	5. Kansas State				
6. Ohio State	6. Purdue				
7. Purdue	7. Ohio State				
8. New Mexico	8. West Virginia				
9. Villanova	9. Villanova				
10. West Virginia	10. New Mexico				
11. Michigan State	11. Butler				
12. Butler	12. Michigan State				
13. Vanderbilt	13. Tennessee				
14. BYU	14. Gonzaga				
15. Wisconsin	15. BYU				
16. Tennessee	16. Temple				
17. Pittsburgh	17. Wisconsin				
18. Gonzaga	18. Pittsburgh				
19. Georgetown	19. Vanderbilt				
20. Temple	20. Georgetown				
21. Baylor	21. UTEP				
22. Maryland	22. Baylor				
23. Texas A&M	23. Maryland				
24. UTEP	24. Texas A&M				
25. Xavier	25. Texas				



Abromaitis Earns First Team Academic All-America Honors

• **Tim Abromaitis** became the eighth Irish men's basketball player to earn Academic All-America honors when he was selected to the 2009-10 *ESPN The Magazine* Academic All-America First Team for men's basketball as selected by the College Sports Information Directors of America (CoSIDA). He is a finance major in the Mendoza College of Business and owns a 3.72 grade-point average. A three-time Dean's List honoree, he will graduate in May 2010 (one full year ahead of his class) and will enroll in Notre Dame's one-year intensified MBA program during the 2010-11 school year.

• This is the 13th time that an Irish men's basketball player has earned Academic All-America honors. Abromaitis also is the seventh different player to earn first-team honors.

• Also named to the first team were Cole Aldrich of Kansas (he also was selected as the program's Academic All-America of the Year), Patrick Foley of Columbia, Matt Howard of Butler and Yves Mekongo of La Salle. The second team consisted of Luke Babbitt of Nevada, Marc Larson of Bowling Green, Roman Martinez of New Mexico, E'Twaun Moore of Purdue and Nick Schneiders of USC Upstate. The five-man third team was made up of Devon Beitzel of Northern Colorado, Graham Hatch of Wichita State, Gordon Hayward of Butler, Matthew Mullery of Brown and Jake Robinson of Western Carolina.

Hansbrough Named To BIG EAST Weekly Honor Roll

• **Ben Hansbrough** was named to the BÍG EAST Weekly Honor Roll for the first time in his career this week after averaging 18.0 points, 6.0 rebounds and 4.0 assists in leading the Irish to wins over No. 12 Pittsburgh and No. 11 Georgetown. He played 39 minutes in both contests and shot 65.0 percent (13-20) from the field and 44.4 percent (4-9) from three-point range.

BIG EAST Conference All-Time Leaders							
Points (league games only)							
1. Lawrence Moten	Syracuse	1991-95	1,405				
2. Troy Bell	Boston College	1999-03	1,388				
3. Luke Harangody	Notre Dame	2006-	1,324				
4. Terry Dehere	Seton Hall	1989-93	1,320				
5. Chris Mullin	St. John's	1981-85	1,290				
6. Kerry Kittles	Villanova	1992-96	1,288				
7. Dana Barros	Boston College	1985-89	1,257				
8. Felipe Lopez	St. John's	1994-98	1,222				
9. Bill Curley	Boston College	1990-94	1,177				
10. Ryan Gomes	Providence	2001-05	1,173				
Rebounds (league game	s only)						
1. Derrick Coleman	Syracuse	1986-90	701				
2. Luke Harangody	Notre Dame	2006-	660				
3. Michael Smith	Providence	1991-94	630				
4. Danya Abrams	Boston College	1993-97	609				
5. Geoff McDermott	Providence	2005-09	598				
6. Patrick Ewing	Georgetown	1981-85	597				
7. John Wallace	Syracuse	1992-96	582				
8. Zendon Hamilton	St. John's	1994-98	580				
Jeff Adrien	Connecticut	2005-09	580				
10. Bill Curley	Boston College	1990-94	561				
Assists (league games of	nlv)						
1. Sherman Douglas (Sy	1985-89	426					
2. Chris Thomas (Notre	2001-05	413					
3. Sean Miller (Pittsburg	1987-92	401					
4. Shaheen Holloway (S	1996-00	398					
5. Jason Hart (Syracuse)	- /	1996-00	389				
Tory Jackson (Notre D	2006-	389					
L							

Check Out This Stat Line

• In Notre Dame's win against DePaul on Jan. 23, the Irish dished out 22 assists and turned the ball over just twice. The two turnovers were the fewest ever for Notre Dame during Mike Brey's tenure and the fewest for an Irish team in a BIG EAST game. The Irish did not commit a turnover until the 10:31 mark of the second half.

• Notre Dame did not turn the ball over in the first half. It was the first time that an Irish team under Brey did not commit a turnover in the first half and it was the second non-turnover half for the Irish in the Brey era.

• The Irish have had nine games this season with 20-plus assists and committed 10 or fewer turnovers in 12 games.

Double Duty

• It's been a busy couple of months for first-year assistant men's basketball coach Martin Ingelsby as he and his wife Colleen became first-time parents. The couple welcomed twins (William Thomas and Kate Elizabeth) on Tuesday, Dec. 15 at 9:30 a.m. Ingelsby, who played point guard for the Irish from 1997-2001 and served as Notre Dame's coordinator of basketball operations for six years, was promoted to his current position in July 2009.

• During the week the twins were born, Ingelsby was the assistant responsible for the UCLA scout on Dec. 19.

Hot Shots

• Notre Dame shot a season-best 60.7 percent against Bucknell on Dec. 22.

• Notre Dame shot 53.8 percent from the field against West Virginia on Jan. 9 after going 18-24 (.750) in the first half against the Mountaineers. It marked the best-ever shooting percentage by a Notre Dame team in a half under head coach Mike Brey.

• En route to a 57.1 shooting performance (28-49) from the field against Georgetown, Notre Dame was 15-21 (.714) in the second half for the best-ever percentage by an Irish team in the second half of a BIG EAST game.

• Notre Dame has shot better than 50.0 percent from the field in 13 games and from three-point range in nine contests.



Streaking Along

• Luke Harangody, who has scored in double figures in all 25 games in which he's played this season, has a 30-game double-figure scoring streak dating back to last season. That is the second-longest streak of his career. The longest double-figure scoring streak of his career is 50 games.

• Harangody has scored in double figures in all but 13 of the 124 games he has played in during his college career.

• **Ben Hansbrough** has scored in double figures in eight straight games, one game shy of his career high.

Moving Up The Charts

• Luke Harangody reached the 2,000-point plateau against Idaho State (Dec. 1) with the game's first basket to become the program's seventh 2,000-point scorer and joined Austin Carr - 2,560 points (1968-71); Adrian Dantley - 2,223 (1973-76); Chris Thomas - 2,195 points (2001-05); Pat Garrity - 2,085 (1994-98) and Troy Murphy - 2,058 (1998-01) in that illustrious group. He currently is second in program history with 2,425 career points. Harangody also is the first player in school history to score 2,000 points and grab 1,000 rebounds. Harangody reached the 1,000-rebound mark against Kennesaw State on Nov. 24 and now has 1,198 career rebounds, which ranks second in school history. He is just the fifth player in Notre Dame basketball history to grab 1,000 rebounds.

Ironmen

• Irish seniors **Luke Harangody**, **Tory Jackson** and **Jonathan Peo-ples** have logged heavy playing time in their Irish careers. The trio has played in a combined 378 contests and been in the starting lineup on 235 occasions.

• Harangody has made 108 consecutive starts in the 124 contests he has played as he earned a spot in the starting lineup in the 16th game of his freshman season. He has averaged 29.5 minutes per game throughout his playing career. He has missed six games during his collegiate career — St. John's, Louisville, Pittsburgh and Georgetown this season and two games last season after being diagnosed with pneumonia. His 108 starts rank him seventh all-time in program history.

• Jackson has never missed a game during his collegiate career (130 contests) and is tied for second in career games played. He has started 116 games (tied for third all-time) while averaging 32.8 minutes per game.

• Harangody and Jackson are two of eight players in Notre Dame history with 100 or more career starts.

• Peoples has played in 124 career games. He started the first eight games and nine overall this seaon. Peoples has earned 11 starts overall during his career.

Thirty Something Guys

• Luke Harangody's season-high 37-point outing against Cincinnati on Feb. 4 marked the fifth time this season that he scored 30-plus points in a game.

• Harangody's 36-point outing against USF on Jan. 5 marked his second straight 30-point performance after finishing with 31 in Notre Dame's loss at Connecticut on Jan. 2. It marked the second time in his career that he has produced back-to-back 30-point outings. Last year against Georgetown, he scored 31 points and followed that up with a 30-point outing against Seton Hall.

• The last Notre Dame player to score 30-plus points in three consecutive games was Adrian Dantley as he scored 30-plus points in six straight games in 1976 — 34 vs. Pittsburgh (1-13-76), 33 vs. Ball State (1-14-76), 35 vs. Xavier (1-17-76), 30 vs. St. Joseph's (1-21-76), 30 vs. UCLA (1-24-76) and 31 vs. DePaul (1-28-76).

• Harangody's other two 30-point outings this season have come against Liberty (32 points) and Syracuse (31 points).

• Tim Abromaitis has two 30-point outings of his own this season. He scored 31 points against Central Florida on Dec. 6 and his 30 points against DePaul on Jan. 23 marked a career-high in BIG EAST play for the Irish junior.

Terrific Tory

• **Tory Jackson** dished off a career-high 15 assists, including 10 in the first half, against Syracuse on Jan. 18. It marked the seventh time in his career that he had 10 or more assists in a game.

• The 15 assists were the most for an Irish player in a BIG EAST game and the most since Tim Singleton dished off 14 against Dayton on Feb. 21, 1989.

• Jackson has turned the ball over just 61 times this season and has had six games this season in which he hasn't turned the ball over.

• In the loss at Seton Hall on Feb. 11, Jackson netted a career-high 25 points. That was the fourth game of his career with 20-plus points. He tallied 19 points and seven assists in a career-high 50 minutes in a 91-89 double-overtime setback at Louisville on Feb. 17.

• He needs just 11 assists in the final two conference regular-season games to become one of just four players in BIG EAST history with 400 career assists.

Block Party

• Notre Dame's 10 blocked shots against IUPUI on Dec. 9 were the most for the Irish since they blocked 10 against Mt. St. Mary's on Nov. 29, 2003.

• Luke Harangody and Carleton Scott both registered career-high block totals with five and three, respectively, against the Jaguars. Jonathan Peoples and Tim Abromaitis also added blocks in the contest.

• Scott established a new career-high with four blocked shots against Bucknell and finished with three against Lou-isville.

• Harangody currently ranks eighth in Notre Dame history with 94 career blocks.

Double Trouble

• Luke Harangody has posted 12 double-doubles this season. He has 63 in his career and eclipsed the program mark of 56 set by LaPhonso Ellis from 1988-92. Harangody notched 25 double-doubles one season ago after registering 19 as a sophomore. He had seven double-doubles during his freshman campaign.

Double The Pleasure Three Times

• Notre Dame got double-doubles from three players in its win over DePaul on Jan. 23. Luke Harangody netted 24 points and grabbed 11 rebounds. Ben Hansbrough scored 15 points and grabbed a career-best 10 rebounds. Tyrone Nash was the third Irish player to produce a double-double as he matched his career-high with 13 points along with collecting 10 boards. It marked the first double-double of his career.

• The last time Notre Dame had three players register double-doubles was on Feb. 9, 2002 when the Irish had four players record double-doubles in a 116-111 victory at Georgetown that was decided in four overtimes.



Notre Dame's Records in 2009-10 when ...

Played at the Purcell Pavilion16-3
Played on the road2-6
Played at a neutral site1-1
BIG EAST Conference record (all games)
Non-conference record
Leading at halftime
Trailing at halftime0-7
Tied at halftime
Playing an overtime game0-1
Shoots .500 or better
Shoots .500 or less7-9
Opponents shoots .500 or less15-8
Shoots better than opponent16-3
Shoots worse than opponent
Shoots same as opponent0-0
Makes more free throws than opponent
Makes less free throws than opponent1-7
Same number of free throws
Outrebounds opponents
Outrebounded by opponent
Same number of rebounds0-1
Has more turnovers than opponent8-4
Has fewer turnovers than opponent10-5
Has same number of turnovers1-1
Bench outscores opponent's bench10-0
Outscored by opponent's bench9-10
Bench points are the same0-0
Plays a ranked opponent
Makes 10 or more three-pointers
No Notre Dame player fouls out
One Notre Dame player fouls out
Two or more Notre Dame players foul out0-1
Two or more Notre Dame players foul out0-1 Wears White Uniforms
Two or more Notre Dame players foul out0-1Wears White Uniforms16-4Wears Blue Uniforms3-5
Two or more Notre Dame players foul out0-1Wears White Uniforms16-4Wears Blue Uniforms3-5Wears Gold Uniforms0-0
Two or more Notre Dame players foul out0-1Wears White Uniforms16-4Wears Blue Uniforms3-5Wears Gold Uniforms0-0Wears Black Uniforms0-1
Two or more Notre Dame players foul out0-1Wears White Uniforms16-4Wears Blue Uniforms3-5Wears Gold Uniforms0-0
Two or more Notre Dame players foul out0-1Wears White Uniforms16-4Wears Blue Uniforms3-5Wears Gold Uniforms0-0Wears Black Uniforms0-1Plays in an In-Season Tournament3-1
Two or more Notre Dame players foul out0-1Wears White Uniforms16-4Wears Blue Uniforms3-5Wears Gold Uniforms0-0Wears Black Uniforms0-1Plays in an In-Season Tournament3-1Plays on Television9-9
Two or more Notre Dame players foul out0-1Wears White Uniforms16-4Wears Blue Uniforms3-5Wears Gold Uniforms0-0Wears Black Uniforms0-1Plays in an In-Season Tournament3-1Plays on Television9-9Plays in November6-1
Two or more Notre Dame players foul out0-1Wears White Uniforms16-4Wears Blue Uniforms3-5Wears Gold Uniforms0-0Wears Black Uniforms0-1Plays in an In-Season Tournament3-1Plays on Television9-9Plays in November6-1Plays in December6-1
Two or more Notre Dame players foul out0-1Wears White Uniforms16-4Wears Blue Uniforms3-5Wears Gold Uniforms0-0Wears Black Uniforms0-1Plays in an In-Season Tournament3-1Plays on Television9-9Plays in November6-1Plays in December6-1Plays in January3-5
Two or more Notre Dame players foul out0-1Wears White Uniforms16-4Wears Blue Uniforms3-5Wears Gold Uniforms0-0Wears Black Uniforms0-1Plays in an In-Season Tournament3-1Plays on Television9-9Plays in November6-1Plays in December6-1Plays in January3-5Plays in February4-3
Two or more Notre Dame players foul out0-1Wears White Uniforms16-4Wears Blue Uniforms3-5Wears Gold Uniforms0-0Wears Black Uniforms0-1Plays in an In-Season Tournament3-1Plays on Television9-9Plays in November6-1Plays in December6-1Plays in January3-5Plays in February4-3Plays in March0-0
Two or more Notre Dame players foul out0-1Wears White Uniforms16-4Wears Blue Uniforms3-5Wears Gold Uniforms0-0Wears Black Uniforms0-1Plays in an In-Season Tournament3-1Plays on Television9-9Plays in November6-1Plays in December6-1Plays in January3-5Plays in February4-3Plays in March0-0Plays in Day Games7-2
Two or more Notre Dame players foul out0-1Wears White Uniforms16-4Wears Blue Uniforms3-5Wears Gold Uniforms0-0Wears Black Uniforms0-1Plays in an In-Season Tournament3-1Plays on Television9-9Plays in November6-1Plays in December6-1Plays in January3-5Plays in February4-3Plays in March0-0Plays in Day Games7-2Plays in Night Games12-8
Two or more Notre Dame players foul out0-1Wears White Uniforms16-4Wears Blue Uniforms3-5Wears Gold Uniforms0-0Wears Black Uniforms0-1Plays in an In-Season Tournament3-1Plays on Television9-9Plays in November6-1Plays in December6-1Plays in February3-5Plays in March0-0Plays in Night Games7-2Plays on Sundays3-1
Two or more Notre Dame players foul out0-1Wears White Uniforms16-4Wears Blue Uniforms3-5Wears Gold Uniforms0-0Wears Black Uniforms0-1Plays in an In-Season Tournament3-1Plays on Television9-9Plays in November6-1Plays in December6-1Plays in February3-5Plays in February4-3Plays in March0-0Plays in Night Games7-2Plays on Sundays3-1Plays on Mondays1-1
Two or more Notre Dame players foul out0-1Wears White Uniforms16-4Wears Blue Uniforms3-5Wears Gold Uniforms0-0Wears Black Uniforms0-1Plays in an In-Season Tournament3-1Plays on Television9-9Plays in November6-1Plays in December6-1Plays in February3-5Plays in February4-3Plays in March0-0Plays in Night Games7-2Plays on Sundays3-1Plays on Tuesdays4-0
Two or more Notre Dame players foul out0-1Wears White Uniforms16-4Wears Blue Uniforms3-5Wears Gold Uniforms0-0Wears Black Uniforms0-1Plays in an In-Season Tournament3-1Plays on Television9-9Plays in November6-1Plays in December6-1Plays in February3-5Plays in February4-3Plays in March0-0Plays in Night Games7-2Plays on Sundays3-1Plays on Mondays1-1
Two or more Notre Dame players foul out0-1Wears White Uniforms16-4Wears Blue Uniforms3-5Wears Gold Uniforms0-0Wears Black Uniforms0-1Plays in an In-Season Tournament3-1Plays on Television9-9Plays in November6-1Plays in December6-1Plays in February4-3Plays in March0-0Plays in Night Games7-2Plays on Sundays3-1Plays on Tuesdays4-0Plays on Wednesdays3-2
Two or more Notre Dame players foul out0-1Wears White Uniforms16-4Wears Blue Uniforms3-5Wears Gold Uniforms0-0Wears Black Uniforms0-1Plays in an In-Season Tournament3-1Plays on Television9-9Plays in November6-1Plays in December6-1Plays in February4-3Plays in March0-0Plays in Night Games7-2Plays on Sundays3-1Plays on Tuesdays4-0Plays on Tuesdays3-2Plays on Tuesdays3-2
Two or more Notre Dame players foul out0-1Wears White Uniforms16-4Wears Blue Uniforms3-5Wears Gold Uniforms0-0Wears Black Uniforms0-1Plays in an In-Season Tournament3-1Plays on Television9-9Plays in November6-1Plays in December6-1Plays in January3-5Plays in February4-3Plays in March0-0Plays in Day Games7-2Plays in Night Games12-8Plays on Sundays3-1Plays on Wednesdays3-2Plays on Tuesdays3-2Plays on Thursdays2-1Plays on Fridays0-1
Two or more Notre Dame players foul out0-1Wears White Uniforms16-4Wears Blue Uniforms3-5Wears Gold Uniforms0-0Wears Black Uniforms0-1Plays in an In-Season Tournament3-1Plays on Television9-9Plays in November6-1Plays in January3-5Plays in February4-3Plays in March0-0Plays in Night Games7-2Plays on Sundays3-1Plays on Tuesdays3-2Plays on Tuesdays3-2Plays on Fridays0-1Plays on Fridays0-1Plays on Saturdays6-4
Two or more Notre Dame players foul out0-1Wears White Uniforms16-4Wears Blue Uniforms3-5Wears Gold Uniforms0-0Wears Black Uniforms0-1Plays in an In-Season Tournament3-1Plays on Television9-9Plays in November6-1Plays in December6-1Plays in January3-5Plays in February4-3Plays in March0-0Plays in Night Games7-2Plays on Sundays3-1Plays on Sundays3-1Plays on Tuesdays3-2Plays on Thursdays3-2Plays on Fridays0-1Plays on Saturdays6-4Final Margin is 5 points or less3-6
Two or more Notre Dame players foul out0-1Wears White Uniforms16-4Wears Blue Uniforms3-5Wears Gold Uniforms0-0Wears Black Uniforms0-1Plays in an In-Season Tournament3-1Plays on Television9-9Plays in November6-1Plays in December6-1Plays in January3-5Plays in February4-3Plays in March0-0Plays in Night Games7-2Plays on Sundays3-1Plays on Sundays3-1Plays on Tuesdays3-2Plays on Thursdays3-2Plays on Fridays0-1Plays on Saturdays6-4Final Margin is 5 points or less3-6Final Margin is 6-10 points2-0
Two or more Notre Dame players foul out0-1Wears White Uniforms16-4Wears Blue Uniforms3-5Wears Gold Uniforms0-0Wears Black Uniforms0-1Plays in an In-Season Tournament3-1Plays on Television9-9Plays in November6-1Plays in December6-1Plays in January3-5Plays in February4-3Plays in March0-0Plays in Night Games7-2Plays on Sundays3-1Plays on Sundays3-1Plays on Tuesdays4-0Plays on Thursdays3-2Plays on Fridays0-1Plays on Saturdays6-4Final Margin is 5 points or less3-6Final Margin is 11-20 points9-4
Two or more Notre Dame players foul out0-1Wears White Uniforms16-4Wears Blue Uniforms3-5Wears Gold Uniforms0-0Wears Black Uniforms0-1Plays in an In-Season Tournament3-1Plays on Television9-9Plays in November6-1Plays in December6-1Plays in January3-5Plays in February4-3Plays in March0-0Plays in Night Games7-2Plays on Sundays3-1Plays on Sundays3-1Plays on Tuesdays4-0Plays on Tuesdays3-2Plays on Kindays3-2Plays on Kindays3-2Plays on Saturdays6-4Final Margin is 5 points or less3-6Final Margin is 20-plus points9-4Final Margin is 20-plus points5-0
Two or more Notre Dame players foul out0-1Wears White Uniforms16-4Wears Blue Uniforms3-5Wears Gold Uniforms0-0Wears Black Uniforms0-1Plays in an In-Season Tournament3-1Plays on Television9-9Plays in November6-1Plays in December6-1Plays in January3-5Plays in February4-3Plays in March0-0Plays in Night Games7-2Plays on Sundays3-1Plays on Sundays1-1Plays on Tuesdays4-0Plays on Thursdays3-2Plays on Fridays0-1Plays on Saturdays6-4Final Margin is 5 points or less3-6Final Margin is 20-plus points9-4Final Margin is 20-plus points5-0Has a player score 20-plus points15-8
Two or more Notre Dame players foul out0-1Wears White Uniforms16-4Wears Blue Uniforms3-5Wears Gold Uniforms0-0Wears Black Uniforms0-1Plays in an In-Season Tournament3-1Plays on Television9-9Plays in November6-1Plays in December6-1Plays in January3-5Plays in February4-3Plays in March0-0Plays in Night Games7-2Plays on Nundays3-1Plays on Mondays1-1Plays on Mondays3-2Plays on Tuesdays3-2Plays on Saturdays0-1Plays on Saturdays6-4Final Margin is 5 points or less3-6Final Margin is 20-plus points5-0Has a player score 20-plus points5-2
Two or more Notre Dame players foul out0-1Wears White Uniforms16-4Wears Blue Uniforms3-5Wears Gold Uniforms0-0Wears Black Uniforms0-1Plays in an In-Season Tournament3-1Plays on Television9-9Plays in November6-1Plays in December6-1Plays in January3-5Plays in February4-3Plays in March0-0Plays in Night Games7-2Plays on Nundays3-1Plays on Mondays1-1Plays on Mondays3-2Plays on Tuesdays3-2Plays on Tuesdays3-6Final Margin is 5 points or less3-6Final Margin is 20-plus points2-0Has a player score 20-plus points5-2Scores 59 points or less0-2
Two or more Notre Dame players foul out0-1Wears White Uniforms16-4Wears Blue Uniforms3-5Wears Gold Uniforms0-0Wears Black Uniforms0-1Plays in an In-Season Tournament3-1Plays on Television9-9Plays in November6-1Plays in December6-1Plays in January3-5Plays in February4-3Plays in March0-0Plays in Night Games7-2Plays on Sundays3-1Plays on Tuesdays4-0Plays on Tuesdays4-0Plays on Tursdays3-2Plays on Tursdays6-4Final Margin is 5 points or less3-6Final Margin is 5-03-1Has a player score 20-plus points5-0Has a player score 30-plus points5-2Scores 60-69 points3-1
Two or more Notre Dame players foul out0-1Wears White Uniforms16-4Wears Blue Uniforms3-5Wears Gold Uniforms0-0Wears Black Uniforms0-1Plays in an In-Season Tournament3-1Plays on Television9-9Plays in November6-1Plays in December6-1Plays in January3-5Plays in February4-3Plays in March0-0Plays in Night Games7-2Plays on Sundays3-1Plays on Sundays3-1Plays on Tuesdays4-0Plays on Tuesdays4-0Plays on Sundays3-2Plays on Tuesdays6-4Final Margin is 5 points or less3-6Final Margin is 5 11-20 points2-0Final Margin is 20-plus points5-0Has a player score 20-plus points5-2Scores 59 points or less0-2Scores 60-69 points3-1Scores 70-79 points3-4
Two or more Notre Dame players foul out0-1Wears White Uniforms16-4Wears Blue Uniforms3-5Wears Gold Uniforms0-0Wears Black Uniforms0-1Plays in an In-Season Tournament3-1Plays on Television9-9Plays in November6-1Plays in December6-1Plays in January3-5Plays in February4-3Plays in March0-0Plays in Night Games7-2Plays on Sundays3-1Plays on Sundays3-1Plays on Tuesdays4-0Plays on Tuesdays4-0Plays on Tuesdays3-2Plays on Thursdays6-4Final Margin is 5 points or less3-6Final Margin is 5 11-20 points9-4Final Margin is 20-plus points5-0Has a player score 20-plus points5-2Scores 59 points or less0-2Scores 60-69 points3-1Scores 80-89 points7-3
Two or more Notre Dame players foul out0-1Wears White Uniforms16-4Wears Blue Uniforms3-5Wears Gold Uniforms0-0Wears Black Uniforms0-1Plays in an In-Season Tournament3-1Plays on Television9-9Plays in November6-1Plays in December6-1Plays in January3-5Plays in February4-3Plays in March0-0Plays in Night Games7-2Plays on Sundays3-1Plays on Sundays3-1Plays on Tuesdays4-0Plays on Tuesdays4-0Plays on Sundays3-2Plays on Tuesdays6-4Final Margin is 5 points or less3-6Final Margin is 5 11-20 points2-0Final Margin is 20-plus points5-0Has a player score 20-plus points5-2Scores 59 points or less0-2Scores 60-69 points3-1Scores 70-79 points3-4

A New Era In Notre Dame Basketball — Purcell Pavilion at the Joyce Center

• Notre Dame basketball received a facelift in 2009-10 as the largest renovation in Joyce Center history signaled the opening of Purcell Pavilion. The \$26.3-million project, which began with groundbreaking ceremonies in September 2008, was made possible by lead gifts from Philip J. Purcell III, Vincent J. Naimoli and Mike Leep, Sr. The renovation encompassed construction of a new three-story structure at the south end of the arena that includes a new three-story lobby, the Notre Dame ticket operations (approximately 4,500 square feet) and a varsity shop to sell apparel and souvenirs (approximately 3,000 square feet), in addition to a new club seating and hospitality area. Replacement of the existing Joyce Center arena seating, including the installation of chair-back seating throughout the arena, took place during the summer of 2009 following Commencement Exercises in May.

• The arena is Purcell Pavilion at the Joyce Center — and the new club/hospitality area (and two outdoor patios) is named the Naimoli Family Sports Club Room. The new varsity shop is named the Mike Leep Sr. Varsity Shop, while the three-story atrium is named after former Notre Dame athletic director Dick Rosenthal.

Class of 2010 Aims For History

• The Irish senior class of **Luke Harangody**, **Tory Jackson**, **Jona-than Peoples** and **Tim Andree** is looking to become the all-time winningest class in career victories at Notre Dame. The quartet has an 89-41 record for a .684 winning percentage. They need four wins to surpass the 92 wins from the 1975-79 and 1977-81 classes. They are already the all-time winningest class in program history in BIG EAST regular-season play with a 41-27 (.603) mark.

Andrean Honors Harangody

• Luke Harangody was honored by his alma mater, Andrean High School, in a special ceremony on Dec. 5 as the school designated the evening *Luke Harangody Night*. Harangody's No. 40 jersey that he wore in high school was honored by the school in a pregame ceremony and was the first-ever to be recognized in this special ceremony.

• Harangody led Andrean to a 67-29 record, won two Athletic Conference crowns (2005 and 2006) and three sectional titles. A two-time all-state and all-conference honoree, he finished his career with 1,527 points (18.8 ppg.) and 850 rebounds (10.5 rpg.).

Harangody Tabbed As National Player of the Week

• Luke Harangody was honored by the United States Basketball Writers Association (USBWA) as the Oscar Robertson National Player of the Week on Jan. 12 after averaging 30.0 points and 5.5 rebounds and shooting 57.9 percent (22-38) in Notre Dame's wins over USF and West Virginia. He topped the 30-point mark for the third time this season when he scored 36 points and grabbed six rebounds in the 74-73 victory against USF. He followed that up with 24 points and five rebounds in the win over the Mountaineers. Harangody also was named the BIG EAST Player of the Week for the fifth time in his career.

Harangody Tops Associated Press Preseason All-America Team

• Luke Harangody was the leading vote-getter on the Associated Press Preseason All-America Team that was announced Nov. 2. Harangody received 57 votes from the 65-member media panel. Joining him on the preseason AP All-America team was junior Cole Aldrich of Kansas (49 votes), senior Sherron Collins of Kansas (39 votes), junior Patrick Patterson of Kentucky (35 votes) and junior Kyle Singler of Duke (30 votes).



• Harangody also was one of nine BIG EAST players named to the 50-person 2009-10 Naismith Trophy Preseason Watch List that was announced by the Atlanta Tipoff Club.

• He was recently named to the Wooden Award and Naismith Midseason Top 30 lists.

Same Game, New Number

• Irish fans and opponents will not see the familiar No. 2 worn by **Tory Jackson** in his first three seasons as he has switched jersey numbers and is wearing No. 3 in 2009-10.

Points a Plenty

• Notre Dame has scored 80-plus points in 16 of 29 contests this season and scored 90-plus points on seven occasions.

• The Irish topped the 90-point mark for the second time in as many outings in the 93-78 win over Providence on Dec. 30.

• In a 101-69 victory over Bucknell on Dec. 22, the Irish topped the 100-point mark for the first time this season and the 12th time during Mike Brey's tenure.

• Currently, Notre Dame is averaging 79.1 ppg.

• Through its first five games, Notre Dame was averaging 86.8 points per game and yielding just 66.6 to its opponents. The Irish opened up the season scoring 80 or more points in all five games. The last time Notre Dame topped the 80-point mark in the first five games of a season was in 1978-79.

Irish Aim For Fourth Straight 20-Win Season

• Notre Dame will be looking for its fourth straight 20-win season in 2009-10. The Irish recorded a 24-8 record in 2006-07, finished 25-8 in 2008-09 and posted a 21-15 mark in 2008-09. Notre Dame last had three consecutive 20-win campaigns in head coach Mike Brey's first three seasons from 2000-03. The last time Irish teams reached the 20-win mark in four straight campaigns was from 1983-89 when those Notre Dame squads under former head coach Digger Phelps had six consecutive 20-win seasons.

Postseason Stretch

• Notre Dame has earned appearances in the postseason in each of the last 10 years — it's the longest stretch in school history. The Irish have been in the NCAA Tournament on five occasions and in the National Invitation Tournament five times during this current stretch.

• Under 10th-year head coach Mike Brey, Notre Dame has played in the NCAA five times and NIT four times. The Irish advanced to the NCAA Sweet 16 in 2003.

Non-Conference Home Win Streak Snapped

• Notre Dame had its 41-game non-conference home win streak snapped on Dec. 12 in its 87-85 loss to Loyola Marymount. The Irish last lost to a non-conference opponent at home when they suffered a 71-57 setback to Michigan on Dec. 3, 2005.

The Captains

• Seniors Luke Harangody, Tory Jackson and Jonathan Peoples have been voted captains for the 2009-10 season.

The One And Only

• Luke Harangody reached a milestone never before achieved by an Irish basketball player — 2,000 points and 1,000 rebounds — on Dec. 1 against Idaho State. He scored his 2,000th career point against the Bengals and reached the 1,000-rebound mark with his 15 boards against Kennesaw

2009-10 BIG EAST STANDINGS

(as of games played on March 1)

	Overall Becord	BIG EAST
"	Record	Record
#\$Syracuse	27-2	14-2
\$Villanova	23-5	12-4
^West Virginia	23-6	12-5
^Pittsburgh	22-7	12-5
^Marquette	19-9	10-6
^Louisville	19-10	10-6
Georgetown	19-9	9-8
Notre Dame	19-10	8-8
USF	17-11	7-9
Seton Hall	16-11	7-9
Connecticut	17-12	7-9
Cincinnati	16-12	7-9
St. John's	15-13	5-11
Rutgers	15-14	4-11
Providence	12-16	4-12
DePaul	8-20	1-15

- clinched regular season title

- \$ clinched BIG EAST Championship first-round bye
- ^ clinched bye to BIG EAST Championship quarterfinal

Players of the Week

Nov. 23 - Wes Johnson (Syracuse) Nov. 30 - Da'Sean Butler (West Virginia) Dec. 7 - Scottie Reynolds (Villanova) Dec. 14 - Greg Monroe (Georgetown) Dec. 21 - Dominique Jones (USF) Dec. 28 - Devin Ebanks (West Virginia) Jan. 4 - Ashton Gibbs (Pittsburgh) Jan. 11 - Luke Harangody (Notre Dame) Jan. 18 - Scottie Reynolds (Villanova) Jan. 25 - Dominique Jones (USF) Feb. 1 - Dominique Jones (USF) Feb. 3 - Luke Harangody (Notre Dame) Feb. 15 - Scottie Reynolds (Villanova) Feb. 22 - Kemba Walker (Connecticut) March 1 - Rick Jackson (Syracuse)

Rookies of the Week

Nov. 23 - Lance Stephenson (Cincinnati) Nov. 30 - Hollis Thompson (Georgetown) Dec. 7 - Brandon Triche (Syracuse) Dec. 14 - Lance Stephenson (Cincinnati) Dec. 21 - Maalik Wayns (Villanova) Dec. 28 - Brandon Triche (Syracuse) Jan. 4 - Maalik Wayns (Villanova) Jan. 11 - Alex Oriakhi (Connecticut) Jan. 18 - Vincent Council (Providence) Jan. 25 - Maalik Wayns (Villanova) Feb. 1 - Cashmere Wright (Cincinnati) Feb. 8 - Dane Miller (Rutgers) Feb. 15 - Dane Miller (Rutgers) Feb. 22 - Dane Miller (Rutgers) March 1 - Lance Stephenson (Cincinnati)

Notre Dame Weekly Honor Roll Honorees

Luke Harangody (Nov. 23, Dec. 21, Jan. 4) Tim Abromaitis (Dec. 7, Jan. 25) Ben Hansbrough (March 1)



State on Nov. 24 to become only the fifth player in the 105year history of the program to accomplish that feat.

• Harangody currently ranks second all-time in Notre Dame history with 2,425 points along with standing second with 1,198 rebounds.

• While he is the only player in Notre Dame basketball history with 2,000 points and 1,000 rebounds, he is one of only five players to have scored 1,000 points and grabbed 1,000 rebounds, The others are:

Tom Hawkins (1956-59): 1,746 points, 1,318 rebounds Bob Whitmore (1966-69): 1,580 points, 1,043 rebounds LaPhonso Ellis (1988-92): 1,505 points, 1,075 rebounds Walter Sahm (1962-65): 1,077 points, 1,146 rebounds

Jackson Tops 600 Career Assists

• Tory Jackson became the second player in school history to reach 600 career assists with his three assists against Cincinnati on Jan. 16. He has 672 in 130 career outings to rank second all-time in that category. Chris Thomas (2001-05) is Notre Dame's career assists leader with 833.

Elder Statesman

 Mike Brey is in his 10th season along the Irish sidelines and is the third-longest tenured coach in the BIG EAST, behind only Jim Boeheim of Syracuse and Jim Calhoun of Connecticut. Brey stands sixth all-time in the BIG EAST with 100 victories (100-77 overall that includes regular-season and tournament contests). He is the sixth coach in BIG EAST history to record 100 conference wins.

BIG EAST All-Time Winningest Coaches By Victories (Includes conference regular-season and championship

games)	
1. Jim Boeheim, Syracuse	370
2. Jim Calhoun, Connecticut	288
3. John Thompson, Georgetown	231
4. Lou Carnesecca, St. John's	139
5. Rollie Massimino, Villanova	123
6. Mike Brey, Notre Dame	100

Jackson Becomes 50th 1,000-Point Scorer in Notre Dame History

• Tory Jackson became the 50th player in program history to score 1,000 career points when he reached that mark against Bucknell on Dec. 22. He owns a scoring average of 8.9 points and has played in all 129 games of his Irish career.

• With 672 career assists, he is just the fourth player in school history with 1,000 career points and 500 assists.

• The three other Irish players with 1,000 points and 500 assists are:

Chris Thomas (2001-05): 2,195 points, 833 assists David Rivers (1984-88): 2,011 points, 586 assists Elmer Bennett (1956-59): 1,488 points, 516 assists

A BEN-e-ful Debut

 Senior guard Ben Hansbrough had a successful debut in an Irish uniform against North Florida in the season opener as he scored 19 points and dished off four assists in 31 minutes. Hansbrough was 5-6 from the field in the contest.

• He finished 5-5 from three-point range and in the process tied a Purcell Pavilion record for three-point field goal percentage.

• Hansbrough has scored in double figures 21 times this season. He deposited a season-high 22 points against IUPUI on Dec. 9 and netted his second 20-plus point outing of the season against Louisville as he tossed in 21 and also finished with 21 in the win at Georgetown.

• He had a career-best nine-game doublefigure scoring streak snapped against USF on Jan. 5. Hansbrough currently is riding an eight-game doublefigure scoring streak.

Hansbrough has notched two doubledoubles this season. He registered his first career double-double

Free-Throw Shooting in Final Five Minutes and Overtime:					
Tim Abromaitis	14-18 (.778)				
Tim Andree	0-0 (.000)				

Joey E Mike Jack (Luke Ben F Tory J Tom k Tom k Tyron Ionat Carle Total

Tim Abromaitis	14-18 (.778)
Tim Andree	0-0 (.000)
Joey Brooks	2-4 (.500)
Mike Broghammer	3-7 (.429)
Jack Cooley	3-8 (.375)
Luke Harangody	22-28 (.786)
Ben Hansbrough	26-35 (.743)
Tory Jackson	13-20 (.650)
Tom Knight	0-0 (.000)
Tom Kopko	0-0 (.000)
Tyrone Nash	17-22 (.773)
Jonathan Peoples	6-6 (1.000)
Carleton Scott	0-0 (.000)
Total	106-148 (.716)
Opponents	108-136 (.794)

with 10 points and 10 assists against Providence in the BIG EAST opener on Dec. 30. Hansbrough was one of three Irish players to record a double-double against DePaul on Jan. 23. He had 15 points and a career-high 10 rebounds versus the Blue Demons.

BIG EAST Debut

• Ben Hansbrough didn't display any jitters in his BIG EAST debut as he recorded his first career double-double with 10 points and career-high 10 assists against Providence on Dec. 30. He also had a then career-high eight rebounds in the contest. Hansbrough followed that up with 14 points against Connecticut on Jan. 2.

• In Notre Dame's win over West Virginia on Jan. 9, Hansbrough matched his career-high with 10 assists while not committing a turnover in 39 minutes. He also grabbed a then personal best nine rebounds. He also did not commit a turnover in 39 minutes of action against Cincinnati.

• In Notre Dame's last 14 games, spanning 549 minutes, he as turned the ball over just 27 times.

Making It Count

 Junior forward Tim Abromaitis, who played in just 12 games as a freshman in 2007-08 and did not play at all during the 2008-09 campaign, has had more than timely contributions in Notre Dame's 28 games as he is averaging 17.4 points (second leading scorer) and 4.8 rebounds this season.

 Abromaitis has scored in double figures in all but three games and topped the 20-point mark on eight occasions.

 Making his first career start in Notre Dame's win over UCF on Dec. 6, he scored a career-high 31 points as he connected on 10-17 shots from the field, 3-7 from three-point range and was 8-9 from the charity stripe.

 Abromaitis registered the second 30-plus outing of his career on Jan. 23 as he led the Irish with 30 points versus DePaul as he connected on 9-16 shots from the field and was 5-9 from three-point range. It marked the most points ever for Abromaitis in a BIG EAST game and came off a 26-point effort against Syracuse in which he connected on 10 field goals (five from three-point range). He also had 29 points against Louisville as he connected on 11-of-18 shots from the field.

• He recorded his first career double-double against Rutgers when he scored 17 points and grabbed a career-high 10 rebounds.



• He is shooting 52.2 percent from the field (163-312) and 47.3 from three-point range (79-167) and 88.4 percent from the free-throw line (99-112). He leads the Irish in both three-point and free-throw percentage.

• Abromaitis scored in double figures in Notre Dame's first seven games and in 26 games overall.

• Abromaitis stands third nationally in three-point field goal percentage (.473).

Nearly Perfect

• **Tim Abromaitis** went 8-9 from the charity stripe against UCF on Dec. 6 and missed not only his first free throw of the season, but also the first one of his career. Prior to the miss, he had been good on all 21 of his free throw attempts.

• Abromaitis was a perfect 12-12 from the line in the loss to Seton Hall on Feb. 11. That marked his most made shots and attempts from the line.

• He hit a career-best 32 consecutive free throws prior to missing the front end of a one-and-one against St. John's on Feb. 14.

• Overall in his career, he has converted on 106 of 119 attempts (.891).

Rock Solid

• Notre Dame's backcourt tandem of seniors **Tory Jackson** and **Ben Hansbrough** have combined for 299 assists and they have turned the ball over just 110 times.

• Jackson owns a 2.67 assist-to-turnover ratio (163 assists, 61 turnovers), while Hansbrough stands at 2.76 (136 assists, 49 turnovers). Jackson is 13th nationally in that category, while Hansbrough is ninth. Notre Dame is the only school in the country with two players in the top 13 in assist-to-turnover ratio.

• Jackson is averaging a turnover every 17.5 minutes, while Hansbrough is averaging a turnover every 20.5 minutes.

• Against Providence, they dished off 17 of the team's 21 assists and accounted for 17 of the team's 21 assists against West Virgnia.

• In Notre Dame's 15 conference games, they have combined for 170 of the team's 271 assists (.627) and have turned the ball over just 74 times while playing a combined 1,221 minutes.

The Peoples' Choice

• Senior guard **Jonathan Peoples** scored a career-high 23 points and matched his personal best with six rebounds against Providence on Dec. 30. He was 6-7 from the field and 5-5 from three-point range. He connected on his first five shots (all from three-point range) and had already eclipsed his career high with 17 first-half points.

• Peoples started the first eight games of the 2009-10 campaign and also started against St. John's on Feb. 14. He has made 11 starts during his career. In the season-opening win over North Florida, he played a career-high 30 minutes in the contest and notched his third career double-figure outing as he scored 11 points on 4-7 shooting, including a 3-5 performance from three-point range. Peoples also reached double figures against Long Beach State as he scored 10 points.

• Overall in his career he has scored in double figures in five games.

Cool Carleton

• Junior forward **Carleton Scott** has produced several solid outings this season for the Fighting Irish.

• In his third career start, Scott netted a career-high 17 points and matched a season-high with nine rebounds in Notre Dame's road win at Georgetown. Scott hit on seven-of-eight shots from the field and made three of his four three-point attempts. He also blocked three shots.

• Scott made his first career start against Louisville on Feb. 17 and finished with a then career-high nine points, six rebounds and three blocked shots in a career-best 34 minutes. He also started against Pittsburgh on Feb. 24 and registered six points and four rebounds.

• Scott notched seven points and two assists along with grabbing a career-high 11 rebounds against Kennesaw State on Nov. 24.

• He had seven points and eight rebounds against Northwestern on Nov. 27.

• Scott scored eight points on 4-4 shooting against Idaho State on Dec. 1.

• He had a career-high four blocks against Bucknell on Dec. 22.

Hitting The Boards

• **Tyrone Nash** had one of the most complete outings of the season against DePaul on Jan. 23 as he recorded his first career double-double with 13 points and 10 rebounds.

• He had a career-high 16-point outing against St. John's on Feb. 14.

• Nash deposited 13 points and grabbed seven rebounds along with dishing out three assists againt Pittsburgh on Feb. 24.

• Nash has hauled in 10 or more rebounds two times this season and he has scored in double-figures on 12 occasions, including three times in the past five games.

Hammer Time

• Freshman **Mike Broghammer** has become a crowd favorite and has been affectionately dubbed "The Hammer" by the Irish student body.

• Broghammer played a then career-high nine minutes against Idaho State on Dec. 1 and finished with three points and three rebounds. He tallied four points in seven minutes of play against IUPUI on Dec. 9.

• He played a personal-best 10 minutes against Louisville and finished with two points, a rebound and two steals.

Getting In The Act

• Joey Brooks and Jack Cooley had "coming out parties" of their own on Dec. 22 against Bucknell. Brooks played a career-high 12 minutes off the bench and Cooley saw 11 minutes of action as a reserve. Brooks scored 12 points and dished off two assists, while Cooley scored five points, grabbed eight rebounds and blocked two shots.



Now That's Something To Talk About

• Notre Dame has won 68 of its last 74 home games that included a school-record 45-game win streak from 2006-09. The Irish also tied a BIG EAST mark by winning 20 straight conference home games during that time period. Notre Dame became the first BIG EAST team in conference history to record back-to-back undefeated seasons at home after finishing 17-0 in '06-'07 and 18-0 in '07-'08. Here's a look at the dominance of the Irish over the course of the last 74 contests at home:

	Notre Dame	Opponents			
FG Pct.	2074-4392 (.472)	1848-4528 (.408)			
3-FG Pct.	646-1577 (.410)	507-1526 (.332)			
Points/Avg.	6,072 (82.1 ppg.)	4,892 (66.1 ppg.)			
Margin of Victory +1,180 points (+15.9 per game)					

Notre Dame has shot .500 or better in 30 of 74 games; opponents have shot .500 or better in 7 of 74 games. There have been 49 wins by 10-plus points; 24 wins by 20-plus points; 15 wins by 30-plus points; 5 wins by 40-plus points; and 1 win by 50-plus points.

Statistical Champions

• Notre Dame finished first nationally in 2008-09 in two statistical categories — turnovers (9.5) and assist to turnovers (1.75).

• In 2007-08, the Irish led the nation in assists with 18.4 per game.

105 Years Young

• The 2009-10 campaign marks the 105th season of basketball at Notre Dame and the 15th season as a member of the BIG EAST Conference. Notre Dame teams have posted a 1670-918 record for a .645 winning percentage. In 15 seasons as a member of the BIG EAST, the Irish own a 131-121 (.519) record all-time in conference regular-season play.

BIG EAST Turnaround

• During head coach Mike Brey's tenure, Notre Dame has had only two losing seasons in BIG EAST play — 6-10 in 2005-06 and 8-10 in 2008-09. Since the '05-'06 campaign when the Irish finished 6-10 after beginning the BIG EAST campaign with a 1-8 record, Notre Dame has gone 46-29 (.613) over the last 75 regular-season league games.

BIG EAST Formula For Success

• Since his arrival at Notre Dame, Mike Brey has led the Irish to a 96-68 (.585) record in BIG EAST regular-season games and a 4-9 mark in tournament play for an overall record of 100-77 (.565) against league foes. In Brey's first season, the Irish posted their first-ever winning record in BIG EAST play and won the league's West Division title with an 11-5 mark. Prior to Brey's arrival at Notre Dame, Irish teams had a 35-53 (.398) regular-season record from 1995-2000.

368 And Counting

• Entering tonight's contest against Connecticut, Notre Dame has hit at least one three-pointer in 368 straight games, a mark that dates back to the 1998-99 campaign. The last time an Irish team failed to hit a three-pointer in a game was in a 101-70 loss to Connecticut at the Hartford Civic Center on Jan. 12, 1999 as Notre Dame finished 0-7 from beyond the arc. In 2008-09, the Irish set a single-season three-point record with 319.

Living Large At The Line

• Notre Dame is shooting 73.2 percent from the free throw line, led by **Tim Abromaitis**' 88.4 percent accuracy as he has connected on 99-112 from the charity stripe. As a team, the Irish have outscored their opponents 470-350 from the line, while attempting 166 more free throws (5.7 per game). Notre Dame is 470-642 from the free-throw line, while opponents have made 73.5 percent (350-476).

Irish Sign Three Guards In Early Signing Period

 Irish head coach Mike Brey signed a trio of guards during the early signing period in November: Eric Atkins (Columbia, Md./Mount St. Joseph/6-1, 170); Alex Dragicevich (Northbrook, Ill./Glenbrook North/6-6, 210) and Jerian Grant (Bowie, Md./DeMatha/6-5, 180). Atkins averaged 23.4 points, 6.0 assists, 5.1 rebounds and 3.2 steals en route to earning Baltimore Catholic League player-of-the-year honors and first team all-Baltimore Metro honors. Dragicevich led his Glenbrook North squad to a 23-5 record in 2008-09 while averaging 20.9 points, 6.9 rebounds and 3.5 assists and being selected as the Central Suburban League North Player of the Year. Grant will be one of three members from the current Notre Dame men's basketball family who attended DeMatha, which also is the alma mater of Brey and assistant Rod Balanis. As a junior, he averaged 7.1 points, 6.2 rebounds and 6.0 assists and led his team to a final 32-4 mark and the Washington Catholic Athletic Conference regular-season and tournament titles.

It's Academic

• The Irish finished the 2009 fall semester with a 2.966 grade point average. The Irish starting five posted a GPA of 3.150 with four of five starters earning better than a 3.00. **Tim Abromaitis** led the way with 3.834, while **Luke Harangody** had a 3.133.

• Notre Dame has achieved a GPA of 3.00 and above in nine of the last 12 semesters and its cumulative grade index has been above a 3.00 in 11 consecutive semesters spanning five-and-a-half years.

• Members of the 2008-09 Irish squad earned a 3.151 GPA following the 2008 fall semester, and, for the academic year, produced a 3.165 GPA.

• Notre Dame won the BIG EAST Academic Sport Excellence Award for men's basketball for the second time in as many years last season. The BIG EAST began recognizing the highest collective grade-point averages in each conference sport in 2008. The Irish men's basketball team has won it each of the two years it has been presented and joined two other Notre Dame squads (men's swimming and diving and women's tennis) as recipients in 2009.

• Seven players were named to the 2008-09 BIG EAST Academic All-Star Team, while 10 of the 14 members of the squad earned a grade point average of 3.00 or better in the spring semester.



Trends Under Brey

• Under Irish head coach Mike Brey, Notre Dame always has been a team that has had a high number of assists and very few turnovers. Here's a look a the Irish under Brey:

	FGs	Assts	TOs	Asst/Bskt	Asst/TO
2000-01	814	527	434	.647	1.21
2001-02	934	629	435	.673	1.45
2002-03	917	558	446	.609	1.25
2003-04	766	434	329	.567	1.32
2004-05	671	415	341	.618	1.22
2005-06	772	468	364	.606	1.29
2006-07	869	552	414	.635	1.33
2007-08	914	608	429	.665	1.42
2008-09	988	601	343	.608	1.75
2009-10	796	515	305	.647	1.69

Irish On The Road Under Brey			
	Away	Neutral	Överall
2009-10	2-6	1-1	3-7
2008-09	3-8	3-4	6-12
2007-08	5-4	3-4	8-8
2006-07	3-5	3-3	6-8
2005-06	4-7	0-2	4-9
2004-05	4-6	0-1	4-7
2003-04	6-5	2-1	8-6
2002-03	4-5	6-3	10-8
2001-02	8-4	5-3	13-7
2000-01	6-4	2-2	8-6
Totals	45-54	25-24	70-78
	(.455)	(.510)	(.473)



Irish Record Watch (Career)

		mish keedi
<u>SCORING</u>		
1. Austin Carr	1968-71	2,560
2. Luke Harangody	2006-present	2,425
3. Adrian Dantley	1973-76	2,223
4. Chris Thomas	2001-05	2,195
5. Pat Garrity	1994-98	2,085
SCORING AVERAGE		
1. Austin Carr	1968-71	34.6
2. Adrian Dantley	1973-76	25.8
3. Tom Hawkins	1956-59	23.0
4. John Shumate	1972-74	22.6
5. Troy Murphy	1998-01	21.4
6. Bob Arnzen	1966-69	20.3
7. Luke Harangody	2006-present	19.6
8. Ron Reed	1962-65	18.9
9. Pat Garrity	1994-98	18.8
Robert Whitmore	1966-69	18.8
FIELD GOALS MADE	1069 71	1 017
1. Austin Carr	1968-71	1,017
2. Luke Harangody	2006-present	917
3. Adrian Dantley	1973-76	804
4. Pat Garrity	1994-98	748
5. Chris Thomas	2001-05	713
FIELD GOALS ATTEM	PTED	
1. Luke Harangody	2006-present	1,926
2. Austin Carr	1968-71	1,925
3. Chris Thomas	2001-05	1,863
4. Tom Hawkins	1956-59	1,636
5. David Rivers	1984-88	1,593
FREE THROWS MADE	:	
1. Adrian Dantley	1973-76	615
2. Troy Murphy	1998-01	587
3. David Rivers	1984-88	583
4. Luke Harangody	2006-present	551
5. Austin Carr	1968-71	526
6. Pat Garrity	1994-98	
7. Chris Thomas		489
	2001-05 1977-81	467
8. Kelly Tripucka	1983-87	461
9. Donald Royal	1952-55	449
10. Jack Stephens	1952-55	426
FREE THROWS ATTEM		
1. Adrian Dantley	1973-76	769
2. Troy Murphy	1998-01	755
3. David Rivers	1984-88	717
4. Luke Harangody	2006-present	705
5. Jack Stephens	1952-55	686
6. Pat Garrity	1994-98	655
7. Austin Carr	1968-71	646
8. Tom Hawkins	1956-59	583
9. Kelly Tripucka	1977-81	578
10. Donald Royal	1983-87	576
,		

REBOUNDS		
1. Tom Hawkins	1956-59	1,318
2. Luke Harangody	2006-present	1,198
3. Walter Sahm	1962-65	1,146
4. LaPhonso Ellis	1988-92	1,075
5. Robert Whitmore	1966-69	1,043
		1,010
REBOUNDING AVERA	GE	
1. Walter Sahm	1962-65	16.9
2. Tom Hawkins	1956-59	16.7
3. Ron Reed	1962-65	14.3
4. Michael Graney	1957-60	13.3
5. Robert Whitmore	1966-69	12.4
6. John Shumate	1972-74	11.6
7. Bob Arnzen	1966-69	11.5
8. LaPhonso Ellis	1988-92	11.1
9. Collis Jones	1968-71	10.4
10. Ryan Humphrey	2000-02	10.0
11. Troy Murphy	1998-01	9.8
Adrian Dantley	1973-76	9.8
13. Luke Harangody	2006-present	9.7
14. Armand Reo	1959-62	9.3
	1555 62	5.5
ASSISTS		
1. Chris Thomas	2001-05	833
2. Tory Jackson	2006-present	672
3. David Rivers	1984-88	586
4. Tim Singleton	1987-91	549
5. Martin Ingelsby	1997-01	526
ASSISTS AVERAGE		
1. Chris Thomas	2001-05	6.5
2. Doug Gottlieb	1995-96	5.7
3. Jackie Meehan	1968-71	5.3
4. Tory Jackson	2006-present	5.2
5. David Rivers	1984-88	5.0
6. Tim Singleton	1987-91	4.9
7. Martin Ingelsby	1997-01	4.3
8. Elmer Bennett	1988-92	4.2
9. Rich Branning	1976-80	4.1
10. John Paxson	1979-83	3.7
		400 144
THREE-POINT FIELD C		
1. Joe Fredrick	1986-90	.490
2. Tim Abromaitis	2007-present	.457
3. Kyle McAlarney	2005-09	.434
4. Ryan Ayers	2005-09	.424
Martin Ingelsby	1997-01	.424
6. Chris Quinn	2002-06	.417
7. David Graves	1998-02	.411
8. Rob Kurz	2004-08	.409
9. David Rivers	1984-88	.406
Russell Carter	2003-07	.406



BLOCKED SHOTS 1. Jordan Cornette	2001-05		201
2. LaPhonso Ellis	1988-92		200
	2000-02		166
 Ryan Humphrey Torin Francis 	2000-02		157
5. Troy Murphy	1998-91		126
6. Rob Kurz	2004-08		122
7. Matt Gotsch	1993-97		97
8. Luke Harangody	2006-present		94
9. Phil Hickey	1995-99		84
BLOCKED SHOT AVER	AGE		
1. Ryan Humphrey	2000-02		2.8
2. LaPhonso Ellis	1988-92		2.1
3. Jordan Cornette	2001-04		1.6
4. Torin Francis	2002-05		1.4
5. Troy Murphy	1998-01		1.3
6. Rob Kurz	2004-08		1.1
7. Matt Gotsch	1993-97		1.0
8. Phil Hickey	1995-99		0.8
Luke Harangody	2006-present		0.8
10. Tracy Jackson	1977-81		0.7
STEALS			
1. Chris Thomas	2001-05		244
2. David Graves	1998-02		202
3. David Rivers	1984-88		201
4. Tory Jackson	2006-present		197
5. Chris Quinn	2002-06		155
J. Chinis Quinni	2002-00		155
STEALS AVERAGE			
1. Chris Thomas	2001-04		1.9
2. David Rivers	1984-88		1.7
3. David Graves	1998-02		1.6
4. Tory Jackson	2006-present		1.5
5. Doug Gottlieb	1995-96		1.3
Ryan Hoover	1992-96		1.3
Chris Quinn	2002-05		1.3
Tim Singleton	1987-91		1.3
Bill Hanzlik	1976-80		1.3
GAMES STARTED	2001.05	100	
1. Chris Thomas	2001-05	128	
2. Matt Carroll	1999-03	125	
3. David Rivers	1984-88	116	
Tory Jackson	2006-present	116	
5. Torin Francis	2002-06	113	
6. Pat Garrity	1994-98	111	
7. Luke Harangody	2006-present	108	
8. David Graves	1998-02	107	
GAMES PLAYED			
1. Matt Carroll	1999-03	133	
2. David Graves	1998-02	130	
Tory Jackson	2006-present	130	
4. Chris Thomas	2000-present 2001-05	128	
Luke Zeller	2001-05	128	
	1998-02	120	
6. Harold Swanagan			
7. Jordan Cornette	2001-05	126	
8. Elmer Bennett	1988-92	124	
Luke Harangody	2006-present	124	
Jonathan Peoples	2006-present	124	

Miscellaneous Irish Stats...

Career Games In Double Figures

Luke Harangody	111
Tory Jackson	52
Ben Hansbrough	47 (21 at Notre Dame)
Tim Abromaitis	26
Tyrone Nash	13
Jónathan Peoples	5
Joey Brooks	1
Carleton Scott	1

Career Games With 30-Plus Points

Luke Harangody	14
Tim Abromaitis '	2

Career Games With 20-Plus Points

Luke Harangody	63
Tim Abromaitis	8
Ben Hansbrough	7 (3 at Notre Dame)
Tory Jackson	4
Jonathan Peoples	1

Career Games With 20-Plus Rebounds Luke Harangody 1

Career Games With 10-Plus Rebounds

Luke Harangody	64
Tyrone Nash	3
Tory Jackson	1
Carleton Scott	1
Ben Hansbrough	1 (1 at Notre Dame)
Tim Abromaitis	1

7

Career Games With 10-Plus Assists

Tory Jackson
Ben Hansbrough

2 (2 at Notre Dame)

Career Double-Doubles

Luke Harangody	63
Tory Jackson	3
Ben Hansbrough	2 (2 at Notre Dame)
Tyrone Nash	1
Tim Abromaitis	1

Number of Career Games ... Led Irish In **Tim Abromaitis** Tory Jackson Scoring Blocks Scoring Assists 6 6 91 4 4 Steals Rebounds Steals 66 1 Assists 3 Rebounds 3

Mike Brogham Steals	nmer 1
Joey Brooks Steals	2
Jack Cooley Steals Blocks	1 1

Ben Hansbrough 3 3 Scoring

Rebounds	3
Assists	13
Steals	11
Blocks	3

Luke Harangody

V I
70
77
41
17
5

Blocks	10
Tyrone Nash Steals Blocks Rebounds Assists	9 14 5 4
Jonathan People Scoring Steals Assists Blocks	es 1 16 5 5
Carleton Scott Blocks	17

3 3

Steals

Rebounds

Notre Dame Highs and Lows Under Mike Brey

Notre Dame – Team Game Highs (1st Half)

Notre Dame – Team Game Figns (Tst Hall)
Points
Field Goals Made
24 vs. Syracuse (1/30/07)
Field Goals Attempted 43 vs. New Hampshire (11/16/01)*
43 vs. Šyracuse (1/30/07)
Field Goal Percentage
3 PT Field Goals Made 14 vs. South Dakota (12/2/08)*
3 PT Field Goals Attempted
3 PT Field Goals Percentage85.7% (6-7) vs. West Virginia (1/9/10)*
Free Throws Made
Free Throws Attempted 24 vs. Liberty (11/22/09)*
Free Throw Percentage 100.0% on 16 occasions
Total Rebounds
Offensive Rebounds15 vs. Savannah State (12/22/08)*
Defensive Rebounds24 vs. Northern Illinois (12/8/07)*
Assists
Steals12 vs. New Hampshire (11/16/01)*
Blocked Shots
Turnovers 14 vs. Monmouth (11/16/07)
Fouls11 vs. Villanova (1/8/05)*

Notre Dame - Team Game Highs (2nd Half)

Notre Dame – Team Game Highs (Total)

Notre Dame – Team Game Fights (Total)
Points
Field Goals Made
Field Goals Attempted
Field Goal Percentage 66.7% (34-51) vs. Pittsburgh (1/30/02)*
3 PT Field Goals Made 19 vs. South Dakota (12/2/08)*#
3 PT Field Goals Attempted
3 PT Field Goals Percentage 72.7% (16-22) vs.Loyola Chicago
(11/22/00)*#
Free Throws Made 33 vs. Seton Hall (2/18/06)
Free Throws Attempted
Free Throw Percentage
100% (19-19) vs. Villanova (1/8/05)#*
Total Rebounds
Offensive Rebounds
Defensive Rebounds
Assists
Steals
Blocked Shots
Turnovers
Fouls
8

Notre Dame – Team Game Lows (1st Half)

Notic Dame – Icam Game Lows (1st Han)
Points
Field Goals Made 6 vs. Connecticut (2/21/04)
Field Goals Attempted
Field Goal Percentage 18.8% (6-32) vs. Connecticut (2/21/04)
3 PT Field Goals Made 0 vs. West Virginia (1/7/04)
3 PT Field Goals Attempted4 vs. St. Louis (11/28/09)
3 PT Field Goals Percentage 0.0% (0-7) vs. West Virginia (1/7/04)*
0.0% (0-10) vs. Michigan (12/3/05)*
Free Throws Made0 on eight occasions
Free Throws Attempted 0 on six occasions
Free Throw Percentage0.0% on seven occasions
Total Rebounds
Offensive Rebounds0 vs. West Virginia (1/9/10)*
Defensive Rebounds
Assists1 vs. Villanova (1/27/07)*
Steals 0 on six occasions
Blocked Shots0 on 29 occasions
Turnovers0 vs. DePaul (1/23/10)*
Fouls0 vs. Samford (12/30/04)*

Notre Dame – Team Game Lows (2nd Half)

Notre Dame – Team Game Lows (2nd Hail)
Points
Points
Field Goals Attempted
Field Goal Percentage
3 PT Field Goals Made 0 vs. Loyola Marymount (11/22/08)
Ó vs. Connecticut (1/12/99)
0 vs. Providence (1/31/08)*
3 PT Field Goals Attempted 3 vs. Loyola Marymount (11/22/08)
3 PT Field Goals Percentage 0.0% (0-6) vs. Providence (1/31/08)*
Free Throws Made
Free Throws Attempted0 vs. Indiana (11/24/08)
Free Throw Percentage0.0% on three occasions
Total Rebounds
Offensive Rebounds 2 vs. Charleston Southern (11/26/04)
Defensive Rebounds
Assists
Steals
Blocked Shots0 on 22 occasions
Turnovers 0 vs. West Virginia (3/10/04)
Fouls

Notre Dame – Team Game Lows (Total)

Notice Dunice Team Gunice Lows (Total)
Points
Field Goals Made 13 vs. Rutgers (3/1/03)
Field Goals Attempted
Field Goal Percentage 24.5% (13-53) vs. Washington State (3/22/08)
3 PT Field Goals Made 1 vs. Pittsburgh (2/3/01)
3 PT Field Goals Attempted 8 vs. Pittsburgh (2/3/01)
3 PT Field Goals Percentage 10.5% vs. Rutgers (2/14/02)
Free Throws Made 1 vs. Connecticut (2/28/09)
Free Throws Attempted 4 vs. Pittsburgh (3/8/01)
Free Throw Percentage 20.0% (1-5) vs. Connecticut (2/28/09)
Iotal Rebounds
Total Rebounds
Offensive Rebounds
Offensive Rebounds
Offensive Rebounds
Offensive Rebounds
Offensive Rebounds
Offensive Rebounds

* Indicates game played at the Purcell Pavilion, Notre Dame, Ind. # Indicates school record



Opponent Highs and Lows Under Mike Brey

Opponent – Team Game Highs (1st Half)

Opponent – Team Game rights (1st rian)
Points
Field Goals Made
Field Goals Attempted 44, Georgetown (3/4/01)*
Field Goal Percentage 61.5% (16-26), UCF (12/6/09)*
3 PT Field Goals Made9, Syracuse (1/11/06)*
9, Lehigh (11/27/06)*
3 PT Field Goals Attempted19, Syracuse (1/11/06)*
3 PT Field Goal Percentage81.8% (9-11), Lehigh (11/26/06)*
Free Throws Made 14, Sacred Heart (11/18/00)*
Free Throws Attempted 19, Sacred Heart (11/18/00)*
Free Throw Percentage100.0%, on 17 occasions
Total Rebounds
Offensive Rebounds16, Northern Illinois (11/24/03)*
Defensive Rebounds
Assists
Steals
9, Marquette (1/12/08)
Blocked Shots 10, Connecticut (2/21/04)
Turnovers
Fouls

Opponent - Team Game Highs (2nd Half)

opponent lean oune mons (and m	
Points	Georgetown (4 OT) (2/9/02)
Field Goals Made	21, Syracuse (2/24/08)*
Field Goals Attempted	
Field Goal Percentage 68.2% (1	5-22), American (12/21/03)*
3 PT Field Goals Made	
3 PT Field Goals Attempted 22,	
3 PT Field Goal Percentage 100.0	
Free Throws Made2	4, Pittsburgh (2 OT) (1/4/06)
Free Throws Attempted3	
Free Throw Percentage	
Total Rebounds	Georgetown (4 OT) (2/9/02)
Offensive Rebounds	
Defensive Rebounds27,	Georgetown (4 OT) (2/9/02)
Assists1	9, Pittsburgh (2 OT) (1/4/06)
Steals	
Blocked Shots11,	
Turnovers15,	New Hampshire (11/16/01)*
Fouls	

Opponent – Team Game Highs (Total)

Opponent – ream Game ringhs (rotal)
Points 111, Georgetown (4 OT) (2/9/02)
Field Goals Made
Field Goals Attempted
Field Goal Percentage 63.0% (29-46), American (12/21/03)*
3 PT Field Goals Made14, Texas (12/7/02)
14, Lehigh (11/27/06)*
3 PT Field Goals Attempted 37, West Virginia (1/9/10)*
3 PT Field Goal Percentage73.7% (14-19), Lehigh (11/27/06)*
Free Throws Made
Free Throws Attempted
Free Throw Percentage (min. 8 att.) 100%, West Virginia (8-8)
Total Rebounds
Offensive Rebounds 27, Loyola (Chicago) (11/22/00)*
Defensive Rebounds
Assists
Steals
Blocked Shots 19, Connecticut (OT) (2/21/06)
Turnovers
Fouls

Opponent – Team Game Lows (1st Half)

Opponent – Team Game Lows (2nd Half)

Opponent – lean Game Lows	5 (Zhu fiali)
Points	
Field Goals Made	
Field Goals Attempted	
Field Goal Percentage	13.0% (3-23), Monmouth (11/16/07)
3 PT Field Goals Made	0, on eight occasions
	0.0% on nine occasions
	0, Monmouth (1/25/01)
Free Throws Attempted	1, Monmouth (1/25/01)
	0.0% (0-1), Monmouth (1/25/01)
~	0.0 % (0-1), West Virginia (1/9/10)*
Total Rebounds	7, American (12/21/03)*
	0, Kentucky (3/25/09)*
	0, on six occasions
Blocked Shots	0, on 21 occasions
	0, West Virginia (3/10/04)
	0, Pittsburgh (1/31/09)
	4, on four occasions

Opponent – Team Game Lows (Total)

Opponent – leam Game Lows (lota	al)
Points	
Field Goals Made	12, Bucknell (11/22/02)*
Field Goals Attempted	35, Rutgers (3/1/03)
Field Goal Percentage 21.19	% (12-57), Bucknell (11/22/02)*
3 PT Field Goals Made	
3 PT Field Goals Attempted	7, Seton Hall (2/5/03)
3 PT Field Goal Percentage5.9	% (1-17), Cincinnati (11/24/00)
Free Throws Made0, C	Charleston Southern (11/26/04)*
Free Throws Attempted0, C	Charleston Southern (11/26/04)*
Free Throw Percentage 0.0% (0-0), (Charleston Southern (11/26/04)*
Total Rebounds19,	Winston-Salem St. (11/29/06)*
Offensive Rebounds	
	3, West Virginia (2/1/06)
Defensive Rebounds	12, Georgetown (2/27/10)
Assists	5, Bucknell (11/22/02)*
Steals	
Blocked Shots	0, on 11 occasions
Turnovers	3, Marquette, (1/26/09)*
Fouls	7, Connecticut (1/24/09)*

* - Indicates games played at Purcell Pavilion, Notre Dame, Ind.

2009-10 Notre Dame Men's Basketball



Notre Dame Highs and Lows in a BIG EAST Game

Notre Dame – BIG EAST Team Game Highs (1st Half)

Notre Dame - BIG EAST Team Game Highs (2nd Half)

Notre Dame – DIG EAST learn Game Figns (2nu fian)	
Points	2)
Field Goals Made	
Field Goals Attempted63 vs. Georgetown (4OT) (2/9/02	2)
Field Goal Percentage))
3 PT Field Goals Made11 vs. St. John's (3/6/04	
3 PT Field Goals Attempted 24 vs. Pittsburgh (1/4/06	6)
3 PT Field Goals Percentage 71.4% (6-8) vs. Connecticut (2/21/05	5)
Free Throws Made 27 vs. Seton Hall (2/18/06	6)
Free Throws Attempted 30 vs. Seton Hall (2/18/06	
Free Throw Percentage 100.0% (13-13) vs. Villanova (1/8/05))*
)*
Total Rebounds 34 vs. Seton Hall (1/8/01	
Offensive Rebounds 18 vs. Seton Hall (1/8/01	1)
Defensive Rebounds)*
Assists	
Steals 6 vs. Villanova (1/17/07	
Blocked Shots 5 vs. Georgetown (2/27/10	
Turnovers	
Fouls	
0	

Notre Dame – BIG EAST Team Game Highs (Total)

Note Dame – Dig LAST leant Game ringhs (Total)
Points
Field Goals Made41 vs. Georgetown (4OT) (2/9/02)
Field Goals Attempted94 vs. Georgetown (4OT) (2/9/02)
Field Goal Percentage 66.7% (34-51) vs. Pittsburgh (1/30/02)*
3 PT Field Goals Made17 vs. St. John's (3/6/04)#
17 vs. Louisville (2/4/06)#
3 PT Field Goals Attempted
3 PT Field Goals Percentage61.9% (13-21) vs. Providence
Free Throws Made
Free Throws Attempted 42 vs. Cincinnati (1/15/08)*
Free Throw Percentage 100.0% (19-19) vs. Villanova (1/14/03)#*
Total Rebounds
Offensive Rebounds
Defensive Rebounds
Assists
Steals
Blocked Shots
Turnovers
Fouls
0

*Indicates game played at the Purcell Pavilion, Notre Dame, Ind. #Indicates school record

Notre Dame – BIG EAST Team Game Lows (1st Half)

Notre Dame – BIG EAST leant Game Lows (1st Hall)
Points
Field Goals Made 6 vs. Connecticut (2/21/04)
Field Goals Attempted 22 vs. St. John's (2/14/10)*
Field Goal Percentage 18.8% (6-32) vs. Connecticut (2/21/04)
3 PT Field Goals Made 0 vs. West Virginia (1/7/04)
0 vs. Connecticut (1/12/99)
3 PT Field Goals Attempted5 on three occasions
3 PT Field Goals Percentage8.3% (1-12) vs. Providence (1/21/03)
Free Throws Made0 on seven occasions
Free Throws Attempted 0 on six occasions
Free Throw Percentage0.0% on seven occasions
Total Rebounds10 vs. Pittsburgh (2/9/03)*
Offensive Rebounds 0 on four occasions
Defensive Rebounds
Assists1 vs. Villanova (1/27/07)*
Steals0 on five occasions
Blocked Shots0 on 17 occasions
Turnovers0 vs. DePaul (1/23/10)*
Fouls 2 vs. West Virginia (2/18/09)

Notre Dame - BIG EAST Team Game Lows (2nd Half)

Notic Danie – Dig EAST leant Game	
Points	23 vs. Georgetown (1/6/07)
Field Goals Made	5 vs. West Virginia (1/9/10)*
Field Goals Attempted	
Field Goal Percentage 26.3% (5	-19) vs. West Virginia (1/9/10)*
3 PT Field Goals Made	0 vs. Connecticut (1/12/99)
	0 vs. Providence (1/31/08)*
3 PT Field Goals Attempted	5 vs. Pittsburgh (1/31/09)
	5 vs. ŬSF (1/5/10)
3 PT Field Goals Percentage 0.0%	(0-6) vs. Providence(1/31/08)*
Free Throws Made	
Free Throws Attempted	2 on three occasions
Free Throw Percentage0.09	% (0-2) vs. Pittsburgh (1/12/04)
Total Rebounds	
Offensive Rebounds	
Defensive Rebounds	
Assists	2 vs. Boston College (2/4/04)
	2 vs. USF (2/7/10)*
Steals	0 on nine occasions
Blocked Shots	
Turnovers	0 vs. West Virginia (3/10/04)
Fouls	3 vs. West Virginia (1/7/04)*
	3 vs. Pittsburgh (2/24/10)*

Notre Dame - BIG EAST Team Game Lows (Total)

Notice Dame - DIG LAST learn Game Lows (lotal)	
Points 48 vs. Ge	orgetown (1/7/06)
Field Goals Made 13 vs	s. Rutgers (3/1/03)
Field Goals Attempted42 vs	. Miami (2/26/00)
Field Goal Percentage 29.7% (19-64) vs. Con	necticut (2/21/04)
3 PT Field Goals Made0 vs. Con	necticut (1/12/99)
3 PT Field Goals Attempted 6 vs. S	eton Hall (2/6/99)
3 PT Field Goals Percentage 10.5% vs.	Rutgers (2/14/02)
Free Throws Made1 vs. Con	necticut (2/28/09)
Free Throws Attempted 4 vs. F	Pittsburgh (3/8/01)
	ecticut (1/24/09)*
Free Throw Percentage 20.0% (1-5) vs. Con	necticut (2/28/09)
Total Rebounds	s. Rutgers (3/1/03)
Offensive Rebounds4 o	
Defensive Rebounds 17 vs. Geo	rgetown (2/27/10)
Assists	s. Rutgers (3/1/03)
7 vs. F	Pittsburgh (3/8/01)
Steals 1 vs. Ma	rquette (1/26/09)*
1 vs. C	Cincinnati (2/4/09)
Blocked Shots 0 vs. Ge	orgetown (1/6/07)
Turnovers2 vs.	
Fouls	
	-

*Indicates game played at the Purcell Pavilion, Notre Dame, Ind.



Opponent Highs and Lows in a BIG EAST Game

Opponent – BIG EAST Team Game High (1st Half)

Opponent – BIG EAST leam Ga	me High (Tst Half)
Points	
Field Goal Percentage65	.2% (15-23), Providence (2/21/96)*
3 PT Field Goals Made	9 on three occasions
3 PT Field Goals Attempted	
	19, Syracuse (1/11/06)*
3 PT Field Goals Percentage 1	00.0% (5-5), Connecticut (2/8/97)*
Free Throws Made	
Free Throw Percentage	
Total Rebounds	
	14, Georgetown (3/8/03)
Defensive Rebounds	
Assists	15, Seton Hall (2/11/10)
Blocked Shots	
Turnovers	
Fouls	15, Villanova (1/27/10)

Opponent - BIG EAST Team Game High (2nd Half)

Points	68, Georgetown (4OT) (2/9/02)
Field Goals Made	23, Georgetown (4OT) (2/9/02)
Field Goals Attempted	60, Georgetown (4OT) (2/9/02)
Field Goal Percentage 66	.7 % (20-30), Pittsburgh (3/5/05)*
3 PT Field Goals Made	
3 PT Field Goals Attempted	
3 PT Field Goals Percentage 83.	
Free Throws Made	
Free Throws Attempted	
Free Throw Percentage1	
Total Rebounds	
Offensive Rebounds	
Defensive Rebounds	
Assists	
Steals	
Blocked Shots	11, Georgetown (4 OT) (2/9/02)
Turnovers	10, Rutgers (1/31/04)
Fouls	

Opponent – BIG EAST Team Game High (Total)

opponent Dig E/151 ream Game	ingli (iotui)
Points	111, Georgetown (2/9/02)
Field Goals Made	41, Syracuse (3/4/03)*
Field Goals Attempted	
Field Goal Percentage 56.5	5% (34-60), Syracuse (1/17/04)*
3 PT Field Goals Made	
3 PT Field Goals Attempted	
3 PT Field Goals Percentage	
Free Throws Made	
Free Throws Attempted	
Free Throw Percentage	
Total Rebounds	
Offensive Rebounds	
Defensive Rebounds	
Assists	
Steals	
Blocked Shots	
Turnovers	
Fouls	
	, , ,

Opponent – BIG EAST Team Game Lows (1st Half)

Opponent – DIO LAST leant Gai	lie Lows (1st Hall)
Points	
Field Goals Made	
Field Goals Attempted	
	20.7% (6-29), Pittsburgh (1/12/02)
3 PT Field Goals Made	0 on eight occasions
3 PT Field Goals Attempted	
	0 on nine occasions
Free Throws Attempted	
Defensive Rebounds	5, Pittsburgh (2/24/10)*
Assists	
Steals	
Blocked Shots	0 on nine occasions
Turnovers	1 on three occasions*
Fouls	

Opponent – BIG EAST Team Game Lows (2nd Half)

Opponent – DIG EAST learn Game Lows (2nd Han)			
Points	21, Rutgers (1/14/03)*		
Field Goals Made	5, West Virginia (1/9/02)		
Field Goals Attempted	17, Boston College (1/9/96)		
	0, Connecticut (2/26/01)		
	2, Connecticut (2/28/09)		
3 PT Field Goals Percentage	0.0% (0-3), Connecticut (2/26/01)		
	0, on three occasions		
Free Throws Attempted			
	0, St. John's (1/23/07)		
Free Throw Percentage	0.0% on three occasions		
	9, Virginia Tech (2/22/03)*		
Offensive Rebounds	1, West Virginia (3/10/04)		
Assists			
	2, Louisville (2/17/10)		
Steals			
Blocked Shots	0, on 10 occasions		
	0, West Virginia (3/10/04)		
Fouls			

Opponent – BIG EAST Team Game Lows (Total)

Points	
Field Goals Made	
Field Goals Attempted	
Field Goal Percentage28.1	% (18-64), Georgetown (3/4/04)*
3 PT Field Goals Made	1, Georgetown (2/7/98)
	1, South Florida (2/15/06)*
3 PT Field Goals Attempted	
3 PT Field Goals Percentage	
Free Throws Made	
	1, Rutgers (2/25/09)*
Free Throws Attempted	
Free Throw Percentage	20.0% (1-5), Rutgers (2/25/09)*
Total Rebounds	
Offensive Rebounds	
Defensive Rebounds	
Assists	
Steals	
Blocked Shots	
Turnovers	
Fouls	

* Indicates game played at the Purcell Pavilion, Notre Dame, Ind.



Notre Dame recorded a ...

30-Point win	was on 12/22/09 - ND 101, Bucknell 69 (32 points)*
40-Point win	
50-Point win	

Notre Dame shot ...

60% on FGs	was on 12/22/09 - 60.7% (37-61) vs. Bucknell (ND 101 - Bucknell 69)*
65% on FGs	was on 1/30/02 - 66.7% (34-51) vs. Pittsburgh (ND 89 - Pittsburgh 76)*
90% on FTs	was on 1/30/10 – 90.0% (9-10) vs. Rutgers (ND 73 - Rutgers 74)

Notre Dame

Notre Dame
Won 10 games in a rowwas from 11/24/07 thru 1/5/08 (10 straight) Won 15 games in a rowwas from 12/31/53 thru 3/9/54 (18 straight)
Won 15 games in a rowwas from 12/31/53 thru 3/9/54 (18 straight)
Won 20 games in a rownever
Lost 5 games in a rowwas from 1/12/09 thru 2/7/09 (7 straight) Scored 100 pointswas on 12/22/09 (ND 101 - Bucknell 69)*
Scored 100 pointswas on 12/22/09 (ND 101 - Bucknell 69)*
- Scored 100 points on the road
- Scored 100 points on the road
- Scored 100 points and lost was on 3/20/71 (ND 106 - Houston 119) (NCAA Regional Semi-finals at Wichita, KS)
Allowed 100 points
Scored less than 50 points was on 3/22/08 vs. Washington State (ND 41 - Washington State 61)
Allowed less than 50 points was on 12/22/08 vs. Savannah State (ND 81 - Savannah State 49)*
Played an Overtime Game
Played an Overtime Game
Won on a "last second" shot
Had 5 double figure scorers was on 2/11/10 vs. Seton Hall (ND 87 – Seton Hall 90) Tory Jackson 25, Tim Abromaitis 18, Luke Harangody 13, Tyrone
Nash 13, Ben Hansbrough 10
Had 6 double figure scorers was on 12/14/03 vs. DePaul (ND 82 - DePaul 69) Jordan Cornette 17, Chris Thomas 13, Colin Falls 12, Torin Francis 12, Chris
Ouinn 12. Rick Cornett 10
Had 7 double figure scorers
Had two double-figure rebounders was on 1/23/10 vs. DePaul (ND 87 - DePaul 77) Luke Harangody 11, Tyrone Nash 10, Ben Hansbrough 10*
Had two players with double-doubleswas on 1/23/10 vs. DePaul (ND 87 - DePaul 77) Luke Harangody (24 pts, 11 rebs), Ben Hansbrough
(15 pts, 10 rebs), Tyrone Nash (13 pts, 10 rebs)*
Had three players with double-doubles . was on 1/23/10 vs. DePaul (ND 87 - DePaul 77) Luke Harangody (24 pts, 11 rebs), Ben Hansbrough (15
pts, 10 rebs), Tyrone Nash (13 pts, 10 rebs)*
Had two 30-point scorers Was on 2/18/06 vs. Seton Hall (ND 102 - Seton Hall 91) Chris Ouinn - 34, Colin Falls - 32
Had two 20-point scorers was on 2/17/10 vs. Louisville (2OT) (ND 89 - Louisville 91) Tim Abromaitis 29, Ben Hansbrough 21
Had three 20-point scorerswas on 3/8/07 vs. Syracuse (ND 89 - Syracuse 83) Russell Carter 24, Luke Harangody 20, Colin Falls 23
Made 10 three-point field goals
Commited 10 turnovers or less
Committed 5 turnovers or less (ND 87 – DePaul 77)*
Committed 25 turnovers
Forced 25 turnovers

An Irish player had ...

25+ points	was on 2/17/10 - Tim Abromaitis (29) vs. Louisville (2OT) (ND 89 - Louisville 91)
30+ points	
35+ points	was on 2/4/10 - Luke Harangody (37) vs. Cincinnati (ND 83 - Cincinnati 65)*
15 or more rebounds	
20 rebounds	was on 3/22/08 - Luke Harangody (22) vs. Washington State (ND 41 - Washington State 61)
	was on 2/7/10 - Luke Harangody (19 pts., 15 rebs.) vs. USF (ND 65 - USF 62)*
a "triple-double" was on 11/16/01 -	Chris Thomas (24 pts, 11 ast, 11 steals) vs. New Hampshire (ND 99 - New Hampshire 53)*
20 points and 10 rebounds	was on 2/4/10 - Luke Harangody (37 pts., 14 rebs.) vs. Cincinnati (ND 83 - Cincinnati 65)*
20 points and 20 rebounds	was on 1/8/01 - Troy Murphy (25 pts, 20 rebs) vs. Seton Hall (ND 76 - Seton Hall 78)
	was on 11/17/02 - Jordan Cornette (11) vs. Belmont (ND 76 - Belmont 48)*#
10 steals	was on 11/16/01 - Chris Thomas (11) vs. New Hampshire (ND 99, New Hampshire 53)*#

An opposing player had ...

All opposing player had	
	was on 2/17/10 - Samardo Samuels (36), Louisville (2OT) (ND 89 - Louisville 91)
30+ points	was on 2/17/10 - Samardo Samuels (36), Louisville (2OT) (ND 89 - Louisville 91)
35+ points	was on 2/17/10 - Samardo Samuels (36), Louisville (2OT) (ND 89 - Louisville 91)
a "double-double"	
a "triple-double"	was on 2/21/06 - Marcus Williams (18 pts, 10 rebs, 13 asts) Connecticut (ND 74 - Connecticut 75 - OT)
20 points and 20 rebounds	was on 1/31/09 - DeJuan Blair (23 pts., 22 rebs.), Pittsburgh (ND 80 - Pittsburgh 93)
	was on 2/11/10 - Eugene Harvey (10), Seton Hall (ND 87 - Seton Hall 90)
	was on 1/5/08 - Hasheem Thabeet (10), Connecticut (ND 73 - Connecticut 67)*
10 steals	
	e; #school record; @Purcell Pavilion record
0	



The Last Time In A BIG EAST Game...

Notre Dame Recorded a

30-Point winwas on 2/12/09 - ND 90, Louisville 57 (33 points)*
40-Point winnever
50-Point winnever
30-Point loss was on 1/7/99 – ND 62, Villanova 93 (31 points)

Notre Dame Shot ...

60% on FGs	
65% on FGs	was on 1/30/02 – 66.7% (34-51) vs. Pittsburgh (ND 89 - Pittsburgh 76)*
90% on FTs	was on 1/30/10 – 90.0% (9-10) vs. Rutgers (ND 73 - Rutgers 74)

Notre Dame

Notre Dame	
Won 5 BIG EAST games in a row	was from 1/26/08 thru 2/9/08 (5 straight)
Won 10 BIG EAST games in a row	never
Lost 5 BIG EAST games in a row	
Scored 100 points	
- Scored 100 points on the road	
-Scored 100 points on the neutral site	never
-Scored 100 points and lost	never
Allowed 100 points	
Scored less than 50 points	
Allowed less than 50 points	
Played an Overtime Game	
- Played in a Multi-Overtime Game	was on 2/17/10 (20T) at Louisville (ND 89 - Louisville 91)
Won on a "last second" shot	
Had 5 double figure scorers was on 2/11/10 vs	. Seton Hall (ND 87 – Seton Hall 90) Tory Jackson 25, Tim Abromaitis 18, Luke Harangody 13, Tyrone
That 5 double figure scorers was on 2/11/10 vs	Nash 13, Ben Hansbrough 10
Had 6 double figure scorers	Nasi 15, Den Halisbiougi 10
Had 7 double figure scorers	Nash 13, Ben Hansbrough 10
Had two double figure rebounders, was on 1/23/	Ilevel DoPut (ND 87, DoPut 77) Luke Harangedy 11, Tyrong Nach 10, Bon Hansbrough 10*
Had two players with double doubles	on 1/23/10 vs. DePaul (ND 87 - DePaul 77) Luke Harangody (24 pts, 11 rebs), Ben Hansbrough
That two players with double-doubles	(15 pts, 10 rebs), Tyrone Nash (13 pts, 10 rebs)*
Llad three players with double doubles, was on i	1/23/10 vs. DePaul (ND 87 - DePaul 77) Luke Harangody (24 pts, 11 rebs), Ben Hansbrough (15
had three players with double-doubles , was on	(25/10 vs. Deraul (ND 67 - Deraul 77) Luke Halangouy (24 pls, 11 rebs), bell Halisbiougn (15
Llad four players with double doubles was on (pts, 10 rebs), Tyrone Nash (13 pts, 10 rebs)*
Had four players with double-doubleswas on a	2/9/02 vs. Georgetown (Notre Dame 116, Georgetown 111 - 4OT) - Matt Carroll (30 pts, 10
rebs. Ryan Hum	nphrey ((23 pts, 14 rebs), Chris Thomas (22 pts, 12 asts,), Harold Swanagan (11 pts, 10 reb.)
Had two 30-point scorersv	vas on 2/18/06 vs. Seton Hall (ND 102 – Seton Hall 91) - Chris Quinn - 34, Colin Falls - 32
Had two 20-point scorers was on .	2/17/10 vs. Louisville (2OT) (ND 89 - Louisville 91) Tim Abromaitis 29, Ben Hansbrough 21
Had three 20-point scorers was on 3/8/0/	7 vs. Syracuse (ND 89 - Syracuse 83) - Russell Carter 24, Luke Harangody 20, Colin Falls 23
Made 10 three-point field goals	was on 2/24/10 – 10-18 (.556) vs. Pittsburgh (ND 68 – Pitt 53)*
Committee 10 turnovers or less	was on 2/24/10 – 8 turnovers vs. Pittsburgh (ND 68 – Pitt 53)*
Committed 5 turnovers or less	
Committed 25 turnovers	
Forced 25 turnovers	never
An Irish player had	
25+ points	was on 2/17/10 - Tim Abromaitis (29) vs. Louisville (2OT) (ND 89 - Louisville 91)
30+ points	was on 2/4/10 - Luke Harangody (37) vs. Cincinnati (ND 83 - Cincinnati 65)*
35+ points	was on 2/4/10 - Luke Harangody (37) vs. Cincinnati (ND 83 - Cincinnati 65)*
40+ points	was on 2/28/08 - Luke Harangody (40) vs. Louisville (ND 85 - Louisville 90)
15 or more rebounds	was on 2/7/10 - Luke Harangody (15) vs. USF (ND 65 - USF 62)*
20 rebounds	
a "double-double"	was on 2/7/10 - Luke Harangody (19 pts., 15 rebs.) vs. USF (ND 65 - USF 62)*
a "triple-double"	never
20 points and 10 rebounds	was on 2/4/10 - Luke Harangody (37 pts., 14 rebs.) vs. Cincinnati (ND 83 - Cincinnati 65)*
20 points and 20 rebounds	
10 assists	was on 1/18/10 - Tory Jackson (15) vs. Syracuse (ND 71 - Syracuse 84)*
10 blocks	never
10 steals	

An opposing player had

An opposing player had	
25+ points	was on 2/17/10 - Samardo Samuels (36), Louisville (2OT) (ND 89 - Louisville 91)
30+ points	
35+ points	was on 2/17/10 - Samardo Samuels (36), Louisville (2OT) (ND 89 - Louisville 91)
40+ points	never
15 rebounds	
20 rebounds	
a "double-double"	
a "triple-double"	was on 2/21/06 - Marcus Williams (18 pts, 10 rebs, 13 asts), Connecticut (ND 74 - Connecticut 75 - OT)
20 points and 10 rebounds	
20 points and 20 rebounds	
	was on 2/11/10 - Eugene Harvey (10), Seton Hall (ND 87 - Seton Hall 90)
	was on 1/5/08 - Hasheem Thabeet (10), Connecticut (ND 73 - Connecticut 67)*
10 steals	never
Note: Notre Dame began playing a	as a member of the RIC EAST Conference in 1995.96

10 stealsnever

Note: Notre Dame began playing as a member of the BIG EAST Conference in 1995-96. * indicates Notre Dame home game; @ indicates Purcell Pavilion record; # indicates school record

2009-10 Notre Dame Men's Basketball



Luke Harangody

• Two-time All-American (2008 & 2009)

• Second Team Consensus All-American (2008)

• 2008 BIG EAST Player of the Year

• Two-time all-BIG EAST First Team (2008 & 2009)

Only player in BIG EAST history to lead the league in scoring and rebounding in consecutive seasons - 2007-08 (23.3 ppg, 11.3 rpg), 2008-09 (25.2 ppg, 12.8 rpg)

• Only player in 2008-09 to rank in the top-10 nationally in both scoring (8th) and rebounding (6th)

• Notre Dame's first 2,000-point, 1,000-rebound player

• Owns program record with 63 career double-doubles

Second in Notre Dame history with 2,425 points – needs 136 to break Austin Carr's all-time school record

• Second in school history with 1,198 rebounds – needs 121 to break Tom Hawkins' all-time school record

• His 1,324 points in BIG EAST play are 81 shy of becoming the most in league history

• Currently has 660 rebounds in BIG EAST games and is 42 boards away from becoming the BIG EAST's all-time leading rebounder

2009-10 Preseason Accolades Preseason BIG EAST Player of the Year Leading vote-getter for Associated Press Preseason All-America Team John R. Wooden All-America Team Midseason 30 List AT&T Naismith Trophy Midseason Top 30 List Candidate for Lowe's Senior CLASS Award (10 finalists)

Harangody Record Watch

		i la la sou)
SCORING		
1. Austin Carr	1968-71	2,560
2. Luke Harangody	2006-present	2,425
 Adrian Dantley 	1973-76	2,223
4. Chris Thomas	2001-05	2,195
5. Pat Garrity	1994-98	2,085
SCORING AVERAGE		
1. Austin Carr	1968-71	34.6
2. Adrian Dantley	1973-76	25.8
3. Tom Hawkins	1956-59	23.0
4. John Shumate	1972-74	22.6
5. Troy Murphy		
6. Bob Arnzen	1998-01	21.4
	1966-69	20.3
7. Luke Harangody	2006-present	19.6
8. Ron Reed	1962-65	18.9
9. Pat Garrity	1994-98	18.8
Robert Whitmore	1966-69	18.8
11. Larry Sheffield	1962-65	18.7
12. David Rivers	1984-88	17.4
FIELD GOALS MADE		
1. Austin Carr	1968-71	1,017
2. Luke Harangody	2006-present	917
3. Adrian Dantley	1973-76	804
4. Pat Garrity	1994-98	748
5. Chris Thomas	2001-05	713
FIELD GOALS ATTEM		1.000
1. Luke Harangody	2006-present	1,926
2. Austin Carr	1968-71	1,925
3. Chris Thomas	2001-05	1,863
4. Tom Hawkins	1956-59	1,636
5. David Rivers	1984-88	1,593
FREE THROWS MADE		
1. Adrian Dantley	1973-76	615
2. Troy Murphy	1998-01	587
3. David Rivers	1984-88	583
4. Luke Harangody	2006-present	551
5. Austin Carr	1968-71	526
6. Pat Garrity	1994-98	489
7. Chris Thomas	2001-05	467
8. Kelly Tripucka	1977-81	461
9. Donald Royal	1983-87	449
10. Jack Stephens	1952-55	426
FREE THROWS ATTEM	1973-76	769
1. Adrian Dantley		
2. Troy Murphy	1998-01	755 717
3. David Rivers	1984-88 2006 present	717
4. Luke Harangody	2006-present	705
5. Jack Stephens	1952-55	686
6. Pat Garrity	1994-98	655
7. Austin Carr	1968-71	646
8. Tom Hawkins	1956-59	583
9. Kelly Tripucka	1977-81	578
10. Donald Royal	1983-87	576
2009-10 Notre Dame Me	en's Basketball	

REBOUNDS			
1. Tom Hawkins	1956-59		1,318
2. Luke Harangody	2006-present		1,198
3. Walter Sahm	1962-65		1,146
4. LaPhonso Ellis	1988-92		1,075
5. Robert Whitmore	1966-69		1,043
	7 F		
REBOUNDING AVERAC			16.0
1. Walter Sahm	1962-65		16.9
2. Tom Hawkins	1956-59		16.7
3. Ron Reed	1962-65		14.3
4. Michael Graney	1957-60		13.3
5. Robert Whitmore	1966-69		12.4
6. John Shumate	1972-74		11.6
7. Bob Arnzen	1966-69		11.5
8. LaPhonso Ellis	1988-92		11.1
9. Collis Jones	1968-71		10.4
10. Ryan Humphrey	2000-02		10.0
11. Troy Murphy	1998-01		9.8
Adrian Dantley	1973-76		9.8
13. Luke Harangody	2006-present		9.7
14. Armand Reo	1959-62		9.3
BLOCKED SHOTS			
1. Jordan Cornette	2001-05		201
2. LaPhonso Ellis	1988-92		200
3. Ryan Humphrey	2000-02		166
4. Torin Francis	2002-06		157
5. Troy Murphy	1998-91		126
6. Rob Kurz	2004-08		122
7. Matt Gotsch	1993-97		97
8. Luke Harangody	2006-present		94
9. Phil Hickey 1995-99			84
10. Tracy Jackson	1977-81		75
BLOCKED SHOT AVERA	GE		
1. Ryan Humphrey	2000-02		2.8
2. LaPhonso Ellis	1988-92		2.1
3. Jordan Cornette	2001-04		1.6
4. Torin Francis	2002-05		1.4
5. Troy Murphy	1998-01		1.3
6. Rob Kurz	2004-08		1.1
7. Matt Gotsch	1993-97		1.0
8. Luke Harangody	2006-present		0.8
Phil Hickey	1995-99		0.8
10. Tracy Jackson	1977-81		0.7
GAMES STARTED			
1. Chris Thomas	2001-05	128	
2. Matt Carroll	1999-03	125	
3. David Rivers	1984-88	116	
Tory Jackson	2006-present	116	
5. Torin Francis	2000-present 2002-06	113	
6. Pat Garrity	1994-98	111	
7. Luke Harangody	2006-present	108	
8. David Graves	1998-02	107	
S. Barra Glaros			



GAMES PLAYED

1. Matt Carroll	1999-03	133	
2. David Graves	1998-02	130	
Tory Jackson	2006-present	130	
4. Chris Thomas	2001-05	128	
Luke Zeller	2005-09	128	
6. Harold Swanagan	1998-02	127	
7. Jordan Cornette	2001-05	126	
8. Elmer Bennett	1988-92	124	
Luke Harangody	2006-present	124	
Jonathan Peoples	2006-present	124	

Double-Doubles (Career)

Player	Games	Seasons
1. Luke Harangody	63	2006-present
2. LaPhonso Ellis	56	1988-92
3. Robert Whitmore	53	1966-69
4. Bob Arnzen	52	1966-69
5. Troy Murphy	45	1998-2001
Collis Jones	45	1968-71

Double-Doubles (Season)

Double Doubles (beuson)		
Player	Games	Season
1. Luke Harangody	25	2008-09
2. Robert Whitmore	24	1967-68
3. LaPhonso Ellis	23	1991-92
Collis Jones	23	1970-71
5. Ryan Humphrey	22	2001-02
6. Troy Murphy	20	1999-00
7. Luke Harangody	19	2007-08
Bob Arnzen	19	1966-67
Collis Jones	19	1969-70
10. Robert Whitmore	18	1966-67

20+ Point Performances (Career)

Player	Games	Seasons
1. Austin Carr	70	1968-71
2. Adrian Dantley	63	1973-76
Luke Harangody	63	2006-present
4. Troy Murphy	53	1998-2001
5. Pat Garrity	48	1994-98
6. David Rivers	47	1984-88
Bob Arnzen	47	1966-69
8. Chris Thomas	46	2001-05
9. John Shumate	40	1972-74
10. Robert Whitmore	35	1966-69

20+ Point Performances (Season)

Player	Games	Season
1. Austin Carr	29	1969-70
Austin Carr	29	1970-71
3. Adrian Dantley	25	1974-75
Adrian Dantley	25	1975-76
Luke Harangody	25	2008-09
6. Troy Murphy	24	1999-00
7. John Shumate	22	1973-74
Collis Jones	22	1970-71
9. David Rivers	18	1987-88
Pat Garrity	18	1996-97
Pat Garrity	18	1997-98
Luke Harangody	18	2007-08

30+ Point Performances (Career)

<u>sor romercitormances (c</u>	uiccij	
Player	Games	Seasons
1. Austin Carr	48	1968-71
2. Adrian Dantley	33	1973-76
3. Troy Murphy	17	1998-01
4. Luke Harangody	14	2006-present
5. Bob Arnzen	12	1966-69
6. Monty Williams	7	1989-90, 1992-94
Pat Garrity	7	1994-98
8. Collis Jones	6	1968-71
Bob Whitmore	6	1966-68
10. David Rivers	5	1984-88
Chris Thomas	5	2001-05
John Shumate	5	1972-74
Kyle McAlarney	5	2005-2009

<u>30+ Point Performances (Season)</u>

Player	Games	Seasons		
1. Austin Carr	23	1969-70		
Austin Carr	23	1970-71		
3. Adrian Dantley	19	1974-75		
4. Adrian Dantley	13	1975-76		
5. Troy Murphy	8	1999-00		
6. Bob Arnzen	7	1966-67		
7. Troy Murphy	6	2000-01		
Luke Harangody	6	2008-09		
9. David Rivers	5	1987-88		
Bob Whitmore	5	1967-68		



Head Coach Mike Brey 2007 & 2008 BIG EAST Coach of the Year Third Longest Tenured Coach in BIG EAST Record at Notre Dame: 207-111 (.651) Overall Record: 306-163 (.652)

 22-year veteran of the college ranks... University of Notre Dame (head coach) 2000-10 (10th season) University of Delaware (head coach) 1995-2000 (five seasons) Duke University (assistant coach) 1987-95 (nine seasons)

	Overall	BIG EAST (regular season)
2000-01	20-10	11-5 (1st place-West Division)
2001-02	22-11	10-6 (2nd place-West Division)
2002-03	24-10	10-6 (t3rd place-West Division)
2003-04	19-13	9-7 (7th place)
2004-05	17-12	9-7 (6th place)
2005-06	16-14	6-10 (t11th place)
2006-07	24-8	11-5 (4th place)
2007-08	25-8	14-4 (t2nd place)
2008-09	21-15	8-10 (t9th place)
2009-10	19-10	8-8
	207-111 (.651)	96-68 (.585)

• Has guided seven of his 14 teams to NCAA tournament play; 10 of those teams have advanced to the postseason (five NIT appearances)

• Has mentored two BIG EAST Player of the Year honorees — Troy Murphy (2001) and Luke Harangody (2008) — and nine first-team all-BIG EAST honorees

• Spent eight years as an assistant coach under Mike Krzyzewski at Duke and during that time the Blue Devils advanced to the Final Four six times and won national championships in both 1991 and '92

• Played at DeMatha High School under legendary coach Morgan Wootten and graduated from there in 1977. Also served as an assistant coach for Wootten from 1982-87

- Received DeMatha High School's Distinguished Alumnus Award in October 2003
- Awarded an honorary monogram by the Notre Dame Monogram Club in December of 2006 and inducted in University of Delaware Athletic Hall of Fame in November of 2007
- Recipient of 2003 Coaches vs. Cancer Champion Award in recognition of his fund-raising efforts for the Coaches vs. Cancer Program and a member of the CVC National Council

• Along with wife Tish received the Distinguished Service Award and the 2007 March of Dimes Franklin D. Roosvelt Award. The couple has raised nearly \$2 million for the South Bend/Michiana area

Mike Brey vs. Ranked Opponents: Overall: 29-61 at Notre Dame: 29-54

(2009-10: 3-3; 2008-09: 3-9; 2007-08: 2-6; 2006-07: 4-2; 2005-06: 1-7; 2004-05: 2-5; 2003-04: 2-8; 2002-03: 5-6; 2001-02: 3-6; 2000-01: 4-3) at Delaware: 0-6

Mike Brey in Overtime Games at Notre Dame: Overall: 4-7

at Georgetown (2/9/02)	116-111 (4 OT)
at Boston College (1/25/03)	
vs. Georgetown (2/1/03)	93-92 (2OT)
at Pittsburgh (1/4/06)	97-100 (2OT)
vs. Georgetown (1/24/06)	82-85 (2OT)
at Louisville (2/4/06)	
at Connecticut (2/21/06)	74-75
at Michigan (3/20/06)	
vs. Providence (1/31/08)	
at Louisville (1/12/09)	73-87
at Louisville (2/17/10)	

Irish Record Under Brey In Games Decided By

1 point	11-10
2 points	6-10
3 points	13-16
4 points	3-6
5 points	4-7
6 points	10-5
7 points	15-7
8 points	4-10
9 points	6-4
10 points	12-6
11-15 points	42-20
16-20 points	27-8
21-30 points	22-2
31-40 points	22-0
41-50 points	10-0
50+points	0-0
Total	207-111



BIG EAST Coaching Percentage Regular Season and BIG EAST Tournament 14/1

	•				
	W-L	Pct.	Yrs.	Tour	:
1. Jamie Dixon, Pittsburgh	92-40	.697	7	11-5	.688
2. John Thompson, Georgetown	231-123	.653	20	33-13	.717
3. Jim Boeheim, Syracuse	370-202	.647	31	45-25	.643
4. Jim Calhoun, Connecticut	289-160	.644	24	28-17	.622
5. Rick Pitino, Providence/Louisville	80-45	.640	7	5-5	.500
6. Buzz Williams, Marquette	23-13	.639	2	1-1	.500
7. Lou Carnesecca, St. John's	139-80	.635	13	12-11	.522
8. Bob Huggins, West Virginia	37-22	.627	3	4-2	.667
9. John Thompson III, Georgetown	70-43	.619	6	8-4	.667
10. Mike Jarvis, St. John's	57-36	.613	5	7-4	.636
11. Tom Crean, Marquette	34-22	.607	3	3-3	.500
12. Ben Howland, Pittsburgh	43-29	.597	4	8-3	.727
13. Jay Wright, Villanova	97-67	.591	9	8-8	.500
14. Rollie Massimino, Villanova	123-92	.572	12	13-12.	.520
15. Mike Brey, Notre Dame	100-77	.565	10	4-9	.308

BIG EAST Coaching Wins Regular Season and BIG EAST Tournament

	W-L	Pct.	Yrs.	. Toui	
1. Jim Boeheim, Syracuse	370-202	.647	31	45-25	.643
2. Jim Calhoun, Connecticut	289-160	.644	24	28-17	.622
3. John Thompson, Georgetown	231-123	.653	20	33-13	.717
4. Lou Carnesecca, St. John's	139-80	.635	13	12-11	.522
5. Rollie Massimino, Villanova	123-92	.572	12	13-12	.520
6. Mike Brey, Notre Dame	100-77	.565	10	4-9	.308
7. Steve Lappas, Villanova	97-79	.551	9	10-8	.556
Jay Wright, Villanova	97-67	.591	9	8-8	.500
9. Jamie Dixon, Pittsburgh	92-40	.697	7	11-5	.688
10. P.J. Carlesimo, Seton Hall	90-130	.409	9	13-10	.565





41 • TIM ANDREE 6-8 • 214 • Forward • Sr. Colts Neck, N.J. (Christian Brothers)



As a Senior (2009-10)

- Played two minutes in season opener against North Florida
- Saw two minutes of action against Liberty
- Added two points against Kennesaw State
- Notched one rebound and one steal against IUPUI
- Matched career-high totals in points (2) and assists (1) versus Bucknell

-	2009-	10 Gá	ame	-By-Ga	me	Stat	isti	cs			
Opponent	FG	3FG	FT			Pts.	Α	то	В	S	Min.
North Florida	0-0	0-0	0-0	0-0-0	0	0	0	1	0	0	2
Saint Francis	DNP										
Long Beach State	DNP										
Liberty	0-1	0-0	0-0	0-0-0	0	0	0	0	0	0	2
Kennesaw State	1-1	0-0	0-0	1-1-2	0	2	0	0	0	0	2
Northwestern	DNP										
Saint Louis	DNP										
Idaho State	0-0	0-0	0-0	0-0-0	0	0	0	0	0	0	1
UCF	0-0	0-0	0-0	0-0-0	0	0	0	0	0	0	1
IUPUI	0-1	0-0	0-0	1-0-1	0	0	0	1	0	1	3
Loyola Marymoun	t DNP										
UČLA	DNP										
Bucknell	1-2	0-0	0-0	0-0-0	0	2	1	1	0	0	3
Providence	DNP										
Connecticut	DNP										
USF	DNP										
West Virginia	DNP										
Cincinnati	DNP										
Syracuse	DNP										
DePaul	DNP										
Villanova	DNP										
Rutgers	DNP										
Cincinnati	DNP										
USF	DNP										
Seton Hall	DNP										
St. John's	DNP										
Louisville	DNP										
Pittsburgh	DNP										
Georgetown	DNP										
Connecticut											
Marquette											
DePaul Villanova Rutgers Cincinnati USF Seton Hall St. John's Louisville Pittsburgh Georgetown Connecticut	DNP DNP DNP DNP DNP DNP DNP DNP DNP										

		(Career	Stats vs	. The I	BIG EAST					
Opponent	GP-GS	Min.	FG-A	3PT-A	FT-A	Reb.	А	PF	B	S	Pts.
Cincinnati	0-0	0	0-0	0-0	0-0	0/0.0	0	0	0	0	0/0.0
Connecticut	2-0	2	0-0	0-0	0-0	0/0.0	0	0	0	0	0/0.0
DePaul	0-0	0	0-0	0-0	0-0	0/0.0	0	0	0	0	0/0.0
Georgetown	0-0	0	0-0	0-0	0-0	0/0.0	0	0	0	0	0/0.0
Louisville	1-0	1	0-0	0-0	0-0	0/0.0	0	0	0	0	0/0.0
Marquette	0-0	0	0-0	0-0	0-0	0/0.0	0	0	0	0	0/0.0
Pittsburgh	0-0	0	0-0	0-0	0-0	0/0.0	0	0	0	0	0/0.0
Providence	1-0	0	0-0	0-0	0-0	0/0.0	0	0	0	0	0/0.0
Rutgers	0-0	0	0-0	0-0	0-0	0/0.0	0	0	0	0	0/0.0
St. John's	1-0	1	0-0	0-0	0-0	0/0.0	0	0	0	0	0/0.0
Seton Hall	1-0	1	0-0	0-0	0-0	0/0.0	0	0	0	0	0/0.0
USF	0-0	0	0-0	0-0	0-0	0/0.0	0	0	0	0	0/0.0
Syracuse	0-0	0	0-0	0-0	0-0	0/0.0	0	0	0	0	0/0.0
Villanova	0-0	0	0-0	0-0	0-0	0/0.0	0	0	0	0	0/0.0
West Virginia	0-0	0	0-0	0-0	0-0	0/0.0	0	0	0	0	0/0.0

Career Highs					C	areer	Statisti	ICS						
Points	Season GP-GS	MP	FG-FGA	PCT.	3PT-A	PCT.	FT-FTA	PCT.	REB./AVG.	A	S	В	PF-D	PTS/AVG.
Field Goals 1, six times	2006-07 5-0	9	1-2	.500	0-0	.000	0-2	.000	1/0.2	0	0	0	1-0	2/0.4
FG Att	2007-08 5-0	13	2-2	1.000	0-0	.000	2-2	1.000) 4/0.8	1	0	1	2-0	6/1.2
FG Att	2008-09 11-0	17	3-5	.600	0-0	.000	0-0	.000	3/0.3	0	1	0	3-0	6/0.5
3-Pt. Field Goals	2009-10 7-0	14	2-5	.400	0-0	.000	0-0	.000	3/0.4	1	1	0	0-0	4/0.6
3-Pt.FG Att	TOTAL 28-0	53	8-14	.571	0-0	.000	2-4	.500	11/0.4	2	2	1	6-0	18/0.6
3-Pt. FG Pct														
Free Throws				(Career	BIG	EAST S	tatisti	ics					
FT Att2, twice	Season GP-GS	MP	FG-FGA	PCT.	Career 3PT-A	BIG PCT.	EAST S	tatisti PCT.	CS REB./AVG.	A	S	В	PF-D	PTS/AVG.
FT Att2, twice FT Pct1.000 vs. Brown, 12/29/07	Season GP-GS 2006-07 0-0	MP 0	FG-FGA 0-0				FT-FTA			A 0	S 0	В 0	PF-D 0-0	PTS/AVG. 0/0.0
FT Att				PCT.	3PT-A	PCT.	FT-FTA 0-0	PCT.	REB./AVG.		S 0 0	0		
FT Att2, twice FT Pct2, twice Rebounds . 3 vs. Northern Illinois, 12/8/07 Assists1, twice	2006-07 0-0		0-0	PCT. .000	3PT-A 0-0	PCT.	FT-FTA 0-0 0-0	PCT. .000	REB./AVG. 0/0.0	0	S 0 0	0	0-0	0/0.0
FT Att	2006-07 0-0 2007-08 1-0	0	0-0 0-0	PCT. .000 .000	3PT-A 0-0 0-0	PCT. .000 .000	FT-FTA 0-0 0-0	PCT. .000 .000	REB./AVG. 0/0.0 0/0.0	0	S 0 0	0	0-0 0-0	0/0.0

C1 1 1



23 • BEN HANSBROUGH 6-3 • 206 • GUARD • SR. POPLAR BLUFF, MO. (POPLAR BLUFF)



As a Senior (2009-10)

- BIG EAST Weekly Honor Roll (3/1)
- Has scored in double figures 21 times this season ... has two double-doubles
- · Currently riding an eight-game double-figure scoring streak
- Scored 19 points in Irish debut vs. North Florida and tied a Purcell Pavilion record by going 5-5 from three-point range
- Scored 11 points on 5-6 shooting against Long Beach State
- Notched 14 points against Saint Louis and Idaho State
- Totaled 11 points and four assists against UCF
- Led the Irish with 22 points and five assists against IUPUI
- Added 14 points and a career-high nine assists against Loyola Marymount
- Tallied 14 points and had three steals vs. UCLA
- Reached double figures for the seventh straight game with 16 points against Bucknell • Notched first career double-double with 10 points and 10 assists versus Providence
- ... also had a then career-high eight rebounds
- Scored in double figures for the ninth straight game with 14 points against Connecticut
- Set a then-career-high with nine rebounds, tied a career-high with 10 assists and added six points against West Virginia
- Scored nine points against Syracuse
- Set new career high with 10 rebounds, en route to second double-double against DePaul (15 points, 10 rebs.)
- Notched 18 points, five rebounds, five assists and four steals against Rutgers
- Was a triple-double threat again in second game vs. Cincinnati with 12 points, eight rebounds and nine assists
- Tallied 13 points and six rebounds against USF (Feb. 7)
- Added 10 points against Seton Hall

- Notched 13 points and four rebounds against St. John's
- Totaled 21 points and eight rebounds in a career-high 48 minutes against Louisville
- Added 15 points, nine rebounds and four assists against Pittsburgh
- Notched 21 points, four assists and three rebounds against Georgetown

		(Career S	Stats vs	. The B	IG EAST				
Opponent	GP-GS	Min.	FG-A	3PT-A	FT-A	Reb.	A PF	В	S	Pts.
Cincinnati	2-2	78	7-17	3-12	3-6	9/4.5	14 6	0	2	20/10.0
Connecticut	1-1	38	4-11	3-5	3-4	3/3.0	2 5	0	2	14/14.0
DePaul	1-1	34	4-9	2-4	5-7	10/10.0	71	0	0	15/15.0
Georgetown	1-1	39	7-10	3-5	4-5	3/3.0	4 3	1	1	21/21.0
Louisville	1-1	48	4-14	3-10	10-12	8/8.0	3 1	0	2	21/21.0
Marquette	0-0	0	0-0	0-0	0-0	0/0.0	0 0	0	0	0/0.0
Pittsburgh	1-1	39	6-10	1-4	2-3	9/9.0	4 1	1	0	15/1.50
Providence	1-1	39	3-8	1-5	3-5	8/8.0	10 2	1	0	10/10.0
Rutgers	1-1	37	6-12	3-4	3-3	5/5.0	53	0	4	18/18.0
St. John's	1-1	40	5-8	3-4	0-0	4/4.0	3 3	0	0	13/13.0
Seton Hall	1-1	32	4-7	2-4	0-0	3/3.0	1 4	0	1	10/10.0
USF	2-2	75	5-15	3-8	3-6	8/4.0	5 5	0	0	16/8.0
Syracuse	1-1	31	2-7	2-7	3-3	1/1.0	2 4	0	0	9/9.0
Villanova	1-1	19	2-3	1-2	2-2	1/1.0	2 5	0	1	7/7.0
West Virginia	a 1-1	39	2-4	1-2	1-4	9/9.0	10 1	0	1	6/6.0

4	1009-1		ame	-Dy-Ua	me	Stati	Suc	.5			
Opponent	FG	3FG	FT	O-D-R	PF	Pts.	Α	то	B	S	Min.
North Florida*	5-6	5-5	4-4	0-2-2	0	19	4	2	0	1	31
Saint Francis*	5-10	4-6	4-8	2-2-4	1	18	7	1	0	0	36
Long Beach State ³	*5-6	1-2	0-0	0-3-3	2	11	7	1	0	2	22
Liberty*	1-4	1-3	3-3	0-2-2	3	6	2	2	0	1	21
Kennesaw State*	1-3	1-2	2-4	0-2-2	2	5	4	0	0	0	30
Northwestern*	1-10	0-7	2-2	0-4-4	4	4	5	1	0	0	38
Saint Louis*	6-9	0-0	2-2	2-1-3	1	14	5	4	0	2	36
Idaho State*	4-10	1-4	5-7	1-2-3	1	14	3	0	0	0	30
UCF*	2-6	2-6	5-7	0-1-1	1	11	4	3	1	3	35
IUPUI*	6-8	3-5	7-9	1-2-3	2	22	5	1	0	0	32
Loyola Marymount	t* 5-8	4-6	0-1	1-2-3	1	14	9	1	0	1	37
UĆLA*	5-7	3-4	1-1	0-3-3	2	14	4	0	0	3	39
Bucknell*	5-8	2-3	4-4	2-0-2	2	16	5	2	0	1	17
Providence*	3-8	1-5	3-5	1-7-8	2	10	10	4	1	0	39
Connecticut*	4-11	3-5	3-4	1-2-3	5	14	2	0	0	2	38
USF*	1-6	0-2	1-2	0-2-2	3	3	3	2	0	0	36
West Virginia*	2-4	1-2	1-4	0-9-9	1	6	10	0	0	1	39
Cincinnati*	3-7	0-3	2-4	1-0-1	3	8	5	0	0	0	39
Syracuse*	2-7	2-7	3-3	0-1-1	4	9	2	2	0	0	31
DePaul*	4-9	2-4	5-7	3-7-10	1	15	7	1	0	0	34
Villanova*	2-3	1-2	2-2	0-1-1	5	7	2	3	0	1	19
Rutgers*	6-12	3-4	3-3	1-4-5	3	18	5	2	0	4	37
Cincinnati*	4-10	3-9	1-2	2-6-8	3	12	9	2	0	2	39
USF*	4-9	3-6	2-4	3-3-6	2	13	2	2	0	0	39
Seton Hall*	4-7	2-4	0-0	0-3-3	4	10	1	2	0	1	32
St. John's*	5-8	3-4	0-0	0-4-4	3	13	3	2	0	0	40
Louisville*	4-14	3-10	10-1	2 0-8-8	1	21	3	3	0	2	48
Pittsburgh*	6-10	1-4	2-3	3-6-9	1	15	4	3	1	0	39
Georgetown*	7-10	3-5	4-5	1-2-3	3	21	4	3	1	1	39
Connecticut											

2009-10 Game-By-Game Statistics

Marguette

Č.						~		.						
Career Highs						C	areer	Statisti	CS					
Points 23 vs. Texas A&M-Corpus Christi,	Season	GP-GS	MP	FG-FGA	PCT.	3PT-A	PCT.	FT-FTA	PCT.	REB./AVG.	. A	S	B PF-D	PTS/AVG.
12/2/06	2006-07	35-9	827	75-175	.429	47-114	.440	58-74	.784	98/2.8	112	2 35	0 60-1	255/7.3
Field Goals 7 vs. Georgetown, 2/27/10	2007-08	30-28	1005	98-236	.415	62-173	.358	56-71	.789	115/3.5	77	31	2 68-2	314/10.5
FG Att14 vs. Louisville, 2/17/10	2008-09	Did No	t Play (NCAA Tra	nsfer R	ules)								
FG Pct.	2009-10	29-29	1004	112-230	.487	58-129	.450	81-112	.723	116/4.0	136	5 28 -	4 66-2	363/12.5
.857 vs. Texas A&M-Corpus Christi,	TOTAL	93-35	2790	283-638	.444	166-41	4.401	193-255	5.757	328/3.5	323	3 93	6 189-3	925/9.9
12/2/06														
3-Pt. Field Goals5, three times						Care	er Sl	EC Stati	stics					
3-Pt.FG Att	Season	GP-GS	MP	FG-FGA	PCT.	3PT-A	PCT.	FT-FTA	PCT.	REB./AVG	. A	S	B PF-D	PTS/AVG.
3-Pt. FG Pct 1.000, twice	2006-07		337	27-69	.391	21-50	.420	13-18	.722	31/1.9	48	11	0 20-0	88/5.5
Free Throws 10 vs. Louisville, 2/17/10	2007-08		421	40-93	.430	27-69	.391	20-26	.769	47/3.9	29		0 25-1	127/10.6
FT Att 12 vs. Louisville, 2/17/10	TOTAL	28-11	758	67-162	.414	48-119				78/2.8	77	-	2 45-1	215/7.7
FT Pct1.000, 29 times		20-11	750	07-102		40-115	.405	33-44	.750	/ 0/ 2.0	//	20	2 43-1	213/7.7
Reb 10 vs. DePaul, 1/23/10						Caroor		EAST St	atisti	ice.				
Assists10, twice	C						-					c		DTC
Blocks 1, five times	Season						PCI.	FI-FIA	PCI.	REB./AVG	. A	S	B PF-D	PTS/AVG.
Steals	2008-09	Did not	play (NCAA Trai	nsfer Ru	ules)								
Minutes	2009-10	16-16	588	61-135	.452	31-76	.408	42-60	.700	81/5.1	72	14	3 44-2	195/12.2
,	TOTAL	16-16	588	61-135	.452	31-76	.408	42-60	.700	81/5.1	72	14	3 44-2	195/12.2



44 • LUKE HARANGODY 6-8 • 246 • Forward • Sr. Schererville, Ind. (Andrean)



As a Senior (2009-10)

- BIG EAST Player of the Week (1/11 & 2/8))
- BIG EAST Weekly Honor Roll (11/23, 12/21 & 1/4)
- Oscar Robertson National Player of the Week (week of 1/11)
- AP Preseason All-American
- Named to Naismith Trophy Midseason List
- · Candidate for Lowe's Senior CLASS Award
- Currently ranks second all-time in program history with 2,425 points
- Ranks second in Notre Dame history with 1,198 rebounds
- Has made 108 consecutive starts
- Earned 10th career 30+-point performance with 32 points against Liberty
- Became Notre Dame's fifth player to record 1,000 rebounds against Kennesaw State • Became Notre Dame's first player to score 2,000 points and grab 1,000 rebounds
- against Idaho State
- 23 points against UCLA
- Notched program-record 58th career double-double with 19 points and 13 rebounds against Providence
- Tallied 31 points against Connecticut
- Reached the 30-point plateau for the second straight game and third time this season with a season-high 36 points against USF
- Notched his eighth double-double of the season with 14 points and 11 rebounds against Cincinnati
- Recorded 60th double-double and 13th 30+-point performance of his career against Syracuse
- Registered 24 points and 11 rebounds against DePaul, his 10th double-double of the season
- Tallied 21 points and nine rebounds against Villanova
- Eclipsed the 30-point mark for the fifth time on the campaign against Cincinnati, finishing with 37 points and 14 rebounds
- Added 19 points and a season-high 15 rebounds against USF
- Totaled 13 points and six rebounds against Seton Hall
- Missed his first game (St. John's) of the season with a deep knee bone bruise
- Missed second straight game (Louisville) with a bone bruise
- Has not played since Feb. 11 at Seton Hall after suffering bone bruise

Career Stats vs. The BIG EAST Opponent GP-GS Min. FG-A 3PT-A FT-A A PF B S Reb. Pts. 3-8 Cincinnati 5-5 41-88 30-41 54/10.8 13 14 1 2 115/23.0 172 Connecticut 5-5 49-115 3-10 14-17 55/11.0 5 15 4 1 115/23.0 174 DePaul 6-6 172 46-100 0-3 29-38 66/11.0 12 10 5 4 121/20.2 18-44 0-0 24-27 24/6.0 6 18 1 4 60/15.0 Georgetown 4-3 96 Louisville 4-3 133 50-88 3-5 12-17 48/12.0 8 13 5 4 115/28.8 Marquette 5-5 159 38-83 1-3 34-42 60/12.0 7 17 6 3 111/22.2 70 19-44 12-14 23/11.5 5 3 2 3 Pittsburgh 2-2 0-2 50/25.0 37/9.3 5 15 2 3 Providence 4-4 106 25-57 0-2 24-34 74/18.5 7 13 4 5 Rutgers 5-5 155 27-97 1-5 11-16 48/9.6 66/13.2 34-60 35/8.8 5 12 2 4 St. John's 4-4 110 2-4 10-16 80/20.0 Seton Hall 4-4 27-59 1-1 22-28 40/10.0 9 6 4 4 123 77/19.3 USF 6-6 192 38-81 6-8 27-30 63/10.5 9 19 4 1 109/18.2 5-5 173 43-100 2-8 23-27 68/13.6 6 15 3 2 111/22.2 Svracuse Villanova 5-5 159 30-58 0-2 21-33 37/7.4 5 12 5 3 81/16.2 47/9.4 5 5 4 2 West Virginia 5-4 163 45-80 24-31 117/23.4 3-8

2	2009-1	10 Ga	ame	-By-Ga	me	Stati	sti	CS			
Opponent	FG	3FG		Ó-D-R		Pts.	Α	то	В	S	Min
North Florida*	5-13	0-3	9-9	1-6-7	0	19	4	0	2	0	26
Saint Francis*	8-17	3-6	8-11	3-6-9	3	27	2	4	2	0	36
Long Beach State	*13-23	0-2	3-3	1-11-12	0	29	2	5	0	0	37
Liberty*	10-14	2-2	10-1	0 3-6-9	2	32	1	0	0	2	28
Kennesaw State*	11-22	0-3	7-8	5-10-15	3	29	4	3	0	0	35
Northwestern*	7-19	0-6	7-9	1-8-9	4	21	0	0	1	1	39
Saint Louis*	8-16	1-2	1-3	4-5-9	4	18	3	4	0	2	35
Idaho State*	12-17	2-2	1-2	1-11-12	1	27	1	2	1	2	31
UCF*	11-16	0-2	7-7	1-6-7	3	29	1	1	0	1	29
IUPUI*	7-12	1-1	1-2	3-8-11	2	16	4	1	5	0	32
Loyola Marymount	* 8-20	1-4	7-10	3-8-11	1	24	2	1	0	0	40
UCLA*	9-19	0-3	5-7	1-6-7	3	23	1	3	0	0	39
Bucknell*	8-12	0-2	4-4	0-11-11	2	20	5	3	1	0	25
Providence*	6-21	0-2	7-14	5-8-13	3	19	1	2	1	1	36
Connecticut*	14-27	1-4	2-2	3-6-9	2	31	0	3	0	1	39
USF*	13-23	1-3	4-4	3-3-6	3	36	1	2	0	1	40
West Virginia*	9-15	2-3	4-4	1-4-5	2	24	0	1	1	0	37
Cincinnati*	5-20	2-5	2-6	0-11-11	4	14	1	4	0	0	38
Syracuse*	13-26	1-5	4-4	5-9-14	4	31	0	2	0	1	40
DePaul*	8-20	0-2	8-11	3-8-11	3	24	2	1	2	0	38
Villanova*	8-14	0-2	5-9	3-6-9	2	21	1	4	1	1	37
Rutgers*	8-26	1-5	2-2	1-6-7	0	19	2	1	1	0	39
Cincinnati*	15-25	0-2	7-8	6-8-14	1	37	2	0	0	0	38
USF*	5-17	1-2	8-8	2-13-15	4	19	2	1	0	0	40
Seton Hall*	4-10	1-1	4-4	1-5-6	2	13	2	2	1	0	29
St. John's	DNP -	lnj.									
Louisville	DNP -	lnj.									
Pittsburgh	DNP -	lnj.									
Georgetown	DNP -	lnj.									
Connecticut											
Marquette											

Career Highs						C	areer	Statisti	cs					
Points	Season	GP-GS	MP	FG-FGA	PCT.	3PT-A	PCT.	FT-FTA	PCT.	REB./AVG	. A	S B	PF-D	PTS/AVG.
Field Goals 16 vs. Louisville, 2/28/08	2006-07	32-16	658	133-290	.459	0-1	.000	93-114	.816	197/6.2	38	28 15	83-3	359/11.2
FG Att	2007-08	33-33	958	259-518	.500	3-9	.333	39-52	.750	351/10.6	55	26 29	85-2	672/20.4
FG Pct778 vs. The Citadel, 11/19/06	2008-09	34-34	1164	300-653	.459	14-38	.368	178-229	.777	401/11.8	70	31 31	77-2	792/23.3
3-Pt. Field Goals3 vs. Louisville, 2/28/08	2009-10	25-25	883	225-464	.485	23-76	.303	129-164	.787	249/10.0	44	13 19	58-0	602/24.1
3-Pt.FG Att6 vs. Northwestern, 11/27/09	TOTAL	124-108	3662	917-1926	.476	40-124	.323	551-705	.782	1198/9.7	207	7 98 94	303-7	2425/19.6
3-Pt. FG Pct 1.000, five times														
Free Throws14 vs. Seton Hall, 1/10/09						areer	RIC.	EAST Sta	aticti	CS				
FT Att	Season	GP-GS	MP	FG-FGA	PCT.					REB./AVG.	А	S B	PF-D	PTS/AVG.
FT Pct	2006-07	16-13	354	62-149	.416	0-0	.000	39-52	.750	106/6.6	13	13 7	45-1	163/10.2
Reb22 vs. Washington St., 3/22/08	2007-08	18-18	556	155-311	.498	3-8	.375	106-138	.768	203/11.3	31	14 20	45-1	419/23.3
Assists	2008-09	18-18	656	176-377	.467	8-21	.381	94-119	.790	231/12.8	45	12 17	53-2	454/25.2
Blocks	2009-10	12-12	451	108-244	.443	13-38	.342	59-79	.747	120/10.0	14	57	30-0	288/24.0
Steals5 vs. Indiana, 11/24/08 Minutes45 vs. Louisville , 1/12/09	TOTAL	64-61	2016	501-1082	.463	24-67	.358	298-388	.768	660/10.3	103	3 44 51	173-4	1324/20.7



3 • TORY JACKSON 5-11 • 195 • GUARD • SR. SAGINAW, MICH. (BUENA VISTA)



As a Senior (2009-10)

• Has played in all 130 games during his career ... is tied for second in program history in career games played

- One of only eight players in Notre Dame history with 100-plus career starts ... his
- 116 starts is tied for third in school history
- Stands second on all-time career assists list with 672
- Totaled nine points, nine assists and seven rebounds against Saint Francis
- · Scored 13 points and added four assists against Long Beach State
- Recorded nine points, four rebounds, four assists and three steals against Liberty • Scored 11 points and added four assists against Northwestern
- Totaled four points and nine rebounds against UCF • Added five points and four assists against IUPUI
- Reached double figures for the third time this season with 10 points vs. UCLA ... also
- had seven assists and six boards in the game • Became 50th player in Notre Dame history to score 1,000 points as he did so against
- Bucknell ... is just the fourth Irish player to notch 1,000 points and 500 assists
- Played a season-high 40 minutes and scored 11 points and dished out seven assists
- against Providence
- Played all 40 minutes and had eight assists versus Connecticut
- Notched 11 points and three assists against USF
- Added 12 points and three assists against Cincinnati ... dished out his 600th career assist in the contest
- Notched a career-high 15 assists against Syracuse
- Put up five points along with dishing out seven assists against DePaul
- Recorded third straight game with 5+ assists, notching seven against Villanova
 Added 11 points, six rebounds and three assists against Rutgers
- Dished out eight assists against Cincinnati (Feb. 4)
- Scored a 18 points against USF

- Notched a career-high 25 points against Seton Hall
- Tallied eight points and five rebounds against St. John's
- Totaled 19 points and seven assists in a career-high 50 minutes against Louisville
- Added 14 points and seven assists against Pittsburgh

Minutes 50 vs. Louisville, 2/17/10

· Recorded nine points and a career-high tying five steals against Georgetown

		(Career	Stats vs	. The I	BIG EAS	ST			
Opponent	GP-GS	Min.	FG-A	3PT-A	FT-A	Reb.	A PF	B	S	Pts.
Cincinnati	5-5	175	14-38	2-9	8-9	9/1.8	31 13	0	3	38/7.6
Connecticut	5-5	182	19-45	8-16	5-7	29/5.8	32 15	1	7	51/10.2
DePaul	5-5	182	23-47	1-4	7-12	29/5.8	27 9	0	8	54/10.8
Georgetown	5-5	183	18-44	3-12	10-15	25/5.0	21 12	1	8	49/9.8
Louisville	5-5	196	21-51	5-13	12-19	22/4.4	26 12	1	11	59/11.8
Marquette	5-5	176	21-58	7-18	12-22	28/5.6	34 17	2	10	61/12.2
Pittsburgh	3-3	106	11-24	4-9	4-6	19/6.3	18 4	1	4	30/10.0
Providence	4-4	122	13-27	1-7	10-14	10/2.5	1911	1	7	37/9.3
Rutgers	5-5	186	24-44	5-10	12-16	29/5.8	30 17	0	6	64/12.8
St. John's	5-5	178	15-42	3-10	8-12	21/4.2	26 13	1	8	41/8.2
Seton Hall	4-4	150	20-49	4-7	12-15	18/4.5	27 9	0	6	56/14.0
USF	6-6	224	22-60	3-12	12-21	23/3.8	33 16	2	7	59/9.8
Syracuse	5-5	180	11-36	3-14	21-28	16/3.2	38 12	0	12	46/9.2
Villanova	5-5	173	8-31	3-11	13-19	12/2.5	32 18	0	8	32/6.4
West Virginia	a 5-5	158	10-33	4-14	5-13	10/2.0	17 14	0	6	29/5.8

2	2009-	10 Ga	ame	-By-Ga	ıme	Stat	istic	CS			
Opponent	FG	3FG	FT	O-D-R	PF	Pts.	Α	то	В	S	Min.
North Florida*	3-4	3-4	0-0	1-1-2	0	9	7	1	0	0	27
Saint Francis*	4-8	1-3	0-0	3-4-7	1	9	9	1	0	3	37
Long Beach State	*4-11	1-4	4-6	1-3-4	2	13	4	3	1	3	36
Liberty*	3-8	0-1	3-6	0-4-4	1	9	4	2	0	3	32
Kennesaw State*	3-7	1-3	1-3	1-4-5	1	8	5	0	1	0	37
Northwestern*	4-9	3-5	0-0	1-1-2	2	11	4	0	0	1	40-
Saint Louis*	1-5	0-1	5-7	0-2-2	0	7	2	3	1	1	35
Idaho State*	3-7	1-3	1-1	0-1-1	1	8	3	0	0	2	31
UCF*	2-4	0-1	0-0	1-1-2	1	4	9	0	0	0	27
IUPUI*	1-6	0-2	3-6	0-2-2	1	5	4	1	0	1	30
Loyola Marymoun	t* 2-9	1-4	2-4	0-1-1	3	7	5	1	0	0	38
UCLA*	4-12	2-5	0-0	2-4-6	0	10	7	5	0	1	39
Bucknell*	2-3	2-3	0-0	0-2-2	2	6	2	1	0	0	26
Providence*	4-7	0-2	3-4	0-2-2	2	11	7	0	0	1	40
Connecticut*	2-7	2-5	0-1	0-3-3	4	6	8	2	0	1	40
USF*	3-12	1-3	4-4	0-3-3	3	11	3	1	0	1	40
West Virginia*	1-7	0-3	3-4	0-2-2	2	5	7	4	0	0	38
Cincinnati*	6-8	0-0	0-0	0-3-3	1	12	3	1	0	2	37
Syracuse*	0-7	0-3	2-2	0-1-1	1	2	15	3	0	2	40
DePaul*	1-4	0-1	3-4	1-1-2	3	5	7	0	0	0	37
Villanova*	2-6	2-4	0-2	0-0-0	3	6	7	3	0	2	38
Rutgers*	5-8	1-2	0-1	1-5-6	5	11	3	2	0	1	40
Cincinnati*	0-6	0-3	1-2	0-3-3	2	1	8	3	0	0	38
USF*	7-13	0-3	4-5	1-1-2	0	18	4	3	1	1	39
Seton Hall*	9-12	4-6	3-5	0-0-0	2	25	6	6	0	1	40
St. John's*	1-10	1-4	5-6	3-2-5	3	8	3	5	0	2	38
Louisville*	6-11	3-5	4-6	1-2-3	2	19	7	5	0	2	50
Pittsburgh*	5-10	3-5	1-2	0-2-2	0	14	7	3	0	1	38
Georgetown*	3-7	1-4	2-4	0-1-1	1	9	3	2	0	5	40
Connecticut											

Marquette

Cama an Ula-ba						С	areer	Statisti	CS					
Career Highs	Season	GP-GS	MP	FG-FGA	PCT.	3PT-A	PCT.	FT-FTA	PCT.	REB./AVG.	Α	S	B PF-D	PTS/AVG.
Points25 vs. Seton Hall, 2/11/10	2006-07	32-20	891	84-202	.416	13-54	.241	68-108	.630	105/3.3	139	59	1 80-1	249/7.8
Field Goals 10 vs. Indiana, 11/24/08	2007-08	33-33	1083	97-251	.386	19-63	.302	52-100	.520	168/5.1	193	58	8 79-2	365/8.0
FG Att 17 vs. Indiana, 11/24/08	2008-09	36-34	1220	142-340	.418	29-81	.358	67-105	.638	158/4.4	177	43	5 100-	380/10.6
FG Pct 1.000, three times	2009-10	29-29	1067	91-228	.399	33-92	.359	54-85	.635	78/2.7	163	37	4 49-1	269/9.3
3-Pt. Field Goals4 vs. Seton Hall,	TOTAL	130-110	6 4 2 6 1	414-1023	.405	94-291	.323	241-398	3.606	509/3.9	672	197	18 308-	5 1163/8.9
2/11/10														
3-Pt.FG Att														
5 · u														
3-Pt. FG Pct 1.000, seven times						Career	BIG	EAST St	tatisti	ics				
,		GP-GS	мр	FG-FGA	PCT.		_	EAST St FT-FTA	t <mark>atist</mark> i PCT.	CS REB./AVG	. A	S	B PF-D	PTS/AVG.
3-Pt. FG Pct 1.000, seven times			MP 560	FG-FGA 50-121			PCT.		PCT.	REB./AVG	. A 96	S 28		PTS/AVG. 150/9.4
3-Pt. FG Pct 1.000, seven times Free Throws 11 vs. Syracuse, 1/30/07 FT Att 14 vs. Syracuse, 1/30/07 FT Pct 1.000, 16 times	Season 2006-07	16-16			PCT.	3PT-A	PCT.	FT-FTA 43-61	PCT.	REB./AVG	96	0	1 44-1	
3-Pt. FG Pct 1.000, seven times Free Throws 11 vs. Syracuse, 1/30/07 FT Att 14 vs. Syracuse, 1/30/07	Season 2006-07	16-16 18-18	560	50-121	PCT. .413	3PT-A 7-31	PCT. .226	FT-FTA 43-61	PCT. .705	REB./AVG 62/3.9	96	28	1 44-1 4 47-1	150/9.4
3-Pt. FG Pct 1.000, seven times Free Throws 11 vs. Syracuse, 1/30/07 FT Att 14 vs. Syracuse, 1/30/07 FT Pct 14 vs. Syracuse, 1/30/07 FT Pct 13 vs. Pittsburgh, 2/2/08 Assists 15 vs. Syracuse, 1/18/10	Season <u>2006-07</u> <u>2007-08</u> <u>2008-09</u> <u>2009-10</u>	16-16 18-18 18-17	560 616	50-121 60-143	PCT. .413 .420	3PT-A 7-31 12-30	PCT. .226 .400	FT-FTA 43-61 32-59	PCT. .705 .542	REB./AVG 62/3.9 99/5.5	96 107	28 735	1 44-1 4 47-1 4 55-0	150/9.4 164/9.1
3-Pt. FG Pct 1.000, seven times Free Throws 11 vs. Syracuse, 1/30/07 FT Att 14 vs. Syracuse, 1/30/07 FT Pct 1.000, 16 times Reb 13 vs. Pittsburgh, 2/2/08	Season 2006-07 2007-08 2008-09 2009-10	16-16 18-18 18-17	560 616 616 633	50-121 60-143 65-172	PCT. .413 .420 .378	3PT-A 7-31 12-30 14-41 18-53	PCT. .226 .400 .241 .340	FT-FTA 43-61 32-59 34-47	PCT. .705 .542 .723 .673	REB./AVG 62/3.9 99/5.5 83/4.6	96 107 88 98	28 735 14 22	1 44-1 4 47-1 4 55-0	150/9.4 164/9.1 178/8.9 163/10.2



20 • JONATHAN PEOPLES 6-3 • 207 • GUARD • SR. BELLWOOD, ILL. (ST. JOSEPH)



As a Senior (2009-10)

• Registered double figures for third time in his career with 11 points in season opener against North Florida

- Tied a career high with three steals against Saint Francis
- Scored 10 points in a career-high 34 minutes Long Beach State
- Notched eight points against Liberty
- Added eight points and three rebounds against Kennesaw State
- Grabbed two rebounds and added three assists against Northwestern
- Posted five points and six rebounds against Saint Louis
- Added four assists against Idaho State
- Notched one assist against UCF
- Recorded six points and a career-high tying six rebounds against IUPUI
- Registered nine points and three rebounds vs. UCLA
- Tallied seven points, six assists and three rebounds vs. Bucknell ... was 3-3 from the field against the Bison
- Scored a career-high 23 points and matched a career-high with six re-
- bounds against Providence ... was 5-5 from three-point range
- Notched three points against Cincinnati
- Recorded eight points and three rebounds against Villanova
- Earned his ninth start of the season against St. John's
- Scored three points against Louisville and Pittsburgh

2009-10 Game-By-Game Statistics													
Opponent	FG	3FG	FT	Ó-D-R	PF	Pts.	Α	то	В	S	Min.		
North Florida*	4-7	3-5	0-0	1-2-3	0	11	3	2	0	1	30		
Saint Francis*	2-4	0-1	0-0	1-0-1	1	4	0	1	1	3	24		
Long Beach State	*4-7	1-3	1-2	2-2-4	0	10	3	2	0	0	34		
Liberty*	3-6	1-3	1-2	0-1-1	1	8	3	1	0	2	29		
Kennesaw State*	3-5	2-3	0-2	0-3-3	3	8	1	5	0	1	25		
Northwestern*	0-4	0-2	0-0	1-1-2	1	0	3	2	0	0	15		
Saint Louis*	2-3	1-2	0-0	0-6-6	2	5	2	0	0	0	29		
Idaho State*	0-2	0-0	0-0	0-0-0	3	0	4	1	0	0	25		
UCF	0-2	0-1	0-0	1-0-1	0	0	1	1	0	1	20		
IUPUI	3-6	0-3	0-0	2-4-6	1	6	3	1	1	2	21		
Loyola Marymoun	t 0-2	0-0	0-0	0-0-0	0	0	0	1	0	1	10		
UČLA	3-5	1-1	2-2	3-0-3	1	9	1	2	0	0	16		
Bucknell	3-3	1-1	0-0	0-3-3	0	7	6	0	0	1	22		
Providence	6-7	5-5	6-8	2-4-6	1	23	2	0	1	2	26		
Connecticut	0-2	0-1	0-0	0-1-1	1	0	1	3	0	1	12		
USF	0-1	0-1	0-0	1-0-1	2	0	1	0	0	0	10		
West Virginia	0-2	0-0	0-0	1-0-1	1	0	1	1	0	1	12		
Cincinnati	1-5	1-2	0-0	1-0-1	0	3	0	0	0	0	20		
Syracuse	0-2	0-2	0-0	0-2-2	3	0	0	1	0	0	13		
DePaul	0-2	0-1	0-0	0-0-0	2	0	1	0	0	1	14		
Villanova	3-7	2-5	0-0	1-2-3	2	8	2	3	2	0	25		
Rutgers	0-3	0-1	2-2	1-0-1	4	2	1	0	0	0	18		
Cincinnati	1-4	0-0	0-0	0-1-1	0	2	1	1	0	0	13		
USF	1-1	0-0	0-0	0-1-1	0	2	1	1	0	0	20		
Seton Hall	0-1	0-1	0-0	1-1-2	2	0	1	0	0	0	15		
St. John's*	0-1	0-1	0-0	0-1-1	0	0	0	1	0	0	12		
Louisville	1-3	1-3	0-0	0-0-0	0	3	0	0	0	0	14		
Pittsburgh	1-2	1-1	0-0	0-0-0	0	3	0	0	0	0	5		
Georgetown	0-0	0-0	0-0	0-0-0	0	0	0	0	0	1	5		
Connecticut													
Marquette													

Marquette

* indicates games started

		(Career S	Stats vs	. The l	BIG EAST	•				
Opponent	GP-GS	Min.	FG-A	3PT-A	FT-A	Reb.	Α	PF	В	S	Pts.
Cincinnati	4-1	62	6-15	2-3	3-4	6/1.5	2	1	0	2	17/4.3
Connecticut	5-0	56	4-12	1-4	2-2	7/1.4	2	4	0	3	11/2.2
DePaul	6-0	48	3-10	0-4	1-1	8/1.3	7	2	0	2	7/1.2
Georgetown	4-0	35	7-11	3-4	0-0	5/1.3	0	0	0	1	17/4.3
Louisville	5-0	49	1-6	1-4	2-4	5/1.0	5	1	0	1	2/0.4
Marquette	5-1	57	4-10	3-4	8-8	11/2.2	4	2	1	0	19/3.8
Pittsburgh	3-1	23	3-5	3-4	0-0	1/0.3	2	1	0	0	9/3.0
Providence	4-0	64	11-15	7-8	8-11	10/2.5	11	4	1	3	37/9.3
Rutgers	5-0	61	2-10	0-3	2-2	9/1.8	4	2	0	0	6/1.2
St. John's	5-1	45	3-8	1-5	0-0	3/0.6	5	3	0	2	7/1.4
Seton Hall	4-0	47	4-7	2-4	3-4	61.5	5	4	0	0	13/3.3
USF	6-0	61	2-6	0-2	0-0	7/1.2	5	4	1	0	4/0.7
Syracuse	4-0	39	5-9	2-4	0-1	7/1.8	3	4	0	0	13/3.3
Villanova	5-0	76	5-19	2-13	2-4	11/2.2	4	5	2	3	14/2.8
West Virginia	a 5-0	57	4-10	1-2	1-2	8/1.6	4	5	1	2	10/2.0

Caroor Highs	I				C	areer	Statisti	CS					
Career Highs	Season GP-GS	MP	FG-FGA	PCT.	3PT-A	PCT.	FT-FTA	PCT.	REB./AVG.	Α	S B	PF-D	PTS/AVG.
Points 23, vs. Providence, 12/30/09	2006-07 26-0	166	16-34	.471	8-17	.471	8-10	.800	20/0.8	19	8 1	10-0	48/1.8
Field Goals6, vs. Providence, 12/30/09	2007-08 33-0	381	34-77	.442	13-36	.361	27-32	.844	52/1.6	37	7 1	24-0	108/3.3
FG Att	2008-09 36-2	508	45-119		17-50		9-16		82/2.3	43	15 5	28-0	116/3.2
FG Pct	2009-10 29-9	532	41-99		20-49		12-18		54/1.9	42	18 5	31-0	114/3.9
3-Pt. Field Goals5, vs. Providence, 12/30/09	TOTAL 124-11	1595	136-329	413	58-152		-		208/1.7	141	48 1	2 93-0	386/3.1
3-Pt.FG Att5, vs. Providence, 12/30/09		1000	100 020		50 152		5070		200/10			- 55 0	300/311
3-Pt. FG Pct1.000, 18 times													
Free Throws 6, vs. Providence, 12/30/09					Caroor	RIC.	FAST S	tatist	ics				

<u>ر</u>						Lareer	RIC	EAST S	tatisti	CS					
)	Season	GP-GS	MP	FG-FGA	PCT.	3PT-A	PCT.	FT-FTA	PCT.	REB./AVG.	. A	S	В	PF-D	PTS/AVG.
5	2006-07	16-0	110	9-19	.474	5-10	.500	3-4	.750	13/0.9	15	6	1	8-0	26/1.6
	2007-08	18-0	175	18-33	.545	5-11	.455	13-15	.867	31/1.7	15	3	1	11-0	54/3.0
1	2008-09	18-2	234	23-53	.434	8-21	.381	8-12	.667	37/2.1	20	4	0	13-0	62/3.4
)	2009-10) 16-1	232	14-43	.326	10-24	.417	8-10	.800	21/1.3	12	6	3	18-0	46/2.9
5	TOTAL	68-3	760	64-148	.432	28-66	.424	32-41	.780	102/1.5	61	19	5	50-0	188/2.8

Career Highs

3-Pt.FG Att	5, vs. Providence, 12/30/09	
3-Pt. FG Pct	1.000, 18 times	
Free Throws	6, vs. Providence, 12/30/09	
FT Att	8, vs. Providence, 12/30/09	
FT Pct	1.000, 11 times	
Reb	6, four times	-
Assists	9 vs. Providence, 2/21/09	-
Blocks	2, vs. Villanova 1/27/10	-
Steals		-
Minutes 34	vs. Long Beach St., 11/19/09	



21 • TIM ABROMAITIS 6-8 • 235 • Forward • Jr. UNIONVILLE, CONN. (FARMINGTON)



As a Junior (2009-10)

- ESPN The Magazine First Team Academic All-American
- BIG EAST Weekly Honor Roll (12/7, 1/25)
- Has reached double figures in 26 of 29 games ... has notched 20+ pts. eight times
- Had 17 points and five rebounds against Saint Francis
- Notched 13 points and five rebounds against Northwestern
- Totaled 12 points and four rebounds against Saint Louis
- Along with Luke Harangody, was the only Irish player who scored in double figures in first seven games
- Earned his first career start against UCF, scoring a career-high 31 points
- Added 18 points and three assists against IUPUI
- Hit four treys and totaled 23 points and five rebounds against Loyola Marymount
- · Had 17 points and five boards vs. UCLA
- Deposited 15 points against Bucknell
- Reached the 20-point plateau for the third time this season with 22 points against
 Providence
- Totaled 10 points and three assists against USF
- Added 17 points and a career-high eight rebounds against West Virginia
- Notched 16 points and matched a career-high with eight rebounds versus Cincinnati
- Netted 26 points against Syracuse in a career-high 38 minutes
- Recorded 30 points along with six rebounds in the victory over DePaul
- Registered sixth straight game with 10+ points, scoring 16 against Villanova
- Notched a career-high 10 rebounds with 17 points in a career-high 39 minutes
- against Rutgers ... that was his first career double-double
- Eclipsed 20 points for the third time in five games against Cincinnati (Feb. 4), scoring 22 points, shooting 6-10 from the field and 7-7 from the foul line
- · Added eight points and four rebounds against USF
- Hit a career-high 12 free throws on 12 attempts, while finishing with 18 points and eight rebounds against Seton Hall
- Totaled 24 points and six rebounds in 39 minutes against St. John's ... had his
- personal-best string of 32 consecutive made free throws snapped
- Notched 29 points and five rebounds in a career-high 45 minutes against Louisville
 Added 17 points and five rebounds against Pittsburgh
- Totaled 19 points and a career-high two blocks against Georgetown

	•			-		-	-				
		(Career	Stats vs	s. The I	BIG EAST	Γ				
Opponent	GP-GS	Min.	FG-A	3PT-A	FT-A	Reb.	Α	PF	B	S	Pts.
Cincinnati	2-2	66	11-20	4-5	12-15	11/5.5	4	6	1	3	38/19.0
Connecticut	1-1	32	3-9	2-6	0-0	4/4.0	1	4	0	1	8/8.0
DePaul	1-1	33	9-16	5-9	7-8	6/6.0	3	0	0	1	30/30.0
Georgetown	2-1	36	7-19	1-9	6-6	4/2.0	3	2	2	1	21/10.5
Louisville	1-1	45	11-18	2-4	5-6	5/5.0	0	4	1	0	29/29.0
Marquette	1-0	3	1-2	0-1	0-0	0/0.0	1	0	0	0	2/2.0
Pittsburgh	1-1	38	5-9	3-5	4-4	5/5.0	1	1	1	0	17/17.0
Providence	1-1	30	8-14	5-8	1-2	7/7.0	1	2	0	0	22/22.0
Rutgers	1-1	39	6-13	3-7	2-2	10/10.0	2	4	0	0	17/17.0
St. John's	1-1	39	7-11	4-6	6-8	6/6.0	1	1	0	1	24/24.0
Seton Hall	2-1	39	2-7	2-5	12-12	8/4.0	2	2	0	0	18/9.0
USF	2-2	63	7-16	3-8	1-1	8/4.0	5	3	0	1	18/9.0
Syracuse	1-1	38	10-17	5-11	1-2	2/2.0	3	4	1	0	26/26.0
Villanova	1-1	37	3-13	2-8	8-10	5/5.0	2	3	0	0	16/16.0
West Virginia	a 1-1	34	4-7	3-4	6-6	8/8.0	2	2	0	0	17/17.0
	Car	eer F	lighs								

							6			And in case of	
2	2009-1	10 Ga	ame	-By-Ga	me	Stati	isti	CS			
Opponent	FG	3FG	FT		PF	Pts.	Α	то	В	S	Min.
North Florida	5-6	3-4	0-0	2-2-4	1	13	0	0	0	0	21
Saint Francis	6-10	3-6	2-2	2-3-5	2	17	2	1	1	0	27
Long Beach State	4-5	3-3	0-0	1-3-4	2	11	1	1	0	0	22
Liberty	4-6	2-3	2-2	0-2-2	3	12	2	2	0	1	20
Kennesaw State	5-9	2-5	2-2	1-1-2	2	14	0	1	0	0	19
Northwestern	5-13	3-9	0-0	4-1-5	4	13	1	1	0	0	27
Saint Louis	3-6	1-3	5-5	0-4-4	0	12	0	0	1	0	25
Idaho State	4-8	1-3	0-0	0-4-4	0	9	0	1	0	0	23
UCF*	10-17	3-7	8-9	0-4-4	2	31	2	2	0	2	35
IUPUI*	6-11	4-8	2-2	0-2-2	3	18	3	2	1	1	22
Loyola Marymount	* 7-13	4-8	5-6	0-5-5	3	23	1	1	0	1	36
UĆLA*	5-8	3-4	4-4	1-4-5	3	17	2	1	0	1	26
Bucknell*	6-11	3-6	0-0	0-4-4	3	15	2	2	1	0	27
Providence*	8-14	5-8	1-2	4-3-7	2	22	1	5	0	0	30
Connecticut*	3-9	2-6	0-0	1-3-4	4	8	1	2	0	1	32
USF*	4-10	1-4	1-1	1-3-4	0	10	3	2	0	1	35
West Virginia*	4-7	3-4	6-6	0-8-8	2	17	2	3	0	0	34
Cincinnati*	5-10	1-4	5-8	0-8-8	1	16	0	0	1	2	36
Syracuse*	10-17	5-11	1-2	2-0-2	4	26	3	1	1	0	38
DePaul*	9-16	5-9	7-8	0-6-6	0	30	3	0	0	1	33
Villanova*	3-13	2-8	8-10	2-3-5	3	16	2	0	0	0	37
Rutgers*	6-13	3-7	2-2	3-7-10	4	17	2	1	0	0	39
Cincinnati*	6-10	3-4	7-7	0-3-3	5	22	4	0	0	1	30
USF*	3-6	2-4	0-0	0-4-4	3	8	2	1	0	0	28
Seton Hall*	2-7	2-5	12-12	21-7-8	1	18	2	2	0	0	38
St. John's*	7-11	4-6	6-8	2-4-6	1	24	1	1	0	1	39
Louisville*	11-18	2-4		2-3-5	4	29	0	1	1	0	45
Pittsburgh*	5-9	3-5		2-3-5	1	17	1	1	1	0	38
Georgetown*	7-19	1-9		3-1-4	2	19	3	1	2	1	36
Consections					-		-	-	-		

Connecticut

Marquette

Points 21 yr LICE $12/6/00$	al.					C	areer	Statisti	CS						
Points	60000	GP-GS	MP	FG-FGA	PCT.	3PT-A		FT-FTA		REB./AVC	G. A	S	BI	PF-D	PTS/AVG.
FG Att	2007 00	12-0	40	6-21	.286	1-8	.125	7-7	1.000	12/1.0	3	1	1 5	5-0	20/1.7
FG Pct 1.000 vs. Long Island, 11/12/07	12000 00	Did not	play												
3-Pt. Field Goals	12000 10	29-21	898	163-312	.522	79-167	.473	99-112	.884	139/4.8	46	14	10	65-1	504/17.4
3-Pt.FG Att	TOTAL	41-21	938	169-333	.508	80-175	.457	106-119	9.891	151/3.7	49	15	11	70-1	524/12.8
3-Pt. FG Pct 1.000 vs. Long Beach State,															
11/14/09															
11/11/09															
Free Throws12 vs. Seton Hall, 2/11/10						Career	RIG	FAST SI	tatisti	C 8					
		CP-CS	мр	FC-FCA				EAST St			Ξ Δ	s	R	PF-D	PTS/AVC
Free Throws12 vs. Seton Hall, 2/11/10	Season		-	FG-FGA	PCT.	3PT-A	PCT.	FT-FTA	PCT.	REB./AVC	G. A	S		PF-D	PTS/AVG.
Free Throws12 vs. Seton Hall, 2/11/10 FT Att	Season 2007-08	3-0	5	FG-FGA 1-2	PCT.			FT-FTA	PCT.		G. A 1	S 0		PF-D 1-0	PTS/AVG. 4/1.3
Free Throws 12 vs. Seton Hall, 2/11/10 FT Att. 12 vs. Seton Hall, 2/11/10 FT Pct. 1.000, 17 times Reb. 10 vs. Rutgers, 1/30/10	Season 2007-08	3-0	5		PCT.	3PT-A	PCT.	FT-FTA	PCT.	REB./AVC	G. A 1	S 0			
Free Throws 12 vs. Seton Hall, 2/11/10 FT Att. 12 vs. Seton Hall, 2/11/10 FT Pct. 1.000, 17 times Reb. 10 vs. Rutgers, 1/30/10 Assists 3, three times	Season <u>2007-08</u> <u>2008-09</u> 2009-10	3-0 Did not	5		PCT.	3PT-A	PCT.	FT-FTA	PCT.	REB./AVC	5. A 1 30	S 0	0		
Free Throws 12 vs. Seton Hall, 2/11/10 FT Att. 12 vs. Seton Hall, 2/11/10 FT Pct. 1.000, 17 times Reb. 10 vs. Rutgers, 1/30/10 Assists 3, three times Blocks 2 vs. Georgetown, 2/27/10	Season <u>2007-08</u> <u>2008-09</u> <u>2009-10</u> TOTAL	3-0 Did not 16-16	5 t play	1-2	PCT. .500	3PT-A 0-1	PCT. .000 .449	FT-FTA 2-2 69-80	PCT. 1.000	REB./AVC 0/0.0	1		0 6	1-0	4/1.3
Free Throws 12 vs. Seton Hall, 2/11/10 FT Att. 12 vs. Seton Hall, 2/11/10 FT Pct. 1.000, 17 times Reb. 10 vs. Rutgers, 1/30/10 Assists 3, three times	Season <u>2007-08</u> <u>2008-09</u> <u>2009-10</u> TOTAL	3-0 Did not 16-16	5 t play 568	1-2 93-189	PCT. .500 .492	3PT-A 0-1 44-98	PCT. .000 .449	FT-FTA 2-2 69-80	PCT. 1.000	REB./AVC 0/0.0 89/5.6	1	8	0 6	1-0 37-1	4/1.3



5 • Том Корко 6-2 • 183 • GUARD • JR. CHICAGO, ILL. (ST. LAURENCE)



As a Junior (2009-10)


- Third-year walk-on played in season opener against North Florida
- Scored two points in two minutes against Liberty
- Saw one minute of action against Kennesaw State
- Saw playing time against Idaho State and UCF
- Added three points against IUPUI
- Matched season-high with three points versus Bucknell

	2009-	10 Ga	ame	-By-Ga	ame	Stat	isti	cs			
Opponent	FG			Ó-D-R	PF	Pts.		ТО	В	S	Min.
North Florida	0-0	0-0	0-0	0-0-0	0	0	0	1	0	0	2
Saint Francis	DNP										
Long Beach State	DNP										
Liberty	1-1	0-0	0-0	0-0-0	0	2	0	0	0	0	2
Kennesaw State	0-1	0-1	0-0	0-0-0	0	0	0	0	0	0	1
Northwestern	0-0	0-0	0-0	0-0-0	0	0	0	0	0	0	0+
Saint Louis	DNP										
Idaho State	0-0	0-0	0-0	0-0-0	0	0	0	0	0	0	2
UCF	0-0	0-0	0-0	0-0-0	0	0	0	0	0	0	1
IUPUI	1-2	1-2	0-0	0-0-0	2	3	0	0	0	0	2
Loyola Marymoun	t DNP										
UCLA	DNP										
Bucknell	1-2	1-1	0-0	0-0-0	0	3	0	0	0	0	3
Providence	DNP										
Connecticut	DNP										
USF	DNP										
West Virginia	DNP										
Cincinnati	DNP										
Syracuse	DNP										
DePaul	DNP										
Villanova	DNP										
Rutgers	DNP										
Cincinnati	DNP										
USF	DNP										
Seton Hall	DNP										
St. John's	DNP										
Louisville	DNP										
Pittsburgh	DNP										
Georgetown	DNP										
Connecticut											
Marquette											

		(Career	Stats vs	. The	BIG EAST					
Opponent	GP-GS	Min.	FG-A	3PT-A	FT-A	Reb.	А	PF	B	S	Pts.
Cincinnati	0-0	0	0-0	0-0	0-0	0/0.0	0	0	0	0	0/0.0
Connecticut	0-0	0	0-0	0-0	0-0	0/0.0	0	0	0	0	0/0.0
DePaul	0-0	0	0-0	0-0	0-0	0/0.0	0	0	0	0	0/0.0
Georgetown	0-0	0	0-0	0-0	0-0	0/0.0	0	0	0	0	0/0.0
Louisville	0-0	0	0-0	0-0	0-0	0/0.0	0	0	0	0	0/0.0
Marquette	0-0	0	0-0	0-0	0-0	0/0.0	0	0	0	0	0/0.0
Pittsburgh	0-0	0	0-0	0-0	0-0	0/0.0	0	0	0	0	0/0.0
Providence	0-0	0	0-0	0-0	0-0	0/0.0	0	0	0	0	0/0.0
Rutgers	0-0	0	0-0	0-0	0-0	0/0.0	0	0	0	0	0/0.0
St. John's	0-0	0	0-0	0-0	0-0	0/0.0	0	0	0	0	0/0.0
Seton Hall	1-0	1	0-0	0-0	0-0	0/0.0	0	0	0	0	0/0.0
South Florida	0-0	0	0-0	0-0	0-0	0/0.0	0	0	0	0	0/0.0
Syracuse	0-0	0	0-0	0-0	0-0	0/0.0	0	0	0	0	0/0.0
Villanova	0-0	0	0-0	0-0	0-0	0/0.0	0	0	0	0	0/0.0
West Virginia	0-0	0	0-0	0-0	0-0	0/0.0	0	0	0	0	0/0.0

Career Highs

Career Highs	I					C	areer	Statisti	CS						
Points 5 vs. No. Illinois, 12/8/07	Season	GP-GS	MP	FG-FGA	PCT.	3PT-A	PCT.	FT-FTA	PCT.	REB./AVG.	Α	S	В	PF-D	PTS/AVG.
Field Goals 2 vs. No. Illinois, 12/8/07	2007-08	5-0	11	2-4	.500	1-3	.333	0-1	.000	2/0.4	0	0	0	1-0	5/1.0
FG Att 3 vs. South Dakota, 12/2/08	2008-09	6-0	12	3-7	.429	0-3	.000	1-2	.500	0/0.0	3	2	0	0-0	7/1.2
FG Pct 1.000, twice	2009-10	8-0	13	3-6	.500	2-4	.500	0-0	.000	0/0.0	0	0	0	2-0	8/1.0
3-Pt. Field Goals1, twice	TOTAL	19-0	36	8-17	.471	3-10	.300	1-3	.333	2/0.1	3	2	0	3-0	20/1.1
3-Pt.FG Att 1, three times															
3-Pt. FG Pct 1.000, twice															
Free Throws 1 vs. Savannah St., 12/22/08						~									
FT Att2 vs. Savannah St., 12/22/08						Career	BIG	EAST S	tatist	ics					
FT Pct500 vs. Savannah St., 12/22/08	Season	GP-GS	MP	FG-FGA	PCT.	3PT-A	PCT.	FT-FTA	PCT.	REB./AVG	. A	S	B	PF-D	PTS/AVG.
Reb2 vs. Monmouth, 11/16/07	2007-08	5 1-0	1	0-0	.000	0-0	.000	0-0	.000	0/0.0	0	0	0	0-0	0/0.0
Assists1, twice	2008-09	0-0	0	0-0	.000	0-0	.000	0-0	.000	0/0.0	0	0	0	0-0	0/0.0
Blocks	2009-10)													
Steals1 vs. USC Upstate, 11/16/08	TOTAL	1-0	1	0-0	.000	0-0	.000	0-0	.000	0/0.0	0	0	0	0-0	0/0.0
Minutes															



TYRONE NASH 6-8 • 232 • Forward • Jr. QUEENS, N.Y. (LAWRENCE WOODMERE/ **NORTHFIELD MT. HERMON)**



As a Junior (2009-10)

• A starter in every game this season ... has reached double figures in points on 12 occasions and in rebounds twice

- Made second career start in season opener against North Florida and
- matched career high with three steals
- Scored 11 points against Saint Francis
- Grabbed 10 rebounds against Saint Louis.
- Notched a career-high 13 points and nine rebounds against Loyola Marymount

• Scored 11 points and grabbed eight rebounds in a career-high 33 minutes vs. UCLA

- Tallied eight points and eight rebounds versus Providence
- Reached double figures for the fifth time on the season with 11 points versus Connecticut ... also had eight rebounds
- Totaled 11 points and seven rebounds against USF

• Matched career high with 13 points and added six rebounds against West Vir ginia; the three-game double-figure scoring streak was the longest of his career


- Recorded first double-double of career against DePaul, scoring 13 points along with grabbing 10 rebounds
- Scored 12 points along with getting six rebounds against Villanova
- Picked up four points and six rebounds against Cincinnati (Feb. 4)
- Totaled eight rebounds, five points and a career-high three blocks against USF
- Scored 13 points and added six rebounds against Seton Hall
- Set career highs with 16 points and four assists against St. John's
- Added four points, four rebounds and three assists against Louisville
- Totaled 13 points and seven rebounds against Pittsburgh; also hit a careerhigh seven free throws
- Notched eight points and six rebounds against Georgetown

		(Career S	tats vs	. The B	IG EAST					
Opponent	GP-GS	Min.	FG-A	3PT-A	FT-A	Reb.	А	PF	В	S	Pts.
Cincinnati	2-2	39	1-2	0-0	2-5	6/3.0	2	9	0	1	4/2.0
Connecticut	3-1	43	11-20	0-0	1-5	19/6.3	3	4	0	3	23/7.7
DePaul	2-1	34	4-6	0-0	5-7	10/5.0	2	2	0	0	13/6.5
Georgetown	3-1	33	2-3	0-0	4-5	6/2.0	3	2	1	0	8/2.3
Louisville	2-1	42	2-6	0-0	0-2	10/5.0	4	6	1	1	4/2.0
Marquette	2-0	11	1-1	0-0	0-0	2/1.0	0	2	0	0	2/1.0
Pittsburgh	2-0	48	3-8	0-0	7-8	8/4.0	3	4	1	2	13/6.5
Providence	2-1	38	8-13	0-0	0-0	10/5.0	0	6	1	1	16/8.0
Rutgers	2-1	34	6-8	0-0	1-4	3/1.5	2	5	0	3	13/4.3
St. John's	3-1	65	5-10	0-0	6-9	8/27	7	5	2	3	16/5.3
Seton Hall	2-1	32	5-8	0-1	5-8	8/4.0	1	5	0	1	15/7.5
USF	4-2	66	7-16	0-0	10-12	18/4.5	3	9	3	2	24/6.0
Syracuse	3-1	21	0-3	0-0	1-2	2/0.7	0	4	0	1	1/0.3
Villanova	2-2	48	5-8	0-0	6-13	17/8.5	3	8	0	1	16/8.0
West Virginia	a 3-1	60	5-8	0-0	4-8	17/5.7	4	7	1	0	14/4.7

	2009-	10 Ga	ame	-By-Ga	me	Stat	isti	cs			
Opponent	FG	3FG	FT	Ó-D-R	PF	Pts.	Α	TC) B	S	Min.
North Florida*	1-2	0-0	2-4	0-3-3	2	4	1	1	1	3	24
Saint Francis*	5-6	0-0	1-1	2-1-3	4	11	0	3	0	1	18
Long Beach State	*2-3	0-0	2-3	0-3-3	3	6	2	2	0	1	27
Liberty*	4-7	0-0	4-8	1-1-2	3	12	1	2	1	0	17
Kennesaw State*	0-3	0-0	3-4	1-3-4	1	3	3	0	1	0	18
Northwestern*	1-2	0-0	0-2	1-4-5	3	2	1	2	1	0	15
Saint Louis*	1-2	0-0	4-8	3-7-10	4	6	1	2	2	0	26
Idaho State*	3-5	0-0	1-2	2-2-4	2	7	1	1	0	0	21
UCF*	3-6	0-0	1-2	3-2-5	3	7	1	1	1	0	23
IUPUI*	4-6	0-0	0-0	1-4-5	1	8	1	1	0	0	26
Loyola Marymoun	t*6-10	0-0	1-1	5-4-9	4	13	3	0	0	0	32
UCLA*	4-8	0-0	3-5	5-3-8	2	11	2	1	0	2	33
Bucknell*	2-3	0-0	1-1	3-4-7	1	5	2	4	0	0	24
Providence*	4-7	0-0	0-0	5-3-8	1	8	0	2	1	1	26
Connecticut*	5-11	0-0	1-1	6-2-8	2	11	2	1	0	2	21
USF*	3-8	0-0	5-6	6-1-7	2	11	2	1	0	0	31
West Virginia*	5-5	0-0	3-6	2-4-6	4	13	1	0	1	0	31
Cincinnati*	0-0	0-0	0-0	0-0-0	5	0	1	0	0	1	13
Syracuse*	0-3	0-0	1-2	1-1-2	4	1	0	1	0	1	19
DePaul*	4-6	0-0	5-7	4-6-10	2	13	2	0	0	0	34
Villanova*	4-5	0-0	4-7	2-4-6	4	12	2	1	0	0	23
Rutgers*	3-5	0-0	0-0	0-1-1	4	6	2	1	0	3	26
Cincinnati*	1-2	0-0	2-5	2-4-6	4	4	1	2	0	0	26
USF*	1-5	0-0	3-4	4-4-8	4	5	1	0	3	1	24
Seton Hall*	5-7	0-0	3-4	1-5-6	5	13	1	2	0	1	28
St. John's*	5-8	0-0	6-9	0-3-3	4	16	4	2	1	1	38
Louisville*	2-5	0-0	0-0	3-1-4	5	4	3	2	1	1	28
Pittsburgh*	3-7	0-0	7-8	2-5-7	1	13	3	1	0	1	36
Georgetown*	2-3	0-0	4-5	2-4-6	2	8	3	2	1	0	33
Connecticut											

Marquette

Career Highs	1					С	areer	Statisti	cs					
Points 16 vs. St. John's, 2/14/10	Season	GP-GS	MP	FG-FGA	PCT.	3PT-A	PCT.	FT-FTA	PCT.	REB./AVG.	Α	S B	PF-D	PTS/AVG.
Field Goals 6 vs. Loyola Marymount,	2007-08	15-0	59	6-13	.462	0-1	.000	3-11	.273	20/1.3	5	2 1	6-0	15/1.0
12/12/09 FG Att 11 vs. Connecticut,	2008-09	34-1	384	37-73	.507	0-0	.000	27-50	.540	121/3.6	23	15 6	52-2	101/3.0
1/2/10	12009-10	29-29	741	83-150	.553	0-0	.000	67-105	.638	156/5.4	47	19 15	86-3	233/8.0
FG Pct 1.000, eight times	TOTAL	78-30	1182	126-236	.534	0-1	.000	97-166	.584	297/3.8	75	22 36	144-5	349/4.5
3-Pt. Field Goals														
3-Pt.FG Att1 vs. Seton Hall, 2/6/08														
3-Pt. FG Pct					(Career	BIG	EAST St	tatisti	ics				
Free Throws7 vs. Pittsburgh, 2/24/10	JEasun	GP-GS	MP	FG-FGA	PCT.	3PT-A		FT-FTA	PCT.	REB./AVG	. A	S B	PF-D	PTS/AVG.
FT Att 9 vs. St. John's, 2/14/10	2007-08		9	1-2	.500	0-1	.000	2-4	.500	2/0.4	0	0 0	0-0	4/0.7
FT Pct1.000, six times	2008-09	16-1	148	17-30	.567	0-0	.000	5-18	.278	47/2.9	7	6 2	25-1	39/2.4
Reb11 vs. Villanova, 3/2/09	2009-10	16-16	437	47-87	.540	0-0	.000	44-64	.688	88/5.5	28	12 8	53-3	138/8.6
Assists 4 vs. St. John's, 2/14/10 Blocks 3 vs. USF, 2/7/10	ПОЛАГ	38-17	591	65-119	.546	0-1	.000	51-86	.593	137/3.6	35	18 10	78-4	181/4.8



34 • CARLETON SCOTT 6-7 • 217 • Forward • Jr. San Antonio, Texas (James Madison)



As a Junior (2009-10)

- · Scored four points in season opener vs. North Florida
- Totaled five points on 2-2 shooting against Saint Francis and had four rebounds
- Set career-high with 11 rebounds against Kennesaw State
- Tallied seven points against Northwestern
- Scored two points and grabbed two rebounds against Saint Louis
- Scored eight points on 4-4 shooting against Idaho State
- Added six points and seven rebounds against UCF
- Recorded four points, four rebounds and a career-high three blocks against IUPUI
- Added four points against Loyola Marymount
- Hauled in three rebounds versus UCLA
- Notched career-highs in blocks (4) and assists (3) against Bucknell ...
- also added five points and five rebounds vs. the Bison
- Totaled three points and five rebounds against USF
- Was not in attendance for West Virginia game after taking personal leave of absense
- Added five points and three rebounds against Cincinnati
- Recorded nine rebounds and two points against Syracuse
- Blocked three shots versus Villanova
- Picked up five points and four rebounds against Seton Hall
- Tallied five points, six rebounds and three assists in a career-high 27 minutes against St. John's
- Made his first career start against Louisville and totaled a career-high nine points, six rebounds and three blocks
- Totaled six points and four rebounds against Pittsburgh
- Scored a career-high 17 points to go along with nine rebounds against Georgetown ... played a career-high 35 minutes

		(Career	Stats vs	. The	BIG EAST					
Opponent	GP-GS	Min.	FG-A	3PT-A	FT-A	Reb.	А	PF	B	S	Pts.
Cincinnati	3-0	35	5-10	1-4	0-1	7/2.3	0	6	2	1	11/3.7
Connecticut	3-0	17	0-4	0-2	0-0	2/0.7	2	1	1	0	0/0.0
DePaul	1-0	8	0-2	0-1	0-0	1/1.0	0	0	0	0	0/0.0
Georgetown	1-1	35	7-8	3-4	0-0	9/9.0	3	3	3	2	17/17.0
Louisville	3-1	37	2-5	1-2	4-4	7/2.3	1	5	4	1	9/3.0
Marquette	0-0	0	0-0	0-0	0-0	0/0	0	0	0	0	0/0.0
Pittsburgh	1-0	28	2-4	2-3	0-0	4/4.0	1	3	0	0	6/6.0
Providence	2-0	3	0-0	0-0	0-0	1/0.5	0	2	0	0	0/0.0
Rutgers	1-0	0	0-0	0-0	0-0	0/0	0	0	0	0	0/0.0
St. John's	2-0	28	3-6	1-2	0-0	6/3.0	3	4	1	0	7/3.5
Seton Hall	1-0	11	2-5	1-2	0-0	4/4.0	1	0	0	0	5/5.0
USF	2-0	17	1-1	1-1	0-0	6/3.0	1	2	2	0	3/1.5
Syracuse	2-0	20	1-5	0-2	0-0	9/4.5	2	3	0	0	2/1.0
Villanova	2-0	13	0-1	0-1	0-0	2/1.0	1	3	3	1	0/0.0
West Virginia	a 1-0	1	1-1	1-1	0-0	0/0	0	0	0	0	3/3.0

2	2009-	10 Ga	ame	-By-Ga	ıme	Stati	isti	CS			
Opponent	FG	3FG	FT	O-D-R	PF	Pts.	Α	то	В	S	Min.
North Florida	2-6	0-3	0-0	0-1-1	2	4	1	3	0	0	15
Saint Francis	2-2	1-1	0-0	0-4-4	1	5	0	1	0	1	16
Long Beach State	1-2	0-1	0-0	0-0-0	2	2	0	1	0	1	7
Liberty	2-5	0-2	0-0	3-3-6	2	4	2	0	0	2	17
Kennesaw State	2-3	0-0	3-4	6-5-11	0	7	2	2	1	1	22
Northwestern	2-5	1-2	2-2	4-4-8	0	7	1	0	1	1	26
Saint Louis	1-3	0-1	0-0	0-2-2	1	2	1	2	2	0	14
Idaho State	4-4	0-0	0-0	1-1-2	2	8	1	1	0	0	21
UCF	3-5	0-0	0-0	3-4-7	3	6	1	0	1	0	21
IUPUI	2-3	0-1	0-0	2-2-4	1	4	1	0	3	0	15
Loyola Marymount	t 1-2	0-0	2-2	0-1-1	2	4	0	0	1	0	7
UČLA	0-0	0-0	0-0	0-3-3	0	0	1	0	0	0	8
Bucknell	2-5	1-2	0-0	0-5-5	0	5	3	2	4	0	21
Providence	0-1	0-0	0-0	0-0-0	2	0	0	0	0	0	3
Connecticut	0-3	0-1	0-0	0-1-1	1	0	2	0	1	0	15
USF	1-1	1-1	0-0	2-3-5	1	3	1	1	2	0	8
West Virginia	DNP (Persor	nal Le	eave)							
Cincinnati	2-4	1-3	0-1	0-3-3	1	5	0	0	1	1	15
Syracuse	1-5	0-2	0-0	6-3-9	3	2	2	1	0	0	19
DePaul	0-2	0-1	0-0	1-0-1	0	0	0	0	0	0	8
Villanova	0-1	0-1	0-0	1-1-2	3	0	1	0	3	1	11
Rutgers	0-0	0-0	0-0	0-0-0	0	0	0	0	0	0	0+
Cincinnati	1-3	0-1	0-0	1-1-2	2	2	0	0	1	0	14
USF	0-0	0-0	0-0	0-1-1	1	0	0	0	0	0	9
Seton Hall	2-5	1-2	0-0	0-4-4	0	5	1	0	0	0	11
St. John's	2-5	1-2	0-0	1-5-6	4	5	3	1	1	0	27
Louisville*	2-5	1-2	4-4	0-6-6	5	9	1	1	3	1	34
Pittsburgh*	2-4	2-3	0-0	0-4-4	3	6	1	0	1	1	28
Georgetown*	7-8	3-4	0-0	4-5-9	2	17	3	3	3	2	35
Connecticut											
Managemente											

0000 40 C

Marquette

* indicates games started

Career Highs

Season	GP-GS	MP	FG-FGA	PCT.	3PT-A	PCT.	FT-FTA	PCT.	REB./AVG.	Α	S	В	PF-D	PTS/AVG.
2007-08	Did not	play												
2008-09	20-0	91	20-31	.645	3-7	.429	7-9	.778	23/1.2	7	5	3	10-0	50/2.5
2009-10	28-3	447	44-92	.478	13-36	.361	11-13	.846	107/3.8	29	12	29	44-1	112/4.0
TOTAL	48-3	538	64-123	.520	16-43	.372	18-22	.818	130/2.7	36	17	32	54-1	162/3.4

Career Statistics

FG Pct 1	1.000, seven times
3-Pt. Field Goals	
3 vs. Geo	orgetown, 2/27/10
3-Pt.FG Att4 vs. Geo	orgetown, 2/27/10
3-Pt. FG Pct	1.000, three times
Free Throws 4 vs. L	ouisville, 2/17/10
FT Att	4, twice
FT Pct	.1.000, four times
Reb11 vs. Kennesa	w State, 11/24/09
Assists	3, twice
Blocks 4 vs. B	ucknell, 12/22/09
Steals2 vs.	. Liberty, 11/22/09
Minutes35 vs. Ge	eorgetown, 2/27/10

		Career BIG EAST Statistics													
'	Season	GP-GS	MP	FG-FGA	PCT.	3PT-A	PCT.	FT-FTA	PCT.	REB./AVG.	Α	S	В	PF-D	PTS/AVG.
1	2007-08	Did not	play												
	2008-09	11-0	16	4-6	.667	1-2	.500	0-0	.000	5/0.5	0	0	1	3-0	9/0.8
	2009-10	15-3	237	20-47	.426	10-23	.435	4-5	.800	53/3.5	15	6	16	28-1	54/3.6
	TOTAL	26-3	254	24-53	.453	11-25	.440	4-5	.800	58/2.2	15	6	17	31-1	63/2.4



33 • MIKE BROGHAMMER 6-9 • 243 • Forward • Fr. **ORONO, MINN. (HOPKINS)**



As a Freshman (2009-10)

• Played nine minutes in first collegiate outing and finished with five points and two rebounds versus North Florida

- Scored two points against Saint Francis
- Saw one minute of action against Long Beach State
- Grabbed three rebounds in 11 minutes against Liberty
- Scored one point against Kennesaw State
- Added three points and three rebounds against Idaho State
- Totaled two points and one rebound against UCF
- Tallied four points against IUPUI

- Matched career-high totals in points (5) and rebounds (3) against Bucknell ... also had first career blocked shot
- Notched a career-high two steals to go along with two points and a rebound against Louisville

2	2009-	10 Ga	ame	-By-Ga	me	Stati	stic	CS			
Opponent	FG	3FG	FT	O-D-R	PF	Pts.	Α	то	В	S	Min.
North Florida	2-3	0-0	1-2	2-0-2	1	5	0	0	0	0	9
Saint Francis	1-1	0-0	0-0	0-0-0	0	2	0	0	0	0	2
Long Beach State	0-0	0-0	0-0	0-0-0	0	0	0	0	0	0	1
Liberty	0-5	0-1	0-0	2-1-3	2	0	0	0	0	1	11
Kennesaw State	0-1	0-0	1-2	1-0-1	0	1	0	0	0	0	5
Northwestern	0-0	0-0	0-0	0-0-0	0	0	0	1	0	0	0+
Saint Louis	DNP										
Idaho State	1-2	0-1	1-2	2-1-3	3	3	1	0	0	1	9
UCF	1-1	0-0	0-0	0-1-1	0	2	0	1	0	0	4
IUPUI	2-3	0-0	0-0	0-0-0	1	4	1	0	0	0	7
Loyola Marymoun	t DNP										
UCLA	DNP										
Bucknell	2-3	1-2	0-1	0-3-3	1	5	0	1	1	0	9
Providence	DNP										
Connecticut	0-0	0-0	0-0	0-0-0	0	0	0	0	0	0	1
USF	DNP										
West Virginia	DNP										
Cincinnati	DNP										
Syracuse	DNP										
DePaul	DNP										
Villanova	DNP										
Rutgers	DNP										
Cincinnati	DNP										
USF	DNP										
Seton Hall	DNP										
St. John's	DNP										
Louisville	1-2	0-0	0-0	1-0-1	5	2	0	1	0	2	10
Pittsburgh	0-1	0-0	0-0	0-0-0	0	0	0	0	0	0	3
Georgetown	DNP										
Connecticut											
Marquette											

		(Career	Stats vs	. The I	BIG EAST					
Opponent	GP-GS	Min.	FG-A	3PT-A	FT-A	Reb.	Α	PF	B	S	Pts.
Cincinnati	0-0	0	0-0	0-0	0-0	0/0.0	0	0	0	0	0/0.0
Connecticut	1-0	1	0-0	0-0	0-0	0/0.0	0	0	0	0	0/0.0
DePaul	0-0	0	0-0	0-0	0-0	0/0.0	0	0	0	0	0/0.0
Georgetown	0-0	0	0-0	0-0	0-0	0/0.0	0	0	0	0	0/0.0
Louisville	1-0	10	1-2	0-0	0-0	1/1.0	0	5	0	2	2/2.0
Marquette	0-0	0	0-0	0-0	0-0	0/0.0	0	0	0	0	0/0.0
Pittsburgh	1-0	3	0-1	0-0	0-0	0/0.0	0	0	0	0	0/0.0
Providence	0-0	0	0-0	0-0	0-0	0/0.0	0	0	0	0	0/0.0
Rutgers	0-0	0	0-0	0-0	0-0	0/0.0	0	0	0	0	0/0.0
St. John's	0-0	0	0-0	0-0	0-0	0/0.0	0	0	0	0	0/0.0
Seton Hall	0-0	0	0-0	0-0	0-0	0/0.0	0	0	0	0	0/0.0
USF	0-0	0	0-0	0-0	0-0	0/0.0	0	0	0	0	0/0.0
Syracuse	0-0	0	0-0	0-0	0-0	0/0.0	0	0	0	0	0/0.0
Villanova	0-0	0	0-0	0-0	0-0	0/0.0	0	0	0	0	0/0.0
West Virginia	a 0-0	0	0-0	0-0	0-0	0/0.0	0	0	0	0	0/0.0

Cama an Uliaha						C	areer	Statisti	ics						
Career Highs	Season	GP-GS	MP	FG-FGA	PCT.	3PT-A	PCT.	FT-FTA	PCT.	REB./AVG.	Α	S	B	PF-D	PTS/AVG.
Points5, twice	2009-10	13-0	71	10-22	.455	1-4	.250	3-7	.429	14/1.1	2	4	1	13-1	24/1.8
Field Goals2, three times	TOTAL	13-0	71	10-22	.455	1-4	.250	3-7	.429	14/1.1	2	4	1	13-1	24/1.8
FG Att5 vs. Liberty, 11/22/09															
FG Pct 1.000 vs. Saint Francis, 11/16/09															
3-Pt. Field Goals. 1, vs. Bucknell, 12/22/09															
3-Pt.FG Att						Career	BIG	EAST St	tatisti	ics					
3-Pt. FG Pct500 vs. Bucknell, 12/22/09	Season	GP-GS	MP	FG-FGA	PCT.	3PT-A	PCT.	FT-FTA	PCT.	REB./AVG.	Α	S	В	PF-D	PTS/AVG.
Free Throws1, twice	2009-10	3-0	14	1-3	.333	0-0	.000	0-0	.000	1/0.3	0	2	0	5-1	2/0.7
FT Att2, twice	TOTAL	3-0	14	1-3	.333	0-0	.000	0-0	.000	1/0.3	0	2	0	5-1	2/0.7
FT Pct500, twice										.,	-	_	-		_,
Reb3, three times															
Assists1, twice															
Blocks 1 vs. Bucknell, 12/22/09															
Steals 2 vs. Louisville, 2/17/10															
Minutes 11 vs. Liberty, 11/22/09															



32 • JOEY BROOKS 6-5 • 215 • Guard • Fr. Houston, Texas (Strake Jesuit)



As a Freshman (2009-10)

- · Scored two points in first career outing vs. North Florida
- Notched two points against Saint Francis
- Recorded a steal in one minute against Long Beach State
- Had four points and four rebounds in 12 minutes against Liberty
- Scored one point in three minutes against Kennesaw State
- Added four points against Idaho State
- Notched five points against IUPUI
- Scored a career-high 12 points versus Bucknell ... matched a career-high in playing time with 12 minutes off the bench
- Tallied five points against West Virginia
- Scored two points against Villanova
- Picked up three points against Cincinnati (Feb. 4)
- Added three points and a steal against Seton Hall
- Scored two points against St. John's
- Saw two minutes against Louisville

2	2009-	10 Ga	ame	-By-Ga	ıme	Stati	isti	cs			
Opponent	FG	3FG	FT	O-D-R	PF	Pts.	Α	то	В	S	Min.
North Florida	1-2	0-1	0-0	0-0-0	1	2	0	0	0	1	4
Saint Francis	1-1	0-0	0-0	0-0-0	0	2	0	0	0	0	2
Long Beach State	0-0	0-0	0-0	0-0-0	0	0	0	1	0	1	1
Liberty	2-4	0-1	0-2	3-1-4	0	4	0	1	0	2	12
Kennesaw State	0-2	0-0	1-2	1-0-1	0	1	0	0	0	0	3
Northwestern	0-1	0-0	0-0	0-0-0	1	0	0	0	0	0	0+
Saint Louis	DNP										
Idaho State	1-2	1-1	1-2	0-0-0	1	4	0	1	0	0	4
UCF	0-1	0-0	0-0	0-0-0	1	0	0	0	0	0	2
IUPUI	2-5	1-1	0-0	1-0-1	0	5	0	1	0	1	6
Loyola Marymount	t DNP										
UĆLA	DNP										
Bucknell	3-5	0-1	6-6	0-0-0	3	12	2	0	0	1	12
Providence	DNP										
Connecticut	0-0	0-0	0-0	0-1-1	1	0	1	0	0	0	1
USF	DNP										
West Virginia	2-3	1-1	0-0	0-0-0	1	5	0	0	0	0	9
Cincinnati	0-0	0-0	0-0	0-1-1	0	0	0	0	0	0	2
Syracuse	DNP										
DePaul	0-0	0-0	0-0	0-1-1	0	0	0	0	0	0	2
Villanova	1-2	0-0	0-0	0-0-0	0	2	1	0	0	1	7
Rutgers	0-1	0-0	0-0	0-0-0	0	0	0	0	0	1	3
Cincinnati	1-1	1-1	0-0	0-0-0	0	3	0	0	0	0	1
USF	DNP										
Seton Hall	1-1	0-0	1-2	0-0-0	2	3	0	0	0	1	7
St. John's	0-0	0-0	2-2	0-0-0	0	2	0	1	0	0	5
Louisville	0-0	0-0	0-0	0-0-0	1	0	0	0	0	0	2
Pittsburgh	DNP										
Georgetown	DNP										
Connecticut											
Marquette											

		(Career	Stats vs	. The	BIG EAST					
Opponent	GP-GS	Min.	FG-A	3PT-A	FT-A	Reb.	А	PF	B	S	Pts.
Cincinnati	2-0	3	1-1	1-1	0-0	1/0.5	0	0	0	0	3/1.5
Connecticut	1-0	1	0-0	0-0	0-0	1/1.0	1	1	0	0	0/0.0
DePaul	1-0	2	0-0	0-0	0-0	1/1.0	0	0	0	0	0/0.0
Georgetown	0-0	0	0-0	0-0	0-0	0/0.0	0	0	0	0	0/0.0
Louisville	1-0	2	0-0	0-0	0-0	0/0.0	0	1	0	0	0/0.0
Marquette	0-0	0	0-0	0-0	0-0	0/0.0	0	0	0	0	0/0.0
Pittsburgh	0-0	0	0-0	0-0	0-0	0/0.0	0	0	0	0	0/0.0
Providence	0-0	0	0-0	0-0	0-0	0/0.0	0	0	0	0	0/0.0
Rutgers	1-0	3	0-1	0-0	0-0	0/0.0	0	0	0	1	0/0.0
St. John's	1-0	5	0-0	0-0	2-2	0/0.0	0	0	0	0	2/2.0
Seton Hall	1-0	7	1-1	0-0	1-2	00/0	0	2	0	1	3/3.0
USF	0-0	0	0-0	0-0	0-0	0/0.0	0	0	0	0	0/0.0
Syracuse	0-0	0	0-0	0-0	0-0	0/0.0	0	0	0	0	0/0.0
Villanova	1-0	7	1-2	0-0	0-0	0/0.0	1	0	0	1	2/2.0
West Virginia	a 1-0	9	2-3	1-1	0-0	0/0.0	0	1	0	0	5/5.0

	Career Statistics 9 Season GP-GS MP FG-FGA PCT. 3PT-A PCT. FT-FTA PCT. REB./AVG. A S B PF-D PTS/AVG. 2009.10 20-0 85 15-31 484 4-7 571 11-16 688 9/0.5 4 9 0 12-0 45/2 3															
/00	Season	GP-GS	MP	FG-FGA	PCT.	3PT-A	PCT.	FT-FTA	PCT.	REB./AVG.	Α	S	В	PF-D	PTS/AVG.	
2/09	2009-10	20-0	85	15-31	.484	4-7	.571	11-16	.688	9/0.5	4	9	0	12-0	45/2.3	
2/09 vice	TOTAL	20-0	85	15-31	.484	4-7	.571	11-16	.688	REB./AVG. 9/0.5 9/0.5	4	9	0	12-0	45/2.3	
6/09																
mes						Carpor	RIC.	FAST S	tatisti	CS						

105	Career BIG EAST Statistics														
nes	Season	GP-GS	MP	FG-FGA	PCT.	3PT-A	PCT. FT-FTA	PCT.	REB./AVG.	Α	S	В	PF-D	PTS/AVG.	
nes	2009-10	10-0	39	5-8	.625	2-2	1.000 3-4	.750	3/0.3	2	3	0	5-0	15/1.5	
/09 /09	TOTAL	10-0	39	5-8	.625	2-2	1.000 3-4 1.000 3-4	.750	3/0.3	2	3	0	5-0	15/1.5	

Career Highs



45 • JACK COOLEY 6-9 • 244 • Forward • Fr. **GLENVIEW, ILL. (GLENBROOK SOUTH)**



As a Freshman (2009-10)

• Made collegiate debut vs. North Florida and grabbed two rebounds

- Scored the first two points of his Irish career against Liberty
- Added two points and four rebounds against Kennesaw State
- Totaled two points and two rebounds against IUPUI
- Tallied career-high totals in points (5), rebounds (8) and blocks (2) versus Bucknell
- Saw one minute of action against Cincinnati, South Florida and St. John's
- Totaled two points, five rebounds, a career-high two steals and one block in a career-high 19 minutes against Louisville
- Added four rebounds and a blocked shot against Pittsburgh
- Tallied four points and three rebounds against Georgetown

2009-10 Game-By-Game Statistics													
Opponent	FG	3FG	FT	O-D-R	PF	Pts.	Α	то	В	S	Min.		
North Florida	0-1	0-0	0-0	1-1-2	1	0	1	0	1	1	9		
Saint Francis	0-2	0-0	0-0	1-0-1	0	0	0	0	0	0	2		
Long Beach State	0-0	0-0	0-0	0-0-0	0	0	0	0	0	0	1		
Liberty	1-4	0-0	0-0	2-1-3	2	2	0	0	0	0	9		
Kennesaw State	1-2	0-0	0-2	3-1-4	0	2	0	1	0	0	3		
Northwestern	0-0	0-0	0-0	1-0-1	0	0	0	0	0	0	0+		
Saint Louis	DNP												
Idaho State	0-1	0-0	0-0	0-0-0	0	0	0	0	0	0	3		
UCF	0-0	0-0	0-0	0-0-0	0	0	0	0	0	0	2		
IUPUI	0-0	0-0	2-4	2-0-2	0	2	0	1	0	0	4		
Loyola Marymount	DNP												
UĆLA	DNP												
Bucknell	2-4	0-0	1-2	4-4-8	2	5	0	1	2	0	11		
Providence	DNP												
Connecticut	0-0	0-0	0-0	0-0-0	0	0	0	0	0	0	1		
USF	DNP												
West Virginia	DNP												
Cincinnati	DNP												
Syracuse	DNP												
DePaul	DNP												
Villanova	0-0	0-0	0-0	0-0-0	0	0	0	0	0	0	3		
Rutgers	DNP												
Cincinnati	0-0	0-0	0-0	0-0-0	0	0	0	0	0	0	1		
USF	0-0	0-0	0-0	0-0-0	1	0	0	0	0	0	1		
Seton Hall	DNP												
St. John's	0-0	0-0	0-0	0-0-0	0	0	0	0	0	0	1		
Louisville	1-1	0-0	0-1	2-3-5	5	2	0	1	1	2	19		
Pittsburgh	0-1	0-0	0-1	2-2-4	3	0	0	0	1	0	13		
Georgetown	2-2	0-0	0-0	0-3-3	3	4	0	0	0	0	12		
Connecticut													

Marquette

Career Stats vs. The BIG EAST														
Opponent	GP-GS	Min.	FG-A	3PT-A	FT-A	Reb.	А	PF	В	S	Pts.			
Cincinnati	1-0	1	0-0	0-0	0-0	0/0.0	0	0	0	0	0/0.0			
Connecticut	1-0	1	0-0	0-0	0-0	0/0.0	0	0	0	0	0/0.0			
DePaul	0-0	0	0-0	0-0	0-0	0/0.0	0	0	0	0	0/0.0			
Georgetown	1-0	12	2-2	0-0	0-0	3/3.0	0	0	0	0	4/4.0			
Louisville	1-0	19	1-1	0-0	0-1	5/5.0	0	5	1	2	2/2.0			
Marquette	0-0	0	0-0	0-0	0-0	0/0.0	0	0	0	0	0/0.0			
Pittsburgh	1-0	13	0-1	0-0	0-1	4/4.0	0	3	1	0	0/0.0			
Providence	0-0	0	0-0	0-0	0-0	0/0.0	0	0	0	0	0/0.0			
Rutgers	0-0	0	0-0	0-0	0-0	0/0.0	0	0	0	0	0/0.0			
St. John's	1-0	1	0-0	0-0	0-0	0/0.0	0	0	0	0	0/0.0			
Seton Hall	0-0	0	0-0	0-0	0-0	0/0.0	0	0	0	0	0/0.0			
USF	1-0	0	0-0	0-0	0-0	0/0.0	0	1	0	0	0/0.0			
Syracuse	0-0	0	0-0	0-0	0-0	0/0.0	0	0	0	0	0/0.0			
Villanova	1-0	3	0-0	0-0	0-0	0/0.0	0	0	0	0	0/0.0			
West Virginia	0-0	0	0-0	0-0	0-0	0/0.0	0	0	0	0	0/0.0			

Minutes19 vs. Louisville, 2/17/10

Como en Ultados	Career Statistics														
Career Highs	Season	GP-GS	MP	FG-FGA	PCT.	3PT-A	PCT.	FT-FTA	PCT.	REB./AVG	. A	S	В	PF-D	PTS/AVG.
Points5 vs. Bucknell, 12/22/09	2009-10	18-0	95	7-18	.389	0-0	.000	3-10	.300	33/1.8	1	3	5	17-1	17/0.9
Field Goals2 vs. Bucknell, 12/22/09	TOTAL	18-0	95	7-18	.389	0-0	.000	3-10	.300	33/1.8	1	3	5	17-1	17/0.9
FG Att4, twice															
FG Pct 1.000 vs. Louisville, 2/17/10															
3-Pt. Field Goals															
3-Pt.FG Att															
3-Pt. FG Pct		Career BIG EAST Statistics													
Free Throws 2 vs. IUPUI, 12/9/09	Season	GP-GS	MP	FG-FGA	PCT.	3PT-A	PCT.	FT-FTA	PCT.	REB./AVG	. A	S	В	PF-D	PTS/AVG.
FT Att 4 vs. IUPUI, 12/9/09	2009-10	8-0	51	3-4	.750	0-0	.000	0-2	.000	12/1.5	0	2	2	12-1	6/0.8
FT Pct500, twice	TOTAL	8-0	51	3-4	.750	0-0	.000	0-2	.000	12/1.5	0	2	2	12-1	6/0.8
Reb8 vs. Bucknell, 12/22/09															
Assists1 vs. North Florida, 11/14/09															
Blocks2 vs. Bucknell, 12/22/09															
Steals															



25 • TOM KNIGHT 6-9 • 251 • Forward • Fr. DIXFIELD, ME. (DIRIGO)



As a Freshman (2009-10)

- Has not played in a game this season Missed first four games with a sprained ankle

2009-10 Game-By-Game Statistics Opponent FG 3FG FT O-D-R PF Pts, A TO B S Min.													
Opponent									3 S	Min.			
North Florida	DNP-In												
Saint Francis	DNP-In												
Long Beach State	DNP-In												
Liberty	DNP-In												
Kennesaw State	DNP												
Northwestern	DNP												
Saint Louis	DNP												
Idaho State	DNP												
UCF	DNP												
IUPUI	DNP												
Loyola Marymount	DNP												
UČLA	DNP												
Bucknell	DNP												
Providence	DNP												
Connecticut	DNP												
USF	DNP												
West Virginia	DNP												
Cincinnati	DNP												
Syracuse	DNP												
DePaul	DNP												
Villanova	DNP												
Rutgers	DNP												
Cincinnati	DNP												
USF	DNP												
Seton Hall	DNP												
St. John's	DNP												
Louisville	DNP												
Pittsburgh	DNP												
Georgetown	DNP												
Connecticut													
Marquette													

		(Career	Stats vs	. The	BIG EAST					
Opponent	GP-GS	Min.	FG-A	3PT-A	FT-A	Reb.	Α	PF	B	S	Pts.
Cincinnati	0-0	0	0-0	0-0	0-0	0/0.0	0	0	0	0	0/0.0
Connecticut	0-0	0	0-0	0-0	0-0	0/0.0	0	0	0	0	0/0.0
DePaul	0-0	0	0-0	0-0	0-0	0/0.0	0	0	0	0	0/0.0
Georgetown	0-0	0	0-0	0-0	0-0	0/0.0	0	0	0	0	0/0.0
Louisville	0-0	0	0-0	0-0	0-0	0/0.0	0	0	0	0	0/0.0
Marquette	0-0	0	0-0	0-0	0-0	0/0.0	0	0	0	0	0/0.0
Pittsburgh	0-0	0	0-0	0-0	0-0	0/0.0	0	0	0	0	0/0.0
Providence	0-0	0	0-0	0-0	0-0	0/0.0	0	0	0	0	0/0.0
Rutgers	0-0	0	0-0	0-0	0-0	0/0.0	0	0	0	0	0/0.0
St. John's	0-0	0	0-0	0-0	0-0	0/0.0	0	0	0	0	0/0.0
Seton Hall	0-0	0	0-0	0-0	0-0	0/0.0	0	0	0	0	0/0.0
USF	0-0	0	0-0	0-0	0-0	0/0.0	0	0	0	0	0/0.0
Syracuse	0-0	0	0-0	0-0	0-0	0/0.0	0	0	0	0	0/0.0
Villanova	0-0	0	0-0	0-0	0-0	0/0.0	0	0	0	0	0/0.0
West Virginia	a 0-0	0	0-0	0-0	0-0	0/0.0	0	0	0	0	0/0.0

Career Statistics

Caroor Highs					C	areer	Statist	ics					
Career Highs	Season GP	-GS MI	P FG-FGA	PCT.	3PT-A	PCT.	FT-FTA	PCT.	REB./AVG. A	S	В	PF-D	PTS/AVG.
Points Field Goals	2009-10												
FG Att	TOTAL												
FG Pct													
3-Pt. Field Goals													
3-Pt.FG Att													
3-Pt. FG Pct													
Free Throws					Caree	r BIG	EAST S	statist	ics				
FT Att	Season Gl	-GS M	P FG-FGA	PCT.	3PT-A	PCT.	FT-FTA	PCT.	REB./AVG. A	S	В	PF-D	PTS/AVG.
FT Pct	2009-10												
Pob													
Assists	10112												
Blocks													
Steals													
Minutes													
FG Pct. - 3-Pt. Field Goals. - 3-Pt. FG Att. - 3-Pt. FG Pct. - Free Throws - FT Att. - FT Pct. - Reb. - Assists. - Blocks - Steals. -	Season GI 2009-10 TOTAL	P-GS M	P FG-FGA			-			ics REB./AVG. A	\$	В	PF-D	PTS/A

2009-10 Game-By-Game Statistics

North Florida Notre Dame	Overall FG-A 27-55 28-50	Pct. .491 .560	3-Point FG-A 7-15 14-25	Pct. .467 .560	FT-A 4-5 16-19	Pct. .800 .842	O-D-Tot. 7-15-22 8-21-29	PF 14 8	A 16 21	TO 12 11	B 1 4	S 6 7	Pts 65 86
Saint Francis	26-54	.481	13-19	.684	7-10	.700	6-15-21	24	16	16	1	7	72
Notre Dame	34-61	.557	12-23	.522	15-22	.682	16-24-40	13	20	13	4	8	95
Long Beach State	26-63	.413	4-15	.267	6-11	.545	12-21-33	15	13	17	0	9	62
Notre Dame	33-57	.579	6-15	.400	10-14	.714	5-27-32	11	19	16	1	8	82
Liberty	25-51	.490	7-18	.389	15-20	.750	7-25-32	22	12	19	3	4	72
Notre Dame	31-65	.477	6-16	.375	23-33	.697	15-23-38	19	15	10	1	14	91
Kennesaw State	24-67	.358	9-28	.321	5-8	.625	11-20-31	22	13	7	1	6	62
Notre Dame	27-59	.458	6-17	.353	20-33	.606	20-33-53	12	19	12	3	2	80
Northwestern	24-56	.429	10-25	.400	14-16	.875	7-29-36	16	17	5	6	6	72
Notre Dame	20-63	.317	7-31	.226	11-15	.733	17-26-43	19	15	7	3	3	58
Saint Louis	21-62	.339	3-17	.176	7-9	.778	15-18-33	18	8	10	1	8	52
Notre Dame	22-44	.500	3-9	.333	17-25	.680	10-27-37	12	14	15	6	5	64
Idaho State	26-51	.510	6-13	.462	12-15	.800	4-19-23	13	16	11	2	3	70
Notre Dame	32-58	.552	6-14	.429	10-16	.625	8-23-31	14	14	7	1	5	80
UCF	29-57	.509	5-13	.385	9-14	.643	8-20-28	22	13	13	1	7	72
Notre Dame	32-58	.552	5-17	.294	21-25	.840	9-23-32	14	19	9	3	7	90
IUPUI	24-61	.393	7-18	.389	15-17	.882	13-19-32	20	10	12	1	7	70
Notre Dame	34-63	.540	10-23	.435	15-23	.652	16-25-41	14	22	10	10	6	93
Loyola Marymount	33-64	.516	6-16	.375	15-20	.750	12-28-40	19	17	8	5	1	87
Notre Dame	29-64	.453	10-22	.455	17-24	.708	11-22-33	14	20	6	1	3	85
UCLA	28-57	.491	9-18	.500	8-12	.667	9-18-27	17	16	11	3	11	73
Notre Dame	30-59	.508	9-17	.529	15-19	.789	13-23-36	11	18	12	0	7	84
Bucknell	25-73	.342	9-26	.346	10-16	.625	14-16-30	16	12	9	2	10	69
Notre Dame	37-61	.607	11-21	.524	16-18	.889	9-37-46	16	28	17	9	3	101
Providence	31-76	.408	7-26	.269	9-13	.692	19-22-41	23	9	11	6	5	78
Notre Dame	31-65	.477	11-22	.500	20-33	.606	20-28-48	13	21	13	4	5	93
Connecticut	30-60	.500	3-12	.250	19-23	.826	12-30-42	13	22	13	11	6	82
Notre Dame	28-70	.400	8-22	.364	6-8	.750	14-21-35	20	17	12	1	8	70
USF	27-51	.529	5-13	.385	14-17	.824	8-22-30	14	9	11	8	6	73
Notre Dame	25-61	.410	7-16	.438	17-20	.850	16-18-34	14	14	9	2	3	74
West Virginia	27-72	.375	12-37	.324	2-4	.500	19-20-39	19	19	5	1	5	68
Notre Dame	23-43	.535	7-13	.538	17-24	.708	4-28-32	13	21	9	2	2	70
Cincinnati	21-65	.323	5-21	.238	13-18	.722	18-32-50	17	7	8	0	2	60
Notre Dame	22-54	.407	5-17	.294	9-19	.474	4-27-31	15	10	5	2	5	58
Syracuse	26-53	.491	8-17	.471	24-31	.774	13-25-38	14	19	11	5	5	84
Notre Dame	26-67	.388	8-30	.267	11-13	.846	16-19-35	23	22	11	1	4	71
DePaul	31-68	.456	10-26	.385	5-8	.625	10-25-35	25	14	5	5	2	77
Notre Dame	26-59	.441	7-18	.389	28-37	.757	13-29-42	11	22	2	2	2	87
Villanova	29-60	.483	10-24	.417	22-28	.786	16-21-37	23	20	11	2	7	90
Notre Dame	23-51	.451	7-22	.318	19-30	.633	14-19-33	22	18	14	6	6	72

2009-10 Notre Dame Men's Basketball

2009-10 Game-By-Game Statistics

	Overall		3-Point										
	FG-A	Pct.	FG-A	Pct.	FT-A	Pct.	O-D-Tot.	PF	Α	TO	В	S	Pts
Rutgers	24-60	.400	8-22	.364	18-26	.692	15-31-46	11	10	12	8	5	74
Notre Dame	28-68	.412	8-19	.421	9-10	.900	10-27-37	20	15	7	1	9	73
Cincinnati	21-55	.382	7-28	.250	16-20	.800	8-24-32	21	14	10	3	5	65
Notre Dame	29-61	.475	7-20	.350	18-24	.750	14-27-41	17	25	9	1	3	83
USF	24-58	.414	4-14	.286	10-20	.500	12-20-32	18	17	5	4	7	62
Notre Dame	21-51	.412	6-15	.400	17-21	.810	11-28-39	15	12	8	4	2	65
Seton Hall	33-60	.550	12-19	.632	12-19	.632	6-19-25	19	23	8	5	9	90
Notre Dame	27-50	.540	10-19	.526	23-27	.852	6-26-32	18	14	14	1	4	87
St. John's	24-50	.480	10-20	.500	11-15	.733	6-21-27	22	20	11	2	6	69
Notre Dame	20-43	.465	9-17	.529	19-25	.760	6-22-28	15	14	13	2	4	68
Louisville	24-55	.436	8-17	.471	35-40	.875	10-24-34	26	12	15	7	5	91
Notre Dame	28-59	.475	10-24	.417	23-29	.793	11-23-34	28	14	14	6	10	89
Pittsburgh	23-55	.418	4-18	.222	3-7	.429	12-13-25	18	13	4	3	6	53
Notre Dame	22-44	.500	10-18	.556	14-18	.778	11-23-34	9	16	8	4	3	68
Georgetown	23-45	.511	8-18	.444	10-14	.714	8-12-20	14	15	12	3	7	64
Notre Dame	28-49	.571	8-22	.364	14-18	.778	12-17-29	13	16	12	7	10	78



2009-10 Box Scores

Game 1

Notre Dame 86, North Florida 65 November 14, 2009 Purcell Pavilion at the Joyce Center - Notre Dame, Ind.

North Florida	FG-A	3-FG-A		REB	PF	ТР	Α	то	BK	ST	MIN	
Andy Diaz	5-10	0-0	0-0	2-0-2	4	10	3	1	0	1	21	
David Jeune	3-5	0-1	0-0	0-2-2	1	6	1	1	0	0	19	
Brad Haugabrook	2-5	0-0	0-0	1-3-4	0	4	0	2	0	0	21	
Jeron Granberry	5-9	2-3	1-1	0-0-0	1	13	3	2 2 1	0	0	25	
Stan Januska 🥤	5-6	4-5	0-0	0-2-2	4	14	3		0	0	17	
William Wilson	3-4	1-1	0-0	1-2-3	0	7	3	0	0	5	26	
Matt Sauey	1-3	0-0	3-4	0-1-1	3	5	0 3 3 2 0	1	1	0	14	
Eni Cuka ′	0-6	0-4	0-0	0-1-1	1	0	0	1	0	0	16	
Germaine Sparks	1-3	0-0	0-0	0-1-1	0	2	1	0	0	0	17	
Zach Riggins	1-3	0-1	0-0	0-0-0	0	2 2	0	1	0	0	16	
Kyle Groothius	1-1	0-0	0-0	1-2-3	0	2	0	0	0	0	8	
Téam				2-1-3				2				
TOTALS	27-55	7-15	4-5	7-15-22	14	65	15	12	1	6	200	
FG%: 1st Half 7-24	1, .292;	2nd Ha	lf 20-	31, .645; 0	Game	e.491	; 3-	PT%	5: 1st	: Ha	ılf 2-7,	.286;
2nd Half 5-8, .625	; Game	e .467; F	T%: 1	st Half 0-0), .00	; 2nd	Ha	lf 4-5	5, .8	00;	Game	.800;
Deadball: 1.												
Notre Dame	FG-A	3-FG-A	FT-A	REB	PF	ТР	А	то	BK	ST	MIN	
Tyrone Nash	1-2	0-0	2-4	0-3-3	2	4	1	1	1	3	24	
Luke Harangody	5-13	0-3	9-9	1-6-7	0	19	4	0	2	0	26	
Tory Jackson	3-4	3-4	0-0	1-1-2	0	9	7	1	2 0	Ō	27	
Jonathan Peoples	4-7	3-5	0-0	1-2-3	Ō	11	3	2	0	1	30	
Ben Hansbrough	5-6	5-5	4-4	0-2-2	Ō	19	4	2 2	0	1	31	
Tom Kopko	0-0	0-0	0-0	0-0-0	0	0	0	1	0	0	2	
Tim Abromaitis	5-6	3-4	0-0	2-2-4	1	13	0	0	0	Ō	21	

0-0 0-0 1-2 0-0 0-0 0-0 2-2-4 0-0-0 2-0-2 0-1-1 0-0-0 1-1-2 0-3-3 2 5 4 0 0 1 0 1 0 0 3 1 0 0 0 0 1 4 9 15 2 9 0-1 0-0 0-3 0-0 0-0 Mike Broghammer Carleton Scott 2-3 2-6 0-0 0-1 1 2 0 0 0 0 1 Tim Andree Jack Cooley 0 ŏ ò 1
 0-3-3
 0-3-3

 TOTALS
 28-50
 14-25
 16-19
 8-21-29
 8
 86
 21
 11
 4
 7
 200

 FG%:
 1st Half
 14-23
 .609; 2nd Half
 14-27, .519; Game .560; 3-PT%:
 1st Half
 8-13, .615; 2nd Half
 6-12, .500; Game .560; FT%:
 1st Half
 11-13, .846; 2nd Half
 5-6, .833; Game .842; Deadball:
 2.

 CORE
 VEPLOC
 CORE
 VEPLOC
 2.
 2.
 2.
 2.
 2.
 2.
 2.
 2.
 2.
 2.
 2.
 2.
 2.
 2.
 2.
 2.
 2.
 2.
 2.
 2.
 2.
 2.
 2.
 2.
 2.
 2.
 2.
 2.
 2.
 2.
 2.
 2.
 2.
 2.
 2.
 2.
 2.
 2.
 2.
 2.
 2.
 2.
 2.
 2.
 2.
 2.
 2.
 2.
 2.
 2.
 2.
 2.
 2.
 2.
 2.
 2.
 2.
 2.
 2.
 <t SCORE BY PERIODS 2 F North Florida Notre Dame 16 47 49 65 86

39

loev Brooks

 A7
 39
 86

 OFFICIALS: Mike Stuart, Brent Hampton, Todd Williams
 TECHNICALS: North Florida - None. Notre Dame - None

 ATTENDANCE: 8,048
 Notes: Notre Dame improved to 2-0 versus North Florida and 7-0 versus teams from the Atlantic Sun Conference ... The Irish improved to 87-18 (829) all-time in season openers and 36-6 (.857) at Purcell Pavilion at the Joyce Center ... Notre Dame is 10-0 in season openers under Mike Brey ... Ben Hansbrough tied a Purcell Pavilion record as he went 5-5 from three-point range en route to a 19-point performance in his Notre Dame debut ... Tim Abromatits scored a career-high 13 points and registered double figures for the first time in his career ... Luke Harangody scored in double figures for the 87th time in his career assist list with 516.

Game 2 Notre Dame 95, Saint Francis (PA) 72 November 16, 2009 Purcell Pavilion 24

Pur	cell	Pavi	lion	at	the	Joyce	Cent	er -	N	otre	Ľ	Dame,	Ind	I.
-----	------	------	------	----	-----	-------	------	------	---	------	---	-------	-----	----

Saint Francis	FG-A	3-FG-A	FT-A	REB	PF	TP	Α	то	BK	ST	MIN
Cedric Latimer	5-7	1-3	1-1	2-0-2	5	12	2	4	0	0	18
Kurt Hoffman	0-1	0-0	2-2	1-3-4	3	2	2	4	0	1	22
Devin Sweeney	6-13	2-2	2-5	0-4-4	4	16	2	4	1	1	30
Chris Johnson '	0-4	0-0	0-0	0-1-1	1	0	6	0	0	2	18
Sorena Orandi	2-4	2-3	2-2	0-1-1	0	8	1	0	0	1	18
Chris McFarland	0-0	0-0	0-0	0-0-0	0	0	0	0	0	0	1
Austin Fowler	1-2	1-1	0-0	0-0-0	0	3	1	0	0	2	10
Umar Shannon	7-11	4-6	0-0	0-0-0	1	18	0	0	0	0	25
Anthony Ervin	4-8	2-3	0-0	0-0-0	2	10	1	1	0	0	22
Tony Peters	0-1	0-0	0-0	1-1-2	3	0	0	0	0	0	13
Will Felder	1-3	1-1	0-0	1-3-4	5	3	1	3	0	0	21
Ron Johnson	0-0	0-0	0-0	0-1-1	0	0	0	0	0	0	2
Team				1-1-2				2			

 Image: Constraint of the system
 Image: Constand of the system
 Image: Constando

Notre Dame	FG-A	3-FG-A	FT-A	REB	PF	TP	Α	то	BK	ST	MIN
Tyrone Nash	5-6	0-0	1-1	2-1-3	4	11	0	3	0	1	18
Luke Harangody	8-17	3-6	8-11	3-6-9	3	27	2	4	2	0	36
Tory Jackson	4-8	1-3	0-0	3-4-7	1	9	9	1	0	3	37
Jonathan Peoples	2-4	0-1	0-0	1-0-1	1	4	0	1	1	3	24
Ben Hansbrough	5-10	4-6	4-8	2-2-4	1	18	7	1	0	0	36
Tim Abromaitis	6-10	3-6	2-2	2-3-5	2	17	2	1	1	0	27
Joey Brooks	1-1	0-0	0-0	0-0-0	0	2	0	0	0	0	2
Mike Broghammer	1-1	0-0	0-0	0-0-0	0	2	0	0	0	0	2
Carleton Scott	2-2	1-1	0-0	0-4-4	1	5	0	1	0	1	16
Jack Cooley	0-2	0-0	0-0	1-0-1	0	0	0	0	0	0	2
Team (2-4-6							
TOTALS	34-61	12-23	15-22	16-24-40	13	95	20	13	4	8	200
FG%: 1st Half 14-2											
.538; 2nd Half 5-10		; Game	.522;	FT%: 1st F	lalf 1	0-13	, .76	59; 2	nd F	lalf	5-9, .556;
Game .682; Deadb											
SCORE BY PERIOE	DS		1	2			F				
Saint Francis			38	3/	1		72				

 Saint Francis
 38
 34
 72

 Notre Dame
 45
 50
 95

 OFFICIALS: Ed Corbett, Chris Beaver, Evon Burroughs
 TECHNICALS: Saint Francis - None. Notre Dame - None

 ATTENDANCE: 7,512
 Notes: With the victory, Notre Dame now leads the all-time series 11-0 ...The Irish improved to 23-0 all-time versus teams from the Northeast Conference ... Notre Dame extended it non-conference win streak to 39 games ... Luke Harangody moved into seventh on the all-time career scoring list with 1,869 career points ... Tim Abromaitis registered his second consecutive double-figure outing (first time in his career) ... Tyrone Nash's 11 points marked a career high and was the second time in his career in double figures.
 figures.

2009-10 Notre Dame Men's Basketball

Game 3

Notre Dame 82, Long Beach State 62 November 19, 2009 Purcell Pavilion at the Joyce Center - Notre Dame, Ind.

racen rarmon at the joyce center - Houre Dame, ind.													
Long Beach State	FG-A	3-FG-A	FT-A	REB	PF	TP	Α	TO	BK	ST	MIN		
Eugene Phelps	4-9	0-0	1-2	10-8-18	4	9	2	5	0	0	36		
T.J. Robinson	7-10	0-0	2-4	0-6-6	2	16	0 5 3 1	2 4	0	0	32		
Larry Anderson	9-15	1-2	1-3	1-3-4	1	20	5		0	3	37		
Casper Ware	2-10	0-0	2-2	0-2-2	3	6	3	3	0	1	36		
Stephan Gilling	0-4	0-3	0-0	0-0-0	4	0		0	0	0	15		
Greg Plater	4-13	3-10	0-0	0-0-0	1	11	1	2	0	4	30		
Arturas Lazdauskas		0-0	0-0	1-1-2	0	0	1	0	0	0	9 2 1		
Lin Chang	0-0	0-0	0-0	0-1-1	0	0	0	0	0	0	2		
Jerramy King	0-0	0-0	0-0	0-0-0	0	0	0	0	0	1			
Kyle Richardson	0-0	0-0	0-0	0-0-0	0	0	0	1	0	0	1		
Andrew Fleming	0-0	0-0	0-0	0-0-0	0	0	0	0	0	0	1		
Team				0-0-0									
TOTALS		4-15		12-21-33		62		17	0	9	200		
FG%: 1st Half 15-3													
.429; 2nd Half 1-8		Game .2	267; F	T%: 1st Ha	alf 2-	-3, .6	67;2	2nd I	Half	4-8	, .500		
Game .545; Deadb	oall: 3.												
Notre Dame	FG-A	3-FG-A	FT-A	REB	PF	ТР	А	то	BK	ST	MIN		
Tyrone Nash	2-3	0-0	2-3	0-3-3	3	6			0	1	27		
Luke Harangody	13-23	0-0	3-3	1-11-12	0	29	2 2 4	2 5 3		0	37		
Tory Jackson	4-11	1-4	4-6	1-3-4	2	13	4	3	0 1	3	36		
Jonathan Peoples	4-7	1-3	1-2	2-2-4	0	10	2	2	Ó	0	34		
Ben Hansbrough	5-6	1-2	0-0	0-3-3	2	11	3 7	2	ŏ	2	34		
Tim Abromaitis	4-5	3-3	0-0	1-3-4	2	11	1	1	ŏ	0	22		
Joey Brooks	0-0	0-0	0-0	0-0-0	0	0	Ó	1	0	1	1		
Mike Broghammer	0-0	0-0	0-0	0-0-0	ő	ő	ŏ	ò	ŏ	Ó	1		
Carleton Scott	1-2	0-0	0-0	0-0-0	2	2	0	1	0	1	7		

 June cooley
 0-0
 0-0
 0-0-0
 0
 0
 0
 0
 0
 0
 0
 0
 0
 0
 0
 0
 0
 0
 0
 0
 0
 0
 0
 0
 0
 0
 0
 0
 0
 0
 0
 0
 0
 0
 0
 0
 0
 0
 0
 0
 0
 0
 0
 0
 0
 0
 0
 0
 0
 0
 0
 0
 0
 0
 0
 0
 0
 0
 0
 0
 0
 0
 0
 0
 0
 0
 0
 0
 0
 0
 0
 0
 0
 0
 0
 0
 0
 0
 0
 0
 0
 0
 0
 0
 0
 0
 0
 0
 0
 0
 0
 0
 0
 0
 0
 0
 0
 0
 0
 0
 0
 0
 0
 0
 0
 0

SCORE BY PERIODS	1	2	F
Long Beach State	35	27	62
Notre Dame	37	45	82
OFFICIALS: Jim Burr, J.D. Collin	ns, Mike Ro	berts	

OFFICIALS: Jim Burr, J.D. Collins, Mike Roberts **TECHNICALS:** Long Beach State - None. Notre Dame - None **ATTENDANCE:** 7,876 **Notes:** This was the first-ever meeting between the Irish and Long Beach State ... Notre Dame extended its home streak against non-conference opponents to 40 games Notre Dame improved to 4-0 versus teams from the Big West Conference ... Luke Harangody moved into fourth on the all-time career field goals made list with 718 Harangody also notched his 48th career game with 20-plus points Tory Jackson moved into fourth on the all-time career assist list with 529 Tyrone Nash's 27 minutes of playing time marked a personal best.

Game 4 Notre Dame 91, Liberty 72 November 22, 2009

Purcell Pavilion at the Joyce Center - Notre Dame, Ind.

	-										
Liberty	FG-A	3-FG-A		REB	PF	TP	Α	TO	BK		MIN
Patrick Konan	4-4	0-0	2-4	3-2-5	5	10	0	1	0	1	22
Carter McMasters	2-9	1-3	5-6	2-5-7	4	10	2 0	0	1	0	30 21
Kyle Ohman	5-12	3-6	0-0	0-5-5	4 3 3	13		6	0	1	21
David Minaya	4-6	1-3	2-3	0-0-0		11	0	3	0	1	25
Jesse Sanders	2-3 1-3	0-0	0-0	0-6-6	1	4	8	4	0	1	36
Chris Perez		0-0	2-2	1-1-2	0	4	0	2	1	0	12
Johnny Stephene James Spencer Evan Gordan	0-0	0-0	0-0	0-0-0	0	0	0	1	0	0	7
James Spencer	0-0	0-0	0-0	0-1-1	0	0	0	0	0	0	1
Evan Gordan	5-10	2-5	0-0	0-3-3	0	12	2 0	2 0	0	0	26
Jeremy Anderson	0-1	0-1	2-3	0-1-1	4	2 6	0		1	0	13
Antwan Burrus	2-3	0-0	2-2	0-1-1	2		0	0	0	0	4 3
Bill Weaver	0-0	0-0	0-0	0-0-0	0	0	0	0	0	0	3
Team			4 = 00	1-0-1	~~	-	40	4.0	~		000
TOTALS	25-51	7-18	15-20	7-25-32	22	72	12	19	_3_	4	200
FG%: 1st Half 14-2 .545; 2nd Half 1-7	2/,.519	f; 2nd ⊢	lalt I	-24, .458;	Gan	<u>1e .4</u>	90; ±	-PT	%: [st F	lalf 6-11,
.545; 2nd Half 1-7	, .143;	Game .:	389; F	1%: Ist Ha	alf 5-	/,./	14; 4	ina i	Half	10-	13, ./69;
Game .750; Deadb	ball: 1.										
Notre Dame	FG-A	3-FG-A	FT-A	REB	PF	ТР	А	то	BK	ST	MIN
Tyrone Nash	4-7	0-0	4-8	1-1-2		12	1	2	1	0	17
Luke Harangody	10-14		10-10	3-6-9	3 2 1	32	1	0	Ò	ž	28
Tory Jackson	3-8	0-1	3-6	0-4-4	ĩ	9		ž	ŏ	3	32
Jonathan Peoples	3-6	1-3	1-2	Ŭ-1-1	1	8	3	2 1	ŏ	2	29
Ben Hansbrough	1-4	1-3	3-3	0-2-2		6	4 3 2 0 2 0	2	Õ	2 3 2 1	21
Tom Kopko	1-1	0-0	0-0	0-0-0	3 0 3	6 2	ō	2 0 2 1	Õ	Ò	2
Tom Kopko Tim Abromaitis	4-6	2-3	2-2	0-2-2	3	12	2	2	0		20
Joey Brooks	2-4	0-1	0-2	3-1-4	0	4	0	1	0	2	12
Mike Broghammer	0-5	0-1	0-0	2-1-3	2	0	0	0	0	1	11
Carleton Scott	2-5	0-2	0-0	3-3-6	2 2 0 2	4	0 2 0	Ō	0	1 2 1 2	17
Tim Andree	0-1	0-0	0-0	0-0-0	0	0 2	0	0	0	0	2 9
Jack Cooley	1-4	0-0	0-0	2-1-3	2	2	Ō	Ō	Ō	Ō	9
Team (1-1-2							

 Tealling
 1-1-2

 TOTALS
 31-65
 6-16
 23-33
 15-23-38
 19
 91
 15
 10
 1
 14
 200

 FG%:
 1st Half
 12-23, .522;
 2nd Half
 19-42, .452;
 Game .477;
 3-PT%:
 1st Half
 5-10, .500;
 2nd Half
 1-42, .452;
 Game .477;
 3-PT%:
 1st Half
 5-10, .500;
 2nd Half
 1-42, .452;
 Game .477;
 3-PT%:
 1st Half
 5-10, .500;
 2nd Half
 5-9, .556;
 Game .697;
 Deadball:
 4.
 SCORE BY PERIODS
 1
 2
 F

SCORE BY PERIODS	1	2	r
Liberty	39	33	72
Notre Dame	47	44	91
OFFICIALS: Tim Kelly, Tim Co	rner, Jerry He	ater	

OFHCIALS: Iim Kelly, Iim Corner, Jerry Heater TECHNICALS: Liberty - Konan, Patrick Notre Dame - None ATTENDANCE: 7,682 Notes: Notre Dame is 4-0 for the second consecutive year ... With the win over Liberty, the Irish have now won 41 straight games against non-conference foes ... Luke Harangody topped the 30-point mark in his career for the 10th time ... Notre Dame is now 3-1 versus teams from the Big South Conference ... This is the first time that an Irish team has opened the season scoring 80-plus points since the 1978-79 campaign ... Harangody was the 13th player in Notre Dame history to shoot 1.000 from the free-throw line in a single game (minimum 10 attempts) ... Tyrone Nash's 12 points marked a career high ... Carleton Scott six rebounds were a career best.

2009-10 Box Scores

Game 5

Notre Dame 80, Kennesaw State 62 November 24, 2009 Purcell Pavilion at the Joyce Center - Notre Dame, Ind.

Kennesaw State	FG-A	3-FG-A	FT-A	REB	PF	TP	Α	TO	BK		MIN
Markeith Cumming		0-4	2-3	1-0-1	4	12	3	1	0	2	30
Matt Heramb	4-8	2-4	0-0	2-1-3	4	10	0	1	1	0	24
Jon-Michael Nickerson		0-1	1-3	2-7-9	2	7	3	2	0	1	31
Kurtis Woods	6-15	4-9	2-2	1-3-4	0	18	1	1	0	0	36
Kelvin McConnell	1-4	1-3	0-0	0-0-0	3	3	4	0	0	2	28
Spencer Dixon	2-5	1-3	0-0	0-0-0	0	5 2	0	0	0	0	12
LaDaris Dreen	1-3	0-0	0-0	1-6-7	5	2	0	1	0	0	15
Cortez Irby	0-2	0-2	0-0	1-1-2	1	0	0	0	0	0	5
Artie Marine	0-0	0-0	0-0	0-0-0	0	0	0	0	0	0	0+
Jonathan Whipple	2-4	1-2	0-0	1-1-2	2	5	2	1	0	1	19
Team TOTALS	24-67	9-28	- 0	2-1-3 11-20-31	22	63	13	7	1	c	200
FG%: 1st Half 10-3											
.286; 2nd Half 5-1											
Game .625; Deadb		, Game	.321,	11/0.1501	Idii ()-1, .	000,	Znu	IId	11-5-	7,.714,
Game .025, Deau	an. ∠.										
Notre Dame	FG-A	3-FG-A	FT-A	REB	PF	ТР	Α	то	BK	ST	MIN
Tyrone Nash	0-3	0-0	3-4	1-3-4	1	3	3	0	1	0	18
Luke Harangody	11-22	0-3	7-8	5-10-15	3	29	4	3	0	0	35
Tory Jackson	3-7	1-3	1-3	1-4-5	1	8	5	0	1	0	37
Jonathan Peoples	3-5	2-3	0-2	0-3-3	3	8	1	5	0	1	25
Ben Hansbrough	1-3	1-2	2-4	0-2-2	2	5	4	0	0	0	30
Tom Kopko	0-1	0-1	0-0	0-0-0	0	0	0	0	0	0	1
Tim Abromaitis	5-9	2-5	2-2	1-1-2	2	14	0	1	0	0	19
Joey Brooks	0-2	0-0	1-2	1-0-1	0	1	0	0	0	0	3
Mike Broghammer		0-0	1-2	1-0-1	0	1	0	0	0	0	5
Carleton Scott	2-3	0-0	3-4	6-5-11	0	7	2	2	1	1	22
Tim Andree	1-1	0-0	0-0	1-1-2	0	2	0	0	0	0	2
Jack Cooley	1-2	0-0	0-2	3-1-4	0	2	0	1	0	0	3
Team				0-2-2		~ ~				~	
	27-59			20-33-53				12	3		200
FG%: 1st Half 11-2											
.300; 2nd Half 3-7,		Game .:	353; F	1%: 1st Ha	air 8-	15,	533;	2na	на	IT I 4	2-18, .667;
Game .606; Deadb SCORE BY PERIOE			1	2			F				
Kennesaw State	13		24	238	2		г 62				
Notre Dame			33	47			80				
OFFICIALS: J.D. Co	lline F	Roh Test					00				
TECHNICALS: Ken	nosaw	State - T	FAM	Notro Da	mo -	Non	0				
ATTENDANCE 7.0		Jule - I	L/ UVI.	noue Da		14011	C				

ATTENDANCE: 7,015 ATTENDANCE: 7,015 Notes: Luke Harangody became the fifth player in school history to reach 1,000 rebounds ... Harangody recorded his 50th career outing with 20-plus points ... Notre Dame played its second Atlantic Sun Conference opponent and improved to 8-0 all-time versus those teams ... The Irish have scored 80-plus points in the first five games of the season for the first time since 1978-79 ... Notre Dame has made at least five three-pointers in 20 consecutive games ... Carleton Scott matched his career-high with seven points and established a personal best with 11 rebounds.

Game 6

Northwestern 72, Notre Dame 58 November 27, 2009 Purcell Pavilion at the Joyce Center - Notre Dame, Ind.

Northwestern	FG-A	3-FG-A	FT-A	REB	PF	ТР	Α	то	BK	ST	MIN
Drew Crawford	0-1	0-1	0-0	1-1-2	3	0	2	1	0	1	20
John Shurna	9-18	3-5	4-4	3-6-8	2	25	4	2	2	1	38
Kyle Rowley	0-3	0-0	0-0	0-1-1	2	0	0	0	0	0	12
Michael Thompson	6-14	2-6	6-6	0-3-3	1	20	1	0	0	0	40
Jeremy Nash	2-7	2-6	0-0	1-5-6	5	6	5	0	1	2	39
Luka Mirkovic	3-5	0-0	2-4	1-4-5	0	8	3	1	3	0	28
Ivan Peljusic	0-0	0-0	0-0	0-1-1	0	0	0	0	0	0	3
Alex Marcotullio	4-8	3-7	2-2	0-3-3	3	13	2	0	0	2	20
Team				2-5-7							

 TOTALS
 24-56
 10-25
 14-16
 7-29-36
 16
 72
 17
 5
 6
 6
 200

 FG%:
 1st Half
 12-31, .387; 2nd Half
 12-25, .480; Game .429; 3-PT%:
 1st Half
 4-13, .308; 2nd Half
 12-14, .857; .308; Game .875; Deadball: 1.

FG-A	3-FG-A	FT-A	REB	PF	ТР	А	то	BK	ST	MIN
1-2	0-0	0-2	1-4-5	3	2	1	2	1	0	15
7-19	0-6	7-9	1-8-9	4	21	0	0	1	1	39
0-4	0-2	0-0	1-1-2	1	0	3	2	0	0	15
1-10	0-7	2-2	0-4-4	4	4	5	1	0	0	38
4-9	3-5	0-0	1-1-2	2	11	4	0	0	1	40-
5-13	3-9	0-0	4-1-5	4	13	1	1	0	0	27
0-1	0-0	0-0	0-0-0	1	0	0	0	0	0	0+
0-0	0-0	0-0	0-0-0	0	0	0	1	0	0	0+
2-5	1-2	2-2	4-4-8	0	7	1	0	1	1	26
0-0	0-0	0-0	1-0-1	0	0	0	0	0	0	0+
0-0	0-0	0-0	0-0-0	0	0	0	0	0	0	0+
			4-3-7							
20-63	7-31	11-15	17-26-43	19	58	15	7	3	3	200
8, .357	7; 2nd ⊦	lalf 10	-35, .286;	Gan	ne .3	17; 3	S-PT	%: 1	st ⊦	lalf 4-11,
0, .150	; Game	.226;	FT%: 1st F	Half 3	3-6, .	500;	2nd	Ha	f 8-	9, .889;
all: 1.										
)S		1	2			F				
		30	42	2		72				
	1-2 7-19 0-4 1-10 4-9 5-13 0-1 0-0 2-5 0-0 0-0 20-63 (8, .35; 2), .150 vall: 1.	1-2 0-0 7-19 0-6 0-4 0-2 1-10 0-7 4-9 3-5 5-13 3-9 0-1 0-0 0-0 0-0 2-5 1-2 0-0 0-0 0-0 0-0 0-0 0-0 0-0 0-0 0-0 0-0 0-0 0-0 0-0 0-0 0-0 0-0 0-0 0-0 0-0 0-0 0-0 0-0 0-0 0-0 0-0 0-0 0-1 0-0 0-2 5.7 128, 357; 2nd H 0, 150; Game rail: 1.	$\begin{array}{cccccccccccccccccccccccccccccccccccc$	1-2 0-0 0-2 1-4-5 7-19 0-6 7-9 1-8-9 0-4 0-2 0-0 1-12 1-10 0-7 2-2 0-4.4 4-9 3-5 0-0 1-1-2 5-13 3-9 0-0 4-1-5 0-1 0-0 0-0 0-00 0-0 0-0 0-0 0-0 0-0 0-0 0-0 0-0 0-0 0-0 0-0 1-0-1 0-0 0-0 0-0 0-0 0-0 0-0 0-0 0-0 0-0 0-0 0-0 0-0 0-0 0-0 0-0 0-0 0-0 0-0 0-0 0-0 0-0 0-0 0-0 0-0 0-0 0-0 0-0 0-0 0-0 0-0 0-0 0-0 0-0 0-0 0-0 20-63 7-31 11-15 17-26-43 18	$\begin{array}{cccccccccccccccccccccccccccccccccccc$	$\begin{array}{cccccccccccccccccccccccccccccccccccc$	1-2 0-0 0-2 1-4-5 3 2 1 7-19 0-6 7-9 1-8-9 4 21 0 0-4 0-2 0-0 1-12 1 0 3 1-10 0-7 2-2 0-4-4 4 4 5 4-9 3-5 0-0 1-1-2 2 11 4 5-13 3-9 0-0 4-1-5 4 13 1 0-1 0-0 0-0 0-0-0 1 0 0 0-0 0-0 0-0-0 1 0 0 0 0-0 0-0 0-0 0-0 0 0 0 0 0-0 0-0 0-0 0-0 0 0 0 0 0 0-0 0-0 0-0 0-0 0 0 0 0 0 0 0 0 0 0 0 0 0 0 <	$\begin{array}{cccccccccccccccccccccccccccccccccccc$	$\begin{array}{cccccccccccccccccccccccccccccccccccc$	$\begin{array}{cccccccccccccccccccccccccccccccccccc$

Notre Dame 27 31 OFFICIALS: Ray Natili, Alan Spainhour, Ron Tyburski TECHNICALS: Northwestern - None. Notre Dame - None 58

ATTENDANCE: 3,308

All IENDANCE: 3,308 Notes: Notre Dame won its fifth straight over the Billikins in the first meeting between the two schools since 2004 ... Tyrone Nash grabbed a season-high 10 rebounds (second time in his career with 10-plus boards) ... Notre Dame had more turnovers than assists fro the first time his season ... The Irish outrebounded an opponent for the sixth time in seven games ... Ben Hansbrough netted double figures for the fourth time in seven con-tests ... Jonathan Peoples matched his career-high with six rebounds ... Tim Abromaitis scored in double figures for the saventh terainbt rame. scored in double figures for the seventh straight game.

Game 7

Notre Dame 64, Saint Louis 52 November 28, 2009 UIC Pavilion - Chicago, III.

Notre Dame	FG-A	3-FG-A	FT-A	REB	PF	ТР	Α	то		ST	MIN
Tyrone Nash	1-2	0-0	4-8	3-7-10	4	6	1	2	2	0	26
Luke Harangody	8-16	1-2	1-3	4-5-9	4	18	3	4	0	2	35
Jonathan Peoples	2-3	1-2	0-0	0-6-6	2	5	2 5 2	0	0	0	29
Ben Hansbrough	6-9	0-0	2-2	2-1-3	1	14	5	4	0	2	36
Tory Jackson	1-5	0-1	5-7	0-2-2	0	7		3	1	1	35
Tim Abromaitis	3-6	1-3	5-5	0-4-4	0	12	0	0	1	0	25
Carleton Scott	1-3	0-1	0-0	0-2-2	1	2	1	2	2	0	14
Team				1-0-1							
TOTALS	22-44	3-9	17-25	10-27-37	12	64	14	15	6	5	200
FG%: 1st Half 10-2	23, .435	5; 2nd F	Half 12	-21, .571;	Gan	ne .50	DO; 3	B-PT	%: 1	st ⊢	lalf 1-4,
.250; 2nd Half 2-5	, .400;	Game	333; F	T%: 1st Ha	alf 6-	8, .7	50; 2	2nd F	Half	11-	17, .647;
Game .680; Dead											
Saint Louis	FG-A	3-FG-A		REB	PF	TP	A	TO	BK	ST	
Brian Conklin	5-11	0-0	0-0	2-3-5	2	10	1	1	0	0	32
Willie Reed	7-19	0-0	6-8	9-6-15	2	20	0	1	0	3	32
Christian Salecich	0-6	0-4	0-0	0-0-0	3	0	0	0	1	1	28
Kyle Cassity	0-5	0-4	0-0	0-0-0	0	0	2 3	1	0	0	22
Kwamain Mitchell		1-6	1-1	0-1-1	3	14	3	4	0	1	33
Justin Jordan	1-2	1-2	0-0	0-1-1	1	3	1	1	0	2	13
Femi John	1-2	1-1	0-0	0-1-1	5	3	0	1	0	1	19
Jon Smith	1-1	0-0	0-0	1-1-2	0	2	1	0	0	0	5
Jeff Reid	0-0	0-0	0-0	0-0-0	1	0	0	0	0	0	4
Cory Remekun	0-2	0-0	0-0	0-1-1	1	0	0	1	0	0	12
Team				3-4-7							
TOTALS	21-62	3-17	7-9	15-18-33	18	25	8	10	1	8	200
FG%: 1st Half 10-3	33, .303	3; 2nd F	Half 11	-29, .379;	Gan	ne .33	39; 3	B-PT	%: 1	st ⊢	lalf 1-8,
.125; 2nd Half 2-9											
Game .778; Dead			,				,				. ,
SCORE BY PERIOI			1	2			F				
Notre Dame			27	37	7		64				
Saint Louis			24	28	3		52				

OFFICIALS: Bernard Clinton, Tony Dawkins, Freddie Williams **TECHNICALS:** Notre Dame - None. Saint Louis - Kwamain Mitchell **ATTENDANCE:** 3,308

ATTENDANCE: 3,308 Notes: Notre Dame won its fifth straight over the Billikins in the first meeting between the two schools since 2004 ... Tyrone Nash grabbed a season-high 10 rebounds (second time in his career with 10-plus boards) ... Notre Dame had more turnovers than assists for the first time his season ... The Irish outrebounded an opponent for the sixth time in seven games ... Ben Hansbrough netted double figures for the fourth time in seven con-tests ... Jonathan Peoples matched his career-high with six rebounds ... Tim Abromaitis scored in double figures for the seventh straight game.

Game 8

Notre Dame 80, Idaho State 70 December 1, 2009 Purcell Pavilion at the Joyce Center - Notre Dame, Ind.

Idaho State	FG-A	3-FG-A	FT-A	REB	PF	ТР	Α	то	BK	ST	MIN
Demetrius Monroe	8-9	0-0	2-2	1-3-4	2	18	1	1	2	1	34
Deividas Busma	0-1	0-0	0-0	0-1-1	0	0	0	2	0	0	12
Amorrow Morgan	2-9	0-2	3-4	0-3-3	2	7	2	1	0	0	27
Broderick Gilchrest	5-8	1-3	1-1	0-3-3	3	12	5	5	0	0	37
Donnie Carson	1-6	0-1	0-0	1-4-5	1	2	2	1	0	0	21
Rolando Little	3-6	0-0	3-4	2-1-3	1	9	1	1	0	0	24
Mike Lacey	0-0	0-0	2-2	0-0-0	0	2	0	0	0	0	4
Todd Starks	1-1	1-1	0-0	0-1-1	0	3	1	0	0	0	1
Sherrod Baldwin	0-1	0-0	1-2	0-0-0	0	1	1	0	0	1	7
Austin Kilpatrick	4-7	4-6	0-0	0-2-2	2	12	3	0	0	0	24
Chron Tatum	2-3	0-0	0-0	0-0-0	2	4	0	0	0	1	9
Team				0-1-1							
TOTALS	26-51	6-13	12-15	4-19-23	13	70	16	11	2	3	200

FG%: 1st Half 16-29, 552; 2nd Half 10-22, 455; Game .510; 3-PT%: 1st Half 3-8, .375; 2nd Half 3-5, .600; Game .462; FT%: 1st Half 2-2, 1.000; 2nd Half 10-13, .769; Game .800; Deadball: 1.

Notre Dame	FG-A	3-FG-A	FT-A	REB	PF	ТР	А	то	BK	ST	MIN
Tyrone Nash	3-5	0-0	1-2	2-2-4	2	7	1	1	0	0	21
Luke Harangody	12-17	2-2	1-2	1-11-12	1	27	1	2	1	2	31
Tory Jackson	3-7	1-3	1-1	0-1-1	1	8	3	0	0	2	30
Jonathan Peoples	0-2	0-0	0-0	0-0-0	3	0	4	1	0	0	25
Ben Hansbrough	4-10	1-4	5-7	1-2-3	1	14	3	0	0	0	30
Tom Kopko	0-0	0-0	0-0	0-0-0	0	0	0	0	0	0	2
Tim Abromaitis	4-8	1-3	0-0	0-4-4	0	9	0	1	0	0	23
Joey Brooks	1-2		1-2	0-0-0	1	4	0	1	0	0	4
Mike Broghammer	1-2	0-1	1-2	2-1-3	3	3	1	0	0	1	9
Carleton Scott	4-4	0-0	0-0	1-1-2	2 0	8	1	1	0	0	21
Tim Andree	0-0	0-0	0-0	0-0-0		0	0	0	0	0	1
Jack Cooley	0-1	0-0	0-0	0-0-0	0	0	0	0	0	0	3
Team				1-1-2							
TOTALS				8-23-31	14	80		7	1		200
.500; 2nd Half 3-8	, .375;	Game .	429; F	Г%: 1st На	alf 5-	9, .5	56; 2	2nd I	Half	5-7	, .714;
SCORE BY PERIOI	DS		1	2			F				
Idaho State			37	33			70				
							80				
TECHNICALS: Idal		- None	e. Noti	re Dame -	Non	е					
Team TOTALS FG%: 1st Half 16-3. 500; 2nd Half 3-8 Game .625; Deadt SCORE BY PERIOI Idaho State Notre Dame OFFICIALS: John C	32-58 30, .533 , .375; ball: 5. DS Cahill, Ja no State	6-14 3; 2nd F Game	10-16 Ialf 16 429; F 1 37 40 ckie, C	1-1-2 8-23-31 -28, .571; Г%: 1st Ha 33 40 Gene Stera	14 Gan alf 5-	80 ne .5 9, .5	14 52; 3 56; 2 F	7 8-PT	1 %: 1	5 st⊢	200 Ialf 3-6

ATTENDANCE: 8,300 Notes: Luke Harangody scored the first basket of the game to become the seventh player in Notre Dame history to score 2,000 points and the first player in school history to record 2,000 points and 1,000 rebounds ... Carleton Scott's eight points on 4-4 shooting marked personal bests in both categories ... Harangody moved into sixth and past Troy Murphy on the all-time career scoring list with 2,025 points ... Harangody's 27 points and 12 rebounds marked his 53rd career double-double and the 52nd time in his career with 20-plus points ... Notre Dame surpassed the 80-point mark for the sixth time in eight games.



Notre Dame 90, UCF 72 December 6, 2009 Purcell Pavilion at the Joyce Center - Notre Dame, Ind.

· ureen rurmon ut		ee eent		one Dann	c,						
UCF	FG-A	3-FG-A	FT-A	REB	PF	ТР	Α	то	BK	ST	MIN
Dave Diakite	2-3	0-0	0-0	2-1-3	4	4	1	0	0	0	17
P.J. Gaynor	0-2	0-0	0-0	0-1-1	5	0	1	1	0	0	14
A.J. Tyler	6-12	0-0	1-2	2-3-5	2	13	0	1	0	1	31
A.J. Rompza	5-9	2-3	1-2	0-1-1	4	13	2	1	0	5	27
Isaac Sosa	3-9	1-4	1-2	0-2-2	2	8	2	1	0	1	26
R.J. Scott	1-2	1-2	0-0	0-0-0	0	3	0	0	0	0	2
Ben O'Donnell	0-0	0-0	0-0	0-1-1	0	0	0	0	0	0	1
Marcus Jordan	4-4	1-1	0-0	2-4-6	1	9	2	2	0	0	20
Drew Speraw	0-0	0-0	0-0	0-0-0	0	0	1	0	0	0	3
Taylor Young	2-7	0-3	2-3	0-1-1	1	6	4	1	0	0	25
Jakub Kusmieruk	1-1	0-0	0-0	0-0-0	1	2	0	2	0	0	6
Keith Clanton	5-8	0-0	4-5	2-5-7	2	14	0	4	1	0	28

 O-1-1
 O-1-1
 O-20

 TOTALS
 29-57
 5-13
 9-14
 8-20-28
 22
 72
 13
 13
 1
 7
 200

 FG%: 1st Half 16-26, .615; 2nd Half 13-31, .419; Game .509; 3-PT%: 1st Half 1-4, .250; 2nd Half 4-9, .444; Game .385; FT%: 1st Half 8-12, .667; 2nd Half 1-2, .500; Game .643; Deadball: 2.

Notre Dame	FG-A	3-FG-A	FT-A	REB	PF	ТР	Α	то	BK	ST	MIN
Tyrone Nash	3-6	0-0	1-2	3-2-5	3	7	1	1	1	0	23
Tím Abromaitis	10-17	3-7	8-9	0-4-4	2	31	2	2	0	2	35
Luke Harangody	11-16	0-2	7-7	1-6-7	3	29	1	1	0	1	29
Tory Jackson	2-4	0-1	0-0	1-1-2	1	4	9	0	0	0	27
Ben Hansbrough	2-6	2-6	5-7	0-1-1	1	11	4	3	1	3	35
Tom Kopko	0-0	0-0	0-0	0-0-0	0	0	0	0	0	0	1
Jonathan Peoples	0-2	0-1	0-0	1-0-1	0	Ō	1	1	Ō	1	20
Joey Brooks	0-1	0-0	0-0	0-0-0	1	0	0	0	0	0	2
Mike Broghammer	1-1	0-0	0-0	0-1-1	0	2	0	1	0	0	4
Carleton Scott	3-5	0-0	0-0	3-4-7	3	6	1	0	1	0	21
Tim Andree	0-0	0-0	0-0	0-0-0	0	0	0	0	0	0	1
Jack Cooley	0-0	0-0	0-0	0-0-0	0	0	0	0	0	0	2
Team				0-4-4							
TOTALS	32-58	5-17	21-25	9-23-32	14	90	19	9	3	7	200
FG%: 1st Half 15-2	25600): 2nd F	lalf 17	-33515:	Gan	ne .5.	52:3	-PT	%:1	st⊢	lalf 3-9.
.333; 2nd Half 2-8											
Game .840; Dead	ball: 1.		,			,	,				,
SCORE BY PERIOI			1	2			F				
UCF			41	31	1		72				
Notre Dame			41	49)		90				
OFFICIALS: J.D. C	ollins, T	odd Wi	lliams.	Brent Ha	mpto	n					
TECHNICALS											

TECHNICALS: UCF - None. Notre Dame - None ATTENDANCE: 8,004

All IENDANCE: 8,004 Notes: Tim Abromatiks scored a career-high 31 points in his first career start as he con-nected on 10 of his 17 field goal attempts (both field goals made and attempts were a career-high) ... Abromatis missed the first free throw of his career as he went 8-9 in the game from the charity stripe ... He made the first 21 free throws of his career ... The contest marked the first-ever meeting between the Irish and UCF ... Notre Dame surpassed the 80-point mark for the seventh time this season ... Notre Dame has shot better than 50.0 percent in six games ... Luke Harangody recorded scored 20-plus points for the 53rd time in his career.

Game 10

Notre Dame 93, IUPUI 70 December 9, 2009 Purcell Pavilion at the Joyce Center - Notre Dame, Ind.

IUPUI	FG-A	3-FG-A	FT-A	REB	PF	TP	Α	TO	BK	ST	MIN
Alex Young	6-17	3-7	3-4	1-1-2	2	18	2	1	0	2	34
Robert Glenn	8-18	0-0	3-3	5-3-8	4	19	1	2	0	1	27
Billy Pettiford	3-5	0-0	7-7	2-5-7	5	13	2	3	0	2	34
Leróy Nobles	6-12	3-6	1-1	0-4-4	2	16	2	3	0	0	36
John Ashworth	1-6	1-4	0-0	0-2-2	1	3	2	2	0	1	30
Sean Esposito	0-1	0-1	0-0	1-1-2	1	0	0	0	0	1	10
Jon Avery	0-2	0-0	1-2	2-2-4	2	1	1	1	1	0	25
Christian Siakam	0-0	0-0	0-0	0-0-0	3	0	0	0	0	0	4

 Team
 21-3

 TOTALS
 24-61
 7-18
 15-17
 13-19-32
 20
 70
 10
 12
 1
 7
 200

 FG%:
 1st Half
 7-27, .259;
 2nd Half
 17-34, .500;
 Game .393;
 3-PT%:
 1st Half
 3-9, .333;

 200
 Half
 4-9, .444;
 Game .389;
 FT%:
 1st Half
 5-6, .833;
 2nd Half
 10-11, .909;
 Game
 .882; Deadball: 1.

Notre Dame	FG-A	3-FG-A	FT-A	REB	PF	TP	Α	то	BK	ST	MIN
Tyrone Nash	4-6	0-0	0-0	1-4-5	1	8	1	1	0	0	26
Tim Abromaitis	6-11	4-8	2-2	0-2-2	3	18	3	2	1	1	22
Luke Harangody	7-12	1-1	1-2	3-8-11	2	16	4	1	5	0	32
Tory Jackson	1-6	0-2	3-6	0-2-2	1	5	4	1	0	1	30
Beń Hansbrough	6-8	3-5	7-9	1-2-3	2	22	5	1	0	0	32
Tom Kopko	1-2	1-2	0-0	0-0-0	2	3	0	0	0	0	2
Jonathan Peoples	3-6	0-3	0-0	2-4-6	1	6 5	3	1	1	2	21
Joey Brooks	2-5	1-1	0-0	1-0-1	0	5	0	1	0	1	6
Mike Broghammer	2-3	0-0	0-0	0-0-0	1	4	1	0	0	0	7
Carleton Scott	2-3	0-1	0-0	2-2-4	1	4	1	0	3	0	15
Tim Andree	0-1	0-0	0-0	1-0-1	0	0	0	1	0	1	3
Jack Cooley	0-0	0-0	2-4	2-0-2	0	2	0	1	0	0	4
Team				3-1-4							
TOTALS				16-25-41				10			200
FG%: 1st Half 17-3											
.400; 2nd Half 4-8		Game .4	135; F	Γ%: 1st Ha	alf 5-	7,.7	14; 2	2nd F	Half	10-	16, .625;
Game .652; Deadb											
SCORE BY PERIOD	DS		1	2			F				
IUPUI			22	48			70				
Notre Dame			45	48			93				
OFFICIALS: Ed Hig	ghtowe	r, Chris I	Beaver	, Doug Sh	OWS						

OFFICIALS: Ed Hightower, Chris Beaver, Doug Shows TECHNICALS: IUPUI - None. Notre Dame - None ATTENDANCE: 7,605 Notes: Notre Dame's 10 blocks were the most since Nov. 23, 2003 when that Irish team had 10 blocks versus Mt. St. Mary's ... Notre Dame improved to 12-0 all-time versus teams from the Summit League ... The Irish scored 90-plus points for the fourth time this eason and hit the 80-point mark for the eighth time ... The 22 assists marked a season-high ... Luke Harangody moved into fifth place on the all-time career scoring list and stands fourtht in career rebounds ... Jonathan Peoples tied a career-high with six rebounds ... Harangody recorded his 54th career double-double.

Game 11

Loyola Marymount 87, Notre Dame 85 December 12, 2009 Purcell Pavilion at the lovce Center - Notre Dame, Ind.

Lovola Marymount	FG-A	3-FG-A	FT-A	REB	PF	ТР	А	то	BK	ST	MIN
Tim Diederichs	0-0	0-0	0-0	0-0-0	1	0	0	0	0	0	2
Drew Viney	5-15	1-5	7-8	3-6-9	0	18	4	2	2	0	35
Kevin Young	6-8	0-1	0-0	1-4-5	3	12	0	0	3	0	34
Jarred DuBois	4-10	4-7	0-0	0-3-3	0	12	4	2	0	0	40-
Vernon Teel	10-17	0-1	4-8	3-8-11	3	24	6	2	0	1	39
Ashley Hamilton	3-5	0-0	4-4	2-2-4	4	10	0	0	0	0	16
Brad Śweezy	0-0	0-0	0-0	1-0-1	1	0	0	0	0	0	1
Alex Osborne	1-2	0-0	0-0	0-2-2	5	2	1	1	0	0	14
Larry Davis	4-7	1-2	0-0	1-2-3	2	9	2	0	0	0	19
Team				1-1-2				1			
TOTALS	33-64	6-16	15-20	12-28-40	19	87	17	8	5	1	200
FG%: 1st Half 16-3	31,.510	5; 2nd ⊢	lalf 17	-33, .515;	Gan	ne .5	16; 3	3-PT	%: 1	st ⊦	lalf 4-8,
.500; 2nd Half 2-8	, .250;	Game .3	375; F	T%: 1st Ha	alf 8-	12, .	667;	2nd	Ha	lf 7-	8, .875;
Game .750; Dead	ball: 2.										
Notre Dame	FG-A	3-FG-A	FT-A	REB	PF	TP	Α	TO	BK	ST	MIN
Tyrone Nash	6-10	0-0	1-1	5-4-9	4	13	3	0	0	0	32
Tim Abromaitis	7-13	4-8	5-6	0-5-5	3	23	1	1	0	1	36
Luke Harangody	8-20	1-4	7-10	3-8-11	1	24	2	1	0	0	40
Tory Jackson	2-9	1-4	2-4	0-1-1	3	7	5	1	0	0	38
Ben Hansbrough	5-8	4-6	0-1	1-2-3	1	14	9	1	0	1	37

0-0 2-2 Carleton Scott 2-1-3 Team
 TOTALS
 29-64
 10-22
 17-24
 11-22-33
 14
 85
 20
 6
 1
 3
 200

 FG%:
 1st Half
 16-32, .500; 2nd Half
 13-32, .406; Game .453; 3-PT%:
 1st Half
 3-6, .500; 2nd Half
 -16, .438; Game .455; FT%:
 1st Half
 10-12, .833; 2nd Half
 7-12, .583;
 Game .708; Deadball: 3.

0-0-0

0-1-1

0 4 0

0

2

0

10

7

0

1

0

0

SCORE BY PERIODS	1	2	F
Loyola Marymount	44	43	87
Notre Dame	45	40	85

0-0 0-0

0-2 1-2

Jonathan Peoples

OFFICIALS: Tom Wood, Mike Greenstein, Tony Padilla TECHNICALS: Loyola Marymount - None. Notre Dame - None ATTENDANCE: 8,574

Notes: Notre Dame had its 41-game non-conference home win streak snapped ... Prior to the loss, the Irish had not been beaten by a non-conference team at home since a 71-67 setback to Michigan on Dec. 3, 2005 ... Notre Dame topped the 80-point mark for the ninth time in 11 games ... Tyrone Nash set a career-high with his 13-point performance ... Notre Dame's six turnovers were the fewest in a game this season ... Luke Harangody moved into fourth on the all-time career scoring list ... Ben Hansbrough's nine assists were a career best.

Game 12 Notre Dame 84, UCLA 73 December 19, 2009

Purcell Pavilion at the	he Joyce Center -	Notre Dame, Ind.
-------------------------	-------------------	------------------

UCLA	FG-A	3-FG-A	FT-A	REB	PF	ТР	Α	то	BK	ST	MIN
Reeves Nelson	5-8	0-0	1-2	2-6-8	4	11	0	2	0	2	30
Nikola Dragovic	4-12	0-2	1-1	1-7-8	2	9	1	2	0	1	35
Malcolm Lee	11-17	4-6	3-4	0-1-1	0	29	4	1	1	2	37
Jerime Anderson	0-2	0-0	1-2	1-0-1	4	1	5	2	0	2	28
Michael Roll	7-10	5-8	0-0	0-1-1	2	19	5	3	0	3	37
Brendan Lane	0-1	0-1	0-0	0-1-1	1	0	0	0	0	0	5
J'mison Morgan	1-4	0-0	0-0	0-0-0	3	2	0	0	1	0	10
Tyler Honeycutt	0-3	0-1	2-3	3-1-4	1	2	1	0	1	1	18
Téam				2-1-3				1			

 2-1-3
 1

 TOTALS
 28-57
 9-18
 8-12
 9-18-27
 17
 73
 16
 11
 3
 11
 200

 FG%:
 1st Half
 15-26
 .577;
 2nd Half
 13-31,
 .419;
 Game
 .491;
 3-PT%:
 1st Half
 4-9,
 .444;
 2nd Half
 5-9,
 .556;
 Game
 .500;
 FT%:
 1st Half
 2-4,
 .500;
 2nd Half
 6-8,
 .750;
 Game
 .667;
 Deadball:
 1.

Notre Dame	FG-A	3-FG-A	FT-A	REB	PF	ТР	Α	то	BK	ST	MIN
Tyrone Nash	4-8	0-0	3-5	5-3-8	2	11	2	1	0	2	33
Tim Abromaitis	5-8	3-4	4-4	1-4-5	3	17	2	1	0	1	26
Luke Harangody	9-19	0-3	5-7	1-6-7	3	23	1	3	0	0	39
Tory Jackson	4-12	2-5	0-0	2-4-6	0	10	7	5	0	1	39
Ben Hansbrough	5-7	3-4	1-1	0-3-3	2	14	4	0	0	3	39
Jonathan Peoples	3-5	1-1	2-2	3-0-3	1	9	1	2	0	0	16
Carleton Scott	0-0	0-0	0-0	0-3-3	0	0	1	0	0	0	8
Team				101							

 TOTALS
 30-59
 9-17
 15-19
 13-23-36
 11
 84
 18
 12
 0
 7
 200

 FG%:
 1st Half
 15-34, .441;
 2nd Half
 15-25, .600;
 Game .508;
 3-PT%:
 1st Half
 5-11, .455;
 2nd Half
 4-6, .667;
 Game .529;
 FT%:
 1st Half
 5-8, .625;
 2nd Half
 10-11, .909;
 .909;
 Game .789; Deadball: 2.

SCORE BY PERIODS	1	2	F
UCLA	36	37	73
Notre Dame	40	44	84
OFFICIALS: Jim Burr, John Ca	hill, Michael	Stephens	
TECHNICALC, LICIA NI-	Nister Dama	N.L	

HNICALS: UCLA - None. Notre Dame - None ATTENDANCE: 9.149

ATTENDANCE: 9,149 Notes: Luke Harangody topped the 20-plus point mark for the 55th time in his career ... Notre Dame improved to 20-28 all-time against UCLA and 12-11 against the Bruins at Purcell Pavilion ... The victory marked Notre Dame's first over UCLA at home since a 79-63 victory on Feb. 5, 1994 ... The Irish shot 50.0 percent or better for the eighth time in 12 games ... Five players scored in double figures for the second time this season ... Ben Hansbrough scored Notre Dame's first nine points of the game ... Tim Abromaitis notched his 11th double-figure scoring effort of the season ... Tyrone Nash scored in double figures for the fourth time this season ... Notre Dame scored 80-plus points for the 10th time ... Abromaitis tied a career-high with five rebounds.



Notre Dame 101, Bucknell 69 December 22, 2009

Purcell Pavilion at the Joyce Center - Notre Dame, Ind.

Bucknell	FG-A	3-FG-A	FT-A	REB	PF	ТР	Α	то	BK	ST	MIN
loe Willman	3-4	0-0	0-0	1-0-1	5	6	0	0	0	2	17
Patrick Behan	2-10	0-0	0-0	1-1-2	2	4	1	2	0	0	20
Darryl Shazier	3-11	1-5	1-2	0-3-3	1	8	3	1	0	1	29
Stephen Tyree	6-9	2-3	1-1	4-2-6	2	15	1	3	0	1	24
Bryan Cohen	3-8	1-5	0-2	0-1-1	3	7	3	2	0	1	27
Probese Leo	0-1	0-0	0-0	0-0-0	0	0	0	0	0	0	1
Colin Klebon	0-9	0-0	1-2	3-1-4	1	1	1	0	1	1	13
Matt Fiery	1-1	1-1	0-0	0-0-0	0	3	0	0	0	0	1
D.J. Rowe	0-0	0-0	0-0	0-0-0	0	0	0	0	0	0	3
Bryson Johnson	4-9	3-8	6-6	0-5-5	1	17	1	0	0	2	22
G.W. Boon	1-4	1-4	1-3	2-1-3	1	4	0	1	0	1	16
Mike Muscala	2-6	0-0	0-0	2-0-2	0	4	1	0	1	0	21
Enoch Andoh	0-0	0-0	0-0	0-1-1	0	0	0	0	0	1	3
Zach Evans	0-1	0-0	0-0	0-0-0	0	0	1	0	0	0	3
Team				1-1-2							

 TOTALS
 25-73
 9-26
 10-16
 14-16-30
 16
 69
 12
 9
 2
 10
 200

 FG%:
 1st Half
 8-33, .242;
 2nd Half
 17-40, .425;
 Game .342;
 3-PT%:
 1st Half
 3-12, .250;
 2nd Half
 6-14, .429;
 Game .346;
 FT%:
 1st Half
 3-4, .750;
 2nd Half
 7-12, .583;
 .366;
 FT%:
 1st Half
 3-4, .750;
 2nd Half
 7-12, .583;
 .366;
 FT%:
 1st Half
 3-4, .750;
 2nd Half
 7-12, .583;
 .366;
 FT%:
 1st Half
 3-4, .750;
 2nd Half
 7-12, .583;
 .366;
 FT%:
 1st Half
 3-4, .750;
 2nd Half
 7-12, .583;
 .366;
 .750;
 2nd Half
 7-12, .583;
 .366;
 .750;
 .366;
 .750;
 .366;
 .750;
 .366;
 .750;
 .750;
 .750;
 .750;
 .750;
 .750;
 .750;
 .750;
 .750;
 .750;
 .750;
 .750;
 .750;
 .750;
 .750;
 .750;
 .750;
 .750;
 . Game .625; Deadball: 3.

Natur Dama		2 5 6 4	ГТ А	ргр	οг	тр		то	DИ	ст	AATNI
Notre Dame	FG-A			REB	<u>PF</u>	<u></u>	<u>A</u>	TO		ST	
Tyrone Nash	2-3	0-0	1-1	3-4-7	1	5	2	4	0	0	24
Tim Abromaitis	6-11	3-6	0-0	0-4-4	3	15	2	2	1	0	27
Luke Harangody	8-12	0-2	4-4	0-11-11	2	20	5	3	1	0	25
Tory Jackson	2-3	2-3	0-0	0-2-2	2	6	2	1	0	0	26
Ben Hansbrough	5-8	2-3	4-4	2-0-2	2	16	5	2	0	1	17
Tom Kopko	1-2	1-1	0-0	0-0-0	0	3	0	0	0	0	3
Jonathan Peoples	3-3	1-1	0-0	0-3-3	0	7	6	0	0	1	22
Joey Brooks	3-5	0-1	6-6	0-0-0	3	12	2	0	0	1	12
Mike Broghammer	2-3	1-2	0-1	0-3-3	1	5	0	1	1	0	9
Carleton Scott	2-5	1-2	0-0	0-5-5	0	5	3	2	4	0	21
Tim Andree	1-2	0-0	0-0	0-0-0	0	2	1	1	0	0	3
Jack Cooley	2-4	0-0	1-2	4-4-8	2	5	0	1	2	0	11
, Team				0-1-1							
TOTALS	37-61	11-21	16-18	9-37-46	16	101	28	17	9	3	200
FG%: 1st Half 17-2	27630): 2nd ⊢	lalf 20	-34, .588;	Gan	ne .60	07:3	B-PT	%: 1	st⊢	lalf 9-1
.600; 2nd Half 2-6											
Game .889; Deadb			,			-, .	,				,
SCORE BY PERIOE			1	2			F				
Bucknell			22	47	7		69				
Notre Dame			49	52			101				
OFFICIALS: Bob D	onato	lames B	reedin								
TECHNICALC D	, in the second second	Janes D	. ccum	''''''''''''''''''''''''''''''''''''''							

TECHNICALS: Bucknell - None. Notre Dame - None ATTENDANCE: 8,612

ATTENDANCE: 8,612 Notes: Tory Jackson became the 50th player in Notre Dame history to score 1,000 career points ... Jackson also made the 100th start of his career ... Harangody moved into third on the Notre Dame career rebounding list with 1,078 rebounds ... Notre Dame topped the 100-point mark for the 12th time during the Mike Brey era ... Harangody has scored 20-plus ponts 56 times during his career ... Notre Dame's 28 assists marked a season-high ... Joey Brooks netted double figures for the first time in his career ... Jack Cooley's five points and eight rebounds were both career bests ... The 46-30 rebounding advantage was the second-largest of the season ... Notre Dame's 60.7 percent field goal shooting was the highest of the season and the ninth time this season that they Irish have shot 50.0 percent or better in a game.

Game 14

Notre Dame 93, Providence 78

December 30, 2009 Purcell Pavilion at the Joyce Center - Notre Dame, Ind.

FG-A	3-FG-A	FT-A	REB	PF	ТР	Α	то	BK	ST	MIN
6-16	0-5	0-1	4-2-6	4	12	3	0	0	1	26
8-17	1-4	7-10	2-7-9	1	24	1	1	1	1	30
3-6	0-0	2-2	2-6-8	3	8	0	2	3	0	25
10-21	3-7	0-0	3-4-7	4	23	2	2	0	1	34
1-4	1-3	0-0	1-2-3	3	3	1	2	0	0	23
2-4	1-3	0-0	1-0-1	2	5	0	0	0	0	13
0-0	0-0	0-0	0-0-0	1	0	0	0	0	0	3
1-2	1-2	0-0	0-0-0	2	3	0	1	0	0	7
0-5	0-2	0-0	2-0-2	2	0	2	1	1	2	24
0-1	0-0	0-0	1-0-1	0	0	0	1	1	0	3
0-0	0-0	0-0	1-1-2	0	0	0	1	0	0	3
0-0	0-0	0-0	0-0-0	1	0	0	0	0	0	9
			2-0-2							
31-76	7-26	9-13	19-22-41	23	78	9	11	6	5	200
38, .316	5; 2nd F	lalf 19	-38, .500;	Gan	ne .40	08; 3	B-PT	%: 1	st ⊢	lalf 5-17
, .222;	Game .	269; F	T%: 1st Ha	alf 3-	4, .7	50; 2	2nd I	Half	6-9	, .667;
)	6-16 8-17 3-6 10-21 1-4 2-4 0-0 1-2 0-5 0-1 0-0 0-0 0-0 31-76 38, .316	6-16 0-5 8-17 1-4 3-6 0-0 10-21 3-7 1-4 1-3 2-4 1-3 0-0 0-0 1-2 1-2 0-5 0-2 0-1 0-0 0-0 0-0 31-76 7-26 38, 316; 2nd H , .222; Game	6-16 0-5 0-1 8-17 1-4 7-10 3-6 0-0 2-2 10-21 3-7 0-0 1-4 1-3 0-0 2-4 1-3 0-0 0-0 0-0 0-0 1-2 1-2 0-0 0-5 0-2 0-0 0-1 0-0 0-0 0-0 0-0 0-0 0-1 0-0 0-0 0-1 0-0 0-0 0-2 0-0 0-0 0-1 0-0 0-0 0-1 0-0 0-0 0-0 0-0 0-0 0-0 0-0 0-0 0-0 0-0 0-0 0-0 0-0 0-0 38, .316; 2nd Half 19 .222; Game .269; F	$\begin{array}{cccccccccccccccccccccccccccccccccccc$	6-16 0-5 0-1 4-2-6 4 8-17 1-4 7-10 2-7-9 1 3-6 0-0 2-2 2-6-8 3 10-21 3-7 0-0 3-4-7 4 1-4 1-3 0-0 1-2-3 3 2-4 1-3 0-0 1-0-1 2 0-0 0-0 0-0 0-0 1 1-2 1-2 0-0 0-0-0 1 1-2 0-2 0-0 0-0 1 0-5 0-2 0-0 0-0-0 2 0-5 0-2 0-0 0-0 2 0 0-0 0-0 0-0 1-0-1 0 <td></td> <td></td> <td>$\begin{array}{c ccccccccccccccccccccccccccccccccccc$</td> <td></td> <td>$\begin{array}{cccccccccccccccccccccccccccccccccccc$</td>			$ \begin{array}{c ccccccccccccccccccccccccccccccccccc$		$ \begin{array}{cccccccccccccccccccccccccccccccccccc$

Game .692; Deadball: 2.

Notre Dame	FG-A	3-FG-A	FT-A	REB	PF	ТР	Α	то	BK	ST	MIN
Tyrone Nash	4-7	0-0	0-0	5-3-8	1	8	0	2	1	1	26
Tim Abromaitis	8-14	5-8	1-2	4-3-7	2	22	1	5	0	0	30
Luke Harangody	6-21	0-2	7-14	5-8-13	3	19	1	2	1	1	36
Tory Jackson	4-7	0-2	3-4	0-2-2	2	11	7	0	0	1	40
Ben Hansbrough	3-8	1-5	3-5	1-7-8	2	10	10	4	1	0	39
Jonathan Peoples	6-7	5-5	6-8	2-4-6	1	23	2	0	1	2	26
Carleton Scott	0-1	0-0	0-0	0-0-0	2	0	0	0	0	0	3
Team				3-1-4							
TOTALC	04 CE	11 00	00.00	20.20.40	10	0.0	0.1	10		-	200

 TOTALS
 31-65
 11-22
 20-33
 20-28-48
 13
 93
 21
 13
 4
 5
 200

 FG%:
 1st Half
 20-36
 .556;
 2nd Half
 11-29
 .379;
 Game
 .477;
 3-PT%:
 1st Half
 9-16,
 .563;
 2nd Half
 12-29,
 .379;
 Game
 .477;
 3-PT%:
 1st Half
 9-16,
 .563;
 2nd Half
 2-6,
 .500;
 FT%:
 1st Half
 4-10,
 .400;
 2nd Half
 16-23,
 .696;
 Game
 .606;
 Deadball:
 5.
 .500;
 FT%:
 1st Half
 4-10,
 .400;
 2nd Half
 16-23,
 .696;
 Game
 .606;
 Deadball:
 5.
 .606;
 .606;
 .606;</ 1 2 F

78

40

93

SCORE BY PERIODS Providence 32 46 Notre Dame 53 OFFICIALS: Mike Kitts, Chris Beaver, Brian O'Connell TECHNICALS: Providence - None. Notre Dame - None

ATTENDANCE: 9,149

ATTENDANCE: 9,149 Notes: Mike Brey won his 200th game at Notre Dame and became just the third coach in Notre Dame history to win 200 games ... Notre Dame improved to 14-9 against the Friars in winning their seventh straight versus Providence ... Notre Dame's 53 first-half points were the highest point total of any half this season ... The Irish's 15 first-half assists were the most ever by a Notre Dame team in a BIG EAST games ... Jonathan Peoples scored a career-high 23 points on a personal best five three-pointers ... Tim Abromaitis scored 20-plus points for the third time this season while making a personal-best five three-pointers ... Ben Hansbrough recorded his first career double-double in his BIG EAST debut ... He also grabbed a career-high seven rebounds ... Notre Dame had five players in double figures for the third time this season ... The Irish improved to 9-6 all-time in BIG EAST openers ... Notre Dame scored 90-plus points for the sixth time this season.



Connecticut 82, Notre Dame 70 January 2, 2010 XL Center - Hartford, Conn.

Notre Dame	FG-A	3-FG-A	FT-A	REB	PF	TP	Α	то	BK	ST	MIN
Tyrone Nash	5-11	0-0	1-1	6-2-8	2	11	2	1	0	2	21
Tím Abromaitis	3-9	2-6	0-0	1-3-4	4	8	1	2	0	1	32
Luke Harangody	14-27	1-4	2-2	3-6-9	2	31	0	3	0	1	39
Tory Jackson	2-7	2-5	0-1	0-3-3	4	6	8	2	0	1	40
Ben Hansbrough	4-11	3-5	3-4	1-2-3	5	14	2	0	0	2	38
Jonathan Peoples	0-2	0-1	0-0	0-1-1	1	0	1	3	0	1	12
Joey Brooks	0-0	0-0	0-0	0-1-1	1	0	1	0	0	0	1
Mike Broghammer	0-0	0-0	0-0	0-0-0	0	0	0	0	0	0	1
Carleton Scott	0-3	0-1	0-0	0-1-1	1	0	2	0	1	0	15
Jack Cooley	0-0	0-0	0-0	0-0-0	0	0	0	0	0	0	1
Team				3-2-5				1			
TOTALS	28-70	8-22	6-8	14-21-35	20	70	17	12	1	8	200
FG%: 1st Half 12-3	31, .387	7; 2nd ⊢	lalf 16	5-39, .410;	Gan	ne .4	00; 3	B-PT	%: 1	st ⊢	lalf 3-7,
400 0 11116 4	= ` 222	C	264	ETO/ d . i	1 10 1	4	000	>		1.0 4	0 00

429; 2nd Half 5-15, .333; Game .364; FT%: 1st Half 5-5, 1.000; 2nd Half 1-3, .333; Game .750: Deadball: 0.

Connecticut	FG-A	3-FG-A	FT-A	REB	PF	ТР	Α	то	BK	ST	MIN
Ater Majok	0-0	0-0	0-0	0-1-1	2	0	0	1	1	0	4
Stanley Robinson	9-19	3-6	1-2	4-12-16	1	22	1	2	2	2	36
Alex Óriakhi	1-6	0-0	2-2	4-5-9	1	4	0	1	4	0	24
Jerome Dyson	6-13	0-3	8-10	0-2-2	4	20	10	0	2	2	39
Kemba Walker	3-5	0-1	5-6	0-4-4	0	11	10	6	1	1	37
Donnell Beverly	0-0	0-0	0-0	0-1-1	0	0	0	0	0	0	3
J. Coombs-McDanie	el 0-2	0-2	2-2	0-0-0	1	2	0	1	0	0	16
Gavin Edwards	6-10	0-0	1-1	1-1-2	2	13	1	1	0	1	27
Charles Okwandu	5-5	0-0	0-0	3-2-5	2	10	0	1	1	0	14
Team				0-2-2							
TOTALS	30-60					82		13	11		200
FG%: 1st Half 16-3	32,.500); 2nd ⊢	lalf 14	-28, .500;	Gan	ne .50	00; 3	B-PT	%: 1	st ⊢	lalf 1-6,

.167; 2nd Half 2-6, .333; Game .250; FT%: 1st Half 1-1, 1.000; 2nd Half 18-22, .818;

Game .020, Deauban. 1.			
SCORE BY PERIODS	1	2	F
Notre Dame	32	38	70
Connecticut	34	48	82
OFFICIALS: Jim Burr, James Bre	eding, John	Gaffney	

TECHNICALS: Notre Dame - None. Connecticut - None

ATTENDANCE: 16,294

Jonathan Peoples

Carleton Scott

Notes: Connecticut improved to 16-6 all-time against the Irish and have won four straight double digits for the ninth straight game.

> BK ST MIN

 $\begin{array}{c} 0 \\ 0 \end{array}$ 0 1 31 35

1

40

40 1

l

2 3

3 3 1 0

2

2 0

2 ŏ Ò 36

Game 16 Notre Dame 74, USF 73 January 5, 2010 Sun Dóme - Tampa, Fla. Notre Dame FG-A 3-FG-A FT-A REB Tyrone Nash Tim Abromaitis 0-0 1-4 5-6 1-1 3-8 6-1-7 1-3-4 11 4-10 õ 10 Luke Harangody 13-23 3-3-6 3 36 4-5 6-7 Tory Jackson Ben Hansbrough 0-3-3 0-2-2 11 3 3-12 1 - 34-4 3 3 1-6 0-2 1-2

0-1

1-1

0-1

1-1

0-0

0-0

Team 3-3-6
 TOTALS
 25-61
 7-16
 17-20
 16-18-34
 14
 74
 14
 9
 2
 3
 200

 FG%:
 1st Half
 12-32,
 .375;
 2nd Half
 13-29,
 .448;
 Game
 .410;
 3-PT%:
 1st Half
 4-11,

 .364;
 2nd Half
 3-5,
 .600;
 Game
 .438;
 FT%:
 1st Half
 5-6,
 .833;
 2nd Half
 12-14,
 .857;
 Game .850; Deadball: 1.

1-0-1

2 - 3 - 5

2 0 1 0 0 0 10

1 3 1 1 2 0 8

USF	FG-A	3-FG-A	FT-A	REB	PF	ТР	Α	то	BK	ST	MIN
Jarrid Famous	7-10	0-0	0-0	3-3-6	4	14	0	4	4	0	36
Toarlyn Fitzpatrick	4-5	0-0	5-7	2-4-6	3	13	0	2	3	0	36
Chris Howard	2-6	2-4	2-2	1-2-3	2	8	4	1	0	1	40-
Dominique Jones	9-20	3-7	5-6	1-3-4	1	26	5	3	0	1	40
Mike Mercer	4-9	0-2	2-2	1-9-10	3	10	0	1	1	4	36
Ryan Kardok	0-0	0-0	0-0	0-0-0	0	0	0	0	0	0	1
Mike Burwell	1-1	0-0	0-0	0-0-0	1	2	0	0	0	0	11
Team				0-1-1							
TOTALS	27-51	5-13	14-17	8-22-30	14	73	9	11	8	6	200
FG%: 1st Half 13-2	27, .48	1; 2nd F	lalf 14	-24, .583;	Gan	ne .52	29; 3	B-PT	%: 1	st ⊢	lalf 3-8,
.375; 2nd Half 2-5,	.400;	Game .3	385; FI	Г%: 1st На	alf 4-	5, .80)0; 2	2nd F	Half	10-	12, .833;
Game .824; Deadb	all: 1.										
SCORE BY PERIOD	DS .		1	2			F				

SCORE DI I ERIODS		4	
Notre Dame	33	41	74
USF	33	40	73
OFFICIALS: Mike Kitts, Tim	Clougherty, Joe	Lindsay	
TECHNICALS. Notre Dame	- None LISE -	None [′]	

ame - None. USF - None ATTENDANCE: 5,107

Notes: Mike Brey won his 300th career game ... Luke Harangody recorded the 12th 30-point performance of his career with a season-high 36 points ... Ben Hansbrough had his career-best nine game double-figure scoring streak snapped ... Harangody moved into a tie for second (with Adrian Dantley) on the all-time career scoring list with 2,223 career points ... The Irish improved to 5-1 all-time against USF.

Game 17

Notre Dame 70, West Virginia 68 January 9, 2010 Purcell Pavilion at the Joyce Center - Notre Dame, Ind.

	- /				'						
West Virginia	FG-A	3-FG-A	FT-A	REB	PF	ТР	Α	то	BK	ST	MIN
Da'Sean Butler	4-20	3-12	2-2	4-5-9	2	13	3	1	0	2	36
Devin Ebanks	0-4	0-1	0-0	1-2-3	1	0	2	1	0	0	19
Kevin Jones	8-11	1-3	0-0	8-2-10	2	17	2 2	0	0	0	34
Wellington Smith	3-10	2-5	0-1	5-2-7	2	8	3	0	0	1	30
Darryl Bryant	4-11	3-6	0-0	0-2-2	4	11	1	1	Ō	0	27
Cam'Thoroughmar	n 0-0 r	0-0	0-0	0-0-0	1	0	0	0	Ō	0	4
Joe Mazzulla	3-3	0-0	0-1	0-3-3	4	6	1	Ō	Ō	2	14
Danny Jennings	2-2	0-0	0-0	0-1-1	2	4	Ó	Õ	Ĩ	ō	6
Dalton Pepper	2-6	2-5	0-0	0-1-1	0	6	3	1	0	0	12
Casey Mitchell	1-4	1-4	0-0	0-0-0	0	3	0	0	Ő	Ő	9
John Flowers	0-1	0-1	0-0	0-2-2	Ť	Õ	4	Õ	Õ	Õ	9
Team				1-0-1							
TOTALS	27-72	12-37	2-4		19	68	19	5	1	5	200
FG%: 1st Half 10-4									%:1	st F	lalf 3-
.167; 2nd Half 9-1											
Game .500; Deadl		,	,			-,.	,				,
,											
Notre Dame	FG-A	3-FG-A		REB	PF	TP	A	TO	BK		MIN
Tyrone Nash	5-5	0-0	3-6	2-4-6	4	13	1	0	1	0	31
Tim Abromaitis	4-7	3-4	6-6	0-8-8	2	17	2	3	0	0	34
Luke Harangody	9-15	2-3	4-4	1-4-5	2	24	0	1	1	0	37
Tory Jackson	1-7	0-3	3-4	0-2-2	2 1	5	7	4	0	0	38
Ben Hansbrough	2-4	1-2	1-4	0-9-9		6	10		0	1	39
Jonathan Peoples	0-2	0-0	0-0	1-0-1	1	0	1	1	0	1	12
Joey Brooks	2-3	1-1	0-0	0-0-0	1	5	0	0	0	0	9
Team				0-1-1							
TOTALS	23-43			4-28-32		70	21	9	2	2	200
FG%: 1st Half 18-2	24, .750); 2nd ⊢	lalf 5-	19, .263; 0	Game	e.53!	5; 3-	PT%	: 1s	t Ha	ılf 6-7
2nd Half 1-6, .167	'; Ġame	538; F	T%: 1	st Half 3-4	, .75	0; 2r	'ndН	alf 1	4-20), .7	00; G
708: Doadball: 2	,	- /			· -	'				· ·	, -

.708; Deadball: 3.		, ,	
SCORE BY PERIODS	1	2	F
West Virginia	25	43	68
Notre Dame	45	25	70
OFFICIALS I CLUB C D		1.6. 1	

OFFICIALS: John Cahill, Gary Prager, Michael Stephens TECHNICALS: West Virginia - None. Notre Dame - None

TECHNICALS: West Virginia - None. Notre Dame - None ATTENDANCE: 9,149 Notes: Notre Dame posted its first win over a top-10 team since defeating Louisville 90-57 on Feb. 12, 2009 ... The Irish's 75.0 percent field goal shooting percentage (18-24) was the best in a half under Mike Brey ... Notre Dame's 85.7 percent three-point field goal percentage (6-7) in the first half was best in a half ever under Brey ... Notre Dame's 17 assists in the first half were the most ever by an Irish team in a half in a BIG EAST game. . Notre Dame led the game for the final 39:21 of the contest ... Luke Harangody took over sole possession of second place on the all-time career scoring list with 2,247 points ... Harangody recorded 20-plus points for the 59th time in his career ... Harangody made his 100th career start ... Ben Hansbrough set a career high with nine rebounds and matched his career best with 10 assists ... Tim Abromaitis scored in double figures for the fifth time ... Tyrone Nash matched his career high and scored in double figures for a personal best third consecutive contest. third consecutive contest.

Game 18 Cincinnati 60, Notre Dame 58 January 16, 2010 Fifth Third Arena - Cincinnati, Ohio

Notre Dame	FG-A	3-FG-A	FT-A	REB	PF	ТР	Α	то	BK	ST	MIN
Tyrone Nash	0-0	0-0	0-0	0-0-0	5	0	1	0	0	1	13
Tim Abromaitis	5-10	1-4	5-8	0-8-8	1	16	0	0	1	2	36
Luke Harangody	5-20	2-5	2-6	0-11-11	4	14	1	4	0	0	38
Tory Jackson (6-8	0-0	0-0	0-3-3	1	13	3	1	0	2	37
Ben Hansbrough	3-7	0-3	2-4	1-0-1	3	8	5	0	0	0	39
Jonathan Peoples	1-5	1-2	0-0	1-0-1	0	3	0	0	0	Ō	20
Joey Brooks	0-0	0-0	0-0	0-1-1	0	0	0	0	0	0	2
Carleton Scott	2-4	1-3	0-1	0-3-3	1	5	0	0	1	1	15
Team				2-1-3							
TOTALS	22 54	E 17	0 10	4 37 31	1 5	= 0	10	-		-	200

 TOTALS
 22-54
 5-17
 9-19
 4-27-31
 15
 58
 10
 5
 2
 5
 200

 FG%: 1st Half
 12-30, .400; 2nd Half
 10-24, .417; Game .407; 3-PT%: 1st Half 2-10, .200; 2nd Half 3-7, .429; Game .294; FT%: 1st Half 6-9, .667; 2nd Half 3-10, .300; Game .474; Deadball: 6, 2.

Cincinnati	FG-A	3-FG-A	FT-A	REB	PF	ТР	Α	то	BK	ST	MIN
Yancy Gates	5-11	0-0	1-2	6-7-13	2	11	0	0	0	0	32
Stevé Toyloy	0-2	0-0	0-0	0-2-2	1	0	0	0	0	0	13
Deonta Ýaúghn	5-13	3-9	2-2	0-7-7	3	15	0	1	0	0	36
Larry Davis	0-5	0-4	0-0	1-1-2	2	0	1	3	0	0	19
Lance Stephenson	3-9	0-1	3-5	2-3-5	1	9	2	3	0	1	25
Dion Dixon	2-9	0-2	3-3	2-3-5	0	7	2	0	0	0	24
Darnell Wilks	1-4	0-0	0-0	2-6-8	3	2	0	0	0	0	12
Rashad Bishop	3-7	1-2	3-4	3-2-5	2	10	1	1	0	1	24
Ibrahima Thomas	0-1	0-0	1-2	0-1-1	0	1	0	0	0	0	3
Jaguon Parker	2-4	1-3	0-0	0-0-0	2	5	1	0	0	0	12
Team				0-1-1							
TOTALS	01 CF	E 91	13 10	10 22 50	17	60	-	0	•	9	200

 TOTALS
 21-65
 5-21
 13-18
 18-32-50
 17
 60
 7
 8
 0
 2
 200

 FG%:
 1st Half
 10-34, .294;
 2nd Half
 11-31, .355;
 Game
 .323;
 3-PT%:
 1st Half
 3-13, .231;
 2nd Half
 2-8, .250;
 Game
 .238;
 FT%:
 1st Half
 1-13, .846;
 .446;
 .446;
 .446;
 .446;
 .446;
 .446;
 .446;
 .446;
 .446;
 .446;
 .446;
 .446;
 .446;
 .446;
 .446;
 .446;
 .446;
 .446;
 .446;
 .446;
 .446;
 .446;
 .446;
 .446;
 .446;
 .446;
 .446;
 .446;
 .446;
 .446;
 .446;
 .446;
 .446;
 .446;
 .446;
 .446;
 .446;
 .446;
 .446;
 .446;
 .446;
 .446;
 .446;
 .446;
 .446;
 .446;
 .446;
 .446;
 .446;
 .446;
 .446;
 .446;
 .446;
 .446;
 .446;
 .446;
 .446;
 .446

Game .722; Deadball: 2.			
SCORE BY PERIODS	1	2	F
Notre Dame	32	26	58
Cincinnati	25	35	60
OFFICIALS: Karl Hess, Pat Drisc	oll, Brian (D'Connell	
TECHNICALS: Notre Dame - No	ne. Cincin	inati - TEAM	

TECHNICALS: Notre Dame - None. Cincinnati - TEAM **ATTENDANCE:** 11,589 **Notes:** Notre Dame lost at Cincinnati for the second straight year ... Tory Jackson dished off his 600th career assist in the game to become just the second player in school his-tory to reach that milestone ... The Irish committed a season-low five turnovers in the game and has nine or fewer turnovers in three consecutive contests ... Ben Hansbrough did not commit a turnover for the second straight game spanning 78 minutes ... It was the sixth contest this season that he did not commit a turnover in a game ... Luke Har-angody recorded his 59th career double-double ... Tim Abromaitis matched his career high with eight rebounds ... Cincinnati's 32.3 shooting percentage was the lowest by an Irish opponent this season ... The rebounding margin (+19) for the Bearcats was the largest against Notre Dame this season.

Syracuse 84, Notre Dame 71 January 18, 2010 Purcell Pavilion at the Joyce Center - Notre Dame, Ind.

Syracuse	FG-A	3-FG-A	FT-A	REB	PF	ТР	Α	то	BK	ST	MIN
Rick Jackson	2-4	0-0	2-2	2-2-4	0	6	2	3	3	0	25
Wesley Johnson	8-15	2-4	4-6	1-7-8	4	22	3	0	0	1	40
Arinze Ónuaku	4-7	0-0	5-9	3-4-7	3	13	2 3 1 2 4	2	1	1	33
Andy Rautins	5-9	5-9	6-6	1-3-4	3	21	2	2 5 1	0	1	38
Brandon Triche	2-8		3-3	0-1-1	2	8	4	1	Ĩ	1	27
Scoop Jardine	2-4	0-0	2-2	1-2-3	0	6	6	1	0	0	15
Kris Joseph	3-6	0-0	2-3	3-2-5	2	8	1	0	Ő	1	22
Team				2-4-6							
TOTALS	26-53	8-17	24-31	13-25-38	14	84	19	11	5	5	200
FG%: 1st Half 14-	26. 538						91:3	3-PT	%:1	st⊢	lalf 7-11
.636; 2nd Half 1-6	5167:	Game .	471: F	Г%: 1st Ha	alf 4-	66	67:2	2nd I	Half	20-	25800
Game .774; Dead			,.			-,					
,											
Notre Dame	FG-A	3-FG-A		REB	PF	TP	Α	то	BK	ST	MIN
Tyrone Nash	0-3	0-0	1-2	1-1-2	4	1	0	1	0	1	19
Tím Abromaitis	10-17	5-11	1-2	2-0-2	4	26	3	1	1	0	38
Luke Harangody	13-26	1-5	4-4	5-9-14	4	31	0	2 3	0	1	40
Tory Jackson	0-7	0-3	2-2	0-1-1	1	2	15	3	0	2	40
Ben Hansbrough	2-7	2-7	3-3	0-1-1	4	9	2	2 1	0	0	31
Jonathan Peoples	0-2	0-2	0-0	0-2-2	3	0	0	1	0	0	13
Carleton Scott	1-5	0-2	0-0	6-3-9	3	2	2	1	0	0	19
Team				2-2-4							
TOTALC	ac (7	0 20	11 12	16-19-35	23	71	22	11	1	4	200
TOTALS	26-6/	0-30	11-13								
FG%: 1st Half 13-									%:1		
FG%: 1st Half 13-	34, .382	2; 2nd H	lalf 13	-33, .394;	Gan	ne .38	88; 3	3-PT		st⊦	lalf 5-15
FG%: 1st Half 13- .333; 2nd Half 3-1	-34, .382 15, .200	2; 2nd H	lalf 13	-33, .394;	Gan	ne .38	88; 3	3-PT		st⊦	lalf 5-15
FG%: 1st Half 13-	-34, .382 15, .200 Iball: 2.	2; 2nd H	lalf 13	-33, .394;	Gan	ne .38	88; 3	3-PT		st⊦	lalf 5-15
FG%: 1st Half 13- .333; 2nd Half 3-1 Game .846; Dead	-34, .382 15, .200 Iball: 2.	2; 2nd H	lalf 13	-33, .394; FT%: 1st F	Gan Ialf 1	ne .38	88; 3 500;	3-PT		st⊦	lalf 5-15

OFFICIALS: Tim Higgins, Ed Hightower, Tim Clougherty TECHNICALS: Syracuse - None. Notre Dame - None ATTENDANCE: 9,149

ATTENDANCE: 9,149 Notes: Luke Harangody notched his fourth 30-plus point performance and 13th of his career his with his 31-point performance ... He also registered his 60th career double-double and ninth of the season ... Tim Abromaitis topped the 20-point mark for the fourth time with his 26 points (personal best in a BIG EAST game) ... Syracuse improved to 23-18 in the 41 meetings between the two teams ... Tory Jackson's 15 assists were a career high and marked the most-ever by an Irish player in a BIG EAST game ... Jackson has dished off 10-plus career assists in seven career outings ... Notre Dame has dished off 20-plus assists in eight contests this season.

Game 20

Notre Dame 87, DePaul 77 January 23, 2010 Purcell Pavilion at the Joyce Center - Notre Dame, Ind.

DePaul	FG-A	3-FG-A	FT-A	REB	PF	ТР	А	то	BK	ST	MIN
Devin Hill	6-11	1-3	2-4	3-5-8	5	15	1	0	4	0	38
Krys Faber	1-5	0-0	2-2	2-2-4	4	4	1	1	0	0	18
Jeremiah Kelly	0-6	0-4	0-0	2-0-2	0	0	4	1	0	1	40
Éric Wallace '	3-6	0-1	0-1	1-2-3	3	6	0	0	1	0	19
Will Walker	15-30	4-13	1-1	0-5-5	1	35	4	1	0	1	40
Mike Stovall	5-9	4-4	0-0	0-3-3	4	14	4	0	0	0	25
Nate Rogers	1-1	1-1	0-0	1-3-4	3	3	0	1	Ō	0	12
Nate Rogers Tony Freeland	0-0	0-0	0-0	0-1-1	2	0	0	0	Ō	0	3
limmy Drew	0-0	0-0	0-0	0-0-0	1	Ō	Ő	0	Ő	Ő	1
Kene Obi	0-0	0-0	0-0	0-2-2	2	Õ	Õ	Ĩ	Õ	Õ	4
Team				Ĩ-2-3	-			-	-		

TOTALS 31-68 10-26 5-8 10-25-35 25 77 14 5 5 2 200 FG%: 1st Half 12-33, .364; 2nd Half 19-35, .543; Game .456; 3-PT%: 1st Half 3-11, .273; 2nd Half 7-15, ...467; Game .385; FT%: 1st Half 0-1, .000; 2nd Half 5-7, .714; Game .625; Deadball: 1.

Notre Dame	FG-A	3-FG-A	FT-A	REB	PF	ТР	Α	то	BK	ST	MIN
Tyrone Nash	4-6	0-0	5-7	4-6-10	2	13	2	0	0	0	34
Tím Abromaitis	9-16	5-9	7-8	0-6-6	0	30	3	0	0	1	33
Luke Harangody	8-20	0-2	8-11	3-8-11	3	24	2	1	2	0	38
Tory Jackson	1-4	0-1	3-4	1-1-2	3	5	7	0	0	0	37
Beń Hansbrough	4-9	2-4	5-7	3-7-10	1	15	7	1	0	0	34
Jonathan Peoples	0-2	0-1	0-0	0-0-0	2	0	1	0	0	1	14
Joev Brooks	0-0	0-0	0-0	0-1-1	0	0	0	0	0	0	2
Carleton Scott	0-2	0-1	0-0	1-0-1	Ő	Ō	Ō	Ō	Ō	0	8
Toam				1 0 1							

 TOTALS
 26-59
 7-18
 28-37
 173-29-42
 11
 87
 22
 2
 2
 200

 FG%:
 1st Half 14-31, .452; 2nd Half 12-28, .429; Game .441; 3-PT%:
 1st Half 4-11, .364; 2nd Half 3-7, .429; Game .389; FT%:
 1st Half 5-10, .500; 2nd Half 23-27, .852; Game .757; Deadball: 4.

 Game .757; Deadball: 4.
 4.
 2.
 F____

 SCORE BY PERIODS
 1.
 2.
 F___

F 77 87

TECHNICALS: DePaul - None. Notre Dame - None **ATTENDANCE:** 9,149 **Notes:** Notre Dame and DePaul met for the 100th time ... Notre Dame now leads the all-time series 56-44 and has won five straight over the Blue Demons ... Luke Harangody registered his 61st career double-double and 10th of the season ... It also marked the 61st time in his career with 20-plus points ... Harangody moved into second on Notre Dame's all-time career rebounding list with 1,147 ... Ben Hansbrough's 10 rebounds was a new career high and the double-double was the second of his career ... Tyrone Nash notched his first career double-double .. Tim Abromaitis topped the 30-point mark for the second time this season and his 30 points marked a BIG EAST career-high ... Abromaitis won the Wendell Smith Award which is given annually to the game's most outstanding player ... Notre Dame finished the first half with no turnovers, the first time in the Mike Brey era that the Irish did not have a turnover in the first half ... The two turnovers were the fewest ever under Brey ... Notre Dame's three players with double-doubles were the most since the Irish had four with double-doubles on Feb. 9, 2002 in a 116-111 quadruple overtime win against at Georgetown.

Game 21

Villanova 90, Notre Dame 72 January 27, 2010 Wachovia Center - Philadelphia, Pa

Wachovia Center -	Philad	lelphia, l	Pa.									
Notre Dame	FG-A	3-FG-A	FT-A	REB	PF	ТР	Α	то	BK	ST	MIN	
Tyrone Nash	4-5	0-0	4-7	2-4-6	4	12		1	0	0	23	
Tim Abromaitis	3-13	2-8	8-10	2-3-5	3	16	2 2 1	0	0	0	37	
Luke Harangody	8-14	0-2	5-9	3-6-9	3 2 3	21		4	1	1	37	
Tory Jackson	2-6	2-4	0-2	0-0-0	3	6	7 2 2	3 3 3	0	2	38	
Ben Hansbrough	2-3	1-2	2-2	0-1-1	5 2	7	2	3	0	1	19	
Jonathan Peoples	3-7	2-5	0-0		2	8	2	3	20	0	25	
Joey Brooks	1-2	0-0	0-0	0-0-0	0	2	1	0	0	1	7	
Carleton Scott	0-1	0-1	0-0	1-1-2	3	0	1	0	3	1	11	
Jack Cooley	0-0	0-0	0-0	0-0-0	0	0	0	0	0	0	3	
Team	00 F1	7 33	10.20	5-2-7 14-19-33	22	70	10	14	6	6	200	
TOTALS FG%: 1st Half 13-3	23-51							14 DTO			200	11
.182; 2nd Half 5-1												
Game .633; Deadb		, Game	.510,	11/0.1501	lan	12-15	, .0.	, 2, 2	nu i	ian	/-11,	.050,
Game .055, Deade	лап. ч .											
Villanova	FG-A	3-FG-A	FT-A	REB	PF	TP	Α	TO	BK	ST	MIN	
Antonio Pena	5-8	0-0	4-6	2-8-10	2	14	3	1	0	0	32	
Scottie Reynolds	6-13	1-4	4-4	1-0-1	3	17	1	1	0	3	23	
Corey Fisher	5-7	2-3	5-5	1-1-2	2 3 2 3	17	6	3	0	1	27	
Reggie Redding	3-4	1-2	2-3	2-2-4	3	9	3 2 4	0	0	3	20	
Corey Stokes	3-8	2-6	1-2	1-3-4	2	9	2	1	1	0	27	
Maalik Wayns	2-6	1-1	5-6	0-1-1	3	10		3	0	0	21	
Mouphtaou Yarou	1-1 1-3	0-0 1-2	0-0 1-2	0-1-1 2-1-3	1	2 4	1 0	1 0	0	0 0	9 10	
Domic Cheek Maurice Sutton	0-1		0-0		0	0	0	0	0	0	3	
Taylor King	3-9		0-0	2-2-4	3	8	0	1	1	0	22	
Isaiah Armwwod	0-0	0-0	0-0	0-0-0	4	0	ő	ò	ò	ő	6	
Team	0-0	0-0	0-0	5-2-7	7	0	0	0	0	0	0	
TOTALS	29-60	10-24	22-28	16-21-37	23	90	20	11	2	7	200	
FG%: 1st Half 14-3												15,
.400; 2nd Half 4-9												
Game .786; Deadb	ball: 2.											
SCORE BY PERIOD	DS		1	2			F					
Notre Dame			40	32			72					
Villanova OFFICIALS: John C			41									
		- 1347.1					90					

TECHNICALS: Notre Dame - None. Villanova - None ATIENDIANCE: 17,619 Notes: Notre Dame fell to 1-3 against ranked opponents as the Irish faced their fourth top-10 team of the season ... The Irish are now 2-11 in their last 13 BIG EAST regular-season road games ... Notre Dame is 14-18 all-time against Villanova ... Luke Harangody topped the 20-point mark for the 62nd time in his career ... Tyrone Nash reached double figures for the ninth time this season ... Tim Abromaitis extended his double-figure scoring streak to six games.

Game 22 Rutgers 74, Notre Dame 73 January 30, 2010

Louis Brown Athletic Center - Piscataway, N.J.

Notre Dame	FG-A	3-FG-A	FT-A	REB	PF	TP	A	TO	BK	ST	MIN
Tyrone Nash	3-5	0-0	0-0	0-1-1	4	6	2	1	0	3	26
Tím Abromaitis	6-13	3-7	2-2	3-7-10	4	17	2	1	0	0	39
Luke Harangody	8-26	1-5	2-2	1-6-7	0	19	2	1	1	0	39
Tory Jackson	5-8	1-2	0-1	1-5-6	5	11	3	2	0	1	39
Ben Hansbrough	6-12	3-4	3-3	1-4-5	3	18	5	2	0	4	37
Jonathan Peoples	0-3	0-1	2-2	1-0-1	4	2	1	0	0	0	16
Joey Brooks	0-1	0-0	0-0	0-0-0	0	0	0	0	0	1	3
Carleton Scott	0-0	0-0	0-0	0-0-0	Ō	Ō	0	0	0	0	1
T				0 4 7							

 3.4.7
 0.0
 0.0
 0.0
 1

 TOTALS
 26-68
 8-19
 9-10
 10-27-37
 20
 73
 15
 7
 1
 9
 200

 FG%:
 1st Half 14-32, .438; 2nd Half 14-36, .389; Game .412; 3-PT%:
 1st Half 2-7, .286; 2nd Half 6-12, .500; Game .421; FT%:
 1st Half 5-5, 1.000; 2nd Half 4-5, .800; Game .900; Deadball:
 0.0
 0.0
 1
 1
 1
 1
 1
 1
 1
 1
 1
 1
 1
 1
 1
 1
 1
 1
 1
 1
 1
 1
 1
 1
 1
 1
 1
 1
 1
 1
 1
 1
 1
 1
 1
 1
 1
 1
 1
 1
 1
 1
 1
 1
 1
 1
 1
 1
 1
 1
 1
 1
 1
 1
 1
 1
 1
 1
 1
 1
 1
 1
 1
 1
 1
 1
 1
 1
 1
 1
 1
 1
 <td

Rutgers	FG-A	3-FG-A	FT-A	REB	PF	TP	Α	то	BK	ST	MIN
Dane Miller	4-15	1-5	3-5	5-5-10	1	12	2	5	0	1	35
Jonathan Mitchell	5-14	2-5	0-0	4-3-7	1	12	0	0	0	1	34
Hamady Ndiaye	3-6	0-0	4-5	1-4-5	3	10	0	1	6	0	38
Mike Rósario '	8-15	4-8	4-4	2-5-7	2	24	1	2	0	0	33
James Beatty	3-6	1-2	3-6	1-8-9	1	10	5	2	0	3	33
Austin Johnson	0-0	0-0	0-0	0-2-2	3	0	0	1	1	0	8
Patrick Jackson	0-1	0-1	0-0	0-2-2	0	0	0	1	1	0	5
Mike Coburn	1-3	0-1	4-6	0-1-1	0	6	2	0	0	0	14
T				2 1 2							

 TOTALS
 24-60
 8-22
 18-26
 15-31-46
 11
 74
 10
 12
 8
 5
 200

 FG%:
 1st Half
 12-33, .364; 2nd Half
 12-27, .444; Game .400; 3-PT%:
 1st Half
 6-16, .375; 2nd Half
 2-6, .333; Game .364; FT%:
 1st Half
 3-5, .600; 2nd Half
 15-21, .714; Game .692; Deadball:
 2.
 E.

 SCORE BY PERIODS
 1_
 2_
 E.
 E.
 2_
 E.

. 73 74

Notre Dame 38 35
 Rutgers
 33
 41

 OFFICIALS: Bob Donato, John Gaffney, Gary Prager

 TECHNICALS: Notre Dame - None. Rutgers - None

ATTENDANCE: 7,049 **Notes:** Tim Abromaitis recorded his first career double-double with 17 points and a career-high 10 rebounds ... Luke Harangody extended his double-figure scoring streak to 27 straight games ... Notre Dame's nine steals were the second most this season and most in a BIG EAST game. ... Notre Dame has dished off 10-plus assists in all 22 games ... The loss snapped a five-game win streak for the Irish against Rutgers.



Score Differences
 1
 2

 DePaul
 27
 50

 Notre Dame
 37
 50

 OFFICIALS: Mike Kitts, Wally Rutecki, Bill McCarthy
 TECHNICALS: DePaul - None. Notre Dame - None

 ATTENDACE: 0.140
 140

2009-10 Box Scores

Game 23

Notre Dame 83, Cincinnati 65 February 4, 2010 Purcell Pavilion at the Joyce Center - Notre Dame, Ind.

Cincinnati Rashad Bishop Ibrahima Thomas Yancy Gates Cashmere Wright Deonta Vaughn Dion Dixon Larry Davis Darnell Wilks Lance Stephenson Steve Toyloy Jaquon Parker Team TOTALS FG%: 1st Half 9-2 .273; 2nd Half 4-1 Game. 800; Dead	4-9 1-4 4-8 1-9 2-8 0-1 4-8 1-2 2-4 2-2 0-0 21-55 8, .321; 7, .235	: 2nd Ha	0-0 2-4 2-3 2-2 5-5 0-0 0-0 0-0 4-4 0-0 1-2 16-20 Ilf 12-2	REB 3-3-6 1-3-4 1-5-6 0-1-1 0-2-2 0-2-2 0-1-1 0-0-0 1-5-6 1-1-2 1-0-1 0-1-1 8-24-32 27, .444; (FT%: 1st F	PF 3 4 3 2 0 0 1 2 0 2 0 2 Came Half (TP 8 5 10 4 11 0 12 2 8 4 1 65 -9, .0	2; 3-	TO 1 0 4 0 2 0 0 2 0 0 1 10 PT% 2nd	1 0 0 1 0 0 0 1 0 0 0 3 s: 1st	0 0 3 1 0 0 0 1 0 5 t Ha	MIN 28 19 26 24 29 1 20 10 21 12 10 200 21 12 10 200 21 12 10 21 12 10 21 12 10 21 12 10 21 21 21 21 21 20 20 21 20 20 21 20 20 21 20 20 21 20 20 21 20 20 21 20 20 21 20 20 21 20 20 21 20 20 21 20 20 21 20 20 21 20 20 21 20 20 20 20 20 20 20 20 20 20	1, .909;
Notre Dame Tyrone Nash Tim Abromaitis Luke Harangody Jory Jackson Ben Hansbrough Jonathan Peoples Joey Brooks Carleton Scott Jack Cooley Team TOTALS FG%: 1st Half 14 300; 2nd Half 4-1 Game. 750; Deadl SCORE BY PERIO	FG-A 1-2 6-10 15-25 0-6 4-10 1-4 1-1 1-3 0-0 29-61 33, .42 ⁴ 0, .400 ball: 0.	0-3 3-9 0-0 1-1 0-1 0-0 7-20 4; 2nd H	2-5 7-7 7-8 1-2 0-0 0-0 0-0 0-0 0-0 0-0 18-24 lalf 15	REB 2-4-6 0-3-3 6-8-14 0-3-3 2-6-8 0-1-1 0-0-0 1-1-2 0-0-0 3-1-4 14-27-41 -28, -536; FT%: 1st F	Gan	TP 4 22 37 1 12 2 3 2 0 83 ne.42 9-11,	A 4 2 8 9 1 0 0 0 0 25 75; 3 .818	TO 2 0 3 2 1 0 0 0 1 9 3-PT ⁶ 3; 2n	0 0 0 0 0 0 1 0 1 %: 1	0 1 0 2 0 0 0 0 0 0 0 0 0 0 0 0 0 0 0 0	<u>MIN</u> 26 30 38 39 13 1 14 1 200 alif 3- 2-13,	10, .692;
Cincinnati	-		27	3			65					

 Cincinnati
 27
 38
 65

 Notre Dame
 40
 43
 83

 OFFICIALS: Ed Corbett, Tim Clougherty, Wally Rutecki
 83

 TECHNICALS: Notre Dame - None. Cincinnati - None
 ATTENDANCE: 8,530

 ATTENDANCE: 8,530
 Notes: Notre Dame improved to 6-3 all-time against Cincinnati and 3-0 against the Bearcats at Purcell Pavilion ... The Irish's 25 assists were the most ever in a BIG EAST game by a Notre Dame squad ... It also marked the 11th time this season with 20-plus points for the Irish... Luke Harangody moved into second place all-time on the BIG EAST career rebounding list with 639 and stands fourth with 1,292 points ... His 37 points marked a season high ... Harangody recorded 30-plus points for the 14th time during his career and recorded his 62nd career double-double-... He also topped the 20-point mark for the 63rd time ... Harangody extended his double-figure scoring streak to 28 games ... Ben Hansbrough scored in double figures for the 15th time ... Tim Abromaitis hit the 20-point mark for the sixth time and registered double figures for the 21 st time ... Abromaitis registered a career-high four assists.
 registered a career-high four assists

Game 24

Notre Dame 65, USF 62 February 7, 2010 Purcell Pavilion at the Joyce Center - Notre Dame, Ind.

	- /				'						
USF	FG-A	3-FG-A	FT-A	REB	PF	ТР	Α	то	BK	ST	MIN
Jarrid Famous	8-9	0-0	2-7	6-2-8	2	18	0	1	0	0	28
Toarlyn Fitzpatrick	1-5	0-0	0-0	2-1-3	0	2	0	1	2	2	25
Chris Howard	9-15	2-5	3-5	1-4-5	3	23	2 5	1	0	1	37
Anthony Crater	1-4	0-3	1-2	0-2-2	4	3	5	0	1	2	30
Dominique Jones	3-17	2-6	2-4	2-3-5	3	10	8	0	1	0	39
Alex Rivas	0-0	0-0	2-2	1-5-6	5	2	0	1	0	1	14
Shaun Noriega	0-0	0-0	0-0	0-0-0	0	0	0	0	0	0	0+
Mike Mercer	2-8	0-0	0-0	0-3-3	1	4	2	1	0	1	27
Team			10.00	0-0-0	4.0	60		_		_	000
TOTALS				12-20-32				5	4	.7	200
FG%: 1st Half 13-3											
.286; 2nd Half 2-7		Game	286; F	1%: 1st H	alt 6-	· I I, .:	545;	2nc	На	IT 4-	9, .444;
Game .500; Deadb	ball: 4.										
Notre Dame	FG-A	3-FG-A	FT-A	REB	PF	ТР	Α	то	BK	ST	MIN
Tyrone Nash	1-5	0-0	3-4	4-4-8	4	5	1	0	3	1	24
Tim Abromaitis	3-6	2-4	0-0	0-4-4	3	8	2	1	0	0	28
Luke Harangody	5-17	1-2	8-8	2-13-15	4	19	2 2	1	0	0	40
Tory Jackson	7-13	0-3	4-5	1-1-2	0	18	4	3 2 1	1	1	39
Ben Hansbrough	4-9	3-6	2-4	3-3-6	2	13	2	2	0	0	39
Jonathan Peoples	1-1	0-0	0-0	0-1-1	0	2	1	1	0	0	20
Carleton Scott	0-0	0-0	0-0	0-1-1	1	0	0	0	0	0	9
Jack Cooley	0-0	0-0	0-0	0-0-0	1	0	0	0	0	0	1
Team				1-1-2				1			
TOTALS	21-51			11-28-39			12		4		200
FG%: 1st Half 13-2	23 <u>,</u> .56!	5; 2nd F	lalf 8-	28, .286; (Gam	e412	2; 3-	PT%	: 1s	t Ha	alf 4-8, .50
2nd Half 2-7, .286	; Game	e .400; F	1%:1	st Half 4-6	, .66	o7; 2n	d H	alt 1	3-15	5,.8	67; Game
.810; Deadball: 3.							-				
SCORE BY PERIOD	55		1	2			F				
USF			34	28			62				
Notre Dame			34	3	1		65				
OFFICIALS: John C											
TECHNICALS. Not											

ECHNICALS: Notre Dame - None. USF - None

TECHNICALS: Notre Dame - None. USF - None ATTENDANCE: 8,520 Notes: Notre Dame completed a season-sweep of USF with the win and improved to 6-1 all-time against the Bulls ... Tory Jackson made his 111th career start in the game (tied for fifth all-time) and Luke Harangody earned his 107th start (seventh all-time) ... Tyrone Nash's three blocked shots were a career high ... Luke Harangody netted double-figures for the 24th time and extended his streak to 29 games (second longest of his career) ... Harangody recorded his 12th double-double of the season and 63rd of his career ... Jackson's 18 points marked a season-high and eighth double-figure scoring effort of the season ... Tim Abromaitis failed to score in double figures for just the third time ... Mike Brey picked up his 98th career BIG EAST win (including both regular-season and tourna-ment games) and moved into sixth on the all-time career BIG EAST wins list.

Game 25

Seton Hall 90, Notre Dame 87 February 11, 2010 Prudential Center - Newark, N.J.

Frudential Center	- Newa	гк, IN.J.									
Notre Dame	FG-A	3-FG-A	FT-A	REB	PF	ТР	Α	то	BK	ST	MIN
Tyrone Nash	5-7	0-0	3-4	1-5-6	5	13	1	2	0	1	28
Tím Abromaitis	2-7	2-5	12-12	1-7-8	1	18	2 2	2 2 2	0	0	38
Luke Harangody	4-10	1-1	4-4	1-5-6	2	13	2		1	0	29
Tory Jackson	9-12	4-6	3-5	0-0-0	2	25	6	6	0	1	40
Ben Hansbrough	4-7	2-4	0-0	0-3-3	4	10	1	2	0	1	32
Jonathan Peoples	0-1	0-1	0-0	1-1-2	2 2	0	1	0	0	0	15
Joey Brooks	1-1	0-0	1-2	0-0-0	2	3	0	0	0	1	7
Carleton Scott	2-5	1-2	0-0	0-4-4	0	5	1	0	0	0	11
Team				2-1-3							
TOTALS				6-26-32		87	14		1	4	200
FG%: 1st Half 11-2											
.571; 2nd Half 6-1			.526; I	FT%: 1st F	Half 1	3-14	l, .92	9; 2	nd F	lalf	10-13,
.769; Game .852;	Deadba	all: 1,1.									
Seton Hall	FG-A	3-FG-A	ЕТ А	REB	PF	ТР	А	то	BK	ST	MIN
	<u>3-7</u>	<u></u>	0-1	1-8-9	3	<u> </u>	<u>A</u>	2	2	2	36
Herb Pope Jeff Robinson	7-10	0-0	0-1	1-0-9	5	14	1	0	1	0	22
Keon Lawrence	3-10	0-0	0-0	1-3-4	0	6	5	1	1	1	30
Eugene Harvey	1-3	1-1	6-6	0-1-1	3	9	10	1	0	1	28
Jeremy Hazell	12-16	8-11	3-5	1-2-3	1	35	1	2	0	4	36
Jordan Theodore	3-4	1-2	2-2	0-0-0	1	9	5	2 2	ŏ	1	17
Jamel Jackson	0-0	0-0	0-0	0-0-0	1	ó	Ő	ō	ŏ	0	2
Robert Mitchell	3-9	2-3	0-0	0-0-0	3	8	ŏ	ŏ	ŏ	Ő	18
Ferrakohn Hall	1-1	0-0	0-0	1-0-1	1	2	ŏ	ŏ	ŏ	ŏ	5
John Garcia	0-0	0-0	1-4	0-0-0	1	1	ŏ	ŏ	ĭ	ŏ	6
Team	00	00	• •	1-2-3			0	0		0	0
TOTALS	33-60	12-19	12-19	6-19-25	19	90	23	8	5	9	200
FG%: 1st Half 17-2										st⊢	
.778; 2nd Half 5-1	0. 500	: Game	.632:1	FT%: 1st F	Half 8	3-13.	.615	: 2n	ďН	alf 4	1-6667:
Game .632; Dead			/			/		,			.,,
SCORE BY PERIOI			1	2			F				
Notre Dame	-		39	48	3		87				
Seton Hall			49	41	1		90				

OFFICIALS: Tim Higgins, Ed Hightower, Gary Prager TECHNICALS: Notre Dame - None. Seton Hall - None ATTENDANCE: 8,403

All IENDANCE: 8,403 Notes: Tory Jackson's 25 points marked a career high and was the fourth time in his ca-reer that he scored 20-plus points in a game ... Tyrone Nash matched his career high of 13 points for the fourth time this season ... Tim Abromaitis' 12-12 shooting from the free throw line was the best of his career (most made and most attempts) ... Notre Dame shot better than 50.0 percent from the field for the 11th time this season and from three-point range for the seventh time ... Abromaitis grabbed eight rebounds for the third time and netted double figures for the 22nd time ... Tory Jackson played the entire game for the seventh time this season.

Game 26 St. John's 69, Notre Dame 68 February 14, 2010 Purcell Pavilion at the Joyce Center - Notre Dame, Ind.

i urcen ravinon at	uic joy	ce cent	CI - 140	but Danie	., inc	••						
St. John's		3-FG-A	FT-A	REB	PF	ТР	Α	то		ST	MIN	
Anthony Mason, Jr.	3-6	2-4	4-4	0-5-5	3	12	4	2	1	1	26	
Sean Evans	0-0	0-0	0-0	1-0-1	3 3	0	0	2 2 2	0	0	7	
D.J. Kennedy	4-12	2-6	2-2	2-5-7	2	12	4		0	2	35	
Malik Boothe	3-6	1-1	0-0	0-0-0	1	7	5	1	0	1	31	
Paris Horne	3-6	0-2	0-0	1-0-1	1	6	5 2 2	1	0	0	29	
Dwight Hardy	5-9	5-7	1-2	0-0-0	1	16	2	2	1	Ō	20	
Dele Coker	1-1	0-0	0-0	0-2-2	1	2	0	0	0	0	6	
Justin Burrell	4-7	0-0	4-5	1-3-4	5	12	3	0	0	Ō	20	
Malik Stith	0-1	0-0	0-2	0-0-0	1	0	Ō	0	0	Ō	8	
Justin Brownlee	0-1	0-0	0-0	0-2-2	2	0	0	1	Ō	1	10	
Rob Thomas	Ĩ-1	0-0	0-0	0-1-1	2	ž	Ŏ	Ó	Õ	1	8	
Team				1-3-4								
TOTALS	24-50	10-20	11-15	6-21-27	22	69	20	11	2	6	200	
FG%: 1st Half 15-2	853	5: 2nd H	lalf 9-2	22409: 0	Game	.480): 3-	PT%	: 1st	t Ĥa	df 7-1	Ι.
.636; 2nd Half 3-9,	.333:	Game .!	500: F	Г%: 1st Ha	alf 0-	200	0: 2	2nd I	Half	11-	138	46:
Game .733; Deadb			/			,	,				-,	- /
Notre Dame	FG-A	3-FG-A		REB	PF	TP	Α	TO		ST		
Tyrone Nash	5-8	0-0	6-9	0-3-3	4	16	4	2	1	1	38	
Tim Abromaitis	7-11	4-6	6-8	2-4-6	1	24	1	1	0	1	39	
Tory Jackson	1-10	1-4	5-6	3-2-5	3	8	3	5	0	2	38	
Jonathan Peoples	0-1	0-1	0-0	0-1-1	0	0	0	1	0	0	12	
Ben Hansbrough	5-8	3-4	0-0	0-4-4	3	13	3	2	0	0	40	
Joey Brooks –	0-0	0-0	2-2	0-0-0	0	2	0	1	0	0	5	
Carleton Scott	2-5	1-2	0-0	1-5-6	4	5	3	1	1	0	27	
Jack Cooley	0-0	0-0	Ŏ-Ŏ	0-0-0	0	Ő	0	ò	ò	0	1	
Team (0-0	0-0-0 0-3-3	0	0	0	Ó	Ó	0	1	
Team TOTALS	20-43	9-17	0-0 19-25	0-0-0 0-3-3 6-22-28	0 15	0 68	0 14	0 13	0 2	0 4	1 200	
Team TOTALS FG%: 1st Half 11-2	20-43	9-17); 2nd H	0-0 19-25 Ialf 9-2	0-0-0 0-3-3 6-22-28 21, .429; 0	0 15 Game	0 68 e.465	0 14 5; 3-	0 13 PT%	0 2 5: 1st	0 4 t Ha	1 200 alf 4-6,	
Team TOTALS FG%: 1st Half 11-2 2nd Half 5-11, .455	20-43	9-17); 2nd H	0-0 19-25 Ialf 9-2	0-0-0 0-3-3 6-22-28 21, .429; 0	0 15 Game	0 68 e.465	0 14 5; 3-	0 13 PT%	0 2 5: 1st	0 4 t Ha	1 200 alf 4-6,	
Team TOTALS FG%: 1st Half 11-2 2nd Half 5-11, .45! .760; Deadball: 2.	20-43 2, .500 5; Gam	9-17); 2nd H	0-0 19-25 Ialf 9-2 FT%:	0-0-0 0-3-3 6-22-28 21, .429; 0 1st Half 8-	0 15 Game	0 68 e .465 800;	0 14 5; 3- 2nd	0 13 PT%	0 2 5: 1st	0 4 t Ha	1 200 alf 4-6,	
Team TOTALS FG%: 1st Half 11-2 2nd Half 5-11, .45! .760; Deadball: 2. SCORE BY PERIOD	20-43 2, .500 5; Gam	9-17); 2nd H	0-0 19-25 Ialf 9-2 FT%: 1	0-0-0 0-3-3 6-22-28 21, .429; C 1st Half 8- 2	0 15 Game 10, .	0 68 e .465 800;	0 14 5; 3- 2nd F	0 13 PT%	0 2 5: 1st	0 4 t Ha	1 200 alf 4-6,	
Team TOTALS FG%: 1st Half 11-2 2nd Half 5-11, .45! .760; Deadball: 2. SCORE BY PERIOE St. John's	20-43 2, .500 5; Gam	9-17); 2nd H	0-0 19-25 Ialf 9-2 FT%: 1 1 37	0-0-0 0-3-3 6-22-28 21, .429; C 1st Half 8- 2 32 32	0 15 Game 10, .	0 68 e .465 800;	0 14 5; 3- 2nd F 69	0 13 PT%	0 2 5: 1st	0 4 t Ha	1 200 alf 4-6,	
Team TOTALS FG%: 1st Half 11-2 2nd Half 5-11, .45! .760; Deadball: 2, SCORE BY PERIOE St. John's Notre Dame	20-43 22, .500 5; Gam)S	9-17 D; 2nd H de .529;	0-0 19-25 Ialf 9-2 FT%: 1 1 37 34	0-0-0 0-3-3 6-22-28 21, .429; C 1st Half 8- 2 32 34	0 15 Game 10, .	0 68 e .465 800;	0 14 5; 3- 2nd F	0 13 PT%	0 2 5: 1st	0 4 t Ha	1 200 alf 4-6,	
Team TOTALS FG%: 1st Half 11-2 2nd Half 5-11, .45! .760; Deadball: 2. SCORE BY PERIOE St. John's Notre Dame OFFICIALS: Jim Bu	20-43 22, .500 5; Gam)S rr, Ray	9-17); 2nd H ie .529; Perone,	0-0 19-25 Ialf 9-2 FT%: 1 37 34 Paul Ja	0-0-0 0-3-3 6-22-28 21, .429; C 1st Half 8- 2 34 anssen	0 15 Game 10, .	0 68 e .465 800;	0 14 5; 3- 2nd F 69	0 13 PT%	0 2 5: 1st	0 4 t Ha	1 200 alf 4-6,	
Team TOTALS FG%: 1st Half 11-2 2nd Half 5-11, .45! .760; Deadball: 2. SCORE BY PERIOE St. John's Notre Dame OFFICIALS: Jim Bu TECHNICALS: St. Je	20-43 2, .500 5; Gam DS rr, Ray ohn's -	9-17); 2nd H ie .529; Perone,	0-0 19-25 Ialf 9-2 FT%: 1 37 34 Paul Ja	0-0-0 0-3-3 6-22-28 21, .429; C 1st Half 8- 2 34 anssen	0 15 Game 10, .	0 68 e .465 800;	0 14 5; 3- 2nd F 69	0 13 PT%	0 2 5: 1st	0 4 t Ha	1 200 alf 4-6,	
Team TOTALS FG%: 1st Half 11-2 2nd Half 5-11, 455 7,60; Deadbalt: 2, SCORE BY PERIOE St. John's Notre Dame OFFICIALS: Jim Bu TECHNICALS: 5L Jo ATTENDANCE: 8,5	20-43 2, .500 5; Gam DS rr, Ray ohn's - 47	9-17 D; 2nd H le .529; Perone, None. N	0-0 19-25 Ialf 9-2 FT%: 1 37 34 Paul J. Notre [0-0-0 0-3-3 6-22-28 21, .429; C 1st Half 8- 2 34 anssen Dame - No	0 15 Game 10, .	0 68 e.465 800;	0 14 5; 3- 2nd F 69 68	0 13 PT% Hali	0 2 1 1 st f 11-	0 4 Ha -15,	1 200 Ilf 4-6, .733;	Game
Team TOTALS FG%: 1st Half 11-2 2nd Half 5-11, .45! .760; Deadball: 2. SCORE BY PERIOE St. John's Notre Dame OFFICIALS: Jim Bu TECHNICALS: St. Je	20-43 22, .500 5; Gam 5 7 9 9 9 1 1 1 1 1 1 1 1 1 1	9-17); 2nd H ie .529; Perone, None. N nissed ji	0-0 19-25 Ialf 9-2 FT%: 1 37 34 Paul Ja Notre I ust the	0-0-0 0-3-3 6-22-28 21, .429; C 1st Half 8- 2 34 anssen Dame - No e third gar	0 15 Jame 10, . 2 4 one me of	0 68 9.465 800;	0 14 5; 3- 2nd F 69 68	0 13 PT% Hali	0 2 : 1st f 11-	0 4 Ha-15,	1 200 Ilf 4-6, .733; ering a	Game a deep

Note: Luce Endangouy missed just the third game of his career after suffering a deep knee bruise in the game against Seton Hall ... Tim Abromaitis topped the 20-point mark for the seventh time ... Notre Dame fell to 26-12 all-time on Valentine's Day ... Notre Dame's loss snapped a five-game win at Purcell Pavilion for the Irish over the Red Storm ... prior to tonight, St. John's last win at Notre Dame was on Feb. 24, 1999 ... Tyrone Nash's 16 points and four assists marked career bests ... Ben Hansbrough scored in dou-ble figures for the fifth straight game and 18th time overall ... Prior to miss the front end of one-and-one in the first half, Abromaitis had made 32 consecutive free throws (longest streak of his career).



2009-10 Box Scores

Game 27

Louisville 91, Notre Dame 89 (2OT) February 17, 2010 Freedom Hall - Louisville, Ky.

Notre Dame		3-FG-A	FT-A	REB	PF	ТР	Α	то	BK	ST	MIN
Tyrone Nash	2-5	0-0	0-0	3-1-4	5	4	3	2	1	1	28
Tim Abromaitis	11-18	2-4	5-6		4	29	0	1	1	0	45
Carleton Scott	2-5	1-2	4-4	0-6-6	5	9	1	1	3	1	34
Tory Jackson	6-11	3-5	4-6	1-2-3	2	19	7	5	0	2	50
Ben Hansbrough	4-14	3-10	10-12	0-8-8	1	21	7 3	5 3	0	2 2	50
Jonathan Peoples	1-3	1-3	0-0	0-0-0	0	3	0	0	0	0	14
Joey Brooks	0-0	0-0	0-0	0-0-0	1	0	0	0	0	0	2
Mike Broghammer	1-2	0-0	0-0	1-0-1	5	2	Ō	1	0	22	10
Jack Cooley	1-1	0-0	0-1	2-3-5	5	2	Ō	1	1	2	19
Team				2-0-2							
TOTALS	28-59	10-24	23-29	11-23-34	28	89	14	14	6	10	200
FG%: 1st Half 14-	30462	7:2nd ⊢	falf 10	-22455:	ŌŤ	4-7.	.571				
1st Half 6-15, .400) 2nd F	falf 3-8	375	OT 1-1 1	000	· Gár	ne 4	117·	FT%	• 1	st Half 2-2
1.000; 2nd Half 8-											
110000/21101110110	,	5, 01 1		525) Gui		,,,,,,,,,,,,,,,,,,,,,,,,,,,,,,,,,,,,,,,	cua				
Louisville	FG-A	3-FG-A	FT-A	REB	PF	TP	Α	TO	BK	ST	MIN
Reginald Doll	4.0	4 0	d d	0.0.0	4	4	0	0			
Reginalu Deik	1-3	1-3	1-1	0-0-0	4	4	0	2	0	0	22
Reginald Delk Jared Swopshire	1-3 3-8	1-3 1-3	1-1 5-5	0-0-0 2-7-9	4	4 12	1	2	3	0	22 38
Jarēd Swopshire	3-8	1-3			1	12	1	1	3	0	
Jarēd Swopshire Samardo Samuels	3-8	1-3	5-5 16-19	2-7-9	1				3 2 0	0 0 0	38
Jarēd Swopshire Samardo Samuels Edgar Sosa	3-8 10-19	1-3 0-0	5-5 16-19 5-5	2-7-9 0-6-6	1	12 36 12	1	1 6	3 2 0	0	38 45
Jarēd Swopshire Samardo Samuels Edgar Sosa Jerry Smith	3-8 10-19 3-11 1-3	1-3 0-0 1-2 1-1	5-5 16-19 5-5 2-2	2-7-9 0-6-6 2-1-3 0-2-2	1 3 2 3	12 36 12 5	1 2 4 1	1 6 1 0	3 2 0	0 0 0	38 45 35 29
Jarēd Swopshire Samardo Samuels Edgar Sosa Jerry Smith Preston Knowles	3-8 10-19 3-11 1-3 2-4	1-3 0-0 1-2 1-1 2-4	5-5 16-19 5-5 2-2 3-4	2-7-9 0-6-6 2-1-3 0-2-2 1-3-4	1 3 2 3 5	12 36 12 5 9	1 2 4 1 2	1 6 1 0 1	3 2 0 2 0	0 0 0 2	38 45 35 29 21
Jarēd Swopshire Samardo Samuels Edgar Sosa Jerry Smith Preston Knowles Peyton Siva	3-8 10-19 3-11 1-3 2-4 0-0	1-3 0-0 1-2 1-1 2-4 0-0	5-5 16-19 5-5 2-2 3-4 0-0	2-7-9 0-6-6 2-1-3 0-2-2 1-3-4 0-0-0	1 3 2 3 5 4	12 36 12 5 9 0	1 2 4 1	1 6 1 0 1 0	3 2 0 2 0 0	0 0 2 1 1	38 45 35 29 21 18
Jarēd Swopshire Samardo Samuels Edgar Sosa Jerry Smith Preston Knowles Peyton Siva Rakeem Buckles	3-8 10-19 3-11 1-3 2-4 0-0 1-2	1-3 0-0 1-2 1-1 2-4 0-0 0-0	5-5 16-19 5-5 2-2 3-4 0-0 2-2	2-7-9 0-6-6 2-1-3 0-2-2 1-3-4 0-0-0 2-2-4	1 3 2 3 5 4 2	12 36 12 5 9 0 4	1 2 4 1 2 1 2	1 6 1 0 1 0 3	3 2 0 2 0 0 0 0	0 0 0 2 1 1 0	38 45 35 29 21 18 12
Jarēd Swopshire Samardo Samuels Edgar Sosa Jerry Smith Preston Knowles Peyton Siva Rakeem Buckles Kyle Kuric	3-8 10-19 3-11 1-3 2-4 0-0 1-2 2-3	1-3 0-0 1-2 1-1 2-4 0-0 0-0 1-2	5-5 16-19 5-5 2-2 3-4 0-0 2-2 0-0	2-7-9 0-6-6 2-1-3 0-2-2 1-3-4 0-0-0 2-2-4 1-0-1	1 3 2 3 5 4 2 0	12 36 12 5 9 0 4 5	$ \begin{array}{c} 1 \\ 2 \\ 4 \\ 1 \\ 2 \\ 1 \\ 0 \end{array} $	1 6 1 0 1 0 3 0	3 2 0 2 0 0 0 0 0	0 0 2 1 1 0 0	38 45 35 29 21 18 12 8
Jarēd Swopshire Samardo Samuels Edgar Sosa Jerry Smith Preston Knowles Peyton Siva Rakeem Buckles Kyle Kuric Terrence Jennings	3-8 10-19 3-11 1-3 2-4 0-0 1-2 2-3 0-0	1-3 0-0 1-2 1-1 2-4 0-0 0-0 1-2 0-0	5-5 16-19 5-5 2-2 3-4 0-0 2-2 0-0 0-0 0-0	2-7-9 0-6-6 2-1-3 0-2-2 1-3-4 0-0-0 2-2-4 1-0-1 1-1-2	1 3 2 3 5 4 2 0 0	12 36 12 5 9 0 4 5 0	$ \begin{array}{c} 1 \\ 2 \\ 4 \\ 1 \\ 1 \\ 2 \\ 1 \\ 0 \\ 0 \\ 0 \end{array} $	1 6 1 0 1 0 3 0 0	3 2 0 2 0 0 0 0 0 0 0		38 45 35 29 21 18 12 8 4
Jarēd Swopshire Samardo Samuels Edgar Sosa Jerry Smith Preston Knowles Peyton Siva Rakeem Buckles Kyle Kuric Terrence Jennings Mike Marra	3-8 10-19 3-11 1-3 2-4 0-0 1-2 2-3	1-3 0-0 1-2 1-1 2-4 0-0 0-0 1-2	5-5 16-19 5-5 2-2 3-4 0-0 2-2 0-0	2-7-9 0-6-6 2-1-3 0-2-2 1-3-4 0-0-0 2-2-4 1-0-1 1-1-2 0-1-1	1 3 2 3 5 4 2 0	12 36 12 5 9 0 4 5	$ \begin{array}{c} 1 \\ 2 \\ 4 \\ 1 \\ 2 \\ 1 \\ 0 \end{array} $	1 6 1 0 1 0 3 0	3 2 0 2 0 0 0 0 0	0 0 2 1 1 0 0	38 45 35 29 21 18 12 8
Jarēd Swopshire Samardo Samuels Edgar Sosa Jerry Smith Preston Knowles Peyton Siva Rakeem Buckles Kyle Kuric Terrence Jennings Mike Marra Team	3-8 10-19 3-11 1-3 2-4 0-0 1-2 2-3 0-0 1-2	$ \begin{array}{c} 1-3\\ 0-0\\ 1-2\\ 1-1\\ 2-4\\ 0-0\\ 0-0\\ 1-2\\ 0-0\\ 1-2 \end{array} $	5-5 16-19 5-5 2-2 3-4 0-0 2-2 0-0 0-0 1-2	2-7-9 0-6-6 2-1-3 0-2-2 1-3-4 0-0-0 2-2-4 1-0-1 1-1-2 0-1-1 1-1-2	1 3 2 3 5 4 2 0 0 2	12 36 12 5 9 0 4 5 0 4	$ \begin{array}{c} 1 \\ 2 \\ 4 \\ 1 \\ 1 \\ 2 \\ 1 \\ 0 \\ $	$ \begin{array}{c} 1 \\ 6 \\ 1 \\ 0 \\ 1 \\ 0 \\ 0 \\ 1 \\ 0 \\ 1 \\ 0 \\ 1 \\ 1 \\ 0 \\ 1 \\ 1 \\ 0 \\ 1 \\ 0 \\ 1 \\ 0 \\ 1 \\ 1 \\ 0 \\ 1 \\ 1 \\ 0 \\ 1 \\ 0 \\ 1 \\ 0 \\ 1 \\ 0 \\ 1 \\ 1 \\ 0 \\ 1 \\ 0 \\ 1 \\ 0 \\ 1 \\ 0 \\ 1 \\ 1 \\ 0 \\ 1 \\ 1 \\ 0 \\ 1 \\ 1 \\ 0 \\ 1 \\ 1 \\ 0 \\ 1 \\ 1 \\ 0 \\ 1 \\ 1 \\ 0 \\ 1 \\ $	$ \begin{array}{c} 3 \\ 2 \\ 0 \\ 2 \\ 0 \\ $		38 45 35 29 21 18 12 8 4 18
Jarēd Swopshire Samardo Samuels Edgar Sosa Jerry Smith Preston Knowles Peyton Siva Rakeem Buckles Kyle Kuric Terrence Jennings Mike Marra Team TOTALS	3-8 10-19 3-11 1-3 2-4 0-0 1-2 2-3 0-0 1-2 24-55	1-3 0-0 1-2 1-1 2-4 0-0 0-0 1-2 0-0 1-2 8-17	5-5 16-19 5-5 2-2 3-4 0-0 2-2 0-0 0-0 1-2 35-40	2-7-9 0-6-6 2-1-3 0-2-2 1-3-4 0-0-0 2-2-4 1-0-1 1-1-2 0-1-1 1-1-2 10-24-34	1 3 2 3 5 4 2 0 0 2 26	12 36 12 5 9 0 4 5 0 4 91	1 2 4 1 1 2 1 0 0 0 0 12	1 6 1 0 1 0 3 0 0 1 15	3 2 0 2 0 0 0 0 0 0 0 0 0 7	0 0 2 1 1 0 0 0 1 5	38 45 35 29 21 18 12 8 4 18 200
Jarēd Swopshire Samardo Samuels Edgar Sosa Jerry Smith Preston Knowles Peyton Siva Rakeem Buckles Kyle Kuric Terrence Jennings Mike Marra Team TOTALS FG%: 1st Half 14-	3-8 10-19 3-11 1-3 2-4 0-0 1-2 2-3 0-0 1-2 24-55 26, .538	1-3 0-0 1-2 1-1 2-4 0-0 0-0 1-2 0-0 1-2 8-17 3; 2nd ⊢	5-5 16-19 5-5 2-2 3-4 0-0 2-2 0-0 0-0 1-2 35-40 4alf 7-2	2-7-9 0-6-6 2-1-3 0-2-2 1-3-4 0-0-0 2-2-4 1-0-1 1-1-2 0-1-1 1-1-2 10-24-34 20, .350; (1 3 2 3 5 4 2 0 2 2 0 2 2 6 0 7 3	12 36 12 5 9 0 4 5 0 4 91 -9, .3	1 2 4 1 2 1 0 0 0 0 0 0 0 0 0 0 0 0 0 0 0 0 0	1 6 1 0 3 0 0 1 15 Gam	3 2 0 2 0 0 0 0 0 0 0 0 0 0 0 0 0 0 0 0	0 0 2 1 1 0 0 0 1 5 ;	38 45 35 29 21 18 12 8 4 18 200 3-PT%: 1st
Jarēd Swopshire Samardo Samuels Edgar Sosa Jerry Smith Preston Knowles Peyton Siva Rakeem Buckles Kyle Kuric Terrence Jennings Mike Marra Team TOTALS FG%: 1st Half 14- Half 4-8, .500; 2nn	3-8 10-19 3-11 1-3 2-4 0-0 1-2 2-3 0-0 1-2 24-55 26, .538 d Half 1	1-3 0-0 1-2 1-1 2-4 0-0 0-0 1-2 0-0 1-2 8-17 8; 2nd H -4, .25(5-5 16-19 5-5 2-2 3-4 0-0 2-2 0-0 0-0 1-2 35-40 (alf 7-2); OT 3	2-7-9 0-6-6 2-1-3 0-2-2 1-3-4 0-0-0 2-2-4 1-0-1 1-1-2 0-1-1 1-1-2 0-1-1 1-1-2 0-1-3 (0, -350; (0) 5-5, .600; 1)	1 3 2 3 5 4 2 0 2 0 2 2 6 0 7 3 Gam	12 36 12 5 9 0 4 5 0 4 5 0 4 91 -9, .3 ne .47	1 2 4 1 2 1 0 0 0 0 33; 0 1; F	1 6 1 0 3 0 1 1 5 Gam	3 2 0 2 0 0 0 0 0 0 0 0 0 0 0 0 0 0 0 0	0 0 2 1 1 0 0 0 1 5 ;	38 45 35 29 21 18 12 8 4 18 200 3-PT%: 1st
Jarēd Swopshire Samardo Samuels Edgar Sosa Jerry Smith Preston Knowles Peyton Siva Rakeem Buckles Kyle Kuric Terrence Jennings Mike Marra Team TOTALS FG%: 1st Half 14-	3-8 10-19 3-11 1-3 2-4 0-0 1-2 2-3 0-0 1-2 24-55 26, 538 d Half 1 33; OT	1-3 0-0 1-2 1-1 2-4 0-0 0-0 1-2 0-0 1-2 8-17 8; 2nd H -4, .25(5-5 16-19 5-5 2-2 3-4 0-0 2-2 0-0 0-0 1-2 35-40 (alf 7-2); OT 3	2-7-9 0-6-6 2-1-3 0-2-2 1-3-4 0-0-0 2-2-4 1-0-1 1-1-2 0-1-1 1-1-2 0-1-1 1-1-2 0-1-3 (0, -350; (0) 5-5, .600; 1)	1 3 2 3 5 4 2 0 2 0 2 2 6 0 7 3 Gam	12 36 12 5 9 0 4 5 0 4 5 0 4 91 -9, .3 ne .47	1 2 4 1 2 1 0 0 0 0 33; 0 1; F	1 0 1 0 3 0 1 15 Gam T%: 3.	3 2 0 2 0 0 0 0 0 0 0 0 0 0 0 0 0 0 0 0	0 0 2 1 1 0 0 0 1 5 ;	38 45 35 29 21 18 12 8 4 18 200 3-PT%: 1st 5-7, .714;

Notre Dame	36	31	12	10	89
Louisville	37	30	12	12	91
OFFICIALS: Mike Stuart, Doug	Sirmons, M	ichael Steph	ens		
TECHNICALS: Notre Dame - No	one. Louisv	ille - None			
ATTENDANCE: 19,623					
Notes: This marked the second	straight ve	ar that the Ir	rish and Car	dinals had r	slaved a

ATTENDANCE: 19,623 Notes: This marked the second straight year that the Irish and Cardinals had played an overtime game at Freedom Hall ... Notre Dame had not played an overtime game since Jan. 12, 2009 when the Irish dropped a 87-73 decision to Louisville at Freedom Hall ... Three of the last four meetings between the Irish and Cardinals at Freedom Hall have been decided in overtime ... Notre Dame has lost 10 straight at Freedom Hall and is 11-34 all-time ... Tim Abromaitis netted 20-plus points for the eighth time and his 29 points were the second most for him in a BIG EAST game ... Ben Hansbrough topped the 20-point mark for the second time and notched his sixth straight double-figure scoring effort ... Tory Jackson scored in double figures for the 10th time and third in the last four games ... Jack Cooley played a season-high 19 minutes ... Carleton Scott made his first career start and scored a career-high nine points in the game.

Game 28 Notre Dame 68, Pittsburgh 53 February 24, 2010 Purcell Pavilion at the Joyce Center - Notre Dame, Ind.

Pittsburgh	FG-A	3-FG-A	FT-A	REB	PF	TP	A	TO	BK	ST	MIN
Nasir Robinson	0-2	0-1	0-0	0-2-2	3	0	0	0	0	0	18
Gary McGhee	3-6	0-0	1-2	4-4-8	3	7	1	0	1	1	24
Ashton Gibbs	4-9	3-6	0-0	1-1-2	1	11	0	1	0	0	33
Brad Wanamaker	4-8	1-1	0-0	0-3-3	3	9	5	1	0	1	29
Jermaine Dixon	6-13	0-3	1-2	1-0-1	2	13	3	2	Ō	1	30
Travon Woodall	4-8	0-2	0-0	0-1-1	2	8	1	0	Ō	1	20
Chase Adams	0-0	0-0	0-0	0-0-0	1	0	0	0	0	0	5
Gilbert Brown	1-7	0-5	1-3	2-0-2	0	3	3	0	1	1	26
Dante Taylor	1-2	0-0	0-0	1-1-2	2	2	0	0	1	1	13
J.J. Richardson	0-0	0-0	0-0	0-0-0	1	0	Ő	Ô	0	0	2
Team				3-1-4							
TOTALS	23-55	4-18	3-7	12-13-25	18	53	13	4	3	6	200
FG%: 1st Half 12-2	29.41	4: 2nd ⊢				ne.4	18:3	-PT	%:1	st F	lalf 2-10
200 2 111 1(2 0				TO(1 1 1							

.200; 2nd Half 2-8, .250; Game .222; FT%: 1st Half 1-3, .333; 2nd Half 2-4, .500; Game .429; Deadball: 1.

Notre Dame	FG-A	3-FG-A	FT-A	REB	PF	TP	A	TO	BK	ST	MIN	
Tyrone Nash	3-7	0-0	7-8	2-5-7	1	13	3	1	0	1	36	
Tim Abromaitis	5-9	3-5	4-4	2-3-5	1	17	1	1	1	0	38	
Carleton Scott	2-4	2-3	0-0	0-4-4	3	6	1	0	1	1	28	
Tory Jackson	5-10	3-5	1-2	0-2-2	0	14	7	3	0	1	38	
Ben Hansbrough	6-10	1-4	2-3	3-6-9	1	15	4	3	1	0	39	
Jonathan Peoples	1-2	1-1	0-0	0-0-0	0	3	0	0	0	0	5	
Mike Broghammer	0-1	0-0	0-0	0-0-0	0	0	0	0	0	0	3	
Jack Cooley	0-1	0-0	0-1	2-2-4	3	0	0	0	1	0	13	
Team (1-1-2								
TOTALS	22-44	10-18	14-18	11-23-24	9	68	16	8	4	3	200	
FG%: 1st Half 12-2	23, .522	2; 2nd ⊦	lalf 10	-21, .476;	Gan	ne .50	00; 3	-PT	%:1	st ⊢	lalf 6-8	ί,
.750; 2nd Half 4-1	0, .400	; Game	.556;	FT%: 1st 🗎	lalf 5	5-6, .	83'3;	2nd	Hal	f 9-	12, .75	50;
Game .778; Dead	oáll: 2.	,	,			,	,				,	,
SCODE DV DEDIOI	5		1	2			E					

SCORE BY PERIODS	1	2	F
Pittsburgh	27	26	53
Notre Dame	35	33	68
OFFICIALS: John Cahill, Les Jon	ies, Earl Wa	alton	
TECHNICALS. Pittsburgh - None	Notro D:	ame - None	

ATTENDANCE: 8,581

ATTENDANCE: 8,581 Notes: Notre Dame evened up the all-time series with Pittsburgh at 27 wins apiece ... Prior to the contest, Notre Dame senior forward Luke Harangody was inducted into Notre Dame's Ring of Honor, beginning a new tradition at Purcell Pavilion at the Joyce Center ... Tim Abromaitis scored in double figures for the 25th time this season with a game-high 17 points ... Tory Jackson's 14 points marked the fourth time in the past five games that he has scored in double-figures... Jackson also dished out a game-high seven assists ... Ben Hansbrough scored 15 points and he has reached double-figures in points in the past seven games ... The win over No. 12/16 Pittsburgh signified the second time this season that Notre Dame has defeated a ranked opponent ... The Irish topped No. 8 West Virginia 70-68 on Ian. 9 at Purcell Pavilion. 70-68 on Jan. 9 at Purcell Pavilion.

2009-10 Notre Dame Men's Basketball

Game 29

Notre Dame 78, Georgetown 64 February 27, 2010 Verizon Center - Washington, D.C.

Notre Dame FG-A 3-FG-A FT-A REB PF TP A TO BK ST MIN	
Tyrone Nash 2-3 0-0 4-5 2-4-6 2 8 3 2 1 0 33	
Tory Jackson 3-7 1-4 2-4 0-1-1 1 9 3 2 0 5 40	
Tyrone Nash 2-3 0-0 4-5 2-4-6 2 8 3 2 1 0 33 Tory Jackson 3-7 1-4 2-4 0-1-1 1 9 3 2 0 5 40 Tim Abromaitis 7-19 1-9 4-4 3-1-4 2 19 3 1 2 1 36	
Ben Hansbrough 7-10 3-5 4-5 1-2-3 3 21 4 3 1 1 39	
Carleton Scott 7-8 3-4 0-0 4-5-9 2 17 3 3 3 2 35	
Jonathan Peoples 0-0 0-0 0-0 0-0-0 0 0 0 0 0 1 5	
Jack Cooley 2-2 0-0 0-0 0-3-3 3 4 0 0 0 0 12	
Team 2-1-3 1	
TOTALS 28-49 8-22 14-18 12-17-29 13 78 16 12 7 10 200	
FG%: 1st Half 13-28, .464; 2nd Half 15-21, .714; Game .571; 3-PT%: 1st Half 3-1	4,
.214; 2nd Half 5-8, .625; Game .364; FT%: 1st Half 2-4, .500; 2nd Half 12-14, .85	7;
Game .778; Deadball: 1.	
Georgetown FG-A 3-FG-A FT-A REB PF TP A TO BK ST MIN	
Hollis Thompson 5-7 2-4 0-1 0-0-0 2 12 3 2 0 2 25	
Chris Wright 4-12 2-4 0-1 1-0-1 3 10 6 3 0 1 39 Greg Monroe 4-7 0-0 7-8 0-4-4 4 15 2 4 0 1 35	
Greg Monroe 4-7 0-0 7-8 0-4-4 4 15 2 4 0 1 35 Jason Clark 4-7 4-7 0-0 2-3-5 3 12 2 1 0 2 33 Julian Vaughn 4-6 0-0 0-0 2-0-2 0 8 2 1 1 0 2 33 Julian Vaughn 4-6 0-0 0-0 2-0-2 0 8 2 1 1 0 2 33 Julian Vaughn 4-6 0-0 0-0 2-0-2 0 8 2 1 1 0 2 33 Julian Vaughn 4-6 0-0 0-0 2-0-2 0 8 2 1 1 0 23 Vec Sanford 0 0 0 1 4 4 4 1 1 0 2 1 1 0 2 1 1 0 2 1 1 0	
Jason Clark 4-7 4-7 0-0 2-3-5 3 12 2 1 0 2 33	
Julian Vaughn 4-6 0-0 0-0 2-0-2 0 8 2 1 1 0 23	
Jerrelle Benimon 0-1 0-1 0-0 0-1-1 0 0 0 0 1 0 15	
Henry Sims 0-0 0-0 0-0 0-1-1 0 0 0 1 0 0 3	
Team 3-2-5	
TOTALS 23-45 8-18 10-14 8-12-20 14 64 15 12 3 7 200	
FG%: 1st Half 10-18, .556; 2nd Half 13-27, .481; Game .511; 3-PT%: 1st Half 5-8	67.
.625; 2nd Half 3-10, .300; Game .444; FT%: 1st Half 2-2, 1.000; 2nd Half 8-12, .6	67;
Game .714; Deadball: 1. SCORE BY PERIODS 1 2 F	
SCORE BY PERIODS12FNotre Dame314778	
Georgetown 27 37 64	

Georgetown 27 37 OFFICIALS: Jim Burr, Gene Steratore, Pat Driscoll TECHNICALS: Notre Dame - None. Georgetown - None. ATTENDANCE: 15,992

IECHNICALS: Notre Dame - None. Georgetown - None. **ATTENDANCE:** 15,992 **Notes:** Mike Brey earned his 100th BIG EAST career win (regular season and tournament games) to become just the sixth coach in conference history to reach 100 wins. ... Notre Dame's senior class earned its 41st BIG EAST regular-season win to record the most league regular-season wins in a four-year span since joining the league in 1995-96 ... Notre Dame defeated back-to-back ranked opponents for the first time since the 2002-03 campaign ... Notre Dame snapped a three-game losing streak to the Hoyas at the Verizon Center ... It was the Irish's first win over Georgetown at the Verizon Center since an 86-80 victory on March 8, 2003 ... Ben Hansbrough notched his third 20-point outing of the season and second in the last three games with his 21-point effort ... He scored 19 points in the second half and began the second half by scoring Notre Dame's first 10 points ... Carleton Scott reached double figures for the first time in his career by scoring 17 points while his nine rebounds matched a season high ... Notre Dame's 71.4 percent shooting in the second half was the highest second-half shooting percentage for an Irish team in BIG EAST play ... Notre Dame had not beaten a ranked opponent on the road since a 90-80 win over then No. 18 Villanova at the Wachovia Center on Jan. 26, 2008.



2009-10 Notre Dame Men's Basketball Notre Dame Combined Team Statistics (as of Feb 27, 2010) All games

	RECOF					/ERAI	_L		IOME			WAY			NEU		L	_				
	ALL GA		_			19-10			16-3			2-6				-1						
	CONFE			_		8-8			6-2			2-6				-0						
	NON-C	ONFEI	RENC	E		11-2			10-1			0-0			1	-1						
					Total		3-Poi	nt	F-Thro	w		Rebou	inds									
##	Player	gp-gs	min	avg	fg-fga	fg%	3fg-fga	3fg%	ft-fta	ft%	off	def	tot	avg	pf	dq	а	to	blk	stl	pts	avg
44	HARANGODY, Luke	25-25	883	35.3	225-464	.485	23-76	.303	129-164	.787	60	189	249	10.0	58	0	44	50	19	13	602	24.1
21	ABROMAITIS, Tim	29-21	898	31.0	163-312	.522	79-167	.473	99-112	.884	34	105	139	4.8	65	1	46	36	10	14	504	17.4
23	HANSBROUGH, Ben	29-29	1004	34.6	112-230	.487	58-129	.450	81-112	.723	25	91	116	4.0	66	2	136	49	4	28	363	12.5
03	JACKSON, Tory	29-29	1067	36.8	91-228	.399	33-92	.359	54-85	.635	17	61	78	2.7	49	1	163	61	4	37	269	9.3
01	NASH, Tyrone	29-29	741	25.6	83-150	.553	0-0	.000	67-105	.638	67	89	156	5.4	86	3	47	38	15	19	233	8.0
20	PEOPLES, Jonathan	29-9	532	18.3	41-99	.414	20-49	.408	12-18	.667	19	35	54	1.9	31	0	42	30	5		114	3.9
34	SCOTT, Carleton	28-3		16.0		.478	13-36	.361	11-13	.846	35	72	107	3.8	44	1	29	19	29	12	112	4.0
32	BROOKS, Joey	20-0	85	4.3		.484	4-7	.571	11-16	.688	5	4	9	0.5	12	0	4	5	0	9	45	2.3
33	BROGHAMMER, Mike	13-0	71	5.5	10-22	.455	1-4	.250	3-7	.429	8	6	14	1.1	13	1	2	4	1	4	24	1.8
45	COOLEY, Jack	18-0	95	5.3	7-18	.389	0-0	.000	3-10	.300	18	15	33	1.8	17	1	1	4	5	3	17	0.9
	KOPKO, Tom	8-0	13	1.6	3-6	.500	2-4	.500	0-0	.000	0	0	0	0.0	2	0	0	4	0	0	8	1.0
05		8-0 7-0	13	2.0	2-5		0-0		0-0	.000							1		0	1		
41	ANDREE, Tim	7-0	14	2.0	Z-3	.400	0-0	.000	0-0	.000	2	1	3	0.4	0	0	1	3	0		4	0.6
_	Team	00	5050		70/ 4/57	400	000 5/4	110	170 (10	700	49	48	97	24.4	440	10	F4F	5	00	450	0005	70.1
	Total	29	5850		796-1657		233-564		470-642	.732	339			36.4	443	10	515	305				79.1
	Opponents	29	5851		756-1714	.441	216-573	.377	350-476	.735	317	624	941	32.4	535	15	422	302	100	173	2078	71.7
TF	AM STATISTICS			ND	OF	D			Date	0	ppone	nt							Scol	r۵		Att.
	CORING			295	20				11-14-09			FLOF	אחו				W		86-6			048
	oints per game			79.1	71				11-16-09			ANCIS					W		95-7			512
	coring margin			-7.5		-			11-19-09			BEACH	• •	TF			Ŵ		82-6			876
FIE	ELD ĞOALŠ-ATT		796-1	657	756-17	14		^	11-22-09		BERT						W		91-7			682
	ield goal pct			480	.44				11-24-09	KI	ENNE	SAW	STAT	E			W		80-6	62		015
	POINT FG-ATT		233-		216-5			^	11-27-09	VS	North	nweste	ern				L		58-7	2	3	308
	-point FG pct			413	.3				11-28-09		St. L						W		64-5			308
	-pt FG made per game			8.0		.4			12-1-09			STAT	E				W		80-7			033
	EE THROWS-ATT		470-		350-4				12-6-09		CF						W		90-7			004
	ree throw pct -Throws made per game			732 6.2	.7: 12				12-9-09		PUI			TINIT			W		93-7			605
	BOUNDS			055	94				12-12-09			a Maf	RYIVIU	UNI			L		85-8			574 140
	ebounds per game			86.4	32				12-19-09 12-22-09		CLA JCKN	E 11					W		84-7 101-(149 612
	ebounding margin			-3.9	02	-			12-22-09			DENC	F				W		93-7			149
	SISTS			515	42	22			1-2-10			ecticu					L		70-8			294
Α	ssists per game		1	7.8	14	.6			1-5-10		USF	001100	·				Ŵ		74-7			107
	RNOVERŠ			305	30)2			1-9-10			/IRGII	AIV				W		70-6			149
	urnovers per game			0.5	10	.4		*	1-16-10		Cinci						L		58-6	0	11	589
	urnover margin			-0.1		-		*	1-18-10	S	YRAC	USE					L		71-8	34	9	149
	ssist/turnover ratio			1.7		.4			1-23-10	D	EPAU	L					W		87-7			149
	EALS			158		73			1-27-10		Villan						L		72-9			619
	teals per game			5.4		.0			1-30-10		Rutge						L		73-7			049
	OCKS locks por game			92 3.2		00			2-4-10		NCIN	NAII					W		83-6			530
	locks per game TENDANCE		158		د 1082۹	.4 วว			2-7-10		SF						W		65-6			520
	ome games-Avg/Game		19-8		8-127				2-11-10		Setor						L		87-9			403
	eutral site-Avg/Game		17-0	-	2-330				2-14-10 2-17-10		T. JOH	11N S SVILL	F				L		68-6 89-9			547 623
	salar site rivgrounie				2 000				2-17-10 2-24-10			URGH					Lo: W		68-5			623 581
Sco	ore by Periods 1	st 2n	d 01	г от	2 Total	S			2-27-10			getow					W		78-6			992
		11 116				_				u	2001	301010	•				**		, 5 0		10	
Ор	ponents 93	35 111	9 12	21	2 207	8		* =	Conferen	ice gan	ne											
								^	Chicago	Invitati	onal C	bollor	ao									

* = Conference game ^ = Chicago Invitational Challenge

2009-10 Notre Dame Men's Basketball Notre Dame Season Box Score (as of Feb 27, 2010) All games

RECORD:	OVERALL	HOME	AWAY	NEUTRAL
ALL GAMES	19-10	16-3	2-6	1-1
CONFERENCE	8-8	6-2	2-6	0-0
NON-CONFERENCE	11-2	10-1	0-0	1-1

					Total		3-Poir	nt	F-Thro	w	Rebounds		Rebounds										
##	Player	gp-gs	min	avg	fg-fga	fg%	3fg-fga	3fg%	ft-fta	ft%	off	def	tot	avg	pf	dq	а	to	blk	stl	pts	avg	
44	HARANGODY, Luke	25-25	883	35.3	225-464	.485	23-76	.303	129-164	.787	60	189	249	10.0	58	0	44	50	19	13	602	24.1	
21	ABROMAITIS, Tim	29-21	898	31.0	163-312	.522	79-167	.473	99-112	.884	34	105	139	4.8	65	1	46	36	10	14	504	17.4	
23	HANSBROUGH, Ben	29-29	1004	34.6	112-230	.487	58-129	.450	81-112	.723	25	91	116	4.0	66	2	136	49	4	28	363	12.5	
03	JACKSON, Tory	29-29	1067	36.8	91-228	.399	33-92	.359	54-85	.635	17	61	78	2.7	49	1	163	61	4	37	269	9.3	
01	NASH, Tyrone	29-29	741	25.6	83-150	.553	0-0	.000	67-105	.638	67	89	156	5.4	86	3	47	38	15	19	233	8.0	
20	PEOPLES, Jonathan	29-9	532	18.3	41-99	.414	20-49	.408	12-18	.667	19	35	54	1.9	31	0	42	30	5	18	114	3.9	
34	SCOTT, Carleton	28-3	447	16.0	44-92	.478	13-36	.361	11-13	.846	35	72	107	3.8	44	1	29	19	29	12	112	4.0	
32	BROOKS, Joey	20-0	85	4.3	15-31	.484	4-7	.571	11-16	.688	5	4	9	0.5	12	0	4	5	0	9	45	2.3	
33	BROGHAMMER, Mike	13-0	71	5.5	10-22	.455	1-4	.250	3-7	.429	8	6	14	1.1	13	1	2	4	1	4	24	1.8	
45	COOLEY, Jack	18-0	95	5.3	7-18	.389	0-0	.000	3-10	.300	18	15	33	1.8	17	1	1	4	5	3	17	0.9	
05	KOPKO, Tom	8-0	13	1.6	3-6	.500	2-4	.500	0-0	.000	0	0	0	0.0	2	0	0	1	0	0	8	1.0	
41	ANDREE, Tim	7-0	14	2.0	2-5	.400	0-0	.000	0-0	.000	2	1	3	0.4	0	0	1	3	0	1	4	0.6	
	Team										49	48	97					5					
	Total	29	5850		796-1657	.480	233-564	.413	470-642	.732	339	716	1055	36.4	443	10	515	305	92	158	2295	79.1	
	Opponents	29	5851		756-1714	.441	216-573	.377	350-476	.735	317	624	941	32.4	535	15	422	302	100	173	2078	71.7	

Score by Periods	1st 2nd	OT	OT2	Totals
Notre Dame	1111 1162	12	10	2295
Opponents	935 1119	12	12	2078

2009-10 Notre Dame Men's Basketball Notre Dame Season Box Score (as of Feb 27, 2010) Conference games

RECORD:	OVERALL	HOME	AWAY	NEUTRAL
ALL GAMES	8-8	6-2	2-6	0-0
CONFERENCE	8-8	6-2	2-6	0-0
NON-CONFERENCE	0-0	0-0	0-0	0-0

					Total		3-Poir	nt	F-Thro	w	Rebounds											
##	Player	gp-gs	min	avg	fg-fga	fg%	3fg-fga	3fg%	ft-fta	ft%	off	def	tot	avg	pf	dq	а	to	blk	stl	pts	avg
21	ABROMAITIS, Tim	16-16	568	35.5	93-189	.492	44-98	.449	69-80	.863	23	66	89	5.6	37	1	30	21	6	8	299	18.7
44	HARANGODY, Luke	12-12	451	37.6	108-244	.443	13-38	.342	59-79	.747	33	87	120	10.0	30	0	14	23	7	5	288	24.0
23	HANSBROUGH, Ben	16-16	588	36.8	61-135	.452	31-76	.408	42-60	.700	16	65	81	5.1	44	2	72	31	3	14	195	12.2
03	JACKSON, Tory	16-16	633	39.6	55-135	.407	18-53	.340	35-52	.673	7	31	38	2.4	34	1	98	43	1	22	163	10.2
01	NASH, Tyrone	16-16	437	27.3	47-87	.540	0-0	.000	44-64	.688	40	48	88	5.5	53	3	28	18	8	12	138	8.6
34	SCOTT, Carleton	15-3	237	15.8	20-47	.426	10-23	.435	4-5	.800	16	37	53	3.5	28	1	15	7	16	6	54	3.6
20	PEOPLES, Jonathan	16-1	232	14.5	14-43	.326	10-24	.417	8-10	.800	8	13	21	1.3	18	0	12	11	3	6	46	2.9
32	BROOKS, Joey	10-0	39	3.9	5-8	.625	2-2	1.000	3-4	.750	0	3	3	0.3	5	0	2	1	0	3	15	1.5
45	COOLEY, Jack	8-0	51	6.4	3-4	.750	0-0	.000	0-2	.000	4	8	12	1.5	12	1	0	1	2	2	6	0.8
33	BROGHAMMER, Mike	3-0	14	4.7	1-3	.333	0-0	.000	0-0	.000	1	0	1	0.3	5	1	0	1	0	2	2	0.7
	Team										34	24	58					3				
	Total	16	3250		407-895	.455	128-314	.408	264-356	.742	182	382	564	35.2	266	10	271	160	46	80	1206	75.4
	Opponents	16	3251		418-943	.443	121-332	.364	223-303	.736	192	361	553	34.6	297	5	243	152	73	88	1180	73.8

Score by Periods	1st	2nd	OT	OT2	Totals
Notre Dame	588	596	12	10	1206
Opponents	527	629	12	12	1180

2009-10 Notre Dame Men's Basketball Notre Dame Season Schedule/Results & Leaders (as of Feb 27, 2010) All games

RECORD:		OVERALL		нс	OME		AWAY	NEUTRAL
ALL GAME	S	19-10		10	6-3		2-6	1-1
CONFERE	NCE	8-8		6	5-2		2-6	0-0
NON-CONF	ERENCE	11-2		1	0-1		0-0	1-1
Date	Opponent			Score		Att.	High Points	High Rebounds
11-14-09	NORTH FLORIDA		W	86-65		8048	(19)HANSBROUGH, Ben	(7)HARANGODY, Luke
							(19)HARANGODY, Luke	
11-16-09	ST. FRANCIS (PA)		W	95-72		7512	(27)HARANGODY, Luke	(9)HARANGODY, Luke
11-19-09	LONG BEACH STA	TE	W	82-62			(29)HARANGODY, Luke	(12)HARANGODY, Luke
11-22-09	^LIBERTY		W	91-72			(32)HARANGODY, Luke	(9)HARANGODY, Luke
11-24-09	^KENNESAW STAT	E	W	80-62			(29)HARANGODY, Luke	(15)HARANGODY, Luke
11-27-09	^vs Northwestern			58-72	L		(21)HARANGODY, Luke	(9)HARANGODY, Luke
11-28-09	^vs St. Louis		W	64-52		3308	(18)HARANGODY, Luke	(10)Nash, Tyrone
12-1-09	IDAHO STATE		W	80-70		8033	(27)HARANGODY, Luke	(12)HARANGODY, Luke
12-6-09	UCF		W	90-72		8004	(31)ABROMAITIS, Tim	(7)SCOTT, Carleton
								(7)HARANGODY, Luke
12-9-09	IUPUI		W	93-70		7605	(22)HANSBROUGH, Ben	(11)HARANGODY, Luke
12-12-09	LOYOLA MARYMO	UNT		85-87	L	8574	(24)HARANGODY, Luke	(11)HARANGODY, Luke
12-19-09	UCLA		W	84-73		9149	(23)HARANGODY, Luke	(8)NASH, Tyrone
12-22-09	BUCKNELL		W	101-69		8612	(20)HARANGODY, Luke	(11)HARANGODY, Luke
12-30-09	*PROVIDENCE		W	93-78		9149	(23)PEOPLES, Jonathan	(13)HARANGODY, Luke
1-2-10	*at Connecticut			70-82	L	16294	(31)HARANGODY, Luke	(9)HARANGODY, Luke
1-5-10	*at USF		W	74-73		5107	(36)HARANGODY, Luke	(7)NASH, Tyrone
1-9-10	*WEST VIRGINIA		W	70-68		9149	(24)HARANGODY, Luke	(9)HANSBROUGH, Ben
1-16-10	*at Cincinnati			58-60	L	11589	(16)ABROMAITIS, Tim	(11)HARANGODY, Luke
1-18-10	*SYRACUSE			71-84	L	9149	(31)HARANGODY, Luke	(14)HARANGODY, Luke
1-23-10	*DEPAUL		W	87-77		9149	(30)ABROMAITIS, Tim	(11)HARANGODY, Luke
1-27-10	*at Villanova			72-90	L	17619	(21)HARANGODY, Luke	(9)HARANGODY, Luke
1-30-10	*at Rutgers			73-74	L	7049	(19)HARANGODY, Luke	(10)ABROMAITIS, Tim
2-4-10	*CINCINNATI		W	83-65		8530	(37)HARANGODY, Luke	(14)HARANGODY, Luke
2-7-10	*USF		W	65-62		8520	(19)HARANGODY, Luke	(15)HARANGODY, Luke
2-11-10	*at Seton Hall			87-90	L	8403	(25) JACKSON, Tory	(8)ABROMAITIS, Tim
2-14-10	*ST. JOHN'S			68-69	L	8547	(24)ABROMAITIS, Tim	(6)ABROMAITIS, Tim
								(6)SCOTT, Carleton
2-17-10	*at LOUISVILLE			89-91	Lo2	19623	(29)ABROMAITIS, Tim	(8)HANSBROUGH, Ben
2-24-10	*PITTSBURGH		W	68-53		8581	(17)ABROMAITIS, Tim	(9)HANSBROUGH, Ben
2-27-10	*at Georgetown		W	78-64		15992	(21)HANSBROUGH, Ben	(9)SCOTT, Carleton

* = Conference game

^ = Chicago Invitational Challenge

Attendance Summary	Games	Attend	Avg/Game
Home	19	158884	8362
Away	8	101676	12710
Neutral	2	6616	3308
Total	29	267176	9213

2009-10 Notre Dame Men's Basketball Notre Dame Extended Season Box Score (as of Feb 27, 2010) All games

RECORD:	OVERALL	HOME	AWAY	NEUTRAL
ALL GAMES	19-10	16-3	2-6	1-1
CONFERENCE	8-8	6-2	2-6	0-0
NON-CONFERENCE	11-2	10-1	0-0	1-1

					Total		3-Poin	t	F-Throw	v		Rebo	unds													
##	Player	gp-gs	min	avg	fg-fga	fg%	3fg-fga	3fg%	ft-fta	ft%	off	def	tot	avg	pf	dq	а	a/g	to	to/g	a/to	blk	blk/g	stl stl/g	pts	avg
44	HARANGODY, Luke	25-25	883	35.3	225-464	.485	23-76	.303	129-164	.787	60	189	249	10.0	58	0	44	1.76	50	2.00	0.88	19	0.76	13 0.52	602	24.1
21	ABROMAITIS, Tim	29-21	898	31.0	163-312	.522	79-167	.473	99-112	.884	34	105	139	4.8	65	1	46	1.59	36	1.24	1.28	10	0.34	14 0.48	504	17.4
23	HANSBROUGH, Ben	29-29	1004	34.6	112-230	.487	58-129	.450	81-112	.723	25	91	116	4.0	66	2	136	4.69	49	1.69	2.78	4	0.14	28 0.97	363	12.5
03	JACKSON, Tory	29-29	1067	36.8	91-228	.399	33-92	.359	54-85	.635	17	61	78	2.7	49	1	163	5.62	61	2.10	2.67	4	0.14	37 1.28	269	9.3
01	NASH, Tyrone	29-29	741	25.6	83-150	.553	0-0	.000	67-105	.638	67	89	156	5.4	86	3	47	1.62	38	1.31	1.24	15	0.52	19 0.66	233	8.0
20	PEOPLES, Jonathan	29-9	532	18.3	41-99	.414	20-49	.408	12-18	.667	19	35	54	1.9	31	0	42	1.45	30	1.03	1.40	5	0.17	18 0.62	114	3.9
34	SCOTT, Carleton	28-3	447	16.0	44-92	.478	13-36	.361	11-13	.846	35	72	107	3.8	44	1	29	1.04	19	0.68	1.53	29	1.04	12 0.43	112	4.0
32	BROOKS, Joey	20-0	85	4.3	15-31	.484	4-7	.571	11-16	.688	5	4	9	0.5	12	0	4	0.20	5	0.25	0.80	0	0.00	9 0.45	45	2.3
33	BROGHAMMER, Mike	13-0	71	5.5	10-22	.455	1-4	.250	3-7	.429	8	6	14	1.1	13	1	2	0.15	4	0.31	0.50	1	0.08	4 0.31	24	1.8
45	COOLEY, Jack	18-0	95	5.3	7-18	.389	0-0	.000	3-10	.300	18	15	33	1.8	17	1	1	0.06	4	0.22	0.25	5	0.28	3 0.17	17	0.9
05	KOPKO, Tom	8-0	13	1.6	3-6	.500	2-4	.500	0-0	.000	0	0	0	0.0	2	0	0	0.00	1	0.13	0.00	0	0.00	0 0.00	8	1.0
41	ANDREE, Tim	7-0	14	2.0	2-5	.400	0-0	.000	0-0	.000	2	1	3	0.4	0	0	1	0.14	3	0.43	0.33	0	0.00	1 0.14	4	0.6
	Total	29	5850		796-1657	.480	233-564	.413	470-642	.732	339	716	1055	36.4	443	10	515	17.76	305	10.52	1.69	92	3.17	158 5.45	2295	79.1
	Opponents	29	5851		756-1714	.441	216-573	.377	350-476	.735	317	624	941	32.4	535	15	422	14.55	302	10.41	1.40	100	3.45	173 5.97	2078	71.7

Score by Periods	1st 2nd	OT	OT2	Totals
Notre Dame	1111 1162	12	10	2295
Opponents	935 1119	12	12	2078

2009-10 Notre Dame Men's Basketball Notre Dame Overall Team Statistics (as of Feb 27, 2010) All games

TEAM STATISTICS	ND	OPP
SCORING	2295	2078
Points per game	79.1	71.7
Scoring margin	+7.5	-
FIELD GOALS-ATT	796-1657	756-1714
Field goal pct	.480	.441
3 POINT FG-ATT	233-564	216-573
3-point FG pct	.413	.377
3-pt FG made per game	8.0	7.4
FREE THROWS-ATT	470-642	350-476
Free throw pct	.732	.735
F-Throws made per game	16.2	12.1
REBOUNDS	1055	941
Rebounds per game	36.4	32.4
Rebounding margin	+3.9	-
ASSISTS	515	422
Assists per game	17.8	14.6
TURNOVERS	305	302
Turnovers per game	10.5	10.4
Turnover margin	-0.1	-
Assist/turnover ratio	1.7	1.4
STEALS	158	173
Steals per game	5.4	6.0
BLOCKS	92	100
Blocks per game	3.2	3.4
WINNING STREAK	2	-
Home win streak	1	-
ATTENDANCE	158884	108292
Home games-Avg/Game	19-8362	8-12710
Neutral site-Avg/Game	-	2-3308

Score by Periods	1st	2nd	ОТ	OT2	Totals
Notre Dame	1111	1162	12	10	2295
Opponents	935	1119	12	12	2078

2009-10 Notre Dame Men's Basketball Notre Dame Team Game-by-Game Comparison (as of Feb 27, 2010) All games

Opponent	1st	2nd	Score	Mar	Total FG	FG Pct	3-Pointers	3FG Pct	Free Throws	FT Pct	Rebo	unds	Assist	T/Over	Block	Steal	Fouls
NORTH FLORIDA	47/16	39/49	86-65	+21	28-50/27-55	.560/.491	14-25/7-15	.560/.467	16-19/4-5	.842/.800	29/22	+7	21/16	11/12	4/1	7/6	8/14
ST. FRANCIS (PA)	45/38	50/34	95-72	+23	34-61/26-54	.557/.481	12-23/13-19	.522/.684	15-22/7-10	.682/.700	40/21	+19	20/16	13/16	4/1	8/7	13/24
LONG BEACH STATE	37/35	45/27	82-62	+20	33-57/26-63	.579/.413	6-15/4-15	.400/.267	10-14/6-11	.714/.545	32/33	(1)	19/13	16/17	1/0	8/9	11/15
LIBERTY	47/39	44/33	91-72	+19	31-65/25-51	.477/.490	6-16/7-18	.375/.389	23-33/15-20	.697/.750	38/32	+6	15/12	10/19	1/3	14/4	19/22
KENNESAW STATE	33/24	47/38	80-62	+18	27-59/24-67	.458/.358	6-17/9-28	.353/.321	20-33/5-8	.606/.625	53/31	+22	19/13	12/7	3/1	2/6	12/22
Northwestern	27/30	31/42	58-72	(14)	20-63/24-56	.317/.429	7-31/10-25	.226/.400	11-15/14-16	.733/.875	43/36	+7	15/17	7/5	3/6	3/6	19/16
St. Louis	27/24	37/28	64-52	+12	22-44/21-62	.500/.339	3-9/3-17	.333/.176	17-25/7-9	.680/.778	37/33	+4	14/8	15/10	6/1	5/8	12/18
IDAHO STATE	40/37	40/33	80-70	+10	32-58/26-51	.552/.510	6-14/6-13	.429/.462	10-16/12-15	.625/.800	31/23	+8	14/16	7/11	1/2	5/3	14/13
UCF	41/41	49/31	90-72	+18	32-58/29-57	.552/.509	5-17/5-13	.294/.385	21-25/9-14	.840/.643	32/28	+4	19/13	9/13	3/1	7/7	14/22
IUPUI	45/22	48/48	93-70	+23	34-63/24-61	.540/.393	10-23/7-18	.435/.389	15-23/15-17	.652/.882	41/32	+9	22/10	10/12	10/1	6/7	14/20
LOYOLA MARYMOUNT	45/44	40/43	85-87	(2)	29-64/33-64	.453/.516	10-22/6-16	.455/.375	17-24/15-20	.708/.750	33/40	(7)	20/17	6/8	1/5	3/1	14/19
UCLA	40/36	44/37	84-73	+11	30-59/28-57	.508/.491	9-17/9-18	.529/.500	15-19/8-12	.789/.667	36/27	+9	18/16	12/11	0/3	7/11	11/17
BUCKNELL	49/22	52/47	101-69	+32	37-61/25-73	.607/.342	11-21/9-26	.524/.346	16-18/10-16	.889/.625	46/30	+16	28/12	17/9	9/2	3/10	16/16
PROVIDENCE	53/32	40/46	93-78	+15	31-65/31-76	.477/.408	11-22/7-26	.500/.269	20-33/9-13	.606/.692	48/41	+7	21/9	13/11	4/6	5/5	13/23
Connecticut	32/34	38/48	70-82	(12)	28-70/30-60	.400/.500	8-22/3-12	.364/.250	6-8/19-23	.750/.826	35/42	(7)	17/22	12/13	1/11	8/6	20/13
USF	33/33	41/40	74-73	+1	25-61/27-51	.410/.529	7-16/5-13	.438/.385	17-20/14-17	.850/.824	34/30	+4	14/9	9/11	2/8	3/6	14/14
WEST VIRGINIA	45/25	25/43	70-68	+2	23-43/27-72	.535/.375	7-13/12-37	.538/.324	17-24/2-4	.708/.500	32/39	(7)	21/19	9/5	2/1	2/5	13/19
Cincinnati	32/25	26/35	58-60	(2)	22-54/21-65	.407/.323	5-17/5-21	.294/.238	9-19/13-18	.474/.722	31/50	(19)	10/7	5/8	2/0	5/2	15/17
SYRACUSE	32/39	39/45	71-84	(13)	26-67/26-53	.388/.491	8-30/8-17	.267/.471	11-13/24-31	.846/.774	35/38	(3)	22/19	11/11	1/5	4/5	23/14
DEPAUL	37/27	50/50	87-77	+10	26-59/31-68	.441/.456	7-18/10-26	.389/.385	28-37/5-8	.757/.625	42/35	+7	22/14	2/5	2/5	2/2	11/25
Villanova	40/41	32/49	72-90	(18)	23-51/29-60	.451/.483	7-22/10-24	.318/.417	19-30/22-28	.633/.786	33/37	(4)	18/20	14/11	6/2	6/7	22/23
Rutgers	35/33	38/41	73-74	(1)	28-68/24-60	.412/.400	8-19/8-22	.421/.364	9-10/18-26	.900/.692	37/46	(9)	15/10	7/12	1/8	9/5	20/11
CINCINNATI	40/27	43/38	83-65	+18	29-61/21-55	.475/.382	7-20/7-28	.350/.250	18-24/16-20	.750/.800	41/32	+9	25/14	9/10	1/3	3/5	17/21
USF	34/34	31/28	65-62	+3	21-51/24-58	.412/.414	6-15/4-14	.400/.286	17-21/10-20	.810/.500	39/32	+7	12/17	8/5	4/4	2/7	15/18
Seton Hall	39/49	48/41	87-90	(3)	27-50/33-60	.540/.550	10-19/12-19	.526/.632	23-27/12-19	.852/.632	32/25	+7	14/23	14/8	1/5	4/9	18/19
ST. JOHN'S	34/37	34/32	68-69	(1)	20-43/24-50	.465/.480	9-17/10-20	.529/.500	19-25/11-15	.760/.733	28/27	+1	14/20	13/11	2/2	4/6	15/22
LOUISVILLE	36/37	31/30	89-91	(2)	28-59/24-55	.475/.436	10-24/8-17	.417/.471	23-29/35-40	.793/.875	34/34	-	14/12	14/15	6/7	10/5	28/26
PITTSBURGH	35/27	33/26	68-53	+15	22-44/23-55	.500/.418	10-18/4-18	.556/.222	14-18/3-7	.778/.429	34/25	+9	16/13	8/4	4/3	3/6	9/18
Georgetown	31/27	47/37	78-64	+14	28-49/23-45	.571/.511	8-22/8-18	.364/.444	14-18/10-14	.778/.714	29/20	+9	16/15	12/12	7/3	10/7	13/14

Note: Game totals are displayed in the format TEAM/OPPONENT for each category

2009-10 Notre Dame Men's Basketball Notre Dame Points-Rebounds-Assists (as of Feb 27, 2010) All games

				01	03	05	20	21	23	32
Opponent	Date	Score		NASH,TYRON	JACKSON,TO	КОРКО,ТОМ	PEOPLES,JO	ABROMAITIS	HANSBROUGH	BROOKS, JOE
NORTH FLORIDA	11-14-09	86-65	W	4-3-1	9-2-7	0-0-0	11-3-3	13-4-0	19-2-4	2-0-0
ST. FRANCIS (PA)	11-16-09	95-72	W	11-3-0	9-7-9	DNP	4-1-0	17-5-2	18-4-7	2-0-0
LONG BEACH STATE LIBERTY	11-19-09 11-22-09	82-62 91-72	W	6-3-2 12-2-1	13-4-4 9-4-4	DNP 2-0-0	10-4-3 8-1-3	11-4-1 12-2-2	11-3-7 6-2-2	0-0-0 4-4-0
KENNESAW STATE	11-24-09	80-62	W	3-4-3	8-5-5	0-0-0	8-3-1	14-2-0	5-2-4	1-1-0
vs Northwestern	11-27-09	58-72	L	2-5-1	11-2-4	0-0-0	0-2-3	13-5-1	4-4-5	0-0-0
vs St. Louis	11-28-09	64-52	W	6-10-1	7-2-2	DNP	5-6-2	12-4-0	14-3-5	DNP
IDAHO STATE	12-1-09	80-70	W	7-4-1	8-1-3	0-0-0	0-0-4	9-4-0	14-3-3	4-0-0
UCF IUPUI	12-6-09 12-9-09	90-72 93-70	W	7-5-1 8-5-1	4-2-9 5-2-4	0-0-0 3-0-0	0-1-1 6-6-3	31-4-2 18-2-3	11-1-4 22-3-5	0-0-0 5-1-0
LOYOLA MARYMOUNT	12-9-09	85-87	VV L	13-9-3	7-1-5	DNP	0-0-3	23-5-1	14-3-9	DNP
UCLA	12-19-09	84-73	W	11-8-2	10-6-7	DNP	9-3-1	17-5-2	14-3-4	DNP
BUCKNELL	12-22-09	101-69	W	5-7-2	6-2-2	3-0-0	7-3-6	15-4-2	16-2-5	12-0-2
PROVIDENCE	12-30-09	93-78	W	8-8-0	11-2-7	DNP	23-6-2	22-7-1	10-8-10	DNP
at Connecticut	1-2-10	70-82	L	11-8-2	6-3-8	DNP	0-1-1	8-4-1	14-3-2	0-1-1
at USF WEST VIRGINIA	1-5-10 1-9-10	74-73 70-68	W	11-7-2 13-6-1	11-3-3 5-2-7	DNP DNP	0-1-1 0-1-1	10-4-3 17-8-2	3-2-3 6-9-10	DNP 5-0-0
at Cincinnati	1-16-10	58-60	VV I	0-0-1	12-3-3	DNP	3-1-0	16-8-0	8-1-5	0-1-0
SYRACUSE	1-18-10	71-84	L	1-2-0	2-1-15	DNP	0-2-0	26-2-3	9-1-2	DNP
DEPAUL	1-23-10	87-77	W	13-10-2	5-2-7	DNP	0-0-1	30-6-3	15-10-7	0-1-0
at Villanova	1-27-10	72-90	L	12-6-2	6-0-7	DNP	8-3-2	16-5-2	7-1-2	2-0-1
at Rutgers	1-30-10	73-74 83-65	L	6-1-2 4-6-1	11-6-3 1-3-8	DNP DNP	2-1-1 2-1-1	17-10-2	18-5-5 12-8-9	0-0-0 3-0-0
CINCIÑNATI USF	2-4-10 2-7-10	65-62	W	4-6-1 5-8-1	1-3-8	DNP	2-1-1 2-1-1	22-3-4 8-4-2	12-8-9	DNP
at Seton Hall	2-11-10	87-90	L	13-6-1	25-0-6	DNP	0-2-1	18-8-2	10-3-1	3-0-0
ST. JOHN'S	2-14-10	68-69	L	16-3-4	8-5-3	DNP	0-1-0	24-6-1	13-4-3	2-0-0
at LOUISVILLE	2-17-10	89-91	L	4-4-3	19-3-7	DNP	3-0-0	29-5-0	21-8-3	0-0-0
PITTSBURGH	2-24-10	68-53	W	13-7-3	14-2-7	DNP	3-0-0	17-5-1	15-9-4	DNP
at Georgetown	2-27-10	78-64	W	8-6-3	9-1-3	DNP	0-0-0	19-4-3	21-3-4	DNP
				33	34	41	44	45		
Opponent	Date	Score		BROGHAMME	SCOTT,CARL	ANDREE,TIM	HARANGODY,	COOLEY, JAC	_	
NORTH FLORIDA	11-14-09	86-65	W	BROGHAMME 5-2-0	SCOTT,CARL 4-1-1	ANDREE,TIM 0-0-0	HARANGODY, 19-7-4	COOLEY,JAC 0-2-1	-	
NORTH FLORIDA ST. FRANCIS (PA)	11-14-09 11-16-09	86-65 95-72	W W	BROGHAMME 5-2-0 2-0-0	SCOTT,CARL 4-1-1 5-4-0	ANDREE,TIM 0-0-0 DNP	HARANGODY, 19-7-4 27-9-2	COOLEY,JAC 0-2-1 0-1-0	-	
NORTH FLORIDA ST. FRANCIS (PA) LONG BEACH STATE	11-14-09 11-16-09 11-19-09	86-65 95-72 82-62	W W W	BROGHAMME 5-2-0 2-0-0 0-0-0	SCOTT,CARL 4-1-1 5-4-0 2-0-0	ANDREE,TIM 0-0-0 DNP DNP	HARANGODY, 19-7-4 27-9-2 29-12-2	COOLEY,JAC 0-2-1 0-1-0 0-0-0		
NORTH FLORIDA ST. FRANCIS (PA)	11-14-09 11-16-09	86-65 95-72	W W	BROGHAMME 5-2-0 2-0-0	SCOTT,CARL 4-1-1 5-4-0 2-0-0 4-6-2 7-11-2	ANDREE,TIM 0-0-0 DNP DNP 0-0-0 2-2-0	HARANGODY, 19-7-4 27-9-2 29-12-2 32-9-1 29-15-4	COOLEY,JAC 0-2-1 0-1-0	-	
NORTH FLORIDA ST. FRANCIS (PA) LONG BEACH STATE LIBERTY KENNESAW STATE vs Northwestern	11-14-09 11-16-09 11-19-09 11-22-09 11-24-09 11-27-09	86-65 95-72 82-62 91-72 80-62 58-72	W W W W L	BROGHAMME 5-2-0 2-0-0 0-0-0 0-3-0 1-1-0 0-0-0	SCOTT,CARL 4-1-1 5-4-0 2-0-0 4-6-2 7-11-2 7-8-1	ANDREE,TIM 0-0-0 DNP DNP 0-0-0 2-2-0 DNP	HARANGODY, 19-7-4 27-9-2 29-12-2 32-9-1 29-15-4 21-9-0	COOLEY,JAC 0-2-1 0-1-0 0-0-0 2-3-0 2-4-0 0-1-0	-	
NORTH FLORIDA ST. FRANCIS (PA) LONG BEACH STATE LIBERTY KENNESAW STATE vs Northwestern vs St. Louis	11-14-09 11-16-09 11-19-09 11-22-09 11-24-09 11-24-09 11-27-09 11-28-09	86-65 95-72 82-62 91-72 80-62 58-72 64-52	W W W W L W	BROGHAMME 5-2-0 2-0-0 0-0-0 0-3-0 1-1-0 0-0-0 DNP	SCOTT,CARL 4-1-1 5-4-0 2-0-0 4-6-2 7-11-2 7-8-1 2-2-1	ANDREE,TIM 0-0-0 DNP 0-0-0 2-2-0 DNP DNP	HARANGODY, 19-7-4 27-9-2 29-12-2 32-9-1 29-15-4 21-9-0 18-9-3	COOLEY,JAC 0-2-1 0-1-0 0-0-0 2-3-0 2-4-0 0-1-0 DNP	-	
NORTH FLORIDA ST. FRANCIS (PA) LONG BEACH STATE LIBERTY KENNESAW STATE vs Northwestern vs St. Louis IDAHO STATE	11-14-09 11-16-09 11-19-09 11-22-09 11-24-09 11-27-09 11-28-09 12-1-09	86-65 95-72 82-62 91-72 80-62 58-72 64-52 80-70	W W W W L W W	BROGHAMME 5-2-0 2-0-0 0-0-0 0-3-0 1-1-0 0-0-0 DNP 3-3-1	SCOTT,CARL 4-1-1 5-4-0 2-0-0 4-6-2 7-11-2 7-8-1 2-2-1 8-2-1	ANDREE,TIM 0-0-0 DNP 0-0-0 2-2-0 DNP DNP 0-0-0	HARANGODY, 19-7-4 27-9-2 29-12-2 32-9-1 29-15-4 21-9-0 18-9-3 27-12-1	COOLEY,JAC 0-2-1 0-1-0 2-3-0 2-3-0 2-4-0 0-1-0 DNP 0-0-0		
NORTH FLORIDA ST. FRANCIS (PA) LONG BEACH STATE LIBERTY KENNESAW STATE vs Northwestern vs St. Louis IDAHO STATE UCF	11-14-09 11-16-09 11-19-09 11-22-09 11-24-09 11-27-09 11-28-09 12-1-09 12-6-09	86-65 95-72 82-62 91-72 80-62 58-72 64-52 80-70 90-72	W W W W L W W W	BROGHAMME 5-2-0 2-0-0 0-0-0 0-3-0 1-1-0 0-0-0 DNP 3-3-1 2-1-0	SCOTT,CARL 4-1-1 5-4-0 2-0-0 4-6-2 7-11-2 7-8-1 2-2-1 8-2-1 8-2-1 6-7-1	ANDREE,TIM 0-0-0 DNP 0-0-0 2-2-0 DNP DNP DNP 0-0-0 0-0-0	HARANGODY, 19-7-4 27-9-2 29-12-2 32-9-1 29-15-4 21-9-0 18-9-3 27-12-1 29-7-1	COOLEY,JAC 0-2-1 0-0-0 2-3-0 2-4-0 0-1-0 DNP 0-0-0 0-0-0		
NORTH FLORIDA ST. FRANCIS (PA) LONG BEACH STATE LIBERTY KENNESAW STATE vs Northwestern vs St. Louis IDAHO STATE UCF IUPUI	11-14-09 11-16-09 11-19-09 11-22-09 11-24-09 11-27-09 11-28-09 12-1-09 12-6-09 12-9-09	86-65 95-72 82-62 91-72 80-62 58-72 64-52 80-70 90-72 93-70	W W W U U W W W W	BROGHAMME 5-2-0 2-0-0 0-0-0 0-3-0 1-1-0 0-0-0 DNP 3-3-1 2-1-0 4-0-1	SCOTT,CARL 4-1-1 5-4-0 2-0-0 4-6-2 7-11-2 7-8-1 2-2-1 8-2-1 8-2-1 6-7-1 4-4-1	ANDREE,TIM 0-0-0 DNP 0-0-0 2-2-0 DNP DNP 0-0-0 0-0-0 0-0-0 0-1-0	HARANGODY, 19-7-4 27-9-2 29-12-2 32-9-1 29-15-4 21-9-0 18-9-3 27-12-1 29-7-1 16-11-4	COOLEY,JAC 0-2-1 0-1-0 2-3-0 2-4-0 0-1-0 DNP 0-0-0 0-0-0 0-0-0 2-2-0	- 	
NORTH FLORIDA ST. FRANCIS (PA) LONG BEACH STATE LIBERTY KENNESAW STATE vs Northwestern vs St. Louis IDAHO STATE UCF IUPUI LOYOLA MARYMOUNT UCLA	11-14-09 11-16-09 11-19-09 11-22-09 11-24-09 11-27-09 11-28-09 12-1-09 12-6-09 12-6-09 12-9-09 12-12-09 12-19-09	86-65 95-72 82-62 91-72 80-62 58-72 64-52 80-70 90-72 93-70 85-87 84-73	W W W W L W W W	BROGHAMME 5-2-0 2-0-0 0-0-0 0-3-0 1-1-0 0-0-0 DNP 3-3-1 2-1-0	SCOTT,CARL 4-1-1 5-4-0 2-0-0 4-6-2 7-11-2 7-8-1 2-2-1 8-2-1 6-7-1 4-4-1 4-1-0 0-3-1	ANDREE,TIM 0-0-0 DNP 0-0-0 2-2-0 DNP DNP DNP 0-0-0 0-0-0	HARANGODY, 19-7-4 27-9-2 29-12-2 32-9-1 29-15-4 21-9-0 18-9-3 27-12-1 29-7-1 16-11-4 24-11-2 23-7-1	COOLEY,JAC 0-2-1 0-1-0 0-0-0 2-3-0 2-4-0 0-1-0 DNP 0-0-0 0-0-0 2-2-0 DNP DNP		
NORTH FLORIDA ST. FRANCIS (PA) LONG BEACH STATE LIBERTY KENNESAW STATE vs Northwestern vs St. Louis IDAHO STATE UCF IUPUI LOYOLA MARYMOUNT UCLA BUCKNELL	11-14-09 11-16-09 11-19-09 11-22-09 11-24-09 11-27-09 11-28-09 12-1-09 12-6-09 12-9-09 12-12-09 12-19-09 12-22-09	86-65 95-72 82-62 91-72 80-62 58-72 64-52 80-70 90-72 93-70 85-87 84-73 101-69	W W W W W W W W W W W W	BROGHAMME 5-2-0 2-0-0 0-0-0 0-3-0 1-1-0 0-0-0 DNP 3-3-1 2-1-0 4-0-1 DNP DNP DNP 5-3-0	SCOTT,CARL 4-1-1 5-4-0 2-0-0 4-6-2 7-11-2 7-8-1 2-2-1 8-2-1 6-7-1 4-4-1 4-1-0 0-3-1 5-5-3	ANDREE,TIM 0-0-0 DNP 0-0-0 2-2-0 DNP DNP 0-0-0 0-0-0 0-0-0 0-1-0 DNP DNP DNP 2-0-1	HARANGODY, 19-7-4 27-9-2 29-12-2 32-9-1 29-15-4 21-9-0 18-9-3 27-12-1 29-7-1 16-11-4 24-11-2 23-7-1 20-11-5	COOLEY,JAC 0-2-1 0-1-0 2-3-0 2-4-0 0-1-0 DNP 0-0-0 0-0-0 0-0-0 2-2-0 DNP DNP 5-8-0		
NORTH FLORIDA ST. FRANCIS (PA) LONG BEACH STATE LIBERTY KENNESAW STATE vs Northwestern vs St. Louis IDAHO STATE UCF IUPUI LOYOLA MARYMOUNT UCLA BUCKNELL PROVIDENCE	11-14-09 11-16-09 11-19-09 11-22-09 11-24-09 11-27-09 11-28-09 12-1-09 12-6-09 12-19-09 12-12-09 12-19-09 12-19-09 12-22-09 12-30-09	86-65 95-72 82-62 91-72 80-62 58-72 64-52 80-70 90-72 93-70 85-87 84-73 101-69 93-78	W W W W W W W W W W W W W W	BROGHAMME 5-2-0 2-0-0 0-0-0 0-3-0 1-1-0 0-0-0 DNP 3-3-1 2-1-0 4-0-1 DNP DNP 5-3-0 DNP	SCOTT,CARL 4-1-1 5-4-0 2-0-0 4-6-2 7-11-2 7-8-1 2-2-1 8-2-1 8-2-1 6-7-1 4-4-1 4-1-0 0-3-1 5-5-3 0-0-0	ANDREE,TIM 0-0-0 DNP 0-0-0 2-2-0 DNP DNP 0-0-0 0-0-0 0-0-0 0-1-0 DNP DNP DNP 2-0-1 DNP	HARANGODY, 19-7-4 27-9-2 29-12-2 32:9-1 29-15-4 21-9-0 18-9-3 27-12-1 29-7-1 16-11-4 24-11-2 23-7-1 20-11-5 19-13-1	COOLEY,JAC 0-2-1 0-1-0 2-3-0 2-4-0 0-1-0 DNP 0-0-0 0-0-0 0-0-0 2-2-0 DNP DNP 5-8-0 DNP		
NORTH FLORIDA ST. FRANCIS (PA) LONG BEACH STATE LIBERTY KENNESAW STATE vs Northwestern vs St. Louis IDAHO STATE UCF IUPUI LOYOLA MARYMOUNT UCLA BUCKNELL PROVIDENCE at Connecticut	11-14-09 11-16-09 11-19-09 11-22-09 11-24-09 11-27-09 11-28-09 12-109 12-6-09 12-9-09 12-12-09 12-12-09 12-19-09 12-22-09 12-230-09 1-2-10	86-65 95-72 82-62 91-72 80-62 58-72 64-52 80-70 90-72 93-70 85-87 84-73 101-69 93-78 70-82	W W W W W W W W W W U U	BROGHAMME 5-2-0 2-0-0 0-0-0 0-3-0 1-1-0 0-0-0 DNP 3-3-1 2-1-0 4-0-1 DNP DNP 5-3-0 DNP 0-0-0	SCOTT,CARL 4-1-1 5-4-0 2-0-0 4-6-2 7-11-2 7-8-1 2-2-1 8-2-1 8-2-1 6-7-1 4-4-1 4-1-0 0-3-1 5-5-3 0-0-0 0-1-2	ANDREE,TIM 0-0-0 DNP 0-0-0 2-2-0 DNP 0-0-0 0-0-0 0-0-0 0-1-0 DNP DNP 2-0-1 DNP 2-0-1 DNP	HARANGODY, 19-7-4 27-9-2 29-12-2 32:9-1 29-15-4 21-9-0 18-9-3 27-12-1 29-7-1 16-11-4 24-11-2 23-7-1 20-11-5 19-13-1 31-9-0	COOLEY,JAC 0-2-1 0-1-0 2-3-0 2-4-0 0-1-0 DNP 0-0-0 0-0-0 2-2-0 DNP DNP 5-8-0 DNP 0-0-0		
NORTH FLORIDA ST. FRANCIS (PA) LONG BEACH STATE LIBERTY KENNESAW STATE vs Northwestern vs St. Louis IDAHO STATE UCF IUPUI LOYOLA MARYMOUNT UCLA BUCKNELL PROVIDENCE at Connecticut at USF	11-14-09 11-16-09 11-19-09 11-22-09 11-24-09 11-27-09 11-28-09 12-109 12-6-09 12-9-09 12-12-09 12-19-09 12-22-09 12-22-09 12-30-09 1-2-10 1-5-10	86-65 95-72 82-62 91-72 80-62 58-72 64-52 80-70 90-72 93-70 85-87 84-73 101-69 93-78 70-82 74-73	W W W W W W W W W W W W W W W W W	BROGHAMME 5-2-0 2-0-0 0-0-0 0-3-0 1-1-0 0-0-0 DNP 3-3-1 2-1-0 4-0-1 DNP DNP 5-3-0 DNP 0-0-0 DNP 0-0-0 DNP	SCOTT,CARL 4-1-1 5-4-0 2-0-0 4-6-2 7-11-2 7-8-1 2-2-1 8-2-1 6-7-1 4-4-1 4-4-1 4-1-0 0-3-1 5-5-3 0-0-0 0-1-2 3-5-1	ANDREE,TIM 0-0-0 DNP 0-0-0 2-2-0 DNP DNP 0-0-0 0-0-0 0-1-0 DNP DNP 2-0-1 DNP 2-0-1 DNP DNP 2-0-1 DNP	HARANGODY, 19-7-4 27-9-2 29-12-2 32:9-1 29-15-4 21-9-0 18-9-3 27-12-1 29-7-1 16-11-4 24-11-2 23-7-1 20-11-5 19-13-1 31-9-0 36-6-1	COOLEY,JAC 0-2-1 0-0-0 2-3-0 2-4-0 0-1-0 DNP 0-0-0 0-0-0 2-2-0 DNP DNP DNP 5-8-0 DNP 0-0-0 DNP 0-0-0 DNP		
NORTH FLORIDA ST. FRANCIS (PA) LONG BEACH STATE LIBERTY KENNESAW STATE vs Northwestern vs St. Louis IDAHO STATE UCF IUPUI LOYOLA MARYMOUNT UCLA BUCKNELL PROVIDENCE at Connecticut at USF WEST VIRGINIA	11-14-09 11-16-09 11-19-09 11-22-09 11-24-09 11-27-09 11-28-09 12-1-09 12-1-09 12-6-09 12-19-09 12-12-09 12-12-09 12-22-09 12-22-09 12-30-09 1-2-10 1-5-10 1-9-10	86-65 95-72 82-62 91-72 80-62 58-72 64-52 80-70 90-72 93-70 85-87 84-73 101-69 93-78 70-82 74-73 70-68	W W W W W W W W W W U U	BROGHAMME 5-2-0 2-0-0 0-0-0 0-3-0 1-1-0 0-0-0 DNP 3-3-1 2-1-0 4-0-1 DNP DNP 5-3-0 DNP 0-0-0 DNP 0-0-0 DNP	SCOTT,CARL 4-1-1 5-4-0 2-0-0 4-6-2 7-11-2 7-8-1 2-2-1 8-2-1 6-7-1 4-4-1 4-4-1 4-1-0 0-3-1 5-5-3 0-00 0-1-2 3-5-1 DNP	ANDREE,TIM 0-0-0 DNP 0-0-0 2-2-0 DNP DNP 0-0-0 0-0-0 0-0-0 0-1-0 DNP DNP DNP 2-0-1 DNP DNP DNP DNP DNP DNP	HARANGODY, 19-7-4 27-9-2 29-12-2 32:9-1 29-15-4 21-9-0 18-9-3 27-12-1 29-7-1 10-11-4 24-11-2 23-7-1 20-11-5 19-13-1 31-9-0 36-6-1 24-5-0	COOLEY,JAC 0-2-1 0-1-0 2-3-0 2-4-0 0-1-0 DNP 0-0-0 0-0-0 2-2-0 DNP DNP 5-8-0 DNP 0-0-0 DNP DNP 0-0-0 DNP DNP 0-0-0 DNP DNP 0-0-0 DNP DNP 0-0-0 DNP DNP 0-0-0 DNP DNP 0-0-0 DNP DNP 0-0-0 DNP DNP 0-0-0 DNP DNP 0-0-0 DNP DNP DNP 0-0-0 DNP DNP 0-0-0 DNP DNP 0-0-0 DNP DNP 0-0-0 DNP DNP 0-0-0 DNP DNP 0-0-0 DNP DNP 0-0-0 DNP DNP DNP		
NORTH FLORIDA ST. FRANCIS (PA) LONG BEACH STATE LIBERTY KENNESAW STATE vs Northwestern vs St. Louis IDAHO STATE UCF IUPUI LOYOLA MARYMOUNT UCLA BUCKNELL PROVIDENCE at Connecticut at USF	11-14-09 11-16-09 11-19-09 11-22-09 11-24-09 11-27-09 11-28-09 12-109 12-6-09 12-9-09 12-12-09 12-19-09 12-22-09 12-22-09 12-30-09 1-2-10 1-5-10	86-65 95-72 82-62 91-72 80-62 58-72 64-52 80-70 90-72 93-70 85-87 84-73 101-69 93-78 70-82 74-73	W W W W W W W W W W W W W W W W W W W	BROGHAMME 5-2-0 2-0-0 0-0-0 0-3-0 1-1-0 0-0-0 DNP 3-3-1 2-1-0 4-0-1 DNP DNP 5-3-0 DNP 0-0-0 DNP DNP DNP DNP DNP DNP DNP DNP	SCOTT,CARL 4-1-1 5-4-0 2-0-0 4-6-2 7-11-2 7-8-1 2-2-1 8-2-1 6-7-1 4-4-1 4-4-1 4-1-0 0-3-1 5-5-3 0-0-0 0-1-2 3-5-1	ANDREE,TIM 0-0-0 DNP 0-0-0 2-2-0 DNP DNP 0-0-0 0-0-0 0-1-0 DNP DNP 2-0-1 DNP 2-0-1 DNP DNP 2-0-1 DNP	HARANGODY, 19-7-4 27-9-2 29-12-2 32:9-1 29-15-4 21-9-0 18-9-3 27-12-1 29-7-1 16-11-4 24-11-2 23-7-1 20-11-5 19-13-1 31-9-0 36-6-1	COOLEY,JAC 0-2-1 0-1-0 2-3-0 2-4-0 0-1-0 DNP 0-0-0 0-0-0 2-2-0 DNP DNP 5-8-0 DNP 5-8-0 DNP 0-0-0 DNP 0-0-0 DNP 0-0-0 DNP		
NORTH FLORIDA ST. FRANCIS (PA) LONG BEACH STATE LIBERTY KENNESAW STATE vs Northwestern vs St. Louis IDAHO STATE UCF IUPUI LOYOLA MARYMOUNT UCLA BUCKNELL PROVIDENCE at Connecticut at USF WEST VIRGINIA at Cincinnati SYRACUSE DEPAUL	11-14-09 11-16-09 11-19-09 11-22-09 11-24-09 11-27-09 11-28-09 12-1-09 12-6-09 12-9-09 12-12-09 12-19-09 12-22-09 12-209 12-30-09 1-2-10 1-5-10 1-5-10 1-16-10 1-18-10 1-23-10	86-65 95-72 82-62 91-72 80-62 58-72 64-52 80-70 90-72 93-70 85-87 84-73 101-69 93-78 70-82 74-73 70-68 58-60 71-84 87-77	W W W W W W W W W W W U U W W U U U U U	BROGHAMME 5-2-0 2-0-0 0-0-0 0-3-0 1-1-0 0-0-0 DNP 3-3-1 2-1-0 4-0-1 DNP DNP 5-3-0 DNP 0-0-0 DNP 0-0-0 DNP DNP DNP DNP DNP DNP DNP DNP	SCOTT,CARL 4-1-1 5-4-0 2-0-0 4-6-2 7-11-2 7-8-1 2-2-1 8-2-1 6-7-1 4-4-1 4-4-1 4-1-0 0-3-1 5-5-3 0-0-0 0-1-2 3-5-1 DNP 5-3-0 2-9-2 0-1-0	ANDREE,TIM 0-0-0 DNP DNP 0-0-0 2-2-0 DNP DNP 0-0-0 0-0-0 0-1-0 DNP DNP DNP 2-0-1 DNP DNP DNP DNP DNP DNP DNP DNP	HARANGODY, 19-7-4 27-9-2 29-12-2 32-9-1 29-15-4 21-9-0 18-9-3 27-12-1 29-7-1 16-11-4 24-11-2 23-7-1 20-11-5 19-13-1 31-9-0 36-6-1 24-5-0 14-11-1 31-14-0 24-11-2	COOLEY,JAC 0-2-1 0-0-0 2-3-0 2-4-0 0-1-0 DNP 0-0-0 0-0-0 2-2-0 DNP DNP 5-8-0 DNP 5-8-0 DNP 0-0-0 DNP 0-0-0 DNP 0-0-0 DNP 0-0-0 DNP 0-0-0 DNP		
NORTH FLORIDA ST. FRANCIS (PA) LONG BEACH STATE LIBERTY KENNESAW STATE vs Northwestern vs St. Louis IDAHO STATE UCF IUPUI LOYOLA MARYMOUNT UCLA BUCKNELL PROVIDENCE at Connecticut at USF WEST VIRGINIA at Cincinnati SYRACUSE DEPAUL at Villanova	11-14-09 11-16-09 11-19-09 11-22-09 11-24-09 11-27-09 11-28-09 12-1-09 12-6-09 12-9-09 12-12-09 12-12-09 12-19-09 12-22-09 12-209 12-209 12-30-09 1-2-10 1-5-10 1-9-10 1-16-10 1-18-10 1-23-10 1-27-10	86-65 95-72 82-62 91-72 80-62 58-72 64-52 80-70 90-72 93-70 85-87 84-73 101-69 93-78 70-82 74-73 70-82 74-73 70-68 58-60 58-60 58-60 51-84 87-77 72-90	W W W W W W W W W W U U U U U U U	BROGHAMME 5-2-0 2-0-0 0-0-0 0-3-0 1-1-0 0-0-0 DNP 3-3-1 2-1-0 4-0-1 DNP DNP 5-3-0 DNP 0-0-0 DNP 0-0-0 DNP DNP DNP DNP DNP DNP DNP DNP	SCOTT,CARL 4-1-1 5-4-0 2-0-0 4-6-2 7-11-2 7-8-1 2-2-1 8-2-1 6-7-1 4-4-1 4-1-0 0-3-1 5-5-3 0-0-0 0-1-2 3-5-1 DNP 5-3-0 2-9-2 0-1-0 0-2-1	ANDREE,TIM 0-0-0 DNP DNP 0-0-0 2-2-0 DNP DNP 0-0-0 0-0-0 0-0-0 0-1-0 DNP DNP DNP DNP DNP DNP DNP DNP	HARANGODY, 19-7-4 27-9-2 29-12-2 32-9-1 29-15-4 21-9-0 18-9-3 27-12-1 29-7-1 16-11-4 24-11-2 23-7-1 20-11-5 19-13-1 31-9-0 36-6-1 24-5-0 14-11-1 31-14-0 24-11-2 21-9-1	COOLEY,JAC 0-2-1 0-1-0 2-3-0 2-4-0 0-1-0 DNP 0-0-0 0-0-0 0-0-0 0-0-0 0-0-0 DNP DNP 5-8-0 DNP 0-0-0 DNP 0-0-0 DNP 0-0-0 DNP 0-0-0 DNP 0-0-0 DNP 0-0-0 DNP 0-0-0 DNP 0-0-0 DNP 0-0-0		
NORTH FLORIDA ST. FRANCIS (PA) LONG BEACH STATE LIBERTY KENNESAW STATE vs Northwestern vs St. Louis IDAHO STATE UCF IUPUI LOYOLA MARYMOUNT UCLA BUCKNELL PROVIDENCE at Connecticut at USF WEST VIRGINIA at Cincinnati SYRACUSE DEPAUL at Villanova at Rutgers	11-14-09 11-16-09 11-19-09 11-22-09 11-24-09 11-27-09 11-28-09 12-1-09 12-109 12-12-09 12-12-09 12-19-09 12-22-09 12-209 12-209 12-30-09 1-2-10 1-5-10 1-9-10 1-16-10 1-18-10 1-23-10 1-27-10 1-30-10	86-65 95-72 82-62 91-72 80-62 58-72 64-52 80-70 90-72 93-70 85-87 84-73 101-69 93-78 70-82 74-73 70-68 58-60 71-68 58-60 71-68 58-60 71-72 93-74	W W W W W W W W W W U U U U U L L	BROGHAMME 5-2-0 2-0-0 0-0-0 0-3-0 1-1-0 0-0-0 DNP 3-3-1 2-1-0 4-0-1 DNP DNP 5-3-0 DNP 0-0-0 DNP 0-0-0 DNP DNP DNP DNP DNP DNP DNP DNP	SCOTT,CARL 4-1-1 5-4-0 2-0-0 4-6-2 7-11-2 7-8-1 2-2-1 8-2-1 6-7-1 4-4-1 4-1-0 0-3-1 5-5-3 0-0-0 0-1-2 3-5-1 DNP 5-3-0 2-9-2 0-1-0 0-2-1 0-0-0	ANDREE,TIM 0-0-0 DNP 0-0-0 2-2-0 DNP DNP 0-0-0 0-0-0 0-0-0 0-1-0 DNP DNP DNP DNP DNP DNP DNP DNP	HARANGODY, 19-7-4 27-9-2 29-12-2 32-9-1 29-15-4 21-9-0 18-9-3 27-12-1 29-7-1 16-11-4 24-11-2 23-7-1 20-11-5 19-13-1 31-9-0 36-6-1 24-5-0 14-11-1 31-14-0 24-11-2 21-9-1 19-7-2	COOLEY,JAC 0-2-1 0-1-0 2-3-0 2-4-0 0-1-0 DNP 0-0-0 0-0-0 0-0-0 0-0-0 DNP DNP 5-8-0 DNP 0-0-0 DNP DNP DNP DNP DNP DNP DNP DNP		
NORTH FLORIDA ST. FRANCIS (PA) LONG BEACH STATE LIBERTY KENNESAW STATE vs Northwestern vs St. Louis IDAHO STATE UCF IUPUI LOYOLA MARYMOUNT UCLA BUCKNELL PROVIDENCE at Connecticut at USF WEST VIRGINIA at Cincinnati SYRACUSE DEPAUL at Villanova at Rutgers CINCINNATI	11-14-09 11-16-09 11-19-09 11-22-09 11-24-09 11-27-09 11-28-09 12-1-09 12-109 12-109 12-12-09 12-12-09 12-12-09 12-22-09 12-209 12-30-09 12-209 12-30-09 1-2-10 1-5-10 1-9-10 1-16-10 1-18-10 1-23-10 1-27-10 1-30-10 2-4-10	86-65 95-72 82-62 91-72 80-62 58-72 64-52 80-70 90-72 93-70 85-87 84-73 101-69 93-78 70-82 74-73 70-68 58-60 71-84 87-77 72-90 73-74 83-65	W W W W W W W W W W W W U L L L W	BROGHAMME 5-2-0 2-0-0 0-0-0 0-3-0 1-1-0 DNP 3-3-1 2-1-0 4-0-1 DNP DNP 5-3-0 DNP 0-0-0 DNP 0-0-0 DNP DNP DNP DNP DNP DNP DNP DNP	SCOTT,CARL 4-1-1 5-4-0 2-0-0 4-6-2 7-11-2 7-8-1 2-2-1 8-2-1 8-2-1 6-7-1 4-4-1 4-1-0 0-3-1 5-5-3 0-0-0 0-1-2 3-5-1 DNP 5-3-0 2-9-2 0-1-0 0-2-1 0-0-0 2-2-0	ANDREE,TIM 0-0-0 DNP 0-0-0 2-2-0 DNP 0-0-0 0-0-0 0-0-0 0-0-0 0-1-0 DNP DNP 2-0-1 DNP DNP DNP DNP DNP DNP DNP DNP	HARANGODY, 19-7-4 27-9-2 29-12-2 32-9-1 29-15-4 21-9-0 18-9-3 27-12-1 29-7-1 16-11-4 24-11-2 23-7-1 20-11-5 19-13-1 31-9-0 36-6-1 24-5-0 14-11-1 31-14-0 24-11-2 21-9-1 19-7-2 37-14-2	COOLEY,JAC 0-2-1 0-1-0 2-3-0 2-4-0 0-1-0 DNP 0-0-0 0-0-0 2-2-0 DNP DNP DNP 5-8-0 DNP 0-0-0 DNP DNP DNP DNP DNP DNP DNP DNP		
NORTH FLORIDA ST. FRANCIS (PA) LONG BEACH STATE LIBERTY KENNESAW STATE vs Northwestern vs St. Louis IDAHO STATE UCF IUPUI LOYOLA MARYMOUNT UCLA BUCKNELL PROVIDENCE at Connecticut at USF WEST VIRGINIA at Cincinnati SYRACUSE DEPAUL at Villanova at Rutgers	11-14-09 11-16-09 11-19-09 11-22-09 11-24-09 11-27-09 11-28-09 12-1-09 12-6-09 12-12-09 12-12-09 12-12-09 12-12-09 12-22-09 12-30-09 12-30-09 1-2-10 1-5-10 1-9-10 1-16-10 1-23-10 1-27-10 2-4-10 2-7-10 2-11-10	86-65 95-72 82-62 91-72 80-62 58-72 64-52 80-70 90-72 93-70 85-87 84-73 101-69 93-78 70-82 74-73 70-68 58-60 71-68 58-60 71-68 58-60 71-72 93-74	W W W W W W W W W W U U U U U L L	BROGHAMME 5-2-0 2-0-0 0-0-0 0-3-0 1-1-0 0-0-0 DNP 3-3-1 2-1-0 4-0-1 DNP DNP 5-3-0 DNP 0-0-0 DNP 0-0-0 DNP DNP DNP DNP DNP DNP DNP DNP	SCOTT,CARL 4-1-1 5-4-0 2-0-0 4-6-2 7-11-2 7-8-1 2-2-1 8-2-1 8-2-1 8-2-1 6-7-1 4-4-1 4-4-1 4-4-1 0-3-1 5-5-3 0-0-0 0-1-2 3-5-1 DNP 5-3-0 2-9-2 0-1-0 0-2-1 0-0-0 2-2-0 0-1-0 5-4-1	ANDREE,TIM 0-0-0 DNP 0-0-0 2-2-0 DNP DNP 0-0-0 0-0-0 0-0-0 0-1-0 DNP DNP DNP DNP DNP DNP DNP DNP	HARANGODY, 19-7-4 27-9-2 29-12-2 32-9-1 29-15-4 21-9-0 18-9-3 27-12-1 29-7-1 16-11-4 24-11-2 23-7-1 20-11-5 19-13-1 31-9-0 36-6-1 24-5-0 14-11-1 31-14-0 24-11-2 21-9-1 19-7-2 37-14-2 19-15-2 13-6-2	COOLEY,JAC 0-2-1 0-1-0 2-3-0 2-4-0 0-1-0 DNP 0-0-0 0-0-0 0-0-0 0-0-0 DNP DNP 5-8-0 DNP 0-0-0 DNP DNP DNP DNP DNP DNP DNP DNP		
NORTH FLORIDA ST. FRANCIS (PA) LONG BEACH STATE LIBERTY KENNESAW STATE vs Northwestern vs St. Louis IDAHO STATE UCF IUPUI LOYOLA MARYMOUNT UCLA BUCKNELL PROVIDENCE at Connecticut at USF WEST VIRGINIA at Cincinnati SYRACUSE DEPAUL at Villanova at Rutgers CINCINNATI USF at Seton Hall ST. JOHN'S	11-14-09 11-16-09 11-19-09 11-22-09 11-24-09 11-27-09 11-28-09 12-109 12-6-09 12-12-09 12-12-09 12-12-09 12-12-09 12-12-09 12-22-09 12-30-09 12-209 12-30-09 12-209 12-30-09 12-210 1-5-10 1-9-10 1-16-10 1-18-10 1-23-10 1-27-10 2-7-10 2-11-10 2-14-10	86-65 95-72 82-62 91-72 80-62 58-72 64-52 80-70 90-72 93-70 85-87 84-73 101-69 93-78 70-68 58-60 71-84 87-77 72-90 73-74 83-65 65-62 87-90 68-69	W W W U U W W W U U W W U U U U U U U U	BROGHAMME 5-2-0 2-0-0 0-0-0 0-3-0 1-1-0 0-0-0 DNP 3-3-1 2-1-0 4-0-1 DNP DNP DNP 5-3-0 DNP DNP DNP DNP DNP DNP DNP DNP	SCOTT,CARL 4-1-1 5-4-0 2-0-0 4-6-2 7-11-2 7-8-1 2-2-1 8-2-1 6-7-1 4-4-1 4-4-1 4-4-1 0-3-1 5-5-3 0-0-0 0-1-2 3-5-1 DNP 5-3-0 2-9-2 0-1-0 0-2-1 0-0-0 2-2-0 0-1-0 5-4-1 5-6-3	ANDREE,TIM 0-0-0 DNP DNP 0-0-0 2-2-0 DNP DNP 0-0-0 0-0-0 0-1-0 DNP DNP 2-0-1 DNP DNP DNP DNP DNP DNP DNP DNP	HARANGODY, 19-7-4 27-9-2 29-12-2 32-9-1 29-15-4 21-9-0 18-9-3 27-12-1 29-7-1 16-11-4 24-11-2 23-7-1 20-11-5 19-13-1 31-9-0 36-6-1 24-5-0 14-11-1 31-14-0 24-11-2 21-9-1 19-7-2 37-14-2 19-15-2 13-6-2 DNP	COOLEY,JAC 0-2-1 0-1-0 2-3-0 2-4-0 0-1-0 DNP 0-0-0 0-0-0 2-2-0 DNP DNP 5-8-0 DNP 5-8-0 DNP 0-0-0 DNP 0-0-0 DNP DNP DNP DNP DNP 0-0-0 DNP DNP 0-0-0 DNP DNP 0-0-0 DNP DNP 0-0-0 DNP 0-0-0 DNP 0-0-0 DNP DNP DNP DNP DNP DNP DNP DNP		
NORTH FLORIDA ST. FRANCIS (PA) LONG BEACH STATE LIBERTY KENNESAW STATE vs Northwestern vs St. Louis IDAHO STATE UCF IUPUI LOYOLA MARYMOUNT UCLA BUCKNELL PROVIDENCE at Connecticut at USF WEST VIRGINIA at Cincinnati SYRACUSE DEPAUL at Villanova at Rutgers CINCINNATI USF at Seton Hall ST. JOHN'S at LOUISVILLE	11-14-09 11-16-09 11-19-09 11-22-09 11-24-09 11-27-09 11-28-09 12-1-09 12-6-09 12-9-09 12-12-09 12-12-09 12-12-09 12-22-09 12-30-09 12-200 1-2-10 1-9-10 1-2-10 2-4-10 2-4-10 2-11-10 2-11-10 2-11-10 2-11-10 2-11-10 2-11-10 2-11-10	86-65 95-72 82-62 91-72 80-62 58-72 64-52 80-70 90-72 93-70 85-87 84-73 101-69 93-78 70-68 58-60 71-84 87-77 72-90 73-74 83-65 65-65 87-90 87-90 89-91	W W W W W W W W W W W U U U U U U U U U	BROGHAMME 5-2-0 2-0-0 0-0-0 0-3-0 1-1-0 0-0-0 DNP 3-3-1 2-1-0 4-0-1 DNP DNP DNP 5-3-0 DNP 0-0-0 DNP DNP DNP DNP DNP DNP DNP DNP	SCOTT,CARL 4-1-1 5-4-0 2-0-0 4-6-2 7-11-2 7-8-1 2-2-1 8-2-1 6-7-1 4-4-1 4-4-1 4-4-1 0-3-1 5-5-3 0-0-0 0-1-2 3-5-1 DNP 5-3-0 2-9-2 0-1-0 0-2-1 0-0-0 2-2-0 0-1-0 5-4-1 5-6-3 9-6-1	ANDREE,TIM 0-0-0 DNP DNP 0-0-0 2-2-0 DNP DNP 0-0-0 0-0-0 0-1-0 DNP DNP 2-0-1 DNP DNP DNP DNP DNP DNP DNP DNP	HARANGODY, 19-7-4 27-9-2 29-12-2 32-9-1 29-15-4 21-9-0 18-9-3 27-12-1 29-7-1 16-11-4 24-7-1 20-11-5 19-13-1 31-9-0 36-6-1 24-5-0 14-11-1 31-14-0 24-11-2 21-9-1 19-7-2 37-14-2 19-75-2 13-6-2 DNP DNP	COOLEY,JAC 0-2-1 0-1-0 2-3-0 2-4-0 0-1-0 DNP 0-0-0 2-2-0 DNP DNP 5-8-0 DNP 0-0-0 DNP 0-0-0 DNP 0-0-0 DNP DNP DNP DNP 0-0-0 DNP DNP 0-0-0 DNP DNP DNP DNP DNP DNP DNP DNP		
NORTH FLORIDA ST. FRANCIS (PA) LONG BEACH STATE LIBERTY KENNESAW STATE vs Northwestern vs St. Louis IDAHO STATE UCF IUPUI LOYOLA MARYMOUNT UCLA BUCKNELL PROVIDENCE at Connecticut at USF WEST VIRGINIA at Cincinnati SYRACUSE DEPAUL at Villanova at Rutgers CINCINNATI USF at Seton Hall ST. JOHN'S	11-14-09 11-16-09 11-19-09 11-22-09 11-24-09 11-27-09 11-28-09 12-109 12-6-09 12-12-09 12-12-09 12-12-09 12-12-09 12-12-09 12-22-09 12-30-09 12-209 12-30-09 12-209 12-30-09 12-210 1-5-10 1-9-10 1-16-10 1-18-10 1-23-10 1-27-10 2-7-10 2-11-10 2-14-10	86-65 95-72 82-62 91-72 80-62 58-72 64-52 80-70 90-72 93-70 85-87 84-73 101-69 93-78 70-68 58-60 71-84 87-77 72-90 73-74 83-65 65-62 87-90 68-69	W W W U U W W W U U W W U U U U U U U U	BROGHAMME 5-2-0 2-0-0 0-0-0 0-3-0 1-1-0 0-0-0 DNP 3-3-1 2-1-0 4-0-1 DNP DNP DNP 5-3-0 DNP DNP DNP DNP DNP DNP DNP DNP	SCOTT,CARL 4-1-1 5-4-0 2-0-0 4-6-2 7-11-2 7-8-1 2-2-1 8-2-1 6-7-1 4-4-1 4-4-1 4-4-1 0-3-1 5-5-3 0-0-0 0-1-2 3-5-1 DNP 5-3-0 2-9-2 0-1-0 0-2-1 0-0-0 2-2-0 0-1-0 5-4-1 5-6-3	ANDREE,TIM 0-0-0 DNP DNP 0-0-0 2-2-0 DNP DNP 0-0-0 0-0-0 0-1-0 DNP DNP 2-0-1 DNP DNP DNP DNP DNP DNP DNP DNP	HARANGODY, 19-7-4 27-9-2 29-12-2 32-9-1 29-15-4 21-9-0 18-9-3 27-12-1 29-7-1 16-11-4 24-11-2 23-7-1 20-11-5 19-13-1 31-9-0 36-6-1 24-5-0 14-11-1 31-14-0 24-11-2 21-9-1 19-7-2 37-14-2 19-15-2 13-6-2 DNP	COOLEY,JAC 0-2-1 0-1-0 2-3-0 2-4-0 0-1-0 DNP 0-0-0 0-0-0 2-2-0 DNP DNP 5-8-0 DNP 5-8-0 DNP 0-0-0 DNP 0-0-0 DNP DNP DNP DNP DNP 0-0-0 DNP DNP 0-0-0 DNP DNP 0-0-0 DNP DNP 0-0-0 DNP 0-0-0 DNP 0-0-0 DNP DNP DNP DNP DNP DNP DNP DNP		

2009-10 Notre Dame Men's Basketball Notre Dame Team High/Low Analysis (as of Feb 27, 2010) All games

Notre Dame - TEAM GAME HIGHS

POINTS	101		BUCKNELL (12-22-09)
	95		ST. FRANCIS (PA) (11-16-09)
	93		PROVIDENCE (12-30-09)
	93		IUPUI (12-9-09)
	91		LIBERTY (11-22-09)
FIELD GOALS MADE	37		BUCKNELL (12-22-09)
	34		IUPUI (12-9-09)
	34		ST. FRANCIS (PA) (11-16-09)
FIELD GOAL ATTEMPTS	70		at Connecticut (1-2-10)
	68		at Rutgers (1-30-10)
FIELD GOAL PERCENTAGE	.607	(37-61)	BUCKNELL (12-22-09)
	.579	(33-57)	LONG BEACH STATE (11-19-09)
3 PT FIELD GOALS MADE	14	(00 01)	NORTH FLORIDA (11-14-09)
	12		ST. FRANCIS (PA) (11-16-09)
3 PT FG ATTEMPTS	31		vs Northwestern (11-27-09)
	30		SYRACUSE (1-18-10)
3 PT FG PERCENTAGE	.560	(14-25)	NORTH FLORIDA (11-14-09)
	.556	(10-18)	PITTSBURGH (2-24-10)
FREE THROWS MADE	28	()	DEPAUL (1-23-10)
	23		at LOUISVILLE (2-17-10)
	23		at Seton Hall (2-11-10)
	23		LIBERTY (11-22-09)
FREE THROW ATTEMPTS	37		DEPAUL (1-23-10)
	33		PROVIDENCE (12-30-09)
	33		KENNESAW STATE (11-24-09)
	33		LIBERTY (11-22-09)
FREE THROW PERCENTAGE	.900	(9-10)	at Rutgers (1-30-10)
	.889	(16-18)	BUCKNELL (12-22-09)
REBOUNDS	53		KENNESAW STATE (11-24-09)
	48		PROVIDENCE (12-30-09)
ASSISTS	28		BUCKNELL (12-22-09)
	25		CINCINNATI (2-4-10)
STEALS	14		LIBERTY (11-22-09)
	10		at Georgetown (2-27-10)
	10		at LOUISVILLE (2-17-10)
BLOCKED SHOTS	10		IUPUI (12-9-09)
	9		BUCKNELL (12-22-09)
TURNOVERS	17		BUCKNELL (12-22-09)
	16		LONG BEACH STATE (11-19-09)
FOULS	28		at LOUISVILLE (2-17-10)
	23		SYRACUSE (1-18-10)

2009-10 Notre Dame Men's Basketball Notre Dame High/Low Analysis (as of Feb 27, 2010) All games

Opponent - GAME HIGHS

POINTS	91		at LOUISVILLE (2-17-10)
	90		at Seton Hall (2-11-10)
	90		at Villanova (1-27-10)
	87		LOYOLA MARYMOUNT (12-12-09)
	84		SYRACUSE (1-18-10)
FIELD GOALS MADE	33		at Seton Hall (2-11-10)
	33		LOYOLA MARYMOUNT (12-12-09)
FIELD GOAL ATTEMPTS	76		PROVIDENCE (12-30-09)
	73		BUCKNELL (12-22-09)
FIELD GOAL PERCENTAGE	.550	(33-60)	at Seton Hall (2-11-10)
	.529	(27-51)	at USF (1-5-10)
3 PT FIELD GOALS MADE	13	()	ST. FRANCIS (PA) (11-16-09)
	12		at Seton Hall (2-11-10)
	12		WEST VIRGINIA (1-9-10)
3 PT FG ATTEMPTS	37		WEST VIRGINIA (1-9-10)
	28		CINCINNATI (2-4-10)
	28		KENNESAW STATE (11-24-09)
3 PT FG PERCENTAGE	.684	(13-19)	ST. FRANCIS (PA) (11-16-09)
	.632	(12-19)	at Seton Hall (2-11-10)
FREE THROWS MADE	35	(-/	at LOUISVILLE (2-17-10)
	24		SYRACUSE (1-18-10)
FREE THROW ATTEMPTS	40		at LOUISVILLE (2-17-10)
	31		SYRACUSE (1-18-10)
FREE THROW PERCENTAGE	.882	(15-17)	IUPUI (12-9-09)
	.875	(35-40)	at LOUISVILLE (2-17-10)
	.875	(14-16)	vs Northwestern (11-27-09)
REBOUNDS	50	\ /	at Cincinnati (1-16-10)
	46		at Rutgers (1-30-10)
ASSISTS	23		at Seton Hall (2-11-10)
	22		at Connecticut (1-2-10)
STEALS	11		UCLA (12-19-09)
	10		BUCKNELL (12-22-09)
BLOCKED SHOTS	11		at Connecticut (1-2-10)
	8		at Rutgers (1-30-10)
	8		at USF (1-5-10)
TURNOVERS	19		LIBERTY (11-22-09)
	17		LONG BEACH STATE (11-19-09)
FOULS	26		at LOUISVILLE (2-17-10)
	25		DEPAUL (1-23-10)

2009-10 Notre Dame Men's Basketball Notre Dame High/Low Analysis (as of Feb 27, 2010) All games

Notre Dame - GAME LOWS

DOINTS	50		(44.07.00)
POINTS	58		vs Northwestern (11-27-09)
	58		at Cincinnati (1-16-10)
	64		vs St. Louis (11-28-09)
	65		USF (2-7-10)
	68		ST. JOHN'S (2-14-10)
FIELD GOALS MADE	68 20		PITTSBURGH (2-24-10)
FIELD GOALS MADE	20		vs Northwestern (11-27-09) ST. JOHN'S (2-14-10)
FIELD GOAL ATTEMPTS	43		WEST VIRGINIA (1-9-10)
TIELD GOAL ATTEMPTS	43		ST. JOHN'S (2-14-10)
FIELD GOAL PERCENTAGE	.317	(20-63)	vs Northwestern (11-27-09)
HELD GOALT ERGENTAGE	.388	(26-67)	SYRACUSE (1-18-10)
3 PT FIELD GOALS MADE		(20 07)	vs St. Louis (11-28-09)
	5		UCF (12-6-09)
	5		at Cincinnati (1-16-10)
3 PT FG ATTEMPTS	9		vs St. Louis (11-28-09)
	13		WEST VIRGINIA (1-9-10)
3 PT FG PERCENTAGE	.226	(7-31)	vs Northwestern (11-27-09)
	.267	(8-30)	SYRACUSE (1-18-10)
FREE THROWS MADE	6	(0 00)	at Connecticut (1-2-10)
	9		at Cincinnati (1-16-10)
	9		at Rutgers (1-30-10)
FREE THROW ATTEMPTS	8		at Connecticut (1-2-10)
	10		at Rutgers (1-30-10)
FREE THROW PERCENTAGE	.474	(9-19)	at Cincinnati (1-16-10)
	.606	(20-33)	KENNESAW STATE (11-24-09)
	.606	(20-33)	PROVIDENCE (12-30-09)
REBOUNDS	28	()	ST. JOHN'S (2-14-10)
	29		NORTH FLORIDA (11-14-09)
	29		at Georgetown (2-27-10)
ASSISTS	10		at Cincinnati (1-16-10)
	12		USF (2-7-10)
STEALS	2		KENNESAW STATE (11-24-09)
	2		WEST VIRGINIA (1-9-10)
	2		DEPAUL (1-23-10)
	2		USF (2-7-10)
BLOCKED SHOTS	0		UCLA (12-19-09)
	1		LONG BEACH STATE (11-19-09)
	1		LIBERTY (11-22-09)
	1		IDAHO STATE (12-1-09)
	1		LOYOLA MARYMOUNT (12-12-09)
	1		at Connecticut (1-2-10)
	1		SYRACUSE (1-18-10)
	1		at Rutgers (1-30-10)
	1		CINCINNATI (2-4-10)
	1		at Seton Hall (2-11-10)
TURNOVERS	2		DEPAUL (1-23-10)
	5		at Cincinnati (1-16-10)
FOULS	8		NORTH FLORIDA (11-14-09)
	9		PITTSBURGH (2-24-10)

2009-10 Notre Dame Men's Basketball Notre Dame High/Low Analysis (as of Feb 27, 2010) All games

Opponent - GAME LOWS

POINTS	52		vs St. Louis (11-28-09)
FOINTS	53		PITTSBURGH (2-24-10)
	60		at Cincinnati (1-16-10)
	62		LONG BEACH STATE (11-19-09)
	62		KENNESAW STATE (11-24-09)
	62		USF (2-7-10)
FIELD GOALS MADE	21		vs St. Louis (11-28-09)
FIELD GOALS MADE	21		at Cincinnati (1-16-10)
	21		CINCINNATI (2-4-10)
FIELD GOAL ATTEMPTS	45		at Georgetown (2-27-10)
FIELD GOAL ATTEMPTS	45 50		
FIELD GOAL PERCENTAGE		(01 65)	ST. JOHN'S (2-14-10)
FIELD GOAL PERCENTAGE	.323	(21-65)	at Cincinnati (1-16-10)
	.339	(21-62)	vs St. Louis (11-28-09)
3 PT FIELD GOALS MADE	3		vs St. Louis (11-28-09)
	3		at Connecticut (1-2-10)
3 PT FG ATTEMPTS	12		at Connecticut (1-2-10)
	13		IDAHO STATE (12-1-09)
	13		UCF (12-6-09)
	13		at USF (1-5-10)
3 PT FG PERCENTAGE	.176	(3-17)	vs St. Louis (11-28-09)
	.222	(4-18)	PITTSBURGH (2-24-10)
FREE THROWS MADE	2		WEST VIRGINIA (1-9-10)
	3		PITTSBURGH (2-24-10)
FREE THROW ATTEMPTS	4		WEST VIRGINIA (1-9-10)
	5		NORTH FLORIDA (11-14-09)
FREE THROW PERCENTAGE	.429	(3-7)	PITTSBURGH (2-24-10)
	.500	(2-4)	WEST VIRGINIA (1-9-10)
	.500	(10-20)	USF (2-7-10)
REBOUNDS	20	,	at Georgetown (2-27-10)
	21		ST. FRĂNCIS (PA) (11-16-09)
ASSISTS	7		at Cincinnati (1-16-10)
	8		vs St. Louis (11-28-09)
STEALS	1		LOYOLA MARYMOUNT (12-12-09)
	2		at Cincinnati (1-16-10)
	2		DEPAUL (1-23-10)
BLOCKED SHOTS	0		LONG BEACH STATE (11-19-09)
BECCILED CHOTO	0		at Cincinnati (1-16-10)
TURNOVERS	4		PITTSBURGH (2-24-10)
TORNOVERS	5		vs Northwestern (11-27-09)
	5		WEST VIRGINIA (1-9-10)
	5		DEPAUL (1-23-10)
	5		USF (2-7-10)
FOURS			
FOULS	11		at Rutgers (1-30-10)
	13		IDAHO STATE (12-1-09)
	13		at Connecticut (1-2-10)

2009-10 Notre Dame Men's Basketball Notre Dame Player High/Low Analysis (as of Feb 27, 2010) All games

Notre Dame - INDIVIDUAL GAME HIGHS

Points	37		HARANGODY, Luke vs Cincinnati (2-4-10)
1 Onto	36		HARANGODY, Luke at USF (1-5-10)
	32		HARANGODY, Luke vs Liberty (11-22-09)
	31		HARANGODY, Luke vs Syracuse (1-18-10)
	31		HARANGODY, Luke at Connecticut (1-2-10)
	31		ABROMAITIS, Tim vs UCF (12-6-09)
Field Goals Made	15		HARANGODY, Luke vs Cincinnati (2-4-10)
Field Goals Made	13		HARANGODY, Luke at Connecticut (1-2-10)
Field Cool Att			
Field Goal Att.	27		HARANGODY, Luke at Connecticut (1-2-10)
	26		HARANGODY, Luke at Rutgers (1-30-10)
FC Det (min 5 mede)	26		HARANGODY, Luke vs Syracuse (1-18-10)
FG Pct (min 5 made)	1.000	(5-5)	NASH, Tyrone vs West Virginia (1-9-10)
0 Deliat FO Marila	.875	(7-8)	SCOTT, Carleton at Georgetown (2-27-10)
3-Point FG Made	5		ABROMAITIS, Tim vs DePaul (1-23-10)
	5		ABROMAITIS, Tim vs Syracuse (1-18-10)
	5		PEOPLES, Jonathan vs Providence (12-30-09)
	5		ABROMAITIS, Tim vs Providence (12-30-09)
	5		HANSBROUGH, Ben vs North Florida (11-14-09)
3-Point FG Att.	11		ABROMAITIS, Tim vs Syracuse (1-18-10)
	10	()	HANSBROUGH, Ben at LOUISVILLE (2-17-10)
3-Pt FG Pct (min 2 made)	1.000	(5-5)	PEOPLES, Jonathan vs Providence (12-30-09)
	1.000	(5-5)	HANSBROUGH, Ben vs North Florida (11-14-09)
	1.000	(3-3)	ABROMAITIS, Tim vs Long Beach State (11-19-09)
	1.000	(2-2)	HARANGODY, Luke vs Idaho State (12-1-09)
	1.000	(2-2)	HARANGODY, Luke vs Liberty (11-22-09)
Free Throws Made	12		ABROMAITIS, Tim at Seton Hall (2-11-10)
	10		HANSBROUGH, Ben at LOUISVILLE (2-17-10)
	10		HARANGODY, Luke vs Liberty (11-22-09)
Free Throw Att.	14		HARANGODY, Luke vs Providence (12-30-09)
	12		HANSBROUGH, Ben at LOUISVILLE (2-17-10)
	12		ABROMAITIS, Tim at Seton Hall (2-11-10)
FT Pct (min 3 made)	1.000	(12-12)	ABROMAITIS, Tim at Seton Hall (2-11-10)
	1.000	(10-10)	HARANGODY, Luke vs Liberty (11-22-09)
	1.000	(9-9)	HARANGODY, Luke vs North Florida (11-14-09)
	1.000	(8-8)	HARANGODY, Luke vs USF (2-7-10)
	1.000	(7-7)	ABROMAITIS, Tim vs Cincinnati (2-4-10)
	1.000	(7-7)	HARANGODY, Luke vs UCF (12-6-09)
	1.000	(6-6)	ABROMAITIS, Tim vs West Virginia (1-9-10)
	1.000	(6-6)	BROOKS, Joey vs Bucknell (12-22-09)
	1.000	(5-5)	ABROMAITIS, Tim vs St. Louis (11-28-09)
	1.000	(4-4)	ABROMAITIS, Tim at Georgetown (2-27-10)
	1.000	(4-4)	ABROMAITIS, Tim vs Pittsburgh (2-24-10)
	1.000	(4-4)	SCOTT, Carleton at LOUISVILLE (2-17-10)
	1.000	(4-4)	HARANGODY, Luke at Seton Hall (2-11-10)
	1.000	(4-4)	HARANGODY, Luke vs Syracuse (1-18-10)
	1.000	(4-4)	HARANGODY, Luke vs West Virginia (1-9-10)
	1.000	(4-4)	JACKSON, Tory at USF (1-5-10)
	1.000	(4-4)	HARANGODY, Luke vs Bucknell (12-22-09)
	1.000	(4-4)	HANSBROUGH, Ben vs Bucknell (12-22-09)
	1.000	(4-4)	ABROMAITIS, Tim vs UCLA (12-19-09)
	1.000	(4-4)	HANSBROUGH, Ben vs North Florida (11-14-09)
	1.000	(3-3)	HANSBROUGH, Ben at Rutgers (1-30-10)
	1.000	(3-3)	HANSBROUGH, Ben vs Syracuse (1-18-10)
		· - /	, , , , , ,

	1.000	(3-3)	HANSBROUGH, Ben vs Liberty (11-22-09)
	1.000	(3-3)	HARANGODY, Luke vs Long Beach State (11-19-09)
Rebounds	15		HARANGODY, Luke vs USF (2-7-10)
	15		HARANGODY, Luke vs Kennesaw State (11-24-09)
Assists	15		JACKSON, Tory vs Syracuse (1-18-10)
	10		HANSBROUGH, Ben vs West Virginia (1-9-10)
	10		HANSBROUGH, Ben vs Providence (12-30-09)
Steals	5		JACKSON, Tory at Georgetown (2-27-10)
	4		HANSBROUGH, Ben at Rutgers (1-30-10)
Blocked Shots	5		HARANGODY, Luke vs IUPUI (12-9-09)
	4		SCOTT, Carleton vs Bucknell (12-22-09)
Turnovers	6		JACKSON, Tory at Seton Hall (2-11-10)
	5		JACKSON, Tory at LOUISVILLE (2-17-10)
	5		JACKSON, Tory vs St. John's (2-14-10)
	5		ABROMAITIS, Tim vs Providence (12-30-09)
	5		JACKSON, Tory vs UCLA (12-19-09)
	5		PEOPLES, Jonathan vs Kennesaw State (11-24-09)
	5		HARANGODY, Luke vs Long Beach State (11-19-09)
Fouls	5		COOLEY, Jack at LOUISVILLE (2-17-10)
	5		NASH, Tyrone at LOUISVILLE (2-17-10)
	5		SCOTT, Carleton at LOUISVILLE (2-17-10)
	5		BROGHAMMER, Mike at LOUISVILLE (2-17-10)
	5		NASH, Tyrone at Seton Hall (2-11-10)
	5		ABROMAITIS, Tim vs Cincinnati (2-4-10)
	5		JACKSON, Tory at Rutgers (1-30-10)
	5		HANSBROUGH, Ben at Villanova (1-27-10)
	5		NASH, Tyrone at Cincinnati (1-16-10)
	5		HANSBROUGH, Ben at Connecticut (1-2-10)

2009-10 Notre Dame Men's Basketball Notre Dame Opponent High/Low Analysis (as of Feb 27, 2010) All games

OPPONENT INDIVIDUAL GAME HIGHS

Delinte	00		
Points	36		SAMUELS, Samardo at LOUISVILLE (2-17-10)
	35		HAZELL, Jeremy at Seton Hall (2-11-10)
	35		WALKER, Will vs DePaul (1-23-10)
	29		LEE, Malcolm vs UCLA (12-19-09)
Field Caple Made	26		JONES, Dominique at USF (1-5-10)
Field Goals Made	15		WALKER, Will vs DePaul (1-23-10)
Field Cool Att	12		HAZELL, Jeremy at Seton Hall (2-11-10)
Field Goal Att.	30		WALKER, Will vs DePaul (1-23-10)
FC Det (min 5 mede)	21		CURRY, Sharaud vs Providence (12-30-09)
FG Pct (min 5 made)	1.000	(5-5)	OKWANDU, Charles at Connecticut (1-2-10)
	.889	(8-9)	FAMOUS, Jarrid vs USF (2-7-10)
2 Daint EC Made	.889	(8-9)	MONROE, Demetrius vs Idaho State (12-1-09)
3-Point FG Made	8		HAZELL, Jeremy at Seton Hall (2-11-10)
	5		HARDY, Dwight vs St. John's (2-14-10)
	5		RAUTINS, Andy vs Syracuse (1-18-10)
	5		ROLL, Michael vs UCLA (12-19-09)
3-Point FG Att.	13		WALKER, Will vs DePaul (1-23-10)
	12	(BUTLER, Da'Sean vs West Virginia (1-9-10)
3-Pt FG Pct (min 2 made)	1.000	(4-4)	STOVALL, Mike vs DePaul (1-23-10)
	1.000	(2-2)	SWEETNEY, Devin vs St. Francis (PA) (11-16-09)
Free Throws Made	16		SAMUELS, Samardo at LOUISVILLE (2-17-10)
	8		DYSON, Jerome at Connecticut (1-2-10)
Free Throw Att.	19		SAMUELS, Samardo at LOUISVILLE (2-17-10)
	10		DYSON, Jerome at Connecticut (1-2-10)
	10		PETERSON, Jamine vs Providence (12-30-09)
FT Pct (min 3 made)	1.000	(7-7)	PETTIFORD, Billy vs IUPUI (12-9-09)
	1.000	(6-6)	HARVEY, Eugene at Seton Hall (2-11-10)
	1.000	(6-6)	RAUTINS, Andy vs Syracuse (1-18-10)
	1.000	(6-6)	Johnson, Bryson vs Bucknell (12-22-09)
	1.000	(6-6)	Thompson, Michael vs Northwestern (11-27-09)
	1.000	(5-5)	SWOPSHIRE, Jared at LOUISVILLE (2-17-10)
	1.000	(5-5)	SOSA, Edgar at LOUISVILLE (2-17-10)
	1.000	(5-5)	VAUGHN, Deonta vs Cincinnati (2-4-10)
	1.000	(5-5)	FISHER, Corey at Villanova (1-27-10)
	1.000	(4-4)	MASON JR., Anthony vs St. John's (2-14-10)
	1.000	(4-4)	STEPHENSON, Lance vs Cincinnati (2-4-10)
	1.000	(4-4)	ROSARIO, Mike at Rutgers (1-30-10)
	1.000	(4-4)	REYNOLDS, Scottie at Villanova (1-27-10)
	1.000	(4-4)	HAMILTON, Ashley vs Loyola Marymount (12-12-09)
	1.000	(4-4)	Shurna, John vs Northwestern (11-27-09)
	1.000	(3-3)	TRICHE, Brandon vs Syracuse (1-18-10)
	1.000	(3-3)	DIXON, Dion at Cincinnati (1-16-10)
	1.000	(3-3)	GLENN, Robert vs IUPUI (12-9-09)
Rebounds	18		Phelps, Eugene vs Long Beach State (11-19-09)
	16		ROBINSON, Stanley at Connecticut (1-2-10)
Assists	10		HARVEY, Eugene at Seton Hall (2-11-10)
	10		WALKER, Kemba at Connecticut (1-2-10)
	10		DYSON, Jerome at Connecticut (1-2-10)
Steals	5		ROMPZA, A.J. vs UCF (12-6-09)
	5		WILSON, William vs North Florida (11-14-09)
Blocked Shots	6		NDIAYE, Hamady at Rutgers (1-30-10)
	4		HILL, Devin vs DePaul (1-23-10)
	4		FAMOUS, Jarrid at USF (1-5-10)

	4	ORIAKHI, Alex at Connecticut (1-2-10)
Turnovers	6	SAMUELS, Samardo at LOUISVILLE (2-17-10)
	6	WALKER, Kemba at Connecticut (1-2-10)
	6	OHMAN, Kyle vs Liberty (11-22-09)
Fouls	5	KNOWLES, Preston at LOUISVILLE (2-17-10)
	5	BURRELL, Justin vs St. John's (2-14-10)
	5	ROBINSON, Jeff at Seton Hall (2-11-10)
	5	RIVAS, Alex vs USF (2-7-10)
	5	HILL, Devin vs DePaul (1-23-10)
	5	Willman, Joe vs Bucknell (12-22-09)
	5	OSBORNE, Alex vs Loyola Marymount (12-12-09)
	5	PETTIFORD, Billy vs IUPUI (12-9-09)
	5	GAYNOR, P.J. vs UCF (12-6-09)
	5	John, Femi vs St. Louis (11-28-09)
	5	Nash, Jeremy vs Northwestern (11-27-09)
	5	DREEN, LaDaris vs Kennesaw State (11-24-09)
	5	KONAN, Patrick vs Liberty (11-22-09)
	5	LATIMER, Cedric vs St. Francis (PA) (11-16-09)
	5	FELDER, Will vs St. Francis (PA) (11-16-09)