

men's Baskethall 20

2001 NGA Champions • 1997 NGA Final Four GNOM Sweet 16 Berths • 14 NOM Tourney Appearances

2007-08 ND Women's Basketball: Game 7

#22/23 Notre Dame Fighting Irish (5-1 / 0-0 BIG EAST) vs. Michigan Wolverines (4-2 / 0-0 Big Ten)

♦DATE: December 2, 2007 **♦TIME**: 2:00 p.m. ET Notre Dame, Ind. ◆AT:

Joyce Center (11,418) ♦SERIES: ND leads 8-6

♦1ST MTG: 1/20/79 (UM 93-66) **♦LAST MTG**: 12/1/06 (ND 61-58)

♦RADIO: ESPN Radio 1490 AM

UND.com Sean Stires, p-b-p UND.com

◆TV: **♦LIVE STATS**: UND.com **◆TICKETS**: (574) 631-7356

Storylines

- Notre Dame has had at least five double-figure scorers in each of its last three games (believed to be a first in school history).
- Fewer than 1,000 tickets remain for Sunday's contest, as the Irish close in on the fourth sellout in program history.

ollowing one of the most explosive opening months in its history, No. 22/23 Notre Dame will continue its early-season success when it plays host to Michigan Sunday at 2 p.m. (ET) inside a nearly-sold out Joyce Center. The Irish are averaging a BIG EAST Conferencebest 85 points per game in their first six outings and are outscoring their opponents by 30 points a night (second in the BIG EAST).

Notre Dame rang up a third consecutive 30point victory for the first time in almost eight years with a 93-47 win over Canisius on Tuesday night at the Joyce Center. The Irish used a 14-0 run midway through the first half to blow the game wide open and forced the Golden Griffins to commit 29 turnovers en route to the victory.

Sophomore guard Ashley Barlow turned in a balanced effort for Notre Dame, posting game highs of 18 points, seven rebounds, a careerhigh six assists and four steals. Senior guard Charel Allen added 17 points and freshman forward Devereaux Peters came off the bench to chip in 12 points for the Irish.

Rankings

- Notre Dame is ranked 22nd in this week's Associated Press poll and is ranked 23rd in the latest ESPN/USA Today poll.
- Michigan is not ranked.

Web Sites

- ◆ Notre Dame: http://www.UND.com ♦ Michigan: http://www.mgoblue.com ♦ BIG EAST: http://www.bigeast.org ◆ Big Ten: http://www.bigten.com
- **Setting The Standard**

Under the guidance of 21st-year head coach Muffet McGraw, Notre Dame has evolved into one of the country's leading women's basketball powers. The Irish have appeared in 14 NCAA Tournaments (including a current streak of 12 in a row) and advanced to the NCAA Sweet 16 six times in the past 11 years. Notre Dame also has reached the NCAA Women's Final Four twice, winning college basketball's ultimate prize with the 2001 national championship.

In its history, Notre Dame has developed nine All-Americans, nine WNBA players (including six draft picks in the past seven years) and four USA Basketball veterans (nine medals won). Now in their 31st season in 2007-08, the Irish own an all-time record of 618-279 (.689).

Notre Dame Head Coach Muffet McGraw

Saint Joseph's (Pa.) '77

- ◆ 21st season at Notre Dame
 - 454-180 (.716) at Notre Dame.
 - 542-221 (.710) in 26 years as head coach.

NOTES

- ◆ 2001 consensus National Coach of the Year
- ◆ Four-time Naismith Coach of the Year finalist
- ◆ Four-time conference Coach of the Year
 - BIG EAST Conference (2001)
 - Midwestern Collegiate Conference (1991)
 - North Star Conference (1988)
 - East Coast Conference (@ Lehigh) (1983)

Schedule

2007-08

	, , , , , , , , , , , , , , , , , , , ,	
N1	Southern Indiana (exhib.)	W, 90-38
N5	Hillsdale (exhibition)	W, 96-64
N9	(24/rv) Miami (Ohio)1	W, 98-50
N13	(23/25) Western Kentucky ¹	W, 78-59
N16	(23/25) @ Maryland (3/3)1	L, 59-75
N20	(23/24) @ Central Michigan	W, 94-41
N24	(23/24) Boston College	W, 88-58
N27	(22/23) Canisius	W, 93-47
D2	Michigan	2:00 ET
D5	@ Bowling Green	7:00 ET
D8	@ Purdue ^{BTN}	4:00 ET
D12	Valparaiso	7:00 ET
D21	@ IUPUI	7:00 ET
D29	Saint Francis (Pa.)	2:00 ET
J2	@ Richmond	7:00 ET
J5	Tennessee ^{CBS}	2:00 ET
J8	@ Louisville ^{CSTV}	7:00 ET
J13	@ West Virginia ESPNU	Noon ET
J16	 Villanova 	7:00 ET
J19	@ Georgetown ^{BETV}	2:00 ET
J22	DePaul ^{CSTV}	8:00 ET
J27	Connecticut ^{ESPN2}	7:00 ET
J30	Providence	7:00 ET
F2	@ Cincinnati	3:00 ET
F10	Pittsburgh ^{ESPN2}	2:00 ET
F13	Marquette ^{CSTV}	7:00 ET
F16	@ Syracuse	7:00 ET
F19	@ Rutgers ^{CSTV}	8:00 ET
F24	@ DePaul ^{ESPNU}	1:00 CT
F27	South Florida	7:00 ET
M1	Seton Hall	2:00 ET
М3	• @ St. John's	7:00 ET
M8	BIG EAST 1st Round ^{2-BETV}	TBA
M9	BIG EAST Quarterfinal ^{2-ESPNU}	TBA
M10	BIG EAST Semifinal ^{2-ESPNU}	TBA
M11	BIG EAST Final ^{2-ESPN2}	7:00 ET
M22	NCAA 1st Round ^{3-ESPN/ESPN2}	TBA
M23	NCAA 1st Round ^{3-ESPN/ESPN2}	TBA
M24	NCAA 2nd Round ^{3- ESPN/ESPN2}	TBA
M25	NCAA 2nd Round ^{3-ESPN/ESPN2}	TBA
M29	NCAA Regional Semifinal ^{4-ESPN}	TBA
M30	NCAA Regional Semifinal ^{4-ESPN}	TBA
M31	NCAA Regional Final ^{4-ESPN}	TBA
A1	NCAA Regional Final ^{4-ESPN}	TBA
A6	NCAA Women's Final Four ^{5-ESPN}	TBA
A8	NCAA Championship Game ^{5-ESPN}	TBA
(d) nur	mbers before appearant are ND replines	in AD/ECDN

5-1 / 0-0 BIG EAST

(x) - numbers before opponent are ND rankings in AP/ESPN-USA Today polls; numbers after opponent indicates its ranks

- = BIG EAST Conference game
- 1 = Preseason WNIT (semifinalist)
- 2 = BIG EAST Championship (Hartford, Conn.)
- 3 = First/second round games at: Albuquerque, Baton Rouge, Bridgeport, College Park, Des Moines, Norfolk, Stanford and West Lafayette
- 4 = Regionals at: Greensboro, New Orleans, Oklahoma City and Spokane
- 5 = NCAA Women's Final Four (Tampa, Fla.)

CBS = Game to be televised on CBS ESPN/ESPN2/ESPNU = Game to be televised on ESPN/ESPN2/ESPNU

CSTV = Game to be televised on College Sports Television BTN = Game to be televised on Big Ten Network BETV = Game to be televised on BIG EAST TV package

NOTE: All home games not scheduled for commercial TV broadcast will air live on UND.com



No	Name	Pos	Ht	Yr	PPG	RPG	Other	Notes
33	Melissa D'Amico	С	6-5	Sr.	5.8	3.0	0.7 bpg	• Team-best .650 FG%; 1st start vs. BC
_1	Tulyah Gaines (C)	G	5-7	Sr.	6.7	1.7	3.3 apg	• T-6th in BIG EAST with 2.22 A/TO ratio
2	Charel Allen (C)	G	5-11	Sr.	13.0	5.0	3.3 apg	• 16.0 ppg, 4.0 spg, .545 FG% last 2 gms
20	Ashley Barlow	G	5-9	So.	13.7	5.3	2.2 apg	• 15.5 ppg, 4.0 spg, .500 FG% last 2 gms
24	Lindsay Schrader	G	6-0	Jr.	12.3	5.7	1.7 spg	Team-high 16 pts, 8 rebs vs. BC
Off	the Bench For the	Irish						
<u>11</u>	Amanda Tsipis (C)	G	5-9	Sr.	1.4	8.0	0.4 apg	 Career-high 3 points vs. Miami (Ohio)
14	Devereaux Peters	F	6-2	Fr.	7.0	6.2	2.7 bpg	2nd in BIG EAST in blocked shots
22	Brittany Mallory	G	5-10	Fr.	7.0	3.2	1.7 spg	Double-figure scorer last 2 games
23	Melissa Lechlitner	G	5-7	So.	7.8	1.3	2.5 apg	 Most min. of ND reserves (22.3 per gm)
32	Becca Bruszewski	F	6-1	Fr.	5.8	3.2	0.8 apg	• 9.7 ppg. last 3 gms; .552 FG% (2nd tm)
52	Erica Williamson	С	6-4	So.	4.7	4.0	1.2 apg	 Started first 4 games this season
Duanii	maintingar, Tulunk Auch III uhl. (Shaual /ala	DEL	. Tainia	(CID inal, I		/I FOY limbs -	and Danier and the control of the co

Pronunciations: Tulyah (tuh-LIE-uh); Charel (shuh-REL); Tsipis (SIP-iss); Lechlitner (LECK-light-ner); Bruszewski (broo-SHEFF-skee); D'Amico (duh-ME-koh)



A Quick Look At The Fighting Irish

Even after a 20-12 record and a trip to the second round of the NCAA Tournament in 2006-07, Notre Dame still continues to fly below the national radar. Head coach Muffet McGraw wouldn't want it any other way.

Last year, the Irish learned quickly that respect is something that isn't handed to you, but rather earned on the court. It's also a quality that takes time to develop and doesn't come from trophy cases or record books. So although Notre Dame was tabbed fifth in the preseason BIG EAST Conference balloting, it's not a great concern to McGraw and her charges. Instead, they focus on the things they can control and prefer to let the outside world judge them when the season is over.

This year could prove to be unlike any in recent memory for Notre Dame. For one, the Irish will roll out some impressive depth, going virtually two-deep at every floor position. In addition, Notre Dame's new offensive system (a Princeton-based set with four guards and a post) continues to evolve, building upon last year's 70.1 point-per-game average that was its highest since the 2000-01 NCAA national championship season.

Senior guard Charel Allen is the top returning scorer and rebounder for the Irish, leading the team in both categories last year (17.0 ppg., 6.2 rpg.). She also was a first-team all-BIG EAST and WBCA honorable mention All-America selection, and was a finalist for the 2007 USA U21 World Championship Team that struck gold this past summer in Moscow.

Allen's backcourt partner and classmate is

LAST IRISH GAME

#22/23 Notre Dame 93, Canisius 47 November 27, 2007 Joyce Center (Notre Dame, Ind.)

Canisius (47)

Player	min	fg-a	3fg-a	ft-a	reb	ast	pf	tp
Williams	20	1-3	0-0	1-2	7	1	3	3
Buetow	31	4-7	0-0	2-2	3	1	3	10
Russell	30	1-9	1-4	4-4	3	1	3	7
Cavo	32	3-8	2-3	2-2	2	0	0	10
Lucas	29	1-6	1-4	0-1	1	1	2	3
Drysdale	23	2-4	1-2	1-3	4	2	4	6
Mullins	16	3-5	0-1	1-2	2	3	3	7
Radke	12	0-2	0-0	0-0	1	0	1	0
Milligan	7	0-0	0-0	1-3	1	1	1	1
Team					4			
Totals	200	15-44	5-14	12-19	28	10	20	47

Notre Dame (93)

I TO LIO BUIL	,	-,						
Player	min	fg-a	3fg-a	ft-a	reb	ast	pf	tp
D'Amico	9	1-4	0-0	0-0	3	0	3	2
Gaines	19	2-2	0-0	0-2	2	2	4	4
Allen	21	7-10	1-1	2-2	5	3	0	17
Barlow	24	5-9	2-4	6-6	7	6	2	18
Schrader	24	5-10	0-1	0-2	6	4	0	10
Tsipis	5	0-0	0-0	2-2	2	1	0	2
Peters	27	5-10	0-0	2-3	6	2	3	12
Mallory	22	4-12	2-6	0-1	6	3	2	10
Lechlitner	19	3-6	1-3	0-0	0	2	2	7
Bruszewski	18	3-5	0-0	0-0	3	1	1	6
Williamson	12	2-4	0-0	1-3	3	1	2	5
Team					3			
Totals	200	37-72	6-15	13-21	46	25	19	93
Canisius		22 25		47				

25 44 **Notre Dame** 49

FG Pct: Canisius 34.1, Notre Dame 51.4. 3-PT FG Pct: Canisius 35.7, Notre Dame 40.0. FT Pct: Canisius 63.2, Notre Dame 61.9. Turnovers: Canisius 29, Notre Dame 16. Blocked Shots: Canisius 2, Notre Dame 4 (Peters 3). Steals: Canisius 7 (Cavo, Lucas 2), Notre Dame 16 (Barlow 4). Attendance: 5,593.

point guard Tulyah Gaines. Now in her second full season at the helm of the Notre Dame offense, the speedy Gaines averaged 9.6 points per game along with team highs of 3.9 assists and 2.0 steals per contest. She also is a twoyear team captain who commands instant respect from teammates, coaches and opponents.

The Irish will benefit from the return of junior guard Lindsay Schrader, who missed the entire 2006-07 season with a torn ACL in her right knee. Schrader, who retains three years of athletic eligibility, was Notre Dame's secondleading scorer (10.5 ppg.) and top rebounder (5.4 rpg.) as a rookie in 2005-06 and will look to regain that form this season.

Last year saw Notre Dame break new ground by becoming the first school ever to put three players on the BIG EAST All-Freshman Team. Guards Ashley Barlow (10.3 ppg., 5.4 rpg.) and Melissa Lechlitner (6.3 ppg., 2.7 apg.) will provide a superb complement to the veteran Allen-Gaines tandem, while center Erica Williamson (6.1 ppg., 5.3 rpg., 1.3 bpg.) showed flashes of potential throughout her rookie season and is poised for increased development this year.

Headlining a three-player freshman class (ranked 11th nationally by Blue Star Basketball) is Devereaux Peters, a smooth 6-2 forward who was a consensus All-American as a senior last year at national powerhouse Fenwick High School in Oak Park, III. Fellow post Becca Bruszewski (Valparaiso, Ind.) finished third in last season's Indiana Miss Basketball voting and was a perennial all-state pick. And, guard Brittany Mallory (Baltimore, Md.) offers a perimeter shooting threat, as well as a cerebral player who will mesh well in the Irish offensive system.

Potent Notables About The Irish

•	Notre Dame is
	among the na-
	tion's winningest
	programs during
	the past 11 sea-
	sons (1996-97 to
	present), ranking
	seventh with 272
	victories in that
	span.

Notre Dame's in coming class o 2008 (next year's

g	366	Connecticut
ا- ا-	357	Tennessee
	325	Duke
0	303	Louisiana Tech
g 2	288	Old Dominion
2	287	Purdue
ιt	♦272	NOTRE DAME
	267	UC Santa Barbara
1-	265	Texas Tech
of	through (games of Nov. 30
′ '		

Winningest Teams

(1996-97 to present)

(peaking at No. 8 by Dan Olsen Collegiate Girls Basketball Report), marking the 12th consecutive season that the Irish attracted a Top 25 recruiting class. Notre Dame is one of only three schools (along with Connecticut and Tennessee) to have an active streak of that length. Notre Dame has averaged 5,709 fans to its

freshmen) has an average ranking of 15th

first two home games this season and has attracted 5,000-or-more fans to 98 of its last 100 home games, including three Joyce Center sellouts of 11,418 (most recently on Dec. 31, 2005 vs. Tennessee). Last season, Notre Dame ranked 10th nationally in attendance (6,364 fans per game), marking the seventh consecutive year the Irish were among the national top 20 in attendance.

Notre Dame Sports Information

C112 Joyce Center, Second Floor Notre Dame, IN 46556 phone (574) 631-7516 // fax (574) 631-7941 Chris Masters, Asst. Sports Information Director (WBB) masters.5@nd.edu // cell (574) 532-4166

Media Services

The official Notre Dame athletics web site contains schedules, rosters, updated statistics and historical information from previous seasons. High-resolution color headshots and action photos of Notre Dame players, coaches and staff are available upon request.

Official Notre Dame athletics web site:

• http://www.UND.com

In-Season Interview Policy

All requests for Notre Dame player, coach or staff interviews must be made through Chris Masters and 24 hours' notice is appreciated. Please be aware that student-athletes' academic obligations always take precedence before any interview requests.

Media members also may speak to Irish team personnel before or after practice sessions. While most practices are open to the media, some may be closed at the coaching staff's discretion - contact Chris Masters for the latest practice schedule and availability.

On game days, no interviews will be granted with any Notre Dame player or coach prior to competition.

Credentials / Parking

Season credentials will be issued to all media covering the Irish on a regular basis. Please note - any Notre Dame men's basketball season credentials also offer access to all Irish women's basketball games.

For single-game credentials, contact Chris Masters no less than 24 hours before tipoff. Credential requests must be submitted via fax on official letterhead. Passes are left at the media will call entrance (Gate 1) of the Joyce Center.

Parking is free for all Irish women's basketball games. Credentials remain the property of the University of Notre Dame and may be revoked at any time.

Game Notes

Notre Dame's game notes package is completed and made available on-line through the official Irish athletics web site during the season, usually at least one day prior to tipoff. Notre Dame's game notes are in Adobe PDF format and will be distributed via electronic means only (e-mail or web). Fax distribution is by request only.

Please contact Chris Masters if you wish to be added to the e-mail distribution list for Notre Dame's regular women's basketball release.

Gameday Services

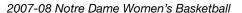
Gameday packages containing game notes, flipcards and other information will be available on press row prior to all home contests. A pre-game meal also is served in the arena level media room (exit court via Gate 8 ramp behind visitors' bench, make first right, enter first door on right) beginning 75 minutes before tipoff.

A bank of statistics monitors is located on press row for the media's convenience. Final statistics books include an official NCAA box score and play-by-play. Telephone, copier and fax services are available on a first-come, firstserved basis. The Jovce Center also offers wireless Internet capability- check with Chris Masters for access.

Post-Game Press Conferences

Following each Notre Dame home game, Irish head coach Muffet McGraw and selected players, followed by the visiting head coach and selected players, will be available to speak with the media. Post-game press conferences are held in the Joyce Center auditorium, located near Gate 1 on the first floor of the arena (exit floor via Gate 1 ramp to right of press row, go straight and turn right at WBB office).

Media members should submit player requests for post-game interviews to Chris Masters at the final media timeout of the second half.





Around

Ħe

BEG

EAST





2007-08 Standings

	BIG EAST		Ove	erall
	W	L	W	L
(2/2) Connecticut	0	0	6	0
(17/21) DePaul	0	0	5	0
♦(22/23) NOTRE DAME	0	0	5	1
Villanova	0	0	5	1
(15/16) West Virginia	0	0	5	1
Georgetown	0	0	4	1
(5/6) Rutgers	0	0	4	1
St. John's	0	0	4	1
Syracuse	0	0	3	1
Providence	0	0	5	2
Seton Hall	0	0	5	2
Cincinnati	0	0	4	2
Pittsburgh	0	0	4	2
South Florida	0	0	4	2
Louisville	0	0	3	2
Marquette	0	0	3	2

Through games of Nov. 30

(n) Rankings in Associated Press/ESPN-USA Today polls

Player of the Week

Nov. 19	Krystal Ellis, Marquette
Nov. 26	Laura Kurz, Villanova

Freshman of the Week

Nov. 19	Maya Moore, Connecticut
Nov. 26	Maya Moore, Connecticut

Upcoming BIG EAST Games

Saturday, December 1	
Cincinnati at Xavier	1:00p
Pittsburgh at Marshall	-
(Marshall Tournament - Huntington, W.Va.)	1:00p
Syracuse vs. Eastern Kentucky	
(ULM Warhawk Classic - Monroe, La.)	1:00p
Pennsylvania at Villanova	1:00p
West Virginia vs. St. Bonaventure	
(FAU Holiday Classic - Boca Raton, Fla.)	1:00p
Boston University at St. John's	2:00p
Providence at Rhode Island	3:30p
Marquette at Wisconsin-Green Bay	4:00p
Saint Peter's at South Florida	4:30p
Sunday, December 2	
West Virginia vs. Columbia	
(FAU Holiday Classic - Boca Raton, Fla.)	1:00p
Syracuse vs. Alabama State/Louisiana-Monro	е
(ULM Warhawk Classic - Monroe, La.)	1/3:00p
Michigan at Notre Dame	2:00p
Florida at Louisville	2:00p
Missouri State at DePaul	3:00p

Monday, December 3	
Maryland at Rutgers	
(Jimmy V Classic - Piscataway, N.J.)	7:00p
Tuesday, December 4	
Massachusetts at St. John's	7:00p
Wednesday, December 5	
Notre Dame at Bowling Green	7:00p

Wednesday, December 5	
Notre Dame at Bowling Green	7:00p
Virginia at Connecticut (Hartford)	7:00p
Ohio at Pittsburgh	7:00p
Providence at Harvard	7:00p
North Florida at South Florida	7:00p
Saint Joseph's (Pa.) at Villanova	7:00p
Thursday December 6	

Thursday, December 6	
Georgetown at Fordham	7:00p
Rutgers at Duke	7:00p
Penn State at Syracuse	7:00p
Marquette at Kansas	8:00p
Seton Hall at Northwestern	8:00p

All times Eastern and subject to change



- The Irish have become a regular fixture in the WNBA Draft in recent years, as six Notre Dame players have been selected in the past seven seasons. Megan Duffy was the most recent Irish player to be chosen, going to the Minnesota Lynx in the third round (31st overall pick) of the 2006 WNBA Draft. Duffy and Ruth Riley (San Antonio) both have been active in the league during the 2007 season, with Riley making her sixth playoff appearance (on her third different team) in a solid seven-year pro career. All told, seven Notre Dame alums have competed in WNBA regular-season play, with three of them combining to win four league championships - Riley won a pair of crowns with the Detroit Shock (2003 Finals MVP, 2006), Coquese Washington toiled for the 2000 Houston Comets, while Jacqueline Batteast was Riley's teammate on the '06 title-winning squad in Detroit.
- Notre Dame has been an elite program in the classroom as well. For the second year in a row, the Irish posted a perfect 100-percent Graduation Success Rate (GSR), according to figures released by the NCAA in October 2007. Notre Dame was one of 23 Division I-A programs to achieve this distinction, and one of only two BIG EAST schools (Syracuse was the other). Furthermore, since Muffet McGraw became the Irish head coach in 1987, every Notre Dame women's basketball player that has completed her athletic and academic eligibility at the University has graduated (a perfect 53-for-53 success rate).

A Quick Look At Michigan

Consistency can be a major ingredient for success with any college basketball program. With that in mind, Michigan is definitely poised for upward mobility in the coming years.

The Wolverines have 13 letterwinners, including all five starters, back in the fold from last year's club that went 10-20 overall and 3-13 in the Big Ten Conference. However, seven of UM's losses were by single digits, and the Wolverines were only one game below .500 early in the conference season before closing the year with 11 losses in their final 13 games.

Hardened by some of the travails of the 2006-07 season, this year's Michigan squad looks ready to put the past behind it and carve a new path for the program. The Wolverines are off to a solid start in that pursuit, jumping out to a 4-2 record this season despite playing its last five games away from home.

Michigan opened the season with three consecutive victories, including a 55-46 win at Notre Dame's fellow BIG EAST Conference member Cincinnati back on Nov. 13. The Wolverines also posted an impressive 65-50 win at ACC member Miami (Fla.), then split a pair of games at the Vanderbilt Thanksgiving Tournament, losing to lowa State (67-43), but bouncing back with a sharp 80-43 pasting of Belmont in the consolation game.

UM last took the court on Thursday night, dropping a 69-41 decision at No. 13/12 Texas A&M. The Wolverines found themselves in a deep early hole, falling behind 18-2 a little more

than six minutes into the game, and they never completely recovered. Michigan got as close as 26-19 with less than three minutes to go in the first half, but Texas A&M responded with a 26-6 run that crossed over halftime and put the game away.

A pair of seniors — guard Janelle Cooper and center/forward Ta'Shia Walker — led the Wolverines with nine points apiece. Cooper also shared team-high rebounding honors with six boards for UM, which was charged with 33 turnovers and shot .308 from the floor.

Sophomore center **Krista Phillips** leads Michigan in scoring (10.5 ppg.), field goal percentage (.667) and blocked shots (1.5 bpg.) although she has not yet started a game this season. Cooper is second in scoring (9.2 ppg.) and rebounding (4.5 rpg.) while making a teambest 12-of-25 (.480) from the three-point line.

Head coach Kevin Borseth is in his first season at Michigan after a successful runs at Wisconsin-Green Bay (1998-99 to 2006-07), Michigan Tech (1987-88 to 1997-98) and Gogebic Community College in Ironwood, Mich. (1982-83 to 1986-87). He has a 510-212 (.706) career record in 26 years of coaching, although Sunday will mark his first matchup with Notre Dame.

The Notre Dame-Michigan Series

Notre Dame holds a slim 8-6 lead in the all-time series against Michigan, although the Irish have held a decided 6-1 advantage when the scene shifts to the Joyce Center. In fact, the home team has had a major edge in the rivalry, with UM winning four of six matchups in Ann Arbor, as well as the lone neutral-site meeting (a 2002 victory in Grand Rapids).

Notre Dame also has won four of the past five games and eight of the past 11 contests in the series with Michigan, since the Wolverines took the first three matchups with the Irish. The teams met annually from 1978-79 through 1985-86, but the rivalry then went dormant with the exception of a home-and-home series in 1991 and 1992.

The two sides renewed acquaintances with a pair of tournament contests — the Irish defeated Michigan, 88-54 in the second round of the 2001 NCAA Tournament (at the Joyce Center) before the Wolverines returned the favor the following year with a 78-63 triumph at the Women's College Basketball Showcase in Grand Rapids.

The schools are in the third year of a four-year series, with Notre Dame having won the first two contests against UM (55-45 at the Joyce Center in 2005; 61-58 last year in Ann Arbor).

The Last Time Notre Dame And Michigan Met

It had been quite a while since the Notre Dame women's basketball team won a game at Michigan's Crisler Arena. However, the nearly 24-year wait turned out to be worth it on Dec. 1, 2006, as the Irish put together one of the more memorable comebacks in the program's 30-year history.

Notre Dame went on a 10-2 run and forced three turnovers in the final 47.3 seconds to rally past Michigan, 61-58 before a noisy and hostile crowd of 3,817 in Ann Arbor. **Tulyah Gaines** canned both ends of a one-and-one free throw

$\int \int \int f$ ighting irish women's basketball 2007-08



LAST IRISH GAME vs. MICHIGAN

Notre Dame 61, Michigan 58 December 1, 2006 Crisler Arena (Ann Arbor, Mich.)

Notre	Dame	(61)
11000	Danie	(- 1

Player	min	fg-a	3fg-a	ft-a	reb	ast	pf	tp
Erwin	14	1-2	1-2	0-0	3	0	3	3
D'Amico	25	2-7	0-0	0-0	6	0	1	4
Gaines	30	3-9	0-1	5-7	1	0	4	11
Allen	35	5-14	1-4	4-4	3	0	4	15
Gray	25	1-7	1-5	0-0	3	1	1	3
Barlow	31	6-12	1-5	1-2	7	1	2	14
Lechlitner	25	1-5	1-3	0-0	1	2	2	3
Williamson	15	3-6	0-0	2-4	5	0	3	8
Team					3			
Totals	200	22-62	5-20	12-17	32	4	20	61

Michigan (58)

wiioinguii	(00)							
Player	min	fg-a	3fg-a	ft-a	reb	ast	pf	tp
Whitfield	16	1-3	0-0	1-2	2	1	1	3
Skrba	21	3-6	0-1	2-3	10	0	0	8
Phillips	21	4-9	1-1	1-5	5	1	3	10
Minnfield	27	1-4	1-3	0-0	6	2	0	3
Cooper	30	4-7	2-3	1-2	5	1	1	11
Bass	13	0-1	0-1	1-4	2	1	1	1
Benson	23	2-6	2-5	2-2	2	0	3	8
McPherson	15	3-4	0-0	2-2	3	1	0	8
Helvey	8	0-0	0-0	0-0	0	1	2	0
Dierdorf	9	2-6	0-0	0-0	4	0	1	4
Walker	10	1-3	0-1	0-0	1	1	1	2
Queen	7	0-0	0-0	0-0	1	1	1	0
Team					4			
Totals	200	21-49	6-15	10-20	45	10	14	58

27 34 **Notre Dame** Michigan

FG Pct: Notre Dame 35.5, Michigan 42.9. 3-PT FG Pct: Notre Dame 25.0, Michigan 40.0. FT Pct: Notre Dame 70.6, Michigan 50.0. <u>Turnovers</u>: Notre Dame 17, Michigan 30. <u>Blocked Shots</u>: Notre Dame 2 (Williamson 2), Michigan 4 (Phillips, Skrba 2). <u>Steals</u>: Notre Dame 15 (Allen, Barlow, Gaines 3), Michigan 8 (Cooper, Helvey 2). Attendance: 3,817.

situation with 3.3 seconds to go, giving the Irish the lead, before Charel Allen added two huge security foul shots in the final second to secure the win.

Allen finished with a game-high 15 points and three steals, while Gaines chipped in 11 points and three thefts. Ashley Barlow played a pivotal role off the bench, coming up with 14 points and a team-high seven rebounds, along with three steals. As a team, the Irish (5-2) struggled to find their shooting touch (.355 for the night), but were sharp at the foul line when it counted. going 10-of-13 (.769) in the second half.

Notre Dame's defense also turned out to be key on this night, as the Irish forced Michigan (5-3) into an opponent season-high 30 turnovers, with 15 of those coming on steals. The Irish also held the Wolverines to 58 points, their best defensive effort of the '06-07 season to date. Janelle Cooper had 11 points and Krista Phillips added 10 points for UM, but Phillips, a 6-6 post, didn't score during the final 30:48 of the contest.

Notre Dame took its largest lead of the evening (42-33) on an old-fashioned three-point play by Gaines with 13:34 to play. However, that margin evaporated during the next four minutes, with Michigan's Stephany Skrba pulling her team alongside Notre Dame at 46-46 on two foul shots just past the midpoint of the second half.

After going bucket for bucket, the Wolverines nosed in front when Kayln McPherson slashed in for a layup with 5:29 left. UM then backed the Irish into a corner when Jessica Minnfield and Carly Benson hit bookend three-pointers

Notre Dame In the Polls

Associated Press Poll					
			Weeks	Ranked	
Week	Points	Rank	07-08	All Time	
Preseason	131	24	1	140	
Nov. 12, 2007	112	23	2	141	
Nov. 19, 2007	119	23	3	142	
Nov. 26, 2007	231	22	4	143	
SEASON HIGHS	231	22			

ESPN/USA Today Coaches' Poll

			Week:	<u>s Ranked</u>
Week	Points	Rank	07-08	All Time
Preseason	57	_	_	131
Nov. 13, 2007	41	25	1	132
Nov. 20, 2007	83	24	2	133
Nov. 27, 2007	122	23	3	134
SEASON HIGHS	122	23		

around a layup by Notre Dame's Erica Williamson, leaving Michigan with a crowd-pleasing 56-51 edge at the final media timeout. The assembled multitude didn't know it at the time, but the Wolverines wouldn't score another basket the rest of the way.

Still trailing by five with 1:01 left, Allen fouled Phillips to put UM in the double bonus situation. The Wolverine center missed both of her charities, and Barlow drew Notre Dame within two on a right-wing three-pointer with 47.3 seconds to go. Allen then stole the Michigan in-bounds pass under the Irish basket, but her reverse layup attempt hung tantalizing on the rim before falling out and the Wolverines drew a held ball (and the resulting possession arrow) with 40.9 ticks remaining.

Following a Michigan timeout, Notre Dame fouled Cooper, who converted one of her two foul shots to keep the Irish within one possession. Yet, Notre Dame's fortunes seemed to dim when Gaines' driving layup try was blocked by Phillips and the Irish guard then fouled UM's Sireece Bass with 22.3 seconds left. Like Cooper, Bass made the front end of her two free throws, rebuilding a 58-54 Michigan lead.

Without a timeout, Gaines pushed into the front court and got the ball on the left wing to Allen, who buried a three-pointer with 10.9 seconds to go. Allen fouled Bass again on the inbounds (:07.5), but Bass missed both free throws, giving Notre Dame an opportunity. Gaines took advantage, navigating through the backtracking Michigan defense before Bass fouled her at the top of the key with 3.3 seconds to be played, putting the Wolverines over the limit and giving the Irish co-captain a one-andone free throw possibility.

With the crowd reaching a fever pitch, Gaines coolly stepped to the foul line and found nothing but net on her first free throw. The bonus toss was a little more ticklish, hanging on the front lip of the rim for an instant before tipping softly into the twine. Michigan, which also had exhausted its prescribed number of timeouts, tried to advance the ball to midcourt, but Melinda Queen was called for traveling after making the catch at the timeline with two seconds left. Allen took the subsequent inbounds pass, was fouled and hit two free throws with a scant 0.7 seconds to go, leaving the Wolverines with a baseball pass down the floor, which was picked off as the horn sounded.

National Polls Associated Press Poll

• N	ovember 26, 2007: Pol	II #4			
	Team		Rec	Pts	LW
1	◆Tennessee (50)		4-0	1,250	1
	♦ Connecticut		5-0	1,194	2
2 3 4	♦Maryland		8-0	1,155	3
4	North Carolina		7-0	1,043	5
5	♦Rutgers		3-1	1,040	
<u>5</u>	Stanford		5-1	1,008	4
7	Georgia		6-0	926	8
7 8 9	LSU		4-2	910	6
9	Oklahoma		2-2	812	10
10	Baylor		5-0	791	13
11	Duke		5-1	785	9
12	California		4-1	596	12
13	Texas A&M		4-1	579	11
14	Arizona State		3-2	509	14
15	♦West Virginia		5-1	494	16
16	George Washington		5-1	467	17
17	♦DePaul		4-0	445	18
18	Auburn		6-0	404	24
19	Ohio State		5-1	377	15
20	Michigan State		4-1	333	19
21	Florida State		5-1	247	20
22	NOTRE DAME		4-1	231	23
23	Vanderbilt		4-1	173	25
24	Texas		4-2	89	21
25	Wyoming		4-0	72	
Oth	ners Receiving Votes:	Oklahoma	State	57,	Pitts-

burgh 41, Texas Tech 28, Georgia Tech 25, Marist 23, North Carolina State 23. ◆Purdue 19. Minnesota 19. Virginia 17, Old Dominion 12, Wake Forest 9, ◆Louisville 7, UCLA 7, Hartford 5, Illinois State 5, ◆Marquette 4, New Mexico 4, Penn State 4, Illinois 3, South Dakota State 3. Arkansas 2, Iowa State 1, Southern California 1, Utah Vallev State 1.

ESPN/USA Today Coaches' Poll

• November 27, 2007: Bell #4

• N	ovember 27, 2007: Poll #4			
	Team	Rec	Pts	LW
1	◆Tennessee (29)	5-0	773	1
2	◆Connecticut (2)	5-0	741	2
3	♦ Maryland	8-0	708	3
3 4 5 6	North Carolina	7-0	660	6
5	Stanford	5-1	638	4
6	♦Rutgers	3-1	624	7
7	LSU	4-2	579	5
8	Georgia	6-0	562	ç
9	Oklahoma	2-2	502	11
10	Duke	5-1	500	8
11	Baylor	5-0	490	12
12	Texas A&M	4-1	356	10
13	California	4-1	352	14
14	George Washington	5-1	351	15
15	Arizona State	3-2	330	13
16	♦West Virginia	5-1	285	17
17	Ohio State	5-1	222	16
18	Vanderbilt	5-1	204	19
19	Michigan State	5-1	192	18
20	Auburn	6-0	178	25
21	♦DePaul	4-0	173	23
22	Florida State	5-1	164	21
23	NOTRE DAME	4-1	122	24
24	Wyoming	4-0	64	
22		4-2	62	22
011	and Deceloised Makes New Or		t- 01	OI-1-

Others Receiving Votes: North Carolina State 34, Oklahoma State 33, Georgia Tech 22, Marist 21, ◆Purdue 18, Hartford 16, Minnesota 14, ◆Pittsburgh 11, ◆Marquette 10 Middle Tennessee 10 Iowa State 10 New Mexico 8 ◆Louisville 6, Old Dominion 6, UCLA 5, Penn State 4, ◆Western Kentucky 3, Utah 3, Temple 2, Texas Tech 2, Virginia 2, James Madison 1, Tulane 1, Wake Forest 1.

First-place votes shown in parentheses IW = last week

◆ = 2007-08 Notre Dame opponent



Michigan Series







Notre Dame Leads Series, 8-6

Date	Date Site		Score
1/20/79	Ann Arbor	L	66-93
12/8/79	Notre Dame	L	60-66 (ot)
2/20/81	Ann Arbor	L	65-96
1/24/82	Notre Dame	W	71-48
12/12/82	Ann Arbor	W	62-58
12/9/83	Notre Dame	W	66-50
12/2/84	Ann Arbor	L	64-75
12/5/85	Notre Dame	W	76-71
12/13/91	Ann Arbor	L	75-86
12/12/92	Notre Dame	W	62-54
3/19/01	Notre Dame ¹	W	88-54
12/2/01	Grand Rapids ²	L	63-78
11/18/05	Notre Dame	W	55-45
12/1/06	Ann Arbor	W	61-58

1 = NCAA Tournament (second round)

2 = Women's College Basketball Showcase

Series Scoring	Total	Average
Notre Dame	934	66.7
Michigan	932	66.6

Current Win Streak: Notre Dame - 2 games Muffet McGraw vs. Michigan: 4-2 Kevin Borseth vs. Notre Dame: First meeting McGraw vs. Borseth: First meeting ND Biggest Win: 34 (88-54 on 3/19/01) UM Biggest Win: 31 (96-65 on 2/20/81) ND Longest Win Streak: 3 (1982-83) UM Longest Win Streak: 3 (1979-81)

THE TALE OF THE TAPE

UМ

	ND	Olvi
Overall/conference record	5-1/0-0	4-2/0-0
AP/ESPN-USA Today rank	22/23	_
SCORING		
Points scored per game	85.0	58.5
Points allowed per game	55.0	55.0
Field goal percentage	.479	.425
Three-point percentage	.288	.339
Free throw percentage	.652	.717
REBOUNDING		
Rebounds per game	43.2	35.2
Opponent rebs. per game	37.5	35.3
Rebounding margin	+5.7	(-0.1)
OTHER		
Assists per game	18.3	11.0
Turnovers per game	12.3	19.3
Assist/turnover ratio	1.49	0.57
Blocked shots per game	4.8	3.0
Steals per game	12.7	6.2

The Last Time Notre Dame And Michigan Met At The Joyce Center

Most of Notre Dame head coach **Muffet Mc-Graw's** previous 499 career victories looked a lot better than win No. 500. She will take the 55-45 victory on Nov. 18, 2005 over Michigan just the same, especially after seeing **Charel Allen** return from a knee injury in the 2005 NCAA Tournament to lead the 15th-ranked Irish with 16 points and **Lindsay Schrader** get 10 points and 14 rebounds in her debut.

McGraw became the 27th women's coach with 500 wins and the 10th to accomplish the feat before turning 50. Three other active BIG EAST coaches also won 500 before 50: Rutgers' C. Vivian Stringer, Connecticut's Geno Auriemma and Villanova's Harry Perretta.

It looked for a while like McGraw might have to wait for the milestone victory with the Irish offense struggling. But Allen scored inside with 13:39 left to start a 12-3 run, during which she scored six points as the Irish went ahead 42-38. The Irish opened a 49-43 lead when Allen hit a 16-fnoter

The 14 rebounds by Schrader were the most by an Irish player since **Jacqueline Batteast** had 18 against Connecticut nearly three years earlier. **Melissa D'Amico** added 10 points for the Irish. **Ta'Shia Walker** led Michigan with 16 points and nine rebounds, making her first six shots before missing the final four. The Irish outrebounded the Wolverines 54-33.

Other Notre Dame-Michigan Series Tidbits

- If history is a guide, Notre Dame's defensive effort could be a key indicator in the outcome of Sunday's game. In their eight victories over Michigan, the Irish have held the Wolverines to less than 60 points seven times (only exception: 76-71 on Dec. 5, 1985 at the Joyce Center). Conversely, in UM's six series wins, it has tallied at least 75 points on five occasions (only exception: 66-60 in overtime on Dec. 8, 1979 at the Joyce Center).
- Last year's 61-58 Irish win was the closest by either side in the series and the first Notre Dame victory in Ann Arbor since Dec. 12, 1982, when the Irish won by virtually the same score (62-58)
- The aggregate point total in the 14-game series remains razor thin, with Notre Dame scoring 934 points and Michigan logging 932 points.
- Notre Dame is 49-19 (.721) all-time against teams from the state of Michigan, including

a 30-6 (.833) record away from home. The Irish also are 29-7 (.806) against the Great Lakes State in the **Muffet McGraw** era (1987-present). Notre Dame has won its last six games against Michigan schools, since an 82-73 overtime loss to Michigan State on Dec. 2, 2004 at the Joyce Center.

ND vs.	State of	f Mich.
	Overall	Home
Adrian	0-1	0-0
CMU	2-1	1-1
Concordia	1-0	1-0
Detroit	22-2	12-0
EMU	2-0	1-0
♦MICH	8-6	6-1
MSU	4-8	2-4
Oakland	d 1-0	1-0
Spring Arb	or 0-1	0-0
WMU	9-0	6-0
TOTAL	49-19	30-6
	(.721)	(.581)

Last year, the Irish won a pair of home games against Michigan institutions, defeating Central Michigan (88-66) and Western Michigan (87-67). Sunday's game is the second of two this season for Notre Dame against Michigan teams, following a 94-41 Irish win at CMU on Nov. 20.

- The two head coaches both rank among the top 25 active NCAA Division I coaches in terms of winning percentage. Michigan's Kevin Borseth has a winning percentage of .735 (NCAA four-year schools only) that stands 16th among current skippers, while Notre Dame's Muffet McGraw has a .710 career winning percentage that puts her 21st among active Division I coaches.
- The state of Michigan has been home to 14 Notre Dame women's basketball players during the past 31 years. That's second only to Indiana (18) for the most players from one state in program history. The Irish will add two more Michigan natives to their roster next season, as Ionia's Kellie Watson and Oak Park's Erica Solomon become the first Michigan residents to play women's basketball at Notre Dame since 2000, when Ann Arbor's Julie Henderson completed her Irish career.

Notre Dame vs. The Big Ten Conference

Notre Dame is 34-46 (.425) all-time against the Big Ten Conference, including a 19-16 (.543) record at home. The Irish also are 27-32 (.458) against the Big Ten in the **Muffet McGraw** era

(14-11, .560 at home) and have won seven of their last 11 games against that league.

Michigan is the first of two Big Ten teams on Notre Dame's '07-08 schedule, with the Irish slated to visit Purdue next Saturday (Dec. 8) in a 4 p.m. (ET) game that will be broadcast regionally on the Big Ten Network. Last season, Notre Dame split four games against the

ND vs. Big Ten				
	Overall	Home		
ILL	1-4	1-1		
IU	6-4	3-3		
IOWA	1-0	0-0		
♦MICH	8-6	6-1		
MSU	4-8	2-4		
MINN	0-1	0-1		
NW	2-1	1-0		
OSU	1-1	1-0		
PSU	0-5	0-1		
PUR	6-14	4-4		
WIS	5-2	1-1		
TOTAL	34-46	19-16		
	(.425)	(.543)		

Big Ten, winning at Michigan (61-58) and home vs. Purdue (67-58), while losing at Penn State (75-49) and home vs. Indiana (54-51).

Thirty Deeds

Four of Notre Dame's five wins this season have come by at least 30 points, while the Irish held a 32-point lead midway through the second half of the fourth victory (a 78-59 conquest of Western Kentucky on Nov. 13). This marks the first time in school history that Notre Dame has fashioned four 30-point wins in its first six games.

It's also the first time since the 2000-01 national championship season that the Irish have logged at least four 30-point wins in a single season. That year, Notre Dame collected a school-record 10 30-point victories, but only two of those came in the first six games.

What's more, the Irish are on a current streak of three consecutive 30-point wins. The last time Notre Dame did that was Jan. 20-30, 1999, when the Irish had four straight 30-point victories, all



3-0

0-0

0 - 0

1-0

5-1

during BIG EAST Conference play - at Seton Hall (87-47), home vs. St. John's (99-60), at Syracuse (94-61) and at Providence (97-59).

Put A Tiger In Your Tank

Less than two seasons after posting the program's lowest scoring output (64.5 ppg) since 1980-81, Notre Dame has reversed that trend

The Irish currently lead the BIG EAST Conference in scoring at 85.0 points per game,

having tallied at least , 78 points in each of their five wins. What's more, Notre Dame also has the second-highest scoring average after six games in program history, topped only by

ND Scoring A			
85.2 ppg	. 19	98-9	99
♦85.0 ppg			
81.8 ppg	20	00-0)1
80.2 ppg	. 19	95-9	96
79.0 ppg	20	02-0)3

the 1998-99 squad (85.2 ppg.), which went on to post a single-season school record with an 81.0-ppg. scoring average.

Notre Dame also ranks second in the conference in scoring margin, outpointing its opposition by 30.0 points per night.

Spreading The Wealth

One of the hallmarks of Notre Dame's squad this season is its balance and depth. That's been particularly evident through the first eight games of the season (counting the exhibitions), with six different players from all five floor positions and all four classes leading the team in scoring.

Double Trouble

Another example of Notre Dame's balance this season is seen in its point distribution. No fewer than nine of the 11 Irish players on this year's roster have scored in double figures at least once this season, with only sophomore center Erica Williamson and senior guard Amanda Tsipis yet to crack the 10-point mark.

Notre Dame also has had at least five doublefigure scorers in the past three games. It's believed to be the first time in school history (and certainly the first time in the Muffet McGraw era) the Irish have pulled off that feat, although records are incomplete prior to the 1983-84 season.

Protecting The Pill

Notre Dame has gotten off to a strong start this season, thanks in large part to its ability to take care of the basketball. The Irish are averaging just 12.3 turnovers per game and have yet to commit more than 16 giveaways this year. On the flip side, Notre Dame is forcing 24.7 turnovers per night, resulting in a BIG EAST Conference-best +12.33 turnover margin (a full +5.33 better than second-place Connecticut).

The Irish took ball protection to a new level in their loss at No. 3 Maryland on Nov. 16. Notre Dame set a school record with only three turnovers against the Terrapins, with two of those giveaways coming on offensive fouls. The previous school record for fewest turnovers was six, set on Feb. 12, 2006 at DePaul.

With only three turnovers, it's probably comes as no surprise that Maryland did not register a steal against Notre Dame. However,

what is surprising is that it was the first time in the 31-year history of the Irish program that an opponent did not record a steal against Notre Dame. Several opponents had only one steal vs. the Irish, with the most recent being Boston College on March 19, 2006 in the first round of the NCAA Tournament (played at West Lafayette,

Keeping It On The Plus Side

Notre Dame has registered a positive assist-toturnover ratio in five of its six games this season, only finding the red in its Nov. 13 win over Western Kentucky (12 assists, 15 turnovers).

For the year, the Irish rank second in the BIG EAST with a 1.49 assist-to-turnover ratio, trailing only second-ranked Connecticut (1.63). Notre Dame also has assisted on 53.1 percent of its field goals this year (110 assists on 207 baskets), ranking third in the conference with 18.33 assists per game.

Off And Running

Notre Dame has wasted little time in jumping ahead of its opponents this season. In four of their five wins, the Irish have opened up a double-digit lead less than 10 minutes into the game, while a 20-0 run late in the first half at Central

Michigan put that victory on ice as well.

Even in its lone defeat at third-ranked Maryland, Notre Dame

ND First-Half Scoring Runs Miami (Ohio) 30-4 (20:00 to 9:30) W. Kentucky 18-5 (20:00 to 12:59) @ Maryland 10-0 (18:47 to 15:47) @ C. Michigan 20-0 (5:37 to 1:04) Boston College 18-4 (20:00 to 13:57) Canisius 14-0 (11:39 to 6:50)

made a statement early with a 10-0 run in the first five minutes of action and led by as many as five points in the first half before the Terrapins rallied back for the win.

Polling Station

Notre Dame is ranked 22nd in this week's Associated Press Top 25 poll, climbing one spot from the previous survey.

Notre Dame now has been ranked in the AP poll for 143 weeks during the program's history, with every one of those appearances coming in the Muffet McGraw era, McGraw now ranks 14th among all active NCAA Division I head coaches

AP Poll Appearances Active D-I Coaches Summitt (Tenn) 526

418

Landers (UGa)

3.	Stringer (RU)	360
13.	Blair (TAMU)	175
14.	♦McGraw (ND)	143
15.	Larry (ODU)	127
All	-Time D-I Coac	hes
1.	Summitt (Tenn)	526
2.	Landers (UGa)	418
3.	Conradt (Texas)	395
23.	Washington (KU)	176
24.	Blair (TAMU)	175
25	♦McGraw (ND)	143

NOTE: totals through Nov. 26 poll

for weeks in the AP poll, and with this week's poll selection, she moves into sole possession of 25th place all-time in that category, breaking a tie with retired Colorado mentor Ceal Barry.

The Irish also are appearing in the ESPN/USA Today coaches poll for the third consecutive week on Nov. 20, checking in at No. 23 after placing 24th in the previous poll.

(Nearly) Crowded House

Fewer than 1,000 tickets remain for Sunday's

2007-08 Saturday

Trailing at the half

Commit fewer turnovers

In blue iersevs

In green jerseys

Day of the Week Sunday Monday Tuesday Wednesday Thursday Friday

Time of Game Day games (before 6 p.m local time) 1-0 Night games (6 p.m. or later local time)

Home games	4-0
Road games	1-1
Neutral site games	0-0
Halftime score	
Leading at the half	5-0
Tied at the half	0-0

Rebounding margin	
Grab more rebounds than opponents	4-0
Grab same number of rebounds as opponents	0-0
Grab fewer rebounds than opponents	1-1

Field goal shooting	
Higher pct. than opponent	5-0
Lower pct. than opponent	0-1
Shoot 45% or better	4-0
Shoot less than 45%	1-1
Hold opponent under 40%	5-0

Free throw margin	
Make more free throws	3-0
Make same number of free throws	1-C
Make fewer free throws	1-1
Tumanan	

Odminic same number of turnovers	0-0
Commit more turnovers	0-0
Miscellaneous	
Vs. Top 25 (AP or ESPN/USA Today polls)	0-1
On television	0-0
In white jerseys	4-0
In alternate white iersevs	0-0

Margin of Victory	
1-5 points	0-0
6-10 points	0-0
11-15 points	0-0
16-20 points	1-1
21+ points	4-0
In overtime games	0-0

in overtime games	0-0
Conference Affiliation	
Atlantic Coast	1-1
Atlantic 10	0-0
BIG EAST	0-0
Big Ten	0-0
Horizon League	0-0
Metro Atlantic Athletic	1-0
Mid-American	2-0
Northeast	0-0
Southeastern	0-0
Summit League	0-0
Cup Dolt	1 0

Summit League	0-0
Sun Belt	1-0
Month	
November	5-1
December	0-0
January	0-0
February	0-0
March	0-0





The BIG EAST Conference women's basketball coaches will hold five media teleconferences during the 2007-08 season. In a slight departure from last year, the teleconference schedule now features all 16 head coaches every other Thursday during conference play (including the final call which will occur prior to the BIG EAST Championship). Each head coach will be available for 5-8 minutes in a scheduled format. Media representatives wishing to participate in the teleconference should call (913) 981-5533 to enter the call. Notify the operator that you are part of the BIG EAST Women's Basketball Conference Call.

Teleconferences for this season will begin at 10 a.m. (ET) and will be held on: Jan. 10, Jan. 24, Feb. 7, Feb. 21 and March 6 (pre-championship).

Here is a complete listing of the times when each BIG EAST coach will be available (all times Eastern and subject to change):

10:00 a.m. - Quentin Hillsman, Syracuse

10:06 a.m. - Jose Fernandez, South Florida

10:12 a.m. - Muffet McGraw, Notre Dame

10:18 a.m. - Phil Seymore, Providence

10:24 a.m. - Jeff Walz, Louisville

10:30 a.m. - Harry Perretta, Villanova

10:36 a.m. - Phyllis Mangina, Seton Hall

10:42 a.m. - Agnus Berenato, Pittsburgh

10:48 a.m. - Geno Auriemma, Connecticut

10:54 a.m. - J. Kelley Hall, Cincinnati

11:00 a.m. - Terri Williams-Flournoy, Georgetown

11:06 a.m. - Doug Bruno, DePaul

11:12 a.m. - Mike Carey, West Virginia

11:18 a.m. - Kim Barnes Arico, St. John's

11:24 a.m. - Terri Mitchell, Marquette

11:30 a.m. - C. Vivian Stringer, Rutgers

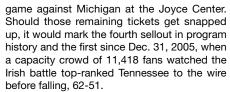
Once again this season, the coaches' teleconference will be available via the BIG EAST Conference web site. Users can listen to the question and answer session live or replayed in conjunction with CSTV Online — check the BIG EAST web site (www. bigeast.org) for details. A special replay number also is available 24 hours a day after the calls are completed. Dial (402) 222-9928 for the replay and enter the passcode 1461463.

Top Joyce Center Crowds

iop object contor ordered					
Rk.	Date	Opponent	Result	Atten.	
T1.	1/15/01	#1 Connecticut	W, 92-76	11,418*	
T1.	2/24/01	Georgetown	W, 65-53	11,418*	
T1.	12/31/05	#1 Tennessee	L, 51-62	11,418*	
4.	2/10/02	#16 Boston College	W, 60-44	9,676	
5.	3/19/01	Michigan (NCAA)	W, 88-54	9,597	
6.	12/3/06	Indiana	L, 51-54	9,494	
7.	1/4/03	#7 Purdue	L, 54-71	9,483	
8.	1/26/02	#16 Virginia Tech	W, 64-57	8,878	
9.	2/14/04	Providence	W, 81-51	8,760	
10.	1/13/04	#4 Connecticut	W, 66-51	8,574	
11.	1/29/02	Syracuse	W, 71-46	8,571	
12.	3/17/01	Alcorn St. (NCAA)	W, 98-49	8,553	
13.	1/20/03	#3 Connecticut	L, 53-72	8,265	
14.	2/19/06	#8 Connecticut	L, 64-79	8,193	
15.	1/12/92	#2 Tennessee	L, 82-85	8,134	
16.	11/18/01	Valparaiso	W, 42-35	7,960	
17.	2/26/05	West Virginia	W, 82-57	7,935	
18.	1/5/02	Providence	W, 72-66	7,804	
19.	2/26/02	Villanova	L, 45-48	7,785	
20.	2/19/02	West Virginia	W, 72-63	7,709	
* - in	* - indicates capacity crowd // rankings from AP poll				

* - indicates capacity crowd // rankings from AP poll

Boldface indicates game played this season



Even if not another ticket is sold for the Michigan game, it already will go down as the fourth-largest crowd in school history and the fourth audience of 10,000 fans in the Notre Dame women's basketball record books. A full rundown of the top crowds in Joyce Center history can be found in the sidebar on page 7 of this notes package.

No Easy Road

Notre Dame has always played a difficult schedule, using it as a means of preparation for future tests in both the BIG EAST Conference and the postseason. However, this year's slate could be one of the more rugged ones in recent memory.

With the addition of third-ranked Maryland to the docket in the Preseason WNIT semifinals, the Irish now will face four of the top five teams (including the top three) in the latest Associated Press poll. Still to come this season are No. 1 Tennessee (Jan. 5 at the Joyce Center), No. 2 Connecticut (Jan. 27 at the Joyce Center) and No. 5 Rutgers (Feb. 19 in Piscataway, N.J.). The top three teams in the poll have combined to win three of the past four national championships, with Tennessee currently holding the hardware.

Leave The Driving To Us

The Nov. 20 game at Central Michigan was the first of only four road contests for the Irish prior to the end of the calendar year. Even more notable — all four road games will be played no further than 200 miles from the Notre Dame campus, either within the state of Indiana or in neighboring states (Michigan or Ohio).

Allen Named To Preseason WNIT All-Tournament Team

Senior guard **Charel Allen** earned a spot on the Preseason WNIT All-Tournament Team after averaging 13.3 points and 5.7 rebounds in Notre Dame's three tournament games. Allen is the fourth Irish player in history to be named to the squad, joining **Katryna Gaither** (1996), **Megan Duffy** (2004) and '04 Most Valuable Player **Jacqueline Batteast**.

Guess Who's Back ... Back Again?

Junior guard **Lindsay Schrader** looked very sharp in her return to action on Nov. 9 vs. Miami (Ohio). In her first meaningful game in nearly 20 months, Schrader scored exactly one point for every month she was out, finishing with 20 points on 10-of-12 shooting, converting her first six shots before the game was eight minutes old. The Bartlett, Ill., native wound up playing just 17 minutes against the RedHawks, resulting in the first "point-a-minute" game of her career.

Game #6 Recap: Canisius

Sophomore guard Ashley Barlow scored 18

points, senior guard **Charel Allen** added a season-high 17 points and No. 22/23 Notre Dame used a pressing defense to open a big first-half lead and beat Canisius 93-47 on Tuesday night at the Joyce Center.

The Fighting Irish (5-1) forced 29 turnovers and held the Golden Griffins (3-2) to a season-low 34 percent shooting. The Irish also outscored Canisius 50-12 inside and had a 46-28 rebounding edge.

Freshman forward **Devereaux Peters** added 12 points, and junior guard **Lindsay Schrader** and freshman guard **Brittany Mallory** added 10 points each for the Irish, who shot 51 percent. **Laura Buetow** and **Amanda Cavo** led Canisius with 10 points each.

After the Irish quickly took an 8-0 lead, the Golden Griffins answered with an 8-0 run of their own. But they couldn't keep up when the Irish began pressing full court. The first trip down the court, **Micayla Drysdale** missed a three-pointer she put up just as the shot clock expired.

The Irish then went on a 25-6 run, with seven players scoring. During one five-minute scoreless drought, the Griffins turned the ball over seven times on nine possessions, including three traveling calls. Canisius only got off two shots during that spurt and one of them was blocked by Erica Williamson.

The Irish forced 18 turnovers in the first half, including 11 steals, to open a 49-22 halftime lead. Notre Dame won its third straight game by at least 30 points, the first time that's happened since January 1999.

Noting The Canisius Game

- Notre Dame posted its third consecutive game with at least 88 points, the first time that's happened since Jan. 23-30, 1999, when the Irish strung together four such victories against St. John's (99-60), Syracuse (94-61) and Providence (97-59).
- The Irish had five double-figure scorers for the third consecutive game, a feat that is believed to be a first in program history (records incomplete prior to 1983-84).
- For the third time in six games this season, all 11 Notre Dame players on the roster scored points (also vs. Miami-Ohio and Central Michigan).
- The Irish forced at least 25 turnovers for the third time this season (also Western Kentucky and Boston College).
- Notre Dame registered double-digit steals for the third consecutive game and fourth time this season — in the past three games, the Irish are averaging 15.7 steals per game.
- Notre Dame knocked down a season-high six three-pointers on a season-best .400 three-point percentage.
- The Irish shot better than 50 percent for the third time this season (also Miami-Ohio and Central Michigan).
- Notre Dame has limited its last three opponents to an average of 48.7 points per game and a .200 three-point percentage (7-of-35).
- The Irish now are 22-0 all-time at home (41-3 overall) against New York schools.
- Notre Dame has won 16 of its last 17 games (11 in a row) vs. first-time opponents, includ-



ing a perfect 9-0 record at home in that time (2000-01 to present).

- Sophomore guard Ashley Barlow dished out a career-high six assists, topping her old mark of four dimes, set on four occasions (most recently vs. California in the first round of the NCAA Tournament on March 18,
- Junior guard Lindsay Schrader tied her career high with four assists, the fifth time she's had that total (most recently at Cincinnati on Feb. 25, 2006).
- Freshman forward Devereaux Peters tied her season high with 12 points and blocked at least three shots for the third time this
- Freshman guard Brittany Mallory scored in double figures for the second consecutive game and delivered a season-high three assists.

Irish Picked Fifth In BIG EAST Poll

Notre Dame was projected to finish fifth in the BIG EAST Conference this season, according to a preseason vote of the league's 16 head coaches that was announced Oct. 25 during BIG EAST Women's Basketball Media Day at the ESPNZone in New York City. The Irish collected 165 points, with Connecticut (15 first-place votes, 225 points), Rutgers (one first-place vote, 211 points), West Virginia (186 points) and Pittsburgh (169 points) joining Notre Dame

Senior guard Charel Allen was one of 11 players selected to this year's Preseason All-BIG EAST Team. Allen averaged a team-high 17.0 points and 6.2 rebounds per game last season and ranked second in the BIG EAST with 19.3 points per game in league play. She went on to earn first-team all-BIG EAST and honorable mention All-America laurels. while helping the Irish go 20-12 and reach the second round of the NCAA Tournament.

Half And Half

During the past eight seasons, Notre Dame has been nearly unbeatable when it has the lead at halftime. The Irish are 129-12 (.915) since the start of the 2000-01 campaign when they go into the dressing room with the lead, including wins in 57 of their last 63 such contests. Notre Dame has opened this season with five victories in as many games after taking the lead to the locker room.

The Best Offense Is A Good Defense...

During the past 13 seasons, Notre Dame has discovered that a solid defensive effort can almost certainly guarantee a victory. In fact, since the beginning of the 1995-96 season (Notre Dame's first in the BIG EAST Conference), the Irish have an amazing 173-10 (.945) record when they hold their opponents to less than 60 points in a game. Notre Dame added to this trend in all five of its wins this season.

...But Sometimes You Have To Score If **You Want To Win**

Not resting solely on its defensive laurels,

Notre Dame also seemingly has found the magic mark when it comes to outscoring its opponents. During the past 13 seasons (1995-96 to present), the Irish are 104-3 (.972) when they score at least 80 points in a game. The only blemishes on that record are a pair of overtime losses to Texas A&M (88-84) and Michigan State (87-83) in 1995 and a 106-81 loss to Connecticut in 1998.

Notre Dame has topped the 80-point mark four times this season, winning all four contests (Miami-Ohio, Central Michigan, Boston College and Canisius).

Now That's A Home Court Advantage

One of the hallmarks of Notre Dame's success has been its stellar play at home. In fact, the Irish have been virtually untouchable at home in recent years, winning 153 of their last 171 games (.895) at the 11,418-seat Joyce Center, including winning streaks of 51 and 25 games in that span. Notre Dame also has an 87-13 (.870) record in BIG EAST Conference play at the Joyce Center, sporting a 31-game league winning streak at home before it ended with a 48-45 loss to Villanova in the '02 home finale.

The Irish have been particularly strong when it comes to non-conference games at home, winning 68 of their last 73 non-BIG EAST contests (.932) at the Joyce Center, dating back to the 1994-95 season. Four of the losses in that span came at the hands of Big Ten Conference opponents - Wisconsin in 1996 (81-69), Purdue in 2003 (71-54), Michigan State in 2004 (82-73, ot) and Indiana in 2006 (54-51) - with the fifth defeat coming to Tennessee in 2005 (62-51). The Purdue loss also snapped a 33-game non-conference home winning streak which began after the UW setback.

Since its inaugural season in 1977-78, Notre Dame has played all of its games at the Joyce Center, posting a 303-79 (.793) record at the venerable facility. Three times (1999-2000, 2000-01 and 2003-04), the Irish went a perfect 15-0 at home, setting a school record for home wins in a season. For the third time in four years, and the second consecutive season, Notre Dame will equal the most regular-season home games (16) in school history. However, in 2004-05, the Irish played host to all four rounds of the Preseason WNIT before its regular 12-game home slate began. Notre Dame also played two Preseason WNIT games at home this season, in addition to its previously-scheduled 14-game Joyce Center

Notre Dame On The Small Screen

Notre Dame will have a school-record 22 regular-season games televised during the upcoming 2007-08 season. Highlighting this year's television schedule are nine nationallytelevised Irish women's basketball contests, including one appearance on CBS (Jan. 5 vs. Tennessee), four games on the ESPN family of networks, and another four contests on CSTV.

In addition, Notre Dame has expanded its broadcast reach globally on the Internet. All Irish home games (11 regular-season, two exhibition) that have not been selected for

Notre Dame head coach Muffet McGraw announced Nov. 14 that three of the country's top high school studentathletes have chosen to continue their academic and athletic careers with the Irish, each signing a National Letter of Intent to attend Notre Dame beginning in the fall of 2008. Natalie Novosel (last name pronounced KNOW-vuh-sell), a 5-11 guard from Lexington, Ky. (Lexington Catholic High School), Erica Solomon, a 6-2 power forward from Oak Park, Mich. (Detroit Country Day School) and Kellie Watson, a 6-2 small forward from Ionia, Mich. (Ionia High School) all committed to the Irish during the early signing period.

All three student-athletes are rated among the top 35 players in the country by various national recruiting services. The four major recruiting outlets all have ranked this year's Irish class among the top 25 in the nation (peaking at eighth by Dan Olsen Collegiate Girls Basketball Report) with an average ranking of 15th. As a result, Notre Dame now has fielded a Top 25 recruiting class for the 12th consecutive year, a streak only two other schools (Connecticut and Tennessee) can match.

A capsule look at the three newest additions to the Notre Dame women's basketball program follows:

NATALIE NOVOSEL, 5-11, Guard

(Lexington, Ky./Lexington Catholic HS) Statistics/Records: 17.9 ppg., 8.5 rpg., 4.4 apg., 3.8 spg., .583 FG% (13th in state), .787 FT% (20th in state) last season at Lexington Catholic High School in Lexington, Ky. ... began playing on LCHS varsity as an eighth-grader \dots has led team to state titles in 2005 and 2006 ... team posted 36-1 record in 2004-05 and was ranked as high as sixth in USA Today Super 25 poll: team went 35-1 in 2005-06 and peaked at third in USA Today Super 25 poll ... team compiled 30-4 record last season before being upset in regional title game ... posted career single-game highs of 31 points, 15 rebounds, 11 steals and nine assists during her prep tenure ... averaged 12.4 points and 6.1 rebounds per game as a sophomore ... played for Tennessee Flight Silver AAU squad (formerly coached by Matt Insell) that won a pair of titles this past summer - prestigious End of the Trail tournament in Oregon City, Ore., (Novosel hit two free throws with six seconds left to seal semifinal win), and Midwest Showdown in Mason, Ohio.

Awards/Honors: Ranked 32nd in nation by All-Star Girls Report ... ranked 43rd in nation/four-star player (13th among guards) by Hoopgurlz.com ... ranked 47th in nation by Blue Star Basketball ... ranked 71st in nation (11th among off-guards) by Dan Olson Collegiate Girls Basketball Report ... two-time Street & Smith's preseason honorable mention All-American ... two-time all-state selection ... preseason candidate for 2008 Kentucky Miss Basketball.

ERICA SOLOMON, 6-2, Power Forward

(Oak Park, Mich./Detroit Country Day)

Statistics/Records: 15.0 ppg., 12.0 rpg., 5.0 bpg. as a sophomore at Detroit Country Day School in Beverly Hills, Mich. ... limited much of last season while recovering from knee injury (torn ACL in February 2006) ... not often seen by recruiting services because Michigan had fall basketball season prior to 2007-08

Awards/Honors: Ranked 18th in nation (fifth among power forwards) by Dan Olson Collegiate Girls Basketball Report ranked 52nd in nation by Blue Star Basketball ... ranked 68th in nation by All-Star Girls Report ... ranked 70th in nation/four-star player (seventh among posts) by Hoopgurlz.com two-time Street & Smith's preseason honorable mention All-America selection ... three-time all-state selection (first team in 2006) ... three-time all-county selection ... adidas Top Ten Camp Upperclass All-Star (2007) ... helped team to Class B state title as a freshman in 2004-05 ... team has been ranked nationally in *USA Today* Super 25 poll each of her three seasons to date ... preseason candidate for 2008 Michigan Miss Basketball ... played AAU ball with Motor City Suns, coached by Willie Riley.

KELLIE WATSON, 6-2, Small Forward (Ionia, Mich./Ionia HS)

Statistics/Records: 19.0 ppg., 8.0 rpg., 3.0 bpg., .486 FG% during three-year prep career at Ionia High School in Ionia, Mich. ... averaged 23.9 points, 8.5 rebounds and 3.0 blocks per game last season despite playing only 14 games due to shoulder surgery (since recovered completely) ... owns school record for career points (1,160 entering senior season) and points in a single game (41) ... led state of Michigan in three-point percentage as a freshman (.452) ... once scored 52 points in Michigan 11U AAU game ... not often seen by recruiting services because Michigan had fall basketball season prior to 2007-08 ... also a standout softball player who holds single-season school records for doubles (86) and triples (27).

Awards/Honors: Ranked 35th in nation (sixth among small forwards) by Dan Olson Collegiate Girls Basketball Report . 2006 Lansing State Journal Player of the Year ... 2006 Lansing State Journal Dream Team ... three-time all-state selection ... three-time all-city choice ... three-time all-conference honoree ... preseason candidate for 2008 Michigan Miss Basketball ... also lauded for her play on the softball diamond, as two-time all-state, three-time all-city and threetime all-conference pick.



Academics





Notre Dame Student-Athletes Rank Among Nation's Best

Eighteen of 22 athletics programs at the University of Notre Dame compiled graduation rates of 100 percent, and none were below 90 percent, according to the third year of Graduation Success Rate measurements developed by the NCAA and released Oct. 3.

None of the 120 Division I-A football-playing programs in the country had a higher percentage of 100 GSR scores than did Notre Dame with its .818 figure.

NCAA figures showed that, among Notre Dame's men's sports, baseball, cross country/track, fencing, ice hockey, soccer, swimming and tennis achieved 100 percent GSR scores. Lacrosse scored 97 percent, football scored 93 percent, golf was 91 percent and basketball was 91 percent. The same seven Irish men's programs also scored 100 percent in both the 2005 and 2006 data.

All 11 Irish women's programs posted a GSR of 100 percent — basketball, cross country/frack, fencing, golf, lacrosse, rowing, soccer, softball, swimming, tennis and volleyball. That's one more perfect score than a year ago for the Irish women, after soccer scored a 94 percent GSR in 2006.

Rowing, like men's lacrosse, was included for the first time last year in 2006 for Notre Dame, because the University offered grants in aid during the years covered in the survey. Beyond rowing, the other nine Irish women's programs earning 100 percent ratings in 2006 also earned 100 percent figures in 2005.

In 2005, among the 119 NCAA Division I-A football-playing institutions, Notre Dame had the highest percentage of its sports with 100 percent scores, with a .800 figure (16 of 20). The 2006 data put Notre Dame's percentage at .773 (17 of 22), to rank second behind the U.S. Naval Academy. The 2007 data put Notre Dame's percentage at .818 (18 of 22), which again ranks number one.

The GSR was created two years ago by the NCAA to more accurately reflect actual graduation rates by including transfer data in the calculation. The graduation rate methodology used by the Department of Education counts all student-athletes who transfer from or leave an institution for any reason as non-graduates from their initial school, even if they leave in good academic standing.

The 2007 national GSR for Division I-A is 77 percent, the same as a year ago (up one percent from 76 in 2005).

The 2007 GSR data is based on entering classes from 1997 to 2000. The 2006 GSR data was based on entering classes from 1996 to 1999. The 2005 first-year GSR data was based upon the entering classes from 1995 to 1998.

Academic All-Americans

Entering the 2006-07 academic year, Notre Dame ranks second in the nation with 176 Academic All-America® selections, including 14 last year alone. The Academic All-America® Program is administered by the College Sports Information Directors of America (CoSIDA), whose membership votes on the award winners, and the program is sponsored this year by ESPN The Magazine.

The Notre Dame women's basketball program has produced five Academic All-America® honorees in its 30-year history, with those five players winning a total of seven citations. In addition, two-time first-team Academic All-America® pick **Ruth Riley** was tapped as the 2001 Academic All-America® Women's Basketball Team Member of the Year, as well as the Academic All-America® Team Member of the Year. Riley also is one of only 10 student-athletes in Notre Dame history to earn All-America and Academic All-America® honors twice in her career.

In 2006, **Megan Duffy** was named a first-team Academic All-America® selection, becoming the second Irish player ever to attain that distinction. Duffy graduated in May 2006 with a 3.576 grade-point average (GPA) and a degree in psychology and computer applications from Notre Dame's College of Arts and Letters. She also garnered Dean's List honors in four of her final five semesters (spring 2004, fall 2004, spring 2005, fall 2005).

ND Women's Basketball Academic All-Americans

IND WUITELL S Daskemall A	Caucillic All-Allicitcalis
Megan Duffy	2006 (First Team)
Maggie Lally	1980, 1981 (Second Team)
Shari Matvey	1981 (Second Team)
Ruth Riley	2000, 2001* (First Team)
Mary Beth Schueth	1983 (Second Team)

^{* =} also Academic All-America® Women's Basketball Team Member of the Year and Academic All-America® Team Member of the Year

commercial TV coverage will be televised live on the official Notre Dame athletics web site, *UND.com*.

This year's TV slate continues a recent trend that has seen the Irish become a regular fixture on television. Since the start of its 2000-01 NCAA championship season (and including this year's broadcasts to date), Notre Dame now has played in 96 televised games, including 52 that were broadcast nationally.

Oh Captain, My Captain

Senior guards **Charel Allen, Tulyah Gaines** and **Amanda Tsipis** are team captains for the 2007-08 season. Gaines is in her second year as a captain for the Irish, while Allen and Tsipis are first-time captains. All three players received the captain's honor through a vote of their teammates prior to the season.

Joyce Center Arena Renovation On Tap

On Oct. 3, 2007, Notre Dame announced that construction on the Joyce Center arena addition and renovation will begin in September 2008. The University has selected the architects for the project, and they currently are in the process of completing final design plans.

The first phase of the project, to begin next September, involves construction of a new three-story structure at the south end of the arena. That structure will include a new two-story lobby, the Notre Dame ticket operations (approximately 4,500 square feet) and a varsity shop to sell apparel and souvenirs (approximately 3,000 square feet), in addition to a new club seating and hospitality area.

Replacement of the Joyce Center arena seating, including installation of chair-back seating throughout the arena, is expected to take place after the University's Commencement Exercises in May 2009. The project is scheduled for completion in January 2010. The arena is expected to re-open by mid-October 2009, in time for the start of the men's and women's basketball seasons and the end of the women's volleyball season.

The University announced last October that this \$26.3 million project had received a \$12.5 million leadership gift from Notre Dame alumnus and Trustee **Philip J. Purcell III.** A month later, another major gift of \$5 million from Notre Dame graduate **Vincent J. Naimoli** was announced.

The arena will be named Purcell Pavilion at the Joyce Center — and the new club/hospitality area and two outdoor patios will be named for the Naimoli family.

Irish Fans Crave A Big Mac Attack

Notre Dame has introduced a new promotion this season, offering fans a coupon for a free Big Mac from South Bend-area McDonald's restaurants if the Irish score at least 88 points in a game. The coupons are issued at the Joyce Center gates as fans leave the arena following the game.

This season's burger watch already is at five, as the Irish have hit the 88-point mark in exhibition wins over Southern Indiana and Hillsdale, as well as regular-season victories over Miami (Ohio), Boston College and Canisius.

It's probably also not a surprise that the Notre Dame player with the most "Big Mac baskets" this season has the same initials as that of

ND's "Big Mac Baskets"
So. Indiana Williamson FG
Hillsdale Mallory FT
Miami (Ohio) Barlow FG
Boston Coll. Mallory FG
Canisius Mallory 3FG

the tasty burger — freshman guard **Brittany Mallory**, who has sent the crowd home happy (and presumably with full bellies) three times, including the past two home games.

Promotional Corner

Here's a rundown of some upcoming promotions and giveaways at future Notre Dame women's basketball games this season. Tickets may be purchased in advance at the Irish athletics ticket office (second floor of the Joyce Center through Gate 1; 574-631-7356), on game day at the Gate 10 ticket windows of the Joyce Center, or via the Internet at Notre Dame's official athletics web site (UND.com). Please note — additional promotions and giveaways may be added at a later date, so consult the Notre Dame promotions web site (www.notredamepromotions.com) for the latest information:

Dec. 2 vs. Michigan — Take A Kid To The Game Day (\$3 tickets for all kids) ... Girl Scout Day ... Clancy's Kids Club Day (free admission to Kids Club members and up to three guests) ... Irish women's basketball sophomore/junior trading cards to first 1,000 fans, courtesy of WBND-TV ... postgame autograph session courtside with selected Notre Dame players.

Next Game: Bowling Green

Notre Dame heads back on the road for a pair of games next week, beginning Wednesday with a 7 p.m. (ET) contest at Bowling Green. The Irish and Falcons will look to duplicate last year's thrilling contest, which was one of the highlights of the non-conference season, with Notre Dame outlasting BG, 85-81 in overtime at the Joyce Center.

Despite losing six seniors, including four starters, from last year's NCAA Sweet 16 club, Bowling Green is a perfect 6-0 this year after winning the Cornell Classic with a 70-54 win over the host school on Saturday afternoon. The Falcons will be hosting Notre Dame for the first time since Nov. 23, 1996, when the Irish claimed an 85-70 win at Anderson Arena.







Notre Dame on the 2007-08 BIG EAST Conference and NCAA statistical leaderboards

Individual Statistics							
		BI	G EAST - All Games		NCAA Division I		
Category	Ra	ank	Leader	Rank	Leader		
Scoring (Top 30 BIG EAST / Top 5	0 NCA	A)					
Ashley Barlow 1	3.7	17	27.0, Angel McCoughtry, UL				
Charel Allen 1	3.0 t	:-21					
Charel Allen 1	2.3	27					
Offensive Rebounds (Top 15 BIG I	EAST)						
Devereaux Peters 3	.00 t	:-14	5.67, Jill Stephens, UC				
Assist/Turnover Ratio (Top 15 BIG	EAST /	/ Top	30 NCAA)				
	.22	t-6	5.25, Tia Grant, VU				
Charel Allen 2	.22	t-6					
Steals (Top 15 BIG EAST / Top 30	NCAA))					
Charel Allen 2	.17	11	4.40, Angel McCoughtry, UL				
	.00 t						
Blocked Shots (Top 15 BIG EAST	/ Top 3	0 NC	AA)				
Devereaux Peters 2	.67	2	3.00, Kia Vaughn, RU				
		<u>-11</u>					
Field Goal Percentage (Top 15 BIG	EAST	/ Top	30 NCAA)				
Ashley Barlow .5	540	11	.667, Maya Moore, UCONN				
	515 t						
Free Throw Percentage (Top 15 Bl	G EAS	T / To	p 30 NCAA)				
Ashley Barlow .9	913	3	.964, Tenishia Benson, UC				

BIG EAST statistics through games of Nov. 29

NCAA statistics out of 326 Division I teams (first national report released Dec. 4)

bold = BIG EAST leader OR NCAA Top 20

Team Statistics

Italii Statistics		R	IG EAST - All Games		NCAA Division I	
Category			Leader	Dank	Leader	
Scoring Offense	85.0		85.0, Notre Dame	nalik	Leauei	
Scoring Defense	55.0	<u>I</u>	41.7, Connecticut			
		- 1				
Scoring Margin	+30.0	2	+40.8, Connecticut			
FT Percentage	.652 (73-112)	9	.784, Pittsburgh			
FG Percentage	.479 (207-432)	3	.529, Connecticut			
FG Pct. Defense	.352 (118-335)	7	.304, Rutgers			
3-Point FG Pct.	.288 (23-80)	13	.390, West Virginia			
3-Point FG Pct. Def.	.292 (26-89)	10	.182, Connecticut			
3-Point FG Made	3.83	13	10.33, Villanova			
Rebounding	43.2	6	51.5, Syracuse			
Opponent Rebounding	37.5	11	29.0, Louisville			
Rebounding Margin	+5.7	10				
Offensive Rebounds	18.33	4	22.50, Syracuse			
Defensive Rebounds	24.83	10	29.33, Cincinnati			
Blocked Shots	4.83	4	5.43, Providence			
Assists	18.33	3	23.67, Connecticut			
Steals	12.67	2	14.80, Marquette			
Turnover Margin	+12.33	1	+12.33, Notre Dame			
Turnover Average	12.33		not kept			
Assist/Turnover Ratio	1.49	2	1.63, Connecticut			
Personal Fouls	17.33		not kept			

BIG EAST statistics through games of Nov. 29 NCAA statistics out of 326 Division I teams (first national report released Dec. 4)

bold = BIG EAST leader OR NCAA Top 20







2007-08 University of Notre Dame Women's Basketball Results

Overall Record: 5-1 (Home: 4-0, Away: 1-1, Neutral: 0-0); BIG EAST Conference Record: 0-0

	Notre	Dame	Highs		
--	-------	------	-------	--	--

Date ND NR	Opp NR	Opponent	Tim	e/Result	Streak	Record	BEC	Scorer	Rebounder	Assists	Attendance
Nov. 9 24/rv		(1) MIAMI (OHIO)	W	98-50	W1	1-0		Schrader-20	Williamson-9	Lechlitner-6	6,034
Nov. 13 23/25		(1) WESTERN KENTUCKY	W	78-59	W2	2-0		Barlow-18	Peters-8	Gaines-5	5,250
Nov. 16 23/25	3/3	(1) at Maryland	L	59-75	L1	2-1		Allen-16	Schrader-8	three with 2	5,596
Nov. 20 23/24		at Central Michigan	W	94-41	W1	3-1		Bruszewski-13	Barlow-11	two with 3	771
Nov. 24 23/24		BOSTON COLLEGE	W	88-58	W2	4-1		Schrader-16	Schrader-8	Allen-8	5,960
Nov. 27 22/23		CANISIUS	W	93-47	W3	5-1		Barlow-18	Barlow-7	Barlow-6	5,593
Dec. 2		MICHIGAN	2 p	o.m. ET							
Dec. 5		at Bowling Green	7 p	o.m. ET							
Dec. 8		at Purdue ^{BTN}	4 p	o.m. ET							
Dec. 12		VALPARAISO	7 p	o.m. ET							
Dec. 21		at IUPUI	7 p	o.m. ET							
Dec. 29		SAINT FRANCIS (PA.)	2 p	o.m. ET							
Jan. 2		at Richmond	7 p	o.m. ET							
Jan. 5		TENNESSEECBS	2 p	o.m. ET							
Jan. 8		 at Louisville^{CSTV} 	7 p	o.m. ET							
Jan. 13		 at West Virginia^{ESPNU} 	No	oon ET							
Jan. 16		 VILLANOVA 	7 p	o.m. ET							
Jan. 19		 at Georgetown^{BETV} 	2 p	o.m. ET							
Jan. 22		DePAUL ^{CSTV}	8 p	o.m. ET							
Jan. 27		 CONNECTICUT^{ESPN2} 	7 p	o.m. ET							
Jan. 30		 PROVIDENCE 	7 p	o.m. ET							
Feb. 2		 at Cincinnati 	3 p	o.m. ET							
Feb. 10		PITTSBURGHESPN2	2 p	o.m. ET							
Feb. 13		 MARQUETTE^{CSTV} 	7 p	o.m. ET							
Feb. 16		 at Syracuse 	7 p	o.m. ET							
Feb. 19		 at Rutgers^{CSTV} 	8 p	o.m. ET							
Feb. 24		 at DePaul^{ESPNU} 		o.m. CT							
Feb. 27		 SOUTH FLORIDA 	7 p	o.m. ET							
March 1		 SETON HALL 	2 p	o.m. ET							
March 3		• at St. John's	7 p	o.m. ET							
BIG EAST Cham	pionship (Ha	artford, Conn Hartford Civ	vic Ce	enter)							
March 8		BIG EAST First Round BETV		TBA							
March 9		BIG EAST Quarterfinals ESPNU		TBA							
March 10		BIG EAST Semifinals ESPNU	6/8	p.m. ET							
March 11		BIG EAST Final ^{ESPN2}	7 p	o.m. ET							

NCAA Tournament — First & Second Rounds (Sites: Albuquerque, Baton Rouge, Bridgeport, College Park, Des Moines, Norfolk, Stanford and West Lafayette)

March 22-23 First Round SPN/ESPN2 TBA
March 24-25 Second Round SPN/ESPN2 TBA

NCAA Tournament - Regionals (Sites: Greensboro, New Orleans, Oklahoma City and Spokane)

March 29-30 Regional Semifinals ESPN/ESPN2 TBA
March 31-April 1 Regional Finals ESPN/ESPN2 TBA

NCAA Women's Final Four — Tampa, Fla. (St. Pete Times Forum)

April 6 National Semifinals ESPN TBA

April 8 National Championship ESPN TBA

• = indicates BIG EAST Conference game

(1) = Preseason WNIT (semifinalist)

(c) = indicates capacity crowd

NR = national ranking at tipoff (listed as Associated Press/ESPN-USA Today)

CBS = Game to be televised live on CBS

ESPN/ESPN2/ESPNU = Games to be televised live on ESPN, ESPN2 or ESPNU

CSTV = Games to be televised live on College Sports Television (CSTV)

BETV = Games to be televised live as part of BIG EAST regional package (check local listings)

BTN = Game to be televised live on Big Ten Network

Home games listed in ALL CAPS and played at Joyce Center (capacity 11,418)



2	007-08	ATTEN	DANCE
	Totals	Avg.	High
All Games:	29,204	4,867	6,034 (11/9 - MIA)
Home:	22,837	5,709	6,034 (11/9 - MIA)
Away:	6,367	3,184	5,596 (11/16 - MD)
Neutral:	0		





2007-08 Notre Dame Women's Basketball Statistics — All Games Overall Record: 5-1 (Home: 4-0, Away: 1-1, Neutral: 0-0)

Player	GP-GS	MinAvg.	FG-A	Pct.	3FG-A	Pct.	FT-A	Pct.	OR	DR	Tot.	Avg.	PF-DQ	Α	Т	В	S	Pts.	Avg.
Barlow, Ashley	6-6	132-22.0	27-50	.540	7-18	.389	21-23	.913	13	19	32	5.3	15-0	13	5	0	12	82	13.7
Allen, Charel	6-6	157-26.2	33-71	.465	2-12	.167	10-14	.714	10	20	30	5.0	7-0	20	9	1	13	78	13.0
Schrader, Lindsay	6-6	149-24.8	34-66	.515	1-2	.500	5-17	.294	12	22	34	5.7	7-0	10	7	0	10	74	12.3
Lechlitner, Melissa	ı 6-0	134-22.3	18-39	.462	4-14	.286	7-8	.875	3	5	8	1.3	7-0	15	14	0	8	47	7.8
Mallory, Brittany	6-0	108-18.0	15-46	.326	8-29	.276	4-7	.571	8	11	19	3.2	14-0	6	5	0	10	42	7.0
Peters, Devereaux	6-0	130-21.7	19-44	.432	0-0	.000	4-5	.800	18	19	37	6.2	15-0	9	10	16	9	42	7.0
Gaines, Tulyah	6-6	146-24.3	18-37	.486	1-4	.250	3-9	.333	2	8	10	1.7	11-0	20	9	0	5	40	6.7
Bruszewski, Becca	a 6-0	71-11.8	16-29	.552	0-0	.000	3-7	.429	12	7	19	3.2	9-0	5	3	2	3	35	5.8
D'Amico, Melissa	6-2	69-11.5	13-20	.650	0-0	.000	9-11	.818	7	11	18	3.0	7-0	3	5	4	4	35	5.8
Williamson, Erica	6-4	83-13.8	13-27	.481	0-0	.000	2-5	.400	12	12	24	4.0	11-0	7	5	6	1	28	4.7
Tsipis, Amanda	5-0	21-4.2	1-3	.333	0-1	.000	5-6	.833	1	3	4	0.8	1-0	2	2	0	1	7	1.4
Team									12	12	24	4.0							
Notre Dame	6	1200	207-432	.479	23-80	.288	73-112	.652	110	149	259	43.2	104-0	110	74	29	76	510	85.0
Opponents	6	1200	118-335	.352	26-89	.292	68-94	.723	86	139	225	37.5	117-1	63	148	15	30	330	55.0

Deadball Rebounds: Notre Dame 15, Opponents 8

 Score by Periods
 1st
 2nd
 Total

 Notre Dame
 273
 237
 510

 Opponents
 155
 175
 330

2007-08 Notre Dame Women's Basketball Statistics — Last 5 Games

Overall Record: 4-1 (Home: 3-0, Away: 1-1, Neutral: 0-0)

Player	GP-GS	MinAvg.	FG-A	Pct.	3FG-A	Pct.	FT-A	Pct.	OR	DR	Tot.	Avg.	PF-DQ	Α	Т	В	s	Pts.	Avg.
Allen, Charel	5-5	137-27.4	29-61	.475	2-12	.167	10-13	.769	7	17	24	4.8	4-0	16	7	1	12	70	14.0
Barlow, Ashley	5-5	103-20.6	19-36	.528	6-13	.462	19-21	.905	12	16	28	5.6	14-0	11	4	0	10	63	12.6
Schrader, Lindsay	5-5	132-26.4	24-54	.444	1-2	.500	5-17	.294	11	22	33	6.6	4-0	7	6	0	9	54	10.8
Lechlitner, Melissa	a 5-0	110-22.0	14-32	.438	2-11	.182	7-8	.875	3	4	7	1.4	7-0	9	12	0	8	37	7.4
Mallory, Brittany	5-0	80-16.0	13-37	.351	6-22	.273	4-7	.571	5	7	12	2.4	12-0	5	3	0	8	36	7.2
Peters, Devereaux	5-0	115-23.0	17-41	.415	0-0	.000	2-3	.667	16	13	29	5.8	12-0	7	9	11	8	36	7.2
Bruszewski, Becc	a 5-0	62-12.4	15-27	.556	0-0	.000	3-7	.429	12	7	19	3.8	9-0	4	3	2	3	33	6.6
Gaines, Tulyah	5-5	126-25.2	15-29	.517	1-4	.250	2-5	.400	2	6	8	1.6	10-0	15	7	0	5	33	6.6
D'Amico, Melissa	5-2	54-10.8	10-16	.625	0-0	.000	4-5	.800	6	7	13	2.6	5-0	2	4	2	3	24	4.8
Williamson, Erica	5-3	65-13.0	10-21	.476	0-0	.000	2-5	.400	7	8	15	3.0	11-0	5	5	5	1	22	4.4
Tsipis, Amanda	4-0	16-4.0	0-2	.000	0-1	.000	4-4	1.000	0	3	3	0.8	0-0	2	2	0	1	4	1.0
Team									9	10	19	3.8							
Notre Dame	5	1000	166-356	.466	18-65	.277	62-95	.653	90	120	210	42.0	88-0	83	62	21	68	412	82.4
Opponents	5	1000	99-267	.371	22-69	.319	60-80	.750	62	121	183	36.6	98-1	56	125	13	22	280	56.0

Deadball Rebounds: Notre Dame 14, Opponents 9

 Score by Periods
 1st
 2nd
 Total

 Notre Dame
 225
 187
 412

 Opponents
 132
 148
 280







2007-08 Notre Dame Women's Basketball Statistics — Home GamesOverall Record: 4-0

Player	GP-GS	MinAvg.	FG-A	Pct.	3FG-A	Pct.	FT-A	Pct.	OR	DR	Tot.	Avg.	PF-DQ	Α	Т	В	S	Pts.	Avg.
Barlow, Ashley	4-4	102-25.5	22-40	.550	7-16	.438	17-18	.944	10	11	21	5.3	9-0	12	4	0	10	68	17.0
Allen, Charel	4-4	103-25.8	24-50	.480	1-6	.167	7-11	.636	6	12	18	4.5	4-0	17	9	1	13	56	14.0
Schrader, Lindsay	4-4	92-23.0	24-45	.533	1-2	.500	5-12	.417	8	13	21	5.3	6-0	9	7	0	6	54	13.5
Mallory, Brittany	4-0	75-18.8	12-35	.343	6-21	.286	3-5	.600	7	7	14	3.5	8-0	4	3	0	6	33	8.3
Lechlitner, Melissa	ı 4-0	91-22.8	12-26	.462	3-10	.300	4-5	.800	3	2	5	1.3	3-0	11	10	0	7	31	7.8
Peters, Devereaux	4-0	82-20.5	11-25	.440	0-0	.000	4-5	.800	12	12	24	6.0	13-0	7	6	11	8	26	6.5
D'Amico, Melissa	4-2	47-11.8	10-17	.588	0-0	.000	5-6	.833	6	8	14	3.5	7-0	2	5	2	2	25	6.3
Gaines, Tulyah	4-4	93-23.3	10-19	.526	0-0	.000	3-8	.375	1	6	7	1.8	9-0	15	5	0	4	23	5.8
Bruszewski, Becca	a 4-0	40-10.0	8-12	.667	0-0	.000	2-5	.400	5	3	8	2.0	4-0	2	3	0	3	18	4.5
Williamson, Erica	4-2	60-15.0	8-18	.444	0-0	.000	2-5	.400	10	11	21	5.3	9-0	4	2	4	0	18	4.5
Tsipis, Amanda	4-0	15-3.8	1-2	.500	0-1	.000	3-4	.750	1	2	3	0.8	1-0	1	2	0	0	5	1.3
Team									9	7	16	4.0							
Notre Dame	4	800	142-289	.491	18-56	.321	55-84	.655	78	94	172	43.0	73-0	84	56	18	59	357	89.2
Opponents	4	800	74-215	.344	13-56	.232	53-73	.726	60	87	147	36.8	82-1	42	111	8	27	214	53.5

Deadball Rebounds: Notre Dame 11, Opponents 7

 Score by Periods
 1st
 2nd
 Total

 Notre Dame
 193
 164
 357

 Opponents
 98
 116
 214

2007-08 Notre Dame Women's Basketball Statistics — Away Games

Overall Record: 1-1 (Away: 1-1, Neutral: 0-0)

Player	GP-GS	MinAvg.	FG-A	Pct.	3FG-A	Pct.	FT-A	Pct.	OR	DR	Tot.	Avg.	PF-DQ	Α	Т	В	s	Pts.	Avg.
Allen, Charel	2-2	54-27.0	9-21	.429	1-6	.167	3-3	1.000	4	8	12	6.0	3-0	3	0	0	0	22	11.0
Schrader, Lindsay	2-2	57-28.5	10-21	.476	0-0	.000	0-5	.000	4	9	13	6.5	1-0	1	0	0	4	20	10.0
Bruszewski, Becca	2-0	31-15.5	8-17	.471	0-0	.000	1-2	.500	7	4	11	5.5	5-0	3	0	2	0	17	8.5
Gaines, Tulyah	2-2	53-26.5	8-18	.444	1-4	.250	0-1	.000	1	2	3	1.5	2-0	5	4	0	1	17	8.5
Peters, Devereaux	2-0	48-24.0	8-19	.421	0-0	.000	0-0	.000	6	7	13	6.5	2-0	2	4	5	1	16	8.0
Lechlitner, Melissa	2-0	43-21.5	6-13	.462	1-4	.250	3-3	1.000	0	3	3	1.5	4-0	4	4	0	1	16	8.0
Barlow, Ashley	2-2	30-15.0	5-10	.500	0-2	.000	4-5	.800	3	8	11	5.5	6-0	1	1	0	2	14	7.0
D'Amico, Melissa	2-0	22-11.0	3-3	1.000	0-0	.000	4-5	.800	1	3	4	2.0	0-0	1	0	2	2	10	5.0
Williamson, Erica	2-2	23-11.5	5-9	.559	0-0	.000	0-0	.000	2	1	3	1.5	2-0	3	3	2	1	10	5.0
Mallory, Brittany	2-0	33-16.5	3-11	.273	2-8	.250	1-2	.500	1	4	5	2.5	6-0	2	2	0	4	9	4.5
Tsipis, Amanda	1-0	6-6.0	0-1	.000	0-0	.000	2-2	1.000	0	1	1	1.0	0-0	1	0	0	1	2	2.0
Team									3	5	8	4.0							
Notre Dame	2	400	65-143	.455	5-24	.208	18-28	.643	32	55	87	43.5	31-0	26	18	11	17	153	76.5
Opponents	2	400	44-120	.367	13-33	.394	15-21	.714	26	52	78	39.0	35-0	21	37	7	3	116	58.0

Deadball Rebounds: Notre Dame 3, Opponents 2

Score by Periods	1st	2nd		Total
Notre Dame	80	73	_	153
Opponents	57	59	_	116







2007-08 Single Game Highs & Lows

Team Superlatives

NO	TRE DAME HIGH	NOTRE DAME LOW	CATEGORY	OPPONENT HIGH	OPPONENT LOW
98 י	vs. Miami (Ohio) (11/9/07)	59 at Maryland (11/16/07)	Points/Game	75 by Maryland (11/16/07)	41 by Central Michigan (11/20/07)
50,	twice (MR: 1st vs. WKU, 11/13/07)	27 (2nd) at Maryland (11/16/07)	Points/Half	38 (1st) by Maryland (11/16/07)	19 (1st) by C. Michigan (11/20/07)
41^	vs. Miami (Ohio) (11/9/07)	27 at Maryland (11/16/07)	Field Goals Made	27 by Maryland (11/16/07)	15 by Canisius (11/27/07)
76 v	vs. Miami (Ohio) (11/9/07)	68, twice (MR: at Central Michigan, 11/20/07)	Field Goal Attempts	68 by Miami (Ohio) (11/9/07)	44 by Canisius (11/27/07)
.559	9 at Central Michigan (11/20/07)	.360 at Maryland (11/16/07)	FG Percentage	.474 by Maryland (11/16/07)	.270 by Central Michigan (11/20/07)
6 vs	s. Canisius (11/27/07)	1 at Maryland (11/16/07)	3-Point FG Made	12 by Maryland (11/16/07)	1, twice (MR: by BC, 11/24/07)
15,	twice (MR: vs. Canisius, 11/27/07)	12, twice (MR: at Central Michigan, 11/20/07)	3-Point FG Attempts	20, twice (MR: by Maryland, 11/16/07)	8 by Boston College (11/24/07)
.400	0 vs. Canisius (11/27/07)	.083 at Maryland (11/16/07)	3-Point FG Percentage	.600 by Maryland (11/16/07)	.077 by C. Michigan (11/20/07)
17 \	vs. Boston College (11/24/07)	4 at Maryland (11/16/07)	Free Throws Made	19 by Boston College (11/24/07)	6 by Central Michigan (11/20/07)
27 \	vs. Boston College (11/24/07)	9 at Maryland (11/16/07)	Free Throw Attempts	22 by Boston College (11/24/07)	10 by Maryland (11/16/07)
.737	7, twice (MR: at C. Michigan, 11/20/07	.444 at Maryland (11/16/07)	FT Percentage	.900 by Maryland (11/16/07)	.545 by C. Michigan (11/20/07)
52 8	at Central Michigan (11/20/07)	35 at Maryland (11/16/07)	Rebounds	46 by Maryland (11/16/07)	28 by Canisius (11/27/07)
27 \	vs. Miami (Ohio) (11/9/07)	9 at Maryland (11/16/07)	Assists	18 by Maryland (11/16/07)	3 by Central Michigan (11/20/07)
21 \	vs. Boston College (11/24/07)	7 at Maryland (11/16/07)	Steals	8 by Miami (Ohio) (11/9/07)	0* by Maryland (11/16/07)
8, tv	vice (MR: at C. Michigan, 11/20/07)	2 vs. Boston College (11/24/07)	Blocked Shots	5 by Maryland (11/16/07)	2, five times (MR: by Canisius, 11/27/07)
16 \	vs. Canisius (11/27/07)	3* at Maryland (11/16/07)	Turnovers	33 by Boston College (11/24/07)	15 by Maryland (11/16/07)
20 \	vs. Western Kentucky (11/13/07)	14 at Maryland (11/16/07)	Fouls	23 by Boston College (11/24/07)	16 by Maryland (11/16/07)
1					

^{* =} school record // ^ = Preseason WNIT record

Individual Superlatives

	NOTRE DAME	OPPONENT
Points Scored	20 by Lindsay Schrader vs. Miami (Ohio) (11/9/07)	25 by Kristi Toliver of Maryland (11/16/07)
Field Goals Made	10 by Lindsay Schrader vs. Miami (Ohio) (11/9/07)	10 by Kristi Toliver of Maryland (11/16/07)
Field Goal Attempts	18 by Charel Allen vs. Western Kentucky (11/13/07)	19 by Jenna Schone of Miami (Ohio) (11/9/07)
Highest FG Percentage (min. 5 made)	.833 (10-12) by Lindsay Schrader vs. Miami (Ohio) (11/9/07)	.667 (10-15) by Kristi Toliver of Maryland (11/16/07)
3-Point Field Goals Made	3 by Ashley Barlow vs. Western Kentucky (11/13/07)	5 by Kristi Toliver of Maryland (11/16/07)
3-Point Field Goal Attempts	7 by Brittany Mallory vs. Miami (Ohio) (11/9/07)	9 by Jenna Schone of Miami (Ohio) (11/9/07)
3-Point FG Percentage (min. 2 made)	.750 (3-4) by Ashley Barlow vs. Western Kentucky (11/13/07)	.714 (5-7) by Kristi Toliver of Maryland (11/16/07)
Free Throws Made	6 by Ashley Barlow vs. Canisius (11/27/07)	7 by Brittanny Johnson of Boston College (11/24/07)
Free Throw Attempts	6, five times (MR: by Ashley Barlow vs. Canisius, 11/27/07)	8 by Brittanny Johnson of Boston College (11/24/07)
Free Throw Percentage (min. 3 made)	1.000 (6-6) by Ashley Barlow vs. Canisius (11/27/07)	1.000 (5-5) by Laura Harper of Maryland (11/16/07)
Rebounds	11 by Ashley Barlow at Central Michigan (11/20/07)	13 by Laura Harper of Maryland (11/16/07)
Assists	8 by Charel Allen vs. Boston College (11/24/07)	7 by Kristi Toliver of Maryland (11/16/07)
Steals	5 by Charel Allen vs. Boston College (11/24/07)	3 by Courtney Reed of Miami (Ohio) (11/9/07)
Blocked Shots	5 by Devereaux Peters vs. Miami (Ohio) (11/9/07)	3 by Laura Harper of Maryland (11/16/07)
Turnovers	4, three times (MR: by Lindsay Schrader vs. BC, 11/24/07)	9 by Brittane Russell of Canisius (11/27/07)
Minutes Played	34 by Devereaux Peters at Maryland (11/16/07)	38 by Kenzie Rich of Western Kentucky (11/13/07)







2007-08 Notre Dame Game-By-Game Team Statistics

	Ove	erall	3-P	oint			Rebs.						
Opponent (Attendance)	FG-A	Pct.	FG-A	Pct.	FT-A	Pct.	Off-Def-Tot	PF-DQ	Α	TO	В	S	Pts
(1) NOTRE DAME (6,034)	41-76	.539	5-15	.333	11-17	.647	20-29-49	16-0	27	12	8	8	98
vs. Miami (Ohio)	19-68	.279	4-20	.200	8-14	.571	24-18-42	19-0	7	23	2	8	50
(1) NOTRE DAME (5,250)	30-68	.441	4-13	.308	14-19	.737	15-25-40	20-0	12	15	4	14	78
vs. Western Kentucky	21-55	.382	3-14	.214	14-18	.778	12-25-37	20-1	12	26	2	7	59
(1) Notre Dame	27-75	.360	1-12	.083	4-9	.444	18-17-35	14-0	9	3	3	7	59
at MARYLAND (5,596)	27-57	.474	12-20	.600	9-10	.900	13-33-46	16-0	18	15	5	0	75
NOTRE DAME	38-68	.559	4-12	.333	14-19	.737	14-38-52	17-0	17	15	8	10	94
at Central Michigan (771)	17-63	.270	1-13	.077	6-11	.545	13-19-32	19-0	3	22	2	3	41
NOTRE DAME (5,960)	34-73	.466	3-13	.231	17-27	.630	22-15-37	18-0	20	13	2	21	88
vs. Boston College	19-48	.396	1-8	.125	19-22	.864	16-24-40	23-0	13	33	2	5	58
NOTRE DAME (5,593)	37-72	.514	6-15	.400	13-21	.619	21-25-46	19-0	25	16	4	16	93
vs. Canisius	15-44	.341	5-14	.357	12-19	.632	8-20-28	20-0	10	29	2	7	47

Winners listed in ALL CAPS // Attendance listed next to home team (where applicable) // • = BIG EAST Conference game 1 = Preseason WNIT (semifinalist)







2007-08 Notre Dame Points-Rebounds-Assists

Opponent	Gaines	Allen	Tsipis	Peters	Barlow	Mallory	Lechlitner	Schrader	Bruszewski	D'Amico	Williamson
(1) MIAMI (OHIO)	7-2-5	8-6-4	3-1-0	6-8-2	19-4-2	6-7-1	10-1-6	20-1-3	2-0-1	11-5-1	6-9-2
(1) WESTERN KENTUCKY	6-3-5	16-6-2	0-0-0	4-8-0	18-3-1	4-0-0	12-1-2	8-6-1	0-0-0	8-2-0	2-4-1
(1) at Maryland	6-2-2	16-5-1	DNP	12-6-0	2-0-0	1-1-1	4-0-1	10-8-0	4-7-2	0-0-0	4-1-2
at Central Michigan	11-1-3	6-7-2	2-1-1	4-7-2	12-11-1	8-4-1	12-3-3	10-5-1	13-4-1	10-4-1	6-2-1
BOSTON COLLEGE	6-0-3	15-1-8	0-0-0	4-2-3	13-7-3	13-1-0	2-3-1	16-8-1	10-5-0	4-4-1	5-5-0
CANISIUS	4-2-2	17-5-3	2-2-1	12-6-2	18-7-6	10-6-3	7-0-2	10-6-4	6-3-1	2-3-0	5-3-1

Home games in ALL CAPS DNP = did not play



^{• =} BIG EAST Conference game

^{1 =} Preseason WNIT (semifinalist)





2007-08 Miscellaneous Statistics

ALL GAMES

vs. BIG EAST OPPONENTS

Most First Half Points Scored 50 vs. Western Kentucky (11/13)

Most First Half Points Allowed 38 by Maryland (11/16)

Most Second Half Points Scored50 vs. Miami (Ohio) (11/9)Most Second Half Points Allowed37 by Maryland (11/16)

Fewest First Half Points Scored 32 at Maryland (11/16)
Fewest First Half Points Allowed 19 by Central Michigan (11/20)

Fewest Second Half Points Scored 27 at Maryland (11/16) Fewest Second Half Points Allowed 22 by Central Michigan (11/20)

Largest Leads

Notre Dame: 53 — 94-41 (0:00, 2nd) at Central Michigan (ND 94-41), 11/20

Opponent: 20, twice - 71-51 (4:11, 2nd) and 73-53 (2:17, 2nd) at Maryland (MD 75-59), 11/16

Largest Deficit Overcome in a Win: 1 — 11-10 (14.52, 1st) vs. Canisius (ND 93-47), 11/27

Largest Halftime Deficit Overcome in a Win: None

Largest Lead Surrendered in a Loss: 5 - 10-5 (15:47, 1st) at Maryland (MD 75-59), 11/16

Largest Halftime Lead Surrendered in a Loss: None

Halftime Leads: ND: 5 (ND Record - 5-0; 0-0 vs. BIG EAST) // Opponents: 1 (ND Record - 0-1; 0-0 vs. BIG EAST) // Ties: 0 (ND Record - 0-0; 0-0 vs. BIG EAST)

Rebound Advantage: ND: 4 (ND Record — 4-0; 0-0 vs. BIG EAST) // Opponents: 2 (ND Record — 1-1; 0-0 vs. BIG EAST)

Bench Scoring Advantage: ND: 6 (ND Record — 5-1; 0-0 vs. BIG EAST) // Opponents: 0 (ND Record — 0-0; 0-0 vs. BIG EAST)

Notre Dame Margin: +103 points, +17.2 ppg. (ND - 212 pts., 35.3 ppg.; Opponents - 109 pts., 18.2 ppg.)

Point Differential	16	19	30	46	48	53
Notre Dame Wins	0	1	1	1	1	1
Notre Dame Losses	1	0	0	0	0	0

Starting Lineups (C-G-G-G) & W-L Marks ALL GAMES vs. BIG EAST OPPONENTS

Williamson, Gaines, Allen, Barlow, Schrader3-1
D'Amico, Gaines, Allen, Barlow, Schrader2-0

Complete Games Played: 0 // Opponents: 0

Most Minutes: 34, Devereaux Peters at Maryland, 11/16

Scoring

Double-Figure Games: 26 (Barlow 5, Schrader 5, Allen 4, Lechlitner 3, Bruszewski 2, D'Amico 2, Mallory 2, Peters 2, Gaines 1) // Opponents: 11

20-Point Games: 1 (Schrader 1) // Opponents: 1

30-Point Games: 0 // Opponents: 0

Game-High Honors*: 4 (Barlow 2, Bruszewski 1, Schrader 1)
Team-High Honors*: 6 (Barlow 2, Schrader 2, Allen 1, Bruszewski 1)

Rebounding

Double-Figure Games: 1 (Barlow 1) // Opponents: 4

Game-High Honors*: 2 (Barlow 2)

Team-High Honors*: 6 (Barlow 2, Schrader 2, Peters 1, Williamson 1)

<u>Assists</u>

Double-Figure Games: 0 // Opponents: 0

Game-High Honors*: 6 (Gaines 2, Lechlitner 2, Allen 1, Barlow 1)

Team-High Honors*: 9 (Gaines 3, Lechlitner 2, Allen 1, Barlow 1, Bruszewski 1, Williamson 1)

Double-Doubles

Points/Rebounds: 1 (Barlow 1 - CMU) // Opponents: 2



^{* =} totals may not add up to games played due to ties



The Last Time It Happened...

```
Notre Dame recorded a .....
30-point win ..... was on 11/27/07 — ND 93, Canisius 47 (46 points)*
40-point win ..... was on 11/27/07 - ND 93, Canisius 47 (46 points)*
50-point win ..... was on 11/20/07 — ND 94, Central Michigan 41 (53 points)
30-point loss ..... was on 3/17/02 - Tennessee 89, ND 50 (39 points) (NCAA Mideast Region Second Round at Knoxville, Tenn.)
Notre Dame shot .....
60% on FGs ..... was on 12/11/04 - 60.4% (29-48) vs. Washington (ND 72-58)*
65% on FGs ..... was on 2/12/97 - 68.0% (34-50) vs. Boston College (ND 91-64)*
90% on FTs ..... was on 1/10/07 - 90.0% (18-20) vs. Cincinnati (ND 81-70)*
won 10 games in a row ..... was from 1/16/05 thru 2/15/05 - 10 straight
won 15 games in a row ..... was from 11/17/00 thru 2/14/01 - 23 straight
won 20 games in a row ..... was from 11/17/00 thru 2/14/01 - 23 straight
lost 5 games in a row ..... was from 3/21/91 thru 11/24/91 - 5 straight (across two seasons)
    • lost 5 games in a row (one season) ..... was from 2/16/82 thru 3/6/82 — 5 straight
scored 100 points ..... was on 11/26/02 (ND 107, Cleveland State 65)*
    • scored 100 points on the road ..... never
    • scored 100 points at a neutral site ..... was on 11/24/89 vs. Liberty (ND 113-35) (Rotary Classic at Orlando, Fla.)
    • scored 100 points & lost ..... never
allowed 100 points ..... was on 12/8/98 (Connecticut 106, ND 81)*
scored less than 50 points ..... was on 1/27/07 (Connecticut 64, ND 47)
allowed less than 50 points ..... was on 11/27/07 (ND 93, Canisius 47)*
played an overtime game ..... was on 1/13/07 (South Florida 87, ND 78 - ot)
    • played a multiple-overtime game ..... was on 11/30/97 (ND 93, UCLA 91 - 2ot)
rallied from a double-digit deficit to win ..... was on 2/7/07 - 12 points (29-17, 2:25, 1st) vs. Louisville (ND 64-55)*
won on a "last second" shot ..... was on 1/10/06 (ND 67, Marquette 65 - ot - Megan Duffy layup at 0:00 in overtime)*
lost on a "last second" shot ..... was on 1/12/02 (Villanova 60, ND 59 - Mimi Riley jumper at 0:00.4)
had five double-figure scorers ..... was on 11/27/07 (ND 93, Canisius 47) — Ashley Barlow 18, Charel Allen 17, Devereaux Peters 12, Brittany Mallory 10, Lindsay Schrader 10*
had six double-figure scorers ..... was on 11/20/07 (ND 94, Central Michigan 41) — Becca Bruszewski 13, Ashley Barlow 12, Melissa Lechlitner 12, Tulyah Gaines 11, Melissa
   D'Amico 10, Lindsay Schrader 10
had seven double-figure scorers ..... was on 2/6/97 (ND 90, Syracuse 73) — Rosanne Bohman 16, Mollie Peirick 15, Katryna Gaither 14, Kari Hutchinson 11, Sheila McMillen 11,
    Beth Morgan 11, Jeannine Augustin 10
had no double-figure scorers ..... was on 2/8/04 (Seton Hall 51, ND 45)
had two double-figure rebounders ..... was on 1/20/07 (ND 83, Syracuse 55) — Erica Williamson 11, Charel Allen 10*
had two players with "double-doubles" ..... was on 1/26/05 (ND 72, St. John's 65) - Crystal Erwin (14 pts., 10 reb.), Megan Duffy (14 pts., 10 asst.) & Jacqueline Batteast (10
   pts., 10 reb.)*
had three players with "double-doubles" ..... was on 1/26/05 (ND 72, St. John's 65) — Crystal Erwin (14 pts., 10 reb.), Megan Duffy (14 pts., 10 asst.) & Jacqueline Batteast (10
   pts.. 10 reb.)*
had two 20-point scorers ..... was on 12/6/06 (ND 67, Purdue 58) - Breona Gray 22, Tulyah Gaines 20*
had three 20-point scorers ..... was on 1/7/99 (ND 111, West Virginia 90) - Danielle Green 28, Sheila McMillen 26, Ruth Riley 23*
made 10 three-point field goals ..... was on 3/3/02 (Syracuse 84, ND 79) - 10-26 (38.5%) on threes (BIG EAST Championship Quarterfinal at Piscataway, N.J.)
committed 10 turnovers or less ..... was on 11/16/07 (Maryland 75, ND 59) - 3 turnovers (Preseason WNIT Semifinal at College Park, Md.) (school record)
committed 25 turnovers or more ..... was on 12/30/06 (Tennessee 78, ND 54) — 29 turnovers
forced 25 turnovers or more ..... was on 11/27/07 (ND 93, Canisius 47) - 29 turnovers*
An Irish player had .....
25 points ..... was on 2/17/07 - Charel Allen (26) at Providence (ND 82-65)
30 points ..... was on 1/16/07 - Charel Allen (31) vs. St. John's (ND 83-65)*
35 points ..... was on 2/22/00 - Ruth Riley (36) vs. Miami (ND 83-68)*
40 points ..... was on 1/30/99 - Ruth Riley (41) at Providence (ND 97-59) (school record)
15 rebounds ..... was on 1/13/07 — Erica Williamson (18) at South Florida (USF 87-78 - ot)
20 rebounds ..... was on 1/20/88 — Heidi Bunek (20) at DePaul (DPU 80-77)
10 assists ..... was on 2/26/05 - Megan Duffy (10) vs. West Virginia (ND 82-57)*
5 blocks ..... was on 11/9/07 — Devereaux Peters (5) vs. Miami (Ohio) (ND 98-50)* (Preseason WNIT First Round at Notre Dame, Ind.)
5 steals ..... was on 11/24/07 - Charel Allen (5) vs. Boston College (ND 88-58)*
a "double-double" ..... was on 11/20/07 — Ashley Barlow (12 pts., 11 reb.) at Central Michigan (ND 94-41)
a "triple-double" ..... was on 2/15/90 — Sara Liebscher (17 pts., 12 reb., 10 asst.) vs. Detroit (ND 99-58)* (only triple-double in school history)
20 pts & 10 rebs ..... was on 2/11/07 - Charel Allen (25 pts., 13 reb.) vs. DePaul (ND 78-70)*
20 pts & 20 rebs ..... was on 1/20/88 — Heidi Bunek (25 pts., 20 reb.) at DePaul (DPU 80-77)
a 4-point play ..... was on 2/16/03 - Alicia Ratay (2:24, 1st) at Providence (ND 67-61)
a halfcourt shot ..... was on 1/2/07 - Breona Gray (0:00, 1st) at Seton Hall (ND 64-61)
An opposing player had .....
25 points ..... was on 11/16/07 - Kristi Toliver (25), Maryland (MD 75-59) (Preseason WNIT Semifinal at College Park, Md.)
30 points ..... was on 1/13/07 — Jessica Dickson (30), South Florida (USF 87-78 - ot)
35 points ..... was on 1/16/95 — Angela Simpson (37), Northwestern State (La.) (NSU 103-93) (NWIT Semifinal at Amarillo, Texas)
10 rebounds ..... was on 11/24/07 - Stefanie Murphy (10), Boston College (ND 88-58)*
15 rebounds ..... was on 11/24/06 — Shay Murphy (17), USC (USC 69-58)
20 rebounds ..... was on 1/8/89 - Wendy Scholtens (20), Vanderbilt (VU 86-64)
10 assists ..... was on 2/7/06 — Liad Suez-Karni (10), Villanova (VU 69-65 - ot)*
5 blocks ..... was on 3/20/07 — LaToya Pringle (5), North Carolina (UNC 60-51) (NCAA Dallas Region Second Round at Pittsburgh, Pa.)
5 steals ..... was on 2/21/07 — Kristin Heidloff (5), Georgetown (ND 73-48)*
a "double-double" ..... was on 11/24/07 — Stefanie Murphy (18 pts., 10 rebs.), Boston College (ND 88-58)*
a "triple-double" ..... was on 2/7/06 - Liad Suez-Karni (14 pts., 10 reb., 10 asst.), Villanova (VU 69-65 - ot)*
```

2007-08 Notre Dame Women's Basketball

* = indicates Notre Dame home game







2007-08 Notre Dame Women's Basketball Box Scores

#24/rv Notre Dame 98, Miami (Ohio) 50 Preseason WNIT - First Round November 9, 2007 Joyce Center (Notre Dame, Ind.)

Miami (Ohio) (50)

min	fg-a	3fg-a	ft-a	reb	ast	pf	tp
11	1-3	0-0	0-0	1	0	0	2
27	1-5	0-0	3-6	12	0	2	5
27	2-11	1-4	4-4	3	1	4	9
36	7-19	2-9	0-0	5	2	3	16
25	0-6	0-2	1-2	1	1	3	1
22	0-2	0-0	0-0	3	1	3	0
21	5-12	1-3	0-1	2	1	3	11
17	2-7	0-2	0-0	2	1	0	4
14	1-3	0-0	0-1	4	0	1	2
				9			
200	19-68	4-20	8-14	42	7	19	50
	11 27 27 36 25 22 21 17	11 1-3 27 1-5 27 2-11 36 7-19 25 0-6 22 0-2 21 5-12 17 2-7 14 1-3	11 1-3 0-0 27 1-5 0-0 27 2-11 1-4 36 7-19 2-9 25 0-6 0-2 22 0-2 0-0 21 5-12 1-3 17 2-7 0-2 14 1-3 0-0	11 1-3 0-0 0-0 27 1-5 0-0 3-6 27 2-11 1-4 4-4 36 7-19 2-9 0-0 25 0-6 0-2 1-2 22 0-2 0-0 0-0 21 5-12 1-3 0-1 17 2-7 0-2 0-0 14 1-3 0-0	11 1-3 0-0 0-0 1 27 1-5 0-0 3-6 12 27 2-11 1-4 4-4 3 36 7-19 2-9 0-0 5 25 0-6 0-2 1-2 1 22 0-2 0-0 0-0 3 21 5-12 1-3 0-1 2 17 2-7 0-2 0-0 2 14 1-3 0-0 0-1 4 9	11 1-3 0-0 0-0 1 0 27 1-5 0-0 3-6 12 0 27 2-11 1-4 4-4 3 1 36 7-19 2-9 0-0 5 2 25 0-6 0-2 1-2 1 1 22 0-2 0-0 0-0 3 1 21 5-12 1-3 0-1 2 1 17 2-7 0-2 0-0 2 1 14 1-3 0-0 0-1 4 0 9	11 1-3 0-0 0-0 1 0 0 27 1-5 0-0 3-6 12 0 2 27 2-11 1-4 4-4 3 1 4 36 7-19 2-9 0-0 5 2 3 25 0-6 0-2 1-2 1 1 3 22 0-2 0-0 0-0 3 1 3 21 5-12 1-3 0-1 2 1 3 17 2-7 0-2 0-0 2 1 0 14 1-3 0-0 0-1 4 0 1

Notre Dame (98)

HOU Dun	10 (00	"						
Player	min	fg-a	3fg-a	ft-a	reb	ast	pf	tp
Williamson	18	3-6	0-0	0-0	9	2	0	6
Gaines	20	3-8	0-0	1-4	2	5	1	7
Allen	20	4-10	0-0	0-1	6	4	3	8
Barlow	29	8-14	1-5	2-2	4	2	1	19
Schrader	17	10-12	0-0	0-0	1	3	3	20
Tsipis	5	1-1	0-0	1-2	1	0	1	3
Peters	15	2-3	0-0	2-2	8	2	3	6
Mallory	28	2-9	2-7	0-0	7	1	2	6
Lechlitner	24	4-7	2-3	0-0	1	6	0	10
Bruszewski	9	1-2	0-0	0-0	0	1	0	2
D'Amico	15	3-4	0-0	5-6	5	1	2	11
Team					5			
Totals	200	41-76	5-15	11-17	49	27	16	98

Miami (Ohio) 23 27 50 Notre Dame

FG Pct: Miami (Ohio) 27.9, Notre Dame 53.9. 3-PT FG Pct: Miami (Ohio) 20.0, Notre Dame 33.3. FT Pct: Miami (Ohio) 57.1, Notre Dame 64.7. Turnovers: Miami (Ohio) 23, Notre Dame 12. Blocked Shots: Miami (Ohio) 2, Notre Dame 8 (Peters 5). Steals: Miami (Ohio) 8 (Reed 3), Notre Dame 8 (Barlow, Mallory 2). Attendance: 6,034.

NOTES: Notre Dame runs its record in season openers to 23-8 (.742) all-time, including 18-3 (.857) in the Muffet McGraw era, and picks up its 13th consecutive season-opening win, which and picks up its 13th consecutive season-operaing win, white coincides exactly with the program's membership in the BIG EAST Conference ... McGraw earned her 450th win at Notre Dame on Friday night (450-179, .715), while the Irish collected the 300th home victory in program history (300-79, .809 - all played at the Joyce Center) ... the Irish improve to 2-4 all-time against Miami (Ohio), earning their first win over the RedHawks since a 64-59 victory on Dec. 10, 1982, also at the Joyce Center ... the 98 coints cored 50 points allowed 48 points moreing fixed the second 50 points allowed and 48 points moreing fixed the second 50 points allowed and 48 points moreing fixed the second 50 points allowed and 48 points moreing fixed the second 50 points allowed and 48 points moreing fixed the second 50 points allowed and 48 points moreing fixed the second 50 points allowed and 48 points moreing fixed the second 50 points allowed and 48 points moreing fixed the second 50 points allowed and 48 points moreing fixed the second 50 points allowed and 48 points moreing fixed the second 50 points allowed and 48 points are the second 50 points allowed and 48 points are the second 50 points allowed and 48 points are the second 50 points allowed and 48 points are the second 50 points allowed and 50 points allowed and 50 points allowed allowed and 50 points allowed allowed and 50 points allowed and 50 points allowed and 50 points allowed allowed allowed allowed and 50 points allowed allowed allowed and 50 points allowed points scored, 50 points allowed and 48-point margin of victory all were series bests for either team ... the 48-point spread also was the largest for Notre Dame since March 17, 2001, when the Irish defeated Alcorn State at home, 98-49 in the first round of the NCAA Tournament ... Notre Dame's 98 points represented its highest offensive output since Nov. 26, 2002, when the Irish opened the season with a 107-65 win over Cleveland State at the Joyce Center ... Notre Dame also posted the most points by one team in a Preseason WNIT game since 2000, when Virginia opened with a 100-61 victory over Mount St. Mary's ... Notre Dame's 41 field goals made were a Preseason WNIT record (previous: 39 by Texas A&Mys. Lamar in 1995 and Connecticut vs. North Carolina in 2001) and the most for the lish since that 2002 win over Cleveland State when they made 42 shots ... Notre Dame dished out 27 assists, only one off the Preseason WNIT record ... the Irish had all 11 players in uniform score against Miami (Ohio), the first time they players in uniform score against Miami (Ohio), the first time they have gotten everyone into the scorebook since Dec. 28, 2006 in a 94-55 conquest of Prairie View A&M Notre Dame has won 14 consecutive games against current Mid-American Conference schools and is 31-14 (.689) all-time against the MAC, including 20-4 (.833) home record ... junior guard Lindsay Schrader posted her first career "point-a-minute" game and the first by a Notre Dame player (minimum 10 minutes) since Nov. 10, 2006, when current senior center Melissa D'Amico had 16 points in 15 minutes of a season-opening 88-66 win over Central Michigan at the Joyce Center ... Schrader also chalked up her fourth career 20-point game and first since her last meaningful contest, a career-high 29-point performance against Boston College in the first round of the 2006 NCAA Tournament ... senior center Erica Williamson earned her first career start.

#23/25 Notre Dame 78, Western Kentucky 59 Preseason WNIT - Quarterfinal November 13, 2007 Joyce Center (Notre Dame, Ind.)

Western Kentucky (59)

Player	min	fg-a	3fg-a	ft-a	reb	ast	pf	tp
Duck	26	2-5	0-0	3-3	2	1	4	7
Kelly	21	1-7	1-1	4-4	4	2	5	7
Rich	38	6-13	1-7	2-2	5	0	0	15
Brown	17	2-4	0-1	0-0	0	3	2	4
Marshall	26	1-4	1-2	2-2	10	3	2	5
McNear	12	0-0	0-0	0-0	2	1	3	0
Faulkner	14	1-2	0-1	1-2	3	0	0	3
Muna	8	0-2	0-0	0-0	0	0	1	0
Thomas	14	2-4	0-0	0-1	2	1	1	4
Ballinger	24	6-14	0-2	2-4	7	1	1	14
Team					2			
Totals	200	21-55	3-14	14-18	37	12	20	59

Notre Dame (78)

Player	min	fg-a	3fg-a	ft-a	reb	ast	pf	tp
Williamson	17	1-2	0-0	0-0	4	1	4	ż
Gaines	30	2-4	0-0	2-2	3	5	1	6
Allen	33	8-18	0-3	0-2	6	2	0	16
Barlow	25	5-8	3-4	5-6	3	1	4	18
Schrader	23	2-11	1-1	3-4	6	1	2	8
Tsipis	2	0-1	0-1	0-0	0	0	0	0
Peters	22	2-8	0-0	0-0	8	0	4	4
Mallory	11	2-4	0-2	0-0	0	0	3	4
Lechlitner	26	4-7	0-2	4-5	1	2	1	12
Bruszewski	2	0-0	0-0	0-0	0	0	0	0
D'Amico	9	4-5	0-0	0-0	2	0	1	8
Team					7			
Totals	200	30-68	4-13	14-19	40	12	20	78

Western Kentucky 23 Notre Dame 50 28

FG Pct: Western Kentucky 38.2, Notre Dame 44.1. 3-PT FG Pct: Western Kentucky 21.4, Notre Dame 30.8. FT Pct: Western Kentucky 77.8, Notre Dame 73.7. Turnovers: Western Kentucky 26, Notre Dame 15. <u>Blocked Shots:</u> Western Kentucky 2, Notre Dame 4 (Peters 2). **Steals:** Western Kentucky 7 (Kelly, Rich 2), Notre Dame 14 (Allen, Lechlitner 4). **Technical Foul:** WKU bench. **Attendance**: 5,250.

NOTES: Notre Dame improves to 9-1 all-time in the Preseason WNIT and advances to the semifinals of the tournament for the third time in as many appearances (also 1996 and 2004) ... the Irish now are 35-5 (875) against first-time opponents since joining the BIG EAST Conference (1995-96) and 15-1 (.938) since the start of the 2000-01 season, with an 8-0 home record and current 10-game winning streak ... Notre Dame did not trail at any point against Western Kentucky, and with the exception of a 3-3 tie for a 22-second span in the first half against WKU (18:21 to 17:59), the Irish have been ahead from wire-to-wire in their first two games Their season ... working back to the two exhibition games, Notre Dame has had four different players from three different classes lead the team in scoring this season — sophomore center Erica Williamson (Southern Indiana), senior guard Tulyah Gaines (Hillsdale), junior guard Lindsay Schrader (Miami-Ohio) and sophomore guard Ashley Barlow (Western Kentucky) ... sophomore guard Melissa Lechlitner tied her career high with four steals, matching the mark she originally set on Dec. 28, 2006 vs. Prairie View A&N ... during the past 18 regular-season games (dating back to last season), Notre Dame has not committed more than 19 turnovers in a game, including 15 or fewer in its last four outings.

#3/3 Maryland 75, #23/25 Notre Dame 59 Preseason WNIT — Semifinal November 16, 2007 Comcast Center (College Park, Md.)

Notre Dame (59)

Player	min	fg-a	3fg-a	ft-a	reb	ast	pf	tp
Williamson	14	2-3	0-0	0-0	1	2	1	4
Gaines	27	3-10	0-3	0-1	2	2	1	6
Allen	26	7-15	1-5	1-1	5	1	1	16
Barlow	12	0-1	0-1	2-2	0	0	3	2
Schrader	33	5-13	0-0	0-3	8	0	1	10
Peters	34	6-15	0-0	0-0	6	0	0	12
Mallory	17	0-5	0-3	1-2	1	1	2	1
Lechlitner	20	2-5	0-0	0-0	0	1	2	4
Bruszewski	11	2-8	0-0	0-0	7	2	3	4
D'Amico	6	0-0	0-0	0-0	0	0	0	0
Team					5			
Totals	200	27-75	1-12	4-9	35	9	14	59

Maryland (75)

Player	min	fg-a	3fg-a	ft-a	reb	ast	pf	tp
Coleman	33	4-13	4-7	0-0	8	4	2	12
Perry	29	1-5	0-0	1-2	8	0	4	3
Strickland	23	3-8	2-4	0-0	5	1	1	8
Harper	29	6-9	0-0	5-5	13	3	2	17
Toliver	34	10-15	5-7	0-0	2	7	4	25
Lyons	9	0-0	0-0	0-0	1	0	0	0
Newman	28	2-3	1-1	1-1	4	3	2	6
Mingo	15	1-4	0-1	2-2	4	0	1	4
Team					1			
Totals	200	27-57	12-20	9-10	46	18	16	75
Notre Dame Maryland	•	32 27 38 37		59 75				

FG Pct: Notre Dame 36.0, Maryland 47.4. 3-PT FG Pct: Notre Dame 8.3, Maryland 60.0. FT Pct: Notre Dame 44.4, Maryland 90.0. Turnovers: Notre Dame 3, Maryland 15. Blocked Shots: Notre Dame 3 (Peters 2), Maryland 5 (Harper 3), Steals: Notre Dame 7 (Mallory 3), Maryland 0. Attendance: 5,596.

NOTES: Notre Dame suffers just its second loss in 11 Preseason WNIT games all-time; both losses have comes in the tournament semifinals at the hands of the nation's third-ranked team (Tennessee in 1996; Maryland in 2007) ... the Irish also lose for just the third time in 21 regular-season tournament games, dating back to the start of the 1996-97 season (the other loss came in overtime at 20th-ranked Colorado in the 2003 WBCA Classic title game)... Notre Dame set a school record with only three turnovers against Maryland, two of which occurred on offensive fouls: the previous school record for fewest giveaways was six on Feb. 12, 2006 at DePaul ... Maryland also became the first Irish opponent ever to go an entire game without a single steal ... the Terrapins are one of 11 other NCAA champions Notre Dame has played at some point (either before or after they won the title); Baylor (2005) remains the only national champion the Irish have never faced ... Notre Dame is 15-16 (.484) all-time in road openers - 12-9 (.571) in the Muffet McGraw era - and has lost its first road test the past two seasons ... freshman forward Devereaux Peters registered her first career double-digit scoring game ... sophomore guard Ashley Barlow had an abbreviated night, first getting saddled with a pair of fouls two seconds apart in the opening 2:16, then leaving for good when she was shaken up in a collision under the basket midway through the second half.





2007-08 Notre Dame Women's Basketball Box Scores

GAME

#23/24 Notre Dame 94, Central Michigan 41 November 20, 2007 Rose Arena (Mount Pleasant, Mich.)

Notre Dame (94)

Player	min	fg-a	3fg-a	ft-a	reb	ast	pf	tp
Williamson	9	3-6	0-0	0-0	2	1	1	6
Gaines	26	5-8	1-1	0-0	1	3	1	11
Allen	28	2-6	0-1	2-2	7	2	2	6
Barlow	18	5-9	0-1	2-3	11	1	3	12
Schrader	24	5-8	0-0	0-2	5	1	0	10
Tsipis	6	0-1	0-0	2-2	1	1	0	2
Peters	14	2-4	0-0	0-0	7	2	2	4
Mallory	16	3-6	2-5	0-0	4	1	4	8
Lechlitner	23	4-8	1-4	3-3	3	3	2	12
Bruszewski	20	6-9	0-0	1-2	4	1	2	13
D'Amico	16	3-3	0-0	4-5	4	1	0	10
Team					3			
Totals	200	38-68	4-12	14-19	52	17	17	94

Central Michigan (41)

Player	min	fg-a	3fg-a	ft-a	reb	ast	pf	tp
Westover	19	1-2	0-0	0-0	5	0	4	2
Houghton	27	3-8	0-1	1-1	2	1	2	7
Long	22	4-11	0-3	0-1	5	0	2	8
Holman	36	0-7	0-3	1-3	2	0	1	1
Chan	21	1-6	0-3	4-4	2	2	1	6
Verhoff	9	0-3	0-1	0-0	0	0	0	0
Wilson	16	3-7	1-2	0-2	1	0	0	7
Luckett	28	3-14	0-0	0-0	9	0	4	6
Armstrong	18	2-4	0-0	0-0	3	0	4	4
Ramsey	4	0-1	0-0	0-0	0	0	1	0
Team					3			
Totals	200	17-63	1-13	6-11	32	3	19	41

Notre Dame 48 46 - 94 Central Michigan 19 22 - 41

FG Pct: Notre Dame 55.9, Central Michigan 27.0. 3-PT FG Pct: Notre Dame 33.3, Central Michigan 7.7. FT Pct: Notre Dame 73.7, Central Michigan 54.5. Turnovers: Notre Dame 15, Central Michigan 22. Blocked Shots: Notre Dame 8 (Peters 3), Central Michigan 2. Steals: Notre Dame 10 (Schrader 3), Central Michigan 3. Attendance: 771.

NOTES: The 53-point win was the largest for Notre Dame since March 4, 2001, when the Irish defeated Georgetown, 89-33 in a BIG EAST Conference Championship quarterfinal at Storrs, Conn. ... the winning margin also is the second-largest ever recorded by a Notre Dame squad on an opponent's floor — largest of the 21-year Muffet McGraw era — and exceeded only by an 84-27 win at Valparaiso on Jan. 21, 1982... the Irish posted their highest point total in a true road game since Jan. 30, 1998, when they posted a 97-59 win at Providence ... Notre Dame had six double-figure scorers in a game for the first time since Nov. 12, 2004 when the bright labels do the label of the providence cannot be rish each sold in the label of the providence cannot be rish each sold in the label of the providence cannot be rish each sold in the label of the providence cannot be rish each sold in the label of the providence cannot be rish each sold in the label of the providence cannot be rish each sold in the label of the providence cannot be rish each sold in the label of the providence cannot be rish each sold in the label of the providence cannot be rish each sold in the label of the providence cannot be rish each sold in the label of the providence cannot be rish each sold in the label of the providence cannot be rish each sold in the label of the providence cannot be rish each sold in the label of the providence cannot be recorded to the label of the providence cannot be recorded to the label of the providence cannot be recorded to the label of the providence cannot be recorded to the label of the providence cannot be recorded to the label of the providence cannot be recorded to the label of the providence cannot be recorded to the label of the providence cannot be recorded to the label of the providence cannot be recorded to the label of the providence cannot be recorded to the label of the providence cannot be recorded to the label of the providence cannot be recorded to the label of the providence cannot be recorded to the label of the providence cannot be recorded to the label of the providence cannot be recorded to the label of the providence cannot be recorded to the label of the providence cannot be recorded to 2004, when the Irish also had six double-digit producers against Illinois State in the first round of the Preseason WNIT at the Joyce Center ... Notre Dame shot a blistering .559 from the field, its best field goal percentage since Jan. 4, 2006, when the Irish shot an even 56 percent in a 66-63 loss at St. John's ... Notre Dame held an opposing team without a single double-digit scorer for the first time since Jan. 2, 2005, when the Irish defeated Seton Hall, 54-33 at the Joyce Center (SHU's leading scorer that night was Heta Korpivaara with seven points) ... Notre Dame allowed only 41 points, its best defensive effort since March 1, 2005 (a 41-35 win at Seton Hall) ... CMU's 19 first-half points matched last year's season-low by a Notre Dame opponent, established by Prairie View A&M on Dec. 28, 2006 at the Joyce Center ... the Irish picked up their 15th consecutive win over a Mid-American Conference opponent, a streak that dates back to 1995 ... Notre Dame continued an impressive run of balanced production, as freshman forward Becca Bruszewski became the sixth different player (counting both exhibitions) to lead the team in scoring this season; what's more, sophomore guard Ashley Barlow became the fifth different Irish player to lead the squad in rebounding (only freshman forward Devereaux Peters has had multiple team-high rebounding nights vs. Hillsdale and Western Kentucky) ... Barlow's 11 rebounds were a career high, one more than her previous best that she'd set twice before (most recently vs. California on March 18, 2007 in the first round of the NCAA Tournament) ...
Barlow's double-double was the second of her career, following a 19-point, 10-rebound effort in an overtime win vs. Bowling Green on Nov. 13, 2006 at the Joyce Center ... senior guard Tulyah Gaines knocked down her first career three-pointer at Central Michigan ... in each of Notre Dame's three wins this season, the Irish have not trailed for a single second, and have been tied for a total of 22 seconds after the first basket has been scored (3-3 vs. WKU on Nov. 13).



#23/24 Notre Dame 88, Boston College 58 November 24, 2007 Joyce Center (Notre Dame, Ind.)

Boston College (58)

Player	min	fg-a	3fg-a	ft-a	reb	ast	pf	tp
Miles	12	2-4	1-1	0-0	1	2	1	5
Swords	34	3-7	0-0	5-6	9	1	4	11
Brown	29	3-9	0-3	2-2	4	1	4	8
Thoman	13	1-2	0-0	0-0	1	1	3	2
Picco	25	1-4	0-2	0-0	0	2	0	2
Jones	10	0-0	0-0	0-0	1	2	1	0
Pratt	4	0-1	0-1	0-0	1	0	0	0
Kentish	2	0-0	0-0	0-0	0	0	0	0
Rusin	19	2-4	0-0	1-2	3	0	1	5
Johnson	26	0-5	0-1	7-8	3	3	4	7
Whitehurst	2	0-0	0-0	0-0	1	0	1	0
Murphy	22	7-12	0-0	4-4	10	1	4	18
Wilson	2	0-0	0-0	0-0	0	0	0	0
Team					6			
Totals	200	19-48	1-8	19-22	40	13	23	58

Notre Dame (88)

Notic Dail	יטן אוו	"						
Player	min	fg-a	3fg-a	ft-a	reb	ast	pf	tp
D'Amico	14	2-4	0-0	0-0	4	1	1	4
Gaines	24	3-5	0-0	0-0	0	3	3	6
Allen	29	5-12	0-2	5-6	1	8	1	15
Barlow	24	4-9	1-3	4-4	7	3	2	13
Schrader	28	7-12	0-0	2-6	8	1	1	16
Tsipis	3	0-0	0-0	0-0	0	0	0	0
Peters	18	2-4	0-0	0-0	2	3	3	4
Mallory	14	4-10	2-6	3-4	1	0	1	13
Lechlitner	22	1-6	0-2	0-0	3	1	0	2
Bruszewski	11	4-5	0-0	2-5	5	0	3	10
Williamson	13	2-6	0-0	1-2	5	0	3	5
Team					1			
Totals	200	34-73	3-13	17-27	37	20	18	88

Boston College 30 28 - 58 Notre Dame 46 42 - 88

FG Pct: Boston College 39.6, Notre Dame 46.6. 3-PT FG Pct: Boston College 12.5, Notre Dame 23.1. FT Pct: Boston College 86.4, Notre Dame 63.0. Turnovers: Boston College 33, Notre Dame 13. Blocked Shots: Boston College 2, Notre Dame 2. Steals: Boston College 5 (Brown 2), Notre Dame 21 (Allen 5). Attendance: 5,960.

NOTES: Notre Dame posts its largest win in the 16-game series with Boston College, topping an 80-51 victory on Jan. 6, 1996... the Irish improve to 11-5 all-time against the Eagles, including an 8-0 record at the Joyce Center ... Notre Dame has yet to trail in any of its four wins this season, three of which have come by 30+points (and ND had a 32-point lead midway through the second half of its 78-59 win over Western Kentucky on Nov. 13) ... the Irish now are 19-1 (.950) at home against current ACC members in the Muffet McGraw era (1987-present) ... Notre Dame had five double-figure scorers for the second consecutive game ... the Irish forced a season-high 33 turnovers, their best effort since Feb. 25, 2004, when they caused 37 turnovers in a 93-58 home win over #21/19 Miami (Fl.a.) ... Notre Dame had a season-high 21 steals, the most thefts for the Irish in a game since Dec. 13, 1997, when they had 22 steals in a 73-50 win over South Florida at the Joyce Center (school record is 29, set twice and most recently on Jan. 31, 1992 at Saint Louis) ... Notre Dame has not committed more than 15 turnovers in a game this season and has had a positive assist-to-turnover ratio in four of five games (only blemish was Nov. 13 vs. WKU) ... since Maryland made 12-of-20 three-pointers in Notre Dame's only loss on Nov. 16, the Irish have held their last two opponents (Central Michigan and Boston College) to a combined 2-of-21 (.995) from beyond the arc ... junior guard Lindsay Schrader became the first Irish player this season to lead the team in scoring more than once — Notre Dame had seen four different players lead it in scoring in its first four games ... senior guard Charel Allen moved into 19th place on the Irish all-time scoring list with 1,114 points, passing Danielle Green (1,106 from 1995-2000), who happened to be in attendance at the BC game ... Allen also recorded a career-high eight assists, two more than her previous best that she set twice (most recently at Villanova on Feb. 13, 2007) ... in addition, Allen tie



#22/23 Notre Dame 93, Canisius 47 November 27, 2007 Joyce Center (Notre Dame, Ind.)

Canisius (47)

Player	min	fg-a	3fg-a	ft-a	reb	ast	pf	tp
Williams	20	1-3	0-0	1-2	7	1	3	3
Buetow	31	4-7	0-0	2-2	3	1	3	10
Russell	30	1-9	1-4	4-4	3	1	3	7
Cavo	32	3-8	2-3	2-2	2	0	0	10
Lucas	29	1-6	1-4	0-1	1	1	2	3
Drysdale	23	2-4	1-2	1-3	4	2	4	6
Mullins	16	3-5	0-1	1-2	2	3	3	7
Radke	12	0-2	0-0	0-0	1	0	1	0
Milligan	7	0-0	0-0	1-3	1	1	1	1
Team					4			
Totals	200	15-44	5-14	12-19	28	10	20	47

Notre Dame (93)

Dui	,	-,						
Player	min	fg-a	3fg-a	ft-a	reb	ast	pf	tp
D'Amico	9	1-4	0-0	0-0	3	0	3	2
Gaines	19	2-2	0-0	0-2	2	2	4	4
Allen	21	7-10	1-1	2-2	5	3	0	17
Barlow	24	5-9	2-4	6-6	7	6	2	18
Schrader	24	5-10	0-1	0-2	6	4	0	10
Tsipis	5	0-0	0-0	2-2	2	1	0	2
Peters	27	5-10	0-0	2-3	6	2	3	12
Mallory	22	4-12	2-6	0-1	6	3	2	10
Lechlitner	19	3-6	1-3	0-0	0	2	2	7
Bruszewski	18	3-5	0-0	0-0	3	1	1	6
Williamson	12	2-4	0-0	1-3	3	1	2	5
Team					3			
Totals	200	37-72	6-15	13-21	46	25	19	93

Canisius 22 25 - 47 Notre Dame 49 44 - 93

FG Pct: Canisius 34.1, Notre Dame 51.4. 3-PT FG Pct: Canisius 35.7, Notre Dame 40.0. FT Pct: Canisius 63.2, Notre Dame 61.9. Turnovers: Canisius 29, Notre Dame 16. Blocked Shots: Canisius 2, Notre Dame 4 (Peters 3). Steals: Canisius 7 (Cavo, Lucas 2), Notre Dame 16 (Barlow 4). Attendance: 5,593.

NOTES: Notre Dame has won three consecutive games by at least 30 points for the first time since Jan. 20-30, 1999, when the Irish strung together four such victories against Seton Hall (87-47), St. John's (99-60), Syracuse (94-61) and Providence (97-59) ... Notre Dame also posted its third consecutive game with at least 88 points, the first time that's happened since the last three games of that aforementioned series from Jan. 23-30, 1999 ... the Irish had five double-figure scorers for the third consecutive game, the first time they've done that since at least the 1989-90 season (further research pending) ... for the third time in six games this season, all 11 Notre Dame players on the roster scored points (also vs. Miami-Ohio and Central Michigan) ... the Irish forced at least 25 turnovers for the third time this season (also Western Kentucky and Boston College) ... Notre Dame ergistered double-digit steals for the third consecutive game and fourth time this season — in the past three games, the Irish are averaging 15.7 steals per game ... Notre Dame knocked down a season-high six three-pointers on a season-best .400 three-point percentage ... the Irish shot better than 50 percent for the third time this season (also Miami-Ohio and Central Michigan) ... Notre Dame has limited its last three opponents to an average of 48.7 points per game and a .200 three-point percentage (7-of-35) ... the Irish now are 22-0 all-time at home (41-3 overall) against New York schools ... Notre Dame has won 16 of its last 17 games (11 in a row) vs. first-time opponents, including a perfect 9-0 record at home in that time (2000-01 to present) ... senior guard Charel Allen scored a season-high 17 points ... sophomore guard Ashley Barlow dished out a career-high six assists, topping her old mark of four dimes, set on four occasions (most recently vs. California in the first round of the NCAA Tournament on March 18, 2007) ... junior guard Lindsay Schrader tied her career high with four assists, the fifth time she's had that total (mos



*1 Tulyah Gaines

Guard • 5-7 • Sr.-3V • North Las Vegas, Nev. (Cheyenne HS)

Honors/Awards

◆ Team tri-captain

2007-08 Highlights

- ◆ Has started past 48 games for Irish (including all six this year) ... averaging 6.7 points and team-high 3.3 assists per game with 2.22 assist/turnover ratio this season ... tied for sixth in BIG EAST in assist/turnover ratio.
- Logged seven points and five assists in season opener vs. Miami (Ohio).
- Registered six points and five assists (no turnovers) in win over Western Kentucky.
- Scored six points and had two assists (no turnovers) at No. 3 Maryland.
- Tossed in 11 points (including first career three-pointer) and game-high three assists at Central Michigan.
- Credited with six points and three assists (no turnovers) vs. Boston College.



Career Highs

Points

Career......27 vs. Cincinnati (1/10/07)

Rebounds

Career......... 11 at Cincinnati (2/25/06)

Assists

Career....9, twice (MR: vs. Syracuse, 1/20/07)

Field Goals

Career.....8, three times (MR: vs. Cincinnati, 1/10/07)

Field Goal Attempts

Career.... 15 vs. Bowling Green (11/13/06)

Three-Point Field Goals

Career....1 at Central Michigan (11/20/07)

Three-Point Field Goal Attempts

Career...... 3 at Maryland (11/16/07)

Free Throws

Career......11 vs. Cincinnati (1/10/07)

Free Throw Attempts

Career....12, twice (MR: vs. Cincinnati, 1/10/07)

Steals

Career..... 5 vs. IUPUI (12/16/06)

Blocked Shots

Career.....2 at DePaul (2/26/07)

Minutes Played

Career...... 40 at Tennessee (12/30/06)

Miscellaneous

Double-doubles	1/0
Double-figure scoring games	. 19/1
20-point games	3/0
Double-figure assist games	0/0
5-assist games	. 18/2
5-steal games	1/0
(noted in season/career format)	

Gaines' Career Statistics

Season	GP-GS	MinAvg.	FG-FGA	Pct.	3FG-3FGA	Pct.	FT-FTA	Pct.	Off	Def	Tot	Avg.	PF-DQ	Α	Т	В	S	Pts	Avg.
2004-05	29-0	398-13.7	21-63	.333	0-0	.000	27-42	.643	17	40	57	2.0	39-0	31	56	1	24	69	2.4
2005-06	29-20	618-21.3	42-108	.389	0-0	.000	59-88	.670	29	65	94	3.2	59-0	50	65	2	28	143	4.9
2006-07	32-32	972-30.4	103-237	.435	0-8	.000	101-124	.815	21	60	81	2.5	93-3	125	113	4	66	307	9.6
2007-08	6-6	146-24.3	18-37	.486	1-4	.250	3-9	.333	2	8	10	1.7	11-0	20	9	0	5	40	6.7
TOTALS	96-58	2134-22.2	184-445	.413	1-12	.083	190-263	.722	69	173	242	2.5	202-3	226	243	7	123	559	5.8

2007-08 Game-By-Game Statistics — Tulyah Gaines FG-FGA 3FG-FGA FT-FTA Off Def Tot PF **Date Opponent** Min TO Blk Stl Pts N9 Miami (Ohio)¹^ 3-8 0-0 1-4 N13 Western Kentucky¹^ 2-4 0-0 2-2 N16 @ #3 Maryland¹^ 3-10 0-3 0-1 N20 @ Central Michigan^ 5-8 1-1 0-0 N24 Boston College^ 3-5 0-0 0-0 2-2 0-2 N27 Canisius^ 0-0 D2 Michigan

Gaines in the BIG EAST Conference

Season	GP-GS	MinAvg.	FG-FGA	Pct.	3FG-3FGA	Pct.	FT-FTA	Pct.	Off	Def	Tot	Avg.	PF-DQ	Α	Т	В	s	Pts	Avg.
2004-05	16-0	221-13.8	11-33	.333	0-0	.000	11-19	.579	10	25	35	2.2	21-0	17	24	1	13	33	2.1
2005-06	16-14	380-23.8	23-61	.377	0-0	.000	34-50	.680	18	38	56	3.5	37-0	35	39	1	17	80	5.0
2006-07	16-16	487-30.4	48-118	.407	0-0	.000	55-65	.846	13	32	45	2.8	41-2	70	47	3	37	151	9.4
TOTALS	48-30	1088-22.7	82-212	.387	0-0	.000	100-134	.746	41	95	136	2.8	99-2	122	110	5	67	264	5.5

^{• =} indicates BIG EAST Conference game // ^ = indicates game started

^{1 =} Preseason WNIT (semifinalist)

*2 Charel Allen

Guard • 5-11 • Sr.-3V • Monessen, Pa. (Monessen HS)

Honors/Awards

- ◆ Team tri-captain
- ◆ Preseason WNIT All-Tournament Team
- ◆ State Farm Wade Trophy/John R. Wooden Award preseason watch lists
- Preseason All-America (The Sporting News second team; CSTV.com honorable mention)
- Preseason All-BIG EAST Conference

2007-08 Highlights

- Started all six games, averaging 13.0 points per game (second on team) and 5.0 rebounds per game (fourth on team) ... also tied for 21st in BIG EAST in scoring, tied for sixth in assist/turnover ratio (2.22) and ranks 11th in steals (team-high 2.17 per game).
- Collected eight points, six rebounds and four assists in season opener vs. Miami (Ohio)
 ... first single-digit scoring game since Jan. 27, 2007 at Connecticut (8 pts).
- Returned to double figures with 16 points, six rebounds and four steals against Western Kentucky.
- Scored team-high 16 points and grabbed five rebounds at No. 3 Maryland.
- Had six points and seven rebounds at Central Michigan.
- ◆ Logged 15 points, career-high eight assists and career-high-tying five steals against Boston College.
- Efficient outing vs. Canisius with 17 points (7-10 FG, 1-1 3FG), five rebounds and three steals in only 21 minutes.

Allen In The Notre Dame Career Record Book

- 19th in scoring (1,131 points; next up is Courtney LaVere (1,150 points from '02-06))
- 8th in free throw percentage (.787; next up is Karen Robinson (.797 from '87-91))
- Only six rebounds shy of 500 for her career would become 18th player in school history with 1,000 career points and 500 career rebounds



Career Highs

Points

Career......31 vs. St. John's (1/16/07)

Rebounds

Career............ 13 vs. DePaul (2/11/07)

Assists

Career.... 8 vs. Boston College (11/24/07)

Field Goals

Career......14 vs. St. John's (1/16/07)

Field Goal Attempts

Career.....20, five times (MR: at Villanova, 2/13/07)

Three-Point Field Goals

Career....4 vs. North Carolina (3/20/07)

Three-Point Field Goal Attempts

Career.... 7, three times (MR: vs. Rutgers, 2/24/07)

Free Throws

Career......9 vs. West Virginia (2/4/07)

Free Throw Attempts

Career..... 10 vs. West Virginia (2/4/07)

Steals

Career.... 5, four times (MR: vs. BC, 11/24/07)

Blocked Shots

Career......3 vs. South Florida (3/4/06)

Minutes Played

Career.... 40 vs. Bowling Green (11/13/06)

Miscellaneous

Double-doubles3/0
Double-figure scoring games 56/4
20-point games11*/0
Double-figure rebound games 3/0
5-assist games 5/1
5-steal games4/1
(noted in season/career format)

^{* -} includes one 30-point game

Allen's Career Statistics

Season	GP-GS	MinAvg.	FG-FGA	Pct.	3FG-3FGA	Pct.	FT-FTA	Pct.	Off	Def	Tot	Avg.	PF-DQ	Α	Т	В	S	Pts	Avg.
2004-05	33-0	794-24.1	87-199	.437	7-16	.438	72-85	.847	48	89	137	4.2	63-1	47	60	11	39	253	7.7
2005-06	30-1	737-24.6	104-285	.365	15-57	.263	32-53	.604	39	91	130	4.3	45-0	39	41	16	41	255	8.5
2006-07	32-32	1082-33.8	213-491	.434	26-85	.306	93-111	.838	63	134	197	6.2	67-1	69	77	18	63	545	17.0
2007-08	6-6	157-26.2	33-71	.465	2-12	.167	10-14	.714	10	20	30	5.0	7-0	20	9	1	13	78	13.0
TOTALS	101-39	2770-27.4	437-1046	.418	50-170	.294	207-263	.787	160	334	494	4.9	182-2	175	187	46	156	1131	11.2

2007-08 Game-By-Gam	e Statis	tics — Cl	harel Alle	n									
Date Opponent	Min	FG-FGA	3FG-FGA	FT-FTA	Off	Def	Tot	PF	Α	то	Blk	Stl	Pts
N9 Miami (Ohio)1^	20	4-10	0-0	0-1	3	3	6	3	4	2	0	1	8
N13 Western Kentucky ¹ ^	33	8-18	0-3	0-2	1	5	6	0	2	4	1	4	16
N16 @ #3 Maryland ¹ ^	26	7-15	1-5	1-1	2	3	5	1	1	0	0	0	16
N20 @ Central Michigan^	28	2-6	0-1	2-2	2	5	7	2	2	0	0	0	6
N24 Boston College^	29	5-12	0-2	5-6	0	1	1	1	8	2	0	5	15
N27 Canisius^	21	7-10	1-1	2-2	2	3	5	0	3	1	0	3	17
D2 Michigan													

D2 Michigan

• = indicates BIG EAST Conference game // ^ = indicates game started

1 = Preseason WNIT (semifinalist)

Allen in the BIG EAST Conference

Season	GP-GS	MinAvg.	FG-FGA	Pct.	3FG-3FGA	Pct.	FT-FTA	Pct.	Off	Def	Tot	Avg.	PF-DQ	Α	Т	В	s	Pts	Avg.
2004-05	16-0	403-25.2	50-97	.515	4-7	.571	32-38	.842	26	51	77	4.8	24-0	22	31	2	18	136	8.5
2005-06	16-1	412-25.8	66-179	.369	10-36	.278	10-22	.455	24	42	66	4.1	21-0	19	21	11	25	152	9.5
2006-07	16-16	538-33.6	120-270	.444	12-37	.324	56-65	.862	41	71	112	7.0	33-1	39	36	11	28	308	19.3
TOTALS	48-17	1353-28.2	236-546	.432	26-80	.325	98-125	.784	91	164	255	5.3	78-1	80	88	24	71	596	12.4

*11 Amanda Tsipis

Guard • 5-9 • Sr.-3V • Perry, Ohio (Perry HS)

Honors/Awards

Team tri-captain

2007-08 Highlights

- Has appeared in five games, averaging career highs of 1.4 points and 0.8 rebounds per game.
- Played five minutes in season opener vs. Miami (Ohio), scoring career-high three points and grabbing a rebound.
- Did not score (0-1 3FG) in two minutes against Western Kentucky.
- ◆ Tallied two points (2-2 FT), one rebound, one assist and one steal in season-high six minutes at Central Michigan.
- Played three minutes vs. Boston College.
- Knocked down pair of free throws vs. Canisius, while also tying career high with two rebounds and dishing out one assist in five minutes.



Career Highs

Points

Career..... 3 vs. Miami (Ohio) (11/9/07)

Rebounds

Career....2, twice (MR: vs. Canisius, 11/27/07)

Assists

Career....1, three times (MR: vs. Canisius, 11/27/07)

Field Goals

Career.....1, four times (MR: vs. Miami (Ohio), 11/9/07)

Field Goal Attempts

Career......2 vs. St. John's (1/16/07)

Three-Point Field Goals

Career.....None

Three-Point Field Goal Attempts

Career......2 vs. St. John's (1/16/07)

Free Throws

Career.... 2, four times (MR: vs. Canisius, 11/27/07)

Free Throw Attempts

Career....2, five times (MR: vs. Canisius, 11/27/07)

Steals

Career.....2 vs. W. Michigan (11/19/06)

Blocked Shots

Career.....None

Minutes Played

Career......7 vs. Prairie View (12/28/06)

Miscellaneous

Double-doubles0/	0
Double-figure scoring games 0/	0
20-point games 0/	0
Double-figure assist games0/	0
5-assist games 0/	0
5-steal games0/	0
(noted in season/career format)	

Tsipis' Career Statistics

Season	GP-GS	MinAvg.	FG-FGA	Pct.	3FG-3FGA	Pct.	FT-FTA	Pct.	Off	Def	Tot	Avg.	PF-DQ	Α	Т	В	S	Pts	Avg.
2004-05	12-0	32-2.7	2-5	.400	0-0	.000	2-2	1.000	1	0	1	0.1	1-0	1	2	0	0	6	0.5
2005-06	7-0	14-2.0	0-1	.000	0-1	.000	0-0	.000	0	0	0	0.0	1-0	0	0	0	0	0	0.0
2006-07	16-0	28-1.8	1-4	.250	0-3	.000	2-2	1.000	2	0	2	0.1	2-0	0	1	0	2	4	0.3
2007-08	5-0	21-4.2	1-3	.333	0-1	.000	5-6	.833	1	3	4	0.8	1-0	2	2	0	1	7	1.4
TOTALS	40-0	95-2.4	4-13	.308	0-5	.000	9-10	.900	4	3	7	0.2	5-0	3	5	0	3	17	0.4

2007-08 Game-By-Game Statistics — Amanda Tsipis														
Date Opponent	Min	FG-FGA	3FG-FGA	FT-FTA	Off	Def	Tot	PF	Α	то	Blk	Stl	Pts	
N9 Miami (Ohio) ¹	5	1-1	0-0	1-2	1	0	1	1	0	0	0	0	3	
N13 Western Kentucky ¹	2	0-1	0-1	0-0	0	0	0	0	0	1	0	0	0	
N16 @ #3 Maryland ¹		Did not pla	у											
N20 @ Central Michigan	6	0-1	0-0	2-2	0	1	1	0	1	0	0	1	2	
N24 Boston College	3	0-0	0-0	0-0	0	0	0	0	0	0	0	0	0	
N27 Canisius	5	0-0	0-0	2-2	0	2	2	0	1	1	0	0	2	
D2 Michigan														

 ⁼ indicates BIG EAST Conference game // ^ = indicates game started
 = Preseason WNIT (semifinalist)


Season	GP-GS	MinAvg.	FG-FGA	Pct.	3FG-3FGA	Pct.	FT-FTA	Pct.	Off	Def	Tot	Avg.	PF-DQ	Α	Т	В	s	Pts	Avg.
2004-05	4-0	11-2.8	1-3	.333	0-0	.000	0-0	.000	1	0	1	0.3	1-0	0	2	0	0	2	0.5
2005-06	3-0	4-1.3	0-0	.000	0-0	.000	0-0	.000	0	0	0	0.0	1-0	0	0	0	0	0	0.0
2006-07	10-0	11-1.1	0-3	.000	0-3	.000	2-2	1.000	0	0	0	0.0	1-0	0	1	0	0	2	0.2
TOTALS	17-0	26-1.5	1-6	.167	0-3	.000	2-2	1.000	1	0	1	0.3	3-0	0	3	0	0	4	0.2

*14 Devereaux Peters

Forward • 6-2 • Fr.-HS • Chicago, Ill. (Fenwick HS)

2007-08 Highlights

- ◆ Has seen action in all six games as a reserve, averaging 7.0 points and team highs of 6.2 rebounds and 2.7 blocks per game ... ranks second in BIG EAST in blocked shots.
- Made college debut vs. Miami (Ohio), coming off the bench to register six points, eight rebounds and game-high five blocks in 15 minutes.
- Had four points, team-high eight rebounds and three steals against Western Kentucky.
- Turned in strong performance off the bench at No. 3 Maryland, collecting 12 points (first career double-figure scoring game), six rebounds and two blocks in 34 minutes.
- Navigated through early foul trouble at Central Michigan, collecting four points, seven rebounds and three blocks in 14 minutes.
- Registered four points, three assists and three steals against Boston College.
- Matched season high with 12 points (5-10 FG) against Canisius, while also chipping in six rebounds and three blocks in team-high 27 minutes.



Career Highs

Points

Career....12, twice (MR: vs. Canisius, 11/27/07)

Rebounds

Career.... 8, twice (MR: vs. WKU, 11/13/07)

Assists

Career.... 3 vs. Boston College (11/24/07)

Field Goals

Career......... 6 at Maryland (11/16/07)

Field Goal Attempts

Career....... 15 at Maryland (11/16/07)

Three-Point Field Goals

Career.....None

Three-Point Field Goal Attempts

Career.....None

Free Throws

Career....2, twice (MR: vs. Canisius, 11/27/07)

Free Throw Attempts

Career......3 vs. Canisius (11/27/07)

Steals

Career....3, twice (MR: vs. BC, 11/24/07)

Blocked Shots

Career..... 5 vs. Miami (Ohio) (11/9/07)

Minutes Played

Career.......34 at Maryland (11/16/07)

Miscellaneous

Double-doubles	0/0
Double-figure scoring games	2/2
20-point games	0/0
Double-figure rebound games	0/0
5-block games	1/1
5-steal games	0/0
(noted in season/career format)	

Peters' Career Statistics

Season	GP-GS	MinAvg.	FG-FGA	Pct.	3FG-3FGA	Pct.	FT-FTA	Pct.	Off	Def	Tot	Avg.	PF-DQ	Α	Т	В	S	Pts	Avg.
2007-08	6-0	130-21.7	19-44	.432	0-0	.000	4-5	.800	18	19	37	6.2	15-0	9	10	16	9	42	7.0
TOTALS	6-0	130-21.7	19-44	.432	0-0	.000	4-5	.800	18	19	37	6.2	15-0	9	10	16	9	42	7.0

2007-08 Game-By-Game Statistics — Devereaux Peters FG-FGA 3FG-FGA FT-FTA Def PF Stl **Date Opponent** Min Off Tot Α TO Blk Pts 15 2-3 2-2 2 6 8 3 2 5 N9 Miami (Ohio)¹ 0-0 1 1 6 N13 Western Kentucky¹ 22 2-8 0-0 0-0 4 4 8 4 0 2 2 3 4 34 2 2 N16 @ #3 Maryland¹ 6-15 0-0 0-0 4 6 0 0 1 1 12 2 2 N20 @ Central Michigan 14 2-4 0-0 0-0 5 7 2 3 3 0 4 N24 Boston College 18 2-4 0-0 0-0 1 1 2 3 3 1 1 3 4 5 3 2 2 12 27 2-3 1 6 3 1 N27 Canisius 5-10 0-0 Michigan

Peters in the BIG EAST Conference

Season GP-GS Min.-Avg. FG-FGA Pct. 3FG-3FGA Pct. FT-FTA Pct. Off Def Tot Avg. PF-DQ A T B S Pts Avg. 2007-08 First season

^{• =} indicates BIG EAST Conference game // ^ = indicates game started

^{1 =} Preseason WNIT (semifinalist)

*20 Ashley Barlow

Guard • 5-9 • So.-1V • Indianapolis, Ind. (Pike HS)

2007-08 Highlights

- Started all six games, averaging 13.7 points per game with a .540 field goal percentage and .389 three-point percentage (scoring and 3FG% tops on squad; FG% third) ... also ranks 17th in BIG EAST in scoring, 11th in field goal percentage, tied for 13th in steals (2.0 per game) and third in free throw percentage (.913).
- Looked strong in season opener vs. Miami (Ohio), scoring 19 points (8-14 FG).
- Paced Irish with game-high 18 points (5-8 FG, 3-4 3FG) against Western Kentucky.
- Played just 12 minutes at No. 3 Maryland due to first-half foul trouble and being shaken up during collision under basket in second half.
- ◆ Bounced back well at Central Michigan, posting second career double-double with 12 points (5-9 FG) and career-high 11 rebounds in 18 minutes.
- Chalked up 13 points, seven rebounds and four steals in win over Boston College.
- Had well-balanced effort against Canisius with game highs of 18 points, seven rebounds, career-best six assists and four steals.

Barlow In The Notre Dame Career Record Book

- ◆ 3rd in free throw percentage (.841; next up is Megan Duffy (.859 from '02-06))
- ◆ 5th in steals per game (1.97; next up is Michelle Marciniak (2.00 from '91-92))



Career Highs

Points

Career....21, twice (MR: at DePaul, 2/26/07)

Rebounds

Career....11 at Central Michigan (11/20/07)

Assists

Career.........6 vs. Canisius (11/27/07)

Field Goals

Career..... 8 vs. Miami (Ohio) (11/9/07)

Field Goal Attempts

Career...........17 vs. Louisville (2/7/07)

Three-Point Field Goals

Career....3, four times (MR: vs. WKU, 11/13/07)

Three-Point Field Goal Attempts

Career.... 5, three times (MR: vs. Miami (Ohio), 11/9/07)

Free Throws

Career.... 13 vs. Prairie View (12/28/06)

Free Throw Attempts

Career.... 13 vs. Prairie View (12/28/06)

Steals

Career.... 6 vs. Western Michigan (11/19/06)

Blocked Shots

Career.... 1, three times (MR: vs. Louisville, 2/7/07)

Minutes Played

Career......38 at Villanova (2/13/07)

Miscellaneous

Double-doubles	2/1
Double-figure scoring games	. 20/5
20-point games	2/0
Double-figure rebound games	3/1
5-assist games	1/1
5-steal games	
(noted in season/career format)	

Barlow's Career Statistics

Season	GP-GS	MinAvg.	FG-FGA	Pct.	3FG-3FGA	Pct.	FT-FTA	Pct.	Off	Def	Tot	Avg.	PF-DQ	Α	Т	В	s	Pts	Avg.
2006-07	32-3	810-25.3	110-254	.433	19-58	.328	90-109	.826	79	94	173	5.4	80-3	61	70	3	63	329	10.3
2007-08	6-6	132-22.0	27-50	.540	7-18	.389	21-23	.913	13	19	32	5.3	15-0	13	5	0	12	82	13.7
TOTALS	38-9	942-24.8	137-304	.451	26-76	.342	111-132	.841	92	113	205	5.4	95-3	74	75	3	75	411	10.8

2007-08 Game-By-Game Statistics — Ashley Barlow														
Date Opponent	Min	FG-FGA	3FG-FGA	FT-FTA	Off	Def	Tot	PF	Α	то	Blk	Stl	Pts	
N9 Miami (Ohio) ¹ ^	29	8-14	1-5	2-2	1	3	4	1	2	1	0	2	19	
N13 Western Kentucky ¹ ^	25	5-8	3-4	5-6	1	2	3	4	1	0	0	0	18	
N16 @ #3 Maryland ¹ ^	12	0-1	0-1	2-2	0	0	0	3	0	0	0	1	2	
N20 @ Central Michigan^	18	5-9	0-1	2-3	3	8	11	3	1	1	0	1	12	
N24 Boston College^	24	4-9	1-3	4-4	4	3	7	2	3	1	0	4	13	
N27 Canisius^	24	5-9	2-4	6-6	4	3	7	2	6	2	0	4	18	
D2 Michigan														

 ⁼ indicates BIG EAST Conference game // ^ = indicates game started
 1 = Preseason WNIT (semifinalist)

Barlow in the BIG EAST Conference

Season	GP-GS	MinAvg.	FG-FGA	Pct.	3FG-3FGA	Pct.	FT-FTA	Pct.	Off	Def	Tot	Avg.	PF-DQ	Α	Т	В	s	Pts	Avg.
2006-07	16-2	408-25.5	62-137	.453	13-34	.382	35-49	.714	34	44	78	4.9	44-2	29	36	1	26	172	10.8
TOTALS	16-2	408-25.5	62-137	.453	13-34	.382	35-49	.714	34	44	78	4.9	44-2	29	36	1	26	172	10.8

*22 Brittany Mallory

Guard • 5-10 • Fr.-HS • Baltimore, Md. (McDonogh School)

2007-08 Highlights

- Played in all six games, averaging 7.0 points and 3.2 rebounds per game; also tied for third on team with 1.7 steals per game.
- Made college debut in season opener vs. Miami (Ohio), picking up six points, seven rebounds and two steals in 28 minutes.
- Scored four points in 11 minutes against Western Kentucky.
- Had three steals in homecoming game at No. 3 Maryland.
- Tallied season-high eight points at Central Michigan, including pair of three-pointers 36 seconds apart that sparked backbreaking 20-0 Irish run late in first half.
- Posted first career double-figure scoring game with 13 points and three steals in 14 minutes against Boston College.
- Scored in double digits for second consecutive outing with 10 points, six rebounds and season-high three assists in win over Canisius.



Career Highs

Points

Career....13 vs. Boston College (11/24/07)

Rebounds

Career..... 7 vs. Miami (Ohio) (11/9/07)

Assists

Career......3 vs. Canisius (11/27/07)

Field Goals

Career....4, twice (MR: vs. Canisius, 11/27/07)

Field Goal Attempts

Career.......12 vs. Canisius (11/27/07)

Three-Point Field Goals

Career.... 2, four times (MR: vs. Canisius, 11/27/07)

Three-Point Field Goal Attempts

Career..... 7 vs. Miami (Ohio) (11/9/07)

Free Throws

Career.... 3 vs. Boston College (11/24/07)

Free Throw Attempts

Career.... 4 vs. Boston College (11/24/07)

Steals

Career....3, twice (MR: vs. BC, 11/24/07)

Blocked Shots

Career.....None

Minutes Played

Career.... 28 vs. Miami (Ohio) (11/9/07)

Miscellaneous

Double-doubles	0/0
Double-figure scoring games	2/2
20-point games	0/0
Double-figure rebound games	0/0
5-assist games	0/0
5-steal games	0/0
(noted in season/career format)	

Mallory's Career Statistics

Season	GP-GS	MinAvg.	FG-FGA	Pct.	3FG-3FGA	Pct.	FT-FTA	Pct.	Off	Def	Tot	Avg.	PF-DQ	Α	Т	В	S	Pts	Avg.
2007-08	6-0	108-18.0	15-46	.326	8-29	.276	4-7	.571	8	11	19	3.2	14-0	6	5	0	10	42	7.0
TOTALS	6-0	108-18.0	15-46	.326	8-29	.276	4-7	.571	8	11	19	3.2	14-0	6	5	0	10	42	7.0

200	2007-08 Game-By-Game Statistics — Brittany Mallory														
Date	Date Opponent Min FG-FGA 3FG-FGA FT-FTA Off Def Tot PF A TO Blk Stl Pts														
<u>N9</u>	Miami (Ohio)1	28	2-9	2-7	0-0	3	4	7	2	1	2	0	2	6	
N13															
N16	@ #3 Maryland1	17	0-5	0-3	1-2	1	0	1	2	1	0	0	3	1	
N20	@ Central Michigan	16	3-6	2-5	0-0	0	4	4	4	1	2	0	1	8	
<u>N24</u>	Boston College	14	4-10	2-6	3-4	1	0	1	1	0	1	0	3	13	
N27	Canisius	22	4-12	2-6	0-1	3	3	6	2	3	0	0	1	10	

 ⁼ indicates BIG EAST Conference game // ^ = indicates game started
 1 = Preseason WNIT (semifinalist)

Mallory in the BIG EAST Conference

Season	GP-GS MinAvg.	FG-FGA	Pct.	3FG-3FGA Pct.	FT-FTA	Pct.	Off	Def	Tot Avg.	PF-DQ	Α	Т	В	S	Pts	Avg.
2007-08	First season															

*23 Melissa Lechlitner

Guard • 5-7 • So.-1V • Mishawaka, Ind. (South Bend St. Joseph's HS)

Honors/Awards

Preseason All-America (CSTV.com - honorable mention)

2007-08 Highlights

- Played in all six games, averaging 7.8 points per game (fourth on team) and 2.5 assists per game (third on team) with .462 field goal percentage.
- Registered 10 points (4-7 FG, 2-3 3FG) and game-high six assists in season opener against Miami (Ohio).
- Chalked up 12 points (4-7 FG, 4-5 FT) and career-high-tying four steals in victory over Western Kentucky.
- Reached double figures for third time with 12 points (4-8 FG, 3-3 FT) and game-high three assists at Central Michigan.
- Collected seven points (3-6 FG) and two assists against Canisius.



Career Highs

Points

Career.......18 vs. Syracuse (1/20/07)

Rebounds

Career......6 vs. Syracuse (1/20/07)

Assists

Career.........9 vs. St. John's (1/16/07)

Field Goals

Career......7 vs. Syracuse (1/20/07)

Field Goal Attempts

Career.....14 at South Florida (1/13/07)

Three-Point Field Goals

Career....3, twice (MR: vs. Syracuse, 1/20/07)

Three-Point Field Goal Attempts

Career......7 vs. St. John's (1/16/07)

Free Throws

Career......... 8 at Providence (2/17/07)

Free Throw Attempts

Career........ 9 at Providence (2/17/07)

Steals

Career....4, twice (MR: vs. WKU, 11/13/07)

Blocked Shots

Career.....1 at Villanova (2/13/07)

Minutes Played

Career.....36 at South Florida (1/13/07)

Miscellaneous

Double-doubles	0/0
Double-figure scoring games	. 11/3
20-point games	0/0
Double-figure assist games	0/0
5-assist games	6/1
5-steal games	
(noted in season/career format)	

Lechlitner's Career Statistics

Season	GP-GS	MinAvg.	FG-FGA	Pct.	3FG-3FGA	Pct.	FT-FTA	Pct.	Off	Def	Tot	Avg.	PF-DQ	Α	Т	В	s	Pts	Avg.
2006-07	31-0	744-24.0	68-198	.343	12-61	.197	47-62	.758	14	49	63	2.0	41-1	83	61	1	40	195	6.3
2007-08	6-0	134-22.3	18-39	.462	4-14	.286	7-8	.875	3	5	8	1.3	7-0	15	14	0	8	47	7.8
TOTALS	37-0	878-23.7	86-237	.363	16-75	.213	54-70	.771	17	54	71	1.9	48-1	98	75	1	48	242	6.5

2007-08 Game-By-Game Statistics — Melissa Lechlitner													
Date Opponent Min FG-FGA 3FG-FGA FT-FTA Off Def Tot PF A TO Blk Stl Pts													
N9 Miami (Ohio) ¹	24	4-7	2-3	0-0	0	1	1	0	6	2	0	0	10
N13 Western Kentucky ¹	26	4-7	0-2	4-5	0	1	1	1	2	3	0	4	12
N16 @ #3 Maryland ¹	20	2-5	0-0	0-0	0	0	0	2	1	1	0	0	4
N20 @ Central Michigan	23	4-8	1-4	3-3	0	3	3	2	3	3	0	1	12
N24 Boston College	22	1-6	0-2	0-0	3	0	3	0	1	2	0	2	2
N27 Canisius	19	3-6	1-3	0-0	0	0	0	2	2	3	0	1	7
D2 Michigan													

D2 Michigan

• = indicates BIG EAST Conference game // ^ = indicates game started

1 = Preseason WNIT (semifinalist)

Lechlitner in the BIG EAST Conference


Season	GP-GS	MinAvg.	FG-FGA	Pct.	3FG-3FGA	Pct.	FT-FTA	Pct.	Off	Def	Tot	Avg.	PF-DQ	Α	Т	В	s	Pts	Avg.
2006-07	15-0	389-25.9	46-114	.404	5-33	.152	22-30	.733	9	22	31	2.1	15-0	48	31	1	18	119	7.9
TOTALS	15-0	389-25.9	46-114	.404	5-33	.152	22-30	.733	9	22	31	2.1	15-0	48	31	1	18	119	7.9

*24 Lindsay Schrader

Guard • 6-0 • Jr.-1V • Bartlett, III. (Bartlett HS)

2007-08 Highlights

- Returning from season-long layoff (torn ACL), has started all six games, averaging 12.3 points (third on team) and 5.7 rebounds per night (second on team) with .515 field goal percentage (fourth on team) ... ranks 27th in BIG EAST in scoring and tied for 15th in field goal percentage.
- Erupted in first meaningful game since March 19, 2006 (nearly 20 months), making her first six shots from the field and scoring game-high 20 points (10-12 FG) in only 17 minutes vs. Miami (Ohio) — her first career "point-a-minute" game.
- Scored eight points and grabbed six rebounds against Western Kentucky.
- Collected 10 points and team-high eight rebounds at No. 3 Maryland.
- Picked up 10 points and game-high three steals at Central Michigan.
- Registered team highs of 16 points (7-12 FG) and eight rebounds vs. Boston College.
- Tallied 10 points, six rebounds and career-high-tying four assists in win vs. Canisius.



Career Highs

Points

Career.... 29 vs. Boston College (3/19/06)

Rebounds

Career......14 vs. Michigan (11/18/05)

Assists

Career....4, five times (MR: vs. Canisius, 11/27/07)

Field Goals

Career.... 12 vs. Boston College (3/19/06)

Field Goal Attempts

Career.... 23 vs. Boston College (3/19/06)

Three-Point Field Goals

Career....1, five times (MR: vs. WKU, 11/13/07)

Three-Point Field Goal Attempts

Career...... 2 at Rutgers (1/24/06)

Free Throws

Career.... 6, twice (MR: vs. USF, 3/4/06)

Free Throw Attempts

Career...... 10 at Syracuse (1/31/06)

Steals

Career.....3, three times (MR: at C. Michigan, 11/20/07)

Blocked Shots

Career......3 vs. Connecticut (3/5/06)

Minutes Played

Career...... 40 vs. Villanova (2/7/06)

Miscellaneous

Double-doubles	2/0
Double-figure scoring games	. 19/5
20-point games	4/1
Double-figure rebound games	3/0
5-assist games	0/0
5-steal games	
(noted in season/career format)	

Schrader's Career Statistics

Season	GP-GS	MinAvg.	FG-FGA	Pct.	3FG-3FGA	Pct.	FT-FTA	Pct.	Off	Def	Tot	Avg.	PF-DQ	Α	Т	В	s	Pts	Avg.
2005-06	30-27	858-28.6	127-287	.443	4-7	.571	58-111	.523	36	126	162	5.4	55-1	52	57	11	33	316	10.5
2006-07			Did n	ot play	(injured)														
2007-08	6-6	149-24.8	34-66	.515	1-2	.500	5-17	.294	12	22	34	5.7	7-0	10	7	0	10	74	12.3
TOTALS	36-33	1007-28.0	161-353	.456	5-9	.556	63-128	.492	48	148	196	5.4	62-1	62	64	11	43	390	10.8

2007-08 Game-By-Game Statistics — Lindsay Schrader													
Date Opponent Min FG-FGA 3FG-FGA FT-FTA Off Def Tot PF A TO Blk Stl Pts													
N9 Miami (Ohio)1^	17	10-12	0-0	0-0	1	0	1	3	3	1	0	1	20
N13 Western Kentucky ¹ ^	23	2-11	1-1	3-4	2	4	6	2	1	2	0	1	8
N16 @ #3 Maryland ¹ ^	33	5-13	0-0	0-3	3	5	8	1	0	0	0	1	10
N20 @ Central Michigan^	24	5-8	0-0	0-2	1	4	5	0	1	0	0	3	10
N24 Boston College^	28	7-12	0-0	2-6	2	6	8	1	1	4	0	2	16
N27 Canisius^	24	5-10	0-1	0-2	3	3	6	0	4	0	0	2	10
D2 Michigan													

D2 Michigan

• = indicates BIG EAST Conference game // ^ = indicates game started

1 = Preseason WNIT (semifinalist)

<u>S(</u>	chrad	er in t	he BIG	EAST C	Conference	<u>) </u>

Season		•			3FG-3FGA							•		Α					
2005-06	16-13	442-27.6			2-5	.400	34-60	.567	19	64	83	5.2	25-0	28	27	5	16	162	10.1
2006-07			Did n	ot play	(injured)														
TOTALS	16-13	442-27.6	63-151	.417	2-5	.400	34-60	.567	19	64	83	5.2	25-0	28	27	5	16	162	10.1

*32 Becca Bruszewski

Forward • 6-1 • Fr.-HS • Valparaiso, Ind. (Wheeler HS)

2007-08 Highlights

- ◆ Has appeared in all six games, averaging 5.8 points and 3.2 rebounds per game with .552 field goal percentage (second on team).
- Made college debut in season opener vs. Miami (Ohio), scoring a late bucket and adding one assist.
- Did not score in two minutes against Western Kentucky.
- Provided solid effort off the bench at No. 3 Maryland with four points, seven rebounds and two assists in 11 minutes.
- Had best scoring day of young career at Central Michigan, dropping in game-high 13 points (6-9 FG) and grabbing four rebounds, all in second half.
- Reached double digits for second consecutive game with 10 points (4-5 FG) and five rebounds in 11 minutes vs. Boston College.
- Collected six points (3-5 FG) and season-high three steals against Canisius.



Career Highs

Points

Career....13 at Central Michigan (11/20/07)

Rebounds

Career.......... 7 at Maryland (11/16/07)

Assists

Career...... 2 at Maryland (11/16/07)

Field Goals

Career.... 6 at Central Michigan (11/20/07)

Field Goal Attempts

Career....9 at Central Michigan (11/20/07)

Three-Point Field Goals

Career......None

Three-Point Field Goal Attempts

Career.....None

Free Throws

Career.... 2 vs. Boston College (11/24/07)

Free Throw Attempts

Career.... 5 vs. Boston College (11/24/07)

Steals

Career......3 vs. Canisius (11/27/07)

Blocked Shots

Career.... 1, twice (MR: at C. Michigan, 11/20/07)

Minutes Played

Career....20 at Central Michigan (11/20/07)

Miscellaneous

Double-doubles	. 0/0
Double-figure scoring games	. 2/2
20-point games	. 0/0
Double-figure rebound games	. 0/0
5-block games	. 0/0
5-steal games	. 0/0
(noted in season/career format)	

Bruszewski's Career Statistics

Season	GP-GS	MinAvg.	FG-FGA	Pct.	3FG-3FGA	Pct.	FT-FTA	Pct.	Off	Def	Tot	Avg.	PF-DQ	Α	Т	В	s	Pts	Avg.
2007-08	6-0	71-11.8	16-29	.552	0-0	.000	3-7	.429	12	7	19	3.2	9-0	5	3	2	3	35	5.8
TOTALS	6-0	71-11.8	16-29	.552	0-0	.000	3-7	.429	12	7	19	3.2	9-0	5	3	2	3	35	5.8

2007-08 Game-By-Game Statistics — Becca Bruszewski FG-FGA 3FG-FGA FT-FTA PF **Date Opponent** Min Off Def Tot TO Blk StI Pts 9 0 0 0 1 0 0 0 N9 Miami (Ohio)¹ 1-2 0-0 0-0 0 2 N13 Western Kentucky¹ 2 0-0 0-0 0-0 0 0 0 0 0 0 0 0 0 2 4 7 0 4 N16 @ #3 Maryland¹ 11 2-8 0-0 0-0 3 3 0 1 20 3 4 2 0 0 N20 @ Central Michigan 6-9 0-0 1-2 1 1 1 13 4 3 0 0 0 N24 Boston College 11 4-5 0-0 2-5 1 5 10 1 2 3 1 1 2 0 3 6 18 3-5 0-0 0-0 N27 Canisius Michigan

Bruszewski in the BIG EAST Conference

Season GP-GS Min.-Avg. FG-FGA Pct. 3FG-3FGA Pct. FT-FTA Pct. Off Def Tot Avg. PF-DQ A T B S Pts Avg. 2007-08 First season

^{• =} indicates BIG EAST Conference game // ^ = indicates game started

^{1 =} Preseason WNIT (semifinalist)

*33 Melissa D'Amico

Center • 6-5 • Sr.-3V • Manorville, N.Y. (William Floyd HS)

2007-08 Highlights

- Played in all six games (starting twice), averaging 5.8 points and 3.0 rebounds per game with a team-best .650 field goal percentage, all in 11.5 minutes per night.
- Made most of reserve role in season opener vs. Miami (Ohio), scoring 11 points (3-4 FG,
 5-6 FT) while adding five rebounds and two blocks in 15 minutes.
- Efficient effort against Western Kentucky with eight points (4-5 FG) in nine minutes ... scored six points and grabbed two rebounds in final 4:31 of first half when other Irish posts in foul trouble.
- Nearly perfect shooting night at Central Michigan, scoring 10 points (3-3 FG, 4-5 FT) and adding four rebounds, two blocks and two steals in 16 minutes.
- Made first start of season vs. Boston College, scoring four points and grabbing four rebounds in 14 minutes.



Career Highs

Points

Career....20, twice (MR: vs. IUPUI, 12/16/06)

Rebounds

Career......11 vs. St. John's (1/16/07)

Assists

Career.....3 vs. W. Michigan (11/19/06)

Field Goals

Career....10 vs. Arkansas St. (12/17/05)

Field Goal Attempts

Career.... 14 vs. Prairie View (12/28/06)

Three-Point Field Goals

Career.....None

Three-Point Field Goal Attempts

Career.....None

Free Throws

Career.... 6 vs. Central Michigan (11/10/06)

Free Throw Attempts

Career......10 vs. Utah (12/18/05)

Steals

Career....2, seven times (MR: at C. Michigan, 11/20/07)

Blocked Shots

Career.... 3, three times (MR: vs. IUPUI, 12/16/06)

Minutes Played

Career.....35 vs. Indiana (12/3/06)

Miscellaneous

Double-doubles	3/0
Double-figure scoring games	24/2
20-point games	2/0
Double-figure rebound games	4/0
5-block games	0/0
(noted in season/career format)	

D'Amico's Career Statistics

Season	GP-GS	MinAvg.	FG-FGA	Pct.	3FG-3FGA	Pct.	FT-FTA	Pct.	Off	Def	Tot	Avg.	PF-DQ	Α	Т	В	s	Pts	Avg.
2004-05	26-0	159-6.1	21-48	.438	0-0	.000	7-16	.438	15	22	37	1.4	34-0	4	14	12	3	49	1.9
2005-06	30-17	561-18.7	72-154	.468	0-0	.000	33-61	.541	38	72	110	3.7	61-0	14	49	35	12	177	5.9
2006-07	32-29	653-20.4	104-197	.528	0-0	.000	48-61	.787	49	99	148	4.6	66-0	17	39	30	16	256	8.0
2007-08	6-2	69-11.5	13-20	.650	0-0	.000	9-11	.818	7	11	18	3.0	7-0	3	5	4	4	35	5.8
TOTALS	94-48	1442-15.3	210-419	.501	0-0	.000	97-149	.651	109	204	313	3.3	168-0	38	107	81	35	517	5.5

2007-08 Game-By-Game Statistics — Melissa D'Amico															
Date Opponent	•														
N9 Miami (Ohio)1	15	3-4	0-0	5-6	1	4	5	2	1	1	2	1	11		
N13 Western Kentucky ¹	9	4-5	0-0	0-0	2	0	2	1	0	1	0	0	8		
N16 @ #3 Maryland ¹	6	0-0	0-0	0-0	0	0	0	0	0	0	0	0	0		
N20 @ Central Michigan	16	3-3	0-0	4-5	1	3	4	0	1	0	2	2	10		
N24 Boston College^	14	2-4	0-0	0-0	3	1	4	1	1	1	0	0	4		
N27 Canisius^	9	1-4	0-0	0-0	0	3	3	3	0	2	0	1	2		
D2 Michigan															

D2 Michigan

• = indicates BIG EAST Conference game // ^ = indicates game started

1 = Preseason WNIT (semifinalist)

D'Amico in the BIG EAST Conference

Seas	on GP-	-GS	MinAvg.	FG-FGA	Pct.	3FG-3FGA	Pct.	FT-FTA	Pct.	Off	Def	Tot	Avg.	PF-DQ	Α	Т	В	s	Pts	Avg.
2004	-05 11	-0	47-4.3	7-13	.538	0-0	.000	2-4	.500	2	8	10	0.9	11-0	2	5	3	0	16	1.5
2005	-06 16	6-6	273-17.1	28-72	.389	0-0	.000	7-17	.412	13	32	45	2.8	24-0	10	24	17	6	63	3.9
2006	-07 16-	-14	298-18.6	40-85	.471	0-0	.000	24-28	.857	21	49	70	4.4	30-0	4	20	14	5	104	6.5
TOTA	LS 43-	-20	618-14.4	75-170	.441	0-0	.000	33-49	.673	36	89	125	2.9	65-0	16	49	34	11	183	4.3

*52 Erica Williamson

Center • 6-4 • So.-1V • Charlotte, N.C. (South Mecklenburg HS)

2007-08 Highlights

- Played in all six games (starting four her first career starts), averaging 4.7 points per game and 4.0 rebounds per game with .481 field goal percentage; also second on team with 1.0 blocks per game, which ties for 11th in BIG EAST.
- Made debut in starting lineup for season opener vs. Miami (Ohio), registering six points and team-high nine rebounds in 18 minutes.
- Had two points and four rebounds against Western Kentucky.
- Notched four points and career-high-tying two assists at No. 3 Maryland.
- Collected six points (3-6 FG) and two blocks in nine minutes at Central Michigan.
- Came off bench for first time this season vs. Boston College, tallying five points and five rebounds in 13 minutes.
- Tallied five points and three rebounds against Canisius.



Career Highs

Points

Career.... 15 vs. Prairie View (12/28/06)

Rebounds

Career.....18 at South Florida (1/13/07)

Assists

Career....2, three times (MR: at Maryland, 11/16/07)

Field Goals

Career......7 vs. Prairie View (12/28/06)

Field Goal Attempts

Career......11 at Pittsburgh (1/31/07)

Three-Point Field Goals

Career.....None

Three-Point Field Goal Attempts

Career.....None

Free Throws

Career...... 6 vs. DePaul (3/3/07)

Free Throw Attempts

Career......8 at Connecticut (1/27/07)

Steals

Career....2, three times (MR: vs. DePaul, 2/11/07)

Blocked Shots

Career... 5 vs. Central Michigan (11/10/06)

Minutes Played

Career.....28 at South Florida (1/13/07)

Miscellaneous

Double-doubles1	/0
Double-figure scoring games 6/	/0
20-point games 0/	/0
Double-figure rebound games 2/	/0
5-block games 1/	/0
(noted in season/career format)	

Williamson's Career Statistics

Season	GP-GS	MinAvg.	FG-FGA	Pct.	3FG-3FGA	Pct.	FT-FTA	Pct.	Off	Def	Tot	Avg.	PF-DQ	Α	Т	В	s	Pts	Avg.
2006-07	31-0	516-16.6	64-137	.467	0-0	.000	61-95	.642	59	104	163	5.3	79-1	12	40	39	18	189	6.1
2007-08	6-4	83-13.8	13-27	.481	0-0	.000	2-5	.400	12	12	24	4.0	11-0	7	5	6	1	28	4.7
TOTALS	37-4	599-16.2	77-164	.470	0-0	.000	63-100	.630	71	116	187	5.1	90-1	19	45	45	19	217	5.9

2007-08 Game-By-Game Statistics — Erica Williamson															
Date Opponent	•														
N9 Miami (Ohio)1^	18	3-6	0-0	0-0	5	4	9	0	2	0	1	0	6		
N13 Western Kentucky ¹ ^	17	1-2	0-0	0-0	1	3	4	4	1	2	1	0	2		
N16 @ #3 Maryland ¹ ^	14	2-3	0-0	0-0	1	0	1	1	2	1	0	0	4		
N20 @ Central Michigan^	9	3-6	0-0	0-0	1	1	2	1	1	2	2	1	6		
N24 Boston College	13	2-6	0-0	1-2	3	2	5	3	0	0	1	0	5		
N27 Canisius	12	2-4	0-0	1-3	1	2	3	2	1	0	1	0	5		
D2 Michigan															

D2 Michigan

■ = indicates BIG EAST Conference game // ^ = indicates game started

1 = Preseason WNIT (semifinalist)

Williamson in the BIG EAST Conference

Season	GP-GS	MinAvg.	FG-FGA	Pct.	3FG-3FGA	Pct.	FT-FTA	Pct.	Off	Def	Tot	Avg.	PF-DQ	Α	Т	В	s	Pts	Avg.
2006-07	16-0	277-17.3	30-71	.423	0-0	.000	33-48	.688	30	59	89	5.6	40-1	8	18	18	10	93	5.8
TOTALS	16-0	277-17.3	30-71	.423	0-0	.000	33-48	.688	30	59	89	5.6	40-1	8	18	18	10	93	5.8