# **RE DAME** N'S BASKETBALI

**Fighting Irish Media Contacts** 

Alan Wasielewski • awasiele@nd.edu • 574-532-4167

#14/12 NOTRE DAME

**FIGHTING IRISH** 

2016-17: 17-3, 6-1 ACC

HEAD COACH: Mike Brey **CAREER RECORD:** 472-233 / 22

**RECORD AT ND:** 373-181 / 17

Robby Hamman • rhamman@nd.edu • 574-808-9575

## SCHEDULE/RESULTS

Date	ND Ran	k Opponent	TV	Time/Result			
N12		+Bryant	ACCNetXtra	W, 89-64			
N16		+Seattle	ACCNetXtra	W, 92-49			
N18		Loyola (MD)	ACCNetXtra	W, 83-48			
N21		+vs. Colorado	ESPN2	W, 89-83			
N22		+vs. Northwestern	ESPN2	W, 70-66			
N26		Chicago State	ACCNetXtra	W, 91-60			
N29		\$lowa	ESPN2	W, 92-78			
D4		North Carolina A&T	ACCNetXtra	W, 107-53			
D6	23/22	Fort Wayne	ESPNU	W, 87-72			
D10	23/22	&vs. 1/1 Villanova	CBS	L, 66-74			
D17	21/21	∧vs. 15/16 Purdue	ESPN2	L, 81-86			
D19	25/24	Colgate	ACCNetXtra	W, 77-62			
D28	24/24	St. Peter's	ACCNetXtra	W, 63-55			
D31	24/24	at Pittsburgh	ACCNetwork	W, 78-77 OT			
J4	23/21	9/9 Louisville	ACCNetwork	W, 77-70			
J7	23/21	Clemson	ESPNU	W, 75-70			
J12	20/20	at Miami (FL)	ESPN	W, 67-62			
J14	20/20	at Virginia Tech	ACCNetwork	W, 76-71			
J18	15/15	at 10/12 Florida State	RSN	L, 80-83			
J21	15/15	Syracuse	ESPN	W, 84-66			
J24	14/12	12/13 Virginia	ACCNetwork	L, 54-71			
J28	14/12	at Georgia Tech	ESPNU	12:00 p.m.			
J30		17/17 Duke	ESPN	7:00 p.m.			
F4		at 9/6 North Carolina	ESPN	6:00 p.m.			
F7		Wake Forest	ESPNews	7:00 p.m.			
F11		6/8 Florida State	ESPN/ESPN2	2:00 p.m.			
F14		at Boston College	ESPNU	7:00 p.m.			
F18		at NC State	ESPN/ESPN2	12:00 p.m.			
F26		Georgia Tech	ESPNU	6:30 p.m.			
M1		Boston College	ACCNetwork	•			
M4		at 13/14 Louisville	CBS	2:00 p.m.			
	hamnio	nship (March 7-11, Bard	lavs Center Ri	rooklyn NY)			
M7-1		TBA	TBA	TBA			
			1011	1011			
NCAA	Champi	ionship					
M14 -	- A3	TBA	TBA	TBA			
		2016–17 home game					
	xhibition						
+ - L(							
\$ – ACC/Big Ten Challenge							
& - Never Forget Tribute Classic							
	rossroads						
Ranki	ngs are A	P/USA Today Coaches					



INI

MEN'S BASKETBALL

ACC NETWORK BROADCAST Play-by-Play: Mike Couzens Analyst: Cory Alexander

**NOTRE DAME VS. GEORGIA TECH** 

**GEORGIA TECH YELLOW JACKETS** 2016-17: 12-8, 4-4 ACC

HEAD COACH: Josh Pastner **CAREER RECORD:** 179-81 / 8 RECORD AT TECH: 12-8 / 1

## NOTRE DAME BASKETBALL RADIO NETWORK

Play-by-Play: Jack Nolan | Analyst: Zach Hillesland Listen at: WatchND.tv | ND Basketball Radio Network |

	BY THE NUMBERS: IRISH VS. GEORGIA TECH
1.73	Assist-to-turnover ratio for Notre Dame this sesason, the second-best in the nation behind UCLA (1.83).
3.1	Team grade-point-average (rounded up from the official number of 3.096) for the Irish in the fall semester of 2016, the best combined group average posted by a Notre Dame men's basketball team since the spring of 2009.
4	Notre Dame is the only team in the ACC with four players – <b>Bonzie Colson</b> (15.6), <b>Steve Vasturia</b> (14.9), <b>V.J.</b> <b>Beachem</b> (14.1) and <b>Matt Farrell</b> (14.0) – among the top 25 scorers in the league.
5	Senior <b>Steve Vasturia</b> continues to move up the career charts at Notre Dame (see page 7 of this notes package). He is one of ony five players in school history to rank among the top 20 in free throw percentage, steals, assists and three-point percentage, joining David Rivers (1984-88), Martin Ingelsby (1997-01), David Graves (1998-02) and Chris Quinn (2002-06).
10.0	Turnovers-per-game average for the Irish this season, fifth-best in the nation.
10.5	Rebounds-per-game average for <b>Bonzie Colson</b> , which leads the ACC and is 11th in the country (as of Jan. 26). Colson also leads the ACC in double-doubles (12) and 20/10 performances (4).
11.4	Improved points-per-game scoring average for junior <b>Matt Farrell</b> (14.0 this season compared to 2.6 from 2015-16), the best mark in the ACC and the second-best for a player from the Brey era (1st, +14.4, Tim Abromaitis, 2009-10, 3rd, Chris Quinn, +10.4, 2003-04).
14	Associated Press ranking for the Irish this week, the highest of the year and highest since the team finished the 2014-15 season ranked fifth.
15	Notre Dame and Georgia Tech are meeting for the 15th time Saturday afternoon. Tech leads the all-time series 8-6, but the Irish have won four of the six most recent meetings as members of the ACC.
73	Victories over the past three seasons for the Irish (32 in 2014-15, 24 in 2015-16 and 17 this season) one away from the all-time best three-season mark of 74 in 2010-11 (27), 2011-12 (22) and 2012-13 (25). See page 2 of this notes package for more details.
82.0	Free-throw percentage for Notre Dame this season, the best in the nation.
88	Victories for the Notre Dame senior class of 2016-17, closing in on the all-time mark of 97 wins by the 2012-13 senior class (see page 3 of this notes package for more details).
102	Consecutive games started by <b>Steve Vasturia</b> , dating back to the final seven games of the 2013-14 season. Vasturia is the fourth Irish player to start 100 consecutive games during his career (see page 5 of this note package for more details).
373	Victories at Notre Dame for head coach <b>Mike Brey</b> , the second-most in Notre Dame history and 20 away from the all-time record (393).
990	Career points scored for senior V.J. Beachem, 10 away from becoming the 60th Notre Dame player to score 1,000 points in a career.

## **2016-17 NOTRE DAME ROSTER**

<u>Number</u>	Name	<u>Position</u>	<u>Eligibility</u>	<u>Height</u>	<u>Weight</u>	Hometown	<u>High School</u>
0	Rex Pflueger	Guard	Sophomore	6-6	202	Dana Point, CA	Mater Dei
1	Austin Torres	Forward	Senior	6-7	241	Granger, IN	Penn
2	Temple 'T.J.' Gibbs	Guard	Freshman	6-3	200	Scotch Plains, NJ	Seton Hall Prep
3	V.J. Beachem (C)	Forward	Senior	6-8	201	Fort Wayne, IN	New Haven
4	Matt Ryan	Forward	Sophomore	6-7	228	Cortlandt Manor, NY	Iona Prepatory
5	Matt Farrell	Guard	Junior	6-1	178	Bridgewater, NJ	Point Pleasant Beach
12	Elijah Burns	Forward	Sophomore	6-8	235	Troy, NY	Blair Academy (N.J.)
13	Nikola Djogo	Guard	Freshman	6-7	203	Hamilton, Ontario, Canada	Athlete Institute Prep
21	Matt Gregory	Forward	Junior	6-8	201	Avon, IN	Cathedral
23	Martinas Geben	Forward	Junior	6-10	255	Vilnius, Lithuania	St. Maria Goretti
32	Steve Vasturia (C)	Guard	Senior	6-6	212	Medford, NJ	St. Joseph's Prep
33	John Mooney	Forward	Freshman	6-9	245	Orlando, FL	Lake Brantley
34	Patrick Mazza	Forward	Graduate	6-10	255	Glen Ellyn, IL	Glenbard West
35	Bonzie Colson (C)	Forward	Junior	6-5	225	New Bedford, MA	St. Andrew's School (R.I.)
Head Coa Associate Assistant	e Head Coach	Mike Brey Rod Balani Ryan Ayers	s Ge	orge Washin orgia Tech '8 otre Dame '09	3	373–181 (.675), 17th at ND 4 17th year at ND First year at ND	172-233 (.670), 22 career

#### PRONUNCIATIONS

Nikola Djogo - Knee-Cola Joe-Go Martinas Geben - Mar-TIN-ess Gebb-in Steve Vasturia - Steve Vas-STORE-ee-uh Rod Balanis - Rod Buh-lahn-iss Ryan Ayers - Ryan Airs Ryan Humphrey - Ryan HUMP-free Harold Swanagan - Harold SWON-uh-gan Alan Wasielewski - Alan Waz-uh-lou-skee

## **TEAM INFORMATION**

1	Conference	Atlantic Coast
	Home Arena (Capacity)	Purcell Pavilion
		at the Joyce Center (9,149)
1	Starters Returning/Lost	3/2
	Monogram Winners	
	Returning/Lost	9/3
1	Newcomers	4
	First Season	1898
	Full Seasons	111
1	All-Time Record	1836-987 (.651)
	NCAA Appearances/Record	35 / 37-39
r	First/Last NCAA Appearance	1953 / 2016
	ACC Member	2013–14 – present
	ACC Regular Season	33-23 (.589)
	ACC Tournament	4-2 (.667)
	ACC Championships	1 - 2015

#### IRISH LOOK TO BOUNCE BACK ON THE ROAD AT GEORGIA TECH:

Director of Basketball Operations Harold Swanagan

Eric Atkins

Ryan Humphrey

The No. 14/12 University of Notre Dame men's basketball team (17-4, 6-2 ACC) heads back on the road this weekend to face Georgia Tech (12-8, 4-4 ACC) in McCamish Pavilion on Saturday at noon ET (ESPNU).

Notre Dame '02

Notre Dame '02

Notre Dame'14

First year at ND

First year at ND

Eighth year at ND

#### NOTRE DAME vs. GEORGIA TECH SERIES HISTORY:

Assistant Coach

Video Coordinator

Notre Dame and Georgia Tech will be meeting for the 15th time on Saturday afternoon. Tech leads the all-time series 8-6, but the Irish have won four of the last five meetings and boast a 4-2 record against the Yellow Jackets in ACC play. Georgia Tech, along with Boston College, are the two ACC opponents the Irish annually meet twice a year in conference play.

#### NOTRE DAME VS. GEORGIA TECH 6-8 | HOME 5-2 | AWAY 1-5 | NEUTRAL 0-1 | ACC 4-2

Date	City	Site	ND rank	Opp rank	W/L	ND	Орр
2/22/1941	Notre Dame, IN	Fieldhouse			W	53	42
2/5/1966	Notre Dame, IN	Fieldhouse			L	61	75
2/4/1967	Atlanta, GA	McCamish Pavilion			L	87	102
1/30/1969	Notre Dame, IN	Purcell Pavilion	nr / 16		W	71	52
1/17/1972	Atlanta, GA	McCamish Pavilion			L	62	82
2/25/1989	Atlanta, GA	McCamish Pavilion			L	80	90
2/24/1990	Notre Dame, IN	Purcell Pavilion		8/6	L OT	80	88
11/19/2007	+St. Thomas, V.I.	Sports and Fitness Center			L	69	70
1/11/2014	~Atlanta, GA	McCamish Pavilion			L	69	74
2/26/2014	~Notre Dame, IN	Purcell Pavilion			W	65	62
1/3/2015	~Notre Dame, IN	Purcell Pavilion	14 / 13		W 20T	83	76
1/14/2015	~Atlanta, GA	McCamish Pavilion	12 / 12		W	62	59
1/13/2016	~Notre Dame, IN	Purcell Pavilion			W	72	64
2/20/2016	~Atlanta, GA	McCamish Pavilion	19/18		L	62	63

+ - Paradise Jam | ~ - ACC Game

#### BALANIS RETURNS TO HIS ALMA MATER:

Notre Dame associate head coach Rod Balanis returns to his alma mater on Saturday when the Irish face Georgia Tech in McCamish Pavilion. Balanis played for former Georgia Tech head coach Bobby Cremins from 1990-94, making four appearances in the NCAA tournament, two Sweet 16 berths and a spot in the 1990 Final Four.

Balanis was a member of the ACC Academic Honor Roll and graduated with honors from Georgia Tech with a management degree and has been a member of the Irish coaching staff since Mike Brey's arrival on campus for the 2000-01 season.

### NATIONAL RANKINGS

	US A TOD AVE COLOURS DOLL
AP TOP 25	USA TODAY COACHES POLL
(Jan. 23, 2016)	(Jan. 23, 2016)
<ol> <li>Villanova</li> <li>Kansas</li> <li>Gonzaga</li> <li>Kentucky</li> <li>Baylor</li> <li>Florida State</li> <li>Arizona</li> <li>UCLA</li> <li>North Carolina</li> <li>Oregon</li> <li>Butler</li> <li>Virginia</li> <li>Louisville</li> <li>NOTRE DAME</li> <li>Wisconsin</li> <li>Creighton</li> <li>Duke</li> <li>West Virginia</li> <li>Que Virginia</li> <li>Saint Mary's (CA)</li> <li>South Carolina</li> <li>South Carolina</li> </ol>	1.       Kansas         2.       Villanova         3.       Gonzaga         4.       Kentucky         5.       Baylor         6.       North Carolina         7.       UCLA         8.       Florida State         9.       Arizona         10.       Oregon         11.       Butler         12.       NOTRE DAME         13.       Virginia         14.       Louisville         15.       Wisconsin         16.       Creighton         17.       Duke         18.       West Virginia         19.       Cincinnati         20.       Purdue         21.       Saint Mary's (CA         22.       Xavier         23.       Maryland         24.       South Carolina
25. Florida Others: Kansas State, SMU, Northwestern, UNC-Willimington, Iowa State, Virginia Tech, Dayton,	25. Florida Others: UNC-Wilmington, Nor western, Kansas State, Indian Southern Cal, SMU, MTSU, Ne

Othe Nor lowa Southern Cal, Akron, Illinois State, MTSU, Utah.

rthna, w/ Mexico State, Iowa State, Miami (Fla.), Nevada. Bold = ND Opponents

## NOTRE DAME RECORD

Game played at the Purcell Pavilion	12-1
Game played on the road	3-1
Game played at a neutral site	2-2
Vs. ACC opponents	6-2
Vs. Non-conference opponents	11-2
Leading at halftime	14-2
Trailing at halftime	2-2
Tied at halftime	1-0
In overtime	1-0
Shoots .500 or better	4-0
Shoots less than .500	13-4
Shoots better than opponent	13-1
Shoots worse than opponent	4-3
Shoots same as opponent	0-0
Makes more free throws than opponent	12-0
Makes fewer free throws than opponent	5-4
Same number of free throws	0-0
Outrebounds opponents	10-0
Outrebounded by opponent	7-4
Same number of rebounds	0-0
Has fewer turnovers than opponent	11-2
Has more turnovers than opponent	3-2
Has same number of turnovers	3-0
Bench outscores opponent's bench	9-1
Outscored by opponent's bench	8-3
Bench points are the same	0-0
Plays a ranked opponent	1-4
Makes 10 or more three-pointers	9-1
Wears White Uniforms	9-1
Wears Blue Uniforms	6-2
Wears Gold Uniforms	0-0
Wears Green Uniforms	2-1
Plays in November	7-0
Plays in December	5-2
Plays in January	5-2
Plays in February	0-0
Plays in March	0-0
Plays in Day Games	5-2
Plays in Night Games	12-2
Plays on Sundays	1-0
Plays on Mondays	2-0
Plays on Tuesdays	3-1
Plays on Wednesdays	3-1
Plays on Thursdays	1-0
Plays on Fridays	1-0
Plays on Saturdays	6-2
Final Margin is 5 points or less	5-2
Final Margin is 6-10 points	3-1
Final Margin is 11-19 points	4-1
Final Margin is 20-plus points	5-0
Has a player score 20-plus points	5-2
.,	
Has a player score 30-plus points	1-0
Scores 59 points or less	0-1
Scores 60-69 points	2-0
Scores 70-79 points Scores 80-89 points	6-1
	5-2

#### THREE-YEAR WIN TOTAL RECORD IN SIGHT:

As the only program in the nation with back-to-back NCAA Elite Eight apperances, Notre Dame has compiled the best two-year stretch of victories already, posting a program-best 56 wins in 2014-15 and 2015-16.

With 17 victories so far in 2016-17, the Irish are one win away from matching the 2010-11, 2011-12 and 2012-13 teams for the program-best 74 wins in three years.

Season 1	Wins	Season 2	Wins	Season 3	Wins	Total
2010-11	27	2011-12	22	2012-13	25	74
2014-15	32	2015-16	24	2016-17	17	73
2013-14	15	2014-15	32	2015-16	24	71
2008-09	21	2009-10	23	2010-11	27	71

#### WINNINGEST CLASS AT NOTRE DAME?

The 2016-17 senior class of Steve Vasturia, V.J. Beachem and Austin Torres (Torres will return for a fifth-year of eligibility in 2017-18) could become the winningest class in Notre Dame basketball history.

The 16-17 class has compiled 88 wins over the past four years, putting the all-time mark of 97 by the 2012-13 group in reach (Notre Dame has at least 13 games remaining this season, including a game in the ACC Championship and a post season appearance).

Year 1	Wins	Year 2	Wins	Year 3	Wins	Year 4	Wins	Total
2009-10	23	2010-11	27	2011-12	22	2012-13	25	97
2007-08	25	2008-09	21	2009-10	23	2010-11	27	96
2012-13	25	2013-14	15	2014-15	32	2015-16	24	96
2011-12	22	2012-13	25	2013-14	15	2014-15	32	94
2008-09	21	2009-10	23	2010-11	27	2011-12	22	93
2006-07	24	2007-08	25	2008-09	21	2009-10	23	93
1977-78	23	1978-79	24	1979-80	22	1980-81	23	92
1975-76	23	1976-77	22	1977-78	23	1978-79	24	92
1973-74	26	1974-75	19	1975-76	23	1976-77	22	90
2013-14	15	2014-15	32	2015-16	24	2016-17	17	88

#### FOUR FOR 14:

Notre Dame has four players averaging at least 14.0 points-per-game in 2016-17 - Bonzie Colson (15.6), Steve Vasturia (14.9), V.J. Beachem (14.1) and Matt Farrell (14.0). If those averages maintain over 14.0, it would be the first time since the 2001-02 season that the Irish will finish the season with four players averaging 14.0 points or better per game.

In 2001-02, current Irish assistant coach Ryan Humphrey averaged a team-high 18.9 ppg, followed by Chris Thomas (15.6), David Graves (14.4) and Matt Carroll (14.1).

#### ACC WINS - FIRST FOUR YEARS IN LEAGUE:

Notre Dame has won 37 games over the past four years as a member of the Atlantic Coast Conference, the most of any team added to the original conference membership from 1952.

The Irish have 37 victories, followed by Syracuse (36), Florida State (34), Boston College (34) and Louisville has claimed 29 victories in their first three years as a member of the ACC.

#### CLOSING TIME:

Notre Dame displayed a knack for finishing games in its first five ACC victories of the season.

Against Pittsburgh, trailing by five with 2:42 remaining, Notre Dame finished regulation on a 6-1 run to force overtime, then finished overtime on an 8-2 run over the final 2:25 to earn a 78-77 victory. The runs continued in the next four ACC victories for the Irish, leading to Notre Dame outscoring its first five ACC opponents 45-11 in the final 11:27 (combined) of its first five conference wins.

Game	Score Before Run	Time Left	Run	Final Score
at Pittsburgh	70-75	2:25 (OT)	8-2	78-77
Louisville	68-68	2:00	9-2	77-70
Clemson	68-67	2:17	8-2	75-70
at Miami	57-61	2:53	10-1	67-62
at Virginia Tech	66-67	1:52	10-4	76-71
Totals		11:27	45-11	

#### **TEAM-HIGH TOTALS THIS SEASON**

MATT RYAN

AUSTIN TORRES Rebounds

**STEVE VASTURIA** Points

Points Steals

Blocks

Blocks

Steals

Rebounds

Assists

Steals Blocks (2)

(5) (1)

(4)

(2) 1

(16)

(16)

0

0

1

3 9 (25) (3)

Career figure in parenthesis

V.J. BEACH	EM	
Points	7	(13)
Rebounds	0	(3)
Assists	1	(2)
Blocks	10	(26)
Steals	6	(18)

#### **BONZIE COLSON**

Points	8	(18)
Rebounds	17	(27)
Blocks	8	(29)
Steals	4	(18)

#### MATT FARRELL

Points	5	(3)
Assists	17	(18)
Blocks	2	(2)
Steals	6	(9)

#### MARTINAS GEBEN

Rebounds Blocks	1 2	(

#### T.J. GIBBS 3 Assists

2 Steals **REX PFLUEGER** Steals (9)

0 Assists (1) Blocks (4

## **GAMES THIS SEASON WITH...**

Career figure in parenthesis

DOUBLE-FIGURE POINTS Steve Vasturia V.J. Beachem Bonzie Colson Matt Farrell Matt Ryan T.J. Gibbs Rex Pfleuger Martinas Geben Austin Torres	18 16 19 16 2 4 2 1 0	(50) (46) (17) (5) (4)	
<b>30-PLUS POINTS</b> Bonzie Colson V.J. Beachem	0 1	(1) (1)	
<b>20-PLUS POINTS</b> Bonzie Colson Steve Vasturia V.J. Beachem Matt Farrell Matt Ryan	6 4 5 3 1	(8) (8) (6) (3) (1)	
<b>10-PLUS REBOUNDS</b> Bonzie Colson Martinas Geben	13 1	(18) (1)	
<b>10-PLUS ASSISTS</b> Matt Farrell	1	(1)	
<b>DOUBLE-DOUBLES</b> Bonzie Colson Matt Farrell	12 1	(16) (1)	

#### **602 AND COUNTING**

Notre Dame has made at least one three-pointer in 602 straight contests dating back to the 1998-99 campaign. The Fighting Irish have made at least one three pointer during every game of the Mike Brey era. The last time an Irish team failed to hit a three-pointer in a game was in a 101-70 loss to Connecticut at the Hartford Civic Center on Jan. 12, 1999. Notre Dame finished 0-7 from beyond the arc in that contest.

## **2016-17 NOTRE DAME BASKETBALL NOTES**

## GAME-BY-GAME STARTING LINEUP

DATE	OPPONENT	RESULT	STARTING LINEUP	LINEUP RECORD
11/12/16	Bryant	W, 89-64	Beachem, Colson, Farrell, Geben, Vasturia	1-0
11/16/16	Seattle	W, 92-49	Beachem, Colson, Farrell, Geben, Vasturia	2-0
11/18/16	Loyola Maryland	W, 83-48	Beachem, Colson, Farrell, Geben, Vasturia	3-0
11/21/16	vs. Colorado	W, 89-83	Beachem, Colson, Farrell, Geben, Vasturia	4-0
11/22/16	vs. Northwestern	W, 70-66	Beachem, Colson, Farrell, Geben, Vasturia	5-0
11/26/16	Chicago State	W, 91-60	Beachem, Colson, Farrell, Geben, Vasturia	6-0
11/29/16	lowa	W, 92-78	Beachem, Colson, Farrell, Geben, Vasturia	7-0
12/4/16	North Carolina A&T	W, 107-53	Beachem, Colson, Farrell, Geben, Vasturia	8-0
2/6/16	Fort Wayne	W, 87-72	Beachem, Colson, Farrell, Geben, Vasturia	9-0
2/10/16	vs. Villanova	L, 66-74	Beachem, Colson, Farrell, Geben, Vasturia	9-1
2/17/16	vs. Purdue	L, 81-86	Beachem, Colson, Farrell, Geben, Vasturia	9-2
12/19/16	Colgate	W, 77-62	Beachem, Colson, Farrell, Geben, Vasturia	10-2
2/28/16	Saint Peter's	W, 63-55	Beachem, Colson, Farrell, Geben, Vasturia	11-2
12/31/16	at Pittsburgh	W, 78-77 OT	Beachem, Colson, Farrell, Geben, Vasturia	12-2
/4/17	Louisville	W, 77-70	Beachem, Colson, Farrell, Geben, Vasturia	13-2
/7/17	Clemson	W, 75-70	Beachem, Colson, Farrell, Geben, Vasturia	14-2
/12/17	at Miami	W, 67-62	Beachem, Colson, Farrell, Geben, Vasturia	15-2
/14/17	at Virginia Tech	W, 76-71	Beachem, Colson, Farrell, Geben, Vasturia	16-2
/18/17	at Florida State	L, 80-83	Beachem, Colson, Farrell, Geben, Vasturia	16-3
/21/17	Syracuse	W, 84-66	Beachem, Colson, Farrell, Geben, Vasturia	17-3
1/24/17	Virginia	L. 54-71	Beachem, Colson, Farrell, Geben, Vasturia	17-4

#### STREAK BUSTERS:

Notre Dame began its three-game ACC road swing by ending two home court win streaks.

The Irish ended Miami's 21-game win streak at the Watsco Center with a 67-62 victory on Jan. 12, 2017.

Notre Dame ended Virginia Tech's 15-game streak at the Cassell Colliseum on Jan. 14, 2017 with a 76-71 victory.

#### FARRELL - MOST IMPROVED IN THE ACC:

Junior guard Matt Farrell has made a case as the most improved player in the nation this season. After starting Notre Dame's final four games of the 2015-16 season (his first four career starts as the Irish advanced to the NCAA Elite Eight) Farrell has stepped up his game even further in 2016-17.

Averaging 14.0 points per game (along with 5.7 assists per game and .426 3FG%) Farrell is the most improved player, in terms of points-per-game average, in the ACC with an 11.4 improvement.

#### **BREY REACHES 700-GAME MILESTONE:**

Notre Dame head coach Mike Brey coached his 700th career game on Saturday, Jan. 7, in the victory over Clemson. Brey is the 35th active Division I head coach to reach the 700-game plateau.

Brey entered the 2016-17 season 30th on the winningest active coaches list (.665 percentage, currently .670 with a 17-4 record this year) and 36th on the active total wins list.

Brey is 20 wins away from the all-time mark at Notre Dame of 393 victories and coached his 550th game at Notre Dame against Miami on Thursday, Jan. 12. He also is approaching the school record for games coached at Notre Dame (590).

#### BEACHEM CLOSING IN ON 1,000 POINTS:

Senior forward V.J. Beachem needs 10 more points this season to reach 1,000 in his career. He would join classmate Steve Vasturia in the 1,000-point club (Vasturia reached the mark against Northwestern earlier this season) and would become the 60th Notre Dame player to score 1,000 points in a career.

Junior Bonzie Colson could become the third member to reach 1,000 career points this season. Colson is currently at 907 career points.

#### COLSON ACC LEADING REBOUNDER:

Junior forward Bonzie Colson is currently averaging 10.5 rebounds per game, which leads the ACC and is 16th in the country. He has 12 double-doubles in 2016-17, which also leads the ACC is is 11th in the country.

Colson has increased his rebounding from 6.7 per game a year ago to 10.5 - a 3.8 improvement per game - while also increasing his scoring output from 11.1 last season to 15.6 (4.5 improvement) per game in 2016-17.

#### VASTURIA CAREER NUMBERS:

Senior Steve Vasturia continues to climb the career charts - both at Notre Dame and in the ACC.

As of Jan. 27, 2017, Vasturia is seventh on the list of active career scorers in the ACC play with 1,240 points and fourth in career assists with 280.

On the Notre Dame career charts, Vasturia currently ranks second in FT% (.848), fourth in consecutive starts (101), 12th in 3FG attempted (450), 17th in 3FG% (.382), 19th in assists (280), 20th in steals (112) and 35th in scoring (1,240).

#### VASTURIA = CLUTCH:

Notre Dame's first four ACC victories would not be possible without three clutch plays at the end of each game from Steve Vasturia. In the ACC opener at Pittsburgh, Vasturia's two FTs pushed the game to overtime and his three pointer with 2.5 seconds remaining proved to be the game winner in the 78-77 OT victory.

Vasturia would end the Pittsburgh game scoring 10 of Notre Dame's final 12 points while assisting on the other field goal.

Against No. 9/9 Louisville, Vasturia poured in a career-best 24 points, none more important than his runner in the lane with :19 seconds remaining to put the Irish ahead 73-68 in the eventual 77-70 victory.

In the win over Clemson, Vasturia nailed a corner three-point field goal at the shot clock buzzer off an inbounds play with 1:45 remaining, pushing the Irish ahead 70-68 in an eventual 75-70 victory.

On the road at Miami, Vasturia's drive to the basket with :08 seconds remaining pushed the Irish ahead 65-62 in an eventual 67-62 victory.

Vasturia followed up the clutch score against Miami to score 20 points at Virginia Tech and was named the co-ACC Player of the Week on Monday, Jan. 16.

#### VASTURIA REACHES CAREER MILESTONE:

Senior captain Steve Vasturia entered the Legends Classic final against Northwestern needing 18 points to reach 1,000 points in his career. Not only did Vasturia reach that milestone, he might have played the best all-around game of his career against the Wildcats. The Medford, New Jersey, native grabbed eight rebounds to go along with 18 points, three assists and three steals.

Vasturia is the 59th Notre Dame player to reach the 1,000-point plateau.

#### USE INK TO PUT VASTURIA IN THE STARTING LINEUP:

Senior guard and team tri-captain Steve Vasturia, who head coach Mike Brey has said keeps him calm on the sidelines while in the lineup, has started 101 consecutive games for the Irish. As a freshman guard, Vasturia's first start came at Maryland on Jan. 15, 2014, but he entered the starting line up permanently on February 16, 2014, playing 30 minutes and scoring seven points in a victory at Boston College. The Philadelphia, Pa., native has not left the Irish starting five since that game.

Vasturia is the fourth Notre Dame player to start 100 consecutive games in a career.

1994-98

2013-17

CONSECUTIVE GAMES STARTED AT		NUTKE DAME:
Games	Name	Years
139	Pat Connaughton	2012-15
128	Chris Thomas	2001-05

#### NOTRE DAME REACHES 1800-WIN MILESTONE:

Steve Vasturia

Pat Garrity

Notre Dame's 84-79 victory at Illinois on Dec. 2, 2015 marked the 1800th win in program history. The Fighting Irish are 1835-986 (.649) all-time in 112 seasons.

Notre Dame entered the season ranked seventh in Division I in all-time program wins behind Kentucky, Kansas, North Carolina, Duke, Temple and Syracuse. The Irish have improved five spots in the all-time wins list since Mike Brey took over the program for the 2000-01 season, surpassing Indiana, Oregon State, Pennsylvania and St. John's.

Notre Dame is the only NCAA program to rank in the top 10 for men's basketball and football victories.

#### POSTSEASON SUCCESS:

111

102

Not only did Notre Dame advance to the NCAA Championship Elite Eight for the second consecutive season for the first time since 1978-79, but the Irish combined for six NCAA tournament wins over the past two seasons – the most in program history over a two-year stretch. The previous high was Notre Dame's three wins in 1978 (the team's lone appearance in the Final Four) and two victories the next season.

The Irish were the only team in the nation to advance to the Elite Eight in both the 2014–15 and 2015–16 seasons and the back-to-back regional final games are a first for the program since the NCAA touranment expanded to 64 or more teams in 1985.

Notre Dame's six NCAA touranment victories over the past two seasons:

Teams	Date	Site	Region	Outcome	Score
#3 Notre Dame vs. #14 Northeastern	3-19-15	Pittsburgh, Pa.	Midwest	W	69-65
#3 Notre Dame vs. #6 Butler	3-21-15	Pittsburgh, Pa.	Midwest	W (OT)	67-64
#3 Notre Dame vs. #7 Wichita State	3-26-15	Cleveland, OH	Midwest	W	81-70
#6 Notre Dame vs. #11 Michigan	3-18-16	Brooklyn, NY	East	W	70-63
#6 Notre Dame vs. #14 Stephen F. Austin	3-20-16	Brooklyn, NY	East	W	76-75
#6 Notre Dame vs. #10 Wisconsin	3-25-16	Philadelphia, PA	East	W	61-56

#### ACC STANDINGS AS OF JANUARY 26, 2016

	Team	ACC Record	Overall Record
1.	North Carolina	6-1	18-3
2.	Florida State	6-2	18-3
3.	Virginia	6-2	16-3
4.	NOTRE DAME	6-2	17-4
5.	Louisville	5-3	17-4
6.	Virginia Tech	4-3	15-4
7.	Georgia Tech	4-4	12-8
8.	Syracuse	4-4	12-9
9.	Duke	3-4	15-5
10.	Miami	3-4	13-6
11.	NC State	3-5	14-7
12.	Wake Forest	3-5	12-8
13.	Boston College	2-6	9-12
14.	Pittsburgh	1-6	12-8
15.	Clemson	1-6	11-8

## ACC WEEKLY AWARDS

#### PLAYER(S) OF THE WEEK

Nov. 14	Joel Berry II, North Carolina	
	Michael Young, Pittsburgh	
Nov. 21	Michael Young, Pittsburgh	
Nov. 28	Joel Berry II, North Carolina	
Dec. 5	BONZIE COLSON, NOTRE DAME	
Dec. 12	Amile Jefferson, Duke	
Dec. 19	Jerome Robinson, BC	
	Justin Jackson, UNC	
Dec. 26	Quentin Snider, Louisville	
Jan. 3	Dwayne Bacon, Florida State	
Jan. 9	Joel Berry II, North Carolina	
Jan. 16	STEVE VASTURIA, NOTRE DAME	
	Joel Berry II, North Carolina	
Jan. 23	John Collins, Wake Forest	

#### **ROOKIE OF THE WEEK**

Nov. 14	Frank Jackson, Duke
Nov. 21	Jonathan Isaac, Florida State
Nov. 28	Josh Okogie, Georgia Tech
Dec. 5	Bruce Bowen, Miami
Dec. 12	Jayson Tatum, Duke
Dec. 19	Dennis Smith Jr., NC State
Dec. 26	Ky Bowman, Boston College
Jan. 3	Ky Bowman, Boston College
Josh Okogie, Georgia Tech	
Jan. 9	Dennis Smith Jr., NC State
Jan. 16 Josh Okogie, Georgia Tech	
Jan. 23 Jonathan Isaac, Florida State	

#### IRISH IN ACC STAT RANKINGS AS OF JANUARY 26, 2016

## SCORING

Rank	Name	Stat
12	Bonzie Colson	15.6
18	Steve Vasturia	14.9
18	V.J. Beachem	14.1
25	Matt Farrell	14.0

#### REBOUNDING

I BONZIE COISON 10.9	1	Bonzie Colson	10.9
----------------------	---	---------------	------

#### ASSISTS

3	Matt Farrell	5.67
---	--------------	------

#### FREE THROW PERCENTAGE

1	Steve Vasturia	.930
5	Bonzie Colson	.845

#### FIELD GOAL PERCENTAGE

10	Bonzie Colson	.482
----	---------------	------

#### THREE-POINT PERCENTAGE

3	Steve Vasturia	.438

#### THREE-POINT FG MADE

(	9	V.J. Beachem	2.29
---	---	--------------	------

## ASSIST/TURNOVER RATIO

7	Matt Farrell	2.20
DEFENS	IVE REBOUNDS	
t-1	Bonzie Colson	7.33

FORMER STANDOUTS RETURN TO THE IRISH BENCH:	
Founds - Constations to the Mills Doors one also build have d	

For the first time in the Mike Brey era, the Irish head coach was tasked with replacing two assistant coaches in the same season. Long time aides Martin Ingelsby accepted the Delaware head coaching job (the same first-time Division I job Brey assumed in 1995–96) while Anthony Solomon joined the Georgetown coaching staff in the offeseason.

Brey immediately looked to his former players, hiring 2002 Notre Dame graduate and All-American Ryan Humphrey and 2009 stand out shooting guard Ryan Ayers to fill his two coaching vacancies. Three-time team captain Eric Atkins, a 2014 Notre Dame graduate, then came aboard as the video coordinator.

Joining long time director of basketball operations Harold Swanagan (2002 Notre Dame graduate), Brey's staff now features four of his former players on the game day bench.

Here is a breakdown of the Irish staff members and their statistics at Notre Dame (Humphrey played his first two seasons at Oklahoma, those numbers are not included here).

	G-GS	FG-A	Pct.	3FG-3A	Pct.	FTM-FTA	Reb	Avg	Ast.	Stl.	Blk.	Pts	Avg
Ayers	117-51	257-590	.436	170-401	.424	79-101	284	2.4	106	72	47	763	11.1
Atkins	133-105	480-1149	.418	178-469	.380	283-412	343	2.6	589	249	12	1421	10.7
Humphrey	60-60	397-801	.495	8-21	.381	195-344	597	10.0	121	54	166	997	16.6
Swanagan	127-78	301-529	.569	0-2	.000	182-296	587	4.6	113	72	49	784	6.2
TOTALS	437-294	1435-3069	.468	356-893	.399	739-1153	1811	4.1	929	447	274	3965	9.1

#### IRISH PICKED SEVENTH IN PRESEASON ACC POLL:

On Oct. 26, 2016, during Operation Basketball for the ACC (media day) the league announced its preseason poll. The Irish were selected to finish seventh in the conference this season.

Here is a breakdown of Notre Dame's projection, final position and conference record in its three full years in the ACC.

Year	Preseason Poll	Final Position	Conference Record
2014	5th	13th	6-12
2015	7th	3rd	14-4
2016	4th	6th	11-7

TEAM ACC STAT RANKINGS AS OF JANUARY 26, 2016					
7	Scoring Offense	79.9			
6	Scoring Defense	67.6			
6	Scoring Margin	+12.3			
1	Free Throw Percentage	.820			
7	Field Goal Percentage Defense	.409			
2	Three-Point FG Percentage	.401			
8	Field Goal Percentage	.469			
2	Assists	17.19			
5	Steals	7.33			
4	Turnover Margin	+2.81			
1	Assist/Turnover Ratio	1.73			
1	Three-Point FG Made	9.67			

## HOME WINS OVER AP TOP 10 TEAMS MIKE BREY ERA

Opponent	Date	Rank	ND Rank	Score
Boston College	2/21/01	10/9	18/18	76-75
Pittsburgh	2/9/03	4/4	10/10	66-64
Connecticut	2/9/04	5/5		80-74
Boston College	2/8/05	4/4		68-65
Alabama	12/7/06	4/5		99-85
Georgetown	1/5/09	9/10	13/13	73-67
West Virginia	1/9/10	8/8		70-68
Georgetown	12/29/10	9/9	15/15	69-55
Connecticut	1/19/11	8/9	14/15	73-70
Pittsburgh	1/24/11	2/2	15/14	56-51
Syracuse	1/21/12	1/1		67-58
Duke	1/4/14	7/8		79-77
Duke	1/28/15	4/4	8/8	77-73
North Carolina	2/6/16	2/1		80-76
Louisville	1/4/17	9/9	23/21	77-70
rankings are AP/U	SA Today Coac	hes Poll		

#### TEAM NCAA STAT RANKINGS

AS OF JANUARY 26, 2016						
1	Free Throw Percentage	82.0				
2	Assist/Turnover Ratio	1.73				
4	Turnovers Per Game	10.0				
8	Personal Fouls Per Game	15.1				
14	3FG Percentage	40.1				
15	Fewest Turnovers	209				
16	Total Assists	361				
19	Total 3FG Made	203				
28	Scoring Margin	12.3				
28	Fewest Fouls	317				

#### SUCCESS IN THE TAR HEEL STATE:

Notre Dame joined the ACC at the start of the 2013-14 basketball season. The Irish ended up 0-3 in the state of North Carolina that year (65-58 loss at Wake Forest, 63-61 loss at North Carolina, 81-69 loss to Wake Forest in the ACC Tournament in Greensboro).

Since breaking through for the program's first win in Chapel Hill, 71–70, at North Carolina on Jan. 5, 2015, the Irish have won seven of the last eight games they have played in the Tar Heel State:

at North Carolina	W	71-70	Jan. 5, 2015
at NC State	W	81-78 (OT)	Jan. 25, 2015
at Duke	L	60-90	Feb. 7, 2015
vs. Miami	W	70-63	March 12, 2015*
vs. Duke	W	74-64	March 13, 2015*
vs. North Carolina	W	90-82	March 14, 2015*
at Duke	W	95-91	Jan. 16, 2016
at Wake Forest	W	69-58	Feb. 24, 2016

\* - 2015 ACC CHAMPIONSHIP

#### LEGENDS CLASSIC CHAMPIONS:

Notre Dame claimed its first in-season tournament title since 2010 with a 70-66 victory over Northwestern on Tuesday, Nov. 22, in the championship game of the 2016 Legends Classic at the Barclays Center in Brooklyn, New York.

The four victories for the Irish in the tournament (over Bryant, Seattle, Colorado and Northwestern) mark the most the Irish have ever won in an in-season tournament. The trophy was the first in-season award claimed by the Irish since they won three games in 2010 to claim the Old Spice Classic at Disney's Wide World of Sports. Previous to the 2010 Old Spice victory, Notre Dame's most recent in-season tournament title came at the Hawaii-Pacific Thanksgiving Classic in 2001.

#### LEGENDS CLASSIC MVP:

Bridgewater, New Jersey, native Matt Farrell enjoyed his return to the Barclays Center, not far from the area where he played during his prep career, for the Legends Classic semifinal and final victories over Colorado and Northwestern, respectively.

Farrell, whose first two career starts came in Notre Dame's two NCAA tournament victories over Michigan and Stephen F. Austin in the Barclays Center during March of 2016, played a career-best game in the semifinal over Colorado, scoring 20 points with six assists and three steals.

He followed up that performance with 18 points and six assists against Northwestern in the championship game, including scoring Notre Dame's final five points in the come-from-behind victory.

With a 19 point-per-game average in the two games at Barclays Center, along with 6.0 assists and 2.0 steals per game, Farrell was the easy choice as the tournament's most valuable player.

#### FARRELL LOVES NEW YORK/NEW JERSEY:

Junior guard Matt Farrell has made a claim as one of the most improved players in the nation this season, leading the team in assists (65, 5.9 per game) while scoring 13.8 points-per-game and converting on all 27 of his free throw attempts.

Farrell's stellar play in the 2016 Legend Classic tournament games at Barclays Center in Brooklyn, New York, earned him the tournament MVP award and his impressive perfromance against No. 1/1 Villanova on Dec. 10 in the Never Forget Tribute Classic in Newark, New Jersey, proved that the Bridgewater, New Jersey, native loves to compete in front of his hometown fans.

There is a bi												
Date	Opponent	Min	FG-A	3FG-A	FT-A	0-D-R	PF	A	TO	В	S	Pts
11/21	Colorado	32	7-13	2-4	4-4	0-1-1	3	6	0	0	3	20
11/22	Northwestern	34	5-11	2-4	6-6	1-2-3	2	6	1	0	1	18
12/10	Villanova	37	8-13	2-5	0-0	0-2-2	4	6	2	0	2	18
Totals		103	20-37	6-13	10-10	1-5-6	9	18	3	0	6	56
Averages		34.3	.541	.462	1.000	2.0	3.0	6.0	1.0	0	2.0	18.7

Here is a breakdown of Farrell's preformances in New York and New Jersey this season:

#### BARCLAYS CENTER SUCCESS:

Notre Dame's victory over Northwestern in the 2016 Legends Classic championship game marked the program's fifth-straight victory in the home of the 2017 ACC Championship.

Notre Dame at the Barclays Center:

Date	ND Rank	Opponent	Opp Rank	Result	Score	Tournament
11-16-12	20/21	St. Joseph's		L (OT)	70-79	Coaches vs. Cancer Classic
11-17-12	20/21	BYU		W	78-68	Coaches vs. Cancer Classic
3-18-16		Michigan		W	70-63	NCAA Tournament
3-20-16		Stephen F. Austin		W	76-75	NCAA Tournament
11-21-16		Colorado		W	89-83	Legends Classic
11-22-16		Northwestern		W	70-66	Legends Classic

2016-17 Notre Dame Men's Basketball

#### CAREER STAT RANKINGS AS OF JANUARY 27, 2016

Rnk	Name	Statistic
33	Tory Jackson	1231
34	Richard Rosenthal	1227
35	Steve Vasturia	1240
36	Dave Batton	1205

18	Matt Carroll	314
19	Steve Vasturia	280
20	Ryan Hoover	264

#### STEALS

17	Scott Hicks	115
18	Demetrius Jackson	114
18	Admore White	114
19	Troy Murphy	113
20	Steve Vasturia	112
21	Derek Manner	110

#### FREE THROW PERCENTAGE

1	Chris Thomas	.868
2	Steve Vasturia	.848
3	Ryan Hoover	.846
4	Matt Carroll	.825
11	Adrian Dantley	.800
12	David Graves	.7982
13	Kelly Tripucka	.7975
14	Bonzie Colson	.794

#### 3FG PERCENTAGE

9	Tim Abromaitis	.410
10	Rob Kurz	.409
11	Russell Carter	.4064
12	David Rivers	.4060
13	V.J. Beachem	.404
14	Colin Falls	.401
15	Matt Carroll	.395
16	Pat Connaughton	.386
17	Steve Vasturia	.382
18	Demetrius Jackson	.381
19	Jonathan Peoples	.377

#### **3FG ATTEMPTED**

9	Jerian Grant	519
10	Eric Atkins	469
11	V.J. Beachem	468
12	Steve Vasturia	455
13	Ryan Ayers	401

#### **BLOCKED SHOTS**

87 86 84 75
84
75
75
64
61
61

#### **CONSECUTIVE STARTS**

1	Pat Connaughton	139
2	Chris Thomas	128
3	Pat Garrity	111
4	Steve Vasturia	102

## **IRISH MENTIONS ON TWITTER**

#### Seth Davis, CBS/Sports Illustrated

1/15/17 (Farrell's diving steal at the end of the Virginia Tech game) "Play of the year."

#### Seth Greenberg, ESPN

1/14/17

"Impressive poise by @NDMbb and the fighting @NDMikeBrey. Matt Farrell is a tough dude. Embraces the moment."

#### Jeff Eisenberg, Yahoo! Sports

1/12/17

"The list of point guards I'd rather have this season than Notre Dame's **Matt Farrell** is very short. Such a good decision maker."

#### Jordan Cornette, Campus Insiders

1/12/17

"Steve Vasturia is so cool under pressure the sheep count him when he sleeps."

#### Seth Davis, CBS/Sports Illustrated

1/12/17

"Mike Brey is a great example of a coach who has built a winning culture. Guys move on, guys move up."

#### Jay Bilas, ESPN

1/7/17

"Vasturia, Pflueger, Colson, Farrell... Notre Dame makes fearless offensive plays when the chips are down. Impressive."

#### Rob Dauster, NBCSports.com

12/17/16

"Notre Dame's **Matt Farrell** once against playing out of his mind. He's so underrated."

#### Tony Patelis, CollegeHoopsNews.com

12/17/16

"Bonzie Colson is a LEGIT NPOY candidate right now. Legit."

#### Jay Bilas, ESPN

12/10/16 "Notre Dame's Matt Farrell may be the most improved player in the country. Legit."

#### Jay Bilas, ESPN

12/6/16

"Notre Dame is the only remaining unbeaten team in the ACC. Yet again, serial good guy **Mike Brey** proves to be among the best in the game."

#### Fran Fraschilla, ESPN

11/22/16

"Matt Farrell another guy who waited his turn for Irish. Mike Brey develops both skills & confidence."

#### Seth Greenburg, ESPN

12/6/16

"My guy (Mike Brey) is so normal he is abnormal. He empowers players and recruits to his institution and system."

#### Jon Rothstein, CBS Sports

11/12/16

"Betting against **Mike Brey** is like betting against Christian Bale in a Batman movie."

#### NOTRE DAME HELPS LEAGUE WIN THE ACC/BIG TEN CHALLENGE:

Notre Dame boasts a 3-1 record in the ACC/Big Ten Challenge and avenged its only loss in the event with a 92-78 victory over lowa on Tuesday, Nov. 29.

The Irish hosted the event for just the second time at Purcell Pavilion in the win over the Hawkeyes, with their other two victories coming last season at Illinois, where the Irish spoiled the dedication game of the State Farm Center with a victory over the Illini and in 2014 over #19/18 Michigan State in overtime at home.

The ACC ended up taking the ACC/Big Ten Challenge with a 9-4 record, claiming a victory in the event for the first time since 2008.

#### NOTRE DAME ACC/BIG TEN CHALLENGE HISTORY

Date	Opponent	City	Site	ND Rank	Opp Ranks	W/L	ND	Орр
12/3/2013	vs. Iowa	lowa City, IA	Carver-Hawkeye Arena		23 / 24	L	93	98
12/3/2014	vs. Michigan State	Notre Dame, IN	Purcell Pavilion		19/18	W (OT)	79	78
12/2/2015	vs. Illinois	Champaign, IL	State Farm Center			W	84	79
11/29/2016	vs. Iowa	Notre Dame, IN	Purcell Pavilion			W	92	78

#### 2017 INFINITI COACHES CHARITY CHALLENGE:

Irish head coach Mike Brey is taking part in the 2017 Coaches Charity Challenge. Voting begins on Monday, Jan. 2 and continues through the completion of the first round on Jan. 22, 2017. After four rounds of voting, the winning coach will receive a 100,000 dollar donation to a charity of his choice, with Coach Brey hoping to send money to Coaches vs. Cancer.

To vote visit www.und.com/brey (fans will need to set up a ESPN.com account to vote) and fans are allowed to vote once per day.

#### 2017 COACHES VS. CANCER THREE POINT CHALLENGE:

The American Cancer Society, the National Association of Basketball Coaches and the nation's premier college basketball programs are teaming up for the Coaches vs Cancer Three-Point Challenge. Teams from coast to coast are squaring off to see who can raise the most money from behind the arc.

You can support the Notre Dame Fighting Irish by pledging for every three-point shot the team makes this February.

Follow the national competition at **3pointchallenge.org** and make a pledge at **https://pledgeit.org/cvc-notre-dame**. The team raising the most from their three pointers will be crowned champion. All proceeds of the 3-Point Challenge will benefit the American Cancer Society and Coaches vs Cancer.

#### BROKAW NAMED ACC LEGEND:

Fourteen former standout players and an inspirational national championship coach headline this year's class of Atlantic Coast Conference Basketball Legends presented by New York Life, including Notre Dame All-American Gary Brokaw.

The Legends will be recognized during the 2017 New York Life ACC Tournament, which will be held March 7–11 at Barclays Center in Brooklyn, New York.

A native of New Brunswick, New Jersey, Brokaw starred for the early Fighting Irish teams coached by Digger Phelps. The 6-foot-4 guard earned third-team All-America honors in 1974 and scored 1,001 points in 58 games over his two-year varsity career. He shot 56 percent from the floor in his final season, in which he averaged 17.1 points per game.

Brokaw played a leading role in the Fighting Irish's 71-70 upset of No. 1 UCLA in January of 1974, which snapped the Bruins' historic NCAA-record 88-game win streak. Brokaw led all scorers with 25 points, shooting 10-of-16 from the floor. Brokaw was selected by the Milwaukee Bucks as the No. 18 overall pick in the 1974 NBA Draft, and he went on to play three seasons professionally before entering the coaching ranks. In addition to a head coaching stint at Iona, he returned to Notre Dame as Phelps' assistant and also served as the NBA's director of basketball operations (1991–95) and an assistant coach for the Charlotte Bobcats.

The 2017 ACC Legends Class Troy Bell, Boston College Edward Scott, Clemson Shelden Williams, Duke Tim Pickett, Florida State Matt Harpring, Georgia Tech Rodney McCray, Louisville Wavne Beckner, Miami Antawn Jamison, North Carolina Jim Valvano, NC State Garv Brokaw, Notre Dame Curtis Aiken, Pitt Pearl Washington, Syracuse Junior Burrough, Virginia Bobby Beecher, Virginia Tech Josh Howard, Wake Forest

## MIKE BREY, HEAD COACH

17th Season at ND | George Washington '82 | Career Record: 472-233 | ND Record: 373-181



## RECOGNITIONS

#### INDIVIDUAL

- 2012 AP, Henry Iba, Basketball Times, CollegeInsider.com National Coach of the Year
- 2007, 2008 & 2011 BIG EAST Coach of the Year
- 2008 Inaugural Skip Prosser Award
- 2006 University of Notre Dame Honorary Monogram
- George Washington and Delaware Athletics Hall of Fame

#### TEAM

- 2015 ACC Champions
- 2015 & 2016 NCAA Elite Eight
- 13 NCAA Championship Appearances (11 at Notre Dame)
- 18 Postseason Appearances Notre Dame: 11 NCAA, 4 NIT | Delaware: 2 NCAA, 1 NIT
- 3 Conference Players of the Year
- 6 NBA Draft Selections
- 18 All-Conference Selections

## NOTRE DAME SEASON-BY-SEASON UNDER MIKE BREY

	Overall	BE/ACC (regular season)	BE/ACC Tournament	Postseason
2000-01 (BE)	20-10	11-5 (1st-West Division)	0–1 (Quarterfinals)	NCAA: 1–1 (Second Round)
2001-02 (BE)	22-11	10-6 (2nd-West Division)	1-1 (Semifinals)	NCAA: 1-1 (Second Round)
2002-03 (BE)	24-10	10-6 (t-3rd-West Division)	0-1 (Quarterfinals)	NCAA: 2-1 (Sweet 16)
2003-04 (BE)	19-13	9-7 (7th)	1–1 (Quarterfinals)	NIT: 2–1 (Quarterfinals)
2004-05 (BE)	17-12	9-7 (6th)	0–1 (First Round)	NIT: 0–1 (First Round)
2005-06 (BE)	16-14	6-10 (t-11th)	0–1 (First Round)	NIT: 1–1 (Second Round)
2006-07 (BE)	24-8	11-5 (4th)	1-1 (Semifinals)	NCAA: 0–1 (First Round)
2007-08 (BE)	25-8	14-4 (t-2nd)	0-1 (Quarterfinals)	NCAA: 1-1 (Second Round)
2008-09 (BE)	21-15	8-10 (t-9th)	1–1 (Second Round)	NIT: 3–1 (Semifinals)
2009-10 (BE)	23-12	10-8 (t-7th)	2–1 (Semifinals)	NCAA: 0-1 (First Round)
2010-11 (BE)	27-7	14-4 (2nd)	1–1 (Semifinals)	NCAA: 1-1 (Third Round)
2011-12 (BE)	22-12	13-5 (3rd)	1–1 (Semifinals)	NCAA: 0–1 (Second Round)
2012-13 (BE)	25-10	11-7 (t-5th)	2–1 (Semifinals)	NCAA: 0–1 (Second Round)
2013-14 (ACC)	15-17	6-12 (t-11th)	0–1 (First Round)	_
2014-15 (ACC)	32-6	14-4 (3rd)	3-0 (Champion)	NCAA: 3-1 (Elite Eight)
2015-16 (ACC)	24-12	11-7 (t-4th)	1-2 (Semifinals)	NCAA: 3-1 (Elite Eight)
2016-17 (ACC)	17-4	6-2		-
Totals	373-181 (.673)	ACC: 37-25 (.597)	BE/ACC: 14-15 (.483)	NCAA: 12-11 (.522)

#### FIGHTING IRISH UNDER MIKE BREY

IN OVERTIME           at Georgetown (2/9/02)         W, 116-111 (4ot)           at Boston College (1/25/03)         W, 101-96           vs. Georgetown (2/1/03)         W, 93-92 (2ot)           at Pittsburgh (1/4/06)         L, 97-100 (2ot)           vs. Georgetown (2/1/06)         L, 86-89           at Louisville (2/4/06)         L, 86-89           at Connecticut (2/21/06)         L, 74-75           at Michigan (3/20/06)         L, 84-87 (2ot)           vs. Providence (1/3)/08)         W, 81-74           at Louisville (1/12/09)         L, 73-87           at Louisville (2/17/10)         L 89-91 (2ot)           at Marquette (3/6/10)         W 63-60           vs. Louisville (2/17/11)         W 89-79           vs. Louisville (2/17/11)         W 89-79           vs. Louisville (2/17/11)         W 7-75           at Louisville (2/17/12)         W 7-76           vs. Saint Looperbs (11/16/12)         L, 70-79           at DePaul (2/2/13)         W 79-71           vs. Saint Looperbs (11/16/12)         L, 70-79           at DePaul (2/2/13)         W 32-78           vs. Canisus (12/29/13)         W 32-78           vs. Saint Looperbs (11/16/12)         W 76-73           vs. Deraul (2/13/13)         8	IN GAN	NES DECIDED BY		VS. RAM	NKED OPPONENTS		AWAY FR	ом номе	
at Boston College (1/25/03)	1 point	16-14		2000-01	4-3	Year	Away	Neutral	Overall
at Pittsburgh (1/4/06)L, 97-100 (20t)	2 points	11-15		2000-01	3-6	2000-01	6-4	2-2	8-6
at Louisville (2/4/06)									
at Connecticut (2/21/06)L, 74-75	3 points	23-19		2002-03	5-6	2001-02	8-4	5-3	13-7
at Michigan (3/20/06)L, 84–87 (20t)	4 points	14-13	2	2003-04	2-8	2002-03	4-5	6-3	10-8
at Louisville (1/12/09)L, 73-87	5 points	17-11	2	2004-05	2-5	2003-04	6-5	2-1	8-6
at Louisville (2/17/10)L. 89–91 (2ot)	6 points	19-8	2	2005-06	1-7	2004-05	4-6	0-1	4-7
vs. Georgia (11/25/10)	7 points	23-14	2	2006-07	4-2	2005-06	4-7	0-2	4-9
vs. Louisville (2/9/11)	8 points	16-13	2	2007-08	2-6	2006-07	3-5	3-3	6-8
at Louisville (1/7/12)	9 points	13-6	2	2008-09	3-9	2007-08	5-4	3-4	8-8
at villanova (2/18/12)	10 points	15-6	2	2009-10	4-4	2008-09	3-8	3-4	6-12
vs. Saint Joseph's (11/16/12)L, 70–79 at DePaul (2/2/13) W 79–71	11-15 points	68-35		2010-11	8-3	2009-10	3-6	3-3	6-9
vs. Louisville (2/9/13)	16-20 points	38-19		2011-12	5-5	2010-11	5-4	5-3	10-7
vs. DePaul (2/13/13)	21-30 points	50-8		2012-13	5-4	2011-12	5-5	1-6	6-11
vs. Boston College (2/1/14) W 76-73	31-40 points	35-0		2013-14	1-5	2012-13	4-5	3-4	7-9
VS. CIEMSON (2/11/14)									
vs. Michigan State (12/3/14)	41-50 points	14-0		2014-15	8-3	2013-14	1-9	1-2	2-11
vs. Georgia Tech (1/3/15) W, 83-76 (2ot)	50+points	1-0	2	2015-16	4-6	2014-15	7-2	8-2	15-4
at NL State (1/25/15)	Total	373-180	2	2016-17	1-4	2015-16	5-5	5-5	7-10
vs. Duke (3/10/16)			T	Total	62-87	2016-17	3-1	2-2	5-2
at Pittsburgn (12/31/16)						Totals	76-84	52-50	128-132

## NOTRE DAME BASKETBALL **RADIO NETWORK**

The Notre Dame Men's Basketball Radio Network is produced by Fighting Irish Media and features play-by-play announcer Jack Nolan, in his 35th year of announcing Notre Dame Basketball on radio or television, and four former Irish alumni as analysts: LaPhonso Ellis (1992), Jordan Cornette (2005), Colin Falls (2007) and Zach Hillesland (2009).

#### Notre Dame Basketball Network Affiliates:

Online	WatchND.tv
Sirius/XM:	Channel Number TBA
South Bend, Ind.:	WSBT AM 960 / FM 96.1
Chicago, III.:	ESPN AM 1000
Indianapolis, Ind.:	WXNT AM 1430
Fort Wayne, Ind.:	WFGA FM 106.7
Michigan City/Gary, Ind.:	WEFM FM 95.9
Merrill, Wis.:	WMZK FM 104.1
Rockford, III.:	WLUV AM 1520
Wheeling, W.V.:	WKKX AM 1600
Woodstock, Ontario, Canada:	CJFH-FM FM 94.3

## THE MIKE BREY RADIO SHOW

The Mike Brey Radio Show is broadcast live from O'Rourke's Public House just south of the Notre Dame campus in Eddy Street Commons from 7:00 - 8:00 p.m. ET. Irish fans can join Notre Dame head coach Mike Brey for the show, which also features a member of the current Irish team as a guest and is broadcast live on WatchND.tv and locally in the Notre Dame area on WSBT Radio AM 960/FM 96.1.

#### The Mike Brey Radio Show Dates:

Thursday, Jan. 26, 2017 Thursday, Feb. 2, 2017 Thursday, Feb. 9, 2017 Thursday, Feb. 16, 2017 Thursday, Feb. 23, 2017 Thursday, March 3, 2017

## MEDIA INFORMATION

## **INSIDE NOTRE DAME** BASKETBALL

Inside Notre Dame Basketball is the official coaches television show for head coach Mike Brey and the Fighting Irish hoops team. Produced throughout the season by Fighting Irish Media, it is available to network and local cable affiliates throughout the country. The 30-minute show is hosted by veteran play-by-play announcer Jack Nolan, who joins Mike Brey to breakdown the games from the previous week, previewing Notre Dame's upcoming opponents along with exclusive features from inside the Irish basketball program.

Inside Notre Dame Basketball Affiliates						
Birmingham, Ala.	WBPN-TV 27					
Chicago, III.	CSN Chicago					
Clarksburg, W.V.	TKMi Broadcasting					
Cleveland, Ohio	SportsTime Ohio					
Colorado Springs, Colo.	KWHS-TV 51					
Denver, Colo.	KETD-TV 53.2					
Detroit, Mich.	Fox Sports Detroit					
Florida	Sun Sports Network					
Harrisburg, Pa.	TCN Philadelphia					
Honolulu, Hawaii	KWHE-TV 14					
Houston, Texas	Root Sports Southwest					
Huntsville, Ala.	WYAM-TV 51					
Indianapolis, Ind.	WHMB-TV 40					
Jasper, Ind.	WJTS-TV 27					
Las Vegas, Nev.	KEEN-TV 17					
New England	CSN New England					
New Orleans, La.	Cox Sports Television					
New Orleans, La.	WHNO-TV2 20					
New York, N.Y.	SportsNet New York					
Madison, Wis.	CW57 Sports					
Middle East	METV					
Midwest	Fox Sports Midwest					
Oregon/Washington	CSN Northwest					
Philadelphia, Pa.	CSN Philadelphia					
Pittsburgh, Pa.	Root Sports Pitt					
Rochester, N.Y.	WRWB-TV 16/Time Warners SN					
San Francisco, Calif.	CSN California					
South Bend, Ind.	WNDU-TV 16					
St. Croix, V.I.	WCVI-TV 23					
Toledo, Ohio	WMNT-TV					
Tulsa, Okla.	KWHB-TV 47					
Wichita, Kan.	KGPT-TV 49					
United States	Family Entertainment Television					
Washington, D.C.	CSN Washington DC					
Wilkes-Barre, Pa.	WQMY-TV/My TV					
Worldwide	WatchND.tv On-Demand					
Xfinity	Xfinity On-Demand					

## ATHLETIC COMMUNICATIONS

#### Primary Men's Basketball Contact:

Alan Wasielewski, Associate Athletics Communcation Director awasiele@nd.edu 0:574-631-8458 | C:574-532-4167 @NDmbbSID

#### Secondary Men's Basketball Contact:

Robby Hamman, Assistant Athletics Communications Director rhamman@nd.edu 0:574-631-8032 | C: 574-808-9575

#### **Credential Requests:**

To request credentials to Notre Dame men's basketball home games, please utilize our online application system at und.com/credentials. E-mailed requests will not be accepted.

#### Media Live Statistics:

You can access the Notre Dame Stat Broadcast in-game statistics at www.und.com/media stats.

#### Media Wi Fi Internet Access:

Media can access internet wi fi service via the 'ND-quest' network.

#### Media Meal:

For most games, the media meal is available in the back of the Monogram Room, located on the second level of Purcell Pavilion behind and to the right of the upper press box.

#### Media Will Call/Media Entrance:

All game day credentials will be available at Gate 8 of Purcell Pavilion at the Joyce Center, starting 90 minutes before tip off. Gate 8 will also serve as the media entrance to Purcell Pavilion, all credentialed media are expected to enter the arena through Gate 8. Gate 8 is on the southeast corner of the Joyce Center, facing Frank Eck Stadium.

#### Media Parking:

Parking for Notre Dame men's basketball games is free of charge in the large lot just south of Purcell Pavilion at the Joyce Center.

#### Media Post Game Access:

Selected Notre Dame student-athletes will be made available in the team lounge area of the Irish locker room after the game. Media are asked to wait outside the locker room until access is granted by a member of the athletics communication staff.

#### Post Game Press Conference:

The visiting head coach, followed by Coach Brey, will be available in the Hammes Basketball Auditorium. Exit Purcell Pavilion through the tunnel across from the visiting team bench and the arena ushers will guide you in the direction of the auditorium. For non-ACC games, or games with a 9:00 p.m. or 8:00 p.m. ET tip off time, check with the athletics communications staff of both teams for updated post game press conference arrangements.

#### Post Game Audio:

The visiting coach, selected Notre Dame players and Coach Brey's press conference will recorded and made available for download to members of the media by request. Please e-mail awasiele@nd.edu to request access to the audio files.



# **REX** PFLUEGER

GUARD | 6-6 / 202 | SOPHOMORE | DANA POINT, CA | MATER DEI

#### GAMES WITH ...

Season	Career	
2	3	
0		
0		
0		
0		
0		
	2 0 0 0 0	2 3 0 - 0 - 0 - 0 -

#### NOTABLES

2016-17:

- Key defensive player off the bench who picks his spots to contribute on offfense
- Drive and dish to Bonzie Colson with 1:00 remaining broke a 70-70 tie in Notre Dame's eventual 75-70 victory over Clemson. Began the season with 11 consecutive games and 218 minutes without commiting a turnover. The streak ended in the first half
- against Saint Peter's.
- Matched his career-high for three-point field goals in the victory over Fort Wayne, shooting 3-of-5 from three-point range for nine points, while also playing a season-high 26 minutes.
- Posted career-highs for rebounds (five), assists (five) and blocks (three) in the victory over North Carolina A&T.
- Returned to the lineup against lowa and helped hold Hawkeyes leading scorer Peter Jok to 4-20 shooting and 15 points.
- Did not play against Chicago State to rest bruised ribs suffered Nov. 18 vs. Loyola Maryland.
- Filled up the stat sheet against vs. Loyola Maryland with seven points, three rebounds, two assists and two steals.
- Set career-highs for points (12) and field goals made (five) in the 92-49 victory over Seattle.
- Scored six points with three assists and three rebounds as the sixth man in the season-opening victory over Bryant.

#### 2015-16:

- Tipped in the game-winning rebound with 1.5 seconds remaining vs. Stephen F. Austin (3/20/16) in Notre Dame's 76-75 NCAA second round victory. It marked the lone field goal of the game for Pfleuger (1-2) in 14 minutes of action.
- Iced the NCAA first round victory over Michigan (3/18/16), converting two free throws with .5 seconds remaining to provide the seven-point winning margin, giving him four points scored in Notre Dame's final two seconds of its first two NCAA tournament wins last season.
- Stepped up both on defense and offense vs. NC State (3/11/16) with a career-high four steals and a career- high three three-point field goals on the way to nine points in 24 minutes.

#### 2016-17 GAME-BY-GAME

	Opponent	Min	FG-A	3FG-A	FT-A	0-D-R	PF	А	T0	В	S	Pts
11/12	Bryant	17	2-4	0-2	2-2	1-2-3	2	3	0	0	2	6
11/16	Seattle	19	5-7	2-3	0-0	0-1-1	0	4	0	1	2	12
11/18	Loyola MD	21	3-6	1-2	0-2	0-3-3	1	2	0	0	2	7
11/21	vs Colorado	17	0-0	0-0	2-2	1-2-3	2	0	0	0	0	2
11/22	vs Northwestern	19	0-2	0-0	0-0	1-1-2	3	1	0	0	0	0
11/26	Chicago State				DNP							
11/29	lowa	24	1-2	1-1	0-0	0-2-2	1	0	0	1	1	3
12/4	NC A&T	18	4-7	1-3	1-1	0-5-5	0	5	0	3	1	10
12/6	Fort Wayne	26	3-8	3-5	0-0	1-0-1	0	2	0	0	1	9
12/10	vs Villanova	19	2-2	1-1	0-0	1-2-3	2	1	0	0	0	5
12/17	vs Purdue	14	1-2	0-1	0-0	0-0-0	2	0	0	0	0	2
12/19	Colgate	16	0-3	0-2	0-0	2-2-4	1	2	0	2	1	0
12/28	Saint Peter's	18	3-5	0-1	0-0	0-1-1	0	1	2	0	1	6
12/31	at Pittsburgh	25	1-2	1-2	0-0	0-2-2	2	2	1	1	1	3
1/4	Louisville	19	1-2	1-2	0-0	1-1-2	3	0	3	0	0	3
1/7	Clemson	27	2-4	1-3	0-0	1-3-4	1	3	0	0	0	5
1/12	at Miami	24	1-4	1-3	2-2	0-1-1	2	0	1	0	2	5
1/14	at Virginia Tech	21	2-5	2-4	1-2	0-0-0	2	2	1	0	1	7
1/18	at Florida State	10	1-4	1-3	0-0	1-1-2	3	3	1	0	2	3
1/21	Syracuse	24	2-4	1-3	0-0	0-2-2	2	3	0	0	3	5
1/24	Virginia	18	2-5	0-1	0-0	0-4-4	2	0	0	0	2	4

(1/16/16), playing a then season-high 23 minutes. Saw a steady increase in playing time after the Duke game, culminating in a career game vs. Boston College (1/23/16) with 32 • minutes played, 11 points and three rebounds.

Earned first career start at Syracuse (1/28/16), playing 28 minutes and dishing out a career-best six assists.

#### PERSONAL:

- Full name is Charles Rex Pflueger.
- Born in Mission Viejo, California.
- Son of Russell and Rebecca Pflueger with older brother, Devon.
- Enrolled in the Mendoza College of Business.

#### **CAREER AND SEASON HIGHS**

Points	
Season	12 vs. Seattle (11/16/16)
Career	12 vs. Seattle (11/16/16)
Rebounds	
Season	5 vs. North Carolina A&T (12/4/16)
Career	5 vs. North Carolina A&T (12/4/16)
Assists	
Season	5 vs. North Carolina A&T (12/4/16)
Career	6 vs. Syracuse (1/28/16)
Steals	
Season	3 vs. Syracuse (1/21/17)
Career	4 vs. NC State (3/5/16)
Blocks	
Season	3 vs. North Carolina A&T (12/4/16)
Career	3 vs. North Carolina A&T (12/4/16)
Field Goals Made	
Season	5 vs. Seattle (11/16/16)
Career	5 vs. Seattle (11/16/16)
3-Point FGs Made	
Season	3 vs. Fort Wayne (12/6/16)
Career	3 vs. Fort Wayne (12/6/16)
	3 vs. NC State (3/5/16)
FTs Made	
Season	2 vs. Bryant (11/12/16)
Career	4 vs. Boston College (1/23/16)
Minutes	
Season	27 vs. Clemson (1/7/17)
Career	32 vs. Boston College (1/23/16)

### CAREER STATISTICS

AREER SIAI			Total		3-Point		F-Throw	s		Rebo	unds								Scori	ng
Season	gp-gs	min/avg	fg-fga	pct	fg-fga	pct	ft-fta	pct	off	def	tot	avg	pf	fo	ast	to	blk	stl	pts	avg
2015-16	30-1	398/13.3	21-55	.382	8-25	.320	20-21	.952	10	30	40	1.3	40	0	32	10	7	18	70	2.3
2016-17	20-0	396/19.8	36-78	.462	17-42	.405	8-11	.727	10	35	45	2.3	31	0	34	9	8	22	97	4.9
TOTAL	50-1	794/15.9	57-133	.429	25-67	.373	28-32	.875	20	65	85	1.7	71	0	66	19	15	40	167	3.3

#### **CONFERENCE STATISTICS** Total 3-Point F-Throws Rebounds Scoring ft-fta off def Season gp-gs min/avc fg-fga pci fg-fga pct pct tot avg pf fo ast to blk stl pts avg 2015-16 17-1 296/17.4 16-39 .410 6-18 .333 18-19 .947 5 22 27 1.6 30 0 25 4 5 14 56 3.3 2016-17 8-0 168/21.0 12-30 .400 8-21 .381 3-4 .750 3 14 17 2.1 17 0 13 7 1 11 35 4.4 TOTAL 25-1 464/18.6 28-69 .406 14-39 .359 21-23 .913 8 36 44 1.8 47 0 38 11 6 25 91 3.6



# AUSTIN TORRES

FORWARD | 6-7 / 241 | SENIOR | GRANGER, IN | PENN

#### GAMES WITH ..

	Season	Career
<b>Double Figure Points</b>	0	1
20-Plus Points	0	0
<b>30-Plus Points</b>	0	0
10-Plus Rebounds	0	0
10-Plus Assists	0	0
Double-Double	0	0

#### NOTABLES

#### 2016-17:

- Has been the first Irish 'big man' off the bench, capable of adding instant energy and a defensive presence.
- Announced on Jan. 19, 2017, at the Mike Brey Radio Show, his intention to return for a fifth year of eligibility in 2017–18 and pursue an MBA in the Mendoza College of Business.
- Focuses on playing short minutes at his highest effort on the defensive end.
- Provided huge minutes off the bench in the quick turnaround at Virginia Tech, playing nine minutes with four points and three rebounds.
- Played perhaps his best game in a Notre Dame uniform at Miami, scoring a season-high eight points on 4-of-5 shooting with two offensive rebounds
- Made a huge impact in four minutes against No. 9/9 Louisville, stealing a pass on the first possession on which he entered the game, eventually scoring six points with two blocks.
- Dished out a career-best three assists in the victory over North Carolina A&T.
- Scored a season high five points in the Legends Classic title game with Northwestern.
- Matched his career high in rebounds by pulling down six in the Legends Classic semifinal with Colorado.
- Played a then-season high 12 minutes vs. Loyola Maryland with two points, two assists and two rebounds.

#### 2015-16:

- Provided instant energy off the Irish bench.
- Played a season-high 14 minutes at Virginia.

#### 2014-15:

- Played in 27 contests in second season with Irish program after not seeing action during his freshman season in 2013–14
- Averaged 2.1 ppg.(55 points) and 1.6 rebounds (28 rebounds) in 7.1 minutes per game

							_		_	_	_	_
	Opponent	Min	FG-A	3FG-A	FT-A	0-D-R	PF	А	T0	В	S	Pts
11/12	Bryant	8	1-1	0-0	0-0	0-0-0	3	0	0	0	0	2
11/16	Seattle	10	0-0	0-0	0-0	0-2-2	2	0	1	0	1	0
11/18	Loyola MD	12	1-1	0-0	0-0	2-0-2	2	2	0	0	0	2
11/21	vs Colorado	18	0-3	0-0	0-2	2-4-6	4	0	1	0	0	0
11/22	vs Northwestern	8	2-2	0-0	1-2	0-0-0	0	0	0	0	0	5
11/26	Chicago State	12	1-1	0-0	0-0	2-2-4	3	1	0	1	1	2
11/29	lowa	5	1-2	0-0	0-0	1-0-1	2	0	0	0	0	2
2/4	NC A&T	15	1-3	0-0	0-0	0-2-2	1	3	1	0	0	2
2/6	Fort Wayne	1	0-0	0-0	0-0	0-0-0	1	0	0	0	0	0
2/10	vs Villanova	2	0-0	0-0	0-0	0-0-0	0	0	0	0	0	0
12/17	vs Purdue	5	1-1	0-0	0-0	0-0-0	3	0	0	0	1	2
12/19	Colgate	8	1-1	0-0	1-2	0-1-1	1	0	0	2	2	3
2/28	Saint Peter's	9	0-0	0-0	0-0	0-1-1	0	0	0	0	0	0
2/31	at Pittsburgh	1	0-0	0-0	0-0	0-0-0	0	0	0	0	0	0
/4	Louisville	4	2-2	0-0	2-2	1-0-1	2	0	0	2	1	6
1/7	Clemson	5	0-0	0-0	0-0	0-0-0	2	0	1	1	0	0
/12	at Miami	8	4-5	0-0	0-0	2-0-2	1	0	0	0	1	8
/14	at Virginia Tech	9	2-2	0-0	0-0	0-3-3	1	0	0	0	0	4
/18	at Florida State	13	0-0	0-0	0-0	0-3-3	4	0	0	1	0	0
/21	Syracuse	12	1-2	0-0	0-0	3-2-5	2	0	1	0	1	2
1/24	Virginia	3	0-0	0-0	0-0	0-0-0	1	0	0	0	0	0
1/24       Virginia       3       0-0       0-0       0-0-0       1       0       0       0       0         •       Played in 14 ACC contests and averaged 5.4 minutes in those games       •       Played 10-plus minutes in 10 contests         •       Reached double figures for the first time in his career against Purdue at the Crossroads Classic in Indianapolis, as he finished with 11 points												

- Full name is Austin Michael Torres.
- Born in South Bend, Indiana.

.

.

- Son of Rick and Brenda Torres with younger brother, Anthony and younger sister, Alyssa.
- Mother Brenda is a Notre Dame graduate and played soccer for the Fighting Irish women's soccer team (1990–93).
- Grandfather Bernie Gorski attended Notre Dame.
- Represents men's basketball team on Notre Dame Student-Athlete Advisory Council (SAAC).
- Enrolled in the Mendoza College of Business as a management consulting major.

#### **CAREER AND SEASON HIGHS**

ts	Points	
	Season	8 at Miami (1/12/17)
	Career	11 vs. Purdue (12/20/14)
	Rebounds	
	Season	6 vs. Colorado (11/21/16)
	Career	6 vs. Colorado (11/21/16)
		6 vs. Wake Forest (2/17/15)
	Assists	
	Season	3 vs. North Carolina A&T (12/4/16)
	Career	3 vs. North Carolina A&T (12/4/16)
	Steals	
	Season	2 vs. Colgate (12/19/16)
	Career	4 vs. UMass Lowell (11/21/15)
	Blocks	
	Season	2 twice
	Career	2 three times
	Field Goals Made	
	Season	4 at Miami (1/12/17)
	Career	4 at Miami (1/12/17)
the		4 vs. Purdue (12/20/14)
liic		
	3-Point FGs Made	
	Season	-
	Career	-
ger	Free Throws Made	
	Season	2 vs. Louisville (1/4/17)
ing	Career	3 vs. Purdue (12/20/14)
	<b>1</b> 12	
ory	Minutes	10 (.l
ĺ	Season	18 vs. Colorado (11/21/16)
ing	Career	19 vs. Michigan State (12/3/14)

AREER STAT	ISTICS	1	Tetal	1	2 Delat	I.	<b>F T</b> h	.		<b>D</b> -b-		1						1	<b>C</b> !	
			Total		3-Point		F-Throw	s		Rebo	unas								Scori	ng
Season	gp-gs	min/avg	fg-fga	pct	fg-fga	pct	ft-fta	pct	off	def	tot	avg	pf	fo	ast	to	blk	stl	pts	avg
2014-15	27-0	192/7.1	24-35	.686	0-0	.000	7-10	.700	17	27	44	1.6	21	0	4	6	1	3	55	2.0
2015-16	27-0	120/4.4	10-20	.500	0-0	.000	4-10	.400	15	10	25	0.9	20	1	3	6	5	9	24	0.9
2016-17	21-0	168/8.0	18-27	.667	0-0	.000	4-8	.500	13	20	33	1.6	33	0	6	5	7	8	40	1.9
TOTAL	75-0	480/6.4	52-82	.634	0-0	.000	15-28	.536	45	57	102	1.4	74	1	13	17	13	20	119	1.6
CONFERENCE	STATIS:	rics	Total		3-Point	1	F-Throw	s		Rebo	unds	1						1	Scori	ng
CONFERENCE Season	STATIS: gp-gs	<b>FICS</b> min/avg	Total fg-fga	pct	3-Point fg-fga	pct	F-Throw ft-fta	s pct	off	Rebo def	unds tot	avg	pf	fo	ast	to	blk	stl	Scori pts	-
				<b>pct</b> .667		<b>pct</b>		- _	off 5			<b>avg</b> 0.9	<b>pf</b> 13	<b>fo</b> 0	ast 2	<b>to</b>	blk 0	stl 2		•
Season	gp-gs	min/avg	fg-fga		fg-fga		ft-fta	pct	-	def	tot			<b>fo</b> 0 1		<u>to</u> 0 3	<b>bik</b> 0 0		pts	avg
<u>Season</u> 2014-15	<b>gp-gs</b> 14-0	min/avg 75/5.4	<b>fg-fga</b> 10-15	.667	<b>fg-fga</b> 0-0	.000	<u>ft-fta</u> 1-3		5	def 8	<u>tot</u> 13	0.9		<b>fo</b> 0 1 0	2	0	<b>bik</b> 0 0 4		pts	<b>avg</b> 1.5



## **T.J.** GIBBS

## GUARD | 6-3 / 200 | FRESHMAN | SCOTCH PLAINS, NJ | SETON HALL PREP

#### GAMES WITH ...

Season	Career
4	4
0	0
0	0
0	0
0	0
0	0
	4 0 0 0

#### NOTABLES

2016-17:

- Mentally strong freshman guard capable of backing up both Matt Farrell and Steve Vasturia.
- Played a career-high 25 minutes, scoring 12 points (first back-toback double-digit scoring games of his career) at No. 10/12 Florida State, shooting 4-of-5 from the field with two 3FGs.
- Delivered huge bench minutes in the victory at Virginia Tech, scoring a career-high 13 points, shooting 5-of-7 from the floor.
- Played a key role in the road victory at Pittsburgh his first career ACC game – stepping up in the second half off the bench to tie the game at 49-49 with a three pointer (13:32 reamaining). Also deflected a handful of passes at the top of the 2-3 zone, allowing the lrish to get key defensive stops.
- Logged 20 minutes, scored 12 points and dished off a career-high seven assists in the victory over North Carolina A&T.
- Matched career-best by playing 20 minutes against Chicago State, finishing with eight points and five assists.
- Finished up with three rebounds and a team-high five assists off the bench against Loyola Maryland.
- Was all over the court in the victory over Seattle, scoring 11 points and leading the team in assists (five) and steals (three).
- Made his first career appearance in an Irish uniform in the seasonopening victory over Bryant, playing 18 minutes, scoring his first career field goal, free throw, assist and steal against the Bulldogs.

#### HIGH SCHOOL:

- All-time leading scorer in Seton Hall Prep school history.
- First team all-state selection in 2015-16 after leading Seton Hall prep to a 29-1 record, averaging 20.6 ppg, 4.2 rpg, 3.6 apg and 2.4 spg.
- Participated in the Kentucky Derby All-Star Game in Louisville, Ky., and won the event's three-point shooting competition.
- Invited to play in the Capital Classic in Washington, D.C.

### 2016-17 GAME-BY-GAME

	Opponent	Min	FG-A	3FG-A	FT-A	0-D-R	PF	A	TO	В	S	Pts
11/12	Bryant	18	1-4	0-0	3-4	0-0-0	1	2	0	0	1	5
11/16	Seattle	20	4-8	1-4	2-3	0-1-1	2	5	0	0	3	11
11/18	Loyola MD	17	0-4	0-1	0-0	0-3-3	0	5	1	0	2	0
11/21	vs Colorado	9	1-2	0-1	0-0	1-0-1	1	1	0	0	0	2
11/22	vs Northwestern	10	0-0	0-0	0-0	0-0-0	0	0	0	0	0	0
11/26	Chicago State	20	3-4	2-2	0-0	0-4-4	2	5	2	0	1	8
11/29	lowa	3	1-2	0-0	2-3	0-0-0	0	0	2	0	0	4
12/4	NC A&T	20	4-7	4-6	0-0	1-3-4	2	7	1	0	1	12
12/6	Fort Wayne	15	2-5	1-3	1-2	0-1-1	1	4	0	0	0	6
12/10	vs Villanova	10	1-2	1-2	2-2	0-0-0	1	1	0	0	0	5
12/17	vs Purdue	14	3-6	1-3	0-0	1-1-2	1	0	0	0	0	7
12/19	Colgate	17	1-3	0-2	2-2	1-1-2	2	2	2	0	0	4
12/28	Saint Peter's	12	1-2	0-1	3-4	0-2-2	1	2	1	1	1	5
12/31	at Pittsburgh	12	3-6	1-3	0-0	0-0-0	1	1	0	0	0	7
1/4	Louisville	12	1-4	0-1	0-0	0-2-2	2	1	0	0	0	2
1/7	Clemson	14	0-2	0-1	1-2	1-1-2	1	2	1	0	0	1
1/12	at Miami	13	1-5	0-1	0-0	0-1-1	2	2	0	0	1	2
1/14	at Virginia Tech	17	5-7	1-2	2-2	0-3-3	2	1	2	0	1	13
1/18	at Florida St.	25	4-5	2-2	2-4	0-1-1	3	1	2	0	1	12
1/21	Syracuse	8	0-0	0-0	0-0	0-1-1	0	0	3	0	1	0
1/24	Virginia	17	1-2	0-0	1-2	0-0-0	1	0	0	0	2	3

#### PERSONAL:

.

•

- Full name is Temple Dupree Gibbs Junior.
- Son of Temple and Jacqui Gibbs along with older brothers Ashton and Sterling.
- Father, Temple, played football at Temple University.
- Brother, Ashton, played basketball at the University of Pittsburgh and currently plays for Österreichische Basketball Bundesliga in the Austria Basketball League.
- Brother, Sterling, played basketball at Texas, Seton Hall and Connecticut and was a member of the Washington Wizards NBA Summer League team in 2016.
- One of the few freshman players of the Brey era to take on 18 hours in first semester at Notre Dame and finish with a GPA over 3.0. Enrolled in the First Year of Studies.

#### **CAREER AND SEASON HIGHS**

	Points	
	Season	13 at Virginia Tech (1/14/17)
	Career	13 at Virginia Tech (1/14/17)
	Rebounds	
	Season	4 twice
	Career	4 twice
	Assists	
	Season	7 vs. North Carolina A&T (12/4/16)
	Career	7 vs. North Carolina A&T (12/4/16)
	Steals	
	Season	3 vs. Seattle (11/16/16)
	Career	3 vs. Seattle (11/16/16)
	Blocks	
	Season	1 vs. Saint Peter's (12/28/16)
	Career	1 vs. Saint Peter's (12/28/16)
	Field Goals Made	
	Season	5 at Virginia Tech (1/14/17)
-	Career	5 at Virginia Tech (1/14/17)
	3-Point FGs Made	
ł	Season	4 vs. North Carolina A&T (12/4/16)
I	Career	4 vs. North Carolina A&T (12/4/16)
I	Free Throws Made	
2	Season	3 twice
ł	Career	3 twice
١	Minutes	
۱	Season	25 at Florida State (1/18/17)
	Career	25 at Florida State (1/18/17)

#### CAREER STATISTICS

			Total		3-Point		F-Throw	s		Rebo	unds								Scori	ng
Season	gp-gs	min/avg	fg-fga	pct	fg-fga	pct	ft-fta	pct	off	def	tot	avg	pf	fo	ast	to	blk	stl	pts	avg
2016-17	21-0	303/14.4	37-80	.463	14-35	.400	21-30	.700	5	25	30	1.4	26	0	42	17	1	15	109	5.2
TOTAL	21-0	303/14.4	37-80	.463	14-35	.400	21-30	.700	5	25	30	1.4	26	0	42	17	1	15	109	5.2

### **CONFERENCE STATISTICS**

			Total		3-Point		F-Throw	s	Rebounds		Rebounds								Scori	ng
Season	gp-gs	min/avg	fg-fga	pct	fg-fga	pct	ft-fta	pct	off	def	tot	avg	pf	fo	ast	to	blk	sti	pts	avg
2016-17	8-0	118/14.8	15-31	.484	4-10	.400	6-10	.600	1	9	10	1.3	12	0	8	8	0	6	40	5.0
TOTAL	8-0	118/14.8	15-31	.484	4-10	.400	6-10	.600	1	9	10	1.3	12	0	8	8	0	6	40	5.0



## **V.J.** BEACHEM

Opponent

11/13 \*Brvant



Min FG-A 3FG-A FT-A 0-D-R

33 7-12 1-2 7-7 0-5-5 0 0 1 3 1 22

PF A TO B S Pts

2016-17 GAME-BY-GAME

#### GAMES WITH ..

	Season	Career
Double Figure Points	16	50
20-Plus Points	5	6
30-Plus Points	1	1
10-Plus Rebounds	0	0
10-Plus Assists	0	0
Double-Double	0	0

#### NOTABLES

#### HONORS AND AWARDS:

- RD AND AWARDS: 2017 Wendry's Wooden Award Watch List (Player of the Year) 2017 Naismith Award Watch List (Player of the Year) 2017 Julus Erving Award Watch List (top SF in the nation) 2016 NCAA East Regional All-Tournament Team 2016 Notre Dame Most Improved Player

#### 2016-17:

- U: Ten points away from becoming the 60th Notre Dame player to score 1,000 points in a career. Exploded for a career-high 30 points on 12-22 shooting against Syracuse, hitting 6-of-10 from three-point range and grabbing seven rebounds. Scored 11 of his 14 points in the second half at No. 10/12 Florida State, shooting 4-of-8 from the field, 3-of-3 from 3FG range with four rebounds.
- rebounds. Led the Irish to victory over Clemson with a career-tying six 3FG for a
- team-high 22 points. Shot 6-of-15 from the field for a game-high 18 points against Saint
- Peter's.
- Rebounded from two tough outings to pace the Irish with 20 points, his third 20-point performance of the season, on a career-high six three-

- That 20-point field golas in the victory over Colgate. Had double-figure scoring game streak of 15 games (last six games of 2015-16, first nine games of 2016-17) snapped vs. #1 Villanova. Grabbed a season-high eight rebounds in the win over Fort Wayne. Logged another great second half in the victory over North Carolina A&T, scoring 16 points in the game's final 20 minutes to post a game-high

- scoring 16 points in the games final 20 fillinutes to post a game-ringin 19 points. Posted 11 of his 16 points and three of his season-high four three pointers in the second half of the victory over lowa. Scored 17 points with a season-high seven rebounds vs. Colorado in the Legends Classic semifinal. Hit 20 points for the second time in three games against Loyola Mary-land, leading the team with 21 points and a career-high four steals. Tied for the team lead in points in victory over Seattle, logging 16 on 3-6 shonting from three noint range.
- Shooting from three point range. Carried over the momentum from his 2015-16 postseason performance into the season-opener with Bryant, matching his career high for points (22) and blocked shots (3).

#### 2015-16:

- Named to the 2016 NCAA East Regional All-Tournament team after averaging 17.5 ppg and shooting .429 from three point range (12-28) in four NCAA tournament games. Scored a team-high 19 points and matched a career high with three steals in the NCAA third round victory over Wisconsin (3/25/16).

	11/15	Diyani	55	/ 12	1 2	/ /	0 5 5	0	0		J		22
	11/16	*Seattle	23	5-10	3-6	3-4	0-4-4	2	3	1	0	0	16
	11/18	*Loyola MD	29	8-15	3-7	2-3	1-3-4	0	1	1	1	4	21
	11/21	*vs Colorado	37	5-15	2-7	5-5	1-6-7	2	1	1	1	1	17
	11/22	*vs Northwestern	35	3-11	1-4	4-7	1-1-2	1	0	1	1	1	11
	11/26	*Chicago State	31	6-12	3-7	0-0	0-4-4	0	2	1	0	0	15
	11/29	*lowa	36	5-10	4-8	2-2	0-5-5	2	1	2	0	1	16
	12/4	*NC A&T	27	7-14	2-6	3-3	1-1-2	0	1	1	0	0	19
	12/6	*Fort Wayne	33	4-14	2-11	4-5	1-7-8	0	0	2	2	0	14
	12/10	*vs Villanova	37	2-11	0-5	0-0	0-5-5	1	1	1	1	0	4
	12/17	*vs Purdue	35	4-8	2-3	0-0	0-4-4	0	2	2	1	0	10
	12/19	*Colgate	34	7-13	6-10	0-0	0-2-2	3	2	4	1	3	20
	12/28	*Saint Peter's	34	6-15	2-7	4-5	1-4-5	2	3	1	1	1	18
	12/31	*at Pittsburgh	35	3-10	0-5	0-2	0-2-2	0	2	0	1	1	6
	1/4	*Louisville	34	1-3	0-0	0-0	1-2-3	2	1	0	1	1	2
	1/7	*Clemson	35	8-14	6-10	0-0	0-1-1	1	1	2	0	2	22
	1/12	*at Miami	36	4-11	1-5	4-5	2-2-4	1	0	0	0	1	13
	1/14	*at Virginia Tech	34	2-8	0-4	0-0	0-3-3	1	0	0	2	0	4
	1/18	*at Florida State	31	5-11	4-5	0-0	1-3-4	2	2	3	0	0	14
	1/21	*Syracuse	38	12-22	6-10	0-0	1-6-7	2	1	1	2	1	30
	1/24	*Virginia	30	1-10	0-5	1-1	0-2-2	0	0	3	3	0	3
	2	es started											
i.		Graphed a key de	ofens	ive rehr	und ve	Wisco	ncin with	nine	sore	hnd	۱۵ft	th	on h

- Grabbed a key defensive rebound vs. Wisconsin with nine seconds left, then hit two clutch free throw shots to put the Irish up by three points. Posted a team-high 18 points and shot 7-7 from the field (4-4 from three point range) in the come-from-behind victory over Michigan (3/18/16) in the first round of the NCAA tournament.
- first round of the NCAA tournament. The provide the many of the top the the pointer with 6.12 remaining to tie the game at 56–56; a three pointer with 6.12 remaining to tie the game at 56–56; a three pointer at 3:43 to break a 59–59 tie and give Notre Dame its first lead of the game; then a pull up jumper on NDs next possession to put the linsh up five. Stepped up in the come-from-behind victory vs. Duke (3/10/16) in the ACC Quarterfinals, scoring 19 points with four three pointers, two coming late in regulation and one in overtime. Declared his eligibility for the 2016 NBA Draft on April 12, 2016, taking advantage of new NCAA guidelines that allow a player to declare for the draft without signing with an agent and retain their respective NCAA eligibility. Returned to the team officially for the 2016–17 season and ended his activity with the 2016 NBA Draft on May 2, 2016.

#### PERSONAL:

.

.

.

- Full name is Victor Eric Beachem
- Born in Fort Wayne, Indiana The only child of Victor and Berdonna Beachem
- Marketing major enrolled in the Mendoza College of Business.

### **CAREER AND SEASON HIGHS**

Points	
Season	30 vs. Syracuse (1/21/17)
Career	30 vs. Syracuse (1/21/17)
Rebounds	
Season	8 vs. Fort Wayne (12/6/16)
Career	9 vs. Monmouth (11/26/15)
Assists	
Season	3 twice
Career	4 vs. Loyola Chicago (12/13/15)
Steals	
Season	4 vs. Loyola MD (11/18/16)
Career	4 vs. Loyola MD (11/18/16)
Blocks	
Season	3 twice
Career	3 three times
Field Goals Made	2
Season	12 vs. Syracuse (1/21/17)
Career	12 vs. Syracuse (1/21/17)
3-Point FGs Mad	e
Season	6 three times
Career	6 three times
FTs Made	
Season	7 vs. Bryant (11/12/16)
Career	7 vs. Bryant (11/12/16)
Minutes	
Season	38 vs. Syracuse (1/21/17)
Career	38 three times

(	CAREER STA	TISTICS		Total		3-Point		F-Throw	s		Rebo	ounds	[							Scorin	ng
	Season	gp-gs	min/avg	fg-fga	pct	fg-fga	pct	ft-fta	pct	off	def	tot	avg	pf	fo	ast	to	blk	stl	pts	avg
	2013-14	27-1	229/8.5	23-72	.319	11-42	.262	7-10	.700	7	12	19	0.7	14	0	7	7	2	5	64	2.4
	2014-15	33-0	483/14.6	66-145	.455	42-101	.416	22-29	.759	10	37	47	1.4	28	0	15	18	8	8	196	5.9
	2015-16	36-36	1126/31.3	159-334	.476	88-198	.444	27-47	.574	27	112	139	3.9	60	0	28	31	30	29	433	12.0
	2016-17	21-21	697/33.2	105-249	.422	48-127	.378	39-49	.796	11	72	83	4.0	22	0	24	28	21	19	297	14.1
	TOTAL	117-58	2535/21.7	353-800	.441	189-468	.404	95-135	.704	55	233	288	2.5	124	0	74	84	61	61	990	8.5
C	CONFERENCE	E STATIS	STICS	Total		3-Point	:	F-Throw	s		Rebo	ounds								Scorir	ng
	Season	gp-gs	min/avg	fg-fga	pct	fg-fga	pct	ft-fta	pct	off	def	tot	avg	pf	fo	ast	to	blk	stl	pts	avg
	2013-14	18-1	170/9.4	19-55	.345	9-32	.281	6-9	.667	5	9	14	0.8	12	0	4	6	2	3	53	2.9
	2014-15	17-0	295/17.4	37-91	.407	23-62	.371	12-19	.632	7	22	29	1.7	16	0	9	9	5	5	109	6.4
	2015-16	18-18	539/29.9	66-155	.426	32-85	.376	18-28	.643	15	49	64	3.6	35	0	9	15	16	10	182	10.1
	2016-17	8-8	273/34.1	36-89	.404	17-44	.386	5-8	.625	5	21	26	3.3	9	0	7	9	9	6	94	11.8
	TOTAL	61-27	1277/20.9	158-390	.405	81-223	.363	41-64	.641	32	101	133	2.2	72	0	29	39	32	24	438	7.2



## MATT RYAN

FORWARD | 6-7 / 228 | SOPHOMORE | CORTLANDT MANOR, NY | IONA PREP

#### GAMES WITH .

	Season	Career
Double Figure Points	2	5
20-Plus Points	1	1
30-Plus Points		
10-Plus Rebounds		
10-Plus Assists		
Double-Double		

#### NOTABLES

HONORS AND AWARDS:

2015-16 All-ACC Academic Team

2016-17:

- Three-point shooting specialist capable of running off a string of shots from deep.
- Leads the Irish in three-point shooting percentage (.466). Scored 17 points on 5-of-7 shooting from three-point range, while
- collecting a season-high five rebounds, in the victory over North Carolina A&T.
- Exploded off the bench against Chicago State, hitting first five 3FG attempts and eventually finishing 7-14 from three-point range with a career-high 23 points.
- Hit 2-of-5 from three point range with four rebounds vs. Loyola Maryland.
- Increased time on court in victory over Seattle, hitting three three-pointers in 17 minutes and grabbing three offensive rebounds.
- Missed time during preseason practice to rest a stress reaction in his right foot. Returned to full practice a week before the season began and played 13 minutes in the season-opening victory over Bryant.

#### 2015-16:

- Hit a key three pointer with 12:18 remaining in the second half vs. Michigán (3/18/16) during the first round of the NCAA tournament to cap Notre Dame's comeback from a 12-point halftime deficit.
- Exploded for a career-high 17 points off the bench in the first half vs. NC State (3/5/16), scoring eight consecutive points on his first three shots of the game (two three pointers, one jumper).
- Made his first career start vs. Georgia Tech (1/13/16), scoring 10 points and grabbing a career-best seven rebounds while playing a career-high 35 minutes.
- Played 26 minutes and scored 11 points against lowa (11/27/15) in the Advocare Invitational.
- His 46 three pointers made as a freshman were the fourth-most for a first-year player at Notre Dame.

#### 2016-17 GAME-BY-GAME

	Opponent	Min	FG-A	3FG-A	FT-A	0-D-R	PF	А	TO	В	S	Pts
11/12	Bryant	13	1-3	0-2	0-0	0-2-2	0	0	0	0	1	2
11/16	Seattle	17	3-9	3-8	0-0	3-1-4	2	2	1	0	1	9
11/18	Loyola MD	15	2-7	2-5	0-0	0-4-4	2	1	2	1	0	6
11/21	vs Colorado	6	1-1	1-1	0-0	0-0-0	2	0	0	0	0	3
11/22	vs Northwestern	10	1-2	1-2	0-0	0-0-0	0	0	1	0	0	3
11/26	Chicago State	23	8-15	7-14	0-1	0-3-3	1	3	1	0	0	23
11/29	lowa	8	0-0	0-0	3-3	0-0-0	0	0	1	0	1	3
12/4	NC A&T	18	6-8	5-7	0-0	0-5-5	1	1	1	0	1	17
12/6	Fort Wayne	10	1-4	1-3	0-0	1-0-1	2	0	1	0	0	3
12/10	vs Villanova	8	0-0	0-0	0-0	1-0-1	2	0	1	0	0	0
12/17	vs Purdue	7	1-2	1-2	0-0	0-0-0	1	0	0	0	0	3
12/19	Colgate	11	3-5	3-5	0-0	0-0-0	2	2	0	0	0	9
12/28	Saint Peter's	7	1-2	1-2	0-0	0-1-1	3	0	2	0	0	3
12/31	at Pittsburgh	6	0-1	0-1	0-0	1-1-2	0	0	0	0	0	0
1/4	Louisville	3	0-1	0-1	0-0	0-0-0	1	1	0	0	0	0
1/7	Clemson	3	1-2	1-2	0-0	0-1-1	0	0	0	0	0	3
1/12	at Miami	4	0-2	0-2	0-0	0-0-0	0	0	0	0	0	0
1/14	at Virginia Tech	4	0-0	0-0	0-0	0-1-1	0	0	0	0	0	0
1/18	at Florida State	2	1-1	1-1	0-0	0-0-0	1	0	0	0	0	3
1/21	Syracuse	4	0-3	0-2	0-0	0-0-0	0	0	0	0	0	0
1/24	Virginia	9	1-3	0-2	0-0	0-0-0	1	0	0	0	0	2

#### PERSONAL:

- Full name is Matthew Richard Ryan.
- Born in White Plains, New York.
- Son of Richard and Laurie Ryan, along with older sister, Mikela and younger brother, Michael.
- Member of National Honor Society, National Latin Honor Society and National Italian Honor Society
- Enrolled in the Mendoza College of Business.

#### CAREER AND SEASON HIGHS

Points	
Season	23 vs. Chicago State (11/26/16)
Career	23 vs. Chicago State (11/26/16)
Rebounds	
Season	5 vs. North Carolina A&T (12/4/16
Career	7 vs Georgia Tech (1/13/16)
Assists	
Season	3 vs. Chicago State (11/26/16)
Career	3 vs. Chicago State (11/26/16)
Steals	
Season	1 three times
Career	2 vs. Duke (1/16/16)
Blocks	
Season	1 vs. Loyola MD (11/18/16)
Career	3 vs. Indiana (12/19/15)
Field Goals Made	
Season	8 vs. Chicago State (11/26/16)
Career	8 vs. Chicago State (11/26/16)
3-Point FGs Made	
Season	7 vs. Chicago State (11/26/16)
Career	7 vs. Chicago State (11/26/16)
Free Throws Made	
Season	3 vs. Iowa (11/29/16)
Career	3 four times
Minutes	
Season	23 vs. Chicago State (11/26/16)
Career	35 vs Georgia Tech (1/13/16)

#### CA

AREER STAT			Total		3-Point	.	F-Throw	s		Rebo	unds								Scori	ng
Season	gp-gs	min/avg	fg-fga	pct	fg-fga	pct	ft-fta	pct	off	def	tot	avg	pf	fo	ast	to	blk	stl	pts	avg
2015-16	36-4	521/14.5	60-144	.417	46-123	.374	19-24	.792	4	56	60	1.7	55	0	18	6	3	9	185	5.1
2016-17	21-0	188/9.0	31-71	.437	27-62	.435	3-4	.750	6	19	25	1.2	21	0	10	11	1	4	92	4.4
TOTAL	57-4	709/12.4	91-215	.423	73-185	.395	22-28	.786	10	75	85	1.5	76	0	28	17	4	13	277	4.9

#### **CONFERENCE STATISTICS**

			Total		3-Point		F-Throw	s		Rebo	unds								Scori	ng
Season	gp-gs	min/avg	fg-fga	pct	fg-fga	pct	ft-fta	pct	off	def	tot	avg	pf	fo	ast	to	blk	stl	pts	avg
2015-16	18-4	272/15.1	33-75	.440	23-61	.377	12-15	.800	3	32	35	1.9	31	0	4	3	0	5	101	5.6
2016-17	8-0	35/4.4	3-13	.231	2-11	.182	0-0	.000	1	3	4	0.5	3	0	1	0	0	0	8	1.0
TOTAL	26-4	307/11.8	36-88	.409	25-72	.347	12-15	.800	4	35	39	1.5	34	0	5	3	0	5	109	4.2



# MATT FARRELL



#### GAMES WITH ..

	Season	Career
Double Figure Points	16	17
20-Plus Points	3	3
30-Plus Points	0	0
10-Plus Rebounds	0	0
10-Plus Assists	1	1
Double-Double	1	1

#### NOTABLES

HONORS AND AWARDS:

- 2016 Legends Classic Tournament Most Valuable Player 2016 Legends Classic All-Tournament Team
- NBCSports.com Midseason All-American (third team)

#### 2016-17:

- Making a case as the most improved player in the nation. Leads the ACC in most improved points-per-game at 11.4 (from 2.6 last season to 14.0 this season).
- Dished off an ACC-game personal-best nine assists in the victory over Syracuse. Shook off another tough first half at No. 10/12 Florida State to score 11
- points with seven assists and just one turnover (after committing five in the first half).
- Stepped up again in the second half at Miami with 11 points, two
- Rebounds and four assists Rebounded from a tough first half against Clemson to shoot 4-of-6 in the second half (3-of-4 from 3FG) with 12 points, three assists, two steals and the game-sealing 3FG with :09 seconds left in the 75-70 victory. Faced the Louisville pressure defense and came up with a career-high matching 22 points, a career hast given there three three rebounds and
- matching 22 points, a career-best eight free throws, three rebounds and two assists.
- Matched a career-high with four 3FGM at Pittsburgh (his first career regular season ACC game start) ending with 16 points and the game-win-ning assist, finding Steve Vasturia in the corner as the clock wound down in overtime on a drive into the paint. Vasturia hit the game-winning three
- Dointer with 2.5 remaining. One of the best players on the floor in the battle with No. 15/16 Purdue in the Crossroad's Classic, scoring a career-high 22 points while adding a career-best 10 assists to record his first career double-double. The 20-point 10-assist performance was the first for Notre Dame since Jerian Grant accomplished the feat in the 2015 ACC Championship game
- against North Carolina. The first Notre Dame player in the Mike Brey era to connect on his first 27 free throw attempts of the season.
- String of 31 consecutive successful free throw attempts, dating back to the 2015-16 season, was snapped in the Saint Peter's game when he missed
- The front end of a flagrant four call. Named the Legends Classic Tournament Most Valuable Player for his performance in the semifinals and finals at the Barclays Center (the site of his first two career starts with the Irish in the 2016 NCAA Tournament) averaging 19 points, six assists and two steals in the two victories.

2016-17	GAME-E	<b>BY-GAME</b>
---------	--------	----------------

	Opponent	Min	FG-A	3FG-A	FT-A	0-D-R	PF	A	TO	В	S	Pts
11/12 *	'Bryant	28	2-8	0-2	0-0	0-1-1	2	6	1	0	3	4
11/16 *	*Seattle	23	4-9	3-7	2-2	1-3-4	1	4	2	0	2	13
11/18 *	*Loyola MD	23	3-8	1-4	1-1	0-0-0	2	3	1	0	1	8
11/21 '	*vs Colorado	32	7-13	2-4	4-4	0-1-1	2	6	0	0	3	20
11/22 *	tvs Northwestern	34	5-11	2-4	6-6	1-2-3	2	6	1	0	1	18
11/26 *	*Chicago State	27	2-8	0-4	2-2	0-0-0	2	7	2	2	0	8
11/29 *	*lowa	38	5-12	3-5	4-4	0-1-1	1	7	5	1	0	16
12/4 *	⁺NC A&T	22	5-7	4-5	1-1	0-2-2	2	4	1	0	1	15
12/6 *	Fort Wayne	34	4-10	0-4	4-4	0-2-2	0	6	3	0	1	12
12/10 *	⁺vs Villanova	36	8-13	2-5	0-0	0-2-2	4	6	2	0	2	18
12/17 *	*vs Purdue	39	8-15	3-6	3-3	1-4-5	2	10	2	0	0	22
12/19 *	*Colgate	37	5-11	3-7	0-0	0-3-3	1	7	4	0	2	13
12/28 *	*Saint Peter's	31	2-5	1-3	1-2	0-4-4	3	3	4	0	0	6
12/31 *	*at Pittsburgh	42	6-14	4-7	0-1	1-4-5	0	3	3	0	1	16
1/4 '	*Louisville	38	6-15	2-4	8-9	0-3-3	4	2	4	0	1	22
1/7 *	*Clemson	33	5-10	4-7	1-2	0-1-1	3	7	4	0	2	15
1/12 *	⁺at Miami	36	5-14	2-6	3-4	1-3-4	3	6	1	1	0	15
1/14 *	<sup>+</sup> at Virginia Tech	35	5-11	1-4	3-5	1-0-1	2	5	3	0	3	14
1/18 *	<sup>t</sup> at Florida State	37	6-13	3-4	2-2	0-0-0	2	7	6	0	1	17
1/21 *	*Syracuse	37	6-10	3-5	0-0	0-2-2	3	9	3	0	2	15
1/24 *	*Virginia	35	3-6	1-3	1-3	1-1-2	1	5	2	0	1	8

\* - games started

Scored Notre Dame's final five points in a come-from-behind victory over Northwestern in the Legends Classic championship game, including a drive/ circus-shot'and-one' to give Notre Dame the lead. His two free throws after grabbing a key defensive rebound sealed the four-point victory.

- scoring a career game in the Legends Classic semifinal with Colorado, scoring a career score and the score s
- 2015-16:
  - First four career starts came in Notre Dame's run to the Elite Eight in the 2015-16 NCAA Tournament.

  - NCAA lournament. Finished the four-game stretch averaging 26.8 minutes, 6.5 ppg and 3.5 apg. Scored 10 points in the ACC/Big Ten Challenge victory at Illinois (12/2/15), his first career game in double-figures. Saw action in 28 games during the season. Played with the East Coast All-Stars in the summer of 2016, traveling to Italy and helping the team to a 3-1 record, averaging 11.5 ppg and 4.3 apg.

#### PERSONAL

- Full name is Matthew Thomas Farrell.

- Full name is mattnew infomas ratren. Born in New Brunswick, New Jersey. Son of Robert and Michelle Farrell along with his older brother, Robert III. Brother, Robert "Bo" Farrell, is a 1st Lieutenant in the 3rd Calvary Regiment currently stationed at 08 Fenty, Jalabasda, Afghanistan. Bo surprised Matt by returning early from overseas in a reunion that made headlines across the country after the Colgate game on Dec. 19, 2016.

### **CAREER AND SEASON HIGHS**

Points	
Season	22 twice
Career	22 twice
Rebounds	
Season	5 twice
Career	5 twice
Assists	
Season	10 vs. Purdue (12/17/16)
Career	10 vs. Purdue (12/17/16)
Steals	
Season	3 three times
Career	3 three times
Blocks	
Season	2 vs. Chicago State (11/26/16)
Career	2 vs. Chicago State (11/26/16)
Field Goals Made	
Season	8 twice
Career	8 twice
3-Point FGs Made	
Season	4 twice
Career	4 twice
FTs Made	
Season	8 vs. Louisville (1/4/17)
Career	8 vs. Louisville (1/4/17)
Minutes	
Season	42 at Pittsburgh (12/31/16)
Career	42 at Pittsburgh (13/31/16)

- Grandfather Robert Farrell Sr. is a 1954 Notre Dame
  - graduate. Enrolled in the College of Arts and Letters with a major in Film, Television and Theatre.

#### **BO FARRELL DETAILS:**

.

- 1st Lieutenant, 4th Squadron, 3rd Calvary Regiment from Ft. Hood, Texas. Was stationed at OB Fenty, Jalalabad, Arghanistan during deployment. University of Tampa graduate.
- 26 years old.

REER STAT	<b>TISTICS</b>																			
			Total		3-Point		F-Throw	/s		Rebo	unds								Scor	ing
Season	gp-gs	min/avg	fg-fga	pct	fg-fga	pct	ft-fta	pct	off	def	tot	avg	pf	fo	ast	to	blk	stl	pts	avg
2014-15	15-0	62/4.1	3-13	.231	1-6	.167	7-8	.875	0	6	6	0.4	3	0	7	3	0	2	14	0.9
2015-16	28-4	374/13.4	23-63	.365	11-34	.324	15-17	.882	6	15	21	0.8	25	0	45	17	0	5	72	2.0
2016-17	21-21	697/33.2	102-223	.457	43-101	.426	46-55	.836	7	39	46	2.2	43	0	119	54	4	27	293	14.
TOTAL	64-25	1133/17.7	128-299	.428	55-141	.390	68-80	.850	13	60	73	1.1	71	0	171	74	4	34	379	5.
NFERENCE	STATIS	TICS ,																	-	
			Total		3-Point		F-Throw	/S		Rebo	unds								Scor	ing
Season	gp-gs	min/avg	fg-fga	pct	fg-fga	pct	ft-fta	pct	off	def	tot	avg	pf	fo	ast	to	blk	stl	pts	avç
2014-15	5-0	13/2.6	0-3	.000	0-2	.000	2-2	1.000	0	2	2	0.4	0	0	1	1	0	1	2	0.4
2015-16	11-0	60/5.5	1-8	.125	1-4	.250	0-0	.000	1	1	2	0.2	5	0	9	3	0	2	3	0.
2016-17	8-8	293/36.6	42-93	.452	20-40	.500	18-26	.692	4	14	18	2.3	18	0	44	26	1	11	122	15.
2010-17	00	200/00.01	12 00																	

2016-17 Notre Dame Men's Basketball



# **ELIJAH** BURNS

FORWARD | 6-8 / 235 | SOPHOMORE | TROY, NY | BLAIR ACADEMY (NJ)

**CAREER AND SEASON HIGHS** 

#### GAMES WITH ...

Season	Career
	Season     

#### NOTABLES

#### 2016-17:

- Athletic front court player who has a bright future in the program.
- Logged eight minutes of action against North Carolina A&T.
- Recorded his first official field goal, a dunk, in the victory over . Chicago State also while collecting a career-best three rebounds.
- Saw his first action in a Notre Dame uniform in the season-opening victory over Bryant, playing six minutes and hitting five-of-six free throws.

#### 2015-16:

Did not play in 2015-16 after recovering from offseason ankle surgery.

#### PERSONAL:

- Full name is Elijah Ross Burns.
- Born in Troy, New York.

2016-17

TOTAL

1-0

1-0

2/2.0

2/2.0

0-0

0-0

.000

.000

0-0

0-0

.000

.000

- Son of Harold and Dolores Burns along with older brother, Jordan.
- Participated in a National Youth Leadership Conference.
- Enrolled in the College of Arts and Letters.

	Opponent	Min	FG-A	3FG-A	FT-A	O-D-R	PF	А	T0	В	S	Pts
11/12	Bryant	6	0-0	0-0	5-6	1-1-2	2	0	0	0	0	5
11/16	Seattle	10	0-1	0-0	0-0	0-1-1	0	0	0	0	0	0
11/18	Loyola MD	7	0-1	0-0	0-0	0-0-0	0	0	1	1	0	0
11/21	vs Colorado				DNP							
11/22	vs Northwestern				DNP							
11/26	Chicago State	5	1-1	0-0	0-0	2-1-3	1	0	1	0	0	2
11/29	lowa				DNP							
12/4	NC A&T	8	0-1	0-1	2-2	2-1-3	0	0	0	0	1	2
12/6	Fort Wayne				DNP							
12/10	vs Villanova				DNP							
12/17	vs Purdue				DNP							
12/19	Colgate	2	0-0	0-0	0-0	0-1-1	0	0	0	0	0	0
12/28	Saint Peter's	1	0-0	0-0	0-0	0-0-0	0	0	0	0	0	0
12/31	at Pittsburgh				DNP							
1/4	Louisville				DNP							
1/7	Clemson				DNP							
1/12	at Miami				DNP							
1/14	at Virginia Tech				DNP							
1/18	at Florida State				DNP							
1/21	Syracuse				DNP							
1/24	Virginia	2	0-0	0-0	0-0	0-0-0	0	0	0	0	0	0

Points	
Season	5 vs. Bryant (11/12/16)
Career	5 vs. Bryant (11/12/16)
Rebounds	
Season	3 twice
Career	3 twice
Assists	
Season	-
Career	_
Steals	
Season	1 vs. North Carolina A&T (12/4/16
Career	1 vs. North Carolina A&T (12/4/16
Blocks	
Season	1 vs. Loyola MD (11/18/16)
Career	1 vs. Loyola MD (11/18/16)
Field Goals Made	
Season	1 vs. Chicago State (11/26/16)
Career	1 vs. Chicago State (11/26/16)
3-Point FGs Made	
Season	-
Career	-
Free Throws Made	
Season	5 vs. Bryant (11/12/16)
Career	5 vs. Bryant (11/12/16)
Minutes	
Season	10 vs. Seattle (11/16/16)
Career	10 vs. Seattle (11/16/16)

0

0 0.0

0 0.0

CAREER STATI	STICS		Total		3-Point		F-Throw	s		Rebo	unds								Scori	ng
Season	gp-gs	min/avg	fg-fga	pct	fg-fga	pct	ft-fta	pct	off	def	tot	avg	pf	fo	ast	to	blk	stl	pts	avg
2016-17	8-0	41/5.1	1-4	.250	0-1	.000	7-8	.875	5	5	10	1.3	5	0	0	2	1	1	9	1.1
TOTAL	8-0	41/5.1	1-4	.250	0-1	.000	7-8	.875	5	5	10	1.3	5	0	0	2	1	1	9	1.1
CONFERENCE	STATIST	TCS	Total		3-Point		F-Throw	s		Rebo	unds								Scori	ng
Season	gp-gs	min/avg	fg-fga	pct	fg-fga	pct	ft-fta	pct	off	def	tot	avg	pf	fo	ast	to	blk	stl	pts	avg

.000

.000

0 0

0 0 0 0.0

0

0.0

0 0 0 0 0 0

0 0 0 0 0

0-0

0-0

12



## NIKOLA DJOGO

2016-17 GAME-BY-GAME



### GAMES WITH ...

	Season	Career	
<b>Double Figure Points</b>	0	0	
20-Plus Points	0	0	
30-Plus Points	0	0	
10-Plus Rebounds	0	0	
10-Plus Assists	0	0	
Double-Double	0	0	

#### NOTABLES

#### 2016-17 OUTLOOK:

- Plans to sit out the 2016-17 season to preserve a year of eligibility.
   "I love Nikola's size, athletic ability and feel for the game. There is a log jam on our perimeter right now and we want to be patient with him and for him to be patient with his development. Physically, he is ready to play as a freshman and it will be interesting to see him compete in the fall. He has a feel for the game and is a shot maker. He can run all day, is active and can rebound. He has a bright future for us."
  - Notre Dame head coach Mike Brey

#### HIGH SCHOOL:

- Attended Saltfleet for his freshman through junior season before transferring to Athlete Institute Prep for his final year of prep competition.
- Averaged 18 points, 10 rebounds and seven assists in his junior season at Saltfleet, helping them to the Triple A OFSAA Championship (equal of state championship in United States).
- Helped Athletes Institute win the inaugural OSBA Championship in 2016.
- Also competed in volleyball and soccer during his prep career.

#### PERSONAL:

- Full name is Nikola Djogo.
- Born in Hamilton, Ontario, Canada.
- Son of Djordje and Zana Djogo, along with older sister Anja.
- Parents moved from the former Yugoslavia to Ontario, Canada, to
   escape the Yugoslav Civil War fought throughout the 1990s.
- Enrolled in the First Year of Studies.

## CAREER STATISTICS

#### **CONFERENCE STATISTICS**

		Opponent	Min	FG-A	3FG-A	FT-A	0-D-R	PF	A	TO	В	S	Pts
	11/12	Bryant				DNP							
	11/16	Seattle				DNP							
	11/18	Loyola MD				DNP							
	11/21	vs Colorado				DNP							
	11/22	vs Northwestern				DNP							
	11/26	Chicago State				DNP							
	12/4	NC A&T				DNP							
	12/6	Fort Wayne				DNP							
	12/10	vs Villanova				DNP							
	12/17	vs Purdue				DNP							
	12/19	Colgate				DNP							
3	12/28	Saint Peter's				DNP							
1	12/31	at Pittsburgh				DNP							
)	1/4	Louisville				DNP							
	1/7	Clemson				DNP							
	1/12	at Miami				DNP							
2	1/14	at Virginia Tech				DNP							
	1/18	at Florida State				DNP							
	1/21	Syracuse				DNP							
	1/24	Virginia				DNP							

#### **CAREER AND SEASON HIGHS**

Points	
Season	-
Career	-
Rebounds	
Season	-
Career	-
Assists	
Season	-
Career	-
Steals	
Season	-
Career	-
Blocks	
Season	-
Career	-
Field Goals Made	
Season	_
Career	_
curcer	
3-Point FGs Made	
Season	-
Career	-
Free Throws Made	
Season	-
Career	-
Minutes	
Season	-
Career	-



# MATT GREGORY

Opponent 11/12 Bryant

11/16 Seattle

11/29

12/4 NC A&T

11/18 Loyola MD

11/21 vs Colorado

lowa

12/6 Fort Wayne

12/10 vs Villanova

12/17 vs Purdue

12/28 Saint Peter's

12/31 at Pittsburgh

Clemson

1/14 at Virginia Tech

1/18 at Florida State

Syracuse

Virginia

1/4 Louisville

1/12 at Miami

1/7

1/21

1/24

12/19 Colgate

11/22 vs Northwestern

11/26 Chicago State 1 0-2 0-2

FORWARD | 6-8 / 201 | JUNIOR | AVON, IN | CATHEDRAL

2016-17 GAME-BY-GAME

Min FG-A 3FG-A FT-A

2 0-0 0-0

1 0-1 0-0

1 0-1 0-1

0-D-R

0-0

0-0

DNP

0-0 0

PF A

0-0 0-0-0 0 0 0 0 0 0

0-0-0 0 0 0 0 0 0

0-0-0 0 0 0 0 0 0

0 0 0 0 0 0

TO B S Pts

#### GAMES WITH ...

	Season	Career
<b>Double Figure Points</b>	0	0
20-Plus Points	0	0
30-Plus Points	0	0
10-Plus Rebounds	0	0
10-Plus Assists	0	0
Double-Double	0	0

#### NOTABLES

#### AWARDS AND HONORS:

ACC Academic Honor Roll (2014-15)

2016-17:

 Now in his third season as a walk-on member of the Irish roster.
 Saw action in the team's first two victories of the season over Bryant and Seattle and the win over Chicago State.

#### 2015-16:

- Saw action in four games during the season, playing a minute each versus St. Francis, UMass-Lowell, Boston College and Wake Forest.
   2014-15:
- Played in 11 contests during his rookie season.
- Scored first career field goal in the win over Chicago State
- (11/29/14).
  Saw action in one Atlantic Coast Conference game against Florida State (12/13/14).
- Played a career-high five minutes versus Mount Saint Mary's (12/9/14).

#### PERSONAL:

- Full name is Matthew Robert Gregory
- Born in Indianapolis, Indiana.

2015-16

TOTAL

- Son of Kevin and Susan Gregory along with younger sister, Annie.
- His father is the chief meteorologist at WRTV-6 in Indianapolis and played tennis at Purdue where he earned all-Big Ten honors and received the Big Ten Medal of Honor.
- Valedictorian of Cathedral High School class of 2014.
- Recipient of Joe Dezelan Award, given annually to male and female varsity top senior athlete at Cathedral.
- Represents men's basketball on Notre Dame Student-Athlete Advisory Council (SAAC).
- Enrolled in the College of Arts and Letters with a dual major in preprofessional studies and psychology.

2/1.0

3/1.0

2-0

3-0

.000

0-1 .000

0-1

AREER STAT																		ī		
AREER JIA	.101100		Total		3-Point		F-Throw	s		Rebou	unds								Scori	ng
Season	gp-gs	min/avg	fg-fga	pct	fg-fga	pct	ft-fta	pct	off	def	tot	avg	pf	fo	ast	to	blk	stl	pts	avg
2014-15	11-0	21/1.9	1-3	.333	0-0	.000	2-4	.500	1	2	3	0.3	0	0	0	1	0	0	4	0.4
2015-16	5-0	6/1.2	0-3	.000	0-2	.000	0-0	.000	0	0	0	0.0	0	0	0	0	0	0	0	0.0
2016-17	4-0	5/1.3	0-4	.000	0-4	.000	0-0	.000	0	0	0	0.0	0	0	0	0	0	0	0	0.0
TOTAL	20-0	32/1.6	1-10	.100	0-6	.000	2-4	.500	1	2	3	0.2	0	0	0	1	0	0	4	0.2
ONFERENCE	STATIS	TICS .																		
			Total		3-Point	:	F-Throw	s		Rebo	unds								Scori	ng
Season	gp-gs	min/avg	fg-fga	pct	fg-fga	pct	ft-fta	pct	off	def	tot	avg	pf	fo	ast	to	blk	stl	pts	avg
2014-15	1-0	1/1.0	0-0	.000	0-0	.000	0-0	.000	0	0	0	0.0	0	0	0	0	0	0	0	0.0

0-0

0-0 .000

.000

0-1

0-1 .000

2016-17 Notre Dame Men's Basket	hall
ZUIU-I/ NULLE DAILLE MIELLS DASKEL	Dall

.000

0

0 0

0

0.0

0 0 0

0

0 0.0 0 0 0 0 0

#### CAREER AND SEASON HIGHS


Points	
Season	-
Career	2 vs. Chicago State (11/29/14)
Rebounds	
Season	-
Career	1 on two occasions
Assists	
Season	-
Career	_
Steals	
Season	-
Career	_
Blocks	
Season	-
Career	_
Field Goals Made	
Season	-
Career	1 vs. Chicago State (11/29/14)
3-Point FGs Made	
Season	-
Career	-
Free Throws Made	
Season	-
Career	2 vs. Fairleigh Dickinson (12/6/14)
Minutes	
Season	2 vs. Bryant (11/12/16)
Career	5 vs. Mount St. Mary's (12/9/14)

0 0.0

0 0.0

0 0 0 0

0



# MARTINAS GEBEN

## FORWARD | 6-10 / 255 | JUNIOR | VINIUS, LITHUANIA | ST. MARIA GORETTI (MD)

#### GAMES WITH ...

	Season	Career
<b>Double Figure Points</b>	0	1
20-Plus Points	0	0
<b>30-Plus Points</b>	0	0
10-Plus Rebounds	1	1
10-Plus Assists	0	0
Double-Double	0	0

#### **NOTABLES**

2016-17:

- Paint protector and enforcer down low who is equally adept at setting picks and defending them.
- Posted perhaps most complete game in an Irish uniform at Pittsburgh, just missing first career double-double with 10 points and nine rebounds – and hitting all of his field goal (4-for-4) and free throw (2-for-2) attempts.
- His 28 minutes played at Pittsburgh surpassed his total for ACC play from
- 2015-16 and was more than half of his total (55) from his freshman season.
   Played 19 minutes with seven rebounds, four points and two blocks in the victory over Saint Peter's.
- Logged 22 minutes against No. 15/16 Purdue in the Crossroads Classic, scoring a season-high 9 points, dishing out a career-best 3 assists and connecting on 3-of-4 free throws.
- Provided an instant boost off the bench in the second half over lowa, making key plays during a run which allowed the Irish to seize control of the victory – finished the game with nine rebounds and one block in 11 minutes of action (after two quick fouls sent him to the bench early in the game).
- Grabbed a career-high 10 rebounds in the victory over Loyola Maryland and continued to play solid interior defense.
- Set the tone in the team's win over Seattle with great post defense against the Red Hawks'7-3 center Aaron Menzies along with a put-back dunk in the game's first few minutes.
- Made his second career start against Bryant in the season-opening victory, grabbing a career-high seven rebounds in 12 minutes of action.

#### 2015-16:

- Saw action in 16 games during the season.
- Played a season-high nine minutes in the season-opening victory over St. Francis (11/13/15).
- Fifth European player to attend Notre Dame and play for Mike Brey. The other four players were Ivan Kartelo and Jere Macura (Split, Croatia), Tom Timmermans (Driehuis, Netherlands) and Eric Katenda (Paris, France).
- Member of the East Coast All-Stars team, along with classmate Matt Farrell, that traveled to Italy in the summer of 2016 and compiled a 3-1 record. Was a dominant force in the paint for the East Coast All-Stars, averaging 15.5 and 11.3 rebounds in four games.

2014-15:

Played in 22 contests during his rookie season with the Irish.

#### 2016-17 GAME-BY-GAME

	0t	Min	FG-A	3FG-A	FT-A	0-D-R	PF	A	TO	В	s	Pts
	Opponent									-		
11/12	*Bryant	12	2-4	0-0	0-0	2-5-7	0	0	0	1	0	4
11/16	*Seattle	19	1-1	0-0	0-0	1-3-4	1	0	0	2	1	2
11/18	*Loyola MD	15	2-3	0-0	0-0	3-7-10	4	2	1	1	0	4
11/21	*vs Colorado	21	2-5	0-0	2-2	4-4-8	4	0	1	0	0	6
11/22	*vs Northwestern	11	1-1	0-0	0-0	0-0-0	2	1	1	0	0	2
11/26	*Chicago State	14	1-1	0-0	1-2	1-2-3	3	0	1	1	0	3
11/29	*lowa	11	1-1	0-0	0-2	2-7-9	5	1	2	0	1	2
12/4	*NC A&T	14	2-3	0-0	1-1	2-2-4	5	1	1	0	0	5
12/6	*Fort Wayne	17	1-2	0-0	1-2	1-1-2	2	1	0	1	1	3
12/10	*vs Villanova	16	2-3	0-0	1-1	2-1-3	3	1	1	0	1	5
12/17	*vs Purdue	22	3-4	0-0	3-4	1-5-6	3	3	1	0	1	9
12/19	*Colgate	13	4-6	0-0	0-0	3-1-4	0	1	0	0	1	8
12/28	*Saint Peter's	19	2-3	0-0	0-0	1-6-7	1	1	1	2	0	4
12/31	*at Pittsburgh	28	4-4	0-0	2-2	2-7-9	5	2	0	1	1	10
1/4	*Louisville	18	0-1	0-0	0-0	0-3-3	0	0	1	0	0	0
1/7	*Clemson	10	1-3	0-0	0-0	2-1-3	2	0	1	0	0	2
1/12	*at Miami	15	3-4	0-0	0-0	1-2-3	0	1	1	0	0	6
1/14	*at Virginia Tech	13	0-0	0-0	0-0	1-2-3	2	1	2	0	1	0
1/18	*at Florida State	15	1-1	0-0	2-2	0-2-2	0	2	0	0	0	4
1/21	*Syracuse	17	1-1	0-0	5-6	2-2-4	3	0	0	0	0	7
1/24	*Virginia	15	0-1	0-0	0-0	0-1-1	1	0	1	0	0	0
* - gam	es started											

- Made only start of the season in Notre Dame's win at Georgia Tech (1/14/15). Saw action in nine ACC contests during his rookie season.
- Registered career highs of 12 points and six rebounds in third game of the season versus Coppin State (11/19/14)
- Played 10-plus minutes in 10 of the 22 contests he saw action in.
- Spent time as a member of the Lithuanian National Team at the 2013 FIBA U-19 World Championship in Prague, Czech Republic, earning a bronze medal and averaging 5.9 ppg, 5.2 rpg and shooting 61 percent from the field in nine games.

#### PERSONAL:

- Full name is Martinas Geben.
- Born in Vilnius, Lithuania.
- Son of Artur and Elena Geben along with younger sister, Karolina.
- Enrolled in the Mendoza College of Business with a major in Management Consulting.

#### CAREER AND SEASON HIGHS

Points	
Season	10 at Pittsburgh (12/31/16)
Career	12 vs. Coppin State (11/19/14)
Rebounds	
Season	10 vs. Loyola MD (11/18/16)
Career	10 vs. Loyola MD (11/18/16)
Assists	
Season	3 vs. Purdue (12/17/16)
Career	3 vs. Purdue (12/17/16)
Steals	
Season	1 five time
Career	1 six times
Caleel	
Blocks	
Season	2 twice
Career	2 on four occasions
Field Goals Made	2
Season	4 twice
Career	4 twice
3-Point FGs Mad	1.
Season	e
	-
Career	-
Free Throws Mac	de
Season	5 vs. Syracuse (1/21/17)
Career	6 vs. Coppin State (11/19/14)
Minutes	
Season	28 at Pittsburgh (12/31/16)
Career	28 at Pittsburgh (12/31/16)

AREER STAT	<b>FISTICS</b>																			
			Total		3-Point		F-Throw	s		Rebo	unds								Scori	ng
Season	gp-gs	min/avg	fg-fga	pct	fg-fga	pct	ft-fta	pct	off	def	tot	avg	pf	fo	ast	to	blk	stl	pts	avg
2014-15	22-1	194/8.8	11-20	.550	0-0	.000	14-20	.700	9	26	35	1.6	23	1	9	13	8	1	36	1.6
2015-16	16-0	48/3.0	6-11	.545	0-0	.000	10-10	1.000	5	10	15	0.9	11	0	0	4	2	1	22	1.4
2016-17	21-21	335/16.0	34-52	.654	0-0	.000	18-24	.750	31	64	95	4.5	46	3	18	14	9	7	86	4.1
TOTAL	59-22	577/9.8	51-83	.614	0-0	.000	42-54	.778	45	100	145	2.5	80	4	27	31	19	9	144	2.4
INFERENCE	: STATIS	TICS		1		1		1				1						1		
JNFERENCE	STATIS	TICS	Total		3-Point	.	F-Throw	s		Rebo	unds								Scori	ng
Season	gp-gs	min/avg	Total fg-fga	pct	3-Point fg-fga	pct	F-Throw ft-fta	rs pct	off	Rebo def	unds tot	avg	pf	fo	ast	to	blk	stl		ng avg
				pct .333				-	off 1			<b>avg</b> 1.0	pf 8	<b>fo</b> 0	ast 3	<u>to</u> 1	<b>blk</b> 1	stl 0		•
Season	gp-gs	min/avg	fg-fga		fg-fga	pct	ft-fta	pct	<b>off</b> 1 2	def	tot		<b>pf</b> 8 4	<b>fo</b> 0 0		<b>to</b> 1 1	<b>bik</b> 1 1		pts	avg
<u>Season</u> 2014-15	<b>gp-gs</b> 9-1	min/avg 55/6.1	<b>fg-fga</b> 2-6	.333	<b>fg-fga</b> 0-0	<b>pct</b> .000	ft-fta 1-2	<b>pct</b> .500	1	def 8	tot 9	1.0	<b>pf</b> 8 4 13	<b>fo</b> 0 0 1		<b>to</b> 1 1 6	<b>blk</b> 1 1 0		pts 5	<b>avg</b> 0.6



# **STEVE** VASTURIA

GUARD | 6-6 / 212 | SENIOR | MEDFORD, NJ | ST. JOSEPH'S PREP

#### GAMES WITH ...

	Season	Career	
<b>Double Figure Points</b>	18	68	
20-Plus Points	4	8	
<b>30-Plus Points</b>	0	0	
10-Plus Rebounds	0	0	
10-Plus Assists	0	0	
Double-Double	0	0	

#### NOTABLES

#### AWARDS AND HONORS.

- DS AND HUNUKS: ACC Player of the Week (Jan. 16, 2017) 2016 Legends Classic All-Tournament first 2015 ACC All-Tournament First Team 2015 & 2016 Notre Dame Defensive Player of the Year 2014 Notre Dame Newcomer of the Year ACC Rookie of the Weak (Jan. 6, 2014)
- ACC Rookie of the Week (Jan. 6, 2014)
- 2016-17:
- Team leader who has made clutch late-game plays in all of the five ACC victories to begin conference play. Named ACC Player of the Week on Monday, Jan. 16, after averaging 15.0 pog. 50. rpg and 5.0 apg in Notre Dame's two road victories at Miami and Virginia Iech.

- Virginia Tech. Has started a team-high 102 consecutive games, becoming the fourth Notre Dame player to start 100 consecutive games in a career. Logged a team-high 18 points on four 3FG all four coming in the second half at No. 10/12 Florida State. Scored a team-high 20 points at Virginia Tech, including a momentum swinging three-point field goal with 5:07 left to break a 59-59 tie in eventual76-71 victory. Made the game-clinching play yet again at Miami, putting the Irish up 3 with :08 seconds remaining on a driving runner in the lane with just :03 remaining on the shot clock. Also had a season-high scassics at Miami
- remaining on the shot clock. Also had a season-high six assists at Miami Connected on 32 consecutive F1 attempts at one point this season (missed first FTA of season, then converted the next 32). Continued his late game heroics against Clemson, hitting a corner 3FG with 1:45 remaining to erase a one-point Tiger lead, giving the Irish a 67-66 lead in an eventual 75-70 victory. Led the Irish to victory over No. 9/9 Louisville with a career-high 24 points, including a game-clinching pull-up jumper with 19 seconds remaining to put the Irish ahead 73-68. Delivered several Late-name plays to deliver Notre Dame's A(C-onening

- put the Irish ahead 73-68. The transmission of the second part of the

- Wayne, leading the first with 21 points and should be a draw the rec-throw line. Continued his great all-around effort with 22 points in the victory over lowa, while also grabbing a career-best nine rebounds, hitting all seven of his free throw attempts and reaching at least three assists for the sixth time in seven

#### 2016-17 GAME-BY-GAME

	Opponent	Min	FG-A	3FG-A	FT-A	0-D-R	PF	A	TO	В	S	Pts
11/12	*Bryant	31	6-14	1-5	3-4	1-1-2	4	2	0	0	0	16
11/16	*Seattle	24	4-6	3-4	2-2	0-2-2	2	4	2	0	0	13
11/18	*Loyola MD	27	4-9	1-3	0-0	2-0-2	2	4	1	0	3	9
11/21	*vs Colorado	33	6-14	0-3	5-5	0-0-0	1	3	1	0	1	17
1/22	*vs Northwestern	35	6-11	3-5	3-3	1-7-8	2	3	2	0	3	18
11/26	*Chicago State	29	8-13	3-5	0-0	2-1-3	1	3	1	0	3	19
11/29	*lowa	38	6-12	3-5	7-7	2-7-9	3	3	2	0	1	22
12/4	*NC A&T	25	4-7	3-5	2-2	1-0-1	0	4	2	0	1	13
12/6	*Fort Wayne	29	6-11	1-4	8-8	0-4-4	2	2	0	0	1	21
12/10	*vs Villanova	37	7-15	2-6	2-2	0-0-0	2	3	2	0	2	18
2/17	*vs Purdue	33	1-8	1-3	0-0	0-2-2	5	3	3	0	0	3
12/19	*Colgate	35	2-5	2-4	1-2	1-5-6	2	4	1	0	1	7
12/28	*Saint Peter's	36	4-6	2-4	1-2	0-4-4	0	3	1	0	0	11
12/31	*at Pittsburgh	36	4-12	3-8	4-4	1-1-2	4	5	3	0	2	15
1/4	*Louisville	37	9-15	2-4	4-4	0-6-6	2	1	3	1	1	24
1/7	*Clemson	39	6-15	2-6	0-0	0-3-3	1	2	0	0	2	14
1/12	*at Miami	35	5-10	0-1	0-0	1-5-6	1	6	1	0	2	10
1/14	*at Virginia Tech	36	8-14	3-4	1-2	1-3-4	3	4	2	0	1	20
1/18	*at Florida State	33	6-15	4-6	2-2	0-3-3	2	1	4	1	1	18
1/21	*Syracuse	36	3-9	1-6	4-4	0-3-3	3	4	2	0	1	11
1/24	*Virginia	37	4-10	2-5	4-4	0-5-5	0	4	2	0	0	14

#### - games started

- games. Scored 19 points in the victory over Chicago State, along with three assists and
- With his 18th point against Northwestern, became the 59th Notre Dame player to score 1,000 points in a career. Paced the lrish with 18 points, a career-high eight rebounds (seven defensive), three assists and three steals in the Legends Classic championship game against

Northwestern – earning all-tournament team honors. Scored 17 points with three assists and along with a perfect 5–for–5 from the free throw line in the Legends Classic semifinal with Colorado.

- 2015-16:

  Overcame a tough shooting day to score five of Notre Dame's 14 points in the overtime win over Duke (3/10/16) in the ACC Quarterfinals.
  Scored a career-high 22 points in Notre Dame's victory at Duke (1/16/16), while matching his career-best with four three-point field goals.

2014-15:
Reached double figure scoring in 21 contests.
Registered the first 20-point performance of his career when he led the Irish with 20 points in a win over Butler (3/21/15) in the third round of the NCAA Championship, a victory that sent Notre Dame into the NCAA Sweet 16 for the first time since 2003. Connected on 6–11 shots from the field and grabbed six rebounds while playing a career-high 43 minutes in the overtime victory.
Named to the ACC All-Tournament First Team after averaging 13.0 points per game and shooting over 52.0 percent from the field in Notre Dame's victories

#### **CAREER AND SEASON HIGHS**

Points	
Season	24 vs. Louisville (1/4/17)
Career	24 vs. Louisville (1/4/17)
Rebounds	
Season	9 vs. Iowa (11/29/16)
Career	9 vs. Iowa (11/29/16)
Assists	
Season	6 at Miami (1/12/17)
Career	8 vs. Youngstown State (12/21/15)
Steals	
Season	3 three times
Career	4 on four occasions
Blocks	
Season	1 twice
Career	2 vs. Syracuse (1/28/16)
Field Goals Made	
Season	9 vs. Louisville (1/4/17)
Career	9 vs. Louisville (1/4/17)
	9 vs. Illinois (12/2/15)
3-Point FGs Made	
Season	4 at Florida State (1/18/17)
Career	4 three times
Free Throws Made	
Season	8 vs. Fort Wayne (12/6/16)
Career	9 vs. Boston College (01/23/16)
Minutes	
Season	39 vs. Clemson (1/7/17)
Career	43 vs. Duke (3/10/16)
	43 vs. Butler (3/21/15)
over Miami Carolina (3/1 first ACC Char	(3/12/15), Duke (3/13/15) and North 4/15) as the Irish claimed the program's mpionship.
PERSONAL	

PERSONAL:

- .
- Full name is Stephen Paul Vasturia. Born in Philadelphia, Pennsylvania. Son of John and Kathleen Vasturia, along with older
- Soft of John and Anneen Vasuna, along with older borther Patrick and younget borther Michael. Father John played baseball and football at Pennsylvania and mother Kathleen played basketball at Dickinson College. Enrolled in the Mendoza College of Business with a major in Management Consulting.

CAREER STA	TISTICS	;	Total		3-Point		F-Throws			Rebo	unds							- 1	Scori	ng
Season	gp-gs	min/avg	fg-fga	pct	fg-fga	pct	ft-fta	pct	off	def	tot	avg	pf	fo	ast	to	blk	stl	pts	avg
2013-14	27-12	623/23.1	41-117	.350	27-82	.329	26-38	.684	15	54	69	2.6	35	0	32	20	3	17	135	5.0
2014-15	38-38	1235/32.5	133-271	.491	60-146	.411	57-66	.864	18	96	114	3.0	84	1	65	45	5	42	383	10.1
2015-16	36-36	1300/36.1	147-340	.432	45-131	.344	70-82	.854	23	70	93	2.6	80	0	115	67	6	27	409	11.4
2016-17	21-21	701/33.4	109-231	.472	42-96	.438	53-57	.930	13	62	75	3.6	41	1	68	35	2	26	313	14.9
TOTAL	122-107	3859/31.6	430-959	.448	174-455	.382	206-243	.848	69	282	351	2.9	240	2	280	167	16	112	1240	10.2
CONFERENC	E STATI	STICS	Total		3-Point	I	F-Throw	s		Rebo	ounds								Scor	ing
Season	gp-gs	min/avg	fg-fga	pct	fg-fga	pct	ft-fta	pct	off	def	tot	avg	pf	fo	ast	to	blk	stl	pts	avg
2013-14	18-11	511/28.4	35-97	.361	23-68	.338	22-33	.667	13	44	57	3.2	29	0	24	17	3	15	115	6.4
2014-15	18-18	595/33.1	60-131	.458	27-70	.386	26-31	.839	9	44	53	2.9	41	1	30	22	2	15	173	9.6
2015-16	18-18	681/37.8	80-180	.444	23-62	.371	38-41	.927	7	39	46	2.6	38	0	57	31	4	15	221	12.3
2016-17	8-8	289/36.1	45-100	.450	17-40	.425	19-20	.950	3	29	32	4.0	16	0	27	17	2	10	126	15.8



# JOHN MOONEY

## FORWARD | 6-9 / 245 | FRESHMAN | ORLANDO, FL | LAKE BRANTLEY

2016-17 GAME-BY-GAME

#### GAMES WITH ...

	Season	Career	
<b>Double Figure Points</b>	0	0	
20-Plus Points	0	0	
<b>30-Plus Points</b>	0	0	
10-Plus Rebounds	0	0	
10-Plus Assists	0	0	
Double-Double	0	0	

#### NOTABLES

2016-17:

- Stretch four big man who will play a key role on Notre Dame's front line in the coming seasons.
- Made the most of his seven minutes of action against Loyola Maryland with seven points, four rebounds and his first career three point field goal.
- Grabbed a career-best five rebounds off the bench in the victory over Seattle.
- Made his Notre Dame debut in the season-opening win over Bryant, playing four minutes and grabbing two rebounds.

#### HIGH SCHOOL:

- Led Lake Brantley High School to a 22-4 record as a senior, averaging 24 points, 14 rebounds and five blocks per game.
- Named Orlando Sentinel Player of the Year, Florida 8A Player of the Year and first-team all-Florida.
- Named the MVP of the Toyota Classic in Lexington, Ky., posting 24 points and 26 rebounds in the championship game.
- Finished as Lake Brantley's all-time leading rebounder and scorer while averaging 19 wins per season throughout his high school career.
- Member of the Nike Team Florida AAU team.
- Earned Lake Brantley's Gary Hayes Memorial Award for a studentathlete who shows leadership.

#### PERSONAL:

- Full name is John Patrick Mooney.
- Born in Baltimore, Md.
- Son of Kevin and Margaret Mooney, along with older brother . Brendan and older sister Caitlin.
- Brother, Brendan, played basketball at Spring Hill College in Mobile, Ala., following in the footsteps of father, Kevin, who played golf at Spring Hill College.
- Enrolled in the First Year of Studies.

#### C.Z

CAREER STA	TISTICS																			
			Total		3-Point	:	F-Throw	vs		Rebo	unds								Scori	ng
Season	gp-gs	min/avg	fg-fga	pct	fg-fga	pct	ft-fta	pct	off	def	tot	avg	pf	fo	ast	to	blk	stl	pts	avg
2016-17	9-0	43/4.8	5-7	.714	2-4	.500	2-2	1.000	6	13	19	2.1	5	0	2	1	1	1	14	1.6
TOTAL	9-0	43/4.8	5-7	.714	2-4	.500	2-2	1.000	6	13	19	2.1	5	0	2	1	1	1	14	1.6

#### **CONFERENCE STATISTICS**

			Total		3-Point		F-Throw	s		Rebo	unds								Scori	ng
Season	gp-gs	min/avg	fg-fga	pct	fg-fga	pct	ft-fta	pct	off	def	tot	avg	pf	fo	ast	to	blk	stl	pts	avg
2016-17	1-0	2/2.0	0-0	.000	0-0	.000	0-0	.000	0	0	0	0.0	0	0	0	1	0	0	0	0.0
TOTAL	1-0	2/2.0	0-0	.000	0-0	.000	0-0	.000	0	0	0	0.0	0	0	0	1	0	0	0	0.0

#### **CAREER AND SEASON HIGHS**

	Opponent	Min	FG-A	3FG-A	FT-A	0-D-R	PF	A	T0	В	S	Pts	Points
	Bryant	4	0-0	0-0	0-0	0-2-2	0	1	0	0	0	0	Season 7 vs. Loyola MD (11/18/16)
11/16	Seattle	10	0-1	0-1	0-0	1-4-5	2	1	0	0	0	0	Career 7 vs. Loyola MD (11/18/16)
11/18	Loyola MD	7	3-4	1-2	0-0	2-2-4	0	0	0	0	1	7	
11/21	vs Colorado				DNP								Rebounds
11/22	vs Northwestern				DNP								Season 5 vs. Seattle (11/16/16)
11/26	Chicago State	9	1-1	1-1	0-0	0-4-4	1	0	0	0	0	3	Career 5 vs. Seattle (11/16/16)
11/29	lowa				DNP								
12/4	NC A&T	5	0-0	0-0	2-2	1-1-2	0	0	0	0	0	2	Assists
12/6	Fort Wayne	3	1-1	0-0	0-0	2-0-2	1	0	0	0	0	2	Season 1 twice
12/10	vs Villanova				DNP								Career 1 twice
12/17	vs Purdue				DNP								
12/19	Colgate	2	0-0	0-0	0-0	0-0-0	0	0	0	1	0	0	Steals
12/28	Saint Peter's	1	0-0	0-0	0-0	0-0-0	1	0	0	0	0	0	Season 1 vs. Loyola MD (11/18/16)
12/31	at Pittsburgh				DNP								Career 1 vs. Loyola MD (11/18/16)
1/4	Louisville				DNP								
1/7	Clemson				DNP								Blocks
1/12	at Miami				DNP								Season 1 vs. Colgate (12/16/19)
1/14	at Virginia Tech				DNP								Career 1 vs. Colgate (12/16/19)
1/18	at Florida State				DNP								
1/21	Syracuse				DNP								Field Goals Made
1/24	Virginia	2	0-0	0-0	0-0	0-0-0	0	0	1	0	0	0	Season 3 vs. Loyola MD (11/18/16)
													Career 3 vs. Loyola MD (11/18/16)
													3-Point FGs Made
													Season 1 vs. Loyola MD (11/18/16)
													Career 1 vs. Loyola MD (11/18/16)
													Free Throws Made
													Season 2 vs. North Carolina A&T (12/4/16)
													Career 2 vs. North Carolina A&T (12/4/16)
													Minutes
													Season 10 vs. Seattle (11/16/16)
													Career 10 vs. Seattle (11/16/16)



# **PATRICK** MAZZA

2016-17 GAME-BY-GAME

FORWARD | 6-10 / 255 | GRADUATE | GLEN ELLYN, IL | GLENBARD WEST

#### GAMES WITH ...

	Season	Career
<b>Double Figure Points</b>	0	0
20-Plus Points	0	0
30-Plus Points	0	0
10-Plus Rebounds	0	0
10-Plus Assists	0	0
Double-Double	0	0

#### NOTABLES

2016-17 OUTLOOK:

- Graduate student walk on who provides front line practice depth.
- Made his debut in an Irish uniform by playing the final minute of the team's victory over Seattle.
- Saw action against Chicago State and North Carolina A&T.
- "Pat brings physicality to our practices. We saw him in the Bookstore championship game and were impressed with his skill. I know what we are losing on the front line. He is a huge body for us in practice. He is a motivated student who wants to go to medical school. It gives us another man and more maturity in our locker room – which has been a big part of our culture."
   Notre Dame head coach Mike Brey

#### AS A MEMBER OF THE NOTRE DAME FOOTBALL TEAM (2014-16):

- Walk-on defensive end for the Notre Dame football team from January 2014 through January 2016. Lone play of his football career ended up as the last play of the 2015-16 season, as he was inserted into the game in an attempt to block Stanford's game-winning field goal in the Cardinal 38-36 victory on Nov. 28, 2015.
- Two-time Bookstore Basketball Team Champion and two-time Bookstore Basketball Most Valuable Player (2015 and 2016).
- Employed as a technician at Notre Dame's Genomics and Bioinformatics Core Facility.
- Has served as an ambassador for Saint Joseph's Regional Health System's Family Medicine Center.

#### PERSONAL

- Full name is Patrick Michael Mazza.
- Son of Michael and Mary Ellen Mazza, along with older sisters Mary Ellen and Katie and younger sister Mia.
- Both Michael and Mary Ellen Mazza attended the University of Notre Dame, with Michael graduating in 1986 and Mary Ellen in 1987. Sister, Mary Ellen, is a 2010 graduate of Notre Dame.
- Mother, Mary Ellen, started her collegiate career as a full scholarship track and field athlete at Texas A&M before transferring to Notre Dame.
- Father, Michael, was a Bengal Bouts champion in 1986.

### **CAREER STATISTICS**

CAREER SIA	1131163																				
			Total		3-Point	:	F-Throws	s		Rebo	unds								Scori	ng	
Season	gp-gs	min/avg	fg-fga	pct	fg-fga	pct	ft-fta	pct	off	def	tot	avg	pf	fo	ast	to	blk	stl	pts	avg	
2016-17	3-0	3/1.0	0-0	.000	0-0	.000	0-0	.000	0	0	0	0.0	0	0	0	0	0	0	0	0.0	
TOTAL	3-0	3/1.0	0-0	.000	0-0	.000	0-0	.000	0	0	0	0.0	0	0	0	0	0	0	0	0.0	

#### **CONFERENCE STATISTICS**

	Opponent	Min	FG-A	3FG-A	FT-A	0-D-R	PF	A	T0	В	S	Pts
11/12	Bryant				DNP							
11/16	Seattle	1	0-0	0-0	0-0	0-0-0	0	0	0	0	0	0
11/18	Loyola MD				DNP							
11/21	vs Colorado				DNP							
11/22	vs Northwestern				DNP							
11/26	Chicago State	1	0-0	0-0	0-0	0-0-0	0	0	0	0	0	0
11/29	lowa				DNP							
12/4	NC A&T	1	0-0	0-0	0-0	0-0-0	0	0	0	0	0	0
12/6	Fort Wayne				DNP							
12/10	vs Villanova				DNP							
12/17	vs Purdue				DNP							
12/19	Colgate				DNP							
12/28	Saint Peter's				DNP							
12/31	at Pittsburgh				DNP							
1/4	Louisville				DNP							
1/7	Clemson				DNP							
1/12	at Miami				DNP							
1/14	at Virginia Tech				DNP							
1/18	at Florida State				DNP							
1/21	Syracuse				DNP							

#### **CAREER AND SEASON HIGHS**

Points	
Season	-
Career	-
Rebounds	
Season	-
Career	-
Assists	
Season	-
Career	-
Steals	
Season	-
Career	-
Blocks	
Season	-
Career	-
Field Goals Made	
Season	-
Career	-
3-Point FGs Made	
Season	-
Career	-
Free Throws Made	
Season	-
Career	-
Minutes	
Season	1 three times
Career	1 three times



# BONZIE COLSON



## FORWARD | 6-5 / 225 | JUNIOR | NEW BEDFORD, MA | ST. ANDREW'S SCHOOL (RI)

#### GAMES WITH ...

	Season	Career
<b>Double Figure Points</b>	19	46
20-Plus Points	6	8
<b>30-Plus Points</b>	0	1
10-Plus Rebounds	13	18
10-Plus Assists	0	0
Double-Double	12	16

#### NOTABLES

#### AWARDS AND HONORS:

- ACC Player of the Week (Dec. 5, 2016) 2017 Karl Malone Watch List (Nations Top PF) 2015 Notre Dame Newcomer of the Year Gollegelnsider.com Lute Olson "Player of the Week" (2/18/16) 2016-17
- A: Has a 'bulldog' mentality while battling in the paint against taller opponents. Logged his sixth 20-point scoring game of the season against No. 12/13 Virginia, shooting 8-of-11 from the floor for 20 points, and three blocks. Sixth in the nation in double-doubles (first in the ACC) with 12 this season,
- also ranks ninth in the NCAA in rebounds-per-game (10.9). Recorded five or more offensive rebounds the first three ACC victories of the
- season for the Irish. Only player in the ACC with 12 double-doubles and four 20/10 games (as of Jan. 27, 2017). of Jan. 27, 2017). Posted his 12th double-double of the season (and fifth in ACC play) despite
- Posted his 12th double-double of the season (and hith in ALC play) despite playing just six minutes in the first half against Syracuse due to foul trouble ended game with 14 points and game-high 14 rebounds (10 points and 10 rebounds in the second half). Battled against the Louisville front line to post his ninth double-double of the season, grabbing a game-high 14 rebounds along with 18 points. Posted a career-high 40 minutes in the victory at Pittsburgh, compiling his eighth double-double of the season with 21 points and a game-high 14 rebounds
- Recorded seventh double-double of the season with 23 points and 3 game right in Recorded seventh double-double of the season with 23 points and 10
- recorded severini double-double of the season with 25 points and to rebound vs. No. 15/16 Purdue in the Crossroads Classic. First non-guard at Notre Dame to score double-figure points in a season's first 16 games since Luke Harangody in 2009-10. Named ACC Player of the Week for the first time in his career of Monday, Dec. 4, after averaging 17.0 pts, 14.0 rebounds and 2.5 blocks per game in Notre Dame's victories over Iowa and North Carolina A&I. Descreded evide double, of who caree with 12 points a game high

- Dame's victories over low and North Carolina A&T. Recorded sixth double-double of the season with 17 points, a game-high 14 rebounds and shot 6-of-11 from the floor in the win over Fort Wayne while hitting a career-high three-point field goals. Was a force in the paint during the Legends Classic semifinal and final, posting back-to-back double-doubles against Colorado (22 pts, 12 reb) and Northwestern (13 pts, 11 reb). Continued his all-around solid play against Loyola Maryland with 19 points, seven rebounds, three assists and matching a career-high with four blocks. Tied for the team-high in points with 16 and led the team in rebounds (eight) for the second consecutive game in the victory over Seattle. Scored a game-high 23 points with nine rebounds in Notre Dame's season-opening victory over Bryant. opening victory over Bryant.

2015-16

- o. Registered his first career 30-point game with 31 points and 11 rebounds at Duke (1/16/16), helping the Irish claim their first win at Cameron Indoor Stadium
  - Posted fourth double-double of the season vs. Duke (3/10/16) in the ACC Quarterfinals, scoring 12 points with a career-high 12 rebounds.

## 2016-17 GAME-BY-GAME

											-	_
	Opponent		FG-A	3FG-A	FT-A	O-D-R	PF	А	T0	В	S	Pts
11/12	*Bryant	28	8-11	1-3	6-6	2-7-9	2	1	1	2	1	23
11/16	*Seattle	23	6-12	0-0	4-5	4-4-8	1	0	1	0	2	16
11/18	*Loyola MD	27	8-12	1-1	2-2	3-4-7	1	3	1	4	0	19
11/21	*vs Colorado	27	6-13	1-1	9-9	4-8-12	4	0	2	1	2	22
11/22	*vs Northwestern	38	4-13	1-3	4-6	4-7-11	1	2	0	0	1	13
11/26	*Chicago State	28	3-8	1-2	3-4	4-7-11	3	5	2	1	1	10
11/29	*lowa	37	6-14	0-3	12-12	6-11-17	3	0	1	3	0	24
12/4	*NC A&T	26	4-8	0-1	2-2	4-7-11	1	2	1	2	1	10
12/6	*Fort Wayne	32	6-11	3-5	2-2	2-12-14	0	5	0	0	1	17
12/10	*vs Villanova	35	5-12	0-3	1-1	2-6-8	2	3	2	0	2	11
12/17	*vs Purdue	31	11-21	0-2	1-1	4-6-10	4	0	2	2	2	23
12/19	*Colgate	25	5-9	0-1	3-4	0-7-7	2	3	3	1	2	13
12/28	*Saint Peter's	32	5-11	0-1	0-0	1-7-8	1	2	2	2	2	10
12/31	*at Pittsburgh	40	10-20	0-1	1-1	6-8-14	2	3	2	1	1	21
1/4	*Louisville	35	5-14	0-0	8-10	5-9-14	1	0	1	3	1	18
1/7	*Clemson	34	5-10	1-3	2-2	5-7-12	2	3	0	1	0	13
1/12	*at Miami	29	2-12	1-2	3-3	2-9-11	1	0	1	0	2	8
1/14	*at Virginia Tech	31	4-7	0-0	6-9	3-9-12	3	1	3	2	1	14
1/18	*at Florida State	34	3-8	0-0	3-5	2-6-8	3	2	1	0	1	9
1/21	*Syracuse	24	4-8	0-0	6-6	4-10-14	3	3	1	0	0	14
1/24	*Virginia	32	8-11	0-2	4-7	0-3-3	3	0	1	3	1	20

\* – games started

- Dominated the second half of the victory over No. 2/1 North Carolina (2/6/16) with 13 points (4-6 from the field) and seven rebounds, including four offensive rebounds.
- Started 24 contests during the season season but also embraced a role to add energy off the lish bench in 11 games. Earned his third double-double of the season and career vs. North Carolina (3/11/16) in the ACC Semifinals, leading the team with 19 points and 10 Scored in double figures 22 times in 35 games, adding five 10-plus rebounds.
- performances. 2014-15:

- 15: Enjoyed strong rookie outing with the Irish as he logged more minutes than any freshman on the squad. Saw action in 15 ACC contests and made his only career start in a win at home versus Miami (1/17/15). In his return back to the New England area when the Irish faced Boston College (2/21/15), he finished with 16 points (on 8–9 shooting from the field) and six rebounds in just 14 minutes off the bench. Posted a 17–point performance in ACC Championship semifinal win over Duke (3/13/15).

#### **CAREER AND SEASON HIGHS**

Points Season 24 vs. lowa (11/29/16) 31 vs. Duke (1/16/16) Career Rebounds Season 17 vs. lowa (11/29/16) Career 17 vs. lowa (11/29/16) Assists Season 5 vs. twice Career 5 vs. twice Steals Season 2 five times Career 3 three times Blocks Season 4 vs. Loyola MD (11/18/16) Career 4 vs. Boston College (1/7/16) 4 vs. Loyola MD (11/18/16) Field Goals Made 11 vs. Purdue (12/17/16) Season 12 vs. Duke (1/16/16) Career 3-Point FGs Made Season 3 vs. Fort Wayne (12/6/16) 3 vs. Fort Wayne (12/6/16) Career Free Throws Made Season 12 vs. lowa (11/29/16) 12 vs. lowa (11/29/16) Career Minutes Season 40 at Pittsburgh (12/31/16) Career 40 at Pittsburgh (12/31/16) PERSONAL: Full name is Bonzie Alexander Colson II. Born in Washington, D.C.

- Son of Bonzie and Cynthia Colson, along with younger

- Son of Bonzie and Cynthia Colson, along with younger sister Sydni. His father was a four-year starting center at the University of Rhode Island and one of the Rams' career shot block leaders. During the 1987-88 campaign, the elder Colson helped Rhode Island to a school-best 28-7 record and an appearance in the NCAA Championship Sweet 16. Bonzie Sr. also spent time as an assistant coach on the Coccere Wey before the Obster College cochier
- the George Washington and Boston College coaching staffs. Enrolled in the College of Arts and Letters with a major in Film, Television and Theatre.

CAREER STAT	TISTICS		Total		3-Point		F-Throw	s		Rebo	unds								Scori	ng
Season	gp-gs	min/avg	fg-fga	pct	fg-fga	pct	ft-fta	pct	off	def	tot	avg	pf	fo	ast	to	blk	stl	pts	avg
2014-15	32-1	386/12.1	66-111	.595	1-7	.143	46-61	.754	27	59	86	2.7	42	0	13	14	22	19	179	5.6
2015-16	36-24	910/25.3	150-282	.532	4-12	.333	96-124	.774	87	153	240	6.7	86	1	34	36	36	31	400	11.1
2016-17	21-21	648/30.9	118-245	.482	10-34	.294	82-97	.845	67	154	221	10.5	43	0	38	28	28	24	328	15.6
TOTAL	89-46	1944/21.8	334-638	.524	15-53	.283	224-282	.794	181	366	547	6.1	171	1	85	78	86	74	907	10.2
CONFERENCE	E STATIS	STICS	Total		3-Point		F-Throw	s		Rebo	ounds							1	Scori	ng
CONFERENCE Season	E STATIS gp-gs	STICS min/avg		pct	3-Point fg-fga	pct	F-Throw ft-fta	rs pct	off	Rebo def	ounds tot	avg	pf	fo	ast	to	blk	stl	Scori pts	-
				<b>pct</b> .672				· .	<b>off</b> 16			<b>avg</b> 3.6	<b>pf</b> 25	<b>fo</b>	ast 6	<u>to</u> 7	<b>blk</b> 13	stl 9		•
Season	gp-gs	min/avg	fg-fga		fg-fga	pct	ft-fta	pct	•••	def	tot					<b>to</b> 7 18		<b>stl</b> 9 11	pts	avg 7.2
<u>Season</u> 2014-15	<b>gp-gs</b> 15-1	min/avg 215/14.3	<b>fg-fga</b> 41-61	.672	<b>fg-fga</b> 0-2	<b>pct</b> .000	<b>ft-fta</b> 26-33	<b>pct</b> .788	16	def 38	tot 54	3.6	25	0	6	7	13	9	<b>pts</b> 108	<b>avg</b> 7.2

## LAST WIN/LOSS VS. RANKED OPPONENT IN ASSOCIATED PRESS POLL

	Date	ND Rank	Opponent	Location	Score
s. #1	1-21-12		Syracuse	Purcell Pavilion	67-58
	12-10-16	23	Villanova\$	Prudential Center	66-74
#2	2-6-16		North Carolina	Purcell Pavilion	80-76
. #2	2-28-09		Connecticut	Gampel Pavilion	65-72
'in vs. #3	3-3-90		Missouri	Purcell Pavilion	98-67
ss vs. #3	3-27-16		North Carolina	Wells Fargo Arena	74-88
Vin vs. #4	1-28-15	8	Duke	Purcell Pavilion	77-73
oss vs. #4	2-7-15	10	Duke	Cameron Indoor	60-90
Vin vs. #5	2-12-09		Louisville	Purcell Pavilion	90-57
oss vs. #5	1-2-16		Virginia	J. P. Jones Arena	66-77
	11.25.00	0	T I		01.00
Vin vs. #6	11-25-08	8	Texas!	Lahaina Civic Center	81-80
oss vs. #6	1-6-03	5	Pittsburgh	Petersen Events Center	55-72
Nip vc #7	1 / 1/		Duka	Durcell Davilian	79-77
Win vs. #7	1-4-14		Duke	Purcell Pavilion	
oss vs. #7	3-11-14		North Carolina%	Verizon Center	47-78
Min us #0	11 20 12		Ventudu	Dursell Davilian	(4.50
Win vs. #8	11-29-12	24	Kentucky	Purcell Pavilion	64-50
.oss vs. #8	3-9-13	24	Louisville	KFC Yum! Center	57-73
Vin vs. #9	1-4-17	23	Louisville	Purcell Pavilion	77-70
.oss vs. #9	2-4-13	25	Syracuse	Carrier Dome	47-63
	2 1 15	23	Synacuse	camer bonne	47 05
Nin vs. #10	2-21-01	18	Boston College	Purcell Pavilion	76-75
Loss vs. #10	1-18-17	15	Florida State	Tucker Center	80-83
	. 10 17		. ionida State		
Win vs. #11	2-9-13	25	Louisville (50T)	Purcell Pavilion	104-101
Loss vs. #11	2-27-12	20	Georgetown	Verizon Center	41-59
			J		
Win vs. #12	3-14-13	24	Marquette*	Madison Square Garden	73-65
Loss vs. #12	1-24-17	14	Virginia	Purcell Pavilion	54-71
			5		
Win vs. #13	2-13-16		Louisville	KFC Yum! Center	71-66
Loss vs. #13	2-28-08	17	Louisville	Freedom Hall	85-90
Win vs. #14	3-26-15	8	Wichita State\$	Quicken Loans Arena	81-70

## THE LAST TIME ...

AN IRISH PLAYER HAD ...

#### NOTRE DAME RECORDED A ...

1-Point win	78–77 (OT), at Pittsburgh (12/31/16)
30-Point win	31, vs. Chicago State (11/26/16)*
40-Point win	43, vs. Seattle (11/16/16)*
50-Point win	54, vs. North Carolina A&T (12/4/16)*@
30-Point loss	30, vs. Duke (2/7/15)

56.1% (37-66), vs. North Carolina A&T (12/4/16)\*

1.000% (14-14) vs. North Carolina A&T (12/4/16)\*

62.3% (33-53), vs. Boston College (1/7/16)

66.0% (35-53), vs. Boston College (2/21/15)

93.8% (15-16) vs. Syracuse (1/21/17)\*

1.000% (6-6) vs. Villanova (12/10/16)

71.4% (15-21), at Florida State (1/18/17)

#### NOTRE DAME SHOT ...

55% on FGs 60% on FGs 65% on FGs 90% on FTs (10+ att) 70% on 3FGs (10+ att) 100% on FTs (10+ att) 100% on FTs

#### NOTRE DAME ...

Won 10 games in a row 11, (11/26/14 - 1/5/15) Won 15 games in a row 18, (12/31/53 - 3/9/54) Won 20 games in a row Never 7, (1/12/09 - 2/7/09) Lost 5 games in a row Scored 100 points 107 vs. North Carolina A&T (12/4/16)\* Scored 100 points on the road 103, vs. Providence (2/21/09) Scored 100 points at a neutral site 100, vs. Houston (3/12/78) Scored 100 points and lost 106, vs. Houston 119) (3/20/71) 101, vs. Louisville (2/9/13)\* Allowed 100 points Scored less than 50 points 47 vs. North Carolina (3/11/16) Allowed less than 40 points 39, vs. Binghamton (11/14/14)\* Allowed less than 50 points 48, vs. Loyola Maryland (11/18/16)\* vs. Pittsburgh (12/31/16), W, 78-77 Played an Overtime Game Played in a Multi-Overtime Game 20T, vs. Georgia Tech (1/3/15)\* Won on a "last second" shot at Pittsburgh, (12/31/16) - Vasturia 3FG, 2.5 remaining Had 5 double-figure scorers vs. Duke (3/10/16) Zach Auguste (19), Demetrius Jackson (13), V.J. Beachem (19) Bonzie Colson (12), Steve Vasturia (12) Had 6 double-figure scorers vs. Seattle (11/16/16)\* Bonzie Colson 16, V.J. Beachem 16 Matt Farrell 13, Steve Vasturia 13 Rex Pflueger 12, T.J. Gibbs 11 vs. North Carolina A&T (12/4/16)\*# Had 7 double-figure scorers V.J. Beachem 19, Matt Ryan 17 Matt Farrell 15, Steve Vasturia 13 T.J. Gibbs 12, Rex Pflueger 10 Bonzie Colson 10 Had two double-figure rebounders vs. Duke (3/10/16) Zach Auguste (22), Bonzie Colson (12) Had two players with 10 or more assists vs. Chicago State (11/26/12)\* Eric Atkins (11), Jerian Grant (10)\* Had two players with double-doubles vs. Purdue (12/17/16) Bonzie Colson (23 pts, 10 rebs), Matt Farrell (22 pts, 10 assts) Had three players with double-doubles vs. Chicago State (11/26/12)\* Jerian Grant (22 pts, 10 assts), Eric Atkins (13 pts, 11 assts), Jack Cooley (11 pts, 11 rebs)\* Had two 30-point scorers vs. Villanova (2/28/11) Ben Hansbrough - 30, Tim Abromaitis - 30\* vs. Louisville (1/4/17)\* Had two 20-point scorers Steve Vasturia (24), Matt Farrell (22) Had three 20-point scorers vs. Duke (1/16/16) Bonzie Colson (31), Demetrius Jackson (24), Steve Vasturia (22) Made 10 or more three-point field goals 42.3% (11-26) vs. Syracuse (1/21/17)\* Made 20 three-point field goals 62.5% (20-32), vs. Villanova (2/28/11)\* Made 10 three-point field goals in a half 66.7% (10-15), vs. North Carolina A&T (2nd Half) (12/4/16)\* Made 30 free throws 30-33, vs. lowa (11/29/16)\* Had 25 or more assists 29, vs. North Carolina A&T (12/4/16)\* Committed 5 turnovers or less 3 turnovers vs. Bryant (11/12/16)\* Committed 10 turnovers or less 10 turnovers vs. Virginia (1/24/17)\* Committed 25 turnovers 26 turnovers, vs. Villanova (2/8/00) Forced 25 turnovers 30 turnovers, vs. New Hampshire (11/16/01)

25+ points	vs. Syracuse (1/21/17)* V.J. Beachem (30)
30+ points	vs. Syracuse (1/21/17)*
	V.J. Beachem (30)
35+ points	vs. Cincinnati (2/4/10)*
	Luke Harangody (37)
40+ points	vs. Louisville (2/28/08)
	Luke Harangody (40)
50+ points	vs. TCU (3/13/71)
45 I I	Austin Carr 52
15 or more rebounds	vs. Iowa (11/29/16)
	Bonzie Colson 17
20 rebounds	vs. Duke (3/10/16)
	Zach Auguste 22
a double-double	vs. Syracuse (1/21/17)
	Bonzie Colson (14 points, 14 rebounds)
a triple-double	vs. New Hampshire (11/16/01)*
20 1 0 10 1	Chris Thomas (24 pts, 11 ast, 11 steals)
20 points & 10 rebounds	at Pittsburgh (12/13/16)
20	Bonzie Colson (21 points, 14 rebounds)
20 points & 20 rebounds	vs. Seton Hall (1/8/01)
20	Troy Murphy (25 pts, 20 rebs)
20 points & 10 assists	vs. Purdue (12/17/16)
10	Matt Farrell (22 pts, 10 asts)
10 assists	vs. Purdue (12/17/16)
10.1.1.	Matt Farrell (10)
10 blocks	vs. Belmont (11/17/02)*#
10	Jordan Cornette (11)
10 steals	vs. New Hampshire (11/16/01)*#
	Chris Thomas (11)
Five three-point FGs	vs. Syracuse (1/21/17)*
Caucan three in sint EC a	V.J. Beachem (6-10)
Seven three-point FGs	vs. Chicago State (11/26/16)*
	Matt Ryan (7–14)
AN OPPOSING PLAYER HAD	
25+ points	Pittsburgh (12/31/16)
	Michael Young (25), Jamel Artis (25)
30+ points	Clemson (2/8/16)
	Jaron Blossomgame (30)
35+ points	Villanova (12/10/16)
	Josh Hart (37)
40+ points	Providence (2/23/11)
	Marshon Brooks (52)
50+ points	Marshon Brooks (52) Providence (2/23/11)
	Marshon Brooks (52) Providence (2/23/11) Marshon Brooks (52)
50+ points 15 rebounds	Marshon Brooks (52) Providence (2/23/11) Marshon Brooks (52) Butler (3/21/15)
15 rebounds	Marshon Brooks (52) Providence (2/23/11) Marshon Brooks (52) Butler (3/21/15) Kameron Woods (15)
	Marshon Brooks (52) Providence (2/23/11) Marshon Brooks (52) Butler (3/21/15) Kameron Woods (15) Pittsburgh (1/31/09)
15 rebounds 20 rebounds	Marshon Brooks (52) Providence (2/23/11) Marshon Brooks (52) Butler (3/21/15) Kameron Woods (15) Pittsburgh (1/31/09) DeJuan Blair (22)
15 rebounds	Marshon Brooks (52) Providence (2/23/11) Marshon Brooks (52) Butler (3/21/15) Kameron Woods (15) Pittsburgh (1/31/09) Deluan Blair (22) Syracuse (1/21/17)*
15 rebounds 20 rebounds a double-double	Marshon Brooks (52) Providence (2/23/11) Marshon Brooks (52) Butler (3/21/15) Kameron Woods (15) Pittsburgh (1/31/09) DeJuan Blair (22) Syracuse (1/21/17)* Tyler Lydon (24 points, 10 rebounds)
15 rebounds 20 rebounds	Marshon Brooks (52) Providence (2/23/11) Marshon Brooks (52) Butler (3/21/15) Kameron Woods (15) Pittsburgh (1/31/09) DeJuan Blair (22) Syracuse (1/21/17)* Tyler Lydon (24 points, 10 rebounds) Connecticut (2/21/06)
15 rebounds 20 rebounds a double-double a triple-double	Marshon Brooks (52) Providence (2/23/11) Marshon Brooks (52) Butler (3/21/15) Kameron Woods (15) Pittsburgh (1/31/09) DeJuan Blair (22) Syracuse (1/21/17)* Tyler Lydon (24 points, 10 rebounds) Connecticut (2/21/06) Marcus Williams (18 pts, 10 rebs, 13 asts)
15 rebounds 20 rebounds a double-double	Marshon Brooks (52) Providence (2/23/11) Marshon Brooks (52) Butler (3/21/15) Kameron Woods (15) Pittsburgh (1/31/09) Deluan Blair (22) Syracuse (1/21/17)* Tyler Lydon (24 points, 10 rebounds) Connecticut (2/21/06) Marcus Williams (18 pts, 10 rebs, 13 asts) Syracuse (1/21/17)*
15 rebounds 20 rebounds a double-double a triple-double 20 points & 10 rebounds	Marshon Brooks (52) Providence (2/23/11) Marshon Brooks (52) Butler (3/21/15) Kameron Woods (15) Pittsburgh (1/31/09) Deluan Blair (22) Syracuse (1/21/17)* Tyler Lydon (24 points, 10 rebounds) Connecticut (2/21/06) Marcus Williams (18 pts, 10 rebs, 13 asts) Syracuse (1/21/17)* Tyler Lydon (24 points, 10 rebounds)
15 rebounds 20 rebounds a double-double a triple-double	Marshon Brooks (52) Providence (2/23/11) Marshon Brooks (52) Butler (3/21/15) Kameron Woods (15) Pittsburgh (1/31/09) Deluan Blair (22) Syracuse (1/21/17)* Tyler Lydon (24 points, 10 rebounds) Connecticut (2/21/06) Marcus Williams (18 pts, 10 rebs, 13 asts) Syracuse (1/21/17)* Tyler Lydon (24 points, 10 rebounds) Pittsburgh (1/31/09)
15 rebounds 20 rebounds a double-double a triple-double 20 points & 10 rebounds 20 points & 20 rebounds	Marshon Brooks (52) Providence (2/23/11) Marshon Brooks (52) Butler (3/21/15) Kameron Woods (15) Pittsburgh (1/31/09) DeJuan Blair (22) Syracuse (1/21/17)* Tyler Lydon (24 points, 10 rebounds) Connecticut (2/21/06) Marcus Williams (18 pts, 10 rebs, 13 asts) Syracuse (1/21/17)* Tyler Lydon (24 points, 10 rebounds) Pittsburgh (1/31/09) DeJuan Blair (23 pts., 22 rebs.)
15 rebounds 20 rebounds a double-double a triple-double 20 points & 10 rebounds	Marshon Brooks (52) Providence (2/23/11) Marshon Brooks (52) Butler (3/21/15) Kameron Woods (15) Pittsburgh (1/31/09) DeJuan Blair (22) Syracuse (1/21/17)* Tyler Lydon (24 points, 10 rebounds) Connecticut (2/21/06) Marcus Williams (18 pts, 10 rebs, 13 asts) Syracuse (1/21/17)* Tyler Lydon (24 points, 10 rebounds) Pittsburgh (1/31/09) Pittsburgh (1/31/09) DeJuan Blair (23 pts., 22 rebs.) Milwaukee (11/17/15)
15 rebounds 20 rebounds a double-double a triple-double 20 points & 10 rebounds 20 points & 20 rebounds 10 assists	Marshon Brooks (52) Providence (2/23/11) Marshon Brooks (52) Butler (3/21/15) Kameron Woods (15) Pittsburgh (1/31/09) Deluan Blair (22) Syracuse (1/21/17)* Tyler Lydon (24 points, 10 rebounds) Connecticut (2/21/06) Marcus Williams (18 pts, 10 rebs, 13 asts) Syracuse (1/21/17)* Tyler Lydon (24 points, 10 rebounds) Pittsburgh (1/31/09) Deluan Blair (23 pts, 22 rebs.) Milwaukee (1/17/15) Akeem Springs (10)
15 rebounds 20 rebounds a double-double a triple-double 20 points & 10 rebounds 20 points & 20 rebounds	Marshon Brooks (52) Providence (2/23/11) Marshon Brooks (52) Butler (3/21/15) Kameron Woods (15) Pittsburgh (1/31/09) Deluan Blair (22) Syracuse (1/21/17)* Tyler Lydon (24 points, 10 rebounds) Connecticut (2/21/06) Marcus Williams (18 pts, 10 rebs, 13 asts) Syracuse (1/21/17)* Tyler Lydon (24 points, 10 rebounds) Pittsburgh (1/31/09) Deluan Blair (23 pts, 22 rebs.) Milwaukee (11/17/15) Akeem Springs (10) Connecticut (1/5/08)*
15 rebounds 20 rebounds a double-double a triple-double 20 points & 10 rebounds 20 points & 20 rebounds 10 assists 10 blocks	Marshon Brooks (52) Providence (2/23/11) Marshon Brooks (52) Butler (3/21/15) Kameron Woods (15) Pittsburgh (1/31/09) DeJuan Blair (22) Syracuse (1/21/17)* Tyler Lydon (24 points, 10 rebounds) Connecticut (2/21/06) Marcus Williams (18 pts, 10 rebs, 13 asts) Syracuse (1/21/17)* Tyler Lydon (24 points, 10 rebounds) Pittsburgh (1/31/09) DeJuan Blair (23 pts, 22 rebs.) Milwauke (11/17/15) Akeem Springs (10) Connecticut (1/5/08)* Hasheem Thabeet (10)
15 rebounds 20 rebounds a double-double a triple-double 20 points & 10 rebounds 20 points & 20 rebounds 10 assists	Marshon Brooks (52) Providence (2/23/11) Marshon Brooks (52) Butler (3/21/15) Kameron Woods (15) Pittsburgh (1/31/09) Deluan Blair (22) Syracuse (1/21/17)* Tyler Lydon (24 points, 10 rebounds) Connecticut (2/21/06) Marcus Williams (18 pts, 10 rebs, 13 asts) Syracuse (1/21/17)* Tyler Lydon (24 points, 10 rebounds) Pittsburgh (1/31/09) Deluan Blair (23 pts, 22 rebs.) Milwaukee (11/17/15) Akeem Springs (10) Connecticut (1/5/08)*

78-77 at Pittsburgh (12/31/16) 27, vs. Boston College (1/23/16)

30, vs. Duke (2/7/15)

62.3% (33-53), vs. Boston College (1/7/16)

66.0% (35-53), vs. Boston College (2/21/15)

71.4% (15-21), at Florida State (1/18/17)

93.8% (15-16), vs. Syracuse (1/21/17)

Never Never Never

## THE LAST TIME IN AN ACC GAME ...

#### NOTRE DAME RECORDED A ...

1-Point win
20-Point win
30-Point win
40-Point win
50-Point win
30-Point loss

#### NOTRE DAME SHOT ...

60% on FGs 65% on FGs 70% on 3FGs (min 10 att) 90% on FTs (min 10 att)

NOTRE DAME	
Won 10 games in a row	Never
Won 15 games in a row	Never
Won 20 games in a row	Never
Lost 5 games in a row	Never
Scored 100 points	Never
Scored 100 points on the road	Never
Scored 100 points at a neutral site	Never
Scored 100 points and lost	Never
Allowed 100 points	Never
Scored less than 50 points	47 vs. North Carolina (3/11/16)
Allowed less than 50 points	Never
Played an Overtime Game	at Pittsburgh (12/31/16), W, 78-77
Played in a Multi-Overtime Game	20T, vs. Georgia Tech (1/3/15)*
Won on a "last second" shot	at Pittsburgh (12/31/16), 2.5 Steve Vasturia 3FG
Had 5 double-figure scorers	vs. Duke (3/10/16)
	V.J. Beachem (19), Zach Auguste (19), Demetrius Jackson (13)
	Bonzie Colson (12), Steve Vasturia (12)
Had 6 double-figure scorers	vs. Boston College (2/21/15)
	Bonzie Colson 16, Demetrius Jackson 15, Zach Auguste 14,
	Jerian Grant 10, Steve Vasturia 10, V.J. Beachem 10
Had 7 double-figure scorers	Never
Had two double-figure rebounders	vs. Louisville (2/13/16)*
	Zach Auguste (12), Bonzie Colson (10)
Had two players with 10 or more assists	Never
Had two players with double-doubles	vs. North Carolina (2/6/16)*
I ad Alexandra and a second second ad a she where a	Zach Auguste (15 pts, 10 rbs), Bonzie Colson (19 pts, 10 rbs)
Had three players with double-doubles	Never
Had two 30-point scorers	
Had two 20-point scorers	vs. Louisville (1/4/17) Steve Vasturia (24), Matt Farrell (22)
Had three 20-point scorers	vs. Duke (1/16/16)
riau tillee 20-point scorers	Bonzie Colson (31), Demetrius Jackson (24), Steve Vasturia (22)
Made 10 or more three-point field goals	42.3% (11-26) vs. Syracuse (1/21/17)*
Made 15 or more three-point field goals	71.4% (15-21) at Florida State (1/18/17)
Made 20 three-point field goals	Never
Made 10 three-point field goals in a half	Never
Committed 5 turnovers or less	2 vs. North Carolina (2/6/16)*
Committed 10 turnovers or less	10 vs. Virginia (1/24/17)*
Committed 25 turnovers	Never
Forced 25 turnovers	Never

AN IRISH PLAYER HAD ...

25+ points	V.J. Beachem (30) vs. Syracuse (1/21/17)*
30+ points	V.J. Beachem (30) vs. Syracuse (1/21/17)*
35+ points	Never
40+ points	Never
50+ points	Never
15 or more rebounds	Zach Auguste (22) vs. Duke (3/10/16)
20 rebounds	Zach Auguste (22) vs. Duke (3/10/16)
a double-double	vs. Syracuse (1/21/17)* Bonzie Colson (14 points, 14 rebounds)
a triple-double	Never
20 points & 10 rebounds	at Pittsburgh (12/31/16)
	Bonzie Colson (21 points, 14 rebounds)
20 points and 20 rebounds	Never
20 points and 10 assists	vs. North Carolina (3/14/15) Jerian Grant (24 pts, 10 assts)
10 assists	vs. North Carolina (3/14/15)
	Jerian Grant (10)
10 blocks	Never
10 steals	Never
6 Three-Point Field Goals	vs. Syracuse (1/21/17)* V.J. Beachem (6-10)
AN OPPOSING PLAYER HAD	
25+ points	Pittsburgh (12/31/16)
20	Michael Young (25), Jamel Artis (25)
30+ points	Clemson (2/8/16)
2E L pointe	Jaron Blossomgame (30) Never
35+ points 40+ points	Never
50+ points	Never
15 rebounds	North Carolina (3/11/16)
12 16000102	Isaiah Hicks (15)
20 rebounds	Never
a double-double	Syracuse (1/21/17)* Tyler Lydon (24 points, 10 rebounds)
a triple-double	Never
20 points and 10 rebounds	Syracuse (1/21/17)*
zo points and to reboands	Tyler Lydon (24 points, 10 rebounds)
20 points and 20 rebounds	Never
10 assists	Pittsburgh (1/31/15) James Robinson (10)
6 blocks	Florida State (1/18/17)
o proces	Jonathan Isaac (7)
10 blocks	Never
10 steals	Never

\* - indicates Notre Dame home game;

## **NOTRE DAME HIGHS & LOWS UNDER MIKE BREY**

#### NOTRE DAME - TEAM GAME HIGHS (1ST HALF)

NOTRE DAME - TEAM GAME HIGHS (TST	HALF)
Points	62 vs. Loyola-Chicago (11/22/00)
	62 vs. Georgia Southern (11/12/10)*
Field Goals Made	24 vs. IPFW (11/10/06)*
	24 vs. Syracuse (1/30/07)
Field Goals Attempted	43 vs. New Hampshire (11/16/01)*
	43 vs. Syracuse (1/30/07)
Field Goal Percentage	75.0% (18–24) vs. West Virginia (1/9/10)*
3 PT Field Goals Made	14 vs. South Dakota (12/2/08)*
3 PT Field Goals Attempted	23 vs. South Dakota (12/2/08)*
3 PT Field Goals Percentage	85.7% (6-7) vs. West Virginia (1/9/10)*
Free Throws Made	18 vs. Liberty (11/22/09)*
	18 vs. Maine (11/22/10)*
Free Throws Attempted	24 vs. Liberty (11/22/09)*
Free Throw Percentage	100.0% on 41 occasions
Total Rebounds	32 vs. Chicago State (11/17/10)*
Assists	19 vs. Canisius (12/19/00)*
Steals	12 vs. New Hampshire (11/16/01)*
Blocked Shots	13 vs. Belmont (11/17/02)*
Turnovers	14 on three occasions
Fouls	13 vs. St. John's (1/16/11)
NOTRE DAME - TEAM GAME HIGHS (2ND	) HALF)
Points	62 vs. North Carolina A&T (12/4/16)*
Points (including overtime)	68 vs. Georgetown (40T) (2/9/02)
Field Goals Made	24 vs. Pittsburgh (1/4/06)
	24 vs. Army (11/24/13)*
Field Goals Attempted	63 vs. Georgetown (40T) (2/9/02)
Field Goal Percentage	75.0% on four occasions
3 PT Field Goals Made	11 vs. St. John's (3/6/04)
	11 vs. North Carolina (11/26/08)
3 PT Field Goals Attempted	24 vs. Pittsburgh (1/4/06)
3 PT Field Goals Percentage (min 10 att)	66.7% (9–12) at Florida State (1/18/17)
Free Throws Made	27 vs. Seton Hall (2/18/06)

	(11/20/00)
3 PT Field Goals Attempted	24 vs. Pittsburgh (1/4/06)
3 PT Field Goals Percentage (min 10 att)	66.7% (9-12) at Florida State (1/18/17)
Free Throws Made	27 vs. Seton Hall (2/18/06)
Free Throws Attempted	32 vs. California (11/26/10)
Free Throw Percentage	100.0% on 10 occasions
Total Rebounds	34 vs. Seton Hall (1/8/01)
Assists	19 vs. Army (11/24/13)*
Steals	14 vs. New Hampshire (11/16/01)*
Blocked Shots	6 on six occasions
Turnovers	13 vs. Niagara (12/21/05)*
	13 vs. Marquette (1/12/08)
Fouls	26 vs. Pittsburgh (1/4/06)

#### NOTRE DAME - TEAM GAME HIGHS (TOTAL)

Points	116 vs. Georgetown (40T) (2/9/02)
Field Goals Made	42 vs. Canisius (12/19/00)*
Field Goals Attempted	94 vs. Georgetown (40T) (2/9/02)
Field Goal Percentage	66.7% (34-51) vs. Pittsburgh (1/30/02)*
3 PT Field Goals Made	20 vs. Villanova (2/28/11)*#
3 PT Field Goals Attempted	44 vs. Canisius (12/22/00)
3 PT Field Goals Percentage	72.7% (16–22) vs. Loyola Chicago (11/22/00)*#
Free Throws Made	34 vs. Cincinnati (1/15/08)*
Free Throws Attempted	49 vs. Louisville (50T) (2/9/13)*
Free Throw Percentage	100% (19-19) vs. Villanova (1/8/05)#*
Total Rebounds	64 vs. Georgetown (40T) (2/9/02)
Assists	32 vs. Canisius (12/19/00)*#
Steals	26 vs. New Hampshire (11/16/01)*#
Blocked Shots	19 vs. Belmont (12/17/02)*#
Turnovers	24 vs. Marquette (1/12/08)
Fouls	32 vs. Pittsburgh (1/4/06)
	32 vs. Louisville (50T) (2/9/13)*
Bench Points	45 vs. North Carolina A&T (12/4/16)*

\* - Indicates game played at the Purcell Pavilion

# - Indicates school record

#### NOTRE DAME - TEAM GAME LOWS (1ST HALF)

Points	17 vs. Connecticut (3/3/10)*
	17 vs. USF (3/8/12)
Field Goals Made	4 vs. St. John's (1/16/11)
	4 vs. Indiana (12/17/11)
Field Goals Attempted	14 vs. St. John's (1/16/11)
Field Goal Percentage	18.8% (6-32) vs. Connecticut (2/21/04)
3 PT Field Goals Made 3 PT Field Goals Attempted	0 eight occasions 2 vs. Northeastern (3/19/15)
3 PT Field Goals Percentage	0.0% on eight occasions
Free Throws Made	0 on 17 occasions
Free Throws Attempted	0 on 10 occasions
Free Throw Percentage	0.0% on 17 occasions
Total Rebounds	7 vs. North Carolina (3/27/16)
Assists	1 vs. Villanova (1/27/07)*
Steals	0 on 23 occasions
Blocked Shots	0 on 64 occasions
Turnovers	0 vs. Pittsburgh (1/9/16)*
	0 vs. DePaul (1/23/10)*
Fouls	0 vs. Samford (12/30/04)*
NOTRE DAME - TEAM GAME LOWS	
Points Field Goals Made	18 vs. Pittsburgh (3/11/10) 5 vs. West Virginia (1/9/10)*
FIEIU GUAIS IVIAUE	5 vs. vvest virginia (179/10) 5 vs. Pittsburgh (3/11/10)
Field Goals Attempted	13 vs. Pittsburgh (3/11/10)
Field Goal Percentage	21.4% (6-28) vs. Harvard (11/19/04)*
3 PT Field Goals Made	0 on nine occasions
3 PT Field Goals Attempted	2 vs. Rutgers (2/6/11)*
5111 Held douis Attempted	2 vs. Duke (3/13/15)
3 PT Field Goals Percentage	0.0% on nine occasions
Free Throws Made	0 vs. Pittsburgh (1/12/04)
	0 vs. Indiana (11/24/08)
	0 vs. Old Dominion (3/18/10)
	0 vs. Indiana (12/19/15
Free Throws Attempted	0 vs. Indiana (11/24/08)
	0 vs. Old Dominion (3/18/10)
Free Throw Percentage	0.0% on five occasions
Total Rebounds	7 vs. Rutgers (3/1/03)
1 I.	7 vs. Northeastern (3/19/15)
Assists	0 vs. Harvard (11/19/04)
Steals	0 on 20 occasions
Blocked Shots Turnovers	0 on 64 occasions 0 on three occasions
Fouls	3 on six occasions
10015	2 011 21Y OCC0210112
NOTRE DAME - TEAM GAME LOWS	(TOTAL)
Points	41 vs. Washington State (3/22/08)
	41 vs. Georgetown (2/27/12)
Field Goals Made	13 on three occasions
Field Goals Attempted	34 vs. Pittsburgh (3/11/10)
Field Goal Percentage	24.5% (13-53) vs. Washington State (3/22/08)
3 PT Field Goals Made	1 on four occasions
3 PT Field Goals Attempted	6 vs. Northeastern (3/19/15)
3 PT Field Goals Percentage	5.0% (1-20) vs. California (11/26/10)
Free Throws Made	1 vs. Connecticut (2/28/09)
Free Throws Attempted Free Throw Percentage	3 vs. Old Dominion (3/18/10) 20.0% (1-5) vs. Connecticut (2/28/09)
Total Rebounds	20.0% (1-5) vs. Connecticut (2/28/09) 15 vs. North Carolina (3/27/16)
Assists	6 vs. Mississippi (3/18/01)
גזנוננע	o vs. mississippi (37 18701) 6 vs. Gonzaga (11/30/11)
Steals	1 on seven occasions
Blocked Shots	0 on 14 occasions
Turnovers	2 vs. DePaul (1/23/10)*   2 vs. North Carolina (2/6/16)*
Fouls	6 on three occasions

## **OPPONENT HIGHS & LOWS UNDER MIKE BREY**

#### **OPPONENT - TEAM GAME HIGHS (1ST HALF)**

,	
Points	53, Arizona (3/27/03)
Field Goals Made	23, Arizona (3/27/03)
Field Goals Attempted	44, Georgetown (3/4/01)*
Field Goal Percentage	81.0% (17-21), Duke (2/7/15)
3 PT Field Goals Made	9, Syracuse (1/11/06)*
	9, Lehigh (11/27/06)*
3 PT Field Goals Attempted	19, Syracuse (1/11/06)*
3 PT Field Goal Percentage (min. 5 att.)	87.5% (7-8), Duke (2/7/15)
Free Throws Made	14, Sacred Heart (11/18/00)*
Free Throws Attempted	19, Sacred Heart (11/18/00)*
Free Throw Percentage	100.0%, on 53 occasions
Total Rebounds	33, Connecticut (2/21/04)
Assists	15, Seton Hall (2/11/10)
Steals	9, Miami (Fla.) (2/23/02)
	9, Marquette (1/12/08)
Blocked Shots	10, Connecticut (2/21/04)
Turnovers	16, Loyola (Chicago) (11/22/00)*
Fouls	16, on four occasions

#### **OPPONENT - TEAM GAME HIGHS (2ND HALF)**

Points	68, Georgetown (4 OT) (2/9/02)
Field Goals Made	21, Syracuse (2/24/08)*
Field Goals Attempted	49, Syracuse (2/24/08)*
Field Goal Percentage	76.2% (16-21), Virginia (2/22/14)
3 PT Field Goals Made	9, on three occasions
3 PT Field Goals Attempted	22, Tennessee Tech (12/17/00)*
3 PT Field Goal Percentage	100.0% on three occasions
Free Throws Made	24, Pittsburgh (2 OT) (1/4/06)
Free Throws Attempted	39, Pittsburgh (2 OT) (1/4/06)
Free Throw Percentage	100.0% on 24 occasions
Total Rebounds	38, Georgetown (4 OT) (2/9/02)
Assists	19, Pittsburgh (2 OT) (1/4/06)
Steals	9, on two occasions
Blocked Shots	11, Georgetown (4 OT) (2/9/02)
Turnovers	15, New Hampshire (11/16/01)*
Fouls	20, Seton Hall (2/18/06)
	20, Rutgers (2/6/11)

#### **OPPONENT - TEAM GAME HIGHS (TOTAL)**

	-)
Points	111, Georgetown (4 OT) (2/9/02)
Field Goals Made	41, Syracuse (3/4/03)*
Field Goals Attempted	82, Syracuse (2/24/08)*
Field Goal Percentage	63.6% (28-44), Virginia (2/22/14)
3 PT Field Goals Made	14, Texas (12/7/02)
	14, Lehigh (11/27/06)*
3 PT Field Goals Attempted	37, West Virginia (1/9/10)*
3 PT Field Goal Percentage	73.7% (14-19), Lehigh (11/27/06)*
Free Throws Made	35, Louisville (20T) (2/17/10)
Free Throws Attempted	48, Louisville (50T) (2/9/13)*
Free Throw Percentage (min. 8 att.)	100%, on eight occasions
Total Rebounds	59, Connecticut (2/21/04)
Assists	30, Pittsburgh (2 OT) (1/4/06)
Steals	13, Niagara (12/21/05)*
	13, North Carolina (2/8/14)*
Blocked Shots	19, Connecticut (OT) (2/21/06)
Turnovers	30, New Hampshire (11/16/01)*
Fouls	34, Louisville (50T) (2/9/13)*

#### OPPONENT - TEAM GAME LOWS (1ST HALF)

Points	5, California (11/26/10)
Field Goals Made	2, California (11/26/10)
Field Goals Attempted	18, Georgetown (2/27/10)
Field Goal Percentage	8.0% (2-25), California (11/26/10)
3 PT Field Goals Made	0, on 21 occasions
3 PT Field Goals Attempted	1, Marquette (3/14/13)
3 PT Field Goal Percentage	0.0%, on 21 occasions
Free Throws Made	0, on 41 occasions
Free Throws Attempted	0, on 21 occasions
Free Throw Percentage	0.0%, on 41 occasions
Total Rebounds	7, Georgetown (2/27/10)
	7, Maine (11/22/10)*
Assists	1, on four occasions
Steals	0, on 24 occasions
Blocked Shots	0, on 78 occasions
Turnovers	1, on 10 occasions
Fouls	1, on three occasions

#### OPPONENT - TEAM GAME LOWS (2ND HALF)

Points	8, Monmouth (11/16/07)	
Field Goals Made	3, Monmouth (11/16/07)	
Field Goals Attempted	16, Wake Forest (3/12/14)	
Field Goal Percentage	13.0% (3-23), Monmouth (11/16/07)	
3 PT Field Goals Made	0, on 21 occasions	
3 PT Field Goals Attempted	2 on three occasions	
3 PT Field Goal Percentage	0.0% on 20 occasions	
Free Throws Made	0, on seven occasions	
Free Throws Attempted	0, on two occasions	
Free Throw Percentage	0.0%, on seven occasions	
Total Rebounds	5, Boston College (2/21/15)	
Assists	1 on five occasions	
Steals	0, on 20 occasions	
Blocked Shots	0, on 65 occasions	
Turnovers	0, Monmouth (11/26/15)	
	0, West Virginia (3/10/04)	
	0, Pittsburgh (1/31/09)	
Fouls	2, Boston College (1/7/16	
	2, Connecticut (2/21/05)	

#### **OPPONENT - TEAM GAME LOWS (TOTAL)**

Points	33, Monmouth (11/16/07)
Field Goals Made	12, Bucknell (11/22/02)*
Field Goals Attempted	35, Rutgers (3/1/03)
Field Goal Percentage	21.1% (12-57), Bucknell (11/22/02)*
3 PT Field Goals Made	0, Pittsburgh (2/18/13)
3 PT Field Goals Attempted	7, Seton Hall (2/5/03)
	7, Indiana (12/17/11)
3 PT Field Goal Percentage	0.0% (0-8), Pittsburgh (2/18/13)
Free Throws Made	0, Loyola Chicago (12/13/15)*
	0, Charleston Southern (11/26/04)*
Free Throws Attempted	0, Charleston Southern (11/26/04)*
Free Throw Percentage	0.0% (0-0), Loyola Chicago (12/13/15)*
	0.0% (0-0), Charleston Southern (11/26/04)*
Total Rebounds	17, Kennesaw State (12/19/12)*
Assists	4 on four occasions
Steals	0, Mikwaukee (11/17/15)*
	0, Binghamton (11/14/14)*
Blocked Shots	0, on 27 occasions
Turnovers	3 on four occasions
Fouls	7, Connecticut (1/24/09)*
	7, Connecticut (2/28/09)

\* - Indicates games played at Purcell Pavilion

## NOTRE DAME HIGHS & LOWS IN AN ACC GAME

#### NOTRE DAME - TEAM GAME HIGHS (1ST HALF)

NOTRE DAME - TEAM GAME HIGH	S (1ST HALF)
Points	45 vs. NC State (3/5/16)*
	45 vs. Duke (1/16/16)
Field Goals Made	19 vs. Duke (1/16/16)
Field Goals Attempted	38 vs. Georgia Tech (1/11/14)
Field Goal Percentage	73.7% (14-19) vs. Pittsburgh (3/1/14)*
3 PT Field Goals Made	8 vs. Clemson (1/7/17)*
	8 vs. Miami (3/12/15)
3 PT Field Goals Attempted	18 vs. Clemson (1/7/17)*
3 PT Field Goals Percentage	77.8% (7-9) vs. Pittsburgh (3/1/14)*
Free Throws Made	12 vs. Wake Forest (2/17/15)*
	12 vs. North Carolina (2/6/16)*
Free Throws Attempted	14 vs. North Carolina (2/6/16)*
Free Throw Percentage	100.0% on nine occasions
Total Rebounds	24 vs. Georgia Tech (1/13/16)*
	24 vs. Duke (1/4/14)*
Assists	13 vs. Clemson (3/7/15)*
Steals	7 vs. Syracuse (1/21/17)*
Blocked Shots	5 vs. Virginia Tech (1/22/15)
Turnovers	13 at Florida State (1/18/17)
	13 vs. Virginia (1/28/14)*
Fouls	12 vs. Duke (1/16/16)
NOTRE DAME – TEAM GAME HIGH	S (2ND HALE)
Points	- ( /
Field Goals Made	54 vs. Clemson (2/8/16) 18 vs. Boston College (1/7/16)
FIEID GOAIS MADE	
Field Goals Attempted	18 vs. Boston College (2/21/15) 36 vs. Duke (1/16/16)
Held doals Attempted	36 vs. North Carolina State (1/7/14)*
	36 vs. Duke (2/7/15)
Field Goal Percentage	75.0% (18-24) vs. Boston College (2/21/15)
3 PT Field Goals Made	9 at Florida State (1/18/17)
3 PT Field Goals Attempted	17 vs. Virginia Tech (1/19/14)*
3 PT Field Goals Percentage	75.0% (9-12) at Florida State (1/18/17)
Free Throws Made	19 vs. North Carolina (2/6/16)*
Free Throws Attempted	24 vs. North Carolina (2/6/16)*
Free Throw Percentage	100.0% (15-15) vs. Wake Forest (2/17/15)*
free fillow refeelinge	100.0% (10-10) vs. Boston College (2/21/15)
Total Rebounds	24 vs. North Carolina State (1/7/14)*
iotal neboands	24 vs. North Carolina (2/6/16)*
Assists	11 on four occasions
Steals	7 vs. Miami (2/19/14)
Blocked Shots	6 vs. Pittsburgh (1/9/16)*
Turnovers	9 vs. Miami (3/12/15)
Fouls	16 vs. Maryland (1/15/14)
	· · · ·
NOTRE DAME – TEAM GAME HIGH	
Points	90 vs. North Carolina (3/14/15)
Field Goals Made	35 vs. Boston College (2/21/15)
Field Goals Attempted	70 vs. Georgia Tech (1/11/14

66.0% (35-53) vs. Boston College (2/21/15)

71.4% (15-21) at Florida State (1/18/17) 15 (15-32) vs. Clemson (1/7/17)\* 32 vs. Clemson (1/7/17)\*

71.4% (15-21) at Florida State (1/18/17)

96.4% (27-28) vs. Wake Forest (2/17/15)\*

31 vs. North Carolina (2/6/16)\*

38 vs. North Carolina (2/6/16)\*

43 on five occasions 20 vs. Syracuse (1/21/17)\*

7 on four occasions 20 vs. Virginia (1/28/14)\*

20 vs. Clemson (3/7/15)\* 12 vs. Wake Forest (2/17/15)\*

24 vs. Wake Forest (3/12/14)

#### NOTRE DAME - TEAM GAME LOWS (1ST HALF)

Points	18 vs. Syracuse (2/3/14)
Field Goals Made	5 vs. Syracuse (2/24/15)*
Field Goals Attempted	19 vs. Virginia (1/28/14)*
	19 vs. Pittsburgh (3/1/14)*
Field Goal Percentage	20.8% (5-24) vs. Syracuse (2/24/15)*
3 PT Field Goals Made	0 vs. North Carolina (2/6/16)*
3 PT Field Goals Attempted	4 on three occasions
3 PT Field Goals Percentage	9.1% (1-11) vs. NC State (1/25/15)
Free Throws Made	0 vs. Boston College (2/21/15)
Free Throws Attempted	2 on seven occasions
Free Throw Percentage	0.0% (0-2) vs. Boston College (2/21/15)
Total Rebounds	8 vs. Pittsburgh (1/9/16)*
	8 vs. Pittsburgh (3/1/14)*
Assists	2 vs. North Carolina (3/11/16)
Steals	0 on six occasions
Blocked Shots	0 on 13 occasions
Turnovers	0 vs. Pittsburgh (1/9/16)*
Fouls	1 vs. Virginia (1/24/17)*

#### NOTRE DAME - TEAM GAME LOWS (2ND HALF)

Points	19 vs. Virginia (2/22/14)
Field Goals Made	6 vs. Miami (3/12/15)
Field Goals Attempted	15 vs. Virginia (2/22/14)
Field Goal Percentage	26.9 (7-26) vs. North Carolina (3/11/16)
3 PT Field Goals Made	0 on three occasions
3 PT Field Goals Attempted	2 vs. Duke (3/13/15)
3 PT Field Goals Percentage	0.0% on three occasions
Free Throws Made	1 vs. Clemson (1/7/17)*
	1 vs. Miami (2/19/14)
	1 vs. Virginia (2/22/14)
Free Throws Attempted	2 vs. Clemson (1/7/17)*
	2 vs. Miami (2/19/14)
Free Throw Percentage	20.0% (1–5) vs. Virginia (2/22/14)
Total Rebounds	9 vs. Georgia Tech (20T) (1/3/15)*
Assists	3 vs. Virginia (1/24/17)*
	3 vs. Miami (3/12/15)
Steals	0 on four occasions
Blocked Shots	0 on 17 occasions
Turnovers	1 on four occasions
Fouls	4 at Miami (1/12/17)
	4 vs. Boston College (2/4/15)*

#### NOTRE DAME - TEAM GAME LOWS (TOTAL)

Points	49 vs. Virginia (2/22/14)*
Field Goals Made	15 vs. North Carolina (3/11/16)
Field Goals Attempted	42 vs. Pittsburgh (3/1/14)*
Field Goal Percentage	30.0% (15-50) vs. North Carolina (3/11/16)
3 PT Field Goals Made	2 on four occasions
3 PT Field Goals Attempted	8 vs. Duke (3/13/15)
3 PT Field Goals Percentage	12.5% (2-16) vs. Wake Forest (1/25/14)
Free Throws Made	2 vs. Virginia (2/22/14)
Free Throws Attempted	6 vs. Miami (2/19/14)
Free Throw Percentage	28.6% (2–7) vs. Virginia (2/22/14)
Total Rebounds	22 vs. Virginia (1/24/17)*
	22 vs. Pittsburgh (3/1/14)*
Assists	8 four times, most recent
	8 vs. North Carolina (3/11/16)
Steals	1 vs. Virginia (2/22/14)
Blocked Shots	0 on four occasions
Turnovers	2 vs. North Carolina (2/6/16)*
Fouls	7 vs. Boston College (2/4/15)*

\* - Indicates games played at Purcell Pavilion

Field Goal Percentage

3 PT Field Goals Made

3 PT Field Goals Attempted

3 PT Field Goals Percentage Free Throws Made

Free Throws Attempted

Free Throw Percentage

Total Rebounds

Assists

Steals Blocked Shots

Fouls

Turnovers

## **OPPONENT HIGHS & LOWS IN AN ACC GAME**

#### **OPPONENT – TEAM GAME HIGHS (1ST HALF)**

Points	50, Duke (1/16/16)	
	50, Duke (2/7/15)	
Field Goals Made	18, NC State (1/25/15)	
Field Goals Attempted	38, Florida State (12/13/14)*	
Field Goal Percentage	81.0% (17-21), Duke (2/7/15)	
3 PT Field Goals Made	8, Duke (1/4/14)*	
3 PT Field Goals Attempted	19, Pittsburgh (12/31/16)	
3 PT Field Goal Percentage (min. 5 att.)	87.5% (7-8), Duke (2/7/15)	
Free Throws Made	9 on five occasions	
Free Throws Attempted	14. Duke (1/16/16)	
Free Throw Percentage	100.0% on seven occasions	
Total Rebounds	24, Wake Forest (2/24/16)	
Assists	13, NC State (1/25/15)	
Steals	8, Virginia (1/28/14)*	
Blocked Shots	7, Miami (1/12/17)	
Turnovers	15, Florida State (1/18/17)	
Fouls	10, Virginia Tech (1/19/14)*	
	10, Syracuse (2/24/15)*	

#### OPPONENT - TEAM GAME HIGHS (2ND HALF)

Points	54, Clemson (2/8/16)
Field Goals Made	20, Clemson (2/8/16)
Field Goals Attempted	44, Clemson(2/11/14)*
Field Goal Percentage	76.2% (16-21), Virginia (2/22/14)
3 PT Field Goals Made	6, three times, most recent
	6, Virginia (1/24/17)*
3 PT Field Goals Attempted	18, Clemson (2/11/14)*
3 PT Field Goal Percentage	80.0% (4-5), Wake Forest (3/12/14)
Free Throws Made	18, Wake Forest (3/12/14)
Free Throws Attempted	25, Wake Forest (3/12/14)
Free Throw Percentage	100.0% (6-6), Boston College (1/7/16)
	100.0% (10-10), Miami (2/19/14)
Total Rebounds	28, Miami (1/12/17)
	28, Duke (2/7/15)
Assists	12, North Carolina (3/11/16)
	12, Pittsburgh (1/31/15)
Steals	8, North Carolina (2/8/14)*
Blocked Shots	7, Florida State (1/18/17)
Turnovers	10, Wake Forest (3/12/14)
Fouls	15, North Carolina (3/14/15)
OPPONENT – TEAM GAME HIGHS (TOTAL)	

#### OPPONENT – TEAM GAME HIGHS (TOTAL)

Points	90, Duke (2/7/15)
Field Goals Made	35, North Carolina (3/14/15)
Field Goals Attempted	73, Georgia Tech (20T) (1/3/15)*
Field Goal Percentage	63.6% (28-44), Virginia (2/22/14)
3 PT Field Goals Made	12, Pittsburgh (12/31/16)
	12, Duke (1/4/14)*
3 PT Field Goals Attempted	31, Pittsburgh (12/31/16)
3 PT Field Goal Percentage	70.0% (7-10), Wake Forest (3/12/14)
Free Throws Made	25,North Carolina State (1/7/14)*
Free Throws Attempted	32, North Carolina State (1/7/14)*
·	32, Wake Forest (3/12/14)
Free Throw Percentage (min 10 att)	100.0% (12–12), Boston College (1/7/16)
Total Rebounds	49, North Carolina (3/11/16)
Assists	24, Pittsburgh (1/31/15)
Steals	13, North Carolina (2/8/14)
Blocked Shots	12, Miami (1/12/17)
Turnovers	17, Virginia Tech (1/19/14)*
Fouls	24, Virginia Tech (1/20/16)*

\* - Indicates games played at Purcell Pavilion

#### **OPPONENT - TEAM GAME LOWS (1ST HALF)**

Points	24, Boston College (1/7/16)
	24, Virginia Tech (1/19/14)*
	24, Virginia (1/10/15)*
Field Goals Made	8, Boston College (1/7/16)
Field Goals Attempted	21, Miami (2/19/14)
Field Coal Percentage	21, Duke (2/7/15) 25% (9-36), Georgia Tech (1/13/16)*
Field Goal Percentage 3 PT Field Goals Made	1 on 10 occasions
3 PT Field Goals Attempted	5, Boston College (1/7/16)*
3 PT Field Goal Percentage	10.0% (1-10), Miami (3/12/15)
Free Throws Made	0 on seven occasions
Free Throws Attempted	0, three times, most recent
free mows Attempted	0, Virginia (1/14/17)*
Free Throw Percentage	0.0% on six occasions
Total Rebounds	9, Virginia (1/28/14)*
Assists	1, on three occasions
Steals	0 on five occasions
Blocked Shots	0 on 10 occasions
Turnovers	1, Georgia Tech (2/26/14)*
Fouls	2, Boston College (2/4/15)*
OPPONENT – TEAM GAME LOWS (2N	
Points	20, Boston College (1/23/16)*
Field Goals Made	6, Georgia Tech (1/14/15)
	6, Boston College (1/23/16)*
Field Goals Attempted	16, Wake Forest (3/12/14)
Field Goal Percentage	20.0% (6-30), Boston College (1/23/16)*
3 PT Field Goals Made	0, North Carolina (3/3/14)
3 PT Field Goals Attempted	2, North Carolina (3/3/14)
	2, Pittsburgh (1/31/15)
3 PT Field Goal Percentage min 5 att	16.7% (1-6), Clemson (1/7/17)*
Free Throws Made	1, Boston College (2/4/15)*
Free Throws Attempted	2, Boston College (2/4/15)*
Free Throw Percentage	30.8% (4-13), North Carolina (3/3/14)
Total Rebounds	5, Boston College (2/21/15)
Assists	3, Duke (1/4/14)*
Steals	0 on six occasions
Blocked Shots	0 on 11 occasions
Turnovers Fouls	2 on four occasions 2, Boston College (1/7/16)
rouis	2, boston conege (1/7/10)
OPPONENT - TEAM GAME LOWS (TO	TAL)
Points	49, Boston College (1/23/16)*
Field Goals Made	16, Boston College (1/23/16)*
Field Goals Attempted	41, Wake Forest (3/12/14)
Field Goal Percentage	28.6% (16–56), Boston College (1/23/16)*
3 PT Field Goals Made	3 on three occasions
3 PT Field Goals Attempted	8, Pittsburgh (1/31/15)
3 PT Field Goal Percentage	17.6% (3-17), Duke (3/13/15)
Free Throws Made	3, Boston College (2/4/15)*
Free Throws Attempted	5, Clemson (2/10/15)
Free Throw Percentage	45.5% (10–22), North Carolina (3/3/14)
5-	45.5% (5-11), Virginia Tech (1/22/15)
Total Rebounds	20, Boston College (2/21/15)
Assists	5, Miami (3/12/15)
Steals	1 on three occasions
Blocked Shots	0, Miami (3/12/15)
Turnovers	6, Duke (1/4/14)*
	6, Georgia Tech (2/26/14)*
	6, Miami (3/3/16)*
Fouls	10, Miami (2/19/14)

Π

## NOTRE DAME BROADCAST ROSTER



**REX PFLUEGER** SO | G | 6-6 | 200 DANA POINT, CA



**AUSTIN TORRES** S0 | F | 6-7 | 241 GRANGER, IN

1



**T.J. GIBBS** FR | G | 6-3 | 200 SCOTCH PLAINS, NJ



3 V.J. BEACHEM SR | F | 6-8 | 201 FORT WAYNE, IN




4 MATT RYAN S0 | F | 6-7 | 228 CORTLANDT MANOR, NY



5 MATT FARRELL JR|G|6-1|178 BRIDGEWATER, NJ




12 ELIJAH BURNS S0 | F | 6-8 | 235 TROY, NY



13 NIKOLA DJOGO FR | G | 6-7 | 203 HAMILTON, ONTARIO



21 MATT GREGORY JR | F | 6-8 | 201 AVON, IN



23 MARTINAS GEBEN JR | F | 6-10 | 255 VILNIUS, LITHUANIA



32 STEVE VASTURIA SR | G | 6-6 | 212 MEDFORD, NJ



**33 JOHN MOONEY** FR | F | 6-9 | 245 ORLANDO, FL



**34 PATRICK MAZZA** GR | F | 6-10 | 255 GLEN ELLYN, IL



**BONZIE COLSON** JR | F | 6-5 | 225 NEW BEDFORD, MA



**MIKE BREY** HEAD COACH



ROD BALANIS ASSOCIATE HEAD COACH



**RYAN AYERS** ASSISTANT COACH



RYAN HUMPHREY ASSISTANT COACH



**ERIC ATKINS** VIDEO COORDINATOR



HAROLD SWANAGAN DIRECTOR OF OPERATIONS

## 2016-17 Notre Dame Men's Basketball Notre Dame Combined Team Statistics (as of Jan 24, 2017) All games

	RECORD:			OVERALL			н	НОМЕ		A	AWAY			NEUTRAL								
	ALL GAMES				17-4			1	12-1			3-1			_							
	CONFERENCE				6-2				3-1			3-1			0	-0						
	NON-CONFERENCE			Έ		11-2			9-0			0-0		2-2								
					Total		3-Poir	nt	F-Thro	w		Rebou	inds									
<u>##</u>	Player	gp-gs	min	avg	fg-fga	fg%	3fg-fga	3fg%	ft-fta	ft%	off	def	tot	avg	pf	dq	а	to	blk	stl	pts	avg
35	Colson,Bonzie	21-21	648	30.9	118-245	.482	10-34	.294	82-97	.845	67	154	221	10.5	43	0	38	28	28	24	328	15.6
32	Vasturia,Steve	21-21	701	33.4	109-231	.472	42-96	.438	53-57	.930	13	62	75	3.6	41	1	68	35	2	26	313	14.9
03	Beachem,VJ	21-21	697	33.2	105-249	.422	48-127	.378	39-49	.796	11	72	83	4.0	22	0	24	28	21	19	297	14.1
05	Farrell,Matt	21-21	697	33.2	102-223	.457	43-101	.426	46-55	.836	7	39	46	2.2	43	0	119	54	4	27	293	14.0
02	Gibbs,TJ	21-0	303	14.4	37-80	.463	14-35	.400	21-30	.700	5	25	30	1.4	26	0	42	17	1	15	109	5.2
00	Pflueger,Rex	20-0	396	19.8	36-78	.462	17-42	.405	8-11	.727	10	35	45	2.3	31	0	34	9	8	22	97	4.9
04	Ryan,Matt	21-0	188	9.0	31-71	.437	27-62	.435	3-4	.750	6	19	25	1.2	21	0	10	11	1	4	92	4.4
23	Geben,Martina	is 21-21	335	16.0	34-52	.654	0-0	.000	18-24	.750	31	64	95	4.5	46	3	18	14	9	7	86	4.1
01	Torres,Austin	21-0	168	8.0	18-27	.667	0-0	.000	4-8	.500	13	20	33	1.6	33	0	6	5	7	8	40	1.9
33	Mooney,John	9-0	43	4.8	5-7	.714	2-4	.500	2-2	1.000	6	13	19	2.1	5	0	2	1	1	1	14	1.6
12	Burns,Elijah	8-0	41	5.1	1-4	.250	0-1	.000	7-8	.875	5	5	10	1.3	5	0	0	2	1	1	9	1.1
34	Mazza, Patrick	3-0	3	1.0	0-0	.000	0-0	.000	0-0	.000	0	0	0	0.0	0	0	0	0	0	0	0	0.0
21	Gregory,Matt	4-0	5	1.3	0-4	.000	0-4	.000	0-0	.000	0	0	0	0.0	0	0	0	0	0	0	0	0.0
	Team										35	28	63		1			5				
	Total	21	4225		596-1271	.469	203-506	.401	283-345	.820	209	536	745	35.5	317	4	361	209	83	154	1678	79.9
	Opponents	21	4225		510-1247	.409	158-470	.336	242-320	.756	235	493	728	34.7	327	-	264	268	88	110	1420	67.6

TEAM STATISTICS	ND	OPP		Date	Opponent		Score	Att.
SCORING	1678	1420	-	11/12/16	BRYANT	W	89-64	7062
Points per game	79.9	67.6		11/16/16	SEATTLE	W	92-49	6598
Scoring margin	+12.3	-		11/18/16	LOYOLA	W	83-48	8894
FIELD GOALS-ATT	596-1271	510-1247		11/21/16	vs Colorado	W	89-83	6780
Field goal pct	.469	.409		11/22/16	vs Northwestern	W	70-66	5711
3 POINT FG-ATT	203-506	158-470		11/26/16	CHICAGO STATE	W	91-60	6804
3-point FG pct	.401	.336		11/29/16	IOWA	W	92-78	7660
3-pt FG made per game	9.7	7.5		12/04/16	NORTH CAROLINA A&T	W	107-53	7801
FREE THROWS-ATT	283-345	242-320		12/06/16	FORT WAYNE	W	87-72	7204
Free throw pct	.820	.756		12/10/16	vs Villanova	L	66-74	16165
F-Throws made per game	13.5	11.5		12/17/16	vs Purdue	L	81-86	18684
REBOUNDS	745	728		12/19/16	COLGATE	W	77-62	6817
Rebounds per game	35.5	34.7		12/28/16	SAINT PETER'S	W	63-55	8550
Rebounding margin	+0.8	-	*	12/31/16	at Pitt	Wot	78-77	10131
ASSISTS	361	264	*	1/4/17	LOUISVILLE	W	77-70	8420
Assists per game	17.2	12.6	*	1/7/17	CLEMSON	W	75-70	9149
TURNOVERS	209	268	*	1/12/17	at Miami	W	67-62	7972
Turnovers per game	10.0	12.8	*	1/14/17	at Virginia Tech	W	76-71	9567
Turnover margin	+2.8	-	*	01/18/17	at Florida State	L	80-83	10535
Assist/turnover ratio	1.7	1.0	*	1/21/17	SYRACUSE	W	84-66	9149
STEALS	154	110	*	1/24/17	VIRGINIA	L	54-71	9149
Steals per game	7.3	5.2						
BLOCKS	83	88	*	- Conference	game			
Blocks per game	4.0	4.2			5			
ATTENDANČE	103257	85545						
Home games-Avg/Game	13-7943	4-9551						
Neutral site-Avg/Game	-	4-11835						

Score by Periods	1st	2nd	ОТ	Totals
Notre Dame	842	826	10	1678
Opponents	658	753	9	1420

## 2016-17 Notre Dame Men's Basketball Notre Dame Combined Team Statistics (as of Jan 24, 2017) Conference games

		RECORD				0\	<b>ERA</b>	LL	н	OME		A	WAY			NEU	TR/	AL.					
		ALL GAM					6-2			3-1			3-1				-0						
		CONFER			_		6-2			3-1			3-1				-0						
		NON-CO	NFEF	RENC	E		0-0			0-0		(	0-0			0	-0						
						Total		3-Poi	nt	F-Thro	w	I	Rebou	nds									
##	Player	g	p-gs	min	avg	fg-fga	fg%	3fg-fga	3fg%	ft-fta	ft%	off	def	tot	avg	pf	dq	а	to	blk	stl	pts	avg
32	Steve Vasturia	8	8-8	289	36.1	45-100	.450	17-40	.425	19-20	.950	3	29	32	4.0	16	0	27	17	2	10	126	15.8
05	Matt Farrell	8	8-8	293	36.6	42-93	.452	20-40	.500	18-26	.692	4	14	18	2.3	18	0	44	26	1	11	122	15.3
35	Bonzie Colson	8	8-8	259	32.4	41-90	.456	2-8	.250	33-43	.767	27	61	88	11.0	18	0	12	10	10	7	117	14.6
03	VJ Beachem	8	8-8	273	34.1	36-89	.404	17-44	.386	5-8	.625	5	21	26	3.3	9	0	7	9	9	6	94	11.8
02	TJ Gibbs	8	8-0	118	14.8	15-31	.484	4-10	.400	6-10	.600	1	9	10	1.3	12	0	8	8	0	6	40	5.0
00	Rex Pflueger	8	8-0		21.0	12-30	.400	8-21	.381	3-4	.750	3	14	17	2.1	17	0	13	7	1	11	35	4.4
23	Martinas Gebe		8-8		16.4	10-15	.667	0-0	.000	9-10	.900	8	20	28	3.5	13	1	6	6	0	1	29	3.6
01	Austin Torres		B-0	55	6.9	9-11	.818	0-0	.000	2-2	1.000	6	8	14	1.8	13	0	0	2	4	3	20	2.5
04	Matt Ryan		8-0	35	4.4	3-13	.231	2-11	.182	0-0	.000	1	3	4	0.5	3	0	1	0	0	0	8	1.0
12	Elijah Burns		1-0	2	2.0	0-0	.000	0-0	.000	0-0	.000	0	0	0	0.0	0	0	0	0	0	0	0	0.0
33	John Mooney		1-0	2		0-0	.000	0-0	.000	0-0	.000	0	0	0	0.0	0	0	0	1	0	0	0	0.0
55	Team		1-0	2	2.0	0-0	.000	0-0	.000	0-0	.000	17	11	28	0.0	1	0	U	3	0	0	0	0.0
	Total		8	1625		213-472	151	70-174	402	95-123	.772	75	190	265	22.1	120	1	118	89	27	55	591	73.9
						210-482		59-167			.705	97				120		101		27 47		591 570	73.9 71.2
	Opponents		8	1625		210-482	.430	59-107	.353	91-129	.705	97	195	292	30.5	124	-	101	90	47	51	570	/ I.Z
	AM STATISTIC	6			ND	OF				Date	Op	pone	nt						;	Scor	re		Att.
	ORING				591	5			*	12/31/16	at	Pitt						Wot		78-7	7	10	
-	oints per game				3.9	71	.2		*	1/4/17		UISV						W		77-7			120
	coring margin ELD GOALS-AT	-		+ 213-4	·2.6	210-48	-		*	1/7/17		EMS						W		75-7			149
	ield goal pct				451	210-40 .4;				1/12/17		Miami		h				W		67-6 76 7			972 567
	POINT FG-ATT			70-'		59-10				1/14/17 01/18/17		Virgin Florid						W L		76-7 80-8			535
	point FG pct				402	.3				1/21/17		'RACI		6				W		84-6			149
	pt FG made per	game			8.8		.4			1/24/17		RGINI						L		54-7			149
	EE THROWS-A	TT		95-1		91-12																	
	ree throw pct				772	.70			* -	Conference	ce game	Э											
	Throws made p	er game			1.9	11																	
	BOUNDS	20			265 3.1	29 36																	
	ebounds per gar ebounding marg				-3.4	50	-																
	SISTS				118	1(																	
	ssists per game				4.8	12																	
TU	RNOVERS				89		96																
	urnovers per gar	ne			1.1	12	.0																
	urnover margin				0.9		-																
	ssist/turnover ra	10			1.3		.1 51																
	EALS teals per game				55 6.9		.4																
	OCKS				27		. <del>.</del> 17																
	locks per game				3.4		.9																
	TENDANČE				867	3820																	
	ome games-Avg			4-89	967	4-95	51																
Ν	eutral site-Avg/G	ame			-	0	-0																
Sco	ore by Periods	1st	2nd		<u>Г_</u> То	tals																	
Not	re Dame	276				591																	
Ор	ponents	270	291	ę	9	570																	

## 2016-17 Notre Dame Men's Basketball Notre Dame Combined Team Statistics (as of Jan 24, 2017)

LAST FIVE GAMES

RECORD:			OVERALL			HOME			AWAY			I										
		ALL GAMES				3-2			1-1			2-1			0	-0		_				
		CONFERENC	CE			3-2			1-1		2-1		0-0									
		NON-CONFI	ERENC	Έ	0-0			0-0		0-0		0-0										
										Rebounds												
					Total		3-Poi		F-Thro													
##	Player	gp-gs	min	avg	fg-fga	fg%	3fg-fga	3fg%	ft-fta	ft%	off	def	tot	avg	pf	dq	a		blk	stl	pts	avg
32	Steve Vasturia	5-5	177	35.4	26-58	.448	10-22	.455	11-12	.917	2	19	21	4.2	9	0	19	11	1	5	73	14.6
05	Matt Farrell	5-5	180	36.0	25-54	.463	10-22	.455	9-14	.643	3	6	9	1.8	11	0	32	15	1	7	69	13.8
35	Bonzie Colson	5-5	150	30.0	21-46	.457	1-4	.250	22-30	.733	11	37	48	9.6	13	0	6	7	5	5	65	13.0
03	VJ Beachem	5-5	169	33.8	24-62	.387	11-29	.379	5-6	.833	4	16	20	4.0	6	0	3	7	7	2	64	12.8
02	TJ Gibbs	5-0	80	16.0	11-19	.579	3-5	.600	5-8	.625	0	6	6	1.2	8	0	4	7	0	6	30	6.0
00	Rex Pflueger	5-0	97	19.4	8-22	.364	5-14	.357	3-4	.750	1	8	9	1.8	11	0	8	3	0	10	24	4.8
23	Martinas Gebe	n 5-5	75	15.0	5-7	.714	0-0	.000	7-8	.875	4	9	13	2.6	6	0	4	4	0	1	17	3.4
01	Austin Torres	5-0	45	9.0	7-9	.778	0-0	.000	0-0	.000	5	8	13	2.6	9	0	0	1	1	2	14	2.8
04	Matt Ryan	5-0	23	4.6	2-9	.222	1-7	.143	0-0	.000	0	1	1	0.2	2	0	0	0	0	0	5	1.0
12	Elijah Burns	1-0	2	2.0	0-0	.000	0-0	.000	0-0	.000	0	0	0	0.0	0	0	0	0	0	0	0	0.0
33	John Mooney	1-0	2	2.0	0-0	.000	0-0	.000	0-0	.000	0	0	0	0.0	0	0	0	1	0	0	0	0.0
	Team										11	8	19		1			2				
	Total	5	1000		129-286	.451	41-103	.398	62-82	.756	41	118	159	31.8	76	0	76	58	15	38	361	72.2
	Opponents	5	1000		130-289	.450	33-91	.363	60-89	.674	56	123	179	35.8	81	-	55	64	32	32	353	70.6
	AM STATISTIC	S		ND	OF				Date	Op	pone	ent							Scor	e		Att.
	ORING			361	35			*	1/12/17	at	Miam	i					W		67-6			972
	oints per game			2.2	70	.6		*	1/14/17			ia Teo					W		76-7	-		567
	coring margin	-		-1.6	100.01	-		*	01/18/17			a Stat	e				L		80-8			535
	ELD GOALS-AT	I	129-		130-28			*	1/21/17	-	'RAC						W		84-6			149
	ield goal pct		11	451	.45			*	1/24/17	VI	RGIN	IA					L		54-7	1	9	149

FIELD GOALS-ATT			129-286	130-289
Field goal pct			.451	.450
3 POINT FG-ATT			41-103	33-91
3-point FG pct			.398	.363
3-pt FG made per gam	е		8.2	6.6
FREE THROWS-ATT			62-82	60-89
Free throw pct			.756	.674
F-Throws made per ga	me		12.4	12.0
REBOUNDS			159	179
Rebounds per game			31.8	35.8
Rebounding margin			-4.0	-
ASSISTS			76	55
Assists per game			15.2	11.0
TURNOVERS			58	64
Turnovers per game			11.6	12.8
Turnover margin			+1.2	-
Assist/turnover ratio			1.3	0.9
STEALS			38	32
Steals per game			7.6	6.4
BLOCKS			15	32
Blocks per game			3.0	6.4
ATTENDANCE			18298	28074
Home games-Avg/Gam			2-9149	3-9358
Neutral site-Avg/Game			-	0-0
Score by Periods	1st			
Notre Dame	167		361	
Opponents	157	196	353	

\* - Conference game

2016-17 Notre Dame Men's Basketball Notre Dame Team Game-by-Game Comparison (as of Jan 24, 2017) All games

11/17 17/12 14/16 Fouls 16/24 15/15 23/20 17/23 12/14 9/20 17/10 21/13 12/12 14/13 17/21 11/12 16/18 21/18 18/16 13/9 10/17 13/7 Steal 13/5 12/6 5/8 6/5 5/8 9/10 6/7 12/2 7/1 6/2 6/5 4/8 8/6 6/5 7/5 9/9 9/3 6/8 9/2 8/4 Block 3/2 8/7 2/3 2/3 5/0 5/1 5/1 3/4 14 3/5 7/3 6/2 3/3 7/7 2/5 1/12 4/4 2/11 6/2 2/4 T/Over 11/15 14/18 12/11 10/12 6/13 13/13 18/16 11/11 10/11 9/18 8/10 6/15 8/13 6/15 9/10 10/9 14/6 14/9 3/13 8/21 6/6 Assist 15/15 23/10 23/10 11/15 3/15 26/10 20/11 16/10 18/19 15/10 **|8/18** 8/14 14/12 8/15 11/22 23/9 6/14 9/13 29/7 15/7 20/8 + 75 (10) +13 + +13 (1) (3) (1) (16) က္ ÷ Rebounds (C) 4 ۴ 64 (<u>0</u>) (5) (4) 41/38 37/38 25/33 30/40 31/28 37/28 39/45 38/35 39/28 40/33 27/37 43/30 45/32 44/31 29/33 38/47 31/32 29/34 22/38 46/31 34/37 1000/.909 .700/.889 813/.727 625/.750 931/.947 750/.875 667/.438 909/.750 1000/.800 870/1000 .875/.826 700/.786 880/.722 667/.875 733/.696 857/.571 650/.556 938/.700 647/.857 692/.727 897/.647 FT Pct Free Throws 30-33/12-16 27-29/18-19 22-25/13-18 3-20/10-18 1-15/16-23 11-17/12-14 26-29/11-17 14-14/8-10 7-10/16-18 7-10/11-14 5-16/14-20 12-14/8-14 13-16/8-11 18-24/7-8 6-9/7-16 20-23/8-8 6-6/20-22 7-8/19-23 9-13/8-11 4-6/7-8 5-8/9-12 353/.318 .452/.316 417/.259 167/.474 188/.238 400/.389 435/.343 273/.250 316/.292 250/.333 389/.278 714/.412 423/.316 444/.579 459/.346 543/.219 314/.348 400/.389 333/.387 441/.300 469/.389 **3FG Pct** 10-23/12-35 **3-Pointers** 15-34/9-30 8-18/11-19 17-37/9-26 19-35/7-32 11-35/8-23 14-31/6-19 15-32/7-18 11-26/6-19 10-25/7-18 6-22/4-16 8-20/7-18 9-27/12-31 5-20/6-18 5-21/7-17 6-17/7-22 6-19/7-24 5-12/7-27 7-18/5-18 3-18/9-19 3-16/5-21 561/.302 466/.500 500/.400 486/.296 415/.444 515/.386 473/.380 449/.375 466/.500 417/.463 424/.420 418/.459 493/.455 490/.357 439/.391 467/.491 373/.381 519/.491 492/.418 492/.291 492/.407 FG Pct 30-61/24-59 32-65/16-55 34-70/16-54 28-66/29-69 22-53/24-54 34-66/22-57 37-66/19-63 33-67/30-66 28-56/20-50 24-49/20-56 31-69/27-72 25-57/25-64 28-60/28-57 25-67/24-63 28-54/28-57 27-58/30-60 29-59/23-55 20-48/25-54 26-55/27-71 28-67/28-61 27-58/25-50 Total FG +25 +15 +15 17) +35 +14 +54 +18 +3<u>1</u> ۲+ Mar +43 မှ 4 (2) ထု Ŧ Ϋ́ Υ 4 Υ 4 3 107-53 Score 70-66 91-60 92-78 87-72 66-74 81-86 77-62 63-55 78-77 02-77 75-70 67-62 80-83 92-49 83-48 89-83 89-64 76-71 84-66 54-71 46/49 51/39 25/38 29/48 46/33 36/24 45/24 39/48 30/32 41/29 62/24 41/42 30/32 34/32 35/33 42/30 39/34 37/40 47/44 43/34 28/44 2nd 45/29 41/36 52/38 36/20 33/40 33/39 50/35 41/39 41/23 33/23 34/36 42/37 28/28 56/25 38/24 40/34 50/31 39/31 41/32 26/27 43/31 1st NORTH CAROLINA A&T CHICAGO STATE SAINT PETER'S FORT WAYNE Northwestern Virginia Tech LOUISVILLE Florida State SYRACUSE COLGATE CLEMSON Opponent SEATTLE /IRGINIA OYOLA Villanova BRYANT Colorado Purdue IOWA Miami ΡĦ

Note: Game totals are displayed in the format TEAM/OPPONENT for each category