

Notre Dame Women's Basketball Roster




Muffet McGraw Head Coach 21st Season Saint Joseph's '77



Jonathan Tsipis Assistant Coach 5th Season North Carolina '96



Angie (Potthoff) Barber Assistant Coach 3rd Season Penn State '97



Assistant Coach 1st Season Notre Dame '00



Stephanie Menio Coordinator of Basketball Operations 3rd Season Pittsburgh '04



#1 Tulyah Gaines 5-7, Senior No. Las Vegas, Nev. (Cheyenne)

Notes:



#2 Charel Allen Guard 5-11, Senior Monessen, Pa. (Monessen)

Notes:



#11 Amanda Tsipis

Guard 5-9, Senior Perry, Ohio (Perry)

Notes:

#14 Devereaux Peters

Forward 6-2, Freshman Chicago, III. (Fenwick)

Notes:

#20 Ashley Barlow

Guard 5-9, Sophomore Indianapolis, Ind. (Pike)

Notes:



#22 Brittany Mallory

5-10, Freshman Baltimore, Md. (McDonogh School)

Notes:

#23 Melissa Lechlitner

5-7, Sophomore Mishawaka, Ind. (South Bend St. Joseph's)

Notes:



#24 Lindsay Schrader

6-0. Junior Bartlett, III. (Bartlett)

Notes:



#32 Becca Bruszewski

Forward 6-1, Freshman Valparaiso, Ind. (Wheeler)

Notes:



#33 Melissa D'Amico

Center Manorville, N.Y. (William Floyd)

Notes:



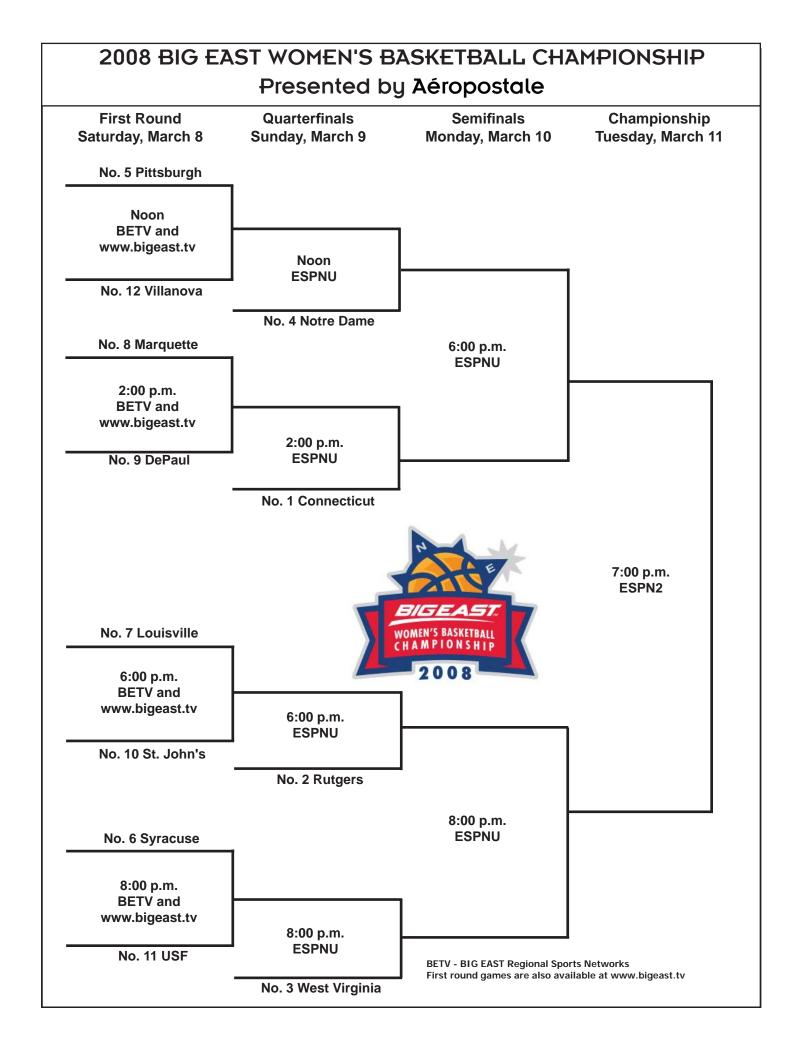
#52 Erica Williamson

Center 6-4, Sophomore Charlotte, N.C. (So. Mecklenburg)

Notes:

Pronunciation Guide

Charel Allenshuh-RELL Becca Bruszewskibroo-SHEF-skee Melissa D'Amicoduh-ME-koh Tulyah Gaines.....tuh-LIE-uh Niele Ivey.....knee-ELL Melissa LechlitnerLECK-light-ner Stephanie MenioMANY-oh Devereaux Peters......DEV-er-oh Amanda/Jonathan Tsipis.....SIP-iss McDonogh Schoolmuck-DONE-uh MishawakaMISH-uh-WALK-uh Monessen.....moe-NES-n





2007-08

Schedule

N5

N9

N13

N16

N20

N24

N27

F27

M1

М3

М9

M11

M30

M31

Α1

A6

Α8

Women's Basketball 2007-08

2001 NOM Champions • 1997 NOM Final Four 6 NOM Sweet 16 Berths • 14 NOM Tourney Appearances

2008 BIG EAST Championship — Quarterfinal

◆TV·

#9/15 Notre Dame Fighting Irish (23-7 / 11-5 BIG EAST) vs.

Pittsburgh Panthers (20-9 / 10-6 BIG EAST) or Villanova Wildcats (15-14 / 5-11 BIG EAST)

March 9, 2008 **♦DATE**: **♦TIME**: Noon ET Hartford, Conn. ◆AT: XL Center (16,294) ND leads PITT, 17-1 **♦SERIES**

ND leads VU, 15-8

◆BE CHAMP: ND leads PITT, 1-0 ND leads VU. 2-1

ESPN Radio 1490 AM ♦RADIO: Sean Stires, p-b-p

ESPNU (live) John Rooke, p-b-p Leslie Hill, color Bob Picozzi, sideline

♦LIVE STATS: www.bigeast.org **◆TICKETS**: (860) 525-4500



Storylines

- Notre Dame has reached the BIG EAST Championship title game four times in its first 12 years at the tournament, but hasn't made the final since 2001.
- The Irish will enjoy a first-round bye at the BIG EAST Championship for the first time since 2005 (when they made their most recent trip to the semifinals).

he second season will get underway for No. 9/15 Notre Dame on Sunday when it takes the floor in the quarterfinals of the BIG EAST Championship at the XL Center in Hartford, Conn. The fourth-seeded Irish will face either No. 5 seed Pittsburgh or 12th-seeded Villanova at noon (ET) in a game that will be televised live nationally on ESPNU.

Notre Dame stubbed its collective toe entering this year's tournament, ending the regular season with a 61-51 loss at St. John's on Monday night. The Irish never got on track offensively, shooting .254 in the contest, including a seven-minute first-half dry spell.

Sophomore guard Ashley Barlow sparkled in defeat for Notre Dame, posting her second double-double of the season with a game-high 18 points and career-best 11 rebounds.

Rankings

No Name

- Notre Dame is ranked ninth in the latest Associated Press poll and 15th in the current ESPN/USA Today poll.
- Pittsburgh is receiving votes in both polls this week.

Notre Dame's Probable Starting Lineup (c = captain)

6-4 So.

5-9 So.

6-2 Fr.

6-5

So. 5-7

G 5-7 Sr.

G 5-11 Sr.

G

G 6-0 Jr.

G 5-9 Sr.

G 5-10 Fr.

G

F 6-1 Fr.

Villanova is not ranked.

Erica Williamson

Charel Allen (C)

Ashley Barlow

Tulyah Gaines (C)

Lindsay Schrader

Amanda Tsipis (C)

Devereaux Peters

Melissa Lechlitner

Becca Bruszewski

Melissa D'Amico

Brittany Mallory

Off the Bench For the Irish

Web Sites

- ◆ Notre Dame: http://www.UND.com
- ◆ Pittsburgh: http://www.pittsburghpanthers.com ♦ Villanova: http://www.villanova.com
- ◆ BIG EAST: http://www.bigeast.org

Setting The Standard

Under the guidance of 21st-year head coach Muffet McGraw, Notre Dame has evolved into one of the country's leading women's basketball powers. The Irish have appeared in 14 NCAA Tournaments (including a current streak of 12 in a row) and advanced to the NCAA Sweet 16 six times in the past 11 years. Notre Dame also has reached the NCAA Women's Final Four twice, winning college basketball's ultimate prize with the 2001 national championship.

In its history, Notre Dame has developed nine All-Americans, nine WNBA players (including six draft picks in the past seven years) and four USA Basketball veterans (nine medals won). Now in their 31st season in 2007-08, the Irish own an all-time record of 636-285 (.691).

Notre Dame Head Coach Muffet McGraw

Saint Joseph's (Pa.) '77

- ♦ 21st season at Notre Dame
 - 472-186 (.717) at Notre Dame.
 - 560-227 (.712) in 26 years as head coach.

NOTES

3.7 apg

2.5 apg

2.0 spg

2.0 bpg

1.3 spa

2.8 apg

Pos Ht Yr PPG RPG Other Notes

5.3

2.0

2.5

2.2

6.8

6.9

14.4

11.7

10.6

0.9

9.0

6.7

5.9

4.5

3.3

- ◆ 2001 consensus National Coach of the Year
- ◆ Four-time Naismith Coach of the Year finalist
- ◆ Four-time conference Coach of the Year
 - BIG EAST Conference (2001)
 - Midwestern Collegiate Conference (1991)
 - North Star Conference (1988)

4.6 1.2 bpg • 3.0 bpg in past 3 games (4 at STJ)

2.1 apg • 11.5 ppg, 3.5 rpg in 2006 BE Tourn.

0.2 apg • Made 1st career start vs. Seton Hall

0.4 spg • Season-high 2 blocks at St. John's

0.7 bpg • 10 pts, career-high 4 blks vs. USF

• East Coast Conference (@ Lehigh) (1983)

Has started 72 consecutive games

• 16 points shy of 1,500 for her career

• 2nd dbl-dbl of year at STJ (18p, 11r)

• Out for season (torn ACL - left knee)

• 14 pts (season-high 4-5 3FG) vs. USF

• 9.7 ppg, 3.7 apg, 1.83 A/TO past 3 gms

D2	(22/23) Michigan	W, 77-46
D5	(16/20) @ Bowling Green	W, 86-84 ^{ot}
D8	(16/20) @ Purdue ^{BTN}	W, 61-48
D12	(17/17) Valparaiso	W, 94-56
D21	(17/17) @ IUPUI	W, 67-44
D29	(16/16) Saint Francis (Pa.)	W, 82-39
J2	(14/14) @ Richmond	W, 84-59
J5	(14/14) Tennessee (3/3) ^{CBS}	L, 63-87
J8	(14/14) • @ Louisville ^{CSTV}	W, 82-74
J13	(14/14) • @ West Virginia (16/16)ESPNU	L, 50-56
J16	(17/15) • Villanova	W, 69-58
J19	(17/15) • @ Georgetown ^{BETV}	W, 104-86
J22	(16/16) • DePaul (rv/25)CSTV	L, 80-81
J27	(16/16) • Connecticut (1/1) ESPN2	L, 64-81
J30	(20/20) • Providence	W, 85-54
F2	(20/20) • @ Cincinnati	W, 73-41
F10	(16/17) • Pittsburgh (15/15) ^{ESPN2}	W, 81-66
F13	(16/16) • Marquette ^{CSTV}	W, 99-76
F16	(16/16) • @ Syracuse (21/23)	W, 79-67
F19	(14/14) • @ Rutgers (5/4)CSTV	L, 51-57
F24	(14/14) • @ DePaul ^{ESPNU}	W, 66-64

(14/14) • South Florida

BIG EAST Quarterfinal^{2-ESPNU}

(14/14) • Seton Hall

(9/14) • @ St. John's

M10 BIG EAST Semifinal^{2-ESPNU}

BIG EAST Final^{2-ESPN2}

M22 NCAA 1st Round^{3-ESPN/ESPN2}

M23 NCAA 1st Round^{3-ESPN/ESPN2}

M24 NCAA 2nd Round^{3-ESPN/ESPN2}

M25 NCAA 2nd Round^{3-ESPN/ESPN2}

M29 NCAA Regional Semifinal^{4-ESPN}

NCAA Regional Semifinal^{4-ESPN}

NCAA Regional Final^{4-ESPN}

NCAA Regional Final^{4-ESPN}

NCAA Women's Final Four^{5-ESPN}

NCAA Championship Game^{5-ESPN}

23-7 / 11-5 BIG EAST

Hillsdale (exhibition)

(24/rv) Miami (Ohio)1

Southern Indiana (exhib.)

(23/25) Western Kentucky¹

(23/25) @ Maryland (3/3)1

(23/24) Boston College

(22/23) Canisius

(23/24) @ Central Michigan

W. 90-38

W, 96-64

W. 98-50

W, 78-59

L, 59-75

W, 94-41

W, 88-58

W, 93-47

W, 92-49

W, 70-55

L, 51-61

Noon ET

6:00 ET

7:00 ET

TBA

(x) - numbers before opponent are ND rankings in AP/ESPN-USA Today polls; numbers after opponent indicates its ranks

- = BIG EAST Conference game
- 1 = Preseason WNIT (semifinalist)
- 2 = BIG EAST Championship (Hartford, Conn.)
- 3 = First/second round games at: Albuquerque, Baton Rouge, Bridgeport, College Park, Des Moines, Norfolk, Stanford and West Lafayette
- 4 = Regionals at: Greensboro, New Orleans, Oklahoma City and Spokane
- 5 = NCAA Women's Final Four (Tampa, Fla.)

CBS = Game televised on CBS

ESPN/ESPN2/ESPNU = Game to be televised on ESPN/ESPN2/ESPNU CSTV = Game televised on College Sports Television

BETV = Game televised on BIG EAST TV package

BTN = Game televised on Big Ten Network

NOTE: All home games not scheduled for commercial TV broadcast will air live on UND.com



22

A Quick Look At The Fighting Irish

Behind a high-octane offense and an aggressive defense. Notre Dame has been a fixture in the national polls this season. The Irish have been ranked every week (except for the preseason ESPN/USA Today poll) and have appeared in the top 20 for the past 14 weeks, rising as high as ninth in this week's AP poll.

Notre Dame also ranks in the top 20 in six NCAA statistical categories (as of March 3), including scoring offense (6th, 77.3 ppg.), scoring margin (8th, +16.7 ppg.) and assist/turnover ratio (9th, 1.10), with nearly half its wins by 30 points. The Irish also rank second in the BIG EAST (16th nationally) in steals (11.8 spg.) and have forced 20 turnovers on 19 occasions.

Senior guard Charel Allen, a first-team all-BIG EAST and honorable mention All-America pick last year, is setting the pace for a balanced Notre Dame attack, averaging a team-high 14.4 points per game (13th in BIG EAST).

Sophomore guard Ashley Barlow has built upon last vear's BIG EAST All-Freshman Team selection, ranking second on the team in scoring (11.7 ppg.) while ranking eighth in the BIG EAST with a team-high 59 steals (1.97 spg.).

Junior guard Lindsay Schrader continues to work her way back to peak form after missing last year with a torn ACL in her right knee. Schrader is third on the squad in scoring (10.6 ppg.) and tops in rebounding (601 rpg.), ranking 20th in the BIG EAST in the latter category, as one of the cornerstones of Notre Dame's unique Princeton-based four-guard lineup.

While Schrader is back from her ACL injury,

LAST IRISH GAME

St. John's 61, #9/14 Notre Dame 51 March 3, 2008 Carnesecca Arena (Jamaica, N.Y.)

Notre Dame (51)								
Player	min	fg-a	3fg-a	ft-a	reb	ast	pf	tp
D'Amico	10	0-2	0-0	0-0	3	0	0	Ö
Gaines	33	3-8	0-0	1-1	5	2	5	7
Allen	30	3-18	1-2	4-4	5	2	3	11
Barlow	34	7-12	0-3	4-5	11	0	3	18
Schrader	26	0-5	0-0	2-2	3	1	5	2
Tsipis	0+	0-0	0-0	0-0	0	0	0	0
Mallory	11	1-9	1-8	0-0	1	0	1	3
Lechlitner	29	3-12	0-0	0-0	3	1	3	6
Bruszewski	11	0-1	0-0	0-0	1	1	1	0
Williamson	16	1-4	0-0	2-4	3	0	2	4
Team					11			
Totals	200	18-71	2-13	13-16	46	7	23	51

St. John's (61)

Player	min	fg-a	3fg-a	ft-a	reb	ast	pf	tp
Sten	21	2-8	0-0	2-2	5	2	0	6
McCorvey	30	3-7	0-0	1-2	4	2	1	7
Lindsay	22	2-5	1-1	3-5	3	0	4	8
Wright	33	5-10	0-1	4-7	4	5	5	14
McLean	34	2-9	1-5	3-4	10	0	1	8
Moore	10	1-2	0-0	0-0	2	0	0	2
McManmon	24	3-5	2-4	2-2	2	0	0	10
Hart	7	1-3	0-0	0-0	2	0	1	2
Mitchell	19	1-5	0-0	2-6	6	0	0	4
Team					7			
Totals	200	20-54	4-11	17-28	45	9	12	61
Notre Dame	•	15 36	_	51				

FG Pct: Notre Dame 25.4, St. John's 37.0. **3-PT FG Pct:** Notre Dame 15.4, St. John's 36.4. FT Pct: Notre Dame 81.3,

25 36 - 61

St. John's 60.7. Turnovers: Notre Dame 17, St. John's 20. Blocked Shots: Notre Dame 10 (Williamson 4), St. John's 4 (Mitchell 3). Steals: Notre Dame 11 (Mallory, Lechlitner 3), St. John's 9 (Wright, McLean, Mitchell 2). <u>Technical Foul</u>: Wright (STJ). Attendance: 1,013.

freshman forward Devereaux Peters had her season end early with a torn ACL in her left knee. suffered Feb. 10 vs. Pittsburgh. Peters provided a strong spark off the bench, averaging 9.0 points, 5.6 rebounds and a BIG EAST-best 1.96 blocks per game. She also scored in double figures 14 times, including a season-high 15 points vs. Villanova and her first career double-double (10 points, 12 rebounds) against top-ranked Connecticut.

389

379

341

315

308

300

♦290

283

273

through games of March 4

Winningest Teams

(1996-97 to present)

Connecticut

Louisiana Tech

NOTRE DAME

Texas Tech

UC Santa Barbara

Old Dominion

Purdue

Tennessee

Potent Notables About The Irish

- Notre Dame is among the nation's winningest programs during the past 12 seasons (1996-97 to present), ranking seventh with 290 victories in that span.
- Notre Dame's incoming class of 2008 (next year's
 - freshmen) has an average ranking of 15th (peaking at No. 8 by Dan Olsen Collegiate Girls Basketball Report), marking the 12th consecutive season that the Irish attracted a Top 25 recruiting class. Notre Dame is one of only three schools (along with Connecticut and Tennessee) to have an active streak of that length. Next year's Irish rookie class includes the top two players in Michigan (Miss Basketball selection Kellie Watson and runner-up Erica Solomon) and the Miss Basketball favorite in Kentucky (Natalie Novosel).
- Notre Dame ranked ninth in the March 3 unofficial national attendance rankings (compiled by the Wisconsin Sports Information Office), averaging 7,016 fans to its 16 home games this season (including three of the top six crowds in school history). The Irish also have attracted 5,000-or-more fans to 110 of their last 112 home games, including five Joyce Center sellouts of 11,418 (most recently on Jan. 27, 2008 vs. Connecticut). Last season, Notre Dame ranked 10th nationally in attendance (6,364 fans per game), marking the seventh consecutive year the Irish were among the national top 20 in attendance.
- The Irish have become a regular fixture in the WNBA Draft in recent years, as six Notre Dame players have been selected in the past seven seasons. Megan Duffy was the most recent Irish player to be chosen, going to the Minnesota Lynx in the third round (31st overall pick) of the 2006 WNBA Draft. Duffy and Ruth Riley (San Antonio) both were active in the league during the 2007 season, with Riley making her sixth playoff appearance (on her third different team) in a solid seven-year pro career. All told, seven Notre Dame alums have competed in WNBA regular-season play, with three of them combining to win four league championships - Riley won a pair of crowns with the Detroit Shock (2003 Finals MVP, 2006), Coquese Washington

Notre Dame Sports Information

C112 Joyce Center, Second Floor Notre Dame, IN 46556 phone (574) 631-7516 // fax (574) 631-7941 Chris Masters, Asst. Sports Information Director (WBB) masters.5@nd.edu // cell (574) 532-4166

Media Services

The official Notre Dame athletics web site contains schedules, rosters, updated statistics and historical information from previous seasons. High-resolution color headshots and action photos of Notre Dame players, coaches and staff are available upon request.

Official Notre Dame athletics web site:

• http://www.UND.com

In-Season Interview Policy

All requests for Notre Dame player, coach or staff interviews must be made through Chris Masters and 24 hours' notice is appreciated. Please be aware that student-athletes' academic obligations always take precedence before any interview requests.

Media members also may speak to Irish team personnel before or after practice sessions. While most practices are open to the media, some may be closed at the coaching staff's discretion - contact Chris Masters for the latest practice schedule and availability.

On game days, no interviews will be granted with any Notre Dame player or coach prior to competition.

Credentials / Parking

Season credentials will be issued to all media covering the Irish on a regular basis. Please note - any Notre Dame men's basketball season credentials also offer access to all Irish women's basketball games.

For single-game credentials, contact Chris Masters no less than 24 hours before tipoff. Credential requests must be submitted via fax on official letterhead. Passes are left at the media will call entrance (Gate 1) of the Joyce Center.

Parking is free for all Irish women's basketball games. Credentials remain the property of the University of Notre Dame and may be revoked at any time.

Game Notes

Notre Dame's game notes package is completed and made available on-line through the official Irish athletics web site during the season, usually at least one day prior to tipoff. Notre Dame's game notes are in Adobe PDF format and will be distributed via electronic means only (e-mail or web). Fax distribution is by request only.

Please contact Chris Masters if you wish to be added to the e-mail distribution list for Notre Dame's regular women's basketball release.

Gameday Services

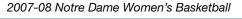
Gameday packages containing game notes, flipcards and other information will be available on press row prior to all home contests. A pre-game meal also is served in the arena level media room (exit court via Gate 8 ramp behind visitors' bench, make first right, enter first door on right) beginning 75 minutes before tipoff.

A bank of statistics monitors is located on press row for the media's convenience. Final statistics books include an official NCAA box score and play-by-play. Telephone, copier and fax services are available on a first-come, firstserved basis. The Jovce Center also offers wireless Internet capability - check with Chris Masters for access.

Post-Game Press Conferences

Following each Notre Dame home game, Irish head coach Muffet McGraw and selected players, followed by the visiting head coach and selected players, will be available to speak with the media. Post-game press conferences are held in the Joyce Center auditorium, located near Gate 1 on the first floor of the arena (exit floor via Gate 1 ramp to right of press row, go straight and turn right at WBB office).

Media members should submit player requests for post-game interviews to Chris Masters at the final media timeout of the second half.



St. John's

Around

Ħe

BEG

EAST





2007-08 Standings

	BIG I	EAST	Overall	
	W	L	W	L
(1/1) Connecticut	15	1	29	1
(4/5) Rutgers	14	2	24	5
(14/18) West Virginia	12	4	23	6
♦(9/15) NOTRE DAME	11	5	23	7
Pittsburgh	10	6	20	9
Syracuse	10	6	22	7
Louisville	10	6	21	8
Marquette	8	8	16	13
DePaul	8	8	19	10
St. John's	7	9	16	13
South Florida	5	11	15	14
Villanova	5	11	15	14
Georgetown	5	11	15	14
Seton Hall	3	13	13	15
Cincinnati	3	13	12	16
Providence	2	14	12	17

Through games of March 7

(n) Ranking in AP/ESPN-USA Today polls (March 3-4)

Player of the Week

Player or t	ile week
Nov. 19	Krystal Ellis, Marquette
Nov. 26	Laura Kurz, Villanova
Dec. 3	Shavonte Zellous, Pittsburgh
Dec. 10	Angel McCoughtry, Louisville
Dec. 17	Jill Stephens, Cincinnati
	Allie Quigley, DePaul
Dec. 31	Noteisha Womack, Seton Hall
Jan. 7	Shavonte Zellous, Pittsburgh
Jan. 14	Shavonte Zellous, Pittsburgh
Jan. 21	Olayinka Sanni, West Virginia
Jan. 28	Angel McCoughtry, Louisville
Feb. 4	LaQuita Owens, West Virginia
Feb. 11	Epiphanny Prince, Rutgers
Feb. 18	Deirdre Naughton, DePaul
Feb. 25	Allie Quigley, DePaul
March 4	Maya Moore, Connecticut

Freshman of the Week

i i cəiiiiaii vi uic	WCCK
Nov. 19	Maya Moore, Connecticut
Nov. 26	Maya Moore, Connecticut
Dec. 3	Keshia Hines, Louisville
Dec. 10	Ebonie Williams, Seton Hall
Dec. 17	Angel Robinson, Marquette
Dec. 24	Erica Morrow, Syracuse
Dec. 31	Maya Moore, Connecticut
Jan. 7	Angel Robinson, Marquette
Jan. 14	Maya Moore, Connecticut
Jan. 21	Maya Moore, Connecticut
Jan. 28	Maya Moore, Connecticut
Feb. 4	Maya Moore, Connecticut
Feb. 11	Erica Morrow, Syracuse
Feb. 18	Maya Moore, Connecticut
Feb. 25	Maya Moore, Connecticut
March 4	Maya Moore, Connecticut

2008 BIG EAST Championship

Saturday, March 8 (games broadcast live on BIG	EAST TV)
#5 Pittsburgh vs. #12 Villanova	Noon
#8 Marquette vs. #9 DePaul	2:00p
#7 Louisville vs. #10 St. John's	6:00p
#6 Syracuse vs. #11 South Florida	8:00p

Sunday, March 9 (games broadcast live on ESPNU)

#4 Notre Dame vs. #5/#12 winner	Noon
#1 Connecticut vs. #8/#9 winner	2:00p
#2 Rutgers vs. #7/#10 winner	6:00p
#3 West Virginia vs. #6/#11 winner	8:00p

Monday, March 10 (games broadcast live on ESPNU) Afternoon quarterfinal winners 6:00p

Afternoon quarterfinal winners 6:00p
Evening quarterfinal winners 8:00p

Tuesday, March 11 (game broadcast live on ESPN2)

Championship game (semifinal winners) 7:0

All times Eastern and subject to change



toiled for the 2000 Houston Comets, while **Jacqueline Batteast** was Riley's teammate on the '06 title-winning squad in Detroit.

Notre Dame has been an elite program in the classroom as well. For the second year in a row, the Irish posted a perfect 100-percent Graduation Success Rate (GSR), according to figures released by the NCAA in October 2007. Notre Dame was one of 23 Division I-A programs to achieve this distinction, and one of only two BIG EAST schools (Syracuse was the other). Furthermore, since **Muffet McGraw** became the Irish head coach in 1987, every Notre Dame women's basketball player that has completed her athletic and academic eligibility at the University has graduated (a perfect 53-for-53 success rate).

The Notre Dame-Pittsburgh Series

Notre Dame leads the series with Pittsburgh, 17-1, including a win in their only prior neutral-site matchup (73-65 in the first round of the 2003 BIG EAST Championship). The Panthers got their first series victory last year, taking down the Irish, 71-62 at the Petersen Events Center. However, the Irish returned the favor earlier this season with an 81-66 win on Feb. 10 at the Joyce Center.

The Last Time Notre Dame And Pittsburgh Met In The BIG EAST Championship

Courtney LaVere tallied a team-high 18 points to lead four players in double figures as Notre Dame defeated Pittsburgh, 73-65 on March 8, 2003 in the first round of the BIG EAST Conference Championship at the Louis Brown Athletic Center in Piscataway, N.J.

LaVere connected on 8-of-10 shots, highlighting a 51-percent shooting night for Notre Dame. Alicia Ratay scored 16 points and added nine rebounds, while Jacqueline Batteast charted her eighth double-double of the season, and second in as many games with 15 points and a game-high 10 rebounds. Katy Flecky rounded out the double-digit scoring effort with 14 points and a career-high four blocked shots.

Mandy Wittenmyer led Pittsburgh with 19 points, while Laine Selwyn carded 17 points and Brooke Stewart chipped in with 10 points for the Panthers.

The first half was a tightly-played affair, with seven ties and seven lead changes in the opening 20 minutes. Neither side led by more than five points, as Pittsburgh took advantage of 11 Notre Dame turnovers, and the Irish countered by shooting 51.9 percent from the floor in the first half. A Flecky free throw gave Notre Dame the largest lead by either side at 27-22 with 5:47 remaining in the period. A 7-0 Panther run wiped out the Irish lead before Ratay's putback at the halftime horn gave her team a 35-33 lead.

Pittsburgh took its only lead of the second half when Wittenmyer made one of two free throws with 17:23 to play, forging a 39-38 edge for the Panthers. The lead was surprising considering Pittsburgh logged just one field goal over a 16-minute span crossing between halves (4:20, 1st half to 8:19, 2nd half).

Batteast answered with a layup on the next Notre Dame possession, putting her side ahead to stay with just under 17 minutes remaining. That ignited a 13-4 run that boosted the Irish lead into double figures at 53-43 at the 11:19 mark. A **Megan Duffy** free throw gave Notre Dame its largest advantage of the night at 62-48 with 7:17 to play. Pittsburgh made one final charge, going on an 11-3 run to get within six points with five and a half minutes to go. But, the Panthers would manage only two baskets the rest of the way as the Irish defense secured the win.

The Notre Dame-Villanova Series

Notre Dame owns a 15-8 series edge on Villanova, including a 2-1 record against the Wildcats at neutral sites (all in the BIG EAST Championship). However, VU has won five of the past nine games against Notre Dame, following a serieslong six-game winning streak for the Irish. Notre Dame won this year's regular-season matchup, 69-58 at the Joyce Center on Jan. 16.

The Last Time Notre Dame And Villanova Met In The BIG EAST Championship

Trish Juhline scored 12 of her 14 points in the second half and No. 20/18 Villanova defeated Notre Dame 50-39 in the quarterfinals of the BIG EAST Championship on March 9, 2003 at the Louis Brown Athletic Center in Piscataway,

Nicole Druckenmiller added 10 points and Kate Dessart-Mager had nine for Villanova. Jacqueline Batteast had 15 points and Courtney LaVere chipped in 12 for Notre Dame, but Alicia Ratay, who was averaging 12 points, was held scoreless on 0-for-5 shooting in 31 minutes.

The first half was offensively challenged with the teams leaving the court tied at 13. Villanova took the lead for good on a layup by Juhline with 12:34 to play. The basket ignited a 12-2 run that featured two 3-pointers by Druckenmiller for a 35-26 lead.

Notre Dame managed to get within six points several times, the last at 45-39 on a layup with 1:44 to go by Batteast, who also had nine rebounds. However, Juhline hit two free throws and the Wildcats were never threatened again.

Other Notre Dame-Pittsburgh Series Tidbits

- Ten of the first 11 series games were decided by double digits. However, five of the past seven games in the series have been single-digit victory margins for Notre Dame, with an average spread of 7.2 ppg. in those contests.
- Notre Dame has scored 65 or more points in all but one of its 18 meetings with Pitt (a 71-62 loss last year), while the Panthers have reached that standard eight times against the Irish, including six of the past seven games.
- Both teams have important players returning after missing last year with knee injuries.
 Notre Dame junior guard Lindsay Schrader tore the anterior cruciate ligament (ACL) in

Weeks Ranked



her right knee during practice on Oct. 15, 2006, while Pittsburgh redshirt senior quard Mallorie Winn tore the same ligament in the same knee at a Nov. 2, 2006 practice.

- Notre Dame senior guard Charel Allen is a native of Monessen, Pa., located approximately 30 miles south of Pittsburgh, and graduated from Monessen High School in 2004. Allen remains one of leading scorers in Pennsylvania high school history, having piled up 3,110 points during her storied prep career. Allen also is averaging 13.8 points and 5.3 rebounds in four career games against her hometown school.
- Notre Dame freshman guard Brittany Mallory and Pittsburgh freshman guard Taneisha Harrison were teammates on the Fairfax (Va.) Stars AAU 16-and-under squad in 2006. Mallory's father, Bob, was an assistant coach on that team.
- Third-year Notre Dame coordinator of basketball operations Stephanie Menio graduated from Pittsburgh in 2004 with a degree in business administration. Menio spent two years as a marketing assistant with the Panthers women's basketball program, and in conjunction with the debut of the Petersen Events Center, she aided in the program's 114-percent increase in attendance from 2002-04 and the first sellout in program history (12,632 vs. Connecticut on Jan. 25, 2003).

Other Notre Dame-Villanova **Series Tidbits**

- Nearly half (11) of the 23 games in the series have been decided by eight points or less, with Notre Dame winning six of those 11 close contests.
- Prior to last year's 17-point Irish win, the series had seen six consecutive games (2002-06) decided by a total of 17 points (2.8 ppg.), with all six games in doubt inside the final minute of play. However, the 2006 game played at the Joyce Center was the first between the squads that went to overtime (won by VU, 69-65).
- Notre Dame head coach Muffet McGraw is native of Pottsville, Pa., and a 1977 graduate of Saint Joseph's University. McGraw is a member of three halls of fame in the Philadelphia area - the SJU Women's Basketball Hall of Fame (inducted 1986), the Philadelphia Big Five Hall of Fame (inducted 1990) and the SJU Athletics Hall of Fame (inducted 2002).
- Villanova junior forward Laura Kurz is the younger sister of Notre Dame men's basketball senior forward Rob Kurz. However, although younger, Laura actually was the first member of the Kurz family to play at the Joyce Center, suiting up for Duke against the Irish on Nov. 17, 2004, in the Preseason WNIT semifinals (a game won by Notre Dame. 76-65: she made a three-pointer in eight minutes). Rob didn't made his first appearance at the Joyce Center until two days later in a 66-59 win over Harvard (he did not score in five minutes). Laura attended Duke for two years, then transferred to Villanova prior to the 2006-07 season. She sat out last

Notre Dame In the Polls

Associated Press Poll					
			Weeks	s Ranked	
Week	Points	Rank	07-08	All Time	
Preseason	131	24	1	140	
Nov. 12, 2007	112	23	2	141	
Nov. 19, 2007	119	23	3	142	
Nov. 26, 2007	231	22	4	143	
Dec. 3, 2007	402	16	5	144	
Dec. 10, 2007	435	17	6	145	
Dec. 17, 2007	472	17	7	146	
Dec. 24, 2007	536	16	8	147	
Dec. 31, 2007	615	14	9	148	
Jan. 7, 2008	530	14	10	149	
Jan. 14, 2008	431	17	11	150	
Jan. 21, 2008	529	16	12	151	
Jan. 28, 2008	271	20	13	152	
Feb. 4, 2008	438	16	14	153	
Feb. 11, 2008	513	16	15	154	
Feb. 18, 2008	640	14	16	155	
Feb. 25, 2008	559	14	17	156	
March 3, 2008	753	9	18	157	
SEASON HIGHS	753	9			

			Week	s nankeu
Week	Points	Rank	07-08	All Time
Preseason	57	_	_	131
Nov. 13, 2007	41	25	1	132
Nov. 20, 2007	83	24	2	133
Nov. 27, 2007	122	23	3	134
Dec. 4, 2007	176	20	4	135
Dec. 11, 2007	237	17	5	136
Dec. 18, 2007	273	17	6	137
Dec. 25, 2007	289	16	7	138
Jan. 2, 2008	352	14	8	139
Jan. 8, 2008	335	14	9	140
Jan. 15, 2008	277	15	10	141
Jan. 22, 2008	293	16	11	142
Jan. 29, 2008	195	20	12	143
Feb. 5, 2008	244	17	13	144
Feb. 12, 2008	283	16	14	145
Feb. 19, 2008	338	14	15	146
Feb. 26, 2008	355	14	16	147
March 4, 2008	323	15	17	148
SEASON HIGHS	355	14		

vear in accordance with NCAA guidelines before returning to action this season.

Irish In The BIG EAST Championship

Notre Dame begins play in its 13th BIG EAST Championship this weekend and has compiled a 14-12 (.538) record in its 12 previous appearances. The Irish have reached at least the semifinals in seven of the past 12 years and made the title game four times (1996, '97, '99 and 2001). Ironically, three of Notre Dame's four BIG EAST finals appearances came when the tournament was held in the state of Connecticut (1996, 1997 and 2001 - all on the UConn campus in Storrs).

Prior to joining the BIG EAST in 1995-96, Notre Dame won the Midwestern Collegiate Conference (now known as the Horizon League) tournament championship five times in its seven years in that league, with the last Irish conference tourney title coming in 1994.

The Not-So-Friendly Confines

The Irish will be playing inside the Hartford Civic Center for the 10th time, having compiled a 2-7 (.222) record in the building. In fact, Notre Dame lost its first four contests at the arena prior to the 2004 BIG EAST Championship. when the Irish broke through with a 70-59 vic-

National Polls Associated Press Poll

• N	larch 3, 2007: Poll #18			
	Team	Rec	Pts	LW
1_	◆Connecticut (40)	28-1	1,235	1
2	North Carolina (2)	27-2	1,172	2
2 3	◆Tennessee	27-2	1,120	2 3
4	◆Rutgers (8)	24-4	1,103	4
5	♦ Maryland	29-2	1,073	5
6	Stanford	27-3	1,010	7
7	LSU	25-4	987	6
8	Baylor	24-4	839	8
9	NOTRE DAME	23-6	753	14
10	California	24-5	720	9
11	Oklahoma	21-6	709	10
12	Duke	21-8	601	12
13	George Washington	24-5	595	15
14	♦West Virginia	23-5	589	13
15	Utah	25-3	583	16
16	Old Dominion	25-4	572	11
17	Texas A&M	22-7	539	20
18	UTEP	25-2	367	19
19	Kansas State	20-8	363	21
20	Oklahoma State	22-6	270	17
21	Vanderbilt	22-7	247	23
22	Ohio State	22-7	224	18
23	Georgia	21-8	160	22
24	Marist	28-2	128	25
25	Virginia	22-8	117	
Oth	ners Receiving Votes: Wyoming	g 53, ♦l	_ouisville	24,

◆Pittsburgh 18, Arizona State 15, Hartford 12, ◆Syracuse 9, ◆DePaul 8, Liberty 8, Chattanooga 7, Iowa 7, Gonzaga 3, Michigan State 3, Boise State 2, Georgia Tech 2, Evansville 1, Illinois State 1, Montana 1.

ESPN/USA Today Coaches' Poll

• N	larch 4, 2008: Poll #18			
	Team	Rec	Pts	LW
1_	◆Connecticut (30)	29-1	772	1
2	North Carolina (1)	27-2	741	2
3	♦ Tennessee	27-2	702	3
4	♦ Maryland	29-2	668	5
5	♦Rutgers	24-5	653	4
5 6	LSU	25-4	619	6
7	Stanford	27-3	617	7
8	Baylor	24-4	531	8
9	California	24-5	482	9
10	Oklahoma	21-6	449	10
11	Duke	21-8	413	t-11
12	George Washington	24-5	373	t-15
13	Old Dominion	25-4	356	t-11
14	Utah	25-3	355	t-15
15	NOTRE DAME	23-7	323	14
16	Texas A&M	22-7	322	18
17	Kansas State	20-8	310	17
18	♦West Virginia	23-6	287	13
19	Oklahoma State	22-6	187	19
20	Marist	28-2	159	21
21	Georgia	21-8	156	20
22	Vanderbilt	22-7	137	24
23	Ohio State	22-7	132	22
24	UTEP	25-2	123	23
25	Virginia	22-8	38	_
	ners Receiving Votes: Wyomin	ng 25, ♦DeP	aul 19,	
	110 Liborty 10 AWastawa K			

ford 19, Liberty 19, ◆Western Kentucky 16, ◆Syracuse 13, ◆Louisville 10, ◆Pittsburgh 10, Wisconsin-Green Bay 10, Middle Tennessee 6, TCU 6, Illinois State 5, Gonzaga 3, Nebraska 3, Arizona State 2, Iowa 2, Chattanooga 1, Temple 1.

First-place votes shown in parentheses LW = last week

◆ = 2007-08 Notre Dame opponent



BIG EAST Champ. History







Notre Dame In The BIG EAST Championship

1996 – Runner-Up (Gampel Pavilion - Storrs, Conn.) #3 Notre Dame 70, #6 Syracuse 55 (quarterfinal) #3 Notre Dame 69, #7 Seton Hall 58 (semifinal) #1 Connecticut 71, #3 Notre Dame 54 (final)

1997 — Runner-Up (Gampel Pavilion - Storrs, Conn.) #3 Notre Dame 86, #6 Rutgers 58 (quarterfinal) #3 Notre Dame 83, #2 Georgetown 43 (semifinal) #1 Connecticut 86, #3 Notre Dame 77 (final)

1998 — Semifinals (LBAC - Piscataway, N.J.) #5 Notre Dame 94, #12 St. John's 57 (first round) #5 Notre Dame 56, #4 Villanova 48 (quarterfinal) #1 Connecticut 73, #5 Notre Dame 53 (semifinal)

1999 — Runner-Up (LBAC - Piscataway, N.J.) #3 Notre Dame 83, #6 Villanova 53 (quarterfinal) #3 Notre Dame 68, #2 Rutgers 61 (semifinal) #1 Connecticut 96, #3 Notre Dame 75 (final)

2000 — Semifinals (Gampel Pavilion - Storrs, Conn.) #2 Notre Dame 67, #7 Miami 52 (quarterfinal) #3 Rutgers 81, #2 Notre Dame 72 - OT (semifinal)

2001 – Runner-Up (Gampel Pavilion - Storrs, Conn.) #1 Notre Dame 89, #8 Georgetown 33 (quarterfinal) #1 Notre Dame 67, #4 Virginia Tech 49 (semifinal) #2 Connecticut 78, #1 Notre Dame 76 (final)

2002 — Quarterfinals (LBAC - Piscataway, N.J.) #7 Syracuse 84, #2 Notre Dame 79 (quarterfinal)

2003 — Quarterfinals (LBAC - Piscataway, N.J.) #6 Notre Dame 73, #11 Pittsburgh 65 (first round) #3 Villanova 50, #6 Notre Dame 39 (quarterfinal)

2004 — Quarterfinals (Hartford Civic Center - Hartford, Conn.) #7 Rutgers 51, #2 Notre Dame 45 (quarterfinal)

2005 — Semifinals (Hartford Civic Center - Hartford, Conn.) #2 Notre Dame 70, #7 West Virginia 59 (quarterfinal) #3 Connecticut 67, #2 Notre Dame 54 (semifinal)

2006 – Quarterfinals (Hartford Civic Center - Hartford, Conn.) #10 Notre Dame 73, #7 South Florida 66 (first round) #2 Connecticut 71, #10 Notre Dame 60 (quarterfinal)

2007 — First Round (Hartford Civic Center - Hartford, Conn.) #10 DePaul 76, #7 Notre Dame 71 (first round)

OVERALL RECORD: 14-12 (.538) First round: 3-1 (.750) Quarterfinals: 7-4 (.636) Semifinals: 4-3 (.571) Final: 0-4 (.000)

Irish On The BIG EAST All-Tournament Team

1996 - Beth Morgan, Katryna Gaither 1997 - Beth Morgan, Katryna Gaither

1999 - Sheila McMillen, Ruth Riley

2000 - Ruth Riley

2001 - Ruth Riley, Alicia Ratay, Kelley Siemon

2005 - Megan Duffy



tory over West Virgnia in the conference quarterfinals. Notre Dame then added a 73-66 win over USF in the opening round of the 2006 tournament.

Aside from the WVU and USF games, Notre Dame is 0-4 against Connecticut at the Hartford Civic Center (twice in the regular season, twice in the BIG EAST Championship), 0-1 vs. Rutgers (2004

ND vs. BIG EAST		
Tournament Records		
Connecticut	0-7	
DePaul	0-1	
Georgetown	2-0	
Miami (Fla.)1	1-0	
Pittsburgh	1-0	
Rutgers	2-2	
St. John's	1-0	
Seton Hall	1-0	
South Florida	1-0	
Syracuse	1-1	
Villanova	2-1	
Virginia Tech1	1-0	
West Virginia	1-0	
TOTAL	14-12	
1 = no longer in BIG EAST		

BIG EAST quarterfinals), 0-1 vs. Penn State (2004 NCAA East Regional semifinals) and 0-1 vs. DePaul (2007 BIG EAST first round).

2007 BIG EAST Championship Rewind

Notre Dame rallied from an 11-point second-half deficit to tie its BIG EAST Championship first-round game with DePaul, but the Irish couldn't quite finish off matters, as the Blue Demons prevailed, 76-71 on March 3, 2007 at the Hartford Civic Center (now the XL Center). **Breona Gray** got a good look at a game-tying three-pointer from the right corner with nine seconds to play, but her attempt rattled out and DePaul iced the game with two foul shots.

Charel Allen tallied 18 points, six rebounds and five assists to lead Notre Dame. Gray added 17 points (7-of-13 from the field), but the difference came at the foul line, where the Blue Demons were nearly flawless, making 22-of-23 free throws (95.7 percent).

The Irish and DePaul played to a virtual stalemate in the first half, with five ties and four lead changes in the period, with Notre Dame jumping out to a five-point lead on two occasions and the Blue Demons opening up a six-point edge. The Irish went on top, 36-34 at halftime on **Crystal Erwin's** layup with 33 ticks left in the period.

Notre Dame kept its momentum going with eight of the first 12 points in the second half, taking a 44-38 lead on two Allen free throws with three minutes gone. DePaul then went on a 19-2 run and held the Irish without a field goal for nearly seven minutes, with **China Threatt** scoring seven points in the run.

Allen ended the Notre Dame offensive drought with a long jumper 18 seconds later, but the Irish traded baskets for the next four minutes and faced a 66-56 deficit when Caprice Smith hit a jumper with 6:09 left. Notre Dame then ripped off 10 unanswered points in 2:25, with Ashley Barlow accounting for seven points in the surge. Allen capped the rally with the first of two free throws to tie the game at 66-66 with 3:44 remaining. Yet, she missed the second foul shots, and Jenna Rubino put DePaul back on top to stay with a baseline floater with 2:46 left as the shot clock expired. Allie Quigley then took over for the Blue Demons by scoring her team's final eight points on a jumper and six free throws (part of a 16-for-16 second-half effort by DePaul).

Notre Dame got within a point twice more, and was within one possession in the final 10

seconds, but Gray's game-tying three-point attempt was off the mark, knocking the Irish out of the conference tournament.

Road Warriors

The Irish are 10-4 on the road this year, gaining their 10th win with a 66-64 victory at DePaul on Feb. 24. It's the first time Notre Dame has posted double-digit road wins in a season since 2004-05, when it went 11-2 on opponent's home floors. The school record for road wins in a season was set in 1996-97, when the Irish went 13-4 on the road as part of their first NCAA Final Four run.

Twenty Questions

Notre Dame reached the 20-win mark for the 14th time in the past 15 seasons with a 79-67 victory at Syracuse on Feb. 16. The Irish now have registered 20-or-more wins 18 times in the 21-year **Muffet McGraw** era and 22 times in the program's 31-year history.

Chart Toppers

Notre Dame is peppered throughout the latest NCAA statistical rankings (as of March 3). The Irish among the top 20 in the nation in six categories, led by a No. 6 ranking for scoring offense (currently 77.3), No. 8 ranking for scoring margin (+16.7 ppg) and a No. 9 ranking for assist/turnover ratio (1.10). Notre Dame also is 16th in both field goal percentage (.454) and steals per game (11.8), and 19th in assists per game (16.1).

A full recap of Notre Dame's positions on the NCAA statistics charts (and its relation to the national leaders) can be found on page 11 of this notes package.

Thirty Deeds

Nearly half (10) of Notre Dame's 23 wins this season have come by at least 30 points, while the Irish have held 30-point leads late in the second half against Western Kentucky, Richmond and Marquette.

Notre Dame's 10 30-point wins this year have tied the school record originally set during the 2000-01 national championship season. However, in that campaign, only eight of those 30-point victories came in the first 30 games.

Most 30-Point Wins Single Season		
♦10	2007-08	
10	2000-01	
7	1998-99	
6	1990-91	
6	1989-90	

What's more, the Irish had a streak of four consecutive 30-point wins from Nov. 20-Dec. 2. The last time Notre Dame did that was Jan. 20-30, 1999, when the Irish had four straight 30-point victories, all during BIG EAST Conference play — at Seton Hall (87-47), home vs. St. John's (99-60), at Syracuse (94-61) and at Providence (97-59).

Put A Tiger In Your Tank

Less than two seasons after posting the program's lowest scoring output (64.5 ppg) since 1980-81 (its first as a Division I program), Notre Dame has reversed that trend in a big way.

The Irish currently rank third in the BIG EAST Conference in scoring (and sixth in the nation

as of March 3) at 77.3 ND Scoring Averages points per game, having tallied at least 80 points 15 times this season. What's more, Notre Dame also has the fifth-highest scoring average through

	Through 30 (
1	81.6 ppg	1998-99
;	78.3 ppg	1995-96
;	77.9 ppg	1990-91
;	77.9 ppg	1994-95
Ŀ	♦77.3 ppg	2007-08

30 games in program history, and highest since the 1998-99 squad averaged 81.6 points at this juncture on the way to the single-season school scoring record (81.0).

What's more. Notre Dame has scored at least 90 points seven times this season, tying the school record first set in the 1996-97 NCAA Final Four season, and later matched

Most 90-Point Games Single Season		
♦7	2007-08	
7	1998-99	
7	1996-97	
6	1995-96	
5	1994-95	

in 1998-99. In fact, during the six seasons prior to the current one (2001-02 through 2006-07), Notre Dame had a combined total of four 90point games.

Notre Dame also ranks second in the conference (and eighth in the nation) in scoring margin at +16.7 points per game. If it holds up, that margin would go down as the secondlargest in school history

ND Scoring Margin Single Season		
+21.4 ppg	2000-01	
♦+16.7 ppg	2007-08	
+15.5 ppg	1998-99	
+15.2 ppg	1999-00	
+15.1 ppg	1989-90	

for an entire season. The 2000-01 team won by an average of 21.4 points per game during its 34-2 run to the national title.

McGraw's Shock Troops

During his coaching tenure with the Notre Dame football team in the 1920s, the legendary Knute Rockne was at the forefront of the two-platoon system, using his "shock troops" - a full team of second stringers - at the start

While Irish women's basketball coach Muffet McGraw may not quite be following Rockne's philosophy to the letter, she could easily rotate in much of her second unit and not see much decline in productivity. In fact, Notre Dame's bench is averaging 28.9 points per game (compared to 48.4 ppg. by the starters) and has outscored 28 of 30 opponent benches this season (all but the second DePaul game and St. John's contest) by an average of +14.4 points per night.

Prior to her season-ending knee injury on Feb. 10 vs. Pittsburgh, freshman forward Devereaux Peters was leading the way for this year's Irish "shock troops". The Chicago native averaged 9.0 points, 5.6 rebounds and 1.96 blocks per game (tops in BIG EAST and 44th in the nation) with a .522 field goal percentage (eighth in the conference). Peters came off the bench in 21 of 23 games this year, piling up a season-high 15 points and seven steals vs. Villanova before collecting her first career doubledouble (10 points, season-high 12 rebounds) on Jan. 27 against top-ranked Connecticut.

Youth Movement

Last year's Irish rookie class (aka the "BMW" trio of guards Ashley Barlow and Melissa Lechlitner and center Erica Williamson) became the first threesome from one school ever to be named to the BIG EAST Conference All-Freshman Team in the same season. Following on the heels of that success, Notre Dame has a new freshman trio that is aiming to make an early splash at the college level — the "BBD" lineup of guard **Brittany Mallory** and forwards **Becca** Bruszewski and Devereaux Peters.

All three Irish rookies have done their part to help Notre Dame to its 23-7 record, with each one averaging at least 12 minutes and having scored in double figures at least four times. Before suffering a season-ending knee injury on Feb. 10 vs. Pittsburgh, Peters was fourth on the team in scoring (9.0 ppg) and scored in double digits 14 times, while also leading the BIG EAST (44th in the nation) in blocked shots (1.96 bpg). Mallory is averaging 6.7 points per game, leads the team with 33 three-pointers and posted a 14-point (season-high 4-5 3FG), seven-rebound effort on Feb. 27 vs. South Florida. Bruszewski is logging 4.5 points and 2.5 rebounds per game, collecting her fourth double-figure scoring performance of the season with 10 points and six rebounds on Feb. 10 vs. No. 15 Pittsburgh.

Spreading The Wealth

One of the hallmarks of Notre Dame's squad this season is its balance and depth. That's been particularly evident, as six different players from all five floor positions and all four classes have led the team in scoring at least once. Senior point guard Tulyah Gaines became the latest new scoring leader for the Irish with 13 points vs. No. 15 Pittsburgh (Feb. 10) and a season-high 22 points vs. Marquette (Feb. 13).

Double Trouble

Notre Dame's balance this season can best be seen in its point distribution. No fewer than 10 of the 11 Irish players on this year's roster have scored in double figures at least once this season, with only senior guard Amanda Tsipis yet to crack the 10-point mark.

Notre Dame also has had at least three double-figure scorers in all but five games (Purdue, No. 3 Tennessee, No. 16 West Virginia, No. 5/4 Rutgers, St. John's) this year, with a season-high seven in double digits at Georgetown (the most in one game for the Irish since Feb. 6, 1997 vs. Syracuse).

What's more, the Irish fielded five doublefigure scorers in three consecutive games from Nov. 20-27. It's believed to be the first time in school history (and certainly the first time in the Muffet McGraw era) the Irish have pulled off that feat of three straight games with five double-digit scorers, although records are incomplete prior to the 1983-84 season.

Protecting The Pill

Notre Dame has been sharp at the offensive end this season, thanks in large part to its ability to take care of the basketball. The Irish rank 22nd in the nation (as of March 3) with just 14.6 turnovers per game and have been charged with 20 or more turnovers just twice in the past 46 games (20 at Louisville on Jan. 8; 23 vs. Marquette on Feb. 13).

The Irish took ball protection to a new level

Day of the
Sunday
Monday
Tuesday
Wednesda
Thursday
Friday
Saturday

Time of Game

Day of the Week Sunday	3-2
Monday	0-
Tuesday	4-2
■ Wednesday	7-0
Thursday	0-0
Friday	2-
Saturday	7-
,,	

Day games (before 6 p.m local time)	9-2
Night games (6 p.m. or later local time)	14-5
Location	
Home games	13-3
Road games	10-4
Neutral site games	0-0
Halftime score	
Leading at the half	20-0
Tied at the half	2-1
Trailing at the half	1-6

Individual scoring	
Two or fewer double-figure scorers	1-4
Three double-figure scorers	7-2
Four double-figure scorers	7-1
Five or more double-figure scorers	8-0
Pak and disconnection	

Hobouriaing margin	
Grab more rebounds than opponents	17-3
Grab same number of rebounds as opponents	0-0
Grab fewer rebounds than opponents	6-4
Field goal shooting	

Field goal shooting	
Higher pct. than opponent	22-0
Lower pct. than opponent	1-7
Shoot 45% or better	16-0
Shoot less than 45%	7-7
Hold opponent under 40%	15-2

18-3
1-0
4-4

Commit fewer turnovers

21-5

Commit same number of turnovers	0-1
Commit more turnovers	2-1
Miscellaneous	
Vs. Top 25 (AP or ESPN/USA Today polls)	2-6
On television	6-5
In white jerseys	13-2
In alternate white jerseys	0-1
In blue jerseys	10-4
In green jerseys	0-0

Margin of Victory	
1-5 points	2-1
6-10 points	1-3
11-15 points	5-0
16-20 points	2-2
21+ points	13-1
In overtime games	1-0

1-1
1-0
11-5
2-0
1-0
1-0
3-0
1-0
0-1
1-0
1-0

November December January February	
January	5-1
	6-0
February	5-4
	6-1
March	1-1





	သူ
Blocked Shots Average (Individual)	as
5. Ruth Riley (1999-2000)2.70	을
6. Ruth Riley (1997-98)2.20	ᇒ
7. ◆Devereaux Peters (2007-08)1.96	Season Record Book
3-Point FG Made (Individual - Freshman)	Ž
2. Beth Morgan (1993-94)46	B
3. Sheila McMillen (1995-96)	₹
4. VBIIItariy Waliory (2007-00)	
3-Point FG Att. (Individual - Freshman)	
Beth Morgan (1993-94)	
4. ◆Brittany Mallory (2007-08)110	
3-Point FG Pct. (Individual - Freshman)	
4. Beth Morgan (1993-94)	
5. Jacqueline Batteast (2001-02)	
→Brittany Mallory (2007-08)	
Free Throws Made (Individual - Sophomore)	
1. Ruth Riley (1998-99)	
2. ◆Ashley Barlow (2007-08)	
Even Throng Attornate (Individual Conhamore)	
Free Throw Attempts (Individual - Sophomore) 2. Katryna Gaither (1994-95)	
3. Krissi Davis (1988-89)	
4. ♦Ashley Barlow (2007-08)117	
Le'Tania Severe (2001-02)117	
Free Throw Pct. (Individual - Sophomore)	
3. Megan Duffy (2003-04)	
4. Sara Liebscher (1988-89)	
5. ♦Ashley Barlow (2007-08)812 (33-110)	
Blocked Shots (Individual - Freshman)	
1. Shari Matvey (1979-80)94	
2. Ruth Riley (1997-98)71	
3. Devereaux Peters (2007-08)45	
Blocked Shots (Individual - Sophomore)	
4. Katryna Gaither (1994-95)	
◆Erica Williamson (2007-08)35	
Blocks Average (Individual - Freshman)	
1. Shari Matvey (1979-80)	
2. Ruth Riley (1997-98)2.20	
3. Devereaux Peters (2007-08)1.96	
Steals (Individual - Sophomore)	
4. Mary Gavin (1985-86)72	
5. Jacqueline Batteast (2002-03)63	
◆Ashley Barlow (2007-08)59	
Scoring Average (Team)	
3. 78.0	
4. 77.9	
Free Throw Percentage (Team) 17602006-07	
2. ♦.753 (512-680)	
3743	
Steals (Team)	
1. 3971990-91	
2. 394	
3. ♦3542007-08	
Forced Turnovers (Team)	
1. 731	
3. 664	
♦658	

in their loss at No. 3 Maryland on Nov. 16. Notre Dame set a school record with only three turnovers against the Terrapins, with two of those giveaways coming on offensive fouls. The previous school record for fewest turnovers was six, set on Feb. 12, 2006 at DePaul.

With only three turnovers, it probably comes as no surprise that Maryland did not register a steal against Notre Dame. However, what is surprising is that it was the first time in the 31-year history of the Irish program that an opponent did not record a steal against Notre Dame. Several opponents had only one steal vs. the Irish, with the most recent being Boston College on March 19, 2006 in the first round of the NCAA Tournament (played at West Lafayette, Ind.).

Piping Hot Turnovers

Notre Dame is forcing 21.9 turnovers per night and currently leads the BIG EAST with a +7.30 turnover margin, more than three takeaways better than second-place Connecticut. The Irish have caused at least 20 turnovers in 19 games this season, including a season-high 33 takeaways against Boston College on Nov. 24.

All told, Notre Dame has harassed its opponents into 658 turnovers, putting the Irish within striking distance of the school record in that category. The 1996-97 Final Four club holds the program high-water mark with 731 takeaways, but that occurred in a 38-game season.

Notre Dame has made even the strongest ball-handling teams struggle this season. In fact, Villanova came into its Jan. 16 game at the Joyce Center leading the nation with only 11.2 turnovers per game. However, the Wildcats left town with 24 turnovers, their highest singlegame giveaway mark in more than six years (Dec. 1, 2001 at Temple).

The Five-Finger Discount

Notre Dame ranks second in the BIG EAST Conference and 16th nationally in steals (as of March 3), averaging 11.8 thefts per game (11.0 in conference play), including eight games this season where the Irish had at least 15 steals. What's more, Notre Dame's season-high 23 steals vs. Providence on Jan. 30 were the most for the Irish in a single game since Jan. 28, 1995 (23 vs. Wisconsin-Milwaukee at the Joyce Center), and only one off the BIG EAST record.

As a team, the Irish have piled up 354 steals, which currently is the third-highest single-season total in school history. The 1990-91 Notre Dame squad holds the record with 397 thefts.

Individually, the Irish have seven players with at least 30 steals this season. Senior guard **Charel Allen** and sophomore guard **Ashley Barlow** share the team lead with 57 steals, also tying for eighth in the BIG EAST (1.97 spg).

For the second consecutive year, Notre Dame has tied for the BIG EAST title in steals, sharing this season's crown with Marquette. Last year's trophy was split with Connecticut (9.69 spg. in league play; 10.47 overall), marking the first time the Irish won a conference steals crown since 1989-90, when they led the Horizon League with 10.93 steals per game.

Keeping It On The Plus Side

Notre Dame has registered a positive assist-

to-turnover ratio in 17 games this season and ranks third in the BIG EAST (ninth nationally as of March 3) with a 1.10 assist-to-turnover ratio. Notre Dame also has assisted on 56.1 percent of its field goals this year (484 assists on 862 baskets), ranking fifth in the conference and 19th in the land with 16.13 assists per game.

Off And Running Notre Dame

has wasted little time in jumping ahead of its opponents this season. In 10 wins, the Irish have opened up a double-digit lead less than 12 minutes into the game, while other first-half runs vs. Central Michigan (20-0), Bowl-

ND First-Ha	If Scoring Runs
Miami (Ohio)	30-4 (20:00 to 9:30)
W. Kentucky	18-5 (20:00 to 12:59)
@ Maryland	10-0 (18:47 to 15:47)
@ C. Michigan	20-0 (5:37 to 1:04)
Boston College	18-4 (20:00 to 13:57)
Canisius	14-0 (11:39 to 6:50)
Michigan	21-4 (17:32 to 11:40)
@ Bowling Green	18-3 (10:03 to 3:59)
Valparaiso	15-2 (8:37 to 4:04)
Saint Francis (Pa.)	17-2 (20:00 to 13:41)
Villanova	16-6 (13:58 to 9:55)
@ Georgetown	15-3 (17:07 to 14:19)
Providence	20-2 (13:10 to 8:20)
@ Cincinnati	21-0 (4:53 to 13:21*)
Pittsburgh	11-0 (11:15 to 5:09)
Marquette	21-1 (10:15 to 3:29)
@ Rutgers	14-2 (5:31 to 17:47*)
South Florida	27-5 (16:54 to 5:57)
Seton Hall	14-2 (10:51 to 7:18)
* - run continued into	2nd half

ing Green (18-3), Villanova (16-6), Georgetown (15-3) and Marquette (21-1) aided those wins.

Even in its defeat at third-ranked Maryland on Nov. 16, Notre Dame made a statement early with a 10-0 run in the first five minutes of action and led by as many as five points in the first half before the Terrapins rallied back for the win.

Boldly Going Where No Irish Player Has Gone Before

Senior guard **Charel Allen** has done something no other player has done in the 31-year history of Notre Dame women's basketball. With three steals against Seton Hall, Allen became the first Irish women's cager to record 1,000 points, 500 rebounds, 200 assists and 200 steals in her career. The closest any player in program history had previously come to that all-around feat was in 2001, when current Notre Dame assistant coach **Niele Ivey** had 1,430 points, 482 rebounds, 727 assists and 348 steals.

By comparison, the Irish men's basketball program has had only two players reach this milestone — **Chris Thomas** (2001-05) and **David Graves** (1998-2002). However, steals were first kept as a statistic in 1978-79, while individual assists were first kept in 1983-84.

Allen Climbing Irish Points Ladder

Senior guard Charel Allen continues to make her way up Notre Dame's all-time scoring list, moving up to

ND Career Scoring List		
4. Jacqueline Batteast (2001-05)	1,874	
Alicia Ratay (1999-03)	1,763	
6. Karen Robinson (1987-91)	1,590	
7. Trena Keys (1982-86)	1,589	
8. ♦Charel Allen (2004-p)	1,484	

eighth on that chart with 22 points on Saturday vs. Seton Hall. Allen now has 1,484 career points as she chases **Trena Keys**, who scored 1,589 points from 1982-86.



Polling Station

Notre Dame is ranked a season-high ninth in the latest Associated Press Top 25 poll, rising five spots from the previous survey. It's the highest the Irish have been ranked in the media poll since Feb. 14, 2005, when they were tabbed fifth. Notre Dame also has now appeared in the AP Top 10 in eight of the past 12 seasons (1996-97 to present).

15. Larry (ODU) All-Time D-I Coaches Summitt (Tenn) 540 Landers (UGa) 431 Conradt (Texas) 395 23. Sanderford (WKU) 182 24. Washington (KU) 176 25. ♦McGraw (ND) 157 NOTE: totals through March 3 poll

AP Poll Appearances

Active D-I Coaches

1. Summitt (Tenn) 540

14. ♦McGraw (ND) 157

431

374

188

Landers (UGa)

Stringer (RU)

13. Blair (TAMU)

Notre Dame has been ranked in the AP poll for 157 weeks during the program's history, with every one of those appearances coming in the Muffet McGraw era. McGraw currently ranks 14th among all active NCAA Division I head coaches for weeks in the AP poll, and also stands 25th all-time in that category.

The Irish also are in the ESPN/USA Today coaches poll for the 17th consecutive time this week, dropping one spot to 15th after their loss at St. John's on Monday.

More Polling Data

Notre Dame head coach Muffet McGraw is one of 23 people in NCAA Division I women's basketball history who have both played for and coached a team that has appeared in the Associated Press Top 25 poll. Besides her 157 AP poll appearances while coaching at Notre Dame, McGraw was the starting point guard at Saint Joseph's (Pa.) as a senior in 1977, helping the Hawks rise to No. 3 in the nation. Of the 23 people on

AP Poll Appearances As Player & Coach (active coaches only)

June Daugherty (Wash, St.) Nell Fortner (Auburn) MaChelle Joseph (Ga. Tech) Wendy Larry (ODU) Joanne McCallie (Duke) Kathy McConnell-Miller (CU) ♦Muffet McGraw (ND) Kim Mulkey (Baylor) Kathy Olivier (UCLA) Bev Smith (Oregon) Dawn Staley (Temple) Charli Turner Thorne (Ariz. St.) NOTES: only current teams listed all coaches shown have made AP poll with current teams except Daugherty (did so at Washington) ... Larry and Smith are coaching at their alma maters.

this elite list, 12 are currently NCAA Division I head coaches.

Clutch When It Counts

Notre Dame is 92-of-114 (.807) from the free throw line in the final two minutes (plus overtime) this season, including an 8-of-8 display on March 1 against Seton Hall.

Among those with a minimum of 10 attempts, senior quard Tulyah Gaines leads the way with an .842 free throw percentage (16-of-19) in crunch time.

ND Free Throws In Final 2 Minutes + OT

Peters	4-4	1.000
Schrader	2-2	1.000
Williamsor	1 2-2	1.000
Tsipis	7-8	.875
Gaines	16-19	.842
Bruszewski	12-15	.800
Lechlitner	8-10	.800
Mallory	11-14	.786
Barlow	14-18	.778
Allen	16-22	.727
TOTAL	92-114	.807

A Six-Figure Season

For the second consecutive year, and the third time in school history, Notre Dame welcomed more than 100,000 fans at home. The Irish drew a school-record 112,253 fans to their 16 games at the Joyce Center,

ווס קסו עא	igie-Season
Attenda	nce Totals
♦2007-08	112,253
2001-02	109,549
2006-07	101,818
2003-04	99,750
2000-01	95,635
2004-05	93,281
2002-03	92,721

topping the old school mark of 109,549 set in

Notre Dame also finished with an average attendance of 7,016 fans per game, its highest since the 2002-03 campaign (7,132 per game). The school record for average attendance is 7,825 in 2001-02.

Crowded House

The Jan. 27 game vs. Connecticut was the fifth women's basketball sellout (11,418) in school history and second this season (also Jan. 5 vs. Tennessee). It also is the second time in school history Notre Dame has posted multiple sellouts in one season, having also done so in 2000-01 (Connecticut and Georgetown).

In addition, the Jan. 27 audience marked the first time the Irish have attracted three crowds of 10,000 fans in the same season, as 10,825 fans took in the Dec. 2 win over Michigan.

Start Me Up

Notre Dame's 13-2 start matched the secondbest 15-game mark in the program's 31-year history. In 2000-01, the Irish opened with 23 consecutive victories, en route to their first-ever No. 1 ranking and eventually, the program's first national championship.

The last time Notre Dame got off to a 13-2 start was the 2004-05 season, when the Irish won their first seven games (including the Preseason WNIT title) before a Dec. 2 overtime loss to 15th-ranked Michigan State. Notre Dame

(which rose as high as third in the national polls that season) then reeled off six more wins before suffering consecutive loss at Villa-

Best 15-Ga	ame Records
	2000-01
♦13-2	five times
(most recei	five times ntly: 2007-08)

nova (59-54) and home vs. No. 16 Connecticut (67-50). However, the Irish rebounded with a 10-game win streak, finishing the year at 27-6 and advancing to the second round of the NCAA Tournament.

Notre Dame posted a 13-2 record on three other occasions, also doing so in 1999-2000 (27-5, NCAA Sweet 16), 1998-99 (26-5, NCAA second round) and 1977-78 (13-4, program's first varsity season when playing at AIAW Division III level).

We're Going Streaking!

Notre Dame's 10-game win streak from Nov. 20-Jan. 2 was its longest since a similar 10-game run from Jan. 16-Feb. 15, 2005. The Irish now have amassed 10 double-digit win streaks in program history (eight in the Muffet McGraw era), led by the school-record 23-game success string to open the 2000-01 national championship season.

Notre Dame head coach Muffet McGraw announced Nov. 14 that three of the country's top high school studentathletes have chosen to continue their academic and athletic gnees careers with the Irish, each signing a National Letter of Intent to attend Notre Dame beginning in the fall of 2008. Natalie Novosel (last name pronounced KNOW-vuh-sell), a 5-11 guard from Lexington, Ky. (Lexington Catholic High School), Erica Solomon, a 6-2 power forward from Oak Park, Mich. (Detroit Country Day School) and Kellie Watson, a 6-2 small forward from Ionia, Mich. (Ionia High School) all committed

to the Irish during the early signing period. All three student-athletes are rated among the top 35 players in the country by various national recruiting services. The four major recruiting outlets all have ranked this year's Irish class among the top 25 in the nation (peaking at eighth by Dan Olsen Collegiate Girls Basketball Report) with an average ranking of 15th. As a result, Notre Dame now has fielded a Top 25 recruiting class for the 12th consecutive year, a streak only two other schools (Connecticut and Tennessee) can match.

A capsule look at the three newest additions to the Notre Dame women's basketball program follows:

NATALIE NOVOSEL, 5-11, Guard

(Lexington, Ky./Lexington Catholic HS) Statistics/Records: 17.9 ppg., 8.5 rpg., 4.4 apg., 3.8 spg., .583 FG% (13th in state), .787 FT% (20th in state) last season at Lexington Catholic High School in Lexington, Ky. ... began playing on LCHS varsity as an eighth-grader \dots has led team to state titles in 2005 and 2006 ... team posted 36-1 record in 2004-05 and was ranked as high as sixth in USA Today Super 25 poll: team went 35-1 in 2005-06 and peaked at third in USA Today Super 25 poll ... team compiled 30-4 record last season before being upset in regional title game ... posted career single-game highs of 31 points, 15 rebounds, 11 steals and nine assists during her prep tenure ... averaged 12.4 points and 6.1 rebounds per game as a sophomore ... played for Tennessee Flight Silver AAU squad (formerly coached by Matt Insell) that won a pair of titles this past summer - prestigious End of the Trail tournament in Oregon City, Ore., (Novosel hit two free throws with six seconds left to seal semifinal win), and Midwest Showdown in Mason, Ohio.

Awards/Honors: Ranked 32nd in nation by All-Star Girls Report ... ranked 43rd in nation/four-star player (13th among guards) by Hoopgurlz.com ... ranked 47th in nation by Blue Star Basketball ... ranked 71st in nation (11th among off-guards) by Dan Olson Collegiate Girls Basketball Report ... two-time Street & Smith's preseason honorable mention All-American ... two-time all-state selection ... preseason candidate for 2008 Kentucky Miss Basketball.

ERICA SOLOMON, 6-2, Power Forward

(Oak Park, Mich./Detroit Country Day)

Statistics/Records: 15.0 ppg., 12.0 rpg., 5.0 bpg. as a sophomore at Detroit Country Day School in Beverly Hills, Mich. ... limited much of last season while recovering from knee injury (torn ACL in February 2006) ... not often seen by recruiting services because Michigan had fall basketball season prior to 2007-08

Awards/Honors: Runner-up for 2008 Michigan Miss Basketball ... Ranked 18th in nation (fifth among power forwards) by Dan Olson Collegiate Girls Basketball Report ... ranked 52nd in nation by Blue Star Basketball ... ranked 68th in nation by All-Star Girls Report ... ranked 70th in nation/four-star player (seventh among posts) by Hoopgurlz.com ... two-time Street & Smith's preseason honorable mention All-America selection ... three-time all-state selection (first team in 2006) ... three-time all-county selection ... adidas Top Ten Camp Upperclass All-Star (2007) ... helped team to Class B state title as a freshman in 2004-05 ... team has been ranked nationally in USA Today Super 25 poll each of her three seasons to date ... played AAU ball with Motor City Suns, coached by Willie Riley.

KELLIE WATSON, 6-2, Small Forward

(Ionia, Mich./Ionia HS)

Statistics/Records: 19.0 ppg., 8.0 rpg., 3.0 bpg., .486 FG% during three-year prep career at Ionia High School in Ionia, Mich. ... averaged 23.9 points, 8.5 rebounds and 3.0 blocks per game last season despite playing only 14 games due to shoulder surgery (since recovered completely) ... owns school record for career points (1,160 entering senior season) and points in a single game (41) ... led state of Michigan in three-point percentage as a freshman (.452) ... once scored 52 points in Michigan 11U AAU game ... not often seen by recruiting services because Michigan had fall basketball season prior to 2007-08 ... also a standout softball player who holds single-season school records for doubles (86) and triples (27).

Awards/Honors: 2008 Michigan Miss Basketball ... ranked 35th in nation (sixth among small forwards) by Dan Olson Collegiate Girls Basketball Report ... 2006 Lansing State Journal Player of the Year ... 2006 Lansing State Journal Dream Team ... three-time all-state selection ... three-time all-city choice ... three-time all-conference honoree ... also lauded for her play on the softball diamond, as two-time all-state, three-time all-city and three-time all-conference pick.





Notre Dame Student-Athletes Rank Among Nation's Best

Academics Eighteen of 22 athletics programs at the University of Notre Dame compiled graduation rates of 100 percent, and none were below 90 percent, according to the third year of Graduation Success Rate measurements developed by the NCAA and released Oct. 3.

None of the 120 Division I-A football-playing programs in the country had a higher percentage of 100 GSR scores than did Notre Dame with its .818 figure.

NCAA figures showed that, among Notre Dame's men's sports, baseball, cross country/track, fencing, ice hockey, soccer, swimming and tennis achieved 100 percent GSR scores. Lacrosse scored 97 percent, football scored 93 percent, golf was 91 percent and basketball was 91 percent. The same seven Irish men's programs also scored 100 percent in both the 2005 and 2006 data.

All 11 Irish women's programs posted a GSR of 100 percent - basketball, cross country/track, fencing, golf, lacrosse, rowing, soccer, softball, swimming, tennis and volleyball. That's one more perfect score than a year ago for the Irish women, after soccer scored a 94 percent GSR in 2006.

Rowing, like men's lacrosse, was included for the first time last year in 2006 for Notre Dame, because the University offered grants in aid during the years covered in the survey. Beyond rowing, the other nine Irish women's programs earning 100 percent ratings in 2006 also earned 100 percent figures in 2005.

In 2005, among the 119 NCAA Division I-A football-playing institutions, Notre Dame had the highest percentage of its sports with 100 percent scores, with a .800 figure (16 of 20). The 2006 data put Notre Dame's percentage at .773 (17 of 22), to rank second behind the U.S. Naval Academy. The 2007 data put Notre Dame's percentage at .818 (18 of 22), which again ranks number one.

The GSR was created two years ago by the NCAA to more accurately reflect actual graduation rates by including transfer data in the calculation. The graduation rate methodology used by the Department of Education counts all student-athletes who transfer from or leave an institution for any reason as non-graduates from their initial school, even if they leave in good academic standing.

The 2007 national GSR for Division I-A is 77 percent, the same as a year ago (up one percent from 76 in 2005).

The 2007 GSR data is based on entering classes from 1997 to 2000. The 2006 GSR data was based on entering classes from 1996 to 1999. The 2005 first-year GSR data was based upon the entering classes from 1995 to 1998.

Academic All-Americans

Entering the 2007-08 academic year, Notre Dame ranks second in the nation with 193 Academic All-America® selections, including 10 last year alone. The Academic All-America® Program is administered by the College Sports Information Directors of America (CoSIDA), whose membership votes on the award winners, and the program is sponsored this year by ESPN The Magazine.

The Notre Dame women's basketball program has produced five Academic All-America® honorees in its 31-year history, with those five players winning a total of seven citations. In addition, two-time first-team Academic All-America® pick Ruth Riley was tapped as the 2001 Academic All-America® Women's Basketball Team Member of the Year, as well as the Academic All-America® Team Member of the Year. Riley also is one of only 10 student-athletes in Notre Dame history to earn All-American and Academic All-America® honors twice in her career.

In 2006, Megan Duffy was named a first-team Academic All-America® selection, becoming the second Irish player ever to attain that distinction. Duffy graduated in May 2006 with a 3.576 grade-point average (GPA) and a degree in psychology and computer applications from Notre Dame's College of Arts and Letters. She also garnered Dean's List honors in four of her final five semesters (spring 2004, fall 2004, spring 2005, fall 2005).

ND Women's Basketball Academic All-Americans

ND Wolliell's Dasketball Acadelliic All-Allielicalis		
Megan Duffy	2006 (First Team)	
Maggie Lally	1980, 1981 (Second Team)	
Shari Matvey	1981 (Second Team)	
Ruth Riley	2000, 2001* (First Team)	
Mary Beth Schueth	1983 (Second Team)	

also Academic All-America® Women's Basketball Team Member of the Year and Academic All-America® Team Member of the Year



Notre Dame also won six consecutive road games earlier this season (Nov. 20-Jan. 2). That was the longest run for the Irish away from the Joyce Center since a 10game run from Nov. 17, 2000 to Feb. 14,

	Streaks
23	2000-01
20	1999-00
15	1990-91
12	1989-90
11	1998-99
♦10	five times
(most rece	ntly: 2007-08)

ND Double-Digit

2001, a streak that ended with a 54-53 loss at No. 11/14 Rutgers (one of only two defeats for the Irish on their run to the NCAA title).

No Easy Road

Notre Dame has always played a difficult schedule, using it as a means of preparation for future tests in both the BIG EAST Conference and the postseason. However, this year's slate has been one of the tougher ones in recent memory.

With the addition of Maryland to the docket in the Preseason WNIT semifinals (75-59 loss on Nov. 16), the Irish faced four of the top five teams in the latest Associated Press poll at some point this season. Besides the Terrapins (No. 5), Notre Dame also played No. 1 Connecticut (lost 81-64 on Jan. 27 at the Joyce Center), No. 3 Tennessee (lost 87-63 on Jan. 5 at the Joyce Center), and No. 4 Rutgers (lost 57-51 on Feb. 19 in Piscataway, N.J.). Three of the top five teams in the poll have combined to win five of the past six national championships, with Tennessee currently holding the hardware after defeating Rutgers in last year's title game.

Game #30 Recap: St. John's

St. John's guard Kia Wright scored 14 points and feisty, undersized Red Storm stunned No. 9/14 Notre Dame, 61-51 on Monday night at Carnesecca Arena in New York.

The only other time in 18 meetings that the Red Storm have beaten Notre Dame was on Jan. 4, 2006, when they upset the 12th-ranked Irish 66-63 at their 67-year-old gym. That win touched off a run to the Red Storm's first NCAA Tournament appearance in 18 years.

Ashley Barlow had 18 points and 11 rebounds for the Irish, who had won eight of nine after a rough midseason stretch. Leading scorer Charel Allen was held to 11 points on 3-of-18 shooting, getting double- and triple-teamed every time she touched the ball.

Giving up several inches at most positions, St. John's simply outscrapped and outhustled the Irish (23-7, 11-5). Kelly McManmon had 10 points in a balanced St. John's offense on a night when every player who saw time scored and grabbed a rebound.

Allen then made both of her foul shots late. cutting the lead to 54-48, but Notre Dame missed its next six field goal attempts and St. John's was just good enough from the foul line in the closing minutes to put it away.

The Red Storm were 11-of-22 from the field in the second half and made more foul shots (17-of-28) than Notre Dame attempted (13-of-16) in maintaining a double-figure lead almost the entire final 20 minutes.

Notre Dame finished 18-of-71 from the field (25.4 percent), 2-of-13 on 3-point attempts and committed 17 turnovers against just seven assists, in a sloppy performance reminiscent of a loss at West Virginia earlier in the season.

Noting The St. John's Game

- The Irish fall to an unranked opponent while ranked in the AP Top 10 themselves for the first time since Jan. 9, 2005, when they suffered a 59-54 defeat at Villanova.
- Notre Dame has lost on its last two trips to St. John's, falling to 16-2 all-time against the
- The Irish were held to their lowest point total in the series, previously set in their 66-63 loss at Carnesecca Arena on Jan. 4, 2006.
- The loss to St. John's is just the fourth in 46 all-time games against New York schools (all four losses coming away from home), with Syracuse accounting for the other two defeats.
- The 51 points and .254 field goal percentage were the second-lowest of the season for the Irish, exceeded only by 50 points and a .245 field goal percentage at No. 16 West Virginia on Jan. 13.
- Notre Dame posted 10 blocked shots, its highest total since Feb. 5, 2005 (10 at Pittsburgh); as part of those 10 blocks, sophomore center Erica Williamson (4) and freshman forward Becca Bruszewski (2) set season highs.
- Barlow registered her third career doubledouble and second this season, following a 12-point, career-high 11-rebound night at Central Michigan on Nov. 20.

Half And Half

During the past eight seasons, Notre Dame has been nearly unbeatable when it has the lead at halftime. The Irish are 144-12 (.923) since the start of the 2000-01 campaign when they go into the dressing room with the lead, including wins in 72 of their last 78 such contests. Notre Dame has earned 20 victories in as many games after taking the lead to the locker room.

The Best Offense Is A Good Defense...

During the past 13 seasons, Notre Dame has discovered that a solid defensive effort can almost certainly guarantee a victory. In fact, since the beginning of the 1995-96 season (Notre Dame's first in the BIG EAST Conference), the Irish have a 184-12 (.939) record when they hold their opponents to less than 60 points in a game.

Notre Dame is 16-2 this year when holding opponents below 60 points, with losses at No. 16 West Virginia (56-50 on Jan. 13) and No. 5/4 Rutgers (57-51 on Feb. 19) the exceptions.

...But Sometimes You Have To Score If **You Want To Win**

Not resting solely on its defensive laurels, Notre Dame also seemingly has found the magic mark when it comes to outscoring its opponents. During the past 13 seasons (1995-96 to present), the Irish are 114-4 (.966) when they score at least 80 points in a game. The only blemishes on that record are a pair of overtime losses to Texas A&M (88-84) and Michigan State (87-83) in 1995, a 106-81 loss



to Connecticut in 1998, and a 81-80 loss to DePaul earlier this year (Jan. 22).

Notre Dame has won 14 of 15 games this season when it reaches the 80-point mark.

Oh Captain, My Captain

Senior guards Charel Allen, Tulyah Gaines and Amanda Tsipis are team captains for the 2007-08 season. Gaines is in her second year as a captain for the Irish, while Allen and Tsipis are first-time captains. All three players received the captain's honor through a vote of their teammates prior to the season.

Joyce Center Arena Renovation On Tap

On Oct. 3, 2007, Notre Dame announced that construction on the Joyce Center arena addition and renovation will begin in September 2008. The University has selected the architects for the project, and they currently are in the process of completing final design plans.

The first phase of the project, to begin this September, involves construction of a new three-story structure at the south end of the arena. That structure will include a new twostory lobby, the Notre Dame ticket operations (approximately 4,500 square feet) and a varsity shop to sell apparel and souvenirs (approximately 3,000 square feet), in addition to a new club seating and hospitality area.

Replacement of the Joyce Center arena seating, including installation of chair-back seating throughout the arena, is expected to take place after the University's Commencement Exercises in May 2009. The project is scheduled for completion in January 2010. The arena is expected to re-open by mid-October 2009, in time for the start of the men's and women's basketball seasons and the end of the women's volleyball season.

The University announced last October that this \$26.3 million project had received a \$12.5 million leadership gift from Notre Dame alumnus and Trustee Philip J. Purcell III. A month later, another major gift of \$5 million from Notre Dame graduate Vincent J. Naimoli was announced.

The arena will be named Purcell Pavilion at the Joyce Center — and the new club/hospitality area and two outdoor patios will be named for the Naimoli family.

ND To Host NCAA Tourney Games In '09, '10

Notre Dame's Joyce Center has been selected as a host site for first- and second-round games in the 2009 NCAA Tournament, it was announced Feb. 13. This selection comes on the heels of last summer's announcement that the Irish also would play host to early-round action in the 2010 NCAA Tournament.

Notre Dame has played in the NCAA Tournament on its home floor five times before, most recently defeating Southwest Missouri State (now Missouri State) and Middle Tennessee in 2004 to make the program's sixth NCAA Sweet 16 appearance. All told, the Irish are 6-1 in NCAA play at the Joyce Center, winning six in a row since an 81-76 first-round loss to Minnesota in 1994.

Irish Fans Crave A Big Mac Attack

Notre Dame introduced a new promotion this season, offering fans a coupon for a free Big Mac from South Bend-area McDonald's restaurants if the Irish scored at least 88 points in a game. The coupons were issued at the Joyce Center gates as fans left the arena following the game.

This season's burger watch ended at eight, as the Irish hit the 88-point mark in both exhibition wins, along with regular-season victories over Miami (Ohio), Boston College, Canisius, Valparaiso, Marquette and USF.

It's probably not a surprise that the Notre Dame player with the most "Big Mac baskets" this season has the same initials as that of the tasty burger - freshman guard Brittany Mallory, who sent the crowd home

ND's "Big I	Mac Baskets"
So. Indiana	Williamson FG
Hillsdale	Mallory FT
Miami (Ohio)	Barlow FG
Boston Coll.	Mallory FG
Canisius	Mallory 3FG
Valparaiso	Mallory FT
Marquette	Allen FG
So. Florida	Schrader FG

happy (and presumably with full bellies) four

Friends In Need

Longtime Irish women's basketball fan and Notre Dame Office of Information Technologies employee Patricia McAdams continues to recuperate at the St. Joseph Regional Medical Center in Mishawaka, Ind., after a Jan. 13 auto accident. While returning from Notre Dame's game at West Virginia earlier in the day, Patricia was severely injured when she stopped on a highway outside Fort Wayne to help a fellow motorist and was then struck by a car.

A loyal supporter of the Irish for many years, Patricia has assisted Notre Dame's coordinator of basketball operations Stephanie Menio with numerous marketing and promotional activities, and also coordinated regular bus trips for fans to see the Irish on the road.

Patricia's OIT colleagues have created a web page to update supporters on her progress: http://oit.nd.edu/patricia.

Notre Dame also lost a treasured friend on Jan. 22, when longtime Joyce Center clock operator Mark Tulchinsky passed away. Mark was a dedicated educator in the South Bend Community School Corporation, most recently serving as principal at Tarkington Traditional School. Our thoughts and prayers are with Mark, his wife, Nan (the official scorer for Notre Dame basketball), and the Tulchinsky family.

Next Game: NCAA Tournament

Following the conclusion of this week's BIG EAST Championship, Notre Dame will learn its postseason fate on St. Patrick's Day (March 17) when the 64-team field for the 2008 NCAA Championship is unveiled at 7 p.m. (ET) live on ESPN. The Irish have been selected for the tournament 14 times in program history, including each of the past 12 seasons.

G Charel Allen

_	a ona	OI AIIOII
ırds	Nov. 18	Preseason WNIT All-Tournament Team
S	Jan. 29	Naismith Trophy Midseason Candidate List
20	Jan. 30	Wooden Award Midseason Candidate List
		BIG EAST Weekly Honor Roll
=	Jan. 7 Feb. 18	BIG EAST Weekly Honor Roll
_		-

G Ashley Barlow

Dec. 17	BIG EAST Weekly Honor Rol
Jan. 21	BIG EAST Weekly Honor Rol

Irish In The Community

The Notre Dame women's basketball team has always been a leader when it comes to giving back to the community. In fact, during the 2006-07 academic year, Irish women's basketball players and coaches combined for more than 400 service hours in such diverse activities as reading to grade-school children, home construction and rehabilitation (through Habitat for Humanity and Christmas in April), motivational speaking at area Boys & Girls Clubs, basketball clinics and visits to pediatric cancer patients at

Even with all the focus on its strong performance on the court this season, the Notre Dame women's basketball team has taken time to give back to the northern Indiana community as well. On Dec. 20, head coach Muffet McGraw and the Irish held their first-ever "Dish For The Holidays" food drive. All of the Irish players and coaches manned various entrances to the Notre Dame campus that morning, collecting non-perishable food items and monetary donations that were presented to the Food Bank of Northern Indiana later in the day. In addition to eight full cartons of food (close to 4,000 pounds), the Irish also collected \$646 to help others in need around Michiana during the holidays.

Notre Dame also took part in the first-ever Women's Basketball Coaches Association (WBCA) "Think Pink" initiative to assist in raising breast cancer awareness on the court. For the Feb. 10 game vs. Pittsburgh at the Joyce Center (televised live on ESPN2), the Irish sported pink shoelaces and pink warmup t-shirts, the arena scorer's table crew wore pink polo shirts, and pink t-shirts were issued to the first 750 fans in attendance. McGraw also donated \$10 for every rebound the Irish collected in the game (42), with the \$420 total proceeds divided equally between the Kay Yow/WBCA Cancer Fund and the Susan G. Komen For The Cure foundation.

Notre Dame women's basketball players and coaches are available to speak and/or participate at community functions as their schedules permit. For more information, or to arrange for an appearance by an Irish women's basketball personality, contact coordinator of basketball operations Stephanie Menio by phone at (574) 631-3589 or by e-mail at menio.1@nd.edu.







Notre Dame on the 2007-08 BIG EAST Conference and NCAA statistical leaderboards

Individual Statistics							
		В	IG EAST - All Games		NCAA Division I	BIG EA	ST - Conference Games
Category			Leader	Rank	Leader	Rank	Leader
Scoring (Top 30 BIG EAST / Top	50 NCA	A)					
Charel Allen	14.4	13	23.7, Angel McCoughtry, UL	_	26.9, Amber Holt, Middle Tenn.	14.9, 15	23.3, Angel McCoughtry, UL
Ashley Barlow	11.7	30		_			
Rebounding (Top 20 BIG EAST)							
Lindsay Schrader	6.0		10.5, Noteisha Womack, SHU	_	15.1, Courtney Paris, Oklahoma	6.3, 14	9.5, Angel McCoughtry, UL
Offensive Rebounding (Top 15 E	BIG EAST)					
Erica Williamson	2.33		4.57, Marcedes Walker, PITT	_	not kept	2.69, 14	4.53, Marcedes Walker, PITT
Defensive Rebounding (Top 15	BIG EAST	Γ)					
Lindsay Schrader	4.10	_	6.29, Noteisha Womack, SHU	_	not kept	4.44, 8	6.00, Angel McCoughtry, UL
Assists (Top 15 BIG EAST / Top	30 NCAA	4)					
Tulyah Gaines	3.67		6.76, Patrika Barlow, UL		8.8, Claire Faucher, Portland St.		6.06, Patrika Barlow, UL
Assist/Turnover Ratio (Top 15 B							
Tulyah Gaines	1.53		2.07, Renee Montgomery, UCONN		3.08, Kristi Cirone, Illinois State	1.25, 15	2.39, Renee Montgomery, UCONN
Steals (Top 15 BIG EAST / Top 3	30 NCAA)						
Ashley Barlow	1.97	8	4.52, Angel McCoughtry, UL	_	4.7, Kyle DeHaven, Delaware	1.94, t-9	4.13, Angel McCoughtry, UL
Charel Allen	1.93	9				2.06, t-6	
Blocked Shots (Top 15 BIG EAS							
Devereaux Peters	1.96		1.96, Devereaux Peters, ND	44	5.0, Louella Tomlinson, Saint Mary's		1.75, two tied
Erica Williamson	1.17	11				1.31, t-5	
Field Goal Percentage (Top 15 E							
Devereaux Peters	.522	8	.609, Tina Charles, UCONN	_	.648, Crystal Kelly, WKU		.639, Chauntise Wright, UL
Lindsay Schrader	.479	_				.496, 11	
Free Throw Percentage (Top 15	BIG EAS						
Ashley Barlow	.812	5	.857, Allie Quigley, DPU	_	.919, Gabriela Marginean, Drexel	.797, 9	.877, Allie Quigley, DPU
Charel Allen	.800	8		_		.789, 12	
Tulyah Gaines	.730	_				.810, 7	
Three-Point Field Goal Percenta							
Brittany Mallory	.300	_	.470, Meg Bulger, WVU	_	.496, Rachel Porath, Green Bay	.382, 15	.488, Maya Moore, UCONN
Average Minutes (Top 30 BIG E							
Charel Allen	29.27	29	37.36, Jill Stephens, UC		not kept		37.69, Jazmine Sepulveda, USF

BIG EAST statistics (through games of March 7)

NCAA statistics out of 326 Division I teams (through games of March 2)

bold = BIG EAST leader OR NCAA Top 20

Team Statistics

ream Statistics								
		В	IG EAST - All Games		NCAA Division I	AST - Conference Games		
Category		Rank	Leader	Rank	Leader	Rank	Leader	
Scoring Offense	77.3	3	82.2, Connecticut	6	88.0, North Carolina	74.8, 3	81.6, Connecticut	
Scoring Defense	60.6	5	50.4, Connecticut	90	50.6, Connecticut	64.1, 4	53.5, Rutgers	
Scoring Margin	+16.7	2	+31.8, Connecticut	8	+32.2, Connecticut	+10.7, 2	+26.8, Connecticut	
FT Percentage	.753 (512-680)	1	.753, Notre Dame	29	.833, Idaho State	.779, 1	.779, Notre Dame	
FG Percentage	.454 (862-1897)	4	.497, Connecticut	16	.498, Connecticut	.436, 5	.493, Connecticut	
FG Pct. Defense	.390 (654-1678)	7	.319, Connecticut	115	.318, Connecticut	.406, 7	.334, Connecticut	
3-Point FG Pct.	.298 (84-282)	14	.386, West Virginia	_	.438, Wisconsin-Green Bay	.318, 11	.396, West Virginia	
3-Point FG Pct. Def.	.353 (144-408)	14	.253, Connecticut		not kept	.373, 12	.293, Connecticut	
3-Point FG Made	2.80	16	10.31, Villanova	319	10.4, Villanova	2.63, 16	9.69, Villanova	
Rebounding	39.6	7	45.5, Connecticut		not kept	39.0, 7	44.4, Connecticut	
Opponent Reboundir	ng 35.2	5	32.6, Connecticut		not kept	35.7, 5	32.3, Rutgers	
Rebounding Margin	+4.4	6	+12.9, Connecticut	53	13.4, Connecticut	+3.3, 5	+11.1, Connecticut	
Offensive Rebounds	15.57	7	16.38, Syracuse		not kept	14.75, 6	17.00, Louisville	
Defensive Rebounds	24.00	11	29.43, Connecticut		not kept	24.25, 6	29.06, Connecticut	
Blocked Shots	4.63	3	5.73, Connecticut	40	7.2, North Carolina	4.63, t-3	5.13, Connecticut	
Assists	16.13	5	21.03, Connecticut	19	21.1, Connecticut	14.94, 6	20.56, Connecticut	
Steals	11.80	2	11.86, Marquette	16	14.5, Georgia Tech	11.00, t-1	11.00, Notre Dame/Marquette	
Turnover Margin	+7.30	1	+7.30, Notre Dame		not kept	+4.69, 1	+4.69, Notre Dame	
Turnover Average	14.63		not kept	22	11.8, Villanova		not kept	
Assist/Turnover Rat	io 1.10	3	1.39, Connecticut	9	1.42, LSU	0.94, 6	1.36, Connecticut	
Personal Fouls	17.23		not kept	149	12.9, Iowa State		not kept	

BIG EAST statistics (through games of March 7) NCAA statistics out of 326 Division I teams (through games of March 2)

bold = BIG EAST leader OR NCAA Top 20





---- Notre Dame Highs ----



2007-08 University of Notre Dame Women's Basketball Results Overall Record: 23-7 (Home: 13-3, Away: 10-4, Neutral: 0-0); BIG EAST Conference Record: 11-5 (4th)

Date	ND NR	Opp NR	Opponent	Tim	e/Result	Streak	Record	BEC	Scorer	Rebounder	Assists	Attendance
Nov. 9	24/rv		(1) MIAMI (OHIO)	W	98-50	W1	1-0		Schrader-20	Williamson-9	Lechlitner-6	6,034
Nov. 13	23/25		(1) WESTERN KENTUCKY	W	78-59	W2	2-0		Barlow-18	Peters-8	Gaines-5	5,250
Nov. 16	23/25	3/3	(1) at Maryland	L	59-75	L1	2-1		Allen-16	Schrader-8	three with 2	5,596
Nov. 20	23/24		at Central Michigan	W	94-41	W1	3-1		Bruszewski-13	Barlow-11	two with 3	771
Nov. 24	23/24		BOSTON COLLEGE	W	88-58	W2	4-1		Schrader-16	Schrader-8	Allen-8	5,960
Nov. 27	22/23		CANISIUS	W	93-47	W3	5-1		Barlow-18	Barlow-7	Barlow-6	5,593
Dec. 2	22/23		MICHIGAN	W	77-46	W4	6-1		Allen-19	Allen-7	Allen-5	10,825
Dec. 5	16/20		at Bowling Green	W	36-84 (ot)	W5	7-1		two with 17	Schrader-12	Gaines-6	2,228
Dec. 8	16/20		at Purdue ^{B™}	W	61-48	W6	8-1		Barlow-22	Schrader-10	Allen-6	9,533
Dec. 12	17/17		VALPARAISO	W	94-56	W7	9-1		Barlow-19	two with 5	Lechlitner-7	5,791
Dec. 21	17/17		at IUPUI	W	67-44	W8	10-1		Allen-12	two with 7	Gaines-9	703
Dec. 29	16/16		SAINT FRANCIS (PA.)	W	82-39	W9	11-1		Williamson-16	two with 8	two with 5	6,405
Jan. 2	14/14		at Richmond	W	84-59	W10	12-1		Allen-18	Schrader-10	Schrader-4	1,136
Jan. 5	14/14	3/3	TENNESSEECBS	L	63-87	L1	12-2		Allen-17	Peters-8	three with 3	11,418 (c)
Jan. 8	14/14		 at Louisville^{CSTV} 	W	82-74	W1	13-2	1-0	Allen-26	Allen-9	two with 3	5,243
Jan. 13	14/14	16/16	 at West Virginia^{ESPNU} 	L	50-56	L1	13-3	1-1	Allen-11	Barlow-6	Gaines-3	2,542
Jan. 16	17/15		 VILLANOVA 	W	69-58	W1	14-3	2-1	Barlow-16	Schrader-8	three with 3	5,523
Jan. 19	17/15		 at Georgetown^{BETV} 	W	104-86	W2	15-3	3-1	Barlow-21	Schrader-7	Lechlitner-6	1,114
Jan. 22	16/16	rv/25	 DePAUL^{CSTV} 	L	80-81	L1	15-4	3-2	Barlow-23	Peters-8	two with 4	5,503
Jan. 27	16/16	1/1	 CONNECTICUT^{ESPN2} 	L	64-81	L2	15-5	3-3	Barlow-15	Peters-12	Schrader-6	11,418 (c)
Jan. 30	20/20		 PROVIDENCE 	W	85-54	W1	16-5	4-3	Schrader-15	Schrader-9	two with 4	5,287
Feb. 2	20/20		 at Cincinnati 	W	73-41	W2	17-5	5-3	Allen-16	Williamson-8	Allen-5	702
Feb. 10	16/17	15/15	 PITTSBURGH^{ESPN2} 	W	81-66	W3	18-5	6-3	Gaines-13	Schrader-8	Barlow-4	8,831
Feb. 13	16/16		 MARQUETTECSTV 	W	99-76	W4	19-5	7-3	Gaines-22	two with 6	Barlow-6	5,418
Feb. 16	16/16	21/23	 at Syracuse 	W	79-67	W5	20-5	8-3	Allen-22	Allen-12	Gaines-8	3,013
Feb. 19	14/14	5/4	 at Rutgers^{CSTV} 	L	51-57	L1	20-6	8-4	Allen-18	Schrader-8	Gaines-5	5,027
Feb. 24	14/14		 at DePaul^{ESPNU} 	W	66-64	W1	21-6	9-4	Williamson-16	Williamson-8	Allen-5	2,917
Feb. 27	14/14		 SOUTH FLORIDA 	W	92-49	W2	22-6	10-4	Schrader-17	Schrader-13	two with 4	5,441
March 1	14/14		 SETON HALL 	W	70-55	W3	23-6	11-4	Allen-22	Barlow-8	Lechlitner-6	7,556
March 3	9/14		at St. John's	L	51-61	L1	23-7	11-5	Barlow-18	Barlow-11	two with 2	1,013

BIG EAST Championship (Hartford, Conn. - XL Center)

 March 9
 BIG EAST Quarterfinals ESPNU
 Noon ET

 March 10
 BIG EAST Semifinals ESPNU
 6 p.m. ET

 March 11
 BIG EAST Final ESPNU
 7 p.m. ET

NCAA Tournament — First & Second Rounds (Sites: Albuquerque, Baton Rouge, Bridgeport, College Park, Des Moines, Norfolk, Stanford and West Lafayette)

TBA

March 22-23 First Round SPINICS TBA
March 24-25 Second Round SPINICS TBA
TBA

NCAA Tournament - Regionals (Sites: Greensboro, New Orleans, Oklahoma City and Spokane)

National Championship ESPN

March 29-30 Regional Semifinals ESPN/ESPN2 TBA
March 31-April 1 Regional Finals ESPN/ESPN2 TBA

NCAA Women's Final Four — Tampa, Fla. (St. Pete Times Forum)

April 6 National Semifinals ESPN TBA

= indicates BIG EAST Conference game

(1) = Preseason WNIT (semifinalist)

(c) = indicates capacity crowd

NR = national ranking at tipoff (listed as Associated Press/ESPN-USA Today)

CBS = Game televised live on CBS

ESPN/ESPN2/ESPNU = Games to be televised live on ESPN, ESPN2 or ESPNU

CSTV = Game televised live on College Sports Television (CSTV)

BETV = Game televised live as part of BIG EAST regional package (check local listings)

BTN = Game televised live on Big Ten Network

Home games listed in ALL CAPS and played at Joyce Center (capacity 11,418)

2007-08 ATTENDANCE Totals Avg. High

 All Games:
 153,791
 5,126
 11,418, twice

 Home:
 112,253*
 7,016
 11,418, twice

 Away:
 41,538
 2,967
 9,533 (12/8 - PUR)

 Neutral:
 0

* - school record



April 8





2007-08 Notre Dame Women's Basketball Statistics — All Games Overall Record: 23-7 (Home: 13-3, Away: 10-4, Neutral: 0-0)

Player	GP-GS	MinAvg.	FG-A	Pct.	3FG-A	Pct.	FT-A	Pct.	OR	DR	Tot.	Avg.	PF-DQ	Α	Т	В	S	Pts.	Avg.
Allen, Charel	30-30	878-29.3	169-375	.451	13-38	.342	80-100	.800	51	108	159	5.3	46-0	76	62	19	58	431	14.4
Barlow, Ashley	30-28	770-25.7	116-250	.464	25-80	.313	95-117	.812	56	81	137	4.6	79-2	58	53	2	59	352	11.7
Schrader, Lindsay	30-29	818-27.3	135-282	.479	1-2	.500	47-73	.644	57	123	180	6.0	35-1	63	52	3	47	318	10.6
Peters, Devereaux	23-2	468-20.3	82-157	.522	0-0	.000	42-56	.750	57	72	129	5.6	78-5	23	40	45	39	206	9.0
Gaines, Tulyah	30-30	771-25.7	80-182	.440	2-9	.222	46-63	.730	11	56	67	2.2	67-1	110	72	3	46	208	6.9
Williamson, Erica	30-17	485-16.2	68-144	.472	0-0	.000	67-100	.670	70	67	137	4.6	53-0	20	29	35	12	203	6.8
Mallory, Brittany	29-0	477-16.4	60-168	.357	33-110	.300	41-50	.820	22	35	57	2.0	48-0	28	30	2	38	194	6.7
Lechlitner, Melissa	30-1	680-22.7	68-187	.364	8-36	.222	33-43	.767	12	47	59	2.0	34-0	84	54	3	33	177	5.9
Bruszewski, Becca	a 28-0	342-12.2	46-78	.590	1-2	.500	32-43	.744	32	37	69	2.5	47-0	11	25	8	12	125	4.5
D'Amico, Melissa	27-12	261-9.7	34-63	.540	0-0	.000	20-25	.800	26	34	60	2.2	25-0	8	16	19	9	88	3.3
Tsipis, Amanda	20-1	75-3.8	4-11	.364	1-5	.200	9-10	.900	3	7	10	0.5	5-0	3	4	0	1	18	0.9
Team									70	53	123	4.1			2				
Notre Dame	30	6025	862-1897	.454	84-282	.298	512-680	.753	467	720	1187	39.6	517-9	484	439	139	354	2320	77.3
Opponents	30	6025	654-1678	.390	144-408	.353	367-539	.681	404	652	1056	35.2	567-13	378	658	103	216	1819	60.6

Deadball Rebounds: Notre Dame 85, Opponents 71

 Score by Periods
 1st
 2nd
 OT
 Total

 Notre Dame
 1076
 1232
 12
 — 2320

 Opponents
 860
 949
 10
 — 1819

2007-08 Notre Dame Women's Basketball Statistics — BIG EAST Games Overall Record: 11-5 (Home: 6-2, Away: 5-3)

Player	GP-GS	MinAvg.	FG-A	Pct.	3FG-A	Pct.	FT-A	Pct.	OR	DR	Tot.	Avg.	PF-DQ	Α	Т	В	s	Pts.	Avg.
Allen, Charel	16-16	489-30.6	87-213	.408	8-17	.471	56-71	.789	28	57	85	5.3	28-0	31	44	13	33	238	14.9
Barlow, Ashley	16-14	433-27.1	55-133	.414	10-40	.250	55-69	.797	33	42	75	4.7	44-1	30	35	2	31	175	10.9
Schrader, Lindsay	16-15	458-28.6	70-141	.496	0-0	.000	29-39	.744	29	71	100	6.3	22-1	36	31	3	23	169	10.6
Peters, Devereaux	9-2	161-17.9	30-58	.517	0-0	.000	22-29	.759	18	34	52	5.8	37-4	8	15	13	16	82	9.1
Williamson, Erica	16-13	312-19.5	37-82	.451	0-0	.000	49-70	.700	43	41	84	5.3	30-0	13	18	21	10	123	7.7
Gaines, Tulyah	16-16	437-27.3	41-93	.441	0-3	.000	34-42	.810	5	33	38	2.4	42-1	55	44	3	25	116	7.3
Mallory, Brittany	16-0	246-15.4	30-73	.411	21-55	.382	24-30	.800	9	15	24	1.5	24-0	14	20	2	16	105	6.6
Lechlitner, Melissa	16-1	361-22.6	37-105	.352	2-13	.154	18-23	.783	9	31	40	2.5	18-0	43	30	3	16	94	5.9
Bruszewski, Becca	a 14-0	171-12.2	21-35	.600	1-2	.500	21-24	.875	14	18	32	2.3	26-0	5	12	5	4	64	4.6
D'Amico, Melissa	13-2	103-7.9	8-20	.400	0-0	.000	10-12	.833	10	15	25	1.9	12-0	4	5	9	2	26	2.0
Tsipis, Amanda	9-1	29-3.2	1-3	.333	0-2	.000	2-2	1.000	1	2	3	0.3	3-0	0	0	0	0	4	0.4
Team									37	29	66	4.1			1				
Notre Dame	16	3200	417-956	.436	42-132	.318	320-411	.779	236	388	624	39.0	286-7	239	255	74	176	1196	74.8
Opponents	16	3200	375-924	.406	76-204	.373	200-311	.643	227	344	571	35.7	321-10	214	330	62	127	1026	64.1

Deadball Rebounds: Notre Dame 50, Opponents 45

 Score by Periods
 1st
 2nd
 Total

 Notre Dame
 526
 670
 —
 1196

 Opponents
 480
 546
 —
 1026





2007-08 Notre Dame Women's Basketball Statistics — Home GamesOverall Record: 13-3

Player	GP-GS	MinAvg.	FG-A	Pct.	3FG-A	Pct.	FT-A	Pct.	OR	DR	Tot.	Avg.	PF-DQ	Α	Т	В	S	Pts.	Avg.
Allen, Charel	16-16	437-27.3	90-190	.474	5-12	.417	37-47	.787	25	49	74	4.6	23-0	43	35	8	37	222	13.9
Barlow, Ashley	16-15	406-25.4	67-138	.486	16-47	.340	53-64	.828	30	41	71	4.4	40-1	41	25	2	31	203	12.7
Schrader, Lindsay	16-16	414-25.9	83-157	.529	1-2	.500	21-35	.600	31	57	88	5.5	15-0	44	25	3	28	188	11.8
Peters, Devereaux	13-0	270-20.8	50-91	.549	0-0	.000	21-27	.778	37	45	82	6.3	44-2	18	21	26	26	121	9.3
Gaines, Tulyah	16-16	404-25.3	49-100	.490	1-4	.250	26-35	.743	6	28	34	2.1	35-0	57	29	1	24	125	7.8
Mallory, Brittany	16-0	258-16.1	33-97	.340	16-58	.276	26-32	.813	17	17	34	2.1	26-0	16	20	1	20	108	6.8
Lechlitner, Melissa	16-0	366-22.9	42-103	.408	5-18	.278	17-19	.895	7	27	34	2.1	17-0	52	33	2	19	106	6.6
Williamson, Erica	16-9	257-16.1	33-69	.478	0-0	.000	31-46	.674	37	33	70	4.4	32-0	12	12	20	6	97	6.1
D'Amico, Melissa	14-7	161-11.5	26-44	.591	0-0	.000	16-20	.800	19	22	41	2.9	15-0	7	13	11	3	68	4.9
Bruszewski, Becca	a 14-0	171-12.2	23-34	.676	0-0	.000	15-21	.714	18	18	36	2.6	18-0	6	15	1	7	61	4.4
Tsipis, Amanda	12-1	56-4.7	4-10	.400	1-5	.200	5-6	.833	2	6	8	0.7	5-0	1	4	0	0	14	1.2
Team									28	29	57	3.6							
Notre Dame	16	3200	500-1033	.484	45-146	.308	268-352	.761	257	372	629	39.3	270-3	297	232	75	201	1313	82.1
Opponents	16	3200	345-880	.392	81-218	.372	191-268	.713	203	323	532	33.2	310-6	208	370	41	129	962	60.1

Deadball Rebounds: Notre Dame 37, Opponents 31

 Score by Periods
 1st
 2nd
 Total

 Notre Dame
 634
 679
 —
 1313

 Opponents
 441
 521
 —
 962

2007-08 Notre Dame Women's Basketball Statistics — Away Games Overall Record: 10-4 (Away: 10-4, Neutral: 0-0)

Player	GP-GS	MinAvg.	FG-A	Pct.	3FG-A	Pct.	FT-A	Pct.	OR	DR	Tot.	Avg.	PF-DQ	Α	Т	В	s	Pts.	Avg.
Allen, Charel	14-14	441-31.5	79-185	.427	8-26	.308	43-53	.811	26	59	85	6.1	23-0	33	27	11	21	209	14.9
Barlow, Ashley	14-13	364-26.0	49-112	.438	9-33	.273	42-53	.792	26	40	66	4.7	39-1	17	28	0	28	149	10.6
Schrader, Lindsay	14-13	404-28.9	52-125	.416	0-0	.000	26-38	.684	26	66	92	6.6	20-1	19	27	0	19	130	9.3
Peters, Devereaux	10-2	198-19.8	32-66	.485	0-0	.000	21-29	.724	20	27	47	4.7	34-3	5	19	19	13	85	8.5
Williamson, Erica	14-8	228-16.3	35-75	.467	0-0	.000	36-54	.667	33	34	67	4.8	21-0	8	17	15	6	106	7.6
Mallory, Brittany	13-0	219-16.8	27-71	.380	17-52	.327	15-18	.833	5	18	23	1.8	22-0	12	10	1	18	86	6.6
Gaines, Tulyah	14-14	367-26.2	31-82	.378	1-5	.200	20-28	.714	5	28	33	2.4	32-1	53	43	2	22	83	5.9
Lechlitner, Melissa	14-1	314-22.4	26-84	.310	3-18	.167	16-24	.667	5	20	25	1.8	17-0	32	21	1	14	71	5.1
Bruszewski, Becca	a 14-0	171-12.2	23-44	.523	1-2	.500	17-22	.773	14	19	33	2.4	29-0	5	10	7	5	64	4.6
D'Amico, Melissa	13-5	100-7.7	8-19	.421	0-0	.000	4-5	.800	7	12	19	1.5	10-0	1	3	8	6	20	1.5
Tsipis, Amanda	8-0	19-2.4	0-1	.000	0-0	.000	4-4	1.000	1	1	2	0.3	0-0	2	0	0	1	4	0.5
Team									42	24	66	4.7			2				
Notre Dame	14	2825	362-864	.419	39-136	.287	244-328	.744	210	348	558	39.9	247-6	187	207	64	153	1007	71.9
Opponents	14	2825	309-798	.387	63-190	.332	176-271	.649	195	329	524	37.4	257-7	170	288	62	87	857	61.2

Deadball Rebounds: Notre Dame 48, Opponents 40

 Score by Periods
 1st
 2nd
 OT
 Total

 Notre Dame
 442
 553
 12
 — 1007

 Opponents
 419
 428
 10
 — 857







2007-08 Single Game Highs & Lows

Team Superlatives

NOTRE DAME HIGH	NOTRE DAME LOW	CATEGORY	OPPONENT HIGH	OPPONENT LOW
104 at Georgetown (1/19/08)	50 at West Virginia (1/13/08)	Points/Game	87 by Tennessee (1/5/08)	39 by Saint Francis (Pa.) (12/29/07)
56 (2nd) at Georgetown (1/19/08)	11* (1st) at West Virginia (1/13/08)	Points/Half	46 (2nd) by Tennessee (1/5/08)	14 (2nd) by Saint Francis (Pa.) (12/29/07)
41 [^] vs. Miami (Ohio) (11/9/07)	13 at West Virginia (1/13/08)	Field Goals Made	33 by Tennessee (1/5/08)	12 by Michigan (12/2/07)
77 vs. South Florida (2/27/08)	46 vs. Villanova (1/16/08)	Field Goal Attempts	78 by Pittsburgh (2/10/08)	44, twice (MR: by Michigan, 12/2/07)
.643 vs. Marquette (2/13/08)	.245 at West Virginia (1/13/08)	FG Percentage	.600 by DePaul (1/22/08)	.270 by Central Michigan (11/20/07)
6, twice (MR: at Georgetown, 1/19/08)	0, twice (MR: vs. Pittsburgh, 2/10/08)	3-Point FG Made	12 by Maryland (11/16/07)	0 by IUPUI (12/21/07)
16 at West Virginia (1/13/08)	3, twice (MR: vs. Marquette, 2/13/08)	3-Point FG Attempts	22 by Michigan (12/2/07)	7 by South Florida (2/27/08)
.600, twice (MR: vs. DePaul, 1/22/08)	.000, twice (MR: vs. Pittsburgh, 2/10/08)	3-Point FG Percentage	.692 by Marquette (2/13/08)	.000 by IUPUI (12/21/07)
27, twice (MR: vs. Pittsburgh, 2/10/08)	4 at Maryland (11/16/07)	Free Throws Made	23 by Bowling Green (12/5/07)	3 by Villanova (1/16/08)
37 at Georgetown (1/19/08)	8 vs. Michigan (12/2/07)	Free Throw Attempts	32 by Louisville (1/8/08)	4 by Villanova (1/16/08)
.944 vs. Villanova (1/16/08)	.444 at Maryland (11/16/07)	FT Percentage	.909 by Tennessee (1/5/08)	.364 by IUPUI (12/21/07)
52 at Central Michigan (11/20/07)	25 vs. Villanova (1/16/08)	Rebounds	56** by Pittsburgh (2/10/08)	21 by Villanova (1/16/08)
27 vs. Miami (Ohio) (11/9/07)	7 at St. John's (3/3/08)	Assists	23 by Tennessee (1/5/08)	3 by Central Michigan (11/20/07)
23 vs. Providence (1/30/08)	7, five times (MR: at DePaul, 2/24/08)	Steals	14 by Marquette (2/13/08)	0* by Maryland (11/16/07)
10 at St. John's (3/3/08)	1, twice (MR: at Purdue, 12/8/07)	Blocked Shots	7, twice (MR: by West Virginia, 1/13/08	0 by Valparaiso (12/12/07)
23 vs. Marquette (2/13/08)	3* at Maryland (11/16/07)	Turnovers	33 by Boston College (11/24/07)	14 by Tennessee (1/5/08)
23, twice (MR: at St. John's, 3/3/08)	11 at Purdue (12/8/07)	Fouls	31 by Georgetown (1/19/08)	12, four times (MR: by St. John's, 3/3/08)

^{* =} school record // ^ = Preseason WNIT record // ** = opponent Joyce Center record

Individual Superlatives

	NOTRE DAME	OPPONENT
Points Scored	26 by Charel Allen at Louisville (1/8/08)	34 by Kieraah Marlow of Georgetown (1/19/08)
Field Goals Made	10, three times (MR: by Tulyah Gaines vs. Marquette, 2/13/08)	13 by Kieraah Marlow of Georgetown (1/19/08)
Field Goal Attempts	18, twice (MR: by Charel Allen at St. John's, 3/3/08)	25 by Angel McCoughtry of Louisville (1/8/08)
Highest FG Percentage (min. 5 made)	1.000 (5-5) by Lindsay Schrader vs. Villanova (1/16/08)	.857 (6-7) by Lauren Prochaska of Bowling Green (12/5/07)
3-Point Field Goals Made	4 by Brittany Mallory vs. South Florida (2/27/08)	7* by Angie Bjorklund of Tennessee (1/5/08)
3-Point Field Goal Attempts	8 by Brittany Mallory at St. John's (3/3/08)	9, three times (MR: by Mallorie Winn of Pittsburgh, 2/10/08)
3-Point FG Percentage (min. 2 made)	.800 (4-5) by Brittany Mallory vs. South Florida (2/27/08)	1.000 (5-5) by Lauren Prochaska of Bowling Green (12/5/07)
Free Throws Made	9 by Tulyah Gaines vs. Pittsburgh (2/10/08)	9 by Erica Morrow of Syracuse (2/16/08)
Free Throw Attempts	12 by Erica Williamson at Syracuse (2/16/08)	9, four times (MR: by Erica Morrow of Syracuse, 2/16/08)
Free Throw Percentage (min. 3 made)	1.000 (8-8) by Charel Allen vs. Seton Hall (3/1/08)	1.000 (9-9) by Erica Morrow of Syracuse (2/16/08)
Rebounds	13 by Lindsay Schrader vs. South Florida (2/27/08)	14, twice (MR: by Marcedes Walker of Pittsburgh, 2/10/08)
Assists	9 by Tulyah Gaines at IUPUI (12/21/07)	11 by Ketia Swanier of Connecticut (1/27/08)
Steals	7 by Devereaux Peters vs. Villanova (1/16/08)	6, twice (MR: by Ashley Powell of West Virginia, 1/13/08)
Blocked Shots	5 by Devereaux Peters vs. Miami (Ohio) (11/9/07)	6 by Danielle Campbell of Purdue (12/8/07)
Turnovers	6, three times (MR: by Melissa Lechlitner vs. Marquette, 2/13/08)	9, twice (MR: by Mi-Khida Hankins of Providence, 1/30/08)
Minutes Played	40 by Lindsay Schrader at Bowling Green (12/5/07)	43 by Tara Breske of Bowling Green (12/5/07)
* = opponent record		





2007-08 Notre Dame Game-By-Game Team Statistics

		erall .		oint			Rebs.				_	_	
Opponent (Attendance)	FG-A	Pct.	FG-A	Pct.	FT-A	Pct.	Off-Def-Tot	PF-DQ	A	TO	В	S	Pts
(1) NOTRE DAME (6,034)	41-76	.539	5-15	.333	11-17	.647	20-29-49	16-0	27	12	8	8	98
vs. Miami (Ohio)	19-68	.279	4-20	.200	8-14	.571	24-18-42	19-0	7	23	2	8	50
(1) NOTRE DAME (5,250)	30-68	.441	4-13	.308	14-19	.737	15-25-40	20-0	12	15	4	14	78
vs. Western Kentucky	21-55	.382	3-14	.214	14-18	.778	12-25-37	20-1	12	26	2	7	59
(1) Notre Dame	27-75	.360	1-12	.083	4-9	.444	18-17-35	14-0	9	3	3	7	59
at MARYLAND (5,596)	27-57	.474	12-20	.600	9-10	.900	13-33-46	16-0	18	15	5	0	75
NOTRE DAME	38-68	.559	4-12	.333	14-19	.737	14-38-52	17-0	17	15	8	10	94
at Central Michigan (771)	17-63	.270	1-13	.077	6-11	.545	13-19-32	19-0	3	22	2	3	41
NOTRE DAME (5,960)	34-73	.466	3-13	.231	17-27	.630	22-15-37	18-0	20	13	2	21	88
vs. Boston College	19-48	.396	1-8	.125	19-22	.864	16-24-40	23-0	13	33	2	5	58
NOTRE DAME (5,593)	37-72	.514	6-15	.400	13-21	.619	21-25-46	19-0	25	16	4	16	93
vs. Canisius	15-44	.341	5-14	.357	12-19	.632	8-20-28	20-0	10	29	2	7	47
NOTRE DAME (10,825)	33-62	.532	4-12	.333	7-8	.875	9-27-36	21-0	19	11	1	13	77
vs. Michigan	12-44	.273	5-22	.227	17-23	.739	9-21-30	13-1	8	22	1	5	46
NOTRE DAME	31-68	.456	4-12	.333	20-26	.769	14-23-37	21-1	15	11	6	10	86
at Bowling Green (2,228)	26-55	.473	9-18	.500	23-26	.885	8-24-32	18-1	18	15	2	4	84
NOTRE DAME	24-55	.436	3-12	.250	10-13	.769	7-29-36	11-0	15	18	1	16	61
at Purdue (9,533)	18-59	.305	4-14	.286	8-11	.727	14-25-39	12-0	12	22	7	12	48
NOTRE DAME (5,791)	35-64	.547	3-8	.375	21-24	.875	17-19-36	15-0	22	13	7	11	94
vs. Valparaiso	19-45	.422	5-10	.500	13-16	.813	8-14-22	20-0	11	27	0	9	56
NOTRE DAME	24-66	.364	0-4	.000	19-25	.760	18-24-42	12-0	17	15	6	16	67
at IUPUI (703)	20-57	.351	0-10	.000	4-11	.364	16-27-43	19-0	11	28	6	5	44
NOTRE DAME (6,405)	36-68	.529	3-12	.250	7-12	.583	19-23-42	12-0	23	13	6	8	82
vs. Saint Francis (Pa.)	13-45	.289	3-10	.300	10-12	.833	9-15-24	12-0	8	24	2	10	39
NOTRE DAME	28-62	.452	1-5	.200	27-36	.750	21-19-40	21-0	9	13	6	18	84
at Richmond (1,136)	20-48	.417	5-11	.455	14-24	.583	12-19-31	23-0	10	28	4	4	59
Notre Dame (11,418)	27-64	.422	1-5	.200	8-13	.615	16-19-35	14-1	15	16	3	10	63
vs. TENNESSEE	33-66	.500	11-20	.550	10-11	.909	15-24-39	12-0	23	14	4	10	87
NOTRE DAME	30-61	.492	3-10	.300	19-25	.760	15-23-38	23-1	9	20	6	9	82
at Louisville (5,243)	29-69	.420	1-13	.077	15-32	.469	25-19-44	17-1	13	19	5	6	74
Notre Dame	13-53	.245	5-16	.313	19-24	.792	9-27-36	20-1	8	18	3	10	50
at WEST VIRGINIA (2,542)	20-55	.364	3-9	.333	13-17	.765	12-31-43	18-0	8	23	7	10	56
• NOTRE DAME (5,523)	25-46	.543	2-5	.400	17-18	.944	9-16-25	12-0	13	19	4	17	69
vs. Villanova	23-47	.489	9-16	.563	3-4	.750	9-12-21	18-0	9	24	3	9	58
NOTRE DAME	36-59	.610	6-10	.600	26-37	.703	18-19-37	22-1	20	19	2	7	104
at Georgetown (1,114)	31-63	.492	7-14	.500	17-25	.680	18-11-29	31-3	19	20	6	7	86
• Notre Dame (5,503)	26-62	.419	3-5	.600	25-35	.714	14-18-32	15-1	12	10	5	7	80
vs. DePAUL	30-50	.600	7-13	.538	14-17	.824	4-26-30	26-2	22	19	5	5	81
Notre Dame (11.418)	23-68	.338	3-10	.300	15-16	.938	19-22-41	18-0	15	18	3	7	64
vs. CONNECTICUT	31-64	.484	7-14	.500	12-15	.800	11-27-38	17-0	19	18	5	11	81
• NOTRE DAME (5,287)	29-67	.433	1-11	.091	26-35	.743	22-23-45	17-0	15	15	2	23	85
vs. Providence	20-49	.408	1-8	.125	13-20	.650	11-21-32	22-0	10	29	3	8	54
NOTRE DAME	24-56	.429	2-7	.286	23-26	.885	10-34-44	20-0	17	10	4	12	73
at Cincinnati (702)	14-48	.292	5-15	.333	8-18	.444	8-23-31	18-1	7	19	1	4	41
• NOTRE DAME (8,831)	27-62	.435	0-3	.000	27-32	.844	10-32-42	20-0	16	9	5	8	81
vs. Pittsburgh	24-78	.308	4-13	.308	14-27	.519	30-26-56	24-0	12	17	5	5	66
• NOTRE DAME (5,418)	36-56	.643	1-3	.333	26-28	.929	10-26-36	21-0	20	23	8	13	99
vs. Marquette	28-65	.431	9-13	.692	11-17	.647	15-11-26	26-2	17	24	2	14	76
NOTRE DAME	27-61	.443	3-12	.250	22-30	.733	20-25-45	16-0	16	17	3	11	79
at Syracuse (3,013)	21-58	.362	4-15	.267	21-26	.808	14-17-31	19-0	13	18	4	12	67
Notre Dame	20-61	.328	3-7	.429	8-11	.727	19-18-37	15-0	14	12	2	9	51
at RUTGERS (5,027)	22-51	.431	2-9	.222	11-18	.611	16-23-39	13-0	14	16	5	5	57
• NOTRE DAME	22-48	.458	2-4	.500	20-31	.645	10-23-33	12-0	14	19	4	7	66
at DePaul (2,917)	22-46 24-61	.436	6-18	.333	10-14	.043 .714	17-22-39	22-0	15	23	4	6	64
• NOTRE DAME (5,441)	38-77	.494	4-9	.444	12-17	.706	18-30-48	13-1	22	10	7	13	92
vs. South Florida	20-59	.339	4-9 2-7	.286	7-12	.583	13-24-37	15-1	15	23	2	3	49
• NOTRE DAME (7,556)	23-48	.479	2-7	.286	22-30	.733	16-23-39	19-0	21	19	6	12	70
vs. Seton Hall	23-46 18-53	.479	2-7 5-16	.200 .313	22-30 14-21	.733 .667	15-15-30	23-0	12	18	1	13	70 55
Notre Dame	18-71		2-13		13-16		17-29-46		7	17	10	11	55
at ST. JOHN'S (1,013)	18-71 20-54	.254		.154	13-16 17-28	.813	9-36-45	23-2					
at 31. JUHN 3 (1,013)	20-04	.370	4-11	.364	17-20	.607	9-30-45	12-1	9	20	4	9	61

Winners listed in ALL CAPS // Attendance listed next to home team (where applicable) // • = BIG EAST Conference game 1 = Preseason WNIT (semifinalist)







2007-08 Notre Dame Points-Rebounds-Assists

Opponent	Gaines	Allen	Tsipis	Peters	Barlow	Mallory	Lechlitner	Schrader	Bruszewski	D'Amico	Williamson
(1) MIAMI (OHIO)	7-2-5	8-6-4	3-1-0	6-8-2	19-4-2	6-7-1	10-1-6	20-1-3	2-0-1	11-5-1	6-9-2
(1) WESTERN KENTUCKY	6-3-5	16-6-2	0-0-0	4-8-0	18-3-1	4-0-0	12-1-2	8-6-1	0-0-0	8-2-0	2-4-1
(1) at Maryland	6-2-2	16-5-1	DNP	12-6-0	2-0-0	1-1-1	4-0-1	10-8-0	4-7-2	0-0-0	4-1-2
at Central Michigan	11-1-3	6-7-2	2-1-1	4-7-2	12-11-1	8-4-1	12-3-3	10-5-1	13-4-1	10-4-1	6-2-1
BOSTON COLLEGE	6-0-3	15-1-8	0-0-0	4-2-3	13-7-3	13-1-0	2-3-1	16-8-1	10-5-0	4-4-1	5-5-0
CANISIUS	4-2-2	17-5-3	2-2-1	12-6-2	18-7-6	10-6-3	7-0-2	10-6-4	6-3-1	2-3-0	5-3-1
MICHIGAN	15-3-4	19-7-5	3-0-0	10-4-1	4-3-3	7-0-1	0-3-4	11-3-1	0-2-0	6-4-0	2-1-0
at Bowling Green	3-2-6	17-7-2	DNP	14-4-0	10-3-2	12-3-0	9-1-4	17-12-1	0-1-0	2-0-0	2-1-0
at Purdue	6-1-1	10-8-6	0-0-0	5-6-0	22-3-2	0-1-4	4-0-1	8-10-1	4-2-0	2-1-0	0-0-0
VALPARAISO	8-3-6	14-4-4	2-1-0	10-3-1	19-5-1	10-3-1	6-1-7	7-4-2	5-2-0	7-5-0	6-2-0
at IUPUI	6-7-9	12-3-3	0-0-0	11-4-0	4-6-3	9-3-0	1-1-1	10-4-1	3-1-0	2-1-0	9-7-0
SAINT FRANCIS (PA.)	6-1-5	8-5-2	2-2-0	10-8-4	12-2-1	7-3-1	6-3-4	8-3-5	3-1-0	4-2-1	16-8-0
at Richmond	4-1-1	18-6-1	0-0-1	12-3-0	16-3-0	DNP	4-1-2	7-10-4	7-2-0	4-4-0	12-6-0
TENNESSEE	4-1-3	17-4-2	DNP	10-8-0	8-5-3	2-1-1	6-1-3	7-0-2	4-7-1	0-0-0	5-4-0
at Louisville	13-2-3	26-9-0	DNP	6-3-1	7-3-1	3-0-1	5-0-3	8-7-0	3-2-0	0-2-0	11-6-0
• at West Virginia	4-3-3	11-1-0	DNP	2-5-0	5-6-1	9-0-1	1-4-2	6-4-0	5-4-1	0-0-0	7-3-0
• VILLANOVA	2-1-3	13-3-3	DNP	15-6-1	16-3-3	3-0-1	4-2-0	12-8-2	2-0-0	DNP	2-1-0
at Georgetown	2-2-5	14-6-1	0-0-0	7-4-2	21-2-1	15-3-1	13-3-6	12-7-2	10-0-0	0-1-0	10-5-2
• DePAUL	0-1-4	17-2-1	DNP	7-8-0	23-7-0	5-0-0	0-0-2	8-3-4	2-0-0	2-1-0	16-6-1
• CONNECTICUT	6-5-4	11-3-0	0-0-0	10-12-2	15-3-0	3-1-0	0-0-1	10-4-6	7-5-0	2-3-1	0-3-1
• PROVIDENCE	10-1-0	12-6-2	0-1-0	12-4-1	9-6-4	6-0-2	10-2-4	15-9-1	4-3-1	4-2-0	3-3-0
at Cincinnati	11-2-3	16-6-5	2-1-0	12-5-0	11-6-2	7-2-0	2-4-4	7-4-2	0-2-0	0-1-0	5-8-1
• PITTSBURGH	13-4-3	6-6-1	DNP	11-5-1	6-4-4	5-0-0	12-4-3	12-8-1	10-6-2	DNP	6-4-1
• MARQUETTE	22-0-3	13-4-0	0-0-0	DNP	9-3-6	9-4-2	8-5-3	17-6-5	6-2-0	6-3-0	9-6-1
at Syracuse	4-2-8	22-12-4	0-0-0	DNP	8-4-1	9-4-0	6-1-2	12-5-1	4-0-0	0-1-0	14-11-0
at Rutgers	2-0-5	18-3-1	DNP	DNP	3-5-1	3-1-2	0-2-1	10-8-2	9-5-0	DNP	6-6-2
at DePaul	4-3-2	12-7-5	DNP	DNP	10-3-2	7-0-1	4-2-1	11-5-3	2-2-0	0-1-0	16-8-0
SOUTH FLORIDA	7-4-2	14-8-3	2-1-0	DNP	8-1-2	14-7-3	12-3-4	17-13-4	DNP	10-4-1	8-6-3
• SETON HALL	9-3-5	22-4-3	0-0-0	DNP	6-8-2	4-1-0	11-5-6	10-6-2	DNP	2-3-2	6-5-1
at St. John's	7-5-2	11-5-2	0-0-0	DNP	18-11-0	3-1-0	6-3-1	2-3-1	0-1-1	0-3-0	4-3-0

Home games in ALL CAPS DNP = did not play

• = BIG EAST Conference game 1 = Preseason WNIT (semifinalist)





2007-08 Miscellaneous Statistics

vs. BIG EAST OPPONENTS **ALL GAMES** Most First Half Points Scored 50 vs. Western Kentucky (11/13) 48 at Georgetown (1/19) Most First Half Points Allowed 45 by DePaul (1/22) 45 by DePaul (1/22) Most Second Half Points Scored 56 at Georgetown (1/19) 56 at Georgetown (1/19) Most Second Half Points Allowed 46 by Tennessee (1/5) 45 by Marquette (2/13) **Fewest First Half Points Scored** 11 at West Virginia (1/13) 11 at West Virginia (1/13) **Fewest First Half Points Allowed** 15 by South Florida (2/27) 15 by South Florida (2/27) **Fewest Second Half Points Scored** 27, twice (MR: at DePaul, 2/24) 27 at DePaul (2/24) **Fewest Second Half Points Allowed** 14 by Saint Francis (Pa.) (12/29) 15 by Cincinnati (2/2)

Largest Leads

Notre Dame: 53 — 94-41 (0:00, 2nd) at Central Michigan (ND 94-41), 11/20

Opponent: 30 — 81-51 (6:35, 2nd) vs. Tennessee (UT 87-63), 1/5

<u>Largest Deficit Overcome in a Win:</u> 9 — 26-17 (5:13, 1st) at Cincinnati (ND 73-41), 2/2

Largest Halftime Deficit Overcome in a Win: 5 — 25-20 at Purdue (ND 61-48), 12/8

Largest Lead Surrendered in a Loss: 10, twice - 23-13 (11:53, 1st) and 25-15 (11:02, 1st) vs. DePaul (DPU 81-80), 1/22

Largest Halftime Lead Surrendered in a Loss: None

Halftime Leads: ND: 20 (ND Record — 20-0; 9-0 vs. BIG EAST) // Opponents: 7 (ND Record — 1-6; 0-4 vs. BIG EAST) // Ties: 3 (ND Record — 2-1; 2-1 vs. BIG EAST)

Rebound Advantage: ND: 20 (ND Record — 17-3; 8-3 vs. BIG EAST) // Opponents: 10 (ND Record — 6-4; 3-2 vs. BIG EAST)

Bench Scoring Advantage: ND: 28 (ND Record — 22-6; 10-4 vs. BIG EAST) // Opponents: 2 (ND Record — 1-1; 1-1 vs. BIG EAST)

Notre Dame Margin: +431 points, +14.4 ppg. (ND - 866 pts., 28.9 ppg.; Opponents - 435 pts., 14.5 ppg.)

Point Differential	1	2	6	8	10	11	12	13	15	16	17	18	19	23	24	25	30	31	32	38	43	46	48	53
Notre Dame Wins	0	2	0	1	0	1	1	1	2	0	0	1	1	2	0	1	1	2	1	1	2	1	1	1
Notre Dame Losses	1	0	2	0	1	0	0	0	0	1	1	0	0	0	1	0	0	0	0	0	0	0	0	0

Starting Lineups (C-G-G-G) & W-L Marks	ALL GAMES	vs. BIG EAST OPPONENTS
Williamson, Gaines, Allen, Barlow, Schrader	11-4	8-3
D'Amico, Gaines, Allen, Barlow, Schrader	9-2	0-1
Williamson, Gaines, Allen, Lechlitner, Schrader	1-0	1-0
Peters (F), Gaines, Allen, Barlow, Schrader	1-0	1-0
D'Amico, Gaines, Allen, Tsipis, Schrader		
Williamson, Peters (F), Gaines, Allen, Barlow	0-1	0-1

Complete Games Played: 0 // Opponents: 4

Most Minutes (Regulation Game): 38, Charel Allen at West Virginia, 1/13
Most Minutes (Overtime Game): 40-, Lindsay Schrader at Bowling Green, 12/5

Scoring

Double-Figure Games: 111 (Allen 26, Schrader 19, Barlow 17, Peters 14, Lechlitner 8, Gaines 7, Williamson 7, Mallory 6, Bruszewski 4, D'Amico 3) // Opponents: 74

20-Point Games: 8 (Allen 3, Barlow 3, Gaines 1, Schrader 1) // Opponents: 13

30-Point Games: 0 // Opponents: 1

Game-High Honors*: 17 (Allen 6, Barlow 6, Schrader 3, Bruszewski 1, Gaines 1)

Team-High Honors*: 31 (Allen 12, Barlow 9, Schrader 5, Gaines 2, Williamson 2, Bruszewski 1)

Rebounding

Double-Figure Games: 9 (Schrader 4, Barlow 2, Allen 1, Peters 1, Williamson 1) // Opponents: 11 **Game-High Honors***: 22 (Schrader 6, Barlow 5, Peters 3, Williamson 3, Allen 1, D'Amico 1)

Team-High Honors*: 34 (Schrader 12, Barlow 6, Williamson 6, Peters 5, Allen 3, D'Amico 1, Gaines 1)

Assists

Double-Figure Games: 0 // Opponents: 1

Game-High Honors*: 20 (Gaines 6, Allen 5, Lechlitner 5, Barlow 2, Schrader 2)

Team-High Honors*: 43 (Gaines 14, Lechlitner 9, Allen 7, Barlow 6, Schrader 5, Bruszewski 1, Williamson 1)

Double-Doubles

Points/Rebounds: 7 (Barlow 2 - CMU, STJ; Schrader 2 - BG, USF; Allen 1 - SU; Peters 1 - UCONN; Williamson 1 - SU) // Opponents: 6



^{* =} totals may not add up to games played due to ties





The Last Time It Happened...

```
Notre Dame recorded a .....
30-point win ..... was on 2/27/08 — ND 92, South Florida 49 (43 points)*
40-point win .... was on 2/27/08 — ND 92, South Florida 49 (43 points)*
50-point win ..... was on 11/20/07 - ND 94, Central Michigan 41 (53 points)
30-point loss ..... was on 3/17/02 - Tennessee 89, ND 50 (39 points) (NCAA Mideast Region Second Round at Knoxville, Tenn.)
Notre Dame shot .....
60% on FGs ..... was on 2/13/08 - 64.3% (36-56) vs. Marquette (ND 99-76)*
65% on FGs ..... was on 2/12/97 - 68.0% (34-50) vs. Boston College (ND 91-64)*
90% on FTs ..... was on 2/13/08 - 92.9% (26-28) vs. Marquette (ND 99-76)*
Notre Dame .....
won 10 games in a row ..... was from 11/20/07 thru 1/2/08 - 10 straight
won 15 games in a row ..... was from 11/17/00 thru 2/14/01 - 23 straight
won 20 games in a row ..... was from 11/17/00 thru 2/14/01 - 23 straight
lost 5 games in a row ..... was from 3/21/91 thru 11/24/91 — 5 straight (across two seasons)
   • lost 5 games in a row (one season) ..... was from 2/16/82 thru 3/6/82 — 5 straight
scored 100 points ..... was on 1/19/08 (ND 104, Georgetown 86)
    • scored 100 points at home ..... was on 11/26/02 (ND 107, Cleveland State 65)*
    • scored 100 points at a neutral site ..... was on 11/24/89 vs. Liberty (ND 113-35) (Rotary Classic at Orlando, Fla.)
    • scored 100 points & lost ..... never
allowed 100 points ..... was on 12/8/98 (Connecticut 106, ND 81)*
scored less than 50 points ..... was on 1/27/07 (Connecticut 64, ND 47)
allowed less than 50 points ..... was on 2/27/08 (ND 92, South Florida 49)*
played an overtime game ..... was on 12/5/07 (ND 86, Bowling Green 84 - ot)
    • played a multiple-overtime game ..... was on 11/30/97 (ND 93, UCLA 91 - 2ot)
rallied from a double-digit deficit to win ..... was on 2/7/07 - 12 points (29-17, 2:25, 1st) vs. Louisville (ND 64-55)*
gave up a double-digit lead and lost ..... was on 1/22/08 - 10 points (23-13, 11:53, 1st/25-15, 11:02, 1st) vs. DePaul (DPU 81-80)*
won on a "last second" shot ..... was on 12/5/07 (ND 86, Bowling Green 84 - ot - Charel Allen jumper at 0:00.8 in overtime)
lost on a "last second" shot ..... was on 1/12/02 (Villanova 60, ND 59 — Mimi Riley jumper at 0:00.4)
had five double-figure scorers ..... was on 2/27/08 (ND 92, South Florida 49) - Lindsay Schrader 17, Charel Allen 14, Brittany Mallory 14, Melissa Lechlitner 12, Melissa D'Amico 10*
had six double-figure scorers ..... was on 1/19/08 (ND 104, Georgetown 86) — Ashley Barlow 21, Brittany Mallory 15, Charel Allen 14, Melissa Lechlitner 13, Lindsay Schrader
    12, Becca Bruszewski 10, Erica Williamson 10
had seven double-figure scorers ..... was on 1/19/08 (ND 104, Georgetown 86) — Ashley Barlow 21, Brittany Mallory 15, Charel Allen 14, Melissa Lechlitner 13, Lindsay Schrader
    12, Becca Bruszewski 10, Erica Williamson 10
had no double-figure scorers ..... was on 2/8/04 (Seton Hall 51, ND 45)
had two double-figure rebounders ..... was on 2/16/08 (ND 79, Syracuse 67) — Charel Allen 12, Erica Williamson 11
had two players with "double-doubles" ..... was on 2/16/08 (ND 79, Syracuse 67) — Charel Allen (22 pts., 12 reb.) & Erica Williamson (14 pts., 11 reb.)
had three players with "double-doubles" ..... was on 1/26/05 (ND 72, St. John's 65) — Crystal Erwin (14 pts., 10 reb.), Megan Duffy (14 pts., 10 asst.) & Jacqueline Batteast (10
   pts., 10 reb.)*
had two 20-point scorers ..... was on 12/6/06 (ND 67, Purdue 58) - Breona Gray 22, Tulyah Gaines 20*
had three 20-point scorers ..... was on 1/7/99 (ND 111, West Virginia 90) — Danielle Green 28, Sheila McMillen 26, Ruth Riley 23*
had a "point-a-minute" scorer (min. 10 minutes) ..... was on 11/9/07 (ND 98, Miami-Ohio 50) — Lindsay Schrader 20 pts. in 17 min.* (Preseason WNIT First Round at Notre Dame, Ind.)
made 10 three-point field goals ..... was on 3/3/02 (Syracuse 84, ND 79) - 10-26 (38.5%) on threes (BIG EAST Championship Quarterfinal at Piscataway, N.J.)
committed 10 turnovers or less ..... was on 2/27/08 (ND 92, South Florida 49) - 10 turnovers*
committed 25 turnovers or more ..... was on 12/30/06 (Tennessee 78, ND 54) - 29 turnovers
forced 25 turnovers or more ..... was on 1/30/08 (ND 85, Providence 54) - 29 turnovers*
An Irish player had .....
25 points ..... was on 1/8/08 — Charel Allen (26) at Louisville (ND 82-74)
30 points ..... was on 1/16/07 — Charel Allen (31) vs. St. John's (ND 83-65)*
35 points ..... was on 2/22/00 - Ruth Riley (36) vs. Miami (ND 83-68)*
40 points ..... was on 1/30/99 - Ruth Riley (41) at Providence (ND 97-59) (school record)
15 rebounds ..... was on 1/13/07 - Erica Williamson (18) at South Florida (USF 87-78 - ot)
20 rebounds ..... was on 1/20/88 — Heidi Bunek (20) at DePaul (DPU 80-77)
10 assists ..... was on 2/26/05 - Megan Duffy (10) vs. West Virginia (ND 82-57)
5 blocks ..... was on 11/9/07 — Devereaux Peters (5) vs. Miami (Ohio) (ND 98-50)* (Preseason WNIT First Round at Notre Dame, Ind.)
5 steals ..... was on 1/30/08 - Charel Allen (6) vs. Providence (ND 85-54)*
a "double-double" ..... was on 3/3/08 - Ashley Barlow (18 pts., 11 reb.) at St. John's (STJ 61-51)
a "triple-double" ..... was on 2/15/90 - Sara Liebscher (17 pts., 12 reb., 10 asst.) vs. Detroit (ND 99-58)* (only triple-double in school history)
20 pts & 10 rebs ..... was on 2/16/08 - Charel Allen (22 pts., 12 reb.) at Syracuse (ND 79-67)
20 pts & 20 rebs ..... was on 1/20/88 - Heidi Bunek (25 pts., 20 reb.) at DePaul (DPU 80-77)
a 4-point play ..... was on 2/16/03 - Alicia Ratay (2:24, 1st) at Providence (ND 67-61)
a halfcourt shot ..... was on 1/2/07 — Breona Gray (0:00, 1st) at Seton Hall (ND 64-61)
An opposing player had .....
25 points ..... was on 1/19/08 — Kieraah Marlow (34), Georgetown (ND 104-86)
30 points ..... was on 1/19/08 — Kieraah Marlow (34), Georgetown (ND 104-86)
35 points ..... was on 1/16/95 — Angela Simpson (37), Northwestern State (La.) (NSU 103-93) (NWIT Semifinal at Amarillo, Texas)
10 rebounds ..... was on 3/3/08 — Monique McLean (10), St. John's (STJ 61-51)
15 rebounds ..... was on 11/24/06 - Shay Murphy (17), USC (USC 69-58)
20 rebounds ..... was on 1/8/89 - Wendy Scholtens (20), Vanderbilt (VU 86-64)
10 assists ..... was on 1/27/08 - Ketia Swanier (11), Connecticut (UCONN 81-64)*
5 blocks ..... was on 12/8/07 - Danielle Campbell (6), Purdue (ND 61-48)
5 steals ..... was on 1/13/08 - Ashley Powell (10), West Virginia (WVU 56-50)
a "double-double" ..... was on 2/10/08 — Marcedes Walker (18 pts., 14 rebs.), Pittsburgh (ND 81-66)*
a "triple-double" ..... was on 2/7/06 - Liad Suez-Karni (14 pts., 10 reb., 10 asst.), Villanova (VU 69-65 - ot)*
```







#24/rv Notre Dame 98, Miami (Ohio) 50 Preseason WNIT — First Round November 9, 2007 Joyce Center (Notre Dame, Ind.)

Miami (Ohio) (50)

Player `	min	fg-a	3fg-a	ft-a	reb	ast	pf	tp
Weynandt	11	1-3	0-0	0-0	1	0	0	2
Markwood	27	1-5	0-0	3-6	12	0	2	5
Jackson	27	2-11	1-4	4-4	3	1	4	9
Schone	36	7-19	2-9	0-0	5	2	3	16
Hawkins	25	0-6	0-2	1-2	1	1	3	1
Ridley	22	0-2	0-0	0-0	3	1	3	0
Reed	21	5-12	1-3	0-1	2	1	3	11
Dunlap	17	2-7	0-2	0-0	2	1	0	4
Ford	14	1-3	0-0	0-1	4	0	1	2
Team					9			
Totals	200	19-68	4-20	8-14	42	7	19	50

Notre Dame (98)

Player	min	fg-a	3fg-a	ft-a	reb	ast	pf	tp
Williamson	18	3-6	0-0	0-0	9	2	0	6
Gaines	20	3-8	0-0	1-4	2	5	1	7
Allen	20	4-10	0-0	0-1	6	4	3	8
Barlow	29	8-14	1-5	2-2	4	2	1	19
Schrader	17	10-12	0-0	0-0	1	3	3	20
Tsipis	5	1-1	0-0	1-2	1	0	1	3
Peters	15	2-3	0-0	2-2	8	2	3	6
Mallory	28	2-9	2-7	0-0	7	1	2	6
Lechlitner	24	4-7	2-3	0-0	1	6	0	10
Bruszewski	9	1-2	0-0	0-0	0	1	0	2
D'Amico	15	3-4	0-0	5-6	5	1	2	11
Team					5			
Totals	200	41-76	5-15	11-17	49	27	16	98

Miami (Ohio) 23 27 - 50 Notre Dame 48 50 - 98

FG Pct: Miami (Ohio) 27.9, Notre Dame 53.9. 3-PT FG Pct: Miami (Ohio) 20.0, Notre Dame 33.3. FT Pct: Miami (Ohio) 57.1, Notre Dame 64.7. Turnovers: Miami (Ohio) 23, Notre Dame 12. Blocked Shots: Miami (Ohio) 2, Notre Dame 8 (Peters 5). Steals: Miami (Ohio) 8 (Reed 3), Notre Dame 8 (Barlow, Mallory 2). Attendance: 6,034.

NOTES: Notre Dame runs its record in season openers to 23-8 (.742) all-time, including 18-3 (.857) in the Muffet McGraw era, and picks up its 13th consecutive season-opening win, which coincides exactly with the program's membership in the BIG EAST Conference ... McGraw earned her 450th win at Notre Dame on Friday night (450-179, 715), while the Irish collected the 300th home victory in program history (300-79, 809 - all played at the Joyce Center) ... the Irish improve to 2-4 all-time against Miami (Ohio), earning their first win over the RedHawks since a 64-59 victory on Dec. 10, 1982, also at the Joyce Center ... the 98 points scored, 50 points allowed and 48-point margin of victory all were series bests for either team ... the 48-point spread also wan the Irish teach the Nation Proposition March 17, 2001, when the was the largest for Notre Dame since March 17, 2001, when the Irish defeated Alcorn State at home, 98-49 in the first round of the NCAA Tournament ... Notre Dame's 98 points represented its highest offensive output since Nov. 26, 2002, when the Irish opened the season with a 107-65 win over Cleveland State at the Joyce Center ... Notre Dame also posted the most points by one team in a Preseason WNIT game since 2000, when Virginia opened with a 100-61 victory over Mount St. Mary's ... Notre Dame's 41 field goals made were a Preseason WNIT record (previous: 39 by Texas A&M vs. Lamar in 1995 and Connecticut vs. North Carolina in 2001) and the most for the Irish since that 2002 win over Cleveland State when they made 42 shots ... Notre Dame dished out 27 assists, only one off the Preseason WNIT record ... the Irish had all 11 players in uniform score against Miami (Ohio), the first time they have gotten everyone into the scorebook since Dec. 28, 2006 in a 94-55 conquest of Prairie View A&M Notre Dame has won 14 consecutive games against current Mid-American Conference schools and is 31-14 (.689) all-time against the MAC, including a 20-4 (.833) home record ... junior guard Lindsay Schrader posted her first career "point-a-minute" game and the first by a Notre Dame player (minimum 10 minutes) since Nov. 10, 2006, when current senior center Melissa D'Amico had 16 points in 15 minutes of a season-opening 88-66 win over Central Michigan at the Joyce Schräder also chalked up her fourth career 20-point game and first since her last meaningful contest, a career-high 29-point performance against Boston College in the first round of the 2006 NCAA Tournament ... senior center Erica Williamson earned her first career start.

2

#23/25 Notre Dame 78, Western Kentucky 59
Preseason WNIT — Quarterfinal
November 13, 2007
Joyce Center (Notre Dame, Ind.)

Western Kentucky (59)

Player	min	fg-a	3fg-a	ft-a	reb	ast	pf	tp
Duck	26	2-5	0-0	3-3	2	1	4	7
Kelly	21	1-7	1-1	4-4	4	2	5	7
Rich	38	6-13	1-7	2-2	5	0	0	15
Brown	17	2-4	0-1	0-0	0	3	2	4
Marshall	26	1-4	1-2	2-2	10	3	2	5
McNear	12	0-0	0-0	0-0	2	1	3	0
Faulkner	14	1-2	0-1	1-2	3	0	0	3
Muna	8	0-2	0-0	0-0	0	0	1	0
Thomas	14	2-4	0-0	0-1	2	1	1	4
Ballinger	24	6-14	0-2	2-4	7	1	1	14
Team					2			
Totals	200	21-55	3-14	14-18	37	12	20	59

Notre Dame (78)

Noue Dan	10 (10	"						
Player	min	fg-a	3fg-a	ft-a	reb	ast	pf	tp
Williamson	17	1-2	0-0	0-0	4	1	4	ż
Gaines	30	2-4	0-0	2-2	3	5	1	6
Allen	33	8-18	0-3	0-2	6	2	0	16
Barlow	25	5-8	3-4	5-6	3	1	4	18
Schrader	23	2-11	1-1	3-4	6	1	2	8
Tsipis	2	0-1	0-1	0-0	0	0	0	0
Peters	22	2-8	0-0	0-0	8	0	4	4
Mallory	11	2-4	0-2	0-0	0	0	3	4
Lechlitner	26	4-7	0-2	4-5	1	2	1	12
Bruszewski	2	0-0	0-0	0-0	0	0	0	0
D'Amico	9	4-5	0-0	0-0	2	0	1	8
Team					7			
Totals	200	30-68	4-13	14-19	40	12	20	78

Western Kentucky 23 36 - 59 Notre Dame 50 28 - 78

FG Pct: Western Kentucky 38.2, Notre Dame 44.1. 3-PT FG Pct: Western Kentucky 21.4, Notre Dame 30.8. FT Pct: Western Kentucky 77.8, Notre Dame 73.7. Turnovers: Western Kentucky 26, Notre Dame 15. Blocked Shots: Western Kentucky 2, Notre Dame 4 (Peters 2). Steals: Western Kentucky 7 (Kelly, Rich 2), Notre Dame 14 (Allen, Lechlitner 4). Technical Foul: WKU bench. Attendance: 5,250.

NOTES: Notre Dame improves to 9-1 all-time in the Preseason WNIT and advances to the semifinals of the tournament for the third time in as many appearances (also 1996 and 2004) ... the Irish now are 35-5 (.875) against first-time opponents since joining the BIG EAST Conference (1995-96) and 15-1 (.938) since the start of the 2000-01 season, with an 8-0 home record and current 10-game winning streak ... Notre Dame did not trail at any point against Western Kentucky, and with the exception of a 3-3 tie for a 22-second span in the first half against WKU (18:21 to 17:59), the Irish have been ahead from wire-to-wire in their first two games this season ... working back to the two exhibition games, Notre Dame has had four different players from three different classes lead the team in scoring this season — sophomore center Erica Williamson (Southern Indiana), senior guard Tulyah Gaines (Hillsdale), junior guard Lindsay Schrader (Miami-Ohio) and sophomore guard Ashley Barlow (Western Kentucky) ... sophomore guard Melissa Lechlitner tied her career high with four steals, matching the mark she originally set on Dec. 28, 2006 vs. Prairie View A&M ... during the past 18 regular-season games (dating back to last season), Notre Dame has not committed more than 19 turnovers in a game, including 15 or fewer in its last four outings.

GAME 3

#3 Maryland 75, #23/25 Notre Dame 59 Preseason WNIT — Semifinal November 16, 2007 Comcast Center (College Park, Md.)

Notre Dame (59)

Player	min	fg-a	3fg-a	ft-a	reb	ast	pf	tp
Williamson	14	2-3	0-0	0-0	1	2	1	4
Gaines	27	3-10	0-3	0-1	2	2	1	6
Allen	26	7-15	1-5	1-1	5	1	1	16
Barlow	12	0-1	0-1	2-2	0	0	3	2
Schrader	33	5-13	0-0	0-3	8	0	1	10
Peters	34	6-15	0-0	0-0	6	0	0	12
Mallory	17	0-5	0-3	1-2	1	1	2	1
Lechlitner	20	2-5	0-0	0-0	0	1	2	4
Bruszewski	11	2-8	0-0	0-0	7	2	3	4
D'Amico	6	0-0	0-0	0-0	0	0	0	0
Team					5			
Totals	200	27-75	1-12	4-9	35	9	14	59

Maryland (75)

widi yidi id	(, 0)							
Player	min	fg-a	3fg-a	ft-a	reb	ast	pf	tp
Coleman	33	4-13	4-7	0-0	8	4	2	12
Perry	29	1-5	0-0	1-2	8	0	4	3
Strickland	23	3-8	2-4	0-0	5	1	1	8
Harper	29	6-9	0-0	5-5	13	3	2	17
Toliver	34	10-15	5-7	0-0	2	7	4	25
Lyons	9	0-0	0-0	0-0	1	0	0	0
Newman	28	2-3	1-1	1-1	4	3	2	6
Mingo	15	1-4	0-1	2-2	4	0	1	4
Team					1			
Totals	200	27-57	12-20	9-10	46	18	16	75

Notre Dame 32 27 - 59 Maryland 38 37 - 75

FG Pct: Notre Dame 36.0, Maryland 47.4. 3-PT FG Pct: Notre Dame 8.3, Maryland 60.0. FT Pct: Notre Dame 44.4, Maryland 90.0. Turnovers: Notre Dame 3, Maryland 15. Blocked Shots: Notre Dame 3 (Peters 2), Maryland 5 (Harper 3). Steals: Notre Dame 7 (Mallory 3), Maryland 0. Attendance: 5,596.

NOTES: Notre Dame suffers just its second loss in 11 Preseason WNIT games all-time; both losses have comes in the tournament semifinals at the hands of the nation's third-ranked team (Tennessee in 1996; Maryland in 2007) ... the Irish also lose for just the third time in 21 regular-season tournament games, dating back to the start of the 1996-97 season (the other loss came in overtime at 20th-ranked Colorado in the 2003 WBCA Classic title game) ... Notre Dame set a school record with only three turnovers against Maryland, two of which occurred on offensive fouls; the previous school record for fewest giveaways was six on Feb. 12, 2006 at DePaul ... Maryland also became the first Irish opponent ever to go an entire game without a single steal ... the Terrapins are one of 11 other NCAA champions Notre Dame has played at some point (either before or after they won the title); Baylor (2005) remains the only national champion the Irish have never faced ... Notre Dame is 15-16 (484) all-time in road openers — 12-9 (.571) in the Muffet McGraw era — and has lost its first road test the past two seasons ... freshman forward Devereaux Peters registered her first career double-digit scoring game ... sophomore guard Ashley Barlow had an abbreviated night, first getting saddled with a pair of fouls two seconds apart in the opening 2:16, then leaving for good when she was shaken up in a collision under the basket midway through the second half.







GAME

#23/24 Notre Dame 94, Central Michigan 41 November 20, 2007 Rose Arena (Mount Pleasant, Mich.)

Notre Dame (94)

Player	min	fg-a	3fg-a	ft-a	reb	ast	pf	tp
Williamson	9	3-6	0-0	0-0	2	1	1	6
Gaines	26	5-8	1-1	0-0	1	3	1	11
Allen	28	2-6	0-1	2-2	7	2	2	6
Barlow	18	5-9	0-1	2-3	11	1	3	12
Schrader	24	5-8	0-0	0-2	5	1	0	10
Tsipis	6	0-1	0-0	2-2	1	1	0	2
Peters	14	2-4	0-0	0-0	7	2	2	4
Mallory	16	3-6	2-5	0-0	4	1	4	8
Lechlitner	23	4-8	1-4	3-3	3	3	2	12
Bruszewski	20	6-9	0-0	1-2	4	1	2	13
D'Amico	16	3-3	0-0	4-5	4	1	0	10
Team					3			
Totals	200	38-68	4-12	14-19	52	17	17	94

Central Michigan (41)

D1		`,`,	~*	••				
<u>Player</u>	min	fg-a	3fg-a	ft-a	reb	ast	pf	tp
Westover	19	1-2	0-0	0-0	5	0	4	2
Houghton	27	3-8	0-1	1-1	2	1	2	7
Long	22	4-11	0-3	0-1	5	0	2	8
Holman	36	0-7	0-3	1-3	2	0	1	1
Chan	21	1-6	0-3	4-4	2	2	1	6
Verhoff	9	0-3	0-1	0-0	0	0	0	0
Wilson	16	3-7	1-2	0-2	1	0	0	7
Luckett	28	3-14	0-0	0-0	9	0	4	6
Armstrong	18	2-4	0-0	0-0	3	0	4	4
Ramsey	4	0-1	0-0	0-0	0	0	1	0
Team					3			
Totals	200	17-63	1-13	6-11	32	3	19	41

Notre Dame 48 46 - 94 Central Michigan 19 22 - 41

FG Pct: Notre Dame 55.9, Central Michigan 27.0. 3-PT FG Pct: Notre Dame 33.3, Central Michigan 7.7. FT Pct: Notre Dame 73.7, Central Michigan 54.5. Turnovers: Notre Dame 15, Central Michigan 2. Blocked Shots: Notre Dame 8 (Peters 3), Central Michigan 2. Steals: Notre Dame 10 (Schrader 3), Central Michigan 3. Attendance: 771.

NOTES: The 53-point win was the largest for Notre Dame since March 4, 2001, when the Irish defeated Georgetown, 89-33 in a BIG EAST Conference Championship quarterfinal at Storrs, Conn. ... the winning margin also is the second-largest ever recorded by a Notre Dame squad on an opponent's floor — largest of the 21-year Muffet McGraw era — and exceeded only by an 84-27 win at Valparaiso on Jan. 21, 1982 ... the Irish posted their highest point total in a true road game since Jan. 30, 1998, when they posted a 97-59 win at Providence ... Notre Dame had six double-figure scorers in a game for the first time since Nov. 12, 2004, when the Irish also had six double-digit producers against Illinois State in the first round of the Preseason WNIT at the Joyce Center ... Notre Dame shot a blistering .559 from the field, its best field goal percentage since Jan. 4, 2006, when the Irish shot an even 56 percent in a 66-63 loss at St. John's ... Notre Dame held an opposing team without a single double-digit scorer for the first time since Jan. 2, 2005, when the Irish defeated Seton Hall, 54-33 at the Joyce Center (SHU's leading scorer that night was Heta Korpivaara with seven points)... Notre Dame allowed only 41 points, its best defensive effort since March 1, 2005 (a 41-35 win at Seton Hall)... CMU's 19 first-half points matched last year's season-low by a Notre Dame opponent, established by Prairie View A&M on Dec. 28, 2006 at the yce Center ... the Irish picked up their 15th consecutive win over a Mid-American Conference opponent, a streak that dates back to 1995 ... Notre Dame continued an impressive run of balanced production, as freshman forward Becca Bruszewski became the sixth different player (counting both exhibitions) to lead the team in scoring this season; what's more, sophomore guard Ashley Barlow became the fifth different Irish player to lead the squad barriow became the find underlin limit player to be dut he squae in rebounding (only freshman forward Devereaux Peters has had multiple team-high rebounding nights vs. Hillsdale and Western Kentucky) ... Barlow's 11 rebounds were a career high, one more than her previous best that she'd set twice before (most recently vs. California on March 18, 2007 in the first round of the NCAA Tournament) ... Barlow's double-double was the second of her career, following a 19-point, 10-rebound effort in an overtime win s. Bowling Green on Nov. 13, 2006 at the Joyce Center ... senior guard Tulyah Gaines knocked down her first career three-pointer guard tright claims knocked down his career inter built and at Central Michigan ... in each of Notre Dame's three wins this season, the Irish have not trailed for a single second, and have been tied for a total of 22 seconds after the first basket has been scored (3-3 vs. WKU on Nov. 13).



#23/24 Notre Dame 88, Boston College 58 November 24, 2007 Joyce Center (Notre Dame, Ind.)

Boston College (58)

Player	min	fg-a	3fg-a	ft-a	reb	ast	pf	tp
Miles	12	2-4	1-1	0-0	1	2	1	5
Swords	34	3-7	0-0	5-6	9	1	4	11
Brown	29	3-9	0-3	2-2	4	1	4	8
Thoman	13	1-2	0-0	0-0	1	1	3	2
Picco	25	1-4	0-2	0-0	0	2	0	2
Jones	10	0-0	0-0	0-0	1	2	1	0
Pratt	4	0-1	0-1	0-0	1	0	0	0
Kentish	2	0-0	0-0	0-0	0	0	0	0
Rusin	19	2-4	0-0	1-2	3	0	1	5
Johnson	26	0-5	0-1	7-8	3	3	4	7
Whitehurst	2	0-0	0-0	0-0	1	0	1	0
Murphy	22	7-12	0-0	4-4	10	1	4	18
Wilson	2	0-0	0-0	0-0	0	0	0	0
Team					6			
Totals	200	19-48	1-8	19-22	40	13	23	58

Notre Dame (88)

Notice Daine (66)								
Player	min	fg-a	3fg-a	ft-a	reb	ast	pf	tp
D'Amico	14	2-4	0-0	0-0	4	1	1	4
Gaines	24	3-5	0-0	0-0	0	3	3	6
Allen	29	5-12	0-2	5-6	1	8	1	15
Barlow	24	4-9	1-3	4-4	7	3	2	13
Schrader	28	7-12	0-0	2-6	8	1	1	16
Tsipis	3	0-0	0-0	0-0	0	0	0	0
Peters	18	2-4	0-0	0-0	2	3	3	4
Mallory	14	4-10	2-6	3-4	1	0	1	13
Lechlitner	22	1-6	0-2	0-0	3	1	0	2
Bruszewski	11	4-5	0-0	2-5	5	0	3	10
Williamson	13	2-6	0-0	1-2	5	0	3	5
Team					1			
Totals	200	34-73	3-13	17-27	37	20	18	88

Boston College 30 28 - 58 Notre Dame 46 42 - 88

FG Pct: Boston College 39.6, Notre Dame 46.6. 3-PT FG Pct: Boston College 12.5, Notre Dame 23.1. FT Pct: Boston College 86.4, Notre Dame 63.0. Turnovers: Boston College 33, Notre Dame 13. Blocked Shots: Boston College 2, Notre Dame 2. Steals: Boston College 5 (Brown 2), Notre Dame 21 (Allen 5). Attendance: 5,960.

NOTES: Notre Dame posts its largest win in the 16-game series with Boston College, topping an 80-51 victory on Jan. 6, 1996... the Irish improve to 11-5 all-time against the Eagles, including an 8-0 record at the Joyce Center ... Notre Dame has yet to trail in any of its four wins this season, three of which have come by 30+points (and ND had a 32-point lead midway through the second half of its 78-59 win over Western Kentucky on Nov. 13) ... the Irish now are 19-1 (.950) at home against current ACC members in the Muffet McGraw era (1987-present) ... Notre Dame had five double-figure scorers for the second consecutive game ... the Irish forced a season-high 33 turnovers, their best effort since Feb. 25, 2004, when they caused 37 turnovers in a 93-58 home win over #21/19 Miami (Fla.) ... Notre Dame had a season-high 21 steals, the most thefts for the Irish in a game since Dec. 13, 1997, when they had 22 steals in a 73-50 win over South Florida at the Joyce Center (school record is 29, set twice and most recently on Jan. 31, 1992 at Saint Louis) ... Notre Dame has not committed more than 15 turnovers in a game this season and has had a positive assist-to-turnover ratio in four of five games (only blemish was Nov. 13 vs. WKU) ... since Maryland made 12-of-20 three-pointres in Notre Dame's only loss on Nov. 16, the Irish have held their last two opponents (Central Michigan and Boston College) to a combined 2-of-21 (.095) from beyond the arc ... junior guard Lindsay Schrader became the first Irish player this season to lead the team in scoring more than once — Notre Dame had seen four different players lead it in scoring in its first four games ... senior guard Charel Allen moved into 19th place on the Irish all-time scoring list with 1,114 points, passing Danielle Green (1,106 from 1995-2000), who happened to be in attendance at the BC game ... Allen also recorded a career-high eight assists, two more than her previous best that she set twice (most recently at Villanova on Feb. 13, 2007) ... in addition, Allen tied her career high with five steals, a mark she's set three times previously (most recently at Marquette on Jan. 23, 2007) ... freshman guard Brittany Mallory scored a season-high 13 points, becoming the ninth different Notre Dame player to score in double digits this season.



#22/23 Notre Dame 93, Canisius 47 November 27, 2007 Joyce Center (Notre Dame, Ind.)

Canisius (47)

Player	min	fg-a	3fg-a	ft-a	reb	ast	pf	tp
Williams	20	1-3	0-0	1-2	7	1	3	3
Buetow	31	4-7	0-0	2-2	3	1	3	10
Russell	30	1-9	1-4	4-4	3	1	3	7
Cavo	32	3-8	2-3	2-2	2	0	0	10
Lucas	29	1-6	1-4	0-1	1	1	2	3
Drysdale	23	2-4	1-2	1-3	4	2	4	6
Mullins	16	3-5	0-1	1-2	2	3	3	7
Radke	12	0-2	0-0	0-0	1	0	1	0
Milligan	7	0-0	0-0	1-3	1	1	1	1
Team					4			
Totals	200	15-44	5-14	12-19	28	10	20	47

Notre Dame (93)

Notre Dame

HOU DUIL		-,							
Player	min	fg-a	3fg-a	ft-a	reb	ast	pf	tp	
D'Amico	9	1-4	0-0	0-0	3	0	3	2	
Gaines	19	2-2	0-0	0-2	2	2	4	4	
Allen	21	7-10	1-1	2-2	5	3	0	17	
Barlow	24	5-9	2-4	6-6	7	6	2	18	
Schrader	24	5-10	0-1	0-2	6	4	0	10	
Tsipis	5	0-0	0-0	2-2	2	1	0	2	
Peters	27	5-10	0-0	2-3	6	2	3	12	
Mallory	22	4-12	2-6	0-1	6	3	2	10	
Lechlitner	19	3-6	1-3	0-0	0	2	2	7	
Bruszewski	18	3-5	0-0	0-0	3	1	1	6	
Williamson	12	2-4	0-0	1-3	3	1	2	5	
Team					3				
Totals	200	37-72	6-15	13-21	46	25	19	93	
Canisius		22 25	_	47					

FG Pct: Canisius 34.1, Notre Dame 51.4. 3-PT FG Pct: Canisius 35.7, Notre Dame 40.0. FT Pct: Canisius 63.2, Notre Dame 61.9. Turnovers: Canisius 29, Notre Dame 16.BlockedShots: Canisius 2, Notre Dame 4 (Peters 3). Steals: Canisius 7 (Cavo, Lucas 2), Notre Dame 16 (Barlow 4). Attendance: 5,593.

NOTES: Notre Dame has won three consecutive games by at least 30 points for the first time since Jan. 20-30, 1999, when the Irish strung together four such victories against Seton Hall (87-47), St. John's (99-60), Syracuse (94-61) and Providence (97-59)... Notre Dame also posted its third consecutive game with at least 88 points, the first time that's happened since the last three games of that aforementioned series from Jan. 23-30, 1999... the Irish had five double-figure scorers for the third consecutive game, the first time they've done that since at least the 1989-90 season (further research pending)... for the third time in six games this season, all 11 Notre Dame players on the roster scored points (also vs. Miami-Ohio and Central Michigan)... the Irish forced at least 25 turnovers for the third time this season (also Western Kentucky and Boston College)... Notre Dame registered double-digit steals for the third consecutive game and fourth time this season — in the past three games, the Irish are averaging 15.7 steals per game ... Notre Dame knocked down a season-high six three-pointers on a season-best .400 three-point percentage ... the Irish shot better than 50 percent for the third time this season (also Miami-Ohio and Central Michigan)... Notre Dame has limited its last three opponents to an average of 48.7 points per game and a .200 three-point percentage (7-of-35) ... the Irish now are 22-0 all-time at home (41-3 overall) against New York schools ... Notre Dame has won 16 of its last 17 games (11 in a row) vs. first-time opponents, including a perfect 9-0 record at home in that time (2000-01 to present) ... senior guard Carle Allen scored a season-high 17 points ... sophomore guard Ashley Barlow dished out a career-high six assists, topping her old mark of four dimes, set on four occasions (most recently vs. California in the first round of the NCAA Tournament on March 18, 2007) ... junior guard Lindsay Schrader tied her career high with four assists, the fifth time she's had that total (most recen







#22/23 Notre Dame 77, Michigan 46 December 2, 2007 Joyce Center (Notre Dame, Ind.)

Michigan (46)

Player	min	fg-a	3fg-a	ft-a	reb	ast	pf	tp
Walker	31	0-6	0-2	5-6	5	0	0	5
Phillips	16	3-6	0-1	3-4	8	3	5	9
Clement	40	1-6	1-4	2-2	2	2	2	5
Minnfield	36	2-5	2-2	3-4	6	3	2	9
Cooper	39	4-10	2-7	1-2	8	0	2	11
Skrba	10	0-1	0-0	3-4	1	0	2	3
Benson	24	2-10	0-6	0-0	0	0	0	4
Queen	4	0-0	0-0	0-1	0	0	0	0
Team					0			
Totals	200	12-44	5-22	17-23	30	8	13	46

Notre Dame (77)

Dan		٠,						
Player	min	fg-a	3fg-a	ft-a	reb	ast	pf	tp
D'Amico	19	3-6	0-0	0-0	4	0	1	6
Gaines	21	6-7	1-1	2-2	3	4	2	15
Allen	28	8-11	1-1	2-2	7	5	1	19
Barlow	27	1-5	0-2	2-2	3	3	4	4
Schrader	25	5-11	0-0	1-2	3	1	0	11
Tsipis	4	1-1	1-1	0-0	0	0	1	3
Peters	15	5-6	0-0	0-0	4	1	4	10
Mallory	19	3-10	1-6	0-0	0	1	4	7
Lechlitner	21	0-2	0-1	0-0	3	4	1	0
Bruszewski	11	0-1	0-0	0-0	2	0	1	0
Williamson	10	1-2	0-0	0-0	1	0	2	2
Team					6			
Totals	200	33-62	4-12	7-8	36	19	21	77
Michigan		10 20	,	16				

Michigan 18 28 - 46 Notre Dame 33 44 - 77

FG Pct: Michigan 27.3, Notre Dame 53.2. 3-PT FG Pct: Michigan 22.7, Notre Dame 33.3. FT Pct: Michigan 73.9, Notre Dame 87.5. Turnovers: Michigan 22, Notre Dame 11. Blocked Shots: Michigan 1, Notre Dame 1. Steals: Michigan 5 (Cooper 4), Notre Dame 13 (Gaines, Peters 3). Attendance: 10,825.

NOTES: Notre Dame posted its fourth consecutive 30-point win, matching its string from Jan. 20-30, 1999 ... the Irish have allowed more than 60 points in a game just once this season, and have held three of their last four opponents (and four of seven this year) to 50 points or less ... Notre Dame just missed having five double-digit scorers for the fourth consecutive game; however, the Irish have had at least three score in double figures in all seven contests and at least four do so on four occasions ... Notre Dame registered double-digit steals for the fourth consecutive game and fifth time this year ... the Irish have been shooting lights out in their last four games, topping 50 percent in three of those outings and posting a combined .516 (142-of-275) from the floor ... the Irish also logged a positive assist-to-turnover ratio for the sixth time in seven games this year and raised their season A/TO ratio to 1.52 (129 assists, 85 turnovers) ... Notre Dame matches its longest series winning streak against Michigan (three) and has taken five of the past six against the Wolverines, opening up a 9-6 series lead on UM ... the 31-point margin just missed being the largest for the Irish in the series, topped only by an 88-54 victory on March 19, 2001 in the second round of the NCAA Tournament at the Joyce Center ... Notre Dame also picks up its eighth win in the past 12 games against the Big Ten Conference ... the Irish hald Michigan to an opponent season-low 18 points in a half (previous low was 19 by Central Michigan in the first half on Nov. 20) ... in its six victories this season, Notre Dame has not trailed by more than three points at any time, with the early 5-2 deficit vs. Michigan (18:10, 1st half) representing the furthest the Irish have trailed in a win ... senior guards Charel Allen and Tulyah Gaines registered season-high point totals (19 for Allen, 15 for Gaines) ... Allen is shooting 15-for-21 (.714) from the floor in the past two games ... Allen also moved into a tie for 18th place on the Irish car

pulling even with former teammate Courtney LaVere (2002-06) ... Gaines is connecting at a .727 clip (16-of-22) from the field in her last four games, and knocked down her second career three-pointer vs. Michigan ... senior walk-on guard Amanda Tsipis canned her first career triple against the Wolverines and tied her career high with three points ... the Joyce Center crowd of 10,825 was the fourth-largest in program history, as well as the fourth of 10,000+ fans in school annals.



#16/20 Notre Dame 86, Bowling Green 84 (OT) December 5, 2007 Anderson Arena (Bowling Green, Ohio)

Notre Dame (86)

Player	min	fg-a	3fg-a	ft-a	reb	ast	pf	tp
D'Amico	6	1-2	0-0	0-0	0	0	1	2
Gaines	20	1-4	0-0	1-2	2	6	4	3
Allen	38	6-13	1-2	4-4	7	2	3	17
Barlow	25	4-9	0-1	2-3	3	2	5	10
Schrader	40-	7-13	0-0	3-4	12	1	1	17
Peters	31	6-11	0-0	2-3	4	0	4	14
Mallory	23	3-7	2-5	4-4	3	0	1	12
Lechlitner	30	2-8	1-4	4-6	1	4	1	9
Bruszewski	6	0-0	0-0	0-0	1	0	1	0
Williamson	6	1-1	0-0	0-0	1	0	0	2
Team					3			
Totals	225	31-68	4-12	20-26	37	15	21	86

Bowling Green (84)

Bowling Green (64)								
Player	min	fg-a	3fg-a	ft-a	reb	ast	pf	tp
Murdaugh	29	5-10	0-0	4-4	5	1	4	14
Breske	43	3-9	0-0	4-4	7	2	1	10
Prochaska	24	6-7	5-5	1-1	6	2	5	18
Goldsberry	34	1-4	0-1	4-4	3	4	3	6
Achter	41	6-11	1-2	7-9	4	7	3	20
Pontius	12	2-4	2-3	3-4	1	1	0	9
Taylor	10	1-3	0-2	0-0	0	1	0	2
Albert	6	0-0	0-0	0-0	0	0	0	0
Uhl	4	0-1	0-1	0-0	2	0	1	0
Clapper	14	2-4	1-3	0-0	2	0	1	5
Bugher	8	0-2	0-1	0-0	1	0	0	0
Team					1			
Totals	225	26-55	9-18	23-26	32	18	18	84

Notre Dame 39 35 12 - 86 Bowling Green 37 37 10 - 84

FG Pct: Notre Dame 45.6, Bowling Green 47.3. 3-PT FG Pct: Notre Dame 33.3, Bowling Green 50.0. FT Pct: Notre Dame 76.9, Bowling Green 88.5. Turnovers: Notre Dame 11, Bowling Green 15. Blocked Shots: Notre Dame 6 (Peters 4), Bowling Green 2 (Breske 2). Steals: Notre Dame 10 (Peters 3), Bowling Green 4 (Achter 2). Technical Fouls: Allen (ND), BG bench. Attendance: 2,228.

NOTES: Notre Dame and Bowling Green go to overtime for the second consecutive year, following last season's 85-81 Irish win at the Joyce Center (also the last ND win in OT) ... Notre Dame now has had at least one overtime game in each of the past five seasons (2003-04 to present)... the Irish move back above the .500 mark in overtime games during their 31-year history, improving to 15-14 (.517) when playing bonus basketball; Notre Dame also is now 6-6 all-time in true road OT games and wins its first overtime game away from the Joyce Center since Feb. 25, 2006 (frontically also in the state of Ohio — 75-66 at Cincinnatt) ... Bowling Green becomes the seventh Notre Dame opponent to play multiple overtime games against the Irish and just the second that Notre Dame has defeated in OT more than once ... senior guard Chare Allen's jumper with 00.8 seconds left was the first game-winning last-second shot for Notre Dame since Jan. 10, 2006, when Megan Duffy converted an off-handed layup at the horn in overtime to defeat Marquette, 67-65 at the Joyce Center ... Notre Dame now is 4-0 all-time against Bowling Green and has scored at least 85 points in each game against the Falcons ... the Irish also snapped Bowling Green's 13-game home non-conference winning streak, which dated back to the 2003-04 season ... the Irish pick up their 16th consecutive win against a current Mid-American Conference school, dating back to March 10, 1995 when Notre Dame dropped an 87-64 decision at Northern Illinois in the semifinals of the Midwestern Collegiate Conference Tournament ... Notre Dame handed head coach Muffet McGraw a nice birthday present, improving to 4-1 on Dec. 5 since McGraw arrived in South Bend 21 seasons ago ... the Irish had five double-figure scorers for the fourth time in the past five games ... Allen moved into sole possession of 18th place on the Notre Dame career scoring list with 1,167 points, breaking a tie with former teammate Courtney LaVere (1,150 from 2002-06) ... junior guard Lindsay Schrader notched her third career double-double and first since Dec. 17, 2005, when she had 10 points and 10 rebounds against Arkansas State in the opening round of the Duel in the Desert at Las Vegas ... freshman forward Devereaux Peters tossed in a season-high 14 points, cracking double figures for the third consecutive game, and she blocked four shots (her fourth game this year with three or more rejections) ... freshman guard Brittany Mallory had 10 of her 12 points in the first half and scored in double figures for the third time in four games ... senior guard Tulyah Gaines dished out a season-high six assists without a single turnover despite dodging foul trouble much of the night.



#16/20 Notre Dame 61, Purdue 48 December 8, 2007 Mackey Arena (West Lafayette, Ind.)

Notre Dame (61)

Player	min	fg-a	3fg-a	ft-a	reb	ast	pf	tp
D'Amico	13	1-2	0-0	0-0	1	0	0	2
Gaines	28	3-7	0-0	0-1	1	1	1	6
Allen	32	5-13	0-3	0-0	8	6	2	10
Barlow	34	6-11	3-6	7-7	3	2	2	22
Schrader	29	3-8	0-0	2-2	10	1	0	8
Tsipis	1	0-0	0-0	0-0	0	0	0	0
Peters	15	2-5	0-0	1-1	6	0	3	5
Mallory	11	0-3	0-3	0-0	1	4	0	0
Lechlitner	17	2-4	0-0	0-0	0	1	1	4
Bruszewski	16	2-2	0-0	0-0	2	0	2	4
Williamson	4	0-0	0-0	0-2	0	0	0	0
Team					4			
Totals	200	24-55	3-12	10-13	36	15	11	61

Purdue (48)

i didde (T	ر,							
Player	min	fg-a	3fg-a	ft-a	reb	ast	pf	tp
Bogdanova	30	3-8	1-4	3-4	3	2	1	10
Freeman	40	1-9	1-3	2-4	11	1	2	5
France	33	5-9	1-2	0-0	2	1	2	11
Campbell	36	5-13	0-0	3-3	7	3	2	13
Malone	39	2-10	1-4	0-0	3	4	3	5
Mioton	4	0-2	0-0	0-0	1	0	2	0
Clark	1	0-0	0-0	0-0	0	0	0	0
Dildine	3	0-1	0-0	0-0	1	0	0	0
Woods	14	2-7	0-1	0-0	4	1	0	4
Team					7			
Totals	200	18-59	4-14	8-11	39	12	12	48

Notre Dame 20 41 - 61 Purdue 25 23 - 48

FG Pct: Notre Dame 43.6, Purdue 30.5. 3-PT FG Pct: Notre Dame 25.0, Purdue 28.6. FT Pct: Notre Dame 76.9, Purdue 72.7. Turnovers: Notre Dame 18, Purdue 22. Blocked Shots: Notre Dame 1, Purdue 7 (Campbell 6). Steals: Notre Dame 16 (Barlow 5), Purdue 12 (Campbell, Freeman, Malone 3). Attendance: 9,533.

NOTES: Notre Dame picks up its first win in 10 career visits to Purdue's Mackey Arena; Illinois' Assembly Hall and LSU's Pete Maravich Assembly Center are the only current arenas where the Irish have never won (minimum of two games played) ... the Irish stretch their winning streak to six games, matching their longest success runs in the past two seasons (six wins to open the 2005-06 season; six wins from Feb. 4-21, 2007) ... Notre Dame posts back-to-back series wins over Purdue for the second time 21-game rivalry, duplicating the feat it originally pulled off during the 2000-01 national championship season (regular season and NCAA title game wins) ... for the second consecutive meeting, the Irish held the Boilermakers to their lowest offensive output in the series, trumping last year's 67-58 win with this season's 61-48 conquest ... Notre Dame earns its ninth win in the past 13 games against Big Ten Conference schools and sweeps a pair from that league this season (also defeated Michigan, 77-46 on Dec. 2 at the Joyce Center) ... the Irish now have held seven of their nine opponents to fewer than 60 points (five to 50 or less) ... Notre Dame now has won nine of its last 12 games against in-state opponents ... for the second time all season (first since WKU on Nov. 13), Notre Dame had a negative assist/turnover ratio with 15 assists and a season-high 18 turnovers ... the Irish trailed at halftime for only the second time this year (also 38-32 at #3 Maryland on Nov. 16) ... Notre Dame was held to a season-low 20 points in the first half ... the Irish registered double-digit steals for the sixth consecutive game and seventh time this year ... Notre Dame played the 900th game in program history, improving to 621-279 (.690) in less than 31 seasons ... sophomore guard Ashley Barlow scored a career-high 22 points, one more than her previous best that she set on two occasions (most recently at DePaul on Feb. 26, 2007) ... Barlow's 22 points also were the most by an Irish 20, 2007 ... Barlows 22 points also were the most by an insti-player this season ... in addition, Barlow's five steals were one shy of her career high, set against Western Michigan on Nov. 19, 2006 ... junior guard Lindsay Schrader posted her second consecutive double-digit rebounding night after a 12-board effort three days earlier at Bowling Green ... freshman guard Brittany Mallory dished out a season-high four assists, one more than her previous best against Canisius on Nov. 27.







10 table

#17 Notre Dame 94, Valparaiso 56 December 12, 2007 Joyce Center (Notre Dame, Ind.)

Valparaiso	(56)							
Player	min	fg-a	3fg-a	ft-a	reb	ast	pf	tp
Litka	27	6-9	3-5	2-2	5	0	2	17
Ott	25	2-3	1-2	1-1	0	0	3	6
Emig	19	2-4	0-0	0-0	0	0	2	4
Kulaga	26	3-9	0-1	3-4	3	7	0	9
Hochstetler, La	ı. 15	1-3	0-0	1-1	1	0	4	3
Helenius	5	1-2	0-0	0-0	0	0	0	2
Ray	18	1-4	1-1	4-6	0	1	3	7
Hochstetler, Le	. 14	0-0	0-0	0-0	0	0	0	0
Thomas	5	0-1	0-0	0-0	0	0	0	0
Peller	13	1-2	0-0	2-2	2	1	0	4
Farris	20	1-4	0-0	0-0	2	1	3	2
Varner	13	1-4	0-1	0-0	4	1	3	2
Team					5			

200 19-45 5-10 13-16 22 11 20 56

Notre	Dame	(94)

Notre Dame

Totals

Player	min	′fg-a	3fg-a	ft-a	reb	ast	pf	tp
D'Amico	14	3-4	0-0	1-2	5	0	0	7
Gaines	20	3-7	0-0	2-2	3	6	1	8
Allen	23	7-11	0-0	0-0	4	4	0	14
Barlow	22	8-12	3-4	0-0	5	1	1	19
Schrader	19	2-7	0-0	3-4	4	2	1	7
Tsipis	7	0-2	0-1	2-2	1	0	0	2
Peters	22	4-5	0-0	2-2	3	1	3	10
Mallory	24	2-6	0-3	6-6	3	1	2	10
Lechlitner	26	2-5	0-0	2-2	1	7	2	6
Bruszewski	13	2-2	0-0	1-2	2	0	4	5
Williamson	10	2-3	0-0	2-2	2	0	1	6
Team					3			
Totals	200	35-64	3-8	21-24	36	22	15	94
Valparaiso	:	22 34	_	56				

FGPct: Valparaiso 42.2, Notre Dame 54.7.3-PTFGPct: Valparaiso 50.0, Notre Dame 37.5. FT Pct: Valparaiso 81.3, Notre Dame 87.5. Turnovers: Valparaiso 27, Notre Dame 13. Blocked Shots: Valparaiso 0, Notre Dame 7 (Peters 3). Steals: Valparaiso 9 (Peller 2), Notre Dame 11 (Mallory 4). Attendance: 5,791.

NOTES: The Irish are off to a 9-1 start (or better) for the third time in four seasons and the fifth time in school history; the only time Notre Dame began a season better than the current one was 2000-01, when the Irish opened with 23 consecutive victories ... Notre Dame posts its sixth 30-point win of the season (all at home) and tops the 90-point mark for the fourth time this year ... Notre Dame's current seven-game winning streak is its longest since a 10-game success string from Jan. 16-Feb. 15, 2005 ... in its six home wins this year, Notre Dame has not trailed by more than three points at any juncture (6-2 vs. Michigan with 18:10 left in the first half on Dec. 2) ... besides improving to 21-0 all-time against Valparaiso, the Irish scored the most points against the Crusaders in series history (previous: 93-60 on Dec. 19, 1987 at the Joyce Center) and posted their largest margin of victory over Valparaiso since Dec. 17, 1995 (90-44, aloa at home) ... Notre Dame moves to 101-14 (.878) all-time against the current Horizon League alignment, including a 51-5 (.911) record at the Joyce Center ... the Irish have won five in a row against in-state opponents since 154-51 home loss to Indiana on Dec. 3, 2006 ... Notre Dame had at least 150 ur double-digit scorers for the seventh time this year (7-04) ... the Irish have won five in a row against in-state opponents since 14 record) ... the Irish saw all 11 players score for the fourth time this season ... Notre Dame shot at least 50 percent from the field for the fifth time in 10 games this year ... the Irish forced at least 25 urnovers for the fourth time this year ... valparaiso's 22 rebounds are the fewest by a Notre Dame opponent since Jan. 4, 2006, when St. John's had only 21 boards in a 66-63 upset win over the Irish in Queens, N.Y. ... coupling her second half at Purdue with the first half vs. Valparaiso, sophomore guard Ashley Barlow scored 34 points on 11-of-15 (.733) shooting with a .750 three-point Queens (6-of-8) ... senior guard Charel Allen rallied fro

for good measure (previous: three steals on three occasions, most recently at Purdue on Dec. 8).



#17 Notre Dame 66, IUPUI 47 December 21, 2007 IUPUI Gymnasium (Indianapolis, Ind.)

Motro	Dame	167

Player	min	fg-a	3fg-a	ft-a	reb	ast	pf	tp
D'Amico	12	1-1	0-0	0-0	1	0	1	2
Gaines	28	2-7	0-0	2-3	7	9	1	6
Allen	26	4-7	0-1	4-4	3	3	1	12
Barlow	30	2-5	0-2	0-0	6	3	3	4
Schrader	23	4-14	0-0	2-2	4	1	1	10
Tsipis	3	0-0	0-0	0-0	0	0	0	0
Peters	24	4-8	0-0	3-4	4	0	2	11
Mallory	20	4-9	0-1	1-1	3	0	1	9
Lechlitner	18	0-5	0-0	1-2	1	1	0	1
Bruszewski	7	0-1	0-0	3-4	1	0	1	3
Williamson	9	3-9	0-0	3-5	7	0	1	9
Team					5			
Totals	200	24-66	0-4	19-25	42	17	12	67

IUPUI (44)

101 01 (77)								
Player	min	fg-a	3fg-a	ft-a	reb	ast	pf	tp
Cann	39	7-15	0-0	1-5	14	5	4	15
Whitted	20	5-11	0-0	0-0	7	0	4	10
Cook	14	0-3	0-2	0-0	0	1	1	0
Conner	18	0-2	0-1	0-0	1	3	2	0
Cunningham	25	0-4	0-1	0-2	5	0	1	0
Bennett	3	1-2	0-1	0-0	1	0	0	2
Tate	26	2-5	0-1	0-0	3	0	1	4
Ransom	8	0-3	0-0	1-2	0	0	0	1
James	28	3-7	0-3	2-2	5	2	3	8
Stackhouse	19	2-5	0-1	0-0	1	0	3	4
Team					6			
Totals	200	20-57	0-10	4-11	43	11	19	44
Notre Dame		34 33 27 17		67 44				

FG Pct: Notre Dame 36.4, IUPUI 35.1. 3-PT FG Pct: Notre Dame 0.0, IUPUI 0.0. FT Pct: Notre Dame 76.0, IUPUI 36.4. Turnovers: Notre Dame 15, IUPUI 28. Blocked Shots: Notre Dame 6 (Peters 4), IUPUI 6 (Whitted 3). Steals: Notre Dame 16 (Allen 5), IUPUI 5 (Cunningham 3). Attendance: 703.

NOTES: Notre Dame is off to a 10-1 start for the third time in school history, matching its 11-game record in 2004-05 and one game back of its 11-0 debut in the 2000-01 national championship season ... the Irish reach the 10-win mark faster than any team in season ... the instreach the 10-will mark taster than any tearn in school history except the '04-05 club, which got its 10th victory two days earlier on Dec. 19 (the '00-01 squad also earned win #10 on Dec. 21) ... Notre Dame held an opponent to 50 points or fewer for the sixth time in 11 games this year ... the Irish limited IUPUI to an opponent-season-low 17 points in the second half, the fewer to piets by an Irish pompent in any half sizes Esb. 4. the fewest points by an Irish opponent in any half since Feb. 4, 2007, when West Virginia only managed 17 first-half points in a 77-67 ND win at the Joyce Center ... Notre Dame now has won 20 consecutive games coming off its final exam break, and wins its 12th consecutive contest going into the Christmas holiday ... for the fifth time this season (and second consecutive game), the Irish forced at least 25 opponent turnovers ... Notre Dame has registered double-digit steals in each game of its current win streak ... the Irish bench has outscored the opposition's reserves in every game this season, averaging nearly 33 points per night ... neither galfile this season, averaging hearity or points per inight... Heart made a three-point basket, the first time Notre Dame has played in such a game since Dec. 19, 1992 in a 55-48 Irish win at Loyola (McJ.) ... senior guard Tulyah Gaines tied her career high with nine assists, matching the mark she set twice before (most recently at home against Syracuse on Jan. 20, 2007) ... senior guard Charel Allen tied her career high with five steals, a mark she's reached four times previously, including Nov. 24 vs. Boston College at the Joyce Center ... Allen also moved into 16th place on the Notre Dame career scoring list with 1,203 points, passing both Krissi Davis (1,194 points from 1987-91) and Heidi Bunek (1985-89) with her team-high 12 points at IUPUI; next up for Allen is Letitia Bowen, who scored 1,219 points from 1991-95 ... freshman forward Devereaux Peters scored in double figures for the fifth time in six games and also recorded at least three blocks for the sixth time this season ... sophomore center Erica Williamson scored a season-high nine points.

12

#16 Notre Dame 82, Saint Francis (Pa.) 39 December 29, 2007 Joyce Center (Notre Dame, Ind.)

Saint Francis (Pa.) (39)

Player	min	fg-a	3fg-a	ft-a	reb	ast	pf	tp
Bollinger	32	1-5	0-0	3-4	7	0	2	5
Killian	20	0-3	0-0	0-0	5	1	1	0
Scott	38	2-8	0-0	0-0	2	2	0	4
Leach	31	3-6	1-2	0-0	1	3	1	7
Hodges	37	5-14	2-5	6-6	1	2	1	18
Daly	9	0-3	0-3	0-0	0	0	2	0
Donahoe	5	0-0	0-0	0-0	1	0	0	0
Smith	2	0-0	0-0	0-0	1	0	1	0
Robinson	26	2-6	0-0	1-2	5	0	4	5
Team					1			
Totals	200	13-45	3-10	10-12	24	8	12	39

Notre Dame (82)

Player	min	fg-a	3fg-a	ft-a	reb	ast	pf	tp
D'Amico	10	2-2	0-0	0-0	2	1	0	4
Gaines	23	3-6	0-1	0-0	1	5	0	6
Allen	22	4-8	0-0	0-0	5	2	0	8
Barlow	14	5-7	2-3	0-0	2	1	3	12
Schrader	22	4-8	0-0	0-0	3	5	1	8
Tsipis	7	1-2	0-0	0-0	2	0	0	2
Peters	25	5-7	0-0	0-2	8	4	1	10
Mallory	18	2-9	1-7	2-2	3	1	2	7
Lechlitner	27	3-9	0-1	0-0	3	4	3	6
Bruszewski	12	1-1	0-0	1-2	1	0	0	3
Williamson	20	6-9	0-0	4-6	8	0	2	16
Team					4			
Totals	200	36-68	3-12	7-12	42	23	12	82

Saint Francis (Pa.) 25 14 - 39 Notre Dame 42 40 - 82

FG Pct: Saint Francis (Pa.) 28.9, Notre Dame 52.9. 3-PT FG Pct: Saint Francis (Pa.) 30.0, Notre Dame 25.0. FT Pct: Saint Francis (Pa.) 83.3, Notre Dame 58.3. Turnovers: Saint Francis (Pa.) 24, Notre Dame 13. Blocked Shots: Saint Francis (Pa.) 24 (Killian 2), Notre Dame 6 (Williamson 3). Steals: Saint Francis (Pa.) 10 (Hodges 6), Notre Dame 8 (Allen, Schrader, Mallory 2). Attendance: 6.405.

NOTES: Notre Dame and Saint Francis were playing one another for the first time ever; the Irish are 17-1 (.944) against first-time opponents since the start of the 2000-01 season (10-0 at home),

including an active 12-game winning streak against new foes ... Notre Dame finished the month of December with a perfect 6-0 record, its first unblemished mark for an entire month since November 2005 (5-0) ... seven of the 11 Irish wins this year have come by 30+ points; that ties for the second-most 30-point wins in a single season by Notre Dame, matching the total of the 1998-99 squad (the school record for 30-point wins is 10, set by the 2000-01 club) ... the Irish have held 10 of their 12 opponents to fewer than 60 points, including seven to 50 points or fewer ... Saint Francis scored only 14 second-half points, the fewest allowed by the Irish in a single half since Jan. 2, 2005, when Seton Hall also scored 14 points in the first half of a 54-33 Irish win at the Joyce Center ... the Red Flash scored only 39 points on the day, the fewest allowed by Notre Dame since March 1, 2005, when the Irish took a 41-35 win at Seton Hall ... Notre Dame has not trailed by more than three points at any

... Notre Dame has not trailed by more than three points at any time during its seven home wins this season (5-2 vs. Michigan with 18:10 left in first half on Dec. 2) ... the Irish shot at least 50 percent from the field for the sixth time this year. ... Notre Dame forced at least 20 opponent turnovers for the 10th time this year, with only (then) third-ranked Maryland and Bowling Green (15 apiece) avoiding the turnover bug against the Irish ... Notre Dame had at least three double-digit scorers for the 11th time in 12 games (lone exception came Dec. 8 at Purdue when the Irish had two in double figures) ... all 11 Irish players found the scoring column for the fifth time this season ... sophomore center Erica Williamson had a career-high 16 points, one more than her total almost exactly one year earlier vs. Prairie View A&M (Dec. 28, 2006 at the Joyce Center) ... Williamson added a season-high three blocks and was one rebound shy of her season-best in that category (nine vs. Miami-Ohio on Nov. 9) ... freshman forward Devereaux Peters matched her season high with eight rebounds, a mark she set in each of the first two games of her career (vs. Miami-Ohio and Western Kentucky); Peters also dished out a season-high four assists, one more than her total vs. Boston College on Nov. 24 ... junior guard Lindsay Schrader handed out a career-high five assists after logging four assists in a game on five prior occasions (most recently on Nov. 27 vs. Canisius) ... senior guard Tulyah Gaines recorded at least five assists for the third consecutive game and has a 4.0 assist/turnover ratio in that time (20 assists, five turnovers).





13

#14 Notre Dame 84, Richmond 59 January 2, 2008 Robins Center (Richmond, Va.)

Notre Dan	ne (84	1)						
Player	min	fg-a	3fg-a	ft-a	reb	ast	pf	tp
D'Amico	11	2-6	0-0	0-0	4	0	3	4
Gaines	28	1-7	0-0	2-2	1	1	2	4
Allen	31	8-15	0-1	2-2	6	1	1	18
Barlow	27	5-9	0-2	6-8	3	0	2	16
Schrader	28	3-7	0-0	1-2	10	4	2	7
Tsipis	3	0-0	0-0	0-0	0	1	0	0
Peters	21	2-3	0-0	8-10	3	0	4	12
Lechlitner	23	1-3	1-2	1-2	1	2	1	4
Bruszewski	11	2-4	0-0	3-4	2	0	2	7
Williamson	17	4-8	0-0	4-6	6	0	4	12
Team					4			
Totals	200	28-62	1-5	27-36	40	9	21	84

Richmond	(59))							
Player	min	fg	-a	3fg-a	ı ft-a	reb	ast	pf	tp
Holzer	21	1.	-5	0-0	3-4	8	2	1	5
Campion	34	5-	11	0-0	5-6	6	2	2	15
Powell	33	2-	-3	0-1	2-2	1	3	3	6
Shells	28	3-	10	2-5	1-2	2	3	3	9
McKnight	31	6-	10	2-2	1-1	3	0	3	15
Thomas	6	0-	-0	0-0	0-2	1	0	0	0
Bell	20	2-	-3	1-2	0-0	1	0	4	5
Zygaite	5	0-	-2	0-0	0-2	0	0	1	0
Flynn	8	1.	-1	0-0	1-3	3	0	3	3
Goring	14	0-	-3	0-1	1-2	4	0	3	1
Team						2			
Totals	200	20-	-48	5-11	14-24	31	10	23	59
Notre Dame Richmond	•	40 30	44 29	=	84 59				

FG Pct: Notre Dame 45.2, Richmond 41.7. 3-PT FG Pct: Notre Dame 20.0, Richmond 45.5. FT Pct: Notre Dame 75.0, Richmond 58.3. Turnovers: Notre Dame 13, Richmond 28. Blocked Shots: Notre Dame 6 (D'Amico, Williamson 2), Richmond 4 (Flynn 2). Steals: Notre Dame 18 (Barlow 6), Richmond 4. Attendance: 1.136.

NOTES: Notre Dame improves to 3-0 all-time against Richmond. chalking up its largest margin of victory in the abbreviated series ... the Irish also earn their 11th consecutive win against the current Atlantic 10 Conference alignment ... with its current 10-game winning streak, Notre Dame now has strung together the 10th double-digit win streak in school history and first since a similar 10-game run from Jan. 16-Feb. 15, 2005 ... the Irish also won their fifth consecutive road game, which ironically also occurred during the aforementioned 2005 winning streak (Jan. 19-Feb. 15) ... Notre Dame's 12-1 start ties for the second-best 13-game debut in school history, equalling the 2004-05 club and trailing only the 2000-01 squad (13-0) ... the Irish now have held 11 of 13 opponents to fewer than 60 points ... the Richmond game marked just the third time all season Notre Dame did not have a positive assist-to-turnover ratio (nine assists and 13 turnovers) Notre Dame forced at least 20 opponent turnovers for the 11th time this season, coming up with at least 25 takeaways for the sixth time (third in four games) ... the 18 steals were the second-most for the Irish this season, behind the 21-steal effort vs. Boston College on Nov. 24 ... Notre Dame went 27-of-36 at 1.0007 vs. Boston College on Nov. 24 ... Notre Dame went 27-of-36 at the foul line, its highest totals from the stripe since Feb. 17, 2007 at Providence (28-of-36) ... the Irish had 21 offensive rebounds at Richmond, tying their second-best mark of the year (vs. Canisius on Nov. 27) and trailing only their 22 offensive boards vs. Boston College on Nov. 24 ... Notre Dame fielded at least three double-digit scorers for the 12th time in 13 games this season, with eight of those game featuring at least four in double figures the case at Richmond's senior quard Charal Allen (as was the case at Richmond) ... senior guard Charel Allen moved into 15th place on the Notre Dame career scoring list with 1,229 points, passing Letitia Bowen (1,219 from 1991-95); next up in Mary Beth Schueth with 1,233 points from 1981-85 ... sophomore guard Ashley Barlow tied her career high with six steals, matching her total from a Nov. 19, 2006 win over Western Michigan at the Joyce Center ... junior guard Lindsay Schrader notched her third double-digit rebounding night of the season and sixth of her career ... senior guard Tulyah Gaines tied her career high with five steals, a mark she originally set on Dec. 16, 2006 against IUPUI at the Joyce Center ... freshman forward Devereaux Peters scored in double figures for the seventh time

in eight games and also tallied a season-high three steals for the fifth time this year (most recently at Bowling Green on Dec. 5) ... sophomore center Erica Williamson scored in double figures for the second consecutive game and eighth time in her career ... freshman guard Brittany Mallory was a late scratch from the Richmond game after experiencing flu-like symptoms.

AME	7	Λ
Œ		

#3 Tennessee 87, #14 Notre Dame 63 January 5, 2008 Joyce Center (Notre Dame, Ind.)

Tennessee	e (87)							
Player	min	fg-a	3fg-a	ft-a	reb	ast	pf	tp
Parker	31	9-14	0-0	2-3	8	4	1	20
Anosike	20	5-10	0-0	3-3	9	2	3	13
Bobbitt	30	2-6	2-4	0-0	1	6	1	6
Bjorklund	26	7-11	7-9	0-0	3	1	2	21
Hornbuckle	30	4-6	2-2	0-0	3	4	1	10
Smallbone	14	0-2	0-2	2-2	2	2	1	2
Baugh	12	1-5	0-0	0-0	2	1	1	2
Auguste	19	4-7	0-1	1-1	7	2	1	9
Fuller	18	1-5	0-2	2-2	3	1	1	4
Team					1			
Totals	200	33-66	11-20	10-11	39	23	12	87

Notre Dan	Notre Dame (63)									
Player	min	fg-a	3fg-a	ft-a	reb	ast	pf	tp		
D'Amico	4	0-0	0-0	0-0	0	0	0	0		
Gaines	20	2-7	0-0	0-0	1	3	3	4		
Allen	32	7-13	1-1	2-3	4	2	3	17		
Barlow	26	3-9	0-2	2-5	5	3	0	8		
Schrader	25	3-7	0-0	1-1	0	2	0	7		
Peters	24	5-10	0-0	0-0	8	0	5	10		
Mallory	8	1-5	0-1	0-0	1	1	0	2		
Lechlitner	23	3-7	0-1	0-0	1	3	0	6		
Bruszewski	24	2-3	0-0	0-0	7	1	1	4		
Williamson	14	1-3	0-0	3-4	4	0	2	5		
Team					4					
Totals	200	27-64	1-5	8-13	35	15	14	63		
Tennessee Notre Dame		41 46 22 41	-	37 33						

FG Pct: Tennessee 50.0, Notre Dame 42.2. 3-PT FG Pct: Tennessee 55.0, Notre Dame 20.0. FT Pct: Tennessee 90.9, Notre Dame 61.5. Turnovers: Tennessee 14, Notre Dame 16. Blocked Shots: Tennessee 4 (Parker 2), Notre Dame 3. Steals: Tennessee 10 (Parker, Bobbitt 3), Notre Dame 10 (Gaines 3). Attendance: 11,418 (capacity).

NOTES: Notre Dame falls to 0-19 all-time against Tennessee, the only opponent the Irish have played a minimum of six times and never defeated ... both of Notre Dame's losses this season have come to the third-ranked team in the country (also 75-59 at Maryland on Nov. 16) ... Notre Dame allowed a season-high 87 points, three more than Bowling Green scored in an 86-84 Irish overtime win on Dec. 5 ... for only the second time all season, Notre Damefailed to place three players indouble figures, after also doing so at Purdue on Dec. 8 ... Notre Dame's bench continues to be one of its strengths, as the Irish reserves outscored their Tennessee counterparts, 27-17; Notre Dame has held a bench scoring edge in all 14 games this season, with the Irish second unit averaging 33 points per game and outscoring the opposition's bench by more than 19 points per game ... freshman forward Devereaux Peters scored in double figures for the eighth time in nine games and tied her season high with eight rebounds, a mark she'd hit three times before (most recently on Dec. 29 vs. Saint Francis-Pa) ... freshman forward Becca Bruszewski tied her season high with seven rebounds, having also grabbed seven boards at Maryland on Nov. 16 ... senior guard Charel Allen moved into 14th place on the Notre Dame all-time scoring list with 1,246 points, passing Mary Beth Schueth, who scored 1,233 points from 1981-85; next up for Allen is former teammate Megan Duffy, who collected 1,290 points from 2002-06 ... Notre Dame wore its alternate home uniforms (white with green trim) for the first time this season and fourth time since their inception last year; the Irish are 2-2 when wearing the alternate uniforms, with all four games coming against ranked opponents (wins vs. No. 10/9 Purdue and No. 17/16 Louisville, loss vs. No. 21/22 Rutgers last year) ... the Tennessee game was sold out, marking the fourth Joyce Center capacity crowd of 11,418 fans for a women's basketball game in school history and first since Dec. 31, 2005 (62-51 loss to UT) ... in ad

game 15

#14 Notre Dame 82, Louisville 74 January 8, 2008 Freedom Hall (Louisville, Ky.)

Notre Dame (82)								
Player	min	fg-a	3fg-a	ft-a	reb	ast	pf	tp
Peters	15	2-3	0-0	2-2	3	1	5	6
Gaines	22	5-8	0-1	3-4	2	3	3	13
Allen	33	10-16	1-2	5-7	9	0	2	26
Barlow, A.	28	3-8	0-2	1-1	3	1	2	7
Schrader	28	4-8	0-0	0-1	7	0	0	8
Mallory	16	1-3	1-3	0-0	0	1	1	3
Lechlitner	25	2-7	0-1	1-2	0	3	2	5
Bruszewski	8	1-3	1-1	0-0	2	0	4	3
D'Amico	6	0-2	0-0	0-0	2	0	0	0
Williamson	19	2-3	0-0	7-8	6	0	4	11
Team					4			
Totals	200	30-61	3-10	19-25	38	9	23	82

Louisville	(74)							
Player	min	fg-a	3fg-a	ft-a	reb	ast	pf	tp
Bingham	38	9-18	0-0	4-8	8	4	2	22
McCoughtry	38	8-25	0-7	5-8	13	1	2	21
Wright	20	4-7	0-1	4-7	5	0	2	12
Barlow, P.	34	1-5	0-0	1-2	3	5	5	3
Radde	14	2-4	1-2	0-2	3	1	0	5
Evans	2	0-0	0-0	0-0	0	0	1	0
Simmons	12	1-2	0-1	0-0	3	1	2	2
Terry	4	0-0	0-0	1-3	0	1	0	1
Hinés	18	2-4	0-0	0-2	5	0	0	4
Byrd	20	2-4	0-2	0-0	2	0	2	4
Team					2			
Totals	200	29-69	1-13	15-32	44	13	17	74
Notre Dame Louisville	•	38 44 38 36	_	82 74				

FG Pct: Notre Dame 49.2, Louisville 42.0. 3-PT FG Pct: Notre Dame 30.0, Louisville 7.7. FT Pct: Notre Dame 76.0, Louisville 46.9. Turnovers: Notre Dame 20, Louisville 19. Blocked Shots: Notre Dame 6 (Peters, D'Amico 2), Louisville 5 (Wright 2). Steals: Notre Dame 9 (Gaines, Allen 2), Louisville 6 (Bingham, McCoughtry 3). Technical Foul: UL bench. Attendance: 5,243.

NOTES: Notre Dame wins its sixth consecutive road game, its longest winning streak away from home since a 10-game run from Nov. 17, 2000 to Feb. 14, 2001 ... the Irish even the series with Louisville at 3-3, posting their highest point total ever against the Cardinals and winning at Freedom Hall for the first time since Feb. 21, 1994 (a 69-54 decision) ... Notre Dame's 13-2 record through 15 games matches its second-best start in program history, traling only the 15-0 debut in 2000-01; the Irish have been 13-2 or four other occasions (1977-78, 1998-99, 1999-2000 and most recently in 2004-05) ... Notre Dame scores at least 80 points for the ninth time this season, going 9-0 in such games and 109-3 (.973) since joining the BIG EAST conference in 1995-96 ... the Irish improve to 9-4 in BIG EAST openers, including a 4-3 mark when opening on the road ... Notre Dame felded at least three double-digit scorers for the 13th time in 15 games ... the Irish shot at least 45 percent from the field for the 10th time this season (10-0 record) ... Notre Dame's bench still has outscored its opponent's reserve unit in every game this season ... the Irish had a streak of 30 consecutive games with 18 or fewer turnovers snapped at Louisville, committing 20 giveaways; it's the highest turnover total for Notre Dame since it had 22 in an overtime loss at South Florida on Jan, 13, 2007 (almost exactly one year earlier) ... senior guard Tulyah Gaines scored in double figures for the third time this season and first since a season-high 15 points against Michigan on Dec. 2 ... sophomore center Erica Williamson cracked double digits for the third time in four games ... freshman forward Devereaux Peters earned her first career start at Louisville ... freshman forward Becca Bruszewski canned her first career three-pointer against the Cardinals ... head coach Muffet McGraw collects her 550th career rictory, improving to 550-222 (.712) in 26 seasons of coaching, with a 462-181 (.719) record at Notre Dame.





2007-08 Notre Dame Women's Basketball Box Scores

16

#16 West Virginia 56, #14 Notre Dame 50 January 13, 2008 WVU Coliseum (Morgantown, W.Va.)

Notre Dame (50)

Player	mın	tg-a	3fg-a	ft-a	reb	ast	pt	tp
Peters	14	0-1	0-0	2-2	5	0	5	2
Williamson	18	3-7	0-0	1-2	3	0	1	7
Gaines	30	2-5	0-0	0-0	3	3	3	4
Allen	38	3-14	1-4	4-4	1	0	1	11
Barlow	21	1-7	1-2	2-2	6	1	2	5
Mallory	18	3-7	3-7	0-0	0	1	4	9
Lechlitner	18	0-5	0-2	1-2	4	2	0	1
Schrader	22	1-5	0-0	4-6	4	0	2	6
Bruszewski	20	0-2	0-1	5-6	4	1	2	5
D'Amico	1	0-0	0-0	0-0	0	0	0	0
Team					6			
Totals	200	13-53	5-16	19-24	36	8	20	50

West Virginia (56)

Player	min	fg-a	3fg-a	ft-a	reb	ast	pf	tp
Cole	38	2-10	0-0	2-4	7	5	4	6
Sanni	30	6-13	0-0	3-4	6	1	4	15
Owens	34	1-6	1-3	6-6	7	1	3	9
Powell	32	1-4	0-0	0-0	10	0	3	2
Bulger	36	7-13	1-3	2-3	4	0	3	17
Repella	2	1-1	1-1	0-0	0	0	0	3
Smith	1	0-0	0-0	0-0	0	0	0	0
Davis	21	2-8	0-2	0-0	2	0	0	4
Goodley	2	0-0	0-0	0-0	0	1	0	0
Joye	2	0-0	0-0	0-0	0	0	0	0
Small	2	0-0	0-0	0-0	1	0	1	0
Team					6			
Totals	200	20-55	3-9	13-17	43	8	18	56

Notre Dame 11 39 - 50 West Virginia 31 25 - 56

FG Pct: Notre Dame 24.5, West Virginia 36.4. 3-PT FG Pct: Notre Dame 31.3, West Virginia 33.3. FT Pct: Notre Dame 79.2, West Virginia 76.5. Turnovers: Notre Dame 18. West Virginia 23. Blocked Shots: Notre Dame 3 (Williamson 2), West Virginia 7 (Bulger 4). Steals: Notre Dame 10 (Peters, Barlow 3), West Virginia 10 (Powell 6). Attendance: 2.542.

NOTES: All three of Notre Dame's losses have come at the hands of Top 25 opponents, including two on the road (at #3 Maryland, vs. #3 Tennessee, at #16 West Virginia) ... the Irish also saw their six-game road winning streak snapped, losing away from the Joyce Six-gainer load will milling streaks riapper, Joshing away norm teropote Center for only the second time in eight games this season ... for the second time in three seasons, Notre Dame nearly pulled off the biggest comeback in school history (after trailing WVU by 22 points with 16:29 left), challenging the mark of 16 points, set against Connecticut on March 30, 2001 in the NCAA Final Four at St. Louis; on Feb. 7, 2006, Notre Dame erased a 21-point deficit vs. Villanova, forcing overtime at the Joyce Center before losing, 69-65 ... the Irish were held to their lowest point total and field goal percentage since Jan. 27, 2007, when they shot 24.2 percent from the field (16-of-66) in a 64-47 loss at #7/5 Connecticut... Notre Dame had an 18-game winning streak snapped when holding opponents to fewer than 60 points (first loss since Dec. 3, 2006, a 54-51 setback at home to Indiana) ... for the first time all season, the Irish had just one double-figure scorer (they had at least three in 13 of the previous 15 games) ... Notre Dame's 11 first-half points were one fewer than the old program record of 12, set in the opening half against #17 Virginia on Feb. 22, 1981 (a 68-40 Cavalier win on a neutral court in Chicago) ... West Virginia earns its second series in 17 games vs. the Irish, with both victories coming in Morgantown (also a 64-51 win on Jan. 17, 2004) ... both teams recorded their lowest point totals in the series ... it was the closest game between the Irish and Mountaineers since a 69-64 Notre Dame win on Feb. 1, 2003 at the Joyce Center (the closest game in the series) Notre Dame held WVU within a 10-point scoring window of 54-64 points for the 11th time in their last 12 meetings (only last year's 77-67 Irish win fell outside that window) ... Notre Dame forced at least 20 turnovers and collected at least 10 steals for the 12th time this season ... the Irish bench continues to have the upper hand on its opponents in every game this season, outscoring the WVU reserves, 21-7 ... freshman guard Brittany Mallory canned a season-high three three-pointers after hitting a pair of treys in five different games earlier this year (most recently on Dec. 5 at Bowling Green) ... freshman forward Devereaux Peters matched her season-high steal total for the sixth time this year, collecting three thefts at WVU (she most recently had three steals on Jan. 2 at Richmond) ... sophomore center Erica Williamson returned to the lineup after starting the first four games of the season (her first career starts)

GAME

#17/15 Notre Dame 69, Villanova 58 January 16, 2008 Joyce Center (Notre Dame, Ind.)

Villanova (58)

Player	min	fg-a	3fg-a	ft-a	reb	ast	pf	tp
Kurz	39	9-15	1-3	1-1	5	1	2	20
Witman	23	6-8	2-3	0-0	1	1	4	14
Karcic	33	4-8	3-4	0-1	4	2	3	11
Getty	31	0-7	0-3	0-0	4	3	2	0
Grant	20	0-1	0-0	0-0	3	1	0	0
Weiss	12	1-1	1-1	0-0	0	0	2	3
O'Connor	31	3-6	2-2	2-2	0	1	4	10
Dougherty	5	0-0	0-0	0-0	1	0	1	0
Swiezynski	2	0-0	0-0	0-0	0	0	0	0
Elliott	4	0-1	0-0	0-0	0	0	0	0
Team					3			
Totals	200	23-47	9-16	3-4	21	9	18	58

Notre Dame (69)

Notice Daine (03)								
Player	min	fg-a	3fg-a	ft-a	reb	ast	pf	tp
Williamson	8	1-2	0-0	0-0	1	0	1	2
Gaines	33	1-5	0-0	0-0	1	3	2	2
Allen	37	4-9	0-0	5-6	3	3	0	13
Barlow	32	5-8	1-3	5-5	3	3	1	16
Schrader	31	5-5	0-0	2-2	8	2	0	12
Peters	28	5-8	0-0	5-5	6	1	4	15
Mallory	12	1-3	1-2	0-0	0	1	2	3
Lechlitner	14	2-4	0-0	0-0	2	0	2	4
Bruszewski	5	1-2	0-0	0-0	0	0	0	2
Team					1			
Totals	200	25-46	2-5	17-18	25	13	12	69
Villanova Notre Dame		32 26 35 34		58 69				

FG Pct: Villanova 48.9, Notre Dame 54.3. 3-PT FG Pct: Villanova 56.3, Notre Dame 40.0. FT Pct: Villanova 75.0, Notre Dame 94.4. Turnovers: Villanova 24, Notre Dame 19. Blocked Shots: Villanova 3 (Karcic 2), Notre Dame 4 (Peters 3). Steals: Villanova 9 (Karcic 3), Notre Dame 17 (Peters 7). Attendance: 5,523.

NOTES: Notre Dame improves to 15-8 all-time against Villanova and wins back-to-back series games vs. the Wildcats for the first time since a series-long six-game winning streak from 1998-2000 the Irish have scored 65+ points in their last three games against Villanova after failing to do so in the previous seven contests ... Notre Dame has forced a combined total of 44 Villanova turnovers in its last two games against the Wildcats; VU came into this year's game leading the nation in fewest turnovers (11.2 per game) ... in fact, Villanova's 24 turnovers were its highest giveaway mark since Dec. 1, 2001, when the Wildcats had 26 turnovers in a 43-35 loss at Big 5 rival Temple ... Notre Dame had at least four double-figure scorers for the ninth time in 17 games this season, improving to 9-0 in those contests ... the Irish shot a season-best .944 (17-of-18) from the foul line, just missing the school record for free throw accuracy (18-of-18 at Valparaiso on Nov. 30, 2004) ... Notre Dame bounced back extremely well from a season-low. 245 field goal percentage at #16 West Virginia, with its .543 percentage against Villanova marking the seventh time this season the Irish have shot better than 50 percent from the floor (first since a .529 mark on Dec. 29 vs. Saint Francis-Pa.) ... Notre Dame collected just 25 rebounds, its lowest total since March 5, 2006, when it had 23 rebounds in a BIG EAST Championship quarterfinal loss to #7 Connecticut ... Villanova's 21 rebounds are the fewest for a Notre Dame opponent since Jan. 4, 2006, when St. John's also had 21 boards in a 66-63 upset win over the visiting Irish ... Notre Dame notched at least 15 steals for the seventh time Jan. 2 ... the Irish now have held 13 of their 17 opponents to fewer than 60 points, going 12-1 in those contests ... freshman forward Devereaux Peters scored a season-high 15 points, one more than her total in the overtime win at Bowling Green on Dec. 5 ... Peters also tallied a season-high seven steals, the most for an Irish player since Jan. 30, 2005, when Megan Duffy also had seven thefts in a 65-59 win at #9/10 Connecticut ... in addition, Peters' seven steals tie for the fifth-most by an Irish player in Joyce Center history, a mark most recently attained by Duffy, who had seven steals against Colorado State on Nov. 22, 2004 ... senior guard Charel Allen moved into 13th place on the Notre Dame

guard orlider later intover the form place of the Note Parise career scoring list with 1,296 points, passing former teammate Duffy, who had 1,290 points from 2002-06... junior guard Lindsay Schrader had a perfect shooting night (5-5 FG, 2-2 FT) en route

to her highest scoring night since a 17-point, 12-rebound effort on Dec. 5 at Bowling Green; yet it wasn't Schrader's best career

shooting performance, as she went 6-of-6 from the field on Dec

4 2005 at Wisconsin

18

#17/15 Notre Dame 104, Georgetown 86 January 19, 2008 McDonough Arena (Washington, D.C.)

Notre Dame (104)

Player	min	fg-a	3fg-a	ft-a	reb	ast	pf	tp
Williamson	22	3-5	0-0	4-5	5	2	1	10
Gaines	15	0-0	0-0	2-2	2	5	3	2
Allen	28	4-10	1-1	5-6	6	1	1	14
Barlow	28	7-9	3-5	4-4	2	1	4	21
Schrader	29	6-11	0-0	0-0	7	2	3	12
Tsipis	2	0-0	0-0	0-0	0	0	0	0
Peters	15	3-8	0-0	1-5	4	2	5	7
Mallory	23	5-6	2-3	3-5	3	1	1	15
Lechlitner	27	5-6	0-1	3-5	3	6	0	13
Bruszewski	9	3-3	0-0	4-5	0	0	2	10
D'Amico	2	0-1	0-0	0-0	1	0	2	0
Team					4			
Totals	200	36-59	6-10	26-37	37	20	22	104

Georgetown (86)

Player	min	fg-a	3fg-a	ft-a	reb	ast	pf	tp
Butler	13	2-5	0-0	3-4	2	3	5	7
Marlow	38	13-22	0-0	8-9	13	1	3	34
Diop	19	3-7	0-0	3-4	0	1	5	9
Pollack	17	0-4	0-0	0-0	1	3	1	0
Fuller	14	0-2	0-1	0-0	2	2	5	0
Heidloff	25	5-9	3-5	1-1	0	5	2	14
Cox	32	3-6	3-5	1-3	4	4	1	10
McNutt	20	3-6	1-3	1-2	2	0	3	8
Kirkland	8	1-1	0-0	0-1	0	0	4	2
Hatton	14	1-1	0-0	0-1	3	0	2	2
Team					2			
Totals	200	31-63	7-14	17-25	29	19	31	86

Notre Dame 48 56 - 104 Georgetown 42 44 - 86

FG Pct: Notre Dame 61.0, Georgetown 49.2. 3-PT FG Pct: Notre Dame 60.0, Georgetown 50.0. FT Pct: Notre Dame 70.3, Georgetown 68.0. Turnovers: Notre Dame 19, Georgetown 20. Blocked Shots: Notre Dame 2 (Allen 2), Georgetown 6 (Hatton 3). Steals: Notre Dame 7 (Allen, Lechlitner 2), Georgetown 7 (Marlow 2). Attendance: 1,114.

NOTES: Notre Dame scores more than 100 points on an opponent's floor for the first time in school history ... it's also just the second time the Irish have ever scored 100 points away from home (113-35 win vs. Liberty on Nov. 24, 1989, at UCF Rotary Classic in Orlando) ... the Irish point total ties for the seventh-highest single-game mark in school history (the aforementioned 113 points vs. Liberty is the school record) and tit's the 10th triple-digit game in the Notre Dame record books (first since a 107-65 win over Cleveland State on Nov. 26, 2002, at the Joyce Center) ... the Irish set a McDonough Arena record for points by a visiting team, breaking the old mark held by Connecticut on Jan. 5, 1995 in a 103-64 Huskies win ... the 190 combined points are the most in a Notre Dame game since the Irish downed West Virginia, 111-90 on Jan. 7, 1999, at the Joyce Center (setting a school record for combined points with 201) ... Notre Dame improves to 22-2 all-time against Georgetown (9-1 at McDonough Arena) and has won five in a row in the series, while also notching its highest point total in the 24-game series

... Georgetown becomes the third different BIG EAST school that Notre Dame has scored 100 points against during conference play, joining Providence and West Virginia in that category ... the Irish scored 56 second-half points at Georgetown, their highest output in a single half since scoring a school-record 61 points in the first half of the aforementioned 2002 rout over Cleveland State ... Notre Dame puts seven players in double figures for the Irish shoot 61 percent from the floor vs. Georgetown, their best shooting night since Feb. 27, 2001, when they connected at a 6.35 clip in an 82-63 win at Pittsburgh ... Notre Dame shoots a season-best .600 from the three-point line and ties its season high with six three-pointers ... sophomore guard Ashley Barlow posted her second 20-point game of the season, coming one point shy of her career best, which she set on Dec. 8 at Purdue

point shy of her career best, which she set on Dec. 8 at Purdue ... freshman guard Brittany Mallory scored a season-high 15 points, two more than her total vs. Boston College on Nov. 24 ... sophomore guard Melissa Lechlitner scored a season-high 13 points, returning to double figures for the first time since she had 12 points at Central Michigan on Nov. 20 ... Lechlitner also dished out six assists, one short of her season best, set on Dec. 12 against Valparaiso ... freshman forward Becca Bruszewski collected her third double-digit scoring night of the year, and first since Nov. 24 vs. Boston College (10 points).





19

#rv/25 DePaul 81, #16 Notre Dame 80 January 22, 2008 Joyce Center (Notre Dame, Ind.)

De	Pau	ıl <i>(</i> :	211	

Player	min	fg-a	3fg-a	ft-a	reb	ast	pf	tp
Williams	31	6-10	0-0	2-4	4	1	3	14
Smith	15	2-2	1-1	0-0	6	1	5	5
Quigley, A.	34	4-9	1-2	7-7	2	7	3	16
Mitidiero	27	4-8	3-6	1-2	0	5	2	12
Naughton	36	7-11	2-3	4-4	8	0	0	20
Pikes	7	0-0	0-0	0-0	2	2	1	0
Cattell	6	1-2	0-1	0-0	0	1	4	2
Threatt	8	2-3	0-0	0-0	0	2	0	4
Johnson	10	1-1	0-0	0-0	0	1	3	2
Medley	5	1-1	0-0	0-0	1	0	0	2
Chester	21	2-3	0-0	0-0	3	2	5	4
Team					4			
Totals	200	30-50	7-13	14-17	30	22	26	81

Notre Dame (80)

	,-	-,						
<u>Player</u>	min	fg-a	3fg-a	ft-a	reb	ast	pf	tp
Williamson	26	5-10	0-0	6-9	6	1	1	16
Gaines	31	0-5	0-1	0-2	1	4	3	0
Allen	34	5-14	1-1	6-8	2	1	1	17
Barlow	29	8-12	2-3	5-6	7	0	3	23
Schrader	31	3-7	0-0	2-2	3	4	0	8
Peters	19	3-7	0-0	1-3	8	0	5	7
Mallory	8	1-2	0-0	3-3	0	0	1	5
Lechlitner	16	0-3	0-0	0-0	0	2	1	0
Bruszewski	3	0-0	0-0	2-2	0	0	0	2
D'Amico	3	1-2	0-0	0-0	1	0	0	2
Team					4			
Totals	200	26-62	3-5	25-35	32	12	15	80
DePaul Notre Dame	9	45 36 43 37		81 80				

FG Pct: DePaul 60.0, Notre Dame 41.9. <u>3-PT FG Pct</u>: DePaul 53.8, Notre Dame 60.0. <u>FT Pct</u>: DePaul 82.4, Notre Dame 71.4. <u>Turnovers</u>: DePaul 19, Notre Dame 10. <u>Blocked Shots</u>: DePaul 5 (Chester 2), Notre Dame 5 (Peters 3). <u>Steals</u>: DePaul 5 (Medley 2), Notre Dame 7 (Peters 2). <u>Attendance</u>: 5,503.

NOTES: All four Notre Dame losses this season have come to teams ranked in one or both of the major national polls (also #3 Maryland, #3 Tennessee and #16 West Virginia)... DePaul wins its third consecutive game in the series, the first time either side has done that since Jan. 27, 1990, when the Blue Demons won the last of a series-long five in a row vs. Notre Dame ... for the first time in nine regular-season games, the road team claims a series win, with DePaul the last to do on Feb. 11, 1992, a 62-49 victory at the Joyce Center ... in each of the past 10 series games, the winning side has scored at least 75 points, with both teams topping 70 points in the past four outings (and five of six)

... four of the past six games in the series have been decided by eight points or less, including three by five points or fewer ... for just the fourth time in 114 games since joining the BIG EAST Conference in 1995-96, Notre Dame loses when scoring at least 80 points (last occurred on Dec. 8, 1998 in a 106-81 loss to #1 Connecticut at the Joyce Center) ... Notre Dame scores at least 80 points for the 11th time this season ... DePaul's 10-point comeback is the largest by an Irish opponent since March 21, 2005, when #RW/24 Arizona State came back from 13 points down to defeat #11/13 Notre Dame, 70-61 in the second round of the NCAA Tournament at Fresno, Calif. ... the Irish lose for the first time in 12 games this season when outrebounding their opponent ... Notre Dame's 10 turnovers were its second-lowest total of the season (school-record three at Maryland on Nov. 16)

... DePaul's .600 field goal percentage is the highest by an Irish opponent since Jan. 7, 1994, when No. 1 Tennessee shot an opponent record .673 (37-55) from the floor in a 105-70 win at the Joyce Center ... sophomore guard Ashley Barlow scored a career-high 23 points, one more than her total at Purdue on Dec. 8... sophomore center Erica Williamson tied her career high with 16 points, matching the output she had against Saint Francis (Pa.) on Dec. 29 ... senior guard Charel Allen moved into 12th place on the Notre Dame career scoring list with 1,327 points, passing Margaret Nowlin (1,312 points from 1988-92).

20

#1 Connecticut 81, #16 Notre Dame 64 January 27, 2008 Joyce Center (Notre Dame, Ind.)

Connecticut (81)

Commedia	ut 10	''						
Player	min	fg-a	3fg-a	ft-a	reb	ast	pf	tp
Moore	31	5-8	4-4	1-1	3	1	3	15
Hunter	14	5-8	0-0	1-2	4	0	1	11
Charles	34	9-16	0-0	4-4	8	1	2	22
Montgomery	/ 26	5-7	2-3	0-0	3	1	3	12
Dixon	22	2-6	0-2	0-0	4	5	0	4
Williams	2	0-0	0-0	0-0	0	0	2	0
Swanier	32	2-8	1-5	2-2	5	11	2	7
Fernandes	1	0-0	0-0	0-0	0	0	0	0
Gardler	2	0-0	0-0	2-2	0	0	0	2
Houston	20	3-6	0-0	0-0	8	0	2	6
McLaren	14	0-4	0-0	2-4	2	0	1	2
Kerns	2	0-1	0-0	0-0	0	0	1	0
Team					1			
Totals	200	31-64	7-14	12-15	38	19	17	81

Notre Dame (64)

Notic Dail	Notic Daine (04)								
Player	min	fg-a	3fg-a	ft-a	reb	ast	pf	tp	
Williamson	17	0-1	0-0	0-0	3	1	3	Ó	
Gaines	35	3-8	0-0	0-0	5	4	2	6	
Allen	29	5-14	1-1	0-0	3	0	4	11	
Barlow	29	5-15	1-6	4-4	3	0	2	15	
Schrader	29	4-12	0-0	2-3	4	6	0	10	
Tsipis	1	0-0	0-0	0-0	0	0	0	0	
Peters	19	3-9	0-0	4-4	12	2	4	10	
Mallory	12	1-4	1-3	0-0	1	0	1	3	
Lechlitner	9	0-2	0-0	0-0	0	1	1	0	
Bruszewski	10	1-1	0-0	5-5	5	0	1	7	
D'Amico	10	1-2	0-0	0-0	3	1	0	2	
Team					2				
Totals	200	23-68	3-10	15-16	41	15	18	64	

Connecticut 43 38 - 81 Notre Dame 27 37 - 64

FG Pct: Connecticut 48.4, Notre Dame 33.8. 3-PT FG Pct: Connecticut 50.0, Notre Dame 30.0. FT Pct: Connecticut 80.0, Notre Dame 93.8. Turnovers: Connecticut 18, Notre Dame 18. Blocked Shots: Connecticut 5 (Houston 3), Notre Dame 3. Steals: Connecticut 11 (Swanier 4), Notre Dame 7 (Allen, Barlow 2). Attendance: 11,418 (capacity).

NOTES: Notre Dame loses back-to-back games for the first time all season ... all five Irish losses have comes to teams that were ranked in one or both major national polls at tipoff, including three at the hands of top-five opponents (#3 Maryland, #3 Tennessee, #1 Connecticut)... Notre Dame becomes the first team this season to utrebound Connecticut, with no prior Huskies opponent getting closer than a minus-5 rebound margin (Virginia on Dec. 5; #3 North Carolina on Jan. 21); UConn came into the game ranked first in the nation in rebounding margin (+16.9 rpg)... Notre Dame drops to 1-5 all-time at home against top-ranked opponents, with the Connecticut game the first for the Irish against a No. 1 team since Dec. 31, 2005 (62-51 loss to Tennessee) ... Connecticut wins its fifth consecutive game over the Irish and improves to 21-4 all-time against Notre Dame (winning by the exact same margin as the teams' last meeting exactly one year earlier) ... Notre Dame had at least four double-figure scorers for the 11th time this season, falling to 10-1 in those contests ... the Irish bench has outscored its opponents in all 20 games this season and is averaging 30.6 points per night ... Notre Dame now has committed fewer than 20 turnovers in 35 of its last 36 games (exception: 20 giveaways on Jan. 8 at Louisville) ... the Irish just missed their best free throw performance of the season, trailing only a .944 outing (17-61-8) vs. Villanova on Jan. 16 ... freshman forward Devereaux Peters collected her first career double-double with 10 points and a season-high 12 rebounds, matching the most by any Irish player this season (12 boards by junior guard Lindsay Schrader at Bowling Green on Dec. 5) ... Schrader dished out a career-high six assists, one more than she had against Saint Francis (Pa.) on Dec. 29 ... the capacity crowd of 11.418 at the Joyce Center marked the fifth sellout in school history and second this season the only ones to feature more than one sellout in a season ... the capacity crowd also represented the fi

21

#20 Notre Dame 85, Providence 54 January 30, 2008 Joyce Center (Notre Dame, Ind.)

Providence (54)

Player	min	fg-a	3fg-a	ft-a	reb	ast	pf	tp
Darrian	25	3-6	0-1	4-6	8	0	3	10
Hankins	34	7-14	0-0	1-3	5	1	1	15
Clark	25	3-4	0-0	1-3	6	0	3	7
Dorsey	22	1-5	0-2	0-0	0	2	4	2
Holmes	39	2-12	0-3	0-0	5	6	2	4
Hull	26	2-5	1-2	3-4	2	1	3	8
Lorenc	8	0-0	0-0	0-0	0	0	3	0
Cournoyer	21	2-3	0-0	4-4	2	0	3	8
Team					4			
Totals	200	20-49	1-8	13-20	32	10	22	54

Notre Dame (85)

Player	min	fg-a	3fg-a	ft-a	reb	ast	pf	tp
Williamson	14	1-4	0-0	1-2	3	0	3	3
Gaines	23	4-6	0-1	2-2	1	0	2	10
Allen	25	3-9	0-0	6-8	6	2	0	12
Barlow	25	2-9	0-4	5-6	6	4	2	9
Schrader	17	7-9	0-0	1-2	9	1	2	15
Tsipis	4	0-0	0-0	0-0	1	0	0	0
Peters	23	5-6	0-0	2-2	4	1	3	12
Mallory	15	1-6	0-3	4-6	0	2	2	6
Lechlitner	26	3-12	1-3	3-4	2	4	0	10
Bruszewski	17	2-4	0-0	0-1	3	1	0	4
D'Amico	11	1-2	0-0	2-2	2	0	3	4
Team					8			
Totals	200	29-67	1-11	26-35	45	15	17	85

Providence 19 35 - 54 Notre Dame 36 49 - 85

FG Pct: Providence 40.8, Notre Dame 43.3. 3-PT FG Pct: Providence 12.5, Notre Dame 9.1. FT Pct: Providence 65.0, Notre Dame 74.3. Turnovers: Providence 29, Notre Dame 15. Blocked Shots: Providence 3 (Lorenc 2), Notre Dame 2. Steals: Providence 8 (Hankins 3), Notre Dame 23 (Allen 6). Attendance: 5,287.

NOTES: With the victory, Notre Dame assures itself of finishing with a winning record for the 16th consecutive season, 20th time in the 21-year Muffet McGraw era, and 27th time in the 31-year history of the program ... Notre Dame improves to 16-0 all-time against Providence (8-0 at home), with the Friars remaining the lone current BIG EAST Conference team the Irish have never lost to (minimum of five games played) ... the 85 points are the most for Notre Dame in the series since Feb. 1, 2000 (a 90-60 win in Providence) ... the 31-point margin is the largest in the series since Jan. 30, 1999 (a 97-59 Irish victory, also in Providence) ... Notre Dame picks up its eighth 30-point win of the season, two shy of the school record set in 2000-01 ... the Irish also register their 12th 80-point game of the season ... Notre Dame collects a season-high 23 steals, its highest total since Jan. 28, 1995, when the Irish habbed 23 steals in a 98-50 win over Wisconsin-Milwaukee at the Joyce Center (during Notre Dame's final season in the old Midwestern Collegiate Conference, now the Horizon League) ... the 23 steals also are one short of the BIG EAST record held by three teams, most recently by Georgetown against Notre Dame on Jan. 29, 2000 at the Joyce Center ... Notre Dame forced 29 turnovers, matching its second-best defensive effort of the season (33 by Boston College on Nov. 24; also 29 by Canisius on Nov. 27) ... the Irish caused at least 20 turnovers for the 15th time in 21 games this season and record at least 15 steals for the eighth time ... the 20-2 first-half run is Notre Dame's second-best this season in the opening 20 minutes; the Irish went on a 20-0 run late in the first half at Central Michigan on Nov. 20 ... Notre Dame held Providence to 19 first-half points, one short of the Irish opponent season-low for the opening period, held by Michigan (Dec. 2)

season-low for the opening period, ried by Mincigan (bec.).

... Notre Dame had five double-figure scorers for the sixth time this season (6-0 record) ... the Irish bench now has outscored its counterparts in all 21 games this season (36-16 vs. Providence). senior guard Charel Allen had a career-high six steals, one more than her previous best that had been set five times before (most recently on Dec. 21 at IUPUI) ... Allen also notched her 70th career double-figure scoring game, tying Shari Matvey (1979-83) and Sheila McMillen (1995-99) for ninth place in school history ... junior guard Lindsay Schrader scored in double digits for the fourth time in five games and 12th time this season, just missing her fourth career double-double and second this year (17 points and 12 rebounds on Dec. 5 at Bowling Green).







²²

#20 Notre Dame 73, Cincinnati 41 February 2, 2008 Fifth Third Arena (Cincinnati, Ohio)

Notre Dame (73)

Player	min	fg-a	3fg-a	ft-a	reb	ast	pf	tp
Williamson	15	1-1	0-0	3-4	8	1	1	5
Gaines	26	4-6	0-0	3-4	2	3	2	11
Allen	30	8-17	0-0	0-0	6	5	1	16
Barlow	24	2-9	1-3	6-6	6	2	1	11
Schrader	25	2-6	0-0	3-4	4	2	1	7
Tsipis	4	0-0	0-0	2-2	1	0	0	2
Peters	15	5-8	0-0	2-2	5	0	4	12
Mallory	18	1-2	1-2	4-4	2	0	4	7
Lechlitner	21	1-6	0-2	0-0	4	4	0	2
Bruszewski	15	0-1	0-0	0-0	2	0	3	0
D'Amico	7	0-0	0-0	0-0	1	0	3	0
Team					3			
Totals	200	24-56	2-7	23-26	44	17	20	73

Cincinnati (41)

Player	miń	fg-a	3fg-a	ft-a	reb	ast	pf	tp
Stephens	38	5-6	3-3	1-4	9	0	3	14
Graboski	27	0-1	0-0	0-0	4	0	3	0
Roudebush	36	4-15	0-4	3-7	6	1	4	11
Jacobs	28	1-7	1-2	0-0	6	3	1	3
Stevens	31	2-9	1-5	1-2	0	1	5	6
Benson	6	0-1	0-0	1-2	2	0	0	1
Brogan	7	0-3	0-1	0-0	0	0	0	0
Ogide	15	2-5	0-0	2-3	0	1	0	6
Morgan	12	0-1	0-0	0-0	0	1	1	0
Team					4			
Totals	200	14-48	5-15	8-18	31	7	18	41

Notre Dame 26 47 - 73 Cincinnati 26 15 - 41

FG Pct: Notre Dame 42.9, Cincinnati 29.2. 3-PT FG Pct: Notre Dame 28.6, Cincinnati 33.3. FT Pct: Notre Dame 88.5, Cincinnati 44.4. Turnovers: Notre Dame 10, Cincinnati 19. Blocked Shots: Notre Dame 4 (Allen 2), Cincinnati 1. Steals: Notre Dame 12 (Allen 4), Cincinnati 4 (Jacobs 2). Technical Foul: UC bench. Attendance: 702.

NOTES: Notre Dame collects its ninth 30-point win of the season. one short of the school record set during the 2000-01 national championship season ... the Irish hold an opponent to less than 60 points for the 15th time this season (14-1 record), and held the opposition to 50 points or fewer for the eighth time (8-0 record) ... UC's 41 points were the fewest allowed by Notre Dame in BIG EAST play since March 1, 2005, when the Irish took a 41-35 win at Seton Hall ... the 32-point winning margin is the largest for Notre Dame over a BIG EAST opponent since Feb. 25, 2004, when the Irish downed #21/19 Miami (Fla.), 93-58 at the Joyce Center ... it's also the largest winning margin for Notre Dame in a BIG EAST road game since Jan. 9, 2001, when the Irish took an 84-49 victory at St. John's ... the 21-0 run by the Irish was their longest stretch of unanswered points since Dec. 13, 2003, when they opened the game on a 26-0 run vs. Dayton en route to a 78-41 win at the Joyce Center ... Notre Dame's nine-point rally was it largest of the season, topping three eight-point comebacks (twice at Bowling Green and once at Purdue) ... Notre Dame's bench has outscored all 22 opponents' reserve units this season; in fact, the Irish bench actually outscored the entire Cincinnati team in the second half, 16.15. Notre Dame green to 4.0 all time against Cincinnati .. Notre Dame moves to 4-0 all-time against Cincinnati, posting the largest winning margin in the series (none of the previous three games were decided by more than 11 points) ... the Irish improve to 15-2 all-time in the city of Cincinnati, and haven't lost in the Queen City since March 28, 1997, when #10/11 Tennessee defeated #15/14 Notre Dame, 80-66 in the NCAA Women's Final Four at Riverfront Coliseum ... the Irish had only 10 turnovers, tying their second-lowest giveaway total of the season (three at #3 Maryland on Nov. 16; 10 vs. #rv/25 DePaul on Jan. 22) ... Notre Dame had at least four double-figure scorers for the 13th time this season (12-1 record) ... Notre Dame has shot 70 percent or better from the free throw line in all eight BIG EAST games this season, including five games at 75 percent or better from the charity stripe ... senior guard Charel Allen posted her 71st career double-figure scoring game, breaking a tie for ninth place in school history with Shari Matvey (1979-83) and Sheila McMillen (1995-99) ... senior guard Tulyah Gaines continued her career-long habit of bedeviling Cincinnati; in three career outings, she is averaging 17.0 points, 5.3 rebounds and 4.0 assists with a .556 field goal percentage (15-of-27) and .880 free throw percentage (22-of-25) against the Bearcats ... head coach Muffet McGraw coached her 650th game at Notre Dame, moving to 466-184 (.717) in 21 seasons under

23

#16/17 Notre Dame 81, #15 Pittsburgh 66 February 10, 2008 Joyce Center (Notre Dame, Ind.)

Pittsburgh (66)

Player	min	fg-a	3fg-a	ft-a	reb	ast	pf	tp
Cole	20	2-4	0-0	1-3	7	2	4	5
Walker	33	7-14	0-0	4-8	14	0	4	18
Winn	32	2-13	1-9	1-2	5	5	4	6
Zellous	37	5-22	1-1	5-9	9	1	3	16
Stewart	38	6-13	2-2	2-3	7	2	2	16
Sallard	9	0-1	0-0	0-0	1	1	1	0
Harrison	20	2-8	0-0	1-2	8	1	3	5
Lim	0+	0-0	0-0	0-0	0	0	0	0
Braxton	2	0-1	0-1	0-0	1	0	2	0
Scott	9	0-2	0-0	0-0	2	0	1	0
Tafen	0+	0-0	0-0	0-0	0	0	0	0
Team					2			
Totals	200	24-78	4-13	14-27	56	12	24	66

Notre Dame (81)

Player	min	fg-a	3fg-a	ft-a	reb	ast	pf	tp
Williamson	16	0-3	0-0	6-6	4	1	2	6
Gaines	30	2-8	0-0	9-10	4	3	4	13
Allen	26	3-10	0-1	0-0	6	1	4	6
Barlow	28	1-4	0-1	4-6	4	4	4	6
Schrader	35	6-14	0-0	0-0	8	1	0	12
Peters	13	4-8	0-0	3-4	5	1	2	11
Mallory	9	2-3	0-1	1-2	0	0	0	5
Lechlitner	23	5-7	0-0	2-2	4	3	1	12
Bruszewski	20	4-5	0-0	2-2	6	2	3	10
Team					1			
Totals	200	27-62	0-3	27-32	42	16	20	81

Pittsburgh 25 41 — 66 Notre Dame 29 52 — 81

FG Pct: Pittsburgh 30.8, Notre Dame 43.5. 3-PT FG Pct: Pittsburgh 30.8, Notre Dame 0.0. FT Pct: Pittsburgh 51.9, Notre Dame 84.4. Turnovers: Pittsburgh 17, Notre Dame 9. Blocked Shots: Pittsburgh 5 (Walker 3), Notre Dame 5. Steals: Pittsburgh 5, Notre Dame 8 (Schrader 3). Technical Fouls: Walker (PITT), Zellous (PITT), Gaines (ND). Attendance: 8,831.

NOTES: Notre Dame wins for the first time in five tries this season against AP Top 25 opponents ... the Irish improve to 17-1 all-time against Pittsburgh, including an 8-0 record at the Joyce Center ... Notre Dame posts its highest point total in the series since Feb. 27, 2001, when the Irish won at Pitt, 82-63 to clinch a share of their first-ever BIG EAST regular-season title ... in each of their 17 wins over the Panthers, the Irish have scored at least 65 points each time ... Notre Dame scores at least 80 points for the 13th time this season (12-1 record) ... the Irish have five double-digit scorers for the seventh time this season (7-0 record)

... Notre Dame moves to 73-19 (,793) in the month of February since joining the BIG EAST in 1995-96, including a 42-4 (,913) home record in February during that 13-season span ... the life bench has now outscored its opponents' reserves in all 23 grams this season, posting a 38-5 spread against Pitt ... Notre Dame's nine turnovers are its second-lowest total of the season, topped only by a school-record three giveaways at No. 3 Maryland on Nov. 16 ... senior guard Tulyah Gaines becomes the sixth different player to lead the Irish in scoring this season, with those six players representing all five floor positions (point guard through center) ... Gaines now has scored in double figures in each of her last three games ... freshman forward Becca Bruszewski logged her fourth double-digit scoring day of the season and first since the Georgetown game on Jan. 19 ... sophomore guard Melissa Lechlitner tossed in 12 points, one off her season-high set in that same Georgetown contest ... junior guard Lindsay Schrader collected her 13th double-figure scoring game of the year and tied her career high with three steals (done four times before, most recently at IUPUI on Dec. 21, 2007) ... freshman forward Devereaux Peters scored in double digits for the fourth consecutive game with 11 points in 13 minutes before departing with a knee injury at the 13:44 mark of the second half ... as part of the first-ever WBCA "Think Pink" initiative to promote breast cancer awareness nationwide, Notre Dame head coach Muffet McGraw agreed to donate \$10 for every Irish rebound against Pitt, with her \$420 total donation to be divided evenly between the Kay YowWomens Basketball Coaches Association (WBCA) Cancer Fund and the Susan G. Komen For The Cure foundation ... the crowd of 8,831 is the 12th-largest in school history (fourth this season).

24

#16 Notre Dame 99, Marquette 76 February 13, 2008 Joyce Center (Notre Dame, Ind.)

Marquette (76)

Player	min	fg-a	3fg-a	ft-a	reb	ast	pf	tp
Kovalenko	23	4-8	0-1	1-2	4	3	1	9
Fiedorowicz	23	3-12	0-0	1-2	3	0	5	7
Robinson	25	3-11	0-1	3-6	5	7	5	9
Harris	20	2-3	0-0	2-3	2	0	3	6
Ellis	29	7-15	4-5	0-0	2	1	3	18
Collins	7	1-2	0-0	2-2	1	0	0	4
Weibel	20	4-6	4-4	2-2	1	2	2	14
Lam	8	0-0	0-0	0-0	0	1	2	0
Mellen	17	2-4	0-0	0-0	2	0	3	4
McMorris	16	2-4	1-2	0-0	2	2	0	5
Thrower	12	0-0	0-0	0-0	0	1	2	0
Team					4			
Totals	200	28-65	9-13	11-17	26	17	26	76

Notre Dame (99)

Player	min	fg-a	3fg-a	ft-a	reb	ast	pf	tp
Williamson	17	3-4	0-0	3-4	6	1	1	9
Gaines	27	10-15	0-0	2-2	0	3	2	22
Allen	19	6-9	0-0	1-1	4	0	3	13
Barlow	30	3-7	0-1	3-4	3	6	3	9
Schrader	26	7-9	0-0	3-3	6	5	2	17
Tsipis	4	0-0	0-0	0-0	0	0	0	0
Mallory	23	2-3	1-2	4-4	4	2	2	9
Lechlitner	28	3-5	0-0	2-2	5	3	2	8
Bruszewski	16	2-3	0-0	2-2	2	0	4	6
D'Amico	10	0-1	0-0	6-6	3	0	2	6
Team					3			
Totals	200	36-56	1-3	26-28	36	20	21	99

Marquette 31 45 - 70 Notre Dame 45 54 - 99

FG Pct: Marquette 43.1, Notre Dame 64.3. 3-PT FG Pct: Marquette 69.2, Notre Dame 33.3. FT Pct: Marquette 64.7, Notre Dame 92.9. Turnovers: Marquette 24, Notre Dame 23. Blocked Shots: Marquette 2, Notre Dame 8 (Williamson 3). Steals: Marquette 14 (Robinson 3), Notre Dame 13 (Schrader 4). Attendance: 5,418.

NOTES: Notre Dame tops the 90-point mark for the sixth time this season, one shy of the school record set in both 1996-97 and 1998-99 ... Notre Dame season-high .643 field goal percentage (36-of-56) was its best for a single game since Feb. 12, 1997, when the Irish shot .680 (34-of-50) in a 91-64 win over Boston College at the Joyce Center ... Notre Dame matched its season high with eight blocked shots (achieved twice before, most recently on Nov. 20 at Central Michigan) ... the Irish were charged with a season-high 23 turnovers, only the second time in the past 40 games they have had 20-or-more giveaways in a game (20 at Louisville on Jan. 8) ... Notre Dame shot at least 84 percent from the foul line for the third consecutive game and fourth time in the past five outings ... the Irish move to 28-5 all-time against Marquette, including a 17-1 record at the Joyce Center (and an active streak of 16 consecutive wins since that lone home loss on Feb. 2, 1980) ... the previous five games in the series had been decided by a total of 29 points ... Notre Dame's 99 points were the most it has scored against Marquette since Dec. 21, 1990 (a series-high 109-56 win at the Joyce Center) ... senior guard Tulyah Gaines scored a season-high 22 points, topping her old high-water mark of 15 vs. Michigan on Dec. 2 . . Gaines, who made a career-high 10 field goals (previous: 8 on three occasions, last vs. Cincinnati on Jan. 10, 2007), has scored in double figures in four consecutive games, the longest such streak of her career ... senior guard Charel Allen moved into 11th place on the Notre Dame career scoring list with 1,385 points, passing Shari Matvey (1,373 from 1979-83); Allen needs 45 points to catch current frish assistant coach Niele Ivey (1,430 points from 1996-01) for 10th place in school history ... junior guard Lindsay Schrader collected a career-high four steals, one more than her previous best set on five occasions (most recently on Feb. 10 vs. previous best set on five occasions (most recently on Feb. 10 vs. Pittsburgh) ... sophomore guard Ashley Barlow tied her career high with six assists, a mark she originally set earlier this season (Nov. 27 against Canisius) ... sophomore center Erica Williamson matched her season high with three blocks, having also logged three rejections on Dec. 29 against Saint Francis (Pa.) ... senior center Melissa D'Amico tied her career high with six made free throws, having also done that on Nov. 10, 2006 against Central Michigan ... sophomore guard Melissa Lechlitner had a season-high five rehounds (four on three occasions including the two high five rebounds (four on three occasions, including the two prior games) and career-best two blocks (one at Villanova exactly one year earlier on Feb. 13, 2007).



the Golden Dome.



25

#16 Notre Dame 79, #21/23 Syracuse 67 February 16, 2008 Carrier Dome (Syracuse, N.Y.)

Notre Dame (79)

Player	min	fg-a	3fg-a	ft-a	reb	ast	pf	tp
Williamson	27	3-6	0-0	8-12	11	0	3	14
Gaines	32	1-3	0-0	2-2	2	8	1	4
Allen	34	8-14	0-0	6-8	12	4	2	22
Barlow	27	4-12	0-4	0-2	4	1	4	8
Schrader	30	4-10	0-0	4-4	5	1	0	12
Tsipis	0+	0-0	0-0	0-0	0	0	0	0
Mallory	14	3-6	3-6	0-0	4	0	2	9
Lechlitner	22	2-7	0-2	2-2	1	2	0	6
Bruszewski	9	2-3	0-0	0-0	0	0	4	4
D'Amico	5	0-0	0-0	0-0	1	0	0	0
Team					5			
Totals	200	27-61	3-12	22-30	45	16	16	79

Syracuse (67)

Syracuse (07)									
Player	min	fg-a	3fg-a	ft-a	reb	ast	pf	tp	
Jones	30	1-12	0-2	2-3	8	2	3	4	
Michael	28	4-6	1-1	5-6	6	2	4	14	
Sipaviciute	20	5-9	0-0	2-4	3	0	1	12	
Harris	27	1-5	1-4	0-0	0	6	3	3	
Morrow	38	4-12	2-8	9-9	5	2	3	19	
Gobuty	5	0-0	0-0	0-0	0	0	0	0	
Johnson	9	0-0	0-0	0-0	1	1	0	0	
Murray	17	1-4	0-0	3-4	0	0	2	5	
Goodwin	23	5-8	0-0	0-0	5	0	3	10	
Harbut	3	0-0	0-0	0-0	0	0	0	0	
Team					3				
Totals	200	21-58	4-15	21-26	31	13	19	67	

Notre Dame 30 49 - 79 Syracuse 27 40 - 67

FG Pct: Notre Dame 44.3, Syracuse 36.2. 3-PT FG Pct: Notre Dame 25.0, Syracuse 26.7. FT Pct: Notre Dame 73.3, Syracuse 80.8. Turnovers: Notre Dame 17, Syracuse 18. Blocked Shots: Notre Dame 3 (Williamson 2), Syracuse 4 (Sipaviciute, Murray 2). Steals: Notre Dame 11 (Williamson 3), Syracuse 12 (Jones 4). Attendance: 3,013.

NOTES: Notre Dame records its 14th 20-win season in the past 15 years and its 18th 20-win season in the 21-year Muffet McGraw era ... the Irish earn their second victory over a ranked opponent in a six-day span, following an 81-66 win over 15th-ranked Pittsburgh on Feb. 10 at the Joyce Center ... Notre Dame posts its first road win over a ranked opponent since Feb. 15, 2005, when it claimed a 54-47 victory at No. 25/22 Boston College; Syracuse is the highest-ranked team the Irish have defeated on the road since Jan. 30, 2005, when they downed No. 9/10 Connecticut, 65-59 ... the Irish move to 21-2 all-time against Syracuse, winning their eighth consecutive game in the series, and improve to 10-1 all-time at SU ... Notre Dame had two players record double-doubles in the same game for the first time since Jan. 26, 2005 vs. St. John's, when three players (Crystal Erwin, Megan Duffy and Jacqueline Batteast) all logged double-doubles in a 72-65 Irish win at the Joyce Center ... the double-doubles for senior guard Charel Allen and sophomore center Erica Williamson were their first of the season (fourth of Allen's career, second in Williamson's tenure); Notre Dame now has had five different players notch a double-double this season ... Allen becomes the first Irish player with 20 points and 10 rebounds in a game since she herself did so on Feb. 11, 2007 vs. DePaul (25 points, career-high 13 rebounds) in a 78-70 Notre Dame on at the Joyce Center ... Notre Dame converted 11-of-14 free throws (.786) in the final 1:20, with five different players making foul shots down the stretch ... Syracuse came into the game ranked second in the BIG EAST in rebounding margin (+9.5 rpg.), but the Irish won the battle of the boards by a 45-31 count ... playing before a vocal crowd of more than 100 family and friends from her old hometown of Rochester, N.Y. (about 90 minutes west of Syracuse), Williamson not only collected a double-double, but also registered a career-high three steals, one more than her old mark that she set on four occa

26

#5/4 Rutgers 57, #14 Notre Dame 51 February 19, 2008 Louis Brown Ath. Ctr. (Piscataway, N.J.)

Notre Dame (51)

Player	min	′fg-a	3fg-a	ft-a	reb	ast	pf	tp
Williamson	26	3-12	0-0	0-0	6	2	2	6
Gaines	19	0-6	0-0	2-4	0	5	1	2
Allen	34	7-14	1-2	3-4	3	1	3	18
Barlow	32	1-6	1-1	0-0	5	1	4	3
Schrader	31	4-7	0-0	2-2	8	2	3	10
Mallory	14	1-5	1-4	0-0	1	2	0	3
Lechlitner	23	0-5	0-0	0-0	2	1	2	0
Bruszewski	21	4-6	0-0	1-1	5	0	0	9
Team					7			
Totals	200	20-61	3-7	8-11	37	14	15	51

Rutgers (57)

Rutgers

Ruigers () <i>(1</i> 0							
Player	min	fg-a	3fg-a	ft-a	reb	ast	pf	tp
Carson	37	1-8	0-1	0-0	5	1	2	2
McCurdy	10	0-2	0-0	0-0	1	0	0	0
Vaughn	25	6-8	0-0	2-5	7	0	2	14
Prince	36	6-8	1-1	5-5	5	5	3	18
Ajavon	37	5-11	1-3	4-6	4	7	4	15
Adams	1	0-0	0-0	0-0	0	0	0	0
Zurich	23	0-3	0-2	0-0	3	0	1	0
Ray	9	1-3	0-2	0-0	2	0	0	2
Junaid	22	3-8	0-0	0-2	5	1	1	6
Team					7			
Totals	200	22-51	2-9	11-18	39	14	13	57
Notre Dame	e 2	22 29	- :	51				

FG Pct: Notre Dame 32.8, Rutgers 43.1. 3-PT FG Pct: Notre Dame 42.9, Rutgers 22.2. FT Pct: Notre Dame 72.7, Rutgers 61.1. Turnovers: Notre Dame 12, Rutgers 16. Blocked Shots: Notre Dame 2, Rutgers 5 (Vaughn 3). Steals: Notre Dame 9 (Allen 3), Rutgers 6 (Ajavon 3). Attendance: 5,027.

NOTES: Four of Notre Dame's six losses this season have come at the hands of top-five opponents (also No. 1 Connecticut, No. 3 Maryland and No. 3 Tennessee), with the Rutgers defeat the closest of those four ... it's also the 11th time in the 24-game series with RU that a game was decided by single digits, with this being the closest game since a 51-45 Scarlet Knights' win on March 7, 2004, in the BIG EAST Championship quarterfinals at Hartford, Conn. ... Notre Dame posted a positive assist/turnover ratio for the 15th time this season ... the Irish held Rutgers to its second-lowest first-half point total of the season, and lowest in BIG EAST play (19 at Duke on Dec. 6) ... Notre Dame's bench maintained its streak of outscoring the opposition's reserves in every game this season, a run now at 26 games after shading the RU bench, 12-8 ... for just the fourth time all season, Notre Dame had fewer than three double-digit scorers (also at Purdue, No. No. 3 Tennessee and at No. 16 West Virginia) ... senior guard Charel Allen has moved within five points of 10th place on the Notre Dame career scoring list with 1,425 points, closing in on current Irish assistant coach Niele levey (1,430 from 1996-01) ... Allen also is just four steals away from becoming the first player in school history to log 1,000 points, 500 rebounds, 200 assists and 200 steals in her career

27

#14 Notre Dame 66, DePaul 64 February 24, 2008 McGrath Arena (Chicago, III.)

Notre Dame (66)

Player	min	fg-a	3fg-a	ft-a	reb	ast	pf	tp
Williamson	26	6-10	0-0	4-6	8	0	0	16
Gaines	33	1-3	0-0	2-2	3	2	4	4
Allen	33	4-13	1-2	3-7	7	5	0	12
Lechlitner	18	2-3	0-0	0-0	2	1	3	4
Schrader	36	4-10	0-0	3-4	5	3	1	11
Barlow	24	2-5	0-0	6-10	3	2	1	10
Mallory	18	2-3	1-2	2-2	0	1	1	7
Bruszewski	7	1-1	0-0	0-0	2	0	2	2
D'Amico	5	0-0	0-0	0-0	1	0	0	0
Team					2			
Totals	200	22-48	2-4	20-31	33	14	12	66

DePaul (64)

Player	min	fg-a	3fg-a	ft-a	reb	ast	pf	tp
Williams	20	4-5	0-0	0-0	3	0	4	8
Quigley, A.	35	7-17	4-7	3-3	6	3	2	21
Johnson	11	0-0	0-0	0-0	2	0	1	0
Mitidiero	28	1-6	1-4	0-0	0	1	2	3
Naughton	26	2-6	1-4	1-3	2	6	3	6
Cattell	2	0-1	0-0	0-0	0	0	1	0
Threatt	19	1-6	0-1	0-0	2	0	4	2
Smith	34	3-10	0-2	4-4	8	4	0	10
Medley	7	0-1	0-0	0-0	2	1	1	0
Chester	18	6-9	0-0	2-4	7	0	4	14
Team					7			
Totals	200	24-61	6-18	10-14	39	15	22	64

Notre Dame 39 27 - 66 DePaul 32 32 - 64

FG Pct: Notre Dame 45.8, DePaul 39.3. <u>3-PT FG Pct</u>: Notre Dame 50.0, DePaul 33.3. <u>FT Pct</u>: Notre Dame 64.5, DePaul 71.4. <u>Turnovers</u>: Notre Dame 19, DePaul 23. <u>Blocked Shots</u>: Notre Dame 4 (Allen 2), DePaul 4 (A. Quigley, Smith 2), <u>Steals</u>: Notre Dame 7 (Barlow 3), DePaul 6. <u>Attendance</u>: 2,917.

NOTES: The Irish improve to 10-3 on the road this season, the first time they've reached double-digit wins on the road since 2004-05, when they went 11-2 (school record is 13 in 1996-97)... Notre Dame snaps a three-game losing streak vs. DePaul and earns its first win on the DePaul campus since Jan. 11, 1991 (and earns its first win on the DePaul campus since Jan. 11, 1991 (and earns its first win on the DePaul campus since Jan. 11, 1991 (and earns its first win on the DePaul campus since Jan. 11, 1991 (and earns its first win on the DePaul campus since Jan. 11, 1991 (and earns since it opened in 2000) ... the Irish and Blue Demons now have split their regular-season series in each of the three years since DePaul joined the BIG EAST Conference ... this season's rematch marked the first time in the series that neither team broke 70 points since Feb. 11, 1992 (a 62-49 DePaul win at the Joyce Center) ... Notre Dame improves to 18-0 this season when leading at halftime and has won 70 of its last 76 games when leading at halftime and has won 70 of its last 76 games when leading at lead at the intermission ... the Irish also fielded at least four double-figure scorers for the 15th time this season, moving to 14-1 in those contests (lone loss: Jan. 27 vs. top-ranked Connecticut) ... Notre Dame forced at least 20 opponent turnovers for the 17th time this season ... on the other hand, the Irish now have been charged with 20 or more turnovers only twice in the past 43 games ... for the first time all season, Notre Dame's bench did not outscore the opponent's bench, with the DePaul reserves claiming a 26-19 scoring edge ... sophomore center Erica Williamson tied her career high with 16 points, matching her total from two other games this season (Dec. 29 vs. Saint Francis-Pa. and Jan. 22 vs. DePaul) ... senior guard Charel Allen moved into 10th place on the Notre Dame career scoring list with 4,437 points from 1996-2001); next up for Allen is Sheila McMillen, who had 1,439 points from 1996-90 ... sophomore guard Melissa Le







28

#14 Notre Dame 92, South Florida 49 February 27, 2008 Joyce Center (Notre Dame, Ind.)

South Florida (49)

Player	mın	tg-a	3fg-a	ft-a	reb	ast	pt	tp
Grant	25	2-4	0-0	0-0	9	0	2	4
Okpaleke	25	3-10	0-1	0-2	6	1	1	6
Dalembert	20	5-13	0-0	0-0	3	0	2	10
Grace	40	4-14	2-4	5-6	2	1	2	15
Sepulveda	31	2-4	0-0	2-4	4	3	3	6
Packer	7	0-2	0-2	0-0	0	2	0	0
Messina	25	0-1	0-0	0-0	2	6	0	0
Mitryk	8	0-1	0-0	0-0	1	2	1	0
Lawson	19	4-10	0-0	0-0	3	0	4	8
Team					7			
Totals	200	20-59	2-7	7-12	37	15	15	49

Notre Dame (92)

Player	min	íg-a	3fg-a	ft-a	reb	ast	pf	tp
Williamson	22	3-6	0-0	2-2	6	3	3	8
Gaines	21	3-4	0-0	1-1	4	2	1	7
Allen	23	7-16	0-1	0-0	8	3	0	14
Barlow	21	3-6	0-1	2-4	1	2	5	8
Schrader	32	8-15	0-0	1-2	13	4	0	17
Tsipis	9	1-3	0-2	0-0	1	0	2	2
Mallory	18	4-7	4-5	2-2	7	3	1	14
Lechlitner	34	5-13	0-0	2-2	3	4	0	12
D'Amico	20	4-7	0-0	2-4	4	1	1	10
Team					1			
Totals	200	38-77	4-9	12-17	48	22	13	92

South Florida 15 34 - 49 Notre Dame 46 46 - 92

FG Pct: South Florida 33.9, Notre Dame 49.4. 3-PT FG Pct: South Florida 28.6, Notre Dame 44.4. FT Pct: South Florida 58.3, Notre Dame 70.6. Turnovers: South Florida 23, Notre Dame 10. Blocked Shots: South Florida 2 (Grant 2), Notre Dame 7 (D'Amico 4). Steals: South Florida 3, Notre Dame 13 (Barlow 4). Attendance: 5,441.

NOTES: For the 12th time in its 13-year BIG EAST Conference affiliation, Notre Dame has recorded at least 10 league wins; in fact, since Muffet McGraw became the Irish head coach 21 in lact, since whether McClaraw became the instinuate occard is seasons ago, Notre Dame has posted double-digit conference wins 18 times, covering three leagues (North Star, Midwestern Collegiate/Horizon League, BIG EAST) ... Notre Dame posts its 10th 30-point win of the season, tying the school record set in 2000-01... the Irish also notch their seventh 90-point game of the league mothing the school record set first in 1086 97 and tidd in year, matching the school record set first in 1996-97 and tied in 1998-99 ... the 43-point victory margin is the largest for the Irish in a BIG EAST regular-season game since Feb. 12, 2000, when Notre Dame defeated St. John's, 94-51 at the Joyce Center ... the Irish move to 4-2 all-time against South Florida, earning their first regular-season win over the Bulls since USF became a BIG EAST member in 2005-06; Notre Dame now has scored at least 70 points in five of the six series games vs. USF ... the Irish had five double-figure scorers for the eighth time this season (8-0 record) ... Notre Dame forced at least 20 opponent turnovers for the 18th time this season ... the Irish held a 31-point halftime lead, their largest margin going to the locker room since Dec. 13, 2003, when Notre Dame led visiting Dayton, 47-11 at the break (on the way to a 78-41 win) ... the Irish committed 10 turnovers (or fewer) for the fifth time this season ... Notre Dame registered a positive assist/turnover ratio for the 16th time this season ... junior guard Lindsay Schrader chalked up her second double-double of the season (fourth of her career), following a 17-point, 12-rebound effort at Bowling Green on Dec. 5 ... Schrader's 13 rebounds were a season high by a Notre Dame player ... freshman guard Brittany Mallory buried a career-high four three-pointers (previous was three at #16 West Virginia on Jan. 13 and at #21/23 Syracuse on Feb. 16); it also was the most treys by an Irish player this season ... Mallory also matched her career high with seven rebounds, having first hit that mark in her college debut on Nov. rebounds, naving first nit rhat mark in her college debut on Noy 9 vs. Miami (Ohio) at the Joyce Center ... senior guard Charel Allen moved into ninth place on the Notre Dame career scoring list with 1,451 points, passing Sheila McMillen (1,439 points from 1995-99) ... senior center Melissa D'Amico had a career-high four blocked shots (previous high was three on three occasions, not receit you bec. 16, 2006 vs. UPUI at the Joyce Center) ...
D'Amico's four blocks also give her 95 career rejections, moving her into ninth place on the Irish career blocks list, passing Heidi Bunek (93 from 1985-89) ... with the crowd of 5,441 for the USF game, Notre Dame officially cracked six figures in total attendance this season with 104,697 fans coming through the Joyce Center turnstiles; it's the third six-figure season attendance in school history and second in as many years.

29

#14 Notre Dame 70, Seton Hall 55 March 1, 2008 Joyce Center (Notre Dame, Ind.)

Seton Hall (55)

Player	min	fg-a	3fg-a	ft-a	reb	ast	pf	tp
Harris	16	2-3	0-1	0-0	0	0	4	4
Emery	36	7-13	3-3	6-7	7	0	4	23
Brown	34	0-2	0-1	0-0	0	5	3	0
Rhodin	35	1-10	0-2	0-2	8	2	3	2
Williams	40	6-16	2-6	6-7	2	2	2	20
Joseph	24	2-5	0-0	2-5	3	1	4	6
Sullivan	2	0-0	0-0	0-0	1	1	0	0
Gaskin	13	0-4	0-3	0-0	2	1	3	0
Team					7			
Totals	200	18-53	5-16	14-21	30	12	23	55

Notre Dame (70)

Dui	,. ,	-,						
Player	min	fg-a	3fg-a	ft-a	reb	ast	pf	tp
D'Amico	13	1-1	0-0	0-0	3	2	1	2
Gaines	27	2-3	0-0	5-6	3	5	4	9
Allen	36	7-16	0-0	8-8	4	3	3	22
Tsipis	5	0-0	0-0	0-0	0	0	1	0
Schrader	30	5-8	0-0	0-2	6	2	3	10
Barlow	21	1-4	0-1	4-4	8	2	3	6
Mallory	17	1-4	1-4	1-2	1	0	1	4
Lechlitner	28	4-8	1-2	2-2	5	6	1	11
Williamson	23	2-4	0-0	2-6	5	1	2	6
Team					4			
Totals	200	23-48	2-7	22-30	39	21	19	70

Seton Hall 27 28 - 55 Notre Dame 36 34 - 70

FG Pct: Seton Hall 34.0, Notre Dame 47.9.3-PTFG Pct: Seton Hall 31.3, Notre Dame 28.6. FT Pct: Seton Hall 66.7, Notre Dame 73.3. Turnovers: Seton Hall 18, Notre Dame 19. Blocked Shots: Seton Hall 11, Notre Dame 6 (Williamson 3). Steals: Seton Hall 13 (Brown, Rhodin 3), Notre Dame 12 (Allen 3). Attendance: 7,556.

NOTES: Notre Dame locks up a first-round bye in the BIG EAST Championship for the first time since 2005, when they defeated West Virginia in the quarterfinals (70-59) before losing to Connecticut in the semifinals (67-54) ... the Irish now have won 18 of their last 20 Senior Day games and are 25-6 (.806) all-time in their regular-season home finale ... Notre Dame improves to 16-4 against Seton Hall, scoring at least 70 points against the Pirates for the first time since Jan. 9, 2002 (a 79-45 win at the Joyce Center); it's only the second time in the past eight series games that either team has hit the 70-point mark ... the 15-point margin was the largest for either side in the series since Jan. 2, 2005, when Notre Dame posted a 54-33 win at the Joyce Center ... senior guard Charel Allen becomes the first player in school history with 1,000 points, 500 rebounds, 200 assists and 200 steals in her career, hitting the final mark with three steals vs. Seton Hall ... Allen jumped into ninth place on the school's career steals list with exactly 200 thefts. passing Beth Morgan (198 from 1993-97) and Letitia Bowen (199 from 1991-95) ... Allen also moved into eighth place on the Notre Dame career scoring list with 1,473 points, passing Sandy Botham (1,460 from 1984-88) ... Allen posted her third 20-point game of the season and 14th of her career ... in addition, Allen logged her 77th double-digit scoring game, breaking a tie with current Irish assistant coach Niele Ivey for eighth in school history ... senior guard Tulyah Gaines moved into 10th place on Notre Dame's career assists chart with 314 handouts, passing Sara Liebscher, who had 312 assists from 1987-91 ... sophomore guard Melissa Lechlitner posted her eighth double-figure scoring game of the season, and her game-high six assists were one off her season-best total (seven vs. Valparaiso on Dec. 12) ... sophomore center Erica Williamson tied her season high with three blocks (also vs. Saint Francis-Pa. on Dec. 29 and Marquette on Feb. 13) ... senior guard Amanda Tsipis earned her first career start, becoming the ninth different player to start a game for the Irish this year; only freshmen Becca Bruszewski and Brittany Mallory have yet to crack the lineup ... Notre Dame set a school record for total home attendance with 112,253 fans this season, breaking the old mark of 109,549 set in 2001-02... the Irish also wound up averaging 7,016 fans for their 16 games at the Joyce Center this season, posting their highest average attendance since 2002-03, when they averaged 7,132 fans per night (the school record for average attendance in 2,265 and 2001-00). is 7,825 in 2001-02)

30

St. John's 61, #9/14 Notre Dame 51 March 3, 2008 Carnesecca Arena (Jamaica, N.Y.)

Notre Dame (51)

Player	min	fg-a	3fg-a	ft-a	reb	ast	pf	tp
D'Amico	10	0-2	0-0	0-0	3	0	0	Ó
Gaines	33	3-8	0-0	1-1	5	2	5	7
Allen	30	3-18	1-2	4-4	5	2	3	11
Barlow	34	7-12	0-3	4-5	11	0	3	18
Schrader	26	0-5	0-0	2-2	3	1	5	2
Tsipis	0+	0-0	0-0	0-0	0	0	0	0
Mallory	11	1-9	1-8	0-0	1	0	1	3
Lechlitner	29	3-12	0-0	0-0	3	1	3	6
Bruszewski	11	0-1	0-0	0-0	1	1	1	0
Williamson	16	1-4	0-0	2-4	3	0	2	4
Team					11			
Totals	200	18-71	2-13	13-16	46	7	23	51

St. John's (61)

Player	min	fg-a	3fg-a	ft-a	reb	ast	pf	tp
Sten	21	2-8	0-0	2-2	5	2	0	6
McCorvey	30	3-7	0-0	1-2	4	2	1	7
Lindsay	22	2-5	1-1	3-5	3	0	4	8
Wright	33	5-10	0-1	4-7	4	5	5	14
McLean	34	2-9	1-5	3-4	10	0	1	8
Moore	10	1-2	0-0	0-0	2	0	0	2
McManmon	24	3-5	2-4	2-2	2	0	0	10
Hart	7	1-3	0-0	0-0	2	0	1	2
Mitchell	19	1-5	0-0	2-6	6	0	0	4
Team					7			
Totals	200	20-54	4-11	17-28	45	9	12	61

Notre Dame 15 36 - 5 St. John's 25 36 - 6

FG Pct: Notre Dame 25.4, St. John's 37.0. 3-PT FG Pct: Notre Dame 15.4, St. John's 36.4. FT Pct: Notre Dame 81.3, St. John's 60.7. Turnovers: Notre Dame 17, St. John's 20. Blocked Shots: Notre Dame 10 (Williamson 4), St. John's 4 (Mitchell 3). Steals Notre Dame 11 (Mallory, Lechlitner 3), St. John's 9 (Wright, McLean, Mitchell 2). Technical Foul: Wright (STJ). Attendance: 1,013.

NOTES: Notre Dame has lost on its last two trips to St. John's, falling to 16-2 all-time against the Red Storm ... the Irish were neld to their lowest point total in the series, previously set in their 66-63 loss at Carnesecca Arena on Jan. 4, 2006 ... the loss to St. John's is just the fourth in 46 all-time games against New York schools (all four losses coming away from home), with Syracuse accounting for the other two defeats ... the Irish fall to an unranked opponent while ranked in the AP Top 10 themselves for the first time since Jan. 9, 2005, when they suffered a 59-54 defeat at Villanova ... Notre Dame's No. 9 ranking (as announced earlier in the day) is its highest in the AP poll since the week of Feb. 14, 2005, when the Irish were tabbed fifth prior to a 59-48 loss at then-No. 10 Rutgers ... it also marks the eighth time in the past 12 seasons (1996-97 to present) that Notre Dame has been ranked in the AP Top 10 ... the 51 points and .254 field goal percentage were the second-lowest of the season for the Irish, exceeded only by 50 points and a .245 field goal percentage at No. 16 West Virginia on Jan. 13 ... the St. John's game represented only the fifth time all season Notre Dame failed to have at least three players score in double figures ... the Irish bench also was outscored for only the second time all season (18-13 by STJ) ... Notre Dame posted 10 blocked shots at St. John's, the highest rejection total for the Irish since Feb. 5, 2005 (10 at Pittsburgh) ... as part of those 10 blocked shots, sophomore center Erica Williamson (4) and freshman forward Becca Bruszewski (2) set season highs ... sophomore guard Ashley Barlow registered her third career double-double and second this season, following a 12-point, career-high 11-rebound night at Central Michigan on Nov. 20.



*1 Tulyah Gaines

Guard • 5-7 • Sr.-3V • North Las Vegas, Nev. (Cheyenne HS)

Honors/Awards

◆ Team tri-captain

2007-08 Highlights

- Has started past 72 games for Irish (including all 30 this year) ... averaging 6.9 points and 3.67 assists per game with 1.53 assist/turnover ratio ... ranks eighth in BIG EAST in assist/turnover ratio and 15th in assists ... in conference games, ranked seventh in BIG EAST in free throw percentage (.810) and 15th in assist/turnover ratio (1.25).
- Logged seven points and five assists in season opener vs. Miami (Ohio).
- Registered six points and five assists (no turnovers) in win over Western Kentucky.
- Scored six points and had two assists (no turnovers) at No. 3 Maryland.
- Tossed in 11 points (including first career three-pointer) and game-high three assists at Central Michigan.
- Credited with six points and three assists (no turnovers) vs. Boston College.
- Collected 15 points (6-7 FG), four assists and three steals vs. Michigan.
- Had six assists (no turnovers) at Bowling Green; also made only basket 25 seconds into overtime, putting Irish in front and team never trailed again.
- Delivered eight points and six assists in victory over Valparaiso.
- Turned in balanced effort with six points, season-high seven rebounds and career-hightying nine assists (two turnovers) at IUPUI.
- Chalked up six points and five assists (one turnover) in win over Saint Francis (Pa.).
- Matched career high with five steals in victory at Richmond.
- Had three more steals against No. 3 Tennessee.
- Bounced back from early foul trouble at Louisville, scoring 13 points (nine in second half), including 3-of-4 free throws in final 31 seconds to seal victory.
- Added three assists and three steals in season-high 33 minutes against Villanova.
- Dished out five assists in 15 minutes at Georgetown.
- Collected six points, five rebounds and four assists against No. 1 Connecticut.
- Had solid night vs. Providence with 10 points (4-6 FG) and four steals.
- Notched 11 points (4-6 FG) at Cincinnati.
- Put up team-high 13 points in win over No. 15 Pittsburgh, including 9-of-10 free throws in final 1:40.
- Stretched double-figure scoring streak to career-long four games with season-high 22 points (career-best 10-15 FG) against Marquette.
- Had eight assists and four points in win at No. 21/23 Syracuse.
- Delivered team-high five assists at No. 5/4 Rutgers.
- Logged nine points and five assists on Senior Day against Seton Hall.

Gaines In The Notre Dame Career Record Book

- 10th in assists (316 assists; next up is Laura Dougherty (326 from '81-85)).
- Appeared in 100th collegiate game on Dec. 12 vs. Valparaiso.

Gaines In The BIG EAST Championship

- Averaging 6.0 points with .529 field goal percentage in five career tournament games.
- Piled up 12 points, seven rebounds and five assists in 2006 first-round win over USF.



Career Highs

Points

Career......27 vs. Cincinnati (1/10/07)

Rebounds

Career......... 11 at Cincinnati (2/25/06)

Assists

Career....9, three times (MR: at IUPUI, 12/21/07)

Field Goals

Career...... 10 vs. Marquette (2/13/08)

Field Goal Attempts

Career.... 15, twice (MR: vs. Marquette, 2/13/08)

Three-Point Field Goals

Career.... 1, twice (MR: vs. Michigan, 12/2/07)

Three-Point Field Goal Attempts

Career......... 3 at Maryland (11/16/07)

Free Throws

Career........... 11 vs. Cincinnati (1/10/07)

Free Throw Attempts

Career....12, twice (MR: vs. Cincinnati, 1/10/07)

Steals

Career....5, twice (MR: at Richmond, 1/2/08)

Blocked Shots

Career.....2 at DePaul (2/26/07)

Minutes Played

Career...... 40 at Tennessee (12/30/06)

Miscellaneous

Double-doubles	1/0
Double-figure scoring games	25/7
20-point games	4/1
Double-figure assist games	0/0
5-assist games	. 26/10
5-steal games	2/1
(noted in career/season format)	

Gaines' Career Statistics

Season	GP-GS	MinAvg.	FG-FGA	Pct.	3FG-3FGA	Pct.	FT-FTA	Pct.	Off	Def	Tot	Avg.	PF-DQ	Α	Т	В	S	Pts	Avg.
2004-05	29-0	398-13.7	21-63	.333	0-0	.000	27-42	.643	17	40	57	2.0	39-0	31	56	1	24	69	2.4
2005-06	29-20	618-21.3	42-108	.389	0-0	.000	59-88	.670	29	65	94	3.2	59-0	50	65	2	28	143	4.9
2006-07	32-32	972-30.4	103-237	.435	0-8	.000	101-124	.815	21	60	81	2.5	93-3	125	113	4	66	307	9.6
2007-08	30-30	771-25.7	80-182	.440	2-9	.222	46-63	.730	11	56	67	2.2	67-1	110	72	3	46	208	6.9
TOTALS	120-82	2759-23.0	246-590	.417	2-17	.118	233-317	.735	78	221	299	2.5	258-4	316	306	10	164	727	6.1

Date Opponent	Min	FG-FGA	3FG-FGA	FT-FTA	Off	Def	Tot	PF	Α	TO	Blk	Stl	Pts
N9 Miami (Ohio)1^	20	3-8	0-0	1-4	0	2	2	1	5	2	0	0	7
N13 Western Kentucky ¹	30	2-4	0-0	2-2	0	3	3	1	5	0	0	2	6
N16 @ #3 Maryland ¹	27	3-10	0-3	0-1	1	1	2	1	2	0	0	1	6
N20 @ Central Michigan^	26	5-8	1-1	0-0	0	1	1	11	3	4	0	0	11
N24 Boston College^	24	3-5	0-0	0-0	0	0	0	3	3	0	0	2	6
N27 Canisius^	19	2-2	0-0	0-2	1	1	2	4	2	3	0	0	4
D2 Michigan^	21	6-7	1-1	2-2	0	3	3	2	4	1	0	3	15
D5 @ Bowling Green^	20	1-4	0-0	1-2	1	1	2	4	6	0	0	1	3
D8 @ Purdue^	28	3-7	0-0	0-1	0	1	1	1	1	5	0	1	6
D12 Valparaiso^	20	3-7	0-0	2-2	2	1	3	1	6	2	0	0	8
D21 @ IUPUI^	28	2-7	0-0	2-3	1	6	7	1	9	2	0	2	6
D29 Saint Francis (Pa.)^	23	3-6	0-1	0-0	0	1	1	0	5	1	0	1	6
J2 @ Richmond^	28	1-7	0-0	2-2	0	1	1	2	1	5	0	5	4
J5 #3 Tennessee^	20	2-7	0-0	0-0	0	1	1	3	3	3	0	3	4
J8 • @ Louisville^	22	5-8	0-1	3-4	0	2	2	3	3	4	0	2	13
J13 • @ #16 West Virginia^	30	2-5	0-0	0-0	0	3	3	3	3	4	0	2	4
J16 • Villanova^	33	1-5	0-0	0-0	0	1	1	2	3	2	0	3	2
J19 • @ Georgetown^	15	0-0	0-0	2-2	0	2	2	3	5	3	0	1	2
J22 • #rv/25 DePaul^	31	0-5	0-1	0-2	0	1	1	3	4	1	0	1	0
J27 • #1 Connecticut^	35	3-8	0-0	0-0	1	4	5	2	4	5	0	1	6
J30 • Providence^	23	4-6	0-1	2-2	0	1	1	2	0	1	0	4	10
F2 • @ Cincinnati^	26	4-6	0-0	3-4	1	1	2	2	3	2	0	2	11
F10 • #15 Pittsburgh^	30	2-8	0-0	9-10	1	3	4	4	3	2	1	1	13
F13 • Marquette^	27	10-15	0-0	2-2	0	0	0	2	3	3	0	1	22
-16 • @ #21/23 Syracuse^	32	1-3	0-0	2-2	0	2	2	1	8	4	0	2	4
F19 • @ #5/4 Rutgers^	19	0-6	0-0	2-4	0	0	0	1	5	2	0	2	2
F24 • @ DePaul^	33	1-3	0-0	2-2	1	2	3	4	2	5	1	1	4
F27 • South Florida^	21	3-4	0-0	1-1	1	3	4	1	2	0	0	1	7
M1 ● Seton Hall^	27	2-3	0-0	5-6	0	3	3	4	5	3	0	1	9
M3 • @ St. John's^	33	3-8	0-0	1-1	0	5	5	5	2	3	1	0	7

M3 • @ St. John's ^ 33 3-8

• = indicates BIG EAST Conference game // ^ = indicates game started
1 = Preseason WNIT (semifinalist)

Gaines in the BIG EAST Championship

Season	GP-GS	MinAvg.	FG-FGA	Pct.	3FG-3FGA	Pct.	FT-FTA	Pct.	Off	Def	Tot	Avg.	PF-DQ	Α	Т	В	s	Pts	Avg.
2004-05	5 2-0	29-14.5	1-4	.250	0-0	.000	4-8	.500	1	4	5	2.5	4-0	0	3	0	1	6	3.0
2005-06	3 2-2	52-26.0	6-8	.750	0-0	.000	4-6	.667	1	7	8	4.0	1-0	7	6	0	1	16	8.0
2006-07	' 1-1	27-27.0	2-5	.400	0-0	.000	4-6	.667	0	1	1	1.0	5-1	2	7	0	1	8	8.0
TOTALS	5 5-3	108-21.6	9-17	.529	0-0	.000	12-20	.600	2	12	14	2.8	10-1	9	16	0	3	30	6.0

***2 Charel Allen**

Guard • 5-11 • Sr.-3V • Monessen, Pa. (Monessen HS)

Honors/Awards

- Team tri-captain
- Preseason WNIT All-Tournament Team
- BIG EAST Weekly Honor Roll (Jan. 7, Feb. 18)
- Naismith Trophy/Wooden Award midseason candidate lists
- WBCA/State Farm Wade Trophy preseason watch list
- Preseason All-America (The Sporting News second team; CSTV.com honorable mention)
- Preseason All-BIG EAST Conference

2007-08 Highlights

- Started all 30 games, averaging team-high 14.4 points and 1.93 steals per game ... ranks 13th in BIG EAST in scoring, eighth in free throw percentage (.800) and ninth in steals ... during conference play, ranked 15th in BIG EAST in scoring (14.9 ppg), tied for sixth in steals (2.06 spg) and 12th in free throw percentage (.789).
- Collected 16 points, six rebounds and four steals vs. WKU.
- Scored team-high 16 points and grabbed five rebounds at No. 3 Maryland.
- Logged 15 points, career-high eight assists and five steals against Boston College.
- Efficient outing vs. Canisius with 17 points (7-10 FG, 1-1 3FĞ) in only 21 minutes.
- Set the tone vs. Michigan with 19 points (8-11 FG), team-high seven rebounds and gamebest five assists (no turnovers).
- Scored team-high 17 points at Bowling Green, including seven of team's 12 points in overtime, capped by game-winning foul line jumper with 00.8 seconds left.
- Collected 10 points, eight rebounds and game-high six assists (one turnover) in program's first-ever victory at Purdue.
- Had 14 points (7-11 FG) and four assists vs. Valparaiso, making final seven shots.
- Poured in game-high 18 points (8-15 FG) and grabbed six rebounds at Richmond.
- Registered team-high 17 points (7-13 FG) against No. 3 Tennessee.
- Posted season-high 26 points (10-16 FG) and nine rebounds at Louisville.
- Contributed 14 points and six rebounds at Georgetown.
- Collected 17 points against No. rv/25 DePaul.
- Notched 12 points, six rebounds and career-high six steals against Providence.
- Balanced effort at Cincinnati with game highs of 16 points, five assists and four steals, along with six rebounds.
- Picked up first double-double of season (fourth of career) with game highs of 22 points (8-14 FG) and 12 rebounds in victory at No. 21/23 Syracuse. Rang up game-high 18 points (7-14 FG) and three steals at No. 5/4 Rutgers.
- Tallied 12 points, seven rebounds and five assists in win at DePaul.
- Notched 14 points and eight rebounds against South Florida.
- Piled up game-high 22 points and three steals on Senior Day vs. Seton Hall.

Allen In The Notre Dame Career Record Book

- 8th in scoring (1,484 points; next up is Trena Keys (1,589 from '82-86))
- 5th in field goals attempted (1,350; next up is Trena Keys (1,405 from '82-86)).
- T-7th in double-figure scoring games (78; tied with Trena Keys (78 from '82-86)).
- 8th in free throw percentage (.794; next up is Karen Robinson (.797 from '87-91)).
- T-8th in steals (201; tied with Jeannine Augustin (201 from '93-97)).

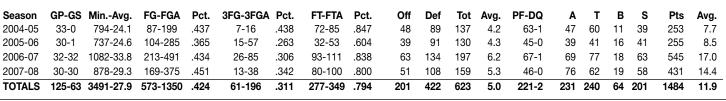
- 9th in field goals made (573; next up is Sandy Botham (594 from '84-88)).
 9th in minutes played (3,491; next up is Karen Robinson (3,555 from '87-91)).

 Collected 200th steal vs. Seton Hall (March 1), becoming the first player in school history with 1,000 points, 500 rebounds, 200 assists and 200 steals in career.

Allen In The BIG EAST Championship

- Averaging 10.2 points and 3.2 rebounds in five career tournament games, scoring in double figures three times.
- Carded 18 points, six rebounds and five assists in 2007 first-round loss to DePaul.

Allen's Career Statistics





Career Highs

Points

Career......31 vs. St. John's (1/16/07)

Rebounds

Career......13 vs. DePaul (2/11/07)

Career.... 8 vs. Boston College (11/24/07)

Field Goals

Career......14 vs. St. John's (1/16/07)

Field Goal Attempts

Career.....20, five times (MR: at Villanova, 2/13/07)

Three-Point Field Goals

Career....4 vs. North Carolina (3/20/07)

Three-Point Field Goal Attempts

Career.... 7, three times (MR: vs. Rutgers, 2/24/07)

Free Throws

Career......9 vs. West Virginia (2/4/07)

Free Throw Attempts

Career..... 10 vs. West Virginia (2/4/07)

Career...... 6 vs. Providence (1/30/08)

Blocked Shots

Career......3 vs. South Florida (3/4/06)

Minutes Played

Career.... 40 vs. Bowling Green (11/13/06)

Miscellaneous

Double-doubles4/	1
Double-figure scoring games 78/26	3
20-point games 14*/3	3
Double-figure rebound games 4/	ı
5-assist games 9/5	5
5-steal games6/3	3
(noted in career/season format)	
* - includes one 30-noint game	

2007-08 Game-By-Game Statistics — Charel Allen													
Date Opponent	Min	FG-FGA	3FG-FGA	FT-FTA	Off	Def	Tot	PF	Α	то	Blk	Stl	Pts
N9 Miami (Ohio) ¹ ^	20	4-10	0-0	0-1	3	3	6	3	4	2	0	1	8
N13 Western Kentucky ¹ ^	33	8-18	0-3	0-2	1	5	6	0	2	4	1	4	16
N16 @ #3 Maryland ¹ ^	26	7-15	1-5	1-1	2	3	5	1	1	0	0	0	16
N20 @ Central Michigan^	28	2-6	0-1	2-2	2	5	7	2	2	0	0	0	6
N24 Boston College^	29	5-12	0-2	5-6	0	1	1	1	8	2	0	5	15
N27 Canisius^	21	7-10	1-1	2-2	2	3	5	0	3	1	0	3	17
D2 Michigan^	28	8-11	1-1	2-2	2	5	7	1	5	0	0	1	19
D5 @ Bowling Green^	38	6-13	1-2	4-4	1	6	7	3	2	5	2	1	17
D8 @ Purdue^	32	5-13	0-3	0-0	1	7	8	2	6	1	0	0	10
D12 Valparaiso^	23	7-11	0-0	0-0	0	4	4	0	4	0	1	1	14
D21 @ IUPUI^	26	4-7	0-1	4-4	2	1	3	1	3	1	0	5	12
D29 Saint Francis (Pa.)^	22	4-8	0-0	0-0	1	4	5	0	2	0	1	2	8
J2 @ Richmond^	31	8-15	0-1	2-2	4	2	6	1	1	0	0	0	18
J5 #3 Tennessee^	32	7-13	1-1	2-3	2	2	4	3	2	2	1	2	17
J8 • @ Louisville^	33	10-16	1-2	5-7	1	8	9	2	0	5	1	2	26
J13 • @ #16 West Virginia^	38	3-14	1-4	4-4	0	1	1	1	0	4	0	1	11
J16 • Villanova^	37	4-9	0-0	5-6	1	2	3	0	3	4	0	2	13
J19 • @ Georgetown^	28	4-10	1-1	5-6	5	1	6	1	1	3	2	2	14
J22 • #rv/25 DePaul^	34	5-14	1-1	6-8	2	0	2	1	1	6	0	1	17
J27 • #1 Connecticut^	29	5-14	1-1	0-0	1	2	3	4	0	4	0	2	11
J30 • Providence^	25	3-9	0-0	6-8	3	3	6	0	2	2	1	6	12
F2 • @ Cincinnati^	30	8-17	0-0	0-0	0	6	6	1	5	0	2	4	16
F10 • #15 Pittsburgh^	26	3-10	0-1	0-0	1	5	6	4	1	0	1	1	6
F13 • Marquette^	19	6-9	0-0	1-1	1	3	4	3	0	3	0	2	13
F16 • @ #21/23 Syracuse^	34	8-14	0-0	6-8	4	8	12	2	4	1	0	2	22
F19 • @ #5/4 Rutgers^	34	7-14	1-2	3-4	0	3	3	3	1	1	0	3	18
F24 • @ DePaul^	33	4-13	1-2	3-7	2	5	7	0	5	3	2	0	12
F27 • South Florida^	23	7-16	0-1	0-0	3	5	8	0	3	1	0	1	14
M1 • Seton Hall^	36	7-16	0-0	8-8	2	2	4	3	3	4	2	3	22
M3 • @ St. John's^	30	3-18	1-2	4-4	2	3	5	3	2	3	2	1	11

^{• =} indicates BIG EAST Conference game // ^ = indicates game started 1 = Preseason WNIT (semifinalist)

Allen in the BIG EAST Championship

Season	GP-GS	MinAvg.	FG-FGA	Pct.	3FG-3FGA	Pct.	FT-FTA	Pct.	Off	Def	Tot	Avg.	PF-DQ	Α	Т	В	s	Pts	Avg.
2004-05	2-0	48-24.0	3-12	.250	0-1	.000	8-9	.889	1	0	1	0.5	5-0	1	3	2	2	14	7.0
2005-06	2-0	56-28.0	8-27	.296	1-6	.167	2-2	1.000	1	8	9	4.5	5-0	0	1	3	3	19	9.5
2006-07	1-1	37-37.0	6-15	.400	0-2	.000	6-8	.750	1	5	6	6.0	2-0	5	3	0	0	18	18.0
TOTALS	5-1	141-28.2	17-54	.315	1-9	.111	16-19	.842	3	13	16	3.2	12-0	6	7	5	5	51	10.2

*11 Amanda Tsipis

Guard • 5-9 • Sr.-3V • Perry, Ohio (Perry HS)

Honors/Awards

- ◆ Team tri-captain
- ◆ Dean's List (Fall 2007 3.846 semester GPA in finance & psychology)

2007-08 Highlights

- ◆ Has appeared in career-high 20 games (including first career start), averaging career bests of 0.9 points and 0.5 rebounds per game.
- Played five minutes in season opener vs. Miami (Ohio), scoring career-high three points and grabbing a rebound.
- ◆ Did not score (0-1 3FG) in two minutes against Western Kentucky.
- ◆ Tallied two points (2-2 FT), one rebound, one assist and one steal in season-high six minutes at Central Michigan.
- Played three minutes vs. Boston College.
- Knocked down pair of free throws vs. Canisius, while also tying career high with two rebounds and dishing out one assist in five minutes.
- Matched career high with three points vs. Michigan, connecting on first career triple.
- Appeared in final minute of win at Purdue.
- Scored two points (2-2 FT) and snared a rebound in seven minutes against Valparaiso.
- Played three minutes in victory at IUPUI.
- Notched two points in seven minutes against Saint Francis (Pa.).
- Delivered an assist in three minutes at Richmond.
- Made first BIG EAST appearance of season in final two minutes at Georgetown.
- Came on in final minute against No. 1 Connecticut.
- Played four minutes against Providence, collecting one rebound.
- Scored two points (2-2 FT) and grabbed an offensive rebound in four minutes of victory at Cincinnati.
- Played four minutes in win over Marquette.
- Appeared in closing seconds of victory at No. 21/23 Syracuse.
- Tallied two points and one rebound in career-high nine minutes against South Florida.
- Made first career start on Senior Day vs. Seton Hall, playing five minutes (one foul).
- Appeared in closing seconds at St. John's.



Career Highs

Points

Career.... 3, twice (MR: vs. Michigan, 12/2/07)

Rebounds

Career....2, three times (MR: vs. St. Francis, 12/29/07)

Assists

Career.....1, four times (MR: at Richmond, 1/2/08)

Field Goals

Career....1, seven times (MR: vs. USF, 2/27/08)

Field Goal Attempts

Career.....3 vs. South Florida (2/27/08)

Three-Point Field Goals

Career......1 vs. Michigan (12/2/07)

Three-Point Field Goal Attempts

Career....2, twice (MR: vs. USF, 2/27/08)

Free Throws

Career....2, six times (MR: at Cincinnati, 2/2/08)

Free Throw Attempts

Career.... 2, seven times (MR: at Cincinnati, 2/2/08)

Steals

Career.....2 vs. W. Michigan (11/19/06)

Blocked Shots

Career.....None

Minutes Played

Career..... 9 vs. South Florida (2/27/08)

Miscellaneous

Double-doubles	0/0
Double-figure scoring games	0/0
20-point games	0/0
Double-figure assist games	0/0
5-assist games	0/0
5-steal games	0/0
(noted in career/season format)	

Tsipis' Career Statistics

Season	GP-GS	MinAvg.	FG-FGA	Pct.	3FG-3FGA	Pct.	FT-FTA	Pct.	Off	Def	Tot	Avg.	PF-DQ	Α	Т	В	S	Pts	Avg.
2004-05	12-0	32-2.7	2-5	.400	0-0	.000	2-2	1.000	1	0	1	0.1	1-0	1	2	0	0	6	0.5
2005-06	7-0	14-2.0	0-1	.000	0-1	.000	0-0	.000	0	0	0	0.0	1-0	0	0	0	0	0	0.0
2006-07	16-0	28-1.8	1-4	.250	0-3	.000	2-2	1.000	2	0	2	0.1	2-0	0	1	0	2	4	0.3
2007-08	20-1	75-3.8	4-11	.364	1-5	.200	9-10	.900	3	7	10	0.5	5-0	3	4	0	1	18	0.9
TOTALS	55-1	149-2.7	7-21	.333	1-9	.111	13-14	.929	6	7	13	0.2	9-0	4	7	0	3	28	0.5

2007-08 Game-By-Game Statistics — Amanda Tsipis													
Date Opponent	Min	FG-FGA	3FG-FGA	FT-FTA	Off	Def	Tot	PF	Α	то	Blk	Stl	Pts
N9 Miami (Ohio) ¹	5	1-1	0-0	1-2	1	0	1	1	0	0	0	0	3
N13 Western Kentucky ¹	2	0-1	0-1	0-0	0	0	0	0	0	1	0	0	0
N16 @ #3 Maryland ¹		Did not pla	у										
N20 @ Central Michigan	6	0-1	0-0	2-2	0	1	1	0	1	0	0	1	2
N24 Boston College	3	0-0	0-0	0-0	0	0	0	0	0	0	0	0	0
N27 Canisius	5	0-0	0-0	2-2	0	2	2	0	1	1	0	0	2
D2 Michigan	4	1-1	1-1	0-0	0	0	0	1	0	0	0	0	3
D5 @ Bowling Green		Did not pla	У										
D8 @ Purdue	1	0-0	0-0	0-0	0	0	0	0	0	0	0	0	0
D12 Valparaiso	7	0-2	0-1	2-2	0	1	1	0	0	2	0	0	2
D21 @ IUPUI	3	0-0	0-0	0-0	0	0	0	0	0	0	0	0	0
D29 Saint Francis (Pa.)	7	1-2	0-0	0-0	1	1	2	0	0	0	0	0	2
J2 @ Richmond	3	0-0	0-0	0-0	0	0	0	0	1	0	0	0	0
J5 #3 Tennessee		Did not pla	у										
J8 • @ Louisville		Did not pla	У										
J13 • @ #16 West Virginia		Did not pla	У										
J16 • Villanova		Did not pla	У										
J19 • @ Georgetown	2	0-0	0-0	0-0	0	0	0	0	0	0	0	0	0
J22 • #rv/25 DePaul		Did not pla	У										
J27 • #1 Connecticut	11	0-0	0-0	0-0	0	0	0	0	0	0	0	0	0
J30 ◆ Providence	4	0-0	0-0	0-0	0	1	1	0	0	0	0	0	0
F2 • @ Cincinnati	4	0-0	0-0	2-2	1	0	1	0	0	0	0	0	2
F10 • #15 Pittsburgh		Did not pla	У										
F13 • Marquette	4	0-0	0-0	0-0	0	0	0	0	0	0	0	0	0
F16 • @ #21/23 Syracuse	0+	0-0	0-0	0-0	0	0	0	0	0	0	0	0	0
F19 • @ #5/4 Rutgers		Did not pla	у										
F24 • @ DePaul		Did not pla	у										
F27 • South Florida	9	1-3	0-2	0-0	0	1	1	2	0	0	0	0	2
M1 • Seton Hall^	5	0-0	0-0	0-0	0	0	0	1	0	0	0	0	0
M3 • St. John's	0+	0-0	0-0	0-0	0	0	0	0	0	0	0	0	0

M3 • St. John's 0+ 0-0
• = indicates BIG EAST Conference game // ^ = indicates game started
1 = Preseason WNIT (semifinalist)

Tsipis in the BIG EAST Championship

Sea	son	GP-GS	MinAvg.	FG-FGA	Pct.	3FG-3FGA	Pct.	FT-FTA	Pct.	Off	Def	Tot	Avg.	PF-DQ	Α	Т	В	s	Pts	Avg.
200	4-05	2-0	2-1.0	0-0	.000	0-0	.000	0-0	.000	0	0	0	0.0	0-0	0	0	0	0	0	0.0
200	5-06	1-0	1-1.0	0-0	.000	0-0	.000	0-0	.000	0	0	0	0.0	0-0	0	0	0	0	0	0.0
200	6-07	1-0	1-1.0	0-0	.000	0-0	.000	0-0	.000	0	0	0	0.0	0-0	0	0	0	0	0	0.0
TO	TALS	4-0	4-1.0	0-0	.000	0-0	.000	0-0	.000	0	0	0	0.0	0-0	0	0	0	0	0	0.0

*14 Devereaux Peters

Forward • 6-2 • Fr.-HS • Chicago, Ill. (Fenwick HS)

2007-08 Highlights

- Out for season (torn ACL in left knee on Feb. 10 vs. Pittsburgh)
- Saw action in 23 games (two starts), averaging 9.0 points and 5.6 rebounds per game with team-leading 1.96 blocks per game, and .522 field goal percentage ... leads BIG EAST in blocked shots (44th in NCAA) and ranks eighth in field goal percentage.
- Made college debut vs. Miami (Ohio), coming off the bench to register six points, eight rebounds and game-high five blocks in 15 minutes.
- Had four points, team-high eight rebounds and three steals against Western Kentucky.
- Turned in strong performance off the bench at No. 3 Maryland, collecting 12 points (first career double-figure scoring game), six rebounds and two blocks in 34 minutes.
- Carded four points, seven rebounds and three blocks at Central Michigan.
- Registered four points, three assists and three steals against Boston College.
- Returned to double figures with 12 points (5-10 FG) against Canisius, while also chipping in six rebounds and three blocks in team-high 27 minutes.
- Notched 10 points (5-6 FG), four rebounds and three steals in victory over Michigan.
- ◆ Tossed in 14 points (6-11 FG), as well as three more steals and four blocks in 31 minutes of overtime win at Bowling Green.
- ◆ Had five points (including first-half three-point play) and six rebounds at Purdue.
- Tallied 10 points (4-5 FG), three blocks and two steals in win over Valparaiso.
- Collected 11 points and four blocks at IUPUI.
- Registered 10 points (5-7 FG), eight rebounds and season-best four assists in win over Saint Francis (Pa.).
- Scored 12 points, including season-high 8-10 FT, at Richmond and added three steals.
- Came off bench to tally 10 points (5-10 FG) and eight rebounds vs. No. 3 Tennessee.
- Made first start at Louisville, scoring six points in 15 minutes.
- Notched two points, five rebounds and three steals at No. 16 West Virginia.
- ◆ Had season-high 15 points (5-8 FG, 5-5 FT), six rebounds and season-best seven steals vs. Villanova; most steals by ND player since 1/30/05 (Megan Duffy at Connecticut).
- Scored seven points and grabbed four rebounds at Georgetown.
- Against No. rv/25 DePaul, snared eight rebounds while adding seven points and three blocks.
- Posted first career double-double with 10 points and season-high 12 rebounds in 19 minutes against No. 1 Connecticut.
- Efficient against Providence with 12 points (5-6 FG, 2-2 FT) and four rebounds.
- Made most of 15 minutes at Cincinnati, tallying 12 points (5-8 FG) and five rebounds.
- Scored 11 points and grabbed five rebounds in 13 minutes vs. No. 15 Pittsburgh before suffering left knee injury at 13:44 mark of second half.
- Sports a 77-inch (6-foot-5) wingspan.

Peters In The Notre Dame Record Book

- 3rd among freshmen in total blocks (45)
- 3rd among freshmen in blocks per game (1.96)



Career Highs

Points

Career......... 15 vs. Villanova (1/16/08)

Rebounds

Career..... 12 vs. Connecticut (1/27/08)

Assists

Career....4 vs. Saint Francis (12/29/07)

Field Goals

Career....6, twice (MR: at BG, 12/5/07)

Field Goal Attempts

Career....... 15 at Maryland (11/16/07)

Three-Point Field Goals

areer.....None

Three-Point Field Goal Attempts

Career.....No

Free Throws

Career.....8 at Richmond (1/2/08)

Free Throw Attempts

Career......10 at Richmond (1/2/08)

Steals

Career........... 7 vs. Villanova (1/16/08)

Blocked Shots

Career..... 5 vs. Miami (Ohio) (11/9/07)

Minutes Played

Career.......34 at Maryland (11/16/07)

Miscellaneous

Double-doubles	1/1
Double-figure scoring games	. 14/14
20-point games	0/0
Double-figure rebound games	1/1
5-block games	1/1
5-steal games	1/1
(noted in career/season format)	

Peters' Career Statistics

Season	GP-GS	MinAvg.	FG-FGA	Pct.	3FG-3FGA	Pct.	FT-FTA	Pct.	Off	Def	Tot	Avg.	PF-DQ	Α	Т	В	S	Pts	Avg.
2007-08	3 23-2	468-20.3	82-157	.522	0-0	.000	42-56	.750	57	72	129	5.6	78-5	23	40	45	39	206	9.0
TOTAL	3 23-2	468-20.3	82-157	.522	0-0	.000	42-56	.750	57	72	129	5.6	78-5	23	40	45	39	206	9.0

Date Opponent	Min	FG-FGA	3FG-FGA	FT-FTA	Off	Def	Tot	PF	Α	ТО	Blk	Stl	Pts
N9 Miami (Ohio)1	15	2-3	0-0	2-2	2	6	8	3	2	1	5	1	6
N13 Western Kentucky ¹	22	2-8	0-0	0-0	4	4	8	4	0	2	2	3	4
N16 @ #3 Maryland ¹	34	6-15	0-0	0-0	4	2	6	0	0	1	2	1	12
N20 @ Central Michigan	14	2-4	0-0	0-0	2	5	7	2	2	3	3	0	4
N24 Boston College	18	2-4	0-0	0-0	11	1	2	3	3	1	1	3	4
N27 Canisius	27	5-10	0-0	2-3	5	1	6	3	2	2	3	1	12
D2 Michigan	15	5-6	0-0	0-0	1	3	4	4	1	2	1	3	10
D5 @ Bowling Green	31	6-11	0-0	2-3	2	2	4	4	0	2	4	3	14
D8 @ Purdue	15	2-5	0-0	1-1	2	4	6	3	0	1	1	1	5
D12 Valparaiso	22	4-5	0-0	2-2	2	11	3	3	1	2	3	2	10
D21 @ IUPUI	24	4-8	0-0	3-4	3	11	4	2	0	3	4	0	11
D29 Saint Francis (Pa.)	25	5-7	0-0	0-2	5	3	8	11	4	2	11	0	10
J2 @ Richmond	21	2-3	0-0	8-10	2	1	3	4	0	1	1	3	12
J5 #3 Tennessee	24	5-10	0-0	0-0	4	4	8	5	0	2	1	2	10
J8 • @ Louisville^	15	2-3	0-0	2-2	1	2	3	5	1	2	2	1	6
J13 • @ #16 West Virginia^	14	0-1	0-0	2-2	1	4	5	5	0	2	1	3	2
J16 • Villanova	28	5-8	0-0	5-5	0	6	6	4	1	3	3	7	15
J19 • @ Georgetown	15	3-8	0-0	1-5	2	2	4	5	2	3	0	0	7
J22 • #rv/25 DePaul	19	3-7	0-0	1-3	2	6	8	5	0	0	3	2	7
J27 • #1 Connecticut	19	3-9	0-0	4-4	7	5	12	4	2	1	1	0	10
J30 • Providence	23	5-6	0-0	2-2	3	1	4	3	1	1	1	1	12
F2 • @ Cincinnati	15	5-8	0-0	2-2	1	4	5	4	0	1	1	1	12
F10 • #15 Pittsburgh	13	4-8	0-0	3-4	1	4	5	2	1	2	1	1	11
F13 • Marquette	Did	not play (in	jured)										
F16 • @ #21/23 Syracuse	Did	not play (in	jured)										
F19 • @ #5/4 Rutgers	Did	not play (in	jured)										
F24 • @ DePaul	Did	not play (in	jured)										
F27 • South Florida	Did	not play (in	jured)										
M1 • Seton Hall Did not play (injured)													

^{• =} indicates BIG EAST Conference game // ^ = indicates game started

Peters in the BIG EAST Championship

SeasonGP-GSMin.-Avg.FG-FGAPct.3FG-3FGAPct.FT-FTAPct.OffDefTotAvg.PF-DQATBSPtsAvg.2007-08TOTALSWill not play (injured)

^{1 =} Preseason WNIT (semifinalist)

*20 Ashley Barlow

Guard • 5-9 • So.-1V • Indianapolis, Ind. (Pike HS)

Honors/Awards

◆ BIG EAST Weekly Honor Roll (Dec. 17, Jan. 21)

2007-08 Highlights


- Appeared in all 30 games (28 starts), averaging 11.7 points, 4.6 rebounds and team-high 1.97 steals per game ... ranks 30th in BIG EAST in scoring, fifth in free throw percentage (.812) and eighth in steals ... during conference play, ranked ninth in BIG EAST in free throw percentage (.797) and tied for ninth in steals (1.94 spg).
- ◆ Looked strong in season opener vs. Miami (Ohio), scoring 19 points (8-14 FG).
- Paced Irish with game-high 18 points (5-8 FG, 3-4 3FG) against Western Kentucky.
- Played just 12 minutes at No. 3 Maryland due to first-half foul trouble and being shaken up during collision under basket in second half.
- Bounced back well at Central Michigan, posting second career double-double with 12 points (5-9 FG) and career-high 11 rebounds in 18 minutes.
- Chalked up 13 points, seven rebounds and four steals in win over Boston College.
- Had well-balanced effort against Canisius with game highs of 18 points, seven rebounds, career-best six assists and four steals.
- Scored 10 points before fouling out late in regulation of OT win at Bowling Green.
- Erupted for (then) career-high 22 points (6-11 FG, 3-6 3FG, 7-7 FT), including 19 in the second half of program's first-ever win at Purdue; sparked 17-5 second-half run with 11 points, including trio of three-pointers (two in 32-second span, second of which put Irish ahead to stay with 12:08 left).
- Collected game-high 19 points (8-12 FG, 3-4 3FG) in just 22 minutes vs. Valparaiso, scoring 15 points (6-8 FG, 3-4 3FG) in the first half.
- Scored 12 points (5-7 FG, 2-3 3FG) in only 14 minutes against Saint Francis (Pa.).
- Contributed 16 points, including 12 in a pair of key first-half runs, and tied career high with six steals in victory at Richmond.
- Led Irish with team-high 16 points (5-8 FG, 5-5 FT) against Villanova, while also adding four steals and three assists.
- Dropped in team-high 21 points (7-9 FG, 3-5 3FG, 4-4 FT) at Georgetown.
- Rang up career-high (and game-best) 23 points (8-12 FG, 2-3 3FG) and seven rebounds against No. rv/25 DePaul.
- Led team in scoring for fourth consecutive game with 15 points (13 in second half) against No. 1 Connecticut.
- Tallied 11 points and six rebounds in win at Cincinnati.
- Tied career high with six assists and added nine points in win over Marquette.
- Came off bench in victory at DePaul, collecting 10 points and three steals.
- Returned to lineup vs. South Florida, logging eight points and four steals.
- Yielded starting spot on Senior Day vs. Seton Hall to teammate Amanda Tsipis, coming off bench to notch six points and game-high eight rebounds.
- Chalked up second double-double of season (third career) with 18 points (7-12 FG) and career-high-tying 11 rebounds in regular-season finale at St. John's.

Barlow In The Notre Dame Career Record Book

- T-3rd in free throw percentage (.819; tied with Mollie Peirick (.819 from '94-98)).
- ◆ 5th in steals per game (1.97; next up is Michelle Marciniak (2.03 from '91-92)).
- Scored 500th career point on Jan. 5 against No. 3 Tennessee.

Barlow In The BIG EAST Championship

◆ Had nine points and game-high seven rebounds in tourney debut last year vs. DePaul.



Career Highs

Points

Career.....23 vs. DePaul (1/22/08)

Rebounds

Career.... 11, twice (MR: at St. John's, 3/3/08)

Assists

Career.... 6, twice (MR: vs. Marquette, 2/13/08)

Field Goals

Career.... 8, three times (MR: vs. DePaul, 1/22/08)

Field Goal Attempts

Career......17 vs. Louisville (2/7/07)

Three-Point Field Goals

Career....3, seven times (MR: at Georgetown, 1/19/08)

Three-Point Field Goal Attempts

Career.... 6, twice (MR: vs. Connecticut, 1/27/08)

Free Throws

Career.... 13 vs. Prairie View (12/28/06)

Free Throw Attempts

Career.... 13 vs. Prairie View (12/28/06)

Steals

Career....6, twice (MR: at Richmond, 1/2/08)

Blocked Shots

Career....1, five times (MR: vs. Seton Hall, 3/1/08)

Minutes Played

Career......38 at Villanova (2/13/07)

Miscellaneous

Double-doubles	3/2
Double-figure scoring games	32/17
20-point games	5/3
Double-figure rebound games	4/2
5-assist games	2/2
5-steal games	5/2
(noted in career/season format)	

Barlow's Career Statistics

Season	GP-GS	MinAvg.	FG-FGA	Pct.	3FG-3FGA	Pct.	FT-FTA	Pct.	Off	Def	Tot	Avg.	PF-DQ	Α	Т	В	s	Pts	Avg.
2006-07	32-3	810-25.3	110-254	.433	19-58	.328	90-109	.826	79	94	173	5.4	80-3	61	70	3	63	329	10.3
2007-08	30-28	770-25.7	116-250	.464	25-80	.313	95-117	.812	56	81	137	4.6	79-2	58	53	2	59	352	11.7
TOTALS	62-31	1580-25.5	226-504	.448	44-138	.319	185-226	.819	135	175	310	5.0	159-5	119	123	5	122	681	11.0

2007-08 Game-By-Game Statistics — Ashley Barlow													
Date Opponent	Min	FG-FGA	3FG-FGA	FT-FTA	Off	Def	Tot	PF	Α	то	Blk	Stl	Pts
N9 Miami (Ohio) ¹ ^	29	8-14	1-5	2-2	1	3	4	1	2	1	0	2	19
N13 Western Kentucky ¹	25	5-8	3-4	5-6	1	2	3	4	1	0	0	0	18
N16 @ #3 Maryland ¹ ^	12	0-1	0-1	2-2	0	0	0	3	0	0	0	1	2
N20 @ Central Michigan^	18	5-9	0-1	2-3	3	8	11	3	1	1	0	1	12
N24 Boston College^	24	4-9	1-3	4-4	4	3	7	2	3	1	0	4	13
N27 Canisius^	24	5-9	2-4	6-6	4	3	7	2	6	2	0	4	18
D2 Michigan^	27	1-5	0-2	2-2	0	3	3	4	3	1	0	1	4
D5 @ Bowling Green^	25	4-9	0-1	2-3	2	1	3	5	2	1	0	1	10
D8 @ Purdue^	34	6-11	3-6	7-7	0	3	3	2	2	1	0	5	22
D12 Valparaiso^	22	8-12	3-4	0-0	2	3	5	1	1	1	0	2	19
D21 @ IUPUI^	30	2-5	0-2	0-0	1	5	6	3	3	1	0	1	4
D29 Saint Francis (Pa.)^	14	5-7	2-3	0-0	1	1	2	3	1	2	0	0	12
J2 @ Richmond^	27	5-9	0-2	6-8	2	1	3	2	0	2	0	6	16
J5 #3 Tennessee^	26	3-9	0-2	2-5	2	3	5	0	3	4	0	0	8
J8 • @ Louisville^	28	3-8	0-2	1-1	1	2	3	2	1	1	0	1	7
J13 • @ #16 West Virginia^	21	1-7	1-2	2-2	1	5	6	2	1	4	0	3	5
J16 • Villanova^	32	5-8	1-3	5-5	1	2	3	1	3	4	0	4	16
J19 • @ Georgetown^	28	7-9	3-5	4-4	0	2	2	4	1	4	0	0	21
J22 • #rv/25 DePaul^	29	8-12	2-3	5-6	3	4	7	3	0	2	0	1	23
J27 • #1 Connecticut^	29	5-15	1-6	4-4	0	3	3	2	0	1	0	2	15
J30 • Providence^	25	2-9	0-4	5-6	3	3	6	2	4	0	0	4	9
F2 • @ Cincinnati^	24	2-9	1-3	6-6	3	3	6	1	2	1	0	2	11
F10 • #15 Pittsburgh^	28	1-4	0-1	4-6	2	2	4	4	4	2	1	0	6
F13 • Marquette^	30	3-7	0-1	3-4	2	1	3	3	6	1	0	2	9
F16 • @ #21/23 Syracuse^	27	4-12	0-4	0-2	4	0	4	4	1	3	0	1	8
F19 • @ #5/4 Rutgers^	32	1-6	1-1	0-0	2	3	5	4	1	2	0	1	3
F24 • @ DePaul	24	2-5	0-0	6-10	1	2	3	1	2	3	0	3	10
F27 • South Florida^	21	3-6	0-1	2-4	0	1	1	5	2	1	0	4	8
M1 • Seton Hall	21	1-4	0-1	4-4	4	4	8	3	2	2	1	1	6
M3 • @ St. John's^	34	7-12	0-3	4-5	6	5	11	3	0	4	0	2	18

indicates BIG EAST Conference game // ^ = indicates game started
 1 = Preseason WNIT (semifinalist)

Barlow in the BIG EAST Championship

Season	GP-GS	MinAvg.	FG-FGA	Pct.	3FG-3FGA	Pct.	FT-FTA	Pct.	Off	Def	Tot	Avg.	PF-DQ	Α	T	В	S	Pts	Avg.
2006-07	1-1	27-27.0	3-9	.333	0-1	.000	3-3	1.000	4	3	7	7.0	2-0	1	3	0	1	9	9.0
TOTALS	1-1	27-27.0	3-9	.333	0-1	.000	3-3	1.000	4	3	7	7.0	2-0	1	3	0	1	9	9.0

*22 Brittany Mallory

Guard • 5-10 • Fr.-HS • Baltimore, Md. (McDonogh School)

2007-08 Highlights

- Has played in 29 games, averaging 6.7 points and 2.0 rebounds per game; also leads team with 33 three-point field goals ... during conference play, ranked 15th in BIG EAST with .382 three-point percentage.
- ◆ Made college debut in season opener vs. Miami (Ohio), picking up six points, seven rebounds and two steals in 28 minutes.
- Had three steals in homecoming game at No. 3 Maryland.
- ◆ Tallied eight points at Central Michigan, including pair of three-pointers 36 seconds apart that sparked backbreaking 20-0 Irish run late in first half.
- Posted first career double-figure scoring game with 13 points and three steals in 14 minutes against Boston College.
- Scored in double digits for second consecutive outing with 10 points, six rebounds and three assists in win over Canisius.
- Notched seven points against Michigan.
- ◆ Came off bench to toss in 12 points at Bowling Green, including 10 in less than five minutes during an 18-6 Irish run late in the first half.
- Tallied season-high four assists and three steals at Purdue.
- Scored 10 points (season-high 6-6 FT) and swiped season-best four steals in victory over Valparaiso.
- Collected nine points and three steals at IUPUI.
- Dropped in seven points with three rebounds and two steals vs. Saint Francis (Pa.).
- Did not play at Richmond after experiencing flu-like symptoms.
- Had key role in second-half comeback at No. 16 West Virginia, scoring all nine of her points on season-high three three-pointers (seven attempts), including two treys in final five minutes as Irish rallied from 22 points back to within one point twice down stretch.
- Playing at Georgetown in front of nearly 80 family and friends from nearby Baltimore, scored season-high 15 points (5-6 FG, 2-3 3FG) in 23 minutes.
- Scored five points in eight minutes against No. rv/25 DePaul, including two crucial free throws with seven seconds left to pull Irish within one; also forced turnover moments later that gave Irish a look at game-winning shot.
- Tallied six points with two assists and two steals vs. Providence.
- ◆ Collected seven points (1-2 3FG, 4-4 FT) in 18 minutes at Cincinnati.
- ◆ Chalked up nine points (2-3 FG, 4-4 FT) and four rebounds in victory over Marquette.
- Added nine points (3-6 3FG, all in first half) and four rebounds at No. 21/23 Syracuse.
- Had seven points at DePaul and came up with key deflection in final seconds as Blue Demons positioned for game-tying or winning shot.
- Fired in 14 points (season-high 4-5 3FG) and tied season best with seven rebounds in victory over South Florida.
- Credited with game-high three steals in regular-season finale at St. John's.
- Averaging 2.0 steals during past four games.



Career Highs

Points

Career..... 15 at Georgetown (1/19/08)

Rebounds

Career....7, twice (MR: vs. USF, 2/27/08)

Assist

Career.....4 at Purdue (12/8/07)

Field Goals

Career...... 5 at Georgetown (1/19/08)

Field Goal Attempts

Career.......12 vs. Canisius (11/27/07)

Three-Point Field Goals

Career.....4 vs. South Florida (2/27/08)

Three-Point Field Goal Attempts

Career...... 8 at St. John's (3/3/08)

Free Throws

Career.......6 vs. Valparaiso (12/12/07)

Free Throw Attempts

Career....6, twice (MR: vs. Providence, 1/30/08)

Steals

Career......4 vs. Valparaiso (12/12/07)

Blocked Shots

Career.... 1, twice (MR: at DePaul, 2/24/08)

Minutes Played

Career.... 28 vs. Miami (Ohio) (11/9/07)

Miscellaneous

Double-doubles	0/0
Double-figure scoring games	6/6
20-point games	0/0
Double-figure rebound games	0/0
5-assist games	0/0
5-steal games	0/0
(noted in career/season format)	

Mallory's Career Statistics

Season	GP-GS	MinAvg.	FG-FGA	Pct.	3FG-3FGA	Pct.	FT-FTA	Pct.	Off	Def	Tot	Avg.	PF-DQ	Α	Т	В	S	Pts	Avg.
2007-08	29-0	477-16.4	60-168	.357	33-110	.300	41-50	.820	22	35	57	2.0	48-0	28	30	2	38	194	6.7
TOTALS	29-0	477-16.4	60-168	.357	33-110	.300	41-50	.820	22	35	57	2.0	48-0	28	30	2	38	194	6.7

2007-08 Game-By-Gam	e Statis	tics — B	rittany Ma	allory									
Date Opponent	Min	FG-FGA	3FG-FGA	FT-FTA	Off	Def	Tot	PF	Α	то	Blk	Stl	Pts
N9 Miami (Ohio) ¹	28	2-9	2-7	0-0	3	4	7	2	1	2	0	2	6
N13 Western Kentucky ¹	11	2-4	0-2	0-0	0	0	0	3	0	0	0	0	4
N16 @ #3 Maryland ¹	17	0-5	0-3	1-2	1	0	1	2	1	0	0	3	1
N20 @ Central Michigan	16	3-6	2-5	0-0	0	4	4	4	1	2	0	1	8
N24 Boston College	14	4-10	2-6	3-4	1	0	1	1	0	1	0	3	13
N27 Canisius	22	4-12	2-6	0-1	3	3	6	2	3	0	0	1	10
D2 Michigan	19	3-10	1-6	0-0	0	0	0	4	1	3	0	0	7
D5 @ Bowling Green	23	3-7	2-5	4-4	1	2	3	1	0	0	0	0	12
D8 @ Purdue	11	0-3	0-3	0-0	0	1	1	0	4	1	0	3	0
D12 Valparaiso	24	2-6	0-3	6-6	3	0	3	2	1	1	0	4	10
D21 @ IUPUI	20	4-9	0-1	1-1	0	3	3	1	0	0	0	3	9
D29 Saint Francis (Pa.)	18	2-9	1-7	2-2	1	2	3	2	1	0	0	2	7
J2 @ Richmond	Did	not play (ill	ness)										
J5 #3 Tennessee	8	1-5	0-1	0-0	0	1	1	0	1	0	0	0	2
J8 • @ Louisville	16	1-3	1-3	0-0	0	0	0	1	1	1	0	1	3
J13 • @ #16 West Virginia	18	3-7	3-7	0-0	0	0	0	4	1	0	0	1	9
J16 • Villanova	12	1-3	1-2	0-0	0	0	0	2	1	1	0	0	3
J19 • @ Georgetown	23	5-6	2-3	3-5	1	2	3	1	1	0	0	1	15
J22 • #rv/25 DePaul	8	1-2	0-0	3-3	0	0	0	1	0	0	0	0	5
J27 • #1 Connecticut	12	1-4	1-3	0-0	0	1	1	1	0	2	1	0	3
J30 ● Providence	15	1-6	0-3	4-6	0	0	0	2	2	2	0	2	6
F2 • @ Cincinnati	18	1-2	1-2	4-4	0	2	2	4	0	1	0	1	7
F10 • #15 Pittsburgh	9	2-3	0-1	1-2	0	0	0	0	0	1	0	1	5
F13 • Marquette	23	2-3	1-2	4-4	1	3	4	2	2	4	0	1	9
F16 • @ #21/23 Syracuse	14	3-6	3-6	0-0	1	3	4	2	0	3	0	0	9
F19 • @ #5/4 Rutgers	14	1-5	1-4	0-0	1	0	1	0	2	1	0	0	3
F24 • @ DePaul	18	2-3	1-2	2-2	0	0	0	1	1	1	1	1	7
F27 • South Florida	18	4-7	4-5	2-2	4	3	7	1	3	0	0	2	14
M1 • Seton Hall	17	1-4	1-4	1-2	1	0	1	1	0	3	0	2	4
M3 ● @ St. John's	11	1-9	1-8	0-0	0	1	1	1	0	0	0	3	3

^{• =} indicates BIG EAST Conference game // ^ = indicates game started 1 = Preseason WNIT (semifinalist)

Mallory in the BIG EAST Championship

Season GP-GS Min.-Avg. FG-FGA Pct. 3FG-3FGA Pct. FT-FTA Pct. Off Def Tot Avg. PF-DQ 2007-08 First appearance

TOTALS First appearance

*23 Melissa Lechlitner

Guard • 5-7 • So.-1V • Mishawaka, Ind. (South Bend St. Joseph's HS)

Honors/Awards

Preseason All-America (CSTV.com - honorable mention)

2007-08 Highlights

- Has played in all 30 games (including first career start), averaging 5.9 points and 2.8 assists per game with 1.56 assist/turnover ratio.
- Registered 10 points (4-7 FG, 2-3 3FG) and game-high six assists in season opener against Miami (Ohio).
- Chalked up 12 points (4-7 FG, 4-5 FT) and career-high-tying four steals in victory over Western Kentucky.
- Reached double figures for third time with 12 points (4-8 FG, 3-3 FT) and game-high three assists at Central Michigan.
- Collected seven points (3-6 FG) and two assists against Canisius.
- Had four assists with only one turnover in 21 minutes vs. Michigan.
- Played major role off bench in overtime win at Bowling Green, scoring nine points and dishing out four assists (one turnover) in season-high 30 minutes; also converted 3-of-4 free throws in extra period to help Irish earn victory.
- Had four points and two steals in program's first-ever win at Purdue.
- Delivered season-high seven assists (one turnover) along with six points in win over Valparaiso.
- Picked up six points, four assists and three rebounds vs. Saint Francis (Pa.).
- Had four points and two assists (no turnovers) in win at Richmond.
- Tallied six points and three assists against No. 3 Tennessee.
- Scored five points and handed out three assists at Louisville.
- Contributed four points and two rebounds against Villanova.
- Rang up season-high 13 points (5-6 FG) and six assists (one turnover) at Georgetown.
- Collected 10 points and four assists in win over Providence.
- Notched two points, four rebounds and four assists in victory at Cincinnati.
- ◆ Had 12 points (5-7 FG), four rebounds and three assists in win over No. 15 Pittsburgh.
- Picked up eight points (3-5 FG), five rebounds and career-high two blocks in victory over Marquette.
- Scored all six of her points at No. 21/23 Syracuse in the final three minutes, including back-to-back jumpers 35 seconds apart to spark game-winning 15-3 run for Irish.
- Made first career start in victory at DePaul, sinking team's first two baskets.
- Returned to reserve role vs. South Florida, collecting 12 points and four assists.
- Turned in one of strongest all-around efforts of career on Senior Day vs. Seton Hall, notching 11 points, game-high six assists and five rebounds; also came up with key three-pointer and layup to ignite 15-5 second-half run that iced win.

Lechlitner In The BIG EAST Championship

Scored six points in tournament debut last season against DePaul.



Career Highs

Points

Career......18 vs. Syracuse (1/20/07)

Rebounds

Career......6 vs. Syracuse (1/20/07)

Assist

Career..........9 vs. St. John's (1/16/07)

Field Goals

Career......7 vs. Syracuse (1/20/07)

Field Goal Attempts

Career.....14 at South Florida (1/13/07)

Three-Point Field Goals

Career....3, twice (MR: vs. Syracuse, 1/20/07)

Three-Point Field Goal Attempts

Career......7 vs. St. John's (1/16/07)

Free Throws

Career......... 8 at Providence (2/17/07)

Free Throw Attempts

Career......... 9 at Providence (2/17/07)

Steals

Career....4, twice (MR: vs. WKU, 11/13/07)

Blocked Shots

Career......2 vs. Marquette (2/13/08)

Minutes Played

Career.....36 at South Florida (1/13/07)

Miscellaneous

Double-doubles	0/0
Double-figure scoring games	16/8
20-point games	0/0
Double-figure assist games	0/0
5-assist games	9/4
5-steal games	0/0
(noted in career/season format)	

Lechlitner's Career Statistics

Season	GP-GS	MinAvg.	FG-FGA	Pct.	3FG-3FGA	Pct.	FT-FTA	Pct.	Off	Def	Tot	Avg.	PF-DQ	Α	Т	В	s	Pts	Avg.
2006-07	31-0	744-24.0	68-198	.343	12-61	.197	47-62	.758	14	49	63	2.0	41-1	83	61	1	40	195	6.3
2007-08	30-1	680-22.7	68-187	.364	8-36	.222	33-43	.767	12	47	59	2.0	34-0	84	54	3	33	177	5.9
TOTALS	61-1	1424-23.3	136-385	.353	20-97	.206	80-105	.762	26	96	122	2.0	75-1	167	115	4	73	372	6.1

2007-08 Game-By-Gam	e Statis	tics — M	elissa Le	chlitner									
Date Opponent	Min	FG-FGA	3FG-FGA	FT-FTA	Off	Def	Tot	PF	Α	то	Blk	Stl	Pts
N9 Miami (Ohio) ¹	24	4-7	2-3	0-0	0	1	1	0	6	2	0	0	10
N13 Western Kentucky ¹	26	4-7	0-2	4-5	0	1	1	1	2	3	0	4	12
N16 @ #3 Maryland ¹	20	2-5	0-0	0-0	0	0	0	2	1	1	0	0	4
N20 @ Central Michigan	23	4-8	1-4	3-3	0	3	3	2	3	3	0	1	12
N24 Boston College	22	1-6	0-2	0-0	3	0	3	0	1	2	0	2	2
N27 Canisius	19	3-6	1-3	0-0	0	0	0	2	2	3	0	1	7
D2 Michigan	21	0-2	0-1	0-0	0	3	3	1	4	1	0	2	0
D5 @ Bowling Green	30	2-8	1-4	4-6	0	1	1	1	4	1	0	1	9
D8 @ Purdue	17	2-4	0-0	0-0	0	0	0	1	1	0	0	2	4
D12 Valparaiso	26	2-5	0-0	2-2	0	1	1	2	7	1	0	0	6
D21 @ IUPUI	18	0-5	0-0	1-2	0	1	1	0	1	2	0	1	1
D29 Saint Francis (Pa.)	27	3-9	0-1	0-0	0	3	3	3	4	3	0	1	6
J2 @ Richmond	23	1-3	1-2	1-2	0	1	1	1	2	0	0	1	4
J5 #3 Tennessee	23	3-7	0-1	0-0	0	1	1	0	3	2	0	1	6
J8 • @ Louisville	25	2-7	0-1	1-2	0	0	0	2	3	3	0	1	5
J13 • @ #16 West Virginia	18	0-5	0-2	1-2	1	3	4	0	2	0	0	0	1
J16 • Villanova	14	2-4	0-0	0-0	1	1	2	2	0	1	0	1	4
J19 • @ Georgetown	27	5-6	0-1	3-5	2	1	3	0	6	1	0	2	13
J22 • #rv/25 DePaul	16	0-3	0-0	0-0	0	0	0	1	2	0	0	0	0
J27 • #1 Connecticut	9	0-2	0-0	0-0	0	0	0	1	1	2	0	0	0
J30 • Providence	26	3-12	1-3	3-4	1	1	2	0	4	4	0	2	10
F2 • @ Cincinnati	21	1-6	0-2	0-0	1	3	4	0	4	2	0	0	2
F10 • #15 Pittsburgh	23	5-7	0-0	2-2	0	4	4	1	3	1	0	0	12
F13 • Marquette	28	3-5	0-0	2-2	0	5	5	2	3	6	2	1	8
F16 • @ #21/23 Syracuse	22	2-7	0-2	2-2	0	1	1	0	2	1	1	1	6
F19 • @ #5/4 Rutgers	23	0-5	0-0	0-0	0	2	2	2	1	2	0	1	0
F24 • @ DePaul^	18	2-3	0-0	0-0	1	1	2	3	1	1	0	0	4
F27 • South Florida	34	5-13	0-0	2-2	1	2	3	0	4	0	0	2	12
M1 • Seton Hall	28	4-8	1-2	2-2	1	4	5	1	6	2	0	2	11
M3 @ St. John's	29	3-12	0-0	0-0	0	3	3	3	1	4	0	3	6

M3 @ St. John's 29 3-12

• = indicates BIG EAST Conference game // ^ = indicates game started

1 = Preseason WNIT (semifinalist)

Lechlitner in the BIG EAST Championship

Season	GP-GS	MinAvg.	FG-FGA	Pct.	3FG-3FGA	Pct.	FT-FTA	Pct.	Off	Def	Tot	Avg.	PF-DQ	Α	Т	В	S	Pts	Avg.
2006-07	1-0	30-30.0	3-9	.333	0-1	.000	0-0	.000	0	0	0	0.0	5-1	1	3	0	0	6	6.0
TOTALS	1-0	30-30.0	3-9	.333	0-1	.000	0-0	.000	0	0	0	0.0	5-1	1	3	0	0	6	6.0

*24 Lindsay Schrader

Guard • 6-0 • Jr.-1V • Bartlett, Ill. (Bartlett HS)

2007-08 Highlights

- Returning from season-long layoff (torn ACL), has appeared in all 30 games (29 starts), averaging 10.6 points (third on team) and team-high 6.0 rebounds with .479 field goal percentage ... ranks 20th in BIG EAST in rebounding ... during conference play, ranked 11th in BIG EAST in field goal percentage (.496), 14th in rebounding (6.3 rpg) and eighth in defensive rebounding (4.44 drpg).
- Erupted in first meaningful game since March 19, 2006 (nearly 20 months), making her first six shots from the field and scoring game-high 20 points (10-12 FG) in only 17 minutes vs. Miami (Ohio) her first career "point-a-minute" game.
- Scored eight points and grabbed six rebounds against Western Kentucky.
- Collected 10 points and team-high eight rebounds at No. 3 Maryland.
- Picked up 10 points and game-high three steals at Central Michigan.
- Registered team highs of 16 points (7-12 FG) and eight rebounds vs. Boston College.
- Tallied 10 points, six rebounds and four assists in win vs. Canisius.
- Notched 11 points and two steals against Michigan.
- ◆ Earned first double-double since Dec. 17, 2005 with team-high 17 points and game-high 12 rebounds at Bowling Green; also canned three consecutive baskets in 80-second span down stretch in regulation to seemingly clinch victory for Irish.
- ♦ Had eight points and team-high 10 rebounds in program's first-ever win at Purdue.
- Collected 10 points and three steals at IUPUI.
- Registered eight points and five assists vs. Saint Francis (Pa.).
- Pulled down game-high 10 rebounds in victory at Richmond, while adding seven points and four assists.
- Tallied eight points and seven rebounds in BIG EAST opener at Louisville.
- ◆ Had perfect shooting night vs. Villanova (5-5 FG, 2-2 FT), finishing with 12 points and game-high eight rebounds; second perfect shooting game of career (min. 5 attempts) following 6-for-6 effort at Wisconsin on Dec. 4, 2005.
- Looked sharp at Georgetown with 12 points (6-11 FG) and seven rebounds.
- Notched 10 points and career-high six assists vs. No. 1 Connecticut.
- Finished with game highs of 15 points (7-9 FG) and nine rebounds against Providence.
- Tallied 12 points, team-high eight rebounds and three steals vs. No. 15 Pittsburgh.
- ◆ Turned in well-balanced effort vs. Marquette with 17 points (7-9 FG), six rebounds, five assists, career-high four steals and two blocks in 26 minutes.
- ◆ Collected 12 points and five rebounds in win at No. 21/23 Syracuse.
- Piled up 10 points and game-high eight rebounds at No. 5/4 Rutgers.
- Logged 11 points and five rebounds in win at DePaul on her 21st birthday.
- Chalked up second double-double of season (fourth career) with 17 points and seasonhigh 13 rebounds against South Florida.
- Stretched double-figure scoring streak to seven with 10 points (and six rebounds) vs. Seton Hall.

Schrader In The Notre Dame Career Record Book

Scored 500th career point on Jan. 19 at Georgetown.

Schrader In The BIG EAST Championship

- Averaged 11.5 points and 3.5 rebounds in two career tourney games (both in 2006); did not play in 2007 event due to injury.
- Had 14 points in 2006 first-round win over USF, including two free throws with 3:19 left that put Irish ahead to stay.



Career Highs

Points

Career.... 29 vs. Boston College (3/19/06)

Rebounds

Career......14 vs. Michigan (11/18/05)

Assists

Career...... 6 vs. Connecticut (1/27/08)

Field Goals

Career.... 12 vs. Boston College (3/19/06)

Field Goal Attempts

Career.... 23 vs. Boston College (3/19/06)

Three-Point Field Goals

Career....1, five times (MR: vs. WKU, 11/13/07)

Three-Point Field Goal Attempts

Career...... 2 at Rutgers (1/24/06)

Free Throws

Career.... 6, twice (MR: vs. USF, 3/4/06)

Free Throw Attempts

Career.......... 10 at Syracuse (1/31/06)

Steals

Career......4 vs. Marquette (2/13/08)

Blocked Shots

Career......3 vs. Connecticut (3/5/06)

Minutes Played

Career....40, twice (MR: at BG, 12/5/07)

Miscellaneous

Double-doubles4	/2
Double-figure scoring games 33/1	9
20-point games 4,	/1
Double-figure rebound games 7/	/4
5-assist games 3/	/3
5-steal games0	0
(noted in career/season format)	

Schrader's Career Statistics

Season	GP-GS	MinAvg.	FG-FGA	Pct.	3FG-3FGA	Pct.	FT-FTA	Pct.	Off	Def	Tot	Avg.	PF-DQ	Α	Т	В	S	Pts	Avg.
2005-06	30-27	858-28.6	127-287	.443	4-7	.571	58-111	.523	36	126	162	5.4	55-1	52	57	11	33	316	10.5
2006-07			Did n	ot play	(injured)														
2007-08	30-29	818-27.3	135-282	.479	1-2	.500	47-73	.644	57	123	180	6.0	35-1	63	52	3	47	318	10.6
TOTALS	60-56	1676-27.9	262-569	.460	5-9	.556	105-184	.571	93	249	342	5.7	90-2	115	109	14	80	634	10.6

2007-08 Game-By-Game	e Statis	tics — Li	ndsay Sc	hrader									
Date Opponent	Min	FG-FGA	3FG-FGA	FT-FTA	Off	Def	Tot	PF	Α	то	Blk	Stl	Pts
N9 Miami (Ohio)1^	17	10-12	0-0	0-0	1	0	1	3	3	1	0	1	20
N13 Western Kentucky ¹ ^	23	2-11	1-1	3-4	2	4	6	2	1	2	0	1	8
N16 @ #3 Maryland ¹ ^	33	5-13	0-0	0-3	3	5	8	1	0	0	0	1	10
N20 @ Central Michigan^	24	5-8	0-0	0-2	1	4	5	0	1	0	0	3	10
N24 Boston College^	28	7-12	0-0	2-6	2	6	8	1	1	4	0	2	16
N27 Canisius^	24	5-10	0-1	0-2	3	3	6	0	4	0	0	2	10
D2 Michigan^	25	5-11	0-0	1-2	0	3	3	0	1	1	0	2	11
D5 @ Bowling Green^	40-	7-13	0-0	3-4	4	8	12	1	1	1	0	2	17
D8 @ Purdue^	29	3-8	0-0	2-2	2	8	10	0	1	6	0	1	8
D12 Valparaiso^	19	2-7	0-0	3-4	2	2	4	1	2	1	0	2	7
D21 @ IUPUI^	23	4-14	0-0	2-2	2	2	4	1	1	1	0	3	10
D29 Saint Francis (Pa.)^	22	4-8	0-0	0-0	2	1	3	1	5	2	0	2	8
J2 @ Richmond^	28	3-7	0-0	1-2	4	6	10	2	4	1	0	0	7
J5 #3 Tennessee^	25	3-7	0-0	1-1	0	0	0	0	2	1	0	2	7
J8 • @ Louisville^	28	4-8	0-0	0-1	4	3	7	0	0	3	0	1	8
J13 • @ #16 West Virginia	22	1-5	0-0	4-6	1	3	4	2	0	0	0	0	6
J16 • Villanova^	31	5-5	0-0	2-2	5	3	8	0	2	2	0	0	12
J19 • @ Georgetown^	29	6-11	0-0	0-0	2	5	7	3	2	3	0	1	12
J22 • #rv/25 DePaul^	31	3-7	0-0	2-2	2	1	3	0	4	0	0	1	8
J27 • #1 Connecticut^	29	4-12	0-0	2-3	2	2	4	0	6	1	0	1	10
J30 • Providence^	17	7-9	0-0	1-2	3	6	9	2	1	2	0	1	15
F2 • @ Cincinnati^	25	2-6	0-0	3-4	0	4	4	1	2	1	0	1	7
F10 • #15 Pittsburgh^	35	6-14	0-0	0-0	2	6	8	0	1	0	0	3	12
F13 • Marquette^	26	7-9	0-0	3-3	1	5	6	2	5	2	2	4	17
F16 • @ #21/23 Syracuse^	30	4-10	0-0	4-4	2	3	5	0	1	3	0	1	12
F19 • @ #5/4 Rutgers^	31	4-7	0-0	2-2	1	7	8	3	2	3	0	2	10
F24 • @ DePaul^	36	4-10	0-0	3-4	0	5	5	1	3	2	0	2	11
F27 • South Florida^	32	8-15	0-0	1-2	2	11	13	0	4	4	1	2	17
M1 • Seton Hall^	30	5-8	0-0	0-2	2	4	6	3	2	2	0	2	10
M3 • @ St. John's^	26	0-5	0-0	2-2	0	3	3	5	1	3	0	1	2

^{• =} indicates BIG EAST Conference game // ^ = indicates game started 1 = Preseason WNIT (semifinalist)

Schrader in the BIG EAST Championship

Season	GP-GS	MinAvg.	FG-FGA	Pct.	3FG-3FGA	Pct.	FT-FTA	Pct.	Off	Def	Tot	Avg.	PF-DQ	Α	Т	В	S	Pts	Avg.
2005-06	2-2	65-32.5	8-18	.444	0-0	.000	7-10	.700	2	5	7	3.5	4-0	2	4	3	2	23	11.5
2006-07			id not play	(injured	l)														
TOTALS	2-2	65-32.5	8-18	.444	0-0	.000	7-10	.700	2	5	7	3.5	4-0	2	4	3	2	23	11.5

*32 Becca Bruszewski

Forward • 6-1 • Fr.-HS • Valparaiso, Ind. (Wheeler HS)

2007-08 Highlights

- ◆ Has appeared in 28 games, averaging 4.5 points and 2.5 rebounds per game with teamhigh .590 field goal percentage (.600 in BIG EAST play).
- Made college debut in season opener vs. Miami (Ohio), scoring a late bucket and adding one assist.
- Did not score in two minutes against Western Kentucky.
- Provided solid effort off the bench at No. 3 Maryland with four points, seven rebounds and two assists in 11 minutes.
- ◆ Had best scoring day of young career at Central Michigan, dropping in game-high 13 points (6-9 FG) and grabbing four rebounds, all in second half.
- ◆ Reached double digits for second consecutive game with 10 points (4-5 FG) and five rebounds in 11 minutes vs. Boston College.
- Collected six points (3-5 FG) and season-high three steals against Canisius.
- Made both of her shots (four points) and snared two rebounds at Purdue.
- Scored five points (2-2 FG) and grabbed two rebounds in win over Valparaiso.
- ◆ Tallied three points (3-4 FT) in victory at IUPUI.
- Scored three points in 12 minutes vs. Saint Francis (Pa.).
- Tossed in seven points with two steals in 11 minutes at Richmond.
- Battled well against No. 3 Tennessee, notching four points and season-high-tying seven rebounds in season-best 24 minutes.
- Knocked down first career three-pointer in win at Louisville.
- Registered five points (season-high 5-6 FT) and four rebounds at No. 16 West Virginia.
- Made most of her nine minutes at Georgetown, scoring 10 points (3-3 FG, 4-5 FT); second time this season she's narrowly missed a "point-a-minute" game (minimum of 10 minutes played to qualify).
- Chalked up seven points (5-5 FT) and five rebounds against No. 1 Connecticut.
- Collected four points and three rebounds in win over Providence.
- Turned in solid outing against No. 15 Pittsburgh with 10 points (4-5 FG), six rebounds and season-high-tying two assists in 20 minutes.
- Notched six points (2-3 FG) and two rebounds in win over Marquette.
- Carded four points (2-3 FG) in victory at No. 21/23 Syracuse.
- ◆ Had another strong performance vs. a ranked opponent with nine points (4-6 FG) and five rebounds in 21 minutes at No. 5/4 Rutgers.
- Underwent successful surgery Feb. 25 to repair broken left ring finger (injury occurred in practice on Feb. 17) ... missed two games (USF and Seton Hall).
- Returned to action in regular-season finale at St. John's, playing 11 minutes and logging season-high two blocks.



Career Highs

Points

Career....13 at Central Michigan (11/20/07)

Rebounds

Career....7, twice (MR: vs. Tennessee, 1/5/08)

Assists

Career.... 2, twice (MR: vs. Pittsburgh, 2/10/08)

Field Goals

Career.... 6 at Central Michigan (11/20/07)

Field Goal Attempts

Career....9 at Central Michigan (11/20/07)

Three-Point Field Goals

Career...... 1 at Louisville (1/8/08)

Three-Point Field Goal Attempts

Career....1, twice (MR: at West Virginia, 1/13/08)

Free Throws

Career.... 5, twice (MR: vs. Connecticut, 1/27/08)

Free Throw Attempts

Career...... 6 at West Virginia (1/13/08)

Steals

Career.....3 vs. Canisius (11/27/07)

Blocked Shots

Career............ 2 at St. John's (3/3/08)

Minutes Played

Career......24 vs. Tennessee (1/5/08)

Miscellaneous

Double-doubles	0/0
Double-figure scoring games	4/4
20-point games	0/0
Double-figure rebound games	0/0
5-block games	0/0
5-steal games	0/0
(noted in career/season format)	

Bruszewski's Career Statistics

Seaso	GP-GS	MinAvg.	FG-FGA	Pct.	3FG-3FGA	Pct.	FT-FTA	Pct.	Off	Def	Tot	Avg.	PF-DQ	Α	Т	В	S	Pts	Avg.
2007-0	8 28-0	342-12.2	46-78	.590	1-2	.500	32-43	.744	32	37	69	2.5	47-0	11	25	8	12	125	4.5
TOTAL	S 28-0	342-12.2	46-78	.590	1-2	.500	32-43	.744	32	37	69	2.5	47-0	11	25	8	12	125	4.5

200	7-08 Game-By-Gam	e Statis	tics — Bo	ecca Brus	zewski									
Date	Opponent	Min	FG-FGA	3FG-FGA	FT-FTA	Off	Def	Tot	PF	Α	то	Blk	Stl	Pts
<u>N9</u>	Miami (Ohio)1	9	1-2	0-0	0-0	0	0	0	0	1	0	0	0	2
<u>N13</u>	Western Kentucky ¹	2	0-0	0-0	0-0	0	0	0	0	0	0	0	0	0
<u>N16</u>	@ #3 Maryland1	11	2-8	0-0	0-0	4	3	7	3	2	0	1	0	4
<u>N20</u>	@ Central Michigan	20	6-9	0-0	1-2	3	1	4	2	1	0	1	0	13
<u>N24</u>	Boston College	11	4-5	0-0	2-5	4	1	5	3	0	1	0	0	10
<u>N27</u>	Canisius	18	3-5	0-0	0-0	1	2	3	1	1	2	0	3	6
<u>D2</u>	Michigan	11	0-1	0-0	0-0	1	1	2	1	0	1	0	1	0
<u>D5</u>	@ Bowling Green	6	0-0	0-0	0-0	0	1	1	1	0	0	0	1	0
<u>D8</u>	@ Purdue	16	2-2	0-0	0-0	0	2	2	2	0	1	0	1	4
<u>D12</u>	Valparaiso	13	2-2	0-0	1-2	2	0	2	4	0	1	0	0	5
<u>D21</u>	@ IUPUI	7	0-1	0-0	3-4	0	1	1	1	0	1	0	0	3
<u>D29</u>	Saint Francis (Pa.)	12	1-1	0-0	1-2	1	0	1	0	0	1	0	0	3
<u>J2</u>	@ Richmond	11	2-4	0-0	3-4	0	2	2	2	0	4	1	2	7
<u>J5</u>	#3 Tennessee	24	2-3	0-0	0-0	2	5	7	1	1	1	0	0	4
<u>J8</u>	@ Louisville	8	1-3	1-1	0-0	1	1	2	4	0	0	0	0	3
<u>J13</u>	• @ #16 West Virginia	20	0-2	0-1	5-6	2	2	4	2	1	2	0	0	5
<u>J16</u>	• Villanova	5	1-2	0-0	0-0	0	0	0	0	0	1	0	0	2
<u>J19</u>	@ Georgetown	9	3-3	0-0	4-5	0	0	0	2	0	0	0	0	10
<u>J22</u>	• #rv/25 DePaul	3	0-0	0-0	2-2	0	0	0	0	0	0	0	0	2
<u>J27</u>	• #1 Connecticut	10	1-1	0-0	5-5	3	2	5	1	0	1	0	1	7
<u>J30</u>	Providence	17	2-4	0-0	0-1	3	0	3	0	1	3	0	1	4
<u>F2</u>	@ Cincinnati	15	0-1	0-0	0-0	0	2	2	3	0	1	1	1	0
<u>F10</u>	• #15 Pittsburgh	20	4-5	0-0	2-2	0	6	6	3	2	1	1	1	10
<u>F13</u>	Marquette	16	2-3	0-0	2-2	1	1	2	4	0	2	0	0	6
<u>F16</u>	• @ #21/23 Syracuse	9	2-3	0-0	0-0	0	0	0	4	0	0	0	0	4
<u>F19</u>	• @ #5/4 Rutgers	21	4-6	0-0	1-1	4	1	5	0	0	0	1	0	9
F24	• @ DePaul	7	1-1	0-0	0-0	0	2	2	2	0	11	0	0	2
F27	South Florida	Did	not play (in	ured)										
<u>M1</u>	Seton Hall	Did	not play (in	ured)										
	• @ St. John's	11	0-1	0-0	0-0	0	1	1	1	1	0	2	0	0

^{• =} indicates BIG EAST Conference game // ^ = indicates game started 1 = Preseason WNIT (semifinalist)

Bruszewski in the BIG EAST Championship

A T B S Pts Avg. Season GP-GS Min.-Avg. FG-FGA Pct. 3FG-3FGA Pct. FT-FTA Pct. Off Def Tot Avg. PF-DQ 2007-08 First appearance

TOTALS First appearance

*33 Melissa D'Amico

Center • 6-5 • Sr.-3V • Manorville, N.Y. (William Floyd HS)

2007-08 Highlights

- Has played in 27 games (starting 12 times), averaging 3.3 points and 2.2 rebounds per game with career-high .540 field goal percentage.
- Made most of reserve role in season opener vs. Miami (Ohio), scoring 11 points (3-4 FG, 5-6 FT) while adding five rebounds and two blocks in 15 minutes.
- Efficient effort against Western Kentucky with eight points (4-5 FG) in nine minutes ... scored six points and grabbed two rebounds in final 4:31 of first half when other Irish posts in foul trouble.
- Nearly perfect shooting night at Central Michigan, scoring 10 points (3-3 FG, 4-5 FT) and adding four rebounds, two blocks and two steals in 16 minutes.
- Made first start of season vs. Boston College, scoring four points and grabbing four rebounds in 14 minutes.
- ◆ Had six points (3-6 FG) and four rebounds in season-high 19 minutes vs. Michigan.
- Got Irish rolling in win over Valparaiso, scoring six of her seven points in first 3:33 of contest.
- Matched season high with two blocks in six minutes at Louisville.
- ◆ Had two points on first-half putback against No. rv/25 DePaul.
- Collected two points and three rebounds in 10 minutes vs. No. 1 Connecticut.
- Picked up four points and two rebounds in win over Providence.
- Tossed in six points (career-high 6-6 FT) in victory over Marguette.
- Scored 10 points (4-7 FG) and added career-high four blocks in season-best 20 minutes vs. South Florida.
- Got starting nod on Senior Day vs. Seton Hall, collecting two points, three rebounds and two assists in victory.
- Remained in starting lineup for regular-season finale (and homecoming game) at St. John's, picking up three rebounds and a blocked shot in 10 minutes.

D'Amico In The Notre Dame Career Record Book

- 9th in blocked shots (96; next up is Trena Keys (124 from '82-86)).
- Scored 500th career point on Nov. 13 vs. Western Kentucky.
- Appeared in 100th career game on Dec. 29 vs. Saint Francis (Pa.).

D'Amico In The BIG EAST Championship

- Averaging 0.8 points and 0.4 rebounds in five career tournament games.
- Had three points in five minutes of 2006 first-round win over South Florida.



Career Highs

Points

Career....20, twice (MR: vs. IUPUI, 12/16/06)

Rebounds

Career.......11 vs. St. John's (1/16/07)

Assist

Career.....3 vs. W. Michigan (11/19/06)

Field Goals

Career....10 vs. Arkansas St. (12/17/05)

Field Goal Attempts

Career.... 14 vs. Prairie View (12/28/06)

Three-Point Field Goals

Career.....None

Three-Point Field Goal Attempts

Career.....None

Free Throws

Career.... 6, twice (MR: vs. Marquette, 2/13/08)

Free Throw Attempts

Career......10 vs. Utah (12/18/05)

Steals

Career....2, eight times (MR: at Purdue, 12/8/07)

Blocked Shots

Career..... 4 vs. South Florida (2/27/08)

Minutes Played

Career.....35 vs. Indiana (12/3/06)

Miscellaneous

Double-doubles3	3/0
Double-figure scoring games 25	5/3
20-point games	2/0
Double-figure rebound games 4	1/0
5-block games)/0
(noted in career/season format)	

D'Amico's Career Statistics

Season	GP-GS	MinAvg.	FG-FGA	Pct.	3FG-3FGA	Pct.	FT-FTA	Pct.	Off	Def	Tot	Avg.	PF-DQ	Α	Т	В	S	Pts	Avg.
2004-05	26-0	159-6.1	21-48	.438	0-0	.000	7-16	.438	15	22	37	1.4	34-0	4	14	12	3	49	1.9
2005-06	30-17	561-18.7	72-154	.468	0-0	.000	33-61	.541	38	72	110	3.7	61-0	14	49	35	12	177	5.9
2006-07	32-29	653-20.4	104-197	.528	0-0	.000	48-61	.787	49	99	148	4.6	66-0	17	39	30	16	256	8.0
2007-08	27-12	261-9.7	34-63	.540	0-0	.000	20-25	.800	26	34	60	2.2	25-0	8	16	19	9	88	3.3
TOTALS	115-58	1634-14.2	231-462	.500	0-0	.000	108-163	.663	182	227	355	3.1	186-0	43	118	96	40	570	5.0

2007-08 Game-By-Game Statistics — Melissa D'Amico														
Date Opponent	Min	FG-FGA	3FG-FGA	FT-FTA	Off	Def	Tot	PF	Α	то	Blk	Stl	Pts	
N9 Miami (Ohio) ¹	15	3-4	0-0	5-6	1	4	5	2	1	1	2	1	11	
N13 Western Kentucky ¹	9	4-5	0-0	0-0	2	0	2	1	0	1	0	0	8	
N16 @ #3 Maryland ¹	6	0-0	0-0	0-0	0	0	0	0	0	0	0	0	0	
N20 @ Central Michigan	16	3-3	0-0	4-5	1	3	4	0	1	0	2	2	10	
N24 Boston College^	14	2-4	0-0	0-0	3	1	4	1	1	1	0	0	4	
N27 Canisius^	9	1-4	0-0	0-0	0	3	3	3	0	2	0	1	2	
D2 Michigan^	19	3-6	0-0	0-0	1	3	4	1	0	1	0	0	6	
D5 @ Bowling Green^	6	1-2	0-0	0-0	0	0	0	1	0	0	0	0	2	
D8 @ Purdue^	13	1-2	0-0	0-0	1	0	1	0	0	1	0	2	2	
D12 Valparaiso^	14	3-4	0-0	1-2	3	2	5	0	0	2	2	0	7	
D21 @ IUPUI^	12	1-1	0-0	0-0	0	1	1	1	0	1	1	1	2	
D29 Saint Francis (Pa.)^	10	2-2	0-0	0-0	1	1	2	0	1	1	1	0	4	
J2 @ Richmond^	11	2-6	0-0	0-0	3	1	4	3	0	0	2	0	4	
J5 #3 Tennessee^	4	0-0	0-0	0-0	0	0	0	0	0	0	0	0	0	
J8 • @ Louisville	6	0-2	0-0	0-0	0	2	2	0	0	0	2	0	0	
J13 • @ #16 West Virginia	1	0-0	0-0	0-0	0	0	0	0	0	0	0	0	0	
J16 • Villanova		Did not pla	.y											
J19 • @ Georgetown	2	0-1	0-0	0-0	0	1	1	2	0	0	0	0	0	
J22 • #rv/25 DePaul	3	1-2	0-0	0-0	1	0	1	0	0	0	0	0	2	
J27 • #1 Connecticut	10	1-2	0-0	0-0	2	1	3	0	1	1	1	0	2	
J30 ◆ Providence	11	1-2	0-0	2-2	0	2	2	3	0	0	0	1	4	
F2 • @ Cincinnati	7	0-0	0-0	0-0	1	0	1	3	0	0	0	0	0	
F10 • #15 Pittsburgh		Did not pla	.y											
F13 • Marquette	10	0-1	0-0	6-6	1	2	3	2	0	0	1	0	6	
F16 • @ #21/23 Syracuse	5	0-0	0-0	0-0	0	1	1	0	0	0	0	1	0	
F19 • @ #5/4 Rutgers		Did not pla	ıy											
F24 • @ DePaul	5	0-0	0-0	0-0	1	0	1	0	0	1	0	0	0	
F27 • South Florida	20	4-7	0-0	2-4	4	0	4	1	1	3	4	0	10	
M1 • Seton Hall^	13	1-1	0-0	0-0	0	3	3	1	2	0	0	0	2	
M3 • @ St. John's^	10	0-2	0-0	0-0	0	3	3	0	0	0	1	0	0	

M3 • @ St. John's^ 10 0-2

• = indicates BIG EAST Conference game // ^ = indicates game started
1 = Preseason WNIT (semifinalist)

D'Amico in the BIG EAST Championship

Season	GP-GS	MinAvg.	FG-FGA	Pct.	3FG-3FGA	Pct.	FT-FTA	Pct.	Off	Def	Tot	Avg.	PF-DQ	Α	Т	В	s	Pts	Avg.
2004-05	2-0	6-3.0	0-0	.000	0-0	.000	0-0	.000	0	0	0	0.0	1-0	0	0	0	0	0	0.0
2005-06	2-0	13-6.5	1-3	.333	0-0	.000	1-2	.500	0	1	1	0.5	2-0	1	3	1	0	3	1.5
2006-07	1-0	7-7.0	0-0	.000	0-0	.000	1-2	.500	0	1	1	1.0	0-0	0	0	0	0	1	1.0
TOTALS	5-0	26-5.2	1-3	.333	0-0	.000	2-4	.500	0	2	2	0.4	3-0	1	3	1	0	4	0.8

*52 Erica Williamson

Center • 6-4 • So.-1V • Charlotte, N.C. (South Mecklenburg HS)

2007-08 Highlights

- ◆ Played in all 30 games (starting 17 her first career starts), averaging 6.8 points, 4.6 rebounds and 1.17 blocks per game ... ranks 11th in BIG EAST in blocked shots ... in conference play, tied for fifth in BIG EAST in blocked shots (1.31 bpg) and ranked 14th in offensive rebounding (2.69 orpg).
- ◆ Made debut in starting lineup for season opener vs. Miami (Ohio), registering six points and team-high nine rebounds in 18 minutes.
- Had two points and four rebounds against Western Kentucky.
- Notched four points and career-high-tying two assists at No. 3 Maryland.
- Collected six points (3-6 FG) and two blocks in nine minutes at Central Michigan.
- Came off bench for first time this season vs. Boston College, tallying five points and five rebounds in 13 minutes.
- Tallied five points and three rebounds against Canisius.
- Scored two points in 10 minutes vs. Michigan before leaving with back injury.
- Picked up six points (2-3 FG, 2-2 FT) and two rebounds in 10 minutes vs. Valparaiso.
- Posted nine points (all in second half) and seven rebounds in nine minutes at IUPUI.
- Registered career-high 16 points (6-9 FG), game-high eight rebounds and three blocks in 20 minutes against Saint Francis (Pa.).
- Continued resurgence with 12 points, six rebounds and two blocks in only 17 minutes at Richmond.
- Collected 11 points (7-8 FT) and six rebounds at Louisville.
- Made first career BIG EAST start at No. 16 West Virginia, logging seven points, three rebounds and two blocks.
- Chalked up 10 points (3-5 FG, 4-5 FT), five rebounds and career-high-tying two assists at Georgetown.
- Matched career high with 16 points (5-10 FG, 6-9 FT) against No. rv/25 DePaul, while adding six rebounds and two blocks.
- Tallied five points and team-high eight rebounds at Cincinnati.
- ◆ Had six points (6-6 FT) and four rebounds in win over No. 15 Pittsburgh.
- Notched nine points, six rebounds, three blocks and career-high-tying two steals in victory over Marquette.
- Registered first double-double of season (second of career) with 14 points (career-high 8-12 FT) and season-high 11 rebounds in win at No. 21/23 Syracuse.
- Tied career high with 16 points (6-10 FG) and added game-best eight rebounds in win at DePaul.
- Came off bench vs. Seton Hall, carding six points, five rebounds and three blocks.
- Stayed in reserve role at St. John's, logging four points and season-high four blocks.
- Averaging 3.0 blocks during past three games.

Williamson In The Notre Dame Career Record Book

5th in blocked shots per game (1.21; next up is Shari Matvey (1.22 from '79-83)).

Williamson In The BIG EAST Championship

 Had solid tournament debut last year vs. DePaul, tallying six points (6-6 FT) and gamehigh seven rebounds in 15 minutes.



Career Highs

Points

Career....16, three times (MR: at DePaul, 2/24/08)

Rebounds

Career.....18 at South Florida (1/13/07)

Assists

Career.....3 vs. South Florida (2/27/08)

Field Goals

Career.....7 vs. Prairie View (12/28/06)

Field Goal Attempts

Career............ 12 at Rutgers (2/19/08)

Three-Point Field Goals

areer.....None

Three-Point Field Goal Attempts

Career.....None

Free Throws

Career...... 8 at Syracuse (2/16/08)

Free Throw Attempts

Career......12 at Syracuse (2/16/08)

Steals

Career...... 3 at Syracuse (2/16/08)

Blocked Shots

Career.... 5 vs. Central Michigan (11/10/06)

Minutes Played

Career.....28 at South Florida (1/13/07)

Miscellaneous

Double-doubles	2/1
Double-figure scoring games	13/7
20-point games	0/0
Double-figure rebound games	3/1
5-block games	1/0
(noted in career/season format)	

Williamson's Career Statistics

Season	GP-GS	MinAvg.	FG-FGA	Pct.	3FG-3FGA	Pct.	FT-FTA	Pct.	Off	Def	Tot	Avg.	PF-DQ	Α	Т	В	s	Pts	Avg.
2006-07	31-0	516-16.6	64-137	.467	0-0	.000	61-95	.642	59	104	163	5.3	79-1	12	40	39	18	189	6.1
2007-08	30-17	485-16.2	68-144	.472	0-0	.000	67-100	.670	70	67	137	4.6	53-0	20	29	35	12	203	6.8
TOTALS	61-17	1001-16.4	132-281	.470	0-0	.000	128-195	.656	129	171	300	4.9	132-1	32	69	74	30	392	6.4

2007-08 Game-By-Game Statistics — Erica Williamson Date Opponent Min FG-FGA 3FG-FGA FT-FTA Off Def Tot PF A TO Blk Stl Pts														
Date Opponent	Min	FG-FGA	3FG-FGA	FT-FTA	Off	Def	Tot	PF	Α	то	Blk	Stl	Pts	
N9 Miami (Ohio) ¹ ^	18	3-6	0-0	0-0	5	4	9	0	2	0	1	0	6	
N13 Western Kentucky ¹ ^	17	1-2	0-0	0-0	1	3	4	4	1	2	1	0	2	
N16 @ #3 Maryland ¹ ^	14	2-3	0-0	0-0	1	0	1	1	2	1	0	0	4	
N20 @ Central Michigan^	9	3-6	0-0	0-0	1	1	2	1	1	2	2	1	6	
N24 Boston College	13	2-6	0-0	1-2	3	2	5	3	0	0	1	0	5	
N27 Canisius	12	2-4	0-0	1-3	1	2	3	2	1	0	1	0	5	
D2 Michigan	10	1-2	0-0	0-0	0	1	1	2	0	0	0	0	2	
D5 @ Bowling Green	6	1-1	0-0	0-0	0	1	1	0	0	1	0	0	2	
D8 @ Purdue	4	0-0	0-0	0-2	0	0	0	0	0	1	0	0	0	
D12 Valparaiso	10	2-3	0-0	2-2	0	2	2	1	0	0	1	0	6	
D21 @ IUPUI	9	3-9	0-0	3-5	4	3	7	1	0	2	1	0	9	
D29 Saint Francis (Pa.)	20	6-9	0-0	4-6	5	3	8	2	0	1	3	0	16	
J2 @ Richmond	17	4-8	0-0	4-6	3	3	6	4	0	0	2	1	12	
J5 #3 Tennessee	14	1-3	0-0	3-4	3	1	4	2	0	1	1	0	5	
J8 • @ Louisville	19	2-3	0-0	7-8	4	2	6	4	0	1	1	0	11	
J13 • @ #16 West Virginia^	18	3-7	0-0	1-2	2	1	3	1	0	2	2	0	7	
J16 • Villanova^	8	1-2	0-0	0-0	0	1	1	1	0	1	1	0	2	
J19 • @ Georgetown^	22	3-5	0-0	4-5	3	2	5	1	2	1	0	0	10	
J22 • #rv/25 DePaul^	26	5-10	0-0	6-9	2	4	6	11	1	1	2	1	16	
J27 • #1 Connecticut^	17	0-1	0-0	0-0	2	1	3	3	1	0	0	0	0	
J30 • Providence^	14	1-4	0-0	1-2	2	1	3	3	0	0	0	1	3	
F2 • @ Cincinnati^	15	1-1	0-0	3-4	0	8	8	1	1	1	0	0	5	
F10 • #15 Pittsburgh^	16	0-3	0-0	6-6	3	1	4	2	1	0	0	0	6	
F13 • Marquette^	17	3-4	0-0	3-4	3	3	6	1	1	2	3	2	9	
F16 • @ #21/23 Syracuse^	27	3-6	0-0	8-12	6	5	11	3	0	2	2	3	14	
F19 • @ #5/4 Rutgers^	26	3-12	0-0	0-0	5	1	6	2	2	1	1	0	6	
F24 • @ DePaul^	26	6-10	0-0	4-6	3	5	8	0	0	2	0	0	16	
F27 • South Florida^	22	3-6	0-0	2-2	3	3	6	3	3	1	2	1	8	
M1 • Seton Hall	23	2-4	0-0	2-6	4	1	5	2	1	3	3	1	6	
M3 • @ St. John's	16	1-4	0-0	2-4	1	2	3	2	0	0	4	1	4	

^{• =} indicates BIG EAST Conference game // ^ = indicates game started

1 = Preseason WNIT (semifinalist)

Williamson in the BIG EAST Championship

Season	GP-GS	MinAvg.	FG-FGA	Pct.	3FG-3FGA	Pct.	FT-FTA	Pct.	Off	Def	Tot	Avg.	PF-DQ	Α	Т	В	S	Pts	Avg.
2006-07	1-0	15-15.0	0-3	.000	0-0	.000	6-6	1.000	4	3	7	7.0	3-0	0	1	1	0	6	6.0
TOTALS	1-0	15-15.0	0-3	.000	0-0	.000	6-6	1.000	4	3	7	7.0	3-0	0	1	1	0	6	6.0