

2010-11 ND Women's Basketball: Game 39 NCAA Women's Final Four - National Championship

#9/7 [#2 seed] Notre Dame Fighting Irish (31-7 / 13-3 BIG EAST) vs. #7/8 [#2 seed] Texas A&M Aggies (32-5 / 13-3 Big 12) ESPNHD/ESPN3.com (live)

♦DATE:	April 5, 2011	♦TV:
♦TIME:	8:30 p.m. ET	
♦AT:	Indianapolis, Ind.	
	Conseco Fieldhouse (18,345)	
♦SERIES:	TAMU leads 1-0	
♦LAST MTG:	TAMU 88-84, ot (12/3/95)	♦RADIO:

Storylines

- Notre Dame is playing in the NCAA national championship game for the second time, having previously done so in 2001.
- The Fighting Irish have not trailed by more than eight points at any time during this year's NCAA Championship.

nly one game is left to be played in the 2010-11 season, and No. 9/7 Notre Dame will be a part of it, as the Fighting Irish compete for their second NCAA national championship when they play No. 7/8 Texas A&M at 8:30 p.m (ET) Tuesday in the NCAA title game at Conseco Fieldhouse in Indianapolis (live on ESPNHD and ESPN3.com).

Notre Dame (31-7) advanced to the NCAA final for the second time in program history with a stirring 72-63 win over top-ranked Connecticut in the national semifinals on Sunday night. The Fighting Irish battled back from an eight-point second half deficit to earn their second win over the Huskies in as many Final Four matchups.

Sophomore guard Skylar Diggins dropped in a season-high 28 points, and junior guard Natalie Novosel added 22 points for Notre Dame, which shot 51.9 percent from the field.

Rankings

- Notre Dame was No. 9 in the final Associated Press poll and is No. 7 in the current ESPN/ USA Todav poll.
- Texas A&M was No. 7 in the final Associated Press poll and is No. 8 in the current ESPN/ USA Today poll.

Notre Dame's Possible Starting Lineup (C = captain)

No	Name	Pos	Ht	Yr*	PPG	RPG	Other	Notes
14	♦✔ Devereaux Peters	F	6-2	Sr.	11.7	7.4	1.8 bpg	 12.2 ppg./8.6 rpg./.605 FG% in NCAAs
32	Becca Bruszewski (C) F	6-1	Sr.	9.0	5.4	1.6 apg	 Dayton Regional All-Tourn Tm (13p/8r vs. UT)
4	✓ Skylar Diggins	G	5-9	So.	14.8	4.0	4.8 apg	 State Farm Coaches A-A (28p vs. UConn)
21	✓ Natalie Novosel	G	5-11	Jr.	15.1	4.0	2.0 spg	 Averaging 18.2 ppg. in NCAA tourney
22	Brittany Mallory (C)	G	5-10	Sr.	7.1	2.3	2.7 apg	 2.17 assist/turnover ratio in NCAA tourney
Off	the Bench For the I	Fight	ing Iri	ish				
2	Veronica Badway	G	5-7	Jr.	0.4	0.2	0.1 spg	 Walk-on hit 3FG in 2nd half vs. SEMO
11	Natalie Achonwa	F	6-3	Fr.	7.1	5.4	1.2 apg	 6.4 rpg. last 7 gms (12p/10r at UConn)
12	Fraderica Miller	G	5-10	Jr.	2.0	2.0	1.5 spg	 6.10 stls/40 min played (leads nation)
15	Kaila Turner	G	5-8	So.	2.7	1.1	1.7 apg	 Second on team with 1.28 A/TO ratio
23	Kayla McBride	G	5-11	Fr.	8.7	3.3	1.5 apg	 Out for season (off-the-court issue)
41	Mary Forr	F	5-11	Sr.	1.5	0.7	0.2 apg	 Walk-on earned 1st career start vs. CIN
44	Ariel Braker	F	6-1	Fr.	1.6	2.2	0.5 bpg	 1 reb. per 2.7 min played (leads team)
♦ = St	◆ = State Farm/WBCA All-Region I selection // ✓ = All-BIG EAST Conference selection // ■ = BIG EAST All-Freshman Team selection							

State Farm/WBCA All-Region I selection // = All-BIG EAST Conference selection // * = players listed by academic class (Mallory and Peters retain additional year of eligibility)

Pronunciations: Achonwa (uh-CHAWN-wuh); Bruszewski (broo-SHEFF-skee); Fraderica (fruh-DARE-uh-kuh); Kaila (KAY-luh); Novosel (KNOW-vuh-sell)



Web Sites

Dave O'Brien, p-b-p Doris Burke, color Holly Rowe, sideline Rebecca Lobo, sideline

Bob Nagle, p-b-p

- ♦ Notre Dame: ◆ Texas A&M:
- ♦ BIG EAST:
- ◆ Big 12:

www.UND.com www.aggieathletics.com www.bigeast.org

2010-11 Schedule

2001 NCAA Champlons • 1997, 2011 NCAA Final For <u> 3 NGAA EIITE Etqhit Appearances • 9 NGAA Sweet 16 Bertiks</u>

www.big12sports.com

Setting The Standard

Under the guidance of 24th-year head coach Muffet McGraw, Notre Dame has evolved into one of the country's leading women's basketball powers. The Irish have appeared in 18 NCAA Tournaments (including a current streak of 16 in a row) and advanced to the NCAA Sweet 16 nine times in the past 15 seasons. Notre Dame also has reached the NCAA Women's Final Four three times, winning college basketball's ultimate prize with the 2001 national championship.

In its history, Notre Dame has developed 11 All-Americans, 10 WNBA players (including seven draft picks in the past decade) and four USA Basketball veterans (eight medals won). Now in their 34th season in 2010-11, the Irish own an all-time record of 720-309 (.700).

Notre Dame Head Coach Muffet McGraw Saint Joseph's '77

- 24th season at Notre Dame
 - 556-210 (.726) at Notre Dame
 - 644-251 (.720) in 29th season overall
- ♦ 2011 Women's Basketball Hall of Fame inductee
- 2001 consensus National Coach of the Year
- Four-time Naismith Coach of the Year finalist
- Four-time conference Coach of the Year
- 2009 WBCA Carol Eckman Award recipient

N3(12/12) Michigan Tech (exhib.)W, 102-30N12(12/12) New HampshireW, 99-48N15(12/12) Morehead StateW, 91-28N18(12/12) UCLA (15/15)1L, 83-86 ²⁰⁷ N21(12/12) @ Kentucky (9/10) ^{FSS} L, 76-81N26(18/16) IUPUI2W, 95-29N27(18/16) Butler2W, 85-54D1(16/16) @ Baylor (2/3)L, 65-76D5(16/16) Purdue ^{ESPN2} W, 72-51D8(18/18) • @ ProvidenceW, 79-43D11(18/18) • @ ProvidenceW, 91-54D20(17/16) @ ValparaisoW, 94-43D29(16/14) vs. Gonzaga ³ W, 70-61D30(16/14) vs. Loyola Marymount ³ W, 91-47J2(16/14) vs. Loyola Marymount ³ W, 97-21J5(13/12) • @ MarquetteW, 80-60J15(12/12) • LouisvilleW, 80-58J23(11/10) • St. John's (rv/23) ^{ESPNU} W, 69-36J29(9/9) • @ VillanovaW, 58-43F1(8/8) • Syracuse (rv/25)W, 71-48F5(8/8) • @ Connecticut (2/2) ^{EEVV} L, 57-78F22(8/7) • @ DePaul (12/11) ^{CBS C} W, 60-648F28(7/7) • @ DePaul (12/11) ^{CBS C} W, 67-54M19(9/7) @ CincinnatiW, 66-48F28(7/7) • @ DePaul (12/11) ^{CESPNU} W, 61-53M7(10/8) vs. Louisville ^{4-ESPNU} W, 63-53M7(10/8) vs. DePaul (9/13) ^{4-ESPNU} W, 71-67M8(10/7) @ Connecticut (1/1) ^{4-ESPN} K, 64-73M19 <t< th=""><th></th><th></th><th></th></t<>			
N15(12/12) Morehead StateW, 91-28N18(12/12) UCLA (15/15)1L, 83-86207N21(12/12) @ Kentucky (9/10)FSSL, 76-81N26(18/16) IUPUI2W, 95-29N27(18/16) Butler2W, 85-54D1(16/16) @ Baylor (2/3)L, 65-76D5(16/16) PurdueESPN2W, 72-51D8(18/18) • @ ProvidenceW, 79-43D11(18/18) CreightonW, 91-54D20(17/16) @ ValparaisoW, 94-43D29(16/14) vs. Gonzaga ³ W, 70-61D30(16/14) vs. Loyola Marymount3W, 91-47J2(16/14) vs. Loyola Marymount3W, 97-21J5(13/12) • @ MarquetteW, 73-55J8(13/12) • LouisvilleW, 80-60J15(12/12) • LouisvilleW, 80-58J23(11/10) • St. John's (rv/23) ^{ESPNU} W, 69-36J29(9/9) • @ VillanovaW, 58-43F1(8/8) • Syracuse (rv/25)W, 71-48F5(8/8) • @ Connecticut (2/2) ^{BETV} L, 57-78F22(8/7) • @ DePaul (12/11) ^{CBS C} W, 66-48F28(7/7) • @ DePaul (12/11) ^{CBS C} W, 66-48F28(7/7) • @ DePaul (12/11) ^{CBS C} W, 63-53M7(10/8) vs. DePaul (12/11) ^{CESPNU} W, 63-53M7(10/8) vs. DePaul (21/20) ^{6ESPN} W, 71-67M8(10	N3	(12/12) Michigan Tech (exhib.)	W, 102-30
N18 $(12/12)$ UCLA $(15/15)^1$ L, 83-8620TN21 $(12/12)$ @ Kentucky $(9/10)^{FSS}$ L, 76-81N26 $(18/16)$ IUPUI2W, 95-29N27 $(18/16)$ Butler2W, 95-29N27 $(18/16)$ Butler2W, 95-29N28 $(18/16)$ Butler2W, 85-54D1 $(16/16)$ Paylor $(2/3)$ L, 65-76D5 $(16/16)$ PurdueE ^{ESPN2} W, 72-51D8 $(18/18)$ @ ProvidenceW, 79-43D11 $(18/18)$ CreightonW, 91-54D20 $(17/16)$ @ ValparaisoW, 94-43D29 $(16/14)$ vs. Gonzaga ³ W, 70-61D30 $(16/14)$ vs. Loyola Marymount ³ W, 91-47J2 $(16/14)$ vs. Loyola Marymount3W, 97-21J5 $(13/12)$ @ MarquetteW, 73-55J8 $(13/12)$ Connecticut $(2/2)^{CBS}$ L, 76-79J12 $(12/12)$ LouisvilleW, 80-60J15 $(12/12)$ LouisvilleW, 80-58J23 $(11/10)$ St. John's $(rv/23)^{ESPNU}$ W, 69-36J29 $(9/9)$ $@$ VillanovaW, 58-43F1 $(8/8)$ Seton HallW, 89-38F12 $(8/8)$ $@$ Connecticut $(2/2)^{EFTV}$ L, 57-78F22 $(8/7)$ $@$ Connecticut $(2/2)^{BETV}$ L, 57-78F22 $(8/7)$ $@$ Connecticut $(2/2)^{BETV}$ L, 69-70M6 $(7/8)$ vs. Louisville ^{4-ESPNU} W, 63-53M7 $(10/8)$ vs. DePaul $(12/11)^{CBS C$	N12	(12/12) New Hampshire	W, 99-48
N21(12/12) @ Kentucky (9/10)L, 76-81N26(18/16) IUPUI2W, 95-29N27(18/16) Butler2W, 95-29N28(18/16) Butler2W, 85-54D1(16/16) @ Baylor (2/3)L, 65-76D5(16/16) PurdueESPN2W, 72-51D8(18/18) • @ ProvidenceW, 79-43D11(18/18) CreightonW, 91-54D20(17/16) @ ValparaisoW, 94-43D29(16/14) vs. Gonzaga ³ W, 70-61D30(16/14) vs. Loyola Marymount3W, 91-47J2(16/14) Southeast Missouri StateW, 97-21J5(13/12) • @ MarquetteW, 80-60J15(12/12) • LouisvilleW, 80-60J15(12/12) • LouisvilleW, 80-58J23(11/10) • St. John's (rv/23) ^{ESPNU} W, 69-36J29(9/9) • @ VillanovaW, 58-43F1(8/8) • Seton HallW, 89-38F12(8/8) • @ Connecticut (2/2) ^{EEV} L, 57-78F22(8/7) • @ DePaul (12/11) ^{CBS C} W, 72-60F26(8/7) • CincinnatiW, 66-48F28(7/7) • @ DePaul (12/11) ^{CBS C} L, 69-70M6(7/8) vs. Louisville ^{4-ESPNU} W, 63-53M7(10/8) vs. DePaul (12/11) ^{CBS C} L, 69-70M6(7/8) vs. Louisville ^{4-ESPNU} W, 63-53M7(10/8) vs. DePaul (12/11) ^{CBS C} L, 64-73M19(9/7) @ Utah ^{5-ESPN2} W, 77-64M26(9/7) vs. Temples ^{6-ESPN2} W, 77-64M26(9/7) vs. Temples ^{6-ESPN2} W, 73-59 </td <td>N15</td> <td>(12/12) Morehead State</td> <td>W, 91-28</td>	N15	(12/12) Morehead State	W, 91-28
N26(18/16)IUPUI2W, 95-29N27(18/16)Wake Forest2W, 92-69N28(18/16)Butler2W, 85-54D1(16/16)@ Baylor (2/3)L, 65-76D5(16/16)PurdueESPN2W, 72-51D8(18/18)@ ProvidenceW, 79-43D11(18/18)CreightonW, 91-54D20(17/16)@ ValparaisoW, 94-43D29(16/14)vs. Gonzaga ³ W, 70-61D30(16/14)vs. Loyola Marymount ³ W, 91-47J2(16/14)Southeast Missouri StateW, 97-21J5(13/12)@ MarquetteW, 73-55J8(13/12)Connecticut (2/2) ^{CBS} L, 76-79J12(12/12)LouisvilleW, 80-60J15(12/12)@ PittsburghW, 82-50J18(11/10)Georgetown (16/17) ^{CBS C} W, 80-58J23(11/10)St. John's (rv/23) ^{ESPNU} W, 69-36J29(9/9)@ VillanovaW, 58-43F1(8/8)Syracuse (rv/25)W, 71-48F5(8/8)@ Connecticut (2/2) ^{BETV} L, 57-78F22(8/7)@ Cennecticut (2/2) ^{BETV} L, 57-78F22(8/7)@ DePaul (12/11) ^{CBS C} W, 66-48F28(7/7)@ DePaul (12/11) ^{CBS C} L, 69-70M6(7/8) vs. Louisville ^{4-ESPNU} W, 63-53M7(10/8) vs. DePaul (9/13) ^{4-ESPNU} W, 67-54M8(10/7)@ Connecticut (1/1) ^{4-ESPN} L,	N18	(12/12) UCLA (15/15)1	L, 83-8620T
N26(18/16)IUPUI2W, 95-29N27(18/16)Wake Forest2W, 92-69N28(18/16)Butler2W, 85-54D1(16/16)@ Baylor (2/3)L, 65-76D5(16/16)Purdue ^{ESPN2} W, 72-51D8(18/18)@ ProvidenceW, 79-43D11(18/18)CreightonW, 91-54D20(17/16)@ ValparaisoW, 94-43D29(16/14)vs. Gonzaga ³ W, 70-61D30(16/14)vs. Loyola Marymount ³ W, 91-47J2(16/14)Southeast Missouri StateW, 97-21J5(13/12)@ MarquetteW, 73-55J8(13/12)Connecticut (2/2) ^{CBS} L, 76-79J12(12/12)LouisvilleW, 80-60J15(12/12)@ PittsburghW, 82-50J18(11/10)St. John's (rv/23) ^{ESPNU} W, 69-36J29(9/9)@ VillanovaW, 58-43F1(8/8)Syracuse (rv/25)W, 71-48F5(8/8)@ Connecticut (2/2) ^{BETV} L, 57-78F22(8/7)@ Connecticut (2/2) ^{BETV} L, 57-78F22(8/7)@ DePaul (12/11) ^{CBS C} W, 66-48F28(7/7)@ DePaul (12/11) ^{CBS C} L, 69-70M6(7/8) vs. Louisville ^{4-ESPNU} W, 63-53M7(10/8) vs. DePaul (9/13) ^{4-ESPNU} W, 67-54M8(10/7)@ Connecticut (1/1)W, 67-54M21(9/7) vs. Temple ^{5-ESPN2} W, 77-64 <td< td=""><td>N21</td><td>(12/12) @ Kentucky (9/10)FSS</td><td>L, 76-81</td></td<>	N21	(12/12) @ Kentucky (9/10)FSS	L, 76-81
N28 (18/16) Butler ² W, 85-54 D1 (16/16) @ Baylor (2/3) L, 65-76 D5 (16/16) Providence W, 72-51 D8 (18/18) @ Providence W, 72-51 D8 (18/18) @ Providence W, 72-51 D8 (18/18) @ Providence W, 72-51 D8 (18/18) Creighton W, 91-43 D20 (17/16) @ Valparaiso W, 94-43 D29 (16/14) vs. Gonzaga ³ W, 70-61 D30 (16/14) vs. Loyola Marymount ³ W, 91-47 J2 (16/14) Sconzaga ³ W, 70-61 D30 (16/14) vs. Loyola Marymount ³ W, 91-47 J2 (16/14) Sconzaga ³ W, 70-61 D30 (16/14) Sconzaga ³ W, 70-61 J2 (12/12) @ Marquette W, 73-55 J8 (13/12) Connecticut (2/2) ^{CBS} L, 76-79 J12 (12/12) @ Pittsburgh <	N26		
$\begin{array}{c c c c c c c c c c c c c c c c c c c $	N27	(18/16) Wake Forest ²	W, 92-69
D1 (16/16) @ Baylor (2/3) L, 65-76 D5 (16/16) Purdue ^{ESPN2} W, 72-51 D8 (18/18) • @ Providence W, 79-43 D11 (18/18) Creighton W, 91-54 D20 (17/16) @ Valparaiso W, 94-43 D29 (16/14) vs. Gonzaga ³ W, 70-61 D30 (16/14) vs. Loyola Marymount ³ W, 91-47 J2 (16/14) Southeast Missouri State W, 97-21 J5 (13/12) • @ Marquette W, 70-61 J35 (13/12) • Connecticut (2/2) ^{CBS} L, 76-79 J12 (12/12) • Louisville W, 80-60 J15 (12/12) • @ Pittsburgh W, 82-50 J18 (11/10) • Georgetown (16/17) ^{CBS C} W, 80-58 J23 (11/10) • St. John's (rv/23) ^{ESPNU} W, 69-36 J29 (9/9) • @ Villanova W, 58-43 F1 (8/8) • Syracuse (rv/25) W, 71-48 F5 (8/8) • @ Connecticut (2/2) ^{BETV} L, 57-78 F22 (8/7) • @ Mest Virginia (19/18) ^{CBS C} W, 66-48 F28 (7/7) • @ DePaul (12/11) ^{CBS C}	N28	(18/16) Butler ²	W, 85-54
$\begin{array}{llllllllllllllllllllllllllllllllllll$	D1		
D11 (18/18) Creighton W, 91-54 D20 (17/16) @ Valparaiso W, 94-43 D29 (16/14) vs. Gonzaga ³ W, 70-61 D30 (16/14) vs. Loyola Marymount ³ W, 91-47 J2 (16/14) vs. Loyola Marymount ³ W, 97-21 J5 (13/12) • @ Marquette W, 73-55 J8 (13/12) • Louisville W, 80-60 J15 (12/12) • Louisville W, 80-60 J15 (12/12) • @ Pittsburgh W, 82-50 J18 (11/10) • Georgetown (16/17) ^{CBS C} W, 80-58 J23 (11/10) • St. John's (rv/23) ^{ESPNU} W, 69-36 J29 (9/9) • @ Villanova W, 58-43 F1 (8/8) • Syracuse (rv/25) W, 71-48 F5 (8/8) • @ South Florida W, 76-68 F8 (8/8) • Seton Hall W, 89-38 F12 (8/8) • Rutgers W, 71-49 F19 (8/8) • @ Connecticut (2/2) ^{BETV} L, 57-78 F22 (8/7) • @ DePaul (12/11) ^{CBS C} L, 69-70 M6 (7/8) vs. Louisville ^{4-ESPNU} W, 63-53	D5	(16/16) Purdue ^{ESPN2}	W, 72-51
D20 (17/16) @ Valparaiso W, 94-43 D29 (16/14) vs. Gonzaga ³ W, 70-61 D30 (16/14) vs. Loyola Marymount ³ W, 91-47 J2 (16/14) Southeast Missouri State W, 97-21 J5 (13/12) • @ Marquette W, 73-55 J8 (13/12) • Louisville W, 80-60 J12 (12/12) • Louisville W, 80-60 J15 (12/12) • @ Pittsburgh W, 82-50 J18 (11/10) • Georgetown (16/17) ^{CBS C} W, 80-63 J29 (9/9) • @ Villanova W, 58-43 F1 (8/8) • Syracuse (rv/23) ^{ESPNU} W, 69-36 J29 (9/9) • @ Villanova W, 76-68 F8 (8/8) • Seton Hall W, 89-38 F12 (8/8) • Rutgers W, 71-49 F19 (8/8) • @ Connecticut (2/2) ^{BETV} L, 57-78 F22 (8/7) • @ DePaul (12/11) ^{CBS C} L, 69-70 M6 (7/8) vs. Louisville ^{4-ESPNU} W, 63-53 M7 (10/8) vs. DePaul (9/13) ^{4-ESPNU} W, 71-67 M8 (10/7) @ Connecticut (1/1) ^{4-ESPNU}	D8	(18/18) • @ Providence	W, 79-43
$\begin{array}{llllllllllllllllllllllllllllllllllll$	D11	(18/18) Creighton	W, 91-54
D30 (16/14) vs. Loyola Marymount ³ W, 91-47 J2 (16/14) Southeast Missouri State W, 97-21 J5 (13/12) • @ Marquette W, 73-55 J8 (13/12) • Connecticut (2/2) ^{CBS} L, 76-79 J12 (12/12) • Louisville W, 80-60 J15 (12/12) • @ Pittsburgh W, 82-50 J18 (11/10) • Georgetown (16/17) ^{CBS C} W, 80-58 J23 (11/10) • St. John's (rv/23) ^{ESPNU} W, 69-36 J29 (9/9) • @ Villanova W, 58-43 F1 (8/8) • Syracuse (rv/25) W, 71-48 F5 (8/8) • @ South Florida W, 76-68 F8 (8/8) • Butgers W, 71-49 F12 (8/8) • @ Connecticut (2/2) ^{BETV} L, 57-78 F22 (8/7) • @ DePaul (12/11) ^{CBS C} U, 66-48 F28 (7/7) • @ DePaul (12/11) ^{CBS C} L, 69-70 M6 (7/8) vs. Louisville ^{4-ESPNU} W, 63-53 M7 (10/8) vs. DePaul (9/13) ^{4-ESPNU} W, 63-53 M7 (10/8) vs. DePaul (9/13) ^{4-ESPNU} W, 67-54 M19 <t< td=""><td>D20</td><td>(17/16) @ Valparaiso</td><td>W, 94-43</td></t<>	D20	(17/16) @ Valparaiso	W, 94-43
D30 (16/14) vs. Loyola Marymount ³ W, 91-47 J2 (16/14) Southeast Missouri State W, 97-21 J5 (13/12) • @ Marquette W, 73-55 J8 (13/12) • Connecticut (2/2) ^{CBS} L, 76-79 J12 (12/12) • Louisville W, 80-60 J15 (12/12) • @ Pittsburgh W, 82-50 J18 (11/10) • Georgetown (16/17) ^{CBS C} W, 80-58 J23 (11/10) • St. John's (rv/23) ^{ESPNU} W, 69-36 J29 (9/9) • @ Villanova W, 58-43 F1 (8/8) • Syracuse (rv/25) W, 71-48 F5 (8/8) • @ South Florida W, 76-68 F8 (8/8) • Seton Hall W, 89-38 F12 (8/8) • @ Connecticut (2/2) ^{BETV} L, 57-78 F22 (8/7) • @ West Virginia (19/18) ^{OBSC} W, 72-60 F26 (8/7) • Cincinnati W, 66-48 F28 (7/7) • @ DePaul (12/11) ^{CBS C} L, 69-70 M6 (7/8) vs. Louisville ^{4-ESPNU} W, 63-53 M7 (10/8) vs. DePaul (9/13) ^{4-ESPNU} W, 67-54 M19 (9/7	D29	(16/14) vs. Gonzaga ³	W, 70-61
J5 (13/12) • @ Marquette W, 73-55 J8 (13/12) • Connecticut (2/2) ^{CBS} L, 76-79 J12 (12/12) • Louisville W, 80-60 J15 (12/12) • @ Pittsburgh W, 82-50 J18 (11/10) • Georgetown (16/17) ^{CBS C} W, 80-58 J23 (11/10) • St. John's (rv/23) ^{ESPNU} W, 69-36 J29 (9/9) • @ Villanova W, 58-43 F1 (8/8) • Syracuse (rv/25) W, 71-48 F5 (8/8) • @ South Florida W, 76-68 F8 (8/8) • @ Connecticut (2/2) ^{BETV} L, 57-78 F12 (8/8) • @ Connecticut (2/2) ^{BETV} L, 57-78 F22 (8/7) • @ West Virginia (19/18) ^{OBSC} W, 72-60 F26 (8/7) • Cincinnati W, 66-48 F28 (7/7) • @ DePaul (12/11) ^{CBS C} L, 69-70 M6 (7/8) vs. Louisville ^{4-ESPNU} W, 63-53 M7 (10/8) vs. DePaul (9/13) ^{4-ESPNU} W, 71-67 M8 (10/7) @ Connecticut (1/1) ^{4-ESPN} L, 64-73 M19 (9/7) ws. Temple5 ^{5-ESPN2} W, 77-64 M26	D30		W, 91-47
J8 $(13/12) \bullet Connecticut (2/2)^{CBS}$ L, 76-79J12 $(12/12) \bullet Louisville$ W, 80-60J15 $(12/12) \bullet @$ PittsburghW, 82-50J18 $(11/10) \bullet Georgetown (16/17)^{CBS} C$ W, 80-58J23 $(11/10) \bullet Georgetown (16/17)^{CBS} C$ W, 80-58J23 $(11/10) \bullet Georgetown (16/17)^{CBS} C$ W, 80-58J23 $(11/10) \bullet St.$ John's $(rv/23)^{ESPNU}$ W, 69-36J29 $(9/9) \bullet @$ VillanovaW, 58-43F1 $(8/8) \bullet Syracuse (rv/25)$ W, 71-48F5 $(8/8) \bullet @$ South FloridaW, 76-68F8 $(8/8) \bullet Bouth Florida$ W, 89-38F12 $(8/8) \bullet Rutgers$ W, 71-49F19 $(8/8) \bullet @$ Connecticut $(2/2)^{BETV}$ L, 57-78F22 $(8/7) \bullet @$ DePaul $(12/11)^{CBS C}$ W, 66-48F28 $(7/7) \bullet @$ DePaul $(12/11)^{CBS C}$ L, 69-70M6 $(7/8)$ vs. Louisville ^{4-ESPNU} W, 63-53M7 $(10/8)$ vs. DePaul $(9/13)^{4-ESPNU}$ W, 71-67M8 $(10/7) @$ Connecticut $(1/1)^{4-ESPN}$ L, 64-73M19 $(9/7)$ ws. Temple ^{5-ESPN2} W, 77-64M26 $(9/7)$ vs. Coklahoma $(21/20)^{6-ESPN}$ W, 78-53M28 $(9/7)$ vs. Tennessee $(4/4)^{6-ESPN}$ W, 73-59A3 $(9/7)$ vs. Connecticut $(1/1)^{7-ESPN}$ W, 72-63	J2	(16/14) Southeast Missouri State	W, 97-21
J12 (12/12) • Louisville W, 80-60 J15 (12/12) • @ Pittsburgh W, 82-50 J18 (11/10) • Georgetown (16/17) ^{CBS C} W, 80-58 J23 (11/10) • St. John's (rv/23) ^{ESPNU} W, 69-36 J29 (9/9) • @ Villanova W, 58-43 F1 (8/8) • Syracuse (rv/25) W, 71-48 F5 (8/8) • @ South Florida W, 76-68 F8 (8/8) • Seton Hall W, 89-38 F12 (8/8) • Butgers W, 71-49 F19 (8/8) • @ Connecticut (2/2) ^{BETV} L, 57-78 F22 (8/7) • @ Uest Virginia (19/18) ^{OBS C} W, 72-60 F26 (8/7) • @ DePaul (12/11) ^{CBS C} L, 69-70 M6 (7/8) vs. Louisville ^{4-ESPNU} W, 63-53 M7 (10/8) vs. DePaul (9/13) ^{4-ESPNU} W, 71-67 M8 (10/7) @ Connecticut (1/1) ^{4-ESPNU} W, 67-54 M19 (9/7) ws. Temple ^{5-ESPN2} W, 77-64 M26 (9/7) vs. Tennessee (4/4) ^{6-ESPNU} W, 78-53 M28 (9/7) vs. Connecticut (1/1) ^{7-ESPN} W, 73-59 A3	J5	(13/12) • @ Marquette	W, 73-55
J15 (12/12) • @ Pittsburgh W, 82-50 J18 (11/10) • Georgetown (16/17) ^{CBS C} W, 80-58 J23 (11/10) • St. John's (rv/23) ^{ESPNU} W, 69-36 J29 (9/9) • @ Villanova W, 58-43 F1 (8/8) • Syracuse (rv/25) W, 71-48 F5 (8/8) • @ South Florida W, 76-68 F8 (8/8) • Seton Hall W, 89-38 F12 (8/8) • Rutgers W, 71-49 F19 (8/8) • @ Connecticut (2/2) ^{BETV} L, 57-78 F22 (8/7) • @ DePaul (12/11) ^{CBS C} W, 66-48 F28 (7/7) • @ DePaul (12/11) ^{CBS C} L, 69-70 M6 (7/8) vs. Louisville ^{4-ESPNU} W, 63-53 M7 (10/8) vs. DePaul (9/13) ^{4-ESPNU} W, 71-67 M8 (10/7) @ Connecticut (1/1) ^{4-ESPNU} W, 67-54 M19 (9/7) ws. Temple ^{5-ESPN2} W, 77-64 M26 (9/7) vs. Tennessee (4/4) ^{6-ESPNU} W, 78-53 M28 (9/7) vs. Connecticut (1/1) ^{7-ESPN} W, 73-59 A3 (9/7) vs. Connecticut (1/1) ^{7-ESPN} W, 73-59	J8	(13/12) • Connecticut (2/2) ^{CBS}	L, 76-79
J18 (11/10) • Georgetown (16/17) ^{CBS C} W, 80-58 J23 (11/10) • St. John's (rv/23) ^{ESPNU} W, 69-36 J29 (9/9) • @ Villanova W, 58-43 F1 (8/8) • Syracuse (rv/25) W, 71-48 F5 (8/8) • @ South Florida W, 76-68 F8 (8/8) • Seton Hall W, 89-38 F12 (8/8) • Rutgers W, 71-49 F19 (8/8) • @ Connecticut (2/2) ^{BETV} L, 57-78 F22 (8/7) • @ West Virginia (19/18) ^{OBS C} W, 72-60 F26 (8/7) • Cincinnati W, 66-48 F28 (7/7) • @ DePaul (12/11) ^{CBS C} L, 69-70 M6 (7/8) vs. Louisville ^{4-ESPNU} W, 63-53 M7 (10/8) vs. DePaul (9/13) ^{4-ESPNU} W, 63-53 M7 (10/8) vs. DePaul (9/13) ^{4-ESPNU} W, 67-54 M19 (9/7) @ Utah ^{5-ESPN2} W, 67-54 M21 (9/7) vs. Temple ^{5-ESPN2} W, 77-64 M26 (9/7) vs. Tennessee (4/4) ^{6-ESPN} W, 73-59 A3 (9/7) vs. Connecticut (1/1) ^{7-ESPN} W, 73-59	J12	(12/12) • Louisville	W, 80-60
J23 (11/10) • St. John's (rv/23) ^{ESPNU} W, 69-36 J29 (9/9) • @ Villanova W, 58-43 F1 (8/8) • Syracuse (rv/25) W, 71-48 F5 (8/8) • @ South Florida W, 76-68 F8 (8/8) • @ South Florida W, 76-68 F8 (8/8) • @ South Florida W, 89-38 F12 (8/8) • @ Connecticut (2/2) ^{BETV} L, 57-78 F22 (8/7) • @ West Virginia (19/18) ^{CBS C} W, 72-60 F26 (8/7) • Cincinnati W, 66-48 F28 (7/7) • @ DePaul (12/11) ^{CBS C} L, 69-70 M6 (7/8) vs. Louisville ^{4-ESPNU} W, 63-53 M7 (10/8) vs. DePaul (9/13) ^{4-ESPNU} W, 71-67 M8 (10/7) @ Connecticut (1/1) ^{4-ESPNU} W, 67-54 M19 (9/7) ws. Temple ^{5-ESPN2} W, 77-64 M26 (9/7) vs. Connecticut (1/2) ^{6-ESPN} W, 78-53 M28 (9/7) vs. Connecticut (1/1) ^{7-ESPN} W, 73-59 A3 (9/7) vs. Connecticut (1/1) ^{7-ESPN} W, 72-63	J15	(12/12) • @ Pittsburgh	W, 82-50
J23 (11/10) • St. John's (rv/23) ^{ESPNU} W, 69-36 J29 (9/9) • @ Villanova W, 58-43 F1 (8/8) • Syracuse (rv/25) W, 71-48 F5 (8/8) • @ South Florida W, 76-68 F8 (8/8) • @ South Florida W, 76-68 F8 (8/8) • @ South Florida W, 89-38 F12 (8/8) • @ Connecticut (2/2) ^{BETV} L, 57-78 F22 (8/7) • @ West Virginia (19/18) ^{CBS C} W, 72-60 F26 (8/7) • Cincinnati W, 66-48 F28 (7/7) • @ DePaul (12/11) ^{CBS C} L, 69-70 M6 (7/8) vs. Louisville ^{4-ESPNU} W, 63-53 M7 (10/8) vs. DePaul (9/13) ^{4-ESPNU} W, 71-67 M8 (10/7) @ Connecticut (1/1) ^{4-ESPNU} W, 67-54 M19 (9/7) vs. Temple ^{5-ESPN2} W, 77-64 M26 (9/7) vs. Chahoma (21/20) ^{6-ESPN} W, 78-53 M28 (9/7) vs. Connecticut (1/1) ^{7-ESPN} W, 73-59 A3 (9/7) vs. Connecticut (1/1) ^{7-ESPN} W, 72-63	J18	(11/10) • Georgetown (16/17) ^{CBS C}	W, 80-58
F1 (8/8) • Syracuse (rv/25) W, 71-48 F5 (8/8) • @ South Florida W, 76-68 F8 (8/8) • Seton Hall W, 89-38 F12 (8/8) • Rutgers W, 71-49 F19 (8/8) • @ Connecticut (2/2) ^{BETV} L, 57-78 F22 (8/7) • @ West Virginia (19/18) ^{CBS C} W, 72-60 F26 (8/7) • O Cincinnati W, 66-48 F28 (7/7) • @ DePaul (12/11) ^{CBS C} L, 69-70 M6 (7/8) vs. Louisville ^{4-ESPNU} W, 63-53 M7 (10/8) vs. DePaul (9/13) ^{4-ESPNU} W, 71-67 M8 (10/7) @ Connecticut (1/1) ^{4-ESPNU} W, 67-54 M19 (9/7) w. Temple ^{5-ESPN2} W, 67-54 M21 (9/7) vs. Temple ^{5-ESPN2} W, 78-53 M28 (9/7) vs. Tennessee (4/4) ^{6-ESPN} W, 73-59 A3 (9/7) vs. Connecticut (1/1) ^{7-ESPN} W, 73-59	J23		W, 69-36
F5 (8/8) @ South Florida W, 76-68 F8 (8/8) Seton Hall W, 89-38 F12 (8/8) Rutgers W, 71-49 F19 (8/8) @ Connecticut (2/2) ^{BETV} L, 57-78 F22 (8/7) @ West Virginia (19/18) ^{CBSC} W, 72-60 F26 (8/7) @ DePaul (12/11) ^{CBSC} L, 69-70 M6 (7/7) @ DePaul (12/11) ^{CBSC} L, 69-70 M6 (7/8) vs. Louisville ^{4-ESPNU} W, 63-53 M7 (10/8) vs. DePaul (9/13) ^{4-ESPNU} W, 71-67 M8 (10/7) @ Connecticut (1/1) ^{4-ESPNU} W, 67-54 M19 (9/7) ws. Temple ^{5-ESPN2} W, 77-64 M26 (9/7) vs. Tennessee (4/4) ^{6-ESPN} W, 73-59 A3 (9/7) vs. Connecticut (1/1) ^{7-ESPN} W, 73-59	J29	(9/9) • @ Villanova	W, 58-43
F8 (8/8) • Seton Hall W, 89-38 F12 (8/8) • Rutgers W, 71-49 F19 (8/8) • @ Connecticut (2/2) ^{BETV} L, 57-78 F22 (8/7) • @ West Virginia (19/18) ^{CBS C} W, 72-60 F26 (8/7) • Cincinnati W, 66-48 F28 (7/7) • @ DePaul (12/11) ^{CBS C} L, 69-70 M6 (7/8) vs. Louisville ^{4-ESPNU} W, 63-53 M7 (10/8) vs. DePaul (9/13) ^{4-ESPNU} W, 71-67 M8 (10/7) @ Connecticut (1/1) ^{4-ESPN} L, 64-73 M19 (9/7) vs. Temple ^{5-ESPN2} W, 67-54 M26 (9/7) vs. Oklahoma (21/20) ^{6-ESPN} W, 78-53 M28 (9/7) vs. Tennessee (4/4) ^{6-ESPN} W, 73-59 A3 (9/7) vs. Connecticut (1/1) ^{7-ESPN} W, 72-63	F1	(8/8) • Syracuse (rv/25)	W, 71-48
F12 (8/8) • Rutgers W, 71-49 F19 (8/8) • @ Connecticut (2/2) ^{BETV} L, 57-78 F22 (8/7) • @ West Virginia (19/18) ^{CBS C} W, 72-60 F26 (8/7) • Cincinnati W, 66-48 F28 (7/7) • @ DePaul (12/11) ^{CBS C} L, 69-70 M6 (7/8) vs. Louisville ^{4-ESPNU} W, 63-53 M7 (10/8) vs. DePaul (9/13) ^{4-ESPNU} W, 71-67 M8 (10/7) @ Connecticut (1/1) ^{4-ESPN} L, 64-73 M19 (9/7) @ Utah ^{5-ESPN2} W, 67-54 M21 (9/7) vs. Temple ^{5-ESPN2} W, 77-64 M26 (9/7) vs. Tennessee (4/4) ^{6-ESPN} W, 73-59 A3 (9/7) vs. Connecticut (1/1) ^{7-ESPN} W, 72-63	F5	(8/8) • @ South Florida	W, 76-68
F19 (8/8) • @ Connecticut (2/2) ^{BETV} L, 57-78 F22 (8/7) • @ West Virginia (19/18) ^{CBS C} W, 72-60 F26 (8/7) • Cincinnati W, 66-48 F28 (7/7) • @ DePaul (12/11) ^{CBS C} L, 69-70 M6 (7/8) vs. Louisville ^{4-ESPNU} W, 63-53 M7 (10/8) vs. DePaul (9/13) ^{4-ESPNU} W, 71-67 M8 (10/7) @ Connecticut (1/1) ^{4-ESPNU} W, 67-54 M19 (9/7) ws. Temple ^{5-ESPN2} W, 67-54 M26 (9/7) vs. Temple ^{5-ESPN2} W, 78-53 M28 (9/7) vs. Tennessee (4/4) ^{6-ESPN} W, 73-59 A3 (9/7) vs. Connecticut (1/1) ^{7-ESPN} W, 72-63	F8	(8/8) • Seton Hall	W, 89-38
F22 (8/7) • @ West Virginia (19/18) ^{OBSC} W, 72-60 F26 (8/7) • Cincinnati W, 66-48 F28 (7/7) • @ DePaul (12/11) ^{CBS C} L, 69-70 M6 (7/8) vs. Louisville ^{4-ESPNU} W, 63-53 M7 (10/8) vs. DePaul (9/13) ^{4-ESPNU} W, 63-53 M1 (10/7) @ Connecticut (1/1) ^{4-ESPN} L, 64-73 M19 (9/7) @ Utah ^{5-ESPN2} W, 67-54 M21 (9/7) vs. Temple ^{5-ESPN2} W, 77-64 M26 (9/7) vs. Tennessee (4/4) ^{6-ESPN} W, 73-59 A3 (9/7) vs. Connecticut (1/1) ^{7-ESPN} W, 72-63	F12	(8/8) • Rutgers	W, 71-49
F26 (8/7) • Cincinnati W, 66-48 F28 (7/7) • @ DePaul (12/11) ^{CBS C} L, 69-70 M6 (7/8) vs. Louisville ^{4-ESPNU} W, 63-53 M7 (10/8) vs. DePaul (9/13) ^{4-ESPNU} W, 63-53 M8 (10/7) @ Connecticut (1/1) ^{4-ESPN} L, 64-73 M19 (9/7) @ Utah ^{5-ESPN2} W, 67-54 M21 (9/7) vs. Temple ^{5-ESPN2} W, 77-64 M26 (9/7) vs. Tennessee (4/4) ^{6-ESPN} W, 73-59 A3 (9/7) vs. Connecticut (1/1) ^{7-ESPN} W, 72-63	F19	(8/8) • @ Connecticut (2/2)BETV	L, 57-78
F28 (7/7) • @ DePaul (12/11) ^{CBS C} L, 69-70 M6 (7/8) vs. Louisville ^{4-ESPNU} W, 63-53 M7 (10/8) vs. DePaul (9/13) ^{4-ESPNU} W, 63-53 M7 (10/7) @ Connecticut (1/1) ^{4-ESPN} W, 71-67 M8 (10/7) @ Connecticut (1/1) ^{4-ESPN} L, 64-73 M19 (9/7) @ Utah ^{5-ESPN2} W, 67-54 M21 (9/7) vs. Temple ^{5-ESPN2} W, 77-64 M26 (9/7) vs. Tennessee (4/4) ^{6-ESPN} W, 73-59 A3 (9/7) vs. Connecticut (1/1) ^{7-ESPN} W, 72-63	F22	(8/7) • @ West Virginia (19/18) ^{CBS C}	W, 72-60
M6 (7/8) vs. Louisville ^{4-ESPNU} W, 63-53 M7 (10/8) vs. DePaul (9/13) ^{4-ESPNU} W, 71-67 M8 (10/7) @ Connecticut (1/1) ^{4-ESPN} W, 67-54 M19 (9/7) @ Utah ^{5-ESPN2} W, 67-54 M21 (9/7) vs. Temple ^{5-ESPN2} W, 77-64 M26 (9/7) vs. Oklahoma (21/20) ^{6-ESPN} W, 78-53 M28 (9/7) vs. Tennessee (4/4) ^{6-ESPN} W, 73-59 A3 (9/7) vs. Connecticut (1/1) ^{7-ESPN} W, 72-63	F26	(8/7) • Cincinnati	W, 66-48
M7 (10/8) vs. DePaul (9/13) ^{4-ESPNU} W, 71-67 M8 (10/7) @ Connecticut (1/1) ^{4-ESPN} L, 64-73 M19 (9/7) @ Utah ^{5-ESPN2} W, 67-54 M21 (9/7) vs. Temple ^{5-ESPN2} W, 77-64 M26 (9/7) vs. Oklahoma (21/20) ^{6-ESPN} W, 78-53 M28 (9/7) vs. Tennessee (4/4) ^{6-ESPN} W, 73-59 A3 (9/7) vs. Connecticut (1/1) ^{7-ESPN} W, 72-63	F28		L, 69-70
M7 (10/8) vs. DePaul (9/13) ^{4-ESPNU} W, 71-67 M8 (10/7) @ Connecticut (1/1) ^{4-ESPN} L, 64-73 M19 (9/7) @ Utah ^{5-ESPN2} W, 67-54 M21 (9/7) vs. Temple ^{5-ESPN2} W, 77-64 M26 (9/7) vs. Oklahoma (21/20) ^{6-ESPN} W, 78-53 M28 (9/7) vs. Tennessee (4/4) ^{6-ESPN} W, 73-59 A3 (9/7) vs. Connecticut (1/1) ^{7-ESPN} W, 72-63	M6	(7/8) vs. Louisville4-ESPNU	W, 63-53
M19 (9/7) @ Utah ^{5-ESPN2} W, 67-54 M21 (9/7) vs. Temple ^{5-ESPN2} W, 77-64 M26 (9/7) vs. Oklahoma (21/20) ^{6-ESPN} W, 78-53 M28 (9/7) vs. Tennessee (4/4) ^{6-ESPN} W, 73-59 A3 (9/7) vs. Connecticut (1/1) ^{7-ESPN} W, 72-63	M7	(10/8) vs. DePaul (9/13) 4-ESPNU	W, 71-67
M21 (9/7) vs. Temple ^{5-ESPN2} W, 77-64 M26 (9/7) vs. Oklahoma (21/20) ^{6-ESPN} W, 78-53 M28 (9/7) vs. Tennessee (4/4) ^{6-ESPN} W, 73-59 A3 (9/7) vs. Connecticut (1/1) ^{7-ESPN} W, 72-63	M8		L, 64-73
M26 (9/7) vs. Oklahoma (21/20) ^{6-ESPN} W, 78-53 M28 (9/7) vs. Tennessee (4/4) ^{6-ESPN} W, 73-59 A3 (9/7) vs. Connecticut (1/1) ^{7-ESPN} W, 72-63	M19		W, 67-54
M26 (9/7) vs. Oklahoma (21/20) ^{6-ESPN} W, 78-53 M28 (9/7) vs. Tennessee (4/4) ^{6-ESPN} W, 73-59 A3 (9/7) vs. Connecticut (1/1) ^{7-ESPN} W, 72-63	M21	(9/7) vs. Temple ^{5-ESPN2}	W, 77-64
M28 (9/7) vs. Tennessee (4/4) ^{6-ESPN} W, 73-59 A3 (9/7) vs. Connecticut (1/1) ^{7-ESPN} W, 72-63	M26	(9/7) vs. Oklahoma (21/20)6-ESPN	
A3 (9/7) vs. Connecticut (1/1) ^{7-ESPN} W, 72-63	M28		
A5 (9/7) vs. Texas A&M (7/8) ^{7-ESPN} 8:30 ET	A3		
	A 5	(9/7) vs. Texas A&M (7/8) ^{7-ESPN}	8:30 ET

31-7 / 13-3 BIG EAST

(x) = numbers before opponent name indicate ND rank in AP/ESPN-USAToday polls; numbers after are opponent rank; when only one ranking is shown, it is from the AP poll.

= BIG EAST Conference game
 1 = Super Six Series (Purcell Pavilion at the Joyce Center - Notre Dame, Ind.)
 2 = WBCA Classic (Purcell Pavilion at the Joyce Center - Notre Dame, Ind.)
 3 = State Farm Holiday Hoops Classic (KeyArena - Seattle, Wash.)
 4 = BIG EAST Championship (XL Center - Hartford, Conn.)
 5 = NCAA Isti2nd rounds (Huntsman Center - Salt Lake City, Utah)
 6 = NCAA Tourba Persional (University of Douten Arena - Dauten Ohio)

- 6 = NCAA Davton Regional (University of Davton Arena Davton, Ohio)

7 = NCAA Women's Final Four (Conseco Fieldhouse - Indianapolis, Ind.)

FSS = Game televised on Fox Sports South CBS C = Games televised on CBS College Sports

BETV = Game televised on BIG EAST Network package

NOTE: All home games not scheduled for commercial TV were webcast live and free of charge at UND.com.

All games will be broadcast live on radio by South Bend's Pulse FM (96.9/92.1) and worldwide on the Internet at UND.com

All times Eastern // Dates and times subject to change



5

3

6

the

lrish

Quick Hitters

 Notre Dame has advanced to its third NCAA Women's Final Four (and second title game) despite losing four starters from last year's NCAA Sweet 16 club, a group that accounted for approximately 55 percent of the team's offensive production.

- While they are often sent nationwide for the first four rounds of the NCAA tournament, all three Fighting Irish Final Four appearances have come in the Midwest (1997 - Cincinnati; 2001 - St. Louis; 2011 - Indianapolis).
- With its No. 9 ranking in the final 2010-11 Associated Press poll, Notre Dame now has appeared in the AP poll for a school-record 77 consecutive weeks, extending the program standard that began with the 2007-08 preseason poll.
- The Fighting Irish are 8-7 against ranked opponents this season, with those seven losses (the only defeats for Notre Dame to date) coming by an average of just 7.6 points per game, and only one by more than 11 points. Four of those setbacks came to the nation's top two squads (76-65 at No. 2/3 Baylor on Dec. 1; 79-76 vs. No. 2 Connecticut on Jan. 8; 78-57 at No. 2 Connecticut on Feb. 19; 73-64 at No. 1 Connecticut on March 8), with the first UConn contest being one of four in which Notre Dame led or had a chance to tie in the final 30 seconds of regulation (also 86-83 double-OT loss to No. 15 UCLA, a 81-76 loss at No. 9/10 Kentucky and a 70-69 loss at No. 12/11 DePaul).
- The Fighting Irish rank among the top 20 in the country in eight statistical categories, according to April 3 NCAA statistics report. Notre Dame ranks fourth in the nation in

LAST IRISH GAME

#9/7 Notre Dame 72, #1 Connecticut 63 NCAA Women's Final Four — National Semifinal April 3, 2011 Conseco Fieldhouse (Indianapolis, Ind.)

Notre Dame (72)

Player	min	fg-a	3fg-a	ft-a	reb	ast	pf	tp
Peters	34	3-8	0-0	2-3	7	0	2	8
Bruszewski	25	1-6	0-0	0-2	8	1	4	2
Diggins	39	10-14	2-4	6-6	4	6	1	28
Novosel	25	8-13	1-1	5-7	4	0	3	22
Mallory	35	3-6	1-3	1-2	4	1	2	8
Achonwa	22	2-4	0-0	0-2	4	1	1	4
Miller	3	0-0	0-0	0-0	0	0	0	0
Turner	17	0-1	0-0	0-0	1	1	0	0
Team					7			
Totals	200	27-52	4-8	14-22	39	10	13	72
Moore Faris Dolson	40- 39	14-30 2-6	5-13 0-2	3-7 0-0	8 7	2 5	1 4	36 4
Hayes	25 33 40	2-4 2-7 4-10	0-0 0-1 1-2	3-4 0-0	4 2	2 3	4 3	7 4
				3-4	4 2 1	2	4	7 4 10
Hayes Hartley	33 40	2-7 4-10	0-1 1-2	3-4 0-0 1-2	4 2	2 3 3	4 3 3	7 4
Hayes Hartley Dixon Buck	33 40 23	2-7 4-10 1-2	0-1 1-2 0-0	3-4 0-0 1-2 0-0	4 2 1 2 0	2 3 3 1	4 3 3 4	7 4 10 2
Hayes Hartley Dixon Buck Team	33 40 23 0+ 200	2-7 4-10 1-2 0-0	0-1 1-2 0-0 0-0	3-4 0-0 1-2 0-0 0-0	4 2 1 2 0 3	2 3 1 0	4 3 4 0	7 4 10 2 0

FG Pct: Notre Dame 51.9, Connecticut 42.4. 3-PT FG Pct: Notre Dame 50.0, Connecticut 33.3. FT Pct: Notre Dame 63.6, Connecticut 53.8. Turnovers: Notre Dame 16, Connecticut 12. Blocked Shots: Notre Dame 1, Connecticut 3. Steals: Notre Dame 6 (Bruszewski, Diggins, Mallory 2), Connecticut 9 (Moore 4). Attendance: 16,421. steals (12.8) and field goal percentage (.480), sixth in scoring margin (+21.5), ninth in three-point defense (.269), assists (17.3) and rebound margin (+8.6), 11th in scoring offense (77.2) and 16th in turnover margin (+4.55). These rankings are ironic for a Fighting Irish team that has just one player ranking higher than 55th in any category.

- Notre Dame became the 32nd NCAA Division I program to record 700 wins, earning the landmark victory (91-47) vs. Loyola Marymount on Dec. 30 at the State Farm Holiday Hoops Classic in Seattle. The Fighting Irish are 720-309 (.700) over 34 seasons. Notre Dame celebrated another program milestone on Dec. 5 with its 1,000th all-time game (a 72-51 win over Purdue at Purcell Pavilion).
- Part of Notre Dame's success thus far can be traced to the improvement in two of its veterans, both of whom have exceeded their scoring outputs from last season by at least 50 percent. Junior guard **Natalie Novosel** (5.0 to 15.1) and senior forward **Devereaux Peters** (6.7 to 11.7) also are currently logging career-high scoring averages this year.

Other Notre Dame Notables

Notre Dame is among the nation's winningest programs during the past 15 seasons (1996-97 to present), ranking fifth with 374 victories.

Winningest Teams (1996-97 to present)			
509	Connecticut		
475	Tennessee		
433	Duke		
385	Louisiana Tech		
♦ 374	NOTRE DAME		
370	Old Dominion		
365	Purdue		

Notre Dame has <u>NOTE: through games of April 4.</u> ranked among the

top 20 in the nation in attendance each of the past 10 seasons. This year, the program is fifth in the NCAA attendance rankings with a school-record 8,553 fans per game, topping last year's mark of 8,377. The Fighting Irish also have drawn 5,000-or-more fans to 158 of their last 160 home games, logging 17 Purcell Pavilion sellouts (most recently on Feb. 26 vs. Cincinnati).

The Fighting Irish have become a regular fixture in the WNBA Draft in recent years, as seven Notre Dame players have been selected in the past decade. Charel Allen was the most recent Fighting Irish player to be chosen, going to the Sacramento Monarchs in the third round (43rd overall pick) of the 2008 WNBA Draft. Ruth Riley (San Antonio) was active in the league during the '10 season, helping the Silver Stars return to the playoffs for the fourth consecutive season. Three of Notre Dame's eight WNBA alums have won a total of four league championships - Riley won a pair of crowns with the Detroit Shock (2003 Finals MVP, 2006), Coquese Washington toiled for the 2000 Houston Comets, while Jacqueline Batteast was Riley's teammate on the 2006 title-winning squad in Detroit. For the fifth year in a row, the Fighting Irish

posted a perfect 100-percent Graduation Success Rate (GSR), according to figures released by the NCAA in October. What's

Notre Dame Athletic Media Relations

C112 Joyce Center, Second Floor Notre Dame, IN 46556 phone (574) 631-7516 // fax (574) 631-7941 Chris Masters, Associate Media Relations Director (WBB) masters.5@nd.edu // cell (574) 532-4166

Media Services

The official Notre Dame athletics web site contains schedules, rosters, updated statistics and some historical information from previous seasons. High-resolution color headshots and action photos of Fighting Irish players, coaches and staff are available upon request. Official Notre Dame athletics web site: http://www.UND.com

In-Season Interview Policy

All requests for Notre Dame player, coach or staff interviews must be made through **Chris Masters** and 24 hours' notice is appreciated. Please be aware that student-athletes' academic obligations always take precedence before any interview requests.

Media members also may speak to Fighting Irish team personnel before or after practice sessions. While most practices are open to the media, some may be closed at the coaching staff's discretion — contact **Chris Masters** for the latest practice schedule and availability.

On game days, no interviews will be granted with any Notre Dame player or coach prior to competition.

Credentials / Parking

Season credentials will be issued to all media covering the Fighting Irish on a regular basis. Please note — any Notre Dame men's basketball season credential also offers access to all Fighting Irish women's basketball games.

For single-game credentials, contact **Chris Masters** no later than 24 hours before tipoff. Credential requests may be submitted via phone, fax or e-mail. Passes will be left at the media will call entrance (Gate 8) of Purcell Pavilion.

Parking is free for all Fighting Irish women's basketball games in the large lot south of Purcell Pavilion. Due to construction near the arena, there are no designated parking lots or specific parking passes for media members.

Credentials remain the property of the University of Notre Dame and may be revoked at any time.

Game Notes

Notre Dame's game notes package is completed and made available on-line through the official Irish athletics web site during the season, usually at least one day prior to tipoff. Notre Dame's game notes are in Adobe PDF format and will be distributed via *electronic means only* (e-mail or web). Fax distribution is by request only.

Please contact **Chris Masters** if you wish to be added to the e-mail distribution list for Notre Dame's regular women's basketball releases.

Gameday Services

Gameday packages containing game notes, programs and other information will be available prior to all home contests. A pre-game meal also will be served in the Monogram Room media area (exit through stands above Gate 6 to right of press row, entrance on right after exiting outer concourse doors) beginning 75 minutes before tipoff.

A bank of statistics monitors is located on press row for the media's convenience. Final statistics books include an official NCAA box score and play-by-play. Telephone, copier and fax services are available on a first-come, firstserved basis. Purcell Pavilion also offers wireless Internet capability – check with **Chris Masters** for access.

Post-Game Interviews

Following each Notre Dame home game, Fighting Irish head coach **Muffet McGraw** and selected players, as well as the visiting head coach and selected players, will be available to speak with the media. Post-game press conferences are held in the Hammes Auditorium, located between Gates 1 & 2 on the first floor of Purcell Pavilion (exit court via Gate 1 ramp on opposite end of court from press row, go straight and turn right at the Notre Dame women's basketball office; auditorium entrance will be on your left).

Media members should submit player requests for post-game interviews to **Chris Masters** at the final media timeout of the second half.





2010-11	Standings	(through April 4)

	BIG	EAST	Ove	erall
	w	L	w	L
1/1) Connecticut	16	0	36	2
(9/7) NOTRE DAME	13	3	31	7
10/12) DePaul	13	3	29	7
lutgers	11	5	20	13
24/23) Marquette	10	6	24	9
ouisville	10	6	22	12
it. John's	9	7	22	11
22/21) Georgetown	9	7	24	11
yracuse	9	7	25	9
v/25) West Virginia	8	8	24	10
Providence	6	10	13	16
Pittsburgh	5	11	14	17
South Florida	3	13	12	19
illanova	3	13	12	19
incinnati	2	14	9	20
eton Hall	1	15	8	22

Postseason Awards

Player of the Year	Maya Moore, Connecticut
Freshman of the Year	Bria Hartley, Connecticut
Coach of the Year	Geno Auriemma, Connecticut
Defensive Player of the Year	Devereaux Peters, Notre Dame
Sixth Man Award	Taylor Pikes, DePaul
Most Improved Player	Natalie Novosel, Notre Dame
Sportsmanship Award	Shelly Bellman, Cincinnati
	Sam Quigley, DePaul
Scholar-Athlete of the Yea	ar Maya Moore, Connecticut

All-BIG EAST First Team

Syracuse
Notre Dame
DePaul
Connecticut
Connecticut
Notre Dame
Notre Dame
Louisville
West Virginia
Marquette
Georgetown

All-BIG EAST Second Team[^]

Madina Ali, SrRS, F	West Virginia
Taneisha Harrison, Sr., G	Pittsburgh
Bria Hartley, Fr., G	Connecticut
Tatiyiana McMorris, Sr., G	Marquette
Monique Oliver, So., F/C	Rutgers
Sam Quigley, Sr., G	DePaul
Khadijah Rushdan, JrRS, G	Rutgers
Andrea Smith, Jr., G	South Florida
Shenneika Smith, So., G	St. John's
Da'Shena Stevens, Jr., F	St. John's
April Sykes, Jr., G/F	Rutgers

All-BIG EAST Honorable Mention

Felicia Chester, Sr., F	DePaul
Chelsea Cole, Sr., F	Pittsburgh
Kelly Faris, So., G	Connecticut
lasia Hemingway, Jr., G	Syracuse
Monica McNutt, Sr., G	Georgetown
Shoni Schimmel, Fr. G	Louisville

BIG EAST All-Freshman Team

*Natalie Achonwa, Fr., F	Notre Dame
Kayla Cook, Fr., G.	Cincinnati
*Stefanie Dolson, Fr., C	Connecticut
*Bria Hartley, Fr., G	Connecticut
Lauren Okafor, Fr., F	Providence
Katherine Plouffe, Fr., F/G	Marquette
Jeanise Randolph, Fr., F	Cincinnati
*Shoni Schimmel, Fr., G	Louisville
Ka-Deidre Simmons, Fr., G	Seton Hall
Sheronne Vails, Fr., C	Louisville

- unanimous selection // ^ - extra player added due to tie in voting



more, since Muffet McGraw became head coach in 1987, every Notre Dame women's basketball player who has completed her athletic and academic eligibility at the University has earned her bachelor's degree (a 62-for-62 success rate), with all four members of this year's senior class on target to earn their diplomas.

The Notre Dame-Texas A&M Series

Tuesday will mark just the second time Notre Dame and Texas A&M have met in the sport of women's basketball. The Aggies won the only prior matchup between the schools, 88-84 in overtime on Dec. 3, 1995, in Kona, Hawaii (see recap below).

The Last Time Notre Dame And Texas A&M Met

Lisa Branch scored Texas A&M's last nine points in overtime, including four free throws in the final six seconds, to lead the Aggies past Notre Dame. 88-84 in the fifth-place game of the Kona Women's Basketball Classic on Dec. 3, 1995, in Kona, Hawaii.

Other Notre Dame-Texas A&M Series Tidbits

- Notre Dame is 7-7 all-time against Texas schools, most recently falling at No. 2/3 Baylor, 76-65 back on Dec. 1 in Waco. The Fighting Irish are 3-2 all-time against the Lone Star State in the NCAA Championship, having last faced a Texas school in the tournament on March 23, 2008, defeating SMU, 75-62 in an Oklahoma City Region first round game at West Lafayette, Ind.
- Notre Dame has had four players on its alltime roster from the state of Texas. Kelly Hicks (1977-80; Bandera) was the first Lone Star State product to suit up for the Fighting Irish, followed by Ellen Mauch (1987; Mineral Wells). More recently, two members of Notre Dame's 2001 NCAA national championshp teams came from Texas - Imani Dunbar (1997-2001; San Angelo) and Amanda Barksdale (1999-2002; Friendswood).
- When Notre Dame and Texas A&M played their only previous game, it was in the fifthplace contest at the 1995 Kona Women's Basketball Classic in Kona, Hawaii. Tennessee won that tournament title with a 79-67 win over Penn State in the championship game, despite a game-high 24 points from PSU's Angie Potthoff (who now serves as Notre Dame's associate director of operations & technology).
- Notre Dame sophomore guard Skylar Diggins is close with Texas A&M sophomore center Kelsey Bone, who is sitting out this season after transferring from South Carolina. Diggins and Bone were two of the nation's top three prep players in the Class of 2009, according to all major recruiting services, and have been teammates on numerous USA Basketball and all-star teams through the years.
- Diggins and Texas A&M senior forward/ center Danielle Adams were two of the 10 players named to this year's State Farm

Coaches' All-America Team that was announced Saturday at the Westin Hotel in Indianapolis.

Time Capsule: Notre Dame 68, Purdue 66 (2001 NCAA National Championship)

Add the names McGraw, Riley and Ivey to the rich lore of Notre Dame athletics.

The school of Rockne, Leahy and Montana now has a national championship in basketball.

Notre Dame won the NCAA women's title by pulling off yet another Final Four comeback, beating Purdue 68-66 on April 1, 2001, at the Savvis Center in St. Louis on Ruth Rilev's two free throws with 5.8 seconds left.

The Fighting Irish trailed by 12 points in the first half and were down 66-64 with a little more than a minute to play when Riley, the team's unanimous All-American and national player of the year, came through.

"It's definitely euphoria," coach Muffet McGraw said. "It's the greatest moment in our basketball history at Notre Dame.

"I don't know when I've been this excited. What can you say about Ruth Riley? What clutch on the free throw line, to make both of those free throws!"

Somehow it seemed fitting in this all-Indiana final. Riley was Notre Dame's only Indiana native.

First, she scored in the lane to tie it at 66 with 1:01 remaining. Then, she rebounded a miss by Purdue's Shereka Wright, enabling the Fighting Irish (34-2) to set up a late shot.

They got the ball to Riley – who else? – and she was fouled by Wright. She made the first throw, returned to the line after a Purdue timeout and calmly made the second.

"I can't even describe it," Riley said. "This is the only thing I wanted. To be able to share this with my teammates is unbelievable. We worked so hard that it was fitting to end the season this way

"All those free throws I shot after practice really paid off."

It still wasn't over because Purdue (31-7) had the last shot. But All-American Katie Douglas missed an 18-foot shot at the buzzer, the ball hitting the front of the rim and bouncing off the backboard as the game ended, touching off a wild celebration by Notre Dame.

"We designed a play and got out there and didn't execute it," Douglas said. "I had a good look at the basket and it didn't go down for me."

Don't blame Douglas, Purdue coach Kristy Curry said. Curry didn't say it, but the implication was clear: the Boilermakers wouldn't have been here without her.

"She's hit a lot of shots for us. but it didn't go down for her tonight," Curry said. "But we'll not focus on that. We would have liked for her to make the shot, but we didn't get it."

Riley, held to one point in the first 8:23, finished with 28 to lead all scorers, grabbed 13 rebounds and blocked seven shots. Ericka Haney, St. Louis native Niele Ivey and Kelley Siemon also scored in double figures for the Fighting Irish.

That turned out to be enough to offset the inspired play of Purdue freshmen Wright and Shalicia Hurns and another solid performance by Douglas. Purdue won the 1999 national

Associated Press Poll

Connecticut (37)

• March 14, 2011: Poll #19 (FINAL) Team (First-Place Votes)

National

Pts

973

championship and certainly had its chances to win this one, but Notre Dame would not be denied

Π # { Ξ | **| / |** | / |

Haney finished with 13 points for Notre Dame, Ivey scored 12 and Siemon had 10.

The Fighting Irish, the best three-point shooting team in the nation, won despite going 1-for-10 from behind the arc. Alicia Ratay, the nation's best individual performer, was 1-for-4. But the one she made was huge, tying the score at 62 with 4:02 remaining.

Douglas came through with 18 for Purdue and had the Boilermakers' final points, converting a three-point play off a steal and layup to give Purdue a 66-64 lead with 1:22 remaining. Then Riley, named the Most Outstanding Player of the Women's Final Four, took over and denied Purdue a second title.

Notre Dame trailed 19-7 early and was down six at halftime. But the Fighting Irish have this comeback thing down pat. They rallied from 16 points down in the semifinal to beat Connecticut - the biggest comeback in the history of the NCAA Women's Final Four.

And they did it again.

Riley had four points as Notre Dame started the second half with an 8-0 run to take its first lead at 34-32. It didn't last long. Purdue came back with a 10-3 run that included three-pointers by Douglas and Kelly Komara to go up 42-37, and it was 49-41 after Komara's layup with 12:32 remaining.

Notre Dame then chipped away and finally tied it at 55 on Jeneka Joyce's two free throws with 7:55 to play.

From there, it was back and forth to the end. Notre Dame led 64-63 when Ivey made a layup as the shot clock buzzer sounded and fans were counting down the time. Komara's airball gave the Fighting Irish a chance to extend the lead, but Douglas came up with her steal and threepoint play.

Notre Dame vs. The Big 12 Conference

Notre Dame is 9-11 (.450) all-time against current Big 12 Conference members, including wins in seven of its last 11 games against that conference (most recently dispatching Oklahoma, 78-53 in the NCAA Dayton Regional semifinals on March 26). The four losses in that time all came by 11 points or less (three by five or fewer and two in OT):

BU

CU

ISU

KU

KSU

MU

NU

OU

UT

TTU

OSU

♦TAMU

TOTAL

ND vs. Big 12

0-1

0-3

1-0

0-0

1-0

1-0

1-1

3-2

0-0

1-1

1-2

(.450)

9-11

* - road/neutral sites combined

0-1

Overall Away*

0-1

0-3

0-0

0-0

1-0

1-0

0-0

3-2

0-0

1-1

0-1

1-2

7-10

(.412)

- 2000 NCAA Mideast Regional semifinal vs. Texas Tech at Memphis (L, 69-65 ... ND led 17-0 to start the game)
- 2003 WBCA Classic final at Colorado (L, 67-63, ot ... CU hit 30-footer at regulation horn to force overtime)
- 2010 NCAA Kansas City Regional semifinal vs. Oklahoma at Kansas City, Mo. (L, 77-72, ot ... OU

nailed game-winning 3FG with 4.4 seconds left in overtime)

2010-11 regular season at Baylor (L, 76-65

Notre Dame In the Polls

Associated Press Poll

Associated Press Poll				-	
			Weeks	s Ranked	SII0
Week	Points	Rank	10-11	All Time	5
Oct. 29, 2010 (Pre)	560	12	1	198	
Nov. 15, 2010	575	12	2	199	
Nov. 22, 2010	338	18	3	200	
Nov. 29, 2010	338	16	4	201	L
Dec. 6, 2010	313	18	5	202	
Dec. 13, 2010	341	17	6	203	
Dec. 20, 2010	365	17	7	204	
Dec. 27, 2010	376	16	8	205	
Jan. 3, 2011	486	13	9	206	
Jan. 10, 2011	529	12	10	207	
Jan. 17, 2011	587	11	11	208	
Jan. 24, 2011	641	9	12	209	
Jan. 31, 2011	702	8	13	210	
Feb. 7, 2011	719	8	14	211	
Feb. 14, 2011	729	8	15	212	
Feb. 21, 2011	688	8	16	213	
Feb. 28, 2011	712	7	17	214	
March 7, 2011	644	10	18	215	
March 14, 2011 (Fina	l) 684	9	19	216	
SEASON HIGHS	729	7	19*	77*	

ESPN/USA Today/WBCA Coaches' Poll

ESFIN/05A Today/WBCA Coaches Foll				
Weeks Ranked				
Week	Points	Rank	10-11	All Time
Nov. 2, 2010 (Pre)	419	12	1	190
Nov. 16, 2010	451	12	2	191
Nov. 23, 2010	265	16	3	192
Nov. 30, 2010	279	16	4	193
Dec. 7, 2010	238	18	5	194
Dec. 14, 2010	294	16	6	195
Dec. 21, 2010	316	15	7	196
Dec. 28, 2010	333	(tie) 14	8	197
Jan. 4, 2011	410	12	9	198
Jan. 11, 2011	431	12	10	199
Jan. 18, 2011	481	10	11	200
Jan. 25, 2011	503	9	12	201
Feb. 1, 2011	548	8	13	202
Feb. 8, 2011	560	8	14	203
Feb. 15, 2011	567	8	15	204
Feb. 22, 2011	543	7	16	205
March 1, 2011	531	8	17	206
March 8, 2011	560	7	18	207
March 14, 2011	569	7	19	208
SEASON HIGHS	569	7	19*	39*

* = current streak of poll appearances

... margin was six points with five minutes left; BU one FG over final 8:23).

Notre Dame also will be playing a Big 12 opponent for the 12th time since that conference was founded in 1996-97. However, in an odd coincidence, 10 of the previous 11 games were played in a tournament format, including seven in NCAA Championship play (shown in boldface):

- 1997 NCAA East Region second round at Texas (W, 86-83)
- ٠ 1998 NCAA Midwest Region second round at Texas Tech (W, 74-59)
- 2000 NCAA Mideast Regional semifinal vs. Texas Tech at Memphis (L, 69-65)
- 2003 NCAA East Region second round at Kansas State (W, 59-53)
- 2003 WBCA Classic final at Colorado (L, 67-63. ot)
- 2004 Preseason WNIT guarterfinal at home . vs. Nebraska (W, 73-57)
- 2008 NCAA Oklahoma City Region second round vs. Oklahoma at West Lafayette, Ind. (W, 79-75, ot)
- 2009 Paradise Jam Island Division champi-

2010-11 Notre Dame Women's Basketball

)	29-2
	31-2

Rec

32-1

2	Stanford (2)	29-2	928	2
3	♦Baylor	31-2	890	3
4	◆Tennessee	31-2	873	4
5	Xavier	28-2	803	4 5
6	Duke	29-3	782	6
7	♦Texas A&M	28-5	721	8
8	♦UCLA	27-4	697	7
9	NOTRE DAME	26-7	684	10
10	◆DePaul	27-6	612	9
<u>11</u>	Miami (Fla.)	27-4	564	11
12	Michigan State	26-5	512	12
<u>13</u>	Wisconsin-Green Bay	32-1	465	13
14	North Carolina	25-8	461	14
<u>15</u>	Florida State	23-7	410	15
16	Maryland	23-6	367	16
17	♦Kentucky	24-8	348	17
<u>18</u>	Ohio State	22-9	315	18
19	Marist	29-2	248	19
20	♦Gonzaga	28-4	217	20
21	♦Oklahoma	21-11	157	21
22	♦Georgetown	22-10	141	23
<u>23</u>	Georgia Tech	23-10	110	24
<u>24</u>	♦Marquette	23-8	83	25
25	lowa	22-8	67	_

Others Receiving Votes: Houston 57, Penn State 57, ♦West Virginia 33, Iowa State 21, Texas Tech 19, Louisiana Tech 13, Kansas State 7, Northern Iowa 7, ◆Temple 7, ◆Rutgers 5, Bowling Green 4, Princeton 4, ◆St. John's 3, BYU 3, Fresno State 3, Georgia 3, James Madison 1.

ESPN/USA Today/WBCA Coaches' Poll

• March 14, 2011: Poll #19				
	Team (First-Place Votes)	Rec	Pts	LP
1	Connecticut (30)	32-1	774	1
2	Stanford (1)	29-2	736	2
3	♦Baylor	31-2	711	3
	◆Tennessee	31-2	690	4
<u>4</u> 5 6	Xavier	28-2	651	5 6
6	Duke	29-3	611	
7	NOTRE DAME	26-7	569	7
8	♦Texas A&M	27-5	567	8
9	♦UCLA	27-4	535	9
<u>10</u>	Miami (Fla.)	27-4	469	10
<u>11</u>	Wisconsin-Green Bay	27-1	437	11
12	◆DePaul	26-5	436	12
13	Michigan State	25-3	396	13
<u>14</u>	North Carolina	22-7	378	14
<u>15</u>	Florida State	23-6	344	15
16	♦Kentucky	22-7	304	16
<u>17</u>	Marist	27-2	253	17
18	Maryland	23-6	241	18
19	♦Gonzaga	26-4	201	19
<u>20</u>	♦Oklahoma	19-9	174	20
21	♦Georgetown	22-10	157	21
22	Ohio State	22-9	120	24
23	♦Marquette	23-8	102	23
24	Houston	26-5	56	22
25	♦West Virginia	23-9	38	25
Others Receiving Votes: St. John's 24 , Northern Iowa				

19, Georgia Tech 17, **♦Rutgers 15**, Iowa 15, Louisiana Tech 10, Penn State 7, ♦Louisville 5, Texas Tech 5, Iowa State 4, **Syracuse 2**, Gardner-Webb 1, Middle Tennessee 1.

I P = last poll

◆ = 2010-11 Notre Dame opponent



Texas A&M Series



Texas A&M Leads Series 1-0

Date	Site	Result	Score
12/3/95	Kona, Hawaii	L	84-88 (ot)
1 = BIG EAST Championship (championship game)			

Series Scoring	Total	Average
Notre Dame	84	84.0
Texas A&M	88	88.0

Current Win Streak: Texas A&M - 1 game Muffet McGraw vs. Texas A&M: 0-1 Gary Blair vs. Notre Dame: First meeting McGraw vs. Blair: First meeting ND Biggest Win: None TAMU Biggest Win: 4 (88-84, ot on 12/3/95) ND Longest Win Streak: None TAMU Longest Win Streak: 1 (1995)

THE TALE OF THE TAPE

	ND	TAMU
Overall/conference record	31-7/13-3	32-5/13-3
AP/ESPN-USA Today poll	9/7	7/8
SCORING		
Points scored per game	77.2	77.6
Points allowed per game	55.7	56.9
Field goal percentage	.480	.448
Three-point percentage	.365	.339
Free throw percentage	.716	.736
REBOUNDING		
Rebounds per game	40.9	39.4
Opponent rebs. per game	32.3	33.4
Rebounding margin	+8.6	+6.0
<u>OTHER</u>		
Assists per game	17.3	16.4
Turnovers per game	17.7	13.9
Assist/turnover ratio	0.98	1.18
Blocked shots per game	4.4	4.2
Steals per game	12.8	10.7



onship vs. Oklahoma at St. Thomas, U.S.V.I. (W, 81-71)

- 2010 NCAA Kansas City Regional semifinal vs. Oklahoma at Kansas City, Mo. (L, 77-72, ot)
- 2011 NCAA Dayton Regional semifinal vs. Oklahoma at Dayton, Ohio (W, 78-53)

Passing The Torch

Notre Dame celebrated the 10th anniversary of its 2001 NCAA national championship season with a reunion weekend Nov. 12-14 on campus. Included as part of the festivities was the Fighting Irish season opener this year, a 99-48 win over New Hampshire on Nov. 12 at Purcell Pavilion (which featured the elevation of **Ruth Riley's** ubiquitous No. 00 into Notre Dame's new Ring of Honor at the arena).

In an on-court ceremony following the game, the members of the 2000-01 squad, led by captains Riley and (current Notre Dame assistant coach) **Niele Ivey** presented this year's Fighting Irish team with a basketball autographed by each player from the 2000-01 team with inspirational messages and reminders about carrying on the Notre Dame championship tradition.

This year's captains — seniors **Becca Bruszewski** and **Brittany Mallory** — placed the ball in the Notre Dame locker room, where it has remained all season as a reminder of the team's ultimate goal.

Other NCAA Women's Final Four Tidbits

- Prior to this week, Notre Dame had played in Conseco Fieldhouse once before, dropping a 77-61 decision to Tennessee on Dec. 28, 2002.
- Sophomore guard Skylar Diggins should be intimately familiar with Indianapolis and Conseco Fieldhouse, having led her high school team (South Bend Washington) to four consecutive Indiana state championship game appearances from 2006-09, winning the Class 4A crown in 2007 with a 84-64 win over Columbus East High School (Diggins had 27 points, a 4A title game-record 17 rebounds, six assists and five steals).
- After playing at Conseco Fieldhouse from 2006-08, the 2009 title game was played at Lucas Oil Stadium (home of the NFL's Indianapolis Colts, as well as last year's NCAA Men's Final Four and next year's Super Bowl), where more than 30,000 fans watched Diggins singlehandedly rally Washington from an eight-point deficit in the final 1:40 against Indianapolis Ben Davis High School, only to fall 71-69 on a last-second circus shot in what was later dubbed one of the greatest high school girls' basketball games ever played.
- One of Diggins' closest friends is former Stanford All-America guard (and current member of the WNBA's Minnesota Lynx) Candice Wiggins, whom Diggins refers to as one of her mentors. The two crossed paths after Diggins mentioned her appreciation for Wiggins' game during an interview at the 2009 ESPY Awards in Los Angeles, and the Stanford star reached out to Diggins shortly thereafter, striking up a friendship that has existed ever since.
- Four of the core members from the 2009 USA Basketball U19 World Championship Team

that struck gold in Thailand were on hand in Indianapolis this weekend. Diggins and Stanford's **Nnemkadi Ogwumike** served as cocaptains for that squad, which also featured Connecticut's **Kelly Faris** and Texas A&M's **Kelsey Bone** and was coached by current Notre Dame associate coach **Carol Owens**. Team USA went 8-1 in the tournament, with two of those wins coming over a Canadian team that was led by current Fighting Irish freshman forward **Natalie Achonwa**.

Add To The Count

Notre Dame will go in search of its third NCAA title in the 2010-11 academic year when the Fighting Irish women's basketball team squares off with Texas A&M Tuesday night in Indianapolis.

Currently, Notre Dame is one of three schools in the country to have won multiple NCAA Division I championships this year (women's soccer and fencing), joining Penn State (women's volleyball and wrestling) and California (men's and women's swimming & diving) in that elite group, while giving the school 27 titles overall.

Only once in school history has Notre Dame won three national championships in the same academic year — in 1943-44, the Fighting Irish football team was the consensus national champion, while the men's tennis and men's golf teams took home NCAA titles (or their equivalent at the time).

Irish In The NCAA Championship

Notre Dame is making its 18th appearance in the NCAA Championship, and 16th in a row, as it takes the Conseco Fieldhouse court Tuesday for its NCAA national championship game against Texas A&M. The Fighting Irish have a .667 winning percentage (32-16) in NCAA tournament play, ranking 12th all-time in that category (minimum of 20 games played).

In addition, Notre Dame's current streak of 16 consecutive NCAA Championship appearances ranks sixth in the record books.

Here are some other facts about the Fighting Irish in the "Big Dance" (see pp. 172-188 in this year's regular season media guide for box scores, results and records):

- Each of Notre Dame's 18 NCAA tournament appearances have come during the tenure of 24th-year head coach **Muffet McGraw**.
- Following their March 19 win at Utah, the Fighting Irish now have won their NCAA tournament opener in 14 of the past 16 seasons, dating back to the start of their membership in the BIG EAST Conference (1995-96 to present).
- Notre Dame is one of eight schools in the country to have advanced to the NCAA Sweet 16 nine times in the nast 15 years (1997-

15 14

13

10

10

9

9

9

	past 15 years (1997- 2011).	9 Sweet 16 Trips From 1997-2011
•	Notre Dame is one	Connecticut
	of 11 schools to make three trips to	Tennessee Duke
	the NCAA Women's Final Four and come	Georgia North Carolina
	away with at least one national champi- onship, going to the	◆NOTRE DAME LSU Stanford
	Unship, doing to the	L

Sundav

Mondav

Tuesday

Wednesday

Thursday

Saturday

Time of Game

Day games (before 6 p.m local time)

Night games (6 p.m. or later local time)

Friday

Day of the Week

10-11

Tren

g

5-1

4-1

4-1

1-1

2-0 9-2

15-3

16-4

semifinals in 1997, the title game in 2011, and winning it all in 2001. Of the others in this elite club, nine were selected for this year's tournament - all but Old Dominion and USC.

Sowing The Seeds

For the second consecutive season, Notre

Dame earned a No. 2 seed for the NCAA Championship. It's also the third time in 18 NCAA tournament appearances that the Fighting Irish have been seeded second, with Notre Dame holding a 9-2 (.818) record on that line of the bracket.

This year's seed was the highest for the Fighting Irish when they did not open the tournament at home. Prior to 2011, Notre Dame's highest seed when opening away from Purcell Pavilion was a No. 4 seed in 2005, when they also came west, playing in Fresno, Calif.

In 2000, the No. 2-seeded Fighting Irish opened the tournament with victories at Purcell Pavilion over 15th-seeded San Diego (87-61) and No. 7 seed George Washington (95-60), before bowing to third-seeded Texas Tech (69-65) in the Mideast Regional semifinals at The Pyramid in Memphis, Tenn.

Last year, Notre Dame used its No. 2 seed to post home victories over 15th-seeded Cleveland State (86-58) and No. 10 seed Vermont (84-66) before falling to third-seeded Oklahoma (77-72 in OT) in the Kansas City Regional semifinals at the Sprint Center in Kansas City.

Notre Dame has been awarded a top-eight seed for the 12th time in its 18 NCAA Championship visits (and a top-four seed for the fifth time). The Fighting Irish are 19-5 (.792) all-time as the higher seed in NCAA tournament play.

It Hinges On Defense

Notre Dame's success in the NCAA Championship can be directly traced to its performance at the defensive end of the floor. In 18 NCAA tournament trips (48 games), the Fighting Irish are 18-2 (.900) when holding their opponent to 60 points or fewer, including wins in three of five tournament games this year (Utah, Oklahoma and Tennessee) — and nearly all five, as both Temple and Connecticut scored exactly 63 points in their second-round and national semifinal games.

Notre Dame's two losses to teams scoring 60 points or fewer both came at the hands of topseeded clubs — Penn State (55-49) in the 2004 East Regional semifinals, and North Carolina (60-51) in the second round of the 2007 Dallas Region.

<u>Re-Stoking The Offensive Fires</u>

6

Prior to the 2008 NCAA Championship, Notre Dame had gone 13 consecutive games without scoring more than 61 points in a regulation NCAA tournament contest, dating back to its 2001 national championship game win over Purdue (68-66 in St. Louis).

However, that 2008 tournament saw the

Three Final Fours With An NCAA Title F4/Titles Connecticut 12/7Louisiana Tech 10/2Maryland 3/1 North Carolina 3/1 ♦NOTRE DAME 3/1 Old Dominion 3/1 3/1 Purdue USC (Southern Cal) 3/2 10/2Stanford 18/8 Tennessee Texas 3/1

Fighting Irish offense roar to life, as Notre Dame topped the 70-point mark in its first two games (75-62 over SMU and 79-75 in overtime over Oklahoma) before a hard-fought 74-64 loss to Tennessee at the regional semifinals at the Ford Center in Oklahoma City.

The back-to-back 70-point outings were the first for the Fighting Irish in the NCAA Championship since their Midwest Regional final and Final Four games in 2001, as they downed Vanderbilt (72-64) and Connecticut (90-75), respectively.

Notre Dame now has topped the 70-point mark in 10 of its last 12 NCAA tournament games, with last year's 86-58 first-round win at home over Cleveland State representing the highest point production by the Fighting Irish in the NCAA Championship since that 2001 NCAA national semifinal win over Connecticut in St. Louis.

It's A Beautiful Day-ton

Most members of the Notre Dame women's basketball team didn't know it ahead of time, but the locker room they used at the University of Dayton Arena for the March 28 NCAA Dayton Regional final against Tennessee ended up having some good karma within its walls.

As it turns out, that same locker room (innocuously called Locker Room #4) was the same one used by the VCU men's basketball team for its game against Southern California in the inaugural NCAA Men's First Four event on March 16 in Dayton. The Rams defeated the Trojans that night, 59-46, sparking a memorable five-game NCAA Championship run to the men's Final Four in Houston, capped by a 71-61 Elite Eight win over top-seeded Kansas in San Antonio.

In a strange twist, one of the VCU supporters in the Alamodome stands for the Rams' regional semifinal win over Florida State was the school's women's basketball coach — **Beth (Morgan) Cunningham**, Notre Dame's all-time scoring leader with 2,322 points and a two-time honorable mention All-America selection who led the Fighting Irish to the 1997 NCAA Women's Final Four in Cincinnati.

Bonus Basketball

Notre Dame is 2-1 all-time when going to overtime in the NCAA tournament, following its 2010 regional semifinal loss to Oklahoma (77-72 in Kansas City). The Fighting Irish had previously beaten the Sooners in OT in the NCAA tournament (79-75 in a 2008 second-round game at West Lafayette, Ind.), and also defeated Southwest Missouri State (now Missouri State), 69-65, in extra time in their 2004 NCAA opener.

Notre Dame is 16-17 (.485) all-time when going to overtime, having split its last eight OT contests. This season, the Fighting Irish dropped their lone overtime game, an 86-83 double-OT thriller to No. 15 UCLA on Nov. 18 at Purcell Pavilion.

Double Deuce

No, the title of this note doesn't haven't anything to do with the notorious tavern from **Patrick Swayze's** 1989 movie "Road House", but rather it's all about Notre Dame basketball.

For the first time in school history, both Fighting Irish hoops teams garnered No. 2 seeds

Location	
Home games	15-2
Road games	8-5
Neutral site games	8-0
Halftime score	
Leading at the half	28-0
Tied at the half	0-2
Trailing at the half	3-5
Individual scoring	
Two or fewer double-figure scorers	3-2
Three double-figure scorers	7-2
Four double-figure scorers	16-3
Five or more double-figure scorers	5-0
Rebounding margin	

i coounaing margin	
Grab more rebounds than opponents	27-3
Grab same number of rebounds	0-2
Grab fewer rebounds than opponents	4-2

Field goal shooting

Higher pct. than opponent	29-3
Same pct. as opponent	1-0
Lower pct. than opponent	1-4
Shoot 45% or better	26-2
Shoot less than 45%	5-5
Hold opponent under 40%	24-1

Free throw margin

Make more free throws	28-1
Make same number of free throws	1-2
Make fewer free throws	2-4

Turnovers

Commit fewer turnovers	24-2
Commit same number of turnovers	2-0
Commit more turnovers	5-5

Miscellaneous

Vs. Top 25 (AP or ESPN/USA Today polls)	8-7
On commercial television	11-5
In white jerseys	15-1
In alternate white jerseys (green trim)	4-1
In alternate white jerseys (pink trim)	1-0
In blue jerseys	9-4
In green jerseys	2-1

Margin of Victory

1-5 points	1-4
6-10 points	4-1
11-15 points	5-1
16-20 points	3-0
21+ points	18-1
n overtime games	0-1

Conference Affiliation

Comoronoco / annadion	
America East	1-0
Atlantic Coast	1-0
Atlantic 10	1-0
BIG EAST	16-4
Big Ten	1-0
Big 12	1-1
Horizon League	2-0
Missouri Valley	1-0
Mountain West	1-0
Ohio Valley	2-0
Pac-10	0-1
Southeastern	1-1
Summit League	1-0
West Coast	2-0

Month	
November	5-2
December	6-1
January	7-1
February	6-2
March	5-1
April	1-0



ro Damo Quick Easte

Notre Dame Quick Facts	
Official Name: University of Notre Dame	
Location: Notre Dame, Ind.	
Enrollment: 8,363 (undergraduate) / 11,731 (overall)	
Founded: 1842	_
Colors: Gold and Blue	_
Vickname: Fighting Irish	
School Fight Song: Notre Dame Victory March	
Conference: BIG EAST	
Arena: Purcell Pavilion at the Joyce Center (cap. 9,14	0)
	.9)
President: Rev. John I. Jenkins, C.S.C. Provost: Thomas G. Burish	
Executive Vice President: John Affleck-Graves	_
NCAA Faculty Representative: Patricia Bellia	
Director of Athletics: Jack Swarbrick	
Senior Deputy Athletics Director/SWA: Missy Conb	
Associate Athletics Director (WBB): Jill Bodensteine	er
Head Coach: Muffet McGraw (Saint Joseph's (Pa.) '7	<u>ح</u> ا
Record: 644-251 (.720) - 29th season	1)
At Notre Dame: 556-210 (.726) - 24th season	
At Purcell Pavilion: 277-54 (.837)	_
Associate Head Coach:	
Jonathan Tsipis (North Carolina '96) - 8th season	
Associate Coach:	
Carol Owens (Northern Illinois '90) - 11th season	
Assistant Coach:	
Niele Ivey (Notre Dame '00) - 4th season	
Coordinator of Basketball Operations:	
Stephanie Menio (Pittsburgh '04) - 6th season	
Associate Director of Operations & Technology:	
Angie Potthoff (Penn State '97) - 6th season	
Administrative Assistant: Tinia Scott	
Athletic Trainer: Anne Marquez	
Strength & Conditioning Coach: Craig Cheek	
Academic Counselor: Chad Grotegut	
Equipment Manager: Kathy Speybroeck	
Student Managers:	
Stephen Lauria (Sr., Staten Island, N.Y.) Brian Monson (Sr., Rochester, Minn.)	

Women's Basketball History

34th Season: 1st game, Dec. 3, 1977 vs. Valparaiso (W, 48-41) All-Time Record: 720-309 (.700) **Record At Purcell Pavilion:** 34th season, 354-88 (.801) Record In The BIG EAST (regular season): 16th season, 201-63 (.761) Conference/Membership Affiliations: AIAW D-III independent (1977-78 through 1979-80) AIAW D-I independent (1980-81) NCAA D-I independent (1981-82 through 1982-83) North Star (1983-84 through 1987-88) *Midwestern Collegiate (1988-89 through 1994-95) BIG EAST (1995-96 to present) Regular-Season Conference Championships (8): North Star - 1985, 1986 *Midwestern Collegiate - 1989, 1990, 1991, 1994, 1995 BIG EAST - 2001 **Conference Tournament Championships (5):** North Star - N/A *Midwestern Collegiate - 1989, 1990, 1991, 1992, 1994 BIG EAST - None NCAA Championship Appearances (18): National Champion - 2001 Final Four - 1997, 2001, 2011 Elite 8 - 1997, 2001, 2011 Sweet 16 - 1997, 1998, 2000, 2001, 2003, 2004, 2008, 2010, 2011 Berths - 1994, 1996-2011 **Consecutive NCAA Championship Appearances:** 16 (1996-present) NIT Appearances (4): 1986 (3rd place), 1989 (7th place), 1991 (8th place), 1995 (3rd place) **Consecutive Postseason Appearances:** 18 (1994-present); 17 NCAAs, 1 NIT * - now known as the Horizon League



for their respective NCAA tournaments. Mike Brey's crew (27-7) advanced to the second round of the NCAA Southwest Region before falling to Florida State, 71-57 in Chicago.

Notre Dame is one of only two schools in the country to have both of its basketball teams seeded No. 2 or better in both the men's and women's tournaments (Duke's men earned a No. 1 seed, while the Blue Devil women are seeded second in the Philadelphia Region).

The NCAA tournament seeds are just the latest highlight in a historic season for Fighting Irish basketball. The 2010-11 campaign marks the first time ever that both Notre Dame teams have recorded at least 27 wins in the same season (each squad had 25 victories in 2007-08). This year's clubs also have set a new school record for combined men's/women's basketball victories in a single season with 58, topping the old mark of 54 set in 2000-01 (women 34-2; men 20-10).

One added note - with the Fighting Irish hockey team also earning a berth in this year's NCAA Championship (they face Minnesota-Duluth in an NCAA Frozen Four national semifinal Thursday night in St. Paul, Minn.), Notre Dame is the only school to have all three major winter sports qualify for NCAA postseason play.

Notre Dame's 33-Hour Tour ... #Winning

In a 33-hour span on March 27-28, Notre Dame athletics went through a "good-things-happenin-threes" moment. It all started on the afternoon of March 27 when the Fighting Irish fencing teams clinched the NCAA combined championship (their eighth, trailing only football's 11 national titles) in Columbus. Ohio.

That evening, the Notre Dame hockey team secured its second NCAA Frozen Four berth in four seasons with a 2-1 victory at New Hampshire in the NCAA Northeast Regional final.

The next night, the Notre Dame women's basketball team punctuated the run by earning its third NCAA Women's Final Four berth with a 73-59 win over top-seeded Tennessee in the NCAA Dayton Regional final in Dayton, Ohio.

The Rare Air Up There

Beginning on Jan. 31 (and the first time since Dec. 9, 2002), both Notre Dame basketball teams have been ranked in the top 10 of their respective Associated Press polls. In the final 2010-11 polls released on March 14, the Fighting Irish women were ranked ninth, while Mike Brey's men checked in at No. 5.

Notre Dame is one of only three schools in the country with two top-10 basketball programs, along with Connecticut (No. 1 women/No. 9 men) and Duke (No. 6 women/No. 3 men).

If you want to go one further, this marks the first time in Notre Dame athletics history that both Fighting Irish basketball teams AND the Notre Dame hockey team are ranked in the top 10 at the same time (the Fighting Irish icers currently stand fourth in the nation).

A BIG EAST Bonanza

Notre Dame is one of a record-setting nine BIG EAST Conference schools that earned invitations to the 2011 NCAA Championship, joining a club that also includes seven-time national

2010-11 Notre Dame Top Bench Scorers

Player	Points	Opponent/Date
Kayla McBride	20	vs. Loyola Marymount, 12/30/10
Kayla McBride	17	SE Missouri State, 1/2/11
Natalie Achonwa	14	at South Florida, 2/5/11
Kayla McBride	14	Louisville, 1/12/11
Natalie Achonwa	14	Creighton, 12/11/10
Erica Solomon	14	Wake Forest, 11/27/10
Kayla McBride	14	Morehead State, 11/15/10
Natalie Achonwa	13	Syracuse, 2/1/11
Natalie Achonwa	13	at Providence, 12/8/10
Natalie Achonwa	12	at Connecticut, 3/8/11
Skylar Diggins	12	Cincinnati, 2/26/11
Natalie Achonwa	12	Seton Hall, 2/8/11
Natalie Achonwa	12	at Marguette, 1/5/11
Natalie Achonwa	12	at Valparaiso, 12/20/10
Natalie Achonwa	12	Purdue, 12/5/10
Erica Solomon	12	IUPUI, 11/26/10
Erica Solomon	11	at Providence, 12/8/10
Natalie Achonwa	11	Wake Forest, 11/27/10
Kayla McBride	11	UCLA, 11/18/10
Erica Solomon	11	New Hampshire, 11/12/10
Natalie Achonwa	10	vs. Oklahoma, 3/26/11
Natalie Achonwa	10	vs. Temple, 3/21/11
Ariel Braker	10	IUPUI, 11/26/10
Natalie Achonwa	10	Morehead State, 11/15/10
Kaila Turner	10	Morehead State, 11/15/10
Game-high scorers in italic	s	

champion Connecticut, DePaul, Georgetown, Louisville, Marquette, Rutgers, St. John's and West Virginia.

This year's nine selections are one better than the previous conference (and NCAA Championship) record for the highest number of teams from one league invited to a single NCAA tournament. The BIG EAST (2004, 2008) and SEC (1999, 2002) hit that mark twice, while the Big 12 reached that total for the first time in 2008.

With Notre Dame and Connecticut both advancing to this weekend's NCAA Women's Final Four, it marks the fourth time in conference history (and second in three years) that two BIG EAST schools have advanced to the national semifinals - the others coming in 2000 (Connecticut and Rutgers), 2001 (Notre Dame and Connecticut) and 2009 (Connecticut and Louisville).

Notre Dame also is the fourth different BIG EAST school to reach the NCAA Women's Final Four since 2007, joining Rutgers (2007), Connecticut (2008-11) and Louisville (2009).

With Notre Dame's victory over Connecticut, the BIG EAST will have a team play for the NCAA national championship for the third consecutive season and the fourth time in five years (Rutgers 2007; Connecticut 2009-10; Louisville - 2009; Notre Dame - 2011).

Don't Mess With Tradition

The Notre Dame women's basketball program has developed some traditions that should be quite evident during this week's NCAA Women's Final Four in Indianapolis.

Green nails - each of the Fighting Irish players and female coaches wear green nail polish throughout the NCAA Championship. This tradition started during the 1997 tourney, when the Fighting Irish added the green polish to their fingers prior to their second-round St. Patrick's Day game at Texas, which Notre Dame won 86-83. The Fighting Irish ended up going to their first NCAA Final Four that season and the green

perlatives

(BBC)

EAST

Fa

nail polish was here to stay. As a show of solidarity, the male members of the travel party usually paint their left pinky green, and some (including associate head coach **Jonathan Tsipis**) have even gone so far as to shave their heads for the tournament.

[|]] ;] E] | [!] [!] [E

- Green uniforms though not limited exclusively to NCAA tournament play, Notre Dame's distinctive kelly green road uniforms have become a staple of the postseason in keeping with the St. Patrick's Day holiday, which often falls during the early rounds of the tournament (or in this year's case, during the week leading up to the preliminary rounds). The Fighting Irish most recently wore the alternate green road threads in the NCAA Championship for Sunday's national semifinal win over Connecticut (72-63) -Notre Dame is 8-7 (.533) all-time in the NCAA tournament when featuring the "wearing o' the green." The Fighting Irish also have broken out their alternate home whites with green trim for early-round games the past four seasons (2008 - a 75-62 win over SMU in West Lafayette, Ind.; 2009 - a 79-71 home loss to Minnesota: 2010 - an 86-58 home win over Cleveland State and 84-66 home win over Vermont; 2011 - a 67-54 win at Utah and 77-64 win over Temple in Salt Lake City), the first time those uniforms have been worn in NCAA tournament play.
- Irish jig this unique pre-game ritual has become one of the widely-recognized traditions of Notre Dame women's basketball. Just prior to the introduction of the starting lineups, the Fighting Irish players will circle up in the lane with a basketball at their feet. As the Notre Dame pep band plays, the team will perform the Irish Jig (a popular step with Notre Dame fans, especially the student body) with the ball bouncing around in the midst of their dance. This tradition is believed to have started during the 1999-2000 season, but picked up steam during Notre Dame's 2000-01 national championship run and has been part of the Fighting Irish pre-game ritual ever since.

And Don't Forget The Lime Green Shirts

The ever-present lime green t-shirts you might see many Notre Dame fans wearing around Indianapolis this week are given out annually to Fighting Irish women's basketball season ticket holders, a group affectionately known as the "Spirit Patrol". Created by coordinator of basketball operations **Stephanie Menio**, the shirts are based on one of head coach **Muffet McGraw's** favorite colors, which she sported on the sidelines during the 2001 national championship game win over Purdue.

Thirty Deeds

The 73-59 win over Tennessee in the NCAA Dayton Regional final on March 28 was Notre Dame's 30th victory of the season, marking the third time in program history the Fighting Irish have reached the 30-win mark (now 31-7). Coincidentally, the other two 30-win seasons also resulted in NCAA Women's Final Four appearances for Notre Dame — 1997 (31-7) and 2001 (34-2).

The victory also gave the BIG EAST Conference two 30-win squads in the same season for the fourth time, and three of those have involved Connecticut and Notre Dame — 1996-97 (UConn 33-1, ND 31-7), 2000-01 (ND 34-2, UConn 32-3), 2008-09 (UConn 39-0, Louisville 34-5) and 2010-11 (UConn 36-2, ND 31-7).

Pieces of Silver

With its 63-53 win over Louisville in the BIG EAST Championship quarterfinals on March 6 in Hartford, Conn., Notre Dame registered its 25th victory of the season, marking the second consecutive year (and third time in four years) the Fighting Irish have reached that level.

Notre Dame has recorded eight 25-win seasons in its 34 varsity campaigns, but only once before had the Fighting Irish done so in back-to-back years. From 1998-99 through 2000-01, Notre Dame topped that mark each season (26-5, 27-5 and 34-2), including a school-record 34 wins in the final year of that run, which culminated with the program's first national championship.

What's more, this year's seniors have become the fourth group in program history to contribute to three 25-win seasons during their careers, joining the senior classes of 1999-00 (Danielle Green and Julie Henderson), 2000-01 (Imani Dunbar, Meaghan Leahy, Niele Ivey, Ruth Riley and Kelley Siemon) and 2001-02 (Ericka Haney).

Twenty Questions

Notre Dame reached the 20-win mark for the 17th time in the past 18 seasons with its 76-68 victory at South Florida on Feb. 5. The Fighting Irish now have registered 20-or-more wins 21 times in the 24-year **Muffet McGraw** era and 25 times in the program's 34-year history.

McGraw herself has coached 23 20-win seasons (adding in two during her five-year tenure at Lehigh from 1982-87), tying her for ninth all-time among NCAA Division I coaches.

Century City

The current Notre Dame senior class (**Becca Bruszewski**, **Mary Forr**, **Brittany Mallory**, **Devereaux Peters**) reached a collective career milestone with a 66-48 Senior Day win over Cincinnati on Feb. 26 at Purcell Pavilion. With that victory, the group has led the Fighting Irish to a 107-31 (.775) record since they arrived on campus in 2007-08.

Only five other senior classes in program history have registered 100 wins in their four-year tenures, led by the 2000-01 national championship seniors (Imani Dunbar, Meaghan Leahy,

)-	Notre Dame 100-Win Senior Classes	
e	109	2000-01
in	♦107	2010-11
s,	107	2001-02
1	106	1999-2000
ip	102	2002-03
1-	102	1998-99
y ,	through game	es of April 4

Niele Ivey, Ruth Riley and **Kelley Siemon**), who amassed 109 victories from 1997-2001 (Ivey was a fifth-year senior in '00-01, following a knee injury five games into her rookie season of '96-97).

This year's seniors also are the fifth group to help Notre Dame reach the NCAA Sweet 16 three times, joining the senior classes of 1999-

Notre Dame Superlatives In The BIG EAST Era (1995-96 to present)

- Longest winning streak: 23 games (Nov. 17, 2000-Feb. 14, 2001)
- Longest BIG EAST winning streak: 15 games (Jan. 5-Feb. 22, 2000)
- Longest losing streak: 3 games, four times (most recently: Feb. 24-March 3, 2007)
- Longest BIG EAST losing streak: 3 games, twice (most recently: Feb. 24-March 3, 2007)
- Most points scored in a game: 111 vs. West Virginia, Jan. 7, 1999
- Most points scored in a BIG EAST game: 111 vs. West Virginia, Jan. 7, 1999
- Fewest points scored in a game: 38 vs. Villanova, Jan. 24, 2004
- Fewest points scored in a BIG EAST game: 38 vs. Villanova, Jan. 24, 2004
- Most points allowed in a game: 106 by Connecticut, Dec. 8, 1998
- Most points allowed in a BIG EAST game: 106 by Connecticut, Dec. 8, 1998
- *Fewest points allowed in a game: 21 by Southeast Missouri State, Jan. 2, 2011
- Fewest points allowed in a BIG EAST game: 31 by St. John's. Feb. 13, 2002
- *Largest margin of victory: 76 vs. Southeast Missouri State (97-21), Jan. 2, 2011
- Largest margin of victory in BIG EAST game: 56 vs. Seton Hall (91-35), Jan. 31, 1998
- *Largest margin of victory in home game: 76 vs. Southeast Missouri State (97-21), Jan. 2, 2011
- Largest margin of victory in road game: 53 at Central Michigan (94-41), Nov. 29, 2007
- Largest losing margin: 39 at Tennessee (89-50), March 17, 2002
- Most points allowed in a win: 93 by Illinois (101-93), Nov. 24, 1998
- Most points scored in a loss: 84 vs. Texas A&M (88-84, ot), Dec. 3, 1995
- Fewest points scored in a win: 38 vs. Villanova (38-36), Jan. 24, 2004
- Fewest points allowed in a loss: 48 vs. Villanova (48-45), Feb. 26, 2002
- Largest deficit overcome to win a game: 18 at Vanderbilt (59-57), Dec. 30, 2008
- Largest deficit overcome to win a home game: 15 vs. Pittsburgh (72-65), Feb. 28, 2006
- Largest lead given up in a loss: 17 vs. Texas Tech (69-65), March 25, 2000
- *Most consecutive points scored: 36 vs. Southeast Missouri State (97-21), Jan. 2, 2011
- *Most consecutive points scored (start of game): 36 vs. Southeast Missouri State (97-21), Jan. 2, 2011
- Highest field goal percentage: .680 (34-50) vs. Boston College, Feb. 12, 1997
- Lowest field goal percentage: .220 (13-59) at Seton Hall, March 1, 2005
- Highest three-point percentage: 1.000 (5-5) vs. Duke, Nov. 17, 2004
- Highest free throw percentage: 1.000 (18-18) at Valparaiso, Nov. 30, 2004
- Most three-point field goals made: 13, twice (most recently: at Miami (Fla.), Jan. 2, 2002)
- *Most free throws made: 37 vs. Wake Forest, Nov. 27, 2010
- Most assists: 32 vs. Michigan State, Dec. 11, 1999 Most blocked shots: 16 vs. Boston College,
- Feb. 10, 2002
 - *Most steals: 36 vs. New Hampshire, Nov. 12, 2010
 *Most turnovers forced: 49 vs. New Hampshire, Nov. 12, 2010
- Fewest turnovers committed: 3 at Maryland, Nov. 16, 2007
- * records set during 2010-11 season



201

Awards

F Natalie Achonwa

BIG EAST All-Freshman Team (unanimous) BIG EAST Freshman of the Week (Dec. 13)

F Becca Bruszewski

NCAA Dayton Regional All-Tournament Team

G Skylar Diggins

State Farm Coaches All-American
AP Third-Team All-American
NCAA Dayton Regional Most Outstanding Player
WBCA/State Farm All-America Team Finalist
WBCA/State Farm All-Region I Team
First-Team All-BIG EAST (unanimous)
John R. Wooden Award Finalist
Nancy Lieberman Award Semifinalist
Naismith Trophy Midseason Top 30 List
WBCA/State Farm Wade Trophy Watch List
BIG EAST Championship All-Tournament Team
BIG EAST Player of the Week (Feb. 14)
BIG EAST Weekly Honor Roll (Dec. 6)
BIG EAST Weekly Honor Roll (Jan. 24)

G Natalie Novosel

WBCA/State Farm All-America Honorable Mention
WBCA/State Farm All-Region I Team
BIG EAST Most Improved Player
First-Team All-BIG EAST
WBCA Classic Most Valuable Player
NCAA Dayton Regional All-Tournament Team
BIG EAST Championship All-Tournament Team
State Farm Holiday Hoops Classic All-Tournament Team
BIG EAST Weekly Honor Roll (Nov. 29)
BIG EAST Weekly Honor Roll (Feb. 7)
BIG EAST Weekly Honor Roll (March 1)

F Devereaux Peters

WBCA/State Farm All-America Honorable Mention
WBCA/State Farm All-Region I Team
BIG EAST Defensive Player of the Year
First-Team All-BIG EAST
State Farm Holiday Hoops Classic Most Valuable Player
WBCA Classic All-Tournament Team
BIG EAST Weekly Honor Roll (Jan. 3)
BIG EAST Weekly Honor Roll (Jan. 10)
BIG EAST Weekly Honor Roll (Jan. 17)

Top Purcell Pavilion Crowds

Rk.	Date	Opponent	Result	Atten.
T1.	1/15/01	#1 Connecticut	W, 92-76	11,418*
T1.	2/24/01	Georgetown	W, 65-53	11,418*
T1.	12/31/05	#1 Tennessee	L, 51-62	11,418*
T1.	1/5/08	#3 Tennessee	L, 63-87	11,418*
T1.	1/27/08	#1 Connecticut	L, 64-81	11,418*
T1.	12/7/08	#17 Purdue	W, 62-51	11,418*
7.	12/2/07	Michigan	W, 77-46	10,825
8.	1/27/09	Rutgers	L, 68-78	10,082
9.	2/8/09	#25 DePaul	W, 62-59	10,011
10.	2/10/02	#16 Boston College	W, 60-44	9,676
11.	3/19/01	Michigan (NCAA)	W, 88-54	9,597
12.	12/3/06	Indiana	L, 51-54	9,494
13.	1/4/03	#7 Purdue	L, 54-71	9,483
<u>T14.</u>	12/31/09	#18 Vanderbilt	W, 74-69	9,149*
T14.	1/24/10	#16 West Virginia	W, 74-66	9,149*
T14.	2/6/10	Pittsburgh	W, 86-76	9,149*
T14.	2/14/10	DePaul	W, 90-66	9,149*
T14.	2/23/10	Marquette	W, 82-67	9,149*
<u>T14.</u>	3/1/10	#1 Connecticut	L, 51-76	9,149*
T14.	12/5/10	Purdue	W, 72-51	9,149*
T14.	1/8/11	#2 Connecticut	L, 76-79	9,149*
T14.	1/23/11	St. John's	W, 69-36	9,149*
T14.	2/12/11	Rutgers	W, 71-49	9,149*
T14.	2/26/11	Cincinnati	W, 66-48	9,149*
25	11/15/00	Ark Dino Bluff	W/ 102 57	0 090

 25.
 11/15/09
 Ark.-Pine Bluff
 W, 102-57
 9,080

 * = indicates sellout crowd (11,418 thru '08-09; currently 9,149)
 Rankings from AP poll
 // Boldface games played this season



2000, 2000-01, 2002-03 and 2003-04.

It should be noted that Forr joined the Fighting Irish roster as a walk-on prior to this season, while both Mallory and Peters have the option to return for a fifth year of eligibility next season after both suffered knee injuries early in the 2008-09 campaign.

The Best Things In Life Are Free

One of the keys to Notre Dame's success this season has been its ability to get to the free throw line. The Fighting Irish have set school records for foul shots made (647) and attempted (904) this season, going to the gift line nearly 24 times per game (and converting better than 17 of those charity tosses). In fact, Notre Dame is easily <u>making</u> more free throws (647) than its opponents are <u>attempting</u> (623) this season.

Junior guard **Natalie Novosel** has been the most notable individual purveyor of this strategy. She ranks second in school history for singleseason free throws made (179) and attempted (228), trailing only the marks set by All-America center **Ruth Riley** (182-of-237) in 2000-01.

The Five-Finger Discount

Notre Dame comes into Tuesday's game ranked fourth in the nation in steals with 12.8 thefts per game (as of April 3). The Fighting Irish also have recorded double-digit steals in 26 games this season, including four contests with 20plus steals.

Highlighting this year's takeaway brigade for Notre Dame was a school-record 36-steal performance in the season-opening victory against New Hampshire on Nov. 12 at Purcell Pavilion. The Fighting Irish followed that up three days later with 26 thefts in a win over Morehead State, and also logged 24 steals at Valparaiso (Dec. 2) and 23 steals against IUPUI (Nov. 26).

Prior to this season, Notre Dame had posted 23 steals in a game just seven times in the first 33 years of the Fighting Irish women's basketball program (and only three games with 25-plus steals in that time, none since a then-record tying 29 steals at Saint Louis on Jan. 31, 1991).

Individually, Notre Dame has 11 different players with double-digit steals this season, including a school-record three with at least 70 thefts. The Fighting Irish are led by senior guard **Brittany Mallory**, who has collected a careerhigh 2.1 steals per game (ninth in the BIG EAST).

Helping Hands

Notre Dame also enters Tuesday's game ranked ninth in the country in assists (17.3 apg.), having dished out at least 20 assists in 15 games this season.

Further illustrating the Fighting Irish giving spirit, Notre Dame has assisted on 61.3 percent of its baskets this season, with 659 assists on 1,075 field goals.

At the head of the Fighting Irish assist company is sophomore **Skylar Diggins**, who has adapted well to her role as Notre Dame's primary point guard, ranking fifth in the BIG EAST Conference at 4.8 assists per game, and just outside the top 15 in the league with a 1.23 assist/turnover ratio. She also has handed out at least five assists in 22 games this season (including a career-high 12 against Oklahoma on March 26, the most by a Fighting Irish player since Jan. 2, 2000 - **Niele Ivey** vs. Marquette), after tallying seven five-assist games during her entire freshman campaign.

Sharp Shooters

Notre Dame also ranks fourth in the nation with a .480 field goal percentage, shooting 50 percent or better from the floor in 18 games this season, and at least 45 percent in 28 outings.

Notre Dame also has seen a rise in its three-point shooting numbers following a slow start this season. During the past 28 games, the Fighting Irish are connecting at a 40.4 percent clip (108-of-267) from beyond the arc. Compare that with the first nine contests of the season, when Notre Dame had a .269 (29-of-108) three-point percentage.

National Leaders

Notre Dame ranks among the top 20 in the nation in eight categories according to the April 3 NCAA statistics report — fourth in steals (12.8 spg.) and field goal percentage (.480); sixth in scoring margin (+21.6 ppg.); ninth in three-point percentage defense (.269), assists (17.3 apg.) and rebounding margin (+8.6 rpg.); 11th in scoring offense (77.2 ppg.); and 16th in turnover margin (+4.55).

Yet for all of these high team statistical marks, only one Fighting Irish individual is ranked higher than No. 55 in any single category — senior forward **Devereaux Peters** 55th in the nation in blocked shots (1.8 bpg).

High Octane Offense

Behind one of the nation's top 15 scoring offenses (77.2 ppg., 11th as of April 3), Notre Dame is moving into uncharted territory in the school's record books.

The Fighting Irish have scored 90 points in a game in eight contests this season, setting a new school record for 90-point games in a season (the previous mark was seven on three occasions - 1996-97, 1998-99 and 2007-08).

Notre Dame also has set a new school record with nine wins by at least 35 points, more than doubling the previous program record of four 35-point wins set in 2008-09.

What's more, the Fighting Irish have won 12 games by at least 30 points, topping the school record of 10 30-point victories, which was set during the program's 2000-01 national championship season.

Last year, Notre Dame averaged 77.2 points per game, the fifth-highest single-season scoring average in school history, and best since the Fighting Irish logged a school-record 81.0 ppg. mark in 1998-99.

Two Of A Kind

Junior guard **Natalie Novosel** (574 points) and sophomore guard **Skylar Diggins** (562 points) both have topped the 500-point mark this season. It's just the third time in school history and the first in 15 years — that Notre Dame has had two 500-point scorers in the same season.

In both 1995-96 and 1996-97, All-Americans **Beth Morgan** and **Katryna Gaither** pulled off this feat — Morgan had 626 points and Gaither

Record

Book

Update

had 613 in 1995-96. A year later, Gaither took the lead with a school-record 776 points, followed by Morgan with 696 points.

∥│┐┌┤ぷ┤*≦*┐║*│*◢│╷

Glass Houses

One of Notre Dame's greatest areas of improvement this season has been in the rebounding column, where the Fighting Irish are averaging 40.9 caroms per game, up more than two rebounds from last year's final total (38.6 rpg.) and good enough for third in the BIG EAST.

Notre Dame also is giving up just 32.3 rebounds per game, more than three caroms better than last year's final total (35.8 rpg.), also placing third in the conference.

With a +8.6 rpg. margin this season, the Fighting Irish rank third in the BIG EAST and ninth in the country as of April 3. Notre Dame has won or tied the battle on the boards in 32 of 38 games this year (including 25 of its last 28), and has not has a negative rebounding margin of more than 12 all season (vs. Tennessee on March 28).

What's more, Notre Dame has outrebounded its opponent by double digits in 17 games this season, including nine games in which the Fighting Irish posted rebound margins of +15 or better, topped by a season-high +42 mark (66-24) on Jan. 2 against Southeast Missouri State at Purcell Pavilion.

Everyone Gets Into The Act

The Fighting Irish have spread the wealth so far this season, with seven different players leading the team in scoring in at least one game thus far, with five different 20-point scorers along the way.

Notre Dame also has seen no fewer than eight different players claim team-high rebounding and assist honors at some point this year.

Missed It By That Much

Notre Dame may hold a 31-7 record coming into Tuesday's game, but the Fighting Irish are oh-so-close to owning a much better mark, with all seven losses coming to top-15 opponents by an average margin of just 7.6 points per game - five by single digits (four by five points or fewer), and a sixth by 11 points.

What's more. Notre Dame led inside the final 30 seconds of regulation in three of those losses (No. 15 UCLA, also at the end of the first overtime; No. 2 Connecticut; No. 12/11 DePaul), and the Fighting Irish also had a possession to tie the game in the final 30 seconds at No. 9/10 Kentucky.

The 76-65 loss at No. 2/3 Baylor on Dec. 1 saw Notre Dame battle to within six points (65-59) with five minutes remaining and have a look at a three-pointer to halve the margin further on their next possession, but the shot rattled out and the Lady Bears managed to put the game away with nine free throws (despite making only one field goal during the final 8:23).

Sky-Light Reel

Despite making the tricky move to point guard this season, sophomore Skylar Diggins hasn't missed a beat, averaging career highs in scoring (14.8 ppg.), rebounding (4.0 rpg.) and assists (4.8 apg.).

The South Bend native also is second on the team with 31 double-figure scoring games this season, including nine 20-point outings, and she has stuffed the stat sheet to the tune of a team-best nine "5-5-5" outings (at least "5" in three of the five major statistical categories, or a mini triple-double).

A State Farm Coaches All-American and third-team AP All-American, Diggins has been tapped as a prime candidate for all of the major national player-of-the-year awards, including a spot on the final ballot for this year's John R. Wooden Award, as well as a finalist berth for the Nancy Lieberman Award, given to the nation's top point quard.

In addition, Diggins was a unanimous firstteam all-BIG EAST selection, one of three Fighting Irish players (along with Novosel and senior forward Devereaux Peters) to make the WBCA/State Farm All-Region I Team AND be chosen as WBCA/State Farm All-America Team finalists, and she made her second consecutive appearance on the BIG EAST Championship All-Tournament Team, just the fourth Notre Dame player to make that squad twice (along with multi-time All-Americans Beth Morgan, Katryna Gaither and Ruth Riley).

Diggins also has recorded an extremely rare career accomplishment, going over the 1,000-point mark with her game-high 24 points against Tennessee on March 28. With 1,046 career points (25th all-time), she is just the second Fighting Irish player ever to reach the 1.000-point

mark in her ND Fastest To 1,000 Points first two seasons at Notre Dame Morgan (the program's all-time leading scorer)

Beth Morgan ('93-'97) 56 gms
Shari Matvey ('79-'83) 66
Ruth Riley ('97-'01)71
♦Skylar Diggins ('10-p) 72
Jacqueline Batteast ('01-'05) 72
Heidi Bunek ('85-'89)72
Tielui Dullek (00-09)
Katryna Gaither ('93-'97)

had exactly

1,000 points from 1993-95.

Bruszewski Joins 1,000-Point Club

With 12 points vs. Syracuse on Feb. 1, senior forward/co-captain Becca Bruszewski became the 27th Notre Dame women's basketball player to

er to score	
1,000 points in her career. She currently ranked 22nd on the pro- gram's all- time scoring list with 1,142	ND 1,000-Point Scorers 20. Krissi Davis ('87-'91) 1,194 21. Courtney LaVere ('02-'06) 1,150 22. ◆B. Bruszewski ('07-pres.) 1,142 23. Danielle Green ('95-'00) 1,106 24. Carrie Bates ('81-'85) 1,060 25. ◆Skylar Diggins ('10-pres.) 1,046

points.

Bruszewski also became the fifth player from Notre Dame's 2007-08 NCAA Sweet 16 team to hit the 1,000-point mark, joining Charel Allen (1,566 from 2004-08), Ashley Barlow (1,492 from 2006-10), Lindsay Schrader (1,429 from 2005-10) and Melissa Lechlitner (1,005 from 2006-10) in that group.

Five other teams in Fighting Irish women's

TEAM SINGLE SEASON RECORDS

Total Points
1. ◆2010-11
2. 1996-972,882
Highest Scoring Average
Ingliest Scoring Average 3. 1990-91 78.0
4. 1995-9677.9
5. ♦2010-1177.2
Laurant Owners and Occurring Assessors
Lowest Opponent Scoring Average
2. ◆2010-11
3. 2000-0155.8
Largest Scoring Margin 1. ◆2010-11+21.5
1. ◆2010-11 +21.3 2. 2000-01 +21.4
Highest Field Goal Percentage
9. 1981-82
10. 1988-89
Highest Free Throw Percentage
8. 1992-93
9. 1989-90
10. \$2010-11
Highest Rebounding Average
9. 1997-9841.6
10. 2000-01
Lowest Opponent Rebounding Average
1. 1981-82
2. \\$2010-11
3. 1987-88
Largest Rebounding Margin
1. 1998-99+9.9
2. \$2010-11+8.6
3. 1994-95/1999-2000+8.0
Most Free Throws Made
1.
2. 1998-99
Most Free Throws Attempted
1. ♦2010-11
2. 2000-01859
Most Assists
1. 1996-97
3. 2000-01
Highest Assist/Turnover Ratio
3. 2007-081.04 4. ◆2010-11
Most Blocked Shots
5. 1999-2000
6. 2004-05
100
Most Steals
1.
2. 2009-10450
Most Opponent Turnovers Forced
1. ♦2010-11
2. 2009-10
BIGN



Record

Book

C Updat



Talal Daluda

10	ital Points	
5.	Katryna Gaither (1995-96)	613
6.	Katryna Gaither (1994-95)	
7.	Trena Keys (1985-86)	
8.	♦Natalie Novosel (2010-11)	574
9.	♦Skylar Diggins (2010-11)	562
M	ost Double-Figure Scoring Game	es
2.	♦Natalie Novosel (2010-11)	32
	Ruth Riley (2000-01)	32
4.	♦Skylar Diggins (2010-11)	
	Katryna Gaither (1995-96)	31
	Beth Morgan (1995-96)	
Hi	ghest 3-Point Percentage (min. 1.0	made/game)
	Mollie Peirick (1996-97)	
). Alicia Ratay (2001-02)	
	◆Brittany Mallory (2010-11)40	
М	ost Free Throws Made	
1	ost Free Throws Made Ruth Riley (2000-01)	182
	◆Natalie Novosel (2010-11)	
	Beth Morgan (1996-97)	
м	ost Free Throws Attempted	
1	Ruth Rilev (2000-01)	237

4.	Skylar Diggins (2010-11)	
3.	Beth Morgan (1996-97)	204
2.	 Natalie Novosel (2010-1 	1)228
1.	Ruth Riley (2000-01)	

Most Rebounds

	Jac Hebbullua	
2.	Shari Matvey (1979-80)	,
3.	Katryna Gaither (1995-96)	
4.	◆Devereaux Peters (2010-11)	

Most Assists

7.	Jeannine Augustin (1996-97)193
8.	Karen Robinson (1988-89)184
9.	♦Skylar Diggins (2010-11)183

Most Blocked Shots

7.	◆Devereaux Peters (2010-11)67
6.	Ruth Riley (1997-98)71
5.	Amanda Barksdale (2001-02)78

Highest Blocked Shot Average

7.	Devereaux Peters (2007-08)2.0
8.	◆Devereaux Peters (2010-11)1.76
9.	Teresa Borton (2004-05)1.73

Games Started

Becca Bruszewski (2010-11)	
◆Natalie Novosel (2010-11)	
Devereaux Peters (2010-11)	
Rosanne Bohman (1996-97)	
Katryna Gaither (1996-97)	
Beth Morgan (1996-97)	38
	 Natalie Novosel (2010-11) Devereaux Peters (2010-11) Rosanne Bohman (1996-97)

Minutes Plaved

1.	Beth Morgan (1996-97)	1,227
2.	Megan Duffy (2004-05)	1,222
3.	♦Skylar Diggins (2010-11)	1,187
4.	Katryna Gaither (1996-97)	1,177
5.	Megan Duffy (2005-06)	1,152
6.	Niele Ivey (2000-01)	1,151
7.	Alicia Ratay (2000-01)	1,147
8.	Jacqueline Batteast (2004-05)	1,109
9.	Charel Allen (2006-07)	1,082
10.	♦Natalie Novosel (2010-11)	1,075

basketball history have featured at least five current or future 1,000-point scorers on the same roster — from 1995-96 through 1999-2000, every Notre Dame squad had five or more players who had reached or would reach the 1,000-point plateau during their careers (including a schoolrecord six on the 1996-97 and 1997-98 squads).

Aside from head coach Muffet McGraw and current associate coach Carol Owens, the one common link between those teams was guard Danielle Green, who scored 1,106 points from 1995-2000, missing the 1996-97 Final Four season with a preseason Achilles injury and coming back for a fifth year of eligibility in 1999-2000.

Right Said Fred

Junior guard Fraderica Miller often has been termed the "defensive spark" off the bench for Notre Dame, and the numbers bear it out. The

would easily lead the nation in steals with 6.10/

game, nearly a full steal ahead of her next clos-

Nicknamed "Nasty" for her playmaking abilities,

junior guard Natalie Novosel emerged as eas-

ily the most improved player in the BIG EAST

The Lexington, Ky., native currently leads the

Fighting Irish (and ranks seventh in the league)

in scoring at a team-high 15.1 points per game,

Novosel Is Just Plain Nasty

Conference, if not the entire country.

Atlanta native is uberefficient with her playing time (9.5 min/ game), ranking fifth on the team this season with a career-high 47 steals. Were she to

play a full 40

minutes, she

est competitor.

in school history) after

NCAA Leaders (Steals/40 Min) ♦Fraderica Miller, ND6.10
LaCale Pringle-Buchanan, Utah St 5.74
Briyana Blair, Evansville 5.02
Daidra Brown, Seattle 4.81
Morgan Stroman, Miami-Fla 4.78
Jocelyn Floyd, Duquesne 4.50
Kevi Luper, Oral Roberts 4.41
Chloe Wells, Duke 4.25
Jalisa Olive, Central Michigan 4.19
Se'nyce Parrish, Sacramento St 4.18
NOTE: Minimum of 75 percent of team's games
played and at least 8.0 minutes/game Special thanks to Sam Hovland for this research

Holiday Hoops Classic all-tournament teams, and garnered three mentions on the BIG EAST Weekly Honor Roll (Nov. 29, Feb. 7, March 1). Thus, it's no surprise that ESPN.com's Gra-

ham Hays tweeted the following comment after Novosel's career-high 27 points (8-11 FG, 2-2 3FG, 9-9 FT) vs. Gonzaga in a 70-61 Fighting Irish win on Dec. 29 in Seattle:

the BIG EAST Championship and State Farm

"Is Natalie Novosel the most improved player in the nation? Gotta be on the short list."

Peters Showing Her Own Dev-elopment

If Novosel is among the nation's most improved players, senior forward Devereaux Peters can't be far behind. The veteran frontliner is playing some of the best basketball of her career this season, putting a pair of knee injuries and three surgeries well in the rearview mirror.

Peters currently is averaging career highs of 11.7 points per game (24th in the BIG EAST) and 7.4 rebounds per game (sixth), along with a .586 field goal percentage (second), 1.8 blocks per game (third) and 1.7 steals per game.

Devereaux Peters Season Improvement											
	09-10	'10-11									
PPG	6.7	11.7									
10p gms	6	24									
20p gms	0	3									
Dbl-Dbl	0	9									
FG%	.482	.586									
FT%	.550	.737									
RPG	5.6	7.4									
APG	1.1	1.6									
SPG	1.4	1.7									
BPG	1.2	1.8									

Peters' numbers in BIG EAST play were even more eye-pop-

ping, as she ranked among the top five in the league in field goal percentage (first - .621), rebounding (second - 7.9 rpg.) and blocks (third - 1.9 bpg.), while ranking 15th in scoring (12.9 ppg.). She also placed second in the BIG EAST with five double-doubles during conference action.

Like Novosel, Peters regularly has been pulling in accolades this season, most notably being named the BIG EAST Defensive Player of the Year (the first Fighting Irish cager to earn that award since Ruth Riley's three-year run from 1999-2001). Peters also was a first-team all-BIG EAST and WBCA All-Region I selection (nabbing honorable mention All-America status following the latter accolade), while earning a spot on the WBCA Classic All-Tournament Team and garnering MVP honors at the State Farm Holiday Hoops Classic in Seattle. During the latter tournament on Dec. 29-30, she averaged 13.0 points, 8.0 rebounds, 2.5 steals and 2.5 blocks per game with a .684 field goal percentage (13-of-19) in wins over Gonzaga and Loyola Marvmount.

That tournament effort has been the cornerstone of Peters' post-Christmas surge. In the past 26 games, the Chicago native is averaging 12.8 points and 8.5 rebounds with nine doubledoubles and a .604 field goal percentage (142of-235).

Peters Adds Griner To SWAT Team

Senior forward Devereaux Peters has made a living as a shot blocking presence in the paint for Notre Dame throughout her career, with her 6-foot-2 frame and 77-inch wingspan. However, on Dec. 1 at No. 2/3 Baylor, she added another notch to her belt in historic fashion.



		•	0 /
more than tripling her offensive output from a season ago. She also	Natalie Season Ir		
has scored at least 20	,	09-10	'10-11
	PPG	5.0	15.1
points in a game seven	10p gms	5	32
times this year (after	20p gms	0	7
coming into the cam-	3-pt FGM	7	31
paign with a career	FG%	.428	.450
single-game high of 19	3FG%	.350	.419
points) and has scored	FT%	.786	.785
in double figures a	RPG	2.2	4.0
team-high 32 times	APG	1.7	2.0
(tying for second-most	SPG	1.3	2.0
(LYING TOL SECOND-MOSL			

doing so a total of 14 times in her first two seasons combined at Notre Dame.

In addition to collecting the BIG EAST Most Improved Player award (the third by a Notre Dame player and first since Megan Duffy in 2005), Novosel added other hardware to her personal trophy case, taking home first-team all-BIG EAST and WBCA/State Farm All-Region I Team honors (later being named an All-America Team honorable mention pick for the latter), as well as Most Valuable Player plaudits at the WBCA Classic. She also earned a spot on

<u>S</u>

ign

See

At the 10:22 mark of the second half, the Lady Bears threw an entry pass in to their 6-foot-8 sophomore All-America center **Brittney Griner**, but as she turned to shoot, Peters rotated perfectly from the weak side and rejected Griner's shot out of bounds. It was one of the highlights in a 17-2 Fighting Irish run that pulled Notre Dame within six points of Baylor with five minutes left.

It's believed to be the first time in Griner's two-year college career that she has had a shot blocked. A video clip of Peters' block has been posted on the Notre Dame Women's Basketball YouTube channel (search for "notredameirishhoops" or click the link through the sidebar on the women's basketball page at <u>www.UND.com</u>).

Polling Station

Notre Dame was ranked No. 9 in the final 2010-11 Associated Press poll, its eighth consecutive week in the top 10. That marked the 77th consecutive AP poll appearance for the Fighting Irish, extending the program record that started with the AP preseason poll in 2007-08 (the old record was 59 consecutive weeks from 1998-2001).

With its final poll position, Notre Dame has appeared in the top 10 of the AP poll in each of the past four seasons and 11 of the past 15 seasons (1996-97 to present), as well as 103 weeks overall since the Fighting Irish earned their initial AP top-10 ranking (No. 9 on Nov. 24, 1996).

This year's No. 9 year-end ranking also represents the fifth time (and the second consecutive year) that Notre Dame has appeared in the top

10 of the final AP poll. The Fighting Irish were second in 2000-01, fifth in 1999-2000, seventh in 2009-10 and eighth in 1998-99).

Notre Dame has been ranked in the AP poll for 216 weeks during the program's 34-year history, with every one of those appearances coming in the **Muffet McGraw** era (since 1987-88). McGraw ranks 13th among all active NCAA Division I head coaches

Landers (UGa)	460
VanDerveer (Stan)	407
Chancellor (LSU)	261
Blair (TAMU)	246
♦McGraw (ND)	216
-Time D-I Coac	hes
Summitt (Tenn)	599
Landers (UGa)	460
VanDerveer (Stan)	407
Weller (Md)	227
Grentz (Illinois)	225
McGraw (ND)	216
	VanDerveer (Stan) Chancellor (LSU) Blair (TAMU)

AP Poll Appearances

Active D-I Coaches

1. Summitt (Tenn) 599

m (È ICA)

for weeks in the AP poll, and also is 22nd all-time in that category.

In addition, the Fighting Irish are ranked No. 7 in the March 14 ESPN/USA Today/WBCA coaches' poll, matching their season-best position for the third time in four weeks. Notre Dame has been ranked in the coaches' poll for 77 of the past 78 weeks, falling just outside the Top 25 in the final poll of the 2008-09 season. Nevertheless, the Fighting Irish have appeared in the coaches' poll for a total of 208 weeks during their history (all coming during McGraw's tenure).

This marks the third consecutive season Notre Dame has been ranked in the top 10 of the ESPN/USA Today/WBCA poll, as well as nine of the past 13 campaigns (1998-99 to present).

More Polling Data

Notre Dame head coach Muffet McGraw is one

of 30 people in NCAA Division I women's basketball history who have both played for and coached a team that has appeared in the Associated Press Top 25 poll.

Besides her 216 AP poll appearances while coaching at Notre Dame, McGraw was the starting point guard at Saint Joseph's (Pa.) as a senior in 1977, helping the Hawks to No. 3 in the nation.

Of the 30 people on this list, 16 currently are NCAA Division I head coaches (see accompanying chart on this page), with nine of the 16 leading their teams As Player & Coach (active coaches only) Amanda Butler (Florida) Sylvia Crawley (Boston Coll.) June Daugherty (Wash. St.) Nell Fortner (Auburn) MaChelle Joseph (Ga. Tech) Wendy Larry (ODU) Joanne McCallie (Duke)

AP Poll Appearances

◆Muffet McGraw (ND) Katie Meier (Miami-Fla.) Kim Mulkey (Baylor) Kathy Olivier (UNLV) Jennifer Rizzotti (Hartford) Dawn Staley (S. Carolina) Charli Turner Thorne (Ariz. St.) Coquese Washington (Penn St.) Terri Williams-Flournoy (G'town)

ople on ently are l head accomington). Olivier (UCLA) and Staley on this e of the

to this year's NCAA Championship. McGraw and Baylor's **Kim Mulkey** are the only active skippers to play for and coach a team in the AP poll, and coach that team to a national title (McGraw in 2001, Mulkey in 2005).

Half And Half

During the past decade, Notre Dame has been nearly unbeatable when it has the lead at halftime. The Fighting Irish are 216-17 (.927) since the start of the 2000-01 campaign when they go into the dressing room with the lead, including wins in 144 of their last 155 such contests, and 53 in a row since a 58-47 loss to Villanova on March 8, 2009, in the BIG EAST Championship quarterfinals at Hartford's XL Center (Notre Dame led 25-21 at intermission).

The Fighting Irish have been up at the break in 28 games this year, including their March 28 win over Tennessee in their NCAA Dayton Regional title game, when they led 29-24 through the first 20 minutes.

The Best Offense Is A Good Defense...

During the past 16 seasons, Notre Dame has discovered that a solid defensive effort can almost certainly guarantee a victory. In fact, since the beginning of the 1995-96 season (Notre Dame's first in the BIG EAST Conference), the Fighting Irish have an amazing 231-15 (.939) record when they hold their opponents below 60 points in a game, including victories in 23 contests this season (New Hampshire, Morehead State, IUPUI, Butler, Purdue, Providence, Creighton, Valparaiso, Loyola Marymount, Southeast Missouri State, Marquette, Pittsburgh, Georgetown, St. John's, Villanova, Syracuse, Seton Hall, Rutgers, Cincinnati, Louisville, Utah, Oklahoma, Tennessee).

...But Sometimes You Have To Score If You Want To Win

Not resting solely on its defensive laurels, Notre Dame also seemingly has found the magic mark when it comes to outscoring its opponents. During the past 16 seasons (since University of Notre Dame head women's basketball coach **Muffet McGraw** announced Nov. 11 that three of the country's top high school student-athletes have chosen to continue their academic and athletic careers with the Fighting Irish, each signing a National Letter of Intent to attend Notre Dame beginning in the fall of 2011.

Madison Cable, a 5-11 guard from Mount Lebanon, Pa. (Mount Lebanon High School), Whitney Holloway, a 5-4 guard from Plainfield, III. (Montini Catholic High School) and Markisha Wright, a 6-2 forward from Des Moines, Iowa (Des Moines East High School) all made their official commitments to the Fighting Irish during the early signing period.

All three student-athletes are rated among the top 60 players in the country by various national recruiting services. As a group, this trio currently is a consensus top-20 class by all major recruiting outlets (as high as No. 7 by Blue Star Basketball), giving Notre Dame a Top 25 class for the 15th consecutive year, a streak only two other schools in the country (Connecticut and Tennessee) can match.

A capsule look at the newest additions to the Notre Dame women's basketball program follows:

MADISON CABLE, 5-11, G (Mt. Lebanon, Pa./Mt. Lebanon) Statistics/Records: Beginning fourth year at Mount Lebanon High School (combined record of 89-8, .918) ... career pergame statistical averages of 10.8 points, 5.9 rebounds, 3.6 steals and 3.0 assists ... helped Blue Devils to back-to-back Pennsylvania Class AAAA state championships in 2009 and 2010 (combined record of 60-2), following berth in Class AAAA title game as freshman (2007-08) ... in past two chamjonship seasons, has per-game averages of 13.5 points, 7.0 rebounds, 4.5 steals and 3.5 assists ... enjoyed considerable success on AAU circuit, playing for Western Pennsylvania Bruins ... averaged 26.0 ppg., in 2009-10, following similar productive offensive performances in 2008-09 (22.0 ppg.) and 2007-08 (18.0 ppg.).

Awards/Honors: Sporting News preseason honorable mention All-American (2010-11) ... MaxPreps honorable mention All-American (2010) ... ESPN Rise Underclassman All-America Team (2010) ... first-team all-state (2010) ... 2010 Pittsburgh Tribune-Review Player of the Year ... 2010 ESPN/ WTAE Female Basketball Player of the Year ... two-time first-team all-WPIAL pick (2009, 2010) ... two-time Pittsburgh Post-Gazette Fabulous Five (overall and south side in 2010; south side in 2009) ... first-team all-tournament at 2009 Nike Tournament of Champions ... 52nd by ESPN Hoopgurlz ... 68th by Collegiate Girls Basketball Report (16th among small forwards) ... 76th by All-Star Girls Report (16th among shooting guards) ... 99th by Blue Star Basketball.

WHITNEY HOLLOWAY, 5-4, G (Plainfield, Ill./Montini Catholic) Statistics/Records: Entering fourth year as starter at Montini Catholic High School (combined record of 89-13, .873) ... career per-game statistical averages of 11.0 points, 4.8 assists and 3.6 steals ... led Broncos to first Illinois Class 3A state championship in school history in 2010, following state third-place finish (semifinalist berth) in 2008 ... sparkled on AAU circuit, playing for Full Package/Midwest Elite ... helped Midwest Elite to four titles during summer 2010 AAU season – U.S. Junior Nationals in Washington, D.C., USJN Mid-America Challenge (Champaign, Ill.), USJN Premier Invitational (Cincinnati, Ohio) and USJN Summer Final (Chicaao).

Awards/Honors: Two-time all-state (2010 - first team; 2009 - second team) ... 20th by Collegiate Girls Basketball Report (fourth among point guards) ... 29th by Blue Star Basketball ... 45th by All-Star Girls Report (15th among point guards).

MARKISHA WRIGHT, 6-2, F (Des Moines, Iowa/East)

Statistics/Records: Beginning fourth year at East High School (combined record of 61-10, 859) ... career per-game statistical averages of 11.2 points and 6.3 rebounds ... helped pace Scarlets to Iowa Class 4A state runner-up finish in 2010 ... found great success on AAU circuit, playing for All Iowa Attack ... averaged 12.0 ppg., 11.0 rpg., 3.0 bpg., in AAU play.

Awards/Honors: Sporting News preseason honorable mention All-American (2010-11) ... two-time first-team all-state (2009, 2010) ... 51st by All-Star Girls Report (eighth among centers) ... 53rd by Blue Star Basketball ... 77th by Collegiate Girls Basketball Report (12th among power forwards).

Notre Dame Incoming Class of 2011

 Madison Cable
 5-11, G, Mt. Lebanon, Pa. (Mt. Lebanon)

 Whitney Holloway
 5-4, G, Plainfield, Ill. (Montini Catholic)

 Markisha Wright
 6-2, F, Des Moines, Iowa (East)



Ruth Riley, a three-time All-America center at Notre Dame during her storied career from 1997-2001, and the 2001 consensus national player of the year, was inducted into Notre Dame's Ring of Honor on Nov. 12 during a pre-game ceremony before the Fighting Irish opened their 2010-11 season against New Hampshire at Purcell Pavilion.

A banner honoring Riley's iconic number 00 was unveiled and now permanently hangs in the rafters on the east side of Purcell Pavilion, making her the first women's basketball player added to the Ring of Honor, and the second player overall following last spring's induction of men's basketball All-America forward **Luke Harangody**.

The only player in Notre Dame women's basketball history with 2,000 career points and 1,000 rebounds, Riley ranks as the program's all-time leader in seven categories, including rebounds (1,007), blocked shots (370 - fifth in NCAA history) and field goal percentage (.632 - 11th in NCAA history). What's more, the Macy. Ind., native ranks third in school history with 2,072 points, and holds the Fighting Irish single-game scoring record with 41 points in a January 1998 win over Providence. Riley also played a pivotal role in Notre Dame's run to the 2001 NCAA national championship, earning Final Four Most Outstanding Player honors after scoring 28 points and grabbing 13 rebounds in the title game victory over Purdue, capped by her gamewinning free throws with 5.8 seconds remaining.

A 10-year WNBA veteran (the past four with the San Antonio Silver Stars), two-time WNBA champion and 2004 Olympic gold medalist, Riley was back on campus with the other members of Notre Dame's 2001 championship team for ceremonies honoring the 10th anniversary of that milestone achievement in Fighting Irish athletics history.

Beginning in 2010-11, the Notre Dame Athletics Department plans to honor annually additional former and present men's and women's basketball and volleyball players who have made distinguished and noteworthy contributions during their career while student-athletes at the University. A committee that will consist of Fighting Irish coaches and administrators will be formed to determine future inductees, with men's basketball legend **Austin Carr** becoming the third player to join the Ring of Honor, taking his place on Feb. 26, 2011, at halftime of the Fighting Irish men's basketball team's win over Seton Hall.



1995-96), the Fighting Irish are 153-5 (.968) when they score at least 80 points in a game. The only blemishes on that record are three overtime losses to Texas A&M (88-84) and Michigan State (87-83) in 1995 and UCLA (86-83 in double OT) in 2010, as well as a 106-81 loss to Connecticut in 1998, and an 81-80 loss to DePaul in 2008.

Notre Dame has topped the 80-point mark in 14 games this year (13-1 record) after going 17-0 last season when it scored at least 80 points.

Irish Are The Hottest Ticket In Town

The 2009-10 season saw an unprecedented surge in fan support for Notre Dame women's basketball, as the Fighting Irish set new program records for the highest year-end NCAA attendance ranking (fourth), highest average attendance (8,377 fans per game) and most sellouts (six) in a single season. And, as the old saying goes — "you ain't seen nothin' yet."

For the second consecutive preseason, Notre Dame fans all but exhausted the program's season ticket packages (close to 7,500) and snapped up single-game ducats at a rate that helped the Fighting Irish make short work of their freshly-minted single-season average attendance record in 2010-11.

For the second consecutive year, Notre Dame set a new single-season attendance record, averaging 8,553 fans for its 17 home games this season (fifth in the country according to this week's NCAA attendance report), including sellout crowds of 9,149 for its games against Purdue (Dec. 5), Connecticut (Jan. 8), St. John's (Jan. 23), Rutgers (Feb. 12) and Cincinnati (Feb. 26).

Part of the appeal of Notre Dame women's basketball can be traced to the renovated Purcell Pavilion at the Joyce Center, which has yet another new feature this season with the addition of a four-sided LED video scoreboard high above center court, as well as LED auxiliary scoreboards above all four court-level entrance ramps and at the scorer's table.

McGraw Is Simply Legendary

The announcement on July 10, 2010, may have made it official, but it really only confirmed what Notre Dame fans have known for a very long time — head coach **Muffet McGraw** is a Hall of Famer.

McGraw, the 2001 consensus national coach of the year and winner of more than 600 games in her illustrious career, was one of six people — and the lone coach — named to the 2011 Women's Basketball Hall of Fame Class, as announced in Uncasville, Conn., during the "WNBA vs. USA Basketball: The Stars at the Sun Game" that was televised live nationally on ESPN from Mohegan Sun Arena.

The others in McGraw's Hall of Fame class include former Olympic gold medalists **Ruthie Bolton** (Auburn) and **Vicky Bullett** (Maryland), as well as **Val Ackerman**, the first WNBA president (1996-2005) and first female president of USA Basketball (2005-08), and a pair of three-time All-America players from the pre-NCAA era, **Pearl Moore** (Frances Marion) and **Lometa Odom** (Wayland Baptist). The '11 class offically was introduced at the 2010 State Farm Tip-Off Classic on Nov. 16 at the XL Center in Hartford, Conn., before the Connecticut-Baylor game. The group will be enshrined June 10-12, 2011, during the 13th annual Induction Weekend at the Women's Basketball Hall of Fame in Knoxville, Tenn.

McGraw becomes the first Notre Dame selection for the Women's Basketball Hall of Fame. The Fighting Irish skipper also is the third BIG EAST Conference coach chosen for the honor, joining Rutgers' **C. Vivian Stringer** (2001) and Connecticut's **Geno Auriemma** (2006) in that elite company. First-year Seton Hall head coach **Anne Donovan** also was a member of the Women's Basketball Hall of Fame inaugural class in 1999, going in primarily for her accomplishments as a player at Old Dominion.

McGraw also will be the eighth active college head coach to enter the Women's Basketball Hall of Fame. Besides Stringer and Auriemma, the others on this list are: **Pat Summitt** (1999 -Tennessee), **Van Chancellor** (2001 - LSU), **Tara VanDerveer** (2002 - Stanford), **Sylvia Hatchell** (2004 - North Carolina) and **Andy Landers** (2007 - Georgia).

Oh Captain, My Captain

Senior forward **Becca Bruszewski** and senior guard **Brittany Mallory** are serving as Notre Dame's team captains for the 2010-11 season. Both players received the captain's honor for the first time in their respective careers following a preseason vote by their teammates.

Notre Dame Sets Pace For Pink Zone

Following last year's wildly-successful fundraising efforts for the WBCA's Pink Zone breast cancer initiative, Notre Dame reached even higher this season, as the Fighting Irish have raised a program-record \$130,633 for the initiative, among the most by any Division I school in the country this year. That also lifts Notre Dame's combined Pink Zone fundraising total in the last three years to more than a quarter of a million dollars (nearly \$275,000).

Notre Dame's local Pink Zone drive is led by primary sponsor Saint Joseph Regional Medical Center, with donations divided between the Foundation for Saint Joseph Regional Medical Center's Women's Task Force and the Kay Yow Cancer Fund.

For more information, or to make a donation, please visit the Notre Dame Pink Zone web page at <u>www.UND.com/pinkzone</u>.

Notre Dame on the BIG EAST Conference and NCAA statistical leaderboards

		BI	G EAST - All Games		NCAA Division I	BIG EA	ST - Conference Games Only
Category	F	Rank	Leader	Rank	Leader	Rank	Leader
Scoring (Top 30 BIG EAST / T	op 100 NC	CAA)					
Natalie Novosel	15.1	7	22.8, Maya Moore, UCONN	-	23.7, Kevi Luper, Oral Roberts	14.4, 9	22.1, Maya Moore, UCONN
Skylar Diggins	14.8	9		_		14.3, 10	
Devereaux Peters	11.7	24		_		12.9, 15	
Rebounding (Top 20 BIG EAS	T / Top 10	0 NCA	A)				
Devereaux Peters	7.4	6	10.3, Chelsea Cole, PITT	_	12.4, Courtney Hurt, VCU	7.9, 2	10.6, Chelsea Cole, PITT
Field Goal Percentage (Top 15	5 BIG EAS	T / Top	o 100 NCAA)				
Devereaux Peters	.586	2	.616, Stefanie Dolson, UCONN	I —	.714, Carolyn Swords, Boston College	.621, 1	.621, Devereaux Peters, ND
Becca Bruszewski	.515	11		_		.525, 9	
Assists (Top 15 BIG EAST / To	op 100 NC	AA)					
Skylar Diggins	4.8	5	5.2, Khadijah Rushdan, RU	56	10.2, Courtney Vandersloot, Gonzaga	4.6, 7	6.0, Khadijah Rushdan, RU
Brittany Mallory	2.7	_	-	_		3.1, t-15	-
Free Throw Percentage (Top 1	15 BIG EAS	ST / To	p 100 NCAA)				
Natalie Novosel	.785		.865, Tatiyiana McMorris, MU	-	.936, Emily London, Samford	.755, 15	.933, Tatiyiana McMorris, MU
Skylar Diggins	.725	—	-	_		.765, 14	-
Steals (Top 15 BIG EAST / To	p 100 NCA	۹A)					
Brittany Mallory	2.1	9	2.7, Tia Gibbs, LOU	-	3.7, Kevi Luper, Oral Roberts	2.3, 3	2.7, Sugar Rodgers, GU
Natalie Novosel	2.0	11		-		1.8, t-12	
Skylar Diggins	1.9	14		_		2.0, 8	
Three-Point Percentage (Top	15 BIG EA	ST / To	op 100 NCAA)				
Brittany Mallory			.426, Amanda Burakoski, STJ	_	.497, Cerie Mosgrove, UMass	.468, 1	.468, Brittany Mallory, ND
Blocked Shots (Top 15 BIG E		100 N	CAA)				
Devereaux Peters	1.8		2.6, Kayla Alexander, SU	55	4.7, Louella Tomlinson, Saint Mary's (Calif.)	1.9, 3	2.1, Cole, PITT/Alexander, SU
Assist/Turnover Ratio (Top 15							
Brittany Mallory	1.6	4	2.0, Lorin Dixon, UCONN	—	3.08, Courtney Vandersloot, Gonzaga	1.4, 8	2.0, Maya Moore, UCONN
Skylar Diggins	1.2	-		_		1.2, 15	
Offensive Rebounds (Top 15 I							
Devereaux Peters	-		4.0 Teya Wright, PC	—	not kept	3.4, t-3	3.8, Porche Grant, USF
Defensive Rebounds (Top 15							
Devereaux Peters	4.2	-	6.8, Chelsea Cole, PITT	—	not kept	4.4, 10	6.9, Chelsea Cole, PITT
Conference stats through April 4	// NCAA sta	ats thro	ugh April 2	333 Di	ivision I teams		
bold = BIG EAST leader OR NCA							

Team Statistics

14

-		В	IG EAST - All Games	1	NCAA Division I	BIG EA	ST - Conference Games Only
Category		Rank	Leader	Rank	Leader	Rank	Leader
Scoring Offense	77.2	1	77.2, Notre Dame	11	85.3, Gonzaga	73.0, 2	74.8, Connecticut
Scoring Defense	55.7	3	49.5, Connecticut	30	49.5, Connecticut	55.2, 3	50.9, Connecticut
Scoring Margin	+21.5	2	+26.5, Connecticut	6	+27.4, Connecticut	+17.8, 2	+23.8, Connecticut
FT Percentage	.716 (647-904)	5	.776, Villanova	83	.799, Bowling Green	.698 (279-400), 8	.794, Villanova
FG Percentage	.480 (1075-2238)	2	.494, Connecticut	4	.496, Connecticut	.470 (418-890), 2	.507, Connecticut
FG Pct. Defense	.364 (773-2126)	4	.324, Connecticut	30	.320, Connecticut	.375 (318-848), 3	.325, Connecticut
3-Point FG Pct.	.365 (137-375)	1	.365, Notre Dame	—	.415, Penn State	.387 (53-137), 2	.397, Connecticut
3-Point FG Pct. De	ef269 (162-603)	1	.267, Notre Dame	9	.241, Savannah State	.305 (65-213), 5	.275, Providence
3-Point FG Made	3.6	15	7.6, Villanova	301	9.8, Fresno State	3.3, 15	7.3, Villanova
Rebounding	40.9	3	45.1, Syracuse		not kept	39.2, 3	41.1, Syracuse
Opponent Rebound	ling 32.3	3	29.7, Connecticut		not kept	31.3, 2	29.1, Connecticut
Rebounding Margi	in +8.6	3	+13.4, Syracuse	9	+13.4, Syracuse	+7.9, 2	+11.1, Connecticut
Offensive Rebounds	s 14.8	5	18.1, Syracuse		not kept	14.6, 3	16.4, Syracuse
Defensive Rebound	ls 26.0	4	29.4, Connecticut		not kept	24.7, 2	28.9, Connecticut
Blocked Shots	4.4	5	5.4, West Virginia	44	7.4, Baylor	4.1, 5	5.1, Pittsburgh/West Virginia
Assists	17.3	3	19.4, Connecticut	9	20.1, Gonzaga	15.9, 3	18.6, Connecticut
Steals	12.8	1	12.8, Notre Dame	4	14.4, Oral Roberts	11.8, 1	11.8, Notre Dame
Turnover Margin	+4.6	2	+5.1, Georgetown	16	+8.25, Texas A&M	+4.1, 1	+4.1, Notre Dame
Turnover Average	17.7		not kept	189	11.2, Marist		not kept
Assist/Turnover Ra	atio 1.0	3	1.3, Connecticut	24	1.51, Gonzaga	0.9, 3	1.2, Connecticut
Personal Fouls	16.5		not kept	133	12.1, Wyoming		not kept
Won-Loss Percent	age .816		not kept	18	.973, Connecticut		not kept
				000 0			

Conference stats through April 4 // NCAA stats through April 2 **bold** = BIG EAST leader OR NCAA Top 25 333 Division I teams





Overall Record: 31-7 (Home: 15-2, Away: 8-5, Neutral: 8-0); BIG EAST Conference Record: 13-3 (tie-2nd)

										– – Notre Dame		
Date	ND NR	Opp NR	Opponent	Time	/Result	Streak	Record	BEC	Scorer	Rebounder	Assists	Attendance
Nov. 12	12/12		NEW HAMPSHIRE	W	99-48	W1	1-0		Peters-23	Peters-8	Achonwa-5	8,614
Nov. 15	12/12		MOREHEAD STATE	W	91-28	W2	2-0		McBride-14	Bruszewski-7	Diggins-8	7,763
Nov. 18	12/12	15/15	(1) UCLA	L	83-86 (2ot)	L1	2-1		Diggins-22	Bruszewski-13	Diggins-5	7,824
Nov. 21	12/12	9/10	at Kentucky ^{FSS}	L	76-81	L2	2-2		Novosel-21	Achonwa-13	McBride-4	6,794
Nov. 26	18/16		(2) IUPUI	W	95-29	W1	3-2		Peters-18	Solomon-12	Diggins-7	8,848
Nov. 27	18/16		(2) WAKE FOREST	W	92-69	W2	4-2		Novosel-23	Bruszewski-7	Bruszewski-4	8,294
Nov. 28	18/16		(2) BUTLER	W	85-54	W3	5-2		Novosel-20	Peters-7	Diggins-7	8,279
Dec. 1	16/16	2/3	at Baylor	L	65-76	L1	5-3		Diggins-21	Solomon-9	Diggins-5	7,239
Dec. 5	16/16		PURDUE ^{ESPN2}	W	72-51	W1	6-3		Novosel-16	Peters-9	Diggins-6	9,149 (s)
Dec. 8	18/18		 at Providence 	W	79-43	W2	7-3	1-0	Achonwa-13	Solomon-10	Peters-4	179
Dec. 11	18/18		CREIGHTON	W	91-54	W3	8-3		Diggins-18	two with 6	Mallory-7	8,848
Dec. 20	17/16		at Valparaiso	W	94-43	W4	9-3		Novosel-18	Achonwa-7	Diggins-5	1,877
Dec. 29	16/14		(3) vs. Gonzaga	W	70-61	W5	10-3		Novosel-27	Diggins-11	Diggins-5	1,352
Dec. 30	16/14		(3) vs. Loyola Marymount	W	91-47	W6	11-3		McBride-20	three with 6	Turner-6	1,026
Jan. 2	16/14		SE MISSOURI STATE	W	97-21	W7	12-3		Diggins-18	Peters-13	Diggins-7	8,653
Jan. 5	13/12		 at Marquette 	W	73-55	W8	13-3	2-0	Peters-18	Peters-8	Diggins-4	1,300
Jan. 8	13/12	2/2	 CONNECTICUT^{CBS} 	L	76-79	L1	13-4	2-1	Peters-17	Peters-11	two with 5	9,149 (s)
Jan. 12	12/12		 LOUISVILLE 	W	80-60	W1	14-4	3-1	two with 14	Achonwa-9	two with 5	8,058
Jan. 15	12/12		 at Pittsburgh 	W	82-50	W2	15-4	4-1	Diggins-20	Peters-10	Diggins-5	2,650
Jan. 18	11/10	16/17	 GEORGETOWN^{CBS C} 	W	80-58	W3	16-4	5-1	Diggins-22	Peters-12	Diggins-6	8,614
Jan. 23	11/10	RV/23	 ST. JOHN'S^{ESPNU} 	W	69-36	W4	17-4	6-1	Bruszewski-19	Peters-10	Diggins-6	9,149 (s)
Jan. 29	9/9		 at Villanova 	W	58-43	W5	18-4	7-1	Peters-20	Bruszewski-10	Diggins-4	2,327
Feb. 1	8/8	RV/25	 SYRACUSE 	W	71-48	W6	19-4	8-1	Peters-15	Peters-11	Diggins-5	7,797
Feb. 5	8/8		 at South Florida 	W	76-68	W7	20-4	9-1	Novosel-19	two with 8	Bruszewski-5	1,393
Feb. 8	8/8		 SETON HALL 	W	89-38	W8	21-4	10-1	Novosel-16	three with 6	Diggins-7	8,072
Feb. 12	8/8		 RUTGERS 	W	71-49	W9	22-4	11-1	Peters-21	Peters-6	Mallory-10	9,149 (s)
Feb. 19	8/8	2/2	• at ConnecticutBIG EAST TV	L	57-78	L1	22-5	11-2	Diggins-22	Peters-8	two with 2	10,167 (s)
Feb. 22	8/7	19/18	 at West Virginia^{CBS C} 	W	72-60	W1	23-5	12-2	Novosel-22	Bruszewski-9	Diggins-7	2,593
Feb. 26	8/7		CINCINNATI	W	66-48	W2	24-5	13-2	three with 12	Peters-10	Mallory-3	9,149 (s)
Feb. 28	7/7	12/11	• at DePaul ^{CBS C}	L	69-70	L1	24-6	13-3	Diggins-18	Peters-8	two with 4	4,001 (s)
				-								.,
		Dionsnip (Ha	artford, Conn. – XL Cent	_	CO 50	14/4	05.0		Datam 10	During and the 10	Diamine 4	0.104
March 6		0/10	vs. Louisville	W	63-53	W1	25-6		Peters-19	Bruszewski-10	Diggins-4	8,104
March 7		9/13	vs. DePaulespou	W	71-67	W2	26-6		Diggins-19	two with 9	Diggins-4	9,260
March 8	10/7	1/1	at Connecticut ^{ESPN}	L	64-73	L1	26-7		Novosel-17	Achonwa-10	Diggins-5	10,202
NCAA D	ayton Re	gion – Firs	t & Second Rounds (Salt	Lake	e City, Utah – I	Huntsma	n Center)					
March 1	9 9/7		at Utah ESPN2	W	67-54	W1	27-7		two with 20	two with 6	Bruszewski-6	2,366
March 2	1 9/7		vs. Temple	W	77-64	W2	28-7		two with 17	Peters-12	Diggins-7	1,567
NCAA D	avton Re	qional (Dav	ton, Ohio – University o	f Dav	ton Arena)							
March 2		21/20	vs. Oklahoma ^{ESPN}	W	78-53	W3	29-7		Mallory-20	Peters-13	Diggins-12	8,867
March 2		4/4	vs. Tennessee	W	73-59	W4	30-7		Diggins-24	Bruszewski-8	Novosel-5	5,708
	lomen'e l	Final Four ()	ndianapolis, Ind. – Cons	eco I	ieldhouse)							
April 3	9/7	1/1	vs. Connecticut ^{ESPN}	W	72-63	W5	31-7		Diggins-28	Bruszewski-8	Diggins-6	16,421
April 5	9/7 9/7	7/8	vs. Texas A&M ^{ESPN}	vv	8:30 p.m. ET	VV.J	01-1		2199113-20	DI U32CW3NI-0	Diggins-0	10,421
April 3	3/1	1/0	V3. 10703 MOIVI		0.00 p.m. ∈1							

• = indicates BIG EAST Conference game

NR = national ranking (listed as Associated Press/ESPN-USA Today)

(s) = indicates sellout crowd

(1) = Super Six Series (Notre Dame, Ind.)

(2) = WBCA Classic (Notre Dame, Ind.)

(3) = State Farm Holiday Hoops Classic (Seattle, Wash.) FSS = Game televised live on Fox Sports South (simulcast on WHME-TV Ch. 46 in South Bend)

CBS CS = Games televised live on CBS College Sports

BIG EAST TV = Game televised live as part of BIG EAST Network syndicated package

NOTE: All regular-season home games not scheduled for commercial TV were webcast live at UND.com

All times listed are Eastern and are subject to change

Home games listed in ALL CAPS and played inside Purcell Pavilion at the Joyce Center (capacity 9,149)



2010-11 ATTENDANCE

High

16,421 (4/3-UConn)

10,202 (3/8-UConn)

16,421 (4/3-UConn)

9,149 (five times)

Avg.

6,600

8,553

4,084

6,538

Totals

250,802

145,409

53,088

52,305

All Games:

Home:

Away:

Neutral:

///;*{EII/!*///

2010-11 Statistics

All Games: 31	All Games: 31-7 (Home: 15-2, Away: 8-5, Neutral: 8-0) (x - no longer with team)															ı team)			
Player	GP-GS	MinAvg.	FG-A	Pct.	3FG-A	Pct.	FT-A	Pct.	OR	DR	Tot.	Avg.	PF-DQ	Α	Т	В	S	Pts.	Avg.
Novosel, Natalie	38-38	1075-28.3	182-404	.450	31-74	.419	179-228	.785	46	107	153	4.0	60-1	75	98	11	75	574	15.1
Diggins, Skylar	38-37	1187-31.2	195-449	.434	35-103	.340	137-189	.725	41	112	153	4.0	72-0	183	149	17	71	562	14.8
Peters, Devereaux	38-38	917-24.1	187-319	.586	0-0	.000	70-95	.737	123	159	282	7.4	92-3	62	70	67	66	444	11.7
Bruszewski, Becca	38-38	959-25.2	140-272	.515	0-8	.000	62-93	.667	62	143	205	5.4	98-3	59	76	18	39	342	9.0
McBride, Kayla	19-4	452-23.8	68-122	.557	4-17	.235	25-29	.862	20	43	63	3.3	22-0	29	33	3	18	165	8.7
Mallory, Brittany	36-34	984-27.3	82-188	.436	44-108	.407	49-66	.742	19	63	82	2.3	74-1	98	61	1	75	257	7.1
Achonwa, Natalie	38-0	703-18.5	112-197	.569	2-4	.500	44-77	.571	85	122	207	5.4	68-1	44	64	17	31	270	7.1
x-Solomon, Erica	12-0	166-13.8	28-59	.475	0-0	.000	21-29	.724	22	33	55	4.6	24-1	12	16	13	18	77	6.4
Turner, Kaila	38-0	611-16.1	31-102	.304	19-59	.322	22-27	.815	4	39	43	1.1	43-0	64	50	1	31	103	2.7
Miller, Fraderica	32-0	308-9.6	22-50	.440	0-0	.000	19-31	.613	26	39	65	2.0	44-0	23	25	2	47	63	2.0
Braker, Ariel	26-0	149-5.7	12-34	.353	0-0	.000	17-36	.472	25	31	56	2.2	17-0	7	9	14	13	41	1.6
Forr, Mary	20-1	95-4.8	14-30	.467	0-0	.000	1-2	.500	7	7	14	0.7	11-0	3	6	2	0	29	1.5
Badway, Veronica	17-0	44-2.6	2-12	.167	2-2	1.000	1-2	.500	1	2	3	0.2	1-0	0	4	0	1	7	0.4
Team									83	89	172	4.5			12				
Notre Dame	38	7650	1075-2238	.480	137-375	.365	647-904	.716	564	989	1553	40.9	626-10	659	673	166	485	2934	77.2
Opponents	38	7650	773-2126	.364	162-603	.269	409-623	.657	486	743	1229	32.3	718-15	428	846	106	323	2117	55.7

BIG EAST Games Only: 13-3 (Home: 7-1, Away: 6-2)

	MinAvg.	=																i team)
0 10		FG-A	Pct.	3FG-A	Pct.	FT-A	Pct.	OR	DR	Tot.	Avg.	PF-DQ	Α	Т	В	S	Pts.	Avg.
6-16	470-29.4	73-169	.432	8-22	.364	77-102	.755	19	48	67	4.2	22-0	31	38	4	29	231	14.4
6-15	507-31.7	71-179	.397	12-39	.308	75-98	.765	21	55	76	4.8	34-0	73	63	6	32	229	14.3
6-16	425-26.6	87-140	.621	0-0	.000	32-44	.727	55	71	126	7.9	38-0	25	29	30	28	206	12.9
1-0	19-19.0	4-10	.400	0-0	.000	3-6	.500	6	4	10	10.0	2-0	3	2	2	5	11	11.0
6-16	419-26.2	64-122	.525	0-2	.000	27-41	.659	25	54	79	4.9	44-1	22	28	13	17	155	9.7
6-16	466-29.1	41-82	.500	22-47	.468	17-24	.708	8	25	33	2.1	36-0	49	34	1	36	121	7.6
6-0	283-17.7	41-80	.513	1-3	.333	23-42	.548	30	49	79	4.9	26-0	15	23	5	6	106	6.6
5-0	104-20.8	11-20	.550	1-1	1.000	5-6	.833	5	12	17	3.4	11-0	6	12	0	2	28	5.6
6-0	259-16.2	14-45	.311	9-23	.391	8-10	.800	2	18	20	1.3	21-0	20	29	1	11	45	2.8
8-1	40-5.0	5-11	.455	0-0	.000	1-2	.500	4	3	7	0.9	5-0	0	2	0	0	11	1.4
15-0	130-8.7	7-20	.350	0-0	.000	6-12	.500	12	12	24	1.6	16-0	9	14	0	17	20	1.3
4-0	63-4.5	0-7	.000	0-0	.000	5-13	.385	8	12	20	1.4	12-0	2	4	3	5	5	0.4
6-0	15-2.5	0-5	.000	0-0	.000	0-0	.000	0	0	0	0.0	0-0	0	1	0	0	0	0.0
								38	32	70	4.4			6				
16	3200	418-890	.470	53-137	.387	279-400	.698	233	395	628	39.2	267-1	255	285	65	188 -	1168	73.0
16	3200	318-848	.375	65-213	.305	182-279	.652	198	302	500	31.3	308-4	194	351	53	147	883	55.2
	3-16 $1-0$ $3-16$ $6-0$ $5-0$ $6-0$ $3-1$ $5-0$ $4-0$ $3-0$	5-16 425-26.6 1-0 19-19.0 3-16 419-26.2 3-16 466-29.1 6-0 283-17.7 5-0 104-20.8 6-0 259-16.2 3-1 40-5.0 5-0 130-8.7 4-0 63-4.5 3-0 15-2.5 16 3200	5-16 425-26.6 87-140 1-0 19-19.0 4-10 3-16 419-26.2 64-122 3-16 466-29.1 41-82 6-0 283-17.7 41-80 5-0 104-20.8 11-20 6-0 259-16.2 14-45 3-1 40-5.0 5-11 5-0 130-8.7 7-20 4-0 63-4.5 0-7 3-0 15-2.5 0-5 16 3200 418-890	5-16 425-26.6 87-140 .621 1-0 19-19.0 4-10 .400 3-16 419-26.2 64-122 .525 3-16 466-29.1 41-82 .500 6-0 283-17.7 41-80 .513 5-0 104-20.8 11-20 .550 6-0 259-16.2 14-45 .311 3-1 40-5.0 5-11 .455 5-0 130-8.7 7-20 .350 4-0 63-4.5 0-7 .000 3-0 15-2.5 0-5 .000	5-16 425-26.6 87-140 .621 0-0 1-0 19-19.0 4-10 .400 0-0 3-16 419-26.2 64-122 .525 0-2 3-16 466-29.1 41-82 .500 22-47 6-0 283-17.7 41-80 .513 1-3 5-0 104-20.8 11-20 .550 1-1 6-0 259-16.2 14-45 .311 9-23 3-1 40-5.0 5-11 .455 0-0 5-0 130-8.7 7-20 .350 0-0 4-0 63-4.5 0-7 .000 0-0 6-0 15-2.5 0-5 .000 0-0	5-16 425-26.6 87-140 .621 0-0 .000 1-0 19-19.0 4-10 .400 0-0 .000 3-16 419-26.2 64-122 .525 0-2 .000 3-16 466-29.1 41-82 .500 22-47 .468 6-0 283-17.7 41-80 .513 1-3 .333 5-0 104-20.8 11-20 .550 1-1 1.000 6-0 259-16.2 14-45 .311 9-23 .391 3-1 40-5.0 5-11 .455 0-0 .000 5-0 130-8.7 7-20 .350 0-0 .000 5-0 130-8.7 7-20 .350 0-0 .000 6-0 15-2.5 0-5 .000 0-0 .000 6-0 15-2.5 0-5 .000 0-0 .000	5-16 425-26.6 87-140 .621 0-0 .000 32-44 1-0 19-19.0 4-10 .400 0-0 .000 3-6 3-16 419-26.2 64-122 .525 0-2 .000 27-41 3-16 466-29.1 41-82 .500 22-47 .468 17-24 6-0 283-17.7 41-80 .513 1-3 .333 23-42 5-0 104-20.8 11-20 .550 1-1 1.000 5-6 6-0 259-16.2 14-45 .311 9-23 .391 8-10 3-1 40-5.0 5-11 .455 0-0 .000 1-2 5-0 130-8.7 7-20 .350 0-0 .000 6-12 4-0 63-4.5 0-7 .000 0-0 .000 5-13 6-0 15-2.5 0-5 .000 0-0 .000 0-0	3-16 425-26.6 87-140 .621 0-0 .000 32-44 .727 1-0 19-19.0 4-10 .400 0-0 .000 3-6 .500 3-16 419-26.2 64-122 .525 0-2 .000 27-41 .659 3-16 466-29.1 41-82 .500 22-47 .468 17-24 .708 6-0 283-17.7 41-80 .513 1-3 .333 23-42 .548 5-0 104-20.8 11-20 .550 1-1 1.000 5-6 .833 6-0 259-16.2 14-45 .311 9-23 .391 8-10 .800 3-1 40-5.0 5-11 .455 0-0 .000 1-2 .500 5-0 130-8.7 7-20 .350 0-0 .000 6-12 .500 4-0 63-4.5 0-7 .000 0-0 .000 5-13 .385 6-0 15-2.5 <td< td=""><td>3-16 425-26.6 87-140 .621 0-0 .000 32-44 .727 55 1-0 19-19.0 4-10 .400 0-0 .000 3-6 .500 6 3-16 419-26.2 64-122 .525 0-2 .000 27-41 .659 25 3-16 466-29.1 41-82 .500 22-47 .468 17-24 .708 8 6-0 283-17.7 41-80 .513 1-3 .333 23-42 .548 30 5-0 104-20.8 11-20 .550 1-1 1.000 5-6 .833 5 6-0 259-16.2 14-45 .311 9-23 .391 8-10 .800 2 3-1 40-5.0 5-11 .455 0-0 .000 1-2 .500 4 5-0 130-8.7 7-20 .350 0-0 .000 6-12 .500 12 4-0 63-4.5 0-7 <</td><td>3-16 425-26.6 87-140 .621 0-0 .000 32-44 .727 55 71 1-0 19-19.0 4-10 .400 0-0 .000 3-6 .500 6 4 3-16 419-26.2 64-122 .525 0-2 .000 27-41 .659 25 54 3-16 466-29.1 41-82 .500 22-47 .468 17-24 .708 8 25 6-0 283-17.7 41-80 .513 1-3 .333 23-42 .548 30 49 5-0 104-20.8 11-20 .550 1-1 1.000 5-6 .833 5 12 6-0 259-16.2 14-45 .311 9-23 .391 8-10 .800 2 18 3-1 40-5.0 5-11 .455 0-0 .000 1-2 .500 4 3 5-0 130-8.7 7-20 .350 0-0 .000 6-12 .500 12 12 4-0 63-4.5 0-7 <</td><td>3-16 425-26.6 87-140 .621 0-0 .000 32-44 .727 55 71 126 1-0 19-19.0 4-10 .400 0-0 .000 3-6 .500 6 4 10 3-16 419-26.2 64-122 .525 0-2 .000 27-41 .659 25 54 79 3-16 466-29.1 41-82 .500 22-47 .468 17-24 .708 8 25 33 6-0 283-17.7 41-80 .513 1-3 .333 23-42 .548 30 49 79 5-0 104-20.8 11-20 .550 1-1 1.000 5-6 .833 5 12 17 6-0 259-16.2 14-45 .311 9-23 .391 8-10 .800 2 18 20 3-1 40-5.0 5-11 .455 0-0 .000 1-2 .500 12 12 24 4-0 63-4.5 0-7 .000 0-0 .000 5-13<td>3-16 425-26.6 87-140 .621 0-0 .000 32-44 .727 55 71 126 7.9 1-0 19-19.0 4-10 .400 0-0 .000 3-6 .500 6 4 10 10.0 3-16 419-26.2 64-122 .525 0-2 .000 27-41 .659 25 54 79 4.9 3-16 466-29.1 41-82 .500 22-47 .468 17-24 .708 8 25 33 2.1 6-0 283-17.7 41-80 .513 1-3 .333 23-42 .548 30 49 79 4.9 5-0 104-20.8 11-20 .550 1-1 1.000 5-6 .833 5 12 17 3.4 6-0 259-16.2 14-45 .311 9-23 .391 8-10 .800 2 18 20 1.3 3-1 40-5.0 5-11 .455 0-0 .000 1-2 .500 12 12 24 1.6</td><td>3-16 425-26.6 87-140 .621 0-0 .000 32-44 .727 55 71 126 7.9 38-0 1-0 19-19.0 4-10 .400 0-0 .000 3-6 .500 6 4 10 10.0 2-0 3-16 419-26.2 64-122 .525 0-2 .000 27-41 .659 25 54 79 4.9 44-1 3-16 466-29.1 41-82 .500 22-47 .468 17-24 .708 8 25 33 2.1 36-0 6-0 283-17.7 41-80 .513 1-3 .333 23-42 .548 30 49 79 4.9 26-0 5-0 104-20.8 11-20 .550 1-1 1.000 5-6 .833 5 12 17 3.4 11-0 6-0 259-16.2 14-45 .311 9-23 .391 8-10 .800 2 18 20 1.3 21-0 3-1 40-5.0 5-11 .455 0-0<</td><td>3-16 425-26.6 87-140 .621 0-0 .000 32-44 .727 55 71 126 7.9 38-0 25 1-0 19-19.0 4-10 .400 0-0 .000 3-6 .500 6 4 10 10.0 2-0 3 3-16 419-26.2 64-122 .525 0-2 .000 27-41 .659 25 54 79 4.9 44-1 22 3-16 466-29.1 41-82 .500 22-47 .468 17-24 .708 8 25 33 2.1 36-0 49 6-0 283-17.7 41-80 .513 1-3 .333 23-42 .548 30 49 79 4.9 26-0 15 5-0 104-20.8 11-20 .550 1-1 1.000 5-6 .833 5 12 17 3.4 11-0 6 6-0 259-16.2 14-45 .311 9-23 .391 8-10 .800 2 18 20 1.3 21-0 <t< td=""><td>3-16 425-26.6 87-140 .621 0-0 .000 32-44 .727 55 71 126 7.9 38-0 25 29 1-0 19-19.0 4-10 .400 0-0 .000 3-6 .500 6 4 10 10.0 2-0 3 2 3-16 419-26.2 64-122 .525 0-2 .000 27-41 .659 25 54 79 4.9 44-1 22 28 3-16 466-29.1 41-82 .500 22-47 .468 17-24 .708 8 25 33 2.1 36-0 49 34 6-0 283-17.7 41-80 .513 1-3 .333 23-42 .548 30 49 79 4.9 26-0 15 23 6-0 259-16.2 14-45 .311 9-23 .391 8-10 .800 2 18 20 1.3 21-0 20 29 3-1 40-5.0 5-11 .455 0-0 .000 1-2 .500<!--</td--><td>3-16 425-26.6 87-140 .621 0-0 .000 32-44 .727 55 71 126 7.9 38-0 25 29 30 1-0 19-19.0 4-10 .400 0-0 .000 3-6 .500 6 4 10 10.0 2-0 3 2 2 3-16 419-26.2 64-122 .525 0-2 .000 27-41 .659 25 54 79 4.9 44-1 22 28 13 3-16 466-29.1 41-82 .500 22-47 .468 17-24 .708 8 25 33 2.1 36-0 49 34 1 6-0 283-17.7 41-80 .513 1-3 .333 23-42 .548 30 49 79 4.9 26-0 15 23 5 5-0 104-20.8 11-20 .550 1-1 1.000 5-6 .833 5 12 17 3.4 11-0 6 12 0 6-0 259-16.2</td><td>3-16 425-26.6 87-140 .621 0-0 .000 32-44 .727 55 71 126 7.9 38-0 25 29 30 28 1-0 19-19.0 4-10 .400 0-0 .000 3-6 .500 6 4 10 10.0 2-0 3 2 2 5 3-16 419-26.2 64-122 .525 0-2 .000 27-41 .659 25 54 79 4.9 44-1 22 28 13 17 3-16 466-29.1 41-82 .500 22-47 .468 17-24 .708 8 25 33 2.1 36-0 49 34 1 36 6-0 283-17.7 41-80 .513 1-3 .333 23-42 .548 30 49 79 4.9 26-0 15 23 5 6 5-0 104-20.8 11-20 .550 1-1 1.000 5-6 .833 5 12 17 3.4 11-0 6 12</td><td>3-16 425-26.6 87-140 .621 0-0 .000 32-44 .727 55 71 126 7.9 38-0 25 29 30 28 206 1-0 19-19.0 4-10 .400 0-0 .000 3-6 .500 6 4 10 10.0 2-0 3 2 2 5 11 3-16 419-26.2 64-122 .525 0-2 .000 27-41 .659 25 54 79 4.9 44-1 22 28 13 17 155 3-16 466-29.1 41-82 .500 22-47 .468 17-24 .708 8 25 33 2.1 36-0 49 34 1 36 121 6-0 283-17.7 41-80 .513 1-3 .333 23-42 .548 30 49 79 4.9 26-0 15 23 5 6 106 5-0 104-20.8 11-20 .550 1-1 1.000 5-6 .833 5 12</td></td></t<></td></td></td<>	3-16 425-26.6 87-140 .621 0-0 .000 32-44 .727 55 1-0 19-19.0 4-10 .400 0-0 .000 3-6 .500 6 3-16 419-26.2 64-122 .525 0-2 .000 27-41 .659 25 3-16 466-29.1 41-82 .500 22-47 .468 17-24 .708 8 6-0 283-17.7 41-80 .513 1-3 .333 23-42 .548 30 5-0 104-20.8 11-20 .550 1-1 1.000 5-6 .833 5 6-0 259-16.2 14-45 .311 9-23 .391 8-10 .800 2 3-1 40-5.0 5-11 .455 0-0 .000 1-2 .500 4 5-0 130-8.7 7-20 .350 0-0 .000 6-12 .500 12 4-0 63-4.5 0-7 <	3-16 425-26.6 87-140 .621 0-0 .000 32-44 .727 55 71 1-0 19-19.0 4-10 .400 0-0 .000 3-6 .500 6 4 3-16 419-26.2 64-122 .525 0-2 .000 27-41 .659 25 54 3-16 466-29.1 41-82 .500 22-47 .468 17-24 .708 8 25 6-0 283-17.7 41-80 .513 1-3 .333 23-42 .548 30 49 5-0 104-20.8 11-20 .550 1-1 1.000 5-6 .833 5 12 6-0 259-16.2 14-45 .311 9-23 .391 8-10 .800 2 18 3-1 40-5.0 5-11 .455 0-0 .000 1-2 .500 4 3 5-0 130-8.7 7-20 .350 0-0 .000 6-12 .500 12 12 4-0 63-4.5 0-7 <	3-16 425-26.6 87-140 .621 0-0 .000 32-44 .727 55 71 126 1-0 19-19.0 4-10 .400 0-0 .000 3-6 .500 6 4 10 3-16 419-26.2 64-122 .525 0-2 .000 27-41 .659 25 54 79 3-16 466-29.1 41-82 .500 22-47 .468 17-24 .708 8 25 33 6-0 283-17.7 41-80 .513 1-3 .333 23-42 .548 30 49 79 5-0 104-20.8 11-20 .550 1-1 1.000 5-6 .833 5 12 17 6-0 259-16.2 14-45 .311 9-23 .391 8-10 .800 2 18 20 3-1 40-5.0 5-11 .455 0-0 .000 1-2 .500 12 12 24 4-0 63-4.5 0-7 .000 0-0 .000 5-13 <td>3-16 425-26.6 87-140 .621 0-0 .000 32-44 .727 55 71 126 7.9 1-0 19-19.0 4-10 .400 0-0 .000 3-6 .500 6 4 10 10.0 3-16 419-26.2 64-122 .525 0-2 .000 27-41 .659 25 54 79 4.9 3-16 466-29.1 41-82 .500 22-47 .468 17-24 .708 8 25 33 2.1 6-0 283-17.7 41-80 .513 1-3 .333 23-42 .548 30 49 79 4.9 5-0 104-20.8 11-20 .550 1-1 1.000 5-6 .833 5 12 17 3.4 6-0 259-16.2 14-45 .311 9-23 .391 8-10 .800 2 18 20 1.3 3-1 40-5.0 5-11 .455 0-0 .000 1-2 .500 12 12 24 1.6</td> <td>3-16 425-26.6 87-140 .621 0-0 .000 32-44 .727 55 71 126 7.9 38-0 1-0 19-19.0 4-10 .400 0-0 .000 3-6 .500 6 4 10 10.0 2-0 3-16 419-26.2 64-122 .525 0-2 .000 27-41 .659 25 54 79 4.9 44-1 3-16 466-29.1 41-82 .500 22-47 .468 17-24 .708 8 25 33 2.1 36-0 6-0 283-17.7 41-80 .513 1-3 .333 23-42 .548 30 49 79 4.9 26-0 5-0 104-20.8 11-20 .550 1-1 1.000 5-6 .833 5 12 17 3.4 11-0 6-0 259-16.2 14-45 .311 9-23 .391 8-10 .800 2 18 20 1.3 21-0 3-1 40-5.0 5-11 .455 0-0<</td> <td>3-16 425-26.6 87-140 .621 0-0 .000 32-44 .727 55 71 126 7.9 38-0 25 1-0 19-19.0 4-10 .400 0-0 .000 3-6 .500 6 4 10 10.0 2-0 3 3-16 419-26.2 64-122 .525 0-2 .000 27-41 .659 25 54 79 4.9 44-1 22 3-16 466-29.1 41-82 .500 22-47 .468 17-24 .708 8 25 33 2.1 36-0 49 6-0 283-17.7 41-80 .513 1-3 .333 23-42 .548 30 49 79 4.9 26-0 15 5-0 104-20.8 11-20 .550 1-1 1.000 5-6 .833 5 12 17 3.4 11-0 6 6-0 259-16.2 14-45 .311 9-23 .391 8-10 .800 2 18 20 1.3 21-0 <t< td=""><td>3-16 425-26.6 87-140 .621 0-0 .000 32-44 .727 55 71 126 7.9 38-0 25 29 1-0 19-19.0 4-10 .400 0-0 .000 3-6 .500 6 4 10 10.0 2-0 3 2 3-16 419-26.2 64-122 .525 0-2 .000 27-41 .659 25 54 79 4.9 44-1 22 28 3-16 466-29.1 41-82 .500 22-47 .468 17-24 .708 8 25 33 2.1 36-0 49 34 6-0 283-17.7 41-80 .513 1-3 .333 23-42 .548 30 49 79 4.9 26-0 15 23 6-0 259-16.2 14-45 .311 9-23 .391 8-10 .800 2 18 20 1.3 21-0 20 29 3-1 40-5.0 5-11 .455 0-0 .000 1-2 .500<!--</td--><td>3-16 425-26.6 87-140 .621 0-0 .000 32-44 .727 55 71 126 7.9 38-0 25 29 30 1-0 19-19.0 4-10 .400 0-0 .000 3-6 .500 6 4 10 10.0 2-0 3 2 2 3-16 419-26.2 64-122 .525 0-2 .000 27-41 .659 25 54 79 4.9 44-1 22 28 13 3-16 466-29.1 41-82 .500 22-47 .468 17-24 .708 8 25 33 2.1 36-0 49 34 1 6-0 283-17.7 41-80 .513 1-3 .333 23-42 .548 30 49 79 4.9 26-0 15 23 5 5-0 104-20.8 11-20 .550 1-1 1.000 5-6 .833 5 12 17 3.4 11-0 6 12 0 6-0 259-16.2</td><td>3-16 425-26.6 87-140 .621 0-0 .000 32-44 .727 55 71 126 7.9 38-0 25 29 30 28 1-0 19-19.0 4-10 .400 0-0 .000 3-6 .500 6 4 10 10.0 2-0 3 2 2 5 3-16 419-26.2 64-122 .525 0-2 .000 27-41 .659 25 54 79 4.9 44-1 22 28 13 17 3-16 466-29.1 41-82 .500 22-47 .468 17-24 .708 8 25 33 2.1 36-0 49 34 1 36 6-0 283-17.7 41-80 .513 1-3 .333 23-42 .548 30 49 79 4.9 26-0 15 23 5 6 5-0 104-20.8 11-20 .550 1-1 1.000 5-6 .833 5 12 17 3.4 11-0 6 12</td><td>3-16 425-26.6 87-140 .621 0-0 .000 32-44 .727 55 71 126 7.9 38-0 25 29 30 28 206 1-0 19-19.0 4-10 .400 0-0 .000 3-6 .500 6 4 10 10.0 2-0 3 2 2 5 11 3-16 419-26.2 64-122 .525 0-2 .000 27-41 .659 25 54 79 4.9 44-1 22 28 13 17 155 3-16 466-29.1 41-82 .500 22-47 .468 17-24 .708 8 25 33 2.1 36-0 49 34 1 36 121 6-0 283-17.7 41-80 .513 1-3 .333 23-42 .548 30 49 79 4.9 26-0 15 23 5 6 106 5-0 104-20.8 11-20 .550 1-1 1.000 5-6 .833 5 12</td></td></t<></td>	3-16 425-26.6 87-140 .621 0-0 .000 32-44 .727 55 71 126 7.9 1-0 19-19.0 4-10 .400 0-0 .000 3-6 .500 6 4 10 10.0 3-16 419-26.2 64-122 .525 0-2 .000 27-41 .659 25 54 79 4.9 3-16 466-29.1 41-82 .500 22-47 .468 17-24 .708 8 25 33 2.1 6-0 283-17.7 41-80 .513 1-3 .333 23-42 .548 30 49 79 4.9 5-0 104-20.8 11-20 .550 1-1 1.000 5-6 .833 5 12 17 3.4 6-0 259-16.2 14-45 .311 9-23 .391 8-10 .800 2 18 20 1.3 3-1 40-5.0 5-11 .455 0-0 .000 1-2 .500 12 12 24 1.6	3-16 425-26.6 87-140 .621 0-0 .000 32-44 .727 55 71 126 7.9 38-0 1-0 19-19.0 4-10 .400 0-0 .000 3-6 .500 6 4 10 10.0 2-0 3-16 419-26.2 64-122 .525 0-2 .000 27-41 .659 25 54 79 4.9 44-1 3-16 466-29.1 41-82 .500 22-47 .468 17-24 .708 8 25 33 2.1 36-0 6-0 283-17.7 41-80 .513 1-3 .333 23-42 .548 30 49 79 4.9 26-0 5-0 104-20.8 11-20 .550 1-1 1.000 5-6 .833 5 12 17 3.4 11-0 6-0 259-16.2 14-45 .311 9-23 .391 8-10 .800 2 18 20 1.3 21-0 3-1 40-5.0 5-11 .455 0-0<	3-16 425-26.6 87-140 .621 0-0 .000 32-44 .727 55 71 126 7.9 38-0 25 1-0 19-19.0 4-10 .400 0-0 .000 3-6 .500 6 4 10 10.0 2-0 3 3-16 419-26.2 64-122 .525 0-2 .000 27-41 .659 25 54 79 4.9 44-1 22 3-16 466-29.1 41-82 .500 22-47 .468 17-24 .708 8 25 33 2.1 36-0 49 6-0 283-17.7 41-80 .513 1-3 .333 23-42 .548 30 49 79 4.9 26-0 15 5-0 104-20.8 11-20 .550 1-1 1.000 5-6 .833 5 12 17 3.4 11-0 6 6-0 259-16.2 14-45 .311 9-23 .391 8-10 .800 2 18 20 1.3 21-0 <t< td=""><td>3-16 425-26.6 87-140 .621 0-0 .000 32-44 .727 55 71 126 7.9 38-0 25 29 1-0 19-19.0 4-10 .400 0-0 .000 3-6 .500 6 4 10 10.0 2-0 3 2 3-16 419-26.2 64-122 .525 0-2 .000 27-41 .659 25 54 79 4.9 44-1 22 28 3-16 466-29.1 41-82 .500 22-47 .468 17-24 .708 8 25 33 2.1 36-0 49 34 6-0 283-17.7 41-80 .513 1-3 .333 23-42 .548 30 49 79 4.9 26-0 15 23 6-0 259-16.2 14-45 .311 9-23 .391 8-10 .800 2 18 20 1.3 21-0 20 29 3-1 40-5.0 5-11 .455 0-0 .000 1-2 .500<!--</td--><td>3-16 425-26.6 87-140 .621 0-0 .000 32-44 .727 55 71 126 7.9 38-0 25 29 30 1-0 19-19.0 4-10 .400 0-0 .000 3-6 .500 6 4 10 10.0 2-0 3 2 2 3-16 419-26.2 64-122 .525 0-2 .000 27-41 .659 25 54 79 4.9 44-1 22 28 13 3-16 466-29.1 41-82 .500 22-47 .468 17-24 .708 8 25 33 2.1 36-0 49 34 1 6-0 283-17.7 41-80 .513 1-3 .333 23-42 .548 30 49 79 4.9 26-0 15 23 5 5-0 104-20.8 11-20 .550 1-1 1.000 5-6 .833 5 12 17 3.4 11-0 6 12 0 6-0 259-16.2</td><td>3-16 425-26.6 87-140 .621 0-0 .000 32-44 .727 55 71 126 7.9 38-0 25 29 30 28 1-0 19-19.0 4-10 .400 0-0 .000 3-6 .500 6 4 10 10.0 2-0 3 2 2 5 3-16 419-26.2 64-122 .525 0-2 .000 27-41 .659 25 54 79 4.9 44-1 22 28 13 17 3-16 466-29.1 41-82 .500 22-47 .468 17-24 .708 8 25 33 2.1 36-0 49 34 1 36 6-0 283-17.7 41-80 .513 1-3 .333 23-42 .548 30 49 79 4.9 26-0 15 23 5 6 5-0 104-20.8 11-20 .550 1-1 1.000 5-6 .833 5 12 17 3.4 11-0 6 12</td><td>3-16 425-26.6 87-140 .621 0-0 .000 32-44 .727 55 71 126 7.9 38-0 25 29 30 28 206 1-0 19-19.0 4-10 .400 0-0 .000 3-6 .500 6 4 10 10.0 2-0 3 2 2 5 11 3-16 419-26.2 64-122 .525 0-2 .000 27-41 .659 25 54 79 4.9 44-1 22 28 13 17 155 3-16 466-29.1 41-82 .500 22-47 .468 17-24 .708 8 25 33 2.1 36-0 49 34 1 36 121 6-0 283-17.7 41-80 .513 1-3 .333 23-42 .548 30 49 79 4.9 26-0 15 23 5 6 106 5-0 104-20.8 11-20 .550 1-1 1.000 5-6 .833 5 12</td></td></t<>	3-16 425-26.6 87-140 .621 0-0 .000 32-44 .727 55 71 126 7.9 38-0 25 29 1-0 19-19.0 4-10 .400 0-0 .000 3-6 .500 6 4 10 10.0 2-0 3 2 3-16 419-26.2 64-122 .525 0-2 .000 27-41 .659 25 54 79 4.9 44-1 22 28 3-16 466-29.1 41-82 .500 22-47 .468 17-24 .708 8 25 33 2.1 36-0 49 34 6-0 283-17.7 41-80 .513 1-3 .333 23-42 .548 30 49 79 4.9 26-0 15 23 6-0 259-16.2 14-45 .311 9-23 .391 8-10 .800 2 18 20 1.3 21-0 20 29 3-1 40-5.0 5-11 .455 0-0 .000 1-2 .500 </td <td>3-16 425-26.6 87-140 .621 0-0 .000 32-44 .727 55 71 126 7.9 38-0 25 29 30 1-0 19-19.0 4-10 .400 0-0 .000 3-6 .500 6 4 10 10.0 2-0 3 2 2 3-16 419-26.2 64-122 .525 0-2 .000 27-41 .659 25 54 79 4.9 44-1 22 28 13 3-16 466-29.1 41-82 .500 22-47 .468 17-24 .708 8 25 33 2.1 36-0 49 34 1 6-0 283-17.7 41-80 .513 1-3 .333 23-42 .548 30 49 79 4.9 26-0 15 23 5 5-0 104-20.8 11-20 .550 1-1 1.000 5-6 .833 5 12 17 3.4 11-0 6 12 0 6-0 259-16.2</td> <td>3-16 425-26.6 87-140 .621 0-0 .000 32-44 .727 55 71 126 7.9 38-0 25 29 30 28 1-0 19-19.0 4-10 .400 0-0 .000 3-6 .500 6 4 10 10.0 2-0 3 2 2 5 3-16 419-26.2 64-122 .525 0-2 .000 27-41 .659 25 54 79 4.9 44-1 22 28 13 17 3-16 466-29.1 41-82 .500 22-47 .468 17-24 .708 8 25 33 2.1 36-0 49 34 1 36 6-0 283-17.7 41-80 .513 1-3 .333 23-42 .548 30 49 79 4.9 26-0 15 23 5 6 5-0 104-20.8 11-20 .550 1-1 1.000 5-6 .833 5 12 17 3.4 11-0 6 12</td> <td>3-16 425-26.6 87-140 .621 0-0 .000 32-44 .727 55 71 126 7.9 38-0 25 29 30 28 206 1-0 19-19.0 4-10 .400 0-0 .000 3-6 .500 6 4 10 10.0 2-0 3 2 2 5 11 3-16 419-26.2 64-122 .525 0-2 .000 27-41 .659 25 54 79 4.9 44-1 22 28 13 17 155 3-16 466-29.1 41-82 .500 22-47 .468 17-24 .708 8 25 33 2.1 36-0 49 34 1 36 121 6-0 283-17.7 41-80 .513 1-3 .333 23-42 .548 30 49 79 4.9 26-0 15 23 5 6 106 5-0 104-20.8 11-20 .550 1-1 1.000 5-6 .833 5 12</td>	3-16 425-26.6 87-140 .621 0-0 .000 32-44 .727 55 71 126 7.9 38-0 25 29 30 1-0 19-19.0 4-10 .400 0-0 .000 3-6 .500 6 4 10 10.0 2-0 3 2 2 3-16 419-26.2 64-122 .525 0-2 .000 27-41 .659 25 54 79 4.9 44-1 22 28 13 3-16 466-29.1 41-82 .500 22-47 .468 17-24 .708 8 25 33 2.1 36-0 49 34 1 6-0 283-17.7 41-80 .513 1-3 .333 23-42 .548 30 49 79 4.9 26-0 15 23 5 5-0 104-20.8 11-20 .550 1-1 1.000 5-6 .833 5 12 17 3.4 11-0 6 12 0 6-0 259-16.2	3-16 425-26.6 87-140 .621 0-0 .000 32-44 .727 55 71 126 7.9 38-0 25 29 30 28 1-0 19-19.0 4-10 .400 0-0 .000 3-6 .500 6 4 10 10.0 2-0 3 2 2 5 3-16 419-26.2 64-122 .525 0-2 .000 27-41 .659 25 54 79 4.9 44-1 22 28 13 17 3-16 466-29.1 41-82 .500 22-47 .468 17-24 .708 8 25 33 2.1 36-0 49 34 1 36 6-0 283-17.7 41-80 .513 1-3 .333 23-42 .548 30 49 79 4.9 26-0 15 23 5 6 5-0 104-20.8 11-20 .550 1-1 1.000 5-6 .833 5 12 17 3.4 11-0 6 12	3-16 425-26.6 87-140 .621 0-0 .000 32-44 .727 55 71 126 7.9 38-0 25 29 30 28 206 1-0 19-19.0 4-10 .400 0-0 .000 3-6 .500 6 4 10 10.0 2-0 3 2 2 5 11 3-16 419-26.2 64-122 .525 0-2 .000 27-41 .659 25 54 79 4.9 44-1 22 28 13 17 155 3-16 466-29.1 41-82 .500 22-47 .468 17-24 .708 8 25 33 2.1 36-0 49 34 1 36 121 6-0 283-17.7 41-80 .513 1-3 .333 23-42 .548 30 49 79 4.9 26-0 15 23 5 6 106 5-0 104-20.8 11-20 .550 1-1 1.000 5-6 .833 5 12

All Games			ND			aa0
SCORING						
Points per game			. 77.2			55.7
Scoring margin						
FIELD GOALS-ATT						
Field goal pct			.480			364
3-POINT FG-ATT						
3-point FG pct			.365			269
3-point FG made/g	gm		3.6			4.3
FREE THROWS-ATT		647	7-904		4	409-623
Free throw pct			.716			657
FT made/gm			. 17.0			10.8
REBOUNDS			1553			1229
Rebounds per gan	ne		. 40.9			32.3
Rebounding margi	n		. +8.6			–
ASSISTS			. 659			428
Assists per game .			. 17.3			11.3
TURNOVERS			. 673			846
Turnovers per garr						
Turnover margin			. +4.6			–
Assist/turnover rat						
STEALS						
Steals per game						
BLOCKS						
Blocks per game			4.4			2.8
Score by Periods	10+	2nd	от	ОТ2		Total
Notre Dame		1516	12		_	2934
Opponents		1110	12	7	_	2934
opponents	300	1110	12	'	_	2111

I FAD	e Dame's Largest
	1: 76 (93-17 (2:58 - 2nd) vs. SE Missouri St., 1/2)
	ST: 51 (89-38 (0:30 - 2nd) vs. Seton Hall, 2/8)
DEFIC	
	1: 23 (63-40 (8:31 - 2nd) at Connecticut, 2/19)
	ST: 23 (63-40 (8:31 - 2nd) at Connecticut, 2/19)
	IN OF VICTORY
	I: 76 (97-21 vs. SE Missouri State, 1/2)
	ST: 51 (89-38 vs. Seton Hall, 2/8)
	IN OF DEFEAT
	I: 21 (78-57 at Connecticut, 2/19)
	ST: 21 (78-57 at Connecticut, 2/19)
HALFT	IME LEAD
Overal	I: 41 (53-12 vs. New Hampshire, 11/12)
	ST: 31 (50-19 at Pittsburgh, 1/15)
HALFT	IME DEFICIT
Overal	I: 14 (38-24 at Baylor, 12/1)
BIG EA	ST: 8 (37-29 at Connecticut, 2/19)
HOME	CROWD
Overall	: 9,149 (sellout), three times (MR: vs. St. John's, 1/23)
BIG EA	ST: 9,149 (sellout), twice (MR: vs. St. John's, 1/23)
ROAD	CROWD
Overal	1: 10,202 (at Connecticut, 3/8)
BIG EA	ST: 10,167 (sellout) (at Connecticut, 2/19)
NEUTF	RAL CROWD
Overal	I: 16,421 (vs. Connecticut, 4/3)
BIG EA	ST:

BIG EAST Only		ND		Opp
SCORING		1168		
Points per game				
Scoring margin		+17.8		–
FIELD GOALS-ATT				
Field goal pct		470		375
3-POINT FG-ATT				
3-point FG pct				305
3-point FG made/gm.		3.3		4.1
FREE THROWS-ATT		279-400		182-279
Free throw pct				652
FT made/gm		17.4		11.4
REBOUNDS		628		500
Rebounds per game		39.2		31.3
Rebounding margin		+8.0		–
ASSISTS		255		
Assists per game				
TURNOVERS		285		351
Turnovers per game		17.8		21.9
Turnover margin		+4.1		–
Assist/turnover ratio		0.9		0.6
STEALS		188		147
Steals per game		11.8		9.2
BLOCKS		65		53
Blocks per game		4.1		3.3
Score by Periods	1st	2nd		Total
Notre Dame	589	579	_	1168
Opponents	426	457	_	883



2010-11 Statistics

NCAA Championship Games: 5-0 (Home: 0-0, Away: 1-0, Neutral: 4-0)

NOAA Ollallip			<u> </u>		<u>,,,,,,,,,,,,,,,,,,,,,,,,,,,,,,,,,,,,,</u>	nvuy	, .	IOULIU		<u>v</u> j									
Player	GP-GS	MinAvg.	FG-A	Pct.	3FG-A	Pct.	FT-A	Pct.	OR	DR	Tot.	Avg.	PF-DQ	Α	Т	В	S	Pts.	Avg.
Diggins, Skylar	5-5	186-37.2	33-69	.478	10-22	.455	17-22	.773	3	15	18	3.6	8-0	32	28	3	9	93	18.6
Novosel, Natalie	5-5	161-32.2	31-69	.449	8-11	.727	21-27	.778	4	16	20	4.0	9-0	12	14	1	7	91	18.2
Peters, Devereaux	5-5	142-28.4	26-43	.605	0-0	.000	9-18	.500	13	30	43	8.6	16-2	8	10	9	6	61	12.2
Bruszewski, Becca	5-5	133-26.6	14-32	.438	0-0	.000	16-21	.762	8	22	30	6.0	17-0	11	11	1	6	44	8.8
Mallory, Brittany	5-5	167-33.4	13-33	.394	8-21	.381	8-11	.727	3	15	18	3.6	12-0	13	6	0	9	42	8.4
Achonwa, Natalie	5-0	107-21.4	13-21	.619	0-0	.000	2-6	.333	12	18	30	6.0	7-0	6	7	3	5	28	5.6
Miller, Fraderica	5-0	49-9.8	3-5	.600	0-0	.000	2-3	.667	4	4	8	1.6	7-0	3	3	2	5	8	1.6
Badway, Veronica	2-0	2-1.0	0-0	.000	0-0	.000	0-0	.000	0	0	0	0.0	0-0	0	0	0	0	0	0.0
Forr, Mary	2-0	2-1.0	0-0	.000	0-0	.000	0-0	.000	0	0	0	0.0	0-0	0	1	0	0	0	0.0
Braker, Ariel	2-0	2-1.0	0-2	.000	0-0	.000	0-0	.000	0	0	0	0.0	0-0	0	0	0	0	0	0.0
Turner, Kaila	5-0	49-9.8	0-3	.000	0-1	.000	0-0	.000	0	3	3	0.6	0-0	3	2	0	0	0	0.0
Team									12	14	26	5.2			3				
Notre Dame	5	1000	133-277	.480	26-55	.473	75-108	.694	59	137	196	39.2	76-2	88	85	19	47	367	73.4
Opponents	5	1000	110-297	.370	25-79	.316	48-79	.608	64	108	172	34.4	94-3	57	88	10	41	293	58.6

Postseason Games: 7-1 (Home: 0-0, Away: 1-1, Neutral: 6-0)

Player	GP-GS	MinAvg.	FG-A	Pct.	3FG-A	Pct.	FT-A	Pct.	OR	DR	Tot.	Avg.	PF-DQ	Α	Т	В	S	Pts.	Avg.
Diggins, Skylar	8-8	294-36.8	48-110	.436	13-32	.406	31-41	.756	5	27	32	4.0	13-0	45	38	7	14	140	17.5
Novosel, Natalie	8-8	253-31.6	39-104	.375	9-15	.600	38-47	.809	8	24	32	4.0	17-0	15	25	1	15	125	15.6
Peters, Devereaux	8-8	235-29.4	40-71	.563	0-0	.000	19-28	.679	28	39	67	8.4	23-2	10	15	18	10	99	12.4
Bruszewski, Becca	8-8	211-26.4	22-52	.423	0-0	.000	23-30	.767	11	41	52	6.5	22-0	13	19	1	10	67	8.4
Mallory, Brittany	8-8	276-34.5	19-52	.365	10-30	.333	16-21	.762	4	24	28	3.5	20-1	21	11	0	11	64	8.0
Achonwa, Natalie	8-0	166-20.8	24-38	.632	0-0	.000	2-6	.333	19	28	47	5.9	16-0	8	11	3	6	50	6.3
Miller, Fraderica	7-0	63-9.0	6-10	.600	0-0	.000	3-5	.600	5	5	10	1.4	10-0	3	3	2	7	15	2.1
Turner, Kaila	8-0	96-12.0	2-7	.286	1-4	.250	0-0	.000	1	4	5	0.6	0-0	3	8	0	3	5	0.6
Forr, Mary	2-0	2-1.0	0-0	.000	0-0	.000	0-0	.000	0	0	0	0.0	0-0	0	1	0	0	0	0.0
Badway, Veronica	2-0	2-1.0	0-0	.000	0-0	.000	0-0	.000	0	0	0	0.0	0-0	0	0	0	0	0	0.0
Braker, Ariel	2-0	2-1.0	0-2	.000	0-0	.000	0-0	.000	0	0	0	0.0	0-0	0	0	0	0	0	0.0
Team									19	23	42	5.3			5				
Notre Dame	8	1600	200-446	.448	33-81	.407	132-178	.742	100	215	315	39.4	121-3	118	136	32	76	565	70.6
Opponents	8	1600	187-490	.382	39-132	.295	73-117	.624	112	176	288	36.0	149-5	90	138	24	71	486	60.8





2010-11 Notre Dame Points-Rebounds-Assists

Opponent	Solomon*	Badway	Diggins	Achonwa	Miller	Peters	Turner	Novosel	Mallory	McBride	Bruszewski	Forr	Braker
NEW HAMPSHIRE	11-1-0	3-1-0	12-2-4	7-4-5	1-2-2	23-8-0	2-1-3	11-2-1	9-1-3	8-2-2	1-0-3	6-2-1	5-5-2
MOREHEAD STATE	7-1-3	1-0-0	9-3-8	10-3-1	5-4-1	8-4-2	10-4-5	13-4-0	7-2-2	14-6-1	7-7-0	0-1-1	0-4-0
(1) UCLA	3-2-0	DNP	22-1-5	9-9-0	0-0-0	3-2-4	0-0-0	19-6-4	4-1-1	11-4-3	12-13-3	DNP	DNP
at Kentucky	2-3-0	DNP	18-3-1	4-13-1	0-0-0	2-6-1	7-2-0	21-8-3	INJ	10-2-4	12-8-1	DNP	0-0-0
(2) IUPUI	12-12-0	0-2-0	7-4-7	9-5-0	INJ	18-6-0	8-2-5	12-1-2	INJ	8-2-2	9-3-2	2-1-0	10-6-0
(2) WAKE FOREST	14-5-1	0-0-0	11-2-2	11-5-3	INJ	12-5-2	2-2-3	23-3-3	3-1-1	6-2-0	8-7-4	0-0-0	2-3-1
(2) BUTLER	6-4-2	0-0-0	11-5-7	6-4-2	INJ	11-7-3	3-0-3	20-5-3	6-2-0	11-5-3	10-1-1	0-1-0	1-3-0
at Baylor	6-9-0	DNP	21-1-5	2-3-0	INJ	8-6-1	0-0-3	12-3-1	8-6-2	6-3-0	2-2-0	DNP	DNP
PURDUE	5-3-2	0-0-0	14-3-6	12-7-4	0-0-0	7-9-0	0-0-1	16-4-3	4-0-3	6-1-3	8-6-1	0-0-0	DNP
 at Providence 	11-10-3	DNP	10-5-3	13-3-0	3-2-1	8-3-4	8-0-1	9-2-2	6-0-2	2-1-1	9-6-1	DNP	0-1-1
CREIGHTON	0-0-0	0-0-0	18-1-1	14-5-2	4-6-0	4-3-6	3-1-5	11-4-1	7-3-7	9-2-1	17-6-0	2-1-0	2-0-0
at Valparaiso	0-5-1	0-0-0	3-2-5	12-7-0	8-3-3	6-4-3	8-1-3	18-2-2	12-3-4	7-6-1	8-4-1	4-0-0	8-3-0
(3) vs. Gonzaga		DNP	19-11-5	5-3-0	0-1-1	10-10-1	0-0-1	27-4-1	3-0-3	4-1-0	2-8-3	DNP	DNP
(3) vs. Loyola Marymount		DNP	10-3-2	5-6-1	6-5-1	16-6-2	3-1-6	8-2-2	6-1-1	20-6-1	12-4-3	2-1-1	3-4-0
SE MISSOURI STATE		3-0-0	18-4-7	8-7-2	4-10-3	11-13-2	7-4-3	7-6-3	3-1-1	17-4-2	12-5-2	2-0-0	5-8-2
 at Marquette 		0-0-0	9-5-4	12-4-1	0-1-0	18-8-0	1-0-1	14-7-3	13-2-2	2-3-0	4-3-2	0-0-0	0-1-0
CONNECTICUT		DNP	16-4-5	9-8-2	0-0-0	17-11-2	2-0-0	16-5-5	6-1-1	2-2-1	8-6-1	DNP	0-0-0
LOUISVILLE		0-0-0	12-2-5	4-9-1	0-2-2	14-3-1	2-2-1	12-5-5	11-5-3	14-6-1	11-6-2	0-0-0	0-0-0
at Pittsburgh		0-0-0	20-4-5	4-3-0	4-3-0	15-10-4	5-2-1	15-3-1	2-2-1	8-5-3	4-4-1	5-2-0	0-3-0
GEORGETOWN		DNP	22-4-6	6-7-1	2-2-1	4-12-0	3-1-1	19-1-1	14-2-4	DNP	10-4-3	DNP	0-1-0
• ST. JOHN'S		0-0-0	6-6-6	4-4-2	2-3-0	14-10-2	3-2-3	13-3-2	6-6-5	DNP	19-1-1	0-2-0	2-3-0
at Villanova		DNP	13-6-4	4-3-1	0-0-0	20-9-0	0-1-1	11-3-2	0-0-1	DNP	10-10-0	DNP	0-0-0
SYRACUSE		DNP	8-7-5	13-2-1	0-0-1	15-11-4	1-1-3	13-4-2	6-1-3	DNP	12-7-1	2-1-0	1-1-0
at South Florida		DNP	17-4-4	14-8-0	0-3-0	7-7-0	0-2-1	19-8-0	3-1-2	DNP	16-6-5	DNP	0-0-0
SETON HALL		0-0-0	14-6-7	12-6-1	7-5-1	10-5-2	5-1-1	16-4-2	13-1-3	DNP	10-1-2	2-0-0	0-6-1
RUTGERS		DNP	20-5-5	4-4-1	DNP	21-6-0	4-1-1	6-3-1	10-4-10	DNP	6-4-0	0-0-0	0-1-0
at Connecticut		DNP	22-4-1	1-3-0	2-2-1	0-8-2	0-1-1	18-3-2	6-2-1	DNP	8-6-0	DNP	0-0-0
at West Virginia		DNP	10-7-7	3-2-1	0-1-0	16-5-1	2-4-2	22-7-0	9-1-4	DNP	10-9-0	DNP	DNP
CINCINNATI		0-0-0	12-3-2	0-6-1	0-0-1	12-10-2	9-1-2	11-2-2	6-3-3	DNP	12-5-2	2-2-0	2-3-0
at DePaul		DNP	18-4-4	3-7-2	0-0-1	15-8-1	0-1-0	17-7-1	10-2-4	DNP	6-1-1	DNP	DNP
(4) vs. Louisville		DNP	14-3-4	2-2-2	2-0-0	19-9-1	0-1-0	9-3-2	9-2-3	DNP	8-10-0	DNP	DNP
(4) vs. DePaul		DNP	19-6-4	8-5-0	DNP	15-9-0	5-0-0	8-4-1	9-3-1	DNP	7-9-1	DNP	DNP
(4) at Connecticut		DNP	14-5-5	12-10-0	5-2-0	4-6-1	0-1-0	17-5-0	4-5-4	DNP	8-3-1	DNP	DNP
(5) at Utah		DNP	20-3-3	2-4-2	0-1-0	12-6-0	0-0-0	20-4-4	0-5-1	DNP	13-6-6	DNP	DNP
(5) vs. Temple		0-0-0	15-2-7	10-8-1	2-3-0	17-12-3	0-1-2	17-1-0	4-2-6	DNP	12-6-2	0-0-0	0-0-0
(6) vs. Oklahoma		0-0-0	6-7-12	10-8-0	6-3-2	17-13-4	0-1-0	15-7-3	20-4-2	DNP	4-2-1	0-0-0	0-0-0
(6) vs. Tennessee		DNP	24-2-4	2-6-2	0-1-1	7-5-1	0-0-0	17-4-5	10-3-3	DNP	13-8-1	DNP	DNP
(7) vs. Connecticut		DNP	28-4-6	4-4-1	0-0-0	8-7-0	0-1-1	22-4-0	8-4-1	DNP	2-8-1	DNP	DNP

Games started in **boldface** // * - no longer with team // • = BIG EAST game

1 = Super Six Series (Notre Dame, Ind.) // 2 = WBCA Classic (Notre Dame, Ind.) // 3 = State Farm Holiday Hoops Classic (Seattle, Wash.) // 4 = BIG EAST Championship (Hartford, Conn.) //

5 = NCAA Dayton Region - First/Second Rounds (Salt Lake City, Utah) // 6 = NCAA Dayton Regional (Dayton, Ohio) // 7 = NCAA Women's Final Four (Indianapolis, Ind.)





Starting Lineups

่วเ	агину штец	12					_ openaity stats (nu/opp)									
Date	Opponent	F	F	G	G	G	Date	Opponent	Paint	OffTO	2ndCh	FBreak	Bench			
N12	NEW HAMPSHIRE	Bruszewski	Peters	Diggins	Mallory	Novosel	N12	NEW HAMPSHIRE	64/18	64/12	18/4	32/2	43/16			
N15	MOREHEAD STATE	Bruszewski	Peters	Diggins	Mallory	Novosel	N15	MOREHEAD STATE	54/6	35/9	20/3	20/2	47/2			
N18	UCLA	Bruszewski	Peters	Diggins	Mallory	Novosel	N18	UCLA	42/32	18/23	9/12	6/2	23/27			
N21	at Kentucky	Bruszewski	Peters	Diggins	McBride	Novosel	N21	at Kentucky	52/36	15/18	19/13	8/4	13/26			
N26	IUPUI	Bruszewski	Peters	Diggins	McBride	Novosel	N26	IUPUI	54/6	42/4	24/3	10/2	41/13			
N27	WAKE FOREST	Bruszewski	Peters	Diggins	McBride	Novosel	N27	WAKE FOREST	34/34	29/21	18/14	6/4	32/29			
N28	BUTLER	Bruszewski	Peters	Diggins	McBride	Novosel	N28	BUTLER	48/14	30/8	18/7	18/2	22/7			
D1	at Baylor	Bruszewski	Peters	Diggins	Mallory	Novosel	D1	at Baylor	30/46	24/26	10/21	6/10	14/11			
D5	PURDUE	Bruszewski	Peters	Diggins	Mallory	Novosel	D5	PURDUE	46/26	29/17	15/10	8/4	23/17			
D8	at Providence	Bruszewski	Peters	Diggins	Mallory	Novosel	D8	at Providence	50/16	38/4	10/11	*	37/9			
D11	CREIGHTON	Bruszewski	Peters	Diggins	Mallory	Novosel	D11	CREIGHTON	54/26	30/9	7/7	10/0	34/11			
D20	at Valparaiso	Bruszewski	Peters	Diggins	Mallory	Novosel	D20	at Valparaiso	54/16	41/8	15/9	18/0	47/25			
D29	vs. Gonzaga	Bruszewski	Peters	Diggins	Mallory	Novosel	D29	vs. Gonzaga	34/24	13/20	9/14	8/2	9/6			
D30	vs. Loyola Marymount	Bruszewski	Peters	Diggins	Mallory	Novosel	D30	vs. Loyola Marymount	54/20	26/14	18/3	6/2	39/5			
J2	SE MISSOURI STATE	Bruszewski	Peters	Diggins	Mallory	Novosel	J2	SE MISSOURI STATE	58/0	34/4	24/1	12/0	46/8			
J5	at Marquette	Bruszewski	Peters	Diggins	Mallory	Novosel	J5	at Marquette	38/22	21/23	13/12	12/15	15/14			
J8	CONNECTICUT	Bruszewski	Peters	Diggins	Mallory	Novosel	J8	CONNECTICUT	38/30	22/13	18/4	8/6	13/2			
J12	LOUISVILLE	Bruszewski	Peters	Diggins	Mallory	Novosel	J12	LOUISVILLE	36/32	20/16	9/15	6/8	20/27			
J15	at Pittsburgh	Bruszewski	Peters	Diggins	Mallory	Novosel	J15	at Pittsburgh	40/18	21/11	18/7	10/7	26/24			
J18	GEORGETOWN	Bruszewski	Peters	Diggins	Mallory	Novosel	J18	GEORGETOWN	24/16	31/15	13/10	8/4	11/11			
J23	ST. JOHN'S	Bruszewski	Peters	Diggins	Mallory	Novosel	J23	ST. JOHN'S	46/20	24/2	14/4	8/2	11/7			
J29	at Villanova	Bruszewski	Peters	Diggins	Mallory	Novosel	J29	at Villanova	40/26	20/4	16/0	6/0	4/13			
<u>F1</u>	SYRACUSE	Bruszewski	Peters	Diggins	Mallory	Novosel	<u>F1</u>	SYRACUSE	36/16	28/13	12/11	4/2	17/10			
F5	at South Florida	Bruszewski	Peters	Diggins	Mallory	Novosel	F5	at South Florida	36/40	20/20	16/9	4/6	14/15			
F8	SETON HALL	Bruszewski	Peters	Diggins	Mallory	Novosel	F8	SETON HALL	44/12	36/13	11/4	8/2	26/14			
F12	RUTGERS	Bruszewski	Peters	Diggins	Mallory	Novosel	F12	RUTGERS	38/24	26/10	11/4	8/4	8/2			
F19	at Connecticut	Bruszewski	Peters	Diggins	Mallory	Novosel	F19	at Connecticut	20/36	14/33	9/7	10/8	3/7			
F22	at West Virginia	Bruszewski	Peters	Diggins	Mallory	Novosel	F22	at West Virginia	48/34	25/22	10/9	8/8	5/11			
F26	CINCINNATI	Bruszewski	Peters	Forr (F)	Mallory	Novosel	F26	CINCINNATI	32/14	35/17	10/10	10/0	23/4			
F28	at DePaul	Bruszewski	Peters	Diggins	Mallory	Novosel	F28	at DePaul	38/28	28/29	11/12	10/2	3/20			
M6	vs. Louisville	Bruszewski	Peters	Diggins	Mallory	Novosel	M6	vs. Louisville	32/28	19/20	11/13	8/2	4/23			
M7	vs. DePaul	Bruszewski	Peters	Diggins	Mallory	Novosel	M7	vs. DePaul	32/26	12/22	11/13	6/8	13/11			
M8	at Connecticut	Bruszewski	Peters	Diggins	Mallory	Novosel	M8	at Connecticut	38/32	12/20	11/12	8/8	17/1			
M19	at Utah	Bruszewski	Peters	Diggins	Mallory	Novosel	M19	at Utah	32/20	22/13	4/14	2/7	2/3			
M21	vs. Temple	Bruszewski	Peters	Diggins	Mallory	Novosel	M21	vs. Temple	44/20	20/24	15/14	10/9	12/12			
M26	vs. Oklahoma	Bruszewski	Peters	Diggins	Mallory	Novosel	M26	vs. Oklahoma	32/36	29/17	19/2	17/10	16/2			
M28	vs. Tennessee	Bruszewski	Peters	Diggins	Mallory	Novosel	M28	vs. Tennessee	32/32	16/16	8/20	18/10	2/19			
A3	vs. Connecticut	Bruszewski	Peters	Diggins	Mallory	Novosel	A3	vs. Connecticut	40/24	10/16	6/2	4/2	4/2			
							* - not	tracked by home statistics crew								





Specialty Stats (ND/Opp)



2010-11 Single Game Highs & Lows

Team Superlatives

NOTRE DAME HIGH	NOTRE DAME LOW	CATEGORY	OPPONENT HIGH	OPPONENT LOW
99 vs. New Hampshire (11/12/10)	57 at Connecticut (2/19/11)	Points/Game	86 by UCLA (11/18/10)	21 by SE Missouri State (1/2/11)
54 (2nd) vs. IUPUI (11/26/10)	24 (1st) at Baylor (12/1/10)	Points/Half	41, six times (MR: 2nd by Connecticut, 3/8/11)	6 (1st) by SE Missouri State (1/2/11)
38 vs. Creighton (12/11/10)	20, twice (MR: vs. Louisville, 3/6/11)	Field Goals Made	30 by UCLA (11/18/10)	7, twice (MR: by SE Missouri St., 1/2/11)
75 vs. Connecticut (1/8/11)	43 vs. Louisville (3/6/11)	Field Goal Attempts	71 by Gonzaga (12/29/10)	37 by New Hampshire (11/12/10)
.640 vs. Seton Hall (2/8/11)	.338 at Connecticut (3/8/11)	FG Percentage	.547 by Connecticut (2/19/11)	.125 by SE Missouri State (1/2/11)
9 vs. Oklahoma (3/26/11)	0 at Villanova (1/29/11)	3-Point FG Made	9 by DePaul (3/7/11)	1, four times (MR: by Oklahoma, 3/26/11)
18, twice (MR: vs. Oklahoma, 3/26/11)	3 at West Virginia (2/22/11)	3-Point FG Attempts	32 by SE Missouri State (1/2/11)	6 by St. John's (1/23/11)
.750 vs. Creighton (12/11/10)	.000 at Villanova (1/29/11)	3-Point FG Percentage	.615 by Temple (3/21/11)	.091 by Oklahoma (3/26/11)
37 vs. Wake Forest (11/27/10)	9 vs. Purdue (12/5/10)	Free Throws Made	26 by Connecticut (1/8/11)	1 by SE Missouri State (1/2/11)
43 vs. Wake Forest (11/27/10)	13 vs. Purdue (12/5/10)	Free Throw Attempts	32 by Kentucky (11/21/10)	2 by SE Missouri State (1/2/11)
.875 at Connecticut (3/8/11)	.526 vs. UCLA (11/18/10)	FT Percentage	1.000 by Villanova (1/29/11)	.273 by St. John's (1/23/11)
66 vs. SE Missouri State (1/2/11)	31 vs. Rutgers (2/12/11)	Rebounds	46, twice (MR: by Tennessee, 3/28/11)	23, twice (MR: by LMU, 12/30/10)
27 vs. SE Missouri State (1/2/11)	7 vs. DePaul (3/7/11)	Assists	22 by Connecticut (2/19/11)	2 by Morehead State (11/15/10)
36 vs. New Hampshire (11/12/10)	5, three times (MR: at West Virginia, 2/22/11)	Steals	16 by West Virginia (2/22/11)	1 by IUPUI (11/26/10)
9 vs. IUPUI (11/26/10)	1, three times (MR: vs. Connecticut, 4/3/11)	Blocked Shots	6, twice (MR: by St. John's, 1/23/11)	0, twice (MR: by Tennessee, 3/28/11)
30 at West Virginia (2/22/11)	9 vs. IUPUI (11/26/10)	Turnovers	49 by New Hampshire (11/12/10)	12, twice (MR: by Connecticut, 4/3/11)
27, twice (MR: at Baylor, 12/1/10)	7, twice (MR: at Villanova, 1/29/11)	Fouls	28 by Wake Forest (11/27/10)	10 by Loyola Marymount (12/30/10)
37 vs. Wake Forest (11/27/10) 43 vs. Wake Forest (11/27/10) .875 at Connecticut (3/8/11) 66 vs. SE Missouri State (1/2/11) 27 vs. SE Missouri State (1/2/11) 36 vs. New Hampshire (11/12/10) 9 vs. IUPUI (11/26/10) 30 at West Virginia (2/22/11)	9 vs. Purdue (12/5/10) 13 vs. Purdue (12/5/10) .526 vs. UCLA (11/18/10) 31 vs. Rutgers (2/12/11) 7 vs. DePaul (3/7/11) 5, three times (MR: at West Virginia, 2/22/11) 1, three times (MR: vs. Connecticut, 4/3/11) 9 vs. IUPUI (11/26/10)	Free Throws Made Free Throw Attempts FT Percentage Rebounds Assists Steals Blocked Shots Turnovers	26 by Connecticut (1/8/11) 32 by Kentucky (11/21/10) 1.000 by Villanova (1/29/11) 46, twice (MR: by Tennessee, 3/28/11) 22 by Connecticut (2/19/11) 16 by West Virginia (2/22/11) 6, twice (MR: by St. John's, 1/23/11) 49 by New Hampshire (11/12/10)	1 by SE Missouri State (1/2/11) 2 by SE Missouri State (1/2/11) .273 by St. John's (1/23/11) 23, twice (MR: by LMU, 12/30/10) 2 by Morehead State (11/15/10) 1 by IUPUI (11/26/10) 0, twice (MR: by Tennessee, 3/28/11) 12, twice (MR: by Connecticut, 4/3/11)

Individual Superlatives

NOTRE DAME OPPONENT Points Scored 28 by Skylar Diggins vs. Connecticut (4/3/11) 36 by Maya Moore of Connecticut (4/3/11) Field Goals Made 11 by Devereaux Peters vs. New Hampshire (11/12/10) 14 by Maya Moore of Connecticut (4/3/11) **Field Goal Attempts** 24 by Natalie Novosel at Kentucky (11/21/10) 30 by Maya Moore of Connecticut (4/3/11) Highest FG Percentage (min. 5 made) 1.000 (6-6) by Becca Bruszewski vs. Loyola Marymount (12/30/10) .900 (9-10) by Nicole Griffin of Oklahoma (3/26/11) 3-Point Field Goals Made 6 by Brittany Mallory vs. Oklahoma (3/26/11) 5, three times (MR: by Maya Moore of Connecticut, 4/3/11) **3-Point Field Goal Attempts** 10 by Brittany Mallory vs. Oklahoma (3/26/11) 13 by Maya Moore of Connecticut (4/3/11) 3-Point FG Percentage (min. 2 made) 1.000 (3-3) by Natalie Novosel vs. Temple (3/21/11) 1.000 (4-4) by Kayla Cook of Cincinnati (2/26/11) Free Throws Made 11 by Natalie Novosel vs. Wake Forest (11/27/10) 10, twice (MR: by Kelly Faris of Connecticut, 1/8/11) Free Throw Attempts 13, twice (MR: by Skylar Diggins at DePaul, 2/26/11) 12 by Victoria Dunlap of Kentucky (11/21/10) Free Throw Percentage (min. 3 made) 1.000 (9-9) by Natalie Novosel vs. Gonzaga (12/29/10) 1.000 (10-10) by Kelly Faris of Connecticut (1/8/11) 13, four times (MR: by Devereaux Peters vs. Oklahoma, 3/26/11) 16 by Michelle Harrison of Utah (3/19/11) Rebounds Assists 12 by Skylar Diggins vs. Oklahoma (3/26/11) 8 by Khadijah Rushdan of Rutgers (2/12/11) Steals 7 by Natalie Novosel vs. New Hampshire (11/12/10) 6, three times (MR: by Sarah Miles of West Virginia, 2/22/11) **Blocked Shots** 6 by Devereaux Peters vs. Louisville (3/6/11) 4 by Brittney Griner of Baylor (12/1/10) 10 by Skylar Diggins at West Virginia (2/22/11) 11 by Kerah Nelson of IUPUI (11/26/10) Turnovers Minutes Played 47 by Skylar Diggins vs. UCLA (11/18/10) 40, eight times (MR: by Bria Hartley of Connecticut, 4/3/11)



2010-11 Game-By-Game Team Statistics

			-	•												
Date	Opponent	W/L	Score	Ove FG-A	Pct.	3-P FG-A	oint Pct.	FT-A	Pct.	Rebs. Off-Def-Tot	PF-DQ	Α	то	вs	1-2-0T-0T	Tot
N12	NOTRE DAME NEW HAMPSHIRE	hW	99-48	37-72 19-37	.514 .514	2-10 3-11	.200 .273	23-31 7-11	.742 .636	22-12-34 9-16-25	15-1 23-0	26 10	19 49	3 36 3 10	53-46 12-36	99 48
N15	NOTRE DAME	hW	91-28	33-63 7-40	.524	3-6 2-20	.500	22-33 12-25	.667	14-33-47 7-22-29	20-0 23-1	24 2	20 40	4 26 2 8	40-51	91 28
N18	MOREHEAD STATE	h1L	83-86 (2ot)	34-74	.459	5-15	.100	10-19	.480	18-25-43	24-1	20	27	2 11	7-21	83
N21	#15 UCLA NOTRE DAME	aL	76-81	30-69 32-76	.435	4-15 2-15	.267	22-31 10-16	.710	18-28-46 25-26-51	21-0 27-2	19 11	26 17	2 15 5 5	41-26-12-7 35-41	86 76
N26	at #9/10 Kentucky NOTRE DAME	h2W	95-29	26-66 35-69	.394	8-27 4-9	.296	21-32 21-28	.656 .750	16-19-35 16-29-45	18-1 12-0	9 18	12	4 5 9 23	41-40 41-54	81 95
	IUPUI			10-44	.227	3-15	.200	6-8	.750	7-21-28	19-1	7	35	31	13-16	29
N27	NOTRE DAME WAKE FOREST	h2W	92-69	26-52 23-61	.500 .377	3-13 4-15	.231 .267	37-43 19-24	.860 .792	12-25-37 15-18-33	20-0 28-2	20 17	24 25	5 16 2 10	45-47 28-41	92 69
N28	NOTRE DAME BUTLER	h2W	85-54	30-59 18-59	.508 .305	3-13 6-24	.231 .250	22-29 12-14	.759 .857	16-26-42 16-16-32	13-0 23-1	24 13	15 19	6 8 1 11	37-48 21-33	85 54
D1	NOTRE DAME at #2/3 Baylor	aL	65-76	24-62 26-60	.387 .433	6-18 3-11	.333 .273	11-15 21-29	.733 .724	17-21-38 19-24-43	27-2 12-0	12 12	22 20	4 12 5 14	24-41 38-38	65 76
D5	NOTRE DÁME PURDUE	hW	72-51	31-62 19-52	.500 .365	1-9 1-9	.111 .111	9-13 12-18	.692 .667	13-26-39 9-22-31	19-0 19-0	23 9	20 24	38 15	36-36 26-25	72 51
D8	NOTRE DAME at Providence	aW	79-43	30-60 15-49	.500	2-5 1-8	.400	17-26 12-15	.654 .800	15-20-35 16-21-37	13-0 22-1	19 8	10 28	6 16 5 3	35-44 27-16	
D11	NOTRE DAME	hW	91-54	38-60	.633	3-4	.750	12-14	.857	8-30-38	13-0	23	10	8 11	42-49	91
D20	CREIGHTON NOTRE DAME	aW	94-43	22-66 36-63	.333	7-26	.269	3-7 17-24	.429	17-16-33	12-0	11 23	17	1 4 5 24	26-28 49-45	54 94
D29	at Valparaiso	n3W	70-61	18-56 27-55	.321	5-21 6-10	.238	2-4	.500 .588	11-12-23	18-0 19-0	12 15	26 26	1 3 3 10	23-20	43 70
D30	vs. Gonzaga	n3W	91-47	26-71 37-64	.366	2-17	.118	7-11	.636	15-21-36	17-0	13	18	39	35-26 39-52	61 91
	vs. Loyola Marymount			17-51	.333	4-15	.267	9-11	.818	16-26-42 9-14-23	10-0	3	15 24	0 5	21-26	47
J2	NOTRE DAME SE MISSOURI STATE	hW	97-21	37-71 7-56	.521 .125	4-14 6-32	.286 .188	19-28 1-2	.679 .500	24-42-66 8-16-24	8-0 18-0	27 7	12 22	5 16 1 5	46-51 6-15	97 21
J5	NOTRE DAME at Marguette	aW	73-55	27-57 19-56	.474 .339	4-12 5-17	.333 .294	15-18 12-20	.833 .600	13-26-39 18-17-35	22-0 16-0	13 14	18 24	5 14 2 9	40-33 31-24	73 55
J8	NOTRE DAME #2 CONNECTICUT	hL	76-79	27-75 24-57	.360 .421	2-11 5-17	.182 .294	20-25 26-27	.800 .963	23-20-43 14-29-43	18-0 18-0	17 17	14 20	7 7 4 8	41-35 41-38	76 79
J12	NOTRE DAME LOUISVILLE	hW	80-60	26-55 21-61	.473	4-10 4-17	.400	24-38 14-23	.632 .609	14-31-45	19-0 25-0	21 10	19 19	3 8 2 12	37-43 22-38	80 60
J15	NOTRE DAME	aW	82-50	30-64	.469	4-11	.364	18-22	.818	17-29-46	14-0	16	15	3 13	50-32	82
J18	at Pittsburgh NOTRE DAME 	hW	80-58	16-49 26-48	.327 .542	5-12 8-14	.417 .571	13-20 20-29	.650 .690	8-20-28 12-24-36	17-0 20-0	8 17	21 19	6 4 4 10	19-31 45-35	50 80
J23	#16/17 GEORGETOWN • NOTRE DAME	hW	69-36	22-51 28-61	.431 .459	7-18 3-10	.389 .300	7-17 10-14	.412	13-17-30 17-25-42	24-0 14-0	16 21	21 18	3 12 8 17	33-25 39-30	58 69
J29	#RV/23 ST. JOHN'S • NOTRE DAME	aW	58-43	16-50 21-56	.320	1-6 0-4	.167	3-11 16-20	.273	13-18-31	13-0 7-0	8	26 12	6 10 2 14	21-15 32-26	36 58
_	at Villanova	hW		16-44	.364	2-16 3-12	.125	9-9	1.000	3-24-27	17-0	9	19	1 7	20-23	43
F1	NOTRE DAME #RV/25 SYRACUSE		71-48	25-55 13-51	.455 .255	2-14	.143	18-31 20-29	.581 .690	14-20-34	21-0	20 9	18 24	3 16 3 11	34-37 20-28	71 48
F5	NOTRE DAME at South Florida	aW	76-68	23-46 25-56	.500 .446	2-5 4-9	.400 .444	28-41 14-24	.683 .583	14-26-40 11-16-27	21-0 27-0	12 16	18 14	4 5 5 11	42-34 30-38	76 68
F8	NOTRE DAME SETON HALL	hW	89-38	32-50 14-57	.640 .246	3-5 4-15	.600 .267	22-32 6-10	.688 .600	13-29-42 16-10-26	13-0 23-1	20 6	19 24	2 17 2 6	44-45 23-15	89 38
F12	NOTRE DAME RUTGERS	hW	71-49	27-52 20-49	.519 .408	5-9 2-8	.556 .250	12-16 7-10	.750 .700	10-21-31 9-19-28	11-0 18-1	18 13	15 20	38 37	29-42 25-24	71 49
F19	NOTRE DAME	aL	57-78	20-55	.364	5-9	.556	12-21	.571	15-18-33	19-0	8	19	1 10	29-28	57
F22	NOTRE DAME	aW	72-60	29-53	.547	2-3	.444	12-16	.714	8-25-33	21-0	15	16 30	2 14	37-41 38-34	78 72
F26	 at #19/18 West Virginia NOTRE DAME 	hW	66-48	24-68 22-54	.353 .407	2-8 4-10	.250	10-18 18-24	.556 .750	18-13-31 19-20-39	18-0 15-0	10	23 18	3 16 5 13	25-35 28-38	60 66
F28	CINCINNATI OTRE DAME	aL	69-70	17-40 24-50	.425	7-14	.500	7-14 19-29	.500	9-16-25 13-21-34	12-0 19-1	12	28 23	1 8 4 15	20-28	48 69
M6	at #12/11 DePaul • NOTRE DAME	n4W	63-53	27-57	.474	6-16 3-6	.375	10-16	.625	14-16-30 8-24-32	20-1	16	24 21	5 9	32-38 32-31	70 63
	vs. Louisville			24-63	.381	2-18	.111	3-7	.429	18-19-37	19-1	10	22	4 15	24-29	53
M7	NOTRE DAME vs. #9/13 DePaul	n4W	71-67	23-55 25-69	.418 .362	2-10 9-23	.200 .391	23-29 8-12	.793 .667	12-30-42 18-23-41	15-0 20-0	9	13 14	3 10 5 7	27-44 33-34	71 67
M8	NOTRE DAME at #1 Connecticut	a4L	64-73	24-71 28-61	.338 .459	2-10 3-12	.200 .250	14-16 14-19	.875 .737	21-24-45 12-26-38	20-1 16-1	11 14	17 14	39 58	31-33 32-41	64 73
M19	NOTRE DAME at Utah	a5W	67-54	25-56 18-55	.446 .327	3-7 6-18	.429 .333	14-21 12-15	.667 .800	11-23-34 15-26-41	14-0 19-0	16 7	10 18	6 7 3 5	36-31 33-21	67 54
M21	NOTRE DAME vs. Temple	n5W	77-64	28-54 22-61	.519 .361	5-11 8-13	.455 .615	16-25 12-25	.640 .480	12-30-42 15-19-34	20-1 19-2	21 9	19 15	7 9 1 12	41-36 29-35	77 64
M26	NOTRE DAME	n6W	78-53	28-59	.475	9-18	.500	13-18	.722	14-33-47	13-0	24	24	4 14	34-44	78
M28	vs. #21/20 Oklahoma NOTRE DAME 	n6W	73-59	23-55 25-56	.418 .446	1-11 5-11	.091 .455	6-9 18-22	.667 .818	2-22-24	17-0	14	24 16	3 7	17-36 29-44	53 73
A3	vs. #4 Tennessee • NOTRE DAME	n7W	72-63	22-67 27-52	.328 .519	4-19 4-8	.211	11-17 14-22	.647 .636	22-24-46 12-27-39	20-1 13-0	11	19 16	08	24-35 26-46	59 72
	vs. #1 Connecticut			25-59	.424	6-18	.333	7-13	.538	10-17-27	19-0	16	12	39	32-31	63
• = BIG	EAST game // h1 = Super	SIX Ser	ies (ivotre Dame,	ma.) // n2	= VVBC	ч Ulassic (ľ	votre Dal	me, ina.) //	กง = S	iale Farm Holiday	HOOPS Cla	ISSIC (S	seattle	, vvasn.)	//	

• = BIG EAST game // h1 = Super Six Series (Notre Dame, Ind.) // h2 = WBCA Classic (Notre Dame, Ind.) // n3 = State Farm Holiday Hoops Classic (Seattle, Wash.) // n4/a4 = BIG EAST Championship (Hartford, Conn.) // a5/n5 = NCAA Dayton Region - First/Second Rounds (Salt Lake City, Utah) // n6 = NCAA Dayton Regional (Dayton, Ohio) n7 = NCAA Women's Final Four (Indianapolis, Ind.)



ΝΟΤΓΙΖΕΤΟΛΑΓΛΑΓΕ

LARGEST HALFTIME DEFICIT

76. twice (MR: 97-21. 0:00 - 2nd

76, 97-21 vs. SE Missouri State

23, 78-57 at Connecticut (2/19/11)

36 vs. SE Missouri State (1/2/11)

MOST CONSECUTIVE OPP PTS 12 by DePaul (2/26/11)

LONGEST WINNING STREAK

LONGEST LOSING STREAK

LARGEST HOME CROWD

LARGEST ROAD CROWD

10,202 at Connecticut (3/8/11)

LARGEST NEUTRAL CROWD 16,421 vs. Connecticut (4/3/11)

NOTE: totals may not add up

to games played due to ties ...

figures in parentheses by player

totals are career totals (charges

taken first tracked in '08-09)

9,149 (sellout), five times (MR: vs.

MOST CONSECUTIVE PTS

vs. SE Missouri State, 1/2/11)

14, 38-24 at Baylor (12/1/10)

LARGEST LEAD

LARGEST DEFICIT

23, 63-40 (8:31 - 2nd)

LARGEST WIN

LARGEST DEFEAT

9 (1/12-2/12)

2 (11/18-11/21)

Cincinnati, 2/26/11)

(1/2/11)

at Connecticut (2/19/11)

4 2

1

1

0

0

34 57

17 21



Miscellaneous Notre Dame Statistics

LEADING SCORER

Skylar Diggins	13 (26)
Natalie Novosel	12 (15)
Devereaux Peters	11 (13)
Kayla McBride	3
Becca Bruszewski	2 (12)
Natalie Achonwa	1
Brittany Mallory	1 (4)

LEADING REBOUNDER

Devereaux Peters	19 (34)
Becca Bruszewski	11 (17)
Natalie Achonwa	7
Erica Solomon	3 (7)
Skylar Diggins	2 (4)
Ariel Braker	1
Kayla McBride	1
Fraderica Miller	1 (1)
Natalie Novosel	1 (2)

LEADER IN ASSISTS

Skylar Diggins	26 (36)
Brittany Mallory	4 (10)
Natalie Novosel	4 (11)
Becca Bruszewski	3 (9)
Devereaux Peters	2 (2)
Natalie Achonwa	1
Kayla McBride	1
Kaila Turner	1 (1)

GAMES STARTED

Becca Bruszewski	38 (95)
Natalie Novosel	38 (42)
Devereaux Peters	38 (41)
Skylar Diggins	37 (67)
Brittany Mallory	34 (40)
Kayla McBride	4
Mary Forr	1

CHARGES TAKEN

Opponents	32
Notre Dame	26
Becca Bruszewski	8 (22)
Brittany Mallory	6 (11)
Skylar Diggins	4 (6)
Natalie Achonwa	3
Devereaux Peters	2 (4)
Natalie Novosel	1 (5)
Erica Solomon	1 (6)
Kaila Turner	1 (1)

. .

20-29-POINT SCORING GAMES	
Opponents	11
Notre Dame	21

Skylar Diggins	9 (16)
Natalie Novosel	7 (7)
Devereaux Peters	3 (3)
Brittany Mallory	1 (2)
Kayla McBride	1

30-POINT SCORING GAMES

Opponents	3
Notre Dame	0

TECHNICAL FOULS Opponents
Notre Dame
Natalie Achonwa Devereaux Peters

FOUR-POINT PLAYS Opponents Notre Dame

THREE-POINT PLAYS	
Opponents	
Notre Dame	

Skylar Diggins	15
Natalie Novosel	14
Devereaux Peters	11
Natalie Achonwa	4
Becca Bruszewski	4
Brittany Mallory	3
Kayla McBride	3
Ariel Braker	1
Erica Solomon	1
Kaila Turner	1

ND'S FIRST SUBSTITUTION

Natalie Achonwa	23
Kaila Turner	11
Kayla McBride	10
Erica Solomon	3
Skylar Diggins	1
Fraderica Miller	1

BENCH POINTS

Opponents 466 (12.3 ppg.) 739 (19.4 ppg.) Notre Dame

SHOT CLOCK VIOLATIONS	
Opponents	33
Notre Dame	12

JUMP BALLS CONTROLLED Opponents 20 Notre Dame 20

Natalie Achonwa 2/2 (1.000) Devereaux Peters 18/38 (.474)

FIRST SCORE	
Opponents	
Notre Dame	

- ----

Skylar Diggins	6
Becca Bruszewski	5
Natalie Novosel	4
Devereaux Peters	4
Brittany Mallory	1
Kayla McBride	1
RUNS OF 10-0 OR BETTER	

Opponents 7 Notre Dame 44

LARGEST HALFTIME LEAD 41, 53-12 vs. New Hampshire (11/12/10)

Double-Figure Points

2010-11	Career
13	13
1	1
18	55
31	<u>55</u> 25
9	25
7	7
-	1
32	46
24	44
4	11
1	2
	13 1 18 31 9 7 - 32

Double-Figure Rebounds/Assists

•	2010-11	Career
Natalie Achonwa	2	2
Becca Bruszewski	3	5
Skylar Diggins	1/1*	2/1*
Brittany Mallory	1*	1*
Fraderica Miller	1	1
Devereaux Peters	10	12
Erica Solomon	2	3
* - assists		

5-5-5 Games (aka "Stat Sheet Stuffers")

	2010-11	Career
Becca Bruszewski	2	3
Skylar Diggins	9	17
Brittany Mallory	1	5
Natalie Novosel	2	3
Devereaux Peters	3	6
Erica Solomon	1	1
Kaila Turner	1	1
NOTE: At least 5 in three of	of five statistical car	tegories (points,
rebounds, assists, steals or	blocks)	

Double-Doubles

	2010-11	Career
Natalie Achonwa	1	1
12 pts., 10 rebs.	at Connecticut, 3	/8
Becca Bruszewski	2	4
12 pts., 13 rebs.	vs. UCLA, 11/18	
10 pts., 10 rebs.	vs. UCLA, 11/18 at Villanova, 1/29	
Skylar Diggins	1	2
	vs. Gonzaga, 12/2	29
Brittany Mallory	1	1
	vs. Rutgers, 2/12	
Devereaux Peters	9	10
10 pts., 10 rebs.	vs. Gonzaga, 12/2	29
11 pts., 13 rebs.	vs. SE Missouri S vs. Connecticut, at Pittsburgh, 1/1	tate, 1/2
17 pts., 11 rebs.	vs. Connecticut,	1/8
15 pts., 10 rebs.	at Pittsburgh, 1/1	5
14 pts., 10 rebs.	vs. St. John's, 1/2	23
	vs. Syracuse, 2/1	
12 pts., 10 rebs.	vs. Cincinnati, 2/2	26
17 pts., 12 rebs.	vs. Temple, 3/21	
17 pts., 13 rebs.	vs. Oklahoma, 3/2	26
Erica Solomon	2	2
12 pts., 12 rebs.	vs. IUPUI, 11/26	
<u>11 pts., 10 rebs.</u>	at Providence, 12	/8
Clutch Free Thro	DWS (final 5 min.	+ 0T)
	FT-FTA	Pct.
Erica Solomon	4-4	1.000
Kayla McBride	12-15	.800
Kaila Turner	4-5	.800
Brittany Mallory	18-24	.750
Natalie Novosel	27-38	.711
Skylar Diggins	20-32	.625
Ariel Braker	10-16	.625
Becca Bruszewski	12-21	.571
Fraderica Miller	5-9	.556
Devereaux Peters	5-9	.556
Natalie Achonwa	6-11	.545
Veronica Badway	1-2	.500
Mary Forr	1-2	.500

'10-11 Team Totals 125-188



665



The Last Time Notre Dame...

SCORING

Player scored 25 points: Skylar Diggins (28) vs. Connecticut, 4/3/11 (@ Indianapolis, Ind.) Player scored 30 points: Skylar Diggins (31) vs. Vermont, 3/23/10

Player scored 35 points: Charel Allen (35) vs. Oklahoma, 3/25/08 (@ West Lafayette, Ind.) Player scored 40 points: Ruth Riley (41) at Providence, 1/30/99

Two players scored 20 points: Skylar Diggins (28) and Natalie Novosel (22) vs. Connecticut, 4/3/11 (@ Indianapolis. Ind.)

Three players scored 20 points: Danielle Green (28), Sheila McMillen (26), Ruth Riley (23) vs. West Virginia, 1/7/99

Two players scored 25 points: Alicia Ratay (26) and Ruth Riley (26) at Rutgers, 2/19/00

Player scored 25 points/3 consecutive games: Charel Allen (25 vs. DePaul, 2/11/07; 25 at Villanova, 2/13/07; 26 at Providence, 2/17/07)

None in double figures: at Seton Hall, 2/8/04

One in double figures: Skylar Diggins (10) at Connecticut, 3/8/10

Six in double figures: Natalie Novosel (16), Skylar Diggins (14), Brittany Mallory (13), Natalie Achonwa (12), Becca Bruszewski (10) and Devereaux Peters (10) vs. Seton Hall, 2/8/11

Seven in double figures: see eight in double figures

Eight in double figures: Becca Bruszewski (19), Ashley Barlow (15), Skylar Diggins (14), Fraderica Miller (11), Lindsay Schrader (11), Brittany Mallory (10) and Natalie Novosel (10) vs. Arkansas-Pine Bluff. 11/15/09

ND scored 50 points/half: 50 (1st half) at Pittsburgh, 1/15/11

ND scored 55 points/half: 55 (2nd half) vs. IPFW, 12/8/09

ND scored 60 points/half: 61 (1st half) vs. Cleveland State, 11/26/02

ND scored 100 points/BIG EAST game: 104 at Georgetown, 1/19/08 ND scored 100 points/non-BIG EAST game: 102 vs. Arkansas-Pine Bluff, 11/15/09

ND scored 100 points/home game: see 100 points/non-BIG EAST game ND scored fewer than 15 points/half: 11 (1st half) at West Virginia, 1/13/08

ND scored fewer than 20 points/half: 19 (1st half) at Connecticut, 1/16/10 ND scored fewer than 50 points/game: 44 at Connecticut, 3/8/10

FIELD GOAL SHOOTING

Player made every shot from the field (min. 7): Crystal Erwin (9-9) vs. Washington, 12/11/04 ND shot 55 percent/game: 57.7 (30-52) at West Virginia, 2/22/11

ND shot 55 percent/consecutive games: 63.3 (38-60) vs. Creighton, 12/11/10; and 57.1 (36-63) at Valparaiso, 12/20/10

ND shot 60 percent/game: 64.0 (32-50) vs. Seton Hall, 2/8/11

ND shot 65 percent/game: 68.0 (34-50) vs. Boston College, 2/12/97

ND shot 70 percent/game: 70.2 (40-57) vs. Xavier, 2/9/85

ND shot below 25 percent/game: 24.5 (13-53) at West Virginia, 1/13/08

ND shot below 30 percent/game: 26.9 (18-67) at Connecticut, 1/16/10

ND shot below 35 percent/game: 33.8 (24-71) at Connecticut, 3/8/11 ND shot below 35 percent/game and won: 33.8 (22-65) at Michigan State, 11/19/09

ND shot 55 percent/half: 55.6 (15-27), 2nd half vs. Connecticut, 4/3/11 (@ Indianapolis, Ind.)

ND shot 60 percent/half: 60.7 (17-28), 2nd half vs. Oklahoma, 3/26/11 (@ Dayton, Ohio)

ND shot 65 percent/half: 65.2 (15-23), 1st half at West Virginia, 2/22/11

ND shot 70 percent/half: 71.0 (22-31), 2nd half at Boston College, 11/23/08

ND shot 55 percent/both halves: 66.7 (16-24) and 61.5 (16-26) vs. Seton Hall, 2/8/11

ND shot below 25 percent/half: 23.1 (6-26), 2nd half at Villanova, 1/29/11

ND shot below 30 percent/half: see below 25 percent/half

THREE-POINT SHOOTING

Player made 4 three-pointers/half: Brittany Mallory (1st half) vs. Oklahoma, 3/26/11 (@ Dayton, Ohio) Player made 5 three-pointers/half: Kellie Watson (1st half) vs. Michigan State, 11/29/08 Player made 5 three-pointers: see made 6 three-pointers

Player made 6 three-pointers: Brittany Mallory vs. Oklahoma, 3/26/11 (@ Dayton, Ohio)

Player made 7 three-pointers: Alicia Ratay at Providence, 2/16/03

Player made 8 three-pointers: Sheila McMillen vs. St. John's, 2/28/98 (@ Piscataway, N.J.)

Player attempted 10 three-pointers: Brittany Mallory vs. Oklahoma, 3/26/11 (@ Dayton, Ohio)

ND made 10 three-pointers: 10 at Syracuse, 1/30/10

ND did not make a three-pointer: at Villanova, 1/29/11

ND attempted 20 three-pointers: 20 vs. Marquette, 2/23/10 ND shot 60 percent 3FG (min. 5 att.): 60.0 (3-5) vs. Seton Hall, 2/8/11

FREE THROW SHOOTING

Player made 10 for 10 or better: 12-12 by Charel Allen vs. Oklahoma, 3/25/08 (@ West Lafayette, Ind.)

ND shot 90 percent (min. 10 att.): 91.7 (11-12) vs. Evansville, 11/19/08

ND shot below 50 percent (min. 10 att.): 33.3 (4-12) vs. Cincinnati, 1/31/09

ND made 30 free throws: 37 (attempted 43) vs. Wake Forest, 11/27/10 ND made fewer than five FTs: 2 (attempted 2) vs. Connecticut, 3/8/10 (@ Hartford, Conn.)

ND attempted 40 free throws: 41 (made 28) at South Florida, 2/5/11

ND attempted fewer than 5 FTs: 2 (made 2) vs. Connecticut, 3/8/10 (@ Hartford, Conn.)

REBOUNDS

Player had 15 rebounds: Lindsay Schrader (15) vs. Cincinnati, 1/31/09

Player had 20 rebounds: Heidi Bunek (20) at DePaul, 1/20/88

Two players had double-figure rebounds: Skylar Diggins (11) and Devereaux Peters (10) vs. Gonzaga, 12/29/10 (@ Seattle, Wash.)

Three players had double-figure rebounds: Katryna Gaither (14), Beth Morgan (11) and Carey Poor (10) at Michigan State, 12/21/95

ND had 60 rebounds: 66 vs. Southeast Missouri State, 1/2/11

ND had 20 offensive rebounds: 21 at Connecticut, 3/8/11

ND had 25 offensive rebounds: 25 at Kentucky, 11/21/10



DOUBLE-DOUBLES

Points & rebounds: Devereaux Peters (17/13) vs. Oklahoma, 3/26/11 (@ Dayton, Ohio) Points & rebounds/consecutive games: Devereaux Peters (17/12) vs. Temple, 3/21/11 (@ Salt Lake City, Utah); (17/13) vs. Oklahoma, 3/26/11 (@ Dayton, Ohio) Points & rebounds/3 consecutive games: Jacqueline Batteast (17/11) vs. Missouri State, 3/21/04;

7. *[|] | ; } E] |] !* [] | A

(27/12) vs. Middle Tennessee, 3/23/04; (22/12) vs. Penn State, 3/27/04 (@ Hartford, Conn.) Points & rebounds/4 consecutive games: Jacqueline Batteast (14/11) vs. Virginia Tech, 1/10/04;

(23/11) vs. Connecticut, 1/13/04; (22/10) at West Virginia, 1/17/04; (12/10) at Syracuse, 1/21/04 Points & rebounds/5 consecutive games: Jacqueline Batteast (20/10) vs. Western Michigan, 12/12/01; (11/12) vs. Marquette, 12/22/01; (23/10) at Rice, 12/28/01; (25/14) vs. DePaul, 12/31/01; (12/13) at Miami (Fla.), 1/2/02

Points & assists: Brittany Mallory (10/10) vs. Rutgers, 2/12/11

Points & assists/consecutive games: Niele Ivey (12/10) at Valparaiso, 11/17/00; (14/11) vs. Arizona, 11/20/00 Two players had double-doubles: Skylar Diggins (19p/11r) and Devereaux Peters (10p/10r) vs. Gonzaga, 12/29/10 (@ Seattle, Wash.)

Three players had double-doubles: Crystal Erwin (14p/10r), Megan Duffy (14p/10a) and Jacqueline Batteast (10p/10r) vs. St. John's, 1/26/05

15 points and 15 rebounds: Lindsay Schrader (19/15) vs. Cincinnati, 1/31/09 20 points and 10 rebounds: Skylar Diggins (23/10) vs. Pittsburgh, 2/6/10 20 points and 20 rebounds: Heidi Bunek (25/20) at DePaul, 1/20/88

TRIPLE-DOUBLES (only two in school history)

Points, rebounds, assists: Sara Liebscher (17p/12r/10a) vs. Detroit, 2/15/90 Points, assists, steals: Mary Gavin (11p/14a/10s) vs. Marguette, 1/31/87

ASSISTS

Player had 10 assists: Skylar Diggins (12) vs. Oklahoma, 3/26/11 (@ Dayton, Ohio) Player had 10 assists/consecutive games: Megan Duffy (11 vs. Rutgers, 1/23/05; 10 vs. St. John's, 1/26/05) Player had 15 assists: Mary Gavin (17) at Marquette, 2/28/87

ND had 30 assists: 31 vs. Arkansas-Pine Bluff, 11/15/09 ND had fewer than 10 assists: 7 vs. DePaul, 3/7/11 (@ Hartford, Conn.) ND had fewer than 5 assists: 3 vs. Villanova, 3/8/09 (@ Hartford, Conn.)

BLOCKED SHOTS

Player blocked 5 shots: see blocked 6 shots Player blocked 6 shots: Devereaux Peters vs. Louisville, 3/6/11 (@ Hartford, Conn.) Player blocked 10 shots: Amanda Barksdale (11) vs. Boston College, 2/10/02 ND blocked 10 shots: 10 at St. John's, 2/16/10 ND blocked 15 shots: 16 vs. Boston College, 2/10/02 ND blocked 0 shots: vs. Villanova, 1/9/10

STEALS

Player had 7 steals: Natalie Novosel vs. New Hampshire, 11/12/10 Player had 8 steals: Ashlev Barlow vs. Cincinnati, 1/31/09 ND had 20 steals: 24 at Valparaiso, 12/20/10

TURNOVERS

ND committed 25 or more: see 30 or more ND committed 25 or more and won: see 30 or more ND committed 30 or more: 30 at West Virginia, 2/22/11

ND committed 10 or fewer: 10 at Utah, 3/19/11

ND committed 10 or fewer/consecutive games: 10 at Providence, 12/8/10; 10 vs. Creighton, 12/11/10 ND committed 5 or fewer: 3 at Maryland, 11/16/07

MISCELLANEOUS

Led ND in points/rebounds/assists: Skylar Diggins (23p/10r/6a) vs. Pittsburgh, 2/6/10 Hit "final minute" game-winning shot: Ashley Barlow (3FG/0:34.2 2nd) at Syracuse, 1/30/10 Four-point play: Ashley Barlow (0:08.4, 1st half) at Syracuse, 1/30/10 Made shot from midcourt or beyond: Breona Gray (48 feet at 0:00, 1st half) at Seton Hall, 1/2/07 Played every minute: Melissa Lechlitner (40) vs. St. John's, 1/17/09

Played more than 40 minutes: Skylar Diggins (47) & Becca Bruszewski (44) vs. UCLA, 11/18/10 ND rallied from a 10-point deficit to win: trailed vs. Vermont, 10-20 with 11:37 left in 1st half and won, 84-66, 3/23/10

ND rallied from a 15-point deficit to win: trailed at Vanderbilt, 28-46 with 15:56 to play and won, 59-57, 12/30/08

ND scored 20 straight points: 21-0 run vs. Cincinnati, 2/26/11

ND scored 25 straight points: 36-0 run vs. Southeast Missouri State, 1/2/11

OVERTIME

ND played an OT game: see played two overtimes ND played two overtimes: vs. UCLA (L, 86-83), 11/18/10 ND won an OT game: vs. Oklahoma (79-75), 3/25/08 (@ West Lafayette, Ind.) ND won an OT game at home: vs. Bowling Green (85-81), 11/13/06 ND won an OT game on the road: at Bowling Green (86-84), 12/5/07 ND lost an OT game: see played two overtimes

RANKINGS

Played the No. 1 team in the AP poll: defeated Connecticut (72-63), 4/3/11 (@ Indianapolis, Ind.) Played the No. 1 team in the ESPN/USA Today/WBCA poll: see played No. 1 team in AP poll Defeated top-10 opponent: vs. #1/1 Connecticut (72-63), 4/3/11 (@ Indianapolis, Ind.) Defeated top-10 opponent at home: vs. #6/7 Rutgers (63-47), 1/23/05 Defeated top-10 opponent on the road: at #9/10 Connecticut (65-59), 1/30/05 Defeated top-10 opponent by double digits: vs. #4/4 Tennessee (73-59), 3/28/11 (@ Dayton, Ohio)



The Last Time An Opponent...

SCORING

Player scored 25 points: see 35 points Player scored 30 points: see 35 points Player scored 35 points: Maya Moore (36), Connecticut, 4/3/11 (@ Indianapolis, Ind.) Two players scored 20 points: Stefanie Dolson (24) and Maya Moore (22), at Connecticut, 3/8/11 Three players scored 20 points: Angela Simpson (37), Bridgette Williams (24) and Stephanie Shaw (22). Northwestern State. 3/24/95 (@ Amarillo, Texas) Two players scored 25 points: Jene Morris (32) and Quenese Davis (25), San Diego State, 11/26/09 (@ St. Thomas, U.S. Virgin Islands) None in double figures: St. John's, 1/23/11 (Centhya Hart - 8 pts) One in double figures: Shoni Schimmel (12), Louisville, 3/6/11 (@ Hartford, Conn.)

Five in double figures: Brittney Griner (21), Brooklyn Pope (20), Kimetria Hayden (14), Odyssey

Sims (11) and Melissa Jones (10) at Baylor, 12/1/10 Six in double figures: Jannon Roland (21), Danielle McCulley (14), Jennifer Jacoby (12), Stacey

Lovelace (12), Nicole Erickson (11) and Shannon Lindsey (11), Purdue, 11/30/94 Scored 50 points/half: 50 (2nd half), San Diego State, 11/26/09 (@ St. Thomas, U.S. Virgin Islands)

Scored 55 points/half: see 60 points/half Scored 60 points/half: 63 (2nd half), Northwestern State, 3/24/95 (@ Amarillo, Texas)

Scored 100 points/BIG EAST game: 106, Connecticut, 12/8/98 Scored 100 points/non-BIG EAST game: 103, Northwestern State, 3/24/95 (@ Amarillo, Texas) Scored fewer than 15 points/half: 6 (1st half), Southeast Missouri State, 1/2/11 Scored fewer than 20 points/half: 17 (1st half), Oklahoma, 3/26/11 (@ Dayton, Ohio) Scored fewer than 40 points/game: 38, Seton Hall, 2/8/11

FIELD GOAL SHOOTING

Shot 50 percent/game: 54.7 (29-53), at Connecticut, 2/19/11 Shot 55 percent/game: 55.6 (30-54), Connecticut, 3/1/10 Shot 60 percent/game: 60.0 (30-50), DePaul, 1/22/08 Shot below 25 percent/game: 24.6 (14-57), Seton Hall, 2/8/11 Shot below 30 percent/game: see below 25 percent/game Shot 50 percent/half: see 55 percent/half Shot 55 percent/half: 57.7 (15-26), 2nd half by Oklahoma, 3/26/11 (@ Dayton, Ohio) Shot 60 percent/half: 70.0 (14-20), 2nd half by New Hampshire, 11/12/10 Shot 50 percent/both halves: 53.3 (16-30) and 56.5 (13-23) at Connecticut, 2/19/11 Shot below 20 percent/half: 15.4 (4-26), 2nd half by Seton Hall, 2/8/11 Shot below 25 percent/half: see below 20 percent/half Shot below 30 percent/half: 27.6 (8-29), 1st half by Oklahoma, 3/26/11 (@ Dayton, Ohio) Shot below 30 percent/both halves: 26.9 (7-26) and 24.0 (6-25), Syracuse, 2/1/11

THREE-POINT SHOOTING

Player made 5 three-pointers: Maya Moore, Connecticut, 4/3/11 (@ Indianapolis, Ind.) Player made 6 three-pointers: Anne Boese, IPFW, 12/8/09 Player made 7 three-pointers: Angie Bjorklund, Tennessee, 1/5/08 Player attempted 10 three-pointers: Maya Moore (13), Connecticut, 4/3/11 (@ Indianapolis, Ind.) Made 10 three-pointers: 11 by IPFW, 12/8/09 Did not make a three-pointer: 0 at LSU, 11/16/08 Shot 50 percent 3FG (min. 5 att.): see 60 percent Shot 60 percent 3FG (min. 5 att.): 61.5 (8-13) by Temple, 3/21/11 (@ Salt Lake City, Utah)

FREE THROW SHOOTING

Player made 10 free throws: Kelly Faris (10), Connecticut, 1/8/11

Player made 15 free throws: Nok Duany (15) at Georgetown, 2/23/02 Player attempted 15 free throws: Candace Parker (17), Tennessee, 3/30/08 (@ Oklahoma City, Okla.)

Player made 10 for 10 or better: Kelly Faris (10-10), Connecticut, 1/8/11 Shot 90 percent (min. 10 att.): 96.3 (26-27), Connecticut, 1/8/11

Shot below 50 percent (min. 10 att.): 48.0 (12-25), Temple, 3/21/11 (@ Salt Lake City, Utah) Made 30 free throws: 32 (attempted 37) by Illinois, 11/24/98

Made fewer than five FTs: 3 (attempted 7), Louisville, 3/6/11 (@ Hartford, Conn.) Attempted 40 free throws: 45 (made 28) at South Florida, 1/13/07

Attempted fewer than 5 FTs: 2 (made 1), Southeast Missouri State, 1/2/11

REBOUNDS

Player had 15 rebounds: Michelle Harrison (16) at Utah, 3/19/11

Player had 20 rebounds: Wendy Scholtens (20) at Vanderbilt, 1/8/89

Two players had double-figure rebounds: Abi Olajuwon (14) and Amanda Thompson (11), Oklahoma, 3/28/10 (@ Kansas City, Mo.)

Three players had double-figure rebounds: Aurora Adams (16), Brenda McCunn (11) and Paula Langseth (10), Hawaii, 3/22/81 (@ Anchorage, Alaska) Had 50 rebounds: 56 by Pittsburgh, 2/10/08

Out-rebounded ND by 10 or more: 12 by Tennessee, 3/28/11 (@ Dayton, Ohio) (UT 46, ND 34)

DOUBLE-DOUBLES

Points & rebounds: Glory Johnson (12/14), Tennessee, 3/28/11 (@ Dayton, Ohio)

Points & assists: Liad Suez-Karni (14/10), Villanova, 2/7/06

Two players had double-doubles: Abi Olajuwon (20/14) and Amanda Thompson (13/11), Oklahoma, 3/28/10 (@ Kansas City, Mo.)

Three players had double-doubles: Mary Raese (24p/10r), Mary Westerwelle (11p/10r) and Netra McGrew (10p/10a), Idaho, 3/21/86 (@ Amarillo, Texas)

15 points and 15 rebounds: Tina Charles (16/17), Connecticut, 3/8/10 (@ Hartford, Conn.)

20 points and 10 rebounds: Brooklyn Pope (20/14) at Baylor, 12/1/10

20 points and 20 rebounds: Wendy Scholtens (29/20) at Vanderbilt, 1/8/89

TRIPLE-DOUBLES

Points, rebounds, assists: Liad Suez-Karni (14p/10r/10a), Villanova, 2/7/06 Points, rebounds, steals: Diana Vines (23p/11r/12s) at DePaul, 1/24/89

ASSISTS

Player had 10 assists: Ketia Swanier (11), Connecticut, 1/27/08 Plaver had 15 assists: Veronica Pettry (16) at Lovola-Chicago. 2/18/89 Had 25 assists: 27, Connecticut, 3/2/99 (@ Piscataway, N.J.) Had 30 assists: 30 at Loyola-Chicago, 2/18/89 Had fewer than 10 assists: 9, Temple, 3/21/11 (@ Salt Lake City, Utah)

BLOCKED SHOTS

Player blocked 5 shots: Courtney Paris (5), Oklahoma, 3/25/08 (@ West Lafayette, Ind.) Blocked 10 shots: see blocked 15 shots Blocked 15 shots: 16 at Connecticut, 1/27/07 Blocked 0 shots: Tennessee, 3/28/11 (@ Dayton, Ohio)

STEALS

Player had 5 steals: Sarah Miles (6) at West Virginia, 2/22/11 Player had 7 steals: Courtnay Pilypaitis, Vermont, 3/23/10 Player had 10 steals: Katie Smrcka-Duffy, Georgetown, 1/29/00 Had 15 steals: 15, Louisville, 3/6/11 (@ Hartford, Conn.) Had 20 steals: 24, Georgetown, 1/29/00

TURNOVERS

Player committed 10 turnovers: Kerah Nelson (11), IUPUI, 11/26/10 Committed 20 turnovers or more and won: 24 at DePaul. 2/26/11 Committed 25 turnovers or more: 28, Cincinnati, 2/26/11 Committed 30 turnovers or more: see 35 turnovers or more Committed 35 turnovers or more: 35, IUPUI, 11/26/10 Committed 40 turnovers or more: 40, Morehead State, 11/15/10 Committed 5 turnovers or fewer: 5 at Villanova, 1/25/03 Committed 10 turnovers or fewer: 10, Georgetown, 2/20/10

MISCELLANEOUS

Led team in points/rebounds/assists: Mi-Khida Hankins (16p/8r/3a) at Providence, 12/8/10 Hit "final minute" game-winning shot: Felicia Chester (layup/0:05.9) at DePaul, 2/26/11 Played every minute: Bria Hartley (40), Connecticut, 4/3/11 (@ Indianapolis, Ind.) Played more than 40 minutes: Danielle Robinson & Nyeshia Stevenson (45), Oklahoma, 3/28/10 (@ Kansas City, Mo.)

Rallied from a 10-point deficit to win: Villanova, 3/8/09 (ND led 15-5 with 9:18 left in 1st half, VU won 58-47) (@ Hartford, Conn.)

Led ND by 10 or more at halftime: 14 at Baylor (38-24), 12/1/10

Led ND by 15 or more at halftime: 23 at Connecticut (42-19), 1/16/10 Led ND by 25 or more points: 30 by Connecticut (71-41 at 2:58 of 2nd half), 3/1/10

SCORING MARGINS — The Last Time...

ND won by 30-plus points: see 50

ND won by 30-plus points at home: see 50 ND won by 30-plus points on the road: 32 - ND 82, at Pittsburgh 50, 1/15/11

ND won by 40-plus points: see 50 ND won by 50-plus points: 51 - at ND 89, Seton Hall 38, 2/8/11

ND won by 60-plus points: 76 - at ND 97, Southeast Missouri State 21, 1/2/11

ND lost by 10-19 points: 11 - at Baylor 76, ND 65, 12/1/10 ND lost by 10-19 points at home: 10 - Rutgers 78, at ND 68, 1/27/09 ND lost by 10-19 points on the road: see 10-19 points ND lost by 20-29 points: 21 - at Connecticut 78, ND 57, 2/19/11 ND lost by 20-29 points at home: 25 - Connecticut 76, at ND 51, 3/1/10 ND lost by 20-29 points on the road: see 20-29 points ND lost by 30-plus points: 39 - at Tennessee 89, ND 50, 3/17/02







#12 Notre Dame 99, New Hampshire 48 November 12, 2010 Purcell Pavilion (Notre Dame, Ind.)

New Hampshire (48)									
Player	min	fg-a	3fg-a	ft-a	reb	ast	pf	tp	
Frankenberger	26	1-3	1-2	5-6	4	0	3	8	
McDonald	27	1-4	0-1	2-2	5	2	4	4	
Early	21	2-2	0-0	0-0	2	2	4	4	
Hogan	26	2-6	1-3	0-0	2	3	2	5	
Reed	29	5-7	1-2	0-0	3	2	0	11	
Friel	9	0-1	0-1	0-0	0	1	2	0	
Lyons	10	0-0	0-0	0-0	2	0	1	0	
Wells	23	4-9	0-2	0-0	3	0	1	8	
McKnight	20	1-2	0-0	0-0	1	0	3	2	
Flynn	9	3-3	0-0	0-3	3	0	3	6	
Téam					0				
Totals	200	19-37	3-11	7-11	25	10	23	48	

Notre Dame (99)

Player	min	fg-a	3fg-a	ft-a	reb	ast	pf	tp
Peters	16	11-13	0-0	1-1	8	0	0	23
Bruszewski	15	0-1	0-0	1-2	0	3	0	1
Diggins	19	4-11	0-1	4-6	2	4	1	12
Novosel	18	4-5	0-0	3-3	2	1	0	11
Mallory	20	3-8	1-4	2-2	1	3	0	9
Solomon	14	4-6	0-0	3-3	1	0	2	11
Badway	4	1-1	1-1	0-0	1	0	0	3
Achonwa	16	2-4	0-0	3-4	4	5	5	7
Miller	12	0-2	0-0	1-2	2	2	1	1
Turner	22	0-3	0-3	2-2	1	3	3	2
McBride	23	3-9	0-1	2-2	2	2	0	8
Forr	9	3-4	0-0	0-0	2	1	1	6
Braker	12	2-5	0-0	1-4	5	2	2	5
Team					3			
Totals	200	37-72	2-10	23-31	34	26	15	99
New Hamps Notre Dame		12 36 53 46		48 99				

FG Pct: New Hampshire 51.4, Notre Dame 51.4. 3-PT FG Pct: New Hampshire 27.3, Notre Dame 20.0. FT Pct: New Hampshire 63.6, Notre Dame 74.2. Turnovers: New Hampshire 49, Notre Dame 19. <u>Blocked Shots</u>: New Hampshire 3, Notre Dame 3 (Peters 2). <u>Steals</u>: New Hampshire 10 (Hogan, Wells 3), Notre Dame 36 (Novosel 7). Attendance: 8,614.

NOTES: Notre Dame's 36 steals shattered the old school record of 29 thefts that was set twice before — Feb. 9, 1985, against Xavier, and most recently on Jan. 31, 1991, at Saint Louis ... the Fighting and most recently on Jan. 31, 1991, at Saint Louis ... the Fighting Irish also broke a nearly 30-year-old school record by forcing 49 New Hampshire turnovers — the previous record of 48 was set New Hampshire turnovers — the previous record of 46 was set on Jan. 11, 1980, at the Huskie Invitational in DeKalb, III, during Notre Dame's final season as an AIAW Division III program (the Fighting Irish moved up to Division I for the 1980-81 campaign) ... Notre Dame's 28 consecutive points in the first half were just three shy of the school record for the longest interrupted string feasible up to Diverse and acquiring a long at 1007 of of points, with the 31-0 record run occurring on Jan. 18, 1997, at Purcell Pavilion ... the Fighting Irish allowed just 12 UNH points in the first half, the fewest given up by Notre Dame in a single period since Dec. 13, 2003, when Dayton tallied just 11 points in a 78-41 Notre Dame win at Purcell Pavilion ... the Fighting Irish improve to 26-8 (.765) in season openers, stretching their current Improve to 20-6 (1/65) in season openers, stretching their current winning streak in liditlers in 16 consecutive games (Notre Pame also is 21-3 in season openers during the 24-year tenure of head coach Muffet McGraw) ... the Fighting Irish now are 26-8 in home openers and 20-4 under McGraw ... the 51-point margin is the second-largest winning spread in a season opener in school second-largest winning spread in a season opener in school history, topped only by a program-record 78-point margin of victory (113-35) in the 1989-90 season opener against Liberty (Nov. 24, 1989) at the UCF Rotary Classic in Orlando, Fla. ... it's the second consecutive season in which Notre Dame won a game by at least 50 points, following last year's 90-31 win over Charlotte on Dec. 20, 2009, at Purcell Pavilion ... Notre Dame is 42-5 (.894) against first-time opponents since joining the BIG EAST Conference in 1005 06 with a 221 (.052) record cinco EAST Conference in 1995-96, with a 22-1 (.957) record since the start of the 2000-01 season and an active 17-game winning streak; New Hampshire was the first of seven first-time opponents on Notre Dame's schedule this season ... the Fighting Irish also now have won 20 consecutive home games against new opposition, dating back to Jan. 18, 1996 ... Notre Dame moves to 3-0 all-time against the America East Conference ... Peters' previous career-high scoring night was 15 points, and she also set a career high with 11 made field goals ... junior guard Natalie Novosel swiped a career-high seven steals.



#12 Notre Dame 91, Morehead State 28 November 15, 2010

Purcell Pavilion (Notre Dame, Ind.)

Morehead	d State	e (28)						
Player	min	fg-a	3fg-a	ft-a	reb	ast	pf	tp
Hillman	19	1-4	0-2	0-0	1	0	5	2
Harris	35	1-5	0-0	3-8	6	1	1	5
Bozeman	34	4-13	2-10	2-4	2	0	2	12
Dixon	25	0-3	0-2	2-4	2	0	2	2
Lumpkin	24	0-7	0-1	5-6	3	0	3	5
Robinson	16	0-1	0-0	0-0	2	0	4	0
Turner	18	0-3	0-3	0-1	1	1	3	0
Cox	15	0-0	0-0	0-2	2	0	2	0
Ituen	10	0-1	0-1	0-0	2	0	1	0
Parker	4	1-3	0-1	0-0	1	0	0	2
Team					7			
Totals	200	7-40	2-20	12-25	29	2	23	28

Notre Dame (91)								
Player	mìn	Íg-a	3fg-a	ft-a	reb	ast	pf	tp
Peters	18	3-5	0-0	2-3	4	2	2	8
Bruszewski	18	3-6	0-0	1-2	7	0	2	7
Diggins	21	4-9	0-1	1-2	3	8	1	9
Novosel	15	3-5	1-1	6-8	4	0	1	13
Mallory	18	1-2	1-1	4-6	2	2	0	7
Solomon	16	2-5	0-0	3-4	1	3	2	7
Badway	4	0-0	0-0	1-2	0	0	1	1
Achonwa	17	5-8	0-0	0-1	3	1	2	10
Miller	15	2-3	0-0	1-2	4	1	1	5
Turner	25	3-7	1-3	3-3	4	5	3	10
McBride	21	7-11	0-0	0-0	6	1	2	14
Forr	6	0-1	0-0	0-0	1	1	2	0
Braker	6	0-1	0-0	0-0	4	0	1	0
Team					4			
Totals	200	33-63	3-6	22-33	47	24	20	91
Morehead State 7 21 – 28 Notre Dame 40 51 – 91								

FG Pct: Morehead State 17.5, Notre Dame 52.4. 3-PT FG Pct: Morehead State 10.0, Notre Dame 50.0. FT Pct: Morehead State 48.0, Notre Dame 66.7. Turnovers: Morehead State 40, Notre Dame 20. <u>Blocked Shots</u>: Morehead State 2, Notre Dame 4. <u>Steals</u>: Morehead State 8 (Bozeman 4), Notre Dame 26 (Mallory, Miller 5). Attendance: 8,614.

NOTES: Notre Dame has posted back-to-back wins by at least 50 points for the first time in school history, following its 51-point victory (99-48) over New Hampshire with the win over Morehead State ... Notre Dame tied a school record (and set a new Purcell Pavilion record) for fewest points allowed in one half by holding Pavilion record) for rewest points allowed in one hair by holding Morehead State to seven points in the first half; the Fighting Irish also limited Maryland to seven points in the opening 20 minutes of a 49-40 win on Jan. 9, 1985, in College Park, Md. ... Notre Dame gave up just 28 points to MSU, the third-fewest points ever allowed by the Fighting Irish in a single game – the only lower opponent point totals came on Jan. 31, 1978 (68-25 win over Grace at Purcell Pavilion) and Jan. 21, 1982 (an 84-27 win at Valnarize). Noter Damo's 62-nonit marring of wirdrow equals at Valparaiso) ... Notire Dame's 63-point margin of victory equals the second-largest winning spread in school history, topped only by a 78-point win (113-35) over Liberty on Nov. 24, 1989, at the UCF Rotary Classic in Orlando, Fla. (also the last time the Fighting Tish won a game by at least 63 points) ... the margin of victory also tied the Purcell Pavilion record set twice before – Dec. 8, 1981, a 92-29 win over Saint Mary's (Ind.), and most recently on 1981, a 92-29 win over Saint Mary's (ind.), and most recently on Feb. 28, 1985, with a 99-36 victory over Butler ... the Fighting Irish have forced at least 40 turnovers in each of their first two games (school-record 49 vs. New Hampshire, 40 vs. Morehead State), the first time in school history they have registered consecutive 40-takeaway games... Notre Dame nabbed 26 steals against Morehead State, the fifth-highest single-game steal total in school history ... Morehead State's .175 field goal percentage (7-for-40) was the lowest by a Eighting Irish concentry ince Butler steat and history ... Morehead State's. 1/5 field goal percentage (/-tor-40) was the lowest by a Fighting Irish opponent since Butler shot an opponent record-low. 149 (9-for-61) on Jan. 30, 1984, at historic Hinkle Fieldhouse in Indianapolis ... Morehead State's two first-half field goals were one off the Notre Dame opponent record for fewest baskets made in one half, trailing Dayton's 1-for-20 effort in the opening 20 minutes on Dec. 13, 2003, at Purcell Pavilion ... Morehead State was credited with just two assists, the fewest balarce for a Eighting Irich expensionate risea, pp. 14, 1002, when helpers for a Fighting Irish opponent since Jan. 14, 1993, when Detroit Mercy also had two assists in an 80-55 Notre Dame win Detroit Mercy also had two assists in an 80-55 Notre Dame win at Purcell Pavilion ... Notre Dame is 43-5 (.896) against first-time opponents since joining the BIG EAST in 1995-96, including a 23-1 (.958) mark against new teams since the start of 2000-01, with a current 18-game winning streak and 21-game home winning streak against first-time opponents ... Notre Dame improves to 63-11 (.851) in the month of November since joining the BIG EAST 16 seasons ago; the Fighting Irish also have an active 16-game November winping attrack. November winning streak.



#15 UCLA 86, #12 Notre Dame 83 (20T) Super Six Series

November 18, 2010 Purcell Pavilion (Notre Dame, Ind.)

				•				,
UCLA (86) Player	min	fg-a	3fg-a	ft-a	reb	ast	pf	tp
Nzekwe	27	1-2	0-0	2-2	8	0	2	4
Dixon	31	6-9	0-0	6-8	11	2	4	18
Morris	35	5-12	3-6	4-4	4	3	4	17
Campbell	40	3-10	0-2	2-3	4	7	2	8
Gardner, R.	30	5-12	1-5	1-2	1	2	3	12
Earl	4	0-0	0-0	0-1	1	0	0	0
Williams	11	0-1	0-0	0-0	3	1	1	0
Nyingifa	32	3-7	0-1	5-6	8	1	2	11
Walker	37	7-16	0-1	2-5	4	3	3	16
Costa	3	0-0	0-0	0-0	0	0	0	0
Team					2			
Totals	250	30-69	4-15	22-31	46	19	21	86

Notre Dame (83)

noue built	10 10	, , , , , , , , , , , , , , , , , , ,						
Player	min	fg-a	3fg-a	ft-a	reb	ast	pf	tp
Peters	18	Ĩ-9	0-0	1-2	2	4	3	ġ.
Bruszewski	44	6-12	0-0	0-0	13	3	5	12
Diggins	47	10-21	0-4	2-3	1	5	4	22
Novosel	39	7-12	2-4	3-6	6	4	4	19
Mallory	22	1-4	1-3	1-2	1	1	1	4
Solomon	10	1-2	0-0	1-2	2	0	2	3
Achonwa	28	4-5	0-0	1-2	9	0	1	9
Miller	2	0-0	0-0	0-0	0	0	0	0
Turner	7	0-1	0-1	0-0	0	0	2	0
McBride	33	4-8	2-3	1-2	4	3	2	11
Team					5			
Totals	250	34-74	5-15	10-19	43	20	24	83
UCLA Notre Dame	•	41 26 37 30	12 12	7 – 4 –	- 86 - 83			

FG Pct: UCLA 43.5, Notre Dame 45.9. <u>3-PT FG Pct</u>: UCLA 26.7, Notre Dame 33.3. <u>FT Pct</u>: UCLA 71.0, Notre Dame 52.6. Turnovers: UCLA 26, Notre Dame 27. <u>Blocked Shots</u>: UCLA 2, Notre Dame 11. 2, Notre Dame 2. <u>Steals</u>: UCLA 15 (Morris 3), Notre Dame 11. (Diggins 3). Attendance: 7,824.

NOTES: This was the fourth double-overtime game in Notre Dame women's basketball history and the first since Nov. 30, 1997, when the Fighting Irish defeated UCLA, 93-91 at Pauley Pavilion in Los Angeles ... it also was just the second double-OT women's in Los Angeles ... it also was just the second double-OT women's basketball game in Purcell Pavilion history — Nebraska defeated Notre Dame, 89-88 in two extra periods on Feb. 25, 1982 ... the Fighting Irish were playing their first overtime game at home (of any length) since Nov. 13, 2006, when they defeated Bowling Green, 85-81 in one OT ... this marked the eighth consecutive season in which Notre Dame has played at least one overtime game ... the Fighting Irish fall to 4-9 all-time against UCLA, with the series in South Bend now knotted at 3-3 ... the loss snaps a 16-game Fighting Irish winning streak in the month of November, a run that started on Nov. 20, 2007, with a 94-41 win at Central Michigan ... Notre Dame is 63-12 (.840) in November games since joining the BIG EAST Conference in 1995-96 ... the Fighting Irish fall to 18-17 (.514) against Pac-10 Conference teams, with the fall to 18-17 (.514) against Pac-10 Conference teams, with the Bruins being the first Pac-10 team to defeat Notre Dame since USC earned a 69-58 win on Nov. 24, 2006, at the Galen Center in Los Angeles ... the Fighting Irish also tumble to 9-4 (.692) against the Pac-10 at Purcell Pavilion, ending their seven-game winning streak against that conference; UCLA is the first Pac-10 team to defeat Notre Dame at Purcell Pavilion since Nov. 24, 1991, when No. 5/7 Stanford defeated the Fighting Irish, 88-76 ... it was just the eighth in Notre Dame's last 95 non-conference home games, and the first since March 22, 2009, when Minnesota upset the Fighting Irish, 79-71 in the first round of the NCAA Championship; it's the first regular-season non-conference home loss for Notre Dame since Jan. 5, 2008, when third-ranked Tennessee earned an 87-63 win ... the Fighting Irish had their 19-game regular-season non-conference winning streak snapped ... it was just the fifth time in 147 games (since joining the BIG EAST in 1995-96) that Notre Dame lost when scoring at least 80 points; most recently, an 81-80 loss to DePaul on Jan. 22, 2008, also at Purcell Pavilion ... Natalie Novosel tied her career high with 19 points ... Skylar Diggins posted her eighth career 20-point game ... Diggins' 47 minutes played were the most by a Fighting Irish player in a single game since Nov. 30, 1997, when Mollie Peirick also played 47 minutes in the double-OT win at UCLA ...Becca Bruszewski collected her third career double-double, and first since Nov. 15, 2009, when she nabbed 19 points and 10 rebounds in a season-opening win over Arkansas-Pine Bluff at Purcell Pavilion ... Bruszewski's 13 rebounds also were a career high, as was her 44 minutes played.





Team

Totals Notre Dame

Kentucky

#9/10 Kentucky 81, #12 Notre Dame 76 November 21, 2010 Memorial Coliseum (Lexington, Ky.)

Notre Dan	ne (76	6)						
Player	min	fg-a	3fg-a	ft-a	reb	ast	pf	tp
Peters	13	1-3	0-0	0-0	6	1	5	2
Bruszewski	31	5-9	0-1	2-5	8	1	5	12
Diggins	34	7-17	0-2	4-5	3	1	4	18
Novosel	35	8-24	1-7	4-6	8	3	2	21
McBride	34	5-9	0-2	0-0	2	4	1	10
Solomon	9	1-3	0-0	0-0	3	0	0	2
Achonwa	22	2-4	0-0	0-0	13	1	4	4
Miller	3	0-1	0-0	0-0	0	0	2	0
Turner	18	3-6	1-3	0-0	2	0	4	7
Braker	1	0-0	0-0	0-0	0	0	0	0
Team					6			
Totals	200	32-76	2-15	10-16	51	11	27	76
Kentucky								
Player	min	fg-a	3fg-a		reb	ast	pf	tp
Dunlap	38	7-12	0-2	10-12	14	4	2	24
Mathies	34	2-9	0-1	2-8	4	0	2	6
Snowden	28	5-14	5-12	2-2	2	0	1	17
Morrow	5	0-2	0-1	0-0	0	0	0	0
· · · ·								
Conwright	25	2-6	0-2	4-6	0	3	5	8
Riley	15	2-6	0-2	1-2	0	0	1	5
Riley Pinkett	15 23	2-6 7-14	0-2 3-6	1-2 0-0	0 5	0 0	1 3	5 17
Riley	15	2-6	0-2	1-2	0	0	1	5

FG Pct: Notre Dame 42.1, Kentucky 39.4. <u>3-PT FG Pct</u>: Notre Dame 13.3, Kentucky 29.6. FT Pct: Notre Dame 62.5, Kentucky 65.6. <u>Turnovers</u>: Notre Dame 17, Kentucky 12. <u>Blocked Shots</u>: Notre Dame 5 (Novosel 2), Kentucky 4 (Dunlap 3). <u>Steals</u>: Notre Dame 5 (Achonwa, Turner 2), Kentucky 5 (Dunlap 2). <u>Attendance</u>: 6,794.

- 76 - 81

35 41

41 40

200 26-66 8-27 21-32 35 9 18 81

NOTES: Notre Dame was facing back-to-back opponents ranked in the top 15 of the Associated Press poll during the regular season for the first time since the 2004 Preseason WNIT, when the Fighting lirsh defated #6 Duke (76-65 on Nov. 17) and #10/9 Ohio State (66-62 on Nov. 20) ... Notre Dame sees its 18-game winning streak against first-time opponents snapped, falling to a new foe for the first time since Nov. 21, 2001, when Colorado State shaded the Fighting Irish, 72-66, in Fort Collins, Colo. ... Notre Dame is 23-2 against first-time opponents since the start of the 2000-01 season and 43-6 against new teams since to the start of the 2000-01 season and 43-6 against new teams since the start third of seven first-time opponents on this year's Fighting Irish schedule, and third in four games following home wins over New Hampshire (99-48) and Morehead State (91-28) during the opening weekend of the season ... Notre Dame basketball teams fall to 0-5 all-time at Memorial Coliseum, with this being the first time a Fighting Irish hoops squad played in the historic venue since 1961, when the UK men's team defeated its Notre Dame counterpart, 100-53 ... Notre Dame bask to Notre Dame counterpart, 100-53 ... Notre Dame bask to More base counterpart, 100-53 ... Notre Dame bask to More base counterpart, 100-53 ... Notre Dame bask to More base counterpart, 100-53 ... Notre Dame bask the fighting Irish, 74-64 in the NCAA Oklahoma City Regional semifinals at the Ford Center in Oklahoma City, Okla ... for the second time this season, Notre Dame posted a rebound margin of +16 or better, having notched a season-high 51 rebounds, its best total on the glass since Dec. 31, 2009, when the Fighting Irish nabbed 56 caroms in a 74-69 win over #18/16 Vanderbilt, also at Purcell Pavilion ... in her homecoming game, Lexington, Ky., native (and junior guard) Natalie Novosel scored a career-high 21 points, two more than her previous best set twice before (most recently three days earlier in the double-overtime loss to #15 UCLA at Purcell

ME	#18/16 Notre Dame 95, IUPUI 29 WBCA Classic
	WBCA Classic

WBCA Classic November 26, 2010

Purcell Pavilion (Notre Dame, Ind.)

101 (23)								
Player	min	fg-a	3fg-a	ft-a	reb	ast	pf	tp
Nelson	31	2-9	0-3	0-0	4	1	2	4
Mitchell	19	0-2	0-0	0-0	1	1	5	0
Bellamy	17	0-0	0-0	2-2	2	0	2	2
Gaskin	25	1-6	0-2	1-1	4	1	1	3
Horne	21	3-5	1-1	0-0	2	0	1	7
Collins	16	1-5	1-5	0-0	0	1	0	3
Cotton	8	0-1	0-0	0-0	0	0	0	0
Eichelberger	15	1-5	1-2	0-0	2	0	0	3
Nunley-Lash	28	2-7	0-1	3-5	7	1	4	7
Luster	10	0-3	0-1	0-0	3	2	2	0
Blaydes	10	0-1	0-0	0-0	0	0	2	0
Team					3			
Totals	200	10-44	3-15	6-8	28	7	19	29

Notre Dame (95)								
Player	min	Íg-a	3fg-a	ft-a	reb	ast	pf	tp
Peters	20	7-12	0-0	4-4	6	0	0	18
Bruszewski	19	3-5	0-0	3-4	3	2	1	9
Diggins	22	2-6	0-1	3-5	4	7	1	7
Novosel	23	4-7	2-3	2-2	1	2	1	12
McBride	26	4-6	0-0	0-0	2	2	1	8
Solomon	20	5-8	0-0	2-5	12	0	4	12
Badway	6	0-3	0-0	0-0	2	0	0	0
Achonwa	16	3-5	0-0	3-3	5	0	2	9
Turner	28	2-6	2-5	2-2	2	5	2	8
Forr	7	1-5	0-0	0-0	1	0	0	2
Braker	13	4-6	0-0	2-3	6	0	0	10
Team					1			
Totals	200	35-69	4-9	21-28	45	18	12	95
IUPUI Notre Dame	e	13 16 41 54		29 95				
		7		0 7 0 0	T F O	D		

FG Pct: IUPUI 22.7, Notre Dame 50.7. <u>3-PT FG Pct</u>: IUPUI 20.0, Notre Dame 44.4. <u>FT Pct</u>: IUPUI 75.0, Notre Dame 75.0. <u>Turnovers</u>: IUPUI 35, Notre Dame 9. <u>Blocked Shots</u>: IUPUI 3, Notre Dame 9 (Solomon 3). <u>Steals</u>: IUPUI 1, Notre Dame 23 (Turner 5). <u>Attendance</u>: 8,848.

NOTES: Notre Dame's 66-point margin of victory is the secondlargest in school history, topped only by a 78-point spread (113-35) against Liberty on Nov. 24, 1989, in the UCF Rotary Classic in Orlando, Fla. ... the margin also is the largest home win in school history, surpassing the 63-point difference (91-28) against Morehead State just 11 days earlier ... prior to this season, Notre Dame had won three times by 60-or-more points in the program's first 33 seasons (and not once since that November 1989 win over Liberty) ... the 29 points by IUPUI tie for the fourth-fewest points allowed by Notre Dame in a single game — the only lower opponent point totals came on Jan. 31, 1978 (68-25 win at home vs. Grace), Jan. 21, 1982 (84-27 win at Valparaiso) and Nov. 15, 2010 (91-28 win at home vs. Morehead State); the Fighting Irish also defeated Saint Mary's (Ind.), 92-29 on Dec. 8, 1981, at Purcell Pavilion ... for the third time in five games this season, Notre Dame forced at least 35 opponent turnovers and recorded at least 20 steals ... conversely, Notre Dame turned the ball over a seasonlow nine times, its fewest giveaways since Feb. 6, 2010, when it had a similar nine-turnover day in an 86-76 win over Pittsburgh at Purcell Pavilion ... the Fighting Irish have won 22 of their last current winning streak against Indiana schools to 13 in a row and improves to 118-32 (787) all-time against the rest of the Hoosier State, including a 58-11 (3841) record at home ... junior forward Erica Solomon registered her first career double-double with 12 points and a career-high 12 rebounds (topping her previous high or the third time after most recently doing so on Nov. 15 vs. Morehead State ... freshman forward Ariel Braker posted season highs with 10 points, six rebounds and two blocks ... sophomore guard Kaila Turner collected her first career "5-55" game with eight points and career-high-tying marks of five assists and five steals; she last had five assists on Nov. 15 vs. Morehead State, and five steals on Dec. 20, 2009,



#18/16 Notre Dame 92, Wake Forest 69 WBCA Classic November 27, 2010

Purcell Pavilión (Notre Dame, Ind.)

wake rol	resi (o	9)						
Player	min	fg-a	3fg-a	ft-a	reb	ast	pf	tp
Waters	21	2-4	0-0	4-4	3	3	1	8
Garcia	18	2-5	0-1	1-2	1	1	4	5
Thomas	23	2-7	1-2	0-0	2	5	2	5
Boykin	26	3-8	1-2	2-2	3	0	2	9
Ray	24	4-7	0-1	5-6	5	1	5	13
Hall	7	0-3	0-2	0-0	1	0	2	0
Douglas	16	1-6	1-2	2-2	1	3	5	5
Johnson	7	0-2	0-1	0-0	1	0	0	0
Walker	14	2-6	1-2	2-4	2	1	0	7
Carnes	10	0-2	0-2	0-0	0	0	1	0
Wright	22	6-8	0-0	2-2	4	1	4	14
Williams	12	1-3	0-0	1-2	4	2	2	3
Team					6			
Totals	200	23-61	4-15	19-24	33	17	28	69

Notre Dame (92)

Noue Dan	10 (3	<u>-</u>)						
Player	min	fg-a	3fg-a	ft-a	reb	ast	pf	tp
Peters	21	4 -5	0-0	4-4	5	2	3	12
Bruszewski	19	3-8	0-2	2-4	7	4	3	8
Diggins	29	3-9	0-1	5-7	2	2	3	11
Novosel	28	5-9	2-5	11-12	3	3	1	23
McBride	20	3-4	0-1	0-0	2	0	2	6
Solomon	15	4-5	0-0	6-6	5	1	3	14
Badway	2	0-1	0-0	0-0	0	0	0	0
Achonwa	15	3-5	0-0	5-6	5	3	0	11
Turner	23	0-3	0-2	2-2	2	3	1	2
Mallory	15	1-2	1-2	0-0	1	1	3	3
Forr	3	0-1	0-0	0-0	0	0	0	0
Braker	10	0-0	0-0	2-2	3	1	1	2
Team					2			
Totals	200	26-52	3-13	37-43	37	20	20	92
Wake Fores	st	28 41	_	69				
Notre Dame	•	45 47	_	92				

FG Pct: Wake Forest 37.7, Notre Dame 50.0. <u>3-PT FG Pct</u>: Wake Forest 26.7, Notre Dame 23.1. <u>FT Pct</u>: Wake Forest 79.2, Notre Dame 86.0. <u>Turnovers</u>: Wake Forest 25, Notre Dame 24. <u>Blocked Shots</u>: Wake Forest 2, Notre Dame 5 (Solomon 2). <u>Steals</u>: Wake Forest 10 (Thomas 3), Notre Dame 16 (Novosel 4). <u>Attendance</u>: 8,294.

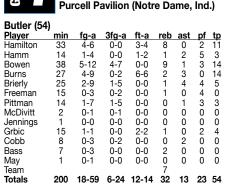
NOTES: Notre Dame has won 23 of its last 26 regular-season tournament games, dating back to the start of the 1996-97 sea-son ... the Fighting Irish set a school record by making 37 free throws, topping the old mark of 33 converted foul shots, set on three different occasions (the last on Feb. 4, 2007, in a win over West Virginia at Purcell Pavilion) ... Notre Dame's 43 free throw attempts tied for the fourth-most in school history, and most since Jan. 15, 2001, when the Fighting Irish went to the stripe a school record-tying 46 times against Connecticut in a 92-76 win at Purcell Pavilion ... Notre Dame also shot a season-best .860 from the foul line and shot at least 50 percent for the field for the fourth time in six games this year ... Wake Forest was the fourth of seven first-time opponents on Notre Dame's schedule this season, with the Fighting Irish improving to 44-6 (.880) against new foes since joining the BIG EAST Conference in 1995-96, and 24-2 (.923) against first-time opponents since the start of the 2000-01 season ... Notre Dame rises to 13-2 (.867) all-time against teams from the state of North Carolina, including a 5-0 record at Purcell Pavilion ... the Fighting Irish lift their all-time record against current Atlantic Coast Conference teams to 41-17 (.707), including a 36-11 (.766) record in the 24-year Muffet McGraw era (1987-88 to present) and a 20-1 (.952) all-time record against the ACC at Purcell Pavilion ... Wake Forest was the 10th different ACC opponent Notre Dame has faced, with the Fighting Irish now having played every school in that conference except Clemson and Florida State ... for the third time this season, junior guard Natalie Novosel tied or set a career high for scoring, with her 23 points being two more than her previous high set six days earlier at No. 9/10 Kentucky ... Novosel also set new personal bests by going 11-for-12 at the free throw line; entering the contest, she had never made more than six free throws or attempted more than eight in a game (both marks she most recently hit for the third time in her career on Nov. 15 against Morehead State) ... junior forward Erica Solomon finished one point shy of her career scoring high, which she set on Nov. 23, 2008, at Boston College.







#18/16 Notre Dame 85, Butler 54 WBCA Classic November 28, 2010



Notre Dame (85)

Player	min	f	I-a	3fg-a	ft-a	reb	ast	pf	tp
Peters	27		-6	0-0	3-3	7	3	4	11
Bruszewski	20	4	-6	0-0	2-3	1	1	3	10
Diggins	27	3	-6	0-2	5-5	5	7	2	11
Novosel	30	7.	14	1-5	5-8	5	3	1	20
McBride	30	4	-7	0-1	3-4	5	3	0	11
Solomon	13	2	-6	0-0	2-2	4	2	2	6
Badway	1	0	-0	0-0	0-0	0	0	0	0
Achonwa	19	3	-4	0-0	0-0	4	2	0	6
Turner	15	1	-4	0-2	1-2	0	3	0	3
Mallory	13	2	-3	2-3	0-0	2	0	1	6
Forr	2	0	-0	0-0	0-0	1	0	0	0
Braker	3	0	-3	0-0	1-2	3	0	0	1
Team						5			
Totals	200	30	-59	3-13	22-29	42	24	13	85
Butler Notre Dame	•	21 37	33 48	Ξ	54 85				

FG Pct: Butler 30.5, Notre Dame 50.8. <u>3-PT FG Pct</u>: Butler 25.0, Notre Dame 23.1. <u>FT Pct</u>: Butler 85.7, Notre Dame 75.9. <u>Turnovers</u>: Butler 19, Notre Dame 15. <u>Blocked Shots</u>: Butler 1, Notre Dame 6 (Diggins 2). <u>Steals</u>: Butler 11 (Bowen 3), Notre Dame 8 (Novosel, McBride 2). <u>Attendance</u>: 8,279.

NOTES: Notre Dame wins the WBCA Classic, the 14th regular season tournament title in program history, and the second in as many seasons following last Thanksgiving's three-game run to the Paradise Jam Island Division championship in the U.S. Virgin Islands ... the Fighting Irish now have won 24 of their last 27 regular season tournament games since the start of the 1996-97 season, with the only three losses coming in the Preseason WNIT semifinals (1996 - 72-59 vs. #3/2 Tennessee in Ruston, La; 2007 - 75-59 at #3 Maryland) and the title game of the 2003 WBCA Classic (67-63 in overtime at #20 Colorado) ... since the Maryland loss, Notre Dame has won six consecutive regular season tournament games the Fighting Irish were playing Butler for the first time since Dec. 1, 1999, although it was the 26th all-time meeting between the in-state rivals, who played regularly as members of the now-defunct North Star Conference and Midwestern Collegiate Conference (now known as the Horizon League); it's the second-most games played against a current non-conference opponent behind the 28-game series with Dayton ... Notre Dame improves to 20-6 all-time against Butler and extends its current series winning streak against the Bulldogs to six consecutive games ... Butler becomes the nint Fighting Irish over (22), Loyola-Chicago (21) and Xavier (20) on that list ... the 31-point margin also was the largest in the Notre Dame-Butler series since Feb. 12, 1991, when Notre Dame downed Butler, 94-62 at Purcell Pavilion ... the Tagame the second regular season tournament tate Adage and the in-state opponents that Notre Dame downed Butler, 94-62 at Purcell Pavilion ... the Fighting Irish player in as many seasons, following Skylar Diggins' selection as the Paradise Jam Island Division MVP last year ... Novosel's all-tournament team selection was the first of her career; she was joined on the squad by teammates Devereaux Peters and Erica Solomon (also the firstall-tournament selections of the ir careers).



#2/3 Baylor 76, #16 Notre Dame 65 December 1, 2010 Ferrell Center (Waco, Texas)

Notre Dame (65) Player min fg-a 3fg-a ft-a reb ast pf tp Peters 3-7 1-7 0-0 0-1 16 2-2 0-0 6 2 4 4 8 2 28 ò Bruszewski 39 26 22 21 12 Diggins 8-17 4-7 1-3 5 1 1 5 3 5 2 2 1 Novosel 3-10 0-4 6-8 З Mallory 3-7 2-3 0-0 6 2 8 6 2 0 6 20 3-5 0-0 ğ 0 Solomon 0-0 Achonwa 16 1-3 0-0 0-0 3 0 3 Ō Turner 9 0-0 0-0 0-0 3 0 McBride 24 2-6 0-3 2-2 Team Totals 200 24-62 6-18 11-15 38 12 27 65

Baylor (76)

Player	min	fg-a	3fg-a	ft-a	reb	ast	pf	tp
Pope	37	10-17	0-0	0-0	14	3	4	20
Griner	40	8-19	0-0	5-10	8	2	3	21
Hayden	25	4-10	1-4	5-5	3	1	0	14
Madden	28	0-6	0-3	0-0	5	1	2	0
Jones	37	2-2	0-0	6-7	7	4	1	10
Sims	24	2-5	2-4	5-7	1	0	2	11
Robertson	1	0-0	0-0	0-0	0	0	0	0
Condrey	8	0-1	0-0	0-0	0	1	0	0
Team					5			
Totals	200	26-60	3-11	21-29	43	12	12	76
Notre Dame Baylor		24 41 38 38	-	65 76				

- -

FG Pct: Notre Dame 38.7, Baylor 43.3. <u>3-PT FG Pct</u>: Notre Dame 33.3, Baylor 27.3, FTPct: Notre Dame 73.3, Baylor 72.4. <u>Turnovers</u>: Notre Dame 22, Baylor 20. <u>Blocked Shots</u>: Notre Dame 4 (Peters 2), Baylor 5 (Griner 4). <u>Steals</u>: Notre Dame 12 (Diggins, Novosel 4), Baylor 14 (Hayden 6). <u>Attendance</u>: 7,239.

NOTES: Notre Dame was playing its third top-15 team in the past 13 days, with those three opponents (#15 UCLA, #9/10 Kentucky and #2/3 Baylor) accounting for the three Fighting Irish losses this season, all by 11 points or fewer, two on the road (UK and BU) and the UCLA defeat coming by three points in double overtime ... in all three losses, Notre Dame either led or was within six points of the lead with less than five minutes remaining ... Baylor was the fifth of seven first-time opponents on Notre Dame's schedule this year, with the Fighting Irish tumbling to 3-2 against those new foes ... Notre Dame also drops to 44-7 (.863) against first-time opponents since joining the BIG EAST Conference in 1995-96, with a 24-3 (.889) record since the start of the 2000-01 season ... the Fighting Irish are 7-7 all-time against Texas schools (4-7 away from South Bend), with this being the first game for Notre Dame lay are sone of a tournament setting (regular season or postseason) in 10 meetings since the conference was founded in 1996-97 ... this was the first time all season Notre Dame did not have at least four players sone in double figures (although two players finished with eight points in addition to the two double-digit scorers) ... the Fighting Irish are As the fighting Irish were outrebounded for just the second time all season (UCLA finished with a 6-43 edge on the glass on Nov. 18 in its double-OT matchup at Notre Dame) ... sophomore guard Skylar Diggins tied her career high with four three-pointers, a total she reached twice before (most recently on Jan. 30, 2010, at Syracuse) ... Diggins' four treys were part of a season.



[]]];{][]],[]]

#16 Notre Dame 72, Purdue 51 December 5, 2010 Purcell Pavilion (Notre Dame, Ind.)

Purdue (5	1)							
Player	min	fg-a	3fg-a	ft-a	reb	ast	pf	tp
Ostarello	15	2-4	0-0	0-0	2	1	2	4
Jones	21	0-3	0-0	3-5	2	0	2	3
Rayburn	31	4-10	0-3	8-9	7	1	3	16
Moses	32	5-8	0-0	1-2	2	1	3	11
Poston	21	0-1	0-0	0-0	2	1	2	0
Howard	18	0-6	0-2	0-2	2	2	0	0
Williams	18	0-0	0-0	0-0	1	2	2	0
Guyton	17	5-9	0-0	0-0	3	0	4	10
Wilson	16	2-7	0-0	0-0	5	0	0	4
Woods	11	1-4	1-4	0-0	0	1	1	3
Team					5			
Totals	200	19-52	1-9	12-18	31	9	19	51

Notre Dame (72) Player Peters min fg-a 3fg-a ft-a reb ast pf tp 22 0-0 1-1 9 0 6 3 4-6 0-1 4 Bruszewski 22 0-0 8 Diggins 33 7-14 0-2 0-0 6 14 2 2 1 1-2 0-2 Novosel 27 6-12 3-3 2-3 4 0 3 0 7 3 3 2 16 4 5 0 12 24 Mallorv 1-4 Solomon 12 2-4 0-0 1-1 0-0 0-0 0-0 0+ 24 0-0 5-10 0-0 2-4 0 4 Badway 0 3 1 Achonwa 0-0 0-0 0 0 0 Miller 0+ Turner 14 0-3 0-2 0-1 0 0 0-0 McBride 22 3-3 0-0 1 0 3 1 6 ŏ 0 0 Forr 0 +0-0 0-0 0-0 Team 200 31-62 1-9 9-13 39 23 19 72 Totals 25 36 51 72 Purdue 26 Ξ 36 Notre Dame

FG Pct: Purdue 36.5, Notre Dame 50.0. <u>3-PT FG Pct</u>: Purdue 11.1, Notre Dame 11.1. <u>FT Pct</u>: Purdue 66.7, Notre Dame 69.2. <u>Turnovers</u>: Purdue 24, Notre Dame 20. <u>Blocked Shots</u>: Purdue 1, Notre Dame 3. <u>Steals</u>: Purdue 5 (Ostarello, Williams 2), Notre Dame 8 (Peters, Mallory, Achonwa 2). <u>Attendance</u>: 9,149 (*sellout*).

NOTES: This was the 1,000th game in Notre Dame women's basketball history, with the Fighting Irish owning a 695-305 (.695) record in 34 seasons of intercollegiate competition ... Notre Dame extends its series-long win streak over Purdue to five games, one shy of the longest success string by either side in the 24-game extends its series that 0 1984 ... the Fighting Irish posttheir largest win ever against the Boilermakers, surpassing a 17-point victory (86-69) on Jan. 16, 2005, at Purcell Pavilion ... in four of the past five series meetings, Notre Dame has held Purdue to fewer than 60 points after not managing that feat once in the first 19 games of the series ... the Fighting Irish improve to 41-48 (.461) all-time against Big Ten Conference opponents, with a 24-17 (.585) record at Purcell Pavilion; Notre Dame also is 34-34 all-time against the Big Ten (19-12 at home) in the 24-year Muffet McGraw era, and has won 14 of its last 20 games against Big Ten schools ... the Fighting Irish isseason (IUPUI, Butler, Purdue) ... the Fighting lish jump to 120-32 (.789) all-time against other in-state opponents, with a 60-11 (.445) record at home; Notre Dame also utrebounded its opponents in seven of nine games this season, with the two exceptions (UCLA and Baylor) featuring rebound margins of five caroms of fiveer ... McGraw celebrated her birthday on Sunday, with Notre Dame insing to 5-1 all-time when playing on the head coach's birthday ... freshman forward Natalie Achonwa scored a season-high 12 points ...sophomore guard Skylar Diggins chalked up at least five assists for the sixth time in nine games this season, wore bare wore its alternate home uniform (white with green trim).







#18 Notre Dame 79, Providence 43 December 8, 2010 Alumni Hall (Providence, R.I.)

Player	min	fg-a	3fg-a	ft-a	reb	ast	pf	tp
Peters	16	3-7	0-0	2-2	3	4	3	8
Bruszewski	25	3-7	0-0	3-4	6	1	2	9
Diggins	29	5-11	0-0	0-1	5	3	1	10
Novosel	23	3-6	0-2	3-4	2	2	0	9
Mallory	23	3-5	0-1	0-1	0	2	1	6
Solomon	19	4-10	0-0	3-6	10	3	2	11
Achonwa	9	5-6	0-0	3-4	3	0	2	13
Miller	15	0-1	0-0	3-4	2	1	1	3
Turner	16	3-3	2-2	0-0	0	1	1	8
McBride	21	1-4	0-0	0-0	1	1	0	2
Braker	4	0-0	0-0	0-0	1	1	0	0
Team					2			
Totals	200	30-60	2-5	17-26	35	19	13	79

Player	mÌn	fg-a	3fg-a	ft-a	reb	ast	pf	tp
Wright	25	4-7	0-0	1-1	5	0	5	ġ
McČabe	27	1-3	1-2	0-0	2	1	4	3
Hankins	33	6-15	0-0	4-4	9	3	4	16
Pearson	32	0-7	0-3	0-0	2	2	4	0
Wells	31	1-8	0-2	4-4	3	2	1	6
Breslin	11	0-1	0-1	0-0	1	0	0	0
Okafor	29	1-5	0-0	1-4	5	0	3	3
Edwards	12	2-3	0-0	2-2	3	0	1	6
Team					7			
Totals	200	15-49	1-8	12-15	37	8	22	43
Notre Dame		35 44		79				
Providence	,	35 44 27 16	_	79 43				
Frovidence		21 10	_	40				

FG Pct: Notre Dame 50.0, Providence 30.6. 3-PT FG Pct: Notre Dame 40.0, Providence 12.5. FT Pct: Notre Dame 65.4, Providence 80.0. Turnovers: Notre Dame 10, Providence 28. Blocked Shots: Notre Dame 6 (Peters, Solomon 2), Providence 5 (Okafor 3). Steals: Notre Dame 16 (Solomon 5), Providence 3. Attendance: 179.

NOTES: Notre Dame now has won 10 of its last 12 BIG EAST Conference openers and is 12-4 (.750) in league lidlifters since joining the BIG EAST in 1995-96 ... this was the eighth time in 10 seasons that the Fighting Irish tipped off conference play on the road, with Notre Dame posting a 6-3 (.667) record in BIG EAST openers away from home since joining the conference 16 seasons ago ... this marked the earliest BIG EAST opener for Notre Dame ago ... this marked the earlies bid Lepsing Irish defeated Villanova, 64-33 at Purcell Pavilion ... the 36-point margin of victory was Notre Dame's largest in a conference opener during both its BIG EAST membership and the Muffet McGraw era (1987-88 to present); in fact, the last time the Fighting Irish won a league opener by more than the margin at PC was Dec. 13, 1985, when Notre Dame earned a 90-46 win at Marquette to tip off that year's play in the now-defunct North Star Conference (almost exactly 25 years ago and two seasons before McGraw took the head coaching reins at Notre Dame) ... the win also was the largest for the Fighting Irish on the road since Nov. 23, 2008, when Notre Dame won 102-54 at Boston College ... the Fighting Irish improve to 19-0 all-time against Providence, winning by double digits for the 16th time in the series ... the 36-point spread was the largest for Notre Dame over the Friars since Jan. 30, 1999 (a 97-59 win at Providence) ... the 43 points allowed were the second-fewest by the Fighting Irish defense in the 19-game series, topped only on Jan. 19, 2002, with a 69-41 Notre Dame win at Alumni Hall junior forward Erica Solomon recorded her second career double-double, with both coming in the past six games (12 points, 12 rebounds vs. IUPU) ... Solomon also notched a career-high five steals (previous high was three on three occasions, the last on Nov. 27 against Wake Forest at Purcell Pavilion) and tied her personal best with three assists (last achieved on Nov. 15 against Morehead State at Purcell Pavilion) ... three days after scoring a season (and career) high 12 points against Purdue, freshman forward Natalie Achonwa did one better at Providence with a team-high 13 points in just nine minutes; Achonwa is the second Fighting Irish player this season to register a "point-a-minute" performance (min. 10 points scored), after Devereaux Peters had a career-high 23 points in 16 minutes against New Hampshire on Nov. 12 in the season opener at Purcell Pavilion ... speaking of Peters, the senior forward tied her career high with four assists, a mark she first set in the Nov. 18 home game against UCLA.



#18 Notre Dame 91, Creighton 54 December 11, 2010 Purcell Pavilion (Notre Dame, Ind.)

Creighton	(54)							
Player	min	fg-a	3fg-a	ft-a	reb	ast	pf	tp
Schuett	34	5-12	2-6	1-1	8	1	1	13
Nelson, K.	27	4-6	0-0	0-0	3	2	2	8
Moore	8	0-1	0-0	0-0	1	0	0	0
Woodard	30	4-12	2-5	1-1	3	2	3	11
Jensen	35	4-12	3-7	0-0	2	3	4	11
Fujan	11	0-3	0-1	0-3	0	1	1	0
Tritz	24	2-6	0-2	0-0	1	2	0	4
Corbin	11	1-3	0-2	0-0	2	0	0	2
Nelson, S.	12	1-6	0-3	0-0	2	0	0	2
Kamphaus	8	1-5	0-0	1-2	4	0	1	3
Team					7			
Totals	200	22-66	7-26	3-7	33	11	12	54

Notre Dame (91)								
Player	min	Íg-a	3fg-a	ft-a	reb	ast	pf	tp
Peters	17	2-4	0-0	0-0	3	6	2	4
Bruszewski	25	8-13	0-0	1-2	6	0	2	17
Diggins	27	7-13	2-3	2-2	1	1	1	18
Novosel	28	4-7	0-0	3-4	4	1	0	11
Mallory	27	3-4	0-0	1-1	3	7	2	7
Solomon	1	0-0	0-0	0-0	0	0	0	0
Badway	2	0-1	0-0	0-0	0	0	0	0
Achonwa	17	7-8	0-0	0-0	5	2	0	14
Miller	16	2-2	0-0	0-0	6	0	3	4
Turner	17	1-2	1-1	0-0	1	5	2	3
McBride	17	3-4	0-0	3-3	2	1	0	9
Forr	3	1-1	0-0	0-0	1	0	0	2
Braker	3	0-1	0-0	2-2	0	0	1	2
Team					6			
Totals	200	38-60	3-4	12-14	38	23	13	91
Creighton		26 28	3 —	54				
Notre Dame	•	42 49	э —	91				

FG Pct: Creighton 33.3, Notre Dame 63.3. <u>3-PT FG Pct</u>: Creighton 26.9, Notre Dame 75.0. <u>FT Pct</u>: Creighton 42.9, Notre Dame 85.7. <u>Turnovers</u>: Creighton 17, Notre Dame 10. <u>Blocked Shots</u>: Creighton 1, Notre Dame 8 (Peters, Braker 2). <u>Steals</u>: Creighton 4 (Tritz 2), Notre Dame 11 (Miller 3). <u>Attendance</u>: 8,848.

NOTES: Notre Dame posts its school-record fifth win of the sea-Note Dame posts its school-record inth win or the sea-son by 35-polus points, topping the previous standard of four set in 2008-09 ... the Fighting Irish also have six 30-point victories, more than halfway to the program record of 10 set in 2000-01. Notre Dame eclipsed the 90-point mark for the fifth time this year, closing in on the school record of seven 90-point games set three times before (1006.07, 1009.00 act 90.07, 000. the Eichtise Irishe times before (1996-97, 1998-99 and 2007-08) ... the Fighting Irish shot a season-high 63.3 percent (38-of-60) from the floor, their shot a season-night 63.3 percent (36-07-60) from the hoor, the loor, the loo half of an 84-63 win over Georgetown at Purcell Pavilion ... the Fighting Irish shot better than 60 percent from the field in both halves of a game for the first time since Feb. 13, 2008 (62.1 and 66.7) in a 99-76 win over Marquette at Purcell Pavilion ... for the second consecutive game, Notre Dame was charged with just 10 turnovers ... the Fighting Irish were facing Creighton for the first time in 28 years, 11 months and two days (Jan. 9, 1982 - 69-48 Notre Dame win at St. Paul, Minn.), the longest hiatus between Note Dame win at St. Paul, Minn.), the longest hiatus between series games in the 34-year history of Notre Dame women's basketball ... the Fighting Irish earn their eighth consecutive win against the current Missouri Valley Conference (MVC) alignment and improve to 26-2 (929) all-time against the Valley, including a 13-1 (.929) record at home, where they also have now won 12 in a row against that league ... Notre Dame rises to 17-1 (.944) against the MVC during the 24-year McGraw era (1987-88 to present), including a 10-0 record at Purcell Pavilion ... the Fighting Irish had four players score in double figures for the eighth time this season (6-2 record) ... for the third consecutive game. Natalie Achonwa posted a career-high scoring total, finishing with 14 points (7-8 FG) which also matched the most points scored by a Notre Dame reserve this season ... Becca Bruszewski dropped in a seasonhigh 17 points ... Brittany Mallory tied her career high with seven assists (also vs. Charlotte on Dec. 20, 2009 at Purcell Pavilion) Devereaux Peters dished out a career-high six assists, after having four assists in a game on four separate occasions (most recently on Dec. 8 at Providence) ... Kaila Turner tied her career best with five assists, having hit that mark in two prior outings (most recently on Nov. 26 against IUPUI at Purcell Pavilion) ... several hundred stuffed animals were collected at halftime during Notre Dame's annual "Teddy Bear Toss," with all collections going to area charities including Riley Children's Hospital.



#17/16 Notre Dame 94, Valparaiso 43 December 20, 2010 Athletics-Recreation Ctr. (Valparaiso, Ind.)

Notre Dan	ne (94	4)						
Player	min	fg-a	3fg-a	ft-a	reb	ast	pf	tp
Peters	15	3-7	0-0	0-0	4	3	0	6
Bruszewski	20	4-6	0-0	0-0	4	1	1	8
Diggins	16	1-3	1-3	0-2	2	5	0	3
Novosel	20	6-7	0-1	6-6	2	2	0	18
Mallory	23	3-5	0-2	6-7	3	4	1	12
Solomon	17	0-5	0-0	0-0	5	1	1	0
Badway	3	0-0	0-0	0-0	0	0	0	0
Achonwa	14	5-9	1-1	1-3	7	0	1	12
Miller	12	3-4	0-0	2-4	3	3	3	8
Turner	20	3-6	2-4	0-0	1	3	0	8
McBride	25	2-5	1-2	2-2	6	1	0	7
Forr	6	2-2	0-0	0-0	0	0	0	4
Braker	9	4-4	0-0	0-0	3	0	0	8
Team					4			
Totals	200	36-63	5-13	17-24	44	23	7	94

Valmaraiaa	(40)
Valparaiso	(43)
·	· . /

Taipaiaioo								
Player	min	fg-a	3fg-a	ft-a	reb	ast	pf	tp
Gerardot	23	2-12	1-5	0-0	1	2	2	5
Lange	24	2-7	0-1	1-2	0	2	4	5
Ray	20	2-7	1-5	1-2	1	0	2	6
Adams	23	1-5	0-1	0-0	3	0	2	2
Richards	20	0-2	0-0	0-0	1	2	1	0
Gick	17	3-5	0-1	0-0	0	1	1	6
Lang, S.	16	5-7	1-1	0-0	3	1	2	11
Thomas	16	1-4	1-2	0-0	3	2	3	3
Timmerman	24	1-4	1-3	0-0	2	2	1	3
Horton	9	0-2	0-2	0-0	1	0	0	0
Lang, E.	1	0-0	0-0	0-0	0	0	0	0
Callaway	7	1-1	0-0	0-0	2	0	0	2
Team					6			
Totals	200	18-56	5-21	2-4	23	12	18	43
Notre Dame)	49 45	-	94				
Valparaiso		23 20	_	43				

FG Pct: Notre Dame 57.1, Valparaiso 32.1. <u>3-PT FG Pct</u>: Notre Dame 38.5, Valparaiso 23.8. FT Pct: Notre Dame 70.8, Valparaiso 50.0. <u>Turnovers</u>: Notre Dame 16, Valparaiso 26. <u>Blocked Shots</u>: Notre Dame 5 (Peters 4), Valparaiso 1. <u>Steals</u>: Notre Dame 24 (Mallory, Miller 5), Valparaiso 3. <u>Attendance</u>: 1,877.

NOTES: Notre Dame posts its fourth 50-point win this season, and sixth by at least 35 points (both school records) ... the 51-point margin tied for the third-largest road win in school history, and largest since Nov. 20, 2007 (94-41 at Central Michigan) ... the Fighting Irish also top the 90-point mark for the sixth time this one shy of the school record set three times (1996-97, 1998-99) and 2007-08) ... Notre Dame earns its 23rd consecutive win when coming out of its December final exam break, a run that started following a 73-67 home loss to UCLA on Dec. 21, 1985 ... Notre Dame earns its 15th consecutive win heading into the Christmas holiday break and rises to 25-9 (.735) all-time in pre-Yuletide contests ... the Fighting Irish register their 36th consecutive victory against a current Horizon League member; Notre Dame is 107-14 (.884) all-time against current Horizon League teams; including a 45-9 (.833) mark on the road ... the Fighting Irish have won 16 consecutive games against other Indiana schools, improving to 121-32 (.791) all-time against in-state opponents, with a 61-21 (.744) record outside of South Bend ... the Fighting Irish move to 24-0 all-time against Valparaiso, with an 11-0 series record on the road ... the 51-point margin is the second-largest in Notre Dame's 24-game series with Valparaiso, topped only by an 84-27 Fighting Irish win over the Crusaders on Jan. 21, 1982, in Valparaiso ... Notre Dame has held Valparaiso to fewer than 60 points in 22 of 24 series games ... the Fighting Irish recorded at least 20 steals for the fourth time this season, notching at least 24 steals for the third time ... the Fighting Irish shot at least 50 percent from the field for the fourth consecutive game and seventh time in the past eight outings ... the Fighting Irish dished out at least 20 assists for the eighth time this year ... Brittany Mallory scored a season-high 12 points and matched her season best with five steals ... Fraderica Miller scored a season-high eight points and tied her career high with five steals ... for the second consecutive game, a Notre Dame player came close to a perfect shooting night — Natalie Novosel had a game-high 18 points (6-7 FG, 6-6 FT) after Natalie Achonwa scored a career-best 14 points (7-8 FG) in the Dec. 11 win over Creighton at Purcell Pavilion ... Deversaux Peters recorded a season-high four blocked shots ... Skylar Diggins handed out a game-high five assists, the seventh time this season she has had 5+ assists in a game.







#16/14 Notre Dame 70, Gonzaga 61 State Farm Holiday Hoops Classic December 29, 2010 KeyArena (Seattle, Wash.)

Gonzaga (61)									
Player	min	fg-a	3fg-a	ft-a	reb	ast	pf	tp	
Standish	36	7-20	0-1	2-3	12	1	3	16	
Bowen	37	2-9	0-4	3-5	6	0	3	7	
Bekkering	30	3-9	1-6	0-0	1	1	0	7	
Vandersloot	38	4-14	0-3	2-3	1	7	4	10	
Redmon, K.	36	7-16	1-3	0-0	4	2	2	15	
Lorenzo	2	0-0	0-0	0-0	0	0	1	0	
Redmon, J.	3	0-0	0-0	0-0	0	1	4	0	
Raap	18	3-3	0-0	0-0	5	1	0	6	
Team					7				
Totals	200	26-71	2-17	7-11	36	13	17	61	

Notre Dame (70)

Player	min	fg	-a	3fg-a	ft-a	reb	ast	pf	tp
Peters	22	5-	10	0-0	0-0	10	1	4	10
Bruszewski	33	1	-4	0-0	0-0	8	3	2	2
Diggins	34	8-	18	3-4	0-5	11	5	2	19
Novosel	33	8-	11	2-2	9-9	4	1	2	27
Mallory	24	1	-4	1-2	0-0	0	3	4	3
Achonwa	15	2	-2	0-0	1-2	3	0	3	5
Miller	10	0	-0	0-0	0-0	1	1	0	0
Turner	9	0	-0	0-0	0-1	0	1	1	0
McBride	20	2	-6	0-2	0-0	1	0	1	4
Team						6			
Totals	200	27	-55	6-10	10-17	44	15	19	70
Gonzaga Notre Dame	•	35 33	26 37	Ξ	61 70				

FG Pct: Gonzaga 36.6, Notre Dame 49.1. 3-PT FG Pct: Gonzaga 11.8, Notre Dame 60.0. FT Pct: Gonzaga 63.6, Notre Dame 58.8. Turnovers: Gonzaga 18, Notre Dame 26. Blocked Shots: Gon-Standish 2), Notre Dame 3 (Peters 3). <u>Steals</u>: Gonzaga 9 (Standish, Bowen, Vandersloot 2), Notre Dame 10 (Novosel, Mallory 3). <u>Technical Foul</u>: Peters (ND). <u>Attendance</u>: 1,352.

NOTES: Notre Dame has won 25 of its last 28 regular-season tournament games (dating back to the start of the 1996-97 season), including a current streak of seven in a row ... the Fighting Irish improve to 4-2 this season against first-time opponents, 25-3 (.893) against new foes since the start of the 2000-01 season, and 45-7 (.865) against first-time opponents since joining the BIG EAST Conference in 1995-96 ... Notre Dame rises to 4-1 all-time against schools from Washington state (2-1 vs. Washington, 1-0 vs. Gonzaga, 1-0 vs. Pacific Lutheran) ... the Fighting Irish are 6-1 (.857) all-time against current West Coast Conference teams, with this being the first for Notre Dame against a WCC opponent since March 17, 2000 (an 87-61 win over San Diego in the first round of the NCAA Championship at Purcell Pavilion) ... this was Notre Dame's first win in six all-time games in Seattle, and ust its second in seven career games in the state of Washington (the Fighting Irish defeated Pacific Lutheran, 57-48, in Tacoma on March 12, 1980, in the AIAW Division III Tournament) ... Notre On March 12, 1980, in the AIAW Division in fournament)... Notre Dame has won eight in a row and is 23-11 (.676) all-time when playing its first game after the Christmas holiday, including an 11-5 (.688) mark away from South Bend and a 17-7 (.708) record in the 24-year McGraw era ... Notre Dame won for the first time this season (in three tries) when trailing at halftime ... for the first time this season, the Fighting Irish won when shooting less than 50 percent from the floor ... Notre Dame's .600 three-point percentres uses in cacend heat of the creasen (.766 2.4 yrs than 50 percent from the floor ... Notre Dame's .600 three-point percentage was its second-best of the season (.750, 3-4 vs. Creighton Dec. 11) ... the Fighting Irish committed 26 turnovers, their second-highest total of the season (27 vs. UCLA on Nov. 18) ... Notre Dame had two players register double-doubles in the same game for the first time since March 23, 2008, when Ashley Barlow (20 pts/12 rebs) and Charel Allen (14 pts/11 rebs) turned the trick against SMU in the first round of the NCAA Championship at Wast L drawette Jack the trick against SMU in the first round of the NCAA Championship at West Lafayette, Ind. ... Natalie Novosel scored a career-high 27 points, four more than her previous high set on Nov. 27, 2010, against Wake Forest at Purcell Pavilion ... Novosel's 27 points are the most by a Notre Dame player since Skylar Diggins' 31-point effort against Vermont in the second round of last year's NCAA Championship (March 23, 2010) at Purcell Pavilion ... Novosel's 9-for-9 free throw shooting performance against Gonzaga was be host by a Notre Dame player since March 25, 2000 when 9-for-9 free throw shooting performance against Gonzaga was the best by a Notre Dame player since March 25, 2008, when Allen went 12-for-12 from the charity stripe against Oklahoma in the second round of the NCAA Championship at West Lafayette, Ind. ... Diggins posted her second career double-double and grabbed a career-high 11 rebounds, after her previous double-double (vs. Pittsburgh, Feb. 6, 2010 at Purcell Pavilion) featured her former personal high with 10 rebounds... Devereaux Peters also chalked up the second double-double of her career, and first since Jan. 27, 2008, when she tallied 10 points and 12 rebounds against Connecticut at Purcell Pavilion





#16/14 Notre Dame 91, Loyola Marymount 47 State Farm Holiday Hoops Classic December 30, 2010 KeyArena (Seattle, Wash.)

Peters				ft-a	reb	ast	pf	tp
	18	8-9	0-0	0-0	6	2	0	16
Bruszewski	19	6-6	0-0	0-0	4	3	0	12
Diggins	18	5-8	0-0	0-0	3	2	2	10
Novosel	16	2-4	1-2	3-4	2	2	1	8
Mallory	20	2-5	2-3	0-0	1	1	2	6
Achonwa	17	1-6	0-0	3-4	6	1	2	5
Miller	23	1-4	0-0	4-4	5	1	4	6
Turner	25	1-4	1-2	0-0	1	6	1	3
McBride	27	9-14	0-1	2-2	6	1	0	20
Forr	7	1-2	0-0	0-0	1	1	2	2
Braker	10	1-2	0-0	1-2	4	0	0	3
Team					3			
Totals	200	37-64	4-8	13-16	42	20	14	91

Player	min	fg-a	3fg-a	ft-a	reb	ast	pf	tp		
Ysaguirre	16	0-1	0-0	0-0	2	0	0	Ō		
Love	18	2-2	0-0	0-0	2	0	1	4		
Ramirez	29	0-7	0-3	0-0	0	2	0	0		
Young	34	9-18	3-8	0-0	2	0	1	21		
Nichols	26	6-17	1-3	4-6	1	0	2	17		
Kerins	13	0-1	0-0	2-2	1	0	2	2		
Gomez	7	0-2	0-0	0-0	0	0	1	0		
Drinovsky	4	0-0	0-0	0-0	0	0	1	0		
Collishaw	20	0-2	0-1	0-0	1	1	2	0		
Vargas	10	0-0	0-0	0-0	2	0	0	0		
Wilkins	15	0-1	0-0	0-0	5	0	0	0		
Buckley	7	0-0	0-0	0-0	2	0	0	0		
DeAngelis	1	0-0	0-0	3-3	0	0	0	3		
Team					5					
Totals	200	17-51	4-15	9-11	23	3	10	47		
Notre Dame 39 52 – 91 Loyola Marymount 21 26 – 47										

FG Pct: Notre Dame 57.8, Loyola Marymount 33.3. 3-PT FG Pct: Notre Dame 50.0, Loyola Marymount 26.7. <u>FT Pct</u>: Notre Dame 81.3, Loyola Marymount 81.8. <u>Turnovers</u>: Notre Dame 15, Loyola Marymount 24. <u>Blocked Shots</u>: Notre Dame 7 (Braker 3), Loyola Marymount 0. <u>Steals</u>: Notre Dame 15 (Peters 5), Loyola Marymount 5 (Young 2). Attendance: 1,026.

NOTES: Notre Dame is the 32nd NCAA Division I school to earr its 700th all-time women's basketball victory — the Fighting Irish now are 700-305 (.697) in 34 seasons of varsity competition ... Notre Dame has won 26 of its last 29 regular-season tournament games, including eight in a row (and all five this season) ... although the State Farm Holiday Hoops Classic didn't officially declare a tournament champion (the matchups were pre-determined because Gonzaga and Loyola Marymount could not play each other as members of the West Coast Conference since they will meet later on in league play), the game with LMU was a de-facto title clash ... Devereaux Peters was voted as the tournament Most Valuable Player, while Natalie Novosel made the all-tournament team ... The Fighting Irish registered their seventh win this season by 35 points or more, extending their school record in that category ... this also was the eighth 30-point triumph this year, two shy of the school record in that department (set in 2000-01) ... the Fighting Irish topped the 90-point mark for the seventh time this season, the school record of the three three corrections of 006 07 Irish topped the 90-point mark for the seventh time this season, tying the school record set on three other occasions (1996-97, 1998-99 and 2007-08) ... Notre Dame came into this week's tournament having never won in the city of Seattle (and just once in six previous games in the state of Washington), but leaves the Emerald City with two victories ... the Fighting Irish also improve to 7-1 (.875) all-time against WCC schools ... Notre Dame is 2-0 all-time against Loyola Marymount, having also won 78-40 back on lon 2 (1097 in Jue Angelor all-time against Loyola Marymount, having also won 78-40 back on Jan. 3, 1987, in Los Angeles ... the LMU series was the last of four non-conference rivalries that Notre Dame renewed this year following a hiatus of a decade or longer — the others were UCLA (12 years), Butler (11 years) and Creighton (29 years)... the Fight-ing Irish move to 23-15 (.605) all-time against California schools, including a 21-7 (.750) record in the 24-year Muffet McGraw era ... Notre Dame rises to 20-14 (.588) all-time in its final game before the start of the new year (12-11, .522 away from South Bend), with a 17-7 (.708) record in the McGraw era and its current "end-of-December" winning streak stretching to four games ... the Fighting Irish shot .578 from the floor, their second-best field goal percentage of the season ... for the second consecutive game, a Notre Dame player posted a new career scoring high, as Kayla a Notre Dame player posted a new career scoring high, as Kayla McBride scored a career-high 20 points and also tied her career high with six rebounds ... Kaila Turner dished out a career-high six assists ... Becca Bruszewski's 6-for-6 effort was a career best but one short of the minimum number of made shots for inclusion in the school's record books.

#16/14 Notre Dame 97, SE Missouri State 21 January 2, 2011 Purcell Pavilion (Notre Dame, Ind.)

SE Missouri State (21)

\[[]]];{]]]]{]]]

Player	min	fg-a	′3fg-a	ft-a	reb	ast	pf	tp
Harriel	19	0-2	0-1	0-0	3	1	3	Ó
Shiffer	28	0-4	0-0	1-2	3	0	2	1
Evans	23	1-5	1-4	0-0	0	1	0	3
Davis	28	2-11	2-7	0-0	1	1	4	6
Norman	28	1-9	1-6	0-0	1	1	2	3
Beck	30	0-8	0-3	0-0	1	2	3	0
Fields	13	1-7	1-4	0-0	0	0	0	3
Holmes	3	0-0	0-0	0-0	0	0	0	0
Roberts	28	2-10	1-7	0-0	5	1	4	5
Team					10			
Totals	200	7-56	6-32	1-2	24	7	18	21

Notre Dame (97)

Player	min	íg-a	3fg-a	ft-a	reb	ast	pf	tp
Peters	14	5-12	0-0	1-3	13	2	1	11
Bruszewski	16	6-9	0-1	0-0	5	2	0	12
Diggins	19	7-8	0-1	4-5	4	7	1	18
Novosel	14	3-4	1-1	0-0	6	3	1	7
Mallory	15	1-6	1-6	0-0	1	1	0	3
Badway	5	1-1	1-1	0-0	0	0	0	3
Achonwa	18	4-6	0-0	0-0	7	2	1	8
Miller	22	1-4	0-0	2-2	10	3	3	4
Turner	24	1-5	1-4	4-4	4	3	0	7
McBride	26	6-10	0-0	5-6	4	2	0	17
Forr	10	1-3	0-0	0-0	0	0	1	2
Braker	17	1-3	0-0	3-8	8	2	0	5
Team					4			
Totals	200	37-71	4-14	19-28	66	27	8	97
SE Missouri Notre Dame		6 15 46 51	Ξ	21 97				

FG Pct: SE Missouri State 12.5, Notre Dame 52.1. <u>3-PT FG Pct:</u> SE Missouri State 18.8, Notre Dame 28.6. <u>FT Pct</u>: SE Missouri State 50.0, Notre Dame 67.9. <u>Turnovers</u>: SE Missouri State 22, Notre Dame 12. <u>Blocked Shots</u>: SE Missouri State 1, Notre Dame 5 (Achonwa, Braker 2). <u>Steals</u>: SE Missouri State 5 (Beck 2), Notre Dame 16 (Miller 5). <u>Attendance</u>: 8,653.

NOTES: Notre Dame set six school records in the victory - fewest points allowed in a game, fewest points allowed in a half, lowest points allowed in a gaine, revest points allowed in a hain, lowest opponent field goal percentage, largest rebound margin, most consecutive points scored (at any time) and most consecutive points scored at the start of the game ... the Fighting Irish opened on a 36-0 run covering the first 14:39 of the game, during which time Southeast Missouri State missed all 18 of its shots and had 12 turnovers ... Notre Dame also posted the second-largest had 12 turnovers ... Notre Dame also posted the second-largest margin of victory in school history (76 points), topped only by a 78-point margin in a 113-35 win over Liberty on Nov. 24, 1989, at the UCF Rotary Classic in Orlando ... the Fighting Irish pulled down 66 rebounds, the fifth-highest total in school history and most since Nov. 21, 1998, when they had 67 boards against Duke in an 84-57 home win ... this was Notre Dame's eighth 90-point game of the season, erasing the old school record of seven that was set three times (1996-97, 1998-99 and 2007-08) ... the Fighting Irish registered their ninth 30-point win of the year, one shy of the school record set in 2000-01 ... Southeast Missouri State was the seventh different first-time opnopent for

Missouri State was the seventh different first-time opponent for Notre Dame this season; the Fighting Irish are 5-2 against new foes this season, as well as 26-3 (897) since the start of the 2000-01 season and 46-7 (.868) since joining the BIG EAST in 1995-96 ... Notre Dame also now has won 23 consecutive home games against first-time opponents, dating back to Jan. 18, 1996 ... the Fighting Irish are 10-1 all-time against schools from the state of Missouri and 3-0 all-time against schools from the state of Missouri and 3-0 all-time against schools from of the Ohio Valley Conference ... Notre Dame is 14-2 (.875) in its first game of a new calendar year, having now won five in a row and seven of their last eight January openers ... Devereaux Peters recorded her third career double-double and second this season (both in the past three games) ... Fraderica Miller pulled down a career-high 10 rebounds.



#13/12 Notre Dame 73, Marquette 55 January 5, 2011 Al McGuire Center (Milwaukee, Wis.)

Player	1e (73 min	fg-a	3fg-a	ft-a	reb	ast	pf	tp
Peters	30	9-12	0-0	0-0	8	0	4	18
Bruszewski	15	1-3	0-0	2-2	3	2	4	4
Diggins	27	3-13	1-3	2-2	5	4	3	9
lovosel	29	4-10	0-3	6-7	7	3	3	14
Mallory	32	4-7	3-4	2-2	2	2	1	13
Badway	1	0-0	0-0	0-0	0	0	0	0
Achonwa	26	5-7	0-0	2-2	4	1	0	12
Miller	8	0-0	0-0	0-0	1	0	2	0
Turner	9	0-3	0-2	1-2	0	1	1	1
McBride	19	1-2	0-0	0-0	3	0	2	2
Forr	1	0-0	0-0	0-0	0	0	0	0
Braker	3	0-0	0-0	0-1	1	0	2	0
Team					5			
Totals	200	27-57	4-12	15-18	39	13	22	73
	(55)							
Player	min	fg-a	3fg-a	ft-a	reb	ast	pf	tp
Player Plouffe	<u>min</u> 26	2-4	0-1	0-0	7	0	1	4
Player Plouffe Fiedorowicz	26 21	2-4 1-3	0-1 0-0	0-0 2-3	7 2	0 2	1 4	4 4
Player Plouffe Fiedorowicz Simmons	min 26 21 20	2-4 1-3 2-7	0-1 0-0 0-0	0-0 2-3 0-0	7 2 4	0 2 1	1 4 2	4 4 4
Player Plouffe Fiedorowicz Simmons McMorris	min 26 21 20 27	2-4 1-3 2-7 5-9	0-1 0-0 0-0 3-6	0-0 2-3 0-0 2-2	7 2 4 3	0 2 1 2	1 4 2 1	4 4 4 15
Player Plouffe Fiedorowicz Simmons McMorris Robinson	min 26 21 20 27 33	2-4 1-3 2-7 5-9 4-10	0-1 0-0 0-0 3-6 1-1	0-0 2-3 0-0 2-2 5-8	7 2 4 3 4	0 2 1 2 3	1 4 2 1 1	4 4 15 14
Marquette Player Plouffe Fiedorowicz Simmons McMorris Robinson Collins	min 26 21 20 27 33 23	2-4 1-3 2-7 5-9 4-10 4-11	0-1 0-0 0-0 3-6 1-1 0-0	0-0 2-3 0-0 2-2 5-8 2-4	7 2 4 3 4 8	0 2 1 2 3 1	1 4 2 1 1	4 4 15 14 10
Player Plouffe Fiedorowicz Simmons McMorris Robinson Collins Weibel	min 26 21 20 27 33 23 19	2-4 1-3 2-7 5-9 4-10 4-11 1-5	0-1 0-0 3-6 1-1 0-0 1-5	0-0 2-3 0-0 2-2 5-8 2-4 0-0	7 2 4 3 4 8 3	0 2 1 2 3 1 0	1 4 2 1 1 1 2	4 4 15 14 10 3
Player Plouffe Fiedorowicz Simmons McMorris Robinson Collins Weibel Young	min 26 21 20 27 33 23 19 7	2-4 1-3 2-7 5-9 4-10 4-11 1-5 0-3	0-1 0-0 3-6 1-1 0-0 1-5 0-2	0-0 2-3 0-0 2-2 5-8 2-4 0-0 0-0	7 2 4 3 4 8 3 0	0 2 1 2 3 1 0 0	1 4 2 1 1 1 2 0	4 4 15 14 10 3 0
Player Plouffe Fiedorowicz Simmons McMorris Robinson Collins Weibel Young Thomas	min 26 21 20 27 33 23 19 7 5	2-4 1-3 2-7 5-9 4-10 4-11 1-5 0-3 0-0	0-1 0-0 3-6 1-1 0-0 1-5 0-2 0-0	0-0 2-3 0-0 2-2 5-8 2-4 0-0 0-0 1-2	7 2 4 3 4 8 3 0 1	0 2 1 2 3 1 0 0	1 4 2 1 1 2 0 1	4 4 15 14 10 3 0 1
Player Plouffe Fiedorowicz Simmons McMorris Robinson Collins Weibel Young Thomas Minix	min 26 21 20 27 33 23 19 7	2-4 1-3 2-7 5-9 4-10 4-11 1-5 0-3	0-1 0-0 3-6 1-1 0-0 1-5 0-2	0-0 2-3 0-0 2-2 5-8 2-4 0-0 0-0	7 2 4 3 4 8 3 0 1 1	0 2 1 2 3 1 0 0	1 4 2 1 1 1 2 0	4 4 15 14 10 3 0
Player Plouffe Fiedorowicz Simmons McMorris Robinson Collins Weibel Young Thomas	min 26 21 20 27 33 23 19 7 5	2-4 1-3 2-7 5-9 4-10 4-11 1-5 0-3 0-0	0-1 0-0 3-6 1-1 0-0 1-5 0-2 0-0	0-0 2-3 0-0 2-2 5-8 2-4 0-0 0-0 1-2	7 2 4 3 4 8 3 0 1	0 2 1 2 3 1 0 0	1 4 2 1 1 2 0 1	4 4 15 14 10 3 0 1

FG Pct: Notre Dame 47.4, Marquette 33.9. <u>3-PT FG Pct</u>: Notre Dame 33.3, Marquette 29.4. FT Pct: Notre Dame 83.3, Marquette 60.0. <u>Turnovers</u>: Notre Dame 18, Marquette 24. <u>Blocked Shots</u>: Notre Dame 5 (Peters 2), Marquette 2 (Fiedorowicz 2). <u>Steals</u>: Notre Dame 14 (Peters, Mallory 4), Marquette 9 (Plouffe, Robinson, Minix 2). <u>Attendance</u>: 1,300.

NOTES: Notre Dame snaps a two-game losing streak at the Al McGuire Center, picking up its first win at Marquette since Dec. 19, 2004 (a 50-47 victory on a Jacqueline Batteast three-pointer at the horn) ... this was the largest win for the Fighting Irish at Marquette since Dec. 21, 2000, when Notre Dame posted a 75-56 win over the Golden Eagles at their former home, U.S. Cellular Arena ... Notre Dame improves to 30-6all-time against Marquette, including an 11-5 record on the road — the 30 series wins and 36 series games both are school records ... the Fighting Irish are the first team to win back-to-back games in the series since Marquette joined the BIG EAST Conference in 2005-06 ... Notre Dame is 12-2 against Marquette in conference play, including the schools' prior memberships in the (now-defunct) North Star Conference (4-0) and the Midwestern Collegiate Conference (now the Horizon League) (4-0) in addition to the BIG EAST (4-2) ... the Fighting Irish have scored at least 70 points in 24 of their last 30 games against Marquette, while the Golden Eagles have reached the 70-point mark five times in that span ... Notre Dame is 200-17 (922) when leading at halfime since the start of the 2000-01 season, including wins in 128 of their last 139 such contests and an active streak of 37 in a row ... the Fighting Irish nove to 219-15 (936) when holding their opponent to fewer than 60 points since joining the BIG EAST in 1995-96.



#2 Connecticut 79, #13/12 Notre Dame 76 January 8, 2011 Purcell Pavilion (Notre Dame, Ind.)

Connecticut (79)										
Player	mi'n	Íg-a	3fg-a	ft-a	reb	ast	pf	tp		
Moore	36	11-21	2-6	7-7	8	1	4	31		
Dolson	27	2-6	0-0	4-4	9	2	3	8		
Hayes	27	4-9	0-2	3-4	4	4	4	11		
Hartley	34	3-9	1-5	0-0	4	5	3	7		
Faris	38	4-9	2-3	10-10	6	5	1	20		
Walker	19	0-1	0-0	2-2	1	0	3	2		
Dixon	17	0-2	0-1	0-0	1	0	0	0		
Buck	2	0-0	0-0	0-0	0	0	0	0		
Team					10					
Totals	200	24-57	5-17	26-27	43	17	18	79		

Notre Dame (76)										
Player	min	fg-a	a	3fg-a	ft-a	reb	ast	pf	tp	
Peters	34	5-1	3	0-0	7-8	11	2	3	17	
Bruszewski	22	4-9)	0-0	0-0	6	1	3	8	
Diggins	37	5-1	8	0-4	6-6	4	5	4	16	
Novosel	32	6-1	5	0-2	4-7	5	5	0	16	
Mallory	33	2-5	5	2-3	0-0	1	1	1	6	
Achonwa	22	3-1	1	0-1	3-4	8	2	2	9	
Miller	1	0-0)	0-0	0-0	0	0	1	0	
Turner	4	1-3	3	0-1	0-0	0	0	1	2	
McBride	14	1-1		0-0	0-0	2	1	3	2	
Braker	1	0-0)	0-0	0-0	0	0	0	0	
Team						6				
Totals	200	27-7	'5	2-11	20-25	43	17	18	76	
Connecticu Notre Dame	-		38 35	Ξ	79 76					

FG Pct: Connecticut 42.1, Notre Dame 36.0. <u>3-PT FG Pct</u>: Connecticut 29.4, Notre Dame 18.2. <u>FT Pct</u>: Connecticut 96.3, Notre Dame 80.0. <u>Turnovers</u>: Connecticut 20, Notre Dame 14. <u>Blocked</u> <u>Shots</u>: Connecticut 4 (Moore, Dolson 2), Notre Dame 7 (Peters 4). <u>Steals</u>: Connecticut 8 (Hartley 4), Notre Dame 7 (Diggins, Mallory 2). <u>Attendance</u>: 9,149 (sellout).

NOTES: The 76 points scored by Notre Dame were the most by any team against Connecticut in more than two years - Nov. 30, 2008, when the Huskies defeated fourth-ranked Oklahoma, 106-78 at Gampel Pavilion in Storrs, Conn. ... while Connecticut won its 10th consecutive game in the series, this was the closest margin between Notre Dame and UConn since March 6, 2001, when the Huskies won the BIG EAST title with a 78-76 championship game win at Gampel Pavilion (on Sue Bird's jumper at the horn) ... the 76 win a Gamper Avion (or use bird's jumper at the form). The row points were the most Notre Dame has scored against Connecticut since March 30, 2001, when the Fighting Irish avenged their BIG EAST title game loss with a 90-75 win over the Huskies in the NCAA Women's Final Four in St. Louis ... this was Notre Dame's closest game against a top-five opponent since Jan. 13, 2004, when the Fighting Irish defeated fourth-ranked Connecticut, 66-51 at Purcell Pavilion ... the 41-41 halftime tie marked the first time Notre Dame was tied or leading Connecticut at the break since Jan. 30, 2005, when the Fighting Irish were up 34-24 on the way to earning their most recent win over Connecticut (65-59 at Gampel Pavilion) ... Notre Dame shot a season-low. 360 from the floor, just the third time all season the Fighting Irish have connected on less than 45 percent of their shots (first since a then-season low .387 at #2/3 Baylor on Dec. 1) ... Notre Dame's 23 offensive rebounds were third-best this season, exceeded only by 25 at #9/10 Kentucky (Nov. 21) and 24 against Southeast Missouri State (Jan. 2) ... Connecticut had not given up more than 20 offensive rebounds in a game this season ... Connecticut set a Purcell Pavilion opponent record by shooting .962 (26-of-27) from the foul line, topping the old mark shooting .962 (20-of-21) from the four line, topping the old mark of .952 (20-of-21) set by West Virginia on Jan. 14, 1998 (record requires minimum of 10 attempts to qualify)... Connecticut's Kelly Faris is the third opposing player in Purcell Pavilion history to go at least 10-for-10 from the charity stripe and the first since Jan 27, 2009, when Rutgers' Epiphany Prince made 12-of-12 free throws... Notre Dame has scored at least 30 points in the paint in every game this season and has outscored or tied its opponent in the paint is all but one game this varg (20 de th' 20 Review on in every game this season and has outscored or tied its opponent in the paint in all but one game this year (30-46 at #2/3 Baylor on Dec. 1)... the 38 points in the paint also were the most allowed by Connecticut this season ... Connecticut's Maya Moore is the first Notre Dame opposing player to score 30 points in a game since March 21, 2010, when Cleveland State's Kailey (Klein also scored 31 points in an 86-58 Notre Dame win at Purcell Pavilion in the first round of the NCAA Championship ... Devereaux Peters balked up be third quilted outball of the accesson all in the past chalked up her third double-double of the season, all in the past five games; she also tied her season high with four blocked shots ... Skylar Diggins not only went a season-best 6-for-6 from the foul line. but also dished out at least five assists for the 10th time this season ... despite record-setting snowfall in South Bend (more than two feet), the game was an advanced sellout, the second capacity crowd of the season for Notre Dame and the 14th in program history (eighth in the last two seasons).



#12 Notre Dame 80, Louisville 60 January 12, 2011

Purcell Pavilion (Notre Dame, Ind.)

Louisville (60)									
Player	min	fg-a	3fg-a	ft-a	reb	ast	pf	tp	
Reid	28	3-10	0-0	4-5	5	3	4	10	
Hines	20	2-7	0-0	3-4	7	0	2	7	
Burke	22	1-6	1-5	0-0	0	1	0	3	
Schimmel	30	4-16	2-8	1-2	4	2	4	11	
Gibbs	18	1-2	0-0	0-2	3	0	2	2	
Harper	4	0-1	0-0	0-0	1	0	1	0	
Vails	12	1-2	0-0	0-1	1	0	4	2	
Slaughter	19	1-3	1-3	2-2	3	1	3	5	
Tay	15	0-2	0-0	2-2	2	2	0	2	
Harrington	3	0-0	0-0	0-0	0	0	2	0	
Story	6	1-3	0-0	0-0	0	0	0	2	
Taylor	23	7-9	0-1	2-5	6	1	3	16	
Team					3				
Totals	200	21-61	4-17	14-23	35	10	25	60	

Notre Dame (80)

Player	min	fg-a	3fg-a	ft-a	reb	ast	pf	tp
Peters	20	7-9	0-0	0-0	3	1	3	14
Bruszewski	33	5-10	0-0	1-4	6	2	3	11
Diggins	30	3-7	0-2	6-6	2	5	1	12
Novosel	24	2-7	0-0	8-12	5	5	2	12
Mallory	26	3-8	3-7	2-2	5	3	2	11
Badway	1	0-0	0-0	0-0	0	0	0	0
Achonwa	19	1-5	0-0	2-4	9	1	0	4
Miller	14	0-0	0-0	0-0	2	2	1	0
Turner	8	0-1	0-0	2-2	2	1	1	2
McBride	19	5-7	1-1	3-4	6	1	4	14
Forr	3	0-0	0-0	0-0	0	0	1	0
Braker	3	0-1	0-0	0-4	0	0	1	0
Team					5			
Totals	200	26-55	4-10	24-38	45	21	19	80
Louisville Notre Dame		22 38 37 43		60 80				

FGPct: Louisville 34.4, Notre Dame 47.3. 3-PTFGPct: Louisville 23.5, Notre Dame 40.0. FT Pct: Louisville 60.9, Notre Dame 63.2. Turnovers: Louisville 19, Notre Dame 19. Blocked Shots: Louisville 2, Notre Dame 3. Steals: Louisville 12 (Schimmel 4), Notre Dame 8 (Diggins, Mallory 2). Technical Foul: Louisville bench. Attendance: 8,058.

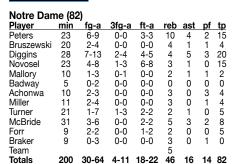
NOTES: Notre Dame had six players score in double figures for the first time since Nov. 15, 2009, when the Fighting Irish had a school-record eight double-figure scorers in a 102-57 seasonopening win over Arkansas-Pine Bluff at Purcell Pavilion ... Notre Dame shot better than 45 percent from the field for the 15th time in 18 games this season ... Notre Dame also held its opponent to fewer than 40 percent shooting from the filed for the 15th time this year and ninth time in the past 10 games ... the Fighting Irish improve to 6-4 all-time against Louisville (5-2 as members of the BIG EAST Conference) and win their third consecutive game over the Cardinals (the longest winning streak by either side in the series) ... in its last two matchups with Louisville, Notre Dame has held the Cardinals to 21 and 22 points in the first half (21 on March 6, 2010, in the second round of the BIG EAST Championship at the XL Center in Hartford, Conn.) ... the 22 first-half points were the fewest allowed by the Fighting Irish in a regular-season conference game since Feb. 9, 2010 (18 at Cincinnati) ... Notre Dame wins its 38th consecutive game when leading at halftime and rises to 201-17 (J22) in such games since the start of the 2000-01 season ... the Fighting Irish scored at least 80 points for the 11th time this season (10-1 record) and jump to 150-5 (J968) when topping the 80-point mark since joining the BIG EAST in 1995-96 ... Notre Dame handed out at least 20 assists for the 11th time this year ... Natalie Novosel posted her second consecutive "5-5-5" game (and third of her career high with six rebounds ... Skylar Diggins also delivered at least five assists for the 11th time this year... Natalie Novosel posted her 12 points, five rebounds and five assists.







#12 Notre Dame 82, Pittsburgh 50 January 15, 2011 Petersen Events Center (Pittsburgh, Pa.)



Pittsburgh (50)

Player	min		I-a	3fg-a	ft-a	reb	ast	pf	tp
Cole	16	Õ	-3	0-0	3-4	0	0	2	Ĵ.
Scott	31	1	-4	1-3	2-2	3	0	3	5
Harrison	30	3	-8	2-3	2-2	1	1	3	10
Davis	17		-4	0-0	0-0	0	0	3	2
Sims	24		-9	0-1	0-0	1	3	1	6
Logan	13	3	-5	1-2	1-2	2	0	2	8
Anderson	20	3	-7	1-3	1-2	4	1	0	8
Dunn	17	1	-2	0-0	1-4	10	0	1	3
Burdgess	16	1	-6	0-0	1-2	1	1	2	3
Fuller	16	0	-1	0-0	2-2	1	2	0	2
Team						5			
Totals	200	16	-49	5-12	13-20	28	8	17	50
Notre Dame Pittsburgh	•	50 19	32 31	-	82 50				

FG Pct: Notre Dame 46.9, Pittsburgh 32.7. <u>3-PT FG Pct</u>: Notre Dame 36.4, Pittsburgh 41.7. FT Pct: Notre Dame 81.8, Pittsburgh 65.0. <u>Turnovers</u>: Notre Dame 15, Pittsburgh 21. <u>Blocked Shots</u>: Notre Dame 3 (Peters 2), Pittsburgh 6 (Dunn 3). <u>Steals</u>: Notre Dame 13 (Diggins, Miller 3), Pittsburgh 4 (Sims 2). <u>Attendance</u>: 2,650.

NOTES: Notre Dame tied a school record with its 10th win by So-or-more points this season, a mark that first was set by the Fighting Irish in 2000-01 ... Notre Dame has won its last four road games, with three of those victories coming by at least 30 points ... the Fighting Irish scored 50 points in the first half, their sixth 50-point half of the season (first since a 51-point second Aft vs. Southeast Missouri State on Jan. 2), and second in the opening 20 minutes (53 vs. New Hampshire in the season opener on Nov. 12 at Purcell Pavilion) ... the 31-point halftime margin is the fourth-largest this season for the Fighting Irish. Notre Dameimproves to 20-3 all-time against Pittsburgh, including a 9-2 record on the road ... the Fighting Irish broke a two-game losing streak to Pittsburgh at the Petersen Events Center, defeating the streak to Pittsburgh at the Petersen Events Center, defeating the Panthers in the Steel City for the first time since Feb. 5, 2005 (75-47, also the last time Notre Dame gave up fewer points to Pittsburgh than it did this year) ... the 32-point margin of victory is the third-largest for the Fighting Irish in their 23-game series against the Panthers, and largest since Feb. 17, 1996 (an 89-51 win at Pittsburgh's previous home, Fitzgerald Field House) ... Notre Dame recorded a double-digit steal total for the 14th time the conduct from the patheters of patheters for the table to the table of ta this season ... the Fighting Irish shot better than 45 percent from the field for the 16th time this year ... Notre Dame shot 57.6 percent (19-of-33) from the field in the first half, its best shoot-(21-of-31) from the field in the second half against Southeast (21-0-31) from the field in the second half against Southeast Missouri State ... Notre Dame held Pittsburgh to eight offensive rebounds, one shy of the Fighting Irish opponent season-low (set by Morehead State on Nov. 15 and matched by IUPUI on Nov. 26, both at Purcell Pavilion) ... the Fighting Irish posted a +18 rebound margin (46-28), tying their fourth-best mark of the season – Notre Dame has had a double-digit rebound advan-tage in nine games this season, including seven games where the Fighting Irish had a rebound edge of 15 boards or more ... during Pittsburgh's 11-3 game-ending run against the Notre Dame reserves in the final three minutes, the Fighting Irish were whistled for only their second shot clock violation of the entire season ... Skylar Diggins chalked up her third 20-point game of the season and 10th of her young career ... Diggins also dished out at least five assists for the 12th time this season and sixth time in the past eight games ... Devereaux Peters collected her fourth double-double of the season, all in the past seven games. and the fifth double-double of her career



#11/10 Notre Dame 80, #16/17 Georgetown 58 January 18, 2011 Purcell Pavilion (Notre Dame, Ind.)



Notre Dame (80) Player Peters min fg-a 3fg-a ft-a reb ast pf tp 0-0 12 Bruszewski 24 4-10 0-0 2-4 4 3 4 10 Diggins 35 6-12 2-5 8-10 4 6 22 19 3 2 4 2 2 31 6-8 2-2 Novosel 5-7 Mallory 35 4-7 3-6 2 14 20 7 Achonwa 3-5 0-0 0-0 6 2 Miller 0-0 0-0 2 1-1 1 1-1 3 14 1-2 0-0 Turner 1 1 1 Braker 1 0-0 0-0 0-0 0 1 0 Team 200 26-48 8-14 20-29 36 17 20 80 Totals Georgetown 33 25 58 Ξ Notre Dame 45 35 80

FG Pct: Georgetown 43.1, Notre Dame 54.2. 3-PT FG Pct: Georgetown 38.9, Notre Dame 57.1. FT Pct: Georgetown 41.2 Notre Dame 69.0. Turnovers: Georgetown 21, Notre Dame 19 Blocked Shots: Georgetown 3 (Wilson 2), Notre Dame 4 (Peters 2). Steals: Georgetown 12 (Wright 3), Notre Dame 10 (Diggins, Novosel, Mallory 2). Technical Foul: Crawford (GU). Attendance: 8,614.

NOTES: Notre Dame earns its first win over a ranked opponent in five outings this season ... the 22-point margin of victory was the largest for the Fighting Irish against a Top 25 opponent since Feb. 25, 2004, when an unranked Notre Dame side knocked off No. 21/19 Miami (Fla.), 93-58 at Purcell Pavilion ... the last time Notre Dame defeated a team ranked in the top 20 of the Associated Press poll by a larger margin than 22 points was Nov. 22, 2000, when the Fighting Irish posted an 83-56 win at No. 19 Wisconsin in the first round of the Coaches vs. Cancer Challenge ... the last time Notre Dame defeated a team ranked higher than Georgetown by a larger margin than 22 points was Nov. 21, 1998, when the Fighting Irish logged an 84-57 win over No. 6/4 Duke at Purcell Pavilion ... Notre Dame moves to 24-3 all-time against Georgetown (13-0 at Purcell Pavilion), with the 24 series wins tying for second-most against one opponent in program history (the Fighting Irish also have 24 victories over Valparaiso, plus 30 wins over Marquette)

. this was Notre Dame's largest win in the series with the Hoyas since Feb. 21, 2007, when the Fighting Irish recorded a 73-48 win at Purcell Pavilion ... the Fighting Irish have held Georgetown to fewer than 70 points in 19 of their 22 matchups as members of the BIG EAST Conference (1995-96 to present), going 19-0 in those contests ... Notre Dame shot better than 50 percent from the field for the 12th time this season and topped the 45-percent mark for the 17th time. ... the Fighting Irish nailed a season-high eight three-pointers, their best production from beyond the arc since Feb. 23, 2010, when they also sank eight treys in an 82-67 win over Marquette at Purcell Pavilion ... Notre Dame forced at least 20 turnovers for the 15th time this season (in addition to 19 takeaways in two other outings) ... the Fighting Irish also collected double-digit steals for the 15th time this year ... Skylar Diggins turned in her second consecutive 20-point night, fourth of the season and 11th in her career ... Diggins also dished out at least five assists for the 13th time this year ... Brittany Mallory scored a season-high 14 points and matched her season best with three three-pointers ... Devereaux Peters snared a game-high 12 rebounds, her fifth double-digit rebounding game of the season (all in the past eight games) and the seventh of her career.



\{{{}}*[*]*[*];{*[*]]*[*]}

#11/10 Notre Dame 69, #RV/23 St. John's 36 January 23, 2011 Purcell Pavilion (Notre Dame, Ind.)

St. John's (36)										
Player	min	fg-a	3fg-a	ft-a	reb	ast	pf	tp		
Stevens	32	3-7	0-0	0-7	9	0	1	6		
Hart	28	4-9	0-0	0-0	2	1	2	8		
Lindsay	13	1-5	0-0	0-0	0	0	0	2		
McKenith	31	2-6	0-0	2-3	3	6	2	6		
Smith	31	3-8	0-1	1-1	5	1	2	7		
Burakoski	28	1-5	1-2	0-0	4	0	2	3		
Brown	3	0-1	0-1	0-0	1	0	0	0		
Blanding	12	1-3	0-0	0-0	1	0	2	2		
Langley	4	0-0	0-0	0-0	1	0	1	0		
Shahid-Martin	8	0-0	0-0	0-0	0	0	0	0		
McPherson	10	1-6	0-2	0-0	1	0	1	2		
Team					4					
Totals	200	16-50	1-6	3-11	31	8	13	36		

Notre Dame (69)												
Player	min	fg	-a	3fg-a	ft-a	reb	ast	pf	tp			
Peters	30	7-	10	0-0	0-0	10	2	4	14			
Bruszewski	25	8-	11	0-0	3-5	1	1	2	19			
Diggins	27	2-	-6	1-3	1-2	6	6	1	6			
Novosel	27	5-	14	0-1	3-3	3	2	1	13			
Mallory	30	2-	-7	1-3	1-2	6	5	2	6			
Badway	3	0-	1	0-0	0-0	0	0	0	0			
Achonwa	13	2-	-2	0-0	0-0	4	2	1	4			
Miller	10	1-	-3	0-0	0-0	3	0	0	2			
Turner	23	1-	4	1-3	0-0	2	3	3	3			
Forr	4	0-	-2	0-0	0-0	2	0	0	0			
Braker	8	0-	1	0-0	2-2	3	0	0	2			
Team						2						
Totals	200	28-	61	3-10	10-14	42	21	14	69			
St. John's Notre Dame)	21 39	15 30	Ξ	36 69							

FG Pct: St. John's 32.0, Notre Dame 45.9. <u>3-PT FG Pct</u>: St. John's 16.7, Notre Dame 30.0. FT Pct: St. John's 27.3, Notre Share 71.4, <u>Turnovers</u>: St. John's 26, Notre Dame 18. <u>Blocked</u> <u>Shots</u>: St. John's 16 (Blanding 2), Notre Dame 18. <u>Blocked</u> <u>Steals</u>: St. John's 10 (McKenith 3), Notre Dame 17 (Novosel 4). Attendance: 9.149 (sellout).

NOTES: Notre Dame sets a new school record with its 11th win NOTE: Source Dame sets a new school record with its 11th win of the season by at least 30 points, topping the old mark of 10 30-point wins set in 2000-01 ... in its last two games, the Fighting Irish defeated a pair of ranked teams (#16/17 Georgetown and #RV/23 St. John's) by an average of 27.5 points per game ... prior to the win over Georgetown, Notre Dame had not defeated a ranked team by more than 17 points since Feb. 25, 2004 (93-58 at home over #21/19 Miami (Fla.)), but the Fighting Irish did that is it loast two games. in its last two games ... Notre Dame defeats ranked opponents in back-to-back games for the first time since Jan. 30 and Feb. 2,2005, when the Fighting Irish won at #9/10 Connecticut (65-59) and at home against #16/13 Boston College (64-57) ... the 36 points by St. John's are the fewest Notre Dame has allowed to a ranked opponent since Jan. 24, 2004, when the Fighting Irish edged No. 23/25 Villanova, 38-36 at Purcell Pavilion ... Notre Dame improves to 49-5 (.907) all-time against New York schools, including a 26-0 record at Purcell Pavilion ... the Fighting Irish rise to 20-3 (.870) all-time against St. John's, including a 10-0 record at home ... the 33-point margin of victory is the largest for Notre Dame against the Red Storm since Feb. 13, 2002 (a 66-31 triumph at Purcell Pavilion) ... the 36 points by St. John's mark its second-lowest point total in the 23-game series against the Fighting Irish, and the 16th time Notre Dame has held the Red Storm to 60 points or fewer ... the Fighting Irish dished out at least 20 assists for the 12th time this season ... Notre Dame also registered double-digit steals for the 16th time this year the Fighting Irish shot better than 45 percent from the field for the 18th time this season ... Notre Dame outrebounded its opponents by a double-digit margin for the 10th time this year ... the Fighting Irish earn their 350th all-time win at Purcell Pavilion, moving to 350-88 (799) at the venerable Notre Dame arena, including a 109-19 (.7.99) at the venerable Note Dame arena, including a 109-19 (.852) record in BIG EAST play... Becca Bruszewski scored a season-high 19 points and becomes the sixth different Fighting Irish player to lead the team in scoring this season... Devereaux Peters recorded her fifth double-double of the season, all in the past nine games — she also posted her sixth double-digit all the past line game is hards busiced for skill double edge rebounding game in that time ... Peters added a season-high five blocks ... Peters was one of three Notre Dame players to record a "5-5-5" game — it was Peters' second of the season, while Skylar Diggins posted her third of the year, and Brittany Mallory charted her first of the season and fifth of her career ... Diggins banded out to thort five accient for the fifth eccency time game handed out at least five assists for the fifth consecutive game Notre Dame attracted its third sellout crowd of the season and the 15th in program history





#9 Notre Dame 58, Villanova 43 January 29, 2011 The Pavilion (Villanova, Pa.)

-								
Notre Dan	ne (58	3)						
Player	min	fg-a	3fg-a	ft-a	reb	ast	pf	tp
Peters	36	8-12	0-0	4-4	9	0	0	20
Bruszewski	33	4-8	0-1	2-5	10	0	0	10
Diggins	36	4-13	0-1	5-6	6	4	1	13
Novosel	34	3-15	0-0	5-5	3	2	0	11
Mallory	33	0-2	0-2	0-0	0	1	3	0
Achonwa	9	2-3	0-0	0-0	3	1	2	4
Miller	1	0-1	0-0	0-0	0	0	0	0
Turner	17	0-2	0-0	0-0	1	1	1	0
Braker	1	0-0	0-0	0-0	0	0	0	0
Team					7			
Totals	200	21-56	0-4	16-20	39	9	7	58
Villanova	(43)							
Player	min	fg-a	3fg-a	ft-a	reb	ast	pf	tp
Swiezynski	27	Ĩ-5	0-2	0-0	0	0	2	Ż
Pearson	33	3-7	2-4	0-0	1	2	1	8
Sweeney	26	7-10	0-1	0-0	7	1	4	14
Roberts	23	1-7	0-3	2-2	5	0	2	4
Carey	33	1-3	0-1	0-0	6	3	1	2
Jones	9	0-0	0-0	0-0	0	0	1	0
Kimmel	5	0-1	0-1	0-0	0	0	0	0

Notre Dame Villanova	•	32 20	26 23	Ξ	58 43					
Team Totals	200	16	-44	2-16	9-9	3 27	9	17	43	
Scanlon	23	1	-4	0-2	5-5	2	0	3	7	
Suhey	3	0	-2	0-2	0-0	0	0	1	0	
Kane	18	2	-5	0-0	2-2	3	3	2	6	
Kimmel	5	0	-1	0-1	0-0	0	0	0	0	
Jones	9	0	-0	0-0	0-0	0	0	1	0	

FGPct:Notre Dame 37.5, Villanova 36.4.3-PTFGPct:Notre Dame 0.0, Villanova 12.5. FT Pct: Notre Dame 80.0, Villanova 100.0. Turnovers: Notre Dame 12, Villanova 19. Blocked Shots: Notre Dame 2, Villanova 1. Steals: Notre Dame 14, Peters, Bruszewski 4), Villanova 7 (Sweeney 4). Attendance: 2,327.

NOTES: For the seventh time in its 16-year membership in the BIG EAST Conference, Notre Dame is off to a 7-1 start in confer-ence play, having also done so in 1995-96, 1996-97, 1997-98, 1999-2000, 2000-01 and most recently last season ... while Notre Dame was held to a season-low 58 points at Villanova (fewest since March 8, 2010 - 59-44 loss to top-ranked Connecticut in since March 8, 2010 - 59-44 loss to top-ranked Connecticut in BIG EAST Championship semifinals), the Fighting Irish also held their 10th opponent of the season to 50 points or fewer, includ-ing four of their first eight BIG EAST opponents ... Notre Dame registered double-digit steals for the 17th time in 22 games this season ... the Fighting Irish also outrebounded their opponent by double digits for the 11th time this year ... Notre Dame fielded at least four double-figure scorers for the 14th time this season, improvide to 12.0 in these parts ... the Fighting Irish season to the fighting Irish also parts ... the season to the 14th time this season. improving to 12-2 in those games ... the Fighting Irish move to 17-10 all-time against Villanova, including a 7-6 record at The Pavilion ... the 15-point margin was the largest for Notre Dama at Villanova since Feb. 13, 2007 (a 75-58 win), and only the fourth double-digit Fighting Irish victory on the VU campus in 13 career view. visits ... the Wildcats' 43 points were their fewest against Notre Dame since Jan. 24, 2004 (a 38-36 Notre Dame win at Purcell Pavilion) ... the Fighting Irish held Villanova to season lows of two three-pointers and 16 three-point attempts ... this marked the eighth time this season Notre Dame limited an opponent to a three-point percentage of 20 percent or lower (VU shot .125 vs. the Fighting Irish) ... the Fighting Irish had their streak of 74 consecutive games with a three-pointer snapped, going scoreless from beyond the arc for the first time since Jan. 3, 2009 (a 66-60 win at Seton Hall) ... Notre Dame shot below 25 percent from the field in a single half (.231 in the second half) for the first time since Jan. 16, 2010 (229), 8-of-35 in the first half at top-ranked Connecticut) ... Devereaux Peters finished one rebound shy of becoming the first Fighting Irish player with 20 points/10 rebounds in a game since Feb. 6, 2010 (Skylar Diggins had 23 points and 10 rebounds in a win over Pittsburgh at Purcell Pavilion) ... Peters recorded the second 20-point game of her career, having scored a career-high 23 points in the season opener vs. New Hampshire on Nov. 12 at Purcell Pavilion ... Becca Bruszewski collected her second double-double of the season and fourth of her career, having previously chalked up 12 points and 13 rebounds against No. 15 UCLA on Nov. 18 at Purcell Pavilion ... Bruszewski also moved within five points of becoming the 27th Fighting Irish player to tally 1,000 career points ... Bruszewski tied her career high with four steals, a mark she had set twice before, most recently on Dec. 8, 2009, against IPFW at Purcell Pavilion ... head coach Muffet McGraw worked her 750th game at Notre Dame, rising to 543-207 (.724) in 24 seasons under the Golden Dome.



#8 Notre Dame 71, #RV/25 Syracuse 48 February 1, 2011 Purcell Pavilion (Notre Dame, Ind.)

Syracuse (48)												
Player	mín	fg-a	3fg-a	ft-a	reb	ast	pf	tp				
Alexander	23	5-9	0-0	9-11	5	0	3	19				
Hall	29	0-3	0-1	0-1	2	0	2	0				
Harris	25	0-2	0-1	2-2	1	2	3	2				
Morrow	29	2-8	2-5	2-4	4	2	1	8				
Hemingway	27	2-8	0-0	5-7	5	3	3	9				
Williams	2	0-0	0-0	0-0	1	0	0	0				
Coffey	7	0-2	0-2	0-0	1	1	1	0				
Taft	4	0-2	0-2	2-2	1	1	0	2				
Berry	11	0-3	0-0	0-0	0	0	3	0				
Bullard	3	0-0	0-0	0-0	2	0	0	0				
Leary	17	2-2	0-0	0-2	2	0	3	4				
Tyson-Thomas	23	2-12	0-3	0-0	5	0	2	4				
Team					5							
Totals	200	13-51	2-14	20-29	34	9	21	48				

Notre Dame (71)

Player	min	fg-a	a	3fg-a	ft-a	reb	ast	pf	tp			
Peters	26	5-7	7	0-0	5-10	11	4	2	15			
Bruszewski	25	5-7	7	0-0	2-2	7	1	4	12			
Diggins	31	2-9)	0-2	4-4	7	5	3	8			
Novosel	28	4-1	1	1-2	4-6	4	2	2	13			
Mallory	32	2-5	2-5		1-2	1	3	2	6			
Achonwa	18	6-9)	1-1	0-3	2	1	3	13			
Miller	10	0-1		0-0	0-0	0	1	0	0			
Turner	25	0-5	5	0-3	1-2	1	3	2	1			
Forr	1	1-1		0-0	0-0	1	0	0	2			
Braker	4	0-0)	0-0	1-2	1	0	3	1			
Team						9						
Totals	200	25-5	55	3-12	18-31	44	20	21	71			
Syracuse Notre Dame	•		28 37	Ξ	48 71							

FG Pct: Syracuse 25.5, Notre Dame 45.5. 3-PT FG Pct: Syracuse 14.3, Notre Dame 25.0. FT Pct: Syracuse 69.0, Notre Dame 58.1. Turnovers: Syracuse 24, Notre Dame 18. Blocked Shots: Syracuse 3, Notre Dame 3. Steals: Syracuse 11 (Harris, Coffey, Leary 2), Notre Dame 16 (Diggins 5). <u>Attendance</u>: 7,797.

NOTES: Notre Dame picks up its third win over a ranked BIG EAST Conference opponent in its last four games, winning all three by an average of 26.0 points per game ... for the fifth time in nine BIG EAST games, the Fighting Irish held their opponent to 50 points or fewer (including their last three in a row and four of the past five) ... Notre Dame also held its 11th opponent of the season to 50 points or fewer ... the Fighting Irish improve to 24-2 all-time against Syracuse, tying with Georgetown and Valparaiso for the second-most wins against Marquette) ... Notre Dame also has won 11 in a row against the Orange and all 12 meetings at hurrell Paurell Paurel band contexts hy doubled drifts

Purcell Pavilion, 11 of those South Bend contests by double digits ... the Fighting Irish top the 70-point mark for the 21st time in the 26-game series against Syracuse, as well as the seventh time in the past eight contests ... SU's 48 points are the fewest allowed by Notre Dame in the series since March 2, 2004, when the Fighting Irish posted a 54-33 win in the regular season finale at Purcell Pavilion ... the 23-point margin is the largest for Notre Dame in the Syracuse series since Jan. 20, 2007, when the Fighting Irish earned an 83-55 victory at Purcell Pavilion ... Notre Dame rises to 50-5 (909) all-time against New York schools, including a 27-0 record at home ... since joining the BIG EAST in 1995-96, the Fighting Irish are 88-25 (.779) all-time in the month of February, with a 50-5 (.909) record at home — in the 24-year Muffet McGraw era, Notre Dame is 136-40 (.773) in February games, including a 72-11 (.867) mark at home ... the Fighting Irish lagged double-digit steals for the 18th time, and at least 20 assists for the 13th time this year



#8 Notre Dame 76, South Florida 68 February 5, 2011 Sup Domo (Tompo, Elo.)

Sun Dome (Tampa, Fla.)

Notre Dame (76)

Note Dame (70)											
Player	min	fg-a	3fg-a	ft-a	reb	ast	pf	tp			
Peters	22	3-6	0-0	1-3	7	0	4	7			
Bruszewski	37	4-7	0-0	8-9	6	5	2	16			
Diggins	35	4-10	0-2	9-12	4	4	2	17			
Novosel	33	7-14	1-1	4-5	8	0	4	19			
Mallory	26	1-2	1-2	0-0	1	2	4	3			
Achonwa	19	4-6	0-0	6-10	8	0	2	14			
Miller	9	0-0	0-0	0-2	3	0	3	0			
Turner	19	0-1	0-0	0-0	2	1	0	0			
Braker	0+	0-0	0-0	0-0	0	0	0	0			
Team					1						
Totals	200	23-46	2-5	28-41	40	12	21	76			

South Florida (68)

0000111101	iuu i								
Player	min	fg	-a	3fg-a	ft-a	reb	ast	pf	tp
Carn	22	Ū.	-6	0-0	0-0	3	2	2	Ò
McDonald	25	6	-7	0-0	2-4	2	0	4	14
Wynne	17	1.	-4	0-0	2-6	0	1	2	4
Smith, Andrell	31	6-	11	1-3	2-3	5	3	4	15
Smith, Andrea	39	6-	14	3-4	5-7	2	3	4	20
Doomes-Stephens	21	2.	-4	0-1	0-0	3	1	2	4
Conner	10	0.	-1	0-1	0-0	2	1	4	0
Bernard	20	1.	-2	0-0	3-3	3	5	4	5
Grant	15	3.	-7	0-0	0-1	5	0	1	6
Team						2			
Totals	200	25	-56	4-9	14-24	27	16	27	68
Notre Dame		42	34	_	76				
South Florid	la	30	38	_	68				

FG Pct: Notre Dame 50.0, South Florida 44.6. <u>3-PT FG Pct</u>: Notre Dame 40.0, South Florida 44.4. <u>FT Pct</u>: Notre Dame 68.3, South Florida 58.3. <u>Turnovers</u>: Notre Dame 18, South Florida 14. <u>Blocked Shots</u>: Notre Dame 4 (Bruszewski 2), South Florida 5 (McDonald 2). <u>Steals</u>: Notre Dame 5 (Diggins 2), South Florida 11 (McDonald 3). <u>Technical Foul</u>: Achonwa (ND). <u>Attendance</u>: 1,393.

NOTES: Notre Dame earned its 20th victory, marking its 17th 20-win season in the past 18 years and the 21st 20-win campaign in the 24-year tenure of head coach Muffet MGGraw ... the Fighting Irish recorded their fourth consecutive win over South Florida and improved to 7-2 all-time against the Bulls, including a 3-1 record in Tampa ... the last three series games in Tampa all have been decided by single digits ... Notre Dame has scored at least 70 points in eight of its nine series games against USF ... the Fighting Irish are 24-5 (828) all-time against Florida schools, including a 13-2 (867) record on the road ... Notre Dame rises to 16-3 (.842) all-time when playing in the state of Florida ... the Fighting Irish are 89-25 (.781) in the month of February since joining the BIG EAST Conference in 1995-96, with a 137-40 (.774) February record in the 24-year McGraw era ... for the second consecutive game. Notre Dame did not trail at any point during the contest — through 10 BIG EAST games this season, the 13th time this season, and topped the 45-percent mark for the 20th time ... the Fighting Irish have not trailed by more than five points at any time (7-2 with 17:48 left in the first half at Villanova on Jan. 29) ... Notre Dame shot 50 percent or better from the field for the 20th time ... the Fighting Irish outrebounded their opponent by double digits for the 13th time this year ... Notre Dame is 14-2 this season when having at least four players score in double figures ... the Fighting Irish are 19-0 this year when leading at halfitme and have won 44 games in a row when leading at halfitme and have won 44 games in a now when taking a lead to the intermission ... Notre Dame attempted a season-low 46 shots, two fewer than their total against Georgetown on Jan. 18 ... Natalie Novosel tied her career high with eight rebounds, the fourth time she's hit that mark and the first since Nov. 21 at Kentucky ... Becca Bruszewski sloc tid her career high with eight free throws made (first set on Feb. 17, 2009, the last ti







#8 Notre Dame 89, Seton Hall 38 February 8, 2011 Purcell Pavilion (Notre Dame, Ind.)



Notre Dame (89)

Player	min	fg	-a	3fg-a	ft-a	reb	ast	pf	tp
Peters	23	4-	-7	0-0	2-3	5	2	0	10
Bruszewski	18	5-	-7	0-0	0-2	1	2	3	10
Diggins	25	4-	-4	0-0	6-7	6	7	1	14
Novosel	27	6-	-8	1-1	3-3	4	2	1	16
Mallory	24	4-	-6	1-2	4-6	1	3	3	13
Badway	3	0-	-1	0-0	0-0	0	0	0	0
Achonwa	19	4-	-7	0-0	4-5	6	1	0	12
Miller	21	2-	-4	0-0	3-6	5	1	0	7
Turner	17	2-	-3	1-2	0-0	1	1	3	5
Forr	7	1-	-3	0-0	0-0	0	0	0	2
Braker	16	0-	-0	0-0	0-0	6	1	2	0
Team						7			
Totals	200	32-	-50	3-5	22-32	42	20	13	89
Seton Hall Notre Dame	•	23 44	15 45	Ξ	38 89				

FG Pct: Seton Hall 24.6, Notre Dame 64.0. <u>3-PT FG Pct</u>: Seton Hall 26.7, Notre Dame 60.0. <u>FT Pct</u>: Seton Hall 60.0, Notre Dame 68.8. <u>Turnovers</u>: Seton Hall 24, Notre Dame 19. <u>Blocked Shots</u>: Seton Hall 2, Notre Dame 2 (Bruszewski 2). <u>Steals</u>: Seton Hall 6 (Morris 2), Notre Dame 17 (Diggins, Mallory 5). Attendance: 8,072.

NOTES: Notre Dame picked up its 10th BIG EAST Conference win of the season, the 15th time in the program's 16-year BIG EAST membership (1995-96 to present) that the Fighting Irish have recorded double-digit conference wins ... it's also the 21st time in the 24-year tenure of head coach Muffet McGraw that Notre Dame has posted at least 10 league wins ... the 51-point margin function was the parenal length of the Normal Statement of t Dame has posted at least 10 league wins ... the 51-point margin of victory was the second-largest spread ever for Notre Dame in a BIG EAST Conference regular season game, topped only by a 91-35 win over Seton Hall on Jan. 31, 1998 at Purcell Pavilion; the Guaterfinals of the 2001 BIG EAST Championship (March 4, 2001 in Storrs, Conn.) ... Notre Dame held Seton Hall to a .246 field goal percentage, the lowest by a BIG EAST opponent since Jan. 2 2005 when Saton Hall bot 220 from the field in since Jan. 2, 2005, when Seton Hall shot .222 from the field in a 54-33 Notre Dame win at Purcell Pavilion ... conversely, the Fighting Irish shot a season-high .640 from the field, tying for Highling Irisi shot a season right of a horn the near, tyng horn the 10th-best field goal percentage in school history, and best since Nov. 23, 2008 (.646 in a 102-54 win at Boston College), and Notre Dame's third-best field goal percentage ever against a BIG EAST opponent (best since Feb. 13, 2008, when it shot .643 in a 99-76 win over Marquette at Purcell Pavilion) ... the institution to the former occurs. Fighting Irish tied their season high with six double-figure scorers, having first achieved that against Louisville on Jan. 12 (80-60 win at Purcell Pavilion) ... the Fighting Irish are 19-4 all-time against Seton Hall (9-2 at Purcell Pavilion) and have won the last five games in the series, as well as 19 of the 21 meetings since Notre Dame joined the BIG EAST in 1995-96 ... Skylar Diggins tallied her fifth game with seven-plus assists this season, and her 16th five-assist outing of the year (she had seven all of last season) ... for the second time in three games, Diggins packed season) ... for the second time in three games, Diggins packed the stat sheet with a "5-5-5-5" game (14 points, seven assists, six rebounds, season-high-tying five steals), the second of her career, as well as the 13th career "5-5-5" outing for the South Bend native ... Becca Bruszewski extended her double-digit scoring streak to a career-high six games ... Natalie Novosel collected her career-best 10th consecutive double-figure scoring night ... Natalie Achonwa scored in double figures for the third double digit because the distribution of the digit because the digit because the digit second second consecutive game ... Brittany Mallory posted her fifth double-digit scoring night of the year (first since a season-high 14 points in a win over #16/17 Georgetown on Jan. 18 at Purcell Pavilion) ... Mallory also tied her season high with five steals, the fourth time this year she's had five thefts in a game ... Ariel Braker tied for game-high honors with six rebounds, the ninth different Fighting Irish player to lead the team in rebounds at least once this season.





#8 Notre Dame 71, Rutgers 49 February 12, 2011 Purcell Pavilion (Notre Dame, Ind.)

Rutgers (49)							
Player	min	fg-a	3fg-a	ft-a	reb	ast	pf	tp
Oliver	39	4-12	0-0	4-6	7	2	4	12
Lee	38	6-7	0-0	1-2	3	0	2	13
Rushdan	34	2-7	0-0	0-0	4	8	5	4
Wheeler	37	5-11	1-4	0-0	3	0	4	11
Sykes	36	3-9	1-4	0-0	1	2	0	7
Lapidus	0+	0-0	0-0	0-0	0	0	0	0
Simmons	13	0-3	0-0	2-2	4	1	2	2
Hutchen	3	0-0	0-0	0-0	1	0	1	0
Tucker	0+	0-0	0-0	0-0	0	0	0	0
Team					5			
Totals	200	20-49	2-8	7-10	28	13	18	49

Notre Dame (71)

min	tg-a	3tg-a	ft-a	reb	ast	pt	tp	
30	9-13	0-0	3-3	6	0	3	21	
33	3-4	0-0	0-0	4	0	4	6	
37	7-17	3-5	3-6	5	5	2	20	
31	2-6	0-1	2-2	3	1	0	6	
35	3-4	2-2	2-2	4	10	0	10	
16	2-6	0-0	0-1	4	1	1	4	
17	1-2	0-1	2-2	1	1	0	4	
0+	0-0	0-0	0-0	0	0	0	0	
1	0-0	0-0	0-0	1	0	1	0	
				3				
200	27-52	5-9	12-16	31	18	11	71	
•	25 24 29 42		49 71					
	30 33 37 31 35 16 17 0+ 1 200	30 9-13 33 3-4 37 7-17 31 2-6 35 3-4 16 2-6 17 1-2 0+ 0-0 200 27-52 25 24	30 9-13 0-0 33 3-4 0-0 37 7-17 3-5 31 2-6 0-1 35 3-4 2-2 16 2-6 0-0 17 1-2 0-1 0+ 0-0 0-0 1 0-0 0-0 200 27-52 5-9 25 24 -	$\begin{array}{cccccccccccccccccccccccccccccccccccc$	30 9-13 0-0 3-3 6 33 3-4 0-0 0-0 4 37 7-17 3-5 3-6 5 31 2-6 0-1 2-2 3 35 3-4 2-2 2-2 3 16 2-6 0-1 2-2 4 16 2-6 0-1 2-2 4 17 1-2 0-1 2-2 1 0+ 0-0 0-0 0-0 1 1 0-0 0-0 0-0 1 3200 27-52 5-9 12-16 31 25 24 - 49	$\begin{array}{cccccccccccccccccccccccccccccccccccc$	$\begin{array}{cccccccccccccccccccccccccccccccccccc$	30 9-13 0-0 3-3 6 0 3 21 33 3-4 0-0 0-0 4 0 4 6 37 7-17 3-5 3-6 5 5 2 20 31 2-6 0-1 2-2 3 1 0 6 35 3-4 2-2 2-2 4 10 0 10 16 2-6 0-0 0-1 4 1 1 4 0+ 0-0 0-0 0 0 0 0 0 17 1-2 0-1 2-2 1 1 0 4 0+ 0-0 0-0 0-0 0 0 0 0 1 0-0 0-0 0-0 1 0 1 0 0 1 0-0 0-0 0-0 1 0 1 0 0 1 0-0 0-0 0-0 1 0 1 0 0 1 0-

FG Pct: Rutgers 40.8, Notre Dame 51.9. <u>3-PT FG Pct</u>: Rutgers 25.0, Notre Dame 55.6. FT Pct: Rutgers 70.0, Notre Dame 75.0. <u>Turnovers</u>: Rutgers 20, Notre Dame 15. <u>Blocked Shots</u>: Rutgers 3, Oliver 2), Notre Dame 3 (Peters 2). <u>Steals</u>: Rutgers 7 (Wheeler 4), Notre Dame 8 (Peters 4). Attendance: 9,149 (sellout).

NOTES: Notre Dame stretches its current winning streak to nine games, the longest BIG EAST regular-season winning streak for the Fighting Irish since the 2004-05 season, when they put together a similar nine-game conference success string from Jan. 19-Feb. 15, 2005 ... Notre Dame earns its first win over Rutgers at Purcell Pavilion since Jan. 23, 2005 (a 63-47 victory), and its at Purcell Pavilion since Jan. 23, 2005 (a 63-47 victory), and its second consecutive win in the series, which RU now leads 16-11 (the Fighting Irish hold a 6-4 edge in South Bend) ... Notre Dame wins back-to-back series games against Rutgers for the first time since March 1, 1999 (68-61 in BIG EAST Championship semifinal) and Feb. 19, 2000 (78-74 in overtime), with both games played in Piscataway ... the Fighting Irish post their second-largest margin of victory in the 27-game series with the Scarlet Knights, topped only by an 86-58 win over Rutgers on March 2, 1997, in the BIG EAST Championship underterfinals at Storrs Comp. Notre Dame EAST Championship quarterfinals at Storrs, Conn.... Notre Dame scored 70 points against RU for the second consecutive meeting, the first time the Fighting Irish have done that since Feb 19, 2000 (the aforementioned 78-74 OT win in Piscataway) and March 6, 2000 (an 81-72 overtime loss to the Scarlet Knights in the BIG EAST Championship semifinals at Storrs, Conn.) – Notre Dame had never scored 70+ points against Rutgers in consecutive regular season meetings prior to the past two matchups ... the Fighting Irish held the Scarlet Knights to 49 points, their third-lowest output in series history and lowest since the 2005 Notre Dame win (63-47) at Purcell Pavilion ... Notre Dame became just the second Rutgers opponent to make more than half its shots this season (Tennessee connected at an RU-opponent high .525 from the floor on Dec. 30 in Knoxville, Tenn.) ... the Fighting Irish had two 20-point scorers in the same game for the first time since Feb. 24, 2009, against Syracuse (Lindsay Schrader - 23; Becca Bruszewski - 20) ... Brittany Mallory collected her first career double-double, making her the fifth different Notre Dame player this season to record a double-double ... with 10 points and a career-high 10 assists, Mallory is the first

Fighting Irish player to log double-digit assists (and also record a points/assists double-double) since Feb. 26, 2005, when Megan points/assists double-double) since Feb. 26, 2005, when Megan Duffy tallied 12 points and 10 assists in an 82-57 win over West Virginia at Purcell Pavilion ... for the third time in four games, Skylar Diggins chalked up a "5-5-5" performance, giving her six on the season and 14 for her career ... Peters posted her third 20-point game of the season (and her career), while Diggins notched her fifth 20-point outing of the campaign and the 12th of her career ... Bruszewski moved up to 24th on Notre Dame's career scoring list with 1,039 points, passing Mollie Peirick (1,034 points from 1994-98) ... the Fighting Irish registered their fourth sellout of the season, and 10th in the past two years ... this was designated as Notre Dame's annual WBCA Pink Zone game, with the program raising \$116,405, topping last year's total of nearly \$104,000 and boosting the program's combined Pink Zone fundraising total

boosting the program's combined Pink Zone fundraising total in the last three years to more than a quarter of a million dollars (approximately \$260,000).



\[[]]]];{]E][]{[]]

#2 Connecticut 78, #8 Notre Dame 57 February 19, 2011 Gampel Pavilion (Storrs, Conn.)

tp

12 15

13 29

2 0

2 2 3

Notre Dame (57)										
Player	min	fg-a	3fg-a	ft-a	reb	ast	pf	tp		
Peters	21	0-3	0-0	0-0	8	2	3	Ó		
Bruszewski	31	4-12	0-0	0-0	6	0	4	8		
Diggins	38	8-18	2-4	4-6	4	1	3	22		
Novosel	34	5-10	1-1	7-13	3	2	2	18		
Mallory	30	2-5	2-3	0-0	2	1	4	6		
Achonwa	18	0-4	0-0	1-2	3	0	1	1		
Miller	10	1-2	0-0	0-0	2	1	2	2		
Turner	17	0-1	0-1	0-0	1	1	0	0		
Braker	1	0-0	0-0	0-0	0	0	0	0		
Team					4					
Totals	200	20-55	5-9	12-21	33	8	19	57		
Connecticut (78)										

Player min fg-a 3fg-a ft-a reb ast pf 0-0 Moore 34 34 5-10 7-11 2-4 0-0 7 5 3 3 Dolson 1 38 5-7 2-2 3 2 1 Haves 1-1 4 5 Hartley 37 10-16 5-9 4-6 Faris 36 0-7 0-4 2-2 6 3 0 0 0-0 0-0 Engeln 0-0 3 3 1 Johnson 1-1 0-0 0-0 Ō Ó Dixon 13 1-1 0-0 0-0 0 2 0 3 1 0-0 0-0 Buck 2 3-4 1 Team

Totals 200 29-53 8-18 12-16 33 22 17 78 28 Notre Dame 29 _ 57 37 41 78 Connecticut

FG Pct: Notre Dame 36.4, Connecticut 54.7. 3-PT FG Pct: Notre Dame 55.6, Connecticut 44.4. FT Pct: Notre Dame 57.1, Connecti-Cut 75.0. <u>Turnovers</u>: Notre Dame 19, Connecticut 16. <u>Blocked</u> <u>Shots</u>: Notre Dame 1, Connecticut 2. <u>Steals</u>: Notre Dame 10 (Miller 3), Connecticut 14 (Faris 6). <u>Attendance</u>: 10,167 (sellout).

NOTES: Notre Dame sees its season-high nine-game winning streak snapped ... the Fighting Irish scored a season-low 57 points, one fewer than their total in a 58-43 win at Villanova on Jan. 29... Notre Dame was defeated by 20+ points for the first time since March 1, 2010, when Connecticut posted a 76-51 win at Purcell Pavilion ... the Huskies match their series-long winning streak (11, first set from 1996-2000) against Notre Dame, Winning streak (1), first set from 1990-2000 against Notre Dame, improving to 27-4 all-time against the Fighting Irish, including a 16-1 mark at home (Storrs or Hartford) ... Notre Dame trailed at the half for the first time since Dec. 29, when it was down 35-33 against current No. 25 Gonzaga before rallying for a 70-61 win over the Bulldogs at the State Farm Holiday Hoops Classic in Seattle ... the Fighting Irish had only two double-figure scorers for just the second time all season, the other coming on Dec. 1 in a 76.65 loca at then No. 2/2 Bruker (Diraging, 21, Nursed) in a 76-65 loss at then-No. 2/3 Baylor (Diggins -21; Novosel -12) ... Connecticut is just the second Notre Dame opponent to (12) ... Connection is just the second notre Lame opponent to shoot better than 50 percent from the floor this year, the other being another New England school (.514 by New Hampshire on Nov. 12 in a 99-48 Notre Dame win at Purcell Pavilion) ... the Fighting Irish chalked up double-digit steals for the 20th time of the product steals of the 20th time. this season ... Skylar Diggins scored at least 20 points for the second consecutive game and a team-high sixth time this season ... Diggins scored 17 of her 22 points in the first half, the most by a Connecticut opposing individual in the first half this season, as well as more than five different Connecticut opposing teams in the first half this season, as well as more than five different Connecticut opposing teams in and BIG EAST opponents Villanova (12 on Jan. 31) and BIG EAST opponents Villanova (12 on Jan. 5) and Providence (12 on Feb. 12), and nearly No. 14/12 Oklahoma on Feb. 14 (the Sooners had 18 points at the half) ... Brittany Mallory played in the 100th game of her college career ... Notre Dame broke out its alternate green road uniforms for the first time this year, the fifth different uniform combination the Fighting Irish have worn at least once (white/blue, white/green, white/pink, blue/white).



#8/7 Notre Dame 72, #19/18 West Virginia 60 February 22, 2011 WVU Coliseum (Morgantown, W.Va.)

`{\`D`C`;{`E``J`{\`\`{E`

Player	min	fg-a	3fg-a	ft-a	reb	ast	pf	tp
Peters	22	8-10	0-0	0-0	5	1	4	16
Bruszewski	37	5-8	0-0	0-0	9	0	3	10
Diggins	29	4-11	1-1	1-4	7	7	2	10
Novosel	36	7-13	0-1	8-8	7	0	1	22
Mallory	32	4-4	1-1	0-0	1	4	3	9
Achonwa	21	1-2	0-0	1-2	2	1	4	3
Miller	5	0-1	0-0	0-0	1	0	2	0
Turner	18	1-3	0-0	0-0	4	2	2	2
Team					4			
Totals	200	30-52	2-3	10-14	40	15	21	72

Player	min	fg-a	3fg-a	ft-a	reb	ast	pf	tp
Campbell	27	3-7	0-1	0-0	4	0	1	6
Ali	17	4-7	1-1	3-4	3	1	4	12
Bussie	22	3-8	0-0	1-5	5	0	4	7
Miles	38	8-21	0-0	0-0	4	5	2	16
Repella	40	3-15	1-5	1-2	6	3	2	8
Palmer	1	0-0	0-0	0-0	0	0	0	0
Hampton	2	0-0	0-0	0-0	0	0	0	0
House	21	0-3	0-1	2-2	1	1	0	2
Harlee	11	0-1	0-0	1-2	1	0	1	1
Dunning	14	1-2	0-0	2-2	1	0	2	4
Burton	7	2-4	0-0	0-1	3	0	2	4
Team					3			
Totals	200	24-68	2-8	10-18	31	10	18	60

FG Pct: Notre Dame 57.7, West Virginia 35.3. <u>3-PT FG Pct</u>: Notre Dame 66.7, West Virginia 25.0. <u>FT Pct</u>: Notre Dame 71.4, West Virginia 55.6. <u>Turnovers</u>: Notre Dame 30, West Virginia 23. <u>Blocked Shots</u>: Notre Dame 5 (Peters 3), West Virginia 3. <u>Steals</u>: Notre Dame 5 (Turner 2), West Virginia 16 (Miles 6). <u>Attendance</u>: 2,593.

NOTES: Notre Dame picked up its fourth win over a ranked opponent this season, and its first road win at a Top 25 opponent since Nov. 19, 2009, when they edged No. 21 Michigan State, 68-67 in East Lansing, Mich. ... this marked the largest margin of victory for Notre Dame at a ranked opponent since Feb. 16, 0000 2008, when it posted a 79-67 win at No. 21/23 Syracuse ... Notre Dame became just the third BIG EAST Conference school to record 200 BIG EAST regular-season victories, improving to 200-62 (.763) in less than 16 seasons as a conference member (1995-96 to present) ... the Notre Dame senior class collectively recorded its 99th career win (now 99-29, .773) ... the Fighting Irish continue to show excellent resilience, improving to 58-14 Insh continue to show excellent resilence, improving to 58-14 (.806) in their first game after a double-digit loss since joining the BIG EAST in 1995-96, including a current run of six in a row covering the past two seasons ... the Fighting Irish also secured a winning month of February for the 23rd time in the 24-year Muffet McGraw era ... Notre Dame shot better than 65 percent in a single half (.652 in first half) for the first time since Feb. 8 (.667 in first half vs. Seton Hall at Purcell Pavilion).... Notre Dame tide its easona how with first states for two ethers times Dame tied its season low with five steals (set two other times, the last on Feb. 5 at South Florida), while West Virginia had an opponent season-high 16 thefts (previous was 15 by UCLA on Nov. 18 in a double-overtime contest at Purcell Pavilion) ... how uncharacteristic was Notre Dame's 30-turnover night? It was the most by the Fighting Irish in a single game since Nov. 15, 2003, when they had a similar 30 giveaways in a 67-63 overtime loss at 20th-ranked Colorado in the title game of the WBCA Classic ... Notre Dame improves to 18-2 all-time against West Virginia, including a 7-2 record in Morgantown ... the Fighting Irish earned their first victory at WVU Coliseum in exactly five years (70-58 on Feb. 22, 2006) ... Notre Dame's 72 points are the most the Fighting Irish have scored at WVU since Jan. 24, 2001 (87-64 win) ... Natalie Novosel posted her fifth 20-point game of the season after coming into the campaign with a career high of 19 points ... Novosel also notched her first career 20-point game points ... Novoser also noticed her hist career 20-point game gaginst a BIG EAST opponent, having scored 19 points in BIG EAST on three occasions (the last on Feb. 5 at South Florida) ... Skylar Diggins tallied her team-high seventh "5-5-5" game this season, and the 15th of her career ... Diggins dished out at least seven assists for the sixth time this year, and at least five assists for the 18th time this season ... Devereaux Peters turned in her best shooting performance against a BIG EAST team this year and matched her third-best effort overall this season ... Peters' three blocks give her 124 career rejections, tying her for ninth place in school history with Trena Keys (1982-86) ... Kaila Turner tied her career high with four rebounds.



#8/7 Notre Dame 66, Cincinnati 48 February 26, 2011 Purcell Pavilion (Notre Dame, Ind.)

Cincinnati (48)										
Player	min	fg-a	3fg-a	ft-a	reb	ast	pf	tp		
Randolph	30	2-6	0-0	0-1	7	1	1	4		
Chisholm	25	2-4	0-0	1-4	3	0	1	5		
Cook	37	5-6	4-4	4-6	4	1	2	18		
Ulis	35	5-12	2-6	2-2	0	2	1	14		
Reaves	40	1-7	1-4	0-0	0	6	2	3		
Turner	28	2-4	0-0	0-1	7	2	4	4		
Banks	5	0-1	0-0	0-0	0	0	1	0		
Team					4					
Totals	200	17-40	7-14	7-14	25	12	12	48		

Notre Dame (66)

Hours Ban	.0 (0	v ,							
Player	min	fg-	а	3fg-a	ft-a	reb	ast	pf	tp
Peters	22	5-7		0-0	2-2	10	2	0	12
Bruszewski	28	4-9)	0-1	4-4	5	2	0	12
Forr	15	1-3	3	0-0	0-0	2	0	3	2
Novosel	22	4-1	1	0-0	3-4	2	2	2	11
Mallory	28	2-5	5	1-3	1-2	3	3	3	6
Badway	2	0-1	1	0-0	0-0	0	0	0	0
Diggins	27	3-7	7	0-1	6-8	3	2	3	12
Achonwa	17	0-2	2	0-1	0-0	6	1	0	0
Miller	5	0-2	2	0-0	0-0	0	1	0	0
Turner	23	3-5	5	3-4	0-0	1	2	2	9
Braker	11	0-2	2	0-0	2-4	3	0	2	2
Team						4			
Totals	200	22-5	54	4-10	18-24	39	15	15	66
Cincinnati Notre Dame	•		28 38	Ξ	48 66				

FG Pct: Cincinnati 42.5, Notre Dame 40.7. <u>3-PT FG Pct</u>: Cincinnati 50.0, Notre Dame 40.0. <u>FT Pct</u>: Cincinnati 50.0, Notre Dame 75.0. <u>Turnovers</u>: Cincinnati 28, Notre Dame 18. <u>Blocked Shots</u>: Cincinnati 1, Notre Dame 5 (Peters 3). <u>Steals</u>: Cincinnati 8 (Cook 3), Notre Dame 13 (Peters, Novosel 3). <u>Technical Foul</u>: Cincinnati bench. <u>Attendance</u>: 9,149 (*sellout*).

NOTES: Notre Dame logged its 13th conference win of the season the most for the Fighting Irish in a BIG EAST campaign since 2004-05, when they went 13-3 during conference play ... the Fighting Irish senior class earned its 100th victory (now 100-29, ...75), becoming the sixth senior class in school history – and first since 2002-03 (Alicia Ratay and Karen Swanson) - to reach the century mark in career wins ... Notre Dame improved to 28-6 (.824) all-time on Senior Day, including a 21-3 (.875) record dur-ing the 24-year Muffet McGraw era ... the Fighting Irish finished with a 15-2 home record, the second consecutive season and fifth time in program history that Notre Dame has registered 15 home wins in a season ... Notre Dame attracted its fifth sellout crowd of the season, one shy of last year's school record ... the Fighting Irish set a new single-season home attendance average record, welcoming 8,553 fans per game to Purcell Pavilion this season to break last year's average attendance mark of 8,377 Notre Dame rose to 37-7 (.841) all-time against Ohio schools at Purcell Pavilion, including an active 17-game winning streak that dates back to 1993 ... the Fighting Irish moved to 7-0 all-time against Cincinnati (4-0 at Purcell Pavilion), as the Bearcats and Providence (19-0) remain the two current BIG EAST opponents Notre Dame has not lost to ... the final score was one Bearcat basket away from being identical to the final score in the past two Notre Dame-Cincinnati games (66-50) ... the Fighting Irish forced at least 25 turnovers for the ninth time this season, with UC's 28 giveaways the most by a Notre Dame opponent since Dec. 8, when Providence also had 28 in the BIG EAST opener for both teams (a 79-43 Fighting Irish win at PC) ... Notre Dame posted double-digit steals for the 21st time this season ... the Fighting Irish had a double-digit advantage in the rebounding column fo Institute a double-digit advantage in the feotuniting columns the 15th time this season, just missing their ninth game with a rebound margin of +15 or better ... Notre Dame held its opponent to 50 points or fewer for the 14th time, including the eighth time in BIG EAST play ... Devereaux Peters chalked up her seventh double-double of the season (eighth of her career), including her fifth in BIG EAST action ... Peters also moved into eighth place on Note Dane's career blocks list with 127, breaking a tie with Trena Keys (124 from 1982-86) and passing former teammate Erica Williamson (125 from 2006-10) ... Becca Bruszewski rose to 23rd place on Notre Dame's all-time scoring list with 1,069 points, passing Carrie Bates (1,060 from 1981-85)... Kaila Turner dropped in a career-high three three-pointers, after having hit two treys on three occasions, the last on Dec. 20 at Valparaiso – Turner's nine points were one off her season high set on Nov. 15 against Morehead State at Purcell Pavilion.



#12/11 DePaul 70, #7 Notre Dame 69 February 28, 2011 McGrath-Phillips Arena (Chicago, III.)

Notre Dame (69)

Player	min	fg-a	3fg-a	ft-a	reb	ast	pf	tp
Peters	37	7-12	0-0	1-2	8	1	2	15
Bruszewski	13	3-6	0-0	0-0	1	1	5	6
Diggins	36	4-10	0-2	10-13	4	4	1	18
Novosel	36	5-13	1-2	6-8	7	1	2	17
Mallory	37	4-7	1-3	1-1	2	4	2	10
Achonwa	27	1-2	0-0	1-5	7	2	3	3
Miller	3	0-0	0-0	0-0	0	1	1	0
Turner	11	0-0	0-0	0-0	1	0	3	0
Team					4			
Totals	200	24-50	2-7	19-29	34	14	19	69

DePaul (70)

DePaul (70	り							
Player	min	fg-a	3fg-a	ft-a	reb	ast	pf	tp
Hampton	25	7-10	0-1	3-3	3	1	5	17
Chester	39	8-14	1-1	3-6	6	2	3	20
Threatt	20	0-0	0-0	0-0	2	1	4	0
Quigley	33	2-10	1-5	2-2	2	4	4	7
Naughton	22	2-4	2-3	0-0	3	1	1	6
Pikes	22	4-6	2-2	0-2	4	1	0	10
Martin	27	4-10	0-3	2-3	2	5	1	10
Ortiz	2	0-1	0-1	0-0	0	1	1	0
Harry	10	0-2	0-0	0-0	1	0	1	0
Team					7			
Totals	200	27-5	7 6-16	10-16	30	16	20	70
Notre Dame DePaul	•		3 — 8 —	69 70				

FG Pct: Notre Dame 48.0, DePaul 47.4. **3-PT FG Pct:** Notre Dame 28.6, DePaul 37.5. FT Pct: Notre Dame 65.5, DePaul 62.5. Turnovers: Notre Dame 23, DePaul 24. Blocked Shots: Notre Dame 4 (Peters 3), DePaul 5 (Hampton 2). Steals: Notre Dame 15 (Mallory 4), DePaul 9 (Hampton 3). Attendance: 4,001 (sellout).

NOTES: Notre Dame is 4-6 against ranked teams this season, with all six losses coming to top-15 opponents, including four that were decided by five points or fewer (three on shots inside the final 15 seconds of regulation and/or overtime), and four on the road — with a fifth loss on the road at No. 2/3 Baylor by just 11 points ... despite the loss, the Fighting Irish with a 13-3 BIG EAST Conference record and tied for second in the final standings, their best conference finish since 2004-05, which also was the last time Notre Dame registered 13 BIG EAST wins in a season

The Fighting Irish saw their series-best four-game winning streak against DePaul snapped, falling to 15-19 all-time against the Blue Demons, including 6-11 in Chicago ... Notre Dame still holds an 1-9 series lead on DePaul in regular-season conference play, covering two leagues (6-4 in BIG EAST, 5-5 in now-defunct North Star) ... of the 11 games played between the Fighting Irish and Blue Demons since DePaul joined the BIG EAST in 2005-06, seven have been decided by single digits, including five of the past seven ... for as long as the Notre Dame-DePaul series goes back (34 games since the 1978-79 season), the aggregate point totals for the two teams remain amazingly close – the Fighting Irish have scored 2,295 points (67.5 points per game) in the series, while the Blue Demons have scored 2,332 points (68.6 ppg).... Notre Dame recorded double-digit steals for the 22nd time this season ... the Fighting Irish shot better than 45 percent from the floor for the 24th time this year ... DePaul's 12-0 second-half run marked just the sixth time all season Notre Dame allowed more than 10 consecutive points at any point in a game (conversely, the Fighting Irish have no fewer than 40 runs of 10-0 or better this year) ... Skylar Diggins tied her career high with 10 made free throws (also done on Feb. 16, 2010, at St. John's), and attempted a career-high 13 foul shots (previous was 12 on two occasions, the last on Feb, 5, 2011, at South Florida) ... Diggins topped the 900-point mark for her career, currently standing with 906 points through 65 career games ... Brittany Mallory posted her ninth game with three-or-more steals this year.







#7/8 Notre Dame 63, Louisville 53 BIG EAST Championship – Quarterfinal March 6, 2011 XL Center (Hartford, Conn.)



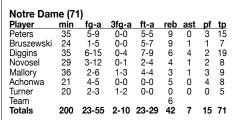
Player ft-a reb ast min fg-a 3fg-a pf tp 35 34 7-12 3-8 0-0 5-5 2-2 19 8 Peters 9 10 ò ż Bruszewski 37 4-6 1 Diggins 4-10 2-3 14 3 28 0-1 7-8 3 2 4 Novosel 1-5 2 3 2 9 9 2 2 1-2 0 2 Mallory 37 3-6 2-4 12 0-0 0-0 2 Achonwa 1-1 Miller 2 1-1 0-0 0-0 0 0 0 15 0-0 0-0 0-0 0 0 0 Turner Team 20-25 32 Totals 200 20-43 3-6 12 10 63 Louisville 24 29 53 _ Notre Dame 32 31 63

FG Pct: Louisville 38.1, Notre Dame 46.5. <u>3-PT FG Pct</u>: Louisville 11.1, Notre Dame 50.0. <u>FT Pct</u>: Louisville 42.9, Notre Dame 80.0. <u>Turnovers</u>: Louisville 22, Notre Dame 21. <u>Blocked Shots</u>: Louisville 4 (Valis 2), Notre Dame 7 (Peters 6). <u>Steals</u>: Louisville 15 (Hines 4), Notre Dame 10 (Peters, Novosel 3). <u>Attendance</u>: 8, 104.

NOTES: Notre Dame advances to the BIG EAST Championship semifinals for the ninth time in its 16 appearances at the tourna-ment since joining the conference in 1995-96... the Fighting Irish improve to 9-6 (.600) all-time in BIG EAST quarterfinal games and 14-7 (.667) in the first three rounds of the tournament (first and 14-7 (.667) in the linst time rounds so the both anter (linst round through quarterfinals), as well as 18-15 (.545) all-time in the BIG EAST Championship ... this marked the 13th time in Notre Dame's last 17 BIG EAST tournament games that the margin was 11 points or fewer (18 of 33 all-time tournament games also have fallen within that spread) ... Notre Dame earns to 26th without of the concern denoted line tournament its 25th victory of the season, the second consecutive year and third time in four years the Fighting Irish have posted a 25-win season, as well as the eighth time in school history ...the only other time in the program's 34-year history that Notre Dame recorded back-to-back 25-win seasons was 1998-99 through 2000-01, when the Fighting Irish turned in records of 26-5, 27-5 and 34-2... the current Notre Dame senior class becomes 27-5 and 34-2 ... the current Notre Dame senior class becomes the fourth group in school history to contribute to three 25-win seasons during their careers, joining the senior classes of 1999-2000, 2000-01 and 2001-02 ... for just the second time in Notre Dame athletics history, both Notre Dame basketball teams have recorded 25 wins in a season — the first time that happened was in 2007-08, when each squad collected exactly 25 wins (men 25-8, women 25-9) ... the Fighting Irish rise to 6-11 (.353) all-time at Hartford's XL Center, including a 6-7 (.462) record in the BIG EAST Championship and 6-5 (.545) mark against other teams besides Connecticut (which uses the facility as one of its home arenas during the regular season) ... Notre Dame rises to 7-4 (.636) all-time against Louisville, including a 6-2 (.750) mark since the Cardinals joined the BIG EAST in 2005-06 (2-0 in the conference tournament) ... this was the eighth time in 11 series games that the margin was 15 points or fewer ... Notre Dame improves to 24-0 this season when leading at halftime and now has won 49 consecutive games when it is ahead at the break ... the Fighting Irish were outrebounded for just the fourth time all season, and first since Dec. 8, when Providence held a 37-35 edge on the glass, but Notre Dame earned a 79-43 road win ... the minus-5 rebounding margin matches Notre Dame's largest of the season, first set by No. 2/3 Baylor on Dec. 1 ... Notre Dame logged double-digit steals for the 23rd time this season, and shot better than 45 percent from the field for the 25th time this year ... Devereaux Peters not only tied her career high with six blocks (first set on Feb. 16, 2010, at St. John's), but also registered her sixth career "5-5-5" game, and third this season ... Becca Bruszewski notched her third double-digit rebounding night of the season, and first since Jan. 29, when she also had 10 rebounds in a win at Villanova.



#10/8 Notre Dame 71, #9/13 DePaul 67 BIG EAST Championship – Semifinal March 7, 2011 XL Center (Hartford, Conn.)



DePaul (67)

Deraul	''							
Player	min	fg-a	3fg-a	ft-a	reb	ast	pf	tp
Hampton	36	11-22	3-6	6-8	4	3	4	31
Chester	36	0-7	0-0	0-1	11	1	3	0
Harry	20	1-5	0-0	0-0	6	0	2	2
Martin	32	4-10	2-5	2-2	4	3	2	12
Quigley	27	4-11	3-7	0-0	1	0	3	11
Pikes	20	1-5	0-3	0-0	8	0	2	2
Threatt	14	0-2	0-1	0-0	2	2	4	0
Naughton	15	4-7	1-1	0-1	2	0	0	9
Team					3			
Totals	200	25-69	9-23	8-12	41	9	20	67
Notre Dame DePaul		27 44 33 34	Ξ	71 67				

FG Pct: Notre Dame 41.8, DePaul 36.2. 3-PT FG Pct: Notre Dame 20.0, DePaul 39.1. FT Pct: Notre Dame 79.3, DePaul 66.7. Turnovers: Notre Dame 13, DePaul 14. Blocked Shots: Notre Dame 3 (Peters 2), DePaul 5 (Hampton 2). Steals: Notre Dame 10 (Bruszewski 3), DePaul 7 (Harry, Threatt, Naughton 2). Attendance: 9,260.

NOTES: Notre Dame advances to its fifth BIG EAST Championship final, and first since 2001 ... Notre Dame is 5-4 (.556) all-time in BIG EAST semifinals ... in all four occasions when the Fighting Irish have been seeded third in the BIG EAST Championship, they have advanced to the tournament championship game, having also done in 1996, 1997 and 1999 ... the Fighting Irish improve to 19-15 (.559) all-time in the BIG EAST Championship, including a 6-9 (.400) record as the lower seeded team ... this represented a 6-9 (.400) record as the lower seeded team ... this represented the 14th time in Notre Dame's last 18 BIG EAST tournament games that the margin was 11 points or fewer, and the seventh in that span to be decided by single digits ... the Fighting Irish also have seen more than half (19) of their 34 career games at the BIG EAST Championship decided by 11 points or fewer, with Notre Dame going 9-10 (474) in those games, including a 2-0 record this season ... Notre Dame moves to 7-11 (.389) all-time at Hart ford's XL Center, including a 7-5 (.583) record against teams other than Connecticut (which calls the arena home during the regular season) ... the Fighting Irish earn their first win over an opponent ranked in the top 10 of the Associated Press poll (DePaul rose to No. 9 earlier in the day) since Dec. 6, 2006, when Notre Dame downed No. 10 Purdue, 67-58 at Purcell Pavilion ... it also was the first time Notre Dame defeated an AP Top 10 team away from home since Jan. 30, 2005, when the Fighting Irish downed No. 9 Connecticut, 65-59 in Storrs (the last time Notre Dame defeated ranked ninth or higher, as well as the last time the Fighting Irish defeated the Huskies) ... Note Dame rises to 5-6 this season against ranked opponents ... Note Dame rises to 5-6 this season six games against DePaul, trimming the series deficit against the Blue Demons to 16-19 all-time, with this marking the first time in three postseason meetings (two in the BIG EAST Championship) that the Eichting lieb came out on thom. that the Fighting Irish came out on top ... Notre Dame also has held DePaul to fewer than 70 points in five of the past six series games ... the Fighting Irish are 7-5 (583) against the Blue Demons since DePaul joined the BIG EAST in 2005-06 ... eight of those 12 series games under the BIG EAST in 2003-06 ... eight of those by single digits, including six of the past eight (and both this season) ... in the long history of the series, which dates back 35 games to the 1978-79 season, the aggregate point total remains remarkable close – DePaul has scored 2,389 points (68.3 ppg), while Nate Depa has a cond 0.266 point (67.6 pre), this while Notre Dame has scored 2,366 points (67.6 ppg.) ... this game represented the second time in four tries this season that the Fighting Irish ralled for a victory after trailing at halftime (Notre Dame trailed Gonzaga, 35-33 before coming back to win 70-61 on Dec. 29 at the State Farm Holiday Hoops Classic in Seattle) ... for the second consecutive game (and just the fourth time all season), Notre Dame had just two double-figure scorers — prior to this year's BIG EAST Championship, the Fighting Irish were 0-2 this season when having fewer than three double-figure scorers in a game (76-65 loss at No. 2/3 Baylor on Dec. 1; 78-57 loss at No. 2 Connecticut on Feb. 19).



#1 Connecticut 73, #10/7 Notre Dame 64 BIG EAST Championship — Final March 8, 2011 XL Center (Hartford, Conn.)

Notre Dame (64) Player <u>3fg-a</u> 0-0 fg-a min ft-a reb ast pf tp Peters 6 3 5 2-7 0-0 3-4 20 36 0-0 1-3 2 Bruszewski 1 5 8 14 5-16 Diggins Novosel 35 4-18 1-2 8-8 5 5 10 2 1 0 17 2 5 3 3 0 4 12 Mallory 36 1-7 0-4 0-0 2-2 4 0 26 6-11 0-0 Achonwa 12 ŏ Miller 0-0 1-2 5 0 2 - 412 0-1 0-1 0-0 Ō Turner Team 8 Totals 200 24-71 2-10 14-16 45 11 20 64

Connecticut (73)

Player	mi'n	Ífg	-a	3fg-a	ft-a	reb	ast	pf	tp
Moore	40	9-	20	2-5	2-2	5	3	3	22
Dolson	40	9-	16	0-0	6-6	9	1	2	24
Hayes	35	3.	-9	1-4	3-4	2	4	3	10
Hartley	30	6	-9	0-1	0-2	6	4	5	12
Faris	39	1.	-7	0-2	2-3	10	1	3	4
Dixon	16	0-	-0	0-0	1-2	0	1	0	1
Team						6			
Totals	200	28	-61	3-12	14-19	38	14	16	73
Notre Dame		31	33	_	64				
Connecticut	t	32	41	_	73				

FG Pct: Notre Dame 33.8, Connecticut 45.9. <u>3-PT FG Pct</u>: Notre Dame 20.0, Connecticut 25.0. FT Pct: Notre Dame 87.5, Connecticut 73.7. <u>Turnovers</u>: Notre Dame 17, Connecticut 14. <u>Blocked Shots</u>: Notre Dame 3 (Diggins 2), Connecticut 5 (Moore, Dolson 2). <u>Steals</u>: Notre Dame 9 (Novosel 3), Connecticut 8 (Moore, Hartley 3). <u>Attendance</u>: 10,202.

NOTES: Notre Dame was playing in its fifth BIG EAST Champion-ship final (now 0-5), with all five coming against Connecticut, and ship tinal (now 0-5), with all twe coming against Connecticut, and three of those decided by single digits (also 86-77 in 1997, and 78-76 in 2001, with both played at Gampel Pavilion in Storrs, Conn.) ... all four times Notre Dame has been seeded third in the BIG EAST Championship, it has finished as the tournament runner-up, falling to Connecticut in the title game (1996, 1997, 1999 and 2011) ... the Fighting Irish are 5-7 against ranked teams this season, with all seven losses coming to top-15 op-conants, including sit that were decided by 11 points or fewer ponents, including six that were decided by 11 points or fewer, five by single digits (three on shots inside the final 15 seconds of regulation and/or overtime), and four on the road ... this seconds of regulation and/or overtime), and four on the road ... this was the sixth time Notre Dame played a top-10 opponent this season, facing Connecticut three times (twice on the road), as well as road games at No. 9/10 Kentucky and No. 2/3 Baylor, and a neutral-site game against No. 9/13 DePaul ... the Fighting Irish played their first No. 1-ranked opponent since last year's BIG EAST Championship semifinal, when Connecticut pulled away EAST Championship semifinal, when Connecticut pulled away late to defeat Notre Dame, 59-44, at Hartford's XL Center; the Fighting Irish are 2-17 all-time against AP top-ranked teams, with both wins coming over Connecticut in the 2000-01 season ... the Huskies move to 28-4 in the all-time series against Notre Dame, including a series-long 12-game winning streak, although two of this year's three meetings were decided by single digits (UConn also won 79-76 on Jan. 8 at Purcell Pavilion) ... Connecticut is 17.1 all time at home cargingt the Eighting Irish. Noter Dame, 17-1 all-time at home against the Fighting Irish ... Notre Dame won the rebounding battle, 45-38, after playing the Huskies even on the glass in their first two meetings this year ... the Fighting Inish have outrebounded or been even with their opponents in rebounds in 29 of 33 games this season, including 22 of their last 23 outings (exception was BIG EAST quarterfinal win over Louisville)... the Fighting Irish shot a season-low 33.8 percent from the field, just the fifth time all year Notre Dame has not shot better than 40 percent in a game ... conversely, Notre Dame shot a season-best 87.5 percent from the free throw line ... Skylar Diggins and Natalie Novosel represented the Fighting Irish on the BIG EAST All-Tournament Team, the first time Notre Dame has placed multiple players on that squad in the same season since 2001, when Alicia Ratay, Ruth Riley and Kelley Siemon all earned that honor ... Diggins made the conference all-tournament team for the second consecutive season, becoming just the fourth Notre Dame player to be a two-time honoree, along with Beth Morgan (1996, 1997), Katryna Gaither (1996, 1997) and Riley (1999, 2000, 2001) ... Diggins recorded her eighth "5-5-5" game of the season, and the 16th of her young career ... Diggins also topped the 950-point mark for her career ... Natalie Achonwa posted her first career double-double with 12 points and 10 rebounds - it was Achonwa's second double-figure rebounding game, follow-ing a career-high 13 caroms at No. 9/10 Kentucky on Nov. 21





#9/7 Notre Dame 67, Utah 54 NCAA Dayton Region — First Round March 19, 2011 Huntsman Center (Salt Lake City, Utah)

Notre Dame (67)									
Player	min	fg-a	3fg-a	ft-a	reb	ast	pf	tp	
Peters	30	6-9	0-0	0-1	6	0	2	12	
Bruszewski	35	4-9	0-0	5-6	6	6	2	13	
Diggins	35	7-18	2-4	4-7	3	3	1	20	
Novosel	35	7-16	1-1	5-7	4	4	2	20	
Mallory	28	0-3	0-2	0-0	5	1	4	0	
Achonwa	15	1-1	0-0	0-0	4	2	2	2	
Miller	9	0-0	0-0	0-0	1	0	1	0	
Turner	13	0-0	0-0	0-0	0	0	0	0	
Team					5			~-	
Totals	200	25-56	3-7	14-21	34	16	14	67	
Utah (54) Player	min	fg-a	3fg-a	ft-a	reb	ast	pf	tp	
Harrison	39	5-10	0-2	0-2	16	1	2	10	
Plouffe	28	2-10	1-4	2-2	8	0	3	7	
Rolniak	21	0-4	0-0	2-2	7	õ	4	2	
Badon	39	4-21	0-5	3-3	7	5 0	3 2	11	
Rodrigues	40	6-9	4-6	5-6	0			21	
Magaar	01	4.4	4.4					0	
Messer	21	1-1	1-1	0-0	0	1	3	3	
Messer Bridgewater	11	0-0	0-0	0-0 0-0	0 1	1 0	3 2	0	
Messer Bridgewater Dunbar				0-0	0 1 0	1	3		
Messer Bridgewater Dunbar Team	11 1	0-0 0-0	0-0 0-0	0-0 0-0 0-0	0 1 0 2	1 0 0	3 2 0	0	
Messer Bridgewater Dunbar	11 1 200	0-0	0-0	0-0 0-0 0-0	0 1 0	1 0	3 2 0	0	

FG Pct: Notre Dame 44.6, Utah 32.7. 3-PT FG Pct: Notre Dame 42.9, Utah 33.3. FT Pct: Notre Dame 66.7, Utah 80.0. <u>Turnovers</u>: Notre Dame 10, Utah 18. <u>Blocked Shots</u>: Notre Dame 6 (Peters 4), Utah 3 (Harrison 2). <u>Steals</u>: Notre Dame 7 (Miller 3), Utah 5 (Badon 3). <u>Attendance</u>: 2,366.

NOTES: Notre Dame has won its first-round game in the NCAA Championship in 14 of its last 16 appearances (1996-present) ... the Fighting Irish improve to 28-16 (.636) all-time in 18 NCAA Championship appearances ... Notre Dame is 16-2 (.899) in the NCAA Championship when holding its opponent to 60 points or fewer ... the Fighting Irish are 5-2 (.714) all-time as a No. 2 seed in the NCAA Championship ... Notre Dame moved to 3-0 all-time against Utah (2-0 in the NCAA Championship) with all three games featuring remarkable similar scores — 69-54 in the 2001 NCAA Midwest Regional semifinals (at Denver), 68-55 at the 2005 Duel in the Egenting Irish are 10-2 (.833) all-time against the current Mountain West Conference alignment, including a 7-2

(.778) record away from home (road and neutral sites combined) ... this marked Notre Dame's first game ever in the state of Utah ... for only the fifth time all season, the Fighting Irish were outrebounded, with the minus-7 margin being the largest of the season against Notre Dame (Baylor on Dec. 1 and Louisville on March 6 both had five-rebound margins over the Fighting Irish) ... Notre Dame had two players score at least 20 points in the

... Notre Dame had two players score at least 20 points in the same NCAA Championship game for just the fifth time in school history, and the first since March 21, 2005, when Megan Duffy scored 24 points and Jacqueline Batteast added 20 points in a 70-61 loss to Arizona State in an NCAA Tempe Region second (5) and Jacqueline Batteast (a) both topped that mark in a 66-47 loss to Purdue in the NCAA East Regional semifinals at Dayton, Ohio ... Peters also moved into sixth place on Notre Dame's career blocked shots, the most by a Fighting Irish player in an NCAA Championship game since March 30, 2003, when Teresa Borton (5) and Jacqueline Batteast (4) both topped that mark in a 66-47 loss to Purdue in the NCAA East Regional semifinals at Dayton, Ohio ... Peters also moved into sixth place on Notre Dame's career blocked shots list with 143 rejections, passing Katryna Gaither (141 from 1993-97) ... Peters has 62 blocks this season, the seventh-highest single-season total in program history and most by a Fighting Irish player since 2001-02 (Aranada Barksdale - 78) ... Becca Bruszewski moved up another rung on the Notre Dame all-time scoring list with 1,111 points, passing Danielle Green (1,106 from 1996-2000) for 22nd place ... Bruszewski also dished out a season-high six assists (one shy of her career high set on Jan. 19, 2010, at Louisville Novosel played in her 100th career game, and scored met 506th point of the season ...Notre Dame season (Jabe eason list of regoint of the season list of retrow attempts (208), passing Beth Morgan's 204 tries in 1996-97 ... with the win, Notre Dame tied the school record for combined men's/women's basketball victories in one season (54), a mark first set in 2000-01 (women - 34-2; men 20-10).



#9/7 Notre Dame 77, Temple 64 NCAA Dayton Region – Second Round March 21, 2011

Huntsman Center (Salt Lake City, Utah)

Temple (64)											
Player	min	fg-a	3fg-a	ft-a	reb	ast	pf	tp			
McČarthy	35	5-14	3-4	3-6	3	1	5	16			
Bennett	25	1-2	0-1	2-2	2	1	5	4			
Macaulay	24	1-8	0-0	0-0	8	0	4	2			
Peddy	38	8-16	4-6	1-4	4	4	0	21			
Wallace	30	3-10	1-2	2-2	1	2	2	9			
Williams	14	0-2	0-0	0-0	0	0	2	0			
Connelly	4	0-0	0-0	0-0	0	0	1	0			
Works	1	0-0	0-0	0-0	0	0	0	0			
Brinkley	1	0-0	0-0	0-0	0	0	0	0			
Thames	28	4-9	0-0	4-11	14	1	0	12			
Team					2						
Totals	200	22-61	8-13	12-25	34	9	19	64			

Notre Dame (77)										
Player	min	fg-a	3fg-a	ft-a	reb	ast	pf	tp		
Peters	32	8-13	0-0	1-5	12	3	5	17		
Bruszewski	20	2-4	0-0	8-8	6	2	4	12		
Diggins	39	6-13	2-3	1-3	2	7	3	15		
Novosel	34	4-9	3-3	6-8	1	0	2	17		
Mallory	35	2-6	0-4	0-1	2	6	3	4		
Badway	1	0-0	0-0	0-0	0	0	0	0		
Achonwa	20	5-7	0-0	0-0	8	1	1	10		
Miller	8	1-1	0-0	0-0	3	0	2	2		
Turner	9	0-1	0-1	0-0	1	2	0	0		
Forr	1	0-0	0-0	0-0	0	0	0	0		
Braker	1	0-0	0-0	0-0	0	0	0	0		
Team					7					
Totals	200	28-54	5-11	16-25	42	21	20	77		
Temple Notre Dame	•	29 35 41 36		64 77						

FG Pct: Temple 36.1, Notre Dame 51.9. <u>3-PT FG Pct</u>: Temple 61.5, Notre Dame 45.5. FT Pct: Temple 48.0, Notre Dame 64.0. Turnovers: Temple 15, Notre Dame 19. Blocked Shots: Temple 1, Notre Dame 7 (Peters, Diggins 2). <u>Steals</u>: Temple 12 (McCarthy, Peddy, Thames 2), Notre Dame 9 (Peters, Diggins, Novosel 2). Attendance: 1,567.

NOTES: Notre Dame advances to the NCAA Sweet 16 for the ninth time in program history, all in the past 15 seasons (1996-97 to present), as well as the third time in four years ... the Fighting lish improve to 9-5 (.643) all-time in NCAA Championship second-Championship, 6-2 (750) as a No. 2 seed and 18-5 (783) as a higher seed ... Notre Dame recorded its 28th victory of the season and combined with the 27 victories by the Fighting Irish men's basketball team, it gives Notre Dame more combined basketball wins in one season (55) than any other campaign in school his-tory (the previous record was 54, set in 2000-01 ... Notre Dame shot better than 50 percent from the floor on Monday, the third time in the past five NCAA tournament games the Fighting Irish have topped the 50-percent mark (and 17th time this season) the Fighting Irish dished out 21 assists, tying for the fourth-most helpers by a Notre Dame squad in an NCAA Championship contest and most in exactly one year (25 vs. Cleveland State on March 21, 2010, at Purcell Pavilion) ... Notre Dame had five double-digit scorers for the fifth time this season (5-0 record) and first time in an NCAA tournament game since March 30, 2001, in a 90-75 win over Connecticut at the NCAA Women's Final Four in St. Louis . Notre Dame set a new school record with 454 steals this season, topping last year's mark of 450 thefts ... Notre Dame handed out at least 20 assists for the 14th time this season ... Natalie Novosel tied a Notre Dame NCAA Championship record by going 3-for-3 from the three-point line, a feat first managed by Charel Allen against Oklahoma on March 25, 2008 (second round game at West afayette, Ind.) ... Becca Bruszewski went a perfect 8-for-8 at the foul line, tying the third-best free throw shooting performance in Notre Dame's NCAA tournament history, with Allen the last to do better from the charity stripe (12-for-12 from Oklahoma in 2008) . Devereaux Peters recorded her eighth double-double of the season (first in NCAA Championship play) ... Peters' 12 rebounds are the most by a Notre Dame player in an NCAA Championship game since March 23, 2008, when Ashley Barlow had 12 boards against SMU (first round game in West Lafayette, Ind.) ... the Fighting Irish move to 3-2 all-time against Temple and have won 14 consecutive games against Atlantic 10 Conference opponents - 69-18 (793) all-time against Ha A-10, including a 37-10 (.787) mark away from South Bend ... the Fighting Irish are 3-0 all-time against A-10 teams in the NCAA Championship ... Notre Dame is 5-1 (833) all-time when wearing its alternate white/green uniforms in the NCAA Championship.



#9/7 Notre Dame 78, #21/20 Oklahoma 53 NCAA Dayton Regional — Semifinal March 26, 2011

University of Dayton Arena (Dayton, Ohio)

Oklahoma (53)								
Player	min	fg-a	3fg-a	ft-a	reb	ast	pf	tp
Roethlisberger	30	Ĩ-3	0-1	0-0	3	2	4	Ż
Robinson	39	6-16	0-0	4-4	3	5	4	16
Griffin	34	9-10	0-0	0-2	3	1	3	18
Ellenberg	31	4-13	1-4	0-0	0	0	2	9
Hand	39	2-10	0-5	2-2	8	5	1	6
Hook	3	0-1	0-1	0-0	0	0	0	0
Hartman	12	0-1	0-0	0-0	0	0	1	0
McFarland	12	1-1	0-0	0-1	4	1	2	2
Team					3			
Totals	200	23-55	1-11	6-9	24	14	17	53

Notre Dame (78) Player min 3fg-a ft-a reb ast fg-a pf tp Peters 29 6-8 0-0 5-6 13 4 2 17 16 0-0 0-1 3 4 Bruszewski 2-3 2 7 7 37 30 1-7 0-3 3-5 4-4 0-0 6 15 1 Diggins 12 3 2 0 2 0 2 0 6-15 Novosel 1 34 4 Mallory 7-14 6-10 0-0 2 0 2 2 0 20 1 26 0-0 4-7 2-3 0-0 2-4 0 0-0 Badway 0-0 0-0 Achonwa 8 3 1 Miller 18 7 2-3 6 0 Turner 0-0 0-0 0-0 0-0 0-0 0-0 0 0 0 0 Forr Braker 0-2 0-0 0-0 0 0 0 0 Team 200 28-59 9-18 13-18 47 24 13 78 Totals Oklahoma 17 36 Ξ 53 78 34 44 Notre Dame

FG Pct: Oklahoma 41.8, Notre Dame 47.5. 3-PT FG Pct: Oklahoma 9.1, Notre Dame 50.0. FT Pct: Oklahoma 66.7, Notre Dame 72.2. Turnovers: Oklahoma 24, Notre Dame 24. Blocked Shots: Oklahoma 3 (Griffin 2), Notre Dame 4 (Peters 3). Steals: Oklahoma 7 (Robinson, Hand 3), Notre Dame 14 (Peters 4). Attendance: 8,867.

NOTES: Notre Dame advances to the third NCAA Elite Eight in school history, and first since 2001 ... the Fighting Irish improve to 3-6 (333) all-time in Sweet 16 games, with this marking Notre Dame's largest margin of victory ever in an NCAA Championship game at the regional semifinal round or later ... Notre Dame rises to 17-2 (.895) all-time in NCAA Championship play when holding its opponent to 60 points or fewer ... the Fighting Irish have scored 70 points or more in eight of their last 10 NCAA Championship games ... Notre Dame is 30-16 (.652) all-time in the NCAA Championship games ... Notre Dame is 17-4 (.810) all-time when playing in the city of Dates ... the Fighting Irish the view of Dates ... the fighting inthe city of Dates ... the fighting inthe city of Dates ... the fighting in the city of Dates ... the fighting inthe city of Dates ... the fighting link here to 2.2 in the fighting the city of Dates ... the fighting link here to 2.2 in the fighting the city of Dates ... the fighting link here to 2.2 in the fighting link here to 2

... Notre Dame is 17-4 (.810) all-time when playing in the city of Dayton ... the Fighting Irish rise to 3-2 in their abbreviated series with Oklahoma, with Saturday's margin easily the largest by either side in the series ... OU's 53 points were the fewest allowed by Notre Dame in the series ... the Sooners were the sixth Top 25 team Notre Dame has defeated this season (6-7 record), and the fourth Top 25 win by 20 points or more ... the Fighting Irish rise to 9-11 (.450) all-time against current Big 12 Conference teams, including a 7-10 (.412) record away from South Bend and a 5-2 (.714) record in the NCAA Championship the Eichting Irish the their concent to 20 points or feavor in

... the Fighting Irish held their opponent to 20 points or fewer in the first half for the ninth time this season, and first since Feb. 26, when Cincinnati had 20 first-half points at Purcell Pavilion ... Oklahoma's 17 first-half points were the fewest Notre Dame has ever allowed in first half of a tournament game ... the Fighting Irish posted their 15th 20-assist game of the season ... Notre Dame's .857 assist percentage on its field goals (24 assists on 28 baskets) was its best ever in an NCAA tournament game ... Notre Dame set a program record for NCAA tournament games... Notre Dame set a program record for NCAA tournament games. Notre Dame player in ANY game since Nov. 29, 2008 ... Mallory's season-high 20 points made her the fifth different Notre Dame player to score 20 points in a game this year ... Skylar Diggins dished out a career-high 12 assists, the most ever recorded by a Fighting Irish player in the NCAA tournament, and the most by a Notre Dame player in ANY game since Jan. 2, 2000 ... Devereaux Peters recorded her second consecutive double-double in this year's NCAA Championship (as well as her ninth of the season and 10th of her career), the first Fighting Irish player with multiple double-doubles in the NCAA tournament since 2004 ... Notre Dame shot better than 45 percent from the field for the 27th time this season, while recording double-digit steals for the 25th time the is season, while recording double-digit steals for the 25th time this season.





2010-11 Box Scores



#9/7 Notre Dame 73, #4 Tennessee 59 NCAA Dayton Regional — Final March 28, 2011 University of Dayton Arena (Dayton, Ohio)



Tennesse	e (59)							
Player	min	fg-a	3fg-a	ft-a	reb	ast	pf	tp
Johnson	24	4-9	0-0	4-6	14	2	5	12
Stricklen	33	6-14	1-4	0-0	6	1	1	13
Brewer	8	0-2	0-0	0-0	3	1	1	0
Simmons	19	1-11	0-5	0-0	1	1	3	2
Spani	28	4-9	3-6	2-2	7	1	2	13
Williams	20	2-9	0-1	1-2	2	2	1	5
Bjorklund	19	0-4	0-2	1-2	1	1	3	1
Avant	4	0-1	0-1	0-0	0	0	0	0
Manning	16	0-2	0-0	0-0	4	0	1	0
Baugh	18	3-4	0-0	2-3	5	0	2	8
Cain	11	2-2	0-0	1-2	0	2	1	5
Team					3			
Totals	200	22-67	4-19	11-17	46	11	20	59
Notre Dam		29 44	-	73				
Tennessee		24 35	_	59				

FG Pct: Notre Dame 44.6, Tennessee 32.8. <u>3-PT FG Pct</u>: Notre Dame 45.5, Tennessee 21.1. FT Pct: Notre Dame 81.8, Tennessee 64.7. <u>Turnovers</u>: Notre Dame 16, Tennessee 19. <u>Blocked</u> <u>Shots</u>: Notre Dame 1, Tennessee 0. <u>Steals</u>: Notre Dame 11 (Diggins 4), Tennessee 8 (Johnson 3). <u>Technical Foul</u>: Cain (UT). <u>Attendance</u>: 5,708.

NOTES: Notre Dame advances to its third NCAA Women's Final Four, adding to previous trips in 1997 and 2001 ... Notre Dame is the 17th school to earn three trips to the NCAA Women's Final Four in its 30-year history, as well as the second BIG EAST school (along with Connecticut) and second school from the state of Indiana (along with Purdue) ... now 3-0 all-time in NCAA regional finals, the Fighting Irish posted their largest win in a regional final ... Notre Dame head coach Muffet McGraw is the ninth active MCAA Divisional coach bat halo was to see the thore final course NCAA Division I coach to take her team to three Final Fours ... the Fighting Irish registered their 30th win of the season, the third time in school history they have reached that milestone following their previous two Final Four seasons (31-7 in 1996-97; 34-2 in 2000-01) ... the win was the fourth all-time for Notre Dame against an opponent ranked in the top five of the AP poll — the other three wins all came against Connecticut (twice in 2000-01, once in 2003-04) ... the 14-point margin was the largest for the Fight-ing Irish against an AP Top 10 squad since Jan. 23, 2005, when Notre Dame downed No. 6 Rutgers, 63-47 at Purcell Pavilion Notre Dame is 7-7 against ranked opponents this season ... the Fighting Irish earned their first victory in 21 tries against Tennessee, ending their longest active series losing streak ... Notre Dame held UT to a series-low 59 points, while the Fighting Irish logged their second-best point total against the Lady Vols ... the Fighting Irish are 11-31 (262) against the Southeastern Conference, but here series for comparing SCC and a series of the second best point total against the Southeastern Conference, but here series for a series of the second best point total against the Southeastern Conference, but here series for a series of the second best point for a sec have split their last 16 games against SEC opponents ... Notre Dame is 3-4 all-time against the SEC in the NCAA Championship, with two of those wins coming in regional title games (2001 vs. Vanderbilt, 2011 vs. Tennessee), and the third in the Sweet 16 (1997 regional semifinal vs. Alabama)... the Fighting Irish improve (.90) record as a No. 2 seed ... Notre Daw rises to 18-2 (.900) all-time in NCAA championship action when holding its opponents to 60 points or fewer, a ledger that includes three of four games in this year's tournament ... Notre Dame broke out its alternate green road uniforms, evening its all-time record in the NCAA tournament at 7-7 in the greens ... the Fighting Irish are 18-4 (.818) all-time when playing in the city of Dayton ... Skylar Diggins became the 28th member of Notre Dame's 1,000-Point Club and is just the second Fighting Irish player to score 1,000 points before the end of her sophomore season ... Diggins hit the 1,000-point mark in her 72nd career game, tying for the fourth-fastest run to a grand in program history ... Diggins was named the NCAA Dayton Regional Most Outstanding Player ... Becca Bruszewski and Natalie Novosel joined Diggins on the NCAA Dayton Regional All Tourparent Lores NCAA Davton Regional All-Tournament Team.



#9/7 Notre Dame 72, #1 Connecticut 63 NCAA Women's Final Four – National Semifinal April 3, 2011 Conseco Fieldhouse (Indianapolis, Ind.)

Conseco i leidilouse (indianapolis, ind

Notre Dan	ne (72	2)						
Player	min	fg-a	3fg-a	ft-a	reb	ast	pf	tp
Peters	34	3-8	0-0	2-3	7	0	2	8
Bruszewski	25	1-6	0-0	0-2	8	1	4	2
Diggins	39	10-14	2-4	6-6	4	6	1	28
Novosel	25	8-13	1-1	5-7	4	0	3	22
Mallory	35	3-6	1-3	1-2	4	1	2	8
Achonwa	22	2-4	0-0	0-2	4	1	1	4
Miller	3	0-0	0-0	0-0	0	0	0	0
Turner	17	0-1	0-0	0-0	1	1	0	0
Team					7			
Totals	200	27-52	4-8	14-22	39	10	13	72

Connecticut (63)

Connectiv	Jur 100							
Player	min	fg-a	3fg-a	ft-a	reb	ast	pf	tp
Moore	40-	14-30	5-13	3-7	8	2	1	36
Faris	39	2-6	0-2	0-0	7	5	4	4
Dolson	25	2-4	0-0	3-4	4	2	4	7
Hayes	33	2-7	0-1	0-0	2	3	3	4
Hartley	40	4-10	1-2	1-2	1	3	3	10
Dixon	23	1-2	0-0	0-0	2	1	4	2
Buck	0+	0-0	0-0	0-0	0	0	0	0
Team					3			
Totals	200	25-59	6-18	7-13	27	16	19	63
Notre Dam Connecticu		26 46 32 31	Ξ	72 63				

FG Pct: Notre Dame 51.9, Connecticut 42.4. <u>3-PT FG Pct</u>: Notre Dame 50.0, Connecticut 33.3. <u>FT Pct</u>: Notre Dame 63.6, Connecticut 53.8. <u>Turnovers</u>: Notre Dame 16, Connecticut 12. <u>Blocked Shots</u>: Notre Dame 1, Connecticut 3. <u>Steals</u>: Notre Dame 6 (Bruszewski, Diggins, Mallory 2), Connecticut 9 (Moore 4). <u>Attendance</u>: 16,421.

NOTES: Notre Dame will play for the NCAA national championship for the second time, matching its 2001 Final Four feat by knocking off top-ranked Connecticut to make the title game ... the Fighting Irish are the first team in NCAA Championship history to defeat Connecticut and Tennessee in the same tournament, and the earns its third all-time victory over a No. 1 team, adding to its two wins over Connecticut in 2001 ... the Fighting Irish also post their second consecutive win over a top-five opponent after having three such victories in their first 33 seasons of existence ... Notre Dame has not led at halftime in any of the three NCAA national semifinal games in its history ... Notre Dame rallied from a halftime deficit to win for the third time this season, mst recently doing so in the BIG EAST Championship semifinal on March 7 in Hartford, Conn. (trailed DePaul 31-27; won 71-67) ... the Fighting Irish snap a series-long 12-game losing streak to Connecticut, earning their fifth all-time win over the Huskies in 33 meetings (two have come in as many NCAA Women's Final Four contests) ... Notre Dame records its 31st win of the season, tying the 1996-97 squad for the second-most victories in school history (that club went 31-7, while the 2000-01 seniors had 109 victories in their four-year career) ... Notre Dame shot better than 50 percent from the field for the 18th time this season, and made better than 45 percent of its shots for the 28th time this year ... Notre Dame won the rebounding battle for the 32nd time this season, doing so by a double-digit margin for 17th time ... the Fighting Irish set a new school record with 2,934 points, eclipsing the old mark of 2,882 points set in 1996-97 ... Notre Dame tide aschool record by playing its 38th game of the season, amark first established in 1996-97 ... Skylar Diggins' season-high 28 points weren't even the most she has scored in an NCAA tournament game (career-high 31 points vs. Vermont in 2010 second round game at Purcell Pavilion), but she did Katryna Gaither



Head Coach Muffet McGraw

24th season at ND (556-210, .726) • 29th season overall (644-251, .720)

"If we searched for an entire year, I don't think we would find anyone better suited for our program."

With those words, former Notre Dame athletics director **Gene Corrigan** announced the hiring of **Muffet McGraw** as the third head coach of the Irish women's basketball program on May 18, 1987. Corrigan may not have realized it at the time, but he also ushered in an era of unparalleled success in women's basketball at Notre Dame, brought to life on the shoulders of a 5-foot-6 dynamo who accepts nothing less than the very best from herself, her players and her program.

Ask anyone familiar with women's basketball about McGraw and her Notre Dame program and inevitably, you'll hear the same two words — consistency and excellence. And it's no wonder, when you consider what McGraw and the Irish have achieved in the past 24 seasons:

- The 2001 NCAA Championship, defeating Purdue in the title game, 68-66. McGraw is one of only eight active Division I coaches to guide her team to a national title.
- Three trips to the NCAA Women's Final Four (1997, 2001 and 2011). McGraw is one of just nine active Division I coaches to lead her team to three Women's Final Four appearances.
- Nine NCAA Sweet 16 trips, all in the past 15 seasons (1997-2011). The Irish are one of only eight programs in the nation that can make that claim.
- 21 seasons with 20-or-more victories, including 17 in the past 18 years (1993-2011). Notre Dame also has posted eight 25win seasons and three 30-win campaigns in the past 15 years (1997-2011).
- 18 NCAA Tournament appearances, including a current string of 16 consecutive NCAA Tournament berths. During this current streak (1996-2011), Notre Dame has won at least one NCAA postseason game 14 times.
- 74 wins over ranked opponents, including 63 in the past 13 seasons alone (1998-2011). In addition, 23 of those wins have come against top-10 opponents.
- 216 appearances in the Associated Press Top 25 poll, putting McGraw 13th among active Division I coaches and 22nd alltime on that list (through final 2010-11 poll). Notre Dame also has spent 103 weeks ranked among the top 10 teams in the nation, all in the past 13 seasons (1997-2011).
- 13 top-four finishes in the BIG EAST Conference during Notre Dame's first 16 years in that league (1995-96 through 2010-11). The Fighting Irish also won a share of the 2001 BIG EAST regular-season title.
- 15 consecutive top-20 recruiting classes, dating to the incoming class of 1997. Notre Dame is one of just three programs in the nation that owns an active streak of that length.
- Ranks among the top 20 active NCAA Division I coaches with 644 career wins (reaching the 600-win milestone on Jan. 19, 2010, at Louisville in her 839th game, at the time tying for 10th-fastest to 600 wins in Division I history) and a .720 all-time winning percentage.
- One of only six coaches in the 124-year history of Fighting Irish athletics to win 500 games at Notre Dame, joining fencing's Michael DeCicco and Yves Auriol, tennis/wrestling coach Tom Fallon and baseball's Jake Kline and Paul Mainieri.
- Far and away the winningest basketball coach (men's or women's) in school history, with noted men's skipper **Richard** "Digger" Phelps second on that list (393 wins).
- A perfect 100-percent graduation rate for all players entering the program since 1987 who have completed their athletic and academic eligibility at Notre Dame (a spotless 62-for-62 success rate). The Irish have posted a perfect 100-percent NCAA Graduation Success Rate (GSR) score in each of the past four years, and they are one of only five programs in the country to combine a perfect GSR score with a trip to the NCAA Sweet 16 twice within the past three seasons (2008 and 2010).

Add it all up and you have the framework for a Hall of Fame career. And, on July 10, 2010, that's exactly what McGraw became, as she was named to the six-person Women's Basketball Hall of Fame Class of 2011. McGraw officially will become the Hall's first Notre Dame representative when she is inducted during Enshrinement Weekend activities June 10-12, 2011, in Knoxville, Tenn.

Still, with all of those accomplishments in hand, McGraw has shown no signs of slowing down any time soon. In July 2008, the veteran head coach signed a contract extension that will keep her patrolling the Irish sidelines through the 2014-15 campaign.

"For more than 20 years, Muffet has led our program with integrity and passion, and, of course, to much success," said **Rev. John I. Jenkins, C.S.C.**, Notre Dame's president. "As we look forward to many more years together, I am confident that the excellence she has achieved on and off the court will continue."

Under McGraw's guidance, the past 16 seasons (1995-96 to 2010-11) have been the most successful in Notre Dame's history. The Irish have compiled an impressive 397-130 (.753) record, including a sparkling 201-63 (.761) regular-season mark in BIG EAST play, the second-best winning percentage in league history. Notre Dame also has averaged nearly 25 victories per year during that span, with three 30-win seasons and eight 25-win campaigns to its credit. The Irish have won at least one NCAA Tournament game 14 times in the past 16 years, advancing to the Sweet 16 nine times (1997, 1998, 2000, 2001, 2003, 2004, 2008, 2010, 2011), the Final Four three times (1997, 2001 and 2011), the NCAA national championship twice (2001 and 2011) and winning the 2001 NCAA title.

Success for McGraw also has meant coaching great players. During her illustrious career, the Notre Dame skipper has coached 13 All-Americans, including 2001 consensus National Player of the Year **Ruth Riley**. She also has worked with five players who have been selected for USA Basketball National Teams, with those players going on to win a total of nine medals (highlighted by Riley's gold with the '04 U.S. Olympic Team). In addition, McGraw has coached 24 players who have earned all-conference recognition a total of 51 times, including 18 first-team picks who have been chosen a total of 30 times, and has helped shape several other national award winners, namely two Frances Pomeroy Naismith award recipients (**Niele Ivey** in 2001, **Megan Duffy** in 2006) and 2002 United States Basketball Writers Association (USBWA) National Freshman of the Year **Jacqueline Batteast**.

Another sign of McGraw's success has been her ability to prepare her players for the next level. No less than 21 Notre Dame cagers have gone on to play professionally (domestically or overseas), including nine who either have been drafted or signed as free agents with WNBA teams. The past decade has seen the greatest influx of Irish talent into the WNBA, with seven Notre Dame players having been selected in the league's annual draft since 2001. Four of those players — Riley, Ivey, **Kelley Siemon** and **Ericka Haney** — were starters on the '01 Irish NCAA championship team, and five of the recent Irish WNBA draftees (Riley, Ivey, **Batteast**, Duffy and **Charel Allen**) earned All-America status during their careers at Notre Dame.

Dedicated to helping grow and further the sport in any way possible, McGraw has groomed 10 of her former players and/or assistant coaches who currently are serving as coaches at either the high school or college level. Of those 10 proteges, five presently are Division I head coaches — 1988 Notre Dame graduate **Sandy Botham** (Wisconsin-Milwaukee), 1997 Notre Dame graduate and the school's all-time leading scorer **Beth** (**Morgan**) **Cunningham** (Virginia Commonwealth), **Bill Fennelly** (Iowa State), **Kevin McGuff** (Xavier) and 1991 Notre Dame graduate **Coquese Washington** (Penn State). McGuff and Washington (along with current Irish associate coach **Carol Owens**) comprised McGraw's assistant coaching staff on the 2001 Irish NCAA national championship squad, while McGuff and Owens also were on staff for Notre Dame's run to the 1997 NCAA Final Four.

A native of West Chester, Pa., McGraw received her bachelor's degree in sociology from Saint Joseph's University (Pa.) in 1977. Following graduation, she coached for two seasons at Philadelphia's Archbishop Carroll High School (50-3 record) and two more at her alma mater as an assistant coach under **Jim Foster** (now the head coach at Ohio State). In 1982, McGraw was named head coach at Lehigh University, her teams finishing 88-41 (.683) during her five-year tenure.

McGraw and her husband, **Matt**, celebrated their 33rd wedding anniversary in 2010 and make their home in Granger, Ind. They are the proud parents of 20-year-old son **Murphy**, who is a junior at Indiana University.



Women's Basketball Hall of Fame, 2011 Consensus National Coach of the Year, 2001

Naismith National Coach of the Year Finalist, 1997, 1998, 2001, 2005

Conference Coach of the Year, 1983, 1988, 1991, 2001

NCAA National

Champion, 2001

NCAA Final Four 1997, 2001, 2011

NCAA Tournament 1992, 1994, 1996-2011

NIT 1989, 1991, 1995

<u>NOTE</u>: McGraw's complete bio, including year-by-year records/ results can be found on 64-69 of this year's Notre Dame women's basketball media guide.



#2 • Veronica Badway

Guard • 5-7 • Jr.-SQ • Pittsburgh, Pa. (Fox Chapel Area HS)

Overview

- Officially added as a walk-on player during preseason.
- Gritty, hard-working guard who adds depth to Notre Dame roster.
- Cerebral player who makes significant contributions during practices and games.
- Nickname is "V".

Career Highs

Points
last vs. SE Missouri St. (1/2/11)
Rebounds
vs. IUPUI (11/26/10)
AssistsNone
Field Goals 1 (2)
last vs. SE Missouri St. (1/2/11)
Field Goal Attempts
vs. IUPUI (11/26/10)
3-Point Field Goals 1 (2)
last vs. SE Missouri St. (1/2/11)
3-Point Field Goal Att. 1 (2)
last vs. SE Missouri St. (1/2/11)
Free Throws 1
vs. Morehead State (11/15/10)
Free Throw Attempts 2
vs. Morehead State (11/15/10)
Steals 1
vs. Morehead State (11/15/10)
Blocked ShotsNone
Minutes Played
vs. i0F01 (11/20/10)

Miscellaneous

Double-doubles 0	
Double-figure scoring games 0	
20-point games0	
Double-figure rebound games 0	
5-assist games 0	
5-steal games 0	

High School

- Three-year starter and two-year captain at Fox Chapel Area High School in Pittsburgh, Pa.
- Averaged 9.0 points, 7.0 assists, 3.0 rebounds and 3.0 assists per game as a senior in 2007-08, leading team to the first WPIAL Class 4A sectional title.
- Played in the A-K Valley Cager Classic (all-star game) following her senior season.
- Also played for a trio of successful AAU programs in western Pennsylvania — Pennsylvania Hoopstars, Pittsburgh Press and SMAC PA Elite.
- National Honor Society member who graduated as a senior scholar and was among the top five percent in her graduating class.

Personal Data

- Born June 4, 1990, in Pittsburgh, Pa. ... second of four children (older brother Aaron, younger brother Blaise and younger sister Gabriella) born to Andrea and David Badway ... father is a 1978 graduate of Notre Dame.
- One of three Pennsylvania residents on this year's Fighting Irish roster, joining freshman guard Kayla McBride (Erie) and fellow walk-on, senior forward Mary Forr (Altoona).
- Enrolled in the Mendoza College of Business, as an accounting major ... dean's list honoree each semester ... recipient of Notre Dame Accountancy Excellence Scholarship ... member of Notre Dame's Beta Alpha Psi international honorary society (accounting/finance).

 Only the second Fighting Irish player ever to wear No. 2, following in the footsteps of two-time honorable mention All-America guard (and Monessen, Pa., native) Charel Allen.

- Made college debut late in season opener vs. New Hampshire, hitting a three-pointer and grabbing a rebound in four minutes.
- Also played four minutes against Morehead State, converting 1-of-2 free throws and adding a steal.
- Connected on a three-pointer during a home rout of Southeast Missouri State.

Bauway's	Galeei																								
Year	GP	GS	Min	Avg	FG	FGA	Pct	3FG	FGA	Pct	FT	FTA	Pct	Off	Def	Tot	Avg	PF	FO	Ast	то	Blk	Stl	Pts	Avg
2010-11	16	0	43	2.7	2	12	.167	2	2	1.000	1	2	.500	1	2	3	0.2	1	0	0	4	0	1	7	0.4
TOTAL	16	0	43	2.7	2	12	.167	2	2	1.000	1	2	.500	1	2	3	0.2	1	0	0	4	0	1	7	0.4
		-																							
Badway's		⁻ Stati	stics -	— NCAA	\ Chan	npionshi	-									-						-			
		Stati GS	stics - Min	– NCAA Avg	A Chan FG	ipionsh i FGA	-	3FG	FGA	Pct	FT	FTA	Pct	Off	Def	Tot	Avg	PF	FO	Ast	то	Bik	Stl	Pts	Avg
Badway's	Career			-			ip	3FG 0	FGA 0	Pct .000	FT	FTA 0		Off 0	Def 0	Tot 0	Avg	PF	FO 0	Ast 0	TO 0	Blk 0	Stl 0	Pts 0	Avg 0.0
Badway's Year	Career			-			ip Pct	3FG 0 0	FGA 0 0		-	FTA 0 0	Pct	Off 0 0	Def 0 0	Tot 0 0		PF 0 0	FO 0 0	Ast 0 0	TO 0 0	Blk 0 0	Stl 0 0	Pts 0 0	

Badway Game-by-Ga	me																							
Opponent	Date	GS	Min	FG	FGA	Pct	3FG	FGA	Pct	FT	FTA	Pct	Off	Def	Tot	Avg	PF	FO	Α	то	Blk	Stl	Pts	Avg
NEW HAMPSHIRE	11/12/10		4	1	1	1.000	1	1	1.000	0	0	.000	0	1	1	1.0	0	0	0	1	0	0	3	3.0
MOREHEAD STATE	11/15/10		4	0	0	.000	0	0	.000	1	2	.500	0	0	0	0.5	1	0	0	0	0	1	1	2.0
IUPUI	11/26/10		6	0	3	.000	0	0	.000	0	0	.000	1	1	2	1.0	0	0	0	1	0	0	0	1.3
WAKE FOREST	11/27/10		2	0	1	.000	0	0	.000	0	0	.000	0	0	0	0.8	0	0	0	0	0	0	0	1.0
BUTLER	11/28/10		1	0	0	.000	0	0	.000	0	0	.000	0	0	0	0.6	0	0	0	0	0	0	0	0.8
PURDUE	12/05/10		0	0	0	.000	0	0	.000	0	0	.000	0	0	0	0.5	0	0	0	0	0	0	0	0.7
CREIGHTON	12/11/10		2	0	1	.000	0	0	.000	0	0	.000	0	0	0	0.4	0	0	0	0	0	0	0	0.6
at Valparaiso	12/20/10		3	0	0	.000	0	0	.000	0	0	.000	0	0	0	0.4	0	0	0	0	0	0	0	0.5
SE MISSOURI ST	01/02/11		5	1	1	1.000	1	1	1.000	0	0	.000	0	0	0	0.3	0	0	0	1	0	0	3	0.8
at Marquette	01/05/11		1	0	0	.000	0	0	.000	0	0	.000	0	0	0	0.3	0	0	0	0	0	0	0	0.7
LOUISVILLE	01/12/11		1	0	0	.000	0	0	.000	0	0	.000	0	0	0	0.3	0	0	0	0	0	0	0	0.6
at Pittsburgh	01/15/11		5	0	2	.000	0	0	.000	0	0	.000	0	0	0	0.3	0	0	0	0	0	0	0	0.6
ST. JOHN'S	01/23/11		3	0	1	.000	0	0	.000	0	0	.000	0	0	0	0.2	0	0	0	0	0	0	0	0.5
SETON HALL	02/08/11		3	0	1	.000	0	0	.000	0	0	.000	0	0	0	0.2	0	0	0	0	0	0	0	0.5
CINCINNATI	02/26/11		2	0	1	.000	0	0	.000	0	0	.000	0	0	0	0.2	0	0	0	1	0	0	0	0.5
vs Temple	03/21/11		1	0	0	.000	0	0	.000	0	0	.000	0	0	0	0.2	0	0	0	0	0	0	0	0.4
vs Oklahoma	03/26/11		1	0	0	.000	0	0	.000	0	0	.000	0	0	0	0.2	0	0	0	0	0	0	0	0.4
Totals		0	44	2	12	.167	2	2	1.000	1	2	.500	1	2	3	0.2	1	0	0	4	0	1	7	0.4



Career Highs

vs. Vermont (3/23/10) Rebounds11 vs. Gonzaga (12/29/10) Assists..... 12 vs. Oklahoma (3/26/11) Field Goals 13 vs. Vermont (3/23/10) Field Goal Attempts... 21 (2) last vs. UCLA (11/18/10) 3-Point Field Goals 4 (4) last vs. Tennessee (3/28/11) 3-Point Field Goal Att. 9 at Syracuse (1/30/10) Free Throws 10 (2) last at DePaul (2/26/11) Free Throw Attempts..... 13 at DePaul (2/26/11) Steals 7 vs. Vermont (3/23/10) Blocked Shots...... 3 vs. San Diego St. (11/26/09) Minutes Played 47 vs. UCLA (11/18/10)

Miscellaneous

Double-doubles 2
Double-figure scoring games 55
20-point games14*
Double-figure rebound games 2
5-assist games 28
5-steal games5
* - includes one 30-point game

#4 • Skylar Diggins

Guard • 5-9 • So.-1V • South Bend, Ind. (Washington HS)

Did You Know?

- 2011 State Farm All-American
- 4 Received NCAA waiver to participate in the inaugural ESPNW Retreat Sept. 30-Oct. 1, 2010, in La Jolla, Calif. ... took part in panel discussion entitled "The Future: The Journey To Becoming A World-Class Athlete," joining 16-yearold snowboard phenom Maddy Schaffrick and USA Hockey forward Kendall Coyne for the session ... some other notable female sports figures who participated in the ESPNW Retreat included 39-time Grand Slam tennis champion and women's sports pioneer Billie Jean King; Olympic gold medalists Jennie Finch (softball), Julie Foudy (soccer) and Shannon Miller (gymnastics); champion boxer Laila Ali (daughter of the legendary Muhammad Ali) and ESPN anchor/1983 Notre Dame graduate Hannah Storm.
- Shows tremendous all-around talent with 17 career "5-5-5" games, including a team-high nine this season.

Honors & Awards

See page 9 of game notes.

2010-11 Highlights

- Ranks second on team in scoring (14.8 ppg), tops in assists (4.8 apg) and third in steals (1.9 spg).
- Second player in school history to reach 1,000-point mark before end of sophomore season (Beth Morgan - 1,000 points from 1993-95), currently ranking 25th in school history with 1,046 points.
- Collected 12 points, four assists and four steals in season opener against New Hampshire.
- Had game-high eight assists vs. Morehead State.
- Game-high 22 points and team-high five assists in career-best 47 minutes of 2OT loss vs. #15 UCLA.
 - Went for 18 points at #9/10 Kentucky.
- Posted a pair of seven-assist games during the WBCA ٠ Classic against IUPUI and Butler.
- Matched All-American Brittney Griner for game-high honors with 21 points (including 15 in a 17-2 second-half run that pulled Irish within six with 5:00 left) during a road defeat at #2/3 Baylor ... tied a career-best mark with a quartet of three-pointers ... added five assists and four steals against the Lady Bears.
- Scored all 14 of her points in the first half against Purdue ... also handed out a game-high six assists.
- Averaged 17.5 ppg, 5.5 apg and 2.5 spg while shooting .484 (15-of-31) from the floor during a two-game jaunt from Dec. 1-5 (Baylor and Purdue) to earn BIG EAST Honor Roll honors (Dec. 6).
- Scorched Creighton for game-high 18 points.
- Posted second career double-double in win over Gonzaga, pairing 19 points with career-best 11 rebounds and team-high five assists (second 5-5-5 game of season; 10th of career).
- Needed 19 minutes to log 18 points (7-8 FG) with seven assists against Southeast Missouri State.
- Had 16 points and five assists against #2 Connecticut. Scored 12 points (6-6 FT) while registering five assists
- and two steals vs. Louisville. Netted game-high 20 points (2-4 3FG) and recorded five
- assists and three steals to down Pitt.
- Poured in a game-high 22 points (8-10 FT) while posting six assists and two steals against #16/17 Georgetown.
- Stuffed stat sheet with six points, six rebounds and six assists to help down #RV/23 St. John's.
- Dropped in 13 points (5-6 FT) while grabbing six boards and two steals in win over Villanova.

- Posted eight points (4-4 FT), seven rebounds, five assists and five steals (first career "5-5-5-5" game) to help down #RV/25 Syracuse.
 - Put 17 points (9-12 FT) on the board at South Florida, while charting four rebounds and four assists.
- Drained 14 points (4-4 FG, 6-7 FT) while registering game-high six rebounds, seven assists and five steals (second career "5-5-5-5" game) against Seton Hall.
- Finished the game against Rutgers with 20 points (3-5 3FG), five rebounds and five assists, marking her sixth "5-5-5" game this season.
- Knocked down team-high 22 points (17 in first half) and grabbed four rebounds at #2 Connecticut ... 17 first-half points were most by UConn opposing individual this year, and (at the time) topped five UConn opposing teams' first-half outputs, including #3 Duke (15).
- Registered 10 points, seven rebounds and seven assists at #19/18 West Virginia.
- Good for 12 points, three boards, two assists, one block and two steals in the home court closer vs. Cincinnati.
- Closed out the regular season with team-high 18 points at #12/11 DePaul, putting her over the 900-point mark for her career ... also posted four rebounds, four assists and two steals.
- Opened the BIG EAST Championship with 14 points, three rebounds and four assists against Louisville.
- Had team-high 19 points, six rebounds and four assists in BIG EAST semifinal win over #9/13 DePaul.
- Dropped in 14 points against top-ranked Connecticut in BIG EAST final ... also recorded five rebounds, five assists, two blocks and two steals.
- Posted 20 points, four rebounds and three assists in the NCAA tournament opener at Utah.
- Had balanced effort in NCAA second-round win over Temple, recording 15 points, game-high seven assists, two blocks and two steals.
- Had career-high 12 assists in Sweet 16 win over #21/20 Oklahoma (most assists by ND player in NCAA tourney game, and most in any game since 1/2/00 - Niele Ivey vs. Marquette).
- Netted 24 points (9-17 FG, 4-8 3FG) in Elite Eight win over #4 Tennessee, adding four assists and game-high four steals.
- Refused to be stopped by #1 UConn and put season-high 28 points on board (10-14 FG, 6-6 FT) ... registered six assists and four rebounds to topple the Huskies ... doubled her point total from the previous ND-UConn matchup.

Diggins' Career Statistics — All Games

Year	GP	GS	Min	Avg	FG	FGA	Pct	3FG	FGA	Pct	FT	FTA	Pct	Off	Def	Tot	Avg	PF	FO	Ast	то	Blk	Stl	Pts	Avg
2009-10	35	30	1028	29.4	169	385	.439	35	100	.350	111	142	.782	48	95	143	4.1	80	0	112	97	23	90	484	13.8
2010-11	38	37	1187	31.2	195	449	.434	35	103	.340	137	189	.725	41	112	153	4.0	72	0	183	149	17	71	562	14.8
TOTAL	73	67	2215	30.3	364	834	.436	70	203	.345	248	331	.749	89	207	296	4.1	152	0	295	246	40	161	1046	14.3

Diggins' Career Statistics — NCAA Championship

Year	GP	GS	Min	Avg	FG	FGA	Pct	3FG	3FGA	Pct	FT	FTA	Pct	Off	Def	Tot	Avg	PF	FO	Ast	то	Blk	Stl	Pts	Avg
2009-10	3	3	98	32.7	18	39	.462	3	7	.429	9	11	.818	3	11	14	4.7	7	0	18	8	3	16	48	16.0
<u>2010-11</u>	5	5	186	37.2	33	69	.478	10	22	.455	17	22	.773	3	18	21	4.2	8	0	32	28	3	9	105	21.0
TOTAL	8	8	284	35.5	51	108	.472	13	29	.448	26	33	.788	6	29	35	4.4	15	0	50	36	6	25	153	19.1

Diggins Game-by-Ga	me																							
Opponent	Date	GS	Min	FG	FGA	Pct	3FG	FGA	Pct	FT	FTA	Pct	Off	Def	Tot	Avq	PF	FO	Α	то	Blk	Stl	Pts	Avg
NEW HAMPSHIRE	11/12/10	*	19	4	11	.364	0	1	.000	4	6	.667	2	0	2	2.0	1	0	4	3	0	4	12	12.0
MOREHEAD STATE	11/15/10	*	21	4	9	.444	0	1	.000	1	2	.500	2	1	3	2.5	1	0	8	2	0	2	9	10.5
UCLA	11/18/10	*	47	10	21	.476	0	4	.000	2	3	.667	0	1	1	2.0	4	0	5	6	0	3	22	14.3
at Kentucky	11/21/10	*	34	7	17	.412	0	2	.000	4	5	.800	0	3	3	2.3	4	0	1	6	1	1	18	15.3
IUPUI	11/26/10	*	22	2	6	.333	0	1	.000	3	5	.600	0	4	4	2.6	1	0	7	2	0	2	7	13.6
WAKE FOREST	11/27/10	*	29	3	9	.333	0	1	.000	5	7	.714	0	2	2	2.5	3	0	2	3	0	3	11	13.2
BUTLER	11/28/10	*	27	3	6	.500	0	2	.000	5	5	1.000	3	2	5	2.9	2	0	7	2	2	1	11	12.9
at Baylor	12/01/10	*	39	8	17	.471	4	7	.571	1	3	.333	0	1	1	2.6	1	0	5	7	0	4	21	13.9
PURDUE	12/05/10	*	34	7	14	.500	0	2	.000	0	0	.000	3	0	3	2.7	2	0	6	2	0	1	14	13.9
at Providence	12/08/10	*	29	5	11	.455	0	0	.000	0	1	.000	1	4	5	2.9	1	0	3	2	1	1	10	13.5
CREIGHTON	12/11/10	*	27	7	13	.538	2	3	.667	2	2	1.000	0	1	1	2.7	1	0	1	2	0	0	18	13.9
at Valparaiso	12/20/10	*	16	1	3	.333	1	3	.333	0	2	.000	0	2	2	2.7	0	0	5	1	0	2	3	13.0
vs Gonzaga	12/29/10	*	34	8	18	.444	3	4	.750	0	5	.000	2	9	11	3.3	2	0	5	8	0	0	19	13.5
vs Loyola Marymount	12/30/10	*	18	5	8	.625	0	0	.000	0	0	.000	2	1	3	3.3	2	0	2	2	1	0	10	13.2
SE MISSOURI ST	01/02/11	*	19	7	8	.875	0	1	.000	4	5	.800	1	3	4	3.3	1	0	7	2	0	2	18	13.5
at Marguette	01/05/11	*	27	3	13	.231	1	3	.333	2	2	1.000	1	4	5	3.4	3	0	4	3	0	1	9	13.3
CONNECTICUT	01/08/11	*	37	5	18	.278	0	4	.000	6	6	1.000	1	3	4	3.5	4	0	5	5	1	2	16	13.4
LOUISVILLE	01/12/11	*	30	3	7	.429	0	2	.000	6	6	1.000	0	2	2	3.4	1	0	5	4	1	2	12	13.3
at Pittsburgh	01/15/11	*	28	7	13	.538	2	4	.500	4	5	.800	1	3	4	3.4	3	0	5	4	0	3	20	13.7
GEORGETOWN	01/18/11	*	35	6	12	.500	2	5	.400	8	10	.800	1	3	4	3.5	3	0	6	3	0	2	22	14.1
ST. JOHN'S	01/23/11	*	27	2	6	.333	1	3	.333	1	2	.500	3	3	6	3.6	1	0	6	3	0	1	6	13.7
at Villanova	01/29/11	*	36	4	13	.308	0	1	.000	5	6	.833	2	4	6	3.7	1	0	4	4	0	2	13	13.7
SYRACUSE	02/01/11	*	31	2	9	.222	0	2	.000	4	4	1.000	1	6	7	3.8	3	0	5	4	0	5	8	13.4
at South Florida	02/05/11	*	35	4	10	.400	0	2	.000	9	12	.750	0	4	4	3.8	2	0	4	3	1	2	17	13.6
SETON HALL	02/08/11	*	25	4	4	1.000	0	0	.000	6	7	.857	0	6	6	3.9	1	0	7	4	0	5	14	13.6
RUTGERS	02/12/11	*	37	7	17	.412	3	5	.600	3	6	.500	3	2	5	4.0	2	0	5	2	0	0	20	13.8
at Connecticut	02/19/11	*	38	8	18	.444	2	4	.500	4	6	.667	2	2	4	4.0	3	0	1	5	0	1	22	14.1
at West Virginia	02/22/11	*	29	4	11	.364	1	1	1.000	1	4	.250	2	5	7	4.1	2	0	7	10	1	1	10	14.0
CINCINNATI	02/26/11		27	3	7	.429	0	1	.000	6	8	.750	1	2	3	4.0	3	0	2	2	1	2	12	13.9
at DePaul	02/28/11	*	36	4	10	.400	0	2	.000	10	13	.769	2	2	4	4.0	1	0	4	5	0	2	18	14.1
vs Louisville	03/06/11	*	37	4	10	.400	2	3	.667	4	6	.667	1	2	3	4.0	1	0	4	5	1	2	14	14.1
vs DePaul	03/07/11	*	35	6	15	.400	0	4	.000	7	9	.778	0	6	6	4.1	2	0	4	2	1	1	19	14.2
at Connecticut	03/08/11	*	36	5	16	.313	1	3	.333	3	4	.750	1	4	5	4.1	2	0	5	3	2	2	14	14.2
at Utah	03/19/11	*	35	7	18	.389	2	4	.500	4	7	.571	1	2	3	4.1	1	0	3	5	0	0	20	14.4
vs Temple	03/21/11	*	39	6	13	.462	2	3	.667	1	3	.333	0	2	2	4.0	3	0	7	8	2	2	15	14.4
vs Oklahoma	03/26/11	*	37	1	7	.143	0	3	.000	4	4	1.000	2	5	7	4.1	1	0	12	6	0	1	6	14.2
vs Tennessee	03/28/11	*	36	9	17	.529	4	8	.500	2	2	1.000	0	2	2	4.0	2	0	4	3	1	4	24	14.4
vs Connecticut	04/03/11	*	39	10	14	.714	2	4	.500	6	6	1.000	0	4	4	4.0	1	0	6	6	0	2	28	14.8
Totals		37	1187	195	449	.434	35	103	.340	137	189	.725	41	112	153	4.0	72	0	183	149	17	71	562	14.8



Rebounds 13

vs. New Hampshire (11/12/10)

Field Goals7

Field Goal Attempts... 11 (2)

3-Point Field Goals 1

3-Point Field Goal Att. 1

Free Throws 6

Blocked Shots.....2

Minutes Played 28

Double-doubles 1

Double-figure scoring games. 13

20-point games.....0

Double-figure rebound games .. 2

5-block games 0

5-assist games 1

Miscellaneous

vs. SE Missouri St. (1/2/11)

Free Throw Attempts

last vs. Connecticut (3/8/11)

at Valparaiso (12/20/10)

at Valparaiso (12/20/10)

at South Florida (2/5/11)

at South Florida (2/5/11)

vs. IUPUI (11/26/10)

vs. UCLA (11/18/10)

10

last at South Florida (2/5/11)

at Kentucky (11/21/10)

vs. Creighton (12/11/10)

Career Highs

#11 • Natalie Achonwa

Forward • 6-3 • Fr.-HS • Guelph, Ontario (St. Mary's Catholic)

Did You Know?

- ◆ Last name is pronounced "uh-CHAWN-wuh" ... nicknames are "Ace" (shortened version of last name and/or her jersey numbers) or "Canada".
- First international player in the 34-year history of the Notre Dame women's basketball program.
- Youngest player ever to suit up for Canadian Senior National Team, doing so at age 16 in September 2009.
 Held her own against some of world's top players, facing off with three-time WNBA MVP (and Australian National Team forward) Lauren Jackson and 2010 WNBA Rookie of the Year (and USA center) Tina Charles, among others, while representing Canada at 2010 FIBA World Championships in the Czech Republic.

Honors & Awards

• See page 9 of game notes.

2010-11 Highlights

- Averaging 7.1 ppg. and 5.4 rpg. with .569 field goal percentage.
- Nearly chalked up "5-5-5" game in her college debut against New Hampshire, finishing with seven points, four rebounds and game-high five assists before fouling out in 16 minutes.
- One of four Fighting Irish players in double figures against Morehead State with 10 points (5-8 FG).
- Grabbed career-high 13 boards including eight on the offensive end and scored four points at #9 Kentucky.
 Dropped in 11 points during win over Wake Forest in
- WBCA Classic.
- Posted a season-high 12 points during a home win over Purdue while snatching seven caroms with four assists and two steals in 24 minutes.
- Made quick work of Providence with a team- and careerhigh 13 points on 5-of-6 shooting in only nine minutes (weakened by flu).
- Averaged 13.5 points and 4.0 rebounds per game, scoring better than a point per minute (27 points in 26 minutes), and registered an astronomical .857 field goal percentage (12-of-14) during a two-game stretch (Dec. 8-11) to earn BIG EAST Freshman of the Week honors.
- Tallied a career-high 14 points (on 7-of-8 shooting) and added five rebounds during home victory over Creighton.
- One of three Irish players to score in double figures (12 points) against Valparaiso while successfully draining her first career three-point attempt.
- Good for eight points, seven boards, two assists, two blocks and two steals in a home rout of Southeast Missouri State.
- Registered 12 points, four rebounds and two steals at Marquette.
- Notched nine points and eight boards vs. #2 UConn.
- Grabbed game-high nine boards during the matchup with Louisville.
- Added four points while grabbing three boards vs. Pittsburgh.

- Dropped in six points, also snatching seven boards and one steal, against #16/17 Georgetown.
- Put down four points and managed four boards and a steal to limit #RV/23 St. John's.
- Posted four points, three rebounds and an assist in the victory over Villanova.
- Racked up 13 points (6-9 FG, including second 3FG of season) vs. #RV/25 Syracuse.
- Matched career high with 14 points (4-6 FG, career-high 6-10 FT) at South Florida ... also grabbed eight boards during the win.
- Added 12 points, game-high six rebounds and one assist in the win over Seton Hall.
- Notched four points and four rebounds in victory against Rutgers.
- Had three rebounds at #2 Connecticut.
- Tallied three points and two rebounds in win at #19/18 West Virginia.
- Grabbed six boards and assisted on one shot in the win over Cincinnati.
- Added three points and seven rebounds in 27 minutes at #12/11 DePaul.
- Notched eight points (4-5 FG) and five rebounds in BIG EAST semifinal win over #9/13 DePaul.
- Posted first career double-double with 12 points (6-11 FG) and game-high 10 rebounds in BIG EAST title game against #1 Connecticut.
- Grabbed four rebounds at Utah in NCAA tournament debut.
- Had near double-double in NCAA second-round win over Temple with 10 points (5-7 FG; made first five shots) and eight rebounds off the bench.
- Logged strong effort in Sweet 16 win over #21/20 Oklahoma with 10 points and eight rebounds.
- Helped topple #4 Tennessee in Elite Eight with six rebounds (five offensive), two assists and two steals.
- Played an important "next man in" role when she scored four points and grabbed four key rebounds over #1/1 UConn to help the Irish advance to the National Championship.

Achonwa's Career Statistics — All Games

Year	GP	GS	Min	Avg	FG	FGA	Pct	3FG	FGA	Pct	FT	FTA	Pct	Off	Def	Tot	Avg	PF	FO	Ast	то	Blk	Stl	Pts	Avg
2010-11	38	0	703	18.5	112	197	.569	2	4	.500	44	77	.571	85	122	207	5.4	68	1	44	64	17	31	270	7.1
TOTAL	38	0	703	18.5	112	197	.569	2	4	.500	44	77	.571	85	122	207	5.4	68	1	44	64	17	31	270	7.1

Achonwa's	Caree	er Sta	tistics	— NC/	A Cha	mpions	hip																		
Year	GP	GS	Min	Avg	FG	FGA	Pct	3FG	FGA	Pct	FT	FTA	Pct	Off	Def	Tot	Avg	PF	FO	Ast	то	Blk	Stl	Pts	Avg
2010-11	5	0	107	21.4	13	21	.619	0	0	.000	2	6	.333	12	18	30	6.0	7	0	6	7	5	5	28	5.6
TOTAL	5	0	107	21.4	13	21	.619	0	0	.000	2	6	.333	12	18	30	6.0	7	0	6	7	5	5	28	5.6

Achonwa Game-by-(Game																							
Opponent	Date	GS	Min	FG	FGA	Pct	3FG	FGA	Pct	FT	FTA	Pct	Off	Def	Tot	Avg	PF	FO	Α	то	Blk	Stl	Pts	Avg
NEW HAMPSHIRE	11/12/10		16	2	4	.500	0	0	.000	3	4	.750	2	2	4	4.0	5	1	5	2	0	2	7	7.0
MOREHEAD STATE	11/15/10		17	5	8	.625	0	0	.000	0	1	.000	0	3	3	3.5	2	0	1	3	1	1	10	8.5
UCLA	11/18/10		28	4	5	.800	0	0	.000	1	2	.500	3	6	9	5.3	1	0	0	6	1	0	9	8.7
at Kentucky	11/21/10		22	2	4	.500	0	0	.000	0	0	.000	8	5	13	7.3	4	0	1	0	0	2	4	7.5
IUPUI	11/26/10		16	3	5	.600	0	0	.000	3	3	1.000	3	2	5	6.8	2	0	0	1	0	3	9	7.8
WAKE FOREST	11/27/10		15	3	5	.600	0	0	.000	5	6	.833	3	2	5	6.5	0	0	3	2	0	2	11	8.3
BUTLER	11/28/10		19	3	4	.750	0	0	.000	0	0	.000	0	4	4	6.1	0	0	2	0	1	1	6	8.0
at Baylor	12/01/10		16	1	3	.333	0	0	.000	0	0	.000	2	1	3	5.8	2	0	0	2	1	0	2	7.3
PURDUE	12/05/10		24	5	10	.500	0	0	.000	2	4	.500	4	3	7	5.9	3	0	4	2	1	2	12	7.8
at Providence	12/08/10		9	5	6	.833	0	0	.000	3	4	.750	1	2	3	5.6	2	0	0	0	0	1	13	8.3
CREIGHTON	12/11/10		17	7	8	.875	0	0	.000	0	0	.000	2	3	5	5.5	0	0	2	0	1	1	14	8.8
at Valparaiso	12/20/10		14	5	9	.556	1	1	1.000	1	3	.333	5	2	7	5.7	1	0	0	2	0	1	12	9.1
vs Gonzaga	12/29/10		15	2	2	1.000	0	0	.000	1	2	.500	0	3	3	5.5	3	0	0	5	0	1	5	8.8
vs Loyola Marymoun	t 12/30/10		17	1	6	.167	0	0	.000	3	4	.750	2	4	6	5.5	2	0	1	4	1	1	5	8.5
SE MISSOURI ST	01/02/11		18	4	6	.667	0	0	.000	0	0	.000	2	5	7	5.6	1	0	2	1	2	2	8	8.5
at Marguette	01/05/11		26	5	7	.714	0	0	.000	2	2	1.000	0	4	4	5.5	0	0	1	2	1	2	12	8.7
CONNECTICUT	01/08/11		22	3	11	.273	0	1	.000	3	4	.750	5	3	8	5.6	2	0	2	1	0	1	9	8.7
LOUISVILLE	01/12/11		19	1	5	.200	0	0	.000	2	4	.500	2	7	9	5.8	0	0	1	2	1	0	4	8.4
at Pittsburgh	01/15/11		10	2	3	.667	0	0	.000	0	0	.000	1	2	3	5.7	3	0	0	1	0	0	4	8.2
GEORGETOWN	01/18/11		20	3	5	.600	0	0	.000	0	0	.000	4	3	7	5.8	2	0	1	2	1	1	6	8.1
ST. JOHN'S	01/23/11		13	2	2	1.000	0	0	.000	0	0	.000	1	3	4	5.7	1	0	2	0	0	1	4	7.9
SYRACUSE	02/01/11		18	6	9	.667	1	1	1.000	0	3	.000	1	1	2	5.4	3	0	1	1	1	0	13	8.0
at South Florida	02/05/11		19	4	6	.667	0	0	.000	6	10	.600	6	2	8	5.5	2	0	0	0	0	0	14	8.2
SETON HALL	02/08/11		19	4	7	.571	0	0	.000	4	5	.800	1	5	6	5.5	0	0	1	1	0	0	12	8.4
RUTGERS	02/12/11		16	2	6	.333	0	0	.000	0	1	.000	2	2	4	5.5	1	0	1	1	0	0	4	8.2
at Connecticut	02/19/11		18	0	4	.000	0	0	.000	1	2	.500	1	2	3	5.4	1	0	0	0	0	0	1	7.9
at West Virginia	02/22/11		21	1	2	.500	0	0	.000	1	2	.500	0	2	2	5.3	4	0	1	4	0	0	3	7.8
CINCINNATI	02/26/11		17	0	2	.000	0	1	.000	0	0	.000	3	3	6	5.3	0	0	1	3	0	0	0	7.5
at DePaul	02/28/11		27	1	2	.500	0	0	.000	1	5	.200	2	5	7	5.3	3	0	2	4	1	0	3	7.3
vs Louisville	03/06/11		12	1	1	1.000	0	0	.000	0	0	.000	0	2	2	5.2	2	0	2	2	0	0	2	7.2
vs DePaul	03/07/11		21	4	5	.800	0	0	.000	0	0	.000	2	3	5	5.2	4	0	0	1	0	0	8	7.2
at Connecticut	03/08/11		26	6	11	.545	0	0	.000	0	0	.000	5	5	10	5.4	3	0	0	1	0	1	12	7.3
at Utah	03/19/11		15	1	1	1.000	0	0	.000	0	0	.000	2	2	4	5.3	2	0	2	0	1	0	2	7.2
vs Temple	03/21/11		20	5	7	.714	0	0	.000	0	0	.000	1	7	8	5.4	1	0	1	2	1	1	10	7.3
vs Oklahoma	03/26/11		26	4	7	.571	0	0	.000	2	4	.500	3	5	8	5.5	2	0	0	2	0	2	10	7.3
vs Tennessee	03/28/11		24	1	2	.500	0	0	.000	0	0	.000	5	1	6	5.5	1	0	2	2	0	2	2	7.2
vs Connecticut	04/03/11		22	2	4	.500	0	0	.000	0	2	.000	1	3	4	5.4	1	0	1	1	1	0	4	7.1
Totals		0	703	112	197	.569	2	4	.500	44	77	.571	85	122	207	5.4	68	1	44	64	17	31	270	7.1



#12 • Fraderica Miller

Guard • 5-10 • Jr.-2V • Atlanta, Ga. (The Marist School)

Did You Know?

- First name is pronounced "fruh-DARE-uh-kuh" ... nickname is "Fred".
- Also strong in the classroom, earning dean's list honors in spring 2009 with 3.667 semester GPA (she is enrolled in Notre Dame's Mendoza College of Business as an accounting major with a secondary major in film, television & theater through the College of Arts and Letters).
- One of eight Fighting Irish players who also competed in another sport in high school ran track & field, competing primarily in sprints (100m/200m/400m).

Career Highs

Points..... 11 vs. Ark.-Pine Bluff (11/15/09) Rebounds 10 vs. SE Missouri St. (1/2/11) last vs. SE Missouri St. (1/2/11) Field Goals5 vs. Ark.-Pine Bluff (11/15/09) Field Goal Attempts......8 vs. Ark.-Pine Bluff (11/15/09) 3-Point Field Goals None 3-Point Field Goal Att. .. None Free Throws4 vs. Loyola Marymount (12/30/10) Free Throw Attempts......6 vs. Seton Hall (2/8/11) last vs. SE Missouri St. (1/2/11) Blocked Shots.....1 (2) last vs. IPFW (12/8/09) Minutes Played23 vs. Loyola Marymount (12/30/10)

Miscellaneous

Double-doubles0	
Double-figure scoring games 1	
20-point games0	
Double-figure rebound games1	
5-assist games0	
5-steal games4	

2010-11 Highlights

- Posting career high (or near-high) averages in scoring (2.0 ppg.), rebounding (2.0 rpg.) and steals (1.5 spg.) this year.
- One of five Fighting Irish players with at least 45 steals this season (she had 31 thefts in her first two seasons combined).
- The quintessential defensive spark if she played a full 40 minutes, she would lead the nation with 6.10 steals per game.
- Nabbed three steals, two rebounds and two assists in season opener against New Hampshire.
- Nearly tallied first career "5-5-5" game with five points, career-high-tying five steals and four rebounds against Morehead State.
- Provided a huge spark while coming off the bench against Creighton with six boards, four points and three steals in 16 minutes.
- Eight points, three assists and five steals at Valparaiso.
 Chalked up aix points (carear high 4.4 ET) five rehounds
- Chalked up six points (career-high 4-4 FT), five rebounds and two steals in career-best 23 minutes against Loyola Marymount.
- Against Southeast Missouri State, set or matched career bests in rebounds (10), assists (3) and steals (5).
- Registered two rebounds, two assists and one steal vs. Louisville.

- Nabbed four points, three steals and three boards in the win over Pittsburgh.
- ◆ Added two boards and one steal and an assist vs. #16/17 Georgetown.
- Registered two steals to aid the Irish in limiting #RV/23 St. John's.
- Posted one steal and one assist in win over #RV/25 Syracuse.
- Reached for three boards to top South Florida.
- Put seven points on board along wth five rebounds and two steals against Seton Hall.
- Had basket, two rebounds and team-high three steals at #2 Connecticut.
- Recorded a steal and an assist against Cincinnati.
- Provided spark off the bench in BIG EAST title game against #1 Connecticut with five points, two rebounds and two steals in 12 minutes.
- Grabbed three steals in NCAA Championship opener at Utah.
- Reached for three rebounds in round two of the NCAA tournament against Temple.
- Was great contributor with six points and three boards in Sweet 16 win over Oklahoma.
- Helped harass Tennessee's Meighan Simmons to two points (1-11 FG, 0-5 3FG) in Elite Eight win over #4 Lady Vols.

Miller's Career Statistics — All Games

Year	GP	GS	Min	Avg	FG	FGA	Pct	3FG	FGA	Pct	FT	FTA	Pct	Off	Def	Tot	Avg	PF	FO	Ast	то	Blk	Stl	Pts	Avg
2008-09	23	0	92	4.0	8	11	.727	0	0	.000	1	5	.200	6	7	13	0.6	25	0	8	5	0	15	17	0.7
2009-10	15	0	118	7.9	16	23	.696	0	0	.000	5	10	.500	16	14	30	2.0	13	0	9	17	2	16	37	2.5
2010-11	32	0	308	9.6	22	50	.440	0	0	.000	19	31	.613	26	39	65	2.0	44	0	23	25	2	47	63	2.0
TOTAL	70	0	518	7.4	46	84	.548	0	0	.000	25	46	.543	48	60	108	1.5	82	0	40	47	4	78	117	1.7

Miller's Career Statistics — NCAA Championship

minor o oa				1107111 0																					
Year	GP	GS	Min	Avg	FG	FGA	Pct	3FG	FGA	Pct	FT	FTA	Pct	Off	Def	Tot	Avg	PF	FO	Ast	то	Blk	Stl	Pts	Avg
2008-09	1	0	0	0.0	0	0	.000	0	0	.000	0	0	.000	0	0	0	0.0	2	0	0	0	0	0	0	0.0
<u>2009-10</u>	1	0	2	2.0	1	1	1.000	0	0	.000	2	2	1.000	1	0	1	1.0	0	0	0	1	0	1	4	4.0
<u>2010-11</u>	5	0	49	9.8	3	5	.600	0	0	.000	2	3	.667	4	4	8	2.0	7	0	3	2	2	5	8	2.6
TOTAL	7	0	51	6.8	4	6	.667	0	0	.000	4	5	.800	5	4	9	1.5	9	0	3	3	2	6	12	1.7

Miller Game-by-Gam	e																						
Opponent	Date	GS Min	FG	FGA	Pct	3FG	FGA	Pct	FT	FTA	Pct	Off	Def	Tot	Avg	PF	FO	Α	то	Blk	Stl	Pts	Avg
NEW HAMPSHIRE	11/12/10	12	0	2	.000	0	0	.000	1	2	.500	2	0	2	2.0	1	0	2	3	0	3	1	1.0
MOREHEAD STATE	11/15/10	15	2	3	.667	0	0	.000	1	2	.500	0	4	4	3.0	1	0	1	0	0	5	5	3.0
UCLA	11/18/10	2	0	0	.000	0	0	.000	0	0	.000	0	0	0	2.0	0	0	0	0	0	0	0	2.0
at Kentucky	11/21/10	3	0	1	.000	0	0	.000	0	0	.000	0	0	0	1.5	2	0	0	0	0	0	0	1.5
PURDUE	12/05/10	0	0	0	.000	0	0	.000	0	0	.000	0	0	0	1.2	1	0	0	0	0	0	0	1.2
at Providence	12/08/10	15	0	1	.000	0	0	.000	3	4	.750	2	0	2	1.3	1	0	1	1	0	1	3	1.5
CREIGHTON	12/11/10	16	2	2	1.000	0	0	.000	0	0	.000	1	5	6	2.0	3	0	0	0	0	3	4	1.9
at Valparaiso	12/20/10	12	3	4	.750	0	0	.000	2	4	.500	2	1	3	2.1	3	0	3	2	0	5	8	2.6
vs Gonzaga	12/29/10	10	0	0	.000	0	0	.000	0	0	.000	0	1	1	2.0	0	0	1	0	0	0	0	2.3
vs Loyola Marymount		23	1	4	.250	0	0	.000	4	4	1.000	2	3	5	2.3	4	0	1	1	0	2	6	2.7
SE MISSOURI ST	01/02/11	22	1	4	.250	0	0	.000	2	2	1.000	2	8	10	3.0	3	0	3	2	0	5	4	2.8
at Marquette	01/05/11	8	0	0	.000	0	0	.000	0	0	.000	1	0	1	2.8	2	0	0	0	0	1	0	2.6
CONNECTICUT	01/08/11	1	0	0	.000	0	0	.000	0	0	.000	0	0	0	2.6	1	0	0	0	0	0	0	2.4
LOUISVILLE	01/12/11	14	0	0	.000	0	0	.000	0	0	.000	2	0	2	2.6	1	0	2	2	0	1	0	2.2
at Pittsburgh	01/15/11	11	2	4	.500	0	0	.000	0	0	.000	2	1	3	2.6	1	0	0	0	0	3	4	2.3
GEORGETOWN	01/18/11	7	1	1	1.000	0	0	.000	0	0	.000	0	2	2	2.6	2	0	1	1	0	1	2	2.3
ST. JOHN'S	01/23/11	10	1	3	.333	0	0	.000	0	0	.000	1	2	3	2.6	0	0	0	1	0	2	2	2.3
at Villanova	01/29/11	1	0	1	.000	0	0	.000	0	0	.000	0	0	0	2.4	0	0	0	0	0	0	0	2.2
SYRACUSE	02/01/11	10	0	1	.000	0	0	.000	0	0	.000	0	0	0	2.3	0	0	1	0	0	1	0	2.1
at South Florida	02/05/11	9	0	0	.000	0	0	.000	0	2	.000	0	3	3	2.4	3	0	0	2	0	0	0	2.0
SETON HALL	02/08/11	21	2	4	.500	0	0	.000	3	6	.500	3	2	5	2.5	0	0	1	2	0	2	7	2.2
at Connecticut	02/19/11	10	1	2	.500	0	0	.000	0	0	.000	1	1	2	2.5	2	0	1	3	0	3	2	2.2
at West Virginia	02/22/11	5	0	1	.000	0	0	.000	0	0	.000	0	1	1	2.4	2	0	0	0	0	0	0	2.1
CINCINNATI	02/26/11	5	0	2	.000	0	0	.000	0	0	.000	0	0	0	2.3	0	0	1	1	0	1	0	2.0
at DePaul	02/28/11	3	0	0	.000	0	0	.000	0	0	.000	0	0	0	2.2	1	0	1	1	0	1	0	1.9
vs Louisville	03/06/11	2	1	1	1.000	0	0	.000	0	0	.000	0	0	0	2.1	0	0	0	0	0	0	2	1.9
at Connecticut	03/08/11	12	2	4	.500	0	0	.000	1	2	.500	1	1	2	2.1	3	0	0	0	0	2	5	2.0
at Utah	03/19/11	9	0	0	.000	0	0	.000	0	0	.000	0	1	1	2.1	1	0	0	0	0	3	0	2.0
vs Temple	03/21/11	8	1	1	1.000	0	0	.000	0	0	.000	1	2	3	2.1	2	0	0	1	1	1	2	2.0
vs Oklahoma	03/26/11	18	2	3	.667	0	0	.000	2	3	.667	3	0	3	2.1	2	0	2	1	1	1	6	2.1
vs Tennessee	03/28/11	11	0	1	.000	0	0	.000	0	0	.000	0	1	1	2.1	2	0	1	0	0	0	0	2.0
vs Connecticut	04/03/11	3	0	0	.000	0	0	.000	0	0	.000	0	0	0	2.0	0	0	0	1	0	0	0	2.0
Totals		0 308	22	50	.440	0	0	.000	19	31	.613	26	39	65	2.0	44	0	23	25	2	47	63	2.0



#14 • Devereaux Peters

Forward • 6-2 • Sr.-3V • Chicago, III. (Fenwick HS)

Did You Know?

- First name pronounced "DEV-er-OH" ... nickname is "Dev".
- Has a 77-inch (6-foot-5) wingspan.
- Peters' alma mater, Fenwick High School in Oak Park, III., holds a special place in Notre Dame athletics history, having produced numerous Fighting Irish greats in several sports the most notable is 1953 Heisman Trophy John Lattner.
 Has registered six career "5-5-5" games, including three this season.
- Ranks among the top 10 in school history for career blocks avg. (third 1.66) and total (fifth 148).

Career Highs

vs. New Hampshire (11/12/10) Rebounds 14 at St. John's (2/16/10) vs. Creighton (12/11/10) Field Goals 11 vs. New Hampshire (11/12/10) Field Goal Attempts......15 at Maryland (11/16/07) 3-Point Field Goals None 3-Point Field Goal Att. 1 at Syracuse (1/30/10) Free Throws8 at Richmond (1/2/08) Free Throw Attempts...... 10 at Richmond (1/2/08) vs. Villanova (1/16/08) Blocked Shots......6 (2) last vs. Louisville (3/6/11) Minutes Played34 (2) last vs. Connecticut (1/8/11)

Miscellaneous

Double-doubles10
Double-figure scoring games44
20-point games3
Double-figure rebound games . 12
5-block games4
5-steal games2

Honors & Awards

• See page 9 of game notes.

2010-11 Highlights

- Third on team in scoring (11.7 ppg.) and tops in rebounding (7.4 rpg.), blocks (1.8 bpg.), field goal percentage (.586) and double-doubles (9) ... also fourth in steals (1.7 spg.).
- Averaging 12.8 ppg. and 8.6 rpg. with .604 FG% (142-235) and nine double-doubles in 26 games since Xmas.
- Made big splash in season opener vs. New Hampshire with career-high 23 points (career-high 11 FGM on 13 FGA), eight rebounds, four steals and two blocks in only 16 minutes ... her first career "point-a-minute" game.
- Collected eight points, four rebounds and four steals against Morehead State.
- Recorded three-straight double-digit scoring performances at the WBCA Classic while shooting .652 from the floor ... also drained each of her 11 free throws and pulled down 18 rebounds during the three-game stretch.
- One of her two blocks at #2/3 Baylor was a second-half rejection of 6-foot-8 Brittney Griner, believed to be the first time she was stuffed during her college career.
- Had career-high six assists vs. Creighton.
- Rejected four shots at Valparaiso.
- Earned State Farm Holiday Hoops Classic MVP honors after averaging 13.0 points, 8.0 rebounds, 2.5 blocks and 2.5 steals with .684 FG% (13-19) in two-game event.
- Rang up second career double-double with 10 points, 10 rebounds against Gonzaga.
- Delivered 16 points (8-9 FG), six rebounds and five steals vs. Loyola Marymount (first "5-5-5" game of year).
- Averaged 12.3 points, 9.7 rebounds and 2.7 steals per game with .581 FG% (18-31) and two double-doubles in 54 total minutes (18.0 per game) from Dec. 29-Jan. 1, including 13 rebounds in just 14 minutes against Southeast Missouri State.
- Drained 9-of-12 shots for game-high 18 points vs. Marquette ... also registered eight boards, two blocks and four steals.
- Added third double-double of the season (17 pts., 11 rebs.) with four swats against #2 UConn.
- Scored 14 points (7-9 FG) vs. Louisville.

- Nabbed fourth double-double (15 pts., 10 rebs.) at Pitt.
- Grabbed 12 boards vs. #16/17 Georgetown.
- Piled up 14 points, 10 rebounds (her fifth double-double) and season-high five blocked shots in win over #RV/23 St. John's — her second "5-5-5" game of season.
- Netted 20 points (4-4 FT) while charting nine boards, one block and four steals to limit Villanova.
- Tallied 15 points and 11 boards against #RV/25 Syracuse to register her sixth double-double ... also posted four assists and two steals.
- Added 10 points and five boards against Seton Hall.
- Hit 20-point mark for third time this season with gamehigh 21 points against Rutgers, while also registering six rebounds, two blocks and four steals.
- Dodged foul trouble to grab game-high eight rebounds in 21 minutes at #2 Connecticut.
- Dropped in 8-of-10 shots for 16 points in win at #19/18 West Virginia ... also had five rebounds and three blocks.
- Registered 12 points and 10 rebounds for her seventh double-double of season against Cincinnati ... also notched two assists, three blocks and three steals.
- Netted 15 points, eight rebounds, three blocks and two steals at #12/11 DePaul ... converted layup with 30 seconds left to give Irish one-point lead.
- Piled up 19 points, nine rebounds, career-high-tying six blocks and three steals against Louisville in BIG EAST quarterfinal — her third "5-5-5" game of the season.
- Had 15 points, nine rebounds and two blocks in BIG EAST semifinal win over #9/13 DePaul.
- Collected 12 points, six rebounds and four blocks in NCAA first round win at Utah.
- Racked up eighth double-double of season (first in NCAA play) with 17 points and team-high 12 rebounds in second-round win over Temple.
- Collected her ninth double-double (17 points, 13 rebounds) in NCAA Sweet 16 win over #21/20 Oklahoma ... also posted four assists, three blocks and four steals.
- Made key impact down stretch in Elite Eight win over #4 Tennessee, scoring pair of acrobatic baskets during 11-1 run inside final five minutes that secured victory.
- Dropped in eight points and grabbed seven rebounds to help overcome #1 UConn in NCAA national semifinal win.

Peters' Career Statistics — All Games

Year	GP	GS	Min	Avg	FG	FGA	Pct	3FG	FGA	Pct	FT	FTA	Pct	Off	Def	Tot	Avg	PF	FO	Ast	то	Blk	Stl	Pts	Avg
2007-08	23	2	468	20.3	82	157	.522	0	0	.000	42	56	.750	57	72	129	5.6	78	5	23	40	45	39	206	9.0
2008-09	3	1	61	20.3	11	16	.688	0	0	.000	0	3	.000	3	10	13	4.3	6	0	5	4	6	5	22	7.3
2009-10	25	0	455	18.2	67	139	.482	0	1	.000	33	60	.550	48	91	139	5.6	69	0	27	30	30	34	167	6.7
2010-11	38	38	917	24.1	187	319	.586	0	0	.000	70	95	.737	123	159	282	7.4	92	3	62	70	67	66	444	11.7
TOTAL	89	41	1901	21.4	347	631	.550	0	1	.000	145	214	.678	231	332	563	6.3	245	8	117	144	148	144	839	9.4

Peters' Ca	reer Si	atisti	cs — I	NCAA C	hampi	onship																			
Year	GP	GS	Min	Avg	FG	FGA	Pct	3FG	FGA	Pct	FT	FTA	Pct	Off	Def	Tot	Avg	PF	FO	Ast	то	Blk	Stl	Pts	Avg
2007-08		Did	not pla	ay (injur	y)												-								-
2008-09		Did	not pla	ay (injur	y)																				
2009-10	3	0	52	17.3	6	13	.462	0	0	.000	3	10	.300	6	4	10	3.3	8	0	5	3	1	5	15	5.0
2010-11	5	5	142	28.4	26	43	.604	0	0	.000	9	18	.500	13	30	43	8.6	16	2	8	10	9	6	61	12.2
TOTAL	8	5	194	24.3	32	56	.571	0	0	.000	12	28	.429	19	34	53	6.6	24	2	13	13	10	11	76	9.5

Peters Game-by-Gan	10																							
Opponent	Date	GS	Min	FG	FGA	Pct	3FG	FGA	Pct	FT	FTA	Pct	Off	Def	Tot	Avg	PF	FO	Α	то	Blk	Stl	Pts	Avg
NEW HAMPSHIRE	11/12/10	*	16	11	13	.846	0	0	.000	1	1	1.000	8	0	8	8.0	0	0	0	2	2	4	23	23.0
MOREHEAD STATE	11/15/10	*	18	3	5	.600	0	0	.000	2	3	.667	1	3	4	6.0	2	0	2	2	0	4	8	15.5
UCLA	11/18/10	*	18	1	9	.111	0	0	.000	1	2	.500	2	0	2	4.7	3	0	4	2	0	1	3	11.3
at Kentucky	11/21/10	*	13	1	3	.333	0	0	.000	0	0	.000	3	3	6	5.0	5	1	1	1	1	0	2	9.0
IUPUI	11/26/10	*	20	7	12	.583	0	0	.000	4	4	1.000	2	4	6	5.2	0	0	0	0	1	4	18	10.8
WAKE FOREST	11/27/10	*	21	4	5	.800	0	0	.000	4	4	1.000	1	4	5	5.2	3	0	2	3	1	2	12	11.0
BUTLER	11/28/10	*	27	4	6	.667	0	0	.000	3	3	1.000	3	4	7	5.4	4	0	3	2	0	0	11	11.0
at Baylor	12/01/10	*	16	3	7	.429	0	0	.000	2	2	1.000	3	3	6	5.5	4	0	1	2	2	0	8	10.6
PURDUE	12/05/10	*	22	3	6	.500	0	0	.000	1	1	1.000	2	7	9	5.9	3	0	0	4	1	2	7	10.2
at Providence	12/08/10	*	16	3	7	.429	0	0	.000	2	2	1.000	2	1	3	5.6	3	0	4	1	2	3	8	10.0
CREIGHTON	12/11/10	*	17	2	4	.500	0	0	.000	0	0	.000	0	3	3	5.4	2	0	6	1	2	1	4	9.5
at Valparaiso	12/20/10	*	15	3	7	.429	0	0	.000	0	0	.000	1	3	4	5.3	0	0	3	2	4	2	6	9.2
vs Gonzaga	12/29/10	*	22	5	10	.500	0	0	.000	0	0	.000	5	5	10	5.6	4	0	1	2	3	0	10	9.2
vs Loyola Marymount	12/30/10	*	18	8	9	.889	0	0	.000	0	0	.000	2	4	6	5.6	0	0	2	1	2	5	16	9.7
SE MISSOURI ST	01/02/11	*	14	5	12	.417	0	0	.000	1	3	.333	7	6	13	6.1	1	0	2	2	0	3	11	9.8
at Marguette	01/05/11	*	30	9	12	.750	0	0	.000	0	0	.000	3	5	8	6.3	4	0	0	2	2	4	18	10.3
CONNECTICUT	01/08/11	*	34	5	13	.385	0	0	.000	7	8	.875	6	5	11	6.5	3	0	2	1	4	0	17	10.7
LOUISVILLE	01/12/11	*	20	7	9	.778	0	0	.000	0	0	.000	0	3	3	6.3	3	0	1	1	0	0	14	10.9
at Pittsburgh	01/15/11	*	23	6	9	.667	0	0	.000	3	3	1.000	5	5	10	6.5	2	0	4	1	2	2	15	11.1
GEORGETOWN	01/18/11	*	33	1	3	.333	0	0	.000	2	4	.500	5	7	12	6.8	1	0	0	3	2	1	4	10.8
ST. JOHN'S	01/23/11	*	30	7	10	.700	0	0	.000	0	0	.000	2	8	10	7.0	4	0	2	5	5	2	14	10.9
at Villanova	01/29/11	*	36	8	12	.667	0	0	.000	4	4	1.000	6	3	9	7.0	0	0	0	1	1	4	20	11.3
SYRACUSE	02/01/11	*	26	5	7	.714	0	0	.000	5	10	.500	3	8	11	7.2	2	0	4	1	1	2	15	11.5
at South Florida	02/05/11	*	22	3	6	.500	0	0	.000	1	3	.333	2	5	7	7.2	4	0	0	5	0	0	7	11.3
SETON HALL	02/08/11	*	23	4	7	.571	0	0	.000	2	3	.667	3	2	5	7.1	0	0	2	2	0	1	10	11.2
RUTGERS	02/12/11	*	30	9	13	.692	0	0	.000	3	3	1.000	4	2	6	7.1	3	0	0	1	2	4	21	11.6
at Connecticut	02/19/11	*	21	0	3	.000	0	0	.000	0	0	.000	4	4	8	7.1	3	0	2	0	0	0	0	11.2
at West Virginia	02/22/11	*	22	8	10	.800	0	0	.000	0	0	.000	1	4	5	7.0	4	0	1	1	3	0	16	11.4
CINCINNATI	02/26/11	*	22	5	7	.714	0	0	.000	2	2	1.000	4	6	10	7.1	0	0	2	3	3	3	12	11.4
at DePaul	02/28/11	*	37	7	12	.583	0	0	.000	1	2	.500	5	3	8	7.2	2	0	1	1	3	2	15	11.5
vs Louisville	03/06/11	*	35	7	12	.583	0	0	.000	5	5	1.000	3	6	9	7.2	1	0	1	1	6	3	19	11.7
vs DePaul	03/07/11	*	35	5	9	.556	0	0	.000	5	5	1.000	7	2	9	7.3	3	0	0	3	2	1	15	11.8
at Connecticut	03/08/11	*	23	2	7	.286	0	0	.000	0	0	.000	5	1	6	7.2	3	0	1	1	1	0	4	11.6
at Utah	03/19/11	*	30	6	9	.667	0	0	.000	0	1	.000	0	6	6	6.0	2	0	0	2	4	0	12	12.0
vs Temple	03/21/11	*	32	8	13	.615	0	0	.000	1	5	.200	5	7	12	7.3	5	1	3	2	2	2	17	11.8
vs Oklahoma	03/26/11	*	29	6	8	.750	0	0	.000	5	6	.833	3	10	13	7.5	2	0	4	2	3	4	17	11.9
vs Tennessee	03/28/11	*	17	3	5	.600	0	0	.000	1	3	.333	2	3	5	7.4	5	1	1	3	0	0	7	11.8
vs Connecticut	04/03/11	*	34	3	8	.375	0	0	.000	2	3	.667	3	4	7	7.4	2	0	0	1	0	0	8	11.7
Totals		38	917	187	319	.586	Ő	Ő	.000	70	95	.737	123	159	282	7.4	92	3	62	70	67	66	444	11.7
							-	-										-			•••			



#15 • Kaila Turner Guard • 5-8 • So.-1V • Joliet, III. (Marian Catholic HS)

Did You Know?

- One of 12 Illinois natives who have played for Notre Dame through the years, with 11 of those players (including Turner) coming from the Chicagoland area.
- From the "if you can't beat 'em, join 'em" files, Turner's high school team advanced to the Illinois Class AA semifinals during her junior year (2007-08), only to be defeated by eventual champion Fenwick High School, which was led by her future Notre Dame teammate, senior forward Devereaux Peters (Turner's team came back to win the state third-place dame).

Career Highs

Points..... 11 vs. Charlotte (12/20/09) Rebounds 4 (5) last vs. West Virginia (2/22/11) vs. Loyola Marymount (12/30/10) Field Goals4 vs. Charlotte (12/20/09) Field Goal Attempts......7 (2) last vs. Morehead St. (11/15/10) vs. Cincinnati (2/26/11) 3-Point Field Goal Att.5 vs. IUPUI (11/26/10) Free Throws4 vs. SE Missouri St. (1/2/11) Free Throw Attempts.....4 (2) last vs. SE Missouri St. (1/2/11) last vs. IUPUI (11/26/10) Blocked Shots.....1 vs. Louisville (1/12/11) Minutes Played28 vs. IUPUI (11/26/10)

Miscellaneous

Double-doubles	.0
Double-figure scoring games .	.2
20-point games	.0
Double-figure rebound games	.0
5-assist games	
5-steal games	.1

2010-11 Highlights

- Second on team in assist/turnover ratio (1.26) and free throw percentage (.815) ... third in three-point percentage (.322) and assists (1.7 apg.).
- Logged two points and three assists (no turnovers) in season opener against New Hampshire.
- Posted one of best nights of career (and nearly first "5-5-5" game) against Morehead State with 10 points, and career highs for assists (5), rebounds (tied-4) and minutes (25).
- Totaled seven points at #9/10 Kentucky with a pair of rebounds in 18 minutes.
- Dished out five assists with five steals and scored eight points against IUPUI (including career-high two threepointers) ... also tallied first career "5-5-5" game.
- Posted 5.5 assist/turnover ratio (11 assists, two turnovers) during three-game WBCA Classic.
- Matched a career-high after draining a pair of threepointers at Providence.
- Third five-assist outing came during a home rout of ٠ Creighton.
- Totaled eight points including a pair of treys at Valparaiso with career-high-tying five steals.
- Handed out career-high six assists (no turnovers) in 25 minutes against Loyola Marymount.

- Went 4-for-4 from the charity stripe against Southeast Missouri State while adding four defensive boards and three helpers.
- Shot 2-for-2 from the foul line while recording two boards and first career block vs. Louisville.
- Scored five points with two boards and one steal against Pittsburgh.
- Drained a three-pointer and posted a single rebound, assist and steal against #16/17 Georgetown.
- Poured in a triple, dished out three assists and nabbed two steals to limit #RV/23 St. John's.
- Dropped in five points (2-3 FG, 1-2 3FG) during the win over Seton Hall.
- Added four points (2-2 FT), one board and one assist in the matchup against Rutgers.
- Tied career high with four rebounds and added two assists and two steals each in the win at #19/18 West Virginia.
- Poured in nine points (career-high 3-4 3FG) in home finale against Cincinnati.
- Picked up five points (including clutch second-half 3FG) and two steals vs. #9/13 DePaul in BIG EAST semifinal win.
- Notched two assists against Temple in round two of the NCAA Championship.

<u>Turner's Ca</u>	areer S	Statis	ucs —	All dal																					
Year	GP	GS	Min	Avg	FG	FGA	Pct	FG	FGA	Pct	FT	FTA	Pct	Off	Def	Tot	Avg	PF	FO	Ast	то	Blk	Stl	Pts	Avg
2009-10	21	0	128	6.1	15	36	.417	3	16	.188	6	10	.600	1	14	15	0.7	8	0	18	12	0	7	39	1.9
2010-11	38	0	611	16.1	31	102	.304	19	59	.322	22	27	.815	4	39	43	1.1	43	0	64	50	1	31	103	2.7
TOTAL	59	0	739	12.5	46	138	.333	22	75	.293	28	37	.757	5	53	58	1.0	51	0	82	62	1	38	142	2.4
IUIAL		<u> </u>	100	1210																					
TUTAL			100											-											
Turner's Ca														-								•			
								FG	FGA	Pct	FT	FTA	Pct	Off	Def	Tot	Avg	PF	FO	Ast	то	Blk	Stl	Pts	Avg
Turner's Ca	areer S	Statis	tics —	NCAA (Champ	ionship					-			Off 0				-	FO			Blk 0			
Turner's C a Year	areer S	Statis	tics —	NCAA (Avg	Champ	ionship	Pct			Pct	-		Pct	Off 0 0			Avg	-	FO 0			Blk 0 0			Avg

Turner Game-by-Gam	10																						
Opponent	Date	GS Min	FG	FGA	Pct	3FG	FGA	Pct	FT	FTA	Pct	Off	Def	Tot	Avg	PF	FO	Α	то	Blk	Stl	Pts	Avg
NEW HAMPSHIRE	11/12/10	22	0	3	.000	0	3	.000	2	2	1.000	0	1	1	1.0	3	0	3	0	0	1	2	2.0
MOREHEAD STATE	11/15/10	25	3	7	.429	1	3	.333	3	3	1.000	0	4	4	2.5	3	0	5	3	0	2	10	6.0
UCLA	11/18/10	7	0	1	.000	0	1	.000	0	0	.000	0	0	0	1.7	2	0	0	1	0	0	0	4.0
at Kentucky	11/21/10	18	3	6	.500	1	3	.333	0	0	.000	0	2	2	1.8	4	0	0	3	0	2	7	4.8
IUPUI	11/26/10	28	2	6	.333	2	5	.400	2	2	1.000	0	2	2	1.8	2	0	5	0	0	5	8	5.4
WAKE FOREST	11/27/10	23	0	3	.000	0	2	.000	2	2	1.000	1	1	2	1.8	1	0	3	2	0	0	2	4.8
BUTLER	11/28/10	15	1	4	.250	0	2	.000	1	2	.500	0	0	0	1.6	0	0	3	0	0	1	3	4.6
at Baylor	12/01/10	9	0	0	.000	0	0	.000	0	0	.000	0	0	0	1.4	2	0	3	1	0	2	0	4.0
PURDUE	12/05/10	14	0	3	.000	0	2	.000	0	1	.000	0	0	0	1.2	1	0	1	1	0	0	0	3.6
at Providence	12/08/10	16	3	3	1.000	2	2	1.000	0	0	.000	0	0	0	1.1	1	0	1	2	0	0	8	4.0
CREIGHTON	12/11/10	17	1	2	.500	1	1	1.000	0	0	.000	0	1	1	1.1	2	0	5	0	0	2	3	3.9
at Valparaiso	12/20/10	20	3	6	.500	2	4	.500	0	0	.000	0	1	1	1.1	0	0	3	0	0	0	8	4.3
vs Gonzaga	12/29/10	9	0	0	.000	0	0	.000	0	1	.000	0	0	0	1.0	1	0	1	1	0	1	0	3.9
vs Loyola Marymount	12/30/10	25	1	4	.250	1	2	.500	0	0	.000	0	1	1	1.0	1	0	6	0	0	1	3	3.9
SE MISSOURI ST	01/02/11	24	1	5	.200	1	4	.250	4	4	1.000	0	4	4	1.2	0	0	3	1	0	0	7	4.1
at Marquette	01/05/11	9	0	3	.000	0	2	.000	1	2	.500	0	0	0	1.1	1	0	1	2	0	0	1	3.9
CONNECTICUT	01/08/11	4	1	3	.333	0	1	.000	0	0	.000	0	0	0	1.1	1	0	0	0	0	0	2	3.8
LOUISVILLE	01/12/11	8	0	1	.000	0	0	.000	2	2	1.000	0	2	2	1.1	1	0	1	3	1	0	2	3.7
at Pittsburgh	01/15/11	21	1	7	.143	1	3	.333	2	2	1.000	1	1	2	1.2	0	0	1	1	0	1	5	3.7
GEORGETOWN	01/18/11	14	1	2	.500	1	1	1.000	0	0	.000	0	1	1	1.2	1	0	1	0	0	1	3	3.7
ST. JOHN'S	01/23/11	23	1	4	.250	1	3	.333	0	0	.000	0	2	2	1.2	3	0	3	1	0	2	3	3.7
at Villanova	01/29/11	17	0	2	.000	0	0	.000	0	0	.000	0	1	1	1.2	1	0	1	1	0	0	0	3.5
SYRACUSE	02/01/11	25	0	5	.000	0	3	.000	1	2	.500	1	0	1	1.2	2	0	3	0	0	1	1	3.4
at South Florida	02/05/11	19	0	1	.000	0	0	.000	0	0	.000	0	2	2	1.2	0	0	1	1	0	1	0	3.3
SETON HALL	02/08/11	17	2	3	.667	1	2	.500	0	0	.000	0	1	1	1.2	3	0	1	5	0	0	5	3.3
RUTGERS	02/12/11	17	1	2	.500	0	1	.000	2	2	1.000	0	1	1	1.2	0	0	1	3	0	0	4	3.3
at Connecticut	02/19/11	17	0	1	.000	0	1	.000	0	0	.000	0	1	1	1.2	0	0	1	1	0	1	0	3.2
at West Virginia	02/22/11	18	1	3	.333	0	0	.000	0	0	.000	0	4	4	1.3	2	0	2	4	0	2	2	3.2
CINCINNATI	02/26/11	23	3	5	.600	3	4	.750	0	0	.000	0	1	1	1.3	2	0	2	2	0	0	9	3.4
at DePaul	02/28/11	11	0	0	.000	0	0	.000	0	0	.000	0	1	1	1.3	3	0	0	3	0	2	0	3.3
vs Louisville	03/06/11	15	0	0	.000	0	0	.000	0	0	.000	0	1	1	1.3	0	0	0	3	0	0	0	3.2
vs DePaul	03/07/11	20	2	3	.667	1	2	.500	0	0	.000	0	0	0	1.2	0	0	0	0	0	2	5	3.2
at Connecticut	03/08/11	12	0	1	.000	0	1	.000	0	0	.000	1	0	1	1.2	0	0	0	3	0	1	0	3.1
at Utah	03/19/11	13	0	0	.000	0	0	.000	0	0	.000	0	0	0	0.0	0	0	0	1	0	0	0	3.0
vs Temple	03/21/11	9	0	1	.000	0	1	.000	0	0	.000	0	1	1	1.2	0	0	2	1	0	0	0	2.9
vs Oklahoma	03/26/11	7	0	0	.000	0	0	.000	0	0	.000	0	1	1	1.2	0	0	0	0	0	0	0	2.9
vs Tennessee	03/28/11	3	0	1	.000	0	0	.000	0	0	.000	0	0	0	1.1	0	0	0	0	0	0	0	2.8
vs Connecticut	04/03/11	17	0	1	.000	0	0	.000	0	0	.000	0	1	1	1.1	0	0	1	0	0	0	0	2.7
Totals		0 611	31	102	.304	19	59	.322	22	27	.815	4	39	43	1.1	43	0	64	50	1	31	103	2.7



#21 • Natalie Novosel

Guard • 5-11 • Jr.-2V • Lexington, Ky. (Lexington Catholic HS)

Did You Know?

- Last name is pronounced "KNOW-vuh-sell" ... nickname is "Nasty".
- First Notre Dame women's basketball player ever to come from Kentucky.
- Twin brother, Nathan, who is a two-time all-conference forward at Division III University of Rochester (N.Y.); older sister, Shannon, completed career at Evansville in 2008-09 ... honed her strong finishing ability at rim through backyard games with taller siblings (Nathan is 6-5; Shannon is 6-1) growing up.

Career Highs

Points
vs. Gonzaga (12/29/10)
Rebounds8 (3)
last at South Florida (2/5/11)
Assists
last vs. Louisville (3/6/10)
Field Goals
last vs. Gonzaga (12/29/10)
Field Goal Attempts
at Kentucky (11/21/10)
3-Point Field Goals
last vs. Georgetown (1/18/10)
3-Point Field Goal Att7
at Kentucky (11/21/10)
Free Throws 11
vs. Wake Forest (11/27/10)
Free Throw Attempts 12
vs. Wake Forest (11/27/10)
Steals
vs. New Hampshire (11/12/10)
Blocked Shots2
at Kentucky (11/21/10)
Minutes Played
vs. UCLA (11/18/10)

Miscellaneous

Honors & Awards

See page 9 of game notes.

2010-11 Highlights

- Leads team in scoring (15.1 ppg), more than tripling production from last year (574 points compared to 390 points in first two years <u>combined</u>) ... also tops in threepoint percentage (.419) and second in steals (2.0 spg).
- Dropped in 11 points and swiped career-high seven steals in season opener against New Hampshire.
- Chalked up 13 points, including 6-of-8 FT in 15 minutes against Morehead State.
- Enjoyed solid night against #15 UCLA with 19 points in career-high 39 minutes ... hit two big shots in final 1:15 of regulation to give team four-point lead, as well as putback with 8.6 seconds left in first OT that nearly stood up as game-winner.
- In front of her hometown crowd, dropped 21 points and eight boards at #9/10 Kentucky ... added three assists and a pair of blocks.
- Averaged a team-high 18.3 ppg while going 18-22 from the charity stripe during the WBCA Classic en route to being named tournament MVP ... back-to-back 20-point efforts against Wake Forest (23) and Butler (20).
- Stretched her streak of contests with 10+ points to eight games on the season after posting a 12-piece at #2/3 Baylor.
- Tied for game-high honors with 16 points (6-12 FG) during home win over Purdue.
- Contributed 11 points against Creighton.
- Steadied the Irish against Valparaiso with a game-high 18 points on 6-of-7 shooting with four swipes.
- Made State Farm Holiday Hoops Classic All-Tournament Team after averaging 17.5 ppg. and shooting .667 from floor (10-15) in tourney.
- Poured in career-high 27 points (8-11 FG, 2-2 3FG, 9-9 FT) in win over Gonzaga.
- Dropped in 14 points (10 in second half) and snagged seven boards at Marquette.
- Had 16 points, five rebounds and five assists in tight home loss to #2 Connecticut ... hit acrobatic go-ahead basket in lane with 30.3 seconds left that was poised to be game-winner.
- Mimicked her UConn performance with five rebounds and five assists while also adding 12 points in the win over Louisville.

- Netted 15 points (6-8 FT) at Pittsburgh.
- Dropped in 19 points (2-2 3FG. 6-8 FG) and nabbed two steals vs. #16/17 Georgetown.
- Made her presence known with 14 points and four steals against #RV/23 St. John's.
- Knocked down 11 points (5-5 FT) and registered three boards, one block and two steals to limit Villanova.
- Good for 13 points, seven boards and three steals in the win over #RV/25 Syracuse.
- Finished strong at South Florida with game-high 19 points (12 in second half), and also grabbed career-high-tying eight rebounds.
- Had solid performance in win over Seton Hall, posting game-high 16 points (6-8 FG) for career-high 10th consecutive double-digit scoring game.
- Dropped in 18 points (5-10 FG) at #2 Connecticut.
- Netted game-high 22 points (7-13 FG, 8-8 FT) and snatched seven rebounds in victory at #19/18 West Virginia.
- Added 11 points and three steals in home finale against Cincinnati.
- Scored 17 points (11 in second half) while registering seven rebounds and two steals at #12/11 DePaul ... assisted on Devereaux Peters' go-ahead layup with 30 seconds left, the third time this year Novosel has factored into go-ahead basket in final 30 seconds (made jumpers vs. UCLA and Connecticut).
- Netted 17 points (8-8 FT), five rebounds and three steals in the BIG EAST final against #1 Connecticut.
- Logged 20 points, four rebounds and four assists in NCAA first-round win at Utah (had 20 points <u>combined</u> in first four NCAA postseason games).
- Shared team-high scoring honors with 17 points in NCAA second-round victory over Temple ... made all three of 3FG attempts, tying Irish NCAA tournament record.
- Had 15 points and seven rebounds in NCAA Sweet 16 victory over #21/20 Oklahoma.
- Made big impact in Elite Eight win over #4 Tennessee with 17 points, game-high five assists, four rebounds and two steals.
- Helped steer Irish towards to national semifinal win over #1 UConn, tossing in 22 points ... sank key three-pointer at 7:38 in second half to help the Irish pull away from Huskies ... made a defensive impact with four rebounds.

Novosel's Career Statistics — All Games

Year	GP	GS	Min	Avg	FG	FGA	Pct	3FG	FGA	Pct	FT	FTA	Pct	Off	Def	Tot	Avg	PF	FO	Ast	то	Blk	Stl	Pts	Avg
2008-09	31	0	638	20.6	74	150	.493	1	10	.100	65	90	.722	44	45	89	2.9	57	0	47	60	3	45	214	6.9
<u>2009-10</u>	35	4	527	15.1	59	138	.428	7	20	.350	51	67	.761	26	51	77	2.2	48	0	61	60	7	47	176	5.0
2010-11	38	38	1075	28.3	182	404	.450	31	74	.419	179	228	.785	46	107	153	4.0	60	1	75	98	11	75	574	15.1
TOTAL	104	42	2240	21.5	315	692	.455	39	104	.375	295	385	.766	116	203	319	3.1	165	1	183	218	21	167	964	9.3

Novosel's Career Statistics — NCAA Championship

10100010	oui 00i		ULIUU		1 onian	pronon	- P																		
Year	GP	GS	Min	Avg	FG	FGA	Pct	3FG	FGA	Pct	FT	FTA	Pct	Off	Def	Tot	Avg	PF	FO	Ast	то	Blk	Stl	Pts	Avg
2008-09	1	0	27	27.0	1	4	.250	0	0	.000	1	3	.333	3	2	5	5.0	4	0	0	3	0	1	3	3.0
2009-10	3	0	41	13.7	4	7	.571	1	2	.500	8	8	1.000	2	6	8	2.7	2	0	5	6	1	4	17	5.7
<u>2010-11</u>	5	5	161	32.2	31	69	.450	8	11	.727	21	27	.778	4	17	21	4.2	9	0	12	13	1	7	91	18.2
TOTAL	9	5	204	25.5	36	80	.450	9	13	.692	30	38	.789	9	25	34	3.8	15	0	17	22	2	12	111	12.3

Novosel Game-by-Ga	me																							
Opponent	Date	GS	Min	FG	FGA	Pct	3FG	FGA	Pct	FT	FTA	Pct	Off	Def	Tot	Avg	PF	FO	Α	то	Blk	Stl	Pts	Avg
NEW HAMPSHIRE	11/12/10	*	18	4	5	.800	0	0	.000	3	3	1.000	1	1	2	2.0	0	0	1	0	0	7	11	11.0
MOREHEAD STATE	11/15/10	*	15	3	5	.600	1	1	1.000	6	8	.750	1	3	4	3.0	1	0	0	4	0	0	13	12.0
UCLA	11/18/10	*	39	7	12	.583	2	4	.500	3	6	.500	3	3	6	4.0	4	0	4	4	0	1	19	14.3
at Kentucky	11/21/10	*	35	8	24	.333	1	7	.143	4	6	.667	3	5	8	5.0	2	0	3	4	2	0	21	16.0
IUPUI	11/26/10	*	23	4	7	.571	2	3	.667	2	2	1.000	0	1	1	4.2	1	0	2	1	2	1	12	15.2
WAKE FOREST	11/27/10	*	28	5	9	.556	2	5	.400	11	12	.917	1	2	3	4.0	1	0	3	3	0	4	23	16.5
BUTLER	11/28/10	*	30	7	14	.500	1	5	.200	5	8	.625	1	4	5	4.1	1	0	3	6	0	2	20	17.0
at Baylor	12/01/10	*	26	3	10	.300	0	4	.000	6	8	.750	1	2	3	4.0	5	1	1	1	0	4	12	16.4
PURDUE	12/05/10	*	27	6	12	.500	1	2	.500	3	3	1.000	1	3	4	4.0	2	0	3	5	1	1	16	16.3
at Providence	12/08/10	*	23	3	6	.500	0	2	.000	3	4	.750	1	1	2	3.8	0	0	2	1	0	1	9	15.6
CREIGHTON	12/11/10	*	28	4	7	.571	0	0	.000	3	4	.750	2	2	4	3.8	0	0	1	1	1	2	11	15.2
at Valparaiso	12/20/10	*	20	6	7	.857	0	1	.000	6	6	1.000	1	1	2	3.7	0	0	2	1	0	4	18	15.4
vs Gonzaga	12/29/10	*	33	8	11	.727	2	2	1.000	9	9	1.000	1	3	4	3.7	2	0	1	4	0	3	27	16.3
vs Loyola Marymount	12/30/10	*	16	2	4	.500	1	2	.500	3	4	.750	0	2	2	3.6	1	0	2	0	0	1	8	15.7
SE MISSOURI ST	01/02/11	*	14	3	4	.750	1	1	1.000	0	0	.000	3	3	6	3.7	1	0	3	1	0	1	7	15.1
at Marguette	01/05/11	*	29	4	10	.400	0	3	.000	6	7	.857	3	4	7	3.9	3	0	3	3	1	1	14	15.1
CONNECTICUT	01/08/11	*	32	6	15	.400	0	2	.000	4	7	.571	2	3	5	4.0	0	0	5	1	0	1	16	15.1
LOUISVILLE	01/12/11	*	24	2	7	.286	0	0	.000	8	12	.667	2	3	5	4.1	2	0	5	2	0	1	12	14.9
at Pittsburgh	01/15/11	*	23	4	8	.500	1	3	.333	6	8	.750	0	3	3	4.0	0	0	1	3	0	2	15	14.9
GEORGETOWN	01/18/11	*	31	6	8	.750	2	2	1.000	5	7	.714	0	1	1	3.9	2	0	1	3	1	2	19	15.2
ST. JOHN'S	01/23/11	*	27	5	14	.357	0	1	.000	3	3	1.000	1	2	3	3.8	1	0	2	3	0	4	13	15.0
at Villanova	01/29/11	*	34	3	15	.200	0	0	.000	5	5	1.000	0	3	3	3.8	0	0	2	0	1	2	11	14.9
SYRACUSE	02/01/11	*	28	4	11	.364	1	2	.500	4	6	.667	2	2	4	3.8	2	0	2	3	0	3	13	14.8
at South Florida	02/05/11	*	33	7	14	.500	1	1	1.000	4	5	.800	1	7	8	4.0	4	0	0	6	1	1	19	15.0
SETON HALL	02/08/11	*	27	6	8	.750	1	1	1.000	3	3	1.000	1	3	4	4.0	1	0	2	1	0	3	16	15.0
RUTGERS	02/12/11	*	31	2	6	.333	0	1	.000	2	2	1.000	0	3	3	3.9	0	0	1	3	0	1	6	14.7
at Connecticut	02/19/11	*	34	5	10	.500	1	1	1.000	7	13	.538	1	2	3	3.9	2	0	2	1	0	1	18	14.8
at West Virginia	02/22/11	*	36	7	13	.538	0	1	.000	8	8	1.000	2	5	7	4.0	1	0	0	2	0	1	22	15.0
CINCINNATI	02/26/11	*	22	4	11	.364	0	0	.000	3	4	.750	1	1	2	3.9	2	0	2	2	0	3	11	14.9
at DePaul	02/28/11	*	36	5	13	.385	1	2	.500	6	8	.750	2	5	7	4.0	2	0	1	4	0	2	17	15.0
vs Louisville	03/06/11	*	28	1	5	.200	0	1	.000	7	8	.875	2	1	3	4.0	4	0	2	6	0	3	9	14.8
vs DePaul	03/07/11	*	29	3	12	.250	0	1	.000	2	4	.500	0	4	4	4.0	2	0	1	3	0	2	8	14.6
at Connecticut	03/08/11	*	35	4	18	.222	1	2	.500	8	8	1.000	2	3	5	4.0	2	0	0	2	0	3	17	14.6
at Utah	03/19/11	*	35	7	16	.438	1	1	1.00	5	7	.714	1	3	4	4.0	2	0	4	1	1	1	20	15.2
vs Temple	03/21/11	*	34	4	9	.444	3	3	1.000	6	8	.750	1	0	1	3.9	2	0	0	1	0	2	17	14.9
vs Oklahoma	03/26/11	*	30	6	15	.400	3	5	.600	0	0	.000	2	5	7	4.0	1	0	3	8	0	2	15	14.9
vs Tennessee	03/28/11	*	37	6	16	.375	0	1	.000	5	5	1.000	0	4	4	4.0	1	0	5	1	0	2	17	14.9
vs Connecticut	04/03/11	*	25	8	13	.615	1	1	1.000	5	7	.714	0	4	4	4.0	3	0	0	3	0	0	22	15.1
Totals		38			404	.450	31	74	.419	179	228	.785	46	107	153	4.0	60	1	75	98	11	75	574	15.1



Career Highs

Points... 22 vs. Valparaiso (12/12/09) Rebounds......8 at Cincinnati (2/9/10) vs. Rutgers (2/12/11) Field Goals7 (2) last vs. Valparaiso (12/12/09) Field Goal Attempts......17 at St. John's (2/16/10) 3-Point Field Goals6 vs. Oklahoma (3/26/11) 3-Point Field Goal Att. 10 vs. Oklahoma (3/26/11) Free Throws7 vs. Tennessee (3/28/11) Free Throw Attempts.....8 (2) last vs. Tennessee (3/28/11) vs. Ark.-Pine Bluff (11/15/09) Blocked Shots..... 1 (8) last vs. Connecticut (1/8/11) Minutes Played36 at St. John's (2/16/10)

Miscellaneous

Double-doubles1 Double-figure scoring games 25 20-point games......2 Double-figure rebound games.0 5-assist games7 5-steal games7

#22 • Brittany Mallory

Guard • 5-10 • Sr.-3V • Baltimore, Md. (McDonogh School)

Did You Know?

- Nickname is "Chip", which she gained during summer school prior to her freshman year after an encounter with a chipmunk while biking across campus.
- Earned certificate of merit for participation in Notre Dame's Rosenthal Leadership Institute in 2007-08 academic year.
 One of two ND players (along with Devereaux Peters) coming off torn ACLs in their left knees suffered in first month of 2008-09 season.
- One of eight Fighting Irish basketball players who also competed in another sport in high school was a two-time honorable mention All-America lacrosse midfielder and named to the 2006 high school All-Tewaaraton Team; in fact, was actively recruited by several Division I schools to play lacrosse, but chose to focus on basketball at Notre Dame.
 Steady ballhandler with 1.40 career assist/turnover ratio.
- 2010-11 Highlights
- Averaging 7.1 points and team-high 2.1 steals per game with career-high .407 three-point percentage ... also had .468 three-point percentage in BIG EAST regular season play (led conference).
- Notched nine points and five steals in season opener against New Hampshire.
- Delivered seven points and game-high five steals vs. Morehead State.
- Suffered sprained ankle early in second half of double-OT loss to #15 UCLA ... subsequently did not play in loss at #9/10 Kentucky.
- In her first start in nearly two weeks, posted eight points and six boards at #2/3 Baylor.
- Dished out a game-high seven assists to match a careerbest against Creighton.
- Torched Valparaiso with 12 points, four assists and five steals in 23 minutes.
- Bested previous season-high by scoring 13 points in the win over Marquette, highlighted by 3-of-4 shooting from long distance ... also added game-high four steals.
- Netted two of three attempts from downtown vs. #2 Connecticut.
- Had 11 points vs. Louisville, including three shots outside the arc (plus trey at the buzzer to close the first half).
- Poured in a season-high 14 points vs. #16/17 Georgetown, including three three-pointers and two steals.
- Posted five assists and three steals against #RV/23 St. John's.
- Dropped in six points with three assists in victory over #RV/25 Syracuse.
- Added 13 points (4-6 FG), three assists and season-high five steals against Seton Hall.
- Made presence known in win over Rutgers as first ND player since 2005 (Megan Duffy) to record double-double in points/assists, posting career-high 10 assists while scoring 10 points (2-2 3FG) ... also nabbed four boards and two steals.

- Played 100th career game at #2 Connecticut, ending up with six points (2-3 3FG) and two steals ... made biggest impact at defensive end, holding UConn's Maya Moore scoreless for first 14:31 of game and just 12 points for contest.
- Had perfect shooting night (4-4 FG, 1-1 3FG) in win at #19/18 West Virginia.
- Knocked in six points with three rebounds and three assists in home finale against Cincinnati.
- Closed out regular season with 10 points at #12/11 De-Paul ... also recorded four assists and game-high four steals, including theft with 30 seconds to play that led to Devereaux Peters' go-ahead layup.
- Had nine points, three rebounds and three assists in BIG EAST quarterfinal win over Louisville.
- Tallied nine points and three rebounds in BIG EAST semifinal victory over #9/13 DePaul ... forced critical DePaul turnover with 10.8 seconds left and Irish leading by two points, then converted two free throws with 2.5 seconds left to seal win.
- Logged five rebounds and team-high four assists (one turnover) in 36 minutes of BIG EAST final against topranked Connecticut.
- Snagged five rebounds and key late-game steal in NCAA opener at Utah — also held Utah's leading scorer, Iwalani Rodrigues (21 points) scoreless in final 10 minutes (0-1 FG) after shifting defensive assignment down the stretch.
- Dished out six assists (one turnover) in 35 minutes, helping fuel NCAA second-round win over Temple.
- Erupted for season high 20 points, burying 6-of-10 threepointers to tie school record for triples in NCAA tournament game, in Sweet 16 win over #21/20 Oklahoma.
- Offered veteran leadership in Elite Eight victory over #4 Tennessee, converting 7-of-8 free throws in final 1:32 to help lock down Final Four berth.
- Dropped in eight points and posted four rebounds in the NCAA national semifinal win over #1 UConn ... also sharp defensively, managing two steals from the Huskies.

Mallory's Career Statistics — All Games

Year	GP	GS	Min	Avg	FG	FGA	Pct	3FG	FGA	Pct	FT	FTA	Pct	Off	Def	Tot	Avg	PF	FO	Ast	то	Blk	Stl	Pts	Avg
2007-08	33	0	533	16.2	64	187	.342	34	122	.279	46	57	.807	26	46	72	2.2	52	0	29	36	3	42	208	6.3
2008-09	7	3	154	22.0	21	45	.467	7	20	.350	8	13	.615	5	18	23	3.3	15	0	20	9	1	11	57	8.1
<u>2009-10</u>	35	2	676	19.3	76	206	.369	28	91	.308	49	66	.742	32	74	106	3.0	62	0	79	56	5	61	229	6.5
2010-11	36	34	984	27.3	82	188	.436	44	108	.407	49	66	.742	19	63	82	2.3	74	1	98	61	1	75	257	7.1
TOTAL	111	39	2347	21.1	243	626	.388	113	341	.331	152	202	.752	82	201	283	2.5	203	1	226	162	10	189	751	6.8

Mallory's (Career	Statis	stics –	– NCAA	Cham	pionshi	ip																		
Year	GP	GS	Min	Avg	FG	FGA	Pct	3FG	FGA	Pct	FT	FTA	Pct	Off	Def	Tot	Avg	PF	FO	Ast	то	Blk	Stl	Pts	Avg
2007-08	3	0	40	13.3	3	12	.250	1	7	.143	4	6	.667	4	8	12	4.0	4	0	1	4	1	2	11	3.7
2008-09		Dic	d not p	lay (inju	ry)																				
2009-10	3	0	39	13.0	3	8	.375	1	3	.333	0	0	.000	2	6	8	2.7	3	0	2	1	0	2	7	2.3
2010-11	5	5	167	33.4	13	33	.394	8	21	.381	8	11	.727	3	20	23	4.6	12	0	13	6	0	9	42	8.4
TOTAL	11	5	246	22.4	19	53	.359	10	31	.323	12	17	.706	9	34	53	4.8	19	0	16	11	1	13	60	5.5

Mallory Game-by-Ga	me																							
Opponent	Date	GS	Min	FG	FGA	Pct	3FG	FGA	Pct	FT	FTA	Pct	Off	Def	Tot	Avg	PF	FO	Α	то	Blk	Stl	Pts	Avg
NEW HAMPSHIRE	11/12/10	*	20	3	8	.375	1	4	.250	2	2	1.000	0	1	1	1.0	0	0	3	1	0	5	9	9.0
MOREHEAD STATE	11/15/10	*	18	1	2	.500	1	1	1.000	4	6	.667	1	1	2	1.5	0	0	2	0	0	5	7	8.0
UCLA	11/18/10	*	22	1	4	.250	1	3	.333	1	2	.500	1	0	1	1.3	1	0	1	1	0	1	4	6.7
WAKE FOREST	11/27/10		15	1	2	.500	1	2	.500	0	0	.000	0	1	1	1.3	3	0	1	0	0	0	3	5.8
BUTLER	11/28/10		13	2	3	.667	2	3	.667	0	0	.000	0	2	2	1.4	1	0	0	1	0	1	6	5.8
at Baylor	12/01/10	*	22	3	7	.429	2	3	.667	0	0	.000	2	4	6	2.2	3	0	2	4	0	1	8	6.2
PURDUE	12/05/10	*	23	1	4	.250	0	2	.000	2	3	.667	0	0	0	1.9	1	0	3	2	0	2	4	5.9
at Providence	12/08/10	*	23	3	5	.600	0	1	.000	0	1	.000	0	0	0	1.6	1	0	2	0	0	3	6	5.9
CREIGHTON	12/11/10	*	27	3	4	.750	0	0	.000	1	1	1.000	0	3	3	1.8	2	0	7	2	0	2	7	6.0
at Valparaiso	12/20/10	*	23	3	5	.600	0	2	.000	6	7	.857	2	1	3	1.9	1	0	4	3	0	5	12	6.6
vs Gonzaga	12/29/10	*	24	1	4	.250	1	2	.500	0	0	.000	0	0	0	1.7	4	0	3	1	0	3	3	6.3
vs Loyola Marymount	t 12/30/10	*	20	2	5	.400	2	3	.667	0	0	.000	1	0	1	1.7	2	0	1	1	0	1	6	6.3
SE MISSOURI ST	01/02/11	*	15	1	6	.167	1	6	.167	0	0	.000	0	1	1	1.6	0	0	1	0	0	2	3	6.0
at Marquette	01/05/11	*	32	4	7	.571	3	4	.750	2	2	1.000	0	2	2	1.6	1	0	2	1	0	4	13	6.5
CONNECTICUT	01/08/11	*	33	2	5	.400	2	3	.667	0	0	.000	1	0	1	1.6	1	0	1	3	1	2	6	6.5
LOUISVILLE	01/12/11	*	26	3	8	.375	3	7	.429	2	2	1.000	0	5	5	1.8	2	0	3	1	0	2	11	6.8
at Pittsburgh	01/15/11	*	10	1	3	.333	0	1	.000	0	0	.000	0	2	2	1.8	1	0	1	1	0	1	2	6.5
GEORGETOWN	01/18/11	*	35	4	7	.571	3	6	.500	3	4	.750	1	1	2	1.8	4	0	4	5	0	2	14	6.9
ST. JOHN'S	01/23/11	*	30	2	7	.286	1	3	.333	1	2	.500	2	4	6	2.1	2	0	5	2	0	3	6	6.8
at Villanova	01/29/11	*	33	0	2	.000	0	2	.000	0	0	.000	0	0	0	2.0	3	0	1	4	0	2	0	6.5
SYRACUSE	02/01/11	*	32	2	5	.400	1	4	.250	1	2	.500	1	0	1	1.9	2	0	3	1	0	1	6	6.5
at South Florida	02/05/11	*	26	1	2	.500	1	2	.500	0	0	.000	0	1	1	1.9	4	0	2	0	0	1	3	6.3
SETON HALL	02/08/11	*	24	4	6	.667	1	2	.500	4	6	.667	0	1	1	1.8	3	0	3	2	0	5	13	6.6
RUTGERS	02/12/11	*	35	3	4	.750	2	2	1.000	2	2	1.000	0	4	4	1.9	0	0	10	1	0	2	10	6.8
at Connecticut	02/19/11	*	30	2	5	.400	2	3	.667	0	0	.000	1	1	2	1.9	4	0	1	4	0	2	6	6.7
at West Virginia	02/22/11	*	32	4	4	1.000	1	1	1.000	0	0	.000	0	1	1	1.9	3	0	4	3	0	1	9	6.8
<u>CINCINNATI</u>	02/26/11	*	28	2	5	.400	1	3	.333	1	2	.500	2	1	3	1.9	3	0	3	2	0	1	6	6.8
at DePaul	02/28/11	*	37	4	7	.571	1	3	.333	1	1	1.000	0	2	2	1.9	2	0	4	4	0	4	10	6.9
vs Louisville	03/06/11	*	37	3	6	.500	1	2	.500	2	4	.500	0	2	2	1.9	0	0	3	1	0	1	9	7.0
vs DePaul	03/07/11	*	36	2	6	.333	1	3	.333	4	4	1.000	0	3	3	2.0	3	0	1	3	0	1	9	7.0
at Connecticut	03/08/11	*	36	1	7	.143	0	4	.000	2	2	1.000	1	4	5	2.1	5	1	4	1	0	0	4	6.9
at Utah	03/19/11	*	28	0	3	.000	0	2	.000	0	0	.000	0	5	5	5.0	4	0	1	0	0	1	0	0.0
vs Temple	03/21/11	*	35	2	6	.333	0	4	.000	0	1	.000	0	2	2	2.2	3	0	6	1	0	1	4	6.6
vs Oklahoma	03/26/11	*	34	7	14	.500	6	10	.600	0	0	.000	1	3	4	2.2	2	0	2	3	0	3	20	7.0
vs Tennessee	03/28/11	*	35	1	4	.250	1	2	.500	7	8	.875	1	2	3	2.2	1	0	3	2	0	2	10	7.1
vs Connecticut	04/03/11	*	35	3	6	.500	1	3	.333	1	2	.500	1	3	4	2.3	2	0	1	0	0	2	8	7.1
Totals		34	984	82	188	.436	44	108	.407	49	66	.742	19	63	82	2.3	74	1	98	61	1	75	257	7.1



#23 • Kayla McBride

Guard • 5-11 • Fr.-HS • Erie, Pa. (Villa Maria Academy)

Did You Know?

- Nickname is "K-Mac".
- One of three McDonald's All-Americans (Diggins, Peters) and two Gatorade state high school players of the year (Diggins Indiana) on this year's Fighting Irish roster.
- One of three current Notre Dame players (Achonwa, Diggins) to earn a medal in international basketball competition, having started for gold medal-winning USA side at 2010 FIBA U18 Americas Championships in Colorado Springs.

Career Highs

Points
vs. Loyola Marymount (12/30/10)
Rebounds6 (4)
last vs. Louisville (1/12/11)
Assists4
at Kentucky (11/21/10)
Field Goals9
vs. Loyola Marymount (12/30/10)
Field Goal Attempts
vs. Loyola Marymount (12/30/10)
3-Point Field Goals2
vs. UCLA (11/18/10)
· · · · · · · · · · · · · · · · · · ·
3-Point Field Goal Att3 (2)
at Baylor (12/1/10)
Free Throws5
vs. SE Missouri St. (1/2/11)
Free Throw Attempts6
vs. SE Missouri St. (1/2/11)
Steals
last vs. IUPUI (11/26/10)
Blocked Shots1 (3)
last vs. Creighton (12/11/10)
Minutes Played34
at Kentucky (11/21/10)

Miscellaneous

Double-doubles0
Double-figure scoring games 7
20-point games1
Double-figure rebound games.0
5-assist games0
5-steal games0

- Ranks fifth on team in scoring (8.7 ppg), first in free throw percentage (.862) and second in field goal percentage (.557).
- Collected eight points and three steals in college debut against New Hampshire.
- Dropped in game-high 14 points (7-11 FG) while adding six rebounds and two steals against Morehead State.
- Played season-high 33 minutes against #15 UCLA, tallying 11 points (2-3 3FG), four rebounds and season-best three assists.
- Made first career start at #9/10 Kentucky, dishing out career-high four assists while pouring in 10 points against the Wildcats.
- Filled the stat sheet against Butler with 11 points, five boards, three assists and a pair of steals.
- Steady outing with nine points vs. Creighton.
- Tied a season-best with six boards at Valparaiso while adding seven points.
- Posted best day of young career vs. Loyola Marymount with personal bests of 20 points (9-14 FG) and six rebounds.
- Stayed hot with 17 points on 6-of-10 shooting with four boards against Southeast Missouri State.

- Tied for team-high scoring honors with 14 points, while adding career-high-tying six rebounds against Louisville.
- Had successful homecoming to western Pennsylvania in win at Pittsburgh, pouring in eight points along with five boards and three assists.
- Will miss remainder of 2010-11 season while she attends to an off-the-court issue ... continuing to practice with the team.

McBride's Career Statistics — All Games Year GP GS Min Avg FG FGA Pct FT FTA Pct Off Def Tot Avg PF FO Ast TO Blk Stl Pts Avg 2010-11 19 4 452 23.8 68 122 .557 4 17 .235 25 29 .862 20 43 63 3.3 22 0 29 33 3 18 165 8.7 TOTAL 19 4 452 23.8 68 122 .557 4 17 .235 25 29 .862 20 43 63 3.3 22 0 29 33 3 18 165 8.7																								
GF	GS	Min	Avg	FG	FGA	Pct	FG	FGA	Pct	FT	FTA	Pct	Off	Def	Tot	Avg	PF	FO	Ast	то	Blk	Stl	Pts	Avg
19	4	452	23.8	68	122	.557	4	17	.235	25	29	.862	20	43	63	3.3	22	0	29	33	3	18	165	8.7
19	4	452	23.8	68	122	.557	4	17	.235	25	29	.862	20	43	63	3.3	22	0	29	33	3	18	165	8.7
McBride's Career Statistics — NCAA Championship																								
GP	GS	Min	Avg	FG	FGA	Pct	FG	FGA	Pct	FT	FTA	Pct	Off	Def	Tot	Avg	PF	FO	Ast	то	Blk	Stl	Pts	Avg
	Firs	st appe	earance)																				
	Fir	st app	earanc	e																				
	19 areer	19 4 areer Stati GP GS Fire	19 4 452 areer Statistics - GP GS Min First appe	19 4 452 23.8 areer Statistics — NCAA GP GS Min Avg First appearance	19 4 452 23.8 68 areer Statistics — NCAA Char	19 4 452 23.8 68 122 areer Statistics — NCAA Championsh GP GS Min Avg FG FGA First appearance	19 4 452 23.8 68 122 .557 areer Statistics — NCAA Championship GP GS Min Avg FG FGA Pct First appearance	19445223.868122.5574areer Statistics — NCAA ChampionshipGPGSMinAvgFGFGAPctFGFirst appearance	19445223.868122.557417areer Statistics — NCAA ChampionshipGPGSMinAvgFGFGAPctFGFGAFirst appearance	19 4 452 23.8 68 122 .557 4 17 .235 areer Statistics — NCAA Championship GP GS Min Avg FG FGA Pct FG FGA Pct First appearance FG FG FG FG FG FG FG	19445223.868122.557417.23525areer Statistics — NCAA ChampionshipGPGSMinAvgFGFGAPctFGFGAPctFTFirst appearance	19445223.868122.557417.2352529areer Statistics — NCAA ChampionshipGPGSMinAvgFGFGAPctFGFGAPctFTFTAFirst appearance	19 4 452 23.8 68 122 .557 4 17 .235 25 29 .862 areer Statistics NCAA Championship GP GS Min Avg FG FGA Pct FG FGA Pct FT FTA Pct First appearance F <	19 4 452 23.8 68 122 .557 4 17 .235 25 29 .862 20 areer Statistics — NCAA Championship GP GS Min Avg FG FGA Pct FG FGA Pct Off First appearance FG FGA Pct FG FGA Pct FT FTA Pct Off	19 4 452 23.8 68 122 .557 4 17 .235 25 29 .862 20 43 areer Statistics — NCAA Championship GP GS Min Avg FG FGA Pct FG FGA Pct Off Def First appearance FG FGA Pct FG FGA Pct FT FTA Pct Off Def	19 4 452 23.8 68 122 .557 4 17 .235 25 29 .862 20 43 63 areer Statistics — NCAA Championship GP GS Min Avg FG FGA Pct FG FGA Pct FT FTA Pct Off Def Tot First appearance FG FGA Pct FG FGA Pct FT FTA Pct Off Def Tot	19 4 452 23.8 68 122 .557 4 17 .235 25 29 .862 20 43 63 3.3 areer Statistics — NCAA Championship GP GS Min Avg FG FGA Pct FG FGA Pct FT FTA Pct Off Def Tot Avg First appearance	19 4 452 23.8 68 122 .557 4 17 .235 25 29 .862 20 43 63 3.3 22 areer Statistics — NCAA Championship	19 4 452 23.8 68 122 .557 4 17 .235 25 29 .862 20 43 63 3.3 22 0 areer Statistics — NCAA Championship GP GS Min Avg FG FGA Pct FT FTA Pct Off Def Tot Avg PF FO First appearance FG FG	19 4 452 23.8 68 122 .557 4 17 .235 25 29 .862 20 43 63 3.3 22 0 29 areer Statistics — NCAA Championship GP GS Min Avg FG FGA Pct FT FTA Pct Off Def Tot Avg PF FO Ast First appearance F F F F F F Avg PF FO Ast	19 4 452 23.8 68 122 .557 4 17 .235 25 29 .862 20 43 63 3.3 22 0 29 33 areer Statistics — NCAA Championship GP GS Min Avg FG FGA Pct FG FGA Pct FT FTA Pct Off Def Tot Avg PF FO Ast TO First appearance	19 4 452 23.8 68 122 .557 4 17 .235 25 29 .862 20 43 63 3.3 22 0 29 33 3 areer Statistics — NCAA Championship GP GS Min Avg FG FGA Pct FG FTA Pct Off Def Tot Avg PF FO Ast TO Blk First appearance	19 4 452 23.8 68 122 .557 4 17 .235 25 29 .862 20 43 63 3.3 22 0 29 33 3 18 areer Statistics — NCAA Championship GP GS Min Avg FG FGA Pct FT FTA Pct Off Def Tot Avg PF FO Ast TO Blk StI First appearance F <	19 4 452 23.8 68 122 .557 4 17 .235 25 29 .862 20 43 63 3.3 22 0 29 33 3 18 165 areer Statistics — NCAA Championship GP GS Min Avg FG FGA Pct FT FTA Pct Off Def Tot Avg PF FO Ast TO Blk Sti Pts First appearance F

McBride Game-by-Ga	ame																							
Opponent	Date	GS	Min	FG	FGA	Pct	3FG	FGA	Pct	FT	FTA	Pct	Off	Def	Tot	Avg	PF	FO	Α	то	Blk	Stl	Pts	Avg
NEW HAMPSHIRE	11/12/10		23	3	9	.333	0	1	.000	2	2	1.000	0	2	2	2.0	0	0	2	2	0	3	8	8.0
MOREHEAD STATE	11/15/10		21	7	11	.636	0	0	.000	0	0	.000	2	4	6	4.0	2	0	1	2	1	2	14	11.0
UCLA	11/18/10		33	4	8	.500	2	3	.667	1	2	.500	4	0	4	4.0	2	0	3	1	0	1	11	11.0
at Kentucky	11/21/10	*	34	5	9	.556	0	2	.000	0	0	.000	0	2	2	3.5	1	0	4	1	0	0	10	10.8
IUPUI	11/26/10	*	26	4	6	.667	0	0	.000	0	0	.000	1	1	2	3.2	1	0	2	1	0	3	8	10.2
WAKE FOREST	11/27/10	*	20	3	4	.750	0	1	.000	0	0	.000	0	2	2	3.0	2	0	0	5	0	2	6	9.5
BUTLER	11/28/10	*	30	4	7	.571	0	1	.000	3	4	.750	2	3	5	3.3	0	0	3	1	1	2	11	9.7
at Baylor	12/01/10		24	2	6	.333	0	3	.000	2	2	1.000	1	2	3	3.3	1	0	0	1	0	0	6	9.3
PURDUE	12/05/10		22	3	3	1.000	0	0	.000	0	0	.000	0	1	1	3.0	1	0	3	1	0	0	6	8.9
at Providence	12/08/10		21	1	4	.250	0	0	.000	0	0	.000	0	1	1	2.8	0	0	1	1	0	0	2	8.2
CREIGHTON	12/11/10		17	3	4	.750	0	0	.000	3	3	1.000	0	2	2	2.7	0	0	1	1	1	0	9	8.3
at Valparaiso	12/20/10		25	2	5	.400	1	2	.500	2	2	1.000	1	5	6	3.0	0	0	1	2	0	1	7	8.2
vs Gonzaga	12/29/10		20	2	6	.333	0	2	.000	0	0	.000	0	1	1	2.8	1	0	0	1	0	0	4	7.8
vs Loyola Marymount	12/30/10		27	9	14	.643	0	1	.000	2	2	1.000	2	4	6	3.1	0	0	1	1	0	2	20	8.7
SE MISSOURI ST	01/02/11		26	6	10	.600	0	0	.000	5	6	.833	2	2	4	3.1	0	0	2	1	0	0	17	9.3
at Marquette	01/05/11		19	1	2	.500	0	0	.000	0	0	.000	1	2	3	3.1	2	0	0	2	0	1	2	8.8
CONNECTICUT	01/08/11		14	1	1	1.000	0	0	.000	0	0	.000	1	1	2	3.1	3	0	1	3	0	0	2	8.4
LOUISVILLE	01/12/11		19	5	7	.714	1	1	1.000	3	4	.750	2	4	6	3.2	4	0	1	3	0	1	14	8.7
at Pittsburgh	01/15/11		31	3	6	.500	0	0	.000	2	2	1.000	1	4	5	3.3	2	0	3	3	0	0	8	8.7
TOTAL		4	452	68	122	.557	4	17	.235	25	29	.862	20	43	63	3.3	22	0	29	33	3	18	165	8.7



Career Highs

vs. DePaul (2/14/10) Rebounds 13 vs. UCLA (11/18/10) Assists......7 at Louisville (1/19/10) Field Goals 10 vs. DePaul (2/14/10) Field Goal Attempts...... 17 vs. DePaul (2/14/10) 3-Point Field Goals 2 (7) last vs. lona (11/22/09) 3-Point Field Goal Att. 6 vs. Minnesota (3/22/09) Free Throws 8 at South Florida (2/17/09) Free Throw Attempts..... 12 vs. Syracuse (2/24/09) Steals 4 (2) last vs. IPFW (12/8/09) Blocked Shots...... 3 at Pittsburgh (2/3/09) Minutes Played 44 vs. UCLA (11/18/10)

Miscellaneous

Double-doubles4
Double-figure scoring games 55
20-point games3
Double-figure rebound games.5
5-assist games3
5-steal games0

#32 • Becca Bruszewski

Guard • 6-1 • Sr.-3V • Valparaiso, Ind. (Wheeler HS)

Did You Know?

- Last name is pronounced "broo-SHEFF-skee" ... nickname is "Bruiser", due to her fearless, physical style of play and her penchant for leaving teammates and opponents black and blue after a practice or game
- One of eight Fighting Irish basketball players who also competed in another sport in high school was a three-time all-state volleyball middle blocker and still holds school records for career kills (2,042) and blocks (452), and singleseason kills (657) and blocks (139).
- First Notre Dame women's basketball player from northwest Indiana, hailing from same area of state as former Fighting Irish men's basketball All-America power forward (and current Cleveland Cavaliers rookie) Luke Harangody.
- Became 27th 1,000-point scorer in school history on Feb. 1 vs. Syracuse (currently 22nd all-time with 1,142 points).

2010-11 Highlights

- Collecting 9.0 points and career-high 5.4 rebounds per game with .515 field goal percentage.
- Has sharpened focus at foul line, making 37 of her last 45 free throws (.822) after starting season 25-of-46 (.543).
 Dished out three assists in season opener against New
- Hampshire.
- Tallied seven points (including six in game-opening 20-2 run) and game-high seven rebounds against Morehead State.
- Posted third career double-double with 12 points and career-high 13 rebounds in career-best 44 minutes against #15 UCLA.
- Narrowly missed out on back-to-back double-doubles with 12 points and eight caroms at #9 Kentucky.
- Solid at the WBCA Classic with 9.0 ppg. and 3.7 rpg. while going 10-for-19 (.526) from the floor over the three game stretch.
- Had eight points and six boards against Purdue.
- Poured in season-high 17 points with six rebounds in 25 minutes of action during a home win over Creighton.
- Despite being weakened with head cold, converted all six shots in 19 minutes vs. Loyola Marymount, finishing with 12 points (eight in second half).
- Knocked down 6-of-9 shots for 12 points with five boards during a home rout of Southeast Missouri State.
- Racked up 11 points, six boards and two assists to help down Louisville.
- Dropped in 10 points and added three assists during win over #16/17 Georgetown.
- Helped shut down #RV/23 St. John's with a season-high 19 points (on 8-of 11 shooting).
- Collected her second double-double of the season with 10 points and game-high 10 boards at Villanova.
- Piled up 12 points (5-7 FG), seven boards and three steals against #RV/25 Syracuse ... scored 1,000th career point early in first half.
- Picked up her first "5-5-5" game of the season (and second of her career) with 16 points, six rebounds and a season-high five assists at South Florida.

- ◆ Added 10 points and two blocks in win over Seton Hall.
- Has scored in double figures in a career-high six consecutive games and seven of her last nine.
- Tallied six points and four boardsin win against Rutgers.
 Battled through foul trouble to pile up eight points, six rebounds and two steals at #2 Connecticut.
- Had near double-double at #19/18 West Virginia with 10 points and game-high nine rebounds.
- Went 4-4 at the charity stripe to total 12 points in her last regular season game at home ... also good for five boards, two assists and one steal in that win over Cincinnati.
- Scored six points and two steals before fouling out in 13 minutes at #12/11 DePaul.
- Totaled eight points and 10 rebounds in BIG EAST quarterfinal win over Louisville.
- Had seven points and three rebounds in BIG EAST semifinal victory over #9/13 DePaul.
- Netted eight points and three boards in BIG EAST title game against #1 Connecticut.
- Piled up 13 points, six rebounds and season-high six assists in NCAA Championship opener at Utah, logging her second "5-5-5" game of season and third of her career.
- Dropped in 12 points (8-8 FT) and nabbed six rebounds in NCAA second-round win over Temple ... FT shooting performance tied for third-best in school history for an NCAA tournament game.
- Played in school-record 133rd career game in Sweet 16 victory over #21/20 Oklahoma.
- Gritty performance playing on injured knee in Elite Eight against #4 Tennessee, starting and playing game-high 37 minutes, finishing with 13 points and eight rebounds to help Irish reach Final Four.
- Grabbed game-high eight rebounds in NCAA national semifinal win over #1 Connecticut.

Bruszewski's Career Statistics — All Games

Year	GP	GS	Min	Avg	FG	FGA	Pct	3FG	FGA	Pct	FT	FTA	Pct	Off	Def	Tot	Avg	PF	FO	Ast	то	Blk	Stl	Pts	Avg
2007-08	32	0	423	13.2	58	104	.558	1	2	.500	42	54	.778	37	43	80	2.5	58	0	13	31	10	16	159	5.0
2008-09	31	31	842	27.2	132	271	.487	21	56	.375	48	71	.676	31	125	156	5.0	88	2	52	53	15	33	333	10.7
2009-10	34	26	629	18.5	129	261	.494	8	31	.258	42	64	.656	46	60	106	3.1	92	3	48	42	18	23	308	9.1
2010-11	38	38	959	25.2	140	272	.515	0	8	.000	62	93	.667	62	143	205	5.4	98	3	59	76	18	39	342	9.0
TOTAL	135	95	2853	21.1	459	908	.506	30	97	.309	194	282	.688	176	371	547	4.1	336	8	172	202	61	111	1142	8.5

Bruszewsl	ki's Ca	reer S	Statisti	cs — N	ICAA C	hampio	nship																		
Year	GP	GS	Min	Avg	FG	FGA	Pct	3FG	FGA	Pct	FT	FTA	Pct	Off	Def	Tot	Avg	PF	FO	Ast	то	Blk	Stl	Pts	Avg
2007-08	3	0	71	23.7	12	25	.480	0	0	.000	8	9	.889	4	6	10	3.3	8	0	2	5	2	4	32	11.3
2008-09	1	1	34	34.0	3	10	.300	2	6	.333	3	6	.500	0	7	7	7.0	2	0	4	0	0	1	11	11.0
2009-10	3	0	50	16.7	8	19	.421	0	3	.000	2	4	.500	3	5	8	2.7	7	0	3	3	1	3	18	6.0
<u>2010-11</u>	5	5	133	26.6	14	32	.438	0	0	.000	14	20	.700	8	25	33	6.6	17	0	10	11	1	6	44	8.8
TOTAL	12	6	288	24.0	37	86	.430	2	9	.222	27	39	.692	15	43	58	4.8	30	0	19	19	4	14	103	8.8

Bruszewski Game-by	/-Game																							
Opponent	Date	GS	Min	FG	FGA	Pct	3FG	FGA	Pct	FT	FTA	Pct	Off	Def	Tot	Avg	PF	FO	Α	то	Blk	Stl	Pts	Avg
NEW HAMPSHIRE	11/12/10	*	15	0	1	.000	0	0	.000	1	2	.500	0	0	0	0.0	0	0	3	1	0	1	1	1.0
MOREHEAD STATE	11/15/10	*	18	3	6	.500	0	0	.000	1	2	.500	2	5	7	3.5	2	0	0	2	1	1	7	4.0
UCLA	11/18/10	*	44	6	12	.500	0	0	.000	0	0	.000	4	9	13	6.7	5	1	3	3	0	2	12	6.7
at Kentucky	11/21/10	*	31	5	9	.556	0	1	.000	2	5	.400	5	3	8	7.0	5	1	1	1	0	0	12	8.0
IUPUI	11/26/10	*	19	3	5	.600	0	0	.000	3	4	.750	0	3	3	6.2	1	0	2	1	1	2	9	8.2
WAKE FOREST	11/27/10	*	19	3	8	.375	0	2	.000	2	4	.500	3	4	7	6.3	3	0	4	2	0	2	8	8.2
BUTLER	11/28/10	*	20	4	6	.667	0	0	.000	2	3	.667	1	0	1	5.6	3	0	1	1	1	0	10	8.4
at Baylor	12/01/10	*	28	1	7	.143	0	1	.000	0	0	.000	1	1	2	5.1	4	0	0	3	0	0	2	7.6
PURDUE	12/05/10	*	22	4	6	.667	0	1	.000	0	0	.000	1	5	6	5.2	4	0	1	3	0	0	8	7.7
at Providence	12/08/10	*	25	3	7	.429	0	0	.000	3	4	.750	1	5	6	5.3	2	0	1	0	1	1	9	7.8
CREIGHTON	12/11/10	*	25	8	13	.615	0	0	.000	1	2	.500	1	5	6	5.4	2	0	0	2	1	0	17	8.6
at Valparaiso	12/20/10	*	20	4	6	.667	0	0	.000	0	0	.000	2	2	4	5.3	1	0	1	2	0	0	8	8.6
vs Gonzaga	12/29/10	*	33	1	4	.250	0	0	.000	0	0	.000	1	7	8	5.5	2	0	3	4	0	2	2	8.1
vs Loyola Marymount	12/30/10	*	19	6	6	1.000	0	0	.000	0	0	.000	2	2	4	5.4	0	0	3	4	0	1	12	8.4
SE MISSOURI ST	01/02/11	*	16	6	9	.667	0	1	.000	0	0	.000	3	2	5	5.3	0	0	2	0	0	1	12	8.6
at Marguette	01/05/11	*	15	1	3	.333	0	0	.000	2	2	1.000	1	2	3	5.2	4	0	2	1	1	0	4	8.3
CONNECTICUT	01/08/11	*	22	4	9	.444	0	0	.000	0	0	.000	2	4	6	5.2	3	0	1	0	1	1	8	8.3
LOUISVILLE	01/12/11	*	33	5	10	.500	0	0	.000	1	4	.250	3	3	6	5.3	3	0	2	1	0	0	11	8.4
at Pittsburgh	01/15/11	*	20	2	4	.500	0	0	.000	0	0	.000	1	3	4	5.2	1	0	1	0	1	1	4	8.2
GEORGETOWN	01/18/11	*	24	4	10	.400	0	0	.000	2	4	.500	1	3	4	5.2	4	0	3	1	0	0	10	8.3
ST. JOHN'S	01/23/11	*	25	8	11	.727	0	0	.000	3	5	.600	1	0	1	5.0	2	0	1	2	1	1	19	8.8
at Villanova	01/29/11	*	33	4	8	.500	0	1	.000	2	5	.400	2	8	10	5.2	0	0	0	1	0	4	10	8.9
SYRACUSE	02/01/11	*	25	5	7	.714	0	0	.000	2	2	1.000	2	5	7	5.3	4	0	1	5	1	3	12	9.0
at South Florida	02/05/11	*	37	4	7	.571	0	0	.000	8	9	.889	4	2	6	5.3	2	0	5	1	2	0	16	9.3
SETON HALL	02/08/11	*	18	5	7	.714	0	0	.000	0	2	.000	0	1	1	5.1	3	0	2	1	2	0	10	9.3
RUTGERS	02/12/11	*	33	3	4	.750	0	0	.000	0	0	.000	0	4	4	5.1	4	0	0	3	1	1	6	9.2
at Connecticut	02/19/11	*	31	4	12	.333	0	0	.000	0	0	.000	2	4	6	5.1	4	0	0	5	1	2	8	9.1
at West Virginia	02/22/11	*	37	5	8	.625	0	0	.000	0	0	.000	3	6	9	5.3	3	0	0	6	1	0	10	9.2
CINCINNATI	02/26/11	*	28	4	9	.444	0	1	.000	4	4	1.000	2	3	5	5.2	0	0	2	0	0	1	12	9.3
at DePaul	02/28/11	*	13	3	6	.500	0	0	.000	0	0	.000	0	1	1	5.1	5	1	1	1	0	2	6	9.2
vs Louisville	03/06/11	*	34	3	8	.375	0	0	.000	2	2	1.000	2	8	10	5.3	2	0	0	3	0	1	8	9.1
vs DePaul	03/07/11	*	24	1	5	.200	0	0	.000	5	7	.714	0	9	9	5.4	1	0	1	1	0	3	7	9.1
at Connecticut	03/08/11	*	20	4	7	.571	0	0	.000	0	0	.000	1	2	3	5.3	2	0	1	4	0	0	8	9.0
at Utah	03/19/11	*	35	4	9	.444	0	0	.000	5	6	.833	3	3	6	5.3	2	0	6	1	0	2	13	9.1
vs Temple	03/21/11	*	20	2	4	.500	0	0	.000	8	8	1.000	1	5	6	5.3	4	0	2	2	1	0	12	9.2
vs Oklahoma	03/26/11	*	16	2	3	.667	0	0	.000	0	1	.000	0	2	2	5.3	3	0	1	1	0	1	4	9.1
vs Tennessee	03/28/11	*	37	5	10	.500	0	0	.000	3	4	.750	1	7	8	5.3	4	0	1	4	0	1	13	9.2
vs Connecticut	04/03/11	*	25	1	6	.167	0	0	.000	0	2	.000	3	5	8	5.4	4	0	1	3	0	2	2	9.0
Totals		38		140	272	.515	Ő	8	.000	62	93	.667	62	143	205	5.4	98	3	59	76	18	39	342	9.0



#41 • Mary Forr

Forward • 5-11 • Sr.-SQ • Altoona, Pa. (Bishop Guilfoyle)

Overview

- Officially added as a walk-on player during preseason.
- Previously spent parts of three seasons as a member of Notre Dame's "Sixth Man Team" (practice squad), a role also held by former walk-on guard and 2010 graduate Alena Christiansen.
- Has been active in Notre Dame's RecSports program, winning a total of 11 team/individual intramural championships and being named the Notre Dame RecSports Female Athlete of the Year in 2009.
- Determined, fundamentally-sound post player who adds depth to Fighting Irish front line corps, both in practices and games.

Career Highs

Points..... 6 vs. New Hampshire (11/12/10) last vs. Cincinnati (2/26/11) Assists......1 (3) last vs. Loyola Marymount (12/30/10) vs. New Hampshire (11/12/10) Field Goal Attempts......4 vs. New Hampshire (11/12/10) 3-Point Field Goals None 3-Point Field Goal Att. .. None Free Throws 1 vs. Pittsburgh (1/15/11) Free Throw Attempts......2 vs. Pittsburgh (1/15/11) Steals None Blocked Shots.....1 (2) vs. SE Missouri St. (1/2/11) Minutes Played 15 vs. Cincinnati (2/26/11)

Miscellaneous

Double-doubles0
Double-figure scoring games 0
20-point games0
Double-figure rebound games0
5-assist games0
5-steal games0

High School ♦ Four-year starter at Bishop Guilfoyle High School in

- Altoona, Pa.
 Averaged 17.0 points and 6.0 rebounds per game as a senior in 2006-07, leading team to a 30-1 record and the Pennsylvania Interscholastic Athletic Association (PIAA) Class A state championship.
- First-team all-state selection, as well as Mountain Athletic Conference Player of the Year and Blair County Sports Hall of Fame Scholar-Athlete of the Year in 2006-07.
- Also played tennis in high school, twice earning secondteam all-state honors.

Personal Data

- Born Nov. 3, 1988, in Altoona, Pa. ... youngest of three children (older sister Marita and older brother Tommy, a 2007 Notre Dame graduate) born to Patricia and R. Thomas Forr, Jr.
- One of three Pennsylvania residents on this year's Fighting Irish roster, joining freshman guard Kayla McBride (Erie) and fellow walk-on, junior guard Veronica Badway (Pittsburgh).
- Enrolled in the College of Arts and Letters as a double major in political science and philosophy.
- Worked three summers at Helen Diller Home for the Blind and can read grade one braille.
- Spent time as basketball coach for St. Joseph County (Ind.) Special Olympics, and sister of former Special Olympian of the Month, Marita Forr.
- Just the third Fighting Irish player to wear No. 41, following Imani Dunbar (1997-2001) and Courtney LaVere (2002-06).

- Saw first collegiate action in season opener against New Hampshire, piling up six points (3-4 FG), two rebounds and an assist in nine minutes.
- Played six minutes against Morehead State, finishing with an assist and rebound.
- Each of her two shots at Valparaiso found the bottom of the net for four points in six minutes.
- Tallied two points, with a rebound and an assist in seven minutes against Loyola Marymount.
- Broke a sweat in 10 minutes on the floor with two points and a block against Southeast Missouri State.
- Netted five points (2-2 FG) and grabbed two boards in homecoming game at Pittsburgh.
- Grabbed two rebounds against #RV/23 St. John's.
- Added two points and one rebound late in game against #RV/25 Syracuse.
- Got on the board with two points against Seton Hall.
- Earned first career start on Senior Day against Cincinnati, tallying two points and two rebounds in career-high 15 minutes.

Forr's Care	eer Sta	tistic	s — A	I Game	S																				
Year	GP	GS	Min	Avg	FG	FGA	Pct	FG	FGA	Pct	FT	FTA	Pct	Off	Def	Tot	Avg	PF	FO	Ast	то	Blk	Stl	Pts	Avg
2010-11	20	1	95	4.8	14	30	.467	0	0	.000	1	2	.500	7	7	14	0.7	11	0	3	6	2	0	29	1.5
TOTAL	20	1	95	4.8	14	30	.467	0	0	.000	1	2	.500	7	7	14	0.7	11	0	3	6	2	0	29	1.5
Forr's Care Year	eer Sta GP	tistic GS	<mark>s — N</mark> Min	CAA Ch Avg	ampio FG	nship FGA	Pct	FG	FGA	Pct	FT	FTA	Pct	Off	Def	Tot	Avg	PF	FO	Ast	то	Blk	Stl	Pts	Avg
2010-11	2	0	2	1.0	0	0	.000	0	0	.000	0	0	.000	0	0	0	0.0	0	0	0	1	0	0	0	~ ~
2010 11	~	0	<u>_</u>	1.0	0	0	.000	<u> </u>	<u> </u>	1000				<u> </u>		<u> </u>						<u> </u>		<u> </u>	0.0

Forr Game-by-Game																							-	
Opponent	Date	GS I	Min	FG	FGA	Pct	3FG	FGA	Pct	FT	FTA	Pct	Off	Def	Tot	Avg	PF	FO	Α	то	Blk	Stl	Pts	Avg
NEW HAMPSHIRE	11/12/10		9	3	4	.750	0	0	.000	0	0	.000	1	1	2	2.0	1	0	1	1	0	0	6	6.0
MOREHEAD STATE	11/15/10		6	0	1	.000	0	0	.000	0	0	.000	0	1	1	1.5	2	0	1	0	0	0	0	3.0
IUPUI	11/26/10		7	1	5	.200	0	0	.000	0	0	.000	1	0	1	1.3	0	0	0	0	0	0	2	2.7
WAKE FOREST	11/27/10		3	0	1	.000	0	0	.000	0	0	.000	0	0	0	1.0	0	0	0	0	1	0	0	2.0
BUTLER	11/28/10		2	0	0	.000	0	0	.000	0	0	.000	0	1	1	1.0	0	0	0	0	0	0	0	1.6
PURDUE	12/05/10		0	0	0	.000	0	0	.000	0	0	.000	0	0	0	0.8	0	0	0	0	0	0	0	1.3
CREIGHTON	12/11/10		3	1	1	1.000	0	0	.000	0	0	.000	1	0	1	0.9	0	0	0	1	0	0	2	1.4
at Valparaiso	12/20/10		6	2	2	1.000	0	0	.000	0	0	.000	0	0	0	0.8	0	0	0	0	0	0	4	1.8
vs Loyola Marymount	12/30/10		7	1	2	.500	0	0	.000	0	0	.000	0	1	1	0.8	2	0	1	1	0	0	2	1.8
SE MISSOURI ST	01/02/11		10	1	3	.333	0	0	.000	0	0	.000	0	0	0	0.7	1	0	0	0	1	0	2	1.8
at Marquette	01/05/11		1	0	0	.000	0	0	.000	0	0	.000	0	0	0	0.6	0	0	0	0	0	0	0	1.6
LOUISVILLE	01/12/11		3	0	0	.000	0	0	.000	0	0	.000	0	0	0	0.6	1	0	0	0	0	0	0	1.5
at Pittsburgh	01/15/11		9	2	2	1.000	0	0	.000	1	2	.500	1	1	2	0.7	1	0	0	0	0	0	5	1.8
ST. JOHN'S	01/23/11		4	0	2	.000	0	0	.000	0	0	.000	2	0	2	0.8	0	0	0	1	0	0	0	1.6
SYRACUSE	02/01/11		1	1	1	1.000	0	0	.000	0	0	.000	0	1	1	0.8	0	0	0	0	0	0	2	1.7
SETON HALL	02/08/11		7	1	3	.333	0	0	.000	0	0	.000	0	0	0	0.8	0	0	0	0	0	0	2	1.7
RUTGERS	02/12/11		0	0	0	.000	0	0	.000	0	0	.000	0	0	0	0.7	0	0	0	0	0	0	0	1.6
CINCINNATI	02/26/11	*	15	1	3	.333	0	0	.000	0	0	.000	1	1	2	0.8	3	0	0	1	0	0	2	1.6
vs Temple	03/21/11		1	0	0	.000	0	0	.000	0	0	.000	0	0	0	0.7	0	0	0	0	0	0	0	1.5
vs Oklahoma	03/26/11		1	0	0	.000	0	0	.000	0	0	.000	0	0	0	0.7	0	0	0	1	0	0	0	1.5
Totals		1	95	14	30	.467	0	0	.000	1	2	.500	7	7	14	0.7	11	0	3	6	2	0	29	1.5



#44 • Ariel Braker

Forward • 6-1 • Fr.-HS • Grosse Pointe Woods, Mich. (Grosse Pointe North)

Did You Know?

- Nickname is "Earl".
- One of eight Fighting Irish basketball players who also competed in another sport in high school was a star high jumper in high school, qualifying for the state meet as a sophomore.
- Also competed in gymnastics for four years during her formative years.
- Has read every book in the "Twilight" series.

Career Highs

Points10
vs. IUPUI (11/26/10)
Rebounds8
vs. SE Missouri St. (1/2/11)
Assists2 (2)
vs. SE Missouri St. (1/2/11)
Field Goals4 (2)
last at Valparaiso (12/20/10)
Field Goal Attempts6
vs. IUPUI (11/26/10)
3-Point Field Goals None
3-Point Field Goal Att None
Free Throws3
vs. SE Missouri St. (1/2/11)
Free Throw Attempts8
vs. SE Missouri St. (1/2/11)
Steals
vs. New Hampshire (11/12/10)
Blocked Shots
vs. Loyola Marymount (12/30/10)
Minutes Played17
vs. SE Missouri St. (1/2/11)

Miscellaneous

Double-doubles0	
Double-figure scoring games 1	
20-point games0	
Double-figure rebound games0	
5-block games0	
5-steal games0	

Braker's Career Statistics — All Games

- Highly-efficient defensive presence who leads team with one rebound every 2.7 minutes played.
- Nearly had "5-5-5" game in her college debut against New Hampshire, registering five points, five rebounds and four steals in 12 minutes.
- Grabbed four rebound in six minutes against Morehead State.
- Came off the bench vs. IUPUI and netted career highs of 10 points and six rebounds in 13 minutes ... also blocked a pair of Jaguar shots.
- Rejected two Creighton shots in three minutes.
- Finished 4-for-4 from the field with eight points and three steals in nine minutes at Valparaiso.
- Delivered three points, four rebounds and career-high three blocks in 10 minutes against Loyola Marymount.
- Did a bit of everything in 17 minutes vs. Southeast Missouri State while finishing with eight boards, two assists, two blocks and five points.
- Registered a steal vs. Louisville.
- Grabbed three boards against Pittsburgh.
- Shot 2-for-2 at the foul line against #RV/23 St. John's while blocking two shots.
- One of three Irish players to grab game-high six rebounds in win over Seton Hall ... also posted an assist and steal.
- Snatched one board against Rutgers.
- Had two points (2-4 FT), three rebounds and two steals in home finale against Cincinnati.

Year	GP	GS	Min	Avg	FG	FGA	Pct	FG	FGA	Pct	FT	FTA	Pct	Off	Def	Tot	Avg	PF	FO	Ast	то	Blk	Stl	Pts	Avg
2010-11	26	0	149	5.7	12	34	.353	0	0	.000	17	36	.472	25	31	56	2.2	17	0	7	9	14	13	41	1.6
TOTAL	26	0	149	5.7	12	34	.353	0	0	.000	17	36	.472	25	31	56	2.2	17	0	7	9	14	13	41	1.6
						sionchir	•																		
Braker's Ca				-			_							• • •						• •					-
<u>Braker's Ca</u> Year	GP	Statis GS	tics — Min	Avg	Cham FG	FGA) Pct	FG	FGA	Pct	FT	FTA	Pct	Off	Def	Tot	Avg	PF	FO	Ast	то	Blk	Stl	Pts	Avg
				-			_	FG 0	FGA 0	Pct .000	FT 0	FTA 0	Pct .000	Off 0	Def 0	Tot 0	Avg 0.0	PF 0	FO 0	Ast 0	TO 0	Blk 0	Stl 0	Pts 0	Avg 0.0
Year				-			Pct	FG 0 0	FGA 0 0	-	FT 0 0	FTA 0 0		Off 0 0	Def 0 0	Tot 0 0		PF 0 0	FO 0 0	Ast 0 0	TO 0 0	Bik 0 0	Stl 0 0	Pts 0 0	

Braker Game-by-Gam	ne																							
Opponent	Date	GS I	Min	FG	FGA	Pct	3FG	FGA	Pct	FT	FTA	Pct	Off	Def	Tot	Avg	PF	FO	Α	то	Blk	Stl	Pts	Avg
NEW HAMPSHIRE	11/12/10		12	2	5	.400	0	0	.000	1	4	.250	3	2	5	5.0	2	0	2	1	1	4	5	5.0
MOREHEAD STATE	11/15/10		6	0	1	.000	0	0	.000	0	0	.000	1	3	4	4.5	1	0	0	0	0	0	0	2.5
at Kentucky	11/21/10		1	0	0	.000	0	0	.000	0	0	.000	0	0	0	3.0	0	0	0	0	0	0	0	1.7
IUPUI	11/26/10		13	4	6	.667	0	0	.000	2	3	.667	2	4	6	3.8	0	0	0	1	2	0	10	3.8
WAKE FOREST	11/27/10		10	0	0	.000	0	0	.000	2	2	1.000	1	2	3	3.6	1	0	1	1	1	0	2	3.4
BUTLER	11/28/10		3	0	3	.000	0	0	.000	1	2	.500	2	1	3	3.5	0	0	0	1	0	0	1	3.0
at Providence	12/08/10		4	0	0	.000	0	0	.000	0	0	.000	0	1	1	3.1	0	0	1	0	0	0	0	2.6
CREIGHTON	12/11/10		3	0	1	.000	0	0	.000	2	2	1.000	0	0	0	2.8	1	0	0	0	2	0	2	2.5
at Valparaiso	12/20/10		9	4	4	1.000	0	0	.000	0	0	.000	2	1	3	2.8	0	0	0	0	0	3	8	3.1
vs Loyola Marymount	t 12/30/10		10	1	2	.500	0	0	.000	1	2	.500	3	1	4	2.9	0	0	0	0	3	1	3	3.1
SE MISSOURI ST	01/02/11		17	1	3	.333	0	0	.000	3	8	.375	3	5	8	3.4	0	0	2	1	2	0	5	3.3
at Marquette	01/05/11		3	0	0	.000	0	0	.000	0	1	.000	1	0	1	3.2	2	0	0	2	0	0	0	3.0
CONNECTICUT	01/08/11		1	0	0	.000	0	0	.000	0	0	.000	0	0	0	2.9	0	0	0	0	0	0	0	2.8
LOUISVILLE	01/12/11		3	0	1	.000	0	0	.000	0	4	.000	0	0	0	2.7	1	0	0	0	0	1	0	2.6
at Pittsburgh	01/15/11		9	0	3	.000	0	0	.000	0	0	.000	1	2	3	2.7	0	0	0	0	0	0	0	2.4
GEORGETOWN	01/18/11		1	0	0	.000	0	0	.000	0	0	.000	0	1	1	2.6	1	0	0	0	0	0	0	2.3
ST. JOHN'S	01/23/11		8	0	1	.000	0	0	.000	2	2	1.000	2	1	3	2.6	0	0	0	0	2	1	2	2.2
at Villanova	01/29/11		1	0	0	.000	0	0	.000	0	0	.000	0	0	0	2.5	0	0	0	0	0	0	0	2.1
SYRACUSE	02/01/11		4	0	0	.000	0	0	.000	1	2	.500	1	0	1	2.4	3	0	0	1	0	0	1	2.1
at South Florida	02/05/11		0+	0	0	.000	0	0	.000	0	0	.000	0	0	0	2.3	0	0	0	0	0	0	0	2.0
SETON HALL	02/08/11		16	0	0	.000	0	0	.000	0	0	.000	1	5	6	2.5	2	0	1	0	0	1	0	1.9
RUTGERS	02/12/11		1	0	0	.000	0	0	.000	0	0	.000	0	1	1	2.4	1	0	0	0	0	0	0	1.8
at Connecticut	02/19/11		1	0	0	.000	0	0	.000	0	0	.000	0	0	0	2.3	0	0	0	0	0	0	0	1.7
CINCINNATI	02/26/11		11	0	2	.000	0	0	.000	2	4	.500	2	1	3	2.3	2	0	0	1	1	2	2	1.7
vs Temple	03/21/11		1	0	0	.000	0	0	.000	0	0	.000	0	0	0	2.2	0	0	0	0	0	0	0	1.6
vs Oklahoma	03/26/11		1	0	2	.000	0	0	.000	0	0	.000	0	0	0	2.2	0	0	0	0	0	0	0	1.6
Totals		0 1	49	12	34	.353	0	0	.000	17	36	.472	25	31	56	2.2	17	0	7	9	14	13	41	1.6