

2010-11 NOTRE DAME MEN'S BASKETBALL



ATHLETIC MEDIA RELATIONS: **MEDIA RELATIONS CONTACTS:** Joyce Center Bernadette Cafarelli Sean Carroll

Room 112 o: (574) 631-8458 o: (574) 631-2664

Notre Dame, IN 46556 c: (574) 532-0249 c: (574) 340-2177

Fax: (574) 631-7941 cafarelli.1@nd.edu carroll.64@nd.edu

2010-11 Schedule

Date	Opponent	Time
11/1	MARIAN UNIVERSITY^	W, 85-52
11/6	CATHOLIC UNIVERSITY^	W, 72-47
11/12	GEORGIA SOUTHERN	W, 98-61
11/14	LIBERTY	W, 72-51
11/17	CHICAGO STATE	W, 102-62
11/22	MAINE	W, 97-72
	Old Spice Classic (Orlando, Fla.)	
11/25	vs. Georgia (ESPN2) W, 8	39-83 (2ot)
11/26	vs. California (ESPN2)	W, 57-44
11/28	vs. Wisconsin (ESPN2)	W, 58-51
11/30	(25/-) INDIANA STATE	W, 81-72
12/8	(23/23) vs. Kentucky! (ESPN) (17/16)	L, 58-72
12/11	(23/23) GONZAGA (ESPN2)	W, 83-79
12/19	(24/23) STONY BROOK (ESPNU)	W, 88-62
12/22	(22/20) UMBC	W, 93-53
12/29	(15/15) GEORGETOWN* (9/9) (ESPN2)) W, 69-55
1/1	(15/15) at Syracuse* (5/5) (ESPNU)	L, 58-70
1/4	(14/15) CONNECTICUT* (8/9) (BEN)	W, 73-70
1/8	(14/15) ST. JOHN'S* (ESPNU)	W, 76-61
1/10	(9/11) at Marquette* (ESPN2)	L, 57-79
1/16	(9/11) at St. John's* (BEN)	L, 54-72
1/19	(16/16) CINCINNATI* (25/-) (ESPN2)	W, 66-58
1/22	(16/16) MARQUETTE* (BEN)	W, 80-75
1/24	(15/14) at Pittsburgh* (2/2) (ESPN)	W, 56-51
2/3	(9/8) at DePaul* (ESPN)	W, 83-58
2/6	(9/8) RUTGERS* (BEN)	W, 76-69
2/9	(8/7) LOUISVILLE* (16/15) (ESPNU)V	V,89-79(ot)
2/12	(8/7) at USF* (BEN)	W, 78-55
2/19	(8/7) at West Virginia* (CBS)	L, 58-72
2/23	(9/9) at Providence* (BEN)	W, 94-93
2/26	(9/9) SETON HALL* (ESPNU)	W, 60-48
2/28	(9/9) VILLANOVA* (15/14) (ESPN)	7:00 p.m.
3/5	at Connecticut* (ESPN)	2:00 p.m.

3/8-12 BIG EAST Championship (ESPN) (Madison Square Garden; New York City)

3/15-20 NCAA First-Third Rounds

3/24-27 NCAA Championship Regionals

NCAA Final Four-Semifinals (Houston, Texas) 4/2

NCAA FInal Four-Final (Houston, Texas) 4/4

^ - Exhibition Game

! - BIG EAST/SEC Invitational (Louisville, Ky.)

* - BIG EAST Conference Game

Home events in **BOLD CAPS**

All times Eastern

Game 29 • Monday, February 28 • 7:00 p.m. (EST) Purcell Pavilion at the Joyce Center (9,149) Notre Dame, Ind.



#9/9 Notre Dame Fighting Irish

Record: 23-5, 12-4 H: 16-0; A: 4-4; N: 3-1

Villanova Leads Series 18-14



21

34

14

23

#15/14 Villanova Wildcats

Record: 21-8, 9-6 H: 13-4; A: 7-3; N: 1-1

TV: ESPN/ESPN3.com

Ben Hansbrough

Sean McDonough (play-by-play)

Jay Bilas (analyst); Bill Raftery (analyst)

G

Radio: Affiliate listings on page 11; Broadcast also on UND.com

Jack Nolan (play-by-play) Jordan Cornette (analyst)

NOTRE DAME PROBABLE STARTING LINEUP

2010-11 Statistics **PPG RPG** No. Player **Pos** Ht. Wt. Yr. **APG Tyrone Nash** 9.5 5.9 F 6-8 232 Sr. 2.8 **Tim Abromaitis** F 6-8 235 Sr. 14.9 6.3 1.7 **Carleton Scott** F 6-8 218 Sr. 11.4 7.3 2.1 **Scott Martin** G 6-8 219 9.9 5.0 1.8 Sr.

206

18.0

4.0

IRISH CLOSE OUT HOME SLATE ON MONDAY AGAINST VILLANOVA

6-3

- Notre Dame (23-5, 12-4) will play host to Villanova (21-8, 9-6) on Senior Night at Purcell Pavilion at the Joyce Center. Tip-off for the ESPN Big Monday showdown is slated for 7:00 p.m. (ET). The Irish have won nine of their last 10 games and they currently are in second place in the BIG EAST.
- Monday's matchup will be the 33rd meeting between Notre Dame and Villanova. The Wildcats lead the series 18-14 and they have won five of the last seven showdowns, including last season's 90-72 win in Philadelphia, Pa.
- The Irish and Wildcats have split the 16 meetings at Notre Dame. Villanova claimed a 77-60 win in the last encounter at Notre Dame, which occurred during the 2008-09 campaign.
- In the 17 regular-season BIG EAST meetings between the two schools, the Wildcats hold a 13-4 advantage. Villanova won the first eight matchups in conference play, but since that time, the Wildcats hold just a slight 5-4 edge in the series.
- Mike Brey is 4-8 all-time against Villanova (4-7 at Notre Dame).

WHAT A RUN

- Notre Dame is 44-26 (.629) in regular-season BIG EAST contests over the past four seasons. The 44 victories are the most regular-season BIG EAST wins over a four-year span in program history. The previous high was 43 (43-27) from 2006-10.
- From 2006-10, Irish teams produced an overall record of 93-43 (.684). The 93 overall victories are the most in program history for a four-year span. Since 2007, Notre Dame has produced a 92-40 mark (.697). A win over Villanova on Monday would match the school record.



NOTRE DAME 2010-11 ROSTER

2010-11 Statistics

No.	Player	Pos	Ht.	Wt.	Yr.	PPG.	RPG	Hometown/High School
0	Eric Atkins	G	6-2	173	Fr.	6.0	2.0	Columbia, Md./Mount Saint Joseph
1	Tyrone Nash	F	6-8	232	Sr.	9.5	5.9	Queens, N.Y./Lawrence Woodmere Academy & Northfield Mt. Hermon
5	Tom Kopko	G	6-2	187	Sr.	0.3	0.2	Chicago, Ill./St. Laurence
12	Alex Dragicevich	G	6-8	215	Fr.	1.8	0.7	Northbrook, Ill./Glenbrook North
14	Scott Martin	G	6-8	219	Sr.	9.9	5.0	Valparaiso, Ind./Valparaiso
21	Tim Abromaitis	F	6-8	235	GS	14.9	6.3	Unionville, Conn./Farmington
22	Jerian Grant	G	6-5	185	Fr.			Bowie, Md./DeMatha
23	Ben Hansbrough	G	6-3	203	Sr.	18.0	3.9	Poplar Bluff, Mo./Poplar Bluff
25	Tom Knight	F	6-10	253	So.	1.6	1.3	Dixfield, Maine/Dirigo
32	Joey Brooks	G	6-6	215	So.	1.7	1.2	Houston, Texas/Strake Jesuit College Prep
33	Mike Broghammer	F	6-9	248	So.	1.8	1.0	Orono, Minn./Hopkins
34	Carleton Scott	F	6-8	218	Sr.	11.4	7.3	San Antonio, Texas/James Madison
45	Jack Cooley	F	6-9	244	So.	4.0	2.9	Glenview, Ill./Glenbrook South

Head Coach: Mike Brey (George Washington '82) Assistant Coach: Anthony Solomon (Virginia '87) Assistant Coach: Rod Balanis (Georgia Tech '93) Assistant Coach: Martin Ingelsby (Notre Dame '01)

Coordinator of Basketball Operations: Harold Swanagan (Notre Dame '02)

Athletic Trainer: Skip Meyer (Central Connecticut State '74)

Pronunciation Guide

Tim Abromaitis	ab-row-MY-tis
Jack Cooley	COOL-ee
Mike Broghammer	BROGE-ham-mer
Alex Dragicevich	Drag-ee-vich
Jerian Grant	
Ben Hansbrough	HANDS-bro
Tom Kopko	

National Polls (Feb. 21)

AP Top 25

- 1. Duke
- 2. Ohio State
- 3. Kansas
- 4. Pittsburgh
- 5. Texas
- 6. San Diego State
- 7. BYU
- 8. Purdue
- 9. NOTRE DAME
- 10. Arizona
- 11. Georgetown
- 12. Wisconsin
- 13. Florida
- 14. Connecticut
- 15. Villanova
- 16. Louisville
- 17. Syracuse
- 18. Vanderbilt
- 19. North Carolina
- 20. Missouri
- 21. Texas A&M
- 22. Kentucky
- 23. St. John's
- 24. Temple
- 25. Xavier

ESPN/USA Today Coaches Poll

- 1. Duke
- 2. Kansas
- 3. Ohio State
- 4. San Diego State
- 5. Texas
- 6. Pittsburgh
- 7. BYU
- 8. Purdue
- 9. NOTRE DAME
- 10. Arizona
- 11. Georgetown
- 12. Wisconsin
- 13. Florida
- 14. Villanova
- 15. Connecticut
- 16. Louisville
- 17. Texas A&M
- 18. Vanderbilt
- 19. North Carolina
- 20. Syracuse
- 21. Missouri
- 22. Kentucky
- 23. Utah State
- 24. Temple
- 25. St. John's

Bold indicates 2010-11 Irish opponent

PURCELL PROVES KIND TO IRISH

- Notre Dame is the only BIG EAST team that has yet to lose at home in 2010-11. Heading into tonight's regular-season home finale, the Irish are 16-0 and have won 18 straight home games dating back to last season.
- A win against Villanova would give the Irish their third undefeated season at Purcell Pavilion in the last five years and their fifth overall since the building opened at the start of the 1968-69 campaign.
- The Irish have registered four undefeated seasons at home in 42-plus seasons of the building: 1973-74 (15-0), 1985-86 (15-0), 2006-07 (18-0) and 2007-08 (17-0). Notre Dame was the first school in BIG EAST history to not lose at home in back-to-back campaigns as the Irish went unblemished at Purcell Pavilion from 2006-08. Notre Dame's 18 wins in '06-'07 are a school record.
- Over the last five seasons, Notre Dame is 83-6 (.933) overall at Purcell Pavilion and 39-5 (.886) in BIG EAST play.

ABROMAITIS NETS 1,000TH POINT

- With his 22 points on Saturday against Seton Hall, **Tim Abromaitis** now has 1,000 career points. He becomes the 51st player in Notre Dame history to reach that milestone.
- Abromaitis has a 13.3 scoring average in 75 career outings. After scoring just 20 points during his freshman season in 2007-08 and sitting out the 2008-09 campaign, Abromaitis has scored 980 points over the course of the last 63 games for a 15.6 scoring average.

BREY, WRIGHT KNOW EACH OTHER WELL

• Mike Brey and Villanova coach Jay Wright are certainly no strangers matching coaching wits against each other. Tonight's matchup will be the 24th time the two have faced each other on opposite sidelines. When both were former coaches in the America East Conference (Brey at Delaware and Wright at Hofstra), the two faced each other 14 times with Brey owning a 10-4 advantage in their coaching series. As BIG EAST counterparts, Wright owns a 6-3 edge in the nine meetings. Brey leads the all-time series between the two 13-10.

ANOTHER BIG SEASON IN LEAGUE PLAY

• Notre Dame's 12 BIG EAST wins this season are the second-most in program history behind the 14 wins (14-4) during the 2007-08 season.

IRISH SECURE FIFTH STRAIGHT 20-WIN CAMPAIGN

• Notre Dame has reached the 20-win mark for the fifth consecutive season and for the eighth time in the last 11 seasons under head coach **Mike Brey**. The last



Series vs. Villanova

Villanova Leads 18-14

Home: 8-8, Away: 6-10, Neutral: 0-0

Date	Site	Result
1-10-70	Notre Dame, IN	W, 94-92
2-11-71	Philadelphia, PA	L, 81-99
3-1-72	Notre Dame, IN	L, 75-78
2-1-73	Philadelphia, PA	W, 82-66
3-2-74	Notre Dame, IN	W, 115-85
1-11-75	Philadelphia, PA	W, 125-90
2-11-76	Notre Dame, IN	W, 84-57
1-5-77	Philadelphia, PA	L, 62-64
1-19-78	Notre Dame, IN	W, 70-69
1-6-79	Philadelphia, PA	W, 75-64
1-15-80	Notre Dame, IN	W, 70-69
1-6-81	Philadelphia, PA	W, 94-65
1-19-82	Notre Dame, IN	L, 46-48
1-7-83	Philadelphia, PA	L, 55-61
1-21-84	Notre Dame, IN	W, 81-68
1-2-96	Philadelphia, PA	L, 57-76
1-14-97	Notre Dame, IN	L, 57-68
2-16-97	Philadelphia, PA	L, 70-75
2-18-98	Notre Dame, IN	L, 61-81
1-7-99	Notre Dame, IN	L, 62-93
1-16-99	Philadelphia, PA	L, 58-85
2-8-00	Philadelphia, PA	L, 69-86
1-6-02	Notre Dame, IN	L, 72-74
1-10-04	Philadelphia, PA	W, 82-78
1-8-05	Notre Dame, IN	W, 78-72
1-26-05	Philadelphia, PA	L, 60-65
1-28-06	Notre Dame, IN	L, 70-72
1-17-07	Philadelphia, PA	L, 87-102
1-27-07	Notre Dame, IN	W, 66-63
1-26-08	Philadelphia, PA	W, 90-80
3-2-09	Notre Dame, IN	L, 60-77
1-27-10	Philadelphia, PA	L, 72-90

TALE OF THE TAPE

ND	2010-11 Statistic	VU
75.1	Scoring Average	73.7
65.2	Scoring Defense	64.7
+9.9	Scoring Margin	+9.0
.459	FG%	.441
.409	FG% Defense	.399
.377	3-FG%	.344
.358	3-FG% Defense	.302
.725	FT%	.759
37.2	Rebound Average	38.2
32.3	Rebound Against Average	32.5
+4.9	Rebound Margin	+5.7
11.0	Turnovers Per Game	12.3
10.7	Turnovers Forced Per Game	12.3
-0.3	Turnover Margin	+0.0
1.5	Assist-to-Turnover Ratio	1.2

time Irish teams reached the 20-win plateau in five straight campaigns was from 1983-89 when those Notre Dame squads under Digger Phelps strung together six consecutive 20-win seasons.

- This season's 23 wins are the most for the Irish since the 2009-10 campaign (23-12). The 23 victories are tied for the fourth-most during the Mike Brey era at Notre Dame (11 seasons).
- Notre Dame's 23-5 record is the best 28-game mark under Brey.

DYNAMIC DUO

- Ben Hansbrough and Tim Abromaitis have accounted for 66.9% of Notre Dame's points during the past two games.
- In the 60-48 win over Seton Hall on Saturday, Abromaitis netted 22 points, while Hansbrough had 21. Hansbrough (32) and Abromaitis (28) combined for 60 of Notre Dame's 94 points in Wednesday's win at Providence.
- The duo have both scored 20-plus points in the same game four times this season. The other times were against Chicago State (Nov. 17) and Louisville (Feb. 9).
- Hansbrough has reached double-figures in points a team-high 26 times this season (out of 28 games), while Abromaitis has netted double-digits 23 times.
- Hansbrough has led the Irish in scoring a team-best 16 times this season, while Abromaitis has done so on eight occasions.
- Hansbrough has scored 20-plus points a team-best 12 times this season, while Abromaitis has done so on 10 occasions.

GETTING OFFENSIVE

- In the 94-93 win over Providence on Wednesday, the Fighting Irish eclipsed the 90-point mark for the fifth time this season and for the first time in BIG EAST play. It was the first time Notre Dame reached the 90-point plateau in a BIG EAST game since a 93-78 home victory over Providence last season. It was the highest point-total in a BIG EAST contest for the Irish since a 103-84 win at Providence during the 2008-09 campaign.
- Senior guard **Ben Hansbrough** scored a career-high 32 points against the Friars. It was the first 30-point effort by an Irish player since Luke Harangody netted 37 last season versus Cincinnati (Feb. 4, 2010).
- Notre Dame shot 56.1% (32-57) from the floor against Providence. That is Notre Dame's highest shooting percentage in a BIG EAST game this season. Notre Dame has shot 50% or above from the floor nine times this season (five times in BIG EAST play).
- Notre Dame's 48 first-half points versus the Friars also were the most points scored by the Irish in any half of a BIG EAST game this season. The previous high was 46 points during the second half of the DePaul contest (Feb. 3). Notre Dame netted 46 points in the second half against Providence.

ABROMAITIS NAMED TO CAPITAL ONE ACADEMIC ALL-AMERICA FIRST TEAM

- **Tim Abromaitis** has been named to the Capital One Academic All-America Men's Basketball First Team for the second consecutive year. Abromaitis becomes the first Notre Dame men's basketball player to earn first team Academic All-America honors in back-to-back seasons since Pat Garrity in 1997 and 1998.
- He is enrolled in a one-year intensified MBA program within the Mendoza College of Business and has a 3.615 grade point average. He graduated one full year ahead of his class in May of 2010 from the Mendoza College of Business with a degree in finance. A three-time member of the Dean's List, he earned a 3.72 grade index over his eight semesters.
- Abromaitis becomes just the fourth player in program history to earn first team Academic All-America honors on multiple occasions. In addition to Garrity, Bob Arnzen and John Paxson were both multi-year first-team honorees. Arnzen ranks as Notre Dame's only three-time Academic All-America honoree as he garnered first-team recognition in 1967, 1968 and 1969, while Paxson earned first-team recognition in both 1982 and 1983.
- Notre Dame's other Academic All-America honorees include: Gary Novak (second team in 1972 and first team in 1974); Kelly Tripucka (first team in 1979); Rich Branning (first team in 1980) and Chris Quinn (first team in 2006).
- In all, Notre Dame has had eight different players in the 106-year history of the men's basketball program garner Academic All-America recognition on 14 occasions.
- Abromaitis is the third Notre Dame student-athlete during the 2010-11 school year to be named an Academic All-American. Irish kicker David Ruffer was a first-team football selection, while All-American Lauren Fowlkes earned a spot on the women's soccer first team. Overall, Notre Dame ranks second all-time in the number of Academic All-Americans it has produced with 219.



2010-11 BIG EAST STANDINGS

(as of games played on Feb. 27)

	BIG EAST Record	Overall Record
Pittsburgh^	13-3	25-4
NOTRE DAME*	12-4	23-5
Louisville	11-5	22-7
St. John's	11-5	19-9
Syracuse	11-6	24-6
Georgetown	10-7	21-8
Connecticut	9-7	21-7
Villanova	9-7	21-8
Marquette	9-7	18-11
West Virginia	9-7	18-10
Cincinnati	9-7	22-7
Seton Hall	5-11	11-1 <i>7</i>
Rutgers	4-12	13-15
Providence	3-13	14-15
USF	3-13	9-21
DePaul	1-15	7-22

- $\ensuremath{^{\wedge}}\xspace$ clinched bye to BIG EAST Championship quarter finals
- * clinched bye to BIG EAST Championship second round

Players of the Week

Ashton Gibbs, Jr., G, Pittsburgh (Nov. 22)
Kemba Walker, Jr., G, Connecticut (Nov. 29)
Chris Wright, Sr., G, Georgetown (Dec. 6)
Marshon Brooks, Sr., G, Providence (Dec. 13)
Gilbert Brown, Sr., F, Pittsburgh (Dec. 20)
Peyton Siva, So., G, Louisville (Dec. 27)
Dwight Hardy, Sr., G, St. John's (Jan. 3)
Ben Hansbrough, Sr., G, Notre Dame (Jan. 10)
Kemba Walker, Jr., G, Connecticut (Jan. 17)
Austin Freeman, Sr., G, Georgetown (Jan. 24)
Peyton Siva, So., G, Louisville (Jan. 31)
Marshon Brooks, Sr., G, Providence (Feb. 7)
Dwight Hardy, Sr., G, St. John's (Feb. 14)
Dwight Hardy, Sr., G, St. John's (Feb. 21)

Rookies of the Week

Sean Kilpatrick, Fr., G, Cincinnati (Nov. 22) Gerard Coleman, Fr., G, Providence (Nov. 29) Brandon Young, Fr., G, DePaul (Dec. 6) Vander Blue, Fr., G, Marquette (Dec. 13) Fuquan Edwin, Fr., F, Seton Hall (Dec. 20) Cleveland Melvin, Fr., F, DePaul (Dec. 27) Cleveland Melvin, Fr., F, DePaul (Jan. 3) Shabazz Napier, Fr., G, Connecticut (Jan. 10) Cleveland Melvin, Fr., F, DePaul (Jan. 17) Gerard Coleman, Fr., G, Providence (Jan. 24) Jeremy Lamb, Fr., G, Connecticut (Jan. 31) Jeremy Lamb, Fr., G, Connecticut (Feb. 7) Sean Kilpatrick, Fr., G, Cincinnati (Feb. 14) Cleveland Melvin, Fr., F, DePaul (Feb. 21)

Notre Dame Weekly Honor Roll Honorees

Ben Hansbrough (Nov. 22, Jan. 24, Jan. 31, Feb. 7)

Tim Abromaitis (Nov. 29, Dec. 27) Carleton Scott (Dec. 20, Feb. 14)

HANSBROUGH NAMED TO NAISMITH TROPHY MIDSEASON 30

• **Ben Hansbrough** is among a list of 30 players on the Naismith Trophy midseason list. Four other BIG EAST players also are on the list — Austin Freeman (Georgetown), Rick Jackson (Syracuse), Kemba Walker (Connecticut) and Brad Wanamaker (Pittsburgh).

HANSBROUGH STAYING HOT

- Over the past nine games, **Ben Hansbrough** is averaging 22.8 points, 4.6 rebounds and 4.3 assists. He is shooting 53.5% (69-129) from the floor during those nine contests. The Irish are 8-1 in that stretch.
- Hansbrough scored a career-high 32 points on Wednesday at Providence. His 10 made field goals (10-13) matched a career-high total. He has scored 20-plus points six times over the past nine games.
- He currently has a career-high 11-game double-figure scoring streak. That's the longest double-digit scoring streak for the Irish this season.
- For the season, Hansbrough is averaging a career-best and team-high 18.0 points per game. Hansbrough has a team-best 111 assists (4.0 apg) and a team-high 34 steals (1.2 spg). He also is averaging a team-high 35.1 minutes played per game.
- His 20.1 ppg. average in BIG EAST games ranks third in the league. His 37.1 minutes played per game in BIG EAST contests also ranks third in the conference.
- Hansbrough has led the Irish in scoring in nine of the past 11 games and a teambest 16 times this season.
- He has made at least five three-pointers in a game five times this season. Hansbrough made a career-high six treys earlier this season versus Chicago State (Nov. 17)
- Hansbrough has notched at least five assists in a game 10 times this season.
- He is shooting 80.9% (123-152) from the free throw line overall this season and boasts an 83.8% (83-99) average in BIG EAST play, which ranks seventh.

HOME COURT ADVANTAGE

- Notre Dame is averaging 81.4 points per game in its 16 home games this season, while the Irish average 67.2 points in their eight true road games (all BIG EAST contests). Notre Dame is averaging 73.6 points per game in its eight BIG EAST home games.
- The Irish have eclipsed 80 points at home nine times this season (twice in BIG EAST play).

IRISH AMONG NATION'S BEST IN PROTECTING THE BASKETBALL

- Notre Dame boasts a 1.51 assist-to-turnover ratio. The Fighting Irish rank fourth nationally in that category and second among BIG EAST teams. The Irish have registered 463 assists on their 691 made field goals this season (.670). The Fighting Irish average just 11.0 turnovers per game, which is the 10th-best mark in the country.
- Notre Dame has notched at least 20 assists in a game eight times this season (twice in BIG EAST play). The Irish had a season-high 29 assists (on 34 made field goals) versus Chicago State (Nov. 17). Notre Dame is 15th nationally in assists per game (16.7).
- Senior guard **Ben Hansbrough** leads the Irish with 111 assists (4.0 apg). Freshman point guard **Eric Atkins** is second with 98 (3.5 apg). Atkins has a team-best 2.97 assist-to-turnover ratio, which ranks seventh nationally and first in the BIG FAST.
- Notre Dame matched a season-low total by committing just seven turnovers versus Louisville (Feb. 9). The Irish have had fewer than 10 turnovers in a game nine times this season (five times in BIG EAST play).

SPREADING THE WEALTH

- In the 78-55 win at USF (Feb. 12), the Irish had six players reach double-figures in points for the first time ever in a BIG EAST game. **Jack Cooley** (18), **Carleton Scott** (13), **Tim Abromaitis** (12), **Ben Hansbrough** (12), **Scott Martin** (10) and **Tyrone Nash** (10) all netted double-digits. It's the second time this season Notre Dame has had six double-figure scorers. Those same six players all did so versus Maine (Nov. 22).
- The Irish have had at least four players reach double-figures in points in five of the past six games. Notre Dame has had at least four double-figure scorers in 12 games this season.
- Notre Dame has had at least five players reach double-digits in the same contest six times (see box on page 8).



Number of Games Led Irish in This Season ...

(Career figure in parenthesis)

Tim Abromaiti	s	Ben Hansb	rough
Points 7	7 (14)	Points	16 (21)
Rebounds 10		Rebounds	1 (4)
Assists	2 (4)	Assists	9 (23)
Blocks	2 (7)	Blocks	1 (5)
Steals 9	0 (13)	Steals	12 (25)
Eric Atkins		Scott Mart	in
Points	2 (2)	Rebounds	4 (4)
Assists	9 (9)	Assists	1 (1)
Steals	8 (8)	Blocks	3 (3)
		Steals	2 (2)
Mike Brogham	nmer		
Blocks	2 (2)	Tyrone Nas	sh
Steals	0 (1)	Points	1 (1)
		Rebounds	5 (10)
Joey Brooks		Assists	8 (15)
Rebounds	1 (1)	Blocks	9 (24)
Steals	2 (4)	Steals	3 (14)
Jack Cooley		Carleton So	cott
Points	1 (1)	Points	3 (3)
Blocks	8 (9)	Rebounds	
Steals	2 (2)	Assists	4 (5)
		Blocks	18 (40)
		Steals	5 (9)

Number of Games This Season With ...

(Career figure in parenthesis)

Six Double-Figure Scorers	2
Five Double-Figure Scorers	4
Four Double-Figure Scorers	11

Double-Figure Points

Ben Hansbrough	26 (75, 49 at ND)
Tim Abromaitis	23 (51)
Scott Martin	16 (29, 16 at ND)
Carleton Scott	16 (20)
Tyrone Nash	14 (28)
Éric Atkins	7 (7)
Jack Cooley	4 (4)
Joey Brooks	0 (1)
•	

30-Plus Points Tim Abromaitis

Tim Abromaitis	0 (2)
Ben Hansbrough	1 (1, 1 at ND)

20-Plus Points

Ben Hansbrough	12 (19, 15 at ND)
Tim Abromaitis	10 (19)
Carleton Scott	2 (2)

10-Plus Rebounds

Carleton Scott	9 (13)
Tyrone Nash	3 (6)
Tim Abromaitis	3 (4)
Scott Martin	1 (1, 1 at ND)
Ben Hansbrough	0 (1, 1 at ND)

10-Plus Assists Ben Hansbrough

Double-Doubles	
Carleton Scott	7 (10)
Tyrone Nash	3 (4)
Tim Abromaitis	2 (3)
Scott Martin	1 (1, 1 at ND)
Ben Hansbrough	0 (2, 2 at ND)

0 (2, 2 at ND)

A IS FOR ABROMAITIS

- Tim Abromaitis has scored over 20 points in each of the past two games. He tallied a season-high 28 points on Wednesday at Providence. His 11 made field goals (11-16) versus the Friars matched a career-high total.
- Abromaitis has scored in double figures in 23 of 28 games this season. He has reached double-figures in six of the past seven games. Abromaitis has netted 20plus points in a game 10 times this season (four times in BIG EAST play).
- Abromaitis' point (14.9) and rebound (6.3) averages rank second on the team.
 He has scored in double-figures in 29 out of 34 BIG EAST regular-season games over the past two seasons.
- Abromaitis has two double-doubles this season. He has grabbed a career-high 11 rebounds twice this season (California and UMBC).

BALANCED ATTACK

- Six different Notre Dame players have led the team in scoring during a game this season. Ben Hansbrough has led the Irish in scoring a team-best 16 times. **Tim Abromaitis** has led the Irish in points on seven occasions. **Carleton Scott** has done so three times, including one tie with Eric Atkins, who has posted a teamhigh point total twice this season. Jack Cooley and Tyrone Nash have led the Irish in scoring once each.
- Three Notre Dame players (Abromaitis, Hansbrough and Scott) all have scored 20-plus points in a game this season. Hansbrough has accomplished the feat a team-best 12 times, including the team's only 30-plus point game this season. Abromaitis has scored 20-plus points 10 times, while Scott has done it twice.

SCOTT PROVIDES A SPARK

- Notre Dame is 21-3 this season when **Carleton Scott** has played.
- Scott had to leave the Syracuse contest (Jan. 1), a 70-58 loss, in the second half after suffering a hamstring injury. Notre Dame went 2-2 in the next four contests without his services. Scott returned to game action on Jan. 19 versus Cincinnati, a 66-58 Irish win.
- Scott returned to the starting lineup on Jan. 22 versus Marquette (an 80-75 win) and notched a double-double with 11 points and 10 rebounds. Scott then posted 16 points and nine rebounds in a 56-51 win at Pittsburgh.

CONSISTENCY FROM CARLETON

- Despite missing four games earlier this season with a hamstring injury, senior forward Carleton Scott has been one of Notre Dame's top performers this season. Scott has scored in double-figures 16 times this season (out of 24 games played).
- Scott has a team-high seven double-doubles this season. He hauled down a game-high 10 rebounds on Saturday versus Seton Hall. That marked the second straight game - and ninth time this season - he's had 10 or more rebounds in a
- Scott is 23-25 (.920) from the free throw line in BIG EAST play. Overall this season, he is shooting 89.1% (49-55) from the charity stripe, which ranks second among all BIG EAST players.
- Scott's five made three-pointers at Pittsburgh (Jan. 24) were a career-high total. He dished out a career-high six assists versus UMBC (Dec. 22).
- He netted a career-high 23 points versus Gonzaga on Dec. 11.
- His perfect 8-8 performance from the field against Stony Brook (Dec. 19) ranks in a tie for third all-time in program history for most made field goals in a game without a miss. He was 4-4 from three-point range versus the Seawolves.

BLOCK PARTY

- Senior forward Carleton Scott has a team-best and career-high 44 blocked shots this season (1.8 per game).
- Scott blocked two shots against Seton Hall on Saturday That was the 16th time this season – and seventh straight contest - he has blocked at least two shots in a game. He has swatted three or more shots in a game seven times this season. Scott tied a career-high total with a season-high four blocked shots against Indiana State (Nov. 30).

MARTIN MAKING AN IMPACT

- Scott Martin has reached double-figures in points 12 times in BIG EAST play (out of 16 games). He has registered double-figures 16 times overall this season.
- Martin notched his first career double-double versus Marquette (Jan. 10) as he tallied 10 points and a career-high 11 rebounds. He has led the Irish in rebounding four times this season.
- Martin has netted a season-high 15 points three times (Maine, Indiana State, UMBC). Those were his highest point outputs since he netted a career-high 17 points against Missouri State during his freshman season at Purdue.



Irish In The NCAA Rankings (as of Feb. 20)

TEAM

Assist-To-Turnover Ratio

4. 1.52

(National Leader: Wisconsin, 1.78)

Turnovers Per Game

10.10.8

(National Leader: Wisconsin, 7.8)

Assists Per Game

15. 16.5

(National Leader: Duquesne, 18.6)

Winning Percentage

17. .808

(National Leader: San Diego State, .964)

Scoring Margin

30. +10.1

(National Leader: Duke, +19.0)

Rebound Margin

38. + 4.8

(National Leader: Old Dominion, +11.8)

INDIVIDUAL

Assist-To-Turnover Ratio

7. Eric Atkins, 3.13 (National Leader:

Jordan Taylor, Wisconsin, 4.13)

Irish Posting One of Top Seasons in Program History (*listed by win total*)

	OVERAL	<u>L</u>
SEASON	RECORD	PERCENTAGE
1908-09	33-7	.825
1973-74	26-3	.897
2007-08^	25-8	.758
1957-58	24-5	.828
1978-79	24-6	.800
1986-87	24-8	.750
2002-03^	24-10	.706
2006-07^	24-8	.750
1975-76	23-6	.793
1977-78	23-8	.742
1980-81	23-6	.793
1985-86	23-6	.793
2009-10^	23-12	.657
2010-11^	23-5	.821

	<u>BIG EAS</u>	<u>T</u>
SEASON	RECORD	PERCENTAGE
2007-08^	14-4	.778
2010-11^	12-4	.750

^ - Mike Brey coached team

• Martin did not play in 2008-09 due to NCAA transfer rules and he missed all of last season with an ACL injury.

ROOKIE HANDLING THE ROCK

- Freshman point guard **Eric Atkins** boasts a team-best 2.97 assist-to-turnover ratio, which ranks seventh nationally and first in the BIG EAST. He is second on the team with 98 assists (3.5 apg).
- Atkins has a 2.95 assist-to-turnover ratio in BIG EAST games, which also ranks first among all of the league's players.
- Over the past nine games, Atkins has compiled 29 assists and just six turnovers in 185 minutes of play (a 4.8 assist-to-turnover ratio).
- The rookie has dished out five-plus assists in a game nine times this season, including a career-high tying seven assists versus USF on Feb. 12.
- Atkins has led the Irish in assists nine times this season.
- He scored a career-high and team-best 15 points versus Marquette (Jan. 10).

PERFORMING IN THE POST

- Notre Dame is 13-1 this season when senior forward **Tyrone Nash** scores at least 10 points.
- Nash has led the Irish in assists in the past two games and eight times overall this season. He has registered five or more assists in a game six times this season, including a career-high seven versus Chicago State (Nov. 17) and Providence (Feb. 23). He had five assists on Saturday against Seton Hall.
- Nash's career-high 78 assists (2.8 apg) rank third among all Notre Dame players this season. He also is third in rebound average (5.9) and boasts a team-high 71 offensive rebounds.
- Nash has produced three double-doubles this season.

JACK ATTACK

- Sophomore forward **Jack Cooley** scored a career-high 18 points and hauled down a career-high tying eight rebounds on Feb. 12 at USF. Cooley made his first nine shots of the contest before missing his final attempt from the field.
- Overall, Cooley had made 15 straight field goal attempts before the miss against the Bulls. Cooley made his final field goal attempt versus Rutgers (Feb. 6) and made all five of his tries against Louisville (Feb. 9).
- Cooley gave the Irish a huge lift off the bench in the win over Louisville. He scored all 10 of his points in the first half. The Louisville and USF contests marked the first time Cooley ever has scored in double-figures in consecutive games. Cooley has four double-digit scoring efforts this season.
- Cooley is an efficient 48-73 (.658) from the field this season. He is 24-37 (.649) from the floor in BIG EAST play.

ROLLING TO VICTORY ON THE ROAD

• Notre Dame's 25-point victory (83-58) at DePaul on Feb. 3 was Notre Dame's second-largest road victory ever in BIG EAST play. The Irish won by 26 points (95-69) at Seton Hall during the 2007-08 season.

FIRST HALF FLURRY

- Notre Dame opponents are averaging just 29.0 points in the first half of play this season, while the Irish are averaging 36.7 points during the first stanza.
- Notre Dame held USF to just 17 first-half points on Feb 12. That marked the fourth time this season Notre Dame has held an opponent to under 20 points in the first half. The other times were against California (5 points), Wisconsin (19) and Cincinnati (19).
- Notre Dame's 48 first-half points against Providence on Wednesday signified the 12th time this season (fourth in BIG EAST play) the Irish have netted at least 40 points in the first half of play.
- Notre Dame is 18-1 this season when leading at the intermission. The only loss came at West Virginia (Feb. 19) as the Irish held a 27-26 halftime lead over the Mountaineers, yet fell 72-58.
- In the first half of their five losses, the Irish have been outscored by just 12 points combined (159-147). Notre Dame has been outscored by 68 points (206-138) in the second half of its five setbacks.

CLAMPING DOWN

- Notre Dame has held 12 of its opponents to 40% or below shooting from the field. The Irish held California under 30% on Nov. 26.
- On Saturday, the Irish held Seton Hall to just 30.4% (17-56) shooting from the floor. That matched the lowest shooting percentage for an Irish opponent in a BIG EAST game this season. Notre Dame also held USF to 30.4% (21-69) on Feb. 12.
- Seton Hall's 48 points were the fewest scored by an Irish opponent in a BIG EAST game this season. It's the second time this season the Irish have held an op-



Notre Dame's Record in 2010-11 when ...

Played at the Purcell Pavilion16-0
Played on the road4-4
Played at a neutral site3-1
BIG EAST Conference record (all games)12-4
Non-conference record11-1
Leading at halftime18-1
Trailing at halftime5-3
Tied at halftime0-1
Playing an overtime game2-0
Shoots .500 or better9-0
Shoots .500 or less
Opponents shoots .500 or less
Shoots better than opponent
Shoots worse than opponent
Shoots same as opponent
Makes less free throws than opponent2-5
Same number of free throws1-0
Outrebounds opponents
Outrebounded by opponent3-4
Same number of rebounds1-0
Has more turnovers than opponent
Has fewer turnovers than opponent
Has same number of turnovers2-0
Bench outscores opponent's bench6-1
Outscored by opponent's bench16-4
Bench points are the same1-0
Plays a ranked opponent5-2
Makes 10 or more three-pointers5-0
No Notre Dame player fouls out20-3
One Notre Dame player fouls out3-1
Two or more Notre Dame players foul out0-1
Wears White Uniforms
Wears Blue Uniforms5-4
Wears Blue Uniforms
Wears Blue Uniforms
Wears Blue Uniforms5-4Wears Gold Uniforms6-1Wears Black Uniforms0-0Plays in an In-Season Tournament3-0
Wears Blue Uniforms5-4Wears Gold Uniforms6-1Wears Black Uniforms0-0Plays in an In-Season Tournament3-0Plays on Television17-5
Wears Blue Uniforms5-4Wears Gold Uniforms6-1Wears Black Uniforms0-0Plays in an In-Season Tournament3-0Plays on Television17-5Plays in November8-0
Wears Blue Uniforms5-4Wears Gold Uniforms6-1Wears Black Uniforms0-0Plays in an In-Season Tournament3-0Plays on Television17-5Plays in November8-0Plays in December4-1Plays in January5-3
Wears Blue Uniforms5-4Wears Gold Uniforms6-1Wears Black Uniforms0-0Plays in an In-Season Tournament3-0Plays on Television17-5Plays in November8-0Plays in December4-1Plays in January5-3
Wears Blue Uniforms 5-4 Wears Gold Uniforms 6-1 Wears Black Uniforms 0-0 Plays in an In-Season Tournament 3-0 Plays on Television 17-5 Plays in November 8-0 Plays in December 4-1 Plays in January 5-3 Plays in February 6-1 Plays in March 0-0
Wears Blue Uniforms 5-4 Wears Gold Uniforms 6-1 Wears Black Uniforms 0-0 Plays in an In-Season Tournament 3-0 Plays on Television 17-5 Plays in November 8-0 Plays in December 4-1 Plays in January 5-3 Plays in February 6-1 Plays in March 0-0 Plays in Day Games 4-3
Wears Blue Uniforms 5-4 Wears Gold Uniforms 6-1 Wears Black Uniforms 0-0 Plays in an In-Season Tournament 3-0 Plays on Television 17-5 Plays in November 8-0 Plays in December 4-1 Plays in January 5-3 Plays in February 6-1 Plays in March 0-0 Plays in Day Games 4-3 Plays in Night Games 19-2
Wears Blue Uniforms 5-4 Wears Gold Uniforms 6-1 Wears Black Uniforms 0-0 Plays in an In-Season Tournament 3-0 Plays on Television 17-5 Plays in November 8-0 Plays in December 4-1 Plays in January 5-3 Plays in February 6-1 Plays in March 0-0 Plays in Day Games 4-3 Plays in Night Games 19-2 Plays on Sundays 4-1
Wears Blue Uniforms 5-4 Wears Gold Uniforms 6-1 Wears Black Uniforms 0-0 Plays in an In-Season Tournament 3-0 Plays on Television 17-5 Plays in November 8-0 Plays in December 4-1 Plays in January 5-3 Plays in February 6-1 Plays in March 0-0 Plays in Day Games 4-3 Plays in Night Games 19-2 Plays on Sundays 4-1 Plays on Mondays 2-1
Wears Blue Uniforms 5-4 Wears Gold Uniforms 6-1 Wears Black Uniforms 0-0 Plays in an In-Season Tournament 3-0 Plays on Television 17-5 Plays in November 8-0 Plays in December 4-1 Plays in January 5-3 Plays in February 6-1 Plays in March 0-0 Plays in Day Games 4-3 Plays in Night Games 19-2 Plays on Sundays 4-1 Plays on Mondays 2-1 Plays on Tuesdays 2-0
Wears Blue Uniforms 5-4 Wears Gold Uniforms 6-1 Wears Black Uniforms 0-0 Plays in an In-Season Tournament 3-0 Plays on Television 17-5 Plays in November 8-0 Plays in December 4-1 Plays in January 5-3 Plays in February 6-1 Plays in March 0-0 Plays in Day Games 4-3 Plays in Night Games 19-2 Plays on Sundays 4-1 Plays on Mondays 2-1 Plays on Tuesdays 2-0 Plays on Wednesdays 6-1
Wears Blue Uniforms 5-4 Wears Gold Uniforms 6-1 Wears Black Uniforms 0-0 Plays in an In-Season Tournament 3-0 Plays on Television 17-5 Plays in November 8-0 Plays in December 4-1 Plays in January 5-3 Plays in February 6-1 Plays in March 0-0 Plays in Day Games 4-3 Plays in Night Games 19-2 Plays on Sundays 4-1 Plays on Mondays 2-1 Plays on Tuesdays 2-0 Plays on Wednesdays 6-1 Plays on Thursdays 2-0
Wears Blue Uniforms 5-4 Wears Gold Uniforms 6-1 Wears Black Uniforms 0-0 Plays in an In-Season Tournament 3-0 Plays on Television 17-5 Plays in November 8-0 Plays in December 4-1 Plays in January 5-3 Plays in February 6-1 Plays in March 0-0 Plays in Day Games 4-3 Plays in Night Games 19-2 Plays on Sundays 4-1 Plays on Mondays 2-1 Plays on Tuesdays 2-0 Plays on Wednesdays 6-1 Plays on Fridays 2-0 Plays on Fridays 2-0
Wears Blue Uniforms 5-4 Wears Gold Uniforms 6-1 Wears Black Uniforms 0-0 Plays in an In-Season Tournament 3-0 Plays on Television 17-5 Plays in November 8-0 Plays in December 4-1 Plays in January 5-3 Plays in February 6-1 Plays in March 0-0 Plays in Day Games 4-3 Plays in Night Games 19-2 Plays on Sundays 4-1 Plays on Mondays 2-1 Plays on Tuesdays 2-0 Plays on Wednesdays 6-1 Plays on Fridays 2-0 Plays on Fridays 2-0 Plays on Saturdays 5-2
Wears Blue Uniforms 5-4 Wears Gold Uniforms 6-1 Wears Black Uniforms 0-0 Plays in an In-Season Tournament 3-0 Plays on Television 17-5 Plays in November 8-0 Plays in December 4-1 Plays in January 5-3 Plays in February 6-1 Plays in March 0-0 Plays in Day Games 4-3 Plays in Night Games 19-2 Plays on Sundays 2-1 Plays on Mondays 2-1 Plays on Tuesdays 2-0 Plays on Thursdays 2-0 Plays on Fridays 2-0 Plays on Saturdays 5-2 Final Margin is 5 points or less 5-0
Wears Blue Uniforms 5-4 Wears Gold Uniforms 6-1 Wears Black Uniforms 0-0 Plays in an In-Season Tournament 3-0 Plays on Television 17-5 Plays in November 8-0 Plays in December 4-1 Plays in January 5-3 Plays in February 6-1 Plays in March 0-0 Plays in Day Games 4-3 Plays in Night Games 19-2 Plays on Sundays 2-1 Plays on Mondays 2-1 Plays on Tuesdays 2-0 Plays on Thursdays 2-0 Plays on Fridays 2-0 Plays on Saturdays 5-2 Final Margin is 5 points or less 5-0 Final Margin is 6-10 points 6-0
Wears Blue Uniforms 5-4 Wears Gold Uniforms 6-1 Wears Black Uniforms 0-0 Plays in an In-Season Tournament 3-0 Plays on Television 17-5 Plays in November 8-0 Plays in December 4-1 Plays in January 5-3 Plays in February 6-1 Plays in March 0-0 Plays in Day Games 4-3 Plays in Night Games 19-2 Plays on Sundays 2-1 Plays on Mondays 2-1 Plays on Tuesdays 2-0 Plays on Thursdays 2-0 Plays on Fridays 2-0 Plays on Saturdays 5-2 Final Margin is 5 points or less 5-0
Wears Blue Uniforms 5-4 Wears Gold Uniforms 6-1 Wears Black Uniforms 0-0 Plays in an In-Season Tournament 3-0 Plays on Television 17-5 Plays in November 8-0 Plays in December 4-1 Plays in January 5-3 Plays in February 6-1 Plays in March 0-0 Plays in Night Games 4-3 Plays on Sundays 4-1 Plays on Sundays 2-1 Plays on Tuesdays 2-0 Plays on Thursdays 2-0 Plays on Fridays 2-0 Plays on Saturdays 5-2 Final Margin is 5 points or less 5-0 Final Margin is 6-10 points 6-0 Final Margin is 20-plus points 8-0 Has a player score 20-plus points 17-1
Wears Blue Uniforms 5-4 Wears Gold Uniforms 6-1 Wears Black Uniforms 0-0 Plays in an In-Season Tournament 3-0 Plays on Television 17-5 Plays in November 8-0 Plays in December 4-1 Plays in January 5-3 Plays in February 6-1 Plays in March 0-0 Plays in Night Games 19-2 Plays on Sundays 4-1 Plays on Mondays 2-1 Plays on Tuesdays 2-0 Plays on Wednesdays 6-1 Plays on Fridays 2-0 Plays on Saturdays 5-2 Final Margin is 5 points or less 5-0 Final Margin is 6-10 points 6-0 Final Margin is 20-plus points 4-5 Has a player score 20-plus points 17-1 Has a player score 30-plus points 1-0
Wears Blue Uniforms5-4Wears Gold Uniforms6-1Wears Black Uniforms0-0Plays in an In-Season Tournament3-0Plays on Television17-5Plays in November8-0Plays in December4-1Plays in January5-3Plays in February6-1Plays in March0-0Plays in Day Games4-3Plays in Night Games19-2Plays on Sundays4-1Plays on Tuesdays2-0Plays on Tuesdays2-0Plays on Thursdays2-0Plays on Fridays2-0Plays on Saturdays5-2Final Margin is 5 points or less5-0Final Margin is 6-10 points6-0Final Margin is 11-20 points4-5Final Margin is 20-plus points8-0Has a player score 20-plus points17-1Has a player score 30-plus points1-0Scores 59 points or less3-5
Wears Blue Uniforms5-4Wears Gold Uniforms6-1Wears Black Uniforms0-0Plays in an In-Season Tournament3-0Plays on Television17-5Plays in November8-0Plays in December4-1Plays in January5-3Plays in February6-1Plays in March0-0Plays in Day Games4-3Plays in Night Games19-2Plays on Sundays4-1Plays on Mondays2-1Plays on Tuesdays2-0Plays on Wednesdays6-1Plays on Fridays2-0Plays on Saturdays5-2Final Margin is 5 points or less5-0Final Margin is 6-10 points6-0Final Margin is 11-20 points4-5Final Margin is 20-plus points17-1Has a player score 20-plus points17-1Has a player score 30-plus points1-0Scores 60-69 points3-5Scores 60-69 points3-0
Wears Blue Uniforms5-4Wears Gold Uniforms6-1Wears Black Uniforms0-0Plays in an In-Season Tournament3-0Plays on Television17-5Plays in November8-0Plays in December4-1Plays in January5-3Plays in February6-1Plays in March0-0Plays in Night Games19-2Plays on Sundays4-1Plays on Mondays2-1Plays on Tuesdays2-0Plays on Wednesdays6-1Plays on Fridays2-0Plays on Saturdays5-2Final Margin is 5 points or less5-0Final Margin is 11-20 points6-0Final Margin is 20-plus points4-5Final Margin is 20-plus points17-1Has a player score 20-plus points17-1Has a player score 30-plus points1-0Scores 59 points or less3-5Scores 60-69 points3-0Scores 70-79 points5-0
Wears Blue Uniforms5-4Wears Gold Uniforms6-1Wears Black Uniforms0-0Plays in an In-Season Tournament3-0Plays on Television17-5Plays in November8-0Plays in December4-1Plays in January5-3Plays in February6-1Plays in March0-0Plays in Day Games4-3Plays in Night Games19-2Plays on Sundays4-1Plays on Mondays2-1Plays on Tuesdays2-0Plays on Wednesdays6-1Plays on Fridays2-0Plays on Saturdays5-2Final Margin is 5 points or less5-0Final Margin is 6-10 points6-0Final Margin is 11-20 points4-5Final Margin is 20-plus points17-1Has a player score 20-plus points17-1Has a player score 30-plus points1-0Scores 60-69 points3-5Scores 60-69 points3-0

ponent to under 50 points. Notre Dame held California to 44 points. Prior to the Seton Hall contest, the last time the Irish held a BIG EAST foe under 50 points was in a 50-45 win over Pittsburgh during the quarterfinals of last season's BIG EAST Tournament. The last time Notre Dame held a BIG EAST opponent under 50 during a regular-season game was a 61-48 victory over Georgetown during the 2003-04 campaign.

LIVING LARGE AT THE LINE

- The Fighting Irish have 91 more made free throws than their opponents have attempts from the charity stripe. The Fighting Irish are 509-702 (.725) from the free throw line this season, which ranks fourth among all BIG EAST teams. Irish opponents are 298-418 (.713) from the line.
- The Irish are 20-0 this season when making more free throws than their opponent.
- The Irish have made 20 or more free throws in a game 13 times this season. Notre Dame made a season-high 30 free throws (on 43 attempts) versus Georgia, a double-overtime Irish victory.
- Against Maine, Notre Dame shot a season-best 92.6% from the free throw line (25-27). The Fighting Irish also shot above 90% from the charity stripe against Stony Brook as they connected on 11 of 12 shots (91.7%).

HITTING THE GLASS

- The Fighting Irish are 19-1 this season when out-rebounding their opponent.
- Notre Dame boasts a +5.0 overall rebound margin this season, which ranks third in the BIG EAST. The Irish have a +7.3 margin in their 23 wins, while they are -5.6 in their five losses. The Fighting Irish have held the advantage on the glass in 19 of their 23 wins. Notre Dame has been out-rebounded in four of its five losses.
- Senior forward **Carleton Scott** is averaging a team-high 7.3 rebounds per game. **Tyrone Nash** leads the team with 71 offensive rebounds.

DRAINING FROM DEEP

- The Fighting Irish are 212-562 (.377) from three-point range this season. That mark ranks second among all BIG EAST teams. Notre Dame has hit 10 or more three pointers in a game five times this season (all wins). The Irish are averaging 7.6 made three-pointers per game.
- The Irish are 185-460 (.402) from three-point range in their 23 wins and they are 27-102 (.265) in the five losses.
- Notre Dame's season-high mark for made three-pointers was 12 versus both Chicago State (Nov. 17) and Maine (Nov. 22).
- Ben Hansbrough is shooting at a team-best 42.0% clip (66-157) from beyond the arc this season.
- **Tim Abromaitis** is shooting a team-best 45.8% (33-72) from three-point range in BIG EAST play. That mark ranks third among league players.

402 AND COUNTING

• Heading into the Villanova contest, Notre Dame has made at least one three-pointer in 402 straight contests dating back to the 1998-99 campaign. The Fighting Irish have made at least one three pointer during every game of the Mike Brey era. The last time an Irish team failed to hit a three-pointer in a game was in a 101-70 loss to Connecticut at the Hartford Civic Center on Jan. 12, 1999. Notre Dame finished 0-7 from beyond the arc in that contest. In 2008-09, the Irish set a single-season three-point record with 319.

IRISH FUN FACT UNDER BREY

• Notre Dame teams under **Mike Brey** have always ranked among the best teams in the nation and BIG EAST in assists and three-point shooting. In 11 seasons with Brey on the sidelines, Notre Dame is 72-9 when Irish teams have 20 or more assists and are 71-28 when making 10 or more three-pointers.

BEATING THE BEST

• Five of Notre Dame's 12 BIG EAST wins have come against a ranked opponent. The Irish defeated #9/9 Georgetown 69-55 in the league opener. Notre Dame topped #8/9 Connecticut 73-70 and downed #25/- Cincinnati 66-58. The Irish upended #2/2 Pittsburgh 56-51 and #16/15 Louisville 89-79 in overtime.

TAKING DOWN A TOP-10 FOE

• Notre Dame has defeated three top-10 teams this season. Most recently, the Irish won at No. 2/2 Pittsburgh, 56-51, on Jan. 24. Notre Dame opened BIG EAST play with a 69-55 triumph of No. 9/9 Georgetown (Dec. 29) and the Irish produced a 73-70 victory over No. 8/9 Connecticut (Jan. 4).



Spreading the Wealth

Six Double-Digit Scorers

Maine - W, 97-72 (Nov. 22)

Abromaitis (26), Martin (15), Nash (13), Cooley (13), Scott (11), Hansbrough (11)

USF - W, 78-55 (Feb. 12)*

Cooley (18), Scott (13), Abromaitis (12), Hansbrough (12), Martin (10), Nash (10)

* - indicates first time Notre Dame ever has had six double-figure scorers in a BIG EAST game

Five Double-Digit Scorers

Chicago State - W, 102-62 (Nov. 17)

Hansbrough (22), Abromaitis (21), Scott (17), Atkins (12), Nash (11)

Indiana State - W, 81-72 (Nov. 30)

Hansbrough (24), Nash (16), Martin (15), Abromaitis (13), Scott (11)

Cincinnati - W, 66-58 (Jan. 19)

Nash (13), Hansbrough (13), Abromaitis (12), Atkins (11), Martin (11)

Marquette - W, 80-75 (Jan. 22)

Hansbrough (28), Nash (13), Atkins (12), Scott (11), Martin (10)

Taking Care Of The Basketball

Under Irish head coach Mike Brey, Notre Dame always has been a team that has had a high number of assists and very few turnovers. Here's a look a the Irish under Brey:

	FGs	Assts	TOs	Asst/Bskt	Asst/TO
2000-01	814	527	434	.647	1.21
2001-02	934	629	435	.673	1.45
2002-03	917	558	446	.609	1.25
2003-04	766	434	329	.567	1.32
2004-05	671	415	341	.618	1.22
2005-06	772	468	364	.606	1.29
2006-07	869	552	414	.635	1.33
2007-08	914	608	429	.665	1.42
2008-09	988	601	343	.608	1.75
2009-10	918	585	362	.637	1.62
2010-11	691	463	307	.670	1.51

Irish On The	e Road Und	der Brev	
	Away	Neutral	Overall
2010-11	4-4	3-1	7-5
2009-10	3-6	3-3	6-9
2008-09	3-8	3-4	6-12
2007-08	5-4	3-4	8-8
2006-07	3-5	3-3	6-8
2005-06	4-7	0-2	4-9
2004-05	4-6	0-1	4-7
2003-04	6-5	2-1	8-6
2002-03	4-5	6-3	10-8
2001-02	8-4	5-3	13-7
2000-01	6-4	2-2	8-6
Totals	50-58	30-27	80-85
	(.463)	(.526)	(.485)

- Prior to this season, the last time Notre Dame defeated three top-10 teams in the same season was during the 2008-09 campaign. That season, the Irish took down No. 6/7 Texas (81-80), No. 9/10 Georgetown (73-67) and No. 5/7 Louisville (90-57)
- This season's wins over Georgetown and Connecticut marked the first time since the 2002-03 campaign that Notre Dame defeated two top-10 teams in a three-game span.
- Prior to the wins over Georgetown and Connecticut, the last time Notre Dame recorded back-to-back home wins over top-10 teams was during the 1960-61 season when the Irish knocked off No. 7 DePaul (61-58 on Jan. 17, 1961) and No. 7 St. John's (64-63 on Feb. 2, 1961).

COMING BACK

- The Irish have been able to produce key comebacks en route to victory this season. Notre Dame is 5-3 this season when trailing at halftime.
- On Saturday against Seton Hall, the Irish were down by 11 (25-14) late in the first half and trailed by three (27-24) at the intermission. Notre Dame out scored the Pirates by 15 (36-21) in the second half to register the 60-48 victory.
- Notre Dame staged three comebacks during a five-game stretch of BIG EAST play to provide momentum that the team is still riding. The Fighting Irish were down by nine points (45-36) at halftime to Marquette (Jan. 22) and came back to win 80-75. Against Pittsburgh (Jan. 24), the Irish trailed by five points (28-23) at the intermission and prevailed 56-51. Notre Dame overcame a four-point (44-40) halftime deficit to defeat Louisville 89-79 in overtime (Feb. 9).
- The Fighting Irish rebounded from a 12-point halftime deficit (37-25) to defeat Georgia in double-overtime, 89-83, at the Old Spice Classic (Nov. 25).
- Arguably Notre Dame's top comeback of the season occurred during the title game of the Old Spice Classic. Notre Dame trailed Wisconsin 43-32 with 9:21 left in regulation, yet the Fighting Irish finished the game on a 26-8 run to claim the 58-51 victory. Included in that stretch was a 15-0 run for the Irish.

ICING THE GAME

- Clutch free throw shooting has been key in three recent Notre Dame victories.
- Rutgers (Feb. 6) trimmed the Irish lead to three (70-67) with 59 seconds left to play, yet **Ben Hansbrough** went 6-for-6 from the charity stripe down the stretch to help the Irish produce the 76-69 victory. Hansbrough is 55-65 (.846) from the free throw line in the final five minutes of regulation and overtime this season (see box on page 9).
- After Marquette trimmed Notre Dame's lead to four (69-65) with 3:21 left in the game on Jan. 22, the Irish went 9-10 from the charity stripe en route to the 80-75 victory. **Tyrone Nash** went 4-4 during that stretch, while Hansbrough was 2-2 and **Scott Martin** connected on three of his four attempts.
- Versus Cincinnati (Jan. 19), the Irish led by five (57-52) with 1:18 remaining. Notre Dame went 9-10 from the free throw line down the stretch to secure the 66-58 victory. Hansbrough went 5-6, while **Tim Abromaitis** and **Eric Atkins** both were 2-2.

VETERAN PRESENCE

• Seniors **Tim Abromaitis** (F), **Ben Hansbrough** (G), **Scott Martin** (G), **Tyrone Nash** (F) and **Carleton Scott** (F) have combined for 134 of a possible 140 starts this season. Notre Dame is 19-3 when that quintet starts. Nash, Abromaitis and Hansbrough have started all 28 games this season, while Martin has 27 starts. Scott started the first 14 contests of the season before suffering a hamstring injury versus Syracuse (Jan. 1). He returned to the starting lineup on Jan. 22 versus Marquette. Scott has 23 starts this season. Notre Dame's game-by-game starters are listed on page 12 of this notes packet.

IRONMEN

• Tim Abromaitis, Ben Hansbrough and Tyrone Nash all have played in the past 63 contests. Nash and Hansbrough both have started all 63 of those contests. Overall, Nash has played in a team-best 77 straight contests. The last game he did not play in was at Cincinnati on Feb. 4, 2009.

A NEW ADDITION TO THE SWANAGAN FAMILY

• Current Notre Dame coordinator of men's basketball operations, **Harold Swanagan**, who played for the Irish from 1998-2002, and his wife Andrea (also a 2002 Notre Dame graduate), welcomed their first child, a daughter, on Super Sunday (Feb. 6). Elena Marie Swanagan was born at 10:30 p.m. and weighed seven pounds and 11 ounces. Swanagan was not present on the bench earlier that day when Notre Dame defeated Rutgers 76-69 at home.



Austin Carr Joins Notre Dame Ring Of Honor; Lower Level of Purcell Pavilion To Be Renamed Austin Carr Concourse

- Former Irish great Austin Carr, who played at Notre Dame from 1968-71 and still remains the school's all-time leader with 2,560 career points and a 34.6 career scoring average, became the third individual to be inducted into the Notre Dame Basketball Ring of Honor inside Purcell Pavilion at the Joyce Center. His legacy and achievements were celebrated during halftime of Saturday's Seton Hall game.
- Carr will join Luke Harangody (2006-10) and Ruth Riley (1997-2001) as Notre Dame's third member to the Ring of Honor. Harangody was the first honoree as he was honored in February 2010, while Riley followed him in November 2010.
- The Ring of Honor was established by the Notre Dame athletics department to honor former and present men's and women's basketball and volleyball players who have made distinguished and noteworthy contributions during their careers while student-athletes at the University. A committee consisting of Irish coaches and administrators helps to determine the inductees.
- On the same evening Austin Carr was inducted into Notre Dame's Ring of Honor inside Purcell Pavilion, a second honor was bestowed upon the program's career scoring leader. Carr will have the lower concourse of the Joyce Center bear his name as it will now be called Austin Carr Concourse.
- The Purcell Pavilion upper concourse area was part of the overall renovation of the Joyce Center that was completed in October of 2009. The concourse area features a variety of theming elements that highlight the history of the venue and the various programs and events that have occurred within the building over the past 42 seasons. The building opened in the fall of 1968 and was originally named the Athletic and Convocation Center.
- The lower concourse area soon will recognize former Irish men's and women's basketball and volleyball student-athletes and their accomplishments.

Free-Throw Shooting in Final Five Minutes and Overtime:

Tim Abromaitis	15-23 (.652)
Eric Atkins	18-25 (.720)
Mike Broghammer	0-0 (.000)
Joey Brooks	4-8 (.500)
Jack Cooley	1-4 (.250)
Alex Dragicevich	4-4 (1.000)
Jerian Grant	0-0 (.000)
Ben Hansbrough	55-65 (.846)
Tom Knight	1-1 (1.000)
Tom Kopko	0-0 (.000)
Scott Martin	16-28 (.571)
Tyrone Nash	21-30 (.700)
Carleton Scott	13-15 (.867)
Total	148-203 (.729)
Opponents	91-119 (.765)

PITT-STOPPED

- Notre Dame's win over then second-ranked Pittsburgh on Jan. 24, produced several noteworthy items as the Irish recorded their third win over a top-10 foe this season:
- The win was the highest-ranked opponent a Notre Dame team under **Mike Brey** had beaten on the road in a true road game.
- The victory was the first in a true road game over a top-five team for a Notre Dame team since a 75-70 win over No. 2 Connecticut on Jan. 2, 2000.
- The win matched the highest-ranked opponent an Irish squad had beaten during the Brey era. On Dec. 8, 2002, Notre Dame defeated No. 2 Texas in the championship game of the BB&T Classic in Washington, D.C., 98-92.
- Notre Dame had been winless (0-5) at the Petersen Events Center prior to victory and it marked just the 12th loss ever for a Pittsburgh team in 157 games at the PEC. The victory also snapped the Panthers' 20-game home win streak as Pittsburgh suffered just its 11th loss ever at the PEC in BIG EAST play.
- It was the first win for an Irish team at Pittsburgh since a 56-53 victory on Jan. 12, 2002. It was Notre Dame's third straight victory over the Panthers, its longest win streak since the Irish joined the BIG EAST Conference in 1995-96.
- The Irish held the Panthers to their lowest scoring output of the season (51 points) in their first BIG EAST loss of the 2010-11 campaign.
- Ben Hansbrough outscored the Pittsburgh 13-12 in the final 9:22 of the contest as he netted 15 of his game-high 19 points in the second half.

LOOKING AT THE NUMBERS

- Notre Dame has scored less than 60 points in its five losses this season. The Irish are 3-5 this season when scoring fewer than 60 points. The Irish are averaging 57.0 points per game in the five setbacks and 79.0 points in their 23 victories.
- The Irish are surrendering 63.6 points per game in their wins and they are allowing 73.0 points per game in their losses.

WINNING WAYS

• Notre Dame is 29-7 (.806) in its last 36 games dating back to last season. Following a double-overtime loss to Louisville (91-89) in Freedom Hall on Feb. 17, 2010, the Irish won their final four regular-season games in 2009-10 (Pittsburgh, Georgetown, Connecticut and Marquette) and won two games in the BIG EAST Tournament (Seton Hall and Pittsburgh) before losing to West Virginia in the conference championship semifinals and to Old Dominion in the first round of the 2010 NCAA Tournament.

BREY REACHES BIG EAST MILESTONE

• Notre Dame head coach **Mike Brey** notched his 100th BIG EAST regular-season victory with the 73-70 win over Connecticut on Jan. 4. Brey is the sixth coach in BIG EAST Conference history with 100 regular-season league wins. Brey's Irish teams are 110-72 (.604) all-time in regular-season BIG EAST play.

ELDER STATESMAN

• Mike Brey is in his 11th season along the Irish sidelines. He is the third-longest tenured coach in the BIG EAST, behind only Jim Boeheim of Syracuse and Jim Calhoun of Connecticut. Brey stands sixth all-time in career BIG EAST victories (both regular-season and tournament) with his 116-82 (.586) mark. He is one of eight coaches in BIG EAST history to record 100 conference wins.

BIG EAST All-Time Winningest Coaches By Victories

(Includes conference regular-season and championship games)

(interduces connectine regular season	arra criarripioni
1. Jim Boeheim, Syracuse	382-210 (.645)
2. Jim Calhoun, Connecticut	298-170 (.637)
3. John Thompson, Georgetown	232-123 (.654)
4. Lou Carnesecca, St. John's	139-80 (.635)
5. Rollie Massimino, Villanova	123-92 (.572)
6. Mike Brey, Notre Dame	116-82 (.586)
7. Jay Wright, Villanova	107-76 (.585)
Jamie Dixon, Pittsburgh	107-44 (.709)

PASSING THE TEST

- Notre Dame has recorded a perfect score of 100 percent in each of the last three Graduation Success Rate (GSR) figures released in 2008, 2009 and 2010 and is one of just 12 schools to earn a perfect 100 percent score in each of the last three years. The 11 other schools include Binghamton, Charleston Southern, Coastal Carolina, Colgate, Holy Cross, Davidson, Loyola of Maryland, North Carolina-Wilmington, Utah State, Wake Forest and Western Kentucky.
- In the recent set of GSR scores released in the fall, Notre Dame had the highest percentage of sports with 100 percent scores (for the fifth time in six years) among the 120 Football Bowl Subdivision institutions, with a .863 figure (19 of 22).



Hitting The Century Mark

Notre Dame has scored at least 100 points 13 times during the Mike Brey era. Most recently, the Fighting Irish deposited 102 points on Nov. 17 versus Chicago State. Here are Notre Dame's 100-point outputs during Brey's tenure.

Date	Opponent	Result
11/18/00	Sacred Heart	W, 104-58
11/22/00	Loyola (Chicago)	W, 107-68
2/9/02	at Georgetown (4ot)	W, 116-111
12/14/02	DePaul	W, 102-71
1/25/03	at Boston College (ot)	W, 101-96
2/18/06	at Seton Hall	W, 102-91
12/28/06	Rider	W, 101-51
1/30/07	at Syracuse	W, 103-91
12/8/07	Northern Illinois	W, 108-62
12/2/08	South Dakota	W, 102-76
2/21/09	at Providence	W, 103-84
12/22/09	Bucknell	W, 101-69
11/17/10	Chicago State	W, 102-62

2010-1	1 BIG EAST Preseason Coach	nes' Poll
		Pts.
1.	Pittsburgh (12)	222
2.	Villanova (1)	208
3.	Syracuse (2)	187
4.	Georgetown	173
5.	West Virginia	164
6.	St. John's (1)	145
7.	NOTRE DAME	123
8.	Louisville	121
	Marquette	121
10.	Connecticut	113
11.	Seton Hall	104
12.	Cincinnati	91
13.	USF	54
14.	Providence	36
15.	Rutgers	32
16.	DePaul	26
*First	-place votes in parentheses	

BIG EAST Preseason Player of the Year Austin Freeman, Georgetown, Sr., G

BIG EAST Preseason Rookie of the Year Fab Melo, Syracuse

Preseason All-BIG EAST First Team

Austin Freeman, Georgetown, Sr., G Kemba Walker, Connecticut, Jr., G Ashton Gibbs, Pittsburgh, Jr., G Jeremy Hazell, Seton Hall, Sr., G Corey Fisher, Villanova, Sr., G Kevin Jones, West Virginia, Jr., F

Preseason All-BIG EAST Second Team

Chris Wright, Georgetown, Sr., G Jimmy Butler, Marquette, Sr., F Tim Abromaitis, Notre Dame, Sr., F D.J. Kennedy, St. John's, Sr., G/F Kris Joseph, Syracuse, Jr., F

Preseason All-BIG EAST Honorable Mention

Yancy Gates, Cincinnati, Sr., F Darius Johnson-Odom, Marquette, Jr., G Rick Jackson, Syracuse, Sr., F

STARTING STRONG

- This season and the 2006-07 campaign are the only two seasons during Notre Dame's BIG EAST era that the Irish suffered just one regular-season non-confer-
- Notre Dame's loss to Kentucky on Dec. 8 was the latest calendar date the Irish had suffered their first setback of the season since the 1979-80 campaign. Notre Dame started that season 7-0 before suffering its first loss to Kentucky (86-80) on Dec. 29, 1979.
- Notre Dame's 8-0 start this season was the fifth in program history and the best ever for the Irish under head coach Mike Brey.

OLD SPICE CHAMPIONS

- Notre Dame won the Old Spice Classic in Orlando, Fla. (Nov. 25-28) by capturing wins over Georgia (89-83 in 20t), California (57-44) and Wisconsin (58-51). It marked the first three-game in-season tournament victory for the Fighting Irish since winning the 2001 Hawaii-Pacific Thanksgiving Classic in Honolulu, Hawaii
- In the Old Spice Classic, the Irish held California and Wisconsin to five and 19 points, respectively, in the first half of play.
- Notre Dame held California (16-61) and Wisconsin (20-57) to a combined $36\mbox{-}118~(.305)$ from the field during the final two games of the Old Spice Classic.
- Notre Dame out-rebounded Wisconsin 43-28 in the title game of the tourna-
- Notre Dame held a decisive free throw advantage in all three games of the tournament. The Irish made 20 more free throws than both Georgia (30-10) and California (26-6). Notre Dame made 16 more free throws (20-4) than Wisconsin in the title game.
- Senior forward Tim Abromaitis was named the MVP of the Old Spice Classic as he averaged 14.0 ppg. and 8.7 rpg. during the three-game run. Fellow senior forward Carleton Scott also was named to the all-tournament team. Scott was the only Irish player to reach double figures in points during every game of the event.

BIG EAST TEAMS FIND SUCCESS IN PRESEASON TOURNAMENTS

 Notre Dame won the Old Spice Classic and was one of six BIG EAST teams to come away with an in-season tournament title during the month of November.

Champions

Notre Dame - Old Spice Classic

Connecticut - EA Sports Maui Invitational Pittsburgh – 2K Sports Classic Syracuse – Legends Classic Georgetown – Charleston Classic St. John's – Great Alaska Shootout

Runner-Up

Villanova – Preseason NIT Tip-Off West Virginia – Puerto Rico Tip-Off

HANSBROUGH HITS 1,000 CAREER POINTS

• Senior guard Ben Hansbrough posted 20 points in the season opener against Georgia Southern (Nov. 12). With his 12th point of the contest, Hansbrough reached the 1,000th point mark for his career that spans two playing seasons at Mississippi State (2006-08) and one at Notre Dame (2009-10).

POSTSEASON STRETCH

• Notre Dame has earned appearances in the postseason in each of the last 11 years, which marks the longest stretch in school history. The Irish have been to the NCAA Tournament on six occasions and the National Invitation Tournament (NIT) five times during this current stretch. Under head coach Mike Brey, Notre Dame has played in the NCAAs six times and NIT four times.

BIG EAST FORMULA FOR SUCCESS

• Since his arrival at Notre Dame, head coach Mike Brey has led the Irish to a 110-72 (.604) record in BIG EAST regular-season games and a 6-10 mark in tournament play for an overall record of 116-82 (.586) against league foes. Brey's Irish teams have won 10 or more conference regular-season games in seven of his 11 seasons. Prior to his arrival at Notre Dame, Irish teams had just a 35-53 (.398) regular-season record from 1995-2000.

BIG EAST TURNAROUND

• During head coach Mike Brey's tenure, Irish teams have only had two losing seasons in BIG EAST play — 6-10 in 2005-06 and 8-10 in 2008-09. Since the 2005-06 campaign when the Irish finished 6-10 after beginning the BIG EAST regular-season with a 1-8 record, Notre Dame has gone 60-33 (.645) over the last



2010-11 Mike Brey Radio Show

The Mike Brey Radio Show is broadcast live from Legends on the campus of the Unviersity of Notre Dame. on Thursday nightsat 7:00 pm during the basketball season. Irish fans can join head coach Mike Brey as well as Irish players for an in-depth look inside Notre Dame basketball. Notre Dame Men's Basketball Network play-by-play announcer Jack Nolan hosts the show which can be heard locally on NewsTalk 960 WSBT- AM and worldwide on www.und. com. The show will re-air on Friday nights on College Sports Nation on Sirius Radio (122) and XM (143).

	Schedule
Show #1	Thursday, December 2
Show #2	Thursday, December 9
Show #3	Thursday, December 16
Show #4	Thursday, December 30
Show #5	Thursday, January 6
Show #6	Thursday, January 13
Show #7	Thursday, January 20
Show #8	Thursday, January 27
Show #9	Monday, February 7
Show #10	Thursday, February 17
Show #11	Thursday, February 24
Show #12	Thursday, March 3

2010-11 BIG EAST Teleconferences

(Contact the BIG EAST Conference for teleconference number information)

Jan. 6, Jan. 20, Feb. 3 and Feb. 17

	07 51 40 151 04
11:56 a.m.	John Thompson III, Georgetown
11:48 a.m.	Kevin Willard, Seton Hall
11:40 a.m.	Jamie Dixon, Pittsburgh
11:32 a.m.	Steve Lavin, St. John's
11:24 a.m.	Jim Calhoun, Connecticut
11:16 a.m.	Keno Davis, Providence
11:08 a.m.	Bob Huggins, West Virginia
11:00 a.m.	Buzz Williams, Marquette

Jan. 13, Jan. 27, Feb. 10 and Feb. 24 11:00 a.m. Jay Wright, Villanova

11:08 a.m. Stan Heath, USF
11:16 a.m. Mike Brey, Notre Dame

11:24 a.m. Mike Rice, Rutgers
11:32 a.m. Oliver Purnell, DePaul
11:40 a.m. Mick Cronin, Cincinnati
11:48 a.m. Jim Boeheim, Syracuse
11:56 a.m. Rick Pitino, Louisville

2010-11 Notre Dame Basketball Radio Affiliates

Notre Dame Sports Properties originates the Notre Dame Radio Network which includes: WSBT AM 960 (South Bend, Ind.); WLS AM 890 (Chicago, Ill.); WXNT-AM 1430 in Indianapolis, Ind.; WNUY-FM 100.1 (Fort Wayne, Ind.); WRSW ESPN 1480 AM (Warsaw, Ind); WEFM FM 95.9 (Michigan City, Ind.); WLUV-AM 1520 (Rockford, Ill.); WVIL-FM 101.3 (Jacksonville/Peoria, Ill.); WJLS-AM 560 (Beckley, W.Va; WKKX-AM 1600 (Wheeling, W.Va.).; SIRIUS Satellite (159) and XM Radio (117); and worldwide on www.und.com.

93 regular-season contests. In addition to Notre Dame, only four other BIG EAST teams have had records of .500 or better eight or more times — Pittsburgh and Syracuse (nine times) and Notre Dame, Connecticut and Villanova (eight times).

106 YEARS AND STRONG

• The 2010-11 campaign marks the 106th season of basketball at Notre Dame and the 16th season as a member of the BIG EAST Conference. Notre Dame teams have posted a 1697-925 record for a .647 winning percentage. In 15 seasons as a member of the BIG EAST, the Irish own a 145-125 (.537) record all-time in conference regular-season play.

THE CAPTAINS

• Seniors **Tim Abromaitis**, **Ben Hansbrough**, **Tyrone Nash** and **Carleton Scott** will serve as captains during the 2010-11 season. All four are captains for the first time in their careers.

BASKETBALL BLOODLINES

- This year's Notre Dame roster features several players with some strong basketball bloodlines:
- Tim Abromaitis His father, Jim, played basketball at the University of Connecticut (1975-80) and was drafted by the New Jersey Nets. His brother, Jason, played basketball at Yale (2003-07).
- Mike Broghammer His uncle, Christian Laettner, played professional basketball for 13 seasons and was a member of the 1992 gold medal Dream Team. He played for Duke University (1988-92) and led the Blue Devils to national championships in 1991 and 1992.
- Joey Brooks His father, Lott J. Brooks, III, played college basketball at Eckerd College (1974-78).
- Jerian Grant His father, Harvey, played basketball at the University of Oklahoma (1986-88), and was the 12th pick overall in the 1988 NBA Draft and played from 1988-99 in the NBA. His uncle, Horace Grant, played at Clemson, and was the 10th overall pick in the NBA Draft by the Chicago Bulls. He is the owner of four NBA championship rings. His older brother, Jerai, is a senior on the Clemson basketball team, while a younger brother, Jerami is a junior on the DeMatha basketball team.
- Ben Hansbrough His brother, Tyler, played basketball at the University of North Carolina (2005-09). A three-time All-American, he was the 2008 National Player of the Year and led the Tar Heels to the 2009 national championship. Currently, he is in his second season with the Indiana Pacers, and was the 13th pick overall in the 2009 NBA Draft.
 - Tom Knight His father, Karl, played basketball at Bowdoin (1976-80).

DEMATHA CONNECTION

• **Jerian Grant** is the first Irish basketball player from DeMatha High School to attend Notre Dame during the Mike Brey era. Brey played and coached at DeMatha and also is the alma mater of assistant coach Rod Balanis. Former Irish players who also played at DeMatha include Bob Whitmore (1967-69), Sid Catlett (1969-71) and Adrian Dantley (1974-76).

IRISH INK ONE FOR 2011

- **Pat Connaughton**, a 6-5, 195-pound swingman from Arlington, Mass., was the lone early-November 2011 signee for head coach Mike Brey. He is ranked 73rd nationally by Scout.com and 100th by ESPNU.
- A four-year starter at St. John's Prep in Danvers, Mass., Connaughton averaged 24.0 points and 17.9 rebounds in 2009-10 as he led St. John's to one of the best seasons in program history as the squad finished with a 21-3 mark. In addition, his squad won the Catholic Conference championship. His team was ranked seventh in the final Massachusetts state poll after making the school's first appearance since 1974 in the Division 1 state finals.

BREY SERVING AS CHAIRMAN OF THE NCAA MEN'S BASKETBALL RULES COMMITTEE

• Mike Brey was elected chair of the 2010-11 NCAA Men's Basketball Rules Committee in May 2010 and is serving his fourth year on the rules committee.



GAME-BY-GAME STARTING LINEUPS

Date	Opponent (Result)	Starting Lineup	Starting Lineup No. of Times I	
11/12	Georgia Southern (W, 98-61)	Abromaitis-Hansbrough-Martin-Nash-Scott ^	1	1-0
11/14	Liberty (W, 72-51)	Abromaitis-Hansbrough-Martin-Nash-Scott	2	2-0
11/17	Chicago State (W, 102-62)	Abromaitis-Atkins-Hansbrough-Nash-Scott ^	1	1-0
11/22	Maine (W, 97-72)	Abromaitis-Hansbrough-Martin-Nash-Scott	3	3-0
11/25	Georgia (W, 89-83 2ot)	Abromaitis-Hansbrough-Martin-Nash-Scott	4	4-0
11/26	California (W, 57-44)	Abromaitis-Hansbrough-Martin-Nash-Scott	5	5-0
11/28	Wisconsin (W, 58-51)	Abromaitis-Hansbrough-Martin-Nash-Scott	6	6-0
11/30	Indiana State (W, 81-72)	Abromaitis-Hansbrough-Martin-Nash-Scott	7	7-0
12/8	Kentucky (L, 58-72)	Abromaitis-Hansbrough-Martin-Nash-Scott	8	7-1
12/11	Gonzaga (W, 83-79)	Abromaitis-Hansbrough-Martin-Nash-Scott	9	8-1
12/19	Stony Brook (W, 88-62)	Abromaitis-Hansbrough-Martin-Nash-Scott	10	9-1
12/22	UMBC (W, 93-53)	Abromaitis-Hansbrough-Martin-Nash-Scott	11	10-1
12/29	Georgetown (W, 69-55)	Abromaitis-Hansbrough-Martin-Nash-Scott	12	11-1
1/1	Syracuse (L, 58-70)	Abromaitis-Hansbrough-Martin-Nash-Scott	13	11-2
1/4	Connecticut (W, 73-70)	Abromaitis-Atkins-Hansbrough-Martin-Nash ^	1	1-0
1/8	St. John's (W, 76-61)	Abromaitis-Atkins-Hansbrough-Martin-Nash	2	2-0
1/10	Marquette (L, 57-79)	Abromaitis-Atkins-Hansbrough-Martin-Nash	3	2-1
1/16	St. John's (L, 54-72)	Abromaitis-Atkins-Hansbrough-Martin-Nash	4	2-2
1/19	Cincinnati (W, 66-58)	Abromaitis-Atkins-Hansbrough-Martin-Nash	5	3-2
1/22	Marquette (W, 80-75)	Abromaitis-Hansbrough-Martin-Nash-Scott	14	12-2
1/24	Pittsburgh (W, 56-51)	Abromaitis-Hansbrough-Martin-Nash-Scott	15	13-2
2/3	DePaul (W, 83-58)	Abromaitis-Hansbrough-Martin-Nash-Scott	16	14-2
2/6	Rutgers (W, 76-69)	Abromaitis-Hansbrough-Martin-Nash-Scott	17	15-2
2/9	Louisville (W, 89-79 ot)	Abromaitis-Hansbrough-Martin-Nash-Scott	18	16-2
2/12	USF (W, 78-55)	Abromaitis-Hansbrough-Martin-Nash-Scott	19	17-2
2/19	West Virginia (L, 58-72)	Abromaitis-Hansbrough-Martin-Nash-Scott	20	17-3
2/23	Providence (W, 94-93)	Abromaitis-Hansbrough-Martin-Nash-Scott	21	18-3
2/26	Seton Hall (W, 60-48)	Abromaitis-Hansbrough-Martin-Nash-Scott	22	19-3

 $^{\ \, \}wedge$ - Indicates first time that lineup was used



Head Coach Mike Brey


2007 & 2008 BIG EAST Coach of the Year Third Longest Tenured Coach in BIG EAST Record at Notre Dame: 234-118 (.665)

Overall Record: 333-170 (.662)

24-year veteran of the college ranks...
 University of Notre Dame (head coach)
 2000-10 (11th season)
 University of Delaware (head coach)
 1995-2000 (five seasons)
 Duke University (assistant coach)
 1987-95 (nine seasons)

	Overall	BIG EAST (regular season)
2000-01	20-10	11-5 (1st place-West Division)
2001-02	22-11	10-6 (2nd place-West Division)
2002-03	24-10	10-6 (t3rd place-West Division)
2003-04	19-13	9-7 (7th place)
2004-05	17-12	9-7 (6th place)
2005-06	16-14	6-10 (t11th place)
2006-07	24-8	11-5 (4th place)
2007-08	25-8	14-4 (t2nd place)
2008-09	21-15	8-10 (t9th place)
2009-10	23-12	10-8 (t7th place)
2010-11	23-5	12-4
	234-118 (.665)	110-72 (.604)

- Has guided eight of his 15 teams to NCAA tournament play; has led a team to postseason play 13 times (five NIT appearances)
- Has mentored two BIG EAST Player of the Year honorees Troy Murphy (2001) and Luke Harangody (2008) and nine first-team all-BIG EAST honorees
- Spent eight years as an assistant coach under Mike Krzyzewski at Duke and during that time the Blue Devils advanced to the Final Four six times and won national championships in both 1991 and '92
- Played at DeMatha High School under legendary coach Morgan Wootten and graduated from there in 1977. Also served as an assistant coach for Wootten from 1982-87
- Received DeMatha High School's Distinguished Alumnus Award in October 2003
- Awarded an honorary monogram by the Notre Dame Monogram Club in December of 2006 and inducted in University of Delaware Athletic Hall of Fame in November of 2007
- Recipient of 2003 Coaches vs. Cancer Champion Award in recognition of his fund-raising efforts for the Coaches vs. Cancer Program and a member of the CVC National Council
- Along with wife Tish received the Distinguished Service Award and the 2007 March of Dimes Franklin D. Roosvelt Award. The couple has raised nearly \$2 million for the South Bend/Michiana area



Mike Brey vs. Ranked Opponents:

Overall: 35-64

at Notre Dame: 35-58

(2010-11: 5-2; 2009-10: 4-4; 2008-09: 3-9; 2007-08: 2-6; 2006-07: 4-2; 2005-06: 1-7; 2004-05: 2-5; 2003-04: 2-8;

2002-03: 5-6; 2001-02: 3-6; 2000-01: 4-3)

at Delaware: 0-6

Mike Brey in Overtime Games at Notre Dame:

Overall: 7-7

Overum 7 7	
at Georgetown (2/9/02)	W, 116-111 (4 OT)
at Boston College (1/25/03)	
vs. Georgetown (2/1/03)	
at Pittsburgh (1/4/06)	L, 97-100 (2OT)
vs. Georgetown (1/24/06)	L, 82-85 (2OT)
at Louisville (2/4/06)	
at Connecticut (2/21/06)	
at Michigan (3/20/06)	L, 84-87 (2OT)
vs. Providence (1/31/08)	W, 81-74
at Louisville (1/12/09)	L, 73-87
at Louisville (2/17/10)	L, 89-91 (2OT)
at Marquette (3/6/10)	W, 63-60
vs. Georgia (11/25/10)	W, 89-83 (2OT)
vs. Louisville (2/9/11)	W, 89-79

Irish Record Under Brey In Games Decided By ...

Total	234-118
50+points	0-0
41-50 points	10-0
31-40 points	25-0
21-30 points	27-3
16-20 points	27-9
11-15 points	47-23
10 points	13-6
9 points	7-4
8 points	6-10
7 points	17-7
6 points	11-5
5 points	7-7
4 points	4-6
3 points	15-16
2 points	6-11
1 point	12-11
Irish Record Under Brey	In Games Decided I



BIG EAST Coaching Percentage Regular Season and BIG EAST Tournament

umem				
W-L	Pct.	Yrs.	Tour.	Pct.
107-44	.709	8	11-6	.647
231-123	.653	20	33-13	.717
382-210	.645	32	45-26	.634
298-170	.637	25	28-18	.609
139-80	.635	13	12-11	.522
50-29	.633	4	7-2	.778
91-53	.632	8	5-6	.455
84-51	.622	7	11-5	.688
35-22	.614	3	3-2	.600
57-36	.613	5	7-4	.636
34-22	.607	3	3-3	.500
43-29	.597	4	8-3	.727
116-82	.586	11	6-10	.375
107-76	.585	10	8-9	.471
123-92	.572	12	13-12	.520
	W-L 107-44 231-123 382-210 298-170 139-80 50-29 91-53 84-51 35-22 57-36 34-22 43-29 116-82 107-76	W-L Pct. 107-44 .709 231-123 .653 382-210 .645 298-170 .637 139-80 .635 50-29 .633 91-53 .632 84-51 .622 35-22 .614 57-36 .613 34-22 .607 43-29 .597 116-82 .586 107-76 .585	W-L Pct. Yrs. 107-44 .709 8 231-123 .653 20 382-210 .645 32 298-170 .637 25 139-80 .635 13 50-29 .633 4 91-53 .632 8 84-51 .622 7 35-22 .614 3 57-36 .613 5 34-22 .607 3 43-29 .597 4 116-82 .586 11 107-76 .585 10	W-L Pct. Yrs. Tour. 107-44 .709 8 11-6 231-123 .653 20 33-13 382-210 .645 32 45-26 298-170 .637 25 28-18 139-80 .635 13 12-11 50-29 .633 4 7-2 91-53 .632 8 5-6 84-51 .622 7 11-5 35-22 .614 3 3-2 57-36 .613 5 7-4 34-22 .607 3 3-3 43-29 .597 4 8-3 116-82 .586 11 6-10 107-76 .585 10 8-9

BIG EAST Coaching Wins Regular Season and BIG EAST Tournament

_	W-L	Pct.	Yrs.	Tour.	Pct.
1. Jim Boeheim, Syracuse	382-210	.645	32	45-26	.634
2. Jim Calhoun, Connecticut	298-170	.637	25	28-18	.609
3. John Thompson, Georgetown	231-123	.653	20	33-13	.717
4. Lou Carnesecca, St. John's	139-80	.635	13	12-11	.522
Rollie Massimino, Villanova	123-92	.572	12	13-12	.520
6. Mike Brey, Notre Dame	116-82	.586	11	6-10	.375
7. Jay Wright, Villanova	107-76	.585	10	8-9	.471
Jamie Dixon, Pittsburgh	107-44	.709	8	11-6	.647
9. Steve Lappas, Villanova	97-79	.551	9	10-8	.556
10. P.J. Carlesimo, Seton Hall	90-130	.409	9	13-10	.565

Bold indicates active BIG EAST head coach



Notre Dame Last Time Win/Loss Versus Ranked Opponent in Associated Press Poll

Win vs. #1 Loss vs. #1	Date 2-1-87 11-26-08	Opponent (Location) North Carolina (H) (8) North Carolina (LC)!	Score 60-58 87-102	Win vs. #20 Loss vs. #20	1-15-98 1-12-09	West Virginia (A) (12) Louisville (A)	74-72 73-87
Win vs. #2 Loss vs. #2	1-24-11 2-28-09	Pittsburgh (A) Connecticut (A)	56-51 65-72	Win vs. #21 Loss vs. #21	1-9-07 3-22-08	(22) West Virginia (H) (15) Washington St. (PC)\$	61-58 41-61
Win vs. #3 Loss vs. #3	3-3-90 1-27-10	Missouri (H) Villanova (A)	98-67 90-72	Win vs. #22 Loss vs. #22	12-7-05 3-16-07	Alabama (A) Winthrop (SA)\$	78-71 64-74
Win vs. #4 Loss vs. #4	12-7-06 2-7-04	Alabama (H) Pittsburgh (H)	99-85 58-66	Win vs. #23 Loss vs. #23	12-3-06 3-8-06	Maryland (VC)@ Georgetown (MSG)*	81-74 63-67
Win vs. #5 <i>Loss vs.</i> #5	2-12-09 1-1-11	Louisville (H) (15) Syracuse (A)	90-57 58-70	Win vs. #24 Loss vs. #24	NA 3-5-05	Pittsburgh (H)	77-85
Win vs. #6 Loss vs. #6	11-25-08 1-6-03	(8) Texas (LC)! (5) Pittsburgh (A)	81-80 55-72	Win vs. #25 Loss vs. #25	1-19-11 3-13-08	Cincinnati (H) Marquette (MSG)*	66-58 79-89
Win vs. #7 Loss vs. #7	2-2-82 3-12-10	San Francisco (H) West Virginia (MSG)*	75-66 51-53	Event/Location \$ - NCAA Tourn * - BIG EAST To	nament		
Win vs. #8 Loss vs. #8	1-4-11 1-17-09	(14) Connecticut (H) (12) Syracuse (A)	73-70 74-93	! - Maui Invitati ^ - SEC/BIG EA @ - BB&T Class	ional ST Invitatio	nal	
Win vs. #9 Loss vs. #9	12-29-10 3-9-07	(15) Georgetown (H) (20) Georgetown (MSG)*	69-55 82-84	(H) - Home (A) - Away (LC) - Lahaina (r (Maui)	
Win vs. #10 Loss vs. #10	2-21-01 1-2-10	(18) Boston College (H) Connecticut (A)	76-75 70-82	(MCI) - MCI Ce	enter (Wash on Square C		
Win vs. #11 Loss vs. #11	2-27-10 3-2-09	Georgetown (A) Villanova (H)	78-64 60-77	(D) - Dayton, C	Dhio ır Classic (Ir	ndianapolis, Ind.) sville, Ky.)	
Win vs. #12 Loss vs. #12	2-24-10 3-4-03	Pittsburgh (H) Syracuse (A)	68-53 88-92	(PC) - Pepsi Cer (SA) - Spokane (VC) - Verizon (Arena (Spo	kane, Wash.)	
Win vs. #13 Loss vs. #13	12-2-02 2-28-08	Marquette (H) (17) Louisville (A)	92-71 85-90	Note - Number at the time of th		ponent indicates Notre Dame's /	AP ranking
Win vs. #14 Loss vs. #14	12-5-87 3-18-01	Louisville (BFC) (19) Mississippi (KC)\$	69-54 56-59	Bold italics ind	licates resul	t from this season	
Win vs. #15 Loss vs. #15	1-21-98 2-7-09	Syracuse (H) UCLA (A)	83-63 63-89				
Win vs. #16 Loss vs. #16	2-9-11 1-18-03	Louisville (H) (ot) (10) Kentucky (A)	89-79 73-88				
Win vs. #17 Loss vs. #17	3-7-70 12-8-10	(15) Ohio U. (D)\$ (23) Kentucky (FH)^	112-82 58-72				
Win vs. #18 Loss vs. #18	1-26-08 2-12-05	Villanova (A) Pittsburgh (A)	90-80 66-68				
Win vs. #19 Loss vs. #19	1-30-05 3-8-02	Connecticut (H) Connecticut (MSG)*	78-74 77-82				



NOTRE DAME RECORD BOOK WATCH LIST

<u>CAREER</u>

Three	-Point Field Goals Made		
1.	Colin Falls	2003-07	331
2.	Chris Thomas	2001-05	302
3.	Matt Carroll	1999-03	301
4.	Kyle McAlarney	2005-09	298
5.	David Graves	1998-02	259
6.	Ryan Hoover	1992-96	248
7.	Chris Quinn	2002-05	239
8. 9.	Ryan Ayers Martin Ingelsby	2005-09 1997-01	170 167
10.	Russell Carter	2003-07	139
10.	Tim Abromaitis	2007-11	139
12.	Ben Hansbrough	2009-11	133
13.	Luke Zeller	2005-09	107
14.	Tory Jackson Pat Garrity	2006-10	103
15.	Pat Garrity	1994-98	100
16.	Antoni Wyche Elmer Bennett	1995-99	93
1/.	Elmer Bennett	1988-92	91
10.	Jordan Cornette Joe Fredrick	2001-05	74 72
	Rob Kurz	1986-90 2004-08	73 72
20.	KOD KUIZ	2004-00	12
	e-Point Field Goals Attem		
1.		2001-05	833
2.	Colin Falls	2003-07	826
3.	Matt Carroll	2002-03	762
4.	Kyle McAlarney Ryan Hoover	2005-09 1992-96	687 680
5. 6	David Graves	1998-02	630
6. 7.	Chris Quinn	2002-06	573
	Ryan Ayers	2005-09	401
9.	Martin Ingelsby	1997-01	394
	Russell Carter	2003-07	342
11.	Tim Abromaitis	2007-11	338
12.	Antoni Wyche	1995-99	333
13.	Tory Jackson Ben Hansbrough	2006-10	320
14.	Ben Hansbrough	2009-11	319
15.	Luke Zeller	2005-09 1994-98	297 279
17	Pat Garrity Elmer Bennett	1988-92	259
18.	Iordan Cornette	2001-05	245
19.	Jordan Cornette Troy Murphy	1998-01	191
20.	Pete Miller	1993-97	190
Three	-Point Field Goal Percent	tage	
Perce	ntage (Min. 120 Attempte	ed)	
	Joe Fredrick		.490
2.	Kyle McAlarney	2005-09	.434
3.	Ryan Ayers	2005-09	.424
-	Martin Ingelsby	1997-01	.424
5.	Chris Quinn	2002-06	.417 .417
7.	Ben Hansbrough David Graves	2009-11 1998-02	.417
/ .	Tim Abromaitis	2007-11	.411
9.	Rob Kurz	2004-08	.409
10.	David Rivers	1984-88	.406
	Russell Carter	2003-07	.406
12.	Colin Falls	2003-07	.401
13.	Keith Friel	1996-98	.397
14.	Matt Carroll	1999-03	.395
15.	Jamere Jackson	1987-90	.380
16. 17.	Jonathan Peoples	2006-10	.377
17. 18.	Kevin Ellery Carl Cozen	1988-91 1991-94	.372 .370
19.	Carleton Scott	2008-11	.365
	Ryan Hoover	1993-96	.365
	,		

Assists 1. Chris Thomas 2001-05 833 2. Tory Jackson 2006-10 694 3. David Rivers 1984-88 586 Tim Singleton 1987-91 549 4. 5. Martin Ingelsby 1997-01 526 Elmer Bennett 516 1988-92 6. Rich Branning Chris Quinn 7. 1976-80 466 8. 2002-06 428 9. John Paxson 1979-83 411 10. Jackie Meehan 1969-71 395 11. Admore White 1993-97 390 12. Jimmy Dillon 1996-00 387 13. Kyle McAlarney 2005-09 376 14. David Graves 1998-02 340 15. Matt Carroll 314 1999-03 16. Ryan Hoover 264 1992-96 **Ben Hansbrough** 2009-11 264 18. Ray Martin 1973-77 261 19. Zach Hillesland 2005-09 234

1972-75

229

20. Dwight Clay

Blocked Shots

\ssis	t Average		
1.	Chris Thomas	2001-05	6.5
2.	Doug Gottlieb	1995-96	5.7
3.	Jackie Meehan	1968-71	5.3
4.	Tory Jackson	2006-10	5.1
5.		1984-88	5.0
6.	Tim Singleton	1987-91	4.9
7.	Martin Ingelsby	1997-01	4.3
8.	Ben Hansbrough	2009-11	4.2
	Elmer Bennett	1988-92	4.2
10.	Rich Branning	1976-80	4.1
11.	John Paxson	1979-83	3.7
12.	Admore White	1993-97	3.6
13.	Eric Atkins	2010-11	3.5
	Chris Quinn	2002-06	3.5
15.	Kyle McAlarney	2005-09	3.4
16.	Joe Howard	1983-84	3.3
17.	Jimmy Dillon	1996-00	3.2
18.	Ray Martin	1973-77	2.9
19.		1998-02	2.6
	Dwight Clay	1972-75	2.6

1.	Jordan Cornette	2001-05	201
2.	LaPhonso Ellis	1988-92	200
3.	Ryan Humphrey	2000-02	166
4.	Torin Francis	2002-06	157
5.	Troy Murphy	1998-01	126
6.	Rob Kurz ′	2004-08	122
7.	Matt Gotsch	1993-97	97
8.	Luke Harangody	2006-10	95
9.	Phil Hickey ,	1995-99	84
	Carleton Scott	2008-11	84
11.	Tracy Jackson	1977-81	75
12.	Keith Tower	1988-92	65
	Ken Barlow	1982-86	65
14.	Pat Garrity	1994-98	64
15.	Marcus Young	1993-97	61
16.		1977-81	54
17.	Monty Williams	1989-94	50
18.	HaroÍd Swanagan	1998-02	49
	Torrian Jones	2000-03	49
20.	Ryan Ayers	2005-09	47
	Tyrone Nash	2007-11	39



Block	ed Shots Average			8. LaPhonso Ellis 1988-89 53	
1.	Ryan Humphrey	2000-02	2.8	9. Troy Murphy 2000-01 50	
2.	LaPhonso Ellis	1988-92	2.1	10. Rob Kurz 2007-08 48	
3.	Jordan Cornette	2001-04	1.6	11. Rob Kurz 2006-07 46	
4.	Torin Francis	2002-05	1.4	Jordan Cornette 2004-05 46	
5.	Troy Murphy	1998-01	1.3	13. Carleton Scott 2010-11 44	
6.	Rob Kurz	2004-08	1.1	14. Matt Gotsch 1996-97 41	
•	Carleton Scott	2008-11	1.1	15. Troy Murphy 1999-00 38	
8.	Matt Gotsch	1993-97	1.0	Troy Murphy 1998-99 38	
9.	Phil Hickey	1995-99	0.8	17. Carleton Scott 2009-10 37	
	Tracy Jackson	1977-81	0.7	LaPhonso Ellis 1989-90 37	
	Luke Harangody	2006-10	0.7	19. Torin Francis 2003-04 35	
12.	Pat Garrity 7	1994-98	0.6		
	Marcus Young	1993-97	0.6		
	Monty Williams	1989-94	0.6	Blocked Shots Average	
	Keith Tower	1988-92	0.6	1. Ryan Humphrey 2001-02 2.8	
16.	Ivan Kartelo	1999-01	0.5	2. Ryan Humphrey 2000-01 2.7	
	Malik Russell	1991-93	0.5	3. LáPhonso Éllis ' 1991-92 2.6	
	Ken Barlow	1982-86	0.5	4. Jordan Cornette 2002-02 2.2	
	Orlando Woolridge	1977-81	0.5	5. Tracy Jackson 1980-81 2.1	
	Dennis Latimore	2004-05	0.5	6. Jordan Cornette 2003-04 2.0	
				LaPhonso Ellis 1989-90 2.0	
Steals	<u> Average</u>			8. Torin Francis 2003-04 1.8	
1.	Chris Thomas	2001-04	1.9	Torin Francis 2002-03 1.8	
2.	David Rivers	1984-88	1.7	Carleton Scott 2010-11 1.8	
3.	Tory Jackson	2006-10	1.6	11. Troy Murphy 2000-01 1.7	
	David Graves	1998-02	1.6	LaPhonso Ellis 1989-90 1.7	
5.	Chris Quinn	2002-05	1.3	13. Jordan Cornette 2004-05 1.6	
	Doug Gottlieb	1995-96	1.3	LaPhonso Ellis 1990-91 1.6	
	Ryan Hoover	1992-96	1.3	15. Rob Kurz 2007-08 1.5	
	Tim Singleton	1987-91	1.3	Rob Kurz 2006-07 1.5	
	Bill Hanzlik	1976-80	1.3	Matt Gotsch 1996-97 1.5	
10.	Troy Murphy	1998-01	1.2	18. Rob Kurz 2006-07 1.4	
	Elmer Bennett	1988-92	1.2	Troy Murphy 1998-99 1.4	
	John Paxson	1979-83	1.2	20. Orlando Woolridge 1979-80 1.2	
13.	Russell Carter	2003-07	1.1		
	Martin Ingelsby	1997-01	1.1	Steal Average	
	Jimmy Dillon	1996-00	1.1	20. Tim Singleton 1.6	
	Derek Manner	1994-98	1.1	Ben Hansbrough 1.2	
	Admore White	1993-97	1.1		
	Joe Howard	1983-84	1.1	Free Throw Percentage	
2.0	Ben Hansbrough	2009-11	1.1	(Min. 75 Attempted)	_
20.	Jordan Cornette	2001-05	1.0	19. Chris Thomas 2003-04 .820	
	Adin McCann	1996-97	1.0	Matt Carroll 2001-02 .82	
	Lamarr Justice	1991-95	1.0	Adrian Dantley 1973-74 .820	
	Monty Williams	1989-94	1.0	Austin Carr 1969-70 .820	
	Scott Hicks	1983-87	1.0	George Restovich 1965-66 .820	
C	o Dlavad			Ben Hansbrough 2010-11 .80	
	<u>es Played</u> David Rivers	1004 00	118	Tim Abromaitis 2010-11 .77	9
20. 	Tyrone Nash	1984-88 2007-11	110 112	INDIVIDUAL RECORDS BY CLAS	S
	Tyrone Nasii	2007-11	112	INDIVIDUAL RECORDS BI CEAS	<u> </u>
		SEASON		Highest Free Throw Percentage	
				(Minimum 75 Attempted)	
Ihree	-Point Field Goal Perce	<u>entage</u>		As a Senior	Б.
	75 Attempted)	400		Name Season FTM-A	Pct.
	Ben Hansbrough	.420		1. Chris Thomas 2004-05 98-110	.891
20.	David Rivers	.419		2. Chris Quinn 2005-06 95-109	.872
	Chris Quinn	.419		3. Rob Kurz 2007-08 122-143	.853
	Tim Abromaitis	.404		4. John McCarthy 1957-58 132-156	.846
	Carleton Scott	.367		5. Matt Carroll 2002-03 135-160	.844
Accie	to.			Ben Hansbrough 2010-11 109-134 Tim Abromaitis 2010-11 87-108	.809 .779
Assist	<u>s</u> Martin Ingelsby	150		Tim Abromaitis 2010-11 87-108	.//9
20. 	Ben Hansbrough	1111		Highest Block Average%	
	Eric Atkins	98		As a Senior	
	LITE AUXIIIS	50		Name Season BPG	
Block	sed Shots			1. Ryan Humphrey 2001-02 2.8	
1.	Ryan Humphrey	2001-02	87	2. LaPhonso Ellis 1991-92 2.6	
2.	LaPhonso Ellis	1991-92	86	3. Tracy Jackson 1980-81 2.1	
3.	Ryan Humphrey	2000-01	79	4. Carleton Scott 2010-11 1.8	
4.	Jordan Cornette	2002-03	75 75	5. Jordan Cornette 2004-05 1.6	
5.	Jordan Cornette	2003-04	63	6. Matt Gotsch 1996-97 1.5	
6.	Torin Francis	2002-03	60	Rob Kurz 2007-08 1.5	
7.	Tracy Jackson	1980-81	59	Bold indicates current player	
	, ·			1 /	



Notre Dame Highs and Lows Under Mike Brey

Notre Dame – Team Game Highs (1st Half) Points
62 vs. Georgia Southern (11/12/10)* Field Goals Made
24 vs. Syracuse (1/30/07) Field Goals Attempted
43 vs. Syracuse (1/30/07) Field Goal Percentage
Fouls
Notre Dame – Team Game Highs (2nd Half) Points
Steals
Notre Dame – Team Game Highs (Total) Points
(11/22/00)*# Free Throws Made
Assists

Notre Dame – Team Game Lows (1st Ha	lf)
Points	7 vs. Connecticut (3/3/10)*
Field Goals Attempted	4 vs. St. John's (1/16/11)
Field Goal Percentage 18.8% (6-32) vs. Connecticut (2/21/04)
Field Goals Attempted Field Goal Percentage 18.8% (6-32 3 PT Field Goals Made	0 vs. West Virginia (1///04) 0 vs. California (11/26/10)
3 PT Field Goals Aftempted	4 vs. St. Louis (11/28/09)
3 PT Field Goals Percentage Free Throws Made	0.0% on three occasions
Free Throws Attempted	0 on seven occasions
Free Throw Percentage Total Rebounds	0.0% on ten occasions
	9 vs. Pittshurgh (3/11/10)
Offensive Rebounds0 Defensive Rebounds	vs. West Virginia (1/9/10)*
Assists	1 vs. Villanova (1/27/07)*
StealsBlocked Shots	0 on eight occasions
Turnovers	0 vs. DePaul (1/23/10)*
Fouls	. 0 vs. Samford (12/30/04)*
Notre Dame – Team Game Lows (2nd Ha	alf)
Points5	18 vs. Pittsburgh (3/11/10)
	5 vc Dittchurgh (3/11/10)
Field Goals Attempted	13 vs. Pittsburgh (3/11/10)
3 PT Field Goals Made	28) vs. Harvard (11/19/04)* 0 on four occasions
Field Goals Attempted	2 vs. Rutgers (2/6/11)*
3 PT Field Goals Percentage 0.0% (0-6) vs. Providence (1/31/08)* 5 (0-2) vs. Rutgers (2/6/11)*
Free Throws Made	0 vs. Pittsburgh (1/12/04)
0 v	0 vs. Indiana (11/24/08) s. Old Dominion (3/18/10)
Free Throws Attempted	0 vs. Indiana (11/24/08)
Free Throw Percentage0 v	s. Old Dominion (3/18/10) 0.0% on four occasions
Total Rebounds	7 vs. Rutgers (3/1/03)
Offensive Rebounds Defensive Rebounds	
Assists	0 vs. Harvard (11/19/04)
StealsBlocked Shots	0 on 11 occasions
Turnovers 0	vs. West Virginia (3/10/04)
Fouls	3 on three occasions
Notre Dame – Team Game Lows (Total) Points41 vs. V	
Field Goals Made	Washington State (3/22/08) 13 vs. Rutgers (3/1/03)
13 vs. V	Washington State (3/22/08)
Field Goals Attempted	34 vs. Pittsburgh (3/11/10)
Field Goals Made	1 vs. Pittsburgh (2/3/01)
3 PT Field Goals Attempted	1 Vs. California (11/26/10)
3 PT Field Goals Percentage 5.0% (1-2	20) vs. Calitornia(11/26/10)
Free Throws Made 3 v	1 vs. Connecticut (2/28/09)
Free Throw Percentage 20.0% (1-5) vs. Connecticut (2/28/09)
Total Rebounds	21 vs. Rutgers (3/1/03)
Offensive Rebounds Defensive Rebounds	. 14 vs. DePaul (12/11/04)*
AssistsSteals	.6 vs. Mississippi (3/18/01)
StealsBlocked Shots	1 on four occasions 0 on seven occasions
Turnovers	2 vs. DePaul (1/23/10)*
Fouls	6 on three occasions

* Indicates game played at the Purcell Pavilion, Notre Dame, Ind. # Indicates school record



Opponent Highs and Lows Under Mike Brey

Opponent riighs and Lows Onder Mike Drey
Opponent – Team Game Highs (1st Half)
Points
Field Goals Made
Field Goals Attempted 44, Georgetown (3/4/01)*
Field Goal Percentage
3 PT Field Goals Made
0 1-1:-1- (11/07/06)*
9, Lenigh (11/27/06)* 3 PT Field Goals Attempted
3 PT Field Goal Percentage81.8% (9-11), Lehigh (11/26/06)*
Free Throws Made
Free Throws Attempted
Free Throw Percentage
Offensive Rebounds
Defensive Rebounds
Assists
Steals
9 Marquetto (1/12/08)
Blocked Shots
Turnovers
Turnovers
Opponent – Team Game Highs (2nd Half)
Points
Field Goals Made21, Syracuse (2/24/08)*
Field Goals Attempted
Field Goal Percentage 68.2% (15-22), American (12/21/03)*
3 PT Field Goals Made
9, West Virginia (1/9/10)* 3 PT Field Goals Attempted
3 PT Field Goals Attempted
Free Throws Made24, Pittsburgh (2 OT) (1/4/06)
Free Throws Attempted
Free Throw Percentage
Total Rebounds
Offensive Rebounds 16. Syracuse (2/24/08)*
Offensive Rebounds
Assists
Steals
Blocked Shots
Turnovers
Fouls
Opponent – Team Game Highs (Total) Points
Field Goals Made
Field Goals Attempted
Field Goal Percentage 63.0% (29-46), American (12/21/03)*
3 PT Field Goals Made
14, Lehigh (11/27/06)*
3 PT Field Goals Attempted
3 PT Field Goal Percentage73.7% (14-19), Lehigh (11/27/06)*
Free Throws Made
Free Throws Attempted46, Pittsburgh (2 OT) (1/4/06)
Free Throw Percentage (min. 8 att.) 100%, West Virginia (8-8) (2/2/00)*
Total Rebounds
Offensive Rebounds
Defensive Rebounds
Steals
Blocked Shots
Turnovers
Fouls

Opponent – Team Game Lows (1st Half)
Points
Field Goals Made
Field Goal Percentage
3 PT Field Goals Made0, on 12 occasions
3 PT Field Goals Attempted
3 PT Field Goal Percentage
Free Throws Made
Free Throw Percentage
Total Rebounds
Offensive Rebounds
Defensive Rebounds
Steals
Blocked Shots
Turnovers
Fouls
Opponent – Team Game Lows (2nd Half)
Points
Field Goals Attempted
Field Goal Percentage 13.0% (3-23), Monmouth (11/16/07)
3 PT Field Goals Made
3 PT Field Goals Attempted
3 PT Field Goal Percentage
Free Throws Attempted
Free Throw Percentage
Total Rebounds
Offensive Rebounds
Defensive Rebounds
Assists 1, UAB (3/17/09)*
Steals
Blocked Shots
Turnovers
Fouls
·
Opponent – Team Game Lows (Total)
Points
Field Goals Attempted
Field Goal Percentage 21.1% (12-57), Bucknell (11/22/02)*
3 PT Field Goals Made 1, on five occasions
3 PT Field Goals Attempted
3 PT Field Goal Percentage5.9% (1-17), Cincinnati (11/24/00) Free Throws Made0, Charleston Southern (11/26/04)*
Free Throws Attempted
Free Throw Percentage 0.0% (0-0), Charleston Southern (11/26/04)* Total Rebounds
Total Rebounds
Offensive Rebounds
Defensive Rebounds
Assists
Steals
Turnovers
Fouls

^{* -} Indicates games played at Purcell Pavilion, Notre Dame, Ind.



Notre Dame Highs and Lows in a BIG EAST Game

Notice Daine Highs and Lows III a DIG LAST Game
Notre Dame – BIG EAST Team Game Highs (1st Half) Points
Field Goals Made
Field Goals Attempted
3 PT Field Goals Attempted
Free Throws Made
Total Rebounds
Offensive Rebounds 14 vs. Providence (2/19/05) Defensive Rebounds 23 vs. Louisville (2/12/09)* Assists 17 vs. West Virginia (1/9/10)*
Steals 7 on four occasions Blocked Shots 7 vs. Connecticut (2/9/04)*
7 vs. West Virginia (1/19/05) Turnovers
Fouls
Notre Dame – BIG EAST Team Game Highs (2nd Half) Points
Field Goals Made
Field Goals Attempted
Field Goal Percentage
3 PT Field Goals Made11 vs. Št. John's (3/6/04)
3 PT Field Goals Attempted
3 PT Field Goals Percentage 71.4% (6-8) vs. Connecticut (2/21/05)
Free Throws Made
30 vs. Rutgers (2/6/11)*
Total Rebounds 34 vs. Seton Hall (1/8/01)
Offensive Rebounds 18 vs. Seton Hall. (1/8/01)
Defensive Rebounds 27 vs. Georgetown (3/4/04)* Assists 14 vs. Cinncinnati (1/15/08)*
Assists
Steals
Blocked Shots 5 vs. Georgetown (2/27/10) Turnovers 13 vs. Marquette (1/12/08)
Fouls

Notre Dame – BIG EAST Team Game Highs (Tot	Notre Dame -	BIG EAST	Team Game	Highs	(Tota
--	--------------	-----------------	------------------	-------	-------

Notre Dame – BIG EAST Team Ga	me Highs (Iotal)
Points1	16 vs. Georgetown (4OT) (2/9/02)
Field Goals Made	41 vs. Georgetown (4OT) (2/9/02)
Field Goals Attempted	94 vs. Georgetown (4OT) (2/9/02)
Field Goal Percentage 66.79	% (34-51) vs. Pittsburgh (1/30/02)*
3 PT Field Goals Made	17 vs. St. John's (3/6/04)#
	17 vs. Louisville (2/4/06)#
3 PT Field Goals Attempted	36 vs. Pittsburgh (1/4/06)
3 PT Field Goals Percentage	61.9% (13-21) vs. Providence
-	(1/14/06)*
Free Throws Made	34 vs. Cincinnati (1/15/08)*
Free Throws Attempted	42 vs. Cincinnati (1/15/08)*
Free Throw Percentage 100.0%	6 (19-19) vs. Villanova (1/14/03)#*
Total Rebounds	64 vs. Georgetown (4OT) (2/9/02)
Offensive Rebounds	24 vs. Seton Hall (1/8/01)
Defensive Rebounds	35 vs. Louisville (2/12/09)*
Assists	
Steals	10 on six occasions
Blocked Shots	9 vs. Connecticut (2/9/04)*
Turnovers	
Fouls	32 vs. Pittsburgh (1/4/06)

^{*}Indicates game played at the Purcell Pavilion, Notre Dame, Ind. #Indicates school record

Notre Dame – BIG EAST Team Game	Lows (1st Halt)
Points	17 vs. Connecticut (3/3/10)*
Field Goals Made	4 vs. St. John's (1/16/11)
Field Goals Attempted	
Field Goal Percentage 18.8% (6	6-32) vs. Connecticut (2/21/04)
3 PT Field Goals Made	0 vs. West Virginia (1/7/04)
	0 vs. Connecticut (1/12/99)
3 PT Field Goals Attempted	5 on three occasions
3 PT Field Goals Percentage 8.3% (
Free Throws Made	0 on nine occasions
Free Throws Attempted	0 on seven occasions
Free Throw Percentage	0.0% on nine occasions
Total Rebounds	9 vs. Pittsburgh (3/11/10)
Offensive Rebounds	0 on four occasions
Defensive Rebounds	6 vs. Louisville (2/17/10)
Assists	1 vs. Villanova (1/27/07)*
Steals	0 on seven occasions
Blocked Shots	
Turnovers	
Fouls	2 vs. West Virginia (2/18/09)
	2 vs. Coorgotown (2/27/10)

Fouls
Notre Dame – BIG EAST Team Game Lows (2nd Half)
Points
Field Goals Made
5 vs. Pittsburgh (3/11/10)
Field Goals Attempted
Field Goal Percentage 26.3% (5-19) vs. West Virginia (1/9/10)*
3 PT Field Goals Made
0 vs. Providence (1/31/08)*
0 vs. Rutgers (2/6/11)*
3 PT Field Goals Attempted
3 PT Field Goals Percentage 0.0% (0-6) vs. Providence (1/31/08)*
Free Throws Made
Free Throws Attempted
Free Throw Percentage
Total Rebounds 7 vs. Rutgers (3/1/03)
Offensive Rebounds
Defensive Rebounds
Steals
Blocked Shots
Turnovers
Fouls
3 vs. Pittsburgh (2/24/10)*

Field Goals Made
Field Goals Attempted
Field Goal Percentage 29.7% (19-64) vs. Connecticut (2/21/04)
3 PT Field Goals Made0 vs. Connecticut (1/12/99)
3 PT Field Goals Attempted 6 vs. Seton Hall (2/6/99)
3 PT Field Goals Percentage10.5% vs. Rutgers (2/14/02)
Free Throws Made1 vs. Connecticut (2/28/09)
Free Throws Attempted
Free Throw Percentage 20.0% (1-5) vs. Connecticut (2/28/09)
Total Rebounds
Offensive Rebounds4 on three occasions
Defensive Rebounds
Assists
7 vs. Pittsburgh (3/8/01)
7 vs. Pittsburgh (3/8/01) Steals
1 vs. Cincinnati (2/4/09)
Blocked Shots
Turnovers
Fouls

^{*}Indicates game played at the Purcell Pavilion, Notre Dame, Ind. #Indicates school record



Opponent Highs and Lows in a BIG EAST Game

Opponent – BIG EAST Team Game Hi	gh (1st Half)
Points	54, Connecticut (1/12/99)
Field Goals Made	22, Syracuse (3/4/03)*
Field Goals Attempted	44, Georgetown (3/4/01)*
Field Goal Percentage65.2% (1	15-23), Providence (2/21/96)*
3 PT Field Goals Made	9 on three occasions
3 PT Field Goals Attempted	19, West Virginia (2/2/00)*
•	19, Syracuse (1/11/06)*
3 PT Field Goals Percentage 100.0%	% (5-5), Connecticut (2/8/97)*
Free Throws Made	21, Connecticut (1/12/99)
Free Throws Attempted	23, Connecticut (1/12/99)
Free Throw Percentage	100.0% on 10 occasions
Total Rebounds	33, Connecticut (2/21/04)
Offensive Rebounds	
Defensive Rebounds	21, on three occasions
Assists	
Steals	
Blocked Shots	
Turnovers	
Fouls	15, Villanova (1/27/10)
	1 (2 1 1 1 1 2

Opponent – BIG EAST Team Game I	High (2nd Halt)
Points	68, Georgetown (4OT) (2/9/02)
Field Goals Made	23, Georgetown (4OT) (2/9/02)
Field Goals Attempted	60, Georgetown (4OT) (2/9/02)
Field Goal Percentage 66.7	'% (20-30), Pittsburgh (3/5/05)*
3 PT Field Goals Made	
	9, West Virginia (1/9/10)*
3 PT Field Goals Attempted	20, Miami (2/23/02)
3 PT Field Goals Percentage 83.3%	6 (5-6), Boston College (3/1/97)
Free Throws Made	24, Pittsburgh (1/4/06)
Free Throws Attempted	39, Pittsburgh (1/4/06)
Free Throw Percentage	100.0% on three occasions
Total Rebounds	31, Syracuse (2/24/08)*
Offensive Rebounds	16, Syracuse (2/24/08)*
Defensive Rebounds	26, Connecticut (2/21/04)
Assists	
Steals	
Blocked Shots1	1, Georgetown (4 OT) (2/9/02)
Turnovers	
Fouls	

Opponent -	RIC.	FAST Team	Came	High	(Total)
Obbonent –	DIC	casi ieam	Gaine	LIIZII	(IO(ai)

opponent bio Exist ream of	unic ingn (lotti)
Points	111, Georgetown (2/9/02)
Field Goals Made	41, Syracuse (3/4/03)*
Field Goals Attempted	87, Georgetown (1/7/97)
Field Goal Percentage	. 56.5% (34-60), Syracuse (1/17/04)*
	37, West Virginia (1/9/10)*
3 PT Field Goals Percentage	71.4% (5-7), Seton Hall (2/5/03)
	35, Louisville (2OT) (2/10/10)
	46, Pittsburgh (1/4/06)
Free Throw Percentage	94.4% (17-18), Miami (1/25/00)*
	59, Connecticut (2/21/04)
Offensive Rebounds	32, Georgetown (1/7/97)
Defensive Rebounds	42, Connecticut (1/24/09)*
Assists	30, Pittsburgh (1/4/06)
	24, Georgetown (2/10/99)*
Blocked Shots	19, Connecticut (OT) (2/21/06)
	23, Villanova (1/6/02)*

Opponent – BIG EAST Team Game Lows (1st Half)

Points	
Field Goals Made	6, Georgetown (2/16/05)*
	6, USF (2/12/11)
Field Goals Attempted	
Field Goal Percentage	
3 PT Field Goals Made	0 on nine occasions
3 PT Field Goals Attempted	
3 PT Field Goals Percentage	0.0% on nine occasions
Free Throws Made	0 on 10 occasions
Free Throws Attempted	0, on five occasions
Free Throw Percentage	0.0% on 10 occasions
Total Rebounds	
Offensive Rebounds	0, Virginia Tech (1/20/04)
Defensive Rebounds	5, Pittsburgh (2/24/10)*
Assists	2, UŠF (2/15/06)*
Steals	0 on seven occasions
Blocked Shots	0 on 13 occasions
Turnovers	
Fouls	1, DePaul (12/31/08)

Opponent – BIG EAST Team Game	e Lows (2nd Half)
Points	16, Pittsburgh (3/11/10)*
Field Goals Made	5, West Virginia (1/9/02)
Field Goals Attempted	17, Boston College (1/9/96)
Field Goal Percentage	22.7%, West Virginia (1/9/02)
3 PT Field Goals Made	0, on three occasions
3 PT Field Goals Attempted	
3 PT Field Goals Percentage	0.0%, on three occasions
Free Throws Made	0, on three occasions
Free Throws Attempted	0, Pittsburgh (1/29/97)
·	0, St. John's (1/23/07)
Free Throw Percentage	0.0% on three occasions
Total Rebounds	6, Marquette (3/6/10)
Offensive Rebounds	
Defensive Rebounds	3, Virginia Tech (2/22/03)*
Defensive Rebounds	3, Marquette (1/22/11)*
Assists	1, Pittsburgh (3/11/10)
Steals	0, on five occasions
Blocked Shots	0, on 12 occasions
Turnovers	0, West Virginia (3/10/04)
Fouls	

Opponent – BIG EAST Team Game Lows (Total) Points 45, Pittsburgh (3/11/10)* Field Goals Made 17 on four occasions

	17 OII IOUI OCCASIOIIS
Field Goals Attempted	40, Syracuse (2/5/05)
Field Goal Percentage28.	1% (18-64), Georgetown (3/4/04)*
3 PT Field Goals Made	1, Georgetown (2/7/98)
	1, South Florida (2/15/06)*
3 PT Field Goals Attempted	7, Seton Hall (2/5/03)
3 PT Field Goals Percentage	9.5% (2-21), Seton Hall (2/6/99)
Free Throws Made	
	1, Rutgers (2/25/09)*
Free Throws Attempted	
Free Throw Percentage	
Iotal Rebounds	20, Georgetown (2/2//10)
Offensive Rebounds	4, West Virginia (2/18/03)
Defensive Rebounds	12, Georgetown (2/27/10)
	12, Marquette (1/22/11)
Assists	6, Syracuse (2/5/05)
	6, Seton Hall (3/10/10)
	0 on four occasions
Turnovers	
	7, Connecticut (2/28/09)

^{*} Indicates game played at the Purcell Pavilion, Notre Dame, Ind.



The Last Time ...

Was on 11/22/10 ND 98, Georgis Souther 61 87 points, which will not be compared to the property of the p	N. C. D. L. I.	The Last Time
40 Point win.	Notre Dame recorded a	
50-Point vins. Was on 1729/8-06. ND 101, Rider 51 (50) ploints? Notre Dame shot (60% on FCs	30-Point win	
50-Point vins. Was on 1729/8-06. ND 101, Rider 51 (50) ploints? Notre Dame shot (60% on FCs	40-Point win	
Notice Dame shot	50-Point win	was on 12/28/06 - ND 101 Rider 51 (50 points)
Notre Dame shot	30-Point loss	was on 1/7/99 - ND 62 Villanova 93 (31 points)*
60% on FGs	30-1 OHR 1088	
60% on FGs	Notes Dama shot	
90% on Tis. Note Dame. Worn 10 games in a row.		12/22/20 (0.70/ /27 (1) P. I. II/ND 101 P. I. II/ON
90% on Tis. Note Dame. Worn 10 games in a row.	60% on FGs	was on 12/22/09 - 60.7% (37-61) vs. Bucknell (ND 101 - Bucknell 69)*
90% on Tis. Note Dame. Worn 10 games in a row.	65% on FGs	
Note Dame	90% on FTs	
Won 10 games in a row		
Won 10 games in a row	Notre Dame	
Von 20 games in a row.		was from 11/24/07 thru 1/5/08 (10 straight)
Von 20 games in a row.	Won 15 games in a row	was from 12/31/53 thru 3/9/54 (18 straight)
Lost 5 gaines in a row. ———————————————————————————————————	Won 20 games in a row	was nom 12/31/33 tillu 3/3/34 (10 straigh)
Scored 100 points on the road	vvon 20 games in a row	
- Scored 100 points at a neutral site	Lost 5 games in a row	was from 1/12/09 thru 2///09 (/ straight)
- Scored 100 points at a neutral site	Scored 100 points	was on 11/17/10 (ND 102 - Chicago State 62)*
- Scored 100 points at a neutral site	- Scored 100 points on the road	
Scored 100 points and lost	- Scored 100 points at a neutral site	
Allowed 100 points	- Scored 100 points and lost	was on 3/20/71 (ND 106 - Houston 119) (NCAA Regional Semi-finals at Wichita, KS)
Allowed less than 50 points	Allowed 100 points and lost	was on 11/26/08 vs. North Carolina (ND 87 North Carolina 102)
Allowed less than 50 points	Source loss than FO points	was on 2/2/00 vs. Notific Carollia (ND 07 – Notific Carollia 102)
Played an Overtime Game	All and all and the second of	
Played in a Multi-Overtime Game.	Allowed less than 50 points	
Played in a Multi-Overtime Game	Played an Overtime Game	was on 2/9/11 (O1) vs. Louisville (ND 89 - Louisville 79)*
Had 5 double figure scorers. was on 2/12/11 vs. USF (ND 78 – USF 55) Jack Cooley 18, Carleton Scott 13, Ben Harisbrough 12, Im Abnomalis 12, Iy Nash 10, Scott Martin 10 Had 7 double figure scorers was on 2/12/11 vs. USF (ND 78 – USF 55) Jack Cooley 18, Carleton Scott 13, Ben Harisbrough 12, Im Abnomalis 12, Iy Nash 10, Scott Martin 10 Had 7 double figure scorers was on 2/12/11 vs. USF (ND 78 – USF 55) Jack Cooley 18, Carleton Scott 10, Im Abnomalis 11 Had two players with double-doubles. was on 1/23/10 vs. DePaul (ND 87 – DePaul 77) Luke Harangody (24 pts, 11 rebs.), Ben Harsbrough Had three players with double-doubles. was on 1/17/10 vs. Chicago State (ND 102 – Chicago State (ND 102 – Chicago State (ND 102 – Store In Had 104 – In Park 104 – In P	 Played in a Multi-Overtime Game 	was on 11/28/10 (2OT) vs Georgia (ND 89 - Georgia 83)
Had 5 double figure scorers. was on 2/12/11 vs. USF (ND 78 – USF 55) Jack Cooley 18, Carleton Scott 13, Ben Harisbrough 12, Im Abnomalis 12, Iy Nash 10, Scott Martin 10 Had 7 double figure scorers was on 2/12/11 vs. USF (ND 78 – USF 55) Jack Cooley 18, Carleton Scott 13, Ben Harisbrough 12, Im Abnomalis 12, Iy Nash 10, Scott Martin 10 Had 7 double figure scorers was on 2/12/11 vs. USF (ND 78 – USF 55) Jack Cooley 18, Carleton Scott 10, Im Abnomalis 11 Had two players with double-doubles. was on 1/23/10 vs. DePaul (ND 87 – DePaul 77) Luke Harangody (24 pts, 11 rebs.), Ben Harsbrough Had three players with double-doubles. was on 1/17/10 vs. Chicago State (ND 102 – Chicago State (ND 102 – Chicago State (ND 102 – Store In Had 104 – In Park 104 – In P	Won on a "last second" shot	was on 3/19/09 vs. New Mexico (ND 70 - Pittsburgh 68 - Tory Jackson layup at 00:02)*
Had 7 double-figure scorers	Had 5 double figure scorers was on 2/12/11 vs. U	JSF (ND 78 – USF 55) Jack Cooley 18. Carleton Scott 13. Ben Hansbrough 12. Tim Abromaitis 12. Tv Nash 10. Scott Martin 10.
Had 7 double-figure scorers	Had 6 double figure scorers was on 2/12/11 vs 11	ISE (ND 78 – USE 55) lack Cooley 18, Carleton Scott 13, Ben Hansbrough 12, Tim Abromaitis 12, Tv Nach 10, Scott Martin 10
Had two players with double-doubles	Had 7 double figure scorers	12, Till Advision 12, Till Adv
Had two players with double-doubles	Llad two double figure rebounders	use on 11/06/10 us. California (AID E7. California 44) Carleton Scott 10. Firm Abromatic 11
Had three players with double-doubleswas on 11/17/10 vs. Chicago State (ND 102 - Chicago State (S) Ilm Abromalitis (21 pt.) 10 rebs). (Jarleon Scott (17 pt. I) 1 rebs). Had two 30-point scorers	Had two double-ligure rebounders	
Had three players with double-doubleswas on 1/17/10 vs. Chicago Sate (ND 102 - Chicago Sate 62) Tim Abromaitis (21 ps, 10 rebs), Carleton Scot (17 ps, 11 rebs). Iyrone Nash (11 ps, 10 rebs). Had two 30-point scorers	Had two players with double-doublesw	/as on 1/23/10 vs. Deraul (ND 87 - Deraul //) Luke Harangody (24 pts, 11 rebs), Ben Hansbrougn
Had two 30-point scorers was on 2/18/06 vs. Seton Hall (ND 102 - Seton Hall 91) Chris Quinn - 34, Colin Falls - 32 Had two 20-point scorers was on 2/26/11 vs. Seton Hall (ND 102 - Seton Hall 91) Chris Quinn - 34, Colin Falls - 32 Had three 20-point scorers was on 3/8/07 vs. Syracuse (ND 89 - Syracuse 83) Russell Carter 24, Luke Harangody (20, Colin Falls 23 Made 10 three-point field goals was on 3/8/07 vs. Syracuse (ND 89 - Syracuse 83) Russell Carter 24, Luke Harangody (20, Colin Falls 23 Made 10 three-point field goals was on 1/22/10 vs. UMBC - 10-29 (34.5%) (ND 93 - UMBC 53)* Committed 10 turnovers or less was on 1/23/10 - 2 turnovers vs. Providence (ND 94 - Providence 93) Committed 5 turnovers or less was on 1/23/10 - 2 turnovers vs. DePaul (ND 87 - DePaul 77)* Committed 5 turnovers or less was on 1/26/01 - 30 turnovers vs. DePaul (ND 87 - DePaul 77)* Committed 25 turnovers was on 1/26/01 - 30 turnovers vs. New Hampshire 53) An Irish player had 25+ points was on 1/16/01 - 30 turnovers vs. New Hampshire (ND 94 - Providence 93) 30+ points was on 1/26/11 - Ben Hansbrough (32), Tim Abromaitis (28) vs. Providence (ND 94 - Providence 93) 30+ points was on 2/28/04 - Luke Harangody (37) vs. Cincinnati (ND 83 - Cincinnati 65)* 40+ points was on 2/28/08 - Luke Harangody (37) vs. Cincinnati (ND 83 - Cincinnati 65)* 40+ points was on 2/28/08 - Luke Harangody (15) vs. USF (ND 65 - LUSF 62)* 20 rebounds was on 3/22/08 - Luke Harangody (21) vs. Washington State (ND 41 - Washington State 61) a "double-double" was on 1/16/01 - Chris Thomas (24 pts, 11 ast, 11 steals) vs. West Virginia (ND 58 - West Virginia 72) a "triple-double" was on 1/16/01 - Chris Thomas (24 pts, 11 ast, 11 steals) vs. West Wirginia (ND 58 - West Virginia 72) a "triple-double" was on 1/16/01 - Chris Thomas (17) - In Abromatits (17) vs. Virginia (ND 58 - West Virginia 72) a "triple-double" was on 1/16/01 - Chris Thomas (17) vs. New Hampshire (ND 99 - New Hampshire 53)* 20 points and 20 rebounds was on 1/16/01 - Chris Thomas (17) vs. New Hampshire (N		(15 pts, 10 rebs), lyrone Nash (13 pts, 10 rebs)*
Had two 30-point scorers was on 278/10-06 vs. Seton Hall (ND 102 - Seton Hall 191) Chris Quinn - 34, Collin Falls - 32 Had two 20-point scorers was on 372/6711 vs. Seton Hall (ND 166 - Seton Hall 8) Ben Hansbrough 22, Irim Abromaitis 21* Had three 20-point scorers was on 3/8/07 vs. Syracuse (ND 89 - Syracuse 8) Russell Carter 24, Luke Harangody 20, Colin Falls 23 Made 10 three-point field goals was on 172/2710 vs. WIMEC - 10-29 (34,5%) (ND 93 - UMBC 53)* Committed 10 turnovers or less was on 172/3710 - 2 turnovers vs. DePaul (ND 87 - DePaul 77)* Committed 25 turnovers or less was on 2/8/00 - 26 turnovers vs. DePaul (ND 87 - DePaul 77)* Committed 25 turnovers was on 2/8/00 - 26 turnovers vs. Villanova (ND 69 - Villanova 66 Forced 25 turnovers was on 2/8/00 - 26 turnovers vs. Willanova (ND 69 - Villanova 66 Forced 25 turnovers was on 2/3/11 - Ben Hansbrough (32), Tim Abromaitis (28) vs. Providence (ND 94 - Providence 93) 30- points was on 2/3/3/11 - Ben Hansbrough (32), Tim Abromaitis (28) vs. Providence (ND 94 - Providence 93) 30- points was on 2/3/3/11 - Ben Hansbrough (32) vs. Cincinnati (ND 83 - Cincinnati 65)* 40- points was on 2/28/08 - Luke Harangody (37) vs. Cincinnati (ND 85 - Louisville (ND 94 - Providence 93) 40- points was on 2/28/08 - Luke Harangody (37) vs. Cincinnati (ND 85 - Louisville 90) 50- points was on 2/3/208 - Luke Harangody (20) vs. West (ND 91 - VSF (62)* 20 rebounds was on 3/22/08 - Luke Harangody (22) vs. West (ND 91 - VSF (62)* 20 rebounds was on 3/22/08 - Luke Harangody (22) vs. West (ND 91 - VSF (62)* 20 rebounds was on 11/16/01 - Chris Thomas (24) tps. 11 ast, 11 steals) vs. West (ND 91 - Seton Hall (ND 76 - S	Had three players with double-doubleswas of	on 11/17/10 vs. Chicago State (ND 102 - Chicago State 62) Iim Abromaitis (21 pts, 10 rebs), Carleton Scott (17 pts, 11 rebs),
Had three 20-point scorers was on 2/26/11 vs. Seton Hall (ND 66 - Seton Hall (ND 67 - Seton Hall (ND 69 - Visital) (ND 67 - Seton Hall (ND 67		Tyrone Nash (11 pts. 10 rebs)*
Had three 20-point scorers was on 2/26/11 vs. Seton Hall (ND 66 - Seton Hall (ND 67 - Seton Hall (ND 69 - Visital) (ND 67 - Seton Hall (ND 67	Had two 30-point scorers	was on 2/18/06 vs. Seton Hall (ND 102 - Seton Hall 91) Chris Ouinn - 34. Colin Falls - 32
Had three 20-point scorers	Had two 20-point scorers w	as on 2/26/11 vs. Seton Hall (ND 66 - Seton Hall 48) Ben Hansbrough 22. Tim Abromaitis 21*
Made 10 three-point field goals.	Had three 20 point scorers was on 3	/8/07 vs. Syracuso (ND 80 Syracuso 83) Puscal Cartor 24 Tuko Harangody 20 Calin Falls 23
Committed 10 turnovers or less	Made 10 three point field goals	70/07 vs. Sylacuse (ND 03 - Sylacuse 03) Russell Cartel 24, Luke Halangouy 20, Colli Halis 23
Committed 5 turnovers or less	Cananita d 10 toma and an large	
Committed 25 turnovers	Committed 10 turnovers or less	was on 2/23/11 – 10 turnovers vs. Providence (ND 94 - Providence 93)
Forced 25 turnovers	Committed 5 turnovers or less	was on 1/23/10 – 2 turnovers vs. DePaul (ND 8/ – DePaul //)*
An Irish player had 25+ points	Committed 25 turnovers	was on 2/8/00 - 26 turnovers vs. Villanova (ND 69 - Villanova 86)
An Irish player had 25+ points	Forced 25 turnovers	
25+ points		·
25+ points	An Irish player had	
30+ points	25+ points was or	n 2/23/11 - Ben Hansbrough (32), Tim Abromaitis (28) vs. Providence (ND 94 - Providence 93)
40+ points	30+ points	was on 2/23/11 - Ben Hanshrough (32) vs. Providence (ND 94 - Providence 93)
40+ points	35 L points	was on 2/4/10. Luke Harangody (27) vs. Cincinnati (ND 83. Cincinnati 65)*
50+ points	40 - points	was on 2/39/09. Luke Hardingouy (37) vs. Christillati (ND 95 - Christillati 95)
15 or more rebounds	40+ points	
20 rebounds was on 3/22/08 - Luke Harangody (22) vs. Washington State (ND 41 - Washington State 61) a "double-double" was on 2/19/11 - Carleton Scott (11 pts., 11 rebs.) vs. West Virginia (ND 58 - West Virginia 72) a "triple-double" was on 11/16/01 - Chris Thomas (24 pts, 11 ast, 11 steals) vs. New Hampshire (ND 99 - New Hampshire 53)* 20 points and 10 rebounds was on 11/16/01 - Chris Thomas (24 pts, 11 ast, 11 steals) vs. New Hampshire (ND 99 - New Hampshire 53)* 20 points and 20 rebounds was on 1/8/01 - Troy Murphy (25 pts, 20 rebs) vs. Seton Hall (ND 76 - Seton Hall 78) 10 assists was on 1/18/10 - Tory Jackson (15) vs. Syracuse (ND 71 - Syracuse 84)* 10 blocks was on 11/17/02 - Jordan Cornette (11) vs. Belmont (ND 76 - Belmont 48)*# 10 steals was on 11/16/01 - Chris Thomas (11) vs. New Hampshire (ND 99, New Hampshire 53)*# An opposing player had was on 11/16/01 - Chris Thomas (11) vs. New Hampshire (ND 94 - Providence 93) 30+ points was on 2/23/11 - Marshon Brooks (52), Providence (ND 94 - Providence 93) 40+ points was on 2/23/11 - Marshon Brooks (52), Providence (ND 94 - Providence 93) 40+ points was on 2/23/11 - Marshon Brooks (52), Providence (ND 94 - Providence 93) 50+ points was on 2/23/11 - Marshon Brooks (52), Providence (ND 94 - Providence 93) 50+ points was on 2/23/11 - Marshon Brooks (52), Providence (ND 94 - Providence 93) 50+ points was on 2/23/11 - Marshon Brooks (52), Providence (ND 94 - Providence 93) 50+ points was on 1/21/00 - Stanley Robinson (16), Connecticut (ND 70 - Connecticut 82) 20 rebounds was on 1/2/10 - Stanley Robinson (16), Connecticut (ND 70 - Connecticut 75 - OT) a "triple-double" was on 2/21/06 - Marcus Williams (18 pts, 10 rebs.), West Virginia (ND 80 - Pittsburgh 93) a "double-double" was on 1/21/10 - Stanley Robinson (22 pts., 16 rebs.), Connecticut (ND 70 - Connecticut 75 - OT) o points and 10 rebounds was on 1/21/10 - Stanley Robinson (22 pts., 16 rebs.), Connecticut (ND 70 - Connecticut 75 - OT) o blocks was on 1/21/09 - Deluan Blair (23 pts., 22 rebs.), Pittsburgh (ND	50+ points	never
a "double-double"	15 or more rebounds	
a "triple-double"	20 rebounds	was on 3/22/08 - Luke Harangody (22) vs. Washington State (ND 41 - Washington State 61)
a "triple-double"	a "double-double"	was on 2/19/11 - Carleton Scott (11 pts., 11 rebs.) vs. West Virginia (ND 58 - West Virginia 72)
20 points and 10 rebounds	a "triple-double" was on 11/16/0	01 - Chris Thomas (24 pts, 11 ast, 11 steals) vs. New Hampshire (ND 99 - New Hampshire 53)*
20 points and 20 rebounds	20 points and 10 rebounds	was on 12/22/10 - Tim Abromaitis (21 pts., 11 rebs.) vs. LIMBC (ND 93 - LIMBC 62)*
10 assists	20 points and 20 rehounds	was on 1/8/01 - Troy Murphy (25 pts 20 reps) vs Saton Hall (ND 76 - Saton Hall 78)
10 blocks	10 acciete	was on 1/18/10. Tony lacked (15) we suppose (NID 7 Companies 0.4)*
An opposing player had 25+ points	10 l-1l	
An opposing player had 25+ points	TO DIOCKS	
25+ points	10 steals	was on 11/16/01 - Chris Inomas (11) vs. New Hampshire (ND 99, New Hampshire 53)*#
25+ points		
25+ points	An opposing player had	
20 rebounds	25+ points	was on 2/23/11 -Marshon Brooks (52), Providence (ND 94 - Providence 93)
20 rebounds	30+ points	was on 2/23/11 -Marshon Brooks (52), Providence (ND 94 - Providence 93)
20 rebounds	35+ points	was on 2/23/11 -Marshon Brooks (52). Providence (ND 94 - Providence 93)
20 rebounds	40+ points	was on 2/23/11 -Marshon Brooks (52) Providence (ND 94 - Providence 93)
20 rebounds	50+ points	was on 2/23/11 - Marshon Brooks (52) Providence (ND 94 - Providence 92)
20 rebounds	15 robounds	was on 1/2/11 - initial Diouss (22), i Tovidelice (ND 34 - Frovidelice 93)
a "double-double"	15 rebounds	was on 1/2/10 - Stanley Robinson (16), Connecticut (ND 70 - Connecticut 62)
a "triple-double"	zu repounas	was on 1/3 1/09 - Dejuan Biair (22), Pittsburgh (ND 80 - Pittsburgh 93)
a "triple-double"	a "double-double"	was on 2/19/11 - Kevin Jones (14 pts., 10 rebs.), West Virginia (ND 58 - West Virginia 72)
20 points and 10 rebounds	a "triple-double" was on 2/	/21/06 - Marcus Williams (18 pts, 10 rebs, 13 asts) Connecticut (ND 74 - Connecticut 75 - OT)
20 points and 20 rebounds	20 points and 10 rebounds	was on 1/2/10 - Stanley Robinson (22 pts., 16 rebs.), Connecticut (ND 70 - Connecticut 82)
10 assists	20 points and 20 rebounds.	was on 1/31/09 - Deluan Blair (23 pts., 22 rebs.). Pittsburgh (ND 80 - Pittsburgh 93)
10 steals	10 assists	was on 2/11/10 - Fugene Harvey (10) Seton Hall (ND 87 - Seton Hall 90)
10 steals	10 blocks	was on 1/5/08. Hashagm Thabact (10). Connecticut (ND 73. Connecticut 471*
*indicates Notre Dame home game: #school record: @Purcell Pavilion record	10 ctools	
"Inducates Notre Dame nome game" #school record: (0)PUrcell Pavillon record	1U Stedis	
marcaics route Dame nome game, machoon record, en dicent avinon record	mulcales Notre Dame nome game; #school	recora; @rurcen ravinon recora



The Last Time In A BIG EAST Game...

	me In A BIG EAST Game
Notre Dame Recorded a	was on 2/12/09 - ND 90, Louisville 57 (33 points) ^a
40-Point win	was on 2/12/09 - ND 90, Louisville 3/ (33 points)
50-Point win	neve
30-Point loss	was on 1/7/99 – ND 62, Villanova 93 (31 points
Notre Dame Shot	was on 1/6/01 – 60.8% (31-51) vs. Rutgers (ND 87 - Rutgers 80)
55% on FGs	was on 1/30/02 – 66.7% (34-51) vs. Pittsburgh (ND 89 - Pittsburgh 76)
90% on FTs	
Notre Dame	
Non 5 BIG EAST games in a row	was from 1/19/11 thru 2/19/11 (7 straight
ost 5 BIG FAST games in a row	
cored 100 points	was on 2/21/09 (ND 103 - Providence 8/
- Scored 100 points on the road	was from 1/12/09 thru 2/4/09 - (6 straigh) was on 2/21/09 (ND 103 - Providence 84) was on 2/21/09 (ND 103 - Providence 84)
-Scored 100 points on the neutral site	neve
-Scored 100 points and lost	
cored less than 50 points	was on 1/17/07 vs. Villanova (ND 87 - Villanova 102 was on 1/6/07 vs. Georgetown (ND 48 - Georgetown 66
llowed less than 50 points	
laved an Overtime Game	was on 2/9/11 (OT) vs. Louisville (ND 89 - Louisville 79)
Played in a Multi Overtime Came	was on 2/17/10 (2OT) at Louisvilla (ND 89 Louisvilla 91
Von on a "last second" shot was on	2/9/03 vs. Pittsburgh (ND 66 - Pittsburgh 64 - Torin Francis layup at 00:00.6)
lad 5 double figure scorers was on 2/12/11 vs. USF (ND 78 – USF 55)	2/9/03 vs. Pittsburgh (ND 66 - Pittsburgh 64 - Torin Francis layup at 00:00.6) lack Cooley 18, Carleton Scott 13, Ben Hansbrough 12, Tim Abromaitis 12, Ty Nash 10, Scott Martin 1 lack Cooley 18, Carleton Scott 13, Ben Hansbrough 12, Tim Abromaitis 12, Ty Nash 10, Scott Martin 1
lad 6 double figure scorers was on 2/12/11 vs. USF (ND 78 – USF 55)	lack Cooley 18, Carleton Scott 13, Ben Hansbrough 12, Tim Abromaitis 12, Ty Nash 10, Scott Martin 1
lad / double figure scorers	neve (ND 87 - DePaul 77) Luke Harangody 11, Tyrone Nash 10, Ben Hansbrough 10
lad two double-figure repounders was on 1/23/10 vs. Deraui (DePaul (ND 87 - DePaul 77) Luke Harangody 11, Tyrone Nash 10, Ben Hansbrough 10, DePaul (ND 87 - DePaul 77) Luke Harangody (24 pts, 11 rebs), Ben Hansbroug
• ,	(15 pts. 10 rebs). Tyrone Nash (13 pts. 10 rebs
lad three players with double-doubles . was on 1/23/10 vs. De	Paul (ND 87 - DePaul 77) Luke Harangody (24 pts, 11 rebs), Ben Hansbrough (1
• ,	nts. 10 rebs). Tyrone Nash (13 pts. 10 rebs
lad four players with double-doubleswas on 2/9/02 vs. Geo	orgetown (Notre Dame 116, Georgetown 111 - 4OT) - Matt Carroll (30 pts, 1
rebs. Ryan Humphrey ((23 pts	s, 14 rebs), Chris Thomas (22 pts, 12 asts,), Harold Śwanagan (11 pts, 10 reb 5 vs. Seton Hall (ND 102 – Seton Hall 91) - Chris Quinn - 34, Colin Falls - 3
tad two 30-point scorerswas on 2/18/00	s vs. Seton Hail (ND 102 – Seton Hail 91) - Chris Quinn - 34, Colin Falls - 3 . Seton Hall (ND 66 - Seton Hall 48) Ben Hansbrough 22, Tim Abromaitis 21
lad three 20-point scorers was on 3/8/07 vs Syracuse	(ND 89 - Syracuse 83) - Russell Carter 24 Tuke Harangody 20 Colin Falls 2
Aade 10 three-point field goals	(ND 89 - Syracuse 83) - Russell Carter 24, Luke Harangody 20, Colin Falls 2was on 2/24/10 – 10-18 (.556) vs. Pittsburgh (ND 68 – Pitt 53)
Commited 10 turnovers or less	was on 2/23/11 – 10 turnovers vs. Providence (ND 94 - Providence 93
fommitted 5 turnovers or less	was on 1/23/10 – 2 turnovers vs. DePaul (ND 87 – DePaul 77)
	was on 2/8/00 - 26 turnovers vs. Villanova (ND 69 - Villanova 86
orced 25 turnovers	neve
n Irish player had	
5+ points was on 2/23/11 - Ben I	Hansbrough (32), Tim Abromaitis (28) vs. Providence (ND 94 - Providence 93
0+ pointsw	as on 2/23/11 - Ben Hansbrough (32) vs. Providence (ND 94 - Providence 93
5+ points	was on 2/4/10 - Luke Harangody (37) vs. Cincinnati (ND 83 - Cincinnati 65) was on 2/28/08 - Luke Harangody (40) vs. Louisville (ND 85 - Louisville 90
	was on 2/20/06 - Luke Harangouy (40) vs. Louisville (ND 65 - Louisville 90
5 or more rehaunds	
O rebounds	was on 1/8/01 - Troy Murphy (20) vs. Seton Hall (ND 76 - Seton Hall 78
"double-double" was on 2/19/	was on 1/8/01 - Troy Murphy (20) vs. Seton Hall (ND 76 - Seton Hall 78 /11 - Carleton Scott (11 pts., 11 rebs.) vs. West Virginia (ND 58 - West Virginia 72
"triple-double"	neve
Dipoints and 10 reboundswas on 2	/4/10 - Luke Harangody (37 pts., 14 rebs.) vs. Cincinnati (ND 83 - Cincinnati 65
0 points and 10 reboundswas on 3/	10/10 - Luke Harangody (20 pts., 10 rebs.) vs. Seton Hall (ND 68 - Seton Hall 56 was on 1/18/10 - Tory Jackson (15) vs. Syracuse (ND 71 - Syracuse 84
7 assists 7 blacks	was on 1/16/10 - 10ry Jackson (13) vs. syracuse (ND /1 - syracuse 64
O steals	neve
n opposing player had	2/22/44 A4
5+ points	was on 2/23/11 - Marshon Brooks (52), Providence (ND 94 - Providence 93
σ+ ροιπο 5+ noints	was on 2/23/11 - Marshon Brooks (52), Providence (ND 94 - Providence 92 was on 2/23/11 - Marshon Brooks (52), Providence (ND 94 - Providence 93
0+ points	was on 2/23/11 - Marshon Brooks (52), Providence (ND 94 - Providence 9was on 2/23/11 - Marshon Brooks (52), Providence (ND 94 - Providence 9.
0+ points	was on 2/23/11 -Marshon Brooks (52), Providence (ND 94 - Providence 93
5 rebounds	was on 1/2/10 - Stanley Robinson (16), Connecticut (ND 70 - Connecticut 82
0 rebounds	was on 1/31/09 - DeJuan Blair (22), Pittsburgh (ND 80 - Pittsburgh 93
"double-double" was on 2/1	9/11 - Kevin Jones (11 pts., 11 rebs.), West Virginia (ND 58 - West Virginia 7.
"tripie-double" was on 2/21/06 - Marcus V	Villiams (18 pts, 10 rebs, 13 asts), Connecticut (ND 74 - Connecticut 75 - O
0 points and 10 reboundswas on 1/2/10) - Stanley Robinson (22 pts., 16 rebs.), Connecticut (ND 70 - Connecticut 82 n 1/31/09 - DeJuan Blair (23 pts., 22 rebs.), Pittsburgh (ND 80 - Pittsburgh 93
0 assists was 0	was on 2/11/10 - Eugene Harvey (10), Seton Hall (ND 87 - Seton Hall 90
0 blocksw	as on 1/5/08 - Hasheem Thabeet (10), Connecticut (ND 73 - Connecticut 67
0 steals	neve
ote: Notre Dame began playing as a member of the BIG EAST Confe	erence in 1995-96.

Note: Notre Dame began playing as a member of the BIG EAST Conference in 1995-96.
* indicates Notre Dame home game; @ indicates Purcell Pavilion record; # indicates school record





O Eric Atkins | Freshman • 6-2 • 173 Columbia, Md. • Mount Saint Joseph

Career Games With:	
Double Figure Points	7
20-Plus Points	N/A
30-Plus Points	N/A
10-Plus Rebounds	N/A
10-Plus Assists	N/A
Double-Double	N/A

QUICK HITS:

- Played 20 or more minutes in 23 games this season and 30+ minutes in nine contests
- · Has started six games on the season
- Registered first points in an Irish uniform against Georgia Southern, posting 9 points on 4-4 shooting, including 1-1 from three-point range
- Reached double figures for the first time with the Irish, recording 10 points against
- Posted a couple more firsts against Chicago State, notching his first start with the Irish while also becoming first freshman to reach double figures in two straight games since Luke Harangody in 2006-07
- · Recorded first block of career against Maine
- Scored 12 points against the Wisconsin Badgers in the championship game of Old Spice Classic
- Registered first steal of career against Indiana State
- Pulled down then-career best 5 rebounds against Kentucky in 31 minutes of play
- Broke career high in rebounds against Gonzaga, bringing down 7 boards, while also matching career high in points with 12 in 34 minutes
- Scored first career points in BIG EAST play against Syracuse, hitting a three-pointer
- and also set a then-career high with two steals against the Orange
 Played most minutes of career (39) along with turning in his most steals (3) during his first BIG EAST start with the Irish against Connecticut
- · Led team in scoring and set new career high in points against Marquette, dropping 15 points
- Canned a career high eight free throws and dished off career best seven assists against St. John's (Jan. 16)
- Posted three consecutive games with 6 assists and 1 or fewer turnovers against Rutgers (6 asst., 1 TO), Louisville (6 asst., 0 TO) and USF (7 asst., 1 TO)
- Matched career high with 7 assists in 78-55 win over USF

	Career Stats vs. BIG EAST														
Opponent	GP-GS	Min.	FG-A	3PT-A	FT-A	Reb.	Α	PF	В	S	Pts.				
Cincinnati	1-1	36	3-3	1-1	4-4	3/3.0	5	3	0	0	11/11.0				
Connecticut	1-1	39	2-6	1-2	2-5	1/1.0	5	2	0	3	7/7.0				
DePaul	1-0	21	2-3	1-2	1-1	2/2.0	3	0	0	0	6/6.0				
Georgetown	1-0	19	0-2	0-1	0-0	1/1.0	2	4	0	0	0/0.0				
Louisville	1-0	26	1-3	0-1	0-0	1/1.0	6	0	0	2	2/2.0				
Marquette	2-1	57	9-15	3-8	6-7	1/0.5	4	4	0	3	27/13.5				
Pittsburgh	1-0	22	1-1	0-0	0-0	0/0.0	1	0	0	1	2/2.0				
Providence	1-0	17	0-0	0-0	3-4	1/1.0	0	2	0	0	3/3.0				
Rutgers	1-0	23	2-4	0-0	1-2	2/2.0	6	3	0	2	5/5.0				
St. John's	2-2	77	3-8	2-5	8-10	1/0.5	11	6	0	3	16/8.0				
Seton Hall	1-0	16	0-1	0-0	0-0	0/0.0	1	2	0	0	0/0.0				
USF	1-0	17	0-4	0-1	0-0	0/0.0	7	0	0	1	0/0.0				
Syracuse	1-0	16	1-5	1-3	0-0	1/1.0	2	2	0	2	3/3.0				
Villanova	0-0	0	0-0	0-0	0-0	0/0.0	0	0	0	0	0/0.0				
West Virginia	1-0	21	0-2	0-0	0-0	1/1.0	3	3	0	0	0/0.0				

Season and Career Bests

Points 15 (vs. Marquette 1/10/11) 15 (vs. Marquette 1/10/11) Season Career

Rebounds

7 (vs. Gonzaga 12/11/10) 7 (vs. Gonzaga 12/11/10) Season Career

Assists Season

7 (on two occasions) 7 (on two occasions)

Career Steals

3 (on two occasions) Season Career 3 (on two occasions)

Blocks

1 (vs. Maine 11/22/10) Season 1 (vs. Maine 11/22/10) | Career

FG's 5 (vs. Marquette 1/10/11) 5 (vs. Marquette 1/10/11) Season Career 3PT FG's

Season Career

FT's Season Career 8 (vs. St. John's 1/16/11) 8 (vs. St. John's 1/16/11)

2 (on four occasions) 2 (on four occasions)

Minutes Season Career 39 (on two occasions) 39 (on two occasions)

Georgia Southern	Start	FG-A 4-4	3P-A	FT-A 0-0	Reb 3	PF	TP 9	A 3	TO 2	BK 0	S	Min 22
Liberty		4-4	2-3	0-0	1	0	10	4	<u></u>	0	0	22
	*	4-7	2-3	2-2	3	3	12	5	1	0	0	32
Chicago State Maine		1-7	1-3	0-0	3	2	3	5	0	1	_	
			1-3	2-2	4	1	9	1	1	0	0	22
Georgia		3-6										38
California		1-2	0-1	2-4	0	2	4	2	1	0	0	26
Wisconsin		3-6	1-3	5-6	3	0	12	2	2	0	0	28
Indiana State		0-3	0-1	0-0	3	2	0	4	3	0	1	23
Kentucky		0-4	0-2	4-6	5	2	4	4	1	0	0	31
Gonzaga		3-9	1-4	5-10	7	2	12	3	0	0	1	34
Stony Brook		1-3	0-1	0-0	3	2	2	5	2	0	0	29
UMBC		4-8	1-3	0-0	5	0	9	4	0	0	1	22
Georgetown		0-2	0-1	0-0	1	4	0	2	1	0	0	19
Syracuse		1-5	1-3	0-0	1	2	3	2	2	0	2	16
Connecticut	*	2-6	1-2	2-5	1	2	7	5	0	0	3	39
St. John's	*	3-6	2-4	0-0	0	4	8	4	3	0	0	39
Marquette	*	5-10	1-6	4-5	0	3	15	2	0	0	1	35
St. John's	*	0-2	0-1	8-10	1	2	8	7	4	0	3	38
Cincinnati	*	3-3	1-1	4-4	3	3	11	5	3	0	0	36
Marquette		4-5	2-2	2-2	1	1	12	2	1	0	2	22
Pittsburgh		1-1	0-0	0-0	0	0	2	1	0	0	1	22
DePaul		2-3	1-2	1-1	2	0	6	3	0	0	0	21
Rutgers		2-4	0-0	1-2	2	3	5	6	1	0	2	23
Louisville		1-3	0-1	0-0	1	0	2	6	0	0	2	26
USF		0-4	0-1	0-0	0	0	0	7	1	0	1	17
West Virginia		0-2	0-0	0-0	1	3	0	3	1	0	0	21
Providence		0-0	0-0	3-4	1	2	3	0	1	0	0	17
Seton Hall		0-1	0-0	0-0	0	2	0	1	1	0	0	16
Villanova												
Connecticut												

	Career Statistics																	
Season	GP-GS	Min	Ava	FG-A	Pct	3FG-A	Pct	FT-A	Pct	O-D-TOT	Ava	PF-FO	Ast	то	Blk	Stl	Pts	Ava
			Avg								Avg				DIK 1			Avg
2010-11	28-6	736	26.3	52-123	.423	19-52	.365	45-63	.714	13-42-55	2.0	48-0	98	33	- 1	20	168	6.0
TOTAL	28-6	736	26.3	52-123	.423	19-52	.365	45-63	.714	13-42-55	2.0	48-0	98	33	1	20	168	6.0
						_	_											
		Career BIG EAST Statistics																
						Car	eer i	KI(, F,A	151 5	Statistics								
6	CD CS	A 4 :	A	FC A	D-4							DE EO	A£	TO	pH.	C4I	D4.	A
Season	GP-GS	Min	Avg	FG-A	Pct	3FG-A	eer I	FT-A	ASI S Pct	o-D-TOT	Avg	PF-FO	Ast	то	Blk	Stl	Pts	Av
Season 2010-11	GP-GS 16-5	Min 407	Avg 25.4	FG-A 24-57	Pct .421							PF-FO 31-0	Ast 56	TO 19	Blk 0	Stl 17	Pts 82	Av §
						3FG-A	Pct	FT-A	Pct	O-D-TOT	Avg							,
2010-11	16-5	407	25.4	24-57	.421	3FG-A 9-24	Pct .375	FT-A 25-33	Pct .758	O-D-TOT 4-11-15	Avg 0.9	31-0	56	19	0	17	82	5.1





Opponent

Cincinnati

DePaul

Connecticut

Georgetown

Louisville

Marquette

Pittsburgh

Rutgers St. John's

USF

Providence

Seton Hall

Syracuse

Villanova

West Virginia 5-3

GP-GS

3-3

5-3

3-2

3-2

5-3

4-2

3-2

5-3

5-3

4-2

2-2

Min. FG-A

69

103

66

70 4-12

111 7-13

77

65

111 11-19

100 9-16

95

57

48

7-13

16-36

7-12

7-14

9-15

8-14

12-22

2-7

5-8

11-16

Tyrone Nash | Senior • 6-8 • 232 Queens, N.Y. • Lawrence Woodmere Academy & Northfield Mt. Hermon

Double Figure Points28 20-Plus Points.....N/A

30-Plus Points.....N/A

10-Plus Rebounds...... 6

10-Plus AssistsN/A

Double-Double 4

Season and Career Bests

Points 18 (vs. Georgia 11/25/10) 18 (vs. Georgia 11/25/10) Career

Rebounds

11 (vs. Maine 11/22/10) 11 (on two occasions) Season Career

Assists

7 (on two occasions) 7 (on two occasions)

Career **Steals** Season Career

1 (on seven occasions) 3 (on three occasions)

Blocks

3 (vs. Connecticut 1/4/11) Season 3 (on two occasions) Career

6 (vs. Cincinnati 1/19/11) Season Career 6 (on two occasions) 3PT FG's

Season Career FT's

12 (vs. Liberty 11/14/10) 12 (vs. Liberty 11/14/10) Season Career

1 (vs. DePaul 2/3/11) 1 (vs. DePaul 2/3/11)

Minutes

39 (vs. Providence 2/23/11) 39 (vs. Providence 2/23/11) Season Career

QUICK HITS:

Career Games With:

- Has started in 64 contests over career for the Irish, including a string of 63 consecutive games, both leading the current roster
- Reached double-figures in 14 contests on the season
- Played 30+ minutes in 12 contests on the year
- Set a career high in free throws, knocking down 12 against Liberty (on 15 attempts), also tying his then-career high in points with 16 against the Flames
- Posted first double-double of season against Chicago State, going for 11 points and 10 rebounds and set career high for assists with 7
- Matched career high in rebounds, pulling down 11 against Maine, en route to second straight double double (13 points, 11 rebounds)
- Set career high in points with 18 against the Georgia Bulldogs in opening round of Old Spice Classic, playing a season-best 37 minutes
- · Recorded third double-double of season in BIG EAST opener against Georgetown with 15 points and 10 rebounds
- Stuffed three shots against Connecticut to tie a career high
- Tied a career high with six field goals against Cincinnati
- Hit first three-point field goal of career against DePaul, finishing the game with 10 pts. and 8 rebs.
- Tied career best with 7 assists vs. Providence along with setting a personal best for minutes played (39) in 94-93 win

Career Stats vs. BIG EAST

FT-A

3-7

7-14

8-11

9-11

3-8

16-24

12-19

5-10

9-15

7-13

10-12

2-4

6-13

Reb.

13/4.3

29/5.8

18/6.0

16/4.0

16/5.3

20/4.0

18/4.5

18/6.0

8/2.7

13/2.6

22/5.5

24/4.8

8/2 0

17/8.5

PF

3 0

8

14 1

10 0

10 15 3

5 1 1

3

0

4 2

8 10 3 3

10

11

3 8 0

11 1

17/5.7

39/7 8

23/7.7

23/5.8

11/3.7

34/6.8

26/6.5

21/7.0

31/6.2

25/6.3

34/6.8

6/1 5

16/8.0

3PT-A

0-0

0-0

1-1

0-0

0-0

0-0

()-()

0-0

0-0

0 - 1

0-0

0-0

()-()

Georgia Southern	Start *	FG-A 2-3	3P-A 0-0	FT-A 3-4	Reb 2	PF 2	TP 7	A 1	TO	BK 0	S	Min 22
Liberty	*	2-4	0-0	12-15	9	0	16	1	1	0	0	28
Chicago State	*	4-6	0-0	3-4	10	2	11	7	1	0	0	26
Maine	*	1-4	0-0	11-12	11	2	13	5	1	0	0	29
Georgia	*	5-11	0-0	8-12	6	1	18	2	1	1	1	37
California	*	4-11	0-0	3-6	5	4	11	3	4	1	1	33
Wisconsin	*	2-9	0-0	4-7	6	1	8	3	2	0	0	26
Indiana State	*	5-7	0-0	6-9	7	1	16	4	2	1	1	35
Kentucky	*	3-7	0-0	2-4	2	2	8	1	4	0	1	25
Gonzaga	*	1-2	0-0	1-1	1	4	3	5	1	0	1	24
Stony Brook	*	1-4	0-0	2-2	6	2	4	2	2	2	0	26
UMBC	*	1-3	0-0	5-6	7	1	7	1	0	0	0	22
Georgetown	*	5-11	0-0	5-6	10	2	15	3	2	1	0	33
Syracuse	*	2-4	0-0	1-2	6	1	5	1	1	1	0	36
Connecticut	*	3-8	0-0	5-6	7	4	11	3	1	3	0	26
St. John's	*	3-5	0-0	2-2	2	5	8	1	5	1	1	23
Marquette	*	2-5	0-0	2-4	5	4	6	5	2	0	0	26
St. John's	*	3-4	0-0	1-4	3	5	7	2	2	0	0	23
Cincinnati	*	6-11	0-0	1-2	7	2	13	3	1	1	1	30
Marquette	*	3-4	0-0	7-10	4	4	13	2	0	1	0	36
Pittsburgh	*	1-2	0-0	3-5	4	2	5	2	2	1	0	30
DePaul	*	3-6	1-1	3-4	8	1	10	4	3	0	1	32
Rutgers	*	2-6	0-0	4-6	5	5	8	0	1	0	0	31
Louisville	*	2-6	0-0	3-6	6	2	7	1	1	0	0	28
USF	*	5-6	0-0	0-0	6	0	10	2	1	1	0	29
West Virginia	*	4-5	0-0	2-5	4	0	10	2	4	0	0	23
Providence	*	4-8	0-1	5-9	8	2	13	7	1	1	0	39
Seton Hall	*	1-2	0-0	1-1	9	2	3	5	4	0	0	34
Villanova												
Connecticut												

								1 00	meeticu									
							Ca	reer St	tatis	tics								
Season	GP-GS	Min	Avg	FG-A	Pct	3FG-A	Pct	FT-A	Pct	O-D-TOT	Avg	PF-FO	Ast	TO	Blk	Stl	Pts	Avg
2007-08	15-0	59	3.9	6-13	.462	0-1	.000	3-11	.273	8-12-20	1.3	6-0	5	3	1	2	15	1.0
2008-09	34-1	384	11.3	37-73	.507	0-0	.000	27-50	.540	51-70-121	3.6	52-2	23	13	6	15	101	3.0
2009-10	35-35	923	26.4	96-177	.542	0-0	.000	80-133	.602	79-104-183	5.2	101-3	59	48	16	24	272	7.8
2010-11	28-28	812	29.0	80-164	.488	1-2	.500	105-154	.682	71-95-166	5.9	63-3	78	51	16	9	266	9.5
TOTAL	112-64	2178	19.4	219-427	.513	1-3	.333	215-348	.618	209-281-490	4.4	222-8	165	115	39	50	654	5.8
	Career BIG EAST Statistics																	
C	CD CC	A 42 .	A	F.C. A	D . (DE EO	A - 1	TO	nII.	Cil	Dr.	A
Season	GP-GS	Min	Avg	FG-A	Pct	3FG-A	Pct	FT-A	Pct	O-D-TOT	Avg	PF-FO	Ast	TO	Blk	Stl	Pts	Avg
2007-08	6-0	9	1.5	1-2	.500	0-1	.000	2-4	.500	1-1-2	0.3	0-0	0	0	0	0	4	0.7
2008-09	16-1	148	9.3	17-30	.567	0-0	.000	5-18	.278	21-26-47	2.9	25-1	7	2	2	6	39	2.4
2009-10	18-18	508	28.2	52-100	.520	0-0	.000	52-77	.675	45-55-100	5.6	59-3	33	21	8	14	156	8.7
2010-11	16-16	479	29.9	49-93	.527	1-2	.500	45-72	.625	44-50-94	5.9	41-3	43	31	11	3	144	9.0
TOTAL	56-35	1144	20.4	119-225	.529	1-3	.333	104-171	.608	111-132-243	4.3	125-7	83	54	21	23	343	6.1





Opponent

Cincinnati

DePaul

Connecticut

Georgetown

Louisville

Marquette Pittsburgh

Providence

Seton Hall

Syracuse Villanova

South Florida

West Virginia 0-0

Rutgers St. John's GP-GS

0-0

0-0

1-0

0-0

0-0

()-()

0-0

1-0

1-0

0-0

()-()

Min.

0

0

0

0

0

0

0

0

0

FG-A

0-0

0-0

0-0

0-0

0-0

0-0

0-0

0-0

0-0

0-1

0-0

0-0

5 Tom Kopko | Senior • 6-2 • 187 Chicago, Ill. • St. Laurence

Career Games With:	
Double Figure Points	N/A
20-Plus Points	N/A
30-Plus Points	N/A
10-Plus Rebounds	N/A
10-Plus Assists	N/A
Double-Double	NI/A

QUICK HITS:

- Played in nine contests on the season
- Matched most career minutes against Chicago State, playing 5 minutes
- Posted first points of the season against Maine, connecting on a three pointer
- Recorded first assist of season against Stony Brook, matching career high
- Made it back-to-back games with an assist against UMBC
- Appeared in first BIG EAST game of the season against St. John's (Jan. 16)

Career Stats vs. BIG EAST

3PT-A FT-A

0-0

0-0

0-0

0-0

0-0

0-0

0-0

0-0

0-0

0-0 0-0

0-0

0-0 0-0

0-0 0-0

0-0

0-0

0-0 0-0

0-0

0-0 0-0

0-0 0-0

0-1

0-0

0-0

Reb.

0/0.0

0/0.0

0/0.0

0/0.0

0/0.0

0/0.0

0/0.0

0/0.0

0/0.0

0/0.0

0/0.0

0/0.0

0/0.0

0/0.0

0 0 0

0 0

0

0 0

0 0 0 0

0 0 0 0

0 0 0 0

0 0 0 0

0 0 0 0

0

0 0 0

0

0 0 0 0

0 0 0 0

0 0 0 0

0/0.0

0/0.0

0/0.0

0/0.0

0/0.0

0/0.0

0/0.0

0/0.0

0/0.0

0/0.0

0/0.0

0/0.0

0/0.0

• Dished out first BIG EAST assist of the year against DePaul

	Season and	•	Laree	i Dests
Points Season Career	3 (vs. Maine 11/22/10) 5 (vs. Northern Illinois 12/8/07)		FG's Season Career	1 (vs. Maine 11/22/10) 2 (vs. Northern Illinois 12/8/07)
Rebounds Season Career	1 (on two occasions) 2 (vs. Monmouth 11/16/07)		3PT FG's Season Career	1 (vs. Maine 11/22/10) 1 (on three occasions)
Assists Season Career	1 (on two occasions) 1 (on four occasions)		FT's Season Career	 1 (vs. Savannah State 12/22/08)

Minutes

5 (vs. Chicago State 11/17/10)

5 (on two occasions)

Season Career

Sazean and Carpar Rocts

Season -- Career 1 (vs. USC Upstate 11/16/08)

Blocks
Season -Career --

Steals

	Start	FG-A	3P-A	FT-A	Reb	PF	TP	Α	TO	BK	S	Min
Georgia Southern		0-2	0-1	0-0	1	0	0	0	0	0	0	3
Liberty		0-0	0-0	0-0	0	0	0	0	0	0	0	1
Chicago State		0-2	0-1	0-0	1	0	0	0	0	0	0	5
Maine		1-1	1-1	0-0	0	0	3	0	0	0	0	3
Georgia					DNP							
California					DNP							
Wisconsin					DNP							
Indiana State					DNP							
Kentucky					DNP							
Gonzaga					DNP							
Stony Brook		0-0	0-0	0-0	0	0	0	1	0	0	0	2
UMBC		0-1	0-1	0-0	0	0	0	1	0	0	0	3
Georgetown					DNP							
Syracuse					DNP							
Connecticut					DNP							
St. John's					DNP							
Marquette					DNP							
St. John's		0-0	0-0	0-0	0	0	0	0	0	0	0	1
Cincinnati					DNP							
Marquette					DNP							
Pittsburgh					DNP							
DePaul		0-0	0-0	0-0	0	0	0	1	0	0	0	1
Rutgers					DNP							
Louisville					DNP							
USF		0-1	0-1	0-0	0	0	0	0	0	0	0	1
West Virginia					DNP							
Providence					DNP							
Seton Hall					DNP							
Villanova												
Connecticut												

							Ca	reer S	tatist	ics								
Season	GP-GS	Min	Avg	FG-A	Pct	3FG-A	Pct	FT-A	Pct	O-D-TOT	Avg	PF-FO	Ast	TO	Blk	Stl	Pts	Avg
2007-08	5-0	11	2.2	2-4	.500	1-3	.333	0-1	.000	1-1-2	0.4	1-0	0	0	0	0	5	1.0
2008-09	6-0	12	2.0	3-7	.429	0-3	.000	1-2	.500	0-0-0	0.0	0-0	3	1	0	2	7	1.2
2009-10	8-0	13	1.6	3-6	.500	2-4	.500	0-0	.000	0-0-0	0.0	2-0	0	1	0	0	8	1.0
2010-11	9-0	20	2.2	1-7	.143	1-5	.200	0-0	.000	2-0-2	0.2	0-0	3	0	0	0	3	0.3
TOTAL	28-0	56	2.0	9-24	.375	4-15	.267	1-3	.333	3-1-4	0.1	3-0	6	2	0	2	23	0.8
						Car	eer	BIG EA	AST S	Statistics	6							
Season	GP-GS	Min	Avg	FG-A	Pct	3FG-A	Pct	FT-A	Pct	O-D-TOT	Avg	PF-FO	Ast	TO	Blk	Stl	Pts	Avg
2007-08	1-0	0	0.0	0-0	.000	0-0	.000	0-0	.000	0-0-0	0.0	0-0	0	0	0	0	0	0.0
2008-09								Di	d Not Pl	ay								
2009-10								Di	d Not Pl	ay								
2010-11	3-0	3	1.0	0-1	.000	0-1	.000	0-0	.000	0-0-0	0.0	0-0	1	0	0	0	0	0.0
TOTAL	4-0	3	8.0	0-1	.000	0-1	.000	0-0	.000	0-0-0	0.0	0-0	1	0	0	0	0	0.0





12 Alex Dragicevich | Freshman • 6-8 • 215 Northbrook, Ill. • Glenbrook North

Career Games With:	
Double Figure Points	N/A
20-Plus Points	
30-Plus Points	N/A
10-Plus Rebounds	N/A
10-Plus Assists	N/A
Double-Double	N/A

- Played in 11 games on the season
- Scored first points with the Irish against Georgia Southern, recording 9 points on 2-5 shooting, including a perfect 4-4 from the free throw line
- Also grabbed first rebounds of career against Georgia Southern, pulling down 3 boards in the contest
- Dished out first assist of Irish career against UMBC in a personal-best 11 minutes of play
- Scored first BIG EAST points of career against Marquette, going 1-1 for 2 points in four minutes of play
- Grabbed first career BIG EAST rebound against DePaul
- Drilled first three of BIG EAST career against USF in 78-55 win

			Car	eer Stats	vs. BIC	EAST					
Opponent	GP-GS	Min.	FG-A	3PT-A	FT-A	Reb.	Α	PF	В	S	Pts.
Cincinnati	0-0	0	0-0	0-0	0-0	0/0.0	0	0	0	0	0/0.0
Connecticut	0-0	0	0-0	0-0	0-0	0/0.0	0	0	0	0	0/0.0
DePaul	1-0	3	0-0	0-0	0-0	1/1.0	0	0	0	0	0/0.0
Georgetown	0-0	0	0-0	0-0	0-0	0/0.0	0	0	0	0	0/0.0
Louisville	0-0	0	0-0	0-0	0-0	0/0.0	0	0	0	0	0/0.0
Marquette	1-0	4	1-1	0-0	0-0	0/0.0	1	0	0	0	2/2.0
Pittsburgh	0-0	0	0-0	0-0	0-0	0/0.0	0	0	0	0	0/0.0
Providence	0-0	0	0-0	0-0	0-0	0/0.0	0	0	0	0	0/0.0
Rutgers	0-0	0	0-0	0-0	0-0	0/0.0	0	0	0	0	0/0.0
St. John's	1-0	3	0-2	0-2	1-2	0/0.0	0	0	0	0	1/1.0
Seton Hall	0-0	0	0-0	0-0	0-0	0/0.0	0	0	0	0	0/0.0
USF	1-0	5	1-2	1-2	0-0	0/0.0	0	0	0	0	3/3.0
Syracuse	0-0	0	0-0	0-0	0-0	0/0.0	0	0	0	0	0/0.0
Villanova	0-0	0	0-0	0-0	0-0	0/0.0	0	0	0	0	0/0.0
West Virginia	1-0	2	0-2	0-2	0-0	0/0.0	0	0	0	0	0/0.0

	Season and	(Caree	r Bests
Points Season Career	9 (vs. Georgia Southern 11/12/10) 9 (vs. Georgia Southern 11/12/10)		FG's Season Career	2 (vs. Georgia Southern 11/12/10) 2 (vs. Georgia Southern 11/12/10)
Rebounds Season Career	3 (vs. Georgia Southern 11/12/10) 3 (vs. Georgia Southern 11/12/10)		3PT FG's Season Career	1 (on two occasions) 1 (on two occasions)
Assists Season Career	1 (on two occasions) 1 (on two occasions)		FT's Season Career	4 (vs. Georgia Southern 11/12/10) 4 (vs. Georgia Southern 11/12/10)
Steals Season Career	 		Minutes Season Career	11 (vs. UMBC 12/22/10) 11 (vs. UMBC 12/22/10)
Blocks				
Season Career				

	Ga	me	-By	/ - G	an	1e	51	la	ts
	Start	FG-A							
ern		2-5	1-2	4-4	3	1	9	0	0
		0-0	0-0	0-0	0	0	0	0	0

County Coultree	Start	ru-A	3P-A	FI-A	Keb	PF	ır	A	IU	DIV.	3	NIII
Georgia Southern		2-5	1-2	4-4	3	1	9	0	0	0	0	10
Liberty		0-0	0-0	0-0	0	0	0	0	0	0	0	1
Chicago State		1-2	0-0	2-2	1	0	4	0	0	0	0	7
Maine		0-0	0-0	0-0	1	0	0	0	0	0	0	4
Georgia					DNP							
California					DNP							
Wisconsin					DNP							
Indiana State					DNP							
Kentucky					DNP							
Gonzaga					DNP							
Stony Brook		0-0	0-0	0-0	0	0	0	0	0	0	0	4
UMBC		0-3	0-2	1-2	2	0	1	1	0	0	0	11_
Georgetown					DNP							
Syracuse					DNP							
Connecticut					DNP							
St. John's					DNP							
Marquette		1-1	0-0	0-0	0	0	2	1	0	0	0	4
St. John's		0-2	0-2	1-2	0	0	1	0	1	0	0	3
Cincinnati					DNP							
Marquette					DNP							
Pittsburgh					DNP							
DePaul		0-0	0-0	0-0	1	0	0	0	0	0	0	3
Rutgers					DNP							
Louisville					DNP							
USF		1-2	1-2	0-0	0	0	3	0	1	0	0	5
West Virginia		0-2	0-2	0-0	0	0	0	0	0	0	0	2
Providence					DNP							
Seton Hall					DNP							
Villanova												
Connecticut												

							Ca	reer S	tatist	ics								
Season	GP-GS	Min	Avg	FG-A	Pct	3FG-A	Pct	FT-A	Pct	O-D-TOT	Avg	PF-FO	Ast	то	Blk	Stl	Pts	Avg
2010-11	11-0	54	4.9	5-17	.294	2-10	.200	8-10	.800	3-5-8	0.7	1-0	2	2	0	0	20	1.8
TOTAL	11-0	54	4.9	5-17	.294	2-10	.200	8-10	.800	3-5-8	0.7	1-0	2	2	0	0	20	1.8
						Car	eer	RIC E	451 S	Statistics	3							
Season	GP-GS	Min	Avg	FG-A	Pct	3FG-A	Pct	FT-A	Pct	O-D-TOT	Avg	PF-FO	Ast	TO	Blk	Stl	Pts	Avg
2010-11	5-0	17	3.4	2-7	.286	1-6	.167	1-2	.500	0-1-1	0.2	0-0	1	2	0	0	6	1.2
TOTAL	5-0	17	3.4	2-7	.286	1-6	.167	1-2	.500	0-1-1	0.2	0-0	1	2	0	0	6	1.2



§ Min



14 Scott Martin | Senior • 6-8 • 219 Valparaiso, Ind. • Valparaiso

Career Games With:

Double Figure Points 29 (16 with ND
20-Plus PointsN/A
30-Plus PointsN/A
10-Plus Rebounds1 (1 with ND
10-Plus Assists N/A
Double-Double 1 (1 with ND

QUICK HITS:

- Reached double figures 16 times on the season
 Took to the court for first time since '07-08 season against Georgia Southern, scoring 7 points along with 5 rebounds in 22 minutes of play

Missed contest against Chicago State due to back spasms

- Returned to starting lineup against Maine, recording first game in double figures with the Irish after scoring 15 points
- Reached double figures for second time on season, scoring 11 points against California in Old Spice Classice second round matchup
- Connected on career-high seven field goals (7-12) against Indiana State en route to a 15-point performance

 • Played most minutes of career against Gonzaga, logging 35 minutes of
- action
- Competed in first BIG EAST game with Irish against Georgetown, scoring
- 11 points in 30 minutes of play

 Dished out a career best 6 assists against Syracuse in the the first road test of the BIG EAST schedule for the Irish
- Pulled down season-best 8 rebounds in win over St. John's (Jan. 8)
- Pulled down career high 11 rebounds against Marquette (Jan. 10), en route to first career double-double (10 pts. 11 rebs.)
- Tied career best with eight free throw makes against Marquette (Jan. 22), (8-10)
- Set career high for points in a BIG EAST game with 15 against DePaul on 6-10 shooting
- Reached new high-water mark in minutes played against Louisville, scoring 6 points with 6 rebounds in 39 minutes

Tied career high with 3 blocks in 78-55 win over USF

Career Stats vs. BIG EAST Opponent GP-GS Min. FG-A 3PT-A FT-A Cincinnati 1-1 34 4-8 2-2 1-3 8/8.0 0 11/11.0 1 0 Connecticut 1-1 31 4-12 2-6 3-4 3/3.0 0 13/13 0 DePaul 2-2 66 9-20 4-8 3-4 8/4.0 0 2 25/12.5 3/3.0 11/11.0 Georgetown 30 5-9 Louisville 2-2 61 5-14 1-4 6-10 9/4.5 0 2 17/8.5 0 2-2 69 5-20 1-7 14/7 0 20/10.0 Marquette 9-12 Pittsburgh ()-()0 ()-()()-()()-()0/0.0 0 0 0 0 0/0.0 33 5/5.0 10/10.0 Providence 4-8 2-4 1 1-1 34 3-6 0-1 8-9 2/2.0 0 14/14.0 Rutgers 0 St. John's 2-2 64 7-18 0-6 2-4 12/6.0 5 0 0 16/8.0 Seton Hall 35 4/4.0 6/6.0 1-1 2-7 2-5 USF 1-1 30 7/7.0 0 1 10/10.0 4-6 2-3 0-0 3 3-9 0-2 7/7.010/10.0 Syracuse 1-1 34 4-4 6 2 1 1 Villanova ()-()0 0-0 0-0 ()-()0/0.00 0 0 0 0/0.0 West Virginia 6/6.0 9/9.0

Season and Career Bests

Points 15 (on four occasions) 17 (vs. Missouri St. 12/23/07) Season Career

Rebounds

11 (vs. Marquette 1/10/11) 11 (vs. Marquette 1/10/11) Season Career

Assists

6 (vs. Syracuse 1/1/11) 6 (vs. Syracuse 1/1/11) Career

Steals

Season Career 2 (on three occasions) 4 (vs. Clemson 11/27/07)

Blocks

3 (vs. USF 2/12/11) 3 (on three occasions) Season Career

FG's

7 (vs. Indiana State 11/30/10) 7 (vs. Indiana State 11/30/10) Career

3PT FG's

3 (vs. UMBC 12/22/10) 3 (vs. UMBC 12/22/10) Season Career

FT's

Season Career 8 (on two occasions) 8 (on three occasions)

Minutes

39 (vs. Louisville 2/9/11) 39 (vs. Louisville 2/9/11) Season Career

			/									
	Start	FG-A	3P-A	FT-A	Reb	PF	TP	A	TO	BK	S	Min
Georgia Southern	*	2-7	0-3	3-3	5	4	7	2	2	0	0	22
Liberty	*	2-9	1-5	1-4	3	0	6	3	2	1	1	29
Chicago State					IP - Inju							
Maine	*	6-8	2-3	1-2	5	2	15	3	2	0	0	28
Georgia	*	2-3	0-1	2-4	2	1	6	0	2	0	0	26
California	*	2-8	0-3	7-8	6	1	11	1	0	1	0	26
Wisconsin	*	1-4	0-0	4-5	7	0	6	1	0	0	0	27
Indiana State	*	7-12	1-4	0-1	5	2	15	2	1	0	0	29
Kentucky	*	3-8	1-4	0-0	5	4	7	1	0	0	0	27
Gonzaga	*	3-6	2-3	1-2	3	4	9	2	3	0	0	35
Stony Brook	*	4-6	1-1	0-0	6	1	9	3	0	0	2	21
UMBC	*	6-10	3-5	0-0	3	1	15	0	1	0	0	21
Georgetown	*	5-9	1-1	0-4	3	1	11	1	1	0	1	30
Syracuse	*	3-9	0-2	4-4	7	2	10	6	5	1	1	34
Connecticut	*	4-12	2-6	3-4	3	4	13	2	2	1	0	31
St. John's	*	5-11	0-4	2-3	8	1	12	3	0	0	0	35
Marquette	*	4-15	1-6	1-2	11	4	10	1	3	0	0	36
St. John's	*	2-7	0-2	0-1	4	4	4	0	2	0	0	29
Cincinnati	*	4-8	2-2	1-3	8	1	11	1	2	0	0	34
Marquette	*	1-5	0-1	8-10	3	2	10	2	2	1	0	33
Pittsburgh	*	3-10	3-6	1-2	1	2	10	1	1	0	0	36
DePaul	*	6-10	1-2	2-2	7	2	15	1	0	0	2	30
Rutgers	*	3-6	0-1	8-9	2	2	14	3	1	0	0	34
Louisville	*	2-8	1-3	1-2	6	1	6	4	2	0	1	39
USF	*	4-6	2-3	0-0	7	0	10	2	2	3	1	30
West Virginia	*	4-11	1-6	0-0	6	4	9	0	2	0	0	32
Providence	*	4-8	2-4	0-0	5	3	10	1	3	0	1	33
Seton Hall	*	2-7	2-5	0-0	4	1	6	3	0	1	2	35
Villanova												
Connecticut												

Career Statistics																		
Season	GP-GS	Min	Avg	FG-A	Pct	3FG-A	Pct	FT-A	Pct	O-D-TOT	Avg	PF-FO	Ast	TO	Blk	Stl	Pts	Avg
2007-08	32-8	700	21.9	84-225	.373	26-83	.313	78-112	.696	42-79-121	3.8	78-3	44	48	21	31	272	8.5
2008-09							Sat	Out Due To	NCAA	Transfer Rules								
2009-10								Did Not Pl	ay Due	To Injury								
2010-11	27-27	822	30.4	94-223	.422	29-86	.337	50-75	.667	<u>30-105-135</u>	5.0	54-0	49	41	9	12	267	9.9
TOTAL	59-35	1522	25.8	178-448	.397	55-169	.325	128-187	.684	72-184-256	4.3	132-3	93	89	30	43	539	9.1
						Car	eer	RIG FA	ST 9	Statistics								
Season	GP-GS	Min	Δνσ	FG-A	Pct					Statistics		PF-FO	Δst	TO	RIk	Stl	Ptc	Δνσ
Season 2008-09	GP-GS	Min	Avg	FG-A	Pct	Car 3FG-A	Pct	FT-A	Pct	O-D-TOT	Avg	PF-FO	Ast	то	Blk	Stl	Pts	Avg
Season 2008-09 2009-10	GP-GS	Min	Avg	FG-A	Pct		Pct	FT-A Out Due To	Pct NCAA	O-D-TOT Transer Rules		PF-FO	Ast	то	Blk	Stl	Pts	Avg
2008-09	GP-GS	Min 531	Avg 33.2	FG-A 56-142	Pct .394		Pct	FT-A	Pct NCAA	O-D-TOT Transer Rules		PF-FO 34-0	Ast	TO 28	Blk 7	Stl 9	Pts 161	Avg
2008-09 2009-10						3FG-A	Pct Sat	FT-A Out Due To Did Not Pl	Pct NCAA ay Due	O-D-TOT Transer Rules To Injury	Avg				8lk 7 7 7			J





21 Tim Abromaitis | Graduate Student • 6-8 • 235 Unionville, Conn. • Farmington

Career Games With:	
Double Figure Points	51
20-Plus Points	19
30-Plus Points	2
10-Plus Rebounds	4
10-Plus Assists	N/A
Double-Double	3

QUICK HITS:

- Has started 54 of the last 55 contests for the Irish
- Reached double-figure points 23 times this season
- Eclipsed 20 points in a game 10 times this season
 Posted 30+ minutes of action in 22 games this season
- Posted first double-double of the season against Chicago State, notching
- 21 points along with 10 rebounds
- Set career high in assists against Chicago State, dishing out 7 assists
 Had best scoring game of young season, posting 26 points (8-9 FG's, 4-5
- 3FG's) against Maine

 Named Old Spice Classic tournament MVP along with All-Tournament
- team member, averaging 14.0 PPG, including a 25-point outburst against Georgia in a career best 46 minutes of play

 Recorded a career best in rebounds, pulling down 11 boards against

- Recorded a career best in rebounds, pulling down 11 boards agaisnt California in second round of Old Spice Classic
 Selected to the BIG EAST Weekly Honor Roll (Nov. 29 and Dec. 27)
 Posted third double-double of career and second of the season with his 21-point, 11-rebound performance against UMBC
 Tied career-best with five three pointers (5-7) in BIG EAST opener against Georgetown, finishing with a team-best 20 points
 Set a career high with three steals against DePaul
 Named Capital One Academic All-District V First Team
 Eclipsed the 20-point mark against Louisville, scoring 23 on 6-13 shoots

- Eclipsed the 20-point mark against Louisville, scoring 23 on 6-13 shooting and 9-9 from the FT line
- Named to Capital One Academic All-America Men's Basketball First
- Set new season best in points with a 28-point performance against Providence, on a career-best tying 11 FG's

Career Stats vs. BIG EAST

• Became 51st Irish player to reach 1,000-point mark with, hitting that mark on the dot after his 22 point performance against Seton Hall

Opponent	GP-GS	Min.	FG-A	3PT-A	FT-A	Reb.	Α	PF	В	S	Pts.
Cincinnati	3-3	98	15-30	6-10	14-17	17/5.7	5	9	1	3	50/16.7
Connecticut	3-2	109	13-30	5-14	6-12	15/5.0	3	6	1	4	37/12.3
DePaul	2-2	62	13-25	6-12	11-12	10/5.0	4	3	0	4	43/21.5
Georgetown	3-2	75	13-31	6-16	9-9	8/2.7	4	3	2	2	41/13.7
Louisville	2-2	89	17-31	4-8	14-15	13/6.5	2	5	2	1	52/26.0
Marquette	4-3	110	12-32	3-14	9-11	17/4.3	4	6	0	1	36/9.0
Pittsburgh	3-3	102	7-15	3-6	9-10	9/3.0	1	3	3	0	26/8.7
Providence	2-2	62	19-30	9-15	3-6	12/6.0	2	2	0	2	50/25.0
Rutgers	2-2	72	10-21	4-11	3-4	18/9.0	3	5	0	0	27/13.5
St. John's	3-3	113	15-31	7-15	9-11	18/6.0	5	8	0	3	46/15.3
Seton Hall	4-3	116	11-29	7-16	20-24	22/5.5	4	5	0	1	49/12.3
USF	3-3	91	12-24	5-11	1-1	11/3.7	6	5	1	3	30/10.0
Syracuse	2-2	76	16-32	8-17	1-3	9/4.5	5	7	1	1	41/20.5
Villanova	1-1	37	3-13	2-8	8-10	5/5.0	2	3	0	0	16/16.0
West Virginia	3-3	98	8-23	4-12	13-17	15/5.0	4	11	1	2	33/11.0

Season and Career Bests

Points 28 (vs. Providence 2/23/11) 31 (vs. UCF 12/6/09) Season Career

Rebounds

11 (on two occasions) Season Career 11 (on two occasions)

Assists

7 (vs. Chicago State 11/17/10) 7 (vs. Chicago State 11/17/10) Season

Steals

Season Career 3 (vs. DePaul 2/3/11) 3 (vs. DePaul 2/3/11)

Blocks

Season Career 2 (on two occasions) 2 (on three occasions) Season Career

(vs. Providence 2/23/11) 11 (on two occasions)

3PT FG's

5 (vs. Georgetown 12/29/10) 5 (on four occasions) Season Career

FT's

9 (on two occasions) 12 (vs. Seton Hall 2/11/10) Season Career

Minutes

46 (vs. Georgia 11/25/10) 46 (vs. Georgia 11/25/10) Season Career

Game-By-Game Stats

	Start	FG-A	3P-A	FT-A	Reb	PF	TP	Α	TO	BK	S	Min
Georgia Southern	*	2-13	1-7	5-6	5	1	10	3	1	0	0	22
Liberty	*	4-12	2-9	3-4	7	2	13	0	2	1	2	34
Chicago State	*	6-15	1-8	8-9	10	0	21	7	0	1	1	30
Maine	*	8-9	4-5	6-6	3	2	26	3	0	0	1	27
Georgia	*	6-11	4-5	9-12	6	4	25	0	2	0	1	46
California	*	2-10	0-4	3-5	11	1	7	2	1	2	0	37
Wisconsin	*	3-11	0-2	4-4	9	2	10	0	2	0	0	36
Indiana State	*	4-11	3-7	2-2	4	3	13	3	1	0	1	33
Kentucky	*	1-7	0-4	2-2	8	1	4	2	1	1	0	31
Gonzaga	*	7-13	4-6	3-3	8	1	21	4	1	0	0	39
Stony Brook	*	8-13	2-5	4-5	8	0	22	3	2	2	1	31
UMBC	*	7-12	3-7	4-5	11	0	21	2	3	2	2	26
Georgetown	*	6-12	5-7	3-3	4	1	20	1	3	0	1	39
Syracuse	*	6-15	3-6	0-1	7	3	15	2	4	0	1	38
Connecticut	*	6-9	3-5	4-10	7	2	19	1	3	1	2	39
St. John's	*	4-9	2-5	2-2	9	3	12	4	2	0	1	39
Marquette	*	4-8	1-3	1-1	4	4	10	0	3	0	1	33
St. John's	*	4-11	1-4	1-1	3	4	10	0	5	0	1	35
Cincinnati	*	4-10	2-5	2-2	6	3	12	1	0	0	0	32
Marquette	*	2-6	1-2	1-2	4	2	6	0	2	0	0	33
Pittsburgh	*	0-0	0-0	2-2	2	1	2	0	0	1	0	29
DePaul	*	4-9	1-3	4-4	4	3	13	1	2	0	3	29
Rutgers	*	4-8	1-4	1-2	8	1	10	1	2	0	0	33
Louisville	*	6-13	2-4	9-9	8	1	23	2	0	1	1	44
USF	*	5-8	2-3	0-0	3	2	12	1	2	1	2	28
West Virginia	*	2-9	1-5	4-6	4	5	9	2	0	1	0	34
Providence	*	11-16	4-7	2-4	5	0	28	1	1	0	2	32
Seton Hall	*	6-16	4-9	6-10	8	0	22	2	1	0	1	40-
Villanova												
Connecticut												

	Career Statistics																	
Season	GP-GS	Min	Avg	FG-A	Pct	3FG-A	Pct	FT-A	Pct	O-D-TOT	Avg	PF-FO	Ast	TO	Blk	Stl	Pts	Avg
2007-08	12-0	40	3.3	6-21	.286	1-8	.125	7-7	1.000	5-7-12	1.0	5-0	3	4	1	1	20	1.7
2008-09								Die	d Not P	ay								
2009-10																		
2010-11	28-28	949	33.9	132-296	.446	57-141	.404	95-122	.779	39-137-176	6.3	52-1	48	46	14	25	416	14.9
TOTAL	75-54	2093	27.9	321-687	.467	139-338	.411	219-263	.833	87-267-354	4.7	133-2	103	92	26	43	1000	13.3
						Car	eer	BIG EA	ST S	Statistics								
Season	GP-GS	Min	Avg	FG-A	Pct	3FG-A	Pct	FT-A	Pct	O-D-TOT	Avg	PF-FO	Ast	TO	Blk	Stl	Pts	Avg
2007-08	3-0	5	1.7	1-2	.500	0-1	.000	2-2	1.000	0-0-0	0.0	1-0	1	1	0	0	4	1.3
2008-09								Die	d Not P	ay								
2009-10	18-17	647	35.9	102-217	.470	45-109	.413	78-90	.867	28-74-102	5.7	37-1	34	25	6	9	327	18.2
2010-11	16-16	557	34.8	74-159	.465	33-72	.458	42-59	.712	21-65-86	5.4	35-1	19	30	5	16	223	13.9
TOTAL	37-33	1209	32.7	177-378	.468	78-182	.429	122-151	.808.	49-139-188	5.1	73-2	54	56	11	25	554	15.0





Opponent

Cincinnati

DePaul

Connecticut

Georgetown

Louisville

Marquette

Pittsburgh

Providence

Seton Hall

Syracuse

Villanova

Rutgers St. John's

USF

GP-GS

0-0

0-0

0-0

()-()

0-0

0-0

0-0

0-0

0-0

Min.

0

0

0

0

0

0

0

0

0

FG-A

0-0

0-0

0-0

0-0

0-0

0-0

0-0

0-0

0-0

0-0

0-0

0-0

22 Jerian Grant | Freshman • 6-5 • 185 Bowie, Md. • DeMatha

Career Games With:	
Double Figure Points	N/A
20-Plus Points	N/A
30-Plus Points	N/A
10-Plus Rebounds	N/A
10-Plus Assists	N/A
Double-Double	N/A

QUICK HITS:

Career Stats vs. BIG EAST

0-0

0-0

0-0

()-()

0-0

0-0

0-0

0-0

0-0

Reb.

0/0.0

0/0.0

0/0.0

0/0.0

0/0.0

0/0.0

0/0.0

0/0.0

0/0.0

0/0.0

0/0.0

0/0.0

0/0.0

0/0.0

3PT-A

0-0

0-0

0-0

()-()

0-0

0-0

0-0

0-0

0-0

0-0

0-0

0-0

- Has not played during the 2010-11 season
- Missed first four game of the season while recoving from injury

	Season and	(Caree	r Bests
Points		T	FG's	
Season Career		١	Season Career	
Rebound	s	١	3PT FG's	
Season		١	Season	
Career		١	Career	
Assists		١	FT's	
Season		١	Season	
Career		١	Career	
Steals		١	Minutes	
Season Career	Ξ.	١	Season Career	
Carcer		١	Carcer	
Blocks		1		
Season		1		
Career		1		

Game-By-Game Stats

Georgia Southern	Start	FG-A	3P-A		Reb IP - Inju		TP	A	TO	BK	S	Min
Liberty					IP - Inju							
Chicago State					IP - Inju							
Maine					IP - Inju							
Georgia				DI	DNP	ieu						
California					DNP							
Wisconsin					DNP							
Indiana State					DNP							
Kentucky					DNP							
Gonzaga					DNP							
Stony Brook					DNP							
UMBC					DNP							
Georgetown					DNP							
Syracuse					DNP							
Connecticut					DNP							
St. John's					DNP							
Marquette					DNP							
St. John's					DNP							
Cincinnati					DNP							
Marquette					DNP							
Pittsburgh					DNP							
DePaul					DNP							
Rutgers	DNP											
Louisville	DNP											
USF	DNP											
West Virginia		DNP										
Providence		DNP										
Seton Hall					DNP							
Villanova					2							
Compostions												

West Virginia	0-0	0 0-0	0-0	0-0	0/0.0	0 0 0	0	0/0.0	Connecticut									
							Ca	reer S	Static	tice								
									latis									
Season	GP-GS	Min	Avg	FG-A	Pct	3FG-A	Pct	FT-A	Pct	O-D-TOT	Avg	PF-FO	Ast	TO	Blk	Stl	Pts	Avg
2010-11								На	s Not Pla	nyed								_
TOTAL								Ha	s Not Pla	ved								
										-,								
						Car	eer	BIG E	AST S	Statistics	;							
Season	GP-GS	Min	Avg	FG-A	Pct	3FG-A	Pct	FT-A	Pct	O-D-TOT	Avg	PF-FO	Ast	TO	Blk	Stl	Pts	Avg
2010-11			Ü					На	s Not Pla	eved	Ü							J
TOTAL									s Not Pla	-								
								• • • • • • • • • • • • • • • • • • • •		.,								

Pts.

0/0.0

0/0.0

0/0.0

0/0.0

0/0.0

0/0.0

0/0.0

0/0.0

0/0.0

0/0.0

0/0.0

0/0.0

0/0.0

0/0.0

0

0

0

0

0 0 0

0





23 Ben Hansbrough | Senior • 6-3 • 203 Poplar Bluff. Mo. • Poplar Bluff

Career Games With:

Double Figure Points75 (49 at ND)
20-Plus Points19 (15 at ND)
30-Plus Points1	(1 at ND)
10-Plus Rebounds1	(1 at ND)
10-Plus Assists2	(2 at ND)
Double-Double2	(2 at ND)

QUICK HITS:

- Has started all 63 contests since putting on an Irish uniform
 Recorded his eighth career 20-point game in the season-opener against Georgia Southern
 Has reached double figures in points in 26 contests this season, including 12 times reached. ing the 20-point mark and once reaching the 30-point mark

 Has led the team in scoring in 16 games this season

 Tied a then-career high with 5 three pointers against Liberty, marking the fourth time he

- had hit that many three's
 Set a new career high in three pointers against Chicago State, drilling 6-10 from beyond
- Set a season high for assists on the season when he dished out 9 against Maine
 Posted best rebounding total of the season, recording an identical 6 boards in back-to-back games at the Old Spice Classic against California and Wisconsin
- Recorded then-career best 24 points against Indiana State, aided by knocking down a career high 8 field goals (8-12)
- Selected to the BIG EAST Weekly Honor Roll (Nov. 22, Jan. 24, Jan. 31, Feb. 7)
 Tied a then-career high with 10 FT's against Georgetown in the BIG EAST opener, going 10-10 en route to a 17-point performance
- Scored then-career high 26 points against St. John's (Jan. 8) on 8-15 shooting, including a perfect 6-6 from the FT line
- Named BIG EAST Player of The Week (Jan. 10)
- Reached double figures in 10 straight games (Wisconsin through St. John's) marking a personal best streak
- Connected on a career-best 11 free throws (11-12) against Cincinnati, scoring 13 points
 Scored career best 28 points against Marquette (Jan. 22) on 10-15 shooting, which also set a career high in made FG's
- Matched career high in free throws made (11) against Rutgers, en route to scoring 25
- points

 Has reached 20+-point mark in three consecutive games (DePaul (24), Rutgers (25),

- Named to Naismith Trophy Midseason 30
 Set a season best in rebounds with 7 against West Virginia, to go along with 19 points
 Act new career high with 32 points against Providence on 10-13 shooting, including 9-11

Carpor State ve RIC FAST

			Career	Stats	V5. DIV	J LASI					
Opponent	GP-GS	Min.	FG-A	3PT-A	FT-A	Reb.	Α	PF	В	S	Pts.
Cincinnati	3-3	117	8-25	3-14	14-18	12/4.0	19	8	0	4	33/11.0
Connecticut	3-3	118	11-35	5-16	14-18	12/4.0	7	11	0	7	41/13.7
DePaul	2-2	68	11-21	7-12	10-16	13/6.5	10	2	0	1	39/19.5
Georgetown	2-2	76	10-21	4-8	14-15	9/4.5	7	6	1	3	38/19.0
Louisville	2-2	89	13-31	8-20	12-16	14/7.0	5	5	0	3	46/23.0
Marquette	3-3	117	14-30	2-11	11-11	9/3.0	11	9	1	4	41/13.7
Pittsburgh	3-3	113	16-30	3-13	4-6	16/5.3	14	8	1	2	39/13.0
Providence	2-2	78	13-21	4-10	12-16	9/4.5	14	5	1	0	42/21.0
Rutgers	2-2	76	12-27	5-12	14-16	11/5.5	10	3	0	5	43/21.5
St. John's	3-3	113	19-33	9-19	10-10	12/4.0	8	11	0	4	57/19.0
Seton Hall	3-3	110	13-31	5-14	7-10	13/4.3	7	7	2	2	38/12.7
USF	3-3	92	10-25	3-10	5-9	10/3.3	13	7	0	2	28/9.3
Syracuse	2-2	68	7-20	4-15	3-3	4/2.0	7	6	0	2	21/10.5
Villanova	1-1	19	2-3	1-2	2-2	1/1.0	2	5	0	1	7/7.0
West Virginia	3-3	117	14-34	8-16	6-10	18/6.0	15	8	0	4	42/14.0

Season and Career Bests

Points 32 (vs. Providence 2/23/11) 32 (vs. Providence 2/23/11) Season Career

Rebounds

7 (on two occasions) 10 (vs. DePaul 1/23/10) Career

Assists Season

9 (vs. Maine 11/22/10) 10 (on two occasions)

Steals Season Career

4 (vs. St. John's 1/8/11) 4 (on five occasions)

Blocks

Season Career 1 (on two occasions) 1 (on seven occasions) Season Career

10 (on two occasions)

3PT FG's

6 (vs. Chicago State 11/17/10) 6 (vs. Chicago State 11/17/10)

Career FT's

Season 11 (on two occasions) Career 11 (on two occasions)

Minutes

45 (vs. Georgia 11/25/10) 48 (vs. Louisville 2/17/10) Season Career

		_				_						
	Start	FG-A	3P-A	FT-A	Reb	PF	TP	Α	TO	BK	S	Min
Georgia Southern	*	7-10	4-7	2-2	3	3	20	4	2	0	2	24
Liberty	*	7-13	5-8	0-0	2	3	19	4	1	0	1	34
Chicago State	*	7-13	6-10	2-5	5	2	22	6	2	0	0	30
Maine	*	2-7	1-2	6-6	2	2	11	9	3	0	0	30
Georgia	*	3-9	1-3	6-9	5	4	13	2	5	0	0	45
California	*	1-3	1-3	4-6	6	3	7	1	2	0	1	30
Wisconsin	*	4-10	1-4	1-1	6	2	10	1	1	0	1	38
Indiana State	*	8-12	4-5	4-4	2	2	24	5	4	0	1	33
Kentucky	*	7-15	5-9	2-3	0	4	21	2	3	0	1	38
Gonzaga	*	3-7	1-2	6-9	3	2	13	3	2	0	1	36
Stony Brook	*	4-14	2-7	4-4	4	2	14	8	0	0	1	28
UMBC	*	3-9	1-6	3-4	3	1	10	3	2	0	2	23
Georgetown	*	3-11	1-3	10-10	6	3	17	3	2	0	2	37
Syracuse	*	5-13	2-8	0-0	3	2	12	5	0	0	2	37
Connecticut	*	7-16	2-6	5-6	5	2	21	4	2	0	1	40
St. John's	*	8-15	4-9	6-6	4	4	26	3	2	0	4	37
Marquette	*	3-9	0-1	3-3	2	2	9	2	4	0	3	36
St. John's	*	6-10	2-6	4-4	4	4	18	2	3	0	0	34
Cincinnati	*	1-8	0-2	11-12	3	2	13	5	2	0	2	39
Marquette	*	10-15	2-5	6-6	5	3	28	6	0	1	0	39
Pittsburgh	*	8-14	1-6	2-3	4	3	19	7	5	0	1	39
DePaul	*	7-12	5-8	5-9	3	1	24	3	1	0	1	34
Rutgers	*	6-15	2-8	11-13	6	0	25	5	4	0	1	39
Louisville	*	9-17	5-10	2-4	6	4	25	2	4	0	1	41
USF	*	5-10	0-2	2-3	2	2	12	8	2	0	2	27
West Virginia	*	7-18	3-7	2-2	7	5	19	2	0	0	2	38
Providence	*	10-13	3-5	9-11	1	3	32	4	2	0	0	39
Seton Hall	*	7-15	2-5	5-7	7	2	21	2	1	1	1	38
Villanova												
Connecticut												

							Ca	reer St	tatis	tics								
Season	GP-GS	Min	Avg	FG-A	Pct	3FG-A	Pct	FT-A	Pct	O-D-TOT	Avg	PF-FO	Ast	TO	Blk	Stl	Pts	Avg
2006-07	35-9	827	23.6	75-175	.429	47-114	.440	58-74	.784	15-83-98	2.8	60-1	112	65	0	35	255	7.3
2007-08	30-28	1005	33.5	98-236	.415	62-173	.358	56-71	.789	20-95-115	3.8	68-2	77	48	2	31	314	10.5
2008-09								Did N	Not Play	Due To Transf	fer Rule	es						
2009-10	35-35	1241	35.5	129-284	.454	67-162	.414	94-129	.729	29-107-136	3.9	82-2	153	63	5	37	419	12.0
2010-11	28-28	983	35.1	158-333	.474	66-157	.420	123-152	.809	23-86-109	3.9	72-1	111	61	2	34	505	18.0
TOTAL	128-100	4056	31.7	460-1028	.447	242-606	.399	331-426	.777	87-371-458	3.6	282-6	453	237	9	137	1493	11.7
						Car	eer	BIG FA	ST S	Statistics								
Season	GP-GS	Min	Avg	FG-A	Pct	3FG-A	Pct	FT-A	Pct	O-D-TOT	Avg	PF-FO	Ast	ТО	Blk	Stl	Pts	Avg
2009-10	18-18	670	37.2	62-149	.416	31-86	.360	50-70	.714	18-69-87	4.8	52-2	76	36	3	19	205	11.4
2010-11	16-16	594	37.1	102-211	.483	34-91	.374	83-99	.838	13-55-68	4.3	42-1	63	34	2	23	321	20.1
TOTAL	34-34	1264		164-360	.456	65-177	.367	133-169	.787	31-124-155	4.6	94-3	139	70	5	42	526	15.5





25 Tom Knight | Sophomore • 6-10 • 253 Dixfield, Maine • Dirigo

Career Games With:	
Double Figure Points	N/A
20-Plus Points	N/A
30-Plus Points	N/A
10-Plus Rebounds	N/A
10-Plus Assists	N/A
Double-Double	N/A

QUICK HITS:

- After sitting out last season, scored first points of Irish career against Georgia Southern in a 7-point, 4-rebound performance over his 9 minutes of game time
- Has seen playing time in 11 games on the year
- Recorded first block of Irish career against Chicago State
- Tied career bests in points (7), field goals (3), blocks (1) along with minutes (9), while also setting a new best with 5 rebounds against UMBC
- Saw time in first BIG EAST game of career against Syracuse
- Pulled down first BIG EAST rebound against Marquette (Jan. 10)
- Scored first career BIG EAST points, recording 2 pts. against DePaul on 1-1 shooting

			Care	er Stats	vs. Big	EASI					
Opponent	GP-GS	Min.	FG-A	3PT-A	FT-A	Reb.	Α	PF	В	S	Pts.
Cincinnati	0-0	0	0-0	0-0	0-0	0/0.0	0	0	0	0	0/0.0
Connecticut	0-0	0	0-0	0-0	0-0	0/0.0	0	0	0	0	0/0.0
DePaul	1-0	2	1-1	0-0	0-0	0/0.0	0	0	0	0	2/2.0
Georgetown	0-0	0	0-0	0-0	0-0	0/0.0	0	0	0	0	0/0.0
Louisville	0-0	0	0-0	0-0	0-0	0/0.0	0	0	0	0	0/0.0
Marquette	1-0	2	0-0	0-0	0-0	1/1.0	0	0	0	0	0/0.0
Pittsburgh	0-0	0	0-0	0-0	0-0	0/0.0	0	0	0	0	0/0.0
Providence	0-0	0	0-0	0-0	0-0	0/0.0	0	0	0	0	0/0.0
Rutgers	0-0	0	0-0	0-0	0-0	0/0.0	0	0	0	0	0/0.0
St. John's	1-0	0	0-0	0-0	0-0	0/0.0	0	0	0	0	0/0.0
Seton Hall	0-0	0	0-0	0-0	0-0	0/0.0	0	0	0	0	0/0.0
USF	1-0	5	0-2	0-0	0-0	0/0.0	0	0	0	0	0/0.0
Syracuse	1-0	0+	0-0	0-0	0-0	0/0.0	0	0	0	0	0/0.0
Villanova	0-0	0	0-0	0-0	0-0	0/0.0	0	0	0	0	0/0.0
West Virginia	0-0	0	0-0	0-0	0-0	0/0.0	0	0	0	0	0/0.0


Caroon State ve DIC EAST

Season and Career Bests FG's **Points** 7 (on two occasions) 7 (on two occasions) Season Career Season Career 3 (on two occasions) Rebounds 3PT FG's 5 (vs. UMBC 12/22/10) 5 (vs. UMBC 12/22/10) Season Career Season Career FT's **Assists** Season Career 1 (on two occasions) 1 (on two occasions) Season Career 1 (on two occasions) 1 (on two occasions) **Steals Minutes** Season Career Season Career 9 (on two occasions) 9 (on two occasions) **Blocks** Season 1 (on two occasions) Career 1 (on two occasions)

Game-By-Game Stats Start FG-A 3P-A FT-A Reb PF TP A TO BK § Min Georgia Southern Liberty 0-1 0-0 0-0 0 0 0 0 0 Chicago State 0-2 0-0 0-0 0 0 0 0 Maine 1-2 0-0 0-0 0 0 0 0 Georgia DNP DNP California Wisconsin DNP Indiana State DNP Kentucky DNP Gonzaga DNP Stony Brook 0-0 0 - 20-0 0 0 0 0 1 0 **UMBC** 3-5 0-0 1-1 5 0 0 0 0 Georgetown DNP 0-0 0-0 0-0 0 0 0 0 Syracuse 0 0 0+ Connecticut DNP St. John's DNP 0-0 0-0 0-0 0 0 Marquette St. John's 0-0 0-0 0-0 0 0 0 0 0 DNP Cincinnati Marquette DNP Pittsburgh DNP 0-0 DePaul 1-1 0-0 0 0 Rutgers DNF Louisville DNP USF 0-2 0-0 0 West Virginia DNP Providence DNP Seton Hall DNP Villanova Connecticut

							Ca	reer S	tatist	ics								
Season	GP-GS	Min	Avg	FG-A	Pct	3FG-A	Pct	FT-A	Pct	O-D-TOT	Avg	PF-FO	Ast	TO	Blk	Stl	Pts	Avg
2009-10			_					D	id Not Pl	ay	_							
2010-11	11-0	46	4.2	8-18	.444	0-0	.000	2-2	1.000	7-7-14	1.3	1-0	2	1	2	0	18	1.6
TOTAL	11-0	46	4.2	8-18	.444	0-0	.000	2-2	1.000	7-7-14	1.3	1-0	2	1	2	0	18	1.6
						Car	eer	BIG F	AST S	Statistics								
Season	GP-GS	Min	Avg	FG-A	Pct	3FG-A		FT-A	Pct	O-D-TOT	Avg	PF-FO	Ast	TO	Blk	Stl	Pts	Avg
2009-10									id Not Pl		0							0
2010-11	5-0	10	2.0	1-3	.333	0-0	.000	0-0	.000	1-0-1	0.2	0-0	0	0	0	0	2	0.4
2010-11																		
TOTAL	5-0	10	2.0	1-3	.333	0-0	.000	0-0	.000	1-0-1	0.2	0-0	0	0	0	0	2	0.4





32 Joey Brooks | Sophomore • 6-6 • 215 Houston, Texas • Strake Jesuit Prep School

Career Games With: Double Figure Points1 20-Plus Points......N/A 30-Plus Points......N/A 10-Plus Rebounds......N/A 10-Plus AssistsN/A Double-DoubleN/A

- Has played in 22 games on season
- Recorded double-digit minutes of action in eight contests this season
- Played then-career high in minutes in the season opener against Georgia Southern, seeing 19 minutes of action (7 points, 3 rebounds)
- Also set career high in steals against Georgia Southern with 3
- Matched his career high of four rebounds against Chicago State
- Pulled down personal best four rebounds for second time on the season and third time of career, while setting passing off a career-high three assists against UMBC
- Made a season-best 5 free throws against St. John's (Jan. 8) in nine min-
- Posted most minutes in career and in a BIG EAST game (24) against St. John's (Jan. 16)

			Career	Stats vs	e RIG	EASI					
Opponent	GP-GS	Min.	FG-A	3PT-A	FT-A	Reb.	Α	PF	В	S	Pts.
Cincinnati	3-0	8	1-3	1-3	0-1	3/1.0	0	0	0	0	3/1.0
Connecticut	3-0	8	0-0	0-0	0-0	1/0.3	1	2	0	0	0/0.0
DePaul	2-0	11	0-0	0-0	2-2	1/0.5	0	0	0	0	2/1.0
Georgetown	0-0	0	0-0	0-0	0-0	0/0.0	0	0	0	0	0/0.0
Louisville	1-0	2	0-0	0-0	0-0	0/0.0	0	1	0	0	0/0.0
Marquette	2-0	18	1-2	0-0	1-4	1/0.5	0	3	0	2	3/1.5
Pittsburgh	0-0	0	0-0	0-0	0-0	0/0.0	0	0	0	0	0/0.0
Providence	1-0	0	0-0	0-0	0-0	0/0.0	0	0	0	0	0/0.0
Rutgers	2-0	5	0-1	0-0	0-0	0/0.0	0	0	0	1	0/0.0
St. John's	3-0	38	1-1	0-0	9-16	5/1.7	0	4	0	2	11/3.7
Seton Hall	2-0	8	1-1	0-0	1-2	00/0	0	2	0	1	3/1.5
USF	1-0	9	0-1	0-0	0-2	0/0.0	0	1	0	0	0/0.0
Syracuse	1-0	1	0-0	0-0	0-0	0/0.0	0	0	0	0	0/0.0
Villanova	1-0	7	1-2	0-0	0-0	0/0.0	1	0	0	1	2/2.0
West Virginia	2-0	11	2-3	1-1	0-0	1/0.5	0	1	0	0	5/2.5

Canage State ve DIC EAST

	Season and	(Caree	r Bests
Points Season Career	7 (vs. Georgia Southern 11/12/10) 12 (vs. Bucknell 12/22/09)		FG's Season Career	3 (vs. Georgia Southern 11/12/10) 3 (on two occasions)
Rebound Season Career	4 (on three occasions) 4 (on four occasions)		3PT FG's Season Career	1 (vs. Georgia Southern 11/12/10) 1 (on five occasions)
Assists Season Career	3 (vs. UMBC 12/22/10) 3 (vs. UMBC 12/22/10)		FT's Season Career	5 (vs. St. John's 1/8/11) 6 (vs. Bucknell 12/22/09)
Steals Season Career	3 (vs. Georgia Southern 11/12/10) 3 (vs. Georgia Southern 11/12/10)		Minutes Season Career	24 (vs. St. John's 1/16/11) 24 (vs. St. John's 1/16/11)
Blocks Season				

Cama-Ry-Cama State

	Ga	me	-by	/ - U	an	le	3	ld	LS			
	Start	FG-A	3P-A	FT-A	Reb	PF	TP	Α	TO	BK	S	Min
Georgia Southern		3-7	1-4	0-0	3	2	7	2	1	0	3	19
Liberty		2-2	0-0	0-0	3	1	4	1	0	0	0	12
Chicago State		1-6	0-4	3-6	4	0	5	1	2	0	1	17
Maine		0-0	0-0	0-0	0	2	0	1	1	0	0	9
Georgia		0-0	0-0	0-0	0	0	0	0	1	0	0	2
California		0-0	0-0	0-0	0	1	0	0	0	0	0	5
Wisconsin					DNP							
Indiana State		0-0	0-0	2-4	3	1	2	1	0	0	0	11
Kentucky		0-0	0-0	0-0	0	0	0	0	0	0	0	4
Gonzaga		0-0	0-0	0-2	0	0	0	0	0	0	1	1
Stony Brook		3-5	0-0	0-0	2	2	6	1	2	0	0	10
UMBC		0-4	0-1	0-0	4	1	0	3	3	0	0	17
Georgetown					DNP							-
Syracuse		0-0	0-0	0-0	0	0	0	0	0	0	0	1
Connecticut		0-0	0-0	0-0	0	0	0	0	0	0	0	7
St. John's		0-0	0-0	5-8	1	1	5	0	1	0	0	9
Marquette		1-2	0-0	1-2	1	3	3	0	0	0	2	17
St. John's		1-1	0-0	2-6	4	3	4	0	2	0	2	24
Cincinnati		0-2	0-2	0-1	2	0	0	0	0	0	0	5
Marquette		0-0	0-0	0-2	0	0	0	0	0	0	0	1
Pittsburgh					DNP							
DePaul		0-0	0-0	2-2	0	0	2	0	1	0	0	9
Rutgers		0-0	0-0	0-0	0	0	0	0	0	0	0	2
Louisville					DNP							
USF		0-1	0-0	0-2	0	1	0	0	1	0	0	9
West Virginia		0-0	0-0	0-0	1	0	0	0	0	0	0	2
Providence		0-0	0-0	0-0	0	0	0	0	0	0	0	0+
Seton Hall					DNP							
Villanova												
Connecticut												

							C-	C	1-1:-1									
							Ca	reer S	tatist	ICS								
Season	GP-GS	Min	Avg	FG-A	Pct	3FG-A	Pct	FT-A	Pct	O-D-TOT	Avg	PF-FO	Ast	TO	Blk	Stl	Pts	Avg
2009-10	22-0	86	3.9	15-31	.484	4-7	.571	11-16	.688	5-4-9	0.4	12-0	4	5	0	9	45	2.0
2010-11	23-0	193	8.4	11-30	.367	1-11	.091	15-35	.429	6-22-28	1.2	19-0	10	15	0	9	38	1.7
TOTAL	45-0	279	6.2	26-61	.426	5-18	.278	26-51	.510	11-26-37	0.8	31-0	14	20	0	18	83	1.8
						_			CT									
						Car	eer l	BIG EA	AST S	Statistics	5							
Season	GP-GS	Min	Avg	FG-A	Pct	Car 3FG-A	eer l	BIG EA	AST S	Statistics O-D-TOT	S Avg	PF-FO	Ast	то	Blk	Stl	Pts	Avg
Season 2009-10	GP-GS 11-0	Min 39	Avg 3.5	FG-A 5-8	Pct .625							PF-FO 5-0	Ast 2	TO 1	Blk 0	Stl 3	Pts 15	Avg 1.4
			_			3FG-A	Pct	FT-A	Pct	O-D-TOT	Avg		Ast 2 0	TO 1 5				_
2009-10	11-0	39	3.5	5-8	.625	3FG-A 2-2	Pct 1.000	FT-A 3-4	Pct .750	O-D-TOT 0-3-3	Avg 0.3	5-0	Ast 2 0 2	1	0	3	15	1.4
2009-10 2010-11	11-0 12-0	39 86	3.5 7.2	5-8 2-6	.625 .333	3FG-A 2-2 0-2	Pct 1.000 .000	FT-A 3-4 10-23	Pct .750 .435	O-D-TOT 0-3-3 1-8-9	Avg 0.3 0.8	5-0 9-0	2 0	1 5	0	3	15 14	1.4 1.2





Opponent

Cincinnati

DePaul

Connecticut

Georgetown Louisville

Marquette

Pittsburgh

Providence Rutgers

St. John's

Seton Hall

Syracuse

Villanova

West Virginia

USF

GP-GS

0-0

1-0

0-0

0-0

1-0

1-0

0-0

()-()

1-0

0-0

0-0

1-0

0-0

0-0

Min.

0

0

10

2

0

0

0

0

0

FG-A

0-0

0-0

0-0

0-0

1-2

1-1

0-1

0-0

0-0

0-0

0-0

0-0

0-0

0-0

0-0

33 Mike Broghammer | Sophomore • 6-9 • 248 Orono, Minn. • Hopkins

Career Games With:	
Double Figure Points	N/A
20-Plus Points	N/A
30-Plus Points	N/A
10-Plus Rebounds	N/A
10-Plus Assists	N/A
Daulala Daulala	N1/A

QUICK HITS:

- Matched career high in points and minutes in season opener against Georgia Southern, recording 5 points in 11 minutes of action
- Set career high in rebounds against Chicago State, pulling down four boards in the contest
- Recorded first assist of season in a career-tying 11 minutes of action against UMBC

Career Stats vs. BIG EAST

FT-A

0-0

0-0

0-0

0-0

0-0

0-0

0-0

0-0

0-0

0-0

0-0

0-0

0-0

0-0

0-0

0/0.0

0/0.0

0/0.0

0/0.0

1/1.0

0/0.0

0/0.0

 Ω/Ω

0/0.0

0/0.0

0/0.0

0/0.0

0/0.0

0/0.0

0 0 0 0

0 0

0 5 0

0 0 0 0

0 0 0 0

0 0 0 0

0 0 0

0 0 0

0

0 0 0 0

0 0 0 0

0 0

0

0

0

0

0 0

0/0.0

0/0.0

0/0.0

0/0.0

2/2.0

2/2.0

0/0.0

0/0.0

0/0.0

0/0.0

0/0.0

0/0.0

0/0.0

0/0.0

0/0.0

3PT-A

0-0

0-0

0-0

()-()

0-0

0-0

0-0

0-0

0-0

0-0

()-()

0-0

- Scored first points of BIG EAST season against Marquette (Jan. 10)
- Picked up first career BIG EAST block against St. John's (Jan. 16)

Season and Career Bests

Points
Season
Career

5 (vs. Georgia Southern 11/12/10)
5 (on three occasions)

Rebounds Season Career

4 (vs. Chicago State 11/17/10) 4 (vs. Chicago State 11/17/10)

Assists

Season 1 (vs. UMBC 12/22/10) Career 1 (on three occasions)

Steals

Season -- 2 (vs. Louisville 2/17/10)

Blocks

Season 1 (on two occasions) Career 1 (on three occasions) FG's Season Career

2 (on two occasions) 2 (on five occasions)

3PT FG's

1 (vs. Bucknell 12/22/09)

Career FT's

Season 1 (on two occasions) Career 1 (on six occasions)


Minutes

Season 11 (on two occasions) Career 11 (on three occasions)

	Start	FG-A	3P-A	FT-A	Reb	PF	TP	A	TO	BK	S	Min
Georgia Southern		2-6	0-0	1-2	2	4	5	0	0	1	0	11
Liberty		0-1	0-0	0-0	1	0	0	0	0	0	0	1
Chicago State		2-4	0-0	0-2	4	3	4	0	1	0	0	10
Maine		0-0	0-0	0-0	0	0	0	0	1	0	0	4
Georgia					DNP							
California					DNP							
Wisconsin					DNP							
Indiana State					DNP							
Kentucky					DNP							
Gonzaga		0-0	0-0	0-0	0	0	0	0	0	0	0	1
Stony Brook		2-4	0-0	0-0	0	0	4	0	0	0	0	9
UMBC		1-4	0-0	1-2	3	1	3	1	0	0	0	11
Georgetown					DNP							
Syracuse		0-0	0-0	0-0	0	0	0	0	0	0	0	1
Connecticut					DNP							
St. John's					DNP							
Marquette		1-1	0-0	0-0	0	0	2	0	0	0	0	2
St. John's		0-0	0-0	0-0	0	0	0	0	0	1	0	2
Cincinnati					DNP							
Marquette					DNP							
Pittsburgh					DNP							
DePaul					DNP							
Rutgers					DNP							
Louisville					DNP							
USF					DNP							
West Virginia					DNP							
Providence					DNP							
Seton Hall					DNP							
Villanova												
Connecticut												

							Ca	reer S	tatist	tics								
Season	GP-GS	Min	Avg	FG-A	Pct	3FG-A	Pct	FT-A	Pct	O-D-TOT	Avg	PF-FO	Ast	TO	Blk	Stl	Pts	Avg
2009-10	13-0	71	5.5	10-22	.455	1-4	.250	3-7	.429	8-6-14	1.1	13-1	2	4	1	4	24	1.8
2010-11	10-0	52	5.2	8-20	.400	0-0	.000	2-6	.333	6-4-10	1.0	8-0	1	2	2	0	18	1.8
TOTAL	23-0	123	5.3	18-42	.429	1-4	.250	5-13	.385	14-10-24	1.0	21-1	3	6	3	4	42	1.8
						Car	eer	BIG E	AST S	Statistics	•							
Season	GP-GS	Min	Avg	FG-A	Pct	3FG-A	Pct	FT-A	Pct	O-D-TOT	Avg	PF-FO	Ast	TO	Blk	Stl	Pts	Avg
2009-10	3-0	14	4.7	1-3	.333	0-0	.000	0-0	.000	1-0-1	0.3	5-1	0	1	0	2	2	0.7
2010-11	3-0	5	1.7	1-1	1.000	0-0	.000	0-0	.000	0-0-0	0.0	0-0	0	0	0	0	2	0.7
TOTAL	6-0	19	3.2	2-4	.500	0-0	.000	0-0	.000	1-0-1	0.2	5-1	0	1	0	2	4	0.7





34 Carleton Scott | Senior • 6-8 • 218 San Antonio, Texas • James Madison

Career Games With:	
Double Figure Points	20
20-Plus Points	2
30-Plus Points	N/A
10-Plus Rebounds	13
10-Plus Assists	N/A
Double-Double	10

- Has started 32 contests for the Irish
 Has reached double figures in points 16 times this season, including a string of 10 consecutive (Chicago State through UMBC)
 Recorded first double-double of the season against Chicago State, posting 17 points (matched then-career high) along with a team-leading 11 rebounds
 Also matched then-career high in three-point field goals with three against the

- Cougars

 Tied career high in three pointers the following game against Maine, netting three
- o Posted back-to-back double-doubles at the Old Spice Classic against Georgia (11 pts., 11 rebs.) and California (16 pts., 10 rebs.) and finished tourney with 12 points against Wisconsin, earning a spot on All-Tournament Team

 Tied career high with 4 blocks against Indiana State, while also reaching double figures in the sixth-straight contest
- Set career high in points against Gonzaga with 23, aided by a career best 8 free throws
- Was a perfect 8-8 from the field and 4-4 from three-point range (20 points) while recording a then career-high five assists against Stony Brook
 • Selected to the BIG EAST Weekly Honor Roll (Dec. 20, Feb. 14)
 • Dished out a career-best 6 assists against UMBC

- Missed four straight games (Connecticut-St. John's) with hamstring injury
 Returned to action in reserve role against Cincinnati, scoring six points
 Returned to starting lineup against Marquette (Jan. 22), recording third double-
- double of season (11 pts., 10 rebs.)
 Connected on career-high five three pointers (5-6) against Pittsburgh, finishing with
- 16 points and nine rebounds
- Recorded fifth double-double of season with 12 point, 11 rebound performance
- Scored 9 of 16 points in overtime period against Louisville to help Irish to win
 Posted sixth double-double of season with 13 points and 11 rebounds vs. USF in
- Recorded second consecutive double-double with 11 points, 11 rebounds vs. West Virginia (7th double-double of season)

Canage State ve DIC EAST

			Caree	r Stats v	s. BIG	EASI					
Opponent	GP-GS	Min.	FG-A	3PT-A	FT-A	Reb.	Α	PF	В	S	Pts.
Cincinnati	4-0	50	7-12	3-6	0-1	9/2.3	1	8	3	2	17/4.3
Connecticut	4-1	55	4-12	2-6	2-4	16/4.0	4	3	4	1	12/3.0
DePaul	2-1	40	3-12	0-6	2-2	6/3.0	3	2	2	0	8/4.0
Georgetown	2-2	72	7-14	3-8	4-4	16/8.0	7	5	5	4	21/10.5
Louisville	4-2	71	7-16	2-4	9-11	15/3.8	2	7	6	2	25/6.3
Marquette	2-2	76	8-18	2-7	7-8	23/11.5	2	5	1	2	25/12.5
Pittsburgh	3-2	87	10-18	7-9	1-1	14/4.7	2	10	2	1	28/9.3
Providence	3-1	35	2-10	0-5	2-2	11/3.7	5	4	3	0	6/2.0
Rutgers	2-1	34	4-6	2-2	2-2	11/5.5	0	2	3	1	12/6.0
St. John's	2-0	28	3-6	1-2	0-0	6/3.0	3	4	1	0	7/3.5
Seton Hall	3-2	65	9-18	1-6	2-2	21/7.0	1	8	3	2	21/7.0
USF	3-1	50	6-12	3-6	1-1	17/5.7	4	6	4	1	16/5.3
Syracuse	3-1	45	5-10	1-3	0-0	9/3.0	4	6	0	0	11/3.7
Villanova	2-0	13	0-1	0-1	0-0	2/1.0	1	3	3	1	0/0.0
West Virginia	3-2	74	7-18	5-12	0-0	16/5.3	3	4	3	1	19/6.3

Season and Career Bests

Points 23 (vs. Gonzaga 12/11/10) 23 (vs. Gonzaga 12/11/10) Season Career

Rebounds

11 (on four occasions) 14 (vs. Connecticut 3/3/10) Career

Assists

6 (vs. UMBC 12/22/10) 6 (vs. UMBC 12/22/10) Season Career

Steals Season Career

2 (on two occasions) 2 (on three occasions)

Blocks

Season Career 4 (vs. Indiana State 11/30/10) 4 (on two occasions)

Season Career

6 (on two occasions) 7 (vs. Georgetown 2/27/10)

3PT FG's

5 (vs. Pittsburgh 1/24/11) 5 (vs. Pittsburgh 1/24/11) Season Career

FT's

Season Career 8 (vs. Gonzaga 12/11/10) 8 (vs. Gonzaga 12/11/10)

Minutes

39 (vs. West Virginia 2/19/11) 42 (at Marquette 3/6/10) Season Career

			_ /	_			_					
	Start	FG-A	3P-A	FT-A	Reb	PF	TP	Α	TO	BK	S	Min
Georgia Southern	*	2-3	0-1	2-2	7	4	6	4	0	0	1	20
Liberty	*	2-6	0-3	0-2	6	3	4	2	3	2	0	25
Chicago State	*	6-8	3-4	2-2	11	4	17	3	2	3	1	23
Maine	*	4-7	3-4	0-0	2	1	11	0	0	2	1	24
Georgia	*	5-12	1-6	0-0	11	5	11	3	4	0	0	38
California	*	5-17	0-9	6-6	10	1	16	2	1	3	2	35
Wisconsin	*	4-8	2-5	2-2	7	3	12	0	2	3	0	38
Indiana State	*	4-7	1-3	2-2	8	4	11	2	1	4	0	35
Kentucky	*	4-11	0-4	2-3	8	3	10	1	0	2	0	31
Gonzaga	*	6-9	3-5	8-9	4	1	23	2	1	1	0	21
Stony Brook	*	8-8	4-4	0-0	4	0	20	5	1	0	0	26
UMBC	*	4-7	2-4	2-2	4	0	12	6	1	3	1	22
Georgetown	*	0-6	0-4	4-4	7	2	4	4	1	2	2	37
Syracuse	*	4-5	1-2	0-0	0	3	9	2	2	0	0	25
Connecticut				Di	NP-inju	red						
St. John's				Dì	NP-inju	red						
Marquette				Dì	NP-inju	red						
St. John's					NP-inju							
Cincinnati		2-2	2-2	0-0	2	2	6	1	1	1	1	15
Marquette	*	3-8	1-4	4-4	10	3	11	1	1	1	2	34
Pittsburgh	*	5-11	5-6	1-1	9	2	16	0	0	1	0	34
DePaul	*	3-10	0-5	2-2	5	2	8	3	2	2	0	32
Rutgers	*	4-6	2-2	2-2	11	2	12	0	0	3	1	34
Louisville	*	5-11	1-2	5-7	8	2	16	1	0	2	1	34
USF	*	5-11	2-5	1-1	11	4	13	3	3	2	1	33
West Virginia	*	4-11	3-7	0-0	11	2	11	1	3	2	1	39
Providence	*	2-10	0-5	2-2	10	2	6	5	2	3	0	32
Seton Hall	*	3-7	0-2	2-2	10	3	8	0	5	2	1	34
Villanova												
Connecticut												

	Career Statistics																	
Season	GP-GS	Min	Avg	FG-A	Pct	3FG-A	Pct	FT-A	Pct	O-D-TOT	Avg	PF-FO	Ast	TO	Blk	Stl	Pts	Avg
2007-08			Did Not Play														Ö	
2008-09	20-0	90	4.5	20-31	.645	3-7	.429	7-9	.778	6-17-23	1.2	10-0	7	2	3	5	50	2.5
2009-10	34-9	641	18.9	68-138	.493	19-54	.352	16-21	.762	45-112-157	4.6	63-3	37	29	37	16	171	5.0
2010-11	24-23	721	30.0	94-201	.468	36-98	.367	49-55	.891	35-141-176	7.3	58-1	51	36	44	16	273	11.4
TOTAL	78-32	1452	18.6	182-370	.492	58-159	.365	72-85	.847	86-270-356	4.6	131-4	95	67	84	37	494	6.3
	Career BIG EAST Statistics																	
Season	GP-GS	Min	Avg	FG-A	Pct	3FG-A	Pct	FT-A	Pct	O-D-TOT	Avg	PF-FO	Ast	TO	Blk	Stl	Pts	Avg
2007-08								Di	d Not P	lay								
2008-09	11-0	16	1.5	4-6	.667	1-2	.500	0-0	.000	0-5-5	0.5	3-0	0	0	1	0	9	0.8
2009-10	17-5	317	18.6	29-65	.446	13-30	.433	9-13	.692	20-60-80	4.7	32-1	18	11	19	7	80	4.7
2010-11	12-11	383	31.9	40-98	.408	17-46	.370	23-25	.920	20-74-94	7.8	29-0	21	20	21	10	120	10.0
TOTAL	40-16	716	17.9	73-169	.432	31-78	.397	32-38	.842	40-139-179	4.5	64-1	39	31	41	17	209	5.2





Opponent

Cincinnati

DePaul

Connecticut

Georgetown

Louisville

Marquette

Pittsburgh

Providence Rutgers

St. John's

Syracuse

Villanova

West Virginia

USF

Seton Hall

GP-GS

2-0

3-0

1-0

2-0

2-0

2-0

2-0

1-0

1-0

3-0

1-0

2-0

1-0

1-0

1-0

Min.

10

27

17

32

11

23

8

29

5

16

12

FG-A

0-0

2-4

1-2

3-3

6-6

0-2

1-2

1-2

1-2

2-5

0-0

9-10

2-3

0-0

0-2

45 Jack Cooley | Sophomore • 6-9 • 244 Glenview, Ill. • Glenbrook South

Career Games With:

Double Figure Points	4
20-Plus Points	N/A
30-Plus Points	N/A
10-Plus Rebounds	N/A
10-Plus Assists	N/A
Double-Double	N/A

- Played in all 28 games on the season
- Played 10+ minutes in 15 games on the season
- · Recorded double figure points for the first time in Irish career against Georgia Southern, netting 11 points
- Set then career high in points (13) and field goals (6) against Maine, along with matching his career high in blocks with two
- Recorded season-best 18 minutes agasint Georgia in opening round of
- Matched career high with 2 steals against Gonzaga in 9 minutes of play
- Reached double digits for third time on season, scoring 10 points on 5-5 shooting in overtime win over Louisville
- Enjoyed career day in 78-55 win over USF, setting personal bests in points (18) and FG's (9), while tying high mark in rebounds (8) in 16 min-
- For the third time in career dished off two assists, this time in 94-93 win over Providence

Career Stats vs. BIG EAST

0-0

1-2

0-0

0-1

0-0

0-0

0-0

3-6

0-2

0-1

0-0

0-0

0-0

0/0.0

9/3.0

1/1.0

4/2.0

8/4.0

3/1.5

5/2.5

2/2.0

1/1.0

8/2.7

8/4.0

2/2.0

0/0.0

3/3.0

0 1 1

0

0

0

0

0 0/0.0

0 0 0 2/2.0

Ω

0 2 1

0 0 0

1 0

0 2 1 0 4/4.0

1

0 4 2

3PT-A

0-0

0-0

0-0

0-0

()-()

0-0

0-0

()-()

0-0

0-0

0-0

()-()

0-0

Season and Career Bests

Points

18 (vs. USF 2/12/11) 18 (vs. USF 2/12/11)

Rebounds

8 (vs. USF 2/12/11) 8 (on two occasions) Season Career

Assists

2 (on three occasions) Season Career 2 (on three occasions)

Steals

2 (vs. Gonzaga 12/11/10) 2 (on two occasions) Season Career

Blocks

Season Career 2 (vs. Maine 11/22/10) 2 (vs. Bucknell 12/22/09) Career

9 (vs. USF 2/12/11) 9 (vs. USF 2/12/11)

3PT FG's

Career

FT's

Season 3 (on two occasions) Career

Minutes

18 (on three occasions) 19 (vs. Louisville 2/17/10) Career

Game-By-Game Stats

			_ /	_			_					
	Start	FG-A	3P-A	FT-A	Reb	PF	TP	Α	TO	BK	S	Min
Georgia Southern		4-5	0-0	3-3	6	2	11	1	0	1	0	16
Liberty		0-0	0-0	0-0	4	2	0	0	2	0	0	12
Chicago State		3-4	0-0	0-2	5	1	6	0	0	1	0	13
Maine		6-7	0-0	1-1	5	2	13	0	2	2	0	14
Georgia		2-5	0-0	3-4	4	0	7	2	0	0	0	18
California		0-3	0-0	1-2	2	2	1	1	0	1	0	8
Wisconsin		0-0	0-0	0-0	2	0	0	0	0	0	0	7
Indiana State		0-0	0-0	0-0	0	1	0	0	0	0	0	1
Kentucky		2-3	0-0	0-2	5	3	4	2	1	0	0	13
Gonzaga		1-2	0-0	0-0	1	3	2	0	0	1	2	9
Stony Brook		3-4	0-0	1-1	3	1	7	0	0	1	0	10
UMBC		3-3	0-0	2-2	4	3	8	0	0	0	0	13
Georgetown		1-1	0-0	0-0	1	0	2	0	0	0	0	5
Syracuse		2-3	0-0	0-0	2	2	4	0	0	1	0	12
Connecticut		1-2	0-0	0-0	6	2	2	0	0	0	1	18
St. John's		2-3	0-0	1-2	6	2	5	0	1	1	1	18
Marquette		0-2	0-0	0-0	3	0	0	0	0	0	0	9
St. John's		0-2	0-0	2-4	2	2	2	0	0	1	0	10
Cincinnati		0-0	0-0	0-0	0	1	0	0	1	1	0	9
Marquette		0-0	0-0	0-0	0	2	0	0	1	0	0	2
Pittsburgh		1-1	0-0	0-0	1	2	2	0	0	1	0	10
DePaul		1-2	0-0	1-2	1	3	3	1	0	0	0	7
Rutgers		1-2	0-0	0-0	1	0	2	0	0	1	0	4
Louisville		5-5	0-0	0-0	3	2	10	0	0	0	0	13
USF		9-10	0-0	0-1	8	1	18	0	0	1	1	16
West Virginia		0-2	0-0	0-0	3	1	0	1	0	0	0	9
Providence		1-2	0-0	0-0	2	0	2	2	0	0	0	8
Seton Hall		0-0	0-0	0-2	1	1	0	0	1	0	0	3
Villanova												
Connecticut												
						_	_	_		_		

							Ca	. жоон С	1-1: -1	li os								
	Career Statistics																	
Season	GP-GS	Min	Avg	FG-A	Pct	3FG-A	Pct	FT-A	Pct	O-D-TOT	Avg	PF-FO	Ast	TO	Blk	Stl	Pts	Avg
2009-10	21-0	111	5.3	8-20	.400	0-0	.000	4-12	.333	22-15-37	1.8	19-1	1	4	5	3	20	1.0
2010-11	28-0	287	10.3	48-73	.658	0-0	.000	15-28	.536	39-42-81	2.9	41-0	10	9	14	6	111	4.0
TOTAL	49-0	398	8.1	56-93	.602	0-0	.000	19-40	.475	61-57-118	2.4	60-1	11	13	19	9	131	2.7
						C		DIC E	CT									
						Car	eer	RIC E	151 3	Statistics								
Season	GP-GS	Min	Avg	FG-A	Pct	3FG-A	Pct	FT-A	Pct	O-D-TOT	Avg	PF-FO	Ast	TO	Blk	Stl	Pts	Avg
2009-10	9-0	59	6.6	4-6	.667	0-0	.000	1-4	.250	7-8-15	1.7	14-1	0	1	2	2	9	1.0
2010-11	16-0	153	9.6	24-37	.649	0-0	.000	4-11	.364	18-22-40	2.5	21-0	4	4	7	3	52	3.3
TOTAL	25.0	212	2.5	28 43	651	0.0	000	5 15	333	25 30 55	2.2	25 1	1	5	0	5	61	2.4

0/0.0

5/1 7

6/3.0

12/6.0

0/0.0

2/1.0

2/2.0

7/2.3

0/0.0

18/9.0

0/0.0



GAME		NOTRE DAME	98
#1	GEORGIA SOUTHERN	GEORGIA SOUTHERN	61

	N	ovember 1	2, 2010	Notre Dame	, Ind.						
		Purcell Pa	vilion at	the Joyce Cen	ter						
Georgia Southern	FG-A	3FG-A	FT-A	REB	PF	TP	Α	TO	BK	ST	MIN
Marvin Baynham	1-2	0-0	0-0	1-3-4	5	2	0	1	0	0	18
Cameron Baskerville	0-2	0-1	0-0	0-0-0	3	0	1	2	1	1	13
Ben Drayton III	3-10	2-6	2-2	0-3-3	0	10	4	5	0	0	35
Eric Ferguson	6-11	0-1	14-16	2-3-5	4	26	1	5	0	1	37
Jelani Hewitt	1-6	1-4	0-1	1-1-2	4	3	2	2	0	1	23
Rory Spencer	5-10	0-0	8-13	2-5-7	3	18	2	1	2	1	34
Tre Bussey	0-6	0-2	0-0	2-3-5	2	0	1	1	0	0	28
Zuri James	0-1	0-1	2-2	0-0-0	0	2	0	0	0	0	3
Sam Mike	0-0	0-0	0-0	0-0-0	3	0	0	0	0	0	9
Team				0-1-1							
Totals	16-48	3-15	26-34	8-19-27	24	61	11	17	3	4	200
Total FG%		5-23, 21.3		2nd Half: 1				G	ame:	33.	3%
3-PT FG%		1-10, 10.0		2nd Half: 2				G	ame:	20.	0%
FT %		12-15, 80	.0%	2nd Half: 1	4-19, 3	73.7%		G	ame:	76.	5%
Deadball Rebounds: 3	3										
1											
Notre Dame	FG-A	3FG-A	FT-A	REB	PF	<u>TP</u>	A	TC			MIN
Tyrone Nash	2-3	0-0	3-4	0-2-2	2	7	1	1	0	1	22
Tim Abromaitis	2-13	1-7	5-6	1-4-5	1	10	3	- 1	0	0	22

Notre Dame	FG-A	3FG-A	FT-A	REB	PF	TP	Α	TO	BK	ST	MIN
Tyrone Nash	2-3	0-0	3-4	0-2-2	2	7	1	1	0	1	22
Tim Abromaitis	2-13	1-7	5-6	1-4-5	1	10	3	1	0	0	22
Carleton Scott	2-3	0-1	2-2	1-6-7	4	6	4	0	0	1	20
Scott Martin	2-7	0-3	3-3	1-4-5	4	7	2	2	0	0	22
Ben Hansbrough	7-10	4-7	2-2	0-3-3	3	20	4	2	0	2	24
Eric Atkins	4-4	1-1	0-0	0-3-3	1	9	3	2	0	0	22
Tom Kopko	0-2	0-1	0-0	1-0-1	0	0	0	0	0	0	3
Alex Dragicevich	2-5	1-2	4-4	1-2-3	1	9	0	0	0	0	10
Tom Knight	3-3	0-0	1-1	3-1-4	1	7	1	1	0	0	9
Joey Brooks	3-7	1-4	0-0	2-1-3	2	7	2	1	0	3	19
Mike Broghammer	2-6	0-0	1-2	2-0-2	4	5	0	0	- 1	0	11
Jack Cooley	4-5	0-0	3-3	4-2-6	2	11	1	0	- 1	1	16
Team				1-1-2							
Totals	33-68	8-26	24-27	17-29-46	25	98	21	10	2	8	200
Total FG%		20-33, 60		2nd Half: 1				Gai	me:	48.5	%
3-PT FG%		5-13, 38.5		2nd Half: 3				Gai	me:	30.8	3%
FT %		17-19, 89	.5%	2nd Half: 7	-8, 87.	5%		Gai	me:	38.9	1%
Deadball Rebounds: 2	2										

SCORE BY PERIODS SCORE BY PERIODS 1 2 F Georgia Southern 23 38 61 Notre Dame 62 36 98 OFFICIALS: William McCarthy, Mike Roberts, Chris Beaver TECHNICALS: Georgia Southern - None. Notre Dame - None. ATTENDANCE: 8,165 Notre: Notre Dame improved to 88 18 all time in coord on

ATTENDANCE: 8,165 Notes: Notre Dame improved to 88-18 all-time in season openers and 37-6 in openers at Purcell Pavilion ... The Irish are 11-0 all-time in season opener under Mike Brey ... Notre Dame improved to 20-1 all-time against team from the Southern Conference ... Notre Dame's 98 points were the highest point-total in a season-opening game since a 99-53 victory over New Hampshire to open the 2001-02 campaign ... The 37-point win was the largest point in a season opener since a 43-point win (92-49) against IPFW to start the 2006-07 season ... The 62 first-half points matched the most in a first half under Mike Brey ... Notre Dame held Georgia Southern to just five field goals in the first half which matched the fewest by an Irish team under Brey ... Ben Hansbrough scored his 1,000 career point and topped the 20-plus point mark for the eighth time in his career ... Jack Cooley's 11 points were a career high and the first time that he had scored in double figures.

GAME			N	OTRE	D۸۸	ΛE				10				
#3			CHICAGO STATE											
				Notre Dam	,									
	Pu	ırcell Pa	vilion at th	ne Joyce Cer	nter									
Chicago State	FC-A 3	EG-A	FT-A	RER	DE	TP	Λ	TΩ	RK	ST	MIN			

		T UI CCII T	willon at	the Joyce Cer	ittei						
Chicago State	FG-A	3FG-A	FT-A	REB	PF	TP	Α	TO	BK	ST	MIN
Carl Montgomery	6-16	1-2	1-2	3-4-7	2	14	0	2	0	1	29
Hajji Martin	4-6	0-0	6-10	3-5-8	3	14	0	1	0	1	22
Christian Wall	4-12	2-5	4-4	0-4-4	4	14	5	2	1	2	35
Victor Scott	3-7	2-6	1-2	0-0-0	3	9	4	0	0	0	31
Antonio Lofton	0-3	0-2	1-2	0-1-1	3	1	4	3	0	0	18
Steve Martin Jr.	0-0	0-0	0-0	0-0-0	0	0	1	1	0	0	9
Ardarius Simmons	1-4	0-1	0-0	0-1-1	2	2	2	2	0	0	18
Jonathan Montgomery	3-9	2-4	0-0	0-1-1	4	8	1	0	0	1	24
Quincy Ukaigwe	0-3	0-0	0-0	0-3-3	3	0	0	0	0	0	11
Pawal Kielbasa	0-1	0-0	0-0	0-1-1	1	0	0	0	0	0	3
Team				1-1-2							
Totals	21-61	7-20	13-20	7-21-28	25	62	17	11	1	5	200
Total FG%		10-31, 32		2nd Half: 1			ó		ame:		
3-PT FG%		6-14, 42.9		2nd Half: 1				Gá	ame:	35.0)%
FT %	1st Half:	5-8, 62.59	%	2nd Half: 8	-12, 60	5.7%		Gá	ame:	65.0)%
Deadball Rebounds: 1											
Notre Dame	FG-A	3FG-A	FT-A	REB	PF	TP	Α	TO	DI	ст	MIN
Tyrone Nash	4-6	0-0	3-4	6-4-10	2	11	- A	1	0	0	26
Tim Abromaitis	6-15	1-8	8-9	3-7-10	0	21	7	ò	1	1	30
Carleton Scott	6-8	3-4	2-2	2-9-11	4	17		2	3	i	23
Eric Atkins	4-7	2-4	2-2	1-2-3	3	12		1	ő	ò	32
Ben Hansbrough	7-13	6-10	2-5	1-4-5	2	22	6	2	ő	ő	30
Tom Kopko	0-2	0-1	0-0	1-0-1	0	0	Ő	0	ő	ő	5
Alex Dragicevich	1-2	0-0	2-2	0-1-1	ő	4	ő	0	Ő	ő	7
Tom Knight	0-2	0-0	0-0	0-2-2	ő	ó	Ő	0	1	ő	7
Joev Brooks	1-6	0-4	3-6	1-3-4	ő	5	1	2	Ö	1	17
Mike Broghammer	2-4	0-0	0-2	2-2-4	3	1	'n	1	ñ	'n	10

Deadball Rebounds: 6		1 2	. F								
FT %		12-20, 60	0.0%	2nd Half: 1	0-14,	71.4%		Gai	me:	64.7	%
3-PT FG%		4-15, 26.		2nd Half: 8					me:		
Total FG%		18-33, 54		2nd Half: 1				Gai	me:	49.3	%
Totals	34-69	12-31	22-34	20-39-59	15	102	29	9	6	3	200
Team '				0-3-3							
Jack Cooley	3-4	0-0	0-2	3-2-5	1	6	0	0	- 1	0	13
Mike Broghammer	2-4	0-0	0-2	2-2-4	3	4	0	1	0	0	10
Joey Brooks	1-6	0-4	3-6	1-3-4	0	5	1	2	0	1	17
Tom Knight	0-2	0-0	0-0	0-2-2	0	0	0	0	- 1	0	7
Alex Dragicevich	1-2	0-0	2-2	0-1-1	0	4	0	0	0	0	7

Chicago State 31 31 62 Notre Dame 52 50 102 OFFICIALS: Paul Janssen, Gene Steratore, Lamar Simpson

OFFICIALS: Paul Janssen, Gene Steratore, Lamar Simpson
TECHNICALS: Chicago State - None. Notre Dame - None.
ATTENDANCE: 6,252
Notes: Eric Alkins started in place of Scott Martin who missed the game due to back spasms ... It marked
the first time an Irish freshman had started a game since the 2006-07 season ... Ben Hansbrough topped
the 20-point mark for the second time this season and ninth time him career ... He also has reached double
figures in 52 career outings (26 times at Notre Dame) ... His six three-pointers were a career high ... Tim
Abromatits and Tyrone Nash each notched their second career double doubles in. Carleton Scott posted his
fourth career double double ... Notre Dame had three players with double doubles for the first time since Jan.
23, 2010 vs. DePaul ... Abromatits registered his ninth career 20-plus point outing ... Notre Dame recorded
is first 40-plus point victory since a 108-62 victory over Northem Illinois on Dec. 8, 2007 ... Notre Dame
reached the 100-plus point mark for the 13th time during the Mike Brey era ... The Irish improved to 33-0 alltime in home games at Purcell Pavilion at the Joyce Center during the month of November under Brey.

GAME		$^{\prime}$	N	OTRE I	DAN	1E				7	2
#2	BERTY FLAMES	'		LIBER	RTY				Т	5	1
				Notre Dame the Joyce Cen	*						
Liberty	FG-A	3FG-A	FT-A		PF	TP	A	TO	BK	ST	MIN
Sommy Ogukwe	1-2	0-0	0-2	0-3-3	4	2	0	0	0	0	12
Evan Gordon	3-16	1-9	2-3	1-2-3	4	9	4	3	0	0	32
David Minaya	5-10	0-1	2-2	2-2-4	0	12	0	1	0	0	23
lohn Brown	5-11	0-0	0-0	5-7-12	4	10	2	3	Õ	3	33
Jesse Sanders	2-5	0-2	0-0	1-4-5	2	4	5	3	Õ	ő	29
Chene Phillips	2-3	1-1	0-0	1-0-1	1	5	1	1	Ő	ő	12
James Spencer	0-0	0-0	0-0	0-0-0	ò	ő	i	ò	Ő	ő	2
Jeremy Anderson	0-0	0-0	0-0	0-0-0	1	0	ò	1	0	0	8
loel Vander Pol	0-0	0-0	0-0	0-0-0	4	0	0	Ó	0	0	6
Antwan Burrus	0-3	0-0	0-0	0-1-1	5	0	1	2	1	0	19
John Caleb Sanders	3-5	3-4	0-0	1-0-1	1	9	Ó	1	0	0	10
Carter McMasters	0-3	0-0	0-0	1-2-3	0	0	0	0	1	0	14
	0-3	0-0	0-0		U	U	U	U	ı	U	14
Team	04.50	- 4-	4 =	2-1-3	26			4-			200
Totals	21-59			14-22-36	26	51	14	15	2		200
Total FG%	1st Half:			2nd Half: 1					ne:		
3-PT FG%	1st Half: 2			2nd Half: 3					ne: 2		
FT %	1st Half: ()-0, 00.09	%	2nd Half: 4	-7, 57.	1%		Gar	ne: !	57.1	%
Deadball Rebounds:	1										
Notre Dame	FG-A	3FG-A	FT-A	REB	PF	TP	Α	то	вк	ST	MIN
Tyrone Nash	2-4	0-0	12-15	4-5-9	0	16	1	1	0	0	28
Tim Abromaitis	4-12	2-9	3-4	1-6-7	2	13	0	2	1	2	34
Carleton Scott	2-6	0-3	0-2	2-4-6	3	4	2	3	2	0	25
Scott Martin	2-9	1-5	1-4	2-1-3	0	6	3	2	1	ĭ	29
Ben Hansbrough	7-13	5-8	0-0	0-2-2	3	19	4	1	ò	i	34
Eric Atkins	4-7	2-3	0-0	0-1-1	0	10	4	i	Õ	ò	22
Tom Kopko	0-0	0-0	0-0	0-0-0	ő	0	ó	ò	Ő	ő	1
Alex Dragicevich	0-0	0-0	0-0	0-0-0	0	0	0	0	0	0	i
Tom Knight	0-0	0-0	0-0	1-0-1	0	0	1	0	0	0	i
	2-2	0-0	0-0	1-0-1	1	4	i	0	0	0	12
Joey Brooks	0-1	0-0	0-0	1-2-3	0	0	0	0	0	0	12
Mike Broghammer				1-0-1 2-2-4	2		0	2			12
Jack Cooley	0-0	0-0	0-0		2	0	U	2	0	0	12
Team	00.55	40.00	46.05	1-1-2		=-		40			200
Totals	23-55	10-28	16-25	16-26-42	11	72		12	4		200
Total FG%	1st Half:			2nd Half: 1					ne:		
3-PT FG%	1st Half:			2nd Half: 3					ne: 3		
FT %	1st Half:	10-15, 66	.7%	2nd Half: 6	-10, 60	0.0%		Gar	ne: (54.0	1%
Deadball Rebounds: SCORE BY PERIODS	3	1 2	F								

SCORE BY PERIODS

1 2 F

Liberty
22 29 51

Notre Dame
41 31 72

OFFICIALS: Ed Hightower, Gary Prager, Brent Hampton

TECHNICALS: Liberty - Team. Notre Dame - None.

ATTENDANCE: 6,478

Notes: Notre Dame and Liberty met for the second straight season ... The Irish have been victorious each of the two times the teams have played each other ... Tyrone Nash extended his Notre Dame consecutive games played streak to 52 ... Nash's 16 points tied a career best, while his 12 free throws established a career best ... Hansbrough reached double figures for the 51st in his career and 25th time in a Notre Dame uniform with his 19-point performance ... Hansbrough's five three-pointers also tied a career best with five three pointers ... Mike Brey is 32-0 during his career in home games at Purcell Pavilion at the Joyce Center during the month of November.

GAME		NOTRE DAME	97
#4		MAINE	72
	Nove	mbor 22 2010 a Notro Damo Ind	

	170	oveniber 2	.2, 2010	Notic Daine	e, mu.						
		Purcell Pa	vilion at	the Joyce Cer	iter						
Maine	FG-A	3FG-A	FT-A	REB	PF	TP	Α	TO	BK	ST	MIN
Troy Barnies	6-12	1-2	2-4	0-5-5	0	15	2	1	1	0	33
Sean McNally	2-4	0-0	0-0	0-2-2	4	4	0	0	1	1	17
Murphy Burnatowski	1-3	1-2	0-0	0-1-1	4 5 2 1	3	1	1	0	1	18
Raheem Singleton	4-9	2-4	2-3	0-0-0	2	12	2	2	0	0	27
Gerald McLemore	7-13	2-7	0-1	0-1-1	1	16	5	1	0	1	36
Jon McAllian	1-1	0-0	1-1	0-0-0	0	3	1	0	0	0	2
Andrew Rogers	1-3	0-0	0-0	0-0-0	1	2	0	0	0	0	12
Alasdair Fraser	3-6	0-0	0-0	1-4-5	1	6	1	0	1	0	21
Malachi Peay	4-7	1-1	0-0	2-1-3	3	9	3	0	0	0	25
Mike Allison	1-4	0-0	0-0	0-0-0	2	2	1	1	0	0	9
Team				3-1-4							
Totals	30-62	7-16	5-9	6-15-21	19	72	16	6	3	3	200
Total FG%	1st Half:	15-29, 51	.7%	2nd Half: 1	5-33, 4	15.5%		Gai	me:	48.4	%
3-PT FG%	1st Half:	3-7, 42.99	%	2nd Half: 4	-9, 44.	4%		Gai	me:	43.8	%
FT %	1st Half:	1-2, 50.09	%	2nd Half: 4	-7, 57.	1%		Gai	me:	55.6	%
Deadball Rebounds:	3										
Notre Dame	FG-A	3FG-A	FT-A	REB	PF	TP	Α	то	RK	ST	MIN
Tyrone Nash	1-4	0-0	11-12	4-7-11	2	13	-5	1	0	0	29
Tim Abromaitis	8-9	4-5	6-6	0-3-3		26	3	Ö	Ő	ĭ	27
Carleton Scott	4-7	3-4	0-0	0-2-2	2	11	0	Õ	2	1	24
Scott Martin	6-8	2-3	1-2	0-5-5	2	15	3	2	0	0	28
Ben Hansbrough	2-7	1-2	6-6	2-0-2	2	11	9	3	Ö	Õ	30

T (LECO)	4 4 1 1 10	12 22 50	10/	0 111 16 4	7 20 1			-			10/
Totals	30-52	12-18	25-27	9-27-36	15	97	26	10	5	2	200
Team				1-1-2							
Jack Cooley	6-7	0-0	1-1	1-4-5	2	13	0	2	2	0	14
Mike Broghammer	0-0	0-0	0-0	0-0-0	0	0	0	1	0	0	4
Joey Brooks	0-0	0-0	0-0	0-0-0	2	0	1	1	0	0	9
Tom Knight	1-2	0-0	0-0	0-0-0	0	2	0	0	0	0	6
Alex Dragicevich	0-0	0-0	0-0	0-1-1	0	0	0	0	0	0	4
Tom Kopko	1-1	1-1	0-0	0-0-0	0	3	0	0	0	0	3
Eric Atkins	1-7	1-3	0-0	0-3-3	2	3	5	0	1	0	22
Ben Hansbrough	2-7	1-2	6-6	2-0-2	2	11	9	3	0	0	30
Scott Martin	6-8	2-3	1-2	0-5-5	2	15	3	2	0	0	28
Carleton Scott	4-7	3-4	0-0	0-2-2	1	- 11	0	0	2	1	24
Tim Abromaitis	8-9	4-5	6-6	0-3-3	2	26	3	0	0	1	27
Tyrone masn	1-4	0-0	11-12	4-/-11	2	1.5	- 3	- 1	U	U	29

1st Half: 13-22, 59.1% 1st Half: 8-11, 72.7% 1st Half: 18-20, 90.0% 2nd Half: 17-30, 56.7% 2nd Half: 4-7, 57.1% 2nd Half: 7-7, 100.0% Total FG% Game: 57.7% 3-PT FG% FT % Deadball Rebounds: 0 SCORE BY PERIODS Game: 66.7% Game: 92.6%

Name

34 38 72

Notre Dame

34 38 72

Notre Dame

52 45 97

OFFICIALS: John Gaffney, Wally Rutecki, William McCarthy

TECHNICALS: Maine - None. Notre Dame - None.

ATTENDANCE: 6,303

Notes: Notre Dame faced its first of three America East teams and improved to 12-0 all-time against teams from that Leaves. The Absorbability 30 points madeled bits ground that held 20 plus points of the against teams.

Notes: Notre Dame faced its first of three America East teams and improved to 12-0 all-time against teams from that league ... Tim Abromaitis' 26 points marked his second straight 20-lubs point outing after scoring 21 against Chicago State ... It is the third time in his career that Abromaitis has recorded back-to-back 20-point performance ... With his 13 points and 11 rebounds, Tyrone Nash registered his second straight double-double and third of his career ... Notre Dame had six players in double figures for the first time since Jan. 14, 2003 against DePaul ... Ben Hansbrough has scored in double figures in all three games and extended his double-figure scoring streak to six games dating back to the 2009-10 campaign ... Notre Dame's eight three pointers in the first half matched a season-high for three-pointers in a half ... Jack Cooley's 13 points were a career high and marked the second time this season that he has scored in double figures.



GAME		NOTRE DAME	89
#5		GEORGIA	83
	NI I O	F 0040 · O I I FL (OIIC ' CL ')	

				GEOIN	31/L					v	
	November	25, 20	10 • Orlan	do, Fla. (Old §	pice (Classic)				
	HP Fieldhou	se at th	e ESPN Wi	de World of Sp	orts (Compl	ex				
Georgia	FG-A	3FG-A	FT-A	REB	PF	TP	Α	TO	BK	ST	MIN
Chris Barnes	1-1	0-0	0-0	1-4-5	3	2	0	0	0	0	19
Jeremy Price	0-0	0-0	3-4	1-3-4	5	3	1	0	1	1	20
Travis Leslie	9-16	1-3	4-6	5-4-9	4	23	3	2	0	5	47
Dustin Ware	3-13	3-13	0-0	0-1-1	2	9	5	1	0	1	45
Gerald Robinson	7-18	2-8	0-3	2-0-2	4	16	5	3	0	0	44
Marcus Thornton	1-1	0-0	0-0	0-0-0	0	2	0	1	0	0	4
Matt Bucklin	0-0	0-0	0-0	0-0-0	0	0	0	0	0	0	0+
Donte' Williams	0-0	0-0	0-0	0-0-0	0	0	0	0	0	0	3
Connor Nolte	3-4	0-1	1-1	0-2-2	5	7	2	0	0	1	24
Sherrard Brantley	3-7	2-5	0-0	0-1-1	1	8	0	1	0	0	11
Trey Thompkins	5-13	1-4	2-6	2-8-10	3	13	3	4	3	1	33
Team				5-0-5							
Totals	32-73	9-34	10-20	16-23-39	27	83	19	12	4	9	250
	Half: 15-29, 51			10-27, 37.0%		7-17,					8.8%
	Half: 4-14, 28.			3-13, 23.1%		2-7, 2			ame	: 26	5.5%
	Half: 3-3, 100.	0%	2nd Half: 2	2-12, 16.7%	OT:	5-5, 1	0.00	% G	ame	: 50	0.0%
Deadball Rebound	ls: 4										
1											

		J.U /0 .	ziiu i iaii. Z	12, 10./ /0	OI.	J-J, I	00.0	/0 U	anne		7.0 /0
Deadball Rebounds	: 4										
Notre Dame	FG-A	3FG-A	FT-A	REB	PF	TP	Α	TO	BK	ST	MIN
Tyrone Nash	5-11	0-0	8-12	2-4-6	- 1	18	2	1	1	1	37
Tim Abromaitis	6-11	4-5	9-12	0-6-6	4	25	0	2	0	-1	46
Carleton Scott	5-12	1-6	0-0	2-9-11	5	11	3	4	0	0	38
Scott Martin	2-3	0-1	2-4	0-2-2	1	6	0	2	0	0	26
Ben Hansbrough	3-9	1-3	6-9	3-2-5	4	13	2	5	0	0	45
Eric Atkins	3-6	1-2	2-2	1-3-4	1	9	1	1	0	0	38
Joey Brooks	0-0	0-0	0-0	0-0-0	0	0	0	1	0	0	2
Jack Cooley	2-5	0-0	3-4	3-1-4	0	7	2	0	0	0	18
Team				2-2-4							
Totals	26-57	7-17	30-43	13-29-42	16	89	10	16	1	2	250
Total FG% 1st H	alf: 9-24, 32	7.5%	2nd Half: 1	1-19, 57.9%	OT:	6-14,	42.9	% G	ame	: 45	.6%
3-PT FG% 1st H	alf: 3-10, 30	0.0%	2nd Half: 2-	3, 66.7%	OT:	2-4, 5	0.0%	6 G	ame	: 41	.2%
FT % 1st H	alf: 4-8, 50.	.0%	2nd Half: 13	3-21, 61.9%	OT:	13 - 14	, 92.	9% G	ame	: 69	.8%
Deadball Rebounds	: 8,2			,							
	,										

SCORE BY PERIODS OT2

SCORE BY PERIODS

1 2 OT OT2 F
Georgia
37 25 7 14 83
Notre Dame
OFFICIALS: John Higgins, Marc Ellard, Rick Hartzell
TECHNICALS: Georgia - None. Notre Dame - None.
ATTENDANCE: 2,973
Notes: This was just the second meeting ever between the Irish and Bulldogs ... Mike Brey improved to 9-7 all-time versus teams from the SEC ... The Irish improved to 16-6 in in-season tournaments under Brey ... Notre Dame trailed at halftime for the first time this season and trailed by as many as 13 points in the second half ... The Irish used a 11-0 run to take the lead with 8:38 remaining ... The Irish improved to 6-7 all-time in overtime contests under Brey and this was the sixth double-overtime contest ... Notre Dame's last double-overtime victory was a 93-92 win over Georgetown at home on Dec. 1, 2003 ... Tim Abromatitis' 25 points marked the first time in his career that he scored 20-plus points in three consecutive games ... Tyrone Nash's 18 points marked a career high ... Carleton Scott registered his second double-double in the last three games.

GAME		NOTRE DAME	58
#7		WISCONSIN	51
	November 2	8, 2010 • Orlando, Fla. (Old Spice Classic)	

	HP Fieldho	use at the	ESPN Wi	de World of S	ports (Compl	ex				
Wisconsin	FG-A	3FG-A	FT-A	REB	PF	TP	Α	TO	BK	ST	MIN
Jon Leuer	6-16	3-7	4-4	1-4-5	1	19	1	2	0	1	38
Mike Bruesewitz	0-2	0-0	0-0	2-0-2	4	0	0	0	0	0	16
Keaton Nankivil	4-7	1-3	0-0	2-2-4	3	9	2	0	5	2	34
Jordan Taylor	6-19	2-7	0-0	0-4-4	5	14	5	1	0	0	38
Josh Gasser	0-3	0-1	0-0	0-3-3	5	0	2	0	0	0	22
Ben Brust	0-0	0-0	0-0	0-0-0	1	0	0	0	0	0	0+
Ryan Evans	1-3	0-0	0-0	1-4-5	1	2	1	0	0	0	16
Tím Jarmusz	1-4	1-4	0-0	0-1-1	1	3	1	0	0	2	21
Rob Wilson	0-1	0-1	0-0	0-3-3	0	0	2	0	0	0	9
Jared Berggren	2-2	0-0	0-0	0-1-1	1	4	0	1	0	0	6
Team				0-0-0							
Totals	20-57	7-23	4-4	6-22-28	22	51	14	4	5	5	200
Total FG%		9-31, 29.0		2nd Half: 1					ne: 3		
3-PT FG%		1-10, 10.0		2nd Half: 6				Gar	ne: 3	30.4	1%
FT %		0-0, 00.09	/o	2nd Half: 4	-4, 100	0.0%		Gar	ne:	100	.0%
Deadball Rebounds:	1,1										
Notre Dame	FG-A	3FG-A	FT-A	REB	PF	TP	Α	TO	BK	ST	MIN
Tyrone Nash	2-9	0-0	4-7	4-2-6	1	8	3	2	0	0	26

Deadhall Rehounds:	0										
FT %		5-7, 71.4	%	2nd Half: 1	5-18,	83.3%		Ga	me:	80.0	1%
3-PT FG%		3-7, 42.9		2nd Half: 1-				Ga	me:	28.6	%
Total FG%	1st Half:	7-22, 31.	8%	2nd Half: 10	0-26,	38.5%		Ga	me:	35.4	%
Totals	17-48	4-14	20-25	13-30-43	8	58	7	9	3	1	200
Team				1-2-3							
Jack Cooley	0-0	0-0	0-0	1-1-2	0	0	0	0	0	0	7
Eric Atkins	3-6	1-3	5-6	0-3-3	0	12	2	2	0	0	28
Ben Hansbrough	4-10	1-4	1-1	2-4-6	2	10	1	1	0	1	38
Scott Martin	1-4	0-0	4-5	2-5-7	0	6	1	0	0	0	27
Carleton Scott	4-8	2-5	2-2	2-5-7	3	12	0	2	3	0	38
Tim Abromaitis	3-11	0-2	4-4	1-8-9	2	10	0	2	0	0	36

SCORE BY PERIODS Wisconsin 19 32 52
Notre Dame 22 36 58
OFFICIALS: John Higgins, Rick Crawford, Mike Stephens TECHNICALS: Wisconsin - None. Notre Dame - None

TECHNICALS: Wisconsin - None. Notre Dame - None. ATTENDANCE: 3,428

Notes: Notre Dame's win against Wisconsin to claim the 2010 Old Spice Classic title was the first in-season tournament championship for the Irish since winning the BB&T Classic in 2002 The win helped Notre Dame match its best start (7-0) under Mike Brey ... The Irish and Badgers met for the 28th time and the first time since Dec. 11, 1968 ... Notre Dame now leads the all-time series 18-10 ... The Irish improved to 18-6 under Mike Brey in in-season tournaments ... Eric Atkins matched his career-high with 12 points ... Notre Dame trailed by 11 (43-32) with 10:40 to play and then closed out the game with a 26-8 run ... The Irish held the Badgers to just one field goal in the final 4:18 of the contest ... Scott and Tim Abromaitis were named to the All-Tournament Team and Abromaitis was also named the tournament's Most Valuable Player.

GAME	C-0	NOTRE DAME	57
#6		CALIFORNIA	44
	November 2	6, 2010 • Orlando, Fla. (Old Spice Classic)	

HP Fieldhouse at the ESPN Wide World of Sports Complex **3FG-A** 0-0 0-4 TO BK ST MIN 1-4-5 3-8-11 2-10 0-9 0-3 1-3 0-1 6-6 7-8 4-6 16 11 7 0-10-10 2-8 1-3 1-2 0

37 35 26 30 26 5 8 Scott Martin Ben Hansbrough 0 0 0 1 0-0-0 Fric Atkins 0 0 0-0-0 0-0-0 1-1-2 4-1-5 Joey Brooks Jack Cooley 0-0 0 0 Team 11-34-45 15 57 2nd Half: 6-22, 27.3% 2nd Half: 1-7, 14.3% 8 Totals 1-20 26-37 12 10 4 200 Total FG% 3-PT FG% 1st Half: 9-32, 28.1% 1st Half: 0-13, 00.0% Game: 27.8% Game: 5.0% Game: 70.3% 1st Half: 3-5, 60.0% 2nd Half: 23-32, 71.9% Deadball Rebounds: 4,

California	FG-A	3FG-A	FT-A	REB	PF	TP	Α	TO	BK	ST	MIN
Harper Kamp	3-10	0-0	3-4	1-6-7	4	9	1	4	1	0	27
Markhuri Sanders-Frison	1-6	0-0	1-2	0-9-9	5	3	0	0	1	0	24
Jorge Gutierrez	3-13	1-2	0-0	0-3-3	3	7	4	4	1	2	36
Gary Franklin	3-14	3-12	0-0	0-2-2	4	9	3	2	0	0	28
Allen Crabbe	3-8	2-6	2-2	2-8-10	3	10	0	1	1	0	34
Nigel Carter	0-1	0-0	0-0	0-0-0	3	0	0	0	1	0	8
Brandon Smith	1-2	0-0	0-0	0-2-2	1	2	0	2	0	1	13
Bak Bak	0-0	0-0	0-0	0-1-1	1	0	0	0	0	0	2
Richard Solomon	2-7	0-1	0-1	4-2-6	4	4	0	2	1	1	25
Emerson Murray	0-0	0-0	0-0	0-0-0	0	0	0	0	0	0	3
Team				3-1-4							
Totals	16-61	6-21	6-9	10-34-44	28	44	8	15	6	4	200
Total FG%		2-25, 8.0%		2nd Half: 1	4-36, 3	38.9%		Gar	ne:	26.2	1%
3-PT FG%		0-8, 25.0%		2nd Half: 6				Gar	ne:	28.6	%
FT %		1-2, 50.0%		2nd Half: 5	-7, 71.	4%		Gar	ne:	56.7	7%
Deadball Rebounds: 3	,1										

SCORE BY PERIODS Notre Dame 39 OFFICIALS: Mike Stuart, Mike Kitts, Antonio Petty
TECHNICALS: Notre Dame - None. California - None.
ATTENDANCE: 2,932

Notre Dame

Tyrone Nash Tim Abromaitis

Carleton Scott

ATTENDANCE: 2,932

Notes: This marked the second matchup ever between the two schools ... The only other meeting took place on Dec. 27, 1966 when the Bears defeated the Irish 69-63 in Honolulu, Hawaii ... Notre Dame now is 34-42 all-time versus teams from the Pac-10 Conference ... Notre Dame led 21-5 at the break .. The five points were the fewest allowed in a half during the Mike Brey era ... The Irish held the Bears to just 8.0 percent shooting in the first half (2-25), the lowest shooting percentage for an opponent in a half ... Notre Dame's 1-20 (5.0 percent) was the worst under head coach Brey ... The Irish finally hit a three-pointer (by Ben Hansbrough) with 2:19 left in the contest ... The only other time that the Irish made just one three-pointer was against Pittsburgh on Feb. 3, 2001 ... Tim Abromaitis' 11 rebounds marked a career-high ... Carleton Scott's 16 points and 10 rebounds marked his third double-double of the season.

GAME	2000003	NOTRE DAME	81
#8		INDIANA STATE	72
	Nove	mber 30, 2010 • Notre Dame, Ind.	

Purcell Pavilion at the Joyce Center Indiana State Carl Richard 3FG-A FT-A REB 29 37 29 0-0 1-2 3-4 6-7 0-0 0-0 0-0 0-0 2-3 0-1 2-5 0-2 0-0 ake Kelly Jake Odúm Dwayne Lathan Koang Doluony Lucas Eitel 31 13 7 2 2 8 11 000000 0 0-0 0-0 0-1 Isiah Martin 0 0 0 0 0 Steve McWhorter RJ Mahurin Aaron Carter 0-4 0-0 0 0 10-17-27 22 72 2nd Half: 13-29, 44.8% 2nd Half: 1-4, 25.0% 27-61 4-15 4 Game: 44.3% Game: 26.7% Game: 77.8% Total FG% 3-PT FG% FT % 1st Half: 14-32, 43.8% 1st Half: 3-11, 27.3% 1st Half: 2-3, 66.7% Deadball Rebounds: 1

Notre Dame	FG-A	3FG-A	FT-A	REB	PF	TP	Α	TO	BK	ST	MIN
Tyrone Nash	5-7	0-0	6-9	2-5-7	1	16	4	2	1	- 1	35
Tim Abromaitis	4-11	3-7	2-2	0-4-4	3	13	3	1	0	1	33
Carleton Scott	4-7	1-3	2-2	1-7-8	4	11	2	1	4	0	35
Scott Martin	7-12	1-4	0-1	3-2-5	2	15	2	1	0	0	29
Ben Hansbrough	8-12	4-5	4-4	0-2-2	2	24	5	4	0	1	33
Eric Atkins	0-3	0-1	0-0	1-2-3	2	0	4	3	0	1	23
Joey Brooks	0-0	0-0	2-4	0-3-3	1	2	1	0	0	0	11
Jack Cooley	0-0	0-0	0-0	0-0-0	1	0	0	0	0	0	1
Team				2-2-4							
Totals	28-52	9-20	16-22	9-27-36	16	81	21	12	5	4	200
Total FG%		13-27, 48		2nd Half: 1	5-25, 6	0.0%		Gai	me:	53.8	3%
3-PT FG%	1st Half:	5-11, 45.5	5%	2nd Half: 4	-9, 44.	4%		Gai	me:	45.0)%
FT %		7-8, 87.59		2nd Half: 9				Gai	me:	72.7	7%
Deadhall Rehounds: 4	4	,			,						

39 43 33 72 81 Notre Dame 38 OFFICIALS: Tim Higgins, Mike Roberts, Jamie Luckie IECHNICALS: Indiana State - None. Notre Dame - None. ATTENDANCE: 7,080

SCORE BY PERIODS

ATTENDANCE: 7,080
Notes: Notre Dame's 8-0 start is the best ever under Irish head coach Mike Brey and best since the 1973-74 campaign when that squad began the season 12-0 ... Ben Hansbrough's 24 points were a career high ... Scott Martin matched his season high with his 15-point performance ... All five of Notre Dame's starters were in double figures... It marked the second time this season that the Irish had all five of their starters in double figures and the fifth time with five double-figure scorers ... Carleton Scott tied a career-high with four blocked shots ... Notre Dame dished off 20-plus assists for the fourth time this season ... The trish's 60.0 percent (15-25) field goal percentage in the second half was highest field goal percentage in the second half this season ... The matchup was just the second-ever between the Irish and the Sycamores.



GAME 58 NOTRE DAME #9 **KENTUCKY**

December 8, 2010 • Louisville, Ky. (SEC/BIG EAST Invitational) Freedom Hall Notre Dame 3FG-A TP TO BK ST MIN FT-A REB Tyrone Nash Tim Abromaitis Carleton Scott Scott Martin 0-0 0-4 1-1-2 1-7-8 0 31 31 27 38 31 4 13 4-11 3-8 7-15 0-4 0-0 10 7 21 0 0 3 2-3 0-0 2-3 4-6 0-0 0 0 0 0 0 Ben Hansbrough 0-0-0 Eric Atkins Joey Brooks Jack Cooley 0-2 0-0 0 0 0 0-0-0 1-4-5 1-0-1 2-3 0-0 0-2 10-24-34 19 58 2nd Half: 6-30, 20.0% 2nd Half: 1-13, 7.7% 10 3 2 200 Game: 36.4% 20-55 12-20 13 Total FG% 3-PT FG% 1st Half: 14-25, 56.0% 1st Half: 5-10, 50.0% Game: 26.1% 1st Half: 7-10, 70.0% 2nd Half: 5-10, 50.0% Game: 60.0% Deadball Rebounds: 4

Kentucky	FG-A	3FG-A	FT-A	REB	PF	TP	Α	TO	BK	ST	MIN
Terrence Jones	9-18	2-5	7-10	2-15-17	0	27	3	1	2	1	38
Josh Harrellson	0-2	0-0	0-0	4-5-9	2	0	0	1	0	1	20
Darius Miller	1-5	1-2	4-6	2-3-5	3	7	2	2	0	0	37
Brandon Knight	7-17	2-6	4-4	1-3-4	4	20	5	2	0	1	39
DeAndre Liggins	2-4	2-4	0-0	1-0-1	2	6	0	3	0	0	26
Stacey Poole	1-1	1-1	0-0	1-0-1	0	3	0	0	0	0	2
Jon Hood	1-2	1-1	0-0	0-0-0	2	3	0	0	0	0	4
Doron Lamb	2-8	0-5	2-2	0-2-2	3	6	1	0	0	0	25
Eloy Vargas	0-0	0-0	0-0	0-1-1	0	0	0	0	0	1	9
Team				2-0-2							
Totals	23-57	9-24	17-22	13-29-42	16	72	11	9	2	4	200
Total FG%	1st Half:	15-30, 50	0.0%	2nd Half: 8	-27, 29	9.6%		Gai	ne:	40.4	1%
3-PT FG%	1st Half:	4-9, 44.4	%	2nd Half: 5	-15, 33	3.3%		Gai	ne:	37.5	5%
FT %		6-8 75.0		2nd Half: 1				Gai	ne:	77 3	1%

Deadball Rebounds: 2

Notre Dame 40 18 58 72

Notre Dame
40 18 58
Kentucky
40 32 72
OFFICHALS: John Cahill, Tony Greene, Jamie Luckie
TECHNICALS: Notre Dame - None. Kentucky - None.
ATTENDANCE: 17,404
Notes: Notre Dame made its first-ever appearance in the SEC/BIG EAST Invitational ... The Irish
lost at Freedom Hall for the 11th straight time and have not won there since Jan. 31, 1988 ... Notre
Dame fell to 18-42 all-time against Kentucky ... The 18 second-half points scored by the Irish
matched the fewest ever in a second half under Mike Brey ... Notre Dame's 20.0 field goal shooting
percentage was the lowest ever in the second half by an Irish team under Brey ... The Irish were
outrebounded for the first time this season ... Ben Hansbrough topped the 20-plus point mark for the
fourth time in 2010-11 and 11th time during his career ... Carleton Scott netted double figures for the
seventh consecutive game, the longest double-figure scoring streak of his career.

GAME			N	OTRE	DAN	1E			Т	88	3
#11		<u> </u>	S	TONY B	ROC	OK			T	62	\neg
	D	ecember 1	9, 2010	Notre Dam	e, Ind.						
		Purcell Pa	vilion at	he Joyce Ce	nter						
Stony Brook	FG-A	3FG-A	FT-A	REB	PF	TP	Α	TO	BK	ST M	IN
Danny Carter	1-2	0-1	0-0	2-3-5	1	2	1	2	0		19
Al Rapier	1-5	0-0	0-0	1-2-3	3	2	2	3	0		19
Anthony Mayo	3-7	0-0	0-0	1-3-4	2	6	0	0	1		20
Bryan Óougher	1-9	1-4	0-0	0-0-0	0	3	0	1	0		25
Marcus Rouse	6-11	2-4	1-2	1-2-3	2	15	2	0	0	1 2	26
Preve Prebove	1-3	0-0	2-2	1-3-4	1	4	4	0	1	0 1	16
Anthony Jackson	5-8	2-5	0-0	1-2-3	3	12	1	1	0	1 1	15
Dave Coley	5-13	1-2	0-0	0-4-4	1	11	0	1	0	0 2	24
Leonard Haves	0-0	0-0	0-0	0-1-1	1	0	1	0	0	0	4
Aric McAlister	1-2	0-0	0-0	1-0-1	2	2	0	0	0	1 1	13
Dallis Joyner	2-9	0-0	1-4	2-0-2	1	5	0	0	0	0 1	19
Team				1-0-1							
Totals	26-69	6-16	4-8	12-21-33	17	62	11	8	2	5 2	00 l
Total FG%		12-33, 36		2nd Half:				Ğaı	ne: :	37.7%	,
3-PT FG%		3-6, 50.09		2nd Half: 3						37.5%	
FT %		1-2, 50.09		2nd Half:						50.0%	
Deadball Rebounds:		,			,						
Notre Dame	FG-A	3FG-A	FT-A	REB	PF	TP	<u>A</u>	TO		ST M	
Tyrone Nash	1-4	0-0	2-2	1-5-6	2	4	2	2	2		26
Tim Abromaitis	8-13	2-5	4-5	2-6-8	0	22	3	2	2		31
Carleton Scott	8-8	4-4	0-0	2-2-4	0	20	5	1	0		26
Scott Martin	4-6	1-1	0-0	1-5-6	1	9	3	0	0		21
Ben Hansbrough	4-14	2-7	4-4	0-4-4	2	14	8	0	0		28
Eric Atkins	1-3	0-1	0-0	0-3-3	2	2	5	2	0		29
Tom Kopko	0-0	0-0	0-0	0-0-0	0	0	1	0	0		2
Alex Dragicevich	0-0	0-0	0-0	0-0-0	0	0	0	0	0		4
Tom Knight	0-2	0-0	0-0	0-1-1	0	0	0	0	0		4
Joey Brooks	3-5	0-0	0-0	0-2-2	2	6	1	2	0		10
Mike Broghammer	2-4	0-0	0-0	0-0-0	0	4	0	0	0	0	9
Jack Cooley	3-4	0-0	1-1	1-2-3	1	7	0	0	1	0 1	10
Team '											- 1
Totals	34-63	9-18	11-12	9-33-42	10	88	28	9	5	4 2	00 l
Total FG%	1st Half:	15-31, 48	.4%	2nd Half:	9-32, 5	9.4%		Gai	ne:	54.0%	, I

1st Half: 4-11, 36.4% 1st Half: 7-8, 87.5% 2nd Half: 5-7, 71.4% 2nd Half: 4-4, 100.0% Game: 50.0% Game: 91.7% 3-PT FG% FT % Deadball Rebounds: 0

SCORE BY PERIODS Stony Brook 28 41 34 47 Notre Dame 88

OFFICIALS: Ed Corbett, Les Jones, Lamar Simpson TECHNICALS: Stony Brook - None, Notre Dame - None ATTENDANCE: 6,211

ATTENDANCE: 6,211

Notes: Carleton Scott topped the 20-point mark for the second straight game and second time in his career as he extended his current double-figure scoring streak to a personal best nine consecutive games ... With his eight-for-eight performance from the field, Scott equaled the best field goal percentage by an Irish player since Torin Francis hit on all eight of his field goal attempts against Manyland on Dec. 7, 2002 ... His five assists also marked a career best ... Ben Hansbrough has tallied athree-point field in 15 consecutive games ... Notre Dame dished off 20-plus assists for the fifth time this season and the 28 assists were the second-highest total of the season ... Tim hormaitis reached double figures for the ninth time and the 41 first-half points marked the seventh time this season that the Irish had netted 40-plus point in the first half ... Notre Dame has outrebounded 10 of its 11 opponents.

GAME			N	OTRE I	DA۸	ΛE				8	3
#10	NPZACE	A		GONZ	AGA				T	7	<u>9</u>
	Do	ecember 1		Notre Dame							
				the Joyce Cen							
Gonzaga	FG-A	3FG-A	FT-A	REB	PF	TP	A	TO			MII
Elias Harris	6-9	1-2	6-6	1-4-5	5	19	4	2	1	1	24
Mathis Monninghoff	1-2	1-1	0-0	0-1-1	1	3	1	0	0	0	13
Robert Sacre	8-13	0-0	0-0	1-5-6	5 5 5	16	1	2	2	0	36
Demetri Goodson	0-4	0-1	0-0	1-0-1	5	0	4	0	0	1	25
Steven Gray	6-13	5-10	1-2	0-2-2	5	18	8	1	0	0	37
Marquise Ćarter	2-5	0-1	1-2	0-0-0	1	5	1	0	0	- 1	14
Mangisto Arop	5-6	4-5	2-2	0-5-5	2	16	0	3	0	0	32
David Stockton	0-0	0-0	0-0	0-0-0	0	0	0	0	0	0	0+
Kelly Olynyk	0-2	0-0	0-0	0-1-1	1	0	1	0	0	0	11
Michael Hart	0-0	0-0	0-0	0-0-0	0	0	0	0	0	0	1
Sam Dower	1-1	0-0	0-0	0-0-0	2	2	0	1	0	0	7
Team				2-4-6							
Totals	29-55	11-20	10-12	5-22-27	27	79	20	9	3	3	200
Total FG%		14-26, 53		2nd Half: 1					ne: !		
3-PT FG%	1st Half.	E 0 EE 69	.0 /0	2nd Half: 6	11 5/	1 50/			ne:		
FT %	1st Half.	5-9, 55.6° 4-4, 100.0	/0 70/	2nd Half: 6	9 75	1.3 /0 N0/			ne:		
Deadball Rebounds:	15t Hall.	T-T, 100.0	3 70	ziid Haii. 0	-0, 73.	0 /0		Gai	ne.	JJ.J	70
Notre Dame	FG-A	3FG-A	FT-A	REB	PF	TP	Α	то	DΙ	ст	MIN
Tyrone Nash	1-2	0-0	1-1	0-1-1	4	3	5	1	0	1	24
Tim Abromaitis	7-13	4-6	3-3	2-6-8	1	21		i	0	0	39
	6-9	3-5	3-3 8-9	1-3-4	i	23	4 2 2 3	i	1	0	21
Carleton Scott							2				
Scott Martin	3-6	2-3	1-2	1-2-3	4	9	2	3	0	0	35
Ben Hansbrough	3-7	1-2	6-9	0-3-3	2	13	3	2	0	1	36
Eric Atkins	3-9	1-4	5-10	1-6-7	2	12	3	0	0	-1	34
Joey Brooks	0-0	0-0	0-2	0-0-0	0	0	0	0	0	- 1	1
Mike Broghammer	0-0	0-0	0-0	0-0-0	0	0	0	0	0	0	1
Jack Cooley	1-2	0-0	0-0	1-0-1	3	2	0	0	1	2	9
Team '				0-1-1							
Totals	24-48	11-20	24-36	6-22-28	17	83	19	8	2	6	200
Total FG%	1st Half:	14-27 51	9%	2nd Half: 1	0-21 4	17.6%		Ğar	ne:	50.0	1%
3-PT FG%	1st Half	6-11, 54.	5%	2nd Half: 5					ne:		
FT %	1st Half	9-14, 64.	3%	2nd Half: 1					ne:		
Deadball Rebounds: 8		J-14, 04	70	Ziiu Haii. I	J.22, C	10.2 /0		Gai	iic.	50.7	/0
SCORE BY PERIODS		1 2	F								
Gonzaga		37 42									
Notre Dame		43 40									

Notre Dame 43 40 83
OFFICIALS: John Cahill, Karl Hess, Jeff Clark
TECHNICALS: Gonzaga - Sam Dower. Notre Dame - Jack Cooley.
ATTENDANCE: 8,570
Notes: Notre Dame is off to a 9-1 start for the second straight year ... This was the first-ever meeting between the Irish and the Zags ... Carleton Scott's 23 points marked a career-high and was the first time in his career with 20-plus points ... Scott's current eight-game double-figure scoring streak is the longest of his career and his three three-pointers matched his career high ... He also became the third different Irish player to score 20-plus points in a game ... Tim Abromatis' 21 points marked the fourth 20-plus point outing of the season ... Eric Atkins matched his career high his 12-point effort and reached double figures for the fourth time while his seven rebounds marked a personal best ... Notre Dame's 11 three-pointers marked the fourth time this season the Irish had 10-plus three-pointers in a game. three-pointers in a game.

GAME [1	ME	B	N	OTRE I	DA۸	1E				9	3
#12	The second			UME	BC				Τ	5	3
				Notre Dame	,						
				the Joyce Cer							
UMBC	FG-A	3FG-A	FT-A	REB	PF	TP	A		<u>BK</u>		MIN
Adrian Satchell	1-6	0-0	1-2	3-6-9	3	3	1	3	0	1	23
Justin Fry	2-5	0-0	0-0	0-0-0	3	4	1	2	0	0	14
Bakari Smith	1-2	0-0	0-0	2-3-5	2	2	0	1	0	2	20
Chris De La Rosa	7-14	1-3	0-0	0-5-5	2	15	3	2	0	2	37
Travis King	2-8	0-5	0-0	1-2-3	0	4	1	0	0	2	23
Jamar Wertz	4-6	2-4	1-2	1-1-2	1	11	2	1	0	0	19
Chase Plummer	4-6	0-0	0-0	1-4-5	3	8	0	3	0	0	18
Matt Conway	1-2	1-2	0-0	0-0-0	0	3	0	0	0	0	5
Brian Neller	0-8	0-7	0-0	0-0-0	1	0	2	0	0	1	20
Jake Wasco	0-3	0-0	0-0	1-1-2	0	0	1	0	0	0	5
Laurence Jolicoeur	0-5	0-1	3-4	0-0-0	2	3	2	1	1	0	16
Team				1-0-1							
Totals	22-65	4-22	5-8	10-22-32	17	53	13	13	1	8	200
Total FG%	1st Half: 1	13-29, 44	.8%	2nd Half: 9	-36, 25	.0%		Gan	ne: 3	33.89	%
3-PT FG%	1st Half: 2	2-8, 25.09	6	2nd Half: 2	-14, 14	1.3%		Gan	ne: 1	18.29	%
FT %	1st Half:			2nd Half: 4				Gan			
Deadball Rebounds:	2	-,			-,						
Notre Dame	FG-A	3FG-A	FT-A	REB	PF	TP	Α	то		ST	
Tyrone Nash	1-3	0-0	5-6	2-5-7	1	7	1	0	0	0	22
Tim Abromaitis	7-12	3-7	4-5	4-7-11	0	21	2	3	2	2	26
Carleton Scott	4-7	2-4	2-2	0-4-4	0	12	6	1	3	1	22
Scott Martin	6-10	3-5	0-0	1-2-3	1	15	0	1	0	0	21
Ben Hansbrough	3-9	1-6	3-4	1-2-3	1	10	3	2	0	2	23
Eric Atkins	4-8	1-3	0-0	2-3-5	Ó	9	4	0	Õ	1	22
Tom Kopko	0-1	0-1	0-0	0-0-0	Õ	Õ	1	Õ	Õ	Ò	3
Alex Dragicevich	0-3	0-2	1-2	2-0-2	ő	ĭ	i	Õ	ŏ	ŏ	11
Tom Knight	3-5	0-0	1-1	2-3-5	ő	ż	ò	Õ	ĭ	ŏ	9
Joev Brooks	0-4	0-1	0-0	1-3-4	1	Ó	3	3	ò	0	17
Mike Broghammer	1-4	0-0	1-2	1-2-3	i	3	1	ő	ő	0	11
Jack Cooley	3-3	0-0	2-2	3-1-4	3	8	Ó	0	ő	0	13
Team	3-3	0-0	2-2	0-2-2	,	U	U	U	U	U	13
Totals	32-69	10-29	19-24	19-34-53	8	93	22	10	6	6	200
Total FG%	1st Half: 1			2nd Half: 1				Gan			
3-PT FG%	1st Half:			2nd Half: 3				Gan			
FT %	1st Half: 7			2nd Half: 1				Gan			
Deadball Rebounds:		-3, //.07	0	∠nu ⊓all:	Z-13, C	0.0%		Gall	ie: /	9.2	/0
		1 2	F								
SCORE BY PERIODS											
UMBC		29 24									
Notre Dame		48 45									
OFFICIALS: Brian O				ugns							
TECHNICALS: UMB	L - None, No	otre Dame	e - None								

TECHNICALS: UMBC - None, Notre Dame - None
ATTENDANCE: 6,265
Notes: Tim Abromatits registered his third career double-double and registered his third consecutive
20-plus point outing ... It marked the second time in 2010-11 that he scored 20 or more points
in three straight games ... Notre Dame eclipsed the 90-point mark for the fourth time ... The Irish
improved to 11-1 for the first time since the 2006-07 campaign ... Carleton Scott registered double
figure points in a career-best 12 straight games ... Scott Martin matched his season-high with 15
points ... The Irish registered their second 40-point win of the season ... Notre Dame outrebounded
an opponent for the 11th time on the season ... The Irish defeated their third America East foe of the
season and improved to 14-0 all-time against teams from that conference.



GAME		NOTRE DAME	69
#13	9	GEORGETOWN	55

December 29, 2010 • Notre Dame, Ind.											
		Purcell Pa	vilion at	the Joyce Cen	ter						
Georgetown	FG-A	3FG-A	FT-A	REB	PF	TP	Α	TO	BK	ST	MIN
Hollis Thompson	2-4	0-2	0-0	1-5-6	2	4	0	3	0	1	19
Julian Vaughn	2-4	0-0	0-0	0-3-3	4	4	2	0	2	0	17
Chris Wright	1-9	0-5	1-3	0-1-1	4	3	6	3	0	0	34
Austin Freeman	9-16	1-4	2-4	1-2-3	3	21	3	4	0	1	36
Jason Clark	3-9	2-8	0-0	1-4-5	1	8	2	2	0	3	35
Markel Starks	0-0	0-0	0-0	0-0-0	0	0	0	0	0	0	1
Vee Sanford	2-4	0-1	2-2	2-2-4	2	6	0	0	1	0	12
Henry Sims	2-5	0-1	0-0	2-5-7	4	4	2	1	2	1	23
Jerrelle Benimon	0-0	0-0	0-0	1-1-2	2	0	0	0	1	0	10
Nate Lubick	2-3	1-1	0-0	0-0-0	2	5	1	1	0	0	13
Team				2-0-2				1			
Totals	23-54	4-22	5-9	10-23-33	24	55	16	15	6	6	200
Total FG%	1st Half:	10-28, 35	.7%	2nd Half: 13				Gar	ne: 4	12.6	%
3-PT FG%		3-13, 23.1		2nd Half: 1-				Gar	ne:	18.2	%
FT %		3-7, 42.99	%	2nd Half: 2-	-2,100	0.0%		Gar	ne: 5	55.6	%
Deadball Rebounds: 1											

1											
Notre Dame	FG-A	3FG-A	FT-A	REB	PF	TP	Α	TO	BK	ST	MIN
Tyrone Nash	5-11	0-0	5-6	6-4-10	2	15	3	2	1	0	33
Tim Abromaitis	6-12	5-7	3-3	1-3-4	1	20	1	3	0	1	39
Carleton Scott	0-6	0-4	4-4	0-7-7	2	4	4	1	2	2	37
Scott Martin	5-9	1-1	0-4	0-3-3	1	11	1	1	0	1	30
Ben Hansbrough	3-11	1-3	10-10	3-3-6	3	17	3	2	0	2	37
Eric Atkins	0-2	0-1	0-0	0-1-1	4	0	2	1	0	0	19
Jack Cooley	1-1	0-0	0-0	1-0-1	0	2	0	0	0	0	5
Team				0-3-3				1			
Totals	20-52	7-16	22-27	11-24-35	13	69	14	11	3	6	200
Total FG%		10-27, 37		2nd Half: 1				Gai	ne:	38.5	%
3-PT FG%		3-8, 37.59		2nd Half: 4				Gai	ne:	43.8	%
FT %		11-14, 78	.6%	2nd Half: 1	1-13, 8	34.6%		Gai	ne: 8	81.5	%
Deadball Rebounds:	3										

Georgetown 1 26 29 55
Notre Dame 26 29 55
OFFICIALS: Pat Driscoll, Mike Roberts, Karl Hess
TECHNICALS: Georgetown - None, Notre Dame - None
ATTENDANCE: 9,149
Notes: With the wife state of the state of SCORE BY PERIODS

ATTENDANCE: 9,149

Notes: With the win, the Irish earned their third consecutive win over Georgetown ... It was first win over a top-10 team since a 70-68 win against No. 8 West Virginia on Jan. 9, 2010 ... Notre Dame is off to a 12-1 start for the first time since the 2006-07 campaign ... The Irish are now 10-6 all-time in BIG EAST openers, 7-4 under Mike Brey and have won five league openers ... Notre Dame is now 18-3 in its last 21 games ... Tim Abromaits scored 20-plus points for the fourth straight game (a first in his career) and seventh time this season ... His five three-pointers matched a career high ... Tyrone Nash notched his third double-double ... Ben Hansbrough netted double figures for the 12th time this season and seventh straight contest ... He also has made a three pointer in a teambest 17 consecutive games ... Carleton Scott had his 10-game (personal best) double-figure scoring streak snapped ... Scott Martin reached double figures for the fifth time this season and second consecutive contest ... The 55 points were the second fewest Notre Dame has allowed in the series with the Hoyas ... The Irish started 1-4 from the line, but finished the game by hitting 21 of their last 23 attempts, including a string of 17 consecutive free throws.

	0 0		
GAME	Chicalon	NOTRE DAME	73
#15	THE SERVICE	CONNECTICUT	70
	lan	uary 4, 2011 • Notre Dame, Ind.	

S.R.											<u>U</u>		
	J	anuary 4	, 2011 • N	Notre Dame, I	nd.								
		Purcell Pa	avilion at	the Joyce Cen	ter								
Connecticut	FG-A	3FG-A	FT-A	REB	PF	TP	Α	TO			MIN		
Roscoe Smith	5-8	0-1	1-2	1-3-4	2	11	0	0	1	0	32		
Alex Oriakhi	0-3	0-0	0-0	0-6-6	5	0	2	3	2	0	23		
Charles Okwandu	1-2	0-0	0-0	0-1-1	2	2	1		1	1	17		
Jeremy Lamb	3-5	2-3	0-0	3-1-4	5 2 2 4	8	0	1	0	0	20		
Kemba Walker	8-23	0-5	3-3	0-7-7		19	5	3	1	3	37		
Donnell Beverly	0-0	0-0	0-0	0-1-1	0	0	1	0	0	0	8		
Jamal Coombs-McE		1-2	0-0	2-2-4	2	9	0	1	0	0	17		
Niels Giffey	1-4	1-3	0-0	0-0-0	0	3	2	0	0	1	10		
Tyler Olander	0-1	0-0	0-0	1-1-2	3	0		1	0	0	8		
Shabazz Napier	4-6	3-4	7-7	1-1-2	3	18	5	3	1	1	28		
Team				2-0-2									
Totals	26-59	7-18	11-12	10-23-33	23	70	16	12	6	6	200		
Total FG%	1st Half:			2nd Half: 1-				Gai	ne:	44.1	%		
3-PT FG%	1st Half:	3-8, 37.5	%	2nd Half: 4-10, 40.0% Game						38.9	9%		
FT %	1st Half:	3-4, 75.0	%	2nd Half: 8-	Gai	ne:	91.7	7%					
Deadball Rebound	ls: 0												
Notre Dame	FG-A	3FG-A	FT-A	REB	PF	TP	Α	то	BK	ST	MIN		
Tyrone Nash	3-8	0-0	5-6	3-4-7	4	11	3	1	3	0	26		
Tim Abromaitis	6-9	3-5	4-10	1-6-7	2	19	1	3	1	2	39		
Eric Atkins	2-6	1-2	2-5	0-1-1	2 2 4	7	5	0	0	3	39		
Scott Martin	4-12	2-6	3-4	1-2-3		13	2	2	1	0	31		
Ben Hansbrough	7-16	2-6	5-6	2-3-5	2	21	4	2	0	1	40		
Joey Brooks	0-0	0-0	0-0	0-0-0	1	0	0	0	0	0	7		
Jack Cooley	1-2	0-0	0-0	2-4-6	2	2	0	0	0	1	18		
Team				3-4-7									
Totals	23-53	8-19	19-31	12-24-36	17	73	15	8	5	7	200		
Total FG%	1st Half:	12-29, 41	.4%	2nd Half: 11-24, 45.8% Game					ne:	e: 43.4%			

Ben Hansbrough	7-16	2-6	5-6	2-3-5	2	21	4	2	0	1	40
Joev Brooks	0-0	0-0	0-0	0-0-0	1	0	0	0	0	0	7
Jack Cooley	1-2	0-0	0-0	2-4-6	2	2	0	0	0	1	18
Team '				3-4-7							
Totals	23-53	8-19	19-31	12-24-36	17	73	15	8	5	7	200
Total FG%	1st Half:	12-29, 4	1.4%	2nd Half: 1	1-24, 4	45.8%		Ga	me:	43.4	%
3-PT FG%	1st Half:	7-14, 50	0.0%	2nd Half: 1				Gai	me:	42.1	%
FT %	1st Half:	7-12, 58	3.3%	2nd Half: 1	2-19, 6	63.2%		Gai	me:	61.3	%
Deadball Rebounds: 3											
I											
SCORE BY PERIODS		1	2 F								

SCORE BY PERIODS

1 2 F
Connecticut
30 40 70
Notre Dame
38 35 73
OFFICIALS: Tim Higgins, James Breeding, Mike Roberts
TECHNICALS: Connecticut - None, Notre Dame - None
ATTENDANCE: 7,291
Notes: Mike Brey earned his 100th BIG EAST career regular-season victory and is one of only six coaches in league history with 100 regular-season wins ... This was the seventh time in the last eight games where the final outcome was decided by nine or fewer points and was the Irish's closest win in the series since a 68-66 win at home on Feb. 12, 2000 (also the closest win this season) ... Notre Dame was facing its third straight top-10 opponent ... The Irish had not faced three consecutive top-10 opponents since the 2002-03 campaign ... The back-to-back home wins against Georgetown and Connecticut were the first against top-10 teams for a Notre Dame team since the 1960-61 season ... Tim Abromatitis reached double figures for 13th time in 2010-11 ... Ben Hansbrough scored in double figures for the ninth straight game and 14th time this season ... His 21 points marked the fifth time that he has netted 20-plus points in a game (12th time in his career and eighth time at Notre Dame). ... Scott Martin scored in double figures for the forth straight game ... Tyrone Nash scored in double figures for the eighth time this season ... The game marked the 10th time this season that Notre Dame has had at least four players in double figures ... Notre Dame is 10-0 at home this season.

GAME			N	OTRE I	DA۸	ΛE				58
#14				SYRAC	USE	•				70
		January		Syracuse, N.	Y.					
			Carrier							
Notre Dame	FG-A	3FG-A	FT-A	REB	PF	TP	Α	TO		ST MIN
Tyrone Nash	2-4	0-0	1-2	3-3-6	1	5	1	1	1	0 36
Tim Abromaitis	6-15	3-6	0-1	3-4-7	3	15	2	4	0	1 38
Carleton Scott	4-5	1-2	0-0	0-0-0	3	9	2	2	0	0 25
Scott Martin	3-9	0-2	4-4	1-6-7	2 2	10	6	5	1	1 34
Ben Hasbrough	5-13	2-8	0-0	0-3-3	2	12	5	0	0	2 37
Eric Atkins	1-5	1-3	0-0	1-0-1	2	3	2	2	0	2 16
Tom Knight	0-0	0-0	0-0	0-0-0	0	0	0	0	0	0 0+
Joey Brooks	0-0	0-0	0-0	0-0-0	0	0	0	0	0	0 1
Mike Broghammer	0-0	0-0	0-0	0-0-0	0	0	0	0	0	0 1
Jack Cooley	2-3	0-0	0-0	1-1-2	2	4	0	0	1	0 12
Team				2-0-2				1		
Totals	23-54	7-21	5-7	11-17-28	15	58	18	15	3	6 200
Total FG%	1st Half:		3.3%	2nd Half: 1		41.7%		Gan	ne: 4	42.6%
3-PT FG%	1st Half:			2nd Half: 3						33.3%
FT %	1st Half:			2nd Half: 2						71.4%
Deadball Rebound		,	, -		_,					
Syracuse	FG-A	3FG-A	FT-A	REB	PF	TP	Α	TO	BK	ST MIN
Rick Jackson	4-9	0-0	4-8	4-1-5	1	12	3	2	6	1 36
Kris Joseph	8-17	2-5	0-0	1-7-8	2	18	0	2	0	2 39
Fab Melo	0-1	0-0	0-0	1-0-1	1	0	0	1	0	1 7
Scoop Jardine	5-9	1-4	4-6	0-2-2	2	15	9	5	0	1 36
Brandon Triche	3-6	0-2	0-0	3-1-4	0	6	0	1	0	0 18
Dion Waiters	2-7	0-2	1-1	0-3-3	3	5	2	Ó	Õ	2 26
C.I. Fair	1-1	0-0	0-0	1-2-3	Ö	2	0	Õ	Õ	0 4
Baye Moussa Keita		0-0	0-0	0-1-1	ĭ	0	Õ	ő	ŏ	0 11
lames Southerland		2-4	0-0	1-2-3	2	12	1	ő	1	3 23
Team	3,	- '	0 0	4-2-6	-	12		0		3 23
Totals	28-57	5-17	9-15	15-21-36	12	70	15	11	7	10 200
Total FG%	1st Half: 1			2nd Half: 1						49.1%
3-PT FG%	1st Half: 2			2nd Half: 3						29.4%
FT %	1st Half: 6	10 60	O9/	2nd Half: 3						50.0%
Deadball Rebound)-10, 00.	U /6	Ziiu Haii. 3	-5, 60.	.0 /0		Gai	ne.	30.0 /6
SCORE BY PERIOI		1 2								
Notre Dame		33 2.								
Georgetown		34 3								
OFFICIALS: John C	.anıll, Mike Ea	des, Mic	nael Steph	iens						
TECHNICALS: Not		ne, Syrac	use - Non	e						
ATTENDANCE: 23	,058									

Notes: Notre Dame played its second top-10 team for the second consecutive game Notes: Notre Dame played its second top-10 team for the second consecutive game ... The Irish lost its third straight to the Orange and fell to 3-9 all-time at the Carrier Dome ... Mike Brey is now 5-12 all-time against Syracuse ... Tim Abromaitis had his four-game 20-plus point streak snapped ... Notre Dame's 15 turnovers were the second most this season ... The Orange's 49.1 percent field goal percentage was the best against the Irish to date ... Notre Dame was outrebounded for just the second time this season ... Syracuse's 10 steals were the most by an Irish opponent ... Scott Martin notched double figures for a season-high third consecutive contest ... Notre Dame's

five three throv	ws made and se	ven attempted were both season lows.	anes
GAME	4	NOTRE DAME	76
#16		ST. JOHN'S	61
	lan	uary 8, 2011 • Notre Dame, Ind	

Purcell Pavilion at the Joyce Center												
St. John's	FG-A	3FG-A	FT-A	REB	PF	TP	Α	TO	BK	ST	MIN	
Dwayne Polee II	5-8	0-1	2-3	3-3-6	4	12	1	2	1	-1	31	
Dele Coker	1-3	0-0	1-2	0-0-0	1	3	0	0	0	0	11	
Justin Brownlee	7-18	1-4	2-2	2-5-7	3	17	1	1	0	- 1	34	
D.J. Kennedy	2-7	0-2	4-4	2-4-6	4	8	0	2	1	0	25	
Dwight Hardy	2-5	0-1	4-4	0-0-0	2	8	2	4	0	2	31	
Malik Boothe	1-1	0-0	2-2	0-1-1	4	4	3	1	0	- 1	14	
Sean Evans	0-2	0-0	0-0	1-0-1	0	0	0	0	0	0	3	
Paris Horne	3-7	1-3	2-2	0-3-3	2	9	2	2	0	- 1	29	
Justin Burrell	0-3	0-0	0-0	1-2-3	2	0	0	2	1	0	16	
Malik Stith	0-1	0-0	0-0	0-1-1	0	0	0	1	0	0	6	
Team				0-3-3								
Totals	21-55	2-11	17-19	9-22-31	22	61	9	15	3	6	200	
Total FG%	1st Half:	10-27, 37	.0%	2nd Half: 1	1-28, 3	9.3%		Gai	ne:	38.2	2%	
3-PT FG%	1st Half:	2-7, 28.69	%	2nd Half: 0	-4, 00.	0%		Gai	ne:	18.2	2%	
FT %	1st Half:	3-4, 75.09	%	2nd Half: 1	4-15, 9	3.3%		Gai	ne:	89.5	5%	
Deadball Rebounds:	0				,							
Notre Dame	FG-A	3FG-A	FT-A	REB	PF	TP	Α	то	BK	ST	MIN	
Tyrone Nash	3-5	0-0	2-2	1-1-2	5	8	1	5	1	- 1	23	
Tim Abromoitic	4.0	2.5	2.2	1 0 0	2	10	4	2	Ω	- 1	20	

Tyrone Nash	3-5	0-0	2-2	1-1-2	5	8	1	5	1	1	23
Tim Abromaitis	4-9	2-5	2-2	1-8-9	3	12	4	2	0	1	39
Eric Atkins	3-6	2-4	0-0	0-0-0	4	8	4	3	0	0	39
Scott Martin	5-11	0-4	2-3	1-7-8	1	12	3	0	0	0	35
Ben Hansbrough	8-15	4-9	6-6	0-4-4	4	26	3	2	0	4	37
Joey Brooks	0-0	0-0	5-8	0-1-1	1	5	0	1	0	0	9
Jack Cooley	2-3	0-0	1-2	1-5-6	2	5	0	1	1	1	18
Team '				2-1-3				1			
Totals	25-49	8-22	18-23	6-27-33	20	76	15	15	2	7	200
Total FG%	1st Half:	13-24, 54	1.2%	2nd Half: 1	2-25, 4	18.0%		Gar	ne:	51.0)%
3-PT FG%	1st Half:	7-12, 58.	3%	2nd Half: 1	-10, 10	0.0%		Gar	ne:	36.4	1%
FT %		11-15, 73	3.3%	2nd Half: 7	-8, 87.	5%		Gar	ne:	78.3	%
Deadball Rebounds: 1											

SCORE BY PERIODS SCORE BY PERIODS 1 2 F St. John's 25 36 61 Notre Dame 44 32 76 OFFICIALS: Evon Burroughs, Brian O'Connell, John Gaffney TECHNICALS: St. John's - None, Notre Dame - None ATTENDANCE: 8,032

Notes: Notre Dame improved to 11-0 at home ... The Irish are off to a 3-1 start in BIG EAST regular-season play for the fifth straight year ... Ben Hansbrough's 26 points marked a career high and extended his consecutive double-figure scoring streak to a personal-best 10 games ... Notre Dame reached 14 wins the fastest of any previous Irish team in terms of calendar date ... Hansbrough topped the 20-plus point mark for the 13th time in his career and ninth time at Notre Dame and registered back-to-back 20-plus point performances for the second time in 2010-11 ... Tim Abromaitis scored in double figures for the seventh straight contest and 42nd time of his career ... Scott Martin netted double figures for the fifth straight game, matching the longest stretch of his career ... Notre Dame outrebounded an opponent for the 14th time.



GAME	M	NOTRE DAME										
#17		₹		MARQU	JETT	Έ				7	9	
		January 1	0, 2011 •	Milwaukee,	Wis.							
Bradley Center												
Notre Dame	FG-A	3FG-A	FT-A	REB	PF	TP	Α	TO	BK	ST	MIN	
Tyrone Nash	2-5	0-0	2-4	3-2-5	4	6	5	2	0	0	26	
Tim Abromaitis	4-8	1-3	1-1	0-4-4	4	10	0	3	0	1	33	
Eric Atkins	5-10	1-6	4-5	0-0-0	3	15	2	0	0	1	35	
Scott Martin	4-15	1-6	1-2	3-8-11	4	10	1	3	0	0	36	
Ben Hansbrough	3-9	0-1	3-3	0-2-2	2	9	2	4	0	3	36	
Alex Dragicevich	1-1	0-0	0-0	0-0-0	0	2	1	0	0	0	4	
Tom Knight	0-0	0-0	0-0	1-0-1	0	0	0	0	0	0	2	
Joey Brooks	1-2	0-0	1-2	1-0-1	3	3	0	0	0	2	17	
Mike Broghammer	1-1	0-0	0-0	0-0-0	0	2	0	0	0	0	2	
Jack Cooley	0-2	0-0	0-0	1-2-3	0	0	0	0	0	0	9	
Team				0-1-1				1				
Totals	21-53	3-16	12-17	9-19-28	20	57	11	13	0	7	200	
Total FG%		11-29, 37		2nd Half: 1					me:			
3-PT FG%		2-9, 22.29		2nd Half: 1					me:			
FT %		4-6, 66.79	%	2nd Half: 8	3-11, 72	2.7%		Gai	me:	70.6	%	
Deadball Rebounds:	3											
Marguette	FG-A	3FG-A	FT-A	REB	PF	TP	Α	TO	вк	ST	MIN	
lae Crowder	6-12	4-6	2-2	1-6-7	3	18	1	0	0	1	34	

FG-A	3FG-A	FI-A	KEB	PF	- 11	A	10	RK	51	MIN		
6-12	4-6	2-2	1-6-7	3	18	1	0	0	-1	34		
5-8	0-0	5-7	3-3-6	2	15	4	1	0	- 1	37		
3-4	0-0	2-4	1-2-3	3	8	0	1	2	0	18		
4-9	3-5	2-2		4		5	3	0	- 1	27		
7-9	5-5	2-2		0	21	1	4	0	- 1	34		
0-3	0-0	2-4	1-2-3	2	2	2	2	0	0	20		
0-1	0-0	0-0	0-1-1	2	0	4	1	0	0	18		
0-0	0-0	0-0		0	0	0	0	0	0	2		
1-2	0-0	0-0		0	2	0	0	0	0	4		
0-1	0-1	0-0	0-0-0	0	0	0	0	0	0	2		
0-0	0-0	0-0	0-0-0	0	0	0	0	0	0	1		
0-0	0-0	0-0		0	0	0	0	0	0	3		
			0-4-4									
26-49	12-17	15-21	8-25-33	16	79	17	12	2	4	200		
			2nd Half: 15-23, 65.2%					Game: 53.1%				
1st Half:	6-8, 75.09	%					Game: 70.6%					
1st Half:	5-7, 71.49	%	2nd Half: 10-14, 71.4%				Gar	ne:	71.4	ŀ%		
	6-12 5-8 3-4 4-9 7-9 0-3 0-1 0-0 1-2 0-1 0-0 0-0 26-49 1st Half:	6-12 4-6 5-8 0-0 3-4 0-0 4-9 3-5 7-9 5-5 0-3 0-0 0-1 0-0 0-0 0-1 0-1 0-1 0-0 0-0 0-0 0-0 26-49 12-17 1st Half: 11-26, 421 st Half: 6-8, 75.0°	6-12	6-12 4-6 2-2 1-6-7 5-8 0-0 5-7 3-3-6 3-4 0-0 2-4 1-2-3 4-9 3-5 2-2 0-2-2 7-9 5-5 2-2 1-3-4 0-3 0-0 2-4 1-2-3 0-1 0-0 0-0 0-1-1 0-0 0-0 0-0 0-1-2-3 0-1 0-1 0-0 0-0 0-0-0 1-2 0-0 0-0 0-0 0-0-0 0-0 0-0 0-0 0-0 0-0-0 0-0 0-0	6-12	6-12 4-6 2-2 1-6-7 3 18 5-8 0-0 5-7 3-3-6 2 15 3-4 0-0 2-4 1-2-3 3 8 4-9 3-5 2-2 0-2-2 4 13 7-9 5-5 2-2 1-3-4 0 21 0-3 0-0 2-4 1-2-3 2 2 0-1 0-0 0-0 0-0 0-1-1 2 0 0-0 0-0 0-0 0-0 0-0-0 0 0 1-2 0-0 0-0 0-0 1-2-3 0 2 0-1 0-1 0-1 0-0 0-0 0-0 0 0 0-0 0-0 0-0 0-0 0-0 0 0 0-0 0-0	6-12	6-12	6-12	6-12		

1st Half: 6-8, 75.0% 1st Half: 5-7, 71.4% Deadball Rebounds: 2 2 29 46 28 33 Notre Dame

Notre Dame

28 29 57

Marquette 33 46 79

OFFICIALS: Karl Hess, John Higgins, Les Jones
TECHNICALS: Notre Dame - None, Marquette - None
ATTENDANCE: 16,951

Notes: Fric Atkins' 15 points were a career a career high and also marked the third time that he had scored in double figures ... Scott Martins' 11 rebounds were a career high as he registered his first career double-double ... Notre Dame had more turnovers than assists for just the second time this season ...
The Irish made seven steals for the third straight contest ... Notre Dame's .188 three-point shooting percentage was the second-lowest of the season, while the three three-pointers also were the second lewest made by the Irish in 2010-11 ... Ben Hansbrough had his personal best 10-game double-figure scoring streak snapped as he was held to single digits for just the second time ... Marquet's 53.1 field goal percentage and 70.6 three-point field goal percentage were the highest by and Irish opponent ...
Notre Dame was outrebounded for just the third time.

GAME	166		N	OTRE	DA۸	1E			I	6	6
#19				CINCIN	NAT	1				5	8
	J	lanuary 19	, 2011 •	Notre Dame,	Ind.						
		Purcell Pa	vilion at	the Joyce Cer	iter						
Cincinnati	FG-A	3FG-A	FT-A	REB	PF	TP	Α	TO			MIN
Rashad Bishop	2-5	1-3	0-0	2-1-3	1	5	2	1	0	1	26
Ibrahima Thomas	0-5	0-1	0-0	1-4-5	3	0	0	0	0	1	20
Yancy Gates	6-16	0-1	1-2	1-4-5	2	13	1	1	1	1	32
Cashmere Wright	3-7	1-3	0-0	0-3-3	3	7	6	1	0	0	23
Dion Dixon	4-10	2-4	0-0	0-2-2	0	10	2	1	0	0	32
Justin Jackson	0-0	0-0	0-0	1-1-2	4	0	0	0	0	0	10
Larry Davis	1-2	1-2	0-0	0-0-0	3	3	0	0	0	0	16
Darnell Wilks	1-1	1-1	0-0	0-1-1	5	3	2	1	0	0	9
Sean Kilpatrick	6-12	1-1	3-4	2-0-2	1	16	1	3	1	-1	25
Anthony McClain	0-0	0-0	0-0	0-2-2	0	0	0	0	0	0	3
JaQuon ['] Parker	0-2	0-0	1-2	1-1-2	0	1	0	0	0	0	4
Team				3-2-5							
Totals	23-60	7-16	5-8	11-21-32	22	58	14	8	2	4	200
Total FG%	1st Half:	9-31, 29.0)%	2nd Half: 1	4-29, 4	18.3%		Gai	me:	38.3	%
3-PT FG%	1st Half:	0-4, 00.09	%	2nd Half: 7	-12, 58	3.3%		Gai	me:	43.8	%
FT %	1st Half:	1-2, 50.09	%	2nd Half: 4	-6, 66.	7%		Gai	me:	62.5	%
Deadball Rebounds:	3										
Natur Dame	EC.A	25.0	ET A	DED	DE	TD		то	DI/	ст	A 41 N I
Notre Dame Tyrone Nash	FG-A 6-11	3FG-A 0-0	FT-A 1-2	REB 3-4-7	<u>PF</u> 2	13	A	<u>TO</u>	1 1	1	MIN 30
Tim Abromaitis	4-10	2-5	2-2	0-6-6	3	12	1	0	0	0	32
Fric Atkins		2-5 1-1	2-2 4-4		3	11	5	3	0	0	36
	3-3	2-2	1-3	1-2-3		11	1	3			
Scott Martin	4-8			2-6-8	1		5	2	0	0	34 39
Ben Hansbrough	1-8	0-2	11-12	0-3-3	2	13		2	0		
Joey Brooks	0-2	0-2	0-1	0-2-2	0	0	0	0	0	0	5
Carleton Scott	2-2	2-2	0-0	0-2-2	2	6	1	1	1	1	15
Jack Cooley	0-0	0-0	0-0	0-0-0	1	0	0	1	1	0	9
Team			40.0:	0-1-1							
Totals	20-44	7-14	19-24	6-26-32	14		16	10	3	4	
Total FG%	1st Half:	12-25, 48	.0%	2nd Half: 8					me:		
3-PT FG%		5-10, 50.0		2nd Half: 2	-4, 50.	0%			me:		
FT %		4-5, 80.09	%	2nd Half: 1	5-19, 7	78.9%		Gai	me:	79.2	%
Deadball Rebounds:	2										
l											

SCORE BY PERIODS 39 33 19 33 Notre Dame

OFFICIALS: Jim Burr, Brian O'Connell, Pat Driscoll
TECHNICALS: Cincinnati - None, Notre Dame - None ATTENDANCE: 8,309

Notes: Notre Dame improved to 12-0 at home at Purcell Pavilion ... The Irish had all five starters in double figures for the fourth time this season and the first time in BIG EAST play ... Tim Abromaitis netted double figures for a personal-best 10th straight game ... Abromaitis and Ben Hansbrough have each scored in double figures in a season-high 17 contests ... Abromaits has scored in double figures in 14 straight BIG EAST games and in 23 of 25 conference outings ... Tyrone Nash reached double figures for the ninth time, while Scott Martin notched double figures for the 10th time ... Notre Dame improved to 14-0 when making more free throws than its opponent .. Cincinnati's 19 first-half points marked the third time this season that the Irish have held an opponent to under 20 points in the opening stanza ... Notre Dame improved to 7-3 all-time against Cincinnati and 3-0 at Purcell Pavilion. Purcell Pavilion.

FG-A 3-4 2-7 4-11 0-2 6-10 0-0 0-2 0-0 1-1 0-0 0-2			ST. JOH New York, N are Garden 1-2-3 1-3-4 1-2-3 0-1-1 0-4-4 0-0-0 0-0-0 0-0-0		TP 7 4 10 8 18 0 1	A 2 0 0 7 2 0	TO 2 2 5 4 3 3 3	BK 0 0 0 0 0	72 ST M 0 2 0 2 1 3 3 3 0 3
3-4 2-7 4-11 0-2 6-10 0-0 0-2 0-0 1-1 0-0	Mad 3FG-A 0-0 0-2 1-4 0-1 2-6 0-0 0-2 0-0 0-0	FT-A 1-4 0-1 1-1 8-10 4-4 0-0 1-2 0-0	REB 1-2-3 1-3-4 1-2-3 0-1-1 0-4-4 0-0-0 0-0-0	PF 5 4 4 2 4 0 0 0	7 4 10 8 18 0	2 0 0 7 2	2 2 5 4 3	0 0 0 0	0 2 0 2 1 3 3 3
3-4 2-7 4-11 0-2 6-10 0-0 0-2 0-0 1-1 0-0	3FG-A 0-0 0-2 1-4 0-1 2-6 0-0 0-2 0-0 0-0	FT-A 1-4 0-1 1-1 8-10 4-4 0-0 1-2 0-0	REB 1-2-3 1-3-4 1-2-3 0-1-1 0-4-4 0-0-0 0-0-0	5 4 4 2 4 0 0	7 4 10 8 18 0	2 0 0 7 2	2 2 5 4 3	0 0 0 0	0 2 0 2 1 3 3 3
3-4 2-7 4-11 0-2 6-10 0-0 0-2 0-0 1-1 0-0	0-0 0-2 1-4 0-1 2-6 0-0 0-2 0-0 0-0	1-4 0-1 1-1 8-10 4-4 0-0 1-2 0-0	1-2-3 1-3-4 1-2-3 0-1-1 0-4-4 0-0-0 0-0-0	5 4 4 2 4 0 0	7 4 10 8 18 0	2 0 0 7 2	2 2 5 4 3	0 0 0 0	0 2 0 2 1 3 3 3
2-7 4-11 0-2 6-10 0-0 0-2 0-0 1-1 0-0	0-2 1-4 0-1 2-6 0-0 0-2 0-0 0-0	0-1 1-1 8-10 4-4 0-0 1-2 0-0	1-3-4 1-2-3 0-1-1 0-4-4 0-0-0 0-0-0	4 4 2 4 0 0	4 10 8 18 0	0 0 7 2	2 5 4 3	0 0 0	0 2 1 3 3 3
4-11 0-2 6-10 0-0 0-2 0-0 1-1 0-0	1-4 0-1 2-6 0-0 0-2 0-0 0-0	1-1 8-10 4-4 0-0 1-2 0-0	1-2-3 0-1-1 0-4-4 0-0-0 0-0-0	4 2 4 0 0	10 8 18 0	0 7 2	5 4 3	0	1 3 3
0-2 6-10 0-0 0-2 0-0 1-1 0-0	0-1 2-6 0-0 0-2 0-0 0-0	8-10 4-4 0-0 1-2 0-0	0-1-1 0-4-4 0-0-0 0-0-0	2 4 0 0	8 18 0	7	4	0	3 3
6-10 0-0 0-2 0-0 1-1 0-0	2-6 0-0 0-2 0-0 0-0	4-4 0-0 1-2 0-0	0-4-4 0-0-0 0-0-0	4 0 0	18 0	2	3		
0-0 0-2 0-0 1-1 0-0	0-0 0-2 0-0 0-0	0-0 1-2 0-0	0-0-0 0-0-0	0	0				
0-2 0-0 1-1 0-0	0-2 0-0 0-0	1-2 0-0	0-0-0	0			0	0	0 1
0-0 1-1 0-0	0-0 0-0	0-0				Ô	1	0	0 3
1-1 0-0	0-0		0-0-0		Ö	Ö	ò	0	0
0-0			0-4-4	3	4	0	2	0	2 2
		0-0	0-0-0	0	0	0	0	1	0 2
0-2	0-0	2-4	1-1-2	2	2	0	0	i	0 1
	0-0	2-4	1-1-2	1	2	U	1	1	0 1
46.00	0.45	40.00			- 4				
16-39	3-15	19-32	5-19-24	25	54	11	20	2	6 20
	4-14, 28.6		2nd Half: 1						41.0%
1st Half:	10-20, 50	.0%	2nd Half: 9	-12, 75	.0%		Gar	ne: 5	9.4%
FG-A	3FG-A	FT-A	REB	PF	TP	Α			ST M
					4				0 1
4-7	1-1	5-5	1-7-8		14	1	- 1		1 2
5-8	0-1	1-1	0-5-5		11	1	0	2	0 2
4-6	1-2	3-4	1-3-4	3	12	4	2	0	0 2
1-7	0-1	5-6	1-4-5	4	7	2	3	0	0 3
3-6	2-3	6-6	0-3-3	2	14	1	3	0	1 2
0-1			1-1-2	1	0	Ó		Õ	0 8
0-0			0-0-0	1		Õ			0 2
									0 1
					3				3 1
					2				0 :
									0 -
0-0	0-0	0-0		U	U	U		U	0
22.45	4.0	24.20		25	72	10	16	2	5 20
1st Half	0-23, 34.0	70							
ist Haii:	0-11, /2./	%	Zna Haii: 1	6-10, 0	00.9%		Gar	ne: c	32.0%
	4 0	-							
anhanc A	Mike Stuar	, Doug Sl	hows						
	1st Half: FG-A 2-4 4-7 5-8 4-6 1-7 3-6 0-1 0-0 1-2 1-3 1-1 0-0 22-45 1st Half: 1st Half:	1st Half: 10-20, 50. FG-A 3FG-A 2-4 0-1 4-7 1-1 5-8 0-1 4-6 1-2 1-7 0-1 3-6 2-3 0-1 0-0 0-0 0-0 1-2 0-0 1-3 0-0 1-1 0-0 0-0 0-0 22-45 4-9 1st Half: 8-23, 34-8 1st Half: 8-11, 72.7 19 35 26 46	2-4 0-1 0-0 4-7 1-1 5-5 5-8 0-1 1-1 4-6 1-2 3-4 1-7 0-1 5-6 3-6 2-3 6-6 0-1 0-0 0-0 0-0 0-0 0-0 1-2 0-0 3-5 1-3 0-0 1-2 1-1 0-0 0-0 0-0 0-0 0-0 22-45 4-9 24-29 1st Half: 8-23, 34.8% 1st Half: 8-6, 33.3% 1st Half: 8-11, 72.7%	1st Half: 10-20, 50.0% 2nd Half: 9 FG-A 3FG-A FT-A REB 2-4 0-1 0-0 0-2-2 4-7 1-1 5-5 1-7-8 5-8 0-1 1-1 0-5-5 4-6 1-2 3-4 1-3-4 1-7 0-1 5-6 1-4-5 3-6 2-3 6-6 0-3-3 0-1 0-0 0-0 0-0 0-0 0-0 0-0 0-0 1-2 0-0 3-5 0-0-0 1-3 0-0 1-2 0-2-2 1-1 0-0 0-0 0-0-0 0-0 0-0 0-0-0 0-0-0 1-1 0-0 0-0 0-0-0 1-1 0-0 0-0-0 0-0-0 1-2 4-9 24-29 1st Half: 8-23, 34.8% 21 21 1st Half: 8-6, 33.3% 2nd Half: 1 1st Half: 8-11, 72.7% 2nd Half: 2	1st Half: 10-20, 50.0% 2nd Half: 9-12, 75 FG-A 3FG-A FT-A REB PF 2-4 0-1 0-0 0-2-2 4 4-7 1-1 5-5 1-7-8 2 5-8 0-1 1-1 0-5-5 3 4-6 1-2 3-4 1-3-4 3 1-7 0-1 5-6 1-4-5 4 3-6 2-3 6-6 0-3-3 2 0-1 0-0 0-0 0-0-0 1 0-0 0-0 0-0-0 1 1-2 1 0-0 0-0 0-0-0 0 0-0-0 1 1-1 0-0 0-0 0-0-0 0 0-0-0 0 1-2 0-0 0-0 0-0-0 0 0-0-0 0 1-1 1-0 0-0 0-0-0 0 0-0-0 0 1-0-1 1-0-1 5-27-32 25 2nd Half: 14-22, 6 <td>1st Half: 10-20, 50.0% 2nd Half: 9-12, 75.0% FG-A 3FG-A FT-A REB PF TP 2-4 0-1 0-0 0-2-2 4 4 4-7 1-1 5-5 1-7-8 2 14 5-8 0-1 1-1 0-5-5 3 11 4-6 1-2 3-4 1-3-4 3 12 1-7 0-1 5-6 1-4-5 4 7 3-6 2-3 6-6 0-3-3 2 14 0-1 0-0 0-0 1-1-2 1 0 0-0 0-0 0-0 1-1-2 1 0 0-0 0-0 0-0 1 0 0 0 0 1 0 1 0</td> <td>1st Half: 10-20, 50.0% 2nd Half: 9-12, 75.0% FG-A 3FG-A FT-A REB PF TP A 2-4 0-1 0-0 0-2-2 4 4 1 4-7 1-1 5-5 1-7-8 2 14 1 5-8 0-1 1-1 0-5-5 3 11 1 4-6 1-2 3-4 1-3-4 3 12 4 1-7 0-1 5-6 1-3-4 3 12 4 1-7 0-1 5-6 1-4-5 4 7 2 3-6 2-3 6-6 0-3-3 2 14 1 0-0 0-0 0-0 1-1-2 1 0 0 1-2 0-0 3-5 0-0-0 4 5 0 1-3 0-0 1-2 0-2-2 1 3 0 1-1 0-0 0-0 0-0-0 0 0<td>Ist Half: 10-20, 50.0% 2nd Half: 9-12, 75.0% Gar FG-A FT-A REB PF TP A TO 2-4 0-1 0-0 0-2-2 4 4 1 0 4-7 1-1 5-5 1-7-8 2 14 1 1 5-8 0-1 1-1 0-5-5 3 11 1 0 4-6 1-2 3-4 1-3-4 3 12 4 2 1-7 0-1 5-6 1-4-5 4 7 2 3 3-6 2-3 6-6 0-3-3 2 14 1 3 0-1 0-0 0-0 0-0 1 0 0 2 1-2 0-0 3-5 0-0-0 4 5 0 2 1-3 0-0 1-2 0-2-2 1 3 0 1</td><td>Ist Half: 10-20, 50.0% 2nd Half: 9-12, 75.0% Game: 5 FG-A FTA REB PF TP A TO B 2-4 0-1 0-0 0-2-2 4 4 1 0 1 5-8 0-1 1-1 0-5-5 3 11 1 0 2 4-6 1-2 3-4 1-3-4 3 12 4 2 0 1-7 0-1 5-6 1-4-5 4 7 2 3 0 3-6 2-3 6-6 0-3-3 2 14 1 3 0 0-1 0-0 0-0 1-1-2 1 0 0 1 0 0 1 0 0 1 0 0 1 0 0 1 0 0 1 0 0 1 0 0 1 0 0</td></td>	1st Half: 10-20, 50.0% 2nd Half: 9-12, 75.0% FG-A 3FG-A FT-A REB PF TP 2-4 0-1 0-0 0-2-2 4 4 4-7 1-1 5-5 1-7-8 2 14 5-8 0-1 1-1 0-5-5 3 11 4-6 1-2 3-4 1-3-4 3 12 1-7 0-1 5-6 1-4-5 4 7 3-6 2-3 6-6 0-3-3 2 14 0-1 0-0 0-0 1-1-2 1 0 0-0 0-0 0-0 1-1-2 1 0 0-0 0-0 0-0 1 0 0 0 0 1 0 1 0	1st Half: 10-20, 50.0% 2nd Half: 9-12, 75.0% FG-A 3FG-A FT-A REB PF TP A 2-4 0-1 0-0 0-2-2 4 4 1 4-7 1-1 5-5 1-7-8 2 14 1 5-8 0-1 1-1 0-5-5 3 11 1 4-6 1-2 3-4 1-3-4 3 12 4 1-7 0-1 5-6 1-3-4 3 12 4 1-7 0-1 5-6 1-4-5 4 7 2 3-6 2-3 6-6 0-3-3 2 14 1 0-0 0-0 0-0 1-1-2 1 0 0 1-2 0-0 3-5 0-0-0 4 5 0 1-3 0-0 1-2 0-2-2 1 3 0 1-1 0-0 0-0 0-0-0 0 0 <td>Ist Half: 10-20, 50.0% 2nd Half: 9-12, 75.0% Gar FG-A FT-A REB PF TP A TO 2-4 0-1 0-0 0-2-2 4 4 1 0 4-7 1-1 5-5 1-7-8 2 14 1 1 5-8 0-1 1-1 0-5-5 3 11 1 0 4-6 1-2 3-4 1-3-4 3 12 4 2 1-7 0-1 5-6 1-4-5 4 7 2 3 3-6 2-3 6-6 0-3-3 2 14 1 3 0-1 0-0 0-0 0-0 1 0 0 2 1-2 0-0 3-5 0-0-0 4 5 0 2 1-3 0-0 1-2 0-2-2 1 3 0 1</td> <td>Ist Half: 10-20, 50.0% 2nd Half: 9-12, 75.0% Game: 5 FG-A FTA REB PF TP A TO B 2-4 0-1 0-0 0-2-2 4 4 1 0 1 5-8 0-1 1-1 0-5-5 3 11 1 0 2 4-6 1-2 3-4 1-3-4 3 12 4 2 0 1-7 0-1 5-6 1-4-5 4 7 2 3 0 3-6 2-3 6-6 0-3-3 2 14 1 3 0 0-1 0-0 0-0 1-1-2 1 0 0 1 0 0 1 0 0 1 0 0 1 0 0 1 0 0 1 0 0 1 0 0 1 0 0</td>	Ist Half: 10-20, 50.0% 2nd Half: 9-12, 75.0% Gar FG-A FT-A REB PF TP A TO 2-4 0-1 0-0 0-2-2 4 4 1 0 4-7 1-1 5-5 1-7-8 2 14 1 1 5-8 0-1 1-1 0-5-5 3 11 1 0 4-6 1-2 3-4 1-3-4 3 12 4 2 1-7 0-1 5-6 1-4-5 4 7 2 3 3-6 2-3 6-6 0-3-3 2 14 1 3 0-1 0-0 0-0 0-0 1 0 0 2 1-2 0-0 3-5 0-0-0 4 5 0 2 1-3 0-0 1-2 0-2-2 1 3 0 1	Ist Half: 10-20, 50.0% 2nd Half: 9-12, 75.0% Game: 5 FG-A FTA REB PF TP A TO B 2-4 0-1 0-0 0-2-2 4 4 1 0 1 5-8 0-1 1-1 0-5-5 3 11 1 0 2 4-6 1-2 3-4 1-3-4 3 12 4 2 0 1-7 0-1 5-6 1-4-5 4 7 2 3 0 3-6 2-3 6-6 0-3-3 2 14 1 3 0 0-1 0-0 0-0 1-1-2 1 0 0 1 0 0 1 0 0 1 0 0 1 0 0 1 0 0 1 0 0 1 0 0 1 0 0

TECHNICALS: Notre Dame - TEAM, St. John's - None ATTENDANCE: 8,550 Notes: Notre Dame lost to the St. John's for the fourth straight time at Madison Square Garden ... The Irish fell to 54-43 all-time at Madison Square Garden ... Notre Dame was held to under 60 points for the third time in its first six BIG EAST outlings ... Notre Dame's 20 turnovers were a season high ... The three three-point field goals matched the second-lowest total of the season ... Notre Dame was outrebounded for the second straight game and fourth time this season ... The 24 rebounds were the fewest in a game ... The four field goals in the first half were the fewest ever ya an Irish team in the first half or a BIG EAST game ... The 14 field goals attempts also were the fewest ever under Mike Brey in the first half and the fewest ever by a Notre Dame team in a BIG EAST contest ... The Irish shot a season-low 59.4 percent from the line.

in a big EAST contest	. The irish s	snot a seaso	JII-IOW 59.4	F percent from	the line	ð.					
GAME]	ARQUETT		N	OTRE	DA۸	1E			I	8	0
#20	TU	*		MARQU	JETT	Έ				7	5
	J	lanuary 22	2, 2011 • 1	Notre Dame,	Ind.						
		Purcell Pa	avilion at t	he Joyce Cer	nter						
Marguette	FG-A	3FG-A	FT-A	REB	PF	TP	Α	TO	BK	ST	MIN
Jae Crowder	6-8	3-4	0-0	3-5-8	5	15	2	0	0	1	27
Chris Otule	0-1	0-0	0-0	0-0-0	5	0	0	- 1	1	0	13
Darius Johnson-Odom	n 6-14	2-7	11-13	0-1-1	3	25	4	1	0	0	33
Dwight Buycks	2-9	2-4	0-0	1-1-2	2	6	2	1	0	1	36
Jimmy Butler	4-12	3-4	1-1	0-2-2	2	12	3	2	1	1	39
Vander Blue	0-1	0-0	0-0	0-1-1	3	0	2	- 1	0	0	13
Junior Cadougan	3-6	0-0	1-1	0-1-1	4	7	4	- 1	0	1	22
Joseph Fulce	4-5	0-1	2-2	4-1-5	1	10	0	0	1	0	17
Team				5-0-5							
Totals	25-56	10-20	15-17	13-12-25	25	75	17	7	3	4	200
Total FG%		16-26, 61		2nd Half: 9					ne: 4		
3-PT FG%		5-7, 71.4		2nd Half: 5					ne:		
FT %		8-8, 100.	0%	2nd Half: 7	'-9, 77.	8%		Gai	ne: 8	38.2	%
Deadball Rebounds: 0)										
Notre Dame	FG-A	3FG-A	FT-A	REB	PF	TP		то	DI/	ст	A 41 K I
Tyrone Nash	3-4	0-0	7-10	1-3-4	<u> </u>	13	A	0	1 1	0	MIN 36
Tim Abromaitis	2-6	1-2	1-2	2-2-4		6	0	2	0	0	33
Carleton Scott	3-8	1-2	4-4	3-7-10	2	11	1	1	1	2	34
Scott Martin	3-0 1-5	0-1	8-10	1-2-3	2	10	2	2	i	0	33
Ben Hansbrough	10-15	2-5	6-6	2-3-5	3	28	6	0	i	0	39
Eric Atkins	4-5	2-3	2-2	0-1-1	3 1	12	2	1	0	2	22
loev Brooks	0-0	0-0	0-2	0-0-0	0	0	0	0	0	0	1
Jack Cooley	0-0	0-0	0-2	0-0-0	2	0	0	1	0	0	2
Team	0-0	0-0	0-0	3-2-5	2	U	U		U	U	2
Totals	23-43	6-14	28-36	12-20-32	17	80	13	7	4	4	200
Total FG%		12-21, 57		2nd Half: 1					ne: !		
3-PT FG%		3-7, 42.9		2nd Half: 3					ne: 4		
FT %		9-14, 64.		2nd Half: 1					ne:		
Deadball Rebounds: 4		J-14, 04.	3 /0	Ziid Haii.	J-22, C	JU.4 /0		Gai	ne.	7.0	/0
SCORE BY PERIODS		1 2	F								
Marquette		45 30									
Notre Dame		36 44									
OFFICIALS: Ed Highto	wer Bill N										
TECHNICALS: Marque	ette - None	e Notre D	ame - Noi	ne							
ATTENDANCE: 9,149		c,oac D									
1											

Notes: Notre Dame trailed by as many as 12 points in the second half and rallied to outscore the Golden Eagles 44-30 in the final 20-minute stanza ... The Irish improved to 13-0 at home and won their 15th consecutive home game dating back to last season ... Notre Dame is 16-4 through its first 20 games of the season for the first time since the 2007-08 campaign and the fourth time during the Mike Brey era that it had 16 wins in its first 20 contests ... Ben Hansbrough's 28 points and 10 field goals made were both career bests ... Hansbrough netted 20-plus points for the seventh time this season and 14th time in sic career ... Carleton Scott notched his fourth double-double of the season and seventh of his career ... Eric Atkins scored in double figures for the second straight game and seventh time this season ... Atkins scored all 12 of his points in the first half ... Scott Martin netted double figures for the 11th time and in eight of the lastnine games ... Tim Abromaitis had his 10-game double-figure scoring scoring streak come to end, in addition to his 14-game conference scoring streak dating back to last season ... Notre Dame trailed at home at halftime for the first time this season ... Notre Dame is now 2-3 on the season when trailing at the half ... The Irish are 15-0 when outrebounding their opponents ... Scott returned to the starting lineup for the first time since Jan 1 when he was injured at Syracuse.



GAME	1014-42	NOTRE DAME	56
#21	ETT T	PITTSBURGH	51

				HIIISDC	UNU	••			\perp	J	<u> </u>
		- ,		 Pittsburgh, I 	Pa.						
		Pet	ersen Eve	ents Center							
Notre Dame	FG-A	3FG-A	FT-A	REB	PF	TP	Α	TO			MIN
Tyrone Nash	1-2	0-0	3-5	1-3-4	2	5	2	2	1	0	30
Tim Abromaitis	0-0	0-0	2-2	1-1-2	1	2	0	0	1	0	29
Carleton Scott	5-11	5-6	1-1	3-6-9	2	16	0	0	- 1	0	34
Scott Martin	3-10	3-6	1-2	0-1-1	2	10	1	- 1	0	0	36
Ben Hansbrough	8-14	1-6	2-3	1-3-4	3	19	7	5	0	1	39
Eric Atkins	1-1	0-0	0-0	0-0-0	0	2	1	0	0	1	22
Jack Cooley	1-1	0-0	0-0	0-1-1	2	2	0	0	1	0	10
Team '				1-1-2				2			
Totals	19-39	9-18	9-13	7-16-23	12	56	11	10	4	2	200
Total FG%		8-21, 38.		2nd Half: 1					me:		
3-PT FG%	1st Half:	5-10, 50.0	0%	2nd Half: 4				Gai	me:	50.0)%
FT %		2-3, 66.79	%	2nd Half: 7	-10, 70	0.0%		Gai	me:	69.2	2%
Deadball Rebounds	: 1,1										
Pittsburgh	FG-A	3FG-A	FT-A	REB	PF	TP	Α	то	вк	ST	MIN
Gilbert Brown	3-7	1-4	6-6	4-2-6	2	13	1	0	2	0	35
Nasir Robinson	1-4	0-0	2-4	4-1-5	3	4	1	- 1	0	1	30
Gary McGhee	2-4	0-0	1-4	3-4-7	1	5	0	0	1	0	26
Ashton Gibbs	4-13	1-5	0-0	1-0-1	2	9	2	2	0	0	33
Brad Wanamaker	5-12	2-4	0-0	0-5-5	1	12	3	3	0	2	36
Travon Woodall	2-2	2-2	0-0	0-1-1	2	6	2	2	0	1	18
Dante Taylor	1-3	0-0	0-2	0-2-2	1	2	0	0	0	0	13
Lamar Patterson	0-0	0-0	0-0	0-0-0	2	0	0	0	0	0	6
Talib Zanna	0-0	0-0	0-0	0-1-1	0	0	0	0	0	0	3
Team				1-0-1							
Totals	18-45	6-15	9-16	13-16-29	14	51	9	8	3	4	200
Total FG%	1st Half:	9-23, 39.	1%	2nd Half: 9	-22, 40	0.9%		Gai	me:	40.0)%
3-PT FG%	1st Half:	5-10, 50.0	0%	2nd Half: 1	-5, 20.	0%		Gai	me:	40.0)%
FT %	1st Half:	5-8, 62.59	%	2nd Half: 4	-8, 50.	0%		Gai	me:	56.3	3%
Deadball Rebounds	: 4										

SCORE BY PERIODS

SCORE BY PERIODS

1 2 F
Notre Dame
23 33 56
Pittsburgh
28 23 51
OFFICIALS: Ed Corbett, Michael Stephens, Tony Greene
TECHNICALS: Notre Dame - None, Pittsburgh - None
ATTENDACE: 12,591
Notes: Notre Dame had been winless at the Petersen Events Center (0-5) prior to the victory in which it held
Pittsburgh to its lowest point total of the season ... The Irish had not beaten the Panthers on their home floor
since Jan. 12, 2002 ... Notre Dame snapped Pittsburgh's 20-game home win streak as the Panthers suffered
just their 12 (11th against a BIG EAST team) loss in 157 games at the Petersen Events Center ... It was Notre
Dame's third straight win over the Panthers and the first three-game win streak for the Irish against Pittsburgh
in BIG EAST play ... This was the first game in which Notre Dame was outrebounded but still won the game
... Ben Hansbrough outscored Pittsburgh 13-12 in the final 9:22 of the contest as he scored 5 of his gamehigh 19 points in the second half ... Carleton Scott netted double figures for the second straight game ... Scott
Martin tallied double figures for the ninth time in 10 games ... This was the highest ranked team a Notre Dame
squad under Mike Brey had beaten on the road in a true road game and matched the highest ranked opponent
an Irish team had defeated in the Brey era ... Notre Dame's last win over a top-five team on the road had been
against No. 2-ranked Connecticut in Hartford, Conn., (75-70) on Jan. 2, 2000.

									_		
GAME			N	OTRE I	DA۸	1E			\perp	7	6
#23	5			RUTG	ERS					6	9
	- 1	ebruary 6	, 2011 •	Notre Dame,	Ind.						
		Purcell Pa	vilion at	the Joyce Cen	iter						
Rutgers	FG-A	3FG-A	FT-A	REB	PF	TP	Α	TO	BK	ST	MIN
Ionathan Mitchell	9-14	5-8	1-1	1-6-7	2	24	3	0	0	1	30
Gilvydas Biruta	3-4	0-0	2-2	1-2-3	5	8	1	2	0	2	21
James Beatty	1-5	1-5	0-0	1-1-2	4	3	4	1	0	3	34
Dane Miller	5-13	0-0	1-2	1-4-5	2	11	2	1	1	0	28
Mike Coburn	4-13	0-5	1-3	1-1-2	2 2 2 2	9	5	1	0	2	34
Austin Carroll	1-1	1-1	1-2	0-0-0	2	4	1	1	0	1	8
Robert Lumpkins	2-4	0-1	0-0	0-1-1	2	4	0	0	0	0	18
Austin Johnson	0-2	0-0	0-0	1-2-3	4	0	0	0	0	0	6
Mike Poole	2-6	0-0	2-2	1-5-6	3	6	0	1	1	0	21
Team				2-0-2							
Totals	27-62	7-20	8-12	9-22-31	26	69	16	7	2	9	200
Total FG%		14-29, 48		2nd Half: 1	3-33, 3	9.4%		Gai	ne:	43.5	%
3-PT FG%	1st Half:	3-7, 42.99	%	2nd Half: 4	-13, 30	0.8%		Gai	ne:	35.0)%
FT %	1st Half:	2-4, 50.09	%	2nd Half: 6				Gai	ne:	66.7	%
Deadball Rebounds: 1		,			-,						
Notre Dame	FG-A	3FG-A	FT-A	REB	PF	TP	Α	TO			MIN
Tyrone Nash	2-6	0-0	4-6	0-5-5	5	8	0	1	0	0	31
Tim Abromaitis	4-8	1-4	1-2	1-7-8	1	10	1	2	0	0	33
Carleton Scott	4-6	2-2	2-2	3-8-11	2	12	0	0	3	1	34
Scott Martin	3-6	0-1	8-9	1-1-2		14	3	1	0	0	34
Ben Hansbrough	6-15	2-8	11-13	1-5-6	0	25	5	4	0	1	39
Eric Atkins	2-4	0-0	1-2	0-2-2	3	5	6	1	0	2	23
Joey Brooks	0-0	0-0	0-0	0-0-0	0	0	0	0	0	0	2
Jack Cooley	1-2	0-0	0-0	1-0-1	0	2	0	0	1	0	4
Team				0-1-1							
Totals	22-47	5-15	27-34	7-29-36	13	76	15	9	4		200
Total FG%	1st Half:	14-27, 51	.9%	2nd Half: 8					ne: 4		
3-PT FG%		5-13, 38.5		2nd Half: 0					ne: 3		
FT %		4-4, 100.0)%	2nd Half: 2	3-30, 7	76.7%		Gai	ne:	79.4	%
Deadball Rebounds: 3	}										
1											

TECHNICALS: Rutgers - None, Notre Dame - None ATTENDANCE: 8,139 Notes: Notre Dame improved to 17-12 all-time against Rutgers as the Irish won their seventh straight against the Scarlet Knights at Purcell Pavilion ... Notre Dame's 19-4 start matches the best 23-game record for the Irish under Mike Brey ... The 8-3 BIG EAST record over 11 games is the best 11-game start since going 8-3 in 2007-08 ... Notre Dame won its fifth straight conference outing, marking the first five-game regular-season conference win streak since 2007-08 ... The Irish had four Jayers in double figures for the ninth time this season ... Ben Hansbrough netted 20-plus points for the third time in four games and the ninth time overall during the 2010-11 campaign ... Carleton Scott notched his fifth double-double of the season ... Scott Martin scored in double figures for the fifth straig tagme ... Notre Dame improved to 14-0 at home this season and has won 16 straight games at Purcell Pavilion dating back to last season.

	EPAU	3	N	OTRE I	DAN	1E			\perp	8	3
#22	ALUE BEMONS	,		DEPA	UL					5	8
		February		Rosemont, I	II.						
N. t. D	FG-A	3FG-A	Allstate .	Arena REB	PF	TP	_	TO	DI/	СТ	AAINI
Notre Dame Tyrone Nash	3-6	3FG-A 1-1	3-4	5-3-8	<u> </u>	10	<u>A</u>	TO	BK	1	MIN 32
Tim Abromaitis	4-9	1-3	4-4	2-2-4	3	13	1	2	ő	3	29
Carleton Scott	3-10	0-5	2-2	1-4-5	2	8	3	2	2	0	32
Scott Martin	6-10	1-2	2-2	1-6-7	2	15	1	0	0	2	30
Ben Hansbrough	7-12	5-8	5-9	1-2-3	1	24	3	1	ő	1	34
Fric Atkins	2-3	1-2	1-1	1-1-2	ò	6	3	ò	ő	ò	21
om Kopko	0-0	0-0	0-0	0-0-0	ő	ő	1	ő	ő	0	1
lex Dragicevich	0-0	0-0	0-0	0-1-1	ő	ő	ò	ő	ő	ŏ	3
om Knight	1-1	0-0	0-0	0-0-0	ő	2	0	ő	ő	0	2
oev Brooks	0-0	0-0	2-2	0-0-0	ő	2	0	ĭ	ő	0	9
ack Cooley	1-2	0-0	1-2	0-1-1	3	3	1	ò	ñ	ő	7
Team		0 0		2-2-4	,	_	•				•
lotals .	27-53	9-21	20-26	13-22-35	12	83	17	9	2	7	200
fotal FG%		13-28, 46.4		2nd Half: 14			• ′		ne: 5		
B-PT FG%		5-12, 41.79		2nd Half: 4-9					ne: 4		
FT %		5-10, 60.09		2nd Half: 14					ne: 7		
Deadball Rebounds: 1,1		, ,			,						
DePaul	FG-A	3FG-A	FT-A	REB	PF	TP	Α	то	BK	ST	MIN
Cleveland Melvin	2-9	0-0	0-0	5-5-10	2	4	0	3	1	1	29
Krys Faber	2-7	0-0	2-2	3-3-6	5	6	0	2	1	0	22
eremiah Kelly	2-6	2-6	0-0	1-1-2	4	6	1	1	0	2	25
Brandon Young	5-14	2-8	4-4	1-1-2	1	16	4	5	0	0	33
immy Drew	2-6	2-6	0-0	1-2-3	1	6	0	2	0	0	24
Michael Bizoukas	1-2	1-1	0-0	0-0-0	2	3	3	- 1	0	1	18
Aario Stula	0-0	0-0	0-0	0-0-0	0	0	0	0	0	0	2
Aoses Morgan	3-6	2-4	2-2	0-3-3	2	10	1	2	2	0	21
Tony Freeland	2-4	0-0	3-6	3-2-5	4	7	2	- 1	0	0	25
Edwind McGhee	0-0	0-0	0-2	2-0-2	1	0	0	1	0	0	1
Team				1-2-3							
Totals	19-54	9-25	11-16	17-19-36	22	58	11	18	4		200
Total FG%		3-25, 32.09		2nd Half: 11					ne: 3		
3-PT FG%	1st Half:	3-12, 25.09	6	2nd Half: 6-1	13, 46.2	2%		Gar	ne: 3	6.09	%
FT %		5-6, 83.3%		2nd Half: 6-1	10, 60.0)%		Gar	ne: 6	8.89	%
Deadball Rebounds: 4											
SCORE BY PERIODS		1 2	F								
Notro Damo		27 46	Ω2								
Notre Dame		37 46									
Notre Dame DePaul OFFICIALS: Ed Corbe	u Ti 1."	24 34	58								

ATTENDANCE: 10,982 Notes: This was the 101st meeting between the two schools ... With the victory, Notre Dame won its sixth Notes: This was the 101st meeting between the two schools ... With the victory, Notre Dame won its sixth straight in the series ... It's the longest win streak for an Irish team against DePaul since a nine-game win streak from 1968-74 when the two schools met twice annually ... It's the longest win streak by any of the two teams as member of the BIG EAST ... The Irish also won their third straight at Allstate Arena ... Notre Dame's 18-4 start matches its best 22-game record under Mike Brey ... It's the fourth time during the Brey era that Notre Dame has been 18-4 after 22 games ... Ben Hansbrough topped the 20-plus point mark for a team-best eighth time ... Iyrone Nash reached double figures for the third time in the last four games ... Scott Martin notched his fourth consecutive double-figure scoring outing and 11th time overall ... Nash made his first career three-pointer in the game ... Notre Dame committed fewer than 10 turnovers in a game for the seventh time this season ... The 25-point margin of victory was Notre Dame's first win of 20 or more points in BIG EAST laws since a 33-point victory (90-57) were fusivalled evint in the 2008-90 erapsing. The last 20-plus point

ay since a 33-pooint victory (90-57) over Louisville during the 2008-90 campaign The last 20-plus point n for an Irish team in a BIG EAST road game was a 26-point win (95-69) at Seton Hall during the 2007-08 mpaign Notre Dame scored 80-plus points for the 10th time this season (twice in BIG EAST play).													
GAME		NOTRE DAME	89										
#24		LOUISVILLE	79										

February 9, 2011 • Notre Dame, Ind.

Purcell Pavilion at the Joyce Center												
Louisville	FG-A	3FG-A	FT-A	REB	PF	TP	Α	TO	BK	ST MIN		
Terrence Jennings	7-11	0-0	0-2	4-3-7	5	14	1	1	1	0 35		
Preston Knowles	5-17	3-7	0-0	0-1-1	4	13	3	2	0	2 34		
Peyton Siva	4-9	1-3	0-1	0-2-2	3	9	7	4	0	0 38		
Chris Smith	3-8	0-3	2-2	0-3-3	1	8	5	- 1	0	1 42		
Kyle Kuric	9-14	4-7	6-6	2-4-6	4	28	1	- 1	0	1 43		
George Goode	1-2	0-0	0-0	1-2-3	0	2	0	0	- 1	0 8		
Elisha Justice	1-2	0-0	0-0	0-3-3	1	2 2 3	1	0	0	0 7		
Mike Marra	1-1	1-1	0-0	0-3-3	1	3	1	0	0	0 16		
Stephan Van Treese	0-0	0-0	0-0	0-1-1	0	0	0	0	0	0 2		
Team				1-0-1				- 1				
Totals	31-64	9-21	8-11	8-22-30	19	79	19	10	2	4 225		
Total FG% 1st Ha	lf: 18-32,			1-24, 45.8%	OT:	2-8, 2	5.0%	G	iame	: 48.4%		
3-PT FG% 1st Ha	lf: 5-10, 50	0.0% 2	nd Half: 3	-9, 33.3%	OT:	1-2, 5	0.0%	G	iame	: 42.9%		
FT % 1st Ha	lf: 3-4, 75.	.0% 2	nd Half: 5	-7, 71.4%	OT:	0-0, 0	0.0%	G	iame	: 72.7%		
Deadball Rebounds:	1											
Natur Dame	FC A	250 4	ET A	DED	DE	TD		то	DI/	CT AAIN		
Notre Dame	FG-A	3FG-A	FT-A	REB	PF	<u>TP</u> 7	A 1	TO	BK			
Tyrone Nash Tim Abromaitis	2-6 6-13	0-0 2-4	3-6 9-9	3-3-6 3-5-8	2			1 0	0	0 28 1 44		
Carleton Scott		1-2		3-5-8 2-6-8		23 16	2		1	1 34		
Scott Martin	5-11 2-8	1-2	5-7 1-2	0-6-6	2	6	4	0	2	1 39		
	2-8 9-17	1-3 5-10	2-4	0-6-6	4	25	2	4	0	1 41		
Ben Hansbrough Eric Atkins	1-3	0-1	0-0	1-0-1	0	25	6	0	0	2 26		
Jack Cooley	1-3 5-5	0-0	0-0	3-0-3	2	10	0	0	0	0 13		
Team	3-3	0-0	0-0	3-1-4	2	10	U	U	U	0 13		
Totals	30-63	9-20	20-28	15-27-42	12	89	16	7	3	6 225		
	lf: 14-34,			1-22, 50.0%		5-7, 7				: 47.6%		
	lf: 7-14, 50			-4, 25.0%		1-2, 5				: 45.0%		
	lf: 5-8, 62.			1-15, 73.3%		4-5, 8				: 71.4%		
Deadball Rebounds:		-		5, . 5.5 /0	٥	. 5, 0	0.07					
SCORE BY PERIODS	•	1 2	OT	F								
Louisville		44 30		79								
Notre Dame		40 34		89								
OFFICIALS: John Cal	nill. Pat Dri											
TECHNICALS: Louisy				e - None								
ATTENDANCE: 8.659		-, ,,										

Notes: This was the fifth time in the last nine meetings in the series that the final outcome was decided in overtime ... Prior to the victory, Notre Dame had lost the four previous overtime decisions ... The Irish opened up the overtime stanza on a 14-0 run ... Notre Dame improved to 2-0 in overtime games ... This is the best 24-game start under Mike Brey and the quickest (date wise) that a Notre Dame team has reached the 20-win mark with the straight year and eighth time Brey ... The last time Notre Dame reached the 20-win mark in five consecutive campaigns was from 1983-89 ... The Irish improved to 5-2 against ranked teams ... Five of Notre Dame's nine BIG EAST wins have been against ranked opponents ... The Irish had four players in double figures for the third consecutive game and 10th time ... Ben Hansbrough reached 20-plus points for the 10th time and fourth time in the last five contests ... Tim Abromaitis reached the 20-point mark for the eighth time and first since the BIG EAST opener against Georgetown ... Carleton Scott scored nine of Notre Dame's 15 overtime points ... Jack Cooley's 10 points (all in the first half) marked his third double-digit scoring outing of the season ... Notre Dame extended its home win streak to 17 games and improved to 15-0 at home this season ... Notre Dame improved to 4-3 when trailing at halftime ... The Irish topped the 80-point mark for the 11th time and ninth time at home.



Rutgers 33 36 69 Notre Dame 37 39 76 OFFICIALS: Karl Hess, Joe Lindsay, James Breeding

SCORE BY PERIODS

GAME 💪			N	OTRE	DAN	1E				7	8
#25		= /		USI	F				T	5	5
		February	,	1 • Tampa, Fl	a.						
			Sun D								
Notre Dame	FG-A	3FG-A	FT-A	REB	PF	<u>TP</u>	<u>A</u>	TO	BK		MIN
Tyrone Nash Tim Abromaitis	5-6 5-8	0-0 2-3	0-0 0-0	1-5-6 0-3-3	0	10 12	2	1	1	0	29 28
Carleton Scott	5-8 5-11	2-3 2-5	1-1	0-3-3 0-11-11	4	13	3	3	2	1	33
Scott Martin	3-11 4-6	2-3	0-0	0-11-11	0	10	2	2	3	1	30
	5-10	0-2	2-3	0-7-7	2	12	8	2	0	2	27
Ben Hansbrough Eric Atkins	0-4	0-2	0-0	0-2-2	0	0	7	1	0	1	17
Tom Kopko	0-4	0-1	0-0	0-0-0	0	0	0	0	0	0	1
	1-2	1-2	0-0	0-0-0	0	3	0	1	0	0	5
Alex Dragicevich Tom Knight	0-2	0-0	0-0	0-0-0	0	0	0	0	0	0	5
	0-2	0-0	0-0		1		0	1	0	0	9
Joey Brooks	9-10	0-0	0-2	0-0-0	i	0 18	0	0	1	1	16
Jack Cooley Team	9-10	0-0	0-1	6-2-8 2-1-3	- 1	10	U	U	1	- 1	16
Totals	34-61	7-17	3-7	9-31-40	10	78	23	13	8	0	200
Total FG%		18-27, 66.7					23		о ne: 5		
3-PT FG%		4-7, 57.1%	70	2nd Half: 16 2nd Half: 3-					ne: 3 ne: 4		
FT %									ne: 4		
Deadball Rebounds: 2	ist maii:	1-4, 25.0%		2nd Half: 2-	3, 66./	/o		Gan	ne: 4	2.97	0
Deadbail Rebounds: 2											
USF	FG-A	3FG-A	FT-A	REB	PF	TP	Α	TO	BK	ST	MIN
Ron Anderson Jr.	3-7	0-0	0-0	6-5-11	3	6	1	0	0	0	22
Augustus Gilchrist	1-10	0-2	1-4	2-1-3	3	3	1	3	Õ	2	25
Toarlyn Fitzpatrick	2-7	0-2	0-0	5-4-9	0	4	Ó	2	1	0	22
Hugh Robertson	2-8	0-1	1-1	0-1-1	Ô	5	Õ	1	1	1	30
Anthony Crater	0-5	0-2	0-0	0-2-2	ĭ	ő	ő	ż	ò	i	22
LaVonte Dority	1-3	0-1	0-0	0-0-0	2	2	4	3	Õ	0	17
lawanza Poland	1-6	1-4	0-0	0-1-1	0	3	2	1	Õ	1	18
Shedrick Haynes	0-1	0-0	0-0	0-0-0	Õ	Ö	0	Ò	Õ	Ó	1
Shaun Noriega	7-12	6-10	3-4	0-3-3	Ô	23	Õ	Ö	Õ	2	28
Mike Burwell	1-2	0-0	0-0	1-0-1	Õ	2	Õ	Ö	Õ	0	1
larrid Famous	3-8	0-0	1-2	3-3-6	ő	7	ő	2	ĭ	ŏ	14
Team				4-0-4	-	-		_		-	
Totals	21-69	7-22	6-11	21-20-41	9	55	8	14	3	7	200
Total FG%		6-30, 20.0%		2nd Half: 15			-		ne: 3		
3-PT FG%		1-7, 14.3%		2nd Half: 6-					ne: 3		
FT %		4-6, 66.7%		2nd Half: 2-					ne: 5		
Deadball Rebounds: 1		, ,			-, .0.0	-		Jul		,	-
SCORE BY PERIODS		1 2	F								
Notre Dame		41 37									
USF		17 38									
	u 14:1 D										
OFFICIALS: Ed Corbet				re							
TECHNICALS: Notre I	Jame - No	one, USF -	None								
ATTENDANCE: 6,104											
Notas: Notro Damo ros	school the 1	O min min m	ark for the	cocond straight	concon	and the	0.0010	mak ain	no in	11.	0000

ATTENDANCE: 6,104

Notes: Notre Dame reached the 10-win win mark for the second straight season and the seventh time in 11 years ... With their fifth consecutive win against USF, the Irish improved to 7-1 all-time in the series ... Notre Dame's 21-4 record signifies the best 25-game start under Mike Brey and it marked the first time since the 1980-81 campaign that Irish won 21 of their first 25 games ... The Irish exheded their current win streak to seven games in conference play and matches the second-longest BIG EAST regular season win streak in program history ... For the first time in program history ... The properties of the program history ... The properties of the program history ... The properties of the program history ... If a 18 program history ... If a 18 properties of the properti

Notre Dame matched	a season-hig	th with eigh	nt blocked s	hots.					_		
GAME			N	OTRE I	DAN	1E			┙	9	4
#27	SONIDAY(<u> </u>		PROVID	ENC	Œ				9	3
	- 1	,		Providence,	R.I.						
			nkin' Don	uts Center							
Notre Dame	FG-A	3FG-A	FT-A	REB	PF	TP	Α	TO	BK		MIN
Tyrone Nash	4-8	0-1	5-9	4-4-8	2	13	7	1	1	0	39
Tim Abromaitis	11-16	4-7	2-4	2-3-5	0	28	1	1	0	2	32
Carleton Scott	2-10	0-5	2-2	4-6-10	2	6	5	2	3	0	32
Scott Martin	4-8	2-4	0-0	0-5-5	3	10	1	3	0	1	33
Ben Hansbrough	10-13	3-5	9-11	0-1-1	3	32	4	2	0	0	39
Eric Atkins	0-0	0-0	3-4	0-1-1	2	3	0	1	0	0	17
Joey Brooks	0-0	0-0	0-0	0-0-0	0	0	0	0	0	0	0 +
Jack Cooley	1-2	0-0	0-0	1-1-2	0	2	2	0	0	0	8
Team				1-0-1							
Totals	32-57	9-22	21-30	12-21-33	12	94	20	10	4	3	200
Total FG%		18-31, 58		2nd Half: 1					ne:		
3-PT FG%		8-16, 50.0		2nd Half: 1					ne:		
FT %		4-6, 66.79		2nd Half: 1					ne:		
Deadball Rebounds: 5		. 0, 00.	, 0		, .	0.070		Ou.		. 0.0	,,,
Deadban Rebounds. 5	•										
Providence	FG-A	3FG-A	FT-A	REB	PF	TP	Α	TO	BK	ST	MIN
Marshon Brooks	20-28	6-10	6-10	2-3-5	4	52	4	1	0	1	40
Kadeem Batts	1-6	0-0	2-4	5-2-7	4	4	4	1	0	0	27
Duke Mondy	3-9	2-6	0-0	2-3-5	4	8	0	0	0	2	29
Gerard Coleman	6-10	0-1	0-0	1-1-2	2	12	1	ĭ	Õ	1	35
Vincent Council	5-10	3-4	0-0	0-5-5	4	13	6	Ó	ĭ	2	40
Dre Evans	0-0	0-0	0-0	0-0-0	1	0	Õ	ő	ò	0	2
Ron Giplaye	0-0	0-0	0-0	0-0-0	i	ŏ	Õ	ő	ŏ	ŏ	3
Bryce Cotton	0-1	0-0	0-0	1-0-1	Ö	ŏ	ŏ	ő	ŏ	ŏ	7
Bilal Dixon	2-4	0-0	0-0	1-1-2	2	4	Ő	1	ő	Ö	12
Ray Hall	0-0	0-0	0-0	0-0-0	0	ó	Ő	ò	Ő	Ő	5
Team	0-0	0-0	0-0	0-1-1	O	U	U	U	U	U	,
Totals	37-68	11-21	8-14	12-16-28	22	93	15	4	1	6	200
Total FG%		17-35, 48		2nd Half: 2					ne: !		
3-PT FG%		4-9, 44.4		2nd Half: 7					ne:		
FT %											
	18t Hall:	0-2, 00.0	/0	2nd Half: 8	-12, 60	0.7%		Gai	ne:	o/.I	70
Deadball Rebounds: 4	t, I	1 2	F								
SCORE BY PERIODS											
Notre Dame		48 46									
Providence		38 55									
OFFICIALS: Tim Higgi											
TECHNICALS: Notre I		ne, Provid	ience - No	one							
ATTENIDANICE: 11 10											

Notes: Notre Dame won its eighth straight over the Friars to improve to 15-9 all-time in the series ... The Irish have won six straight at the Dunkin' Donuts Center ... Notre Dame's 22-5 record signifies the best 27-game start under Mike Brey ... The Irish registered their 11th BIG EAST win for the fourth time in 11 seasons ... Notre Dame eclipsed the 90-point mark for the fifth time this season and first in BIG EAST play ... Ben Hansbrough's 32 points were a career high and also marked the first 30-plus point outing of his career ... His 10 field goals were a career best ... It marked the 11th time this season with 20-plus points ... Tim Abromaitis' 28 points were a season high and the ninh 20-plus point outing of the season ... Tyrone Nash scored in double figures for the 14th time, while Scott Martin reached double digits for the 16th time .. Notre Dame dished off 20 or more assists for the eighth time ... Carleton Scott grabbed 10-plus rebounds for the eighth time ... Marshon Brooks' 52 points were the most ever scored by an opponent against the Irish ... Notre Dame registered its 43rd BIG EAST regular-season win to tie the school mark for wins over a four-year period.

GAME	W		N	OTRE I	DAN	ΛE			\top	5	8
#26		'[EST VIR		AII			floor	7	'2
	Feb	, ,		Morgantown,	W.Va.						
N. C. D.	F.C. A		WVU Co		DE	TD		TO	DI/	CT	14111
Notre Dame Tyrone Nash	FG-A 4-5	3FG-A	FT-A 2-5	REB 4-0-4	PF 0	10	A 2	<u>TO</u>	0 BK		<u>MIN</u> 23
	4-5 2-9	0-0 1-5	2-5 4-6	4-0-4 1-3-4	5	9	2	0	1	0	23 34
Tim Abromaitis Carleton Scott	2-9 4-11	1-5 3-7	0-0	3-8-11	2	11	1	3	2	1	39
	4-11 4-11	3-/ 1-6		4-2-6	2	9	0	2	0	0	39
Scott Martin			0-0 2-2	4-2-6 2-5-7	4			0			
Ben Hansbrough	7-18	3-7			5	19	2		0	2	38
Eric Atkins	0-2	0-0	0-0	0-1-1	3	0	3	1	0	0	21
Alex Dragicevich	0-2	0-2	0-0	0-0-0	0	0	0	0	0	0	2
Joey Brooks	0-0	0-0	0-0	0-1-1	0	0	0	0	0	0	2
Jack Cooley	0-2	0-0	0-0	0-3-3	1	0	1	0	0	0	9
Team				2-0-2	1						-
Totals	21-60	8-27	8-13	16-23-39	21	58		10			200
Total FG%	1st Half:	11-31, 35.	.5%	2nd Half: 1	0-29, 3	34.5%		Gar	ne: 3	35.0	1%
3-PT FG%	1st Half:			2nd Half: 5				Gar	ne: 2	29.6	%
FT %	1st Half: 2			2nd Half: 6				Gar	ne: 6	51.5	%
Deadball Rebound	ds: 1	,			-,						,
											-
West Virginia	FG-A	3FG-A	FT-A	REB	PF	TP	Α		BK		MIN
Cam Thoroughma		0-0	2-2	0-1-1	3	4	0	1	2	0	27
Kevin Jones	4-11	2-4	4-4	4-6-10	2	14	3	0	0	1	40-
John Flowers	2-5	0-1	1-2	4-6-10	4	5	0	0	2	2	29
loe Mazzulla	6-10	1-2	3-7	0-5-5	1	16	7	1	0	0	40
Darryl Bryant	5-11	4-7	10-12	0-2-2	i	24	0	Ó	Õ	1	28
Casey Mitchell	1-4	0-2	0-0	0-1-1	ò	2	Õ	ő	ŏ	ò	9
Ionnie West	1-2	1-2	0-0	0-0-0	ő	3	Õ	0	Ő	ő	5
Deniz Kilicli	1-3	0-0	0-0	0-5-5	2	2	1	1	1	0	12
Dalton Pepper	1-5	0-0	0-0	1-0-1	0	2	Ó	i	Ó	1	10
Team	1-3	0-2	0-0	3-0-3	1	_	U	i	U	1	10
Totals	22-54	8-20	20-27	12-26-38	14	72	11	5	5	-	200
Total FG%											
	1st Half: 8			2nd Half: 1					ne: 4		
3-PT FG%	1st Half: 2			2nd Half: 6					ne: 4		
FT %	1st Half: 8	3-10, 80.0	1%	2nd Half: 1	2-1/, /	70.6%		Gar	ne: 7	74.1	%
Deadball Rebound	ds: 4,1										
CCORE BY BERIO	D.C.	4 0	-								
SCORE BY PERIO		1 2	F								
Notre Dame		27 31									
West Virginia		26 46									
OFFICIALS: Ed Co											
TECHNICALS: No		iM, St. Joh	ın's - TEA	M							
ATTENDANCE: 12	2,298										
ATTENDANCE: 12	2,298										

Notes: This was the 37th meeting between the two teams ... The Irish are 8-8 all-time in games played at West Virginia ... Notre Dame extended its consecutive games mark with at least one three-pointer to 400 ... The Irish lost for the first time this season when leading at the half (17-1) ... It marked the first time this season that the Irish did not receive any points from the bench ... Notre Dame's seven-game BIG EAST win streak (which matched the second-longest in programhistory) ... Ben Hansbrough recorded his ninth straight double-figure outing ... Carleton Scott registered his seventh double-double of the season and 10th of his career ... Tyrone Nash reached double figures for the 13th time and 27th time in his career.

GAME	FR.	_	N	OTRE I	DA۸	1E			66
#28	SETONHALL			SETON	HAL	L			48
	F	,		Notre Dame					
Seton Hall	FG-A	3FG-A	FT-A	the Joyce Cen REB	PF	TP	A	TO B	ST MIN
Herb Pope	1-9	0-0	2-2	1-3-4	3	4	1	0 0	
eff Robinson	5-10	2-3	4-4	0-5-5	3	16	i		
ordan Theodore	3-8	1-2	0-0	0-2-2	4	7	4	2 0	
eremy Hazell	5-13	1-7	3-3	1-0-1	0	14	1	3 0 2 0 2 0	
uguan Edwin	1-6	0-1	0-1	2-5-7	4		1	1 0	
niel Polynice	1-5	0-2	0-0	0-4-4	1	2	3	2 0	
Patrik Auda	1-4	1-1	0-0	1-1-2	1	3	0	1 1	0 15
Aaron Geramipoor	0-1	0-0	0-0	2-2-4	0	0	0	0 0	0 7
Геат '				2-1-3	1			1	
Totals	17-56	5-16	9-10	9-23-32	17	48	11	12 1	7 200
Total FG%	1st Half:	10-30, 33	.3%	2nd Half: 7	-26, 26	5.9%		Game:	30.4%
3-PT FG%	1st Half:	4-9, 44.49	%	2nd Half: 1	-7, 14.	3%		Game:	31.3%
FT %		3-3, 100.0	0%	2nd Half: 6	-7, 85.	7%		Game:	90.0%
Deadball Rebounds:	0								
Notre Dame	FG-A	3FG-A	FT-A	REB	PF	TP	Α	то в	C ST MIN
Tyrone Nash	1-2	0-0	1-1	5-4-9	2	3	5	4 0	
							-		
			6-10	2-6-8	Ω	22	')	1 0	1 40.
Tim Abromaitis	6-16	4-9	6-10 2-2	2-6-8	0	22	2	1 0	
Tim Abromaitis Carleton Scott	6-16 3-7	4-9 0-2	2-2	1-9-10	3	8	0	5 2	1 34
Fim Abromaitis Carleton Scott Scott Martin	6-16 3-7 2-7	4-9 0-2 2-5	2-2 0-0	1-9-10 1-3-4	3	8 6	0	5 2 0 1	1 34 2 35
Tim Abromaitis Carleton Scott Scott Martin Ben Hansbrough	6-16 3-7 2-7 7-15	4-9 0-2 2-5 2-5	2-2 0-0 5-7	1-9-10 1-3-4 1-6-7	3 1 2	8 6 21	0 3 2	5 2 0 1 1 1	1 34 2 35 1 38
Tim Abromaitis Carleton Scott Scott Martin Ben Hansbrough Eric Atkins	6-16 3-7 2-7 7-15 0-1	4-9 0-2 2-5 2-5 0-0	2-2 0-0 5-7 0-0	1-9-10 1-3-4 1-6-7 0-0-0	3 1 2 2	8 6	0 3 2 1	5 2 0 1 1 1 1 0	1 34 2 35 1 38 0 16
I'm Abromaitis Carleton Scott Scott Martin Ben Hansbrough Eric Atkins ack Cooley	6-16 3-7 2-7 7-15	4-9 0-2 2-5 2-5	2-2 0-0 5-7	1-9-10 1-3-4 1-6-7 0-0-0 0-1-1	3 1 2	8 6 21 0	0 3 2	5 2 0 1 1 1 1 0 1 0	1 34 2 35 1 38 0 16
rim Abromaitis Carleton Scott Scott Martin Ben Hansbrough Eric Atkins ack Cooley Jeam	6-16 3-7 2-7 7-15 0-1 0-0	4-9 0-2 2-5 2-5 0-0 0-0	2-2 0-0 5-7 0-0 0-2	1-9-10 1-3-4 1-6-7 0-0-0 0-1-1 0-2-2	3 1 2 2 1	8 6 21 0 0	0 3 2 1 0	5 2 0 1 1 1 1 0 1 0 2	1 34 2 35 1 38 0 16 0 3
rim Abromaitis Carleton Scott Scott Martin Ben Hansbrough Eric Atkins ack Cooley Feam Totals	6-16 3-7 2-7 7-15 0-1 0-0	4-9 0-2 2-5 2-5 0-0 0-0	2-2 0-0 5-7 0-0 0-2 14-22	1-9-10 1-3-4 1-6-7 0-0-0 0-1-1 0-2-2 10-31-41	3 1 2 2 1	8 6 21 0 0	0 3 2 1 0	5 2 0 1 1 1 1 0 1 0 2 15 4	1 34 2 35 1 38 0 16 0 3 5 200
fim Abromaitis Carleton Scott Scott Martin Ben Hansbrough Eric Atkins ack Cooley Feam Fotals Fotals Fotal FG%	6-16 3-7 2-7 7-15 0-1 0-0 19-48 1st Half:	4-9 0-2 2-5 2-5 0-0 0-0 8-21 8-25, 32.0	2-2 0-0 5-7 0-0 0-2 14-22	1-9-10 1-3-4 1-6-7 0-0-0 0-1-1 0-2-2 10-31-41 2nd Half: 1	3 1 2 2 1 1 11 1-23, 4	8 6 21 0 0 60 17.8%	0 3 2 1 0	5 2 0 1 1 1 1 1 0 1 0 2 15 4 Game:	1 34 2 35 1 38 0 16 0 3 5 20 0 39.6%
fim Abromaitis Carleton Scott Scott Martin Ben Hansbrough sric Atkins ack Cooley feam fotals Total FG% 8-PT FG%	6-16 3-7 2-7 7-15 0-1 0-0 19-48 1st Half:	4-9 0-2 2-5 2-5 0-0 0-0 8-21 8-25, 32.0 5-13, 38.5	2-2 0-0 5-7 0-0 0-2 14-22 0% 5%	1-9-10 1-3-4 1-6-7 0-0-0 0-1-1 0-2-2 10-31-41 2nd Half: 1 2nd Half: 3	3 1 2 2 1 11 1-23, 4 -8, 37.	8 6 21 0 0 60 47.8% 5%	0 3 2 1 0	5 2 0 1 1 1 1 0 1 0 2 15 4 Game:	1 34 2 35 1 38 0 16 0 3 5 20 39.6% 38.1%
rim Abromaitis Carleton Scott Scott Martin Ben Hansbrough Eric Atkins ack Cooley Feam Totals	6-16 3-7 2-7 7-15 0-1 0-0 19-48 1st Half: 1st Half:	4-9 0-2 2-5 2-5 0-0 0-0 8-21 8-25, 32.0	2-2 0-0 5-7 0-0 0-2 14-22 0% 5%	1-9-10 1-3-4 1-6-7 0-0-0 0-1-1 0-2-2 10-31-41 2nd Half: 1	3 1 2 2 1 11 1-23, 4 -8, 37.	8 6 21 0 0 60 47.8% 5%	0 3 2 1 0	5 2 0 1 1 1 1 0 1 0 2 15 4 Game:	1 34 2 35 1 38 0 16 0 3 5 20 0 39.6%
fim Abromaitis Carleton Scott Scott Martin Sen Hansbrough Erric Atkins ack Cooley Team Totals Totals Totals S-PT FG% FT %	6-16 3-7 2-7 7-15 0-1 0-0 19-48 1st Half: 1st Half:	4-9 0-2 2-5 2-5 0-0 0-0 8-21 8-25, 32.0 5-13, 38.5	2-2 0-0 5-7 0-0 0-2 14-22 0% 5%	1-9-10 1-3-4 1-6-7 0-0-0 0-1-1 0-2-2 10-31-41 2nd Half: 1 2nd Half: 3	3 1 2 2 1 11 1-23, 4 -8, 37.	8 6 21 0 0 60 47.8% 5%	0 3 2 1 0	5 2 0 1 1 1 1 0 1 0 2 15 4 Game:	1 34 2 35 1 38 0 16 0 3 5 20 0 39.6% 38.1%
fim Abromaitis Carleton Scott Scott Martin Sen Hansbrough Erric Atkins ack Cooley Team Totals Totals Totals S-PT FG% FT %	6-16 3-7 2-7 7-15 0-1 0-0 19-48 1st Half: 1st Half: 1st Half:	4-9 0-2 2-5 2-5 0-0 0-0 8-21 8-25, 32.0 5-13, 38.5 3-6, 50.0	2-2 0-0 5-7 0-0 0-2 14-22 0% 5%	1-9-10 1-3-4 1-6-7 0-0-0 0-1-1 0-2-2 10-31-41 2nd Half: 1 2nd Half: 3	3 1 2 2 1 11 1-23, 4 -8, 37.	8 6 21 0 0 60 47.8% 5%	0 3 2 1 0	5 2 0 1 1 1 1 0 1 0 2 15 4 Game:	1 34 2 35 1 38 0 16 0 3 5 20 0 39.6% 38.1%
Ifm Abromaitis Carleton Scott Scott Martin 3en Hansbrough Fric Atkins ack Cooley Ieam Iotals Iotals FG % 3-PT FG% Deadball Rebounds:	6-16 3-7 2-7 7-15 0-1 0-0 19-48 1st Half: 1st Half: 1st Half:	4-9 0-2 2-5 2-5 0-0 0-0 8-21 8-25, 32.0 5-13, 38.9 3-6, 50.0	2-2 0-0 5-7 0-0 0-2 14-22 0% 5% %	1-9-10 1-3-4 1-6-7 0-0-0 0-1-1 0-2-2 10-31-41 2nd Half: 1 2nd Half: 3	3 1 2 2 1 11 1-23, 4 -8, 37.	8 6 21 0 0 60 47.8% 5%	0 3 2 1 0	5 2 0 1 1 1 1 0 1 0 2 15 4 Game:	1 34 2 35 1 38 0 16 0 3 5 20 0 39.6% 38.1%
Ifm Abromaitis Carl Abromaitis Carl Abromaitis Gen Hansbrough Erric Atkins ack Cooley Ieam Totals Totals J-TFG% TF % Deadball Rebounds: GCORE BY PERIODS	6-16 3-7 2-7 7-15 0-1 0-0 19-48 1st Half: 1st Half: 1st Half:	4-9 0-2 2-5 2-5 0-0 0-0 8-21 8-25, 32.0 5-13, 38.5 3-6, 50.0	2-2 0-0 5-7 0-0 0-2 14-22 0% 5% %	1-9-10 1-3-4 1-6-7 0-0-0 0-1-1 0-2-2 10-31-41 2nd Half: 1 2nd Half: 3	3 1 2 2 1 11 1-23, 4 -8, 37.	8 6 21 0 0 60 47.8% 5%	0 3 2 1 0	5 2 0 1 1 1 1 0 1 0 2 15 4 Game:	1 34 2 35 1 38 0 16 0 3 5 20 0 39.6% 38.1%
fim Abromaitis Carleton Scott Scott Martin 3en Hansbrough ricic Atkins ack Cooley feam fotals FG% 3-PT FG% TC% Deadball Rebounds: SCORE BY PERIODS Seton Hall Notre Dame Durrich Scott Sim Burr, DEFFICIALS: Jim Burr,	6-16 3-7 2-7 7-15 0-1 0-0 19-48 1st Half: 1st Half:	4-9 0-2 2-5 2-5 0-0 0-0 8-21 8-25, 32.6 5-13, 38.9 3-6, 50.0 1 27 21 24 36 John Gaffr	2-2 0-0 5-7 0-0 0-2 14-22 0% 5% F 48 66 66 ney	1-9-10 1-3-4 1-6-7 0-0-0 0-1-1 0-2-2 10-31-41 2nd Half: 1 2nd Half: 1	3 1 2 2 1 11 1-23, 4 -8, 37.	8 6 21 0 0 60 47.8% 5%	0 3 2 1 0	5 2 0 1 1 1 1 0 1 0 2 15 4 Game:	1 34 2 35 1 38 0 16 0 3 5 20 39.6% 38.1%
fim Abromaitis Carleton Scott Scott Martin 3en Hansbrough Fric Atkins ack Cooley Ieam Iotals Iotal FG% 3-PT FG% Deadball Rebounds: GCORE BY PERIODS Seton Hall	6-16 3-7 2-7 7-15 0-1 0-0 19-48 1st Half: 1st Half: 4	4-9 0-2 2-5 2-5 0-0 0-0 8-21 8-25, 32.6 5-13, 38.9 3-6, 50.0 1 27 21 24 36 John Gaffr	2-2 0-0 5-7 0-0 0-2 14-22 0% 5% F 48 66 66 ney	1-9-10 1-3-4 1-6-7 0-0-0 0-1-1 0-2-2 10-31-41 2nd Half: 1 2nd Half: 1	3 1 2 2 1 11 1-23, 4 -8, 37.	8 6 21 0 0 60 47.8% 5%	0 3 2 1 0	5 2 0 1 1 1 1 0 1 0 2 15 4 Game:	1 34 2 35 1 38 0 16 0 3 5 20 0 39.6% 38.1%

ATTENDANCE: 9,149
Notes: Notre Dame defeated Seton Hall for the 17th time in the 25 meetings between the two schools ... The Irish have won eight of the last nine contests ... Notre Dame's 23 wins are tied for the fourth-most during the 11 seasons of the Mike Brey era ... Notre Dame won its 12th BIG EAST regular-season game — the second-most regular-season wins in program history ... Notre Dame earned its 44th BIG EAST regular-season win since 2007 — the most regular-season league victories over a four-year span in program history ... Notre Dame improved to 16-0 at home and won its 18th straight home contest ... Tim Abromaitis scored his 1,000th career point to become the 51st player in program history to reach that mark ... Abromaitis scored 20-plus points for the 10th time this season ... Ben Hansbrough extended his double-figure scoring streak to a career-best 11 consecutive games as he netted 20-plus points for the 12th time ... Seton Hall's 48 points were the fewest scored by an Irish opponent in a BIG EAST game this season and the second time in 2010-11 that Notre Dame has held an opponent to under 50 points ... Notre Dame improved to 19-1 when outrebounding its opponent ... Carleton Scott grabbed 10-plus rebounds for the 10th time ... The Irish are 20-0 when outrebounding heir opponent ... Notre Dame trailed at the half for the eighth time this season and are 5-3 in those contests.



2010-11 Notre Dame Men's Basketball Notre Dame Combined Team Statistics (as of Feb 26, 2011) All games

RECORD:	OVERALL	HOME	AWAY	NEUTRAL
ALL GAMES	23-5	16-0	4-4	3-1
CONFERENCE	12-4	8-0	4-4	0-0
NON-CONFERENCE	11-1	8-0	0-0	3-1

					Total		3-Poir	nt	F-Thro	W		Rebou	ınds									
##	Player	gp-gs	min	avg	fg-fga	fg%	3fg-fga	3fg%	ft-fta	ft%	off	def	tot	avg	pf	dq	а	to	blk	stl	pts	avg
23	HANSBROUGH, Ben	28-28	983	35.1	158-333	.474	66-157	.420	123-152	.809	23	86	109	3.9	72	1	111	61	2	34	505	18.0
21	ABROMAITIS, Tim	28-28	949	33.9	132-296	.446	57-141	.404	95-122	.779	39	137	176	6.3	52	1	48	46	14	25	416	14.9
34	SCOTT, Carleton	24-23	721	30.0	94-201	.468	36-98	.367	49-55	.891	35	141	176	7.3	58	1	51	36	44	16	273	11.4
14	MARTIN, Scott	27-27	822	30.4	94-223	.422	29-86	.337	50-75	.667	30	105	135	5.0	54	0	49	41	9	12	267	9.9
01	NASH, Tyrone	28-28	812	29.0	80-164	.488	1-2	.500	105-154	.682	71	95	166	5.9	63	3	78	51	16	9	266	9.5
00	ATKINS, Eric	28-6	736	26.3	52-123	.423	19-52	.365	45-63	.714	13	42	55	2.0	48	0	98	33	1	20	168	6.0
45	COOLEY, Jack	28-0	287	10.3	48-73	.658	0-0	.000	15-28	.536	39	42	81	2.9	41	0	10	9	14	6	111	4.0
12	DRAGICEVICH, Alex	11-0	54	4.9	5-17	.294	2-10	.200	8-10	.800	3	5	8	0.7	1	0	2	2	0	0	20	1.8
33	BROGHAMMER, Mike	10-0	52	5.2	8-20	.400	0-0	.000	2-6	.333	6	4	10	1.0	8	0	1	2	2	0	18	1.8
32	BROOKS, Joey	23-0	193	8.4	11-30	.367	1-11	.091	15-35	.429	6	22	28	1.2	19	0	10	15	0	9	38	1.7
25	KNIGHT, Tom	11-0	46	4.2	8-18	.444	0-0	.000	2-2	1.000	7	7	14	1.3	1	0	2	1	2	0	18	1.6
05	KOPKO, Tom	9-0	20	2.2	1-7	.143	1-5	.200	0-0	.000	2	0	2	0.2	0	0	3	0	0	0	3	0.3
	Team										39	44	83		2			10				
	Total	28	5675		691-1505	.459	212-562	.377	509-702	.725	313	730	1043	37.2	419	6	463	307	104	131	2103	75.1
	Opponents	28	5675		669-1635	.409	191-533	.358	298-418	.713	299	605	904	32.3	582	-	382	300	89	151	1827	65.2

TEAM STATISTICS	ND	OPP	Date	Opponent	
SCORING	2103	1827	11-12-10	GEORGIA SOUTHERN	
Points per game	75.1	65.2	11-14-10	LIBERTY	
Scoring margin	+9.9	-	11-17-10	CHICAGO STATE	
FIELD GOALS-ATT	691-1505	669-1635	11-22-10	MAINE	
Field goal pct	.459	.409	^ 11-25-10	vs Georgia	
3 POINT FG-ATT	212-562	191-533	^ 11-26-10	vs California	
3-point FG pct	.377	.358	^ 11-28-10	vs Wisconsin	
3-pt FG made per game	7.6	6.8	11-30-10	INDIANA STATE	
FREE THROWS-ATT	509-702	298-418	@ 12-8-10	vs Kentucky	
Free throw pct	.725	.713	12-11-10	GONZAGA	
F-Throws made per game	18.2	10.6	12-19-10	STONY BROOK	
REBOUNDS	1043	904	12-22-10	UMBC	
Rebounds per game	37.2	32.3	* 12-29-10	GEORGETOWN	
Rebounding margin	+5.0	-	* 1-1-11	at Syracuse	
ASSISTS	463	382	* 1-4-11	CONNECTICUT	
Assists per game	16.5	13.6	* 1-8-11	ST. JOHN'S	
TURNOVERS	307	300	* 1-10-11	at Marquette	
Turnovers per game	11.0	10.7	* 1-16-11	at ST. JOHN'S	
Turnover margin	-0.2	-	* 1-19-11	CINCINNATI	
Assist/turnover ratio	1.5	1.3	* 1-22-11	MARQUETTE	
STEALS	131	151	* 1-24-11	at PITT	
Steals per game	4.7	5.4	* 2-3-11	at DePaul	
BLOCKS	104	89	* 2-6-11	RUTGERS	
Blocks per game	3.7	3.2	* 2-9-11	LOUISVILLE	
ATTENDANCE	123201	128456	* 2-12-11	at USF	
Home games-Avg/Game	16-7700	8-12715	* 2-19-11	at West Virginia	
Neutral site-Avg/Game	-	4-6684	* 2-23-11	at Providence College	
			* 2-26-11	SETON HALL	

Score by Periods

Notre Dame

Opponents

1st 2nd

1027 1034

813 988

OT OT2

20

14

22

12

Totals

2103

1827

* = Conference game

Score

98-61

72-51

102-62

97-72

89-83

57-44

58-51

81-72

58-72

83-79

88-62

93-53

69-55

58-70

73-70

76-61

57-79

54-72

66-58

80-75

56-51 83-58

76-69

89-79

78-55

58-72

94-93

60-48

W

W

W

W

Wo2

W

W

W

L

W W

W

W

L

W

W

L

L W

W

W

W W

Wot

W

L

W

W

Att.

8165

6478

6252

6303

2973

2932

3428

7080

17404

8570

6211

6265

9149

23058

7291

8032

16951

8550

8309

9149

12591

10982

8139

8659

6104

12298

11185

9149

^{^ =} Old Spice Classic (Orlando, Fla.)

^{@ =} SEC/BIG EAST Invitational (Louisville, Ky.)

2010-11 Notre Dame Men's Basketball Notre Dame Season Box Score (as of Feb 26, 2011) All games

RI	ECORD:			OV	ERALL	_		HON	1E		Δ	WA	Υ			NE	UTR	AL		_		
ΑL	L GAMES				23-5			16-	0			4-4					3-1					
CO	ONFERENCE				12-4			8-0)			4-4					0-0					
N	ON-CONFERENC	Ε			11-1			8-0)			0-0					3-1					
					Total		3-Poir	nt	F-Thro	W		Rebou	ınds									
##	Player	gp-gs	min	avg	fg-fga	fg%	3fg-fga	3fg%	ft-fta	ft%	off	def	tot	avg	pf	dq	а	to	blk	stl	pts	avg
23	HANSBROUGH, Ben	28-28	983	35.1	158-333	.474	66-157	.420	123-152	.809	23	86	109	3.9	72	1	111	61	2	34	505	18.0
21	ABROMAITIS, Tim	28-28	949	33.9	132-296	.446	57-141	.404	95-122	.779	39	137	176	6.3	52	1	48	46	14	25	416	14.9
34	SCOTT, Carleton	24-23	721	30.0	94-201	.468	36-98	.367	49-55	.891	35	141	176	7.3	58	1	51	36	44	16	273	11.4
14	MARTIN, Scott	27-27	822	30.4	94-223	.422	29-86	.337	50-75	.667	30	105	135	5.0	54	0	49	41	9	12	267	9.9
01	NASH, Tyrone	28-28	812	29.0	80-164	.488	1-2	.500	105-154	.682	71	95	166	5.9	63	3	78	51	16	9	266	9.5
00	ATKINS, Eric	28-6	736	26.3	52-123	.423	19-52	.365	45-63	.714	13	42	55	2.0	48	0	98	33	1	20	168	6.0
45	COOLEY, Jack	28-0	287	10.3	48-73	.658	0-0	.000	15-28	.536	39	42	81	2.9	41	0	10	9	14	6	111	4.0
12	DRAGICEVICH, Alex	11-0	54	4.9	5-17	.294	2-10	.200	8-10	.800	3	5	8	0.7	1	0	2	2	0	0	20	1.8
33	BROGHAMMER, Mike	10-0	52	5.2	8-20	.400	0-0	.000	2-6	.333	6	4	10	1.0	8	0	1	2	2	0	18	1.8
32	BROOKS, Joey	23-0	193	8.4	11-30	.367	1-11	.091	15-35	.429	6	22	28	1.2	19	0	10	15	0	9	38	1.7
25	KNIGHT, Tom	11-0	46	4.2	8-18	.444	0-0	.000	2-2	1.000	7	7	14	1.3	1	0	2	1	2	0	18	1.6
05	KOPKO, Tom	9-0	20	2.2	1-7	.143	1-5	.200	0-0	.000	2	0	2	0.2	0	0	3	0	0	0	3	0.3
	Team										39	44	83		2			10				
	Total	28	5675		691-1505	.459	212-562	.377	509-702	.725	313	730	1043	37.2	419	6	463	307	104	131	2103	75.1
	Opponents	28	5675		669-1635	.409	191-533	.358	298-418	.713	299	605	904	32.3	582	-	382	300	89	151	1827	65.2

Score by Periods	1st	2nd	OT	OT2	Totals
Notre Dame	1027	1034	22	20	2103
Opponents	813	988	12	14	1827

2010-11 Notre Dame Men's Basketball Notre Dame Combined Team Statistics (as of Feb 26, 2011) Conference games

RECORD:	OVERALL	HOME	AWAY	NEUTRAL
ALL GAMES	12-4	8-0	4-4	0-0
CONFERENCE	12-4	8-0	4-4	0-0
NON-CONFERENCE	0-0	0-0	0-0	0-0

					Total		3-Poir	nt	F-Thro	W		Rebou	nds									
##	Player	gp-gs	min	avg	fg-fga	fg%	3fg-fga	3fg%	ft-fta	ft%	off	def	tot	avg	pf	dq	a	to	blk	stl	pts	avg
23	HANSBROUGH, Ben	16-16	594	37.1	102-211	.483	34-91	.374	83-99	.838	13	55	68	4.3	42	1	63	34	2	23	321	20.1
21	ABROMAITIS, Tim	16-16	557	34.8	74-159	.465	33-72	.458	42-59	.712	21	65	86	5.4	35	1	19	30	5	16	223	13.9
14	MARTIN, Scott	16-16	531	33.2	56-142	.394	18-54	.333	31-46	.674	17	68	85	5.3	34	0	31	28	7	9	161	10.1
34	SCOTT, Carleton	12-11	383	31.9	40-98	.408	17-46	.370	23-25	.920	20	74	94	7.8	29	0	21	20	21	10	120	10.0
01	NASH, Tyrone	16-16	479	29.9	49-93	.527	1-2	.500	45-72	.625	44	50	94	5.9	41	3	43	31	11	3	144	9.0
00	ATKINS, Eric	16-5	407	25.4	24-57	.421	9-24	.375	25-33	.758	4	11	15	0.9	31	0	56	19	0	17	82	5.1
45	COOLEY, Jack	16-0	153	9.6	24-37	.649	0-0	.000	4-11	.364	18	22	40	2.5	21	0	4	4	7	3	52	3.3
12	DRAGICEVICH, Alex	5-0	17	3.4	2-7	.286	1-6	.167	1-2	.500	0	1	1	0.2	0	0	1	2	0	0	6	1.2
32	BROOKS, Joey	12-0	86	7.2	2-6	.333	0-2	.000	10-23	.435	1	8	9	0.8	9	0	0	5	0	4	14	1.2
33	BROGHAMMER, Mike	3-0	5	1.7	1-1	1.000	0-0	.000	0-0	.000	0	0	0	0.0	0	0	0	0	1	0	2	0.7
25	KNIGHT, Tom	5-0	10	2.0	1-3	.333	0-0	.000	0-0	.000	1	0	1	0.2	0	0	0	0	0	0	2	0.4
05	KOPKO, Tom	3-0	3	1.0	0-1	.000	0-1	.000	0-0	.000	0	0	0	0.0	0	0	1	0	0	0	0	0.0
	Team										22	22	44		2			9				
	Total	16	3225		375-815	.460	113-298	.379	264-370	.714	161	376	537	33.6	244	5	239	182	54	85	1127	70.4
	Opponents	16	3225		386-907	.426	113-290	.390	180-247	.729	182	338	520	32.5	312	-	214	174	53	91	1065	66.6

TEAM STATISTICS	ND	OPP
SCORING	1127	1065
Points per game	70.4	66.6
Scoring margin	+3.9	-
FIELD ĞOALŠ-ATT	375-815	386-907
Field goal pct	.460	.426
3 POINT FG-ATT	113-298	113-290
3-point FG pct	.379	.390
3-pt FG made per game	7.1	7.1
FREE THROWS-ATT	264-370	180-247
Free throw pct	.714	.729
F-Throws made per game	16.5	11.3
REBOUNDS	537	520
Rebounds per game	33.6	32.5
Rebounding margin	+1.1	-
ASSISTS	239	214
Assists per game	14.9	13.4
TURNOVERŠ	182	174
Turnovers per game	11.4	10.9
Turnover margin	-0.5	-
Assist/turnover ratio	1.3	1.2
STEALS	85	91
Steals per game	5.3	5.7
BLOCKS	54	53
Blocks per game	3.4	3.3
ATTENDANČE	67877	101719
Home games-Avg/Game	8-8485	8-12715
Neutral site-Avg/Game	-	0-0
3		

Score by Periods	1st	2nd	OT	Totals
Notre Dame	542	570	15	1127
Opponents	475	585	5	1065

	Date	Opponent		Score	Att.
*	12-29-10	GEORGETOWN	W	69-55	9149
*	1-1-11	at Syracuse	L	58-70	23058
*	1-4-11	CONNECTICUT	W	73-70	7291
*	1-8-11	ST. JOHN'S	W	76-61	8032
*	1-10-11	at Marquette	L	57-79	16951
*	1-16-11	at ST. JOHN'S	L	54-72	8550
*	1-19-11	CINCINNATI	W	66-58	8309
*	1-22-11	MARQUETTE	W	80-75	9149
*	1-24-11	at PITT	W	56-51	12591
*	2-3-11	at DePaul	W	83-58	10982
*	2-6-11	RUTGERS	W	76-69	8139
*	2-9-11	LOUISVILLE	Wot	89-79	8659
*	2-12-11	at USF	W	78-55	6104
*	2-19-11	at West Virginia	L	58-72	12298
*	2-23-11	at Providence College	W	94-93	11185
*	2-26-11	SETON HALL	W	60-48	9149

^{* =} Conference game
^ = Old Spice Classic (Orlando, Fla.)
@ = SEC/BIG EAST Invitational (Louisville, Ky.)

2010-11 Notre Dame Men's Basketball Notre Dame Season Schedule/Results & Leaders (as of Feb 26, 2011) All games

AWAY

8659 (25)HANSBROUGH, Ben

12298 (19)HANSBROUGH, Ben

11185 (32)HANSBROUGH, Ben

9149 (22)ABROMAITIS, Tim

6104 (18)COOLEY, Jack

NEUTRAL

(8) ABROMAITIS, Tim

(8)SCOTT, Carleton

(11)SCOTT, Carleton

(11)SCOTT, Carleton

(10)SCOTT, Carleton

(10)SCOTT, Carleton

HOME

OVERALL

ALL GAME	S	23-5		16	6-0		4-4	3-1
CONFERE	NCE	12-4		8	-0		4-4	0-0
NON-CON	FFRENCE	11-1		8	-0		0-0	3-1
				· ·				.
Date	Opponent			Score		Att.	High Points	High Rebounds
11-12-10	GEORGIA SOUTH	ERN	W	98-61		8165	(20)HANSBROUGH, Ben	(7)SCOTT, Carleton
11-14-10	LIBERTY		W	72-51		6478	(19)HANSBROUGH, Ben	(9)NASH, Tyrone
11-17-10	CHICAGO STATE		W	102-62		6252	(22)HANSBROUGH, Ben	(11)SCOTT, Carleton
11-22-10	MAINE		W	97-72		6303	(26)ABROMAITIS, Tim	(11)NASH, Tyrone
11-25-10	^vs Georgia		Wo2	89-83		2973	(25)ABROMAITIS, Tim	(11)SCOTT, Carleton
11-26-10	^vs California		W	57-44		2932	(16)SCOTT, Carleton	(11)ABROMAITIS, Tim
11-28-10	^vs Wisconsin		W	58-51		3428	(12)SCOTT, Carleton	(9)ABROMAITIS, Tim
							(12)ATKINS, Eric	
11-30-10	INDIANA STATE		W	81-72		7080	(24)HANSBROUGH, Ben	(8)SCOTT, Carleton
12-8-10	@vs Kentucky			58-72	L	17404	(21)HANSBROUGH, Ben	(8)SCOTT, Carleton
								(8)ABROMAITIS, Tim
12-11-10	GONZAGA		W	83-79		8570	(23)SCOTT, Carleton	(8)ABROMAITIS, Tim
12-19-10	STONY BROOK		W	88-62		6211	(22)ABROMAITIS, Tim	(8)ABROMAITIS, Tim
12-22-10	UMBC		W	93-53		6265	(21)ABROMAITIS, Tim	(11)ABROMAITIS, Tim
12-29-10	*GEORGETOWN		W	69-55		9149	(20)ABROMAITIS, Tim	(10)NASH, Tyrone
1-1-11	*at Syracuse			58-70	L	23058	(15)ABROMAITIS, Tim	(7)ABROMAITIS, Tim
								(7)MARTIN, Scott
1-4-11	*CONNECTICUT		W	73-70		7291	(21)HANSBROUGH, Ben	(7)NASH, Tyrone
								(7)ABROMAITIS, Tim
1-8-11	*ST. JOHN'S		W	76-61			(26)HANSBROUGH, Ben	(9)ABROMAITIS, Tim
1-10-11	*at Marquette			57-79	L		(15)ATKINS, Eric	(11)MARTIN, Scott
1-16-11	*at ST. JOHN'S			54-72	L	8550	(18)HANSBROUGH, Ben	(4)HANSBROUGH, Ben
								(4)BROOKS, Joey
								(4)MARTIN, Scott
1-19-11	*CINCINNATI		W	66-58		8309	(13)HANSBROUGH, Ben	(8)MARTIN, Scott
							(13)NASH, Tyrone	
1-22-11	*MARQUETTE		W	80-75			(28)HANSBROUGH, Ben	(10)SCOTT, Carleton
1-24-11	*at PITT		W	56-51			(19)HANSBROUGH, Ben	(9)SCOTT, Carleton
2-3-11	*at DePaul		W	83-58			(24)HANSBROUGH, Ben	(8)NASH, Tyrone
2-6-11	*RUTGERS		W	76-69		8139	(25)HANSBROUGH, Ben	(11)SCOTT, Carleton

89-79

78-55

58-72

94-93

60-48

Wot

W

2-9-11

2-12-11

2-19-11

2-23-11

2-26-11

RECORD:

*LOUISVILLE

*at West Virginia

*SETON HALL

*at Providence College

*at USF

Attendance Summary	Games	Attend	Avg/Game
Home	16	123201	7700
Away	8	101719	12715
Neutral	4	26737	6684
Total	28	251657	8988

^{* =} Conference game

^{^ =} Old Spice Classic (Orlando, Fla.)

^{@ =} SEC/BIG EAST Invitational (Louisville, Ky.)

2010-11 Notre Dame Men's Basketball Notre Dame Extended Season Box Score (as of Feb 26, 2011) All games

RECORD:		OV	ERA	\LL		HOME	Ξ		AWA	AΥ			NEU	ITRA	۱L										
ALL GAMES		2	23-5			16-0			4-4	1			3	3-1											
CONFERENCE		•	12-4			8-0			4-4	4			C)-O											
NON-CONFERENCE		-	11-1			8-0			0-0)			3	3-1											
				Total		3-Poin	t	F-Throv	V		Rebo	unds													
## Player gp-	o-gs	min	avg	fg-fga	fg%	3fg-fga	3fg%	ft-fta	ft%	off	def	tot	avg	pf	dq	a	a/g	to	to/g	a/to	blk	blk/g	stl stl/g	pts	avg
23 HANSBROUGH, Ben 28-	3-28	983	35.1	158-333	.474	66-157	.420	123-152	.809	23	86	109	3.9	72	1	111	3.96	61	2.18	1.82	2	0.07	34 1.21	505	18.0
21 ABROMAITIS, Tim 28-	3-28	949	33.9	132-296	.446	57-141	.404	95-122	.779	39	137	176	6.3	52	1	48	1.71	46	1.64	1.04	14	0.50	25 0.89	416	14.9
34 SCOTT, Carleton 24-	1-23	721	30.0	94-201	.468	36-98	.367	49-55	.891	35	141	176	7.3	58	1	51	2.13	36	1.50	1.42	44	1.83	16 0.67	273	11.4
14 MARTIN, Scott 27-	7-27	822	30.4	94-223	.422	29-86	.337	50-75	.667	30	105	135	5.0	54	0	49	1.81	41	1.52	1.20	9	0.33	12 0.44	267	9.9
01 NASH, Tyrone 28-	3-28	812	29.0	80-164	.488	1-2	.500	105-154	.682	71	95	166	5.9	63	3	78	2.79	51	1.82	1.53	16	0.57	9 0.32	266	9.5
00 ATKINS, Eric 28	8-6	736	26.3	52-123	.423	19-52	.365	45-63	.714	13	42	55	2.0	48	0	98	3.50	33	1.18	2.97	1	0.04	20 0.71	168	6.0
45 COOLEY, Jack 28	8-0	287	10.3	48-73	.658	0-0	.000	15-28	.536	39	42	81	2.9	41	0	10	0.36	9	0.32	1.11	14	0.50	6 0.21	111	4.0
12 DRAGICEVICH, Alex 11	1-0	54	4.9	5-17	.294	2-10	.200	8-10	.800	3	5	8	0.7	1	0	2	0.18	2	0.18	1.00	0	0.00	0.00	20	1.8
33 BROGHAMMER, Mike 10	0-0	52	5.2	8-20	.400	0-0	.000	2-6	.333	6	4	10	1.0	8	0	1	0.10	2	0.20	0.50	2	0.20	0.00	18	1.8
32 BROOKS, Joey 23	3-0	193	8.4	11-30	.367	1-11	.091	15-35	.429	6	22	28	1.2	19	0	10	0.43	15	0.65	0.67	0	0.00	9 0.39	38	1.7
25 KNIGHT, Tom 11	1-0	46	4.2	8-18	.444	0-0	.000	2-2	1.000	7	7	14	1.3	1	0	2	0.18	1	0.09	2.00	2	0.18	0.00	18	1.6
05 KOPKO, Tom 9-	9-0	20	2.2	1-7	.143	1-5	.200	0-0	.000	2	0	2	0.2	0	0	3	0.33	0	0.00	99.00	0	0.00	0 0.00	3	0.3
Total 2	28	5675		691-1505	.459	212-562	.377	509-702	.725	313	730	1043	37.2	419	6	463	16.54	307	10.96	1.51	104	3.71	131 4.68	2103	75.1
Opponents 2	28	5675		669-1635	.409	191-533	.358	298-418	.713	299	605	904	32.3	582	-	382	13.64	300	10.71	1.27	89	3.18	151 5.39	1827	65.2

Score by Periods	1st	2nd	OT	OT2	Totals
Notre Dame	1027	1034	22	20	2103
Opponents	813	988	12	14	1827

2010-11 Notre Dame Men's Basketball Notre Dame Overall Team Statistics (as of Feb 26, 2011) All games

TEAM STATISTICS				ND	(<u> PPC</u>
SCORING			2	103	1	827
Points per game				75.1	6	55.2
Scoring margin			-	+9.9		-
FIELD GOALS-ATT			691-1	505	669-1	635
Field goal pct				459		409
3 POINT FG-ATT			212-	562	191-	533
3-point FG pct				377		358
3-pt FG made per game	9			7.6		6.8
FREE THROWS-ATT			509-	702	298-	418
Free throw pct				725		713
F-Throws made per gar	ne			18.2	-	10.6
REBOUNDS			1	043		904
Rebounds per game			:	37.2	3	32.3
Rebounding margin			-	+5.0		-
ASSISTS				463		382
Assists per game				16.5	-	13.6
TURNOVERS				307		300
Turnovers per game				11.0		10.7
Turnover margin				-0.2		-
Assist/turnover ratio				1.5		1.3
STEALS				131		151
Steals per game				4.7		5.4
BLOCKS				104		89
Blocks per game				3.7		3.2
WINNING STREAK				2		-
Home win streak				16		_
ATTENDANCE			123	201	128	456
Home games-Avg/Gam	е		16-7	700	8-12	715
Neutral site-Avg/Game				-	4-6	684
-						
Score by Periods	1st	2nd	ОТ	OT2	<u>Totals</u>	
Notre Dame	1027	1034	22	20	2103	

Score by Periods	1st	2nd	OT	OT2	Totals
Notre Dame	1027	1034	22	20	2103
Opponents	813	988	12	14	1827

2010-11 Notre Dame Men's Basketball Notre Dame Team Game-by-Game Comparison (as of Feb 26, 2011) All games

Opponent	1st 2nd	Score	Mar	Total FG	FG Pct	3-Pointers	3FG Pct	Free Throws	FT Pct	Rebo	unds	Assist	T/Over	Block	Steal	Fouls
GEORGIA SOUTHERN	62/23 36/38	98-61	+37	33-68/16-48	.485/.333	8-26/3-15	.308/.200	24-27/26-34	.889/.765	46/27	+19	21/11	10/17	2/3	8/4	25/24
LIBERTY	41/22 31/29	72-51	+21	23-55/21-59	.418/.356	10-28/5-17	.357/.294	16-25/4-7	.640/.571	42/36	+6	16/14	12/15	4/2	4/3	11/26
CHICAGO STATE	52/31 50/31	102-62	+40	34-69/21-61	.493/.344	12-31/7-20	.387/.350	22-34/13-20	.647/.650	59/28	+31	29/17	9/11	6/1	3/5	15/25
MAINE	52/34 45/38	97-72	+25	30-52/30-62	.577/.484	12-18/7-16	.667/.438	25-27/5-9	.926/.556	36/21	+15	26/16	10/6	5/3	2/3	15/19
Georgia	25/37 37/25	89-83	+6	26-57/32-73	.456/.438	7-17/9-34	.412/.265	30-43/10-20	.698/.500	42/39	+3	10/19	16/12	1/4	2/9	16/27
California	21/5 36/39	57-44	+13	15-54/16-61	.278/.262	1-20/6-21	.050/.286	26-37/6-9	.703/.667	45/44	+1	12/8	10/15	8/6	4/4	15/28
Wisconsin	22/19 36/32	58-51	+7	17-48/20-57	.354/.351	4-14/7-23	.286/.304	20-25/4-4	.800/1000	43/28	+15	7/14	9/4	3/5	1/5	8/22
INDIANA STATE	38/33 43/39	81-72	+9	28-52/27-61	.538/.443	9-20/4-15	.450/.267	16-22/14-18	.727/.778	36/27	+9	21/14	12/7	5/4	4/7	16/22
Kentucky	40/40 18/32	58-72	(14)	20-55/23-57	.364/.404	6-23/9-24	.261/.375	12-20/17-22	.600/.773	34/42	(8)	13/11	10/9	3/2	2/4	19/16
GONZAGA	43/37 40/42	83-79	+4	24-48/29-55	.500/.527	11-20/11-20	.550/.550	24-36/10-12	.667/.833	28/27	+1	19/20	8/9	2/3	6/3	17/27
STONY BROOK	41/28 47/34	88-62	+26	34-63/26-69	.540/.377	9-18/6-16	.500/.375	11-12/4-8	.917/.500	42/33	+9	28/11	9/8	5/2	4/5	10/17
UMBC	48/29 45/24	93-53	+40	32-69/22-65	.464/.338	10-29/4-22	.345/.182	19-24/5-8	.792/.625	53/32	+21	22/13	10/13	6/1	6/8	8/17
GEORGETOWN	34/26 35/29	69-55	+14	20-52/23-54	.385/.426	7-16/4-22	.438/.182	22-27/5-9	.815/.556	35/33	+2	14/16	11/15	3/6	6/6	13/24
Syracuse	33/34 25/36	58-70	(12)	23-54/28-57	.426/.491	7-21/5-17	.333/.294	5-7/9-15	.714/.600	28/36	(8)	18/15	15/11	3/7	6/10	15/12
CONNECTICUT	38/30 35/40	73-70	+3	23-53/26-59	.434/.441	8-19/7-18	.421/.389	19-31/11-12	.613/.917	36/33	+3	15/16	8/12	5/6	7/6	17/23
ST. JOHN'S	44/25 32/36	76-61	+15	25-49/21-55	.510/.382	8-22/2-11	.364/.182	18-23/17-19	.783/.895	33/31	+2	15/9	15/15	2/3	7/6	20/22
Marquette	28/33 29/46	57-79	(22)	21-53/26-49	.396/.531	3-16/12-17	.188/.706	12-17/15-21	.706/.714	28/33	(5)	11/17	13/12	0/2	7/4	20/16
ST. JOHN'S	19/26 35/46	54-72	(18)	16-39/22-45	.410/.489	3-15/4-9	.200/.444	19-32/24-29	.594/.828	24/32	(8)	11/10	20/16	2/3	6/5	25/25
CINCINNATI	33/19 33/39	66-58	+8	20-44/23-60	.455/.383	7-14/7-16	.500/.438	19-24/5-8	.792/.625	32/32	-	16/14	10/8	3/2	4/4	14/22
MARQUETTE	36/45 44/30	80-75	+5	23-43/25-56	.535/.446	6-14/10-20	.429/.500	28-36/15-17	.778/.882	32/25	+7	13/17	7/7	4/3	4/4	17/25
PITT	23/28 33/23	56-51	+5	19-39/18-45	.487/.400	9-18/6-15	.500/.400	9-13/9-16	.692/.563	23/29	(6)	11/9	10/8	4/3	2/4	12/14
DePaul	37/24 46/34	83-58	+25	27-53/19-54	.509/.352	9-21/9-25	.429/.360	20-26/11-16	.769/.688	35/36	(1)	17/11	9/18	2/4	7/4	12/22
RUTGERS	37/33 39/36	76-69	+7	22-47/27-62	.468/.435	5-15/7-20	.333/.350	27-34/8-12	.794/.667	36/31	+5	15/16	9/7	4/2	4/9	13/26
LOUISVILLE	40/44 34/30	89-79	+10	30-63/31-64	.476/.484	9-20/9-21	.450/.429	20-28/8-11	.714/.727	42/30	+12	16/19	7/10	3/2	6/4	12/19
USF	41/17 37/38	78-55	+23	34-61/21-69	.557/.304	7-17/7-22	.412/.318	3-7/6-11	.429/.545	40/41	(1)	23/8	13/14	8/3	8/7	10/9
West Virginia	27/26 31/46	58-72	(14)	21-60/22-54	.350/.407	8-27/8-20	.296/.400	8-13/20-27	.615/.741	39/38	+1	11/11	10/5	3/5	3/5	21/14
Providence College	48/38 46/55	94-93	+1	32-57/37-68	.561/.544	9-22/11-21	.409/.524	21-30/8-14	.700/.571	33/28	+5	20/15	10/4	4/1	3/6	12/22
SETON HALL	24/27 36/21	60-48	+12	19-48/17-56	.396/.304	8-21/5-16	.381/.313	14-22/9-10	.636/.900	41/32	+9	13/11	15/12	4/1	5/7	11/17

Note: Game totals are displayed in the format TEAM/OPPONENT for each category

2010-11 Notre Dame Men's Basketball Notre Dame Points-Rebounds-Assists (as of Feb 26, 2011) All games

00 01 05 12 14 21 Opponent Date Score ATKINS,ERI NASH,TYRON KOPKO,TOM DRAGICEVIC MARTIN,SCO ABROMAITIS H	23
	IANSBROUGH
GEORGIA SOUTHERN 11-12-10 98-61 w 9-3-3 7-2-1 0-1-0 9-3-0 7-5-2 10-5-3	20-3-4
LIBERTY 11-14-10 72-51 w 10-1-4 16-9-1 0-0-0 0-0-0 6-3-3 13-7-0	19-2-4
CHICAGO STATE 11-17-10 102-62 w 12-3-5 11-10-7 0-1-0 4-1-0 DNP 21-10-7 MAINE 11-22-10 97-72 w 3-3-5 13-11-5 3-0-0 0-1-0 15-5-3 26-3-3	22-5-6
MAINE 11-22-10 97-72 w 3-3-5 13-11-5 3-0-0 0-1-0 15-5-3 26-3-3 vs Georgia 11-25-10 89-83 w 9-4-1 18-6-2 DNP DNP 6-2-0 25-6-0	11-2-9 13-5-2
vs California 11-26-10 57-44 w 4-0-2 11-5-3 DNP DNP 11-6-1 7-11-2	7-6-1
vs Wisconsin 11-28-10 58-51 w 12-3-2 8-6-3 DNP DNP 6-7-1 10-9-0	10-6-1
INDIANA STATE 11-30-10 81-72 w 0-3-4 16-7-4 DNP DNP 15-5-2 13-4-3	24-2-5
vs Kentucky 12-8-10 58-72 L 4-5-4 8-2-1 DNP DNP 7-5-1 4-8-2 GONZAGA 12-11-10 83-79 w 12-7-3 3-1-5 DNP DNP 9-3-2 21-8-4	21-0-2 13-3-3
GONZAGA 12-11-10 83-79 w 12-7-3 3-1-5 DNP DNP 9-3-2 21-8-4 STONY BROOK 12-19-10 88-62 w 2-3-5 4-6-2 0-0-1 0-0-0 9-6-3 22-8-3	13-3-3
UMBC 12-22-10 93-53 w 9-5-4 7-7-1 0-0-1 1-2-1 15-3-0 21-11-2	10-3-3
GEORGETOWN 12-29-10 69-55 w 0-1-2 15-10-3 DNP DNP 11-3-1 20-4-1	17-6-3
at Syracuse 1-1-11 58-70 L 3-1-2 5-6-1 DNP DNP 10-7-6 15-7-2	12-3-5
COŃNECTICUT 1-4-11 73-70 w 7-1-5 11-7-3 DNP DNP 13-3-2 19-7-1 ST. JOHN'S 1-8-11 76-61 w 8-0-4 8-2-1 DNP DNP 12-8-3 12-9-4	21-5-4 26-4-3
at Marquette 1-10-11 57-79 L 15-0-2 6-5-5 DNP 2-0-1 10-11-1 10-4-0	9-2-2
at ST. JOHN'S 1-16-11 54-72 L 8-1-7 7-3-2 0-0-0 1-0-0 4-4-0 10-3-0	18-4-2
CINCINNATI 1-19-11 66-58 w 11-3-5 13-7-3 DNP DNP 11-8-1 12-6-1	13-3-5
MARQUETTE 1-22-11 80-75 w 12-1-2 13-4-2 DNP DNP 10-3-2 6-4-0	28-5-6
at PITT 1-24-11 56-51 w 2-0-1 5-4-2 DNP DNP 10-1-1 2-2-0 at DePaul 2-3-11 83-58 w 6-2-3 10-8-4 0-0-1 0-1-0 15-7-1 13-4-1	19-4-7 24-3-3
RUTGERS 2-6-11 76-69 w 5-2-6 8-5-0 DNP DNP 14-2-3 10-8-1	25-6-5
LOUISVILLE 2-9-11 89-79 w 2-1-6 7-6-1 DNP DNP 6-6-4 23-8-2	25-6-2
at USF 2-12-11 78-55 w 0-0-7 10-6-2 0-0-0 3-0-0 10-7-2 12-3-1	12-2-8
at West Virginia 2-19-11 58-72 L 0-1-3 10-4-2 DNP 0-0-0 9-6-0 9-4-2	19-7-2
at Providence College 2-23-11 94-93 w 3-1-0 13-8-7 DNP DNP 10-5-1 28-5-1 SETON HALL 2-26-11 60-48 w 0-0-1 3-9-5 DNP DNP 6-4-3 22-8-2	32-1-4 21-7-2
	21-1-2
25 32 33 34 45	
Owners the Community of the Community of the Control of the Contro	
Opponent Date Score KNIGHT,TOM BROOKS,JOE BROGHAMME SCOTT,CARL COOLEY,JAC	
GEORGIA SOUTHERN 11-12-10 98-61 w 7-4-1 7-3-2 5-2-0 6-7-4 11-6-1	
GEORGIA SOUTHERN 11-12-10 98-61 w 7-4-1 7-3-2 5-2-0 6-7-4 11-6-1 LIBERTY 11-14-10 72-51 w 0-1-1 4-3-1 0-1-0 4-6-2 0-4-0	
GEORGIA SOUTHERN 11-12-10 98-61 w 7-4-1 7-3-2 5-2-0 6-7-4 11-6-1 LIBERTY 11-14-10 72-51 w 0-1-1 4-3-1 0-1-0 4-6-2 0-4-0 CHICAGO STATE 11-17-10 102-62 w 0-2-0 5-4-1 4-4-0 17-11-3 6-5-0 MAINE 11-22-10 97-72 w 2-0-0 0-0-1 0-0-0 11-2-0 13-5-0	
GEORGIA SOUTHERN 11-12-10 98-61 w 7-4-1 7-3-2 5-2-0 6-7-4 11-6-1 LIBERTY 11-14-10 72-51 w 0-1-1 4-3-1 0-1-0 4-6-2 0-4-0 CHICAGO STATE 11-17-10 102-62 w 0-2-0 5-4-1 4-4-0 17-11-3 6-5-0 MAINE 11-22-10 97-72 w 2-0-0 0-0-1 0-0-0 11-2-0 13-5-0 vs Georgia 11-25-10 89-83 w DNP 0-0-0 DNP 11-11-3 7-4-2	
GEORGIA SOUTHERN 11-12-10 98-61 w 7-4-1 7-3-2 5-2-0 6-7-4 11-6-1 LIBERTY 11-14-10 72-51 w 0-1-1 4-3-1 0-1-0 4-6-2 0-4-0 CHICAGO STATE 11-17-10 102-62 w 0-2-0 5-4-1 4-4-0 17-11-3 6-5-0 MAINE 11-22-10 97-72 w 2-0-0 0-0-1 0-0-0 11-2-0 13-5-0 vs Georgia 11-25-10 89-83 w DNP 0-0-0 DNP 11-11-3 7-4-2 vs California 11-26-10 57-44 w DNP 0-0-0 DNP 16-10-2 1-2-1	
GEORGIA SOUTHERN 11-12-10 98-61 w 7-4-1 7-3-2 5-2-0 6-7-4 11-6-1 LIBERTY 11-14-10 72-51 w 0-1-1 4-3-1 0-1-0 4-6-2 0-4-0 CHICAGO STATE 11-17-10 102-62 w 0-2-0 5-4-1 4-4-0 17-11-3 6-5-0 MAINE 11-22-10 97-72 w 2-0-0 0-0-1 0-0-0 11-2-0 13-5-0 vs Georgia 11-25-10 89-83 w DNP 0-0-0 DNP 11-11-3 7-4-2 vs California 11-26-10 57-44 w DNP 0-0-0 DNP 16-10-2 1-2-1 vs Wisconsin 11-28-10 58-51 w DNP DNP DNP DNP 12-7-0 0-2-0	
GEORGIA SOUTHERN 11-12-10 98-61 W 7-4-1 7-3-2 5-2-0 6-7-4 11-6-1 LIBERTY 11-14-10 72-51 W 0-1-1 4-3-1 0-1-0 4-6-2 0-4-0 CHICAGO STATE 11-17-10 102-62 W 0-2-0 5-4-1 4-4-0 17-11-3 6-5-0 MAINE 11-22-10 97-72 W 2-0-0 0-0-1 0-0-0 11-2-0 13-5-0 vs Georgia 11-25-10 89-83 W DNP 0-0-0 DNP 11-11-3 7-4-2 vs California 11-26-10 57-44 W DNP 0-0-0 DNP 16-10-2 1-2-1 vs Wisconsin 11-28-10 58-51 W DNP DNP DNP DNP 12-7-0 0-2-0 INDIANA STATE 11-30-10 81-72 W DNP 2-3-1 DNP 11-8-2 0-0-0	
GEORGIA SOUTHERN 11-12-10 98-61 W 7-4-1 7-3-2 5-2-0 6-7-4 11-6-1 LIBERTY 11-14-10 72-51 W 0-1-1 4-3-1 0-1-0 4-6-2 0-4-0 CHICAGO STATE 11-17-10 102-62 W 0-2-0 5-4-1 4-4-0 17-11-3 6-5-0 MAINE 11-22-10 97-72 W 2-0-0 0-0-1 0-0-0 11-2-0 13-5-0 vs Georgia 11-25-10 89-83 W DNP 0-0-0 DNP 11-11-3 7-4-2 vs California 11-26-10 57-44 W DNP 0-0-0 DNP 16-10-2 1-2-1 vs Wisconsin 11-28-10 58-51 W DNP DNP DNP DNP 12-7-0 0-2-0 INDIANA STATE 11-30-10 81-72 W DNP 2-3-1 DNP 11-8-2 0-0-0 vs Kentucky 12-8-10 58-72 L DNP 0-0-0 DNP 10-8-1 4-5-2 GONZAGA 12-11-10 83-79 W DNP 0-0-0 0-0-0 23-4-2 2-1-0	
GEORGIA SOUTHERN 11-12-10 98-61 W 7-4-1 7-3-2 5-2-0 6-7-4 11-6-1 LIBERTY 11-14-10 72-51 W 0-1-1 4-3-1 0-1-0 4-6-2 0-4-0 CHICAGO STATE 11-17-10 102-62 W 0-2-0 5-4-1 4-4-0 17-11-3 6-5-0 MAINE 11-22-10 97-72 W 2-0-0 0-0-1 0-0-0 11-2-0 13-5-0 vs Georgia 11-25-10 89-83 W DNP 0-0-0 DNP 11-11-3 7-4-2 vs California 11-26-10 57-44 W DNP 0-0-0 DNP 16-10-2 1-2-1 vs Wisconsin 11-28-10 58-51 W DNP DNP DNP DNP 12-7-0 0-2-0 INDIANA STATE 11-30-10 81-72 W DNP 2-3-1 DNP 11-8-2 0-0-0 vs Kentucky 12-8-10 58-72 L DNP 0-0-0 DNP 10-8-1 4-5-2 GONZAGA 12-11-10 83-79 W DNP 0-0-0 0-0-0 23-4-2 2-1-0 STONY BROOK 12-19-10 88-62 W 0-1-0 6-2-1 4-0-0 20-4-5 7-3-0	
GEORGIA SOUTHERN 11-12-10 98-61 W 7-4-1 7-3-2 5-2-0 6-7-4 11-6-1 LIBERTY 11-14-10 72-51 W 0-1-1 4-3-1 0-1-0 4-6-2 0-4-0 CHICAGO STATE 11-17-10 102-62 W 0-2-0 5-4-1 4-4-0 17-11-3 6-5-0 MAINE 11-22-10 97-72 W 2-0-0 0-0-1 0-0-0 11-2-0 13-5-0 vs Georgia 11-25-10 89-83 W DNP 0-0-0 DNP 11-11-3 7-4-2 vs California 11-26-10 57-44 W DNP 0-0-0 DNP 16-10-2 1-2-1 vs Wisconsin 11-28-10 58-51 W DNP DNP DNP DNP 12-7-0 0-2-0 INDIANA STATE 11-30-10 81-72 W DNP 2-3-1 DNP 11-8-2 0-0-0 vs Kentucky 12-8-10 58-72 L DNP 0-0-0 DNP 10-8-1 4-5-2 GONZAGA 12-11-10 83-79 W DNP 0-0-0 0-0-0 23-4-2 2-1-0 STONY BROOK 12-19-10 88-62 W 0-1-0 6-2-1 4-0-0 20-4-5 7-3-0 UMBC 12-22-10 93-53 W 7-5-0 0-4-3 3-3-1 12-4-6 8-4-0	
GEORGIA SOUTHERN 11-12-10 98-61 W 7-4-1 7-3-2 5-2-0 6-7-4 11-6-1 LIBERTY 11-14-10 72-51 W 0-1-1 4-3-1 0-1-0 4-6-2 0-4-0 CHICAGO STATE 11-17-10 102-62 W 0-2-0 5-4-1 4-4-0 17-11-3 6-5-0 MAINE 11-22-10 97-72 W 2-0-0 0-0-1 0-0-0 11-2-0 13-5-0 vs Georgia 11-25-10 89-83 W DNP 0-0-0 DNP 11-11-3 7-4-2 vs California 11-26-10 57-44 W DNP 0-0-0 DNP 16-10-2 1-2-1 vs Wisconsin 11-28-10 58-51 W DNP DNP DNP 12-7-0 0-2-0 INDIANA STATE 11-30-10 81-72 W DNP 2-3-1 DNP 11-8-2 0-0-0 vs Kentucky 12-8-10 58-72 L DNP 0-0-0 DNP 10-8-1 4-5-2 GONZAGA 12-11-10 83-79 W DNP 0-0-0 0-0-0 23-4-2 2-1-0 STONY BROOK 12-19-10 88-62 W 0-1-0 6-2-1 4-0-0 20-4-5 7-3-0 UMBC 12-22-10 93-53 W 7-5-0 0-4-3 3-3-1 12-4-6 8-4-0 GEORGETOWN 12-29-10 69-55 W DNP DNP DNP DNP DNP 4-7-4 2-1-0	
GEORGIA SOUTHERN 11-12-10 98-61 W 7-4-1 7-3-2 5-2-0 6-7-4 11-6-1 LIBERTY 11-14-10 72-51 W 0-1-1 4-3-1 0-1-0 4-6-2 0-4-0 CHICAGO STATE 11-17-10 102-62 W 0-2-0 5-4-1 4-4-0 17-11-3 6-5-0 MAINE 11-22-10 97-72 W 2-0-0 0-0-1 0-0-0 11-2-0 13-5-0 vs Georgia 11-25-10 89-83 W DNP 0-0-0 DNP 11-11-3 7-4-2 vs California 11-26-10 57-44 W DNP 0-0-0 DNP 16-10-2 1-2-1 vs Wisconsin 11-28-10 58-51 W DNP DNP DNP 12-7-0 0-2-0 INDIANA STATE 11-30-10 81-72 W DNP 2-3-1 DNP 11-8-2 0-0-0 vs Kentucky 12-8-10 58-72 L DNP 0-0-0 DNP 10-8-1 4-5-2 GONZAGA 12-11-10 83-79 W DNP 0-0-0 0-0-0 23-4-2 2-1-0 STONY BROOK 12-19-10 88-62 W 0-1-0 6-2-1 4-0-0 20-4-5 7-3-0 UMBC 12-22-10 93-53 W 7-5-0 0-4-3 3-3-1 12-4-6 8-4-0 GEORGETOWN 12-29-10 69-55 W DNP DNP DNP DNP 4-7-4 2-1-0 at Syracuse 1-1-11 58-70 L 0-0-0 0-0-0 0-0-0 9-0-2 4-2-0	
GEORGIA SOUTHERN 11-12-10 98-61 W 7-4-1 7-3-2 5-2-0 6-7-4 11-6-1 LIBERTY 11-14-10 72-51 W 0-1-1 4-3-1 0-1-0 4-6-2 0-4-0 CHICAGO STATE 11-17-10 102-62 W 0-2-0 5-4-1 4-4-0 17-11-3 6-5-0 MAINE 11-22-10 97-72 W 2-0-0 0-0-1 0-0-0 11-2-0 13-5-0 vs Georgia 11-25-10 89-83 W DNP 0-0-0 DNP 11-11-3 7-4-2 vs California 11-26-10 57-44 W DNP 0-0-0 DNP 16-10-2 1-2-1 vs Wisconsin 11-28-10 58-51 W DNP DNP DNP DNP 12-7-0 0-2-0 INDIANA STATE 11-30-10 81-72 W DNP 2-3-1 DNP 11-8-2 0-0-0 vs Kentucky 12-8-10 58-72 L DNP 0-0-0 DNP 10-8-1 4-5-2 GONZAGA 12-11-10 83-79 W DNP 0-0-0 0-0-0 23-4-2 2-1-0 STONY BROOK 12-19-10 88-62 W 0-1-0 6-2-1 4-0-0 20-4-5 7-3-0 UMBC 12-22-10 93-53 W 7-5-0 0-4-3 3-3-1 12-4-6 8-4-0 GEORGETOWN 12-29-10 69-55 W DNP DNP DNP DNP A-7-4 2-1-0 at Syracuse 1-1-11 58-70 L 0-0-0 DNP DNP DNP DNP DNP 2-6-0 ST. JOHN'S 1-8-11 76-61 W DNP 5-1-0 DNP DNP DNP DNP 5-6-0	
GEORGIA SOUTHERN 11-12-10 98-61 W 7-4-1 7-3-2 5-2-0 6-7-4 11-6-1 LIBERTY 11-14-10 72-51 W 0-1-1 4-3-1 0-1-0 4-6-2 0-4-0 CHICAGO STATE 11-17-10 102-62 W 0-2-0 5-4-1 4-4-0 17-11-3 6-5-0 MAINE 11-22-10 97-72 W 2-0-0 0-0-1 0-0-0 11-2-0 13-5-0 vs Georgia 11-25-10 89-83 W DNP 0-0-0 DNP 11-11-3 7-4-2 vs California 11-26-10 57-44 W DNP 0-0-0 DNP 16-10-2 1-2-1 vs Wisconsin 11-28-10 58-51 W DNP DNP DNP 12-7-0 0-2-0 INDIANA STATE 11-30-10 81-72 W DNP 2-3-1 DNP 11-8-2 0-0-0 vs Kentucky 12-8-10 58-72 L DNP 0-0-0 DNP 10-8-1 4-5-2 GONZAGA 12-11-10 83-79 W DNP 0-0-0 DNP 10-8-1 4-5-2 GONZAGA 12-11-10 83-79 W DNP 0-0-0 0-0-0 23-4-2 2-1-0 STONY BROOK 12-19-10 88-62 W 0-1-0 6-2-1 4-0-0 20-4-5 7-3-0 UMBC 12-22-10 93-53 W 7-5-0 0-4-3 3-3-1 12-4-6 8-4-0 GEORGETOWN 12-29-10 69-55 W DNP DNP DNP DNP 4-7-4 2-1-0 at Syracuse 1-1-11 58-70 L 0-0-0 0-0-0 DNP DNP DNP 2-6-0 ST. JOHN'S 1-8-11 76-61 W DNP 5-1-0 DNP DNP DNP 5-6-0 St Marquette 1-10-11 57-79 L 0-1-0 3-1-0 2-0-0 DNP DNP 5-6-0	
GEORGIA SOUTHERN 11-12-10 98-61 W 7-4-1 7-3-2 5-2-0 6-7-4 11-6-1 LIBERTY 11-14-10 72-51 W 0-1-1 4-3-1 0-1-0 4-6-2 0-4-0 CHICAGO STATE 11-17-10 102-62 W 0-2-0 5-4-1 4-4-0 17-11-3 6-5-0 MAINE 11-22-10 97-72 W 2-0-0 0-0-1 0-0-0 11-2-0 13-5-0 vs Georgia 11-25-10 89-83 W DNP 0-0-0 DNP 11-11-3 7-4-2 vs California 11-26-10 57-44 W DNP 0-0-0 DNP 16-10-2 1-2-1 vs Wisconsin 11-28-10 58-51 W DNP DNP DNP DNP 12-7-0 0-2-0 INDIANA STATE 11-30-10 81-72 W DNP 2-3-1 DNP 11-8-2 0-0-0 vs Kentucky 12-8-10 58-72 L DNP 0-0-0 DNP 10-8-1 4-5-2 GONZAGA 12-11-10 83-79 W DNP 0-0-0 0-0-0 23-4-2 2-1-0 STONY BROOK 12-19-10 88-62 W 0-1-0 6-2-1 4-0-0 20-4-5 7-3-0 UMBC 12-22-10 93-53 W 7-5-0 0-4-3 3-3-1 12-4-6 8-4-0 GEORGETOWN 12-29-10 69-55 W DNP DNP DNP DNP DNP 4-7-4 2-1-0 at Syracuse 1-1-11 58-70 L 0-0-0 0-0-0 DNP DNP 2-6-0 ST. JOHN'S 1-8-11 76-61 W DNP 5-1-0 DNP DNP 5-6-0 at ST. JOHN'S 1-16-11 54-72 L 0-0-0 4-4-0 0-0-0 DNP 0-3-0 at ST. JOHN'S 1-16-11 54-72 L 0-0-0 4-4-0 0-0-0 DNP 0-0-0 DNP 0-3-0 at ST. JOHN'S 1-16-11 54-72 L 0-0-0 4-4-0 0-0-0 DNP 0-0-0 DNP 0-3-0 at ST. JOHN'S 1-16-11 54-72 L 0-0-0 4-4-0 0-0-0 DNP 0-0-0 DNP 2-2-0	
GEORGIA SOUTHERN 11-12-10 98-61 W 7-4-1 7-3-2 5-2-0 6-7-4 11-6-1 LIBERTY 11-14-10 72-51 W 0-1-1 4-3-1 0-1-0 4-6-2 0-4-0 CHICAGO STATE 11-17-10 102-62 W 0-2-0 5-4-1 4-4-0 17-11-3 6-5-0 MAINE 11-22-10 97-72 W 2-0-0 0-0-1 0-0-0 11-2-0 13-5-0 vs Georgia 11-25-10 89-83 W DNP 0-0-0 DNP 11-11-3 7-4-2 vs California 11-26-10 57-44 W DNP 0-0-0 DNP 16-10-2 1-2-1 vs Wisconsin 11-28-10 58-51 W DNP DNP DNP DNP 12-7-0 0-2-0 INDIANA STATE 11-30-10 81-72 W DNP 2-3-1 DNP 11-8-2 0-0-0 vs Kentucky 12-8-10 58-72 L DNP 0-0-0 DNP 10-8-1 4-5-2 GONZAGA 12-11-10 83-79 W DNP 0-0-0 0-0-0 23-4-2 2-1-0 STONY BROOK 12-19-10 88-62 W 0-1-0 6-2-1 4-0-0 20-4-5 7-3-0 UMBC 12-22-10 93-53 W 7-5-0 0-4-3 3-3-1 12-4-6 8-4-0 GEORGETOWN 12-29-10 69-55 W DNP DNP DNP DNP 47-4 2-1-0 at Syracuse 1-1-11 58-70 L 0-0-0 0-0-0 DNP DNP 2-6-0 ST. JOHN'S 1-8-11 76-61 W DNP 5-1-0 DNP DNP DNP 2-2-0 CONNECTICUT 1-4-11 73-70 W DNP 5-1-0 DNP DNP DNP 5-6-0 at Marquette 1-10-11 57-79 L 0-1-0 3-1-0 2-0-0 DNP 2-2-0 CINCINNATI 1-19-11 66-58 W DNP 0-2-0 DNP 6-2-1 0-0-0 CINCINNATI 1-19-11 66-58 W DNP 0-2-0 DNP 6-2-1 0-0-0	
GEORGIA SOUTHERN 11-12-10 98-61 W 7-4-1 7-3-2 5-2-0 6-7-4 11-6-1 LIBERTY 11-14-10 72-51 W 0-1-1 4-3-1 0-1-0 4-6-2 0-4-0 CHICAGO STATE 11-17-10 102-62 W 0-2-0 5-4-1 4-4-0 17-11-3 6-5-0 MAINE 11-22-10 97-72 W 2-0-0 0-0-1 0-0-0 11-2-0 13-5-0 vs Georgia 11-25-10 89-83 W DNP 0-0-0 DNP 11-11-3 7-4-2 vs California 11-26-10 57-44 W DNP 0-0-0 DNP 16-10-2 1-2-1 vs Wisconsin 11-28-10 58-51 W DNP DNP DNP 12-7-0 0-2-0 INDIANA STATE 11-30-10 81-72 W DNP 2-3-1 DNP 11-8-2 0-0-0 vs Kentucky 12-8-10 58-72 L DNP 0-0-0 DNP 10-8-1 4-5-2 GONZAGA 12-11-10 83-79 W DNP 0-0-0 DNP 10-8-1 4-5-2 GONZAGA 12-11-10 83-79 W DNP 0-0-0 0-0-0 23-4-2 2-1-0 STONY BROOK 12-19-10 88-62 W 0-1-0 6-2-1 4-0-0 20-4-5 7-3-0 UMBC 12-22-10 93-53 W 7-5-0 0-4-3 3-3-1 12-4-6 8-4-0 GEORGETOWN 12-29-10 69-55 W DNP DNP DNP 4-7-4 2-1-0 at Syracuse 1-1-11 58-70 L 0-0-0 0-0-0 DNP DNP 2-6-0 ST. JOHN'S 1-8-11 76-61 W DNP 5-1-0 DNP DNP 5-6-0 at Marquette 1-10-11 57-79 L 0-1-0 3-1-0 2-0-0 DNP 0-3-0 at ST. JOHN'S 1-8-11 56-51 W DNP DNP 0-0-0 DNP 11-10-1 0-0-0 MARQUETTE 1-22-11 80-75 W DNP DNP DNP 11-10-1 0-0-0 At PITT 1-24-11 56-51 W DNP DNP DNP 11-10-1 0-0-0 At PITT 1-24-11 56-51 W DNP DNP DNP DNP 11-10-1 0-0-0 At PITT 1-24-11 56-51 W DNP DNP DNP DNP 11-10-1 0-0-0 At PITT 1-24-11 56-51 W DNP DNP DNP DNP 11-10-1 0-0-0 At PITT 1-24-11 56-51 W DNP DNP DNP DNP DNP 11-10-1 0-0-0 At PITT 1-24-11 56-51 W DNP DNP DNP DNP DNP 11-10-1 0-0-0 At PITT 1-24-11 56-51 W DNP DNP DNP DNP DNP 11-10-1 0-0-0 At PITT 1-24-11 56-51 W DNP DNP DNP DNP DNP 11-10-1 0-0-0 At PITT 1-24-11 56-51 W DNP DNP DNP DNP DNP 11-10-1 0-0-0 At PITT 1-24-11 56-51 W DNP DNP DNP DNP DNP 11-10-1 0-0-0 At PITT 1-24-11 56-51 W DNP DNP DNP DNP 11-10-1 0-0-0 At PITT 1-24-11 56-51 W DNP DNP DNP DNP DNP 11-10-1 0-0-0 At PITT 1-24-11 56-51 W DNP DNP DNP DNP 11-10-1 0-0-0 2-1-0	
GEORGIA SOUTHERN 11-12-10 98-61 W 7-4-1 7-3-2 5-2-0 6-7-4 11-6-1 LIBERTY 11-14-10 72-51 W 0-1-1 4-3-1 0-1-0 4-6-2 0-4-0 CHICAGO STATE 11-17-10 102-62 W 0-2-0 5-4-1 4-4-0 17-11-3 6-5-0 MAINE 11-22-10 97-72 W 2-0-0 0-0-1 0-0-0 11-2-0 13-5-0 VS Georgia 11-25-10 89-83 W DNP 0-0-0 DNP 11-11-3 7-4-2 VS California 11-26-10 57-44 W DNP 0-0-0 DNP 11-11-3 7-4-2 VS California 11-26-10 58-51 W DNP DNP DNP 12-7-0 0-2-0 INDIANA STATE 11-30-10 81-72 W DNP DNP DNP 11-8-2 0-0-0 VS Kentucky 12-8-10 58-51 W DNP 0-0-0 DNP 11-8-2 0-0-0 VS Kentucky 12-8-10 58-72 L DNP 0-0-0 DNP 10-8-1 4-5-2 GONZAGA 12-11-10 83-79 W DNP 0-0-0 DNP 10-8-1 4-5-2 GONZAGA 12-11-10 83-79 W DNP 0-0-0 0-0-0 23-4-2 2-1-0 STONY BROOK 12-19-10 88-62 W 0-1-0 6-2-1 4-0-0 20-4-5 7-3-0 UMBC 12-22-10 93-53 W 7-5-0 0-4-3 3-3-1 12-4-6 8-4-0 GEORGETOWN 12-29-10 69-55 W DNP DNP DNP DNP 4-7-4 2-1-0 at Syracuse 1-1-11 58-70 L 0-0-0 0-0-0 0-0-0 9-0-2 4-2-0 CONNECTICUT 1-4-11 73-70 W DNP DNP DNP DNP DNP 2-6-0 ST. JOHN'S 1-8-11 76-61 W DNP 5-1-0 DNP DNP DNP 5-6-0 at Marquette 1-10-11 57-79 L 0-1-0 3-1-0 2-0-0 DNP 5-6-0 at ST. JOHN'S 1-16-11 57-79 L 0-1-0 3-1-0 2-0-0 DNP 0-3-0 AT PITT 1-24-11 66-58 W DNP DNP DNP 1-10-0 DNP 1-10-0 AT PITT 1-24-11 66-58 W DNP DNP DNP DNP 1-10-0 0-0-0 AT PITT 1-24-11 83-58 W DNP DNP DNP DNP DNP 1-10-0 0-0-0 AT PITT 1-24-11 83-58 W 2-0-0 2-0-0 DNP DNP B-5-3 3-1-1	
GEORGIA SOUTHERN 11-12-10 98-61 W 7-4-1 7-3-2 5-2-0 6-7-4 11-6-1 LIBERTY 11-14-10 72-51 W 0-1-1 4-3-1 0-1-0 4-6-2 0-4-0 CHICAGO STATE 11-17-10 102-62 W 0-2-0 5-4-1 4-4-0 17-11-3 6-5-0 MAINE 11-22-10 97-72 W 2-0-0 0-0-1 0-0-0 11-2-0 13-5-0 vs Georgia 11-25-10 89-83 W DNP 0-0-0 DNP 11-11-3 7-4-2 vs California 11-26-10 57-44 W DNP 0-0-0 DNP 11-11-3 7-4-2 vs California 11-28-10 58-51 W DNP DNP DNP DNP 12-7-0 0-2-0 INDIANA STATE 11-30-10 81-72 W DNP 2-3-1 DNP 11-8-2 0-0-0 vs Kentucky 12-8-10 58-72 L DNP 0-0-0 DNP 10-8-1 4-5-2 GONZAGA 12-11-10 83-79 W DNP 0-0-0 DNP 10-8-1 4-5-2 GONZAGA 12-11-10 83-79 W DNP 0-0-0 0-0-0 23-4-2 2-1-0 STONY BROOK 12-19-10 88-62 W 0-1-0 6-2-1 4-0-0 20-4-5 7-3-0 UMBC 12-22-10 93-53 W 7-5-0 0-4-3 3-3-1 12-4-6 8-4-0 GEORGETOWN 12-29-10 69-55 W DNP DNP DNP 4-7-4 2-1-0 at Syracuse 1-1-11 58-70 L 0-0-0 0-0-0 DNP DNP 2-6-0 ST. JOHN'S 1-8-11 76-61 W DNP 5-1-0 DNP DNP 2-6-0 ST. JOHN'S 1-8-11 76-61 W DNP 5-1-0 DNP DNP 2-2-0 CINCINNATI 1-19-11 66-58 W DNP 0-0-0 DNP DNP 2-2-0 CINCINNATI 1-19-11 66-58 W DNP 0-0-0 DNP DNP 6-2-1 0-0-0 CNNRCUETTE 1-22-11 80-75 W DNP DNP DNP 6-2-1 0-0-0 DNP DNP 2-2-0 CINCINNATI 1-19-11 66-58 W DNP 0-0-0 DNP DNP 6-2-1 0-0-0 AT DNP DNP 6-2-1 0-0-0 DNP 11-10-1 0-0-0 DNP 11-10-1 0-0-0 DNP DNP 11-10-1 0-0-0 DNP 11-10-1 0-0-0 DNP DNP 11-10-1 0-0-0 DN	
GEORGIA SOUTHERN 11-12-10 98-61 W 7-4-1 7-3-2 5-2-0 6-7-4 11-6-1 LIBERTY 11-14-10 72-51 W 0-1-1 4-3-1 0-1-0 4-6-2 0-4-0 CHICAGO STATE 11-17-10 102-62 W 0-2-0 5-4-1 4-4-0 17-11-3 6-5-0 MAINE 11-22-10 97-72 W 2-0-0 0-0-1 0-0-0 11-2-0 13-5-0 vs Georgia 11-25-10 89-83 W DNP 0-0-0 DNP 11-11-3 7-4-2 vs California 11-26-10 57-44 W DNP 0-0-0 DNP 16-10-2 1-2-1 vs Wisconsin 11-28-10 58-51 W DNP DNP DNP 12-7-0 0-2-0 INDIANA STATE 11-30-10 81-72 W DNP 2-3-1 DNP 11-8-2 0-0-0 vs Kentucky 12-8-10 58-72 L DNP 0-0-0 DNP 11-8-2 0-0-0 Vs Kentucky 12-8-10 58-72 L DNP 0-0-0 DNP 10-8-1 4-5-2 GONZAGA 12-11-10 83-79 W DNP 0-0-0 0-0-0 23-4-2 2-1-0 STONY BROOK 12-19-10 88-62 W 0-1-0 6-2-1 4-0-0 20-4-5 7-3-0 UMBC 12-22-10 93-53 W 7-5-0 0-4-3 3-3-1 12-4-6 8-4-0 GEORGETOWN 12-29-10 69-55 W DNP DNP DNP DNP 4-7-4 2-1-0 at Syracuse 1-1-11 58-70 L 0-0-0 0-0-0 0-0-0 9-0-2 4-2-0 CONNECTICUT 1-4-11 73-70 W DNP 5-1-0 DNP DNP DNP 2-6-0 ST. JOHN'S 1-8-11 76-61 W DNP 5-1-0 DNP DNP 2-2-0 CINCINNATI 1-19-11 66-58 W DNP 0-0-0 DNP DNP 2-2-0 CINCINNATI 1-19-11 66-58 W DNP 0-0-0 DNP DNP 1-10-1 0-0-0 ARQUETTE 1-22-11 83-58 W 2-0-0 2-0-0 DNP DNP 1-10-1 0-0-0 ARQUETTE 1-22-11 83-58 W 2-0-0 2-0-0 DNP DNP 1-10-1 0-0-0 ARQUETTE 1-22-11 83-58 W 2-0-0 2-0-0 DNP DNP 1-1-10-1 0-0-0 ARQUETTE 1-22-11 83-58 W 2-0-0 2-0-0 DNP DNP 16-8-1 10-3-0 E-10 DNP DNP 16-8-1 10-3-0 E-10 DNP DNP DNP 16-8-1 10-3-0 E-10 DNP DNP DNP DNP DNP 16-8-1 10-3-0 E-10 DNP DNP DNP DNP DNP DNP DNP 16-8-1 10-3-0 E-10 DNP	
GEORGIA SOUTHERN 11-12-10 98-61 W 7-4-1 7-3-2 5-2-0 6-7-4 11-6-1 LIBERTY 11-14-10 72-51 W 0-1-1 4-3-1 0-1-0 4-6-2 0-4-0 CHICAGO STATE 11-17-10 102-62 W 0-2-0 5-4-1 4-4-0 17-11-3 6-5-0 MAINE 11-22-10 97-72 W 2-0-0 0-0-1 0-0-0 11-2-0 13-5-0 vs Georgia 11-25-10 89-83 W DNP 0-0-0 DNP 11-11-3 7-4-2 vs California 11-26-10 57-44 W DNP 0-0-0 DNP 11-11-3 7-4-2 vs California 11-28-10 58-51 W DNP DNP DNP DNP 12-7-0 0-2-0 INDIANA STATE 11-30-10 81-72 W DNP 2-3-1 DNP 11-8-2 0-0-0 vs Kentucky 12-8-10 58-72 L DNP 0-0-0 DNP 11-8-1 4-5-2 GONZAGA 12-11-10 83-79 W DNP 0-0-0 DNP 10-8-1 4-5-2 GONZAGA 12-11-10 83-62 W 0-1-0 6-2-1 4-0-0 20-4-5 7-3-0 UMBC 12-22-10 93-53 W 7-5-0 0-4-3 3-3-1 12-4-6 8-4-0 GEORGETOWN 12-29-10 69-55 W DNP DNP DNP DNP 4-7-4 2-1-0 at Syracuse 1-1-11 58-70 L 0-0-0 0-0-0 0-0-0 9-0-2 4-2-0 CONNECTICUT 1-4-11 73-70 W DNP 0-0-0 DNP DNP DNP 2-6-0 ST. JOHN'S 1-8-11 76-61 W DNP 5-1-0 DNP DNP DNP 2-2-0 CONNECTICUT 1-4-11 54-72 L 0-0-0 4-4-0 0-0-0 DNP DNP 2-2-0 CINCINNATI 1-19-11 66-58 W DNP 0-0-0 DNP DNP DNP 2-2-0 CINCINNATI 1-19-11 66-58 W DNP DNP DNP DNP 11-10-1 0-0-0 MARQUETTE 1-22-11 80-75 W DNP DNP DNP DNP 16-8-1 10-3-0 at USF 2-12-11 89-79 W DNP DNP DNP 16-8-1 10-3-0 at USF 2-12-11 89-79 W DNP DNP DNP 16-8-1 10-3-0 at USF 2-12-11 89-79 W DNP DNP DNP 13-11-3 18-8-0	
GEORGIA SOUTHERN 11-12-10 98-61 W 7-4-1 7-3-2 5-2-0 6-7-4 11-6-1 LIBERTY 11-14-10 72-51 W 0-1-1 4-3-1 0-1-0 4-6-2 0-4-0 CHICAGO STATE 11-17-10 102-62 W 0-2-0 5-4-1 4-4-0 17-11-3 6-5-0 MAINE 11-22-10 97-72 W 2-0-0 0-0-1 0-0-0 11-2-0 13-5-0 vs Georgia 11-25-10 89-83 W DNP 0-0-0 DNP 11-11-3 7-4-2 vs California 11-26-10 57-44 W DNP 0-0-0 DNP 16-10-2 1-2-1 vs Wisconsin 11-28-10 58-51 W DNP DNP DNP 16-10-2 1-2-1 vs Kentucky 12-8-10 58-72 U DNP 0-0-0 DNP 11-8-2 0-0-0 Vs Kentucky 12-8-10 58-72 L DNP 0-0-0 DNP 10-8-1 4-5-2 GONZAGA 12-11-10 83-79 W DNP 0-0-0 DNP 10-8-1 4-5-2 GONZAGA 12-11-10 83-79 W DNP 0-0-0 0-0-0 23-4-2 2-1-0 STONY BROOK 12-2-10 93-53 W 7-5-0 0-4-3 3-3-1 12-4-6 8-4-0 GEORGETOWN 12-29-10 69-55 W DNP DNP DNP 4-7-4 2-1-0 at Syracuse 1-1-11 58-70 L 0-0-0 0-0-0 DNP DNP 2-6-0 ST. JOHN'S 1-8-11 76-61 W DNP 5-1-0 DNP DNP 2-2-0 CONNECTICUT 1-4-11 73-70 W DNP 5-1-0 DNP DNP DNP 2-2-0 DNP 2-2-0 CINCINNATI 1-19-11 66-58 W DNP 0-0-0 DNP DNP 2-2-0 DNP 2-2-0 CINCINNATI 1-19-11 66-58 W DNP 0-0-0 DNP 11-10-1 0-0-0 DNP 11-10-1 0-0-0 MARQUETTE 1-22-11 80-75 W DNP DNP DNP 11-10-1 0-0-0 TAPE TO DNP DNP 11-10-1 0	

2010-11 Notre Dame Men's Basketball Notre Dame Team High/Low Analysis (as of Feb 26, 2011) All games

Notre Dame - TEAM GAME HIGHS

POINTS	102		CHICAGO STATE (11-17-10)
	98		GEORGIA SOUTHERN (11-12-10)
	97		MAINE (11-22-10)
	94		at Providence College (2-23-11)
	93		UMBC (12-22-10)
FIELD GOALS MADE	34		at USF (2-12-11)
	34		STONY BROOK (12-19-10)
	34		CHICAGO STATE (11-17-10)
FIELD GOAL ATTEMPTS	69		UMBC (12-22-10)
	69		CHICAGO STATE (11-17-10)
FIELD GOAL PERCENTAGE	.577	(30-52)	MAINE (11-22-10)
	.561	(32-57)	at Providence College (2-23-11)
3 PT FIELD GOALS MADE	12		MAINE (11-22-10)
	12		CHICAGO STATE (11-17-10)
3 PT FG ATTEMPTS	31		CHICAGO STATE (11-17-10)
	29		UMBC (12-22-10)
3 PT FG PERCENTAGE	.667	(12-18)	MAINE (11-22-10)
	.550	(11-20)	GONZAGA (12-11-10)
FREE THROWS MADE	30		vs Georgia (11-25-10)
	28		MARQUETTE (1-22-11)
FREE THROW ATTEMPTS	43		vs Georgia (11-25-10)
	37		vs California (11-26-10)
FREE THROW PERCENTAGE	.926	(25-27)	MAINE (11-22-10)
	.917	(11-12)	STONY BROOK (12-19-10)
REBOUNDS	59		CHICAGO STATE (11-17-10)
	53		UMBC (12-22-10)
ASSISTS	29		CHICAGO STATE (11-17-10)
	28		STONY BROOK (12-19-10)
STEALS	8		at USF (2-12-11)
	8		GEORGIA SOUTHERN (11-12-10)
BLOCKED SHOTS	8		at USF (2-12-11)
	8		vs California (11-26-10)
TURNOVERS	20		at ST. JOHN'S (1-16-11)
	16		vs Georgia (11-25-10)
FOULS	25		at ST. JOHN'S (1-16-11)
	25		GEORGIA SOUTHERN (11-12-10)

2010-11 Notre Dame Men's Basketball Notre Dame High/Low Analysis (as of Feb 26, 2011) All games

Opponent - GAME HIGHS

POINTS	93		at Providence College (2-23-11)
	83		vs Georgia (11-25-10)
	79		LOUISVILLE (2-9-11)
	79		at Marquette (1-10-11)
	79		GONZAGA (12-11-10)
FIELD GOALS MADE	37		at Providence College (2-23-11)
	32		vs Georgia (11-25-10)
FIELD GOAL ATTEMPTS	73		vs Georgia (11-25-10)
	69		at USF (2-12-11)
	69		STONY BROOK (12-19-10)
FIELD GOAL PERCENTAGE	.544	(37-68)	at Providence College (2-23-11)
	.531	(26-49)	at Marquette (1-10-11)
3 PT FIELD GOALS MADE	12		at Marquette (1-10-11)
	11		at Providence College (2-23-11)
	11		GONZAGA (12-11-10)
3 PT FG ATTEMPTS	34		vs Georgia (11-25-10)
	25		at DePaul (2-3-11)
3 PT FG PERCENTAGE	.706	(12-17)	at Marguette (1-10-11)
	.550	(11-20)	GONZAGA (12-11-10)
FREE THROWS MADE	26	` ′	GEORGIA SOUTHERN (11-12-10)
	24		at ST. JOHN'S (1-16-11)
FREE THROW ATTEMPTS	34		GEORGIA SOUTHERN (11-12-10)
	29		at ST. JOHN'S (1-16-11)
FREE THROW PERCENTAGE	1.000	(4-4)	vs Wisconsin (11-28-10)
	.917	(11-12)	CONNECTICUT (1-4-11)
REBOUNDS	44	,	vs California (11-26-10)
	42		vs Kentucky (12-8-10)
ASSISTS	20		GONZAGA (12-11-10)
	19		LOUISVILLE (2-9-11)
	19		vs Georgia (11-25-10)
STEALS	10		at Syracuse (1-1-11)
0.12,120	9		RUTGERS (2-6-11)
	9		vs Georgia (11-25-10)
BLOCKED SHOTS	7		at Syracuse (1-1-11)
DEGGINED SHOTS	6		CONNECTICUT (1-4-11)
	6		GEORGETOWN (12-29-10)
	6		vs California (11-26-10)
TURNOVERS	18		at DePaul (2-3-11)
IONIVOVENO	17		GEORGIA SOUTHERN (11-12-10)
FOULS	28		vs California (11-26-10)
10010	27		GONZAGA (12-11-10)
	27		vs Georgia (11-25-10)
	21		vs ocorgia (11-25-10)

2010-11 Notre Dame Men's Basketball Notre Dame High/Low Analysis (as of Feb 26, 2011) All games

Notre Dame - GAME LOWS

POINTS	54		at ST. JOHN'S (1-16-11)
	56		at PITT (1-24-11)
	57		vs California (11-26-10)
	57		at Marquette (1-10-11)
	58		vs Wisconsin (11-28-10)
	58		vs Kentucky (12-8-10)
	58		at Syracuse (1-1-11)
	58		at West Virginia (2-19-11)
FIELD GOALS MADE	15		vs California (11-26-10)
TIELD GOALS WADE	16		at ST. JOHN'S (1-16-11)
FIELD GOAL ATTEMPTS	39		at ST. JOHN'S (1-16-11)
FIELD GOAL ATTEMPTS	39		at PITT (1-24-11)
FIELD GOAL PERCENTAGE		(1E E4)	` '
FIELD GOAL PERCENTAGE	.278	(15-54)	vs California (11-26-10)
	.350	(21-60)	at West Virginia (2-19-11)
3 PT FIELD GOALS MADE	1		vs California (11-26-10)
	3		at Marquette (1-10-11)
0.07.50.477514070	3		at ST. JOHN'S (1-16-11)
3 PT FG ATTEMPTS	14		vs Wisconsin (11-28-10)
	14		CINCINNATI (1-19-11)
	14		MARQUETTE (1-22-11)
3 PT FG PERCENTAGE	.050	(1-20)	vs California (11-26-10)
	.188	(3-16)	at Marquette (1-10-11)
FREE THROWS MADE	3		at USF (2-12-11)
	5		at Syracuse (1-1-11)
FREE THROW ATTEMPTS	7		at Syracuse (1-1-11)
	7		at USF (2-12-11)
FREE THROW PERCENTAGE	.429	(3-7)	at USF (2-12-11)
	.594	(19-32)	at ST. JOHN'S (1-16-11)
REBOUNDS	23		at PITT (1-24-11)
	24		at ST. JOHN'S (1-16-11)
ASSISTS	7		vs Wisconsin (11-28-10)
	10		vs Georgia (11-25-10)
STEALS	1		vs Wisconsin (11-28-10)
	2		MAINE (11-22-10)
	2		vs Georgia (11-25-10)
	2		vs Kentucky (12-8-10)
	2		at PITT (1-24-11)
BLOCKED SHOTS	0		at Marquette (1-10-11)
BEGGREB GITGTO	1		vs Georgia (11-25-10)
TURNOVERS	7		MARQUETTE (1-22-11)
I SICING V LICO	7		LOUISVILLE (2-9-11)
FOULS	8		vs Wisconsin (11-28-10)
TOOLO	8		UMBC (12-22-10)
	O		OIVIDO (12-22-10)

2010-11 Notre Dame Men's Basketball Notre Dame High/Low Analysis (as of Feb 26, 2011) All games

Opponent - GAME LOWS

POINTS	44		vs California (11-26-10)
	48		SETON HALL (2-26-11)
	51		LIBERTY (11-14-10)
	51		vs Wisconsin (11-28-10)
	51		at PITT (1-24-11)
FIELD GOALS MADE	16		GEORGIA SOUTHERN (11-12-10)
	16		vs California (11-26-10)
FIELD GOAL ATTEMPTS	45		at ST. JOHN'S (1-16-11)
	45		at PITT (1-24-11)
FIELD GOAL PERCENTAGE	.262	(16-61)	vs California (11-26-10)
	.304	(17-56)	SETON HALL (2-26-11)
3 PT FIELD GOALS MADE	2		ST. JOHN'S (1-8-11)
	3		GEORGIA SOUTHERN (11-12-10)
3 PT FG ATTEMPTS	9		at ST. JOHN'S (1-16-11)
	11		ST. JOHN'S (1-8-11)
3 PT FG PERCENTAGE	.182	(2-11)	ST. JOHN'S (1-8-11)
	.182	(4-22)	UMBC (12-22-10)
	.182	(4-22)	GEORGETOWN (12-29-10)
FREE THROWS MADE	4	, ,	LIBERTY (11-14-10)
	4		vs Wisconsin (11-28-10)
	4		STONY BROOK (12-19-10)
FREE THROW ATTEMPTS	4		vs Wisconsin (11-28-10)
	7		LIBERTY (11-14-10)
FREE THROW PERCENTAGE	.500	(4-8)	STONY BROOK (12-19-10)
	.500	(10-20)	vs Georgia (11-25-10)
REBOUNDS	21		MAINE (11-22-10)
	25		MARQUETTE (1-22-11)
ASSISTS	8		vs California (11-26-10)
	8		at USF (2-12-11)
STEALS	3		LIBERTY (11-14-10)
	3		MAINE (11-22-10)
	3		GONZAGA (12-11-10)
BLOCKED SHOTS	1		CHICAGO STATE (11-17-10)
BEGGNED GITGTO	1		UMBC (12-22-10)
	1		at Providence College (2-23-11)
	1		SETON HALL (2-26-11)
TURNOVERS	4		vs Wisconsin (11-28-10)
. S. CIVO V EI CO	4		at Providence College (2-23-11)
FOULS	9		at USF (2-12-11)
. 0010	12		at Syracuse (1-1-11)
	12		at Oyradase (1-1-11)

2010-11 Notre Dame Men's Basketball Notre Dame Player High/Low Analysis (as of Feb 26, 2011) All games

Notre Dame - INDIVIDUAL GAME HIGHS

Points	32		HANSBROUGH, Ben at Providence College (2-23-11)
	28		ABROMAITIS, Tim at Providence College (2-23-11)
	28		HANSBROUGH, Ben vs Marquette (1-22-11)
	26		HANSBROUGH, Ben vs St. John's (1-8-11)
	26		ABROMAITIS, Tim vs Maine (11-22-10)
Field Goals Made	11		ABROMAITIS, Tim at Providence College (2-23-11)
Tield Godis Made	10		HANSBROUGH, Ben at Providence College (2-23-11)
	10		HANSBROUGH, Ben vs Marquette (1-22-11)
Field Goal Att.	18		HANSBROUGH, Ben at West Virginia (2-19-11)
ricia doar Att.	17		HANSBROUGH, Ben vs Louisville (2-9-11)
	17		SCOTT, Carleton vs California (11-26-10)
FG Pct (min 5 made)	1.000	(8-8)	SCOTT, Carleton vs Stony Brook (12-19-10)
10 FCt (IIIII 3 IIIaue)	1.000	(5-5)	COOLEY, Jack vs Louisville (2-9-11)
3-Point FG Made	6	(3-3)	HANSBROUGH, Ben vs Chicago State (11-17-10)
3-FOILT FG Wade	5		HANSBROUGH, Ben vs Louisville (2-9-11)
	5		HANSBROUGH, Ben at DePaul (2-3-11)
			SCOTT, Carleton at PITT (1-24-11)
	5		·
	5		ABROMAITIS, Tim vs Georgetown (12-29-10)
	5		HANSBROUGH, Ben vs Kentucky (12-8-10)
2 Daint FC Att	5		HANSBROUGH, Ben vs Liberty (11-14-10)
3-Point FG Att.	10		HANSBROUGH, Ben vs Chicago Chata (11.17.10)
	10	(4.4)	HANSBROUGH, Ben vs Chicago State (11-17-10)
3-Pt FG Pct (min 2 made)	1.000	(4-4)	SCOTT, Carleton vs Stony Brook (12-19-10)
	1.000	(2-2)	SCOTT, Carleton vs Rutgers (2-6-11)
	1.000	(2-2)	ATKINS, Eric vs Marquette (1-22-11)
	1.000	(2-2)	MARTIN, Scott vs Cincinnati (1-19-11)
	1.000	(2-2)	SCOTT, Carleton vs Cincinnati (1-19-11)
Free Throws Made	12		NASH, Tyrone vs Liberty (11-14-10)
	11		HANSBROUGH, Ben vs Rutgers (2-6-11)
	11		HANSBROUGH, Ben vs Cincinnati (1-19-11)
	11		NASH, Tyrone vs Maine (11-22-10)
Free Throw Att.	15		NASH, Tyrone vs Liberty (11-14-10)
	13		HANSBROUGH, Ben vs Rutgers (2-6-11)
FT Pct (min 3 made)	1.000	(10-10)	HANSBROUGH, Ben vs Georgetown (12-29-10)
	1.000	(9-9)	ABROMAITIS, Tim vs Louisville (2-9-11)
	1.000	(6-6)	HANSBROUGH, Ben vs Marquette (1-22-11)
	1.000	(6-6)	HANSBROUGH, Ben vs St. John's (1-8-11)
	1.000	(6-6)	SCOTT, Carleton vs California (11-26-10)
	1.000	(6-6)	ABROMAITIS, Tim vs Maine (11-22-10)
	1.000	(6-6)	HANSBROUGH, Ben vs Maine (11-22-10)
	1.000	(4-4)	ABROMAITIS, Tim at DePaul (2-3-11)
	1.000	(4-4)	SCOTT, Carleton vs Marquette (1-22-11)
	1.000	(4-4)	ATKINS, Eric vs Cincinnati (1-19-11)
	1.000	(4-4)	HANSBROUGH, Ben at ST. JOHN'S (1-16-11)
	1.000	(4-4)	MARTIN, Scott at Syracuse (1-1-11)
	1.000	(4-4)	SCOTT, Carleton vs Georgetown (12-29-10)
	1.000	(4-4)	HANSBROUGH, Ben vs Stony Brook (12-19-10)
	1.000	(4-4)	HANSBROUGH, Ben vs Indiana State (11-30-10)
	1.000	(4-4)	ABROMAITIS, Tim vs Wisconsin (11-28-10)
	1.000	(4-4)	DRAGICEVICH, Alex vs Georgia Southern (11-12-10)
	1.000	(3-3)	HANSBROUGH, Ben at Marquette (1-10-11)
	1.000	(3-3)	ABROMAITIS, Tim vs Georgetown (12-29-10)
	1.000	(3-3)	ABROMAITIS, Tim vs Gonzaga (12-11-10)

	1.000	(2.2)	COOLEY Jack vs Coorgin Southern (11, 12, 10)
	1.000	(3-3)	COOLEY, Jack vs Georgia Southern (11-12-10) MARTIN, Scott vs Georgia Southern (11-12-10)
Rebounds	1.000	(3-3)	SCOTT, Carleton at West Virginia (2-19-11)
Reboullus	11		SCOTT, Carleton at West Virginia (2-19-11)
	11		SCOTT, Carleton at OSF (2-12-11) SCOTT, Carleton vs Rutgers (2-6-11)
	11		MARTIN, Scott at Marquette (1-10-11)
	11		ABROMAITIS, Tim vs UMBC (12-22-10)
	11		ABROMAITIS, Tim vs California (11-26-10)
	11		SCOTT, Carleton vs Georgia (11-25-10)
	11		NASH, Tyrone vs Maine (11-22-10)
	11		SCOTT, Carleton vs Chicago State (11-17-10)
Assists	9		HANSBROUGH, Ben vs Maine (11-22-10)
7,051313	8		HANSBROUGH, Ben at USF (2-12-11)
	8		HANSBROUGH, Ben vs Stony Brook (12-19-10)
Steals	4		HANSBROUGH, Ben vs St. John's (1-8-11)
Stodio	3		ABROMAITIS, Tim at DePaul (2-3-11)
	3		ATKINS, Eric at ST. JOHN'S (1-16-11)
	3		HANSBROUGH, Ben at Marquette (1-10-11)
	3		ATKINS, Eric vs Connecticut (1-4-11)
	3		BROOKS, Joey vs Georgia Southern (11-12-10)
Blocked Shots	4		SCOTT, Carleton vs Indiana State (11-30-10)
	3		SCOTT, Carleton at Providence College (2-23-11)
	3		MARTIN, Scott at USF (2-12-11)
	3		SCOTT, Carleton vs Rutgers (2-6-11)
	3		NASH, Tyrone vs Connecticut (1-4-11)
	3		SCOTT, Carleton vs UMBC (12-22-10)
	3		SCOTT, Carleton vs Wisconsin (11-28-10)
	3		SCOTT, Carleton vs California (11-26-10)
	3		SCOTT, Carleton vs Chicago State (11-17-10)
Turnovers	5		SCOTT, Carleton vs Seton Hall (2-26-11)
	5		HANSBROUGH, Ben at PITT (1-24-11)
	5		ABROMAITIS, Tim at ST. JOHN'S (1-16-11)
	5		NASH, Tyrone vs St. John's (1-8-11)
	5		MARTIN, Scott at Syracuse (1-1-11)
	5		HANSBROUGH, Ben vs Georgia (11-25-10)
Fouls	5		HANSBROUGH, Ben at West Virginia (2-19-11)
	5		ABROMAITIS, Tim at West Virginia (2-19-11)
	5		NASH, Tyrone vs Rutgers (2-6-11)
	5		NASH, Tyrone at ST. JOHN'S (1-16-11)
	5		NASH, Tyrone vs St. John's (1-8-11)
	5		SCOTT, Carleton vs Georgia (11-25-10)

2010-11 Notre Dame Men's Basketball Notre Dame Opponent High/Low Analysis (as of Feb 26, 2011) All games

OPPONENT INDIVIDUAL GAME HIGHS

Points	52		BROOKS, Marshon at Providence College (2-23-11)
	28		KURIC, Kyle vs Louisville (2-9-11)
	27		Jones, Terrence vs Kentucky (12-8-10)
	26		FERGUSON, Eric vs Georgia Southern (11-12-10)
	25		JOHNSON-ODOM, Darius vs Marquette (1-22-11)
Field Goals Made	20		BROOKS, Marshon at Providence College (2-23-11)
	9		KURIC, Kyle vs Louisville (2-9-11)
	9		MITCHELL, Jonathan vs Rutgers (2-6-11)
	9		FREEMAN, Austin vs Georgetown (12-29-10)
	9		Jones, Terrence vs Kentucky (12-8-10)
	9		LESLIE, Travis vs Georgia (11-25-10)
Field Goal Att.	28		BROOKS, Marshon at Providence College (2-23-11)
	23	(= ()	WALKER, Kemba vs Connecticut (1-4-11)
FG Pct (min 5 made)	.833	(5-6)	AROP, Mangisto vs Gonzaga (12-11-10)
	.778	(7-9)	BUYCKS, Dwight at Marquette (1-10-11)
3-Point FG Made	6		BROOKS, Marshon at Providence College (2-23-11)
	6		NORIEGA, Shaun at USF (2-12-11)
3-Point FG Att.	13		WARE, Dustin vs Georgia (11-25-10)
	12	/= =\	FRANKLIN, Gary vs California (11-26-10)
3-Pt FG Pct (min 2 made)	1.000	(5-5)	BUYCKS, Dwight at Marquette (1-10-11)
	1.000	(2-2)	WOODALL, Travon at PITT (1-24-11)
Free Throws Made	14		FERGUSON, Eric vs Georgia Southern (11-12-10)
	11		JOHNSON-ODOM, Darius vs Marquette (1-22-11)
Free Throw Att.	16		FERGUSON, Eric vs Georgia Southern (11-12-10)
	13		JOHNSON-ODOM, Darius vs Marquette (1-22-11)
	13	/\	SPENCER, Rory vs Georgia Southern (11-12-10)
FT Pct (min 3 made)	1.000	(7-7)	NAPIER, Shabazz vs Connecticut (1-4-11)
	1.000	(6-6)	KURIC, Kyle vs Louisville (2-9-11)
	1.000	(6-6)	BROWN, Gilbert at PITT (1-24-11)
	1.000	(6-6)	BOOTHE, Malik at ST. JOHN'S (1-16-11)
	1.000	(6-6)	HARRIS, Elias vs Gonzaga (12-11-10)
	1.000	(5-5)	KENNEDY, D.J. at ST. JOHN'S (1-16-11)
	1.000	(4-4)	ROBINSON, Jeff vs Seton Hall (2-26-11)
	1.000	(4-4)	JONES, Kevin at West Virginia (2-19-11)
	1.000	(4-4)	YOUNG, Brandon at DePaul (2-3-11)
	1.000	(4-4)	HARDY, Dwight vs St. John's (1-8-11)
	1.000	(4-4)	KENNEDY, D.J. vs St. John's (1-8-11)
	1.000	(4-4)	Knight, Brandon vs Kentucky (12-8-10)
	1.000	(4-4)	LEUER, Jon vs Wisconsin (11-28-10)
	1.000	(4-4)	WALL, Christian vs Chicago State (11-17-10)
	1.000	(3-3)	HAZELL, Jeremy vs Seton Hall (2-26-11)
Dalagurada	1.000	(3-3)	WALKER, Kemba vs Connecticut (1-4-11)
Rebounds	17		Jones, Terrence vs Kentucky (12-8-10)
Appliate	12		BROWN, John vs Liberty (11-14-10)
Assists	9		JARDINE, Scoop at Syracuse (1-1-11)
Ctoolo	8		GRAY, Steven vs Gonzaga (12-11-10)
Steals	5		LESLIE, Travis vs Georgia (11-25-10)
Placked Shots	4		POLYNICE, Eniel vs Seton Hall (2-26-11)
Blocked Shots	6 5		JACKSON, Rick at Syracuse (1-1-11) NANKIVIL, Keaton vs Wisconsin (11-28-10)
Turnovers	5		YOUNG, Brandon at DePaul (2-3-11)
TUTTOVELS	5		JARDINE, Scoop at Syracuse (1-1-11)
	5		FERGUSON, Eric vs Georgia Southern (11-12-10)
	J		1 ENGOSON, LITE VS OCCIGIA SOUTHETH (11-12-10)

	5	DRAYTON III, Ben vs Georgia Southern (11-12-10)
Fouls	5	JENNINGS, Terrence vs Louisville (2-9-11)
	5	BIRUTA, Gilvydas vs Rutgers (2-6-11)
	5	FABER, Krys at DePaul (2-3-11)
	5	CROWDER, Jae vs Marquette (1-22-11)
	5	OTULE, Chris vs Marquette (1-22-11)
	5	WILKS, Darnell vs Cincinnati (1-19-11)
	5	ORIAKHI, Alex vs Connecticut (1-4-11)
	5	GOODSON, Demetri vs Gonzaga (12-11-10)
	5	SACRE, Robert vs Gonzaga (12-11-10)
	5	HARRIS, Elias vs Gonzaga (12-11-10)
	5	GRAY, Steven vs Gonzaga (12-11-10)
	5	TAYLOR, Jordan vs Wisconsin (11-28-10)
	5	GASSER, Josh vs Wisconsin (11-28-10)
	5	SANDERS-FRISON, Mark vs California (11-26-10)
	5	NOLTE, Connor vs Georgia (11-25-10)
	5	PRICE, Jeremy vs Georgia (11-25-10)
	5	BURNATOWSKI, Murphy vs Maine (11-22-10)
	5	BURRUS, Antwan vs Liberty (11-14-10)
	5	BAYNHAM, Marvin vs Georgia Southern (11-12-10)