

Momen's Basketball 2007-08

2001 NGA Champions • 1997 NGA Final Four 6 NGA Sweet 16 Berths • 14 NGA Tourney Appearances

2007-08 ND Women's Basketball: Game 24

◆TV·

#16/16 Notre Dame Fighting Irish (18-5 / 6-3 BIG EAST) vs. **Marquette Golden Eagles** (13-10 / 5-5 BIG EAST)

 ◆DATE:
 February 13, 2008

 ◆TIME:
 7:00 p.m. ET

 ◆AT:
 Notre Dame, Ind.

Joyce Center (11,418)

SERIES: ND leads 27-5

◆1ST MTG: 2/3/78 (MU 66-41) **◆LAST MTG**: 1/23/07 (MU 71-62) ◆RADIO: ESPN Radio 1490 AM

Sean Stires, p-b-p CSTV (live)

Jonathan Coachman, p-b-p
Debbie Antonelli, color
◆LIVE STATS: UND.com
◆TICKETS: (574) 631-7356



Storylines

- Notre Dame faces the most frequent opponent in school history, with the Irish and Marquette set to battle for the 33rd time on Wednesday night.
- The Irish defense has been rejuvenated of late, allowing just 53.7 points in the past three games.

fter securing its first win over a ranked opponent this season, No. 16 Notre Dame will look to build on that momentum when it welcomes Marquette to the Joyce Center Wednesday for a 7 p.m. (ET) contest. The game will be broadcast live to a national cable audience by CSTV, the third of four appearances for the Irish on that network this season.

Notre Dame (18-5, 6-3 BIG EAST) used a strong defensive effort to power past No. 15 Pittsburgh, 81-66 on Sunday afternoon at the Joyce Center. The Irish held the Panthers to a .308 field goal percentage and used a 14-2 run early in the second half to take command before hitting 14-of-16 free throws in the final two minutes to secure the victory.

Senior guard **Tulyah Gaines** led another balanced offensive attack for Notre Dame with a team-high 13 points, including 9-of-10 free throws down the stretch. Junior guard **Lindsay Schrader** added 12 points and eight rebounds for the Irish, who had five double-figure scorers for the seventh time this season.

Rankings

No Name

11

23

 Notre Dame is ranked 16th in both the Associated Press and ESPN/USA Today polls this week.

Notre Dame's Probable Starting Lineup (c = captain)

6-4 So.

5-11 Sr.

5-10 Fr.

6-5 Sr.

5-9 So.

Sr.

6-2 Fr.

G 5-7

G 6-0

G 5-9 Sr.

F

G 5-7 So.

F 6-1 Fr.

Marquette is not ranked.

Erica Williamson

Charel Allen (C)

Ashley Barlow

Tulyah Gaines (C)

Lindsay Schrader

Amanda Tsipis (C)

Devereaux Peters

Melissa Lechlitner

Becca Bruszewski

Melissa D'Amico

Brittany Mallory

Off the Bench For the Irish

Web Sites

Notre Dame:
 Marquette:
 BIG EAST:
 http://www.gomarquette.com
 http://www.bigeast.org

Setting The Standard

Under the guidance of 21st-year head coach **Muffet McGraw**, Notre Dame has evolved into one of the country's leading women's basketball powers. The Irish have appeared in 14 NCAA Tournaments (including a current streak of 12 in a row) and advanced to the NCAA Sweet 16 six times in the past 11 years. Notre Dame also has reached the NCAA Women's Final Four twice, winning college basketball's ultimate prize with the 2001 national championship.

In its history, Notre Dame has developed nine All-Americans, nine WNBA players (including six draft picks in the past seven years) and four USA Basketball veterans (nine medals won). Now in their 31st season in 2007-08, the Irish own an all-time record of **631-283** (.690).

Notre Dame Head Coach Muffet McGraw

- Saint Joseph's (Pa.) '77

 ◆ 21st season at Notre Dame
 - 467-184 (.717) at Notre Dame.
- 555-225 (.712) in 26 years as head coach.

NOTES

4.0 0.9 bpg

Pos Ht Yr PPG RPG Other Notes

2.2

2.6

Pronunciations: Tulyah (tuh-LIE-uh); Charel (shuh-REL); Tsipis (SIP-iss); Lechlitner (LECK-light-ner); Bruszewski (broo-SHEFF-skee); D'Amico (duh-ME-koh)

0.5 spg

6.1

6.7

13.9

12.6

10.4

1.1

6.6

5.7

4.5

9.0

- ◆ 2001 consensus National Coach of the Year
- ◆ Four-time Naismith Coach of the Year finalist
- ◆ Four-time conference Coach of the Year
 ◆ BIG EAST Conference (2001)
 - Midwestern Collegiate Conference (1991)
 - North Star Conference (1988)
 - East Coast Conference (@ Lehigh) (1983)

• Tied career high with 16p vs. DePaul

3.6 apg • 11.3 ppg, .500 FG% (10-20) past 3 gms

2.5 apg • 6 rebounds in each of past 3 games

2.0 apg • Averaging 7.0 rpg. during past 3 gms

0.2 apg • Averaging career highs in all categories

2.0 bpg • Out for season (torn ACL - left knee)

2.9 apg • Dbl-fig scorer 2 of past 3 (12p vs. Pitt)

Strong play off bench vs. Pitt (10p, 6r)

1.3 spg • .375 3FG% (12th BE) in league play

0.6 bpg • 90 career blocks (10th in ND history)

4.4 2.0 spg • .900 FT% in league play (2nd BIG EAST)

2007-08 Schedule

N1	Southern Indiana (exhib.)	W, 90-38
N5	Hillsdale (exhibition)	W, 96-64
N9	(24/rv) Miami (Ohio)1	W, 98-50
N13	(23/25) Western Kentucky ¹	W, 78-59
N16	(23/25) @ Maryland (3/3)1	L, 59-75
N20	(23/24) @ Central Michigan	W, 94-41
N24	(23/24) Boston College	W, 88-58
N27	(22/23) Canisius	W, 93-47
D2	(22/23) Michigan	W, 77-46
D5	(16/20) @ Bowling Green	W, 86-84 ^{ot}
D8	(16/20) @ Purdue ^{BTN}	W, 61-48
D12	(17/17) Valparaiso	W, 94-56
D21	(17/17) @ IUPUI	W, 67-44
D29	(16/16) Saint Francis (Pa.)	W, 82-39
J2	(14/14) @ Richmond	W, 84-59
J5	(14/14) Tennessee (3/3) ^{CBS}	L, 63-87
J8	(14/14) • @ Louisville ^{CSTV}	W, 82-74
J13	(14/14) • @ West Virginia (16/16) ^{ESPNU}	L, 50-56
J16	(17/15) • Villanova	W, 69-58
J19	(17/15) • @ Georgetown ^{BETV}	W, 104-86
J22	(16/16) • DePaul (rv/25) ^{CSTV}	L, 80-81
J27	(16/16) • Connecticut (1/1) ^{ESPN2}	L, 64-81
J30	(20/20) • Providence	W, 85-54
F2	(20/20) • @ Cincinnati	W, 73-41
F10	(16/17) • Pittsburgh (15/15) ^{ESPN2}	W, 81-66
F13	 Marquette^{csτν} 	7:00 ET
F16	@ Syracuse	7:00 ET
F19	@ Rutgers ^{CSTV}	8:00 ET
F24	@ DePaul ^{ESPNU}	1:00 CT
F27	South Florida	7:00 ET
M1	Seton Hall	2:00 ET
МЗ	• @ St. John's	2:00 ET 7:00 ET
M3 M8	• @ St. John's BIG EAST 1st Round ^{2-BETV}	2:00 ET 7:00 ET TBA
M3 M8 M9	• @ St. John's BIG EAST 1st Round ^{2-BETV} BIG EAST Quarterfinal ^{2-ESPNU}	2:00 ET 7:00 ET TBA TBA
M3 M8 M9 M10	@ St. John's BIG EAST 1st Round ^{2-BETV} BIG EAST Quarterfinal ^{2-ESPNU} BIG EAST Semifinal ^{2-ESPNU}	2:00 ET 7:00 ET TBA TBA TBA
M3 M8 M9 M10 M11	• @ St. John's BIG EAST 1st Round ^{2-BETV} BIG EAST Quarterfinal ^{2-ESPNU} BIG EAST Semifinal ^{2-ESPNU} BIG EAST Final ^{2-ESPN2}	2:00 ET 7:00 ET TBA TBA TBA 7:00 ET
M3 M8 M9 M10 M11 M22	• @ St. John's BIG EAST 1st Round ^{2-BETV} BIG EAST Quarterfinal ^{2-ESPNU} BIG EAST Semifinal ^{2-ESPNU} BIG EAST Final ^{2-ESPN2} NCAA 1st Round ^{3-ESPN/2SPN/2}	2:00 ET 7:00 ET TBA TBA TBA 7:00 ET
M3 M8 M9 M10 M11 M22 M23	® St. John's BIG EAST 1st Round ^{2-BETV} BIG EAST Quarterfinal ^{2-ESPNU} BIG EAST Semifinal ^{2-ESPNU} BIG EAST Final ^{2-ESPN2} NCAA 1st Round ^{3-ESPN/ESPN/2} NCAA 1st Round ^{3-ESPN/ESPN/2} NCAA 1st Round ^{3-ESPN/ESPN/2}	2:00 ET 7:00 ET TBA TBA TBA 7:00 ET TBA TBA
M3 M8 M9 M10 M11 M22 M23 M24	• @ St. John's BIG EAST 1st Round ^{2-BETV} BIG EAST Quarterfinal ^{2-ESPNU} BIG EAST Semifinal ^{2-ESPNU} BIG EAST Final ^{2-ESPN2} NCAA 1st Round ^{3-ESPN/ESPN2} NCAA 1st Round ^{3-ESPN/ESPN2} NCAA 2nd Round ^{3-ESPN/ESPN2}	2:00 ET 7:00 ET TBA TBA TBA 7:00 ET TBA TBA TBA
M3 M8 M9 M10 M11 M22 M23 M24 M25	• @ St. John's BIG EAST 1st Round ^{2-BETV} BIG EAST Quarterfinal ^{2-ESPNU} BIG EAST Semifinal ^{2-ESPNU} BIG EAST Final ^{2-ESPN2} NCAA 1st Round ^{3-ESPN/ESPN2} NCAA 1st Round ^{3-ESPN/ESPN2} NCAA 2nd Round ^{3-ESPN/ESPN2} NCAA 2nd Round ^{3-ESPN/ESPN2} NCAA 2nd Round ^{3-ESPN/ESPN2}	2:00 ET 7:00 ET TBA TBA TBA 7:00 ET TBA TBA TBA
M3 M8 M9 M10 M11 M22 M23 M24 M25 M29	® St. John's BIG EAST 1st Round ^{2-BETV} BIG EAST Quarterfinal ^{2-ESPNU} BIG EAST Semifinal ^{2-ESPNU} BIG EAST Final ^{2-ESPN2} NCAA 1st Round ^{3-ESPN/ESPN2} NCAA 1st Round ^{3-ESPN/ESPN2} NCAA 2nd Round ^{3-ESPN/ESPN2} NCAA 2nd Round ^{3-ESPN/ESPN2} NCAA 2nd Round ^{3-ESPN/ESPN2} NCAA Regional Semifinal ^{4-ESPN}	2:00 ET 7:00 ET TBA TBA TBA 7:00 ET TBA TBA TBA TBA TBA TBA TBA TBA
M3 M8 M9 M10 M11 M22 M23 M24 M25 M29	® St. John's BIG EAST 1st Round ^{2-BETV} BIG EAST Quarterfinal ^{2-ESPNU} BIG EAST Semifinal ^{2-ESPNU} BIG EAST Final ^{2-ESPN2} NCAA 1st Round ^{3-ESPN/ESPN2} NCAA 1st Round ^{3-ESPN/ESPN2} NCAA 2nd Round ^{3-ESPN/ESPN2} NCAA 2nd Round ^{3-ESPN/ESPN2} NCAA Regional Semifinal ^{4-ESPN} NCAA Regional Semifinal ^{4-ESPN}	2:00 ET 7:00 ET TBA TBA TBA 7:00 ET TBA TBA TBA TBA TBA TBA TBA TBA TBA
M3 M8 M9 M10 M11 M22 M23 M24 M25 M29 M30 M31	® St. John's BIG EAST 1st Round ^{2-BETV} BIG EAST Quarterfinal ^{2-ESPNU} BIG EAST Semifinal ^{2-ESPNU} BIG EAST Final ^{2-ESPN2} NCAA 1st Round ^{3-ESPN/ESPN2} NCAA 1st Round ^{3-ESPN/ESPN2} NCAA 2nd Round ^{3-ESPN/ESPN2} NCAA 2nd Round ^{3-ESPN/ESPN2} NCAA Regional Semifinal ^{4-ESPN} NCAA Regional Final ^{4-ESPN} NCAA Regional Final ^{4-ESPN}	2:00 ET 7:00 ET TBA TBA 7:00 ET TBA TBA TBA TBA TBA TBA TBA TBA TBA TB
M3 M8 M9 M10 M11 M22 M23 M24 M25 M29 M30 M31	© St. John's BIG EAST 1st Round ^{2-BETV} BIG EAST Quarterfinal ^{2-ESPNU} BIG EAST Semifinal ^{2-ESPNU} BIG EAST Final ^{2-ESPN2} NCAA 1st Round ^{3-ESPN/ESPN2} NCAA 1st Round ^{3-ESPN/ESPN2} NCAA 2nd Round ^{3-ESPN/ESPN2} NCAA 2nd Round ^{3-ESPN/ESPN2} NCAA 2nd Round ^{3-ESPN/ESPN2} NCAA Regional Semifinal ^{4-ESPN} NCAA Regional Final ^{4-ESPN} NCAA Regional Final ^{4-ESPN} NCAA Regional Final ^{4-ESPN}	2:00 ET 7:00 ET 7:00 ET TBA TBA 7:00 ET TBA TBA TBA TBA TBA TBA TBA TBA TBA TB
M3 M8 M9 M10 M11 M22 M23 M24 M25 M29 M30 M31 A1	© St. John's BIG EAST 1st Round ^{2-BETV} BIG EAST Quarterfinal ^{2-ESPNU} BIG EAST Semifinal ^{2-ESPNU} BIG EAST Final ^{2-ESPN2} NCAA 1st Round ^{3-ESPN/ESPN2} NCAA 1st Round ^{3-ESPN/ESPN2} NCAA 2nd Round ^{3-ESPN/ESPN2} NCAA 2nd Round ^{3-ESPN/ESPN2} NCAA Regional Semifinal ^{4-ESPN} NCAA Regional Final ^{4-ESPN} NCAA Women's Final Four ^{5-ESPN}	2:00 ET 7:00 ET 7:00 ET TBA TBA 7:00 ET TBA TBA TBA TBA TBA TBA TBA TBA TBA TB
M3 M8 M9 M10 M11 M22 M23 M24 M25 M29 M30 M31	© St. John's BIG EAST 1st Round ^{2-BETV} BIG EAST Quarterfinal ^{2-ESPNU} BIG EAST Semifinal ^{2-ESPNU} BIG EAST Final ^{2-ESPN2} NCAA 1st Round ^{3-ESPN/ESPN2} NCAA 1st Round ^{3-ESPN/ESPN2} NCAA 2nd Round ^{3-ESPN/ESPN2} NCAA 2nd Round ^{3-ESPN/ESPN2} NCAA 2nd Round ^{3-ESPN/ESPN2} NCAA Regional Semifinal ^{4-ESPN} NCAA Regional Final ^{4-ESPN} NCAA Regional Final ^{4-ESPN} NCAA Regional Final ^{4-ESPN}	2:00 ET 7:00 ET 7:00 ET TBA TBA 7:00 ET TBA TBA TBA TBA TBA TBA TBA TBA TBA TB

18-5 / 6-3 BIG EAST

(x) - numbers before opponent are ND rankings in AP/ESPN-USA Today polls; numbers after opponent indicates its ranks

- = BIG EAST Conference game
- 1 = Preseason WNIT (semifinalist)
- 2 = BIG EAST Championship (Hartford, Conn.)
- 3 = First/second round games at: Albuquerque, Baton Rouge, Bridgeport, College Park, Des Moines, Norfolk, Stanford and West Lafayette
- 4 = Regionals at: Greensboro, New Orleans, Oklahoma City and Spokane
- 5 = NCAA Women's Final Four (Tampa, Fla.)

CBS = Game televised on CBS

ESPN/ESPN2/ESPNU = Game to be televised on ESPN/ESPN2/ESPNU CSTV = Game to be televised on College Sports Television BETV = Game to be televised on BIG EAST TV package

BTN = Game televised on Big Ten Network

NOTE: All home games not scheduled for commercial TV

broadcast will air live on UND.com



A Quick Look At The Fighting Irish

Behind a high-octane offense and an aggressive defense, Notre Dame has been a fixture in the national polls this season. The Irish have been ranked every week (except for the preseason ESPN/USA Today poll) and have appeared in the top 20 for the past 11 weeks, rising as high as 14th just before the start of BIG EAST Conference play.

Notre Dame also ranks among the top 20 in six NCAA statistical categories, including scoring offense (7th, 78.8 ppg.), assist/turnover ratio (8th, 1.15), and scoring margin (9th, +18.3 ppg.) with half of its wins by 30 points or more. The Irish also rank second in the BIG EAST (15th nationally) in steals (12.09 spg.) and have forced at least 20 turnovers on 15 occasions.

Senior guard **Charel Allen**, a first-team all-BIG EAST and honorable mention All-America pick last year, is setting the pace for a balanced Notre Dame attack, averaging a team-high 13.9 points per game (18th in BIG EAST) and sharing the team lead with 46 steals (8th in BIG EAST). She also has scored in double figures 19 times in 23 games, including 10 of her last 11.

Sophomore guard **Ashley Barlow** has built upon last year's BIG EAST All-Freshman Team selection, ranking second on the team in scoring (12.6 ppg.) and standing right behind Allen with 45 steals. She also boasts a team-high .348 three-point percentage and is 23rd in the country with an .864 free throw percentage.

Junior guard **Lindsay Schrader** continues to work her way back to peak form after missing last year with a torn ACL in her right knee.

LAST IRISH GAME

#16/17 Notre Dame 81, #15/15 Pittsburgh 66 February 10, 2008 Joyce Center (Notre Dame, Ind.)

Pittsb	urgh	(66)

Player	min	fg-a	3fg-a	ft-a	reb	ast	pf	tp
Cole	20	2-4	0-0	1-3	7	2	4	5
Walker	33	7-14	0-0	4-8	14	0	4	18
Winn	32	2-13	1-9	1-2	5	5	4	6
Zellous	37	5-22	1-1	5-9	9	1	3	16
Stewart	38	6-13	2-2	2-3	7	2	2	16
Sallard	9	0-1	0-0	0-0	1	1	1	0
Harrison	20	2-8	0-0	1-2	8	1	3	5
Lim	0+	0-0	0-0	0-0	0	0	0	0
Braxton	2	0-1	0-1	0-0	1	0	2	0
Scott	9	0-2	0-0	0-0	2	0	1	0
Tafen	0+	0-0	0-0	0-0	0	0	0	0
Team					2			
Totals	200	24-78	4-13	14-27	56	12	24	66

Notre Dame (81)

Player	min	fg-a	3fg-a	ft-a	reb	ast	pf	tp
Williamson	16	0-3	0-0	6-6	4	1	2	6
Gaines	30	2-8	0-0	9-10	4	3	4	13
Allen	26	3-10	0-1	0-0	6	1	4	6
Barlow	28	1-4	0-1	4-6	4	4	4	6
Schrader	35	6-14	0-0	0-0	8	1	0	12
Peters	13	4-8	0-0	3-4	5	1	2	11
Mallory	9	2-3	0-1	1-2	0	0	0	5
Lechlitner	23	5-7	0-0	2-2	4	3	1	12
Bruszewski	20	4-5	0-0	2-2	6	2	3	10
Team					1			
Totals	200	27-62	0-3	27-32	42	16	20	81
Pittsburgh		25 41	_	66				

Pittsburgh 25 41 — 66 Notre Dame 29 52 — 81 FG Pct: Pittsburgh 30.8, Notre Dame Pittsburgh 30.8 Notre Dame 0.0 FT Pcts

FG Pct: Pittsburgh 30.8, Notre Dame 43.5. 3-PT FG Pct: Pittsburgh 30.8, Notre Dame 0.0. FTPct: Pittsburgh 51.9, Notre Dame 84.4. Turnovers: Pittsburgh 17, Notre Dame 9. Blocked Shots: Pittsburgh 5 (Walker 3), Notre Dame 5. Steals: Pittsburgh 5 (Walker 3). Technical Fouls: Walker (PITT), Zellous (PITT), Gaines (ND). Attendance: 8,831.

Schrader is third on the squad in scoring (10.4 ppg.) and tops in rebounding (5.8 rpg.) as one of the cornerstones of Notre Dame's unique Princeton-based four-guard lineup.

While Schrader is back from her ACL injury, freshman forward **Devereaux Peters** had her season end early with a torn ACL in her left knee, suffered Feb. 10 vs. Pittsburgh. Peters provided a strong spark off the bench, averaging 9.0 points, 5.6 rebounds and 2.0 blocks per game. She also scored in double figures 14 times, including a season-high 15 points vs. Villanova and her first career double-double (10 points, 12 rebounds) against top-ranked Connecticut.

382

374

338

312

303

298

\$285

279

271

Winningest Teams

(1996-97 to present)

Connecticut

Tennessee

Louisiana Tech

NOTRE DAME

Texas Tech

UC Santa Barbara

through games of Feb. 11

Old Dominion

Duke

Potent Notables About The Irish

- Notre Dame is among the nation's winningest programs during the past 12 seasons (1996-97 to present), ranking seventh with 285 victories in that span.
- Notre Dame's incoming class of 2008 (next year's
 - freshmen) has an average ranking of 15th (peaking at No. 8 by *Dan Olsen Collegiate Girls Basketball Report*), marking the 12th consecutive season that the Irish attracted a Top 25 recruiting class. Notre Dame is one of only three schools (along with Connecticut and Tennessee) to have an active streak of that length.
- Notre Dame ranked ninth in the Feb. 11 unofficial national attendance rankings (compiled by the Wisconsin Sports Information Office), averaging 7,218 fans to its 13 home games this season (including three of the top six crowds in school history). The Irish also have attracted 5,000-or-more fans to 107 of their last 109 home games, including five Joyce Center sellouts of 11,418 (most recently on Jan. 27, 2008 vs. Connecticut). Last season, Notre Dame ranked 10th nationally in attendance (6,364 fans per game), marking the seventh consecutive year the Irish were among the national top 20 in attendance.
 - The Irish have become a regular fixture in the WNBA Draft in recent years, as six Notre Dame players have been selected in the past seven seasons. Megan Duffy was the most recent Irish player to be chosen, going to the Minnesota Lynx in the third round (31st overall pick) of the 2006 WNBA Draft. Duffy and Ruth Riley (San Antonio) both were active in the league during the 2007 season, with Riley making her sixth playoff appearance (on her third different team) in a solid seven-year pro career. All told, seven Notre Dame alums have competed in WNBA regular-season play, with three of them combining to win four league championships - Riley won a pair of crowns with the Detroit Shock (2003 Finals MVP, 2006), Coquese Washington toiled for the 2000 Houston Comets, while

Notre Dame Sports Information

C112 Joyce Center, Second Floor
Notre Dame, IN 46556
phone (574) 631-7516 // fax (574) 631-7941
Chris Masters, Asst. Sports Information Director (WBB)
masters.5@nd.edu // cell (574) 532-4166

Media Services

The official Notre Dame athletics web site contains schedules, rosters, updated statistics and historical information from previous seasons. High-resolution color headshots and action photos of Notre Dame players, coaches and staff are available upon request.

Official Notre Dame athletics web site:

• http://www.UND.com

In-Season Interview Policy

All requests for Notre Dame player, coach or staff interviews must be made through **Chris Masters** and 24 hours' notice is appreciated. Please be aware that student-athletes' academic obligations always take precedence before any interview requests.

Media members also may speak to Irish team personnel before or after practice sessions. While most practices are open to the media, some may be closed at the coaching staff's discretion — contact **Chris Masters** for the latest practice schedule and availability.

On game days, no interviews will be granted with any Notre Dame player or coach prior to competition.

Credentials / Parking

Season credentials will be issued to all media covering the Irish on a regular basis. Please note — any Notre Dame men's basketball season credentials also offer access to all Irish women's basketball games.

For single-game credentials, contact **Chris Masters** no less than 24 hours before tipoff. Credential requests must be submitted via fax on official letterhead. Passes are left at the media will call entrance (Gate 1) of the Joyce Center.

Parking is free for all Irish women's basketball games.

Credentials remain the property of the University of Notre Dame and may be revoked at any time.

Game Notes

Notre Dame's game notes package is completed and made available on-line through the official Irish athletics web site during the season, usually at least one day prior to tipoff. Notre Dame's game notes are in Adobe PDF format and will be distributed via *electronic means only* (e-mail or web). Fax distribution is by request only.

Please contact **Chris Masters** if you wish to be added to the e-mail distribution list for Notre Dame's regular women's basketball release.

Gameday Services

Gameday packages containing game notes, flipcards and other information will be available on press row prior to all home contests. A pre-game meal also is served in the arena level media room (exit court via Gate 8 ramp behind visitors' bench, make first right, enter first door on right) beginning 75 minutes before tipoff.

A bank of statistics monitors is located on press row for the media's convenience. Final statistics books include an official NCAA box score and play-by-play. Telephone, copier and fax services are available on a first-come, first-served basis. The Joyce Center also offers wireless Internet capability— check with **Chris Masters** for access.

Post-Game Press Conferences

Following each Notre Dame home game, Irish head coach **Muffet McGraw** and selected players, followed by the visiting head coach and selected players, will be available to speak with the media. Post-game press conferences are held in the Joyce Center auditorium, located near Gate 1 on the first floor of the arena (exit floor via Gate 1 ramp to right of press row, go straight and turn right at WBB office).

Media members should submit player requests for post-game interviews to **Chris Masters** at the final media timeout of the second half.



Around

Ħe

BEG

EAST





2007-08 Standings

	BIG EAST		Ove	erall
	W	L	W	L
(2/2) Connecticut	9	1	22	1
(5/4) Rutgers	9	1	19	4
(11/11) West Virginia	8	1	19	3
(18/18) Pittsburgh	8	2	18	5
(21/23) Syracuse	6	3	18	4
♦(16/16) NOTRE DAME	6	3	18	5
Louisville	5	5	16	7
DePaul	5	5	16	7
Marquette	5	5	13	10
Georgetown	3	6	13	9
Seton Hall	3	7	13	9
Villanova	3	7	13	10
St. John's	3	7	12	11
South Florida	2	8	12	11
Cincinnati	2	9	11	12
Providence	1	8	11	11

Through games of Feb. 11

(n) Ranking in Associated Press/ESPN-USA Today polls

Player of the Week

Nov. 19	Krystal Ellis, Marquette
Nov. 26	Laura Kurz, Villanova
Dec. 3	Shavonte Zellous, Pittsburgh
Dec. 10	Angel McCoughtry, Louisville
Dec. 17	Jill Stephens, Cincinnati
Dec. 24	Allie Quigley, DePaul
Dec. 31	Noteisha Womack, Seton Hall
Jan. 7	Shavonte Zellous, Pittsburgh
Jan. 14	Shavonte Zellous, Pittsburgh
Jan. 21	Olayinka Sanni, West Virginia
Jan. 28	Angel McCoughtry, Louisville
Feb. 4	LaQuita Owens, West Virginia
Feb. 11	Epiphanny Prince, Rutgers

Freshman of the Week

i i cəiiii aii vi uic	VICCE
Nov. 19	Maya Moore, Connecticut
Nov. 26	Maya Moore, Connecticut
Dec. 3	Keshia Hines, Louisville
Dec. 10	Ebonie Williams, Seton Hall
Dec. 17	Angel Robinson, Marquette
Dec. 24	Erica Morrow, Syracuse
Dec. 31	Maya Moore, Connecticut
Jan. 7	Angel Robinson, Marquette
Jan. 14	Maya Moore, Connecticut
Jan. 21	Maya Moore, Connecticut
Jan. 28	Maya Moore, Connecticut
Feb. 4	Maya Moore, Connecticut
Feb. 11	Erica Morrow, Syracuse

Upcoming BIG EAST Games

Tuesday, February 12	
 Georgetown at Connecticut (Storrs) 	7:30p
 Providence at Villanova 	8:00p
Wednesday, February 13	
 Louisville at St. John's 	7:00p
 Marquette at Notre Dame 	7:00p
 Pittsburgh at West Virginia 	7:00p
 Syracuse at Seton Hall 	7:00p
Saturday, February 16	
St. John's at Providence	Noon
 Cincinnati at Villanova 	2:00p
 DePaul at West Virginia 	2:00p
 Seton Hall at Marquette 	2:00p
Notre Dame at Syracuse	7:00p
 Rutgers at South Florida 	7:00p
Sunday, February 17	

2:00p

2:00p

Georgetown at Louisville
 Georgetown at Louisville

· Connecticut at Pittsburgh



Jacqueline Batteast was Riley's teammate on the '06 title-winning squad in Detroit.

Notre Dame has been an elite program in the classroom as well. For the second year in a row, the Irish posted a perfect 100-percent Graduation Success Rate (GSR), according to figures released by the NCAA in October 2007. Notre Dame was one of 23 Division I-A programs to achieve this distinction, and one of only two BIG EAST schools (Syracuse was the other). Furthermore, since **Muffet McGraw** became the Irish head coach in 1987, every Notre Dame women's basketball player that has completed her athletic and academic eligibility at the University has graduated (a perfect 53-for-53 success rate).

A Quick Look At Marquette

Following a school-record 26 wins and a trip to the second round of the NCAA Tournament in 2006-07, Marquette has set the bar for future Golden Eagle teams. Despite losing four starters from that club, MU has shown flashes of potential this season, indicating more bright days are ahead in Milwaukee.

Marquette (13-10, 5-5) has won three of its last five games, but is coming off a narrow 70-67 loss at then-No. 23/24 Syracuse on Sunday afternoon. The Golden Eagles led by as many as seven points early on, then trailed by 14 points with less than 14 minutes to play before rallying to take the lead. However, SU rallied to go in front once again and held off MU's last-ditch attempts to force overtime.

Junior guard **Krystal Ellis** had a team-high 16 points to lead three Golden Eagles in double figures at Syracuse. An honorable mention All-American and first-team all-BIG EAST pick last season, Ellis ranks third in the conference in scoring (18.9 ppg) and is tied for fifth in steals (2.25 spg). Freshman guard **Angel Robinson** already has broken the school's rookie steals record (second in BIG EAST at 2.96 spg) and is second on the team in scoring (9.6 ppg).

Head coach **Terri Mitchell** is in her 12th season at Marquette with an 230-126 (.646) career record. She is 1-7 all-time vs. Notre Dame.

The Notre Dame-Marquette Series

The longest running series in school history, Notre Dame and Marquette will meet for the 33rd time on Wednesday night at the Joyce Center. The Irish lead the rivalry with the Golden Eagles, 27-5, including a 16-1 record at home (and an active streak of 15 consecutive Joyce Center wins). It should be noted that Marquette's record book reflects two more games played vs. Notre Dame (both MU wins), but the Irish record book does not list those games since they took place before Notre Dame achieved varsity status in 1977-78.

The series dates back to that first varsity season (1977-78), when the Golden Eagles (then known as the Warriors) defeated Notre Dame, 66-41 on Feb. 3, 1978 in Milwaukee. The teams met almost annually through the 1995-96 season before the series went on a three-year hiatus. It returned in the 1999-2000 campaign and has been played annually since then.

The Last Time Notre Dame And Marquette Met

Efueko Osagie-Landry scored 15 points and **Krystal Ellis** added 12 to lead No. 17/18 Marquette to an 71-62 victory over Notre Dame on Jan. 23, 2007, at the Al McGuire Center in Milwaukee. The loss snapped a 10-game series winning streak for the Irish, while the Golden Eagles claimed the first win over Notre Dame since Dec. 1, 1992.

Christina Quaye had 12 points for Marquette. Charel Allen led Notre Dame with 17 points and Ashley Barlow added 12 points for the Irish.

After trailing nearly the entire game, Notre Dame closed the gap to 52-48 when Allen hit two free throws with 7:27 remaining. Marquette then went on an 11-4 run to grab a 63-52 lead with 3:42 remaining when Osagie-Landry converted an old-fashioned three-point play.

Notre Dame could get no closer than seven points the rest of the way when **Breona Gray** hit two free throws with 35.6 seconds left. Marquette hit five of eight free throws, including three by Osagie-Landry, down the stretch.

The Golden Eagles pulled ahead in the first half, but Notre Dame cut the halftime lead to 31-29 on a three-pointer by **Crystal Erwin** with 32 seconds left in the opening period.

The Last Time Notre Dame And Marquette Met At The Joyce Center

Megan Duffy hit a running layup as the buzzer sounded to give No. 20 Notre Dame a 67-65 overtime win over Marquette on Jan. 10, 2006, at the Joyce Center. Duffy finished with a career-high 32 points, including the tying basket with 26 seconds left in the extra period.

Marquette forced the overtime when **Krystal Ellis** hit a three-pointer at the buzzer to tie the score at 57. Ellis then hit a three to start the overtime and MU led until Duffy, who scored 17 points in the second half, tied it with her trey.

Charel Allen added 15 points for the Irish, who shot just 33 percent. Lindsay Schrader led the Irish with 10 rebounds. Notre Dame was 22-of-33 from the free-throw line.

The Golden Eagles had a chance to go ahead in the closing seconds of overtime, but **Christina Quaye** missed inside in traffic and Duffy came up with the loose ball and took off for the game-winning shot. After she hit the right-handed basket (her off-hand), the Irish mobbed Duffy and **Courtney LaVere** picked up her teammate.

Danielle Kamm led the Golden Eagles with 17 points, but had just six after halftime. **Jasmine McCullough** had 12 points and eight rebounds before fouling out late in the second half. **Carolyn Kieger** had 11 points and 10 rebounds and Quaye had 10 points and 12 rebounds.

Other Notre Dame-Marquette Series Tidbits

 Notre Dame has won 26 of the past 28 games in the series after Marquette won three of the first four meetings (twice in Milwaukee, once in South Bend). The Golden Eagles' win last season was their first over

Waake Bankad

$ar{\it f}$ fighting irish women's basketball 2007-08



LAST IRISH GAME vs. MARQUETTE

#17/18 Marquette 71, Notre Dame 62 January 23, 2007 Al McGuire Center (Milwaukee, Wis.)

Notre Dame (62)									
Player	min	fg-a	3fg-a	ft-a	reb	ast	pf	tp	
Erwin	17	1-3	1-2	0-0	4	1	1	3	
D'Amico	23	4-6	0-0	2-2	2	0	4	10	
Gaines	37	2-10	0-0	3-4	1	5	2	7	
Allen	33	6-20	0-2	5-6	8	0	4	17	
Gray	27	2-5	2-4	2-2	1	2	1	8	
Barlow	28	5-9	1-3	1-2	6	1	2	12	
Lechlitner	18	2-5	0-2	1-3	3	3	1	5	
Williamson	17	0-4	0-0	0-0	2	1	2	0	
Team					4				
Totals	200	22-62	4-13	14-19	31	13	17	62	

Marquette	(71))						
<u>Player</u>	min	fg-a	3fg-a	a ft-a	reb	ast	pf	tp
Kamm	32	3-9	0-2	1-2	7	4	0	7
Osagie-Landr	/ 26	5-6	0-0	5-8	5	5	3	15
Quaye	32	5-7	0-1	2-2	6	1	2	12
McCullough	22	3-4	0-0	0-0	3	1	1	6
Ellis	36	4-12	2-6	2-2	3	5	3	12
Monfre	13	2-4	1-3	1-2	1	1	0	6
Harris	11	1-1	0-0	1-2	2	0	1	3
Lam	15	3-5	0-0	0-0	4	2	3	6
Kovalenko	10	2-3	0-0	0-0	1	1	1	4
Thrower	3	0-0	0-0	0-0	0	1	0	0
Team					5			
Totals	200	28-51	1 3-12	12-18	37	21	14	71
Notre Dame Marquette	•	29 3 31 4		62 71				

FG Pct: Notre Dame 35.5, Marquette 54.9. 3-PT FG Pct: Notre Dame 30.8, Marquette 25.0. FT Pct: Notre Dame 73.7, Marquette 66.7. Turnovers: Notre Dame 12, Marquette 20. Blocked Shots: Notre Dame 4 (Williamson 3), Marquette 7 (Kamm, Lam 2). <u>Steals</u>: Notre Dame 17 (Allen 5), Marquette 9 (Osagie-Landry 4). <u>Attendance</u>: 2,049.

the Irish since Dec. 1, 1992 in Milwaukee, a 66-62 verdict.

- The past five games in the series have been particularly close, with the Irish winning all four by an average margin of 5.8 points per game. The 2006 overtime game at the Joyce Center (on MU's last visit to South Bend) was the first in series history to go to an extra period.
- The 27 victories by Notre Dame and the 32 series games are both school records. Dayton, Detroit and current BIG EAST member Georgetown all are tied for second on the Irish opponent victory list (22), while Notre Dame has played another current BIG EAST school, DePaul 29 times (with at least one other meeting to come this season on Feb. 24 in Chicago).
- Notre Dame is 34-9 (.791) all-time vs. Wisconsin schools, including a 18-2 (.900) record at the Joyce Center. The majority of those games have come as part of the series with Marquette.

	<u> </u>	
ND vs.	State	of Wis.
	Overall	Home
♦MU	27-5	16-1
Wisconsi	n 5-2	1-1
UWGB	1-1	0-0
UW-LaCross	se 0-1	0-0
UW-Milw	<i>.</i> 1-0	1-0
TOTAL	34-9	18-2
	(.791)	(.900)

With MU's arrival in the BIG EAST prior to the 2005-06 season, the Irish and Golden Eagles have been members in the same conference three times. Previously, the teams shared affiliations for two-year periods in the North Star (1986-88) and Midwestern Collegiate (1989-91) conferences. The NSC now is defunct, while the MCC was renamed the Horizon League. Notre Dame is 9-1 against Marquette in conference play, going 4-0 vs.

Notre Dame In the Polls

Accordated Press Poll

ASSOCIATED FIES	SPUII			
			Weeks	Ranked
Week	Points	Rank	07-08	All Time
Preseason	131	24	1	140
Nov. 12, 2007	112	23	2	141
Nov. 19, 2007	119	23	3	142
Nov. 26, 2007	231	22	4	143
Dec. 3, 2007	402	16	5	144
Dec. 10, 2007	435	17	6	145
Dec. 17, 2007	472	17	7	146
Dec. 24, 2007	536	16	8	147
Dec. 31, 2007	615	14	9	148
Jan. 7, 2008	530	14	10	149
Jan. 14, 2008	431	17	11	150
Jan. 21, 2008	529	16	12	151
Jan. 28, 2008	271	20	13	152
Feb. 4, 2008	438	16	14	153
Feb. 11, 2008	513	16	15	154
SEASON HIGHS	615	14		

E25N/	USA	roaay	Coacnes	POI

			weeks	s Kanked
Week	Points	Rank	07-08	All Time
Preseason	57	_	_	131
Nov. 13, 2007	41	25	1	132
Nov. 20, 2007	83	24	2	133
Nov. 27, 2007	122	23	3	134
Dec. 4, 2007	176	20	4	135
Dec. 11, 2007	237	17	5	136
Dec. 18, 2007	273	17	6	137
Dec. 25, 2007	289	16	7	138
Jan. 2, 2008	352	14	8	139
Jan. 8, 2008	335	14	9	140
Jan. 15, 2008	277	15	10	141
Jan. 22, 2008	293	16	11	142
Jan. 29, 2008	195	20	12	143
Feb. 5, 2008	244	17	13	144
Feb. 12, 2008	283	16	14	145
SEASON HIGHS	352	14		

the Golden Eagles in both the NSC and MCC and 1-1 in the BIG EAST.

Marquette has topped the 70-point mark three times against Notre Dame. Conversely, the Irish have scored at least 70 points against the Golden Eagles 21 times, all in the past 26 series meetings.

Peters To Miss Rest Of 2007-08 Season

Freshman forward Devereaux Peters will miss the remainder of the 2007-08 women's basketball season after injuring her left knee in the second half of Notre Dame's 81-66 win over No. 15 Pittsburgh on Feb. 10 at the Joyce Center. Peters suffered a torn anterior cruciate ligament (ACL), an injury that was confirmed by team orthopedist Dr. Fred Ferlic after Peters underwent a Magnetic Resonance Imaging (MRI) exam on Feb. 11. Peters will undergo surgery to repair the injury at a later date, and her rehabilitation timetable has not yet been established.

At the time of her injury, Peters ranked fourth on the team in scoring at 9.0 points per game, second in rebounding (5.6 rpg) and third in steals (1.7 spg). She also ranked among the BIG EAST leaders in blocked shots (3rd - 1.96 bpg.) and field goal percentage (9th - .522), and she scored in double figures 14 times this season, including the final four games of her rookie campaign. In addition, she logged her first career double-double on Jan. 27 against top-ranked Connecticut with 10 points and a career-high 12 rebounds.

National Polls Associated Press Poll

• F	ebruary 11, 2007: Poll #15			
	Team	Rec	Pts	LW
1	◆Tennessee (45)	21-1	1,245	2
2	◆Connecticut (5)	22-1	1,174	1
3	North Carolina	22-2	1,154	3
4	♦ Maryland	25-2	1,077	4
5	♦Rutgers	19-3	1,061	7
6	Stanford	22-3	1,019	6
7	LSU	20-3	946	8
8	Baylor	21-2	885	5
9	California	21-3	819	9
10	Oklahoma	17-4	804	10
11	♦West Virginia	19-3	736	12
12	Duke	18-6	689	11
13	Old Dominion	20-3	670	13
<u>14</u>	George Washington	19-4	572	14
15	Oklahoma State	19-3	537	17
<u>16</u>	NOTRE DAME	18-5	513	16
17	Kansas State	16-6	426	18
18	♦Pittsburgh	18-5	361	15
<u>19</u>	Utah	20-3	283	20
20	Texas A&M	17-6	252	21
21	♦Syracuse	18-4	205	23
22	Wyoming	19-3	188	22
23	Ohio State	18-6	172	19
24	UTEP	19-2	112	
25	Vanderbilt	18-6	97	
Oth	ners Receiving Votes: Georgia	a 65, Virgir	nia 50,	Marist
25.	Arizona State 23, Iowa 23,	♦Louisvil	le 21.	Illinois

25, Arizona State 23, Iowa 23, ◆Louisville 21, Illinois State 11, Liberty 10, ◆DePaul 8, Nebraska 5, Chattanooga 3, Michigan State 3, Georgia Tech 2, Hartford 2,

ESPN/USA Today Coaches' Poll

	Team	Rec	Pts	L١
1_	◆Tennessee (27)	22-1	769	
2	◆Connecticut (3)	22-1	734	
3	North Carolina	22-2	707	
4	◆Rutgers (1)	19-4	669	
5_	♦ Maryland	25-2	662	
6	Stanford	22-3	626	
7	LSU	20-3	583	
8	Baylor	21-2	567	
9	California	21-3	518	
<u>10</u>	Oklahoma	17-4	498	1
<u>11</u>	♦West Virginia	19-3	475	1
12	Duke	18-6	411	1
13	George Washington	19-4	364	1
14	Old Dominion	20-3	359	1
15	Oklahoma State	19-3	331	1
16	NOTRE DAME	18-5	283	1
<u>17</u>	Kansas State	16-6	248	1
18	◆Pittsburgh	18-5	223	1
19	Texas A&M	17-6	195	2
20	Utah	20-3	151	2
21	Wyoming	19-3	126	2
22	Ohio State	18-6	114	1
23	♦Syracuse	18-4	100	2
24	Georgia	17-7	93	2
	Marist	23-2	56	

 Hartford 19. Arizona State 17. ◆Western Kentucky 13, Virginia 12, Georgia Tech 10, Illinois State 10, ◆De-Paul 6, Minnesota 6, Nebraska 6, Texas 5, ◆Louisville 4, Xavier 3, Iowa 2, Green Bay 2, Auburn 1.

First-place votes shown in parentheses IW = last week

◆ = 2007-08 Notre Dame opponent



Marquette Series





Notre Dame Leads Series, 27-5

Notre L	<u>ame Leads</u>	Series,	27-5
Date	Site	Result	Score
2/3/78	Milwaukee	L	41-66
2/3/79	Notre Dame	W	60-57
2/2/80	Notre Dame	L	46-67
1/10/81	Milwaukee	L	55-62
1/10/82	Minneapolis ¹	W	50-36
1/30/82	Notre Dame	W	60-43
2/25/83	Milwaukee	W	74-50
11/22/83	Notre Dame	W	96-63
12/13/85	Milwaukee	W	90-46
1/13/86	Notre Dame	W	75-42
1/31/87	Notre Dame	W	95-60
2/28/87	Milwaukee	W	77-53
1/26/88	Notre Dame	W	88-51
2/20/88	Milwaukee	W	79-69
12/7/88	Notre Dame	W	70-66
12/9/89	Milwaukee	W	87-67
1/18/90	Notre Dame	W	81-64
12/21/90	Notre Dame	W	109-56
1/19/91	Milwaukee	W	91-73
11/27/91	Notre Dame	W	83-68
12/1/92	Milwaukee	L	62-66
12/1/93	Notre Dame	W	90-76
2/1/95	Milwaukee	W	87-66
12/8/95	Notre Dame	W	84-62
1/2/00	Notre Dame	W	75-60
12/21/00	Milwaukee	W	75-56
12/22/01	Notre Dame	W	60-33
12/31/02	Milwaukee	W	75-68
1/1/04	Notre Dame	W	72-64
12/19/04	Milwaukee	W	50-47
1/10/06	Notre Dame	W	67-65 (ot)
1/23/07	Milwaukee	L	62-71

1 = Dial Classic

Series Scoring	Total	Average
Notre Dame	2,366	73.9
Marquette	1,893	59.2

Current Win Streak: Marquette - 1 game Muffet McGraw vs. Marquette: 18-2 Terri Mitchell vs. Notre Dame: 1-7 McGraw vs. Mitchell: McGraw leads 7-1 ND Biggest Win: 53 (109-56 on 12/21/90) MU Biggest Win: 25 (66-41 on 2/3/78) ND Longest Win Streak: 16 (1982-91) MU Longest Win Streak: 2 (1980-81)

THE TALE OF THE TAPE

	ND	MU
Overall/BIG EAST record	18-5/6-3	13-10/5-5
AP/ESPN-USA Today rank	16/16	_
SCORING		
Points scored per game	78.8	68.6
Points allowed per game	60.4	64.7
Field goal percentage	.460	.404
Three-point percentage	.295	.265
Free throw percentage	.752	.672
REBOUNDING		
·	39.3	39.5
Rebounds per game		
Opponent rebs. per game	35.2	37.0
Rebounding margin	+4.1	+2.5
OTHER		
Assists per game	16.1	13.9
Turnovers per game	14.0	18.9
Assist/turnover ratio	1.15	0.74
Blocked shots per game	4.3	3.1
Steals per game	12.1	12.3



What's more, her total blocks (45) and blocks-per-game average rank third all-time among Irish freshmen, trailing only **Shari Matvey** (94 blocks, 3.1 bpg. in 1979-80) and **Ruth Riley** (71 blocks, 2.2 bpg. in 1997-98).

Peaking When It Counts

When the regular season enters its stretch run in the month of February, Notre Dame historically seems to raise its level of play. Since joining the BIG EAST Conference in 1995-96, the Irish are 73-19 (.793) in February games, including a 42-4 (.913) mark at home.

In the 21-year **Muffet McGraw** era (1987-present), the Irish are 121-34 (.781) in the month of February, including a 64-10 (.865) home record. In that time, Notre Dame has not had a losing February, and only once did the Irish end the month at .500 (4-4 in 1988-89, McGraw's second season in South Bend).

Last year, Notre Dame went 6-2 in February, winning its first six before ending with losses to No. 21/22 Rutgers (76-60 at home) and DePaul (87-73 on the road).

Chart Toppers

Notre Dame is peppered throughout the latest NCAA statistical rankings (as of Monday). The Irish among the top 20 in the nation in six categories, led by a No. 7 ranking for scoring offense (78.8) and and No. 8 ranking for assist/turnover ratio (1.15). Notre Dame also is ninth in scoring margin (+18.3), 12th in fewest turnovers (14.0), 15th in steals (12.1), and 18th in field goal percentage (.460).

A full recap of Notre Dame's positions on the NCAA statistics charts (and its relation to the national leaders) can be found on page 11 of this notes package.

Thirty Deeds

Half (9) of Notre Dame's 18 wins this season have come by at least 30 points, while the Irish have held 30-point leads late in the second half against Western Kentucky and Richmond. This marks the first time in school history that Notre Dame has fashioned nine 30-point wins in its first 23 games.

It's also the first time since the 2000-01

national championship season that the Irish have logged at least nine 30-point wins in a single season. That year, Notre Dame collected a school-record 10 30-point victories, but only six of those came in the first 23 games.

)-Point Wins e Season
10	2000-01
♦9	2007-08
7	1998-99
6	1990-91
6	1989-90

What's more, the Irish had a streak of four consecutive 30-point wins from Nov. 20-Dec. 2. The last time Notre Dame did that was Jan. 20-30, 1999, when the Irish had four straight 30-point victories, all during BIG EAST Conference play — at Seton Hall (87-47), home vs. St. John's (99-60), at Syracuse (94-61) and at Providence (97-59).

Put A Tiger In Your Tank

Less than two seasons after posting the program's lowest scoring output (64.5 ppg) since

1980-81 (its first as a Division I program), Notre Dame has reversed that trend in a big way.

The Irish currently rank third in the BIG EAST Conference in scoring (and seventh in the nation) at 78.8 points per game, having tallied at least

80 points 13 times this season. What's more, Notre Dame also has the fourth-highest scoring average through 23 games in program history, and highest since the 1998-99 squad averaged 82.7 points at

ND Scoring Averages Through 23 Games			
82.7 ppg 80.2 ppg			
79.5 ppg	1990-91		
♦78.8 ppg 77.5 ppg			

this juncture on the way to the single-season school scoring record (81.0).

What's more, Notre Dame has scored at least 90 points five times this season. That's the most

90-point games for the Irish in one year since 1998-99, when they tied the school record with seven 90-point games. In fact, during the six seasons prior to the current one (2001-02

)-Point Games gle Season
7	1998-99
	1996-97
6	1995-96
♦ 5	2007-08
5	1994-95

through 2006-07), Notre Dame had a <u>combined</u> total of <u>four</u> 90-point games.

Notre Dame also ranks second in the conference (and ninth in the nation) in scoring margin at +18.3 points per game.

McGraw's Shock Troops

During his coaching tenure with the Notre Dame football team in the 1920s, **Knute Rockne** was at the forefront of the two-platoon system, using his "shock troops" — a full team of second stringers — at the start of most games.

While Irish women's basketball coach **Muffet McGraw** may not quite be following Rockne's philosophy to the letter, she could easily rotate in much of her second unit and not see much decline in productivity. In fact, Notre Dame's bench is averaging 30.8 points per game (compared to 48.0 ppg. by the starters) and has outscored all 23 opponent benches this season by an average of +16.6 points per night.

Prior to her season-ending knee injury on Feb. 10 vs. Pittsburgh, freshman forward **Devereaux Peters** was leading the way for this year's Irish "shock troops". The Chicago native averaged 9.0 points, 5.6 rebounds and 1.96 blocks per game (third in BIG EAST and 45th in the nation) with a .522 field goal percentage (ninth in the conference). Peters came off the bench in 21 of 23 games this year, piling up a season-high 15 points and seven steals vs. Villanova before collecting her first career double-double (10 points, season-high 12 rebounds) on Jan. 27 against top-ranked Connecticut.

Youth Movement

Last year's Irish rookie class (aka the "BMW" trio of guards **Ashley Barlow** and **Melissa Lechlitner** and center **Erica Williamson**) became the first threesome from one school ever to be named to the BIG EAST Conference All-Freshman Team in the same season. Following on the heels of that success, Notre Dame has a new freshman trio that is aiming to make an early splash at the college level — the "BBD" lineup of guard **Brittany**

Mallory and forwards Becca Bruszewski and **Devereaux Peters.**

All three Irish rookies have done their part to help Notre Dame to its 18-5 record, with each one averaging at least 11 minutes and having scored in double figures at least three times. Before suffering a season-ending knee injury on Feb. 10 vs. Pittsburgh, Peters was fourth on the team in scoring (9.0 ppg) and scored in double digits 14 times, while also ranking third in the BIG EAST (45th in the nation) in blocked shots (1.96 bpg). Mallory is averaging 6.6 points per game, is second on the team with 21 three-pointers and chalked up a season-high 15 points on Jan. 19 at Georgetown. Bruszewski is logging 4.5 points and 2.6 rebounds per game, collecting her fourth double-figure scoring performance of the season with 10 points and six rebounds on Sunday vs. 15th-ranked Pittsburgh.

Spreading The Wealth

One of the hallmarks of Notre Dame's squad this season is its balance and depth. That's been particularly evident this season, with six different players from all five floor positions and all four classes leading the team in scoring. Senior point guard Tulyah Gaines became the latest scoring leader for the Irish with a team-high 13 points in Sunday's win over No. 15 Pittsburgh.

Double Trouble

Notre Dame's balance this season can best be seen in its point distribution. No fewer than 10 of the 11 Irish players on this year's roster have scored in double figures at least once this season, with only senior guard Amanda Tsipis yet to crack the 10-point mark.

Notre Dame also has had at least three double-figure scorers in all but three games (Purdue, No. 3 Tennessee, No. 16 West Virginia) this year, with a season-high seven in double digits at Georgetown (the most in one game for the Irish since Feb. 6, 1997 vs. Syracuse).

What's more, the Irish fielded five doublefigure scorers in three consecutive games from Nov. 20-27. It's believed to be the first time in school history (and certainly the first time in the Muffet McGraw era) the Irish have pulled off that feat of three straight games with five double-digit scorers, although records are incomplete prior to the 1983-84 season.

Protecting The Pill

Notre Dame has been sharp at the offensive end this season, thanks in large part to its ability to take care of the basketball. The Irish rank 12th in the nation with just 14.0 turnovers per game and have been charged with 20 or more turnovers just once in the past 39 games (20 at Louisville on Jan. 8). Notre Dame also has been especially strong with the ball of late, averaging only 9.5 giveaways in its last two games.

The Irish took ball protection to a new level in their loss at No. 3 Maryland on Nov. 16. Notre Dame set a school record with only three turnovers against the Terrapins, with two of those giveaways coming on offensive fouls. The previous school record for fewest turnovers was six, set on Feb. 12, 2006 at DePaul.

With only three turnovers, it probably comes as no surprise that Maryland did not register a steal against Notre Dame. However, what is surprising is that it was the first time in the 31-year history of the Irish program that an opponent did not record a steal against Notre Dame. Several opponents had only one steal vs. the Irish, with the most recent being Boston College on March 19, 2006 in the first round of the NCAA Tournament (played at West Lafayette, Ind.).

Piping Hot Turnovers

Notre Dame is forcing 22.4 turnovers per night and currently leads the BIG EAST with a +8.43 turnover margin, almost four takeaways better than second-place Connecticut. The Irish have caused at least 20 turnovers in 15 games this season, including a season-high 33 takeaways against Boston College on Nov. 24.

Notre Dame has made even the strongest ball-handling teams struggle this season. In fact, Villanova came into its Jan. 16 game at the Joyce Center leading the nation with only 11.2 turnovers per game. However, the Wildcats left town with 24 turnovers, their highest singlegame giveaway mark in more than six years (Dec. 1, 2001 at Temple).

The Five-Finger Discount

Notre Dame ranks second in the BIG EAST Conference and 15th nationally in steals, averaging 12.09 thefts per game (11.11 in conference play), including eight games this season where the Irish had at least 15 steals. What's more, Notre Dame's season-high 23 steals vs. Providence on Jan. 30 were the most for the Irish in a single game since Jan. 28, 1995 (23 vs. Wisconsin-Milwaukee at the Joyce Center), and only one off the BIG EAST record.

Individually, the Irish have five players with at least 30 steals this season (and another with 29). Senior quard Charel Allen leads the way with 46, ranking eighth in the BIG EAST in that category (2.0 spg). Allen has been especially potent of late with 11 steals in the past three games, including a career-high six in the win over Providence.

Notre Dame tied Connecticut for the BIG EAST title in steals last season (9.69 spg. in league play; 10.47 overall), the first time the Irish won a conference steals crown since 1989-90, when they led the Horizon League with 10.93 steals per game.

Keeping It On The Plus Side

Notre Dame has registered a positive assist-toturnover ratio in 14 games this season and ranks third in the BIG EAST (eighth nationally) with a 1.15 assist-to-turnover ratio. Notre Dame also has assisted on 54.6 percent of its field goals this year (370 assists on 678 baskets), ranking fifth in the conference and 29th in the country with 16.09 assists per game.

Off And Running

Notre Dame has wasted little time in jumping ahead of its opponents this season. In nearly half (8) of their 18 wins, the Irish have opened up a double-digit lead less than 12 minutes into the game, while other first-half runs against Central Michigan (20-0), Bowling Green (18-3), Villanova (16-6) and Georgetown (15-3) aided those wins.

2007-08

Halftime score

Day of the Week Sunday Monday 4-1 Tuesday Wednesday 5-0 Thursday 0-0 Friday Saturday

Time of Game	
Day games (before 6 p.m local time)	7-2
Night games (6 p.m. or later local time)	11-3
Location	
Home games	10-3
Road games	8-2
Neutral site games	0-0

Tullulle 30010	
Leading at the half	15-0
Tied at the half	2-0
Trailing at the half	1-5
Individual scoring	

muividuai scoring	
Two or fewer double-figure scorers	1-2
Three double-figure scorers	4-2
Four double-figure scorers	6-1
Five or more double-figure scorers	7-0
rive or more double-ligure scorers	7-0

Rebounding margin	
Grab more rebounds than opponents	13-2
Grab same number of rebounds as opponents	0-0
Grab fewer rebounds than opponents	5-3

Field goal shooting	
Higher pct. than opponent	17-0
Lower pct. than opponent	1-5
Shoot 45% or better	12-0
Shoot less than 45%	6-5
Hold opponent under 40%	11-1
riola opponent andor 1070	

Free throw margin	
Make more free throws	13-3
Make same number of free throws	1-0
Make fewer free throws	4-2
Turnovoro	

Commit lewer turnovers	17-3
Commit same number of turnovers	0-1
Commit more turnovers	1-1
Miscellaneous	
Vs. Top 25 (AP or ESPN/USA Today polls)	1-5
On television	4-4
In white jerseys	10-2
In alternate white jerseys	0-1
In blue jerseys	8-2
In green jerseys	0-0

Margin of Victory	
1-5 points	1-1
6-10 points	1-1
11-15 points	3-0
16-20 points	2-2
21+ points	11-1
In overtime games	1-0

Conference Affiliation Atlantic Coast	1-1
Atlantic 10	1-0
BIG EAST	6-3
Big Ten	2-0
Horizon League	1-0
Metro Atlantic Athletic	1-0
Mid-American	3-0
Northeast	1-0
Southeastern	0-1
Summit League	1-0
Sun Belt	1-0

Month	
November	5-1
December	6-0
January	5-4
February	2-0
March	0-0



Even in

The BIG EAST Conference women's basketball coaches will hold five media teleconferences during the 2007-08 season. In a slight departure from last year, the teleconference schedule now features all 16 head coaches every other Thursday during conference play (including the final call which will occur prior to the BIG EAST Championship). Each head coach will be available for 5-8 minutes in a scheduled format. Media representatives wishing to participate in the teleconference should contact Notre Dame assistant SID Chris Masters (574-631-8032) or BIG EAST Director of Communications Rachel Margolis (401-453-0660) for the access number.

The remaining teleconferences for this season will begin at 10 a.m. (ET) and will be held on: Feb. 21 and March 6 (pre-championship).

Here is a complete listing of the times when each BIG EAST coach will be available (all times Eastern and subject to change):

10:00 a.m. - Quentin Hillsman, Syracuse

10:06 a.m. - Jose Fernandez, South Florida

10:12 a.m. - Muffet McGraw, Notre Dame

10:18 a.m. - Phil Seymore, Providence

10:24 a.m. - Jeff Walz, Louisville

10:30 a.m. - Harry Perretta, Villanova

10:36 a.m. - Phyllis Mangina, Seton Hall

10:42 a.m. - Agnus Berenato, Pittsburgh

10:48 a.m. - Geno Auriemma, Connecticut

10:54 a.m. - J. Kelley Hall, Cincinnati

11:00 a.m. - Terri Williams-Flournoy, Georgetown

11:06 a.m. - Doug Bruno, DePaul

11:12 a.m. - Mike Carey, West Virginia

11:18 a.m. - Kim Barnes Arico, St. John's

11:24 a.m. - Terri Mitchell, Marquette

11:30 a.m. - C. Vivian Stringer, Rutgers

Once again this season, the coaches' teleconference will be available via the BIG EAST Conference web site. Users can listen to the question and answer session live or replayed - check the BIG EAST web site (www.bigeast.org) for details. A special replay number also is available 24 hours a day after the calls are completed. Contact Masters or Margolis for details.

Top Jovce Center Crowds

iop object contains				
Rk.	Date	Opponent	Result	Atten.
<u>T1.</u>	1/15/01	#1 Connecticut	W, 92-76	11,418*
T1.	2/24/01	Georgetown	W, 65-53	11,418*
T1.	12/31/05	#1 Tennessee	L, 51-62	11,418*
T1.	1/5/08	#3 Tennessee	L, 63-87	11,418*
T1.	1/27/08	#1 Connecticut	L, 64-81	11,418*
6.	12/2/07	Michigan	W, 77-46	10,825
7.	2/10/02	#16 Boston College	W, 60-44	9,676
8.	3/19/01	Michigan (NCAA)	W, 88-54	9,597
9.	12/3/06	Indiana	L, 51-54	9,494
10.	1/4/03	#7 Purdue	L, 54-71	9,483
11.	1/26/02	#16 Virginia Tech	W, 64-57	8,878
12.	2/10/08	#15 Pittsburgh	W, 81-66	8,831
13.	2/14/04	Providence	W, 81-51	8,760
14.	1/13/04	#4 Connecticut	W, 66-51	8,574
15.	1/29/02	Syracuse	W, 71-46	8,571
16.	3/17/01	Alcorn St. (NCAA)	W, 98-49	8,553
17.	1/20/03	#3 Connecticut	L, 53-72	8,265
18.	2/19/06	#8 Connecticut	L, 64-79	8,193
19.	1/12/92	#2 Tennessee	L, 82-85	8,134
20.	11/18/01	Valparaiso	W, 42-35	7,960
* - indicates canacity crowd // rankings from AP noll				

ndicates capacity crowd // rankings from AP poll Boldface indicates game played this season

ND First-Half Scoring Runs its defeat at Miami (Ohio) 30-4 (20:00 to 9:30) third-ranked W Kentucky 18-5 (20:00 to 12:59) Maryland @ Maryland 10-0 (18:47 to 15:47) 20-0 (5:37 to 1:04) on Nov. 16, @ C. Michigan Boston College 18-4 (20:00 to 13:57) Canisius

Notre Dame 14-0 (11:39 to 6:50) made a state-Michigan 21-4 (17:32 to 11:40) ment early @ Bowling Green 18-3 (10:03 to 3:59) with a 10-0 Valparaiso 15-2 (8:37 to 4:04) Saint Francis (Pa.) 17-2 (20:00 to 13:41) run in the first 16-6 (13:58 to 9:55) Villanova five minutes @ Georgetown 15-3 (17:07 to 14:19) of action and 20-2 (13:10 to 8:20) Providence led by as @ Cincinnati 21-0 (4:53 to 13:21*) Pittsburgh 11-0 (11:15 to 5:09)

run continued into 2nd half

first half before the Terrapins rallied back for the win.

Allen Climbing Irish Points Ladder

Senior guard Charel Allen continues to make her way up Notre Dame's alltime scoring list, currently stand-

many as five

points in the

ND Career Scoring List		
Sandy Botham (1984-88)	1,460	
Sheila McMillen (1995-99)	1,439	
Niele Ivey (1996-01)	1,430	
	1,373	
♦Charel Allen (2004-p)	1,372	
	Sandy Botham (1984-88) Sheila McMillen (1995-99) Niele Ivey (1996-01) Shari Matvey (1979-83) ◆Charel Allen (2004-p)	

ing 12th with 1,372 points. Next up for Allen is **Shari Matvey**, who is in 11th place with 1,373 points from 1979-83.

What's more, Allen is just 58 points away from moving into the top 10 on the Irish career scoring charts. The person currently holding down that 10th position? First-year assistant coach Niele Ivey, who had 1,430 points from 1996-2001.

Polling Station

Notre Dame is ranked 16th in this week's Associated Press Top 25 poll, holding steady from last week's survey. The season-high No. 14 rankings on Dec. 31-Jan. 7 were the highest for the Irish in the media poll since the week of Jan. 2, 2006, when they were ranked 12th prior to losses at St. John's (66-63) and home vs. Seton Hall (74-61).

Notre Dame now has been ranked in the

AP Poll Appearances

Active D-I Coaches

537

428

371

185

138

428

Summitt (Tenn)

Landers (UGa)

14. ♦McGraw (ND) 154

All-Time D-I Coaches

1. Summitt (Tenn) 537

23. Sanderford (WKU) 182

24. Washington (KU) 176

25. ♦McGraw (ND) 154

NOTE: totals through Feb. 11 poll

Conradt (Texas) 395

Stringer (RU)

13. Blair (TAMU)

15. Larry (ODU)

2. Landers (UGa)

AP poll for 154 weeks during the program's history, with every one of those appearances coming in the Muffet McGraw era. Mc-Graw currently ranks 14th among all active NCAA Division I head coaches for weeks in the AP poll, and also stands 25th all-time in that category.

The Irish also are in 14th consecutive week,

the ESPN/USA Today coaches poll for the moving up one spot to

16th in this week's balloting. Notre Dame's No. 14 rankings on Jan. 2-8 were the highest poll position for Notre Dame in two years, when the Irish were tabbed 12th by the coaches prior to the aforementioned losses to St. John's and Seton Hall.

More Polling Data

Notre Dame head coach Muffet Mc-Graw is one of 23 people in NCAA Division I women's basketball history who have both played for and coached a team that has appeared in the Associated Press Top 25 poll. Besides her 154 AP poll appearances while coaching at Notre Dame, Mc-Graw was the starting point guard at Saint Joseph's (Pa.) as a senior in 1977, helping the Hawks rise to No. 3 in the nation.

AP Poll Appearances As Player & Coach (active coaches only)

June Daugherty (Wash. St.)

Nell Fortner (Auburn) MaChelle Joseph (Ga. Tech) Wendy Larry (ODU) Joanne McCallie (Duke) Kathy McConnell-Miller (CU) ♦Muffet McGraw (ND) Kim Mulkey (Baylor) Kathy Olivier (UCLA) Bev Smith (Oregon) Dawn Staley (Temple) Charli Turner Thorne (Ariz. St.) NOTES: only current teams listed all coaches shown have made AP poll with current teams except Daugherty (did so at Washington) ... Larry and Smith are coaching

at their alma maters.

Of the 23 people on this elite list, 12 are currently NCAA Division I head coaches.

Clutch When It Counts

Notre Dame is 68-of-84 (.810) from the free throw line in the final two minutes (plus overtime) this season, including an impressive 14-of-16 (.875) display in Sunday's win over No. 15 Pittsburgh.

Leading the way is sophomore guard Ashley Barlow, who

ND Free Throws In Final 2 Minutes + OT		
Peters	4-4	1.000
Barlow	11-12	.917
Tsipis	7-8	.875
Bruszewski	12-15	.800
Gaines	12-15	.800
Mallory	11-14	.786
Lechlitner	6-8	.750
Allen	5-8	.625
TOTAL	68-84	.810

is 11-of-12 (.917) this year and 21-of-24 (.875) in her career when toeing the line down the stretch.

Crowded House

The Jan. 27 game vs. Connecticut was the fifth women's basketball sellout (11,418) in school history and second this season (also Jan. 5 vs. Tennessee). It also is the second time in school history Notre Dame has posted multiple sellouts in one season, having also done so in 2000-01 (Connecticut and Georgetown).

In addition, the Jan. 27 audience marked the first time the Irish have attracted three crowds of 10,000 fans in the same season, as 10,825 fans took in the Dec. 2 win over Michigan.

Start Me Up

Notre Dame's 13-2 start matched the secondbest 15-game mark in the program's 31-year history. In 2000-01, the Irish opened with 23 consecutive victories, en route to their first-ever No. 1 ranking and eventually, the program's first national championship.

The last time Notre Dame got off to a 13-2 start was the 2004-05 season, when the Irish won their first seven

games (including the Preseason WNIT title) before a Dec. 2 overtime loss to 15thranked Michigan State.

Best 15-Game Records 15-0 2000-01 ♦13-2..... five times (most recently: 2007-08)

Notre Dame (which rose as high as third in the national polls that season) then reeled off six

S

more wins before suffering consecutive loss at Villanova (59-54) and home vs. No. 16 Connecticut (67-50). However, the Irish rebounded with a 10-game win streak, finishing the year at 27-6 and advancing to the second round of the NCAA Tournament.

Notre Dame posted a 13-2 record on three other occasions, also doing so in 1999-2000 (27-5, NCAA Sweet 16), 1998-99 (26-5, NCAA second round) and 1977-78 (13-4, program's first varsity season when playing at AIAW Division III level).

We're Going Streaking!

Notre Dame's 10-game win streak from Nov. 20-Jan. 2 was its longest since a similar 10-game run from Jan. 16-Feb. 15, 2005. The Irish now have amassed 10 double-digit win streaks in program history (eight in the Muffet McGraw era), led by the school-record 23-game suc-

cess string to open [the 2000-01 national championship season.

Notre Dame also won six consecutive road games earlier this season (Nov. 20-Jan. 2). That was the longest run for the Irish away from the Joyce

	ouble-Digit ng Streaks
23	2000-01
20	1999-00
15	1990-91
12	1989-90
11	1998-99
♦10	five times
(most red	cently: 2007-08)

Center since a 10-game run from Nov. 17, 2000 to Feb. 14, 2001, a streak that ended with a 54-53 loss at No. 11/14 Rutgers (one of only two defeats for the Irish on their run to the NCAA title).

No Easy Road

Notre Dame has always played a difficult schedule, using it as a means of preparation for future tests in both the BIG EAST Conference and the postseason. However, this year's slate could be one of the more rugged ones in recent memory.

With the addition of Maryland to the docket in the Preseason WNIT semifinals (75-59 loss on Nov. 16), the Irish now will face four of the top five teams in the latest Associated Press poll. Besides the Terrapins (currently No. 4), Notre Dame also has or will play No. 1 Tennessee (lost 87-63 on Jan. 5 at the Joyce Center), No. 2 Connecticut (lost 81-64 on Jan. 27 at the Joyce Center), and No. 5 Rutgers (Feb. 19 in Piscataway, N.J.). Three of the top four teams in the poll have combined to win five of the past six national championships, with Tennessee currently holding the hardware after defeating Rutgers in last year's title game.

Game #23 Recap: Pittsburgh

Senior guard Tulyah Gaines scored 13 points, and 16th-ranked Notre Dame held No. 15 Pittsburgh to 31 percent shooting in an 81-66 victory Sunday at the Joyce Center. Sophomore guard Melissa Lechlitner added 12 points for the Fighting Irish, who had a 13-point advantage on free-throw points despite taking just five more shots. The Panthers were just 14-of-27 from the free throw line.

The Irish (18-5, 6-3 BIG EAST) improved to 17-1 all-time against the Panthers (18-5,

8-2), with the lone loss coming last season at Pittsburgh. The victory was Notre Dame's first against a ranked opponent in five tries this season. It was the first loss in five BIG EAST road games for the Panthers.

The Irish improved to 7-0 this season when they have five players in double figures. They managed that despite its two leading scorers, senior guard Charel Allen and sophomore guard Ashley Barlow, being held to six points each because of foul trouble.

Gaines made 9-of-10 free throws, all in the final 1:40, to become the sixth different leading scorer for Notre Dame this season. Junior guard Lindsay Schrader had 12 points and added a team-high eight rebounds for the Irish, while freshman forward Devereaux Peters was leading the Irish with 11 points when she left the game with 13:44 left with an injured left knee. Freshman forward Becca Bruszewski added 10 points each for the Irish.

Marcedes Walker, who missed Pitt's last game with an ankle injury, had 18 points and 14 rebounds. Shavonte Zellous had 16 points (on 5-of-22 shooting) and grabbed nine rebounds, and Xenia Stewart added 16 points.

Walker twice had chances to give Pitt the lead early in the second half, but both times she failed to convert a free throw for three-point plays. The Irish opened a 38-33 lead when Peters made a free throw for a three-point play. She extended the lead to 45-35 moments later when she converted on another three-point play.

Noting The Pittsburgh Game

- Pitt is the highest-ranked opponent the Irish have defeated since Dec. 6, 2006, when Notre Dame downed No. 10/9 Purdue, 67-58 at the Joyce Center.
- Notre Dame posted its highest point total in the series since Feb. 27, 2001, when the Irish won at Pitt, 82-63 to clinch a share of their first-ever BIG EAST regular-season title.
- Notre Dame's nine turnovers were its second-lowest total of the season, topped only by a school-record three giveaways at No. 3 Maryland on Nov. 16.
- Senior guard Tulyah Gaines now has scored in double figures in her last three games.
- Freshman forward Becca Bruszewski logged her fourth double-digit scoring day of the season and first since the Georgetown game on Jan. 19.
- Sophomore guard Melissa Lechlitner tossed in 12 points, one off her season-high set in that same Georgetown contest.
- Junior guard Lindsay Schrader collected her 13th double-figure scoring game of the year and tied her career high with three steals (done four times before, most recently at IUPUI on Dec. 21, 2007).
- Freshman forward Devereaux Peters scored in double digits for the fourth consecutive game with 11 points in 13 minutes before departing with a knee injury at the 13:44 mark of the second half.
- As part of the first-ever Women's Basketball Coaches Association (WBCA) "Think Pink" initiative to promote breast cancer awareness nationwide, Notre Dame head coach Muffet McGraw agreed to donate \$10 for

Notre Dame head coach Muffet McGraw announced Nov. 14 that three of the country's top high school studentathletes have chosen to continue their academic and athletic careers with the Irish, each signing a National Letter of Intent to attend Notre Dame beginning in the fall of 2008. Natalie Novosel (last name pronounced KNOW-vuh-sell), a 5-11 guard from Lexington, Ky. (Lexington Catholic High School), Erica Solomon, a 6-2 power forward from Oak Park, Mich. (Detroit Country Day School) and Kellie Watson, a 6-2 small forward from Ionia, Mich. (Ionia High School) all committed to the Irish during the early signing period.

All three student-athletes are rated among the top 35 players in the country by various national recruiting services. The four major recruiting outlets all have ranked this year's Irish class among the top 25 in the nation (peaking at eighth by Dan Olsen Collegiate Girls Basketball Report) with an average ranking of 15th. As a result, Notre Dame now has fielded a Top 25 recruiting class for the 12th consecutive year, a streak only two other schools (Connecticut and Tennessee) can match.

A capsule look at the three newest additions to the Notre Dame women's basketball program follows:

NATALIE NOVOSEL, 5-11, Guard

(Lexington, Ky./Lexington Catholic HS) Statistics/Records: 17.9 ppg., 8.5 rpg., 4.4 apg., 3.8 spg., .583 FG% (13th in state), .787 FT% (20th in state) last season at Lexington Catholic High School in Lexington, Ky. ... began playing on LCHS varsity as an eighth-grader \ldots has led team to state titles in 2005 and 2006 ... team posted 36-1 record in 2004-05 and was ranked as high as sixth in USA Today Super 25 poll: team went 35-1 in 2005-06 and peaked at third in USA Today Super 25 poll ... team compiled 30-4 record last season before being upset in regional title game ... posted career single-game highs of 31 points, 15 rebounds, 11 steals and nine assists during her prep tenure ... averaged 12.4 points and 6.1 rebounds per game as a sophomore ... played for Tennessee Flight Silver AAU squad (formerly coached by Matt Insell) that won a pair of titles this past summer - prestigious End of the Trail tournament in Oregon City, Ore., (Novosel hit two free throws with six seconds left to seal semifinal win), and Midwest Showdown in Mason, Ohio.

Awards/Honors: Ranked 32nd in nation by All-Star Girls Report ... ranked 43rd in nation/four-star player (13th among guards) by Hoopgurlz.com ... ranked 47th in nation by Blue Star Basketball ... ranked 71st in nation (11th among off-guards) by Dan Olson Collegiate Girls Basketball Report ... two-time Street & Smith's preseason honorable mention All-American ... two-time all-state selection ... preseason candidate for 2008 Kentucky Miss Basketball.

ERICA SOLOMON, 6-2, Power Forward

(Oak Park, Mich./Detroit Country Day)

Statistics/Records: 15.0 ppg., 12.0 rpg., 5.0 bpg. as a sophomore at Detroit Country Day School in Beverly Hills, Mich. ... limited much of last season while recovering from knee injury (torn ACL in February 2006) ... not often seen by recruiting services because Michigan had fall basketball season prior to 2007-08

Awards/Honors: Ranked 18th in nation (fifth among power forwards) by Dan Olson Collegiate Girls Basketball Report ranked 52nd in nation by Blue Star Basketball ... ranked 68th in nation by All-Star Girls Report ... ranked 70th in nation/four-star player (seventh among posts) by Hoopgurlz.com two-time Street & Smith's preseason honorable mention All-America selection ... three-time all-state selection (first team in 2006) ... three-time all-county selection ... adidas Top Ten Camp Upperclass All-Star (2007) ... helped team to Class B state title as a freshman in 2004-05 ... team has been ranked nationally in *USA Today* Super 25 poll each of her three seasons to date ... preseason candidate for 2008 Michigan Miss Basketball ... played AAU ball with Motor City Suns, coached by Willie Riley

KELLIE WATSON, 6-2, Small Forward

(Ionia, Mich./Ionia HS)

Statistics/Records: 19.0 ppg., 8.0 rpg., 3.0 bpg., .486 FG% during three-year prep career at Ionia High School in Ionia, Mich. ... averaged 23.9 points, 8.5 rebounds and 3.0 blocks per game last season despite playing only 14 games due to shoulder surgery (since recovered completely) ... owns school record for career points (1,160 entering senior season) and points in a single game (41) ... led state of Michigan in three-point percentage as a freshman (.452) ... once scored 52 points in Michigan 11U AAU game ... not often seen by recruiting services because Michigan had fall basketball season prior to 2007-08 ... also a standout softball player who holds single-season school records for doubles (86) and triples (27).

Awards/Honors: Ranked 35th in nation (sixth among small forwards) by Dan Olson Collegiate Girls Basketball Report . 2006 Lansing State Journal Player of the Year Lansing State Journal Dream Team ... three-time all-state selection ... three-time all-city choice ... three-time all-conference honoree ... preseason candidate for 2008 Michigan Miss Basketball ... also lauded for her play on the softball diamond, as two-time all-state, three-time all-city and threetime all-conference pick.



Notre Dame Student-Athletes Rank Among Nation's Best

Academics Eighteen of 22 athletics programs at the University of Notre Dame compiled graduation rates of 100 percent, and none were below 90 percent, according to the third year of Graduation Success Rate measurements developed by the NCAA and released Oct. 3.

None of the 120 Division I-A football-playing programs in the country had a higher percentage of 100 GSR scores than did Notre Dame with its .818 figure.

NCAA figures showed that, among Notre Dame's men's sports, baseball, cross country/track, fencing, ice hockey, soccer, swimming and tennis achieved 100 percent GSR scores. Lacrosse scored 97 percent, football scored 93 percent, golf was 91 percent and basketball was 91 percent. The same seven Irish men's programs also scored 100 percent in both the 2005 and 2006 data.

All 11 Irish women's programs posted a GSR of 100 percent - basketball, cross country/track, fencing, golf, lacrosse, rowing, soccer, softball, swimming, tennis and volleyball. That's one more perfect score than a year ago for the Irish women, after soccer scored a 94 percent GSR in 2006.

Rowing, like men's lacrosse, was included for the first time last year in 2006 for Notre Dame, because the University offered grants in aid during the years covered in the survey. Beyond rowing, the other nine Irish women's programs earning 100 percent ratings in 2006 also earned 100 percent figures in 2005.

In 2005, among the 119 NCAA Division I-A football-playing institutions, Notre Dame had the highest percentage of its sports with 100 percent scores, with a .800 figure (16 of 20). The 2006 data put Notre Dame's percentage at .773 (17 of 22), to rank second behind the U.S. Naval Academy. The 2007 data put Notre Dame's percentage at .818 (18 of 22), which again ranks number one.

The GSR was created two years ago by the NCAA to more accurately reflect actual graduation rates by including transfer data in the calculation. The graduation rate methodology used by the Department of Education counts all student-athletes who transfer from or leave an institution for any reason as non-graduates from their initial school, even if they leave in good academic standing.

The 2007 national GSR for Division I-A is 77 percent, the same as a year ago (up one percent from 76 in 2005).

The 2007 GSR data is based on entering classes from 1997 to 2000. The 2006 GSR data was based on entering classes from 1996 to 1999. The 2005 first-year GSR data was based upon the entering classes from 1995 to 1998.

Academic All-Americans

Entering the 2007-08 academic year, Notre Dame ranks second in the nation with 193 Academic All-America® selections, including 10 last year alone. The Academic All-America® Program is administered by the College Sports Information Directors of America (CoSIDA), whose membership votes on the award winners, and the program is sponsored this year by ESPN The Magazine.

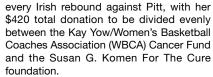
The Notre Dame women's basketball program has produced five Academic All-America® honorees in its 31-year history, with those five players winning a total of seven citations. In addition, two-time first-team Academic All-America® pick Ruth Riley was tapped as the 2001 Academic All-America® Women's Basketball Team Member of the Year, as well as the Academic All-America® Team Member of the Year. Riley also is one of only 10 student-athletes in Notre Dame history to earn All-American and Academic All-America® honors twice in her career.

In 2006, Megan Duffy was named a first-team Academic All-America® selection, becoming the second Irish player ever to attain that distinction. Duffy graduated in May 2006 with a 3.576 grade-point average (GPA) and a degree in psychology and computer applications from Notre Dame's College of Arts and Letters. She also garnered Dean's List honors in four of her final five semesters (spring 2004, fall 2004, spring 2005, fall 2005).

ND Women's Basketball Academic All-Americans

IND WOITIETTS DASKELDAIL A	Caucillic All-Allicitcalis
Megan Duffy	2006 (First Team)
Maggie Lally	1980, 1981 (Second Team)
Shari Matvey	1981 (Second Team)
Ruth Riley	2000, 2001* (First Team)
Mary Beth Schueth	1983 (Second Team)

also Academic All-America® Women's Basketball Team Member of the Year and Academic All-America® Team Member of the Year



The crowd of 8,831 was the 12th-largest in school history and the 19th audience of 8,000 fans or more in school history (fourth this season).

Irish Picked Fifth In BIG EAST Poll

Notre Dame was projected to finish fifth in the BIG EAST Conference this season, according to a preseason vote of the league's 16 head coaches that was announced Oct. 25 during BIG EAST Women's Basketball Media Day at the ESPNZone in New York City. The Irish collected 165 points, with Connecticut (15 first-place votes, 225 points), Rutgers (one first-place vote, 211 points), West Virginia (186 points) and Pittsburgh (169 points) joining Notre Dame in the top five.

Senior guard Charel Allen was one of 11 players selected to this year's Preseason All-BIG EAST Team. Allen averaged a team-high 17.0 points and 6.2 rebounds per game last season and ranked second in the BIG EAST with 19.3 points per game in league play. She went on to earn first-team all-BIG EAST and honorable mention All-America laurels. while helping the Irish go 20-12 and reach the second round of the NCAA Tournament.

Half And Half

During the past eight seasons, Notre Dame has been nearly unbeatable when it has the lead at halftime. The Irish are 139-12 (.921) since the start of the 2000-01 campaign when they go into the dressing room with the lead, including wins in 67 of their last 73 such contests. Notre Dame has earned 15 victories in as many games after taking the lead to the locker room.

The Best Offense Is A Good Defense...

During the past 13 seasons, Notre Dame has discovered that a solid defensive effort can almost certainly guarantee a victory. In fact, since the beginning of the 1995-96 season (Notre Dame's first in the BIG EAST Conference), the Irish have a 182-11 (.943) record when they hold their opponents to less than 60 points in a game.

Notre Dame is 14-1 this year when holding opponents below 60 points, with No. 16 West Virginia the lone exception (56-50 on Jan. 13).

...But Sometimes You Have To Score If **You Want To Win**

Not resting solely on its defensive laurels, Notre Dame also seemingly has found the magic mark when it comes to outscoring its opponents. During the past 13 seasons (1995-96 to present), the Irish are 112-4 (.966) when they score at least 80 points in a game. The only blemishes on that record are a pair of overtime losses to Texas A&M (88-84) and Michigan State (87-83) in 1995, a 106-81 loss to Connecticut in 1998, and a 81-80 loss to DePaul earlier this year (Jan. 22).

Notre Dame has won 12 of 13 games this season when it reaches the 80-point mark.

Now That's A Home Court Advantage

One of the hallmarks of Notre Dame's success has been its stellar play at home. In fact, the Irish have been virtually untouchable at home in recent years, winning 159 of their last 180 games (.883) at the 11,418-seat Joyce Center, including winning streaks of 51 and 25 games in that span. Notre Dame also has a 90-15 (.857) record in BIG EAST Conference play at the Joyce Center, sporting a 31-game league winning streak at home before it ended with a 48-45 loss to Villanova in the '02 home finale.

The Irish have been particularly strong when it comes to non-conference games at home, winning 71 of their last 77 non-BIG EAST contests (.922) at the Joyce Center, dating back to the 1994-95 season. Four of the losses in that span came at the hands of Big Ten Conference opponents - Wisconsin in 1996 (81-69), Purdue in 2003 (71-54), Michigan State in 2004 (82-73, ot) and Indiana in 2006 (54-51) - with the other two defeats coming to Tennessee (62-51 in 2005; 87-63 in 2008). The Purdue loss also snapped a 33-game nonconference home winning streak which began after the UW setback.

Since its inaugural season in 1977-78, Notre Dame has played all of its games at the Joyce Center, posting a 309-82 (.790) record at the venerable facility. Three times (1999-2000, 2000-01 and 2003-04), the Irish went a perfect 15-0 at home, setting a school record for home wins in a season. For the third time in four years, and the second consecutive season, Notre Dame will equal the most regular-season home games (16) in school history. However, in 2004-05, the Irish played host to all four rounds of the Preseason WNIT before its regular 12-game home slate began. Notre Dame also played two Preseason WNIT games at home this year, in addition to its previouslyscheduled 14-game Joyce Center docket.

Notre Dame On The Small Screen

Notre Dame will have a school-record 22 regular-season games televised during the upcoming 2007-08 season. Highlighting this year's television schedule are nine nationallytelevised Irish women's basketball contests, including one appearance on CBS (Jan. 5 vs. Tennessee), four games on the ESPN family of networks, and another four contests on CSTV.

In addition, Notre Dame has expanded its broadcast reach globally on the Internet. All Irish home games (11 regular-season, two exhibition) that have not been selected for commercial TV coverage will air live on the Notre Dame athletics web site, UND.com.

This year's TV slate continues a recent trend that has seen the Irish become a regular fixture on television. Since the start of its 2000-01 NCAA championship season (and including this year's broadcasts to date), Notre Dame now has played in 108 televised games, including 59 that were broadcast nationally.



Oh Captain, My Captain

Senior guards **Charel Allen, Tulyah Gaines** and **Amanda Tsipis** are team captains for the 2007-08 season. Gaines is in her second year as a captain for the Irish, while Allen and Tsipis are first-time captains. All three players received the captain's honor through a vote of their teammates prior to the season.

Joyce Center Arena Renovation On Tap

On Oct. 3, 2007, Notre Dame announced that construction on the Joyce Center arena addition and renovation will begin in September 2008. The University has selected the architects for the project, and they currently are in the process of completing final design plans.

The first phase of the project, to begin this September, involves construction of a new three-story structure at the south end of the arena. That structure will include a new two-story lobby, the Notre Dame ticket operations (approximately 4,500 square feet) and a varsity shop to sell apparel and souvenirs (approximately 3,000 square feet), in addition to a new club seating and hospitality area.

Replacement of the Joyce Center arena seating, including installation of chair-back seating throughout the arena, is expected to take place after the University's Commencement Exercises in May 2009. The project is scheduled for completion in January 2010. The arena is expected to re-open by mid-October 2009, in time for the start of the men's and women's basketball seasons and the end of the women's volleyball season.

The University announced last October that this \$26.3 million project had received a \$12.5 million leadership gift from Notre Dame alumnus and Trustee **Philip J. Purcell III**. A month later, another major gift of \$5 million from Notre Dame graduate **Vincent J. Naimoli** was announced.

The arena will be named Purcell Pavilion at the Joyce Center — and the new club/hospitality area and two outdoor patios will be named for the Naimoli family.

Irish Fans Crave A Big Mac Attack

Notre Dame has introduced a new promotion this season, offering fans a coupon for a free Big Mac from South Bend-area McDonald's restaurants if the Irish score at least 88 points in a game. The coupons are issued at the Joyce Center gates as fans leave the arena following the game.

This season's burger watch is at six, as the Irish have hit the 88-point mark in both exhibition wins, as well as regular-season victories over Miami (Ohio), Boston College, Canisius and Valparaiso.

It's probably also not a surprise that the Notre Dame player with the most "Big Mac

baskets" this season has the same initials as that of the tasty burger — freshman guard **Brittany Mallory**, who has sent the crowd home happy (and presum-

ND's "Big N	Mac Baskets"
So. Indiana	Williamson FG
Hillsdale	Mallory FT
Miami (Ohio)	Barlow FG
Boston Coll.	Mallory FG
Canisius	Mallory 3FG
Valparaiso	Mallory FT

ably with full bellies) four times, including each

of the past three games that the Irish have scored 88 points at home.

Friends In Need

Longtime Irish women's basketball fan and Notre Dame Office of Information Technologies employee **Patricia McAdams** remains in stable condition at the St. Joseph Regional Medical Center in South Bend after a Jan. 13 auto accident. While returning from Notre Dame's game at West Virginia earlier in the day, Patricia was severely injured when she stopped on a highway outside Fort Wayne, Ind., to help a fellow motorist and was then struck by a car.

A loyal supporter of the Irish for many years, Patricia has assisted Notre Dame's coordinator of basketball operations **Stephanie Menio** with numerous marketing and promotional activities, and also coordinated regular bus trips for fans to see the Irish on the road.

Patricia's OIT colleagues have created a web page to update supporters on her progress: http://oit.nd.edu/patricia.

Notre Dame also lost a treasured friend on Jan. 22, when longtime Joyce Center clock operator **Mark Tulchinsky** passed away. Mark was a dedicated educator in the South Bend Community School Corporation, most recently serving as principal at Tarkington Traditional School. Our thoughts and prayers are with Mark, his wife, Nan (the official scorer for Notre Dame basketball), and the Tulchinsky family.

Promotional Corner

Here's a rundown of some upcoming promotions and giveaways at future Notre Dame women's basketball games this season. Tickets may be purchased in advance at the Irish athletics ticket office (second floor of the Joyce Center through Gate 1; 574-631-7356), on game day at the Gate 10 ticket windows of the Joyce Center, or via the Internet at Notre Dame's official athletics web site (UND.com). Please note — additional promotions and giveaways may be added at a later date, so consult the Notre Dame promotions web site (www.notredamepromotions.com) for the latest information:

Feb. 13 vs. Marquette — Midweek Mania (buy one ticket, get one free) ... Senior player trading cards to the first 1,000 fans courtesy of The RoomPlace... post-game autograph session courtside with selected Notre Dame players.

Next Game: Syracuse

The Irish embark on a key three-game road swing, beginning Saturday with a 7 p.m. (ET) matchup at No. 21/23 Syracuse. Notre Dame will be making its second-ever visit to the Carrier Dome (67-55 victory in 2006), which became SU's permanent home in 2005-06.

Syracuse (18-4, 6-3) is arguably the nation's fastest-rising program, earning the first Top 25 ranking in school history. Since throwing a major scare into then-No. 1 Connecticut on Jan. 15 (losing 65-59 at home), the Orange have won four of their last five games, heading into Wednesday night's contest at Seton Hall.

G Charel Allen

_		0.74.0
rds	Nov. 18	Preseason WNIT All-Tournament Team
S	Jan. 7	BIG EAST Weekly Honor Roll
20	Jan. 29	Naismith Trophy Midseason Candidate List
	Jan. 30	Wooden Award Midseason Candidate List

G Ashley Barlow

Dec. 17	BIG EAST Weekly Honor Roll
Jan. 21	BIG EAST Weekly Honor Roll

Irish In The Community

The Notre Dame women's basketball team has always been a leader when it comes to giving back to the community. In fact, during the 2006-07 academic year, Irish women's basketball players and coaches combined for more than 400 service hours in such diverse activities as reading to grade-school children, home construction and rehabilitation (through Habitat for Humanity and Christmas in April), motivational speaking at area Boys & Girls Clubs, basketball clinics and visits to pediatric cancer patients at local hospitals.

Even with all the focus on its strong performance on the court this season, the Notre Dame women's basketball team has taken time to give back to the northern Indiana community as well. On Dec. 20, head coach **Muffet McGraw** and the Irish held their first-ever "Dish For The Holidays" food drive. All of the Irish players and coaches manned various entrances to the Notre Dame campus that morning, collecting non-perishable food items and monetary donations that were presented to the Food Bank of Northern Indiana later in the day. In addition to eight full cartons of food (close to 4,000 pounds), the Irish also collected \$646 to help others in need around Michiana during the holidays.

Notre Dame also took part in the first-ever Women's Basketball Coaches Association (WBCA) "Think Pink" initiative to assist in raising breast cancer awareness on the court. For the Feb. 10 game vs. Pittsburgh at the Joyce Center (televised live on ESPN2), the Irish sported pink shoelaces and pink warmup t-shirts, the arena scorer's table crew wore pink polo shirts, and pink t-shirts were issued to the first 750 fans in attendance. McGraw also donated \$10 for every rebound the Irish collected in the game (42), with the \$420 total proceeds divided equally between the Kay Yow/WBCA Cancer Fund and the Susan G. Komen For The Cure foundation.

Notre Dame women's basketball players and coaches are available to speak and/or participate at community functions as their schedules permit. For more information, or to arrange for an appearance by an Irish women's basketball personality, contact coordinator of basketball operations Stephanie Menio by phone at (574) 631-3589 or by e-mail at menio.1@nd.edu.







Notre Dame on the 2007-08 BIG EAST Conference and NCAA statistical leaderboards

Individual Statistics							
		В	IG EAST - All Games		NCAA Division I	BIG EA	ST - Conference Games
Category		Rank	Leader	Rank	Leader	Rank	Leader
Scoring (Top 30 BIG EAST	/ Top 50 NC/	4 A)					
Charel Allen	13.9	18	24.1, Angel McCoughtry, UL	_	26.5, Amber Holt, Middle Tenn.	13.9, 20	23.8, Angel McCoughtry, UL
Ashley Barlow	12.6	t-26				12.6, 24	
Assists (Top 15 BIG EAST							
Tulyah Gaines	3.61		6.91, Patrika Barlow, UL		8.4, Claire Faucher, Portland State	_	6.00, Patrika Barlow, UL
Assist/Turnover Ratio (Top							
Tulyah Gaines	1.60		2.14, Ketia Swanier, UCONN	76	3.32, Tara Miller, Butler		2.55, Ketia Swanier, UCONN
Steals (Top 15 BIG EAST /	Top 30 NCA	A)					
Charel Allen	2.00	8	4.48, Angel McCoughtry, UL	_	4.9, Kyle DeHaven, Delaware	2.33, 5	3.80, Angel McCoughtry, UL
Ashley Barlow	1.96	t-9		_		1.89, t-12	
Devereaux Peters	1.70	_		_		1.78, t-15	
Tulyah Gaines	1.65	_				1.89, t-12	
Blocked Shots (Top 15			,				
Devereaux Peters	1.96		2.00, two tied	45	4.9, Louella Tomlinson, Saint Mary's	1.44, 8	2.22, Brittany Denson, USF
Field Goal Percentage (Top							
Devereaux Peters	.522	9	.614, Tina Charles, UCONN	_	.657, Liz Sherwood, Vanderbilt	.517, 8	.633, Chauntise Wright, UL
Lindsay Schrader	.472	_				.494, 9	
Free Throw Percentage (To							
Ashley Barlow	.864	2	.873, Stacie Witman, VU	23	.919, Nikki Flores, Marist	.900, 2	.909, Monique McLean, STJ
Charel Allen	.809	8		_		.795, 13	
Becca Bruszewski	.725	-		_		.857, 5	
Tulyah Gaines	.689	_				.792, 14	
Three-Point Field Goal Per	rcentage (Top	15 BI	G EAST / Top 30 NCAA)				
Brittany Mallory	.266	_	.452, Laura Kurz, VU		.494, Gretchen Gregg, Cornell	.375, 12	.476, Kelly McManmon, STJ
Minutes Played (Top 30 Bl							
Charel Allen	29.09	_	37.87, Jill Stephens, UC		not kept	31.11, t-28	38.00, Jazmine Sepulveda, USF

BIG EAST statistics (through games of Feb. 11)

NCAA statistics out of 326 Division I teams (through games of Feb. 10)

bold = BIG EAST leader OR NCAA Top 20

Team Statistics

		В	IG EAST - All Games		NCAA Division I	BIG EA	ST - Conference Games
Category		Rank	Leader	Rank	Leader	Rank	Leader
Scoring Offense	78.8	3	82.0, Connecticut	7	88.3, North Carolina	76.4, 2	80.0, Connecticut
Scoring Defense	60.4	7	48.0, Connecticut	86	48.0, Connecticut	66.3, 9	54.0, Rutgers
Scoring Margin	+18.4	2	+34.0, Connecticut	9	+34.0, Connecticut	+10.1, 3	+26.0, Connecticut
FT Percentage	.752 (389-517)	1_	.752, Notre Dame	25	.830, Idaho State	.794, 1	.794, Notre Dame
FG Percentage	.460 (678-1475)	3	.495, Connecticut	18	.500, Maryland	.436, 4	.484, Connecticut
FG Pct. Defense	.392 (501-1277)	9	.311, Connecticut	129	.311, Connecticut	.424, 11	.337, Connecticut
3-Point FG Pct.	.295 (67-227)	14	.383, Villanova		.436, Green Bay	.325, 10	.385, Pittsburgh
3-Point FG Pct. Def.	.351 (112-319)	15	.229, Connecticut		not kept	.383, 14	.277, Connecticut
3-Point FG Made	2.91	16	10.13, Villanova	318	10.1, Villanova	2.78, 16	8.90, Villanova
Rebounding	39.3	8	46.0, Connecticut		not kept	37.8, 8	44.3, Connecticut
Opponent Reboundi	ng 35.2	8	32.5, Connecticut		not kept	36.0, 6	31.8, Rutgers
Rebounding Margin	+4.1	8	+13.5, Connecticut	65	14.5, Oklahoma	+1.8, 7	+11.6, Connecticut
Offensive Rebounds	15.52	8	17.36, Syracuse		not kept	14.00, 7	18.30, Louisville
Defensive Rebounds	23.74	12	29.48, Connecticut		not kept	23.78, 8	28.70, Connecticut
Blocked Shots	4.30	6	6.00, Connecticut	55	7.5, North Carolina	3.78, t-7	5.90, Pittsburgh
Assists	16.09	5	21.61, Connecticut	29	21.6, Connecticut	13.89, 6	21.10, Connecticut
Steals	12.09	2	12.35, Marquette	15	13.9, Morgan State	11.11, 2	11.60, Marquette
Turnover Margin	+8.43	1	+8.43, Notre Dame		not kept	+5.56, 1	+5.56, Notre Dame
Turnover Average	14.00		not kept	12	11.3, Villanova		not kept
Assist/Turnover Ra	tio 1.15	3	1.41, Connecticut	8	1.41, Connecticut	0.91, 5	1.36, Connecticut
Personal Fouls	17.30		not kept	159	12.9, Tennessee-Martin		not kept

BIG EAST statistics (through games of Feb. 11)

NCAA statistics out of 326 Division I teams (through games of Feb. 10)

bold = BIG EAST leader OR NCAA Top 20







2007-08 University of Notre Dame Women's Basketball Results

Overall Record: 18-5 (Home: 10-3, Away: 8-2, Neutral: 0-0); BIG EAST Conference Record: 6-3

						Notre Dame Highs								
Date	ND NR	Opp NR	Opponent	Tim	e/Result	Streak	Record	BEC	Scorer	Rebounder	Assists	Attendance		
Nov. 9	24/rv		(1) MIAMI (OHIO)	W	98-50	W1	1-0		Schrader-20	Williamson-9	Lechlitner-6	6,034		
Nov. 13	23/25		(1) WESTERN KENTUCKY	W	78-59	W2	2-0		Barlow-18	Peters-8	Gaines-5	5,250		
Nov. 16	23/25	3/3	(1) at Maryland	L	59-75	L1	2-1		Allen-16	Schrader-8	three with 2	5,596		
Nov. 20	23/24		at Central Michigan	W	94-41	W1	3-1		Bruszewski-13	Barlow-11	two with 3	771		
Nov. 24	23/24		BOSTON COLLEGE	W	88-58	W2	4-1		Schrader-16	Schrader-8	Allen-8	5,960		
Nov. 27	22/23		CANISIUS	W	93-47	W3	5-1		Barlow-18	Barlow-7	Barlow-6	5,593		
Dec. 2	22/23		MICHIGAN	W	77-46	W4	6-1		Allen-19	Allen-7	Allen-5	10,825		
Dec. 5	16/20		at Bowling Green	W	86-84 (ot)	W5	7-1		two with 17	Schrader-12	Gaines-6	2,228		
Dec. 8	16/20		at Purdue ^{B™}	W	61-48	W6	8-1		Barlow-22	Schrader-10	Allen-6	9,533		
Dec. 12	17/17		VALPARAISO	W	94-56	W7	9-1		Barlow-19	two with 5	Lechlitner-7	5,791		
Dec. 21	17/17		at IUPUI	W	67-44	W8	10-1		Allen-12	two with 7	Gaines-9	703		
Dec. 29	16/16		SAINT FRANCIS (PA.)	W	82-39	W9	11-1		Williamson-16	two with 8	two with 5	6,405		
Jan. 2	14/14		at Richmond	W	84-59	W10	12-1		Allen-18	Schrader-10	Schrader-4	1,136		
Jan. 5	14/14	3/3	TENNESSEECBS	L	63-87	L1	12-2		Allen-17	Peters-8	three with 3	11,418 (c)		
Jan. 8	14/14		 at Louisville^{CSTV} 	W	82-74	W1	13-2	1-0	Allen-26	Allen-9	two with 3	5,243		
Jan. 13	14/14	16/16	 at West Virginia^{ESPNU} 	L	50-56	L1	13-3	1-1	Allen-11	Barlow-6	Gaines-3	2,542		
Jan. 16	17/15		 VILLANOVA 	W	69-58	W1	14-3	2-1	Barlow-16	Schrader-8	three with 3	5,523		
Jan. 19	17/15		 at Georgetown^{BETV} 	W	104-86	W2	15-3	3-1	Barlow-21	Schrader-7	Lechlitner-6	1,114		
Jan. 22	16/16	rv/25	 DePAUL^{CSTV} 	L	80-81	L1	15-4	3-2	Barlow-23	Peters-8	two with 4	5,503		
Jan. 27	16/16	1/1	 CONNECTICUT^{ESPN2} 	L	64-81	L2	15-5	3-3	Barlow-15	Peters-12	Schrader-6	11,418 (c)		
Jan. 30	20/20		 PROVIDENCE 	W	85-54	W1	16-5	4-3	Schrader-15	Schrader-9	two with 4	5,287		
Feb. 2	20/20		 at Cincinnati 	W	73-41	W2	17-5	5-3	Allen-16	Williamson-8	Allen-5	702		
Feb. 10	16/17	15/15	 PITTSBURGH^{ESPN2} 	W	81-66	W3	18-5	6-3	Gaines-13	Schrader-8	Barlow-4	8,831		
Feb. 13			 MARQUETTE^{CSTV} 	7 p	o.m. ET									
Feb. 16			 at Syracuse 	7 p	o.m. ET									
Feb. 19			 at Rutgers^{CSTV} 	8 p	o.m. ET									
Feb. 24			 at DePaul^{ESPNU} 	1 p	o.m. CT									
Feb. 27			 SOUTH FLORIDA 	7 p	o.m. ET									
March 1			 SETON HALL 	2 p	o.m. ET									
March 3			at St. John's	7 p	o.m. ET									
BIG EAS	T Champ	oionship (Ha	artford, Conn. – XL Center)											
March 8	-		BIG EAST First RoundBETV		TBA									
March 9			BIG EAST Quarterfinals ESPNU		TBA									
March 10)		BIG EAST Semifinals ESPNU		p.m. ET									
March 1			BIG EAST Final ^{ESPN2}		o.m. ET									

NCAA Tournament — First & Second Rounds (Sites: Albuquerque, Baton Rouge, Bridgeport, College Park, Des Moines, Norfolk, Stanford and West Lafayette)

First Round ESPN/ESPN2 March 22-23 TBA Second Round ESPN/ESPN2 TBA March 24-25

NCAA Tournament - Regionals (Sites: Greensboro, New Orleans, Oklahoma City and Spokane)

March 29-30 Regional Semifinals ESPN/ESPN2 TBA Regional Finals ESPN/ESPN2 March 31-April 1 TBA NCAA Women's Final Four - Tampa, Fla. (St. Pete Times Forum) National Semifinals ESPN TBA April 6 April 8 National Championship ESPN **TBA**

• = indicates BIG EAST Conference game

(1) = Preseason WNIT (semifinalist)

(c) = indicates capacity crowd

NR = national ranking at tipoff (listed as Associated Press/ESPN-USA Today)

CBS = Game televised live on CBS

ESPN/ESPN2/ESPNU = Games to be televised live on ESPN, ESPN2 or ESPNU

CSTV = Games to be televised live on College Sports Television (CSTV)

BETV = Games to be televised live as part of BIG EAST regional package (check local listings)

BTN = Game televised live on Big Ten Network

Home games listed in ALL CAPS and played at Joyce Center (capacity 11,418)

2007-08 ATTENDANCE											
	Totals	Avg.	High								
All Games:	123,406	5,365	11,418, twice								
Home:	93,838	7,218	11,418, twice								
Away:	29,568	2,957	9,533 (12/8 - PUR)								
Neutral:	0										







2007-08 Notre Dame Women's Basketball Statistics — All GamesOverall Record: 18-5 (Home: 10-3, Away: 8-2, Neutral: 0-0)

Player	GP-GS	MinAvg.	FG-A	Pct.	3FG-A	Pct.	FT-A	Pct.	OR	DR	Tot.	Avg.	PF-DQ	Α	Т	В	S	Pts.	Avg.
Allen, Charel	23-23	669-29.1	127-275	.462	10-31	.323	55-68	.809	37	79	116	5.0	32-0	58	46	13	46	319	13.9
Barlow, Ashley	23-23	581-25.3	95-198	.480	24-69	.348	76-88	.864	37	65	102	4.4	56-1	44	37	1	45	290	12.6
Schrader, Lindsay	23-22	607-26.4	103-218	.472	1-2	.500	32-54	.593	49	85	134	5.8	21-0	45	33	0	33	239	10.4
Peters, Devereaux	23-2	468-20.3	82-157	.522	0-0	.000	42-56	.750	57	72	129	5.6	78-5	23	40	45	39	206	9.0
Gaines, Tulyah	23-23	579-25.2	60-140	.429	2-9	.222	31-45	.689	9	41	50	2.2	49-0	83	52	1	38	153	6.7
Mallory, Brittany	22-0	362-16.5	46-131	.351	21-79	.266	32-40	.800	14	25	39	1.8	40-0	20	18	1	29	145	6.6
Williamson, Erica	23-12	328-14.3	47-98	.480	0-0	.000	46-66	.697	45	47	92	4.0	40-0	13	18	20	4	140	6.1
Lechlitner, Melissa	23-0	498-21.7	49-134	.366	7-32	.219	25-35	.714	9	29	38	1.7	23-0	66	38	0	23	130	5.7
Bruszewski, Becca	a 23-0	278-12.1	37-64	.578	1-2	.500	29-40	.725	27	32	59	2.6	36-0	10	22	5	12	104	4.5
D'Amico, Melissa	21-10	198-9.4	29-52	.558	0-0	.000	12-15	.800	20	25	45	2.1	21-0	5	12	13	8	70	3.3
Tsipis, Amanda	15-0	57-3.8	3-8	.375	1-3	.333	9-10	.900	3	6	9	0.6	2-0	3	4	0	1	16	1.1
Team									50	40	90	3.9			2				
Notre Dame	23	4625	678-1475	.460	67-227	.295	389-517	.752	357	446	903	39.3	398-6	370	322	99	278	1812	78.8
Opponents	23	4625	501-1277	.392	112-319	.351	276-403	.685	305	504	809	35.2	437-10	283	516	81	154	1390	60.4

Deadball Rebounds: Notre Dame 65, Opponents 51

Score by Periods	1st	2nd	ОТ	Total
Notre Dame	843	957	12	- 1812
Opponents	681	699	10	- 1390

2007-08 Notre Dame Women's Basketball Statistics — BIG EAST Games Overall Record: 6-3 (Home: 3-2, Away: 3-1)

Player	GP-GS	MinAvg.	FG-A	Pct.	3FG-A	Pct.	FT-A	Pct.	OR	DR	Tot.	Avg.	PF-DQ	Α	Т	В	s	Pts.	Avg.
Allen, Charel	9-9	280-31.1	45-113	.398	5-10	.500	31-39	.795	14	28	42	4.7	14-0	13	28	7	21	126	14.0
Barlow, Ashley	9-9	244-27.1	34-81	.420	9-29	.310	36-40	.900	14	26	40	4.4	21-0	16	19	1	17	113	12.6
Schrader, Lindsay	9-8	247-27.4	38-77	.494	0-0	.000	14-20	.700	21	33	54	6.0	8-0	18	12	0	9	90	10.0
Peters, Devereaux	9-2	161-17.9	30-58	.517	0-0	.000	22-29	.759	18	34	52	5.8	37-4	8	15	13	16	82	9.1
Gaines, Tulyah	9-9	245-27.2	21-51	.412	0-3	.000	19-24	.792	3	18	21	2.3	24-0	28	24	1	17	61	6.8
Williamson, Erica	9-8	155-17.2	16-36	.444	0-0	.000	28-36	.778	18	21	39	4.3	17-0	6	7	6	2	60	6.7
Mallory, Brittany	9-0	131-14.6	16-36	.444	9-24	.375	15-20	.750	1	5	6	0.7	16-0	6	8	1	7	56	6.2
Lechlitner, Melissa	9-0	179-19.9	18-52	.346	1-9	.111	10-15	.667	6	13	19	2.1	7-0	25	14	0	6	47	5.2
Bruszewski, Becca	9-0	107-11.9	12-21	.571	1-2	.500	18-21	.857	9	13	22	2.4	15-0	4	9	2	4	43	4.8
D'Amico, Melissa	7-0	40-5.7	3-9	.333	0-0	.000	2-2	1.000	4	6	10	1.4	8-0	1	1	3	1	8	1.1
Tsipis, Amanda	4-0	11-2.8	0-0	.000	0-0	.000	2-2	1.000	1	1	2	0.5	0-0	0	0	0	0	2	0.5
Team									17	16	33	3.7			1				
Notre Dame	9	1800	233-534	.436	25-77	.325	197-248	.794	126	214	340	37.8	167-4	125	138	34	100	688	76.4
Opponents	9	1800	222-523	.424	44-115	.383	109-175	.623	128	196	324	36.0	191-7	119	188	40	65	597	66.3

Deadball Rebounds: Notre Dame 30, Opponents 25

Score by Periods	<u> 1st</u>	2nd		<u>Total</u>
Notre Dame	293	395	_	688
Opponents	301	296	_	597





2007-08 Notre Dame Women's Basketball Statistics — Home Games Overall Record: 10-3

Player	GP-GS	MinAvg.	FG-A	Pct.	3FG-A	Pct.	FT-A	Pct.	OR	DR	Tot.	Avg.	PF-DQ	Α	T	В	S	Pts.	Avg.
Barlow, Ashley	13-13	334-25.7	60-121	.496	16-44	.364	44-52	.846	24	35	59	4.5	29-0	31	21	1	24	180	13.8
Allen, Charel	13-13	359-27.6	70-149	.470	5-11	.455	28-38	.737	19	39	58	4.5	17-0	37	27	6	31	173	13.3
Schrader, Lindsay	13-13	326-25.1	63-125	.504	1-2	.500	17-28	.607	26	37	63	4.8	10-0	33	17	0	20	144	11.1
Peters, Devereaux	13-0	270-20.8	50-91	.549	0-0	.000	21-27	.778	37	45	82	6.3	44-2	18	21	26	26	121	9.3
Gaines, Tulyah	13-13	329-25.3	34-78	.436	1-4	.250	18-26	.692	5	22	27	2.1	28-0	47	23	1	21	87	6.7
Mallory, Brittany	13-0	200-15.4	26-83	.313	10-47	.213	19-24	.792	11	11	22	1.7	22-0	11	13	1	15	81	6.2
Lechlitner, Melissa	13-0	276-21.2	30-77	.390	4-16	.250	11-13	.846	5	16	21	1.6	14-0	39	25	0	14	75	5.8
Williamson, Erica	13-7	195-15.0	25-55	.455	0-0	.000	24-34	.706	27	26	53	4.1	26-0	7	6	12	2	74	5.7
D'Amico, Melissa	11-6	118-10.7	21-35	.600	0-0	.000	8-10	.800	14	17	31	2.8	11-0	4	10	6	3	50	4.5
Bruszewski, Becc	a 13-0	155-11.9	21-31	.677	0-0	.000	13-19	.684	17	17	34	2.6	14-0	6	13	1	7	55	4.2
Tsipis, Amanda	9-0	38-4.2	3-7	.429	1-3	.333	5-6	.833	2	5	7	0.8	2-0	1	4	0	0	12	1.3
Team									26	23	49	3.8							
Notre Dame	13	2600	403-852	.473	38-127	.299	208-277	.751	213	293	506	38.9	217-2	234	180	54	163	1052	80.9
Opponents	13	2600	279-703	.397	65-182	.357	159-218	.729	166	273	439	33.8	246-4	164	305	36	99	782	60.2

Deadball Rebounds: Notre Dame 32, Opponents 24

 Score by Periods
 1st
 2nd
 Total

 Notre Dame
 507
 545
 1052

 Opponents
 368
 414
 782

2007-08 Notre Dame Women's Basketball Statistics — Away Games

Overall Record: 8-2 (Away: 8-2, Neutral: 0-0)

Player	GP-GS	MinAvg.	FG-A	Pct.	3FG-A	Pct.	FT-A	Pct.	OR	DR	Tot.	Avg.	PF-DQ	Α	Т	В	s	Pts.	Avg.
Allen, Charel	10-10	310-31.0	57-126	.452	5-20	.250	27-30	.900	18	40	58	5.8	15-0	21	19	7	15	146	14.6
Barlow, Ashley	10-10	247-24.7	35-77	.455	8-25	.320	32-36	.889	13	30	43	4.3	27-1	13	16	0	21	110	11.0
Schrader, Lindsay	10-9	281-28.1	40-93	.430	0-0	.000	15-26	.577	23	48	71	7.1	11-0	12	16	0	13	95	9.5
Peters, Devereaux	10-2	198-19.8	32-66	.485	0-0	.000	21-29	.724	20	27	47	4.7	34-3	5	19	19	13	85	8.5
Mallory, Brittany	9-0	162-18.0	20-48	.417	11-32	.344	13-16	.813	3	14	17	1.9	18-0	9	5	0	14	64	7.1
Williamson, Erica	10-5	133-13.3	22-43	.512	0-0	.000	22-32	.688	18	21	39	3.9	14-0	6	12	8	2	66	6.6
Gaines, Tulyah	10-10	250-25.0	26-62	.419	1-5	.200	13-19	.684	4	19	23	2.3	21-0	36	29	0	17	66	6.6
Lechlitner, Melissa	10-0	222-22.2	19-57	.333	3-16	.188	14-22	.636	4	13	17	1.7	9-0	27	13	0	9	55	5.5
Bruszewski, Becc	a 10-0	123-12.3	16-33	.485	1-2	.500	16-21	.762	10	15	25	2.5	22-0	4	9	4	5	49	4.9
D'Amico, Melissa	10-4	80-8.0	8-17	.471	0-0	.000	4-5	.800	6	8	14	1.4	10-0	1	2	7	5	20	2.0
Tsipis, Amanda	6-0	19-3.2	0-1	.000	0-0	.000	4-4	1.000	1	1	2	0.3	0-0	2	0	0	1	4	0.7
Team									24	17	41	4.1			2				
Notre Dame	10	2025	275-623	.441	29-100	.290	181-240	.754	144	253	397	39.7	181-4	136	142	45	115	760	76.0
Opponents	10	2025	222-574	.387	47-137	.343	117-185	.632	139	231	370	37.0	191-6	119	211	45	55	608	60.8

Deadball Rebounds: Notre Dame 33, Opponents 27

 Score by Periods
 1st
 2nd
 OT
 Total

 Notre Dame
 336
 412
 12
 - 760

 Opponents
 313
 285
 10
 - 608







2007-08 Single Game Highs & Lows

Team Superlatives

NOTRE DAME HIGH	NOTRE DAME LOW	CATEGORY	OPPONENT HIGH	OPPONENT LOW
104 at Georgetown (1/19/08)	50 at West Virginia (1/13/08)	Points/Game	87 by Tennessee (1/5/08)	39 by Saint Francis (Pa.) (12/29/07)
56 (2nd) at Georgetown (1/19/08)	11* (1st) at West Virginia (1/13/08)	Points/Half	46 (2nd) by Tennessee (1/5/08)	14 (2nd) by Saint Francis (Pa.) (12/29/07)
41 [^] vs. Miami (Ohio) (11/9/07)	13 at West Virginia (1/13/08)	Field Goals Made	33 by Tennessee (1/5/08)	12 by Michigan (12/2/07)
76 vs. Miami (Ohio) (11/9/07)	46 vs. Villanova (1/16/08)	Field Goal Attempts	78 by Pittsburgh (2/10/08)	44, twice (MR: by Michigan, 12/2/07)
.610 at Georgetown (1/19/08)	.245 at West Virginia (1/13/08)	FG Percentage	.600 by DePaul (1/22/08)	.270 by Central Michigan (11/20/07)
6, twice (MR: at Georgetown, 1/19/08)	0, twice (MR: vs. Pittsburgh, 2/10/08)	3-Point FG Made	12 by Maryland (11/16/07)	0 by IUPUI (12/21/07)
16 at West Virginia (1/13/08)	3 vs. Pittsburgh (2/10/08)	3-Point FG Attempts	22 by Michigan (12/2/07)	8, twice (MR: by Providence, 1/30/08)
.600, twice (MR: vs. DePaul, 1/22/08)	.000, twice (MR: vs. Pittsburgh, 2/10/08)	3-Point FG Percentage	.600 by Maryland (11/16/07)	.000 by IUPUI (12/21/07)
27, twice (MR: vs. Pittsburgh, 2/10/08)	4 at Maryland (11/16/07)	Free Throws Made	23 by Bowling Green (12/5/07)	3 by Villanova (1/16/08)
37 at Georgetown (1/19/08)	8 vs. Michigan (12/2/07)	Free Throw Attempts	32 by Louisville (1/8/08)	4 by Villanova (1/16/08)
.944 vs. Villanova (1/16/08)	.444 at Maryland (11/16/07)	FT Percentage	.909 by Tennessee (1/5/08)	.364 by IUPUI (12/21/07)
52 at Central Michigan (11/20/07)	25 vs. Villanova (1/16/08)	Rebounds	56** by Pittsburgh (2/10/08)	21 by Villanova (1/16/08)
27 vs. Miami (Ohio) (11/9/07)	8 at West Virginia (1/13/08)	Assists	23 by Tennessee (1/5/08)	3 by Central Michigan (11/20/07)
23 vs. Providence (1/30/08)	7, four times (MR: vs. Connecticut, 1/27/08)	Steals	12 by Purdue (12/8/07)	0* by Maryland (11/16/07)
8, twice (MR: at C. Michigan, 11/20/07)	1, twice (MR: at Purdue, 12/8/07)	Blocked Shots	7, twice (MR: by West Virginia, 1/13/0	8) 0 by Valparaiso (12/12/07)
20 at Louisville (1/8/08)	3* at Maryland (11/16/07)	Turnovers	33 by Boston College (11/24/07)	14 by Tennessee (1/5/08)
23 at Louisville (1/8/08)	11 at Purdue (12/8/07)	Fouls	31 by Georgetown (1/19/08)	12, three times (MR: by Tennessee, 1/5/08)

^{* =} school record // ^ = Preseason WNIT record // ** = opponent Joyce Center record

Individual Superlatives

	NOTRE DAME	OPPONENT
Points Scored	26 by Charel Allen at Louisville (1/8/08)	34 by Kieraah Marlow of Georgetown (1/19/08)
Field Goals Made	10, twice (MR: by Charel Allen at Louisville, 1/8/08)	13 by Kieraah Marlow of Georgetown (1/19/08)
Field Goal Attempts	18 by Charel Allen vs. Western Kentucky (11/13/07)	25 by Angel McCoughtry of Louisville (1/8/08)
Highest FG Percentage (min. 5 made)	1.000 (5-5) by Lindsay Schrader vs. Villanova (1/16/08)	.857 (6-7) by Lauren Prochaska of Bowling Green (12/5/07)
3-Point Field Goals Made	3, five times (MR: by Ashley Barlow at Georgetown, 1/19/08)	7* by Angie Bjorklund of Tennessee (1/5/08)
3-Point Field Goal Attempts	7, three times (MR: by Brittany Mallory at West Virginia, 1/13/08)	9, three times (MR: by Mallorie Winn of Pittsburgh, 2/10/08)
3-Point FG Percentage (min. 2 made)	.750 (3-4), twice (MR: by Ashley Barlow vs. Valparaiso, 12/12/07)	1.000 (5-5) by Lauren Prochaska of Bowling Green (12/5/07)
Free Throws Made	9 by Tulyah Gaines vs. Pittsburgh (2/10/08)	8 by Kieraah Marlow of Georgetown (1/19/08)
Free Throw Attempts	10, twice (MR: by Tulyah Gaines vs. Pittsburgh, 2/10/08)	9, three times (MR: by Shavonte Zellous of Pittsburgh, 2/10/08)
Free Throw Percentage (min. 3 made)	1.000 (7-7) by Ashley Barlow at Purdue (12/8/07)	1.000 (7-7) by Allie Quigley of DePaul (1/22/08)
Rebounds	12, twice (MR: by Devereaux Peters vs. Connecticut, 1/27/08)	14, twice (MR: by Marcedes Walker of Pittsburgh, 2/10/08)
Assists	9 by Tulyah Gaines at IUPUI (12/21/07)	11 by Ketia Swanier of Connecticut (1/27/08)
Steals	7 by Devereaux Peters vs. Villanova (1/16/08)	6, twice (MR: by Ashley Powell of West Virginia, 1/13/08)
Blocked Shots	5 by Devereaux Peters vs. Miami (Ohio) (11/9/07)	6 by Danielle Campbell of Purdue (12/8/07)
Turnovers	6, twice (MR: by Charel Allen vs. DePaul, 1/22/08)	9, twice (MR: by Mi-Khida Hankins of Providence, 1/30/08)
Minutes Played	40 by Lindsay Schrader at Bowling Green (12/5/07)	43 by Tara Breske of Bowling Green (12/5/07)
* = opponent record		





2007-08 Notre Dame Game-By-Game Team Statistics

	Ove	erall	3-P	oint			Rebs.						
Opponent (Attendance)	FG-A	Pct.	FG-A	Pct.	FT-A	Pct.	Off-Def-Tot	PF-DQ	Α	TO	В	S	Pts
(1) NOTRE DAME (6,034)	41-76	.539	5-15	.333	11-17	.647	20-29-49	16-0	27	12	8	8	98
vs. Miami (Ohio)	19-68	.279	4-20	.200	8-14	.571	24-18-42	19-0	7	23	2	8	50
(1) NOTRE DAME (5,250)	30-68	.441	4-13	.308	14-19	.737	15-25-40	20-0	12	15	4	14	78
vs. Western Kentucky	21-55	.382	3-14	.214	14-18	.778	12-25-37	20-1	12	26	2	7	59
(1) Notre Dame	27-75	.360	1-12	.083	4-9	.444	18-17-35	14-0	9	3	3	7	59
at MARYLAND (5,596)	27-57	.474	12-20	.600	9-10	.900	13-33-46	16-0	18	15	5	0	75
NOTRE DAME	38-68	.559	4-12	.333	14-19	.737	14-38-52	17-0	17	15	8	10	94
at Central Michigan (771)	17-63	.270	1-13	.077	6-11	.545	13-19-32	19-0	3	22	2	3	41
NOTRE DAME (5,960)	34-73	.466	3-13	.231	17-27	.630	22-15-37	18-0	20	13	2	21	88
vs. Boston College	19-48	.396	1-8	.125	19-22	.864	16-24-40	23-0	13	33	2	5	58
NOTRE DAME (5,593)	37-72	.514	6-15	.400	13-21	.619	21-25-46	19-0	25	16	4	16	93
vs. Canisius	15-44	.341	5-14	.357	12-19	.632	8-20-28	20-0	10	29	2	7	47
NOTRE DAME (10,825)	33-62	.532	4-12	.333	7-8	.875	9-27-36	21-0	19	11	1	13	77
vs. Michigan	12-44	.273	5-22	.227	17-23	.739	9-21-30	13-1	8	22	1	5	46
NOTRE DAME	31-68	.456	4-12	.333	20-26	.769	14-23-37	21-1	15	11	6	10	86
at Bowling Green (2,228)	26-55	.473	9-18	.500	23-26	.885	8-24-32	18-1	18	15	2	4	84
NOTRE DAME	24-55	.436	3-12	.250	10-13	.769	7-29-36	11-0	15	18	1	16	61
at Purdue (9,533)	18-59	.305	4-14	.286	8-11	.727	14-25-39	12-0	12	22	7	12	48
NOTRE DAME (5,791)	35-64	.547	3-8	.375	21-24	.875	17-19-36	15-0	22	13	7	11	94
vs. Valparaiso	19-45	.422	5-10	.500	13-16	.813	8-14-22	20-0	11	27	0	9	56
NOTRE DAME	24-66	.364	0-4	.000	19-25	.760	18-24-42	12-0	17	15	6	16	67
at IUPUI (703)	20-57	.351	0-10	.000	4-11	.364	16-27-43	19-0	11	28	6	5	44
NOTRE DAME (6,405)	36-68	.529	3-12	.250	7-12	.583	19-23-42	12-0	23	13	6	8	82
vs. Saint Francis (Pa.)	13-45	.289	3-10	.300	10-12	.833	9-15-24	12-0	8	24	2	10	39
NOTRE DAME	28-62	.452	1-5	.200	27-36	.750	21-19-40	21-0	9	13	6	18	84
at Richmond (1,136)	20-48	.417	5-11	.455	14-24	.583	12-19-31	23-0	10	28	4	4	59
Notre Dame (11,418)	27-64	.422	1-5	.200	8-13	.615	16-19-35	14-1	15	16	3	10	63
vs. TENNESSEE	33-66	.500	11-20	.550	10-11	.909	15-24-39	12-0	23	14	4	10	87
NOTRE DAME	30-61	.492	3-10	.300	19-25	.760	15-23-38	23-1	9	20	6	9	82
at Louisville (5,243)	29-69	.420	1-13	.077	15-32	.469	25-19-44	17-1	13	19	5	6	74
Notre Dame	13-53	.245	5-16	.313	19-24	.792	9-27-36	20-1	8	18	3	10	50
at WEST VIRGINIA (2,542)	20-55	.364	3-9	.333	13-17	.765	12-31-43	18-0	8	23	7	10	56
• NOTRE DAME (5,523)	25-46	.543	2-5	.400	17-18	.944	9-16-25	12-0	13	19	4	17	69
vs. Villanova	23-47	.489	9-16	.563	3-4	.750	9-12-21	18-0	9	24	3	9	58
NOTRE DAME	36-59	.610	6-10	.600	26-37	.703	18-19-37	22-1	20	19	2	7	104
at Georgetown (1,114)	31-63	.492	7-14	.500	17-25	.680	18-11-29	31-3	19	20	6	7	86
 Notre Dame (5,503) 	26-62	.419	3-5	.600	25-35	.714	14-18-32	15-1	12	10	5	7	80
vs. DePAUL	30-50	.600	7-13	.538	14-17	.824	4-26-30	26-2	22	19	5	5	81
Notre Dame (11,418)	23-68	.338	3-10	.300	15-16	.938	19-22-41	18-0	15	18	3	7	64
vs. CONNECTICUT	31-64	.484	7-14	.500	12-15	.800	11-27-38	17-0	19	18	5	11	81
• NOTRE DAME (5,287)	29-67	.433	1-11	.091	26-35	.743	22-23-45	17-0	15	15	2	23	85
vs. Providence	20-49	.408	1-8	.125	13-20	.650	11-21-32	22-0	10	29	3	8	54
NOTRE DAME	24-56	.429	2-7	.286	23-26	.885	10-34-44	20-0	17	10	4	12	73
at Cincinnati (702)	14-48	.292	5-15	.333	8-18	.444	8-23-31	18-1	7	19	1	4	41
• NOTRE DAME (8,831)	27-62	.435	0-3	.000	27-32	.844	10-32-42	20-0	16	9	5	8	81
vs. Pittsburgh	24-78	.308	4-13	.308	14-27	.519	30-26-56	24-0	12	17	5	5	66

Winners listed in ALL CAPS // Attendance listed next to home team (where applicable) // ● = BIG EAST Conference game 1 = Preseason WNIT (semifinalist)







2007-08 Notre Dame Points-Rebounds-Assists

Opponent	Gaines	Allen	Tsipis	Peters	Barlow	Mallory	Lechlitner	Schrader	Bruszewski	D'Amico	Williamson
(1) MIAMI (OHIO)	7-2-5	8-6-4	3-1-0	6-8-2	19-4-2	6-7-1	10-1-6	20-1-3	2-0-1	11-5-1	6-9-2
(1) WESTERN KENTUCKY	6-3-5	16-6-2	0-0-0	4-8-0	18-3-1	4-0-0	12-1-2	8-6-1	0-0-0	8-2-0	2-4-1
(1) at Maryland	6-2-2	16-5-1	DNP	12-6-0	2-0-0	1-1-1	4-0-1	10-8-0	4-7-2	0-0-0	4-1-2
at Central Michigan	11-1-3	6-7-2	2-1-1	4-7-2	12-11-1	8-4-1	12-3-3	10-5-1	13-4-1	10-4-1	6-2-1
BOSTON COLLEGE	6-0-3	15-1-8	0-0-0	4-2-3	13-7-3	13-1-0	2-3-1	16-8-1	10-5-0	4-4-1	5-5-0
CANISIUS	4-2-2	17-5-3	2-2-1	12-6-2	18-7-6	10-6-3	7-0-2	10-6-4	6-3-1	2-3-0	5-3-1
MICHIGAN	15-3-4	19-7-5	3-0-0	10-4-1	4-3-3	7-0-1	0-3-4	11-3-1	0-2-0	6-4-0	2-1-0
at Bowling Green	3-2-6	17-7-2	DNP	14-4-0	10-3-2	12-3-0	9-1-4	17-12-1	0-1-0	2-0-0	2-1-0
at Purdue	6-1-1	10-8-6	0-0-0	5-6-0	22-3-2	0-1-4	4-0-1	8-10-1	4-2-0	2-1-0	0-0-0
VALPARAISO	8-3-6	14-4-4	2-1-0	10-3-1	19-5-1	10-3-1	6-1-7	7-4-2	5-2-0	7-5-0	6-2-0
at IUPUI	6-7-9	12-3-3	0-0-0	11-4-0	4-6-3	9-3-0	1-1-1	10-4-1	3-1-0	2-1-0	9-7-0
SAINT FRANCIS (PA.)	6-1-5	8-5-2	2-2-0	10-8-4	12-2-1	7-3-1	6-3-4	8-3-5	3-1-0	4-2-1	16-8-0
at Richmond	4-1-1	18-6-1	0-0-1	12-3-0	16-3-0	DNP	4-1-2	7-10-4	7-2-0	4-4-0	12-6-0
TENNESSEE	4-1-3	17-4-2	DNP	10-8-0	8-5-3	2-1-1	6-1-3	7-0-2	4-7-1	0-0-0	5-4-0
at Louisville	13-2-3	26-9-0	DNP	6-3-1	7-3-1	3-0-1	5-0-3	8-7-0	3-2-0	0-2-0	11-6-0
• at West Virginia	4-3-3	11-1-0	DNP	2-5-0	5-6-1	9-0-1	1-4-2	6-4-0	5-4-1	0-0-0	7-3-0
• VILLANOVA	2-1-3	13-3-3	DNP	15-6-1	16-3-3	3-0-1	4-2-0	12-8-2	2-0-0	DNP	2-1-0
at Georgetown	2-2-5	14-6-1	0-0-0	7-4-2	21-2-1	15-3-1	13-3-6	12-7-2	10-0-0	0-1-0	10-5-2
• DePAUL	0-1-4	17-2-1	DNP	7-8-0	23-7-0	5-0-0	0-0-2	8-3-4	2-0-0	2-1-0	16-6-1
• CONNECTICUT	6-5-4	11-3-0	0-0-0	10-12-2	15-3-0	3-1-0	0-0-1	10-4-6	7-5-0	2-3-1	0-3-1
• PROVIDENCE	10-1-0	12-6-2	0-1-0	12-4-1	9-6-4	6-0-2	10-2-4	15-9-1	4-3-1	4-2-0	3-3-0
at Cincinnati	11-2-3	16-6-5	2-1-0	12-5-0	11-6-2	7-2-0	2-4-4	7-4-2	0-2-0	0-1-0	5-8-1
• PITTSBURGH	13-4-3	6-6-1	DNP	11-5-1	6-4-4	5-0-0	12-4-3	12-8-1	10-6-2	DNP	6-4-1

Home games in ALL CAPS

DNP = did not play
• = BIG EAST Conference game

1 = Preseason WNIT (semifinalist)





2007-08 Miscellaneous Statistics

ALL GAMES vs. BIG EAST OPPONENTS Most First Half Points Scored 50 vs. Western Kentucky (11/13) 48 at Georgetown (1/19) 45 by DePaul (1/22) Most First Half Points Allowed 45 by DePaul (1/22) Most Second Half Points Scored 56 at Georgetown (1/19) 56 at Georgetown (1/19) Most Second Half Points Allowed 46 by Tennessee (1/5) 44 by Georgetown (1/19) **Fewest First Half Points Scored** 11 at West Virginia (1/13) 11 at West Virginia (1/13) **Fewest First Half Points Allowed** 18 by Michigan (12/2) 19 by Providence (1/30) **Fewest Second Half Points Scored** 34 vs. Villanova (1/16) 27 at Maryland (11/16) **Fewest Second Half Points Allowed** 14 by Saint Francis (Pa.) (12/29) 15 by Cincinnati (2/2)

Largest Leads

Notre Dame: 53 — 94-41 (0:00, 2nd) at Central Michigan (ND 94-41), 11/20

Opponent: 30 — 81-51 (6:35, 2nd) vs. Tennessee (UT 87-63), 1/5

Largest Deficit Overcome in a Win: 9 - 26-17 (5:13, 1st) at Cincinnati (ND 73-41), 2/2 Largest Halftime Deficit Overcome in a Win: 5 - 25-20 at Purdue (ND 61-48), 12/8

Largest Lead Surrendered in a Loss: 10, twice - 23-13 (11:53, 1st) and 25-15 (11:02, 1st) vs. DePaul (DPU 81-80), 1/22

Largest Halftime Lead Surrendered in a Loss: None

Halftime Leads: ND: 15 (ND Record - 15-0; 4-0 vs. BIG EAST) // Opponents: 6 (ND Record - 1-5; 0-3 vs. BIG EAST) // Ties: 2 (ND Record - 2-0; 2-0 vs. BIG EAST)

Rebound Advantage: ND: 15 (ND Record — 13-2; 4-2 vs. BIG EAST) // Opponents: 8 (ND Record — 5-3; 2-1 vs. BIG EAST)

Bench Scoring Advantage: ND: 23 (ND Record — 18-5; 6-3 vs. BIG EAST) // Opponents: 0 (ND Record — 0-0; 0-0 vs. BIG EAST)

Notre Dame Margin: +382 points, +16.6 ppg. (ND − 709 pts., 30.8 ppg.; Opponents − 327 pts., 14.2 ppg.)

Point Differential	1	2	6	8	11	13	15	16	17	18	19	23	24	25	30	31	32	38	43	46	48	53
Notre Dame Wins	0	1	0	1	1	1	1	0	0	1	1	1	0	1	1	2	1	1	1	1	1	1
Notre Dame Losses	1	0	1	0	0	0	0	1	1	0	0	0	1	0	0	0	0	0	0	0	0	0

Starting Lineups (C-G-G-G-G) & W-L Marks	ALL GAMES	vs. BIG EAST OPPONENTS
D'Amico, Gaines, Allen, Barlow, Schrader	9-1	
Williamson, Gaines, Allen, Barlow, Schrader	8-3	5-2

Complete Games Played: 0 // Opponents: 2

Most Minutes (Regulation Game): 38, Charel Allen at West Virginia, 1/13
Most Minutes (Overtime Game): 40-, Lindsay Schrader at Bowling Green, 12/5

Scoring

Double-Figure Games: 89 (Allen 19, Barlow 15, Peters 14, Schrader 13, Gaines 6, Lechlitner 6, Mallory 5, Williamson 5, Bruszewski 4, D'Amico 2) // Opponents: 56

20-Point Games: 5 (Barlow 3, Allen 1, Schrader 1) // Opponents: 10

30-Point Games: 0 // Opponents: 1

Game-High Honors*: 12 (Barlow 5, Allen 4, Schrader 2, Bruszewski 1)

Team-High Honors*: 24 (Allen 9, Barlow 8, Schrader 4, Bruszewski 1, Gaines 1, Williamson 1)

Rebounding

Double-Figure Games: 5 (Schrader 3, Barlow 1, Peters 1) // Opponents: 10 **Game-High Honors*:** 11 (Barlow 3, Peters 3, Schrader 3, D'Amico 1, Williamson 1)

Team-High Honors*: 26 (Schrader 9, Peters 5, Barlow 4, Williamson 4, Allen 2, D'Amico 1, Gaines 1)

Assists

Double-Figure Games: 0 // Opponents: 1

Game-High Honors*: 18 (Allen 5, Gaines 5, Lechlitner 4, Barlow 2, Schrader 2)

Team-High Honors*: 34 (Gaines 11, Lechlitner 7, Allen 5, Barlow 5, Schrader 4, Bruszewski 1, Williamson 1)

Double-Doubles

Points/Rebounds: 3 (Barlow 1 - CMU; Peters 1 - UCONN; Schrader 1 - BG) // Opponents: 6



^{* =} totals may not add up to games played due to ties





The Last Time It Happened...

```
Notre Dame recorded a .....
30-point win ..... was on 2/2/08 - ND 73, Cincinnati 41 (32 points)*
40-point win ..... was on 12/29/07 — ND 82, Saint Francis (Pa.) 39 (43 points)* 50-point win ..... was on 11/20/07 — ND 94, Central Michigan 41 (53 points)
30-point loss ..... was on 3/17/02 - Tennessee 89, ND 50 (39 points) (NCAA Mideast Region Second Round at Knoxville, Tenn.)
Notre Dame shot .....
60% on FGs ..... was on 1/19/08 - 61.0% (36-59) at Georgetown (ND 104-86)
65% on FGs ..... was on 2/12/97 - 68.0% (34-50) vs. Boston College (ND 91-64)*
90% on FTs ..... was on 1/27/08 - 93.3% (15-16) vs. Connecticut (UCONN 81-64)*
Notre Dame .....
won 10 games in a row ..... was from 11/20/07 thru 1/2/08 - 10 straight
won 15 games in a row ..... was from 11/17/00 thru 2/14/01 - 23 straight
won 20 games in a row ..... was from 11/17/00 thru 2/14/01 - 23 straight
lost 5 games in a row ..... was from 3/21/91 thru 11/24/91 — 5 straight (across two seasons)
    • lost 5 games in a row (one season) ..... was from 2/16/82 thru 3/6/82 — 5 straight
scored 100 points ..... was on 1/19/08 (ND 104, Georgetown 86)
    • scored 100 points on the road ..... was on 1/19/08 (ND 104, Georgetown 86)
    • scored 100 points at a neutral site ..... was on 11/24/89 vs. Liberty (ND 113-35) (Rotary Classic at Orlando, Fla.)
    • scored 100 points & lost ..... never
allowed 100 points ..... was on 12/8/98 (Connecticut 106, ND 81)*
scored less than 50 points ..... was on 1/27/07 (Connecticut 64, ND 47)
allowed less than 50 points ..... was on 2/2/08 (ND 73, Cincinnati 41)
played an overtime game ..... was on 12/5/07 (ND 86, Bowling Green 84 - ot)
    • played a multiple-overtime game ..... was on 11/30/97 (ND 93, UCLA 91 - 2ot)
rallied from a double-digit deficit to win ..... was on 2/7/07 - 12 points (29-17, 2:25, 1st) vs. Louisville (ND 64-55)*
gave up a double-digit lead and lost ..... was on 1/22/08 - 10 points (23-13, 11:53, 1st/25-15, 11:02, 1st) vs. DePaul (DPU 81-80)*
won on a "last second" shot ..... was on 12/5/07 (ND 86, Bowling Green 84 - ot - Charel Allen jumper at 0:00.8 in overtime)
lost on a "last second" shot ..... was on 1/12/02 (Villanova 60, ND 59 — Mimi Riley jumper at 0:00.4)
had five double-figure scorers ..... was on 2/10/08 (ND 81, Pittsburgh 66) - Tulyah Gaines 13, Melissa Lechlitner 12, Lindsay Schrader 12. Devereaux Peters 11. Becca Bruszewski 10*
had six double-figure scorers ..... was on 1/19/08 (ND 104, Georgetown 86) — Ashley Barlow 21, Brittany Mallory 15, Charel Allen 14, Melissa Lechlitner 13, Lindsay Schrader
    12, Becca Bruszewski 10, Erica Williamson 10
had seven double-figure scorers ..... was on 1/19/08 (ND 104, Georgetown 86) — Ashley Barlow 21, Brittany Mallory 15, Charel Allen 14, Melissa Lechlitner 13, Lindsay Schrader
    12, Becca Bruszewski 10, Erica Williamson 10
had no double-figure scorers ..... was on 2/8/04 (Seton Hall 51, ND 45)
had two double-figure rebounders ..... was on 1/20/07 (ND 83, Syracuse 55) - Erica Williamson 11, Charel Allen 10*
had two players with "double-doubles" ..... was on 1/26/05 (ND 72, St. John's 65) - Crystal Erwin (14 pts., 10 reb.), Megan Duffy (14 pts., 10 asst.) & Jacqueline Batteast (10
    pts., 10 reb.)*
had three players with "double-doubles" ..... was on 1/26/05 (ND 72, St. John's 65) — Crystal Erwin (14 pts., 10 reb.), Megan Duffy (14 pts., 10 asst.) & Jacqueline Batteast (10
    pts., 10 reb.)*
had two 20-point scorers ..... was on 12/6/06 (ND 67, Purdue 58) - Breona Gray 22, Tulyah Gaines 20*
had three 20-point scorers ..... was on 1/7/99 (ND 111, West Virginia 90) — Danielle Green 28, Sheila McMillen 26, Ruth Riley 23* made 10 three-point field goals ..... was on 3/3/02 (Syracuse 84, ND 79) — 10-26 (38.5%) on threes (BIG EAST Championship Quarterfinal at Piscataway, N.J.)
committed 10 turnovers or less ..... was on 2/10/08 (ND 81, Pittsburgh 66) - 9 turnovers*
committed 25 turnovers or more ..... was on 12/30/06 (Tennessee 78, ND 54) - 29 turnovers
forced 25 turnovers or more ..... was on 1/30/08 (ND 85, Providence 54) - 29 turnovers*
An Irish player had .....
25 points ..... was on 1/8/08 — Charel Allen (26) at Louisville (ND 82-74)
30 points ..... was on 1/16/07 — Charel Allen (31) vs. St. John's (ND 83-65)*
35 points ..... was on 2/22/00 - Ruth Riley (36) vs. Miami (ND 83-68)*
40 points ..... was on 1/30/99 - Ruth Riley (41) at Providence (ND 97-59) (school record)
15 rebounds ..... was on 1/13/07 - Erica Williamson (18) at South Florida (USF 87-78 - ot)
20 rebounds ..... was on 1/20/88 — Heidi Bunek (20) at DePaul (DPU 80-77)
10 assists ..... was on 2/26/05 - Megan Duffy (10) vs. West Virginia (ND 82-57)
5 blocks ..... was on 11/9/07 — Devereaux Peters (5) vs. Miami (Ohio) (ND 98-50)* (Preseason WNIT First Round at Notre Dame, Ind.)
5 steals ..... was on 1/30/08 - Charel Allen (6) vs. Providence (ND 85-54)*
a "double-double" ..... was on 1/27/08 — Devereaux Peters (10 pts., 12 reb.) vs. Connecticut (UCONN 81-64)*
a "triple-double" ..... was on 2/15/90 — Sara Liebscher (17 pts., 12 reb., 10 asst.) vs. Detroit (ND 99-58)* (only triple-double in school history)
20 pts & 10 rebs ..... was on 2/11/07 - Charel Allen (25 pts., 13 reb.) vs. DePaul (ND 78-70)*
20 pts & 20 rebs ..... was on 1/20/88 - Heidi Bunek (25 pts., 20 reb.) at DePaul (DPU 80-77)
a 4-point play ..... was on 2/16/03 - Alicia Ratay (2:24, 1st) at Providence (ND 67-61)
a halfcourt shot ..... was on 1/2/07 - Breona Gray (0:00, 1st) at Seton Hall (ND 64-61)
An opposing player had .....
25 points ..... was on 1/19/08 — Kieraah Marlow (34), Georgetown (ND 104-86)
30 points ..... was on 1/19/08 — Kieraah Marlow (34), Georgetown (ND 104-86)
35 points ..... was on 1/16/95 — Angela Simpson (37), Northwestern State (La.) (NSU 103-93) (NWIT Semifinal at Amarillo, Texas)
10 rebounds ..... was on 2/10/08 - Marcedes Walker (14), Pittsburgh (ND 81-66)*
15 rebounds ..... was on 11/24/06 - Shay Murphy (17), USC (USC 69-58)
20 rebounds ..... was on 1/8/89 - Wendy Scholtens (20), Vanderbilt (VU 86-64)
10 assists ..... was on 1/27/08 - Ketia Swanier (11), Connecticut (UCONN 81-64)*
5 blocks ..... was on 12/8/07 - Danielle Campbell (6), Purdue (ND 61-48)
5 steals ..... was on 1/13/08 - Ashley Powell (10), West Virginia (WVU 56-50)
a "double-double" ..... was on 2/10/08 — Marcedes Walker (18 pts., 14 rebs.), Pittsburgh (ND 81-66)*
a "triple-double" ..... was on 2/7/06 - Liad Suez-Karni (14 pts., 10 reb., 10 asst.), Villanova (VU 69-65 - ot)*
```





#24/rv Notre Dame 98, Miami (Ohio) 50 Preseason WNIT - First Round November 9, 2007 Joyce Center (Notre Dame, Ind.)

Miami (Ohio) (50)

Player `	min	fg-a	3fg-a	ft-a	reb	ast	pf	tp
Weynandt	11	1-3	0-0	0-0	1	0	0	2
Markwood	27	1-5	0-0	3-6	12	0	2	5
Jackson	27	2-11	1-4	4-4	3	1	4	9
Schone	36	7-19	2-9	0-0	5	2	3	16
Hawkins	25	0-6	0-2	1-2	1	1	3	1
Ridley	22	0-2	0-0	0-0	3	1	3	0
Reed	21	5-12	1-3	0-1	2	1	3	11
Dunlap	17	2-7	0-2	0-0	2	1	0	4
Ford	14	1-3	0-0	0-1	4	0	1	2
Team					9			
Totals	200	19-68	4-20	8-14	42	7	19	50

Notre Dame (98)

Player	min	fg-a	3fg-a	ft-a	reb	ast	pf	tp
Williamson	18	3-6	0-0	0-0	9	2	0	6
Gaines	20	3-8	0-0	1-4	2	5	1	7
Allen	20	4-10	0-0	0-1	6	4	3	8
Barlow	29	8-14	1-5	2-2	4	2	1	19
Schrader	17	10-12	0-0	0-0	1	3	3	20
Tsipis	5	1-1	0-0	1-2	1	0	1	3
Peters	15	2-3	0-0	2-2	8	2	3	6
Mallory	28	2-9	2-7	0-0	7	1	2	6
Lechlitner	24	4-7	2-3	0-0	1	6	0	10
Bruszewski	9	1-2	0-0	0-0	0	1	0	2
D'Amico	15	3-4	0-0	5-6	5	1	2	11
Team					5			
Totals	200	41-76	5-15	11-17	49	27	16	98

Miami (Ohio) 23 27 50 Notre Dame

FG Pct: Miami (Ohio) 27.9, Notre Dame 53.9. 3-PT FG Pct: Miami (Ohio) 20.0, Notre Dame 33.3. FT Pct: Miami (Ohio) 57.1, Notre Dame 64.7. Turnovers: Miami (Ohio) 23, Notre Dame 12. Blocked Shots: Miami (Ohio) 2, Notre Dame 8 (Peters 5). Steals: Miami (Ohio) 8 (Reed 3), Notre Dame 8 (Barlow, Mallory 2). Attendance: 6,034.

NOTES: Notre Dame runs its record in season openers to 23-8 (.742) all-time, including 18-3 (.857) in the Muffet McGraw era, and picks up its 13th consecutive season-opening win, which coincides exactly with the program's membership in the BIG EAST Conference ... McGraw earned her 450th win at Notre Dame on Friday night (450-179, 715), while the Irish collected the 300th home victory in program history (300-79, 809 - all played at the Joyce Center) ... the Irish improve to 2-4 all-time against Miami (Ohio), earning their first win over the RedHawks since a 64-59 victory on Dec. 10, 1982, also at the Joyce Center ... the 98 points scored, 50 points allowed and 48-point margin of victory all were series bests for either team ... the 48-point spread also wan the Irish teach the Nation Proposition March 17, 2001, when the was the largest for Notre Dame since March 17, 2001, when the Irish defeated Alcorn State at home, 98-49 in the first round of the NCAA Tournament ... Notre Dame's 98 points represented its highest offensive output since Nov. 26, 2002, when the Irish opened the season with a 107-65 win over Cleveland State at the Joyce Center ... Notre Dame also posted the most points by one team in a Preseason WNIT game since 2000, when Virginia opened with a 100-61 victory over Mount St. Mary's ... Notre Dame's 41 field goals made were a Preseason WNIT record (previous: 39 by Texas A&M vs. Lamar in 1995 and Connecticut vs. North Carolina in 2001) and the most for the Irish since that 2002 win over Cleveland State when they made 42 shots ... Notre Dame dished out 27 assists, only one off the Preseason WNIT record ... the Irish had all 11 players in uniform score against Miami (Ohio), the first time they have gotten everyone into the scorebook since Dec. 28, 2006 in a 94-55 conquest of Prairie View A&M Notre Dame has won 14 consecutive games against current Mid-American Conference schools and is 31-14 (.689) all-time against the MAC, including a 20-4 (.833) home record ... junior guard Lindsay Schrader posted her first career "point-a-minute" game and the first by a Notre Dame player (minimum 10 minutes) since Nov. 10, 2006, when current senior center Melissa D'Amico had 16 points in 15 minutes of a season-opening 88-66 win over Central Michigan at the Joyce Schräder also chalked up her fourth career 20-point game and first since her last meaningful contest, a career-high 29-point performance against Boston College in the first round of the 2006 NCAA Tournament ... senior center Erica Williamson earned her first career start.

#23/25 Notre Dame 78, Western Kentucky 59 Preseason WNIT - Quarterfinal November 13, 2007 Joyce Center (Notre Dame, Ind.)

Western Kentucky (59)

Player	min	fg-à	3fg-a	ft-a	reb	ast	pf	tp
Duck	26	2-5	0-0	3-3	2	1	4	7
Kelly	21	1-7	1-1	4-4	4	2	5	7
Rich	38	6-13	1-7	2-2	5	0	0	15
Brown	17	2-4	0-1	0-0	0	3	2	4
Marshall	26	1-4	1-2	2-2	10	3	2	5
McNear	12	0-0	0-0	0-0	2	1	3	0
Faulkner	14	1-2	0-1	1-2	3	0	0	3
Muna	8	0-2	0-0	0-0	0	0	1	0
Thomas	14	2-4	0-0	0-1	2	1	1	4
Ballinger	24	6-14	0-2	2-4	7	1	1	14
Team					2			
Totals	200	21-55	3-14	14-18	37	12	20	59

Notro Dama (79)

NOUE Dail	יון שוו	"						
Player	min	fg-a	3fg-a	ft-a	reb	ast	pf	tp
Williamson	17	1-2	0-0	0-0	4	1	4	2
Gaines	30	2-4	0-0	2-2	3	5	1	6
Allen	33	8-18	0-3	0-2	6	2	0	16
Barlow	25	5-8	3-4	5-6	3	1	4	18
Schrader	23	2-11	1-1	3-4	6	1	2	8
Tsipis	2	0-1	0-1	0-0	0	0	0	0
Peters	22	2-8	0-0	0-0	8	0	4	4
Mallory	11	2-4	0-2	0-0	0	0	3	4
Lechlitner	26	4-7	0-2	4-5	1	2	1	12
Bruszewski	2	0-0	0-0	0-0	0	0	0	0
D'Amico	9	4-5	0-0	0-0	2	0	1	8
Team					7			
Totals	200	30-68	4-13	14-19	40	12	20	78

Vestern Kentucky 23 36 28 **Notre Dame** 50

FG Pct: Western Kentucky 38.2, Notre Dame 44.1. 3-PT FG Pct: Western Kentucky 21.4, Notre Dame 30.8. FT Pct: Western Kentucky 77.8, Notre Dame 73.7. Turnovers: Western Kentucky 26, Notre Dame 15. <u>Blocked Shots:</u> Western Kentucky 2, Notre Dame 4 (Peters 2). **Steals:** Western Kentucky 7 (Kelly, Rich 2), Notre Dame 14 (Allen, Lechlitner 4). **Technical Foul:** WKU bench **Attendance:** 5,250.

NOTES: Notre Dame improves to 9-1 all-time in the Preseason WNIT and advances to the semifinals of the tournament for the third time in as many appearances (also 1996 and 2004) ... the Irish now are 35-5 (.875) against first-time opponents since joining the BIG EAST Conference (1995-96) and 15-1 (.938) since the start of the 2000-01 season, with an 8-0 home record and current 10-game winning streak ... Notre Dame did not trail at any point against Western Kentucky, and with the exception of a 3-3 tie for a 22-second span in the first half against WKU (18:21 to 17:59), the Irish have been ahead from wire-to-wire in their first two games This season ... working back to the two exhibition games, Notre Dame has had four different players from three different classes lead the team in scoring this season — sophomore center Erica Williamson (Southern Indiana), senior guard Tulyah Gaines (Hillsdale), junior guard Lindsay Schrader (Miami-Ohio) and sophomore guard Ashley Barlow (Western Kentucky) ... sophomore guard Melissa Lechlitner tied her career high with four steals, matching the mark she originally set on Dec. 28, 2006 vs. Prairie View A&N ... during the past 18 regular-season games (dating back to last season), Notre Dame has not committed more than 19 turnovers in a game, including 15 or fewer in its last four outings.

#3 Maryland 75, #23/25 Notre Dame 59 Preseason WNIT - Semifinal November 16, 2007 Comcast Center (College Park, Md.)

Notre Dame (59)								
Player	min	fg-a	3fg-a	ft-a	reb	ast	pf	tp
Williamson	14	2-3	0-0	0-0	1	2	1	4
Gaines	27	3-10	0-3	0-1	2	2	1	6
Allen	26	7-15	1-5	1-1	5	1	1	16
Barlow	12	0-1	0-1	2-2	0	0	3	2
Schrader	33	5-13	0-0	0-3	8	0	1	10
Peters	34	6-15	0-0	0-0	6	0	0	12
Mallory	17	0-5	0-3	1-2	1	1	2	1
Lechlitner	20	2-5	0-0	0-0	0	1	2	4
Bruszewski	11	2-8	0-0	0-0	7	2	3	4
D'Amico	6	0-0	0-0	0-0	0	0	0	0
Team					5			
Totals	200	27-75	1-12	4-9	35	9	14	59

Maryland (75)

Player	min	fg-a	3fg-a	ft-a	reb	ast	pf	tp
Coleman	33	4-13	4-7	0-0	8	4	2	12
Perry	29	1-5	0-0	1-2	8	0	4	3
Strickland	23	3-8	2-4	0-0	5	1	1	8
Harper	29	6-9	0-0	5-5	13	3	2	17
Toliver	34	10-15	5-7	0-0	2	7	4	25
Lyons	9	0-0	0-0	0-0	1	0	0	0
Newman	28	2-3	1-1	1-1	4	3	2	6
Mingo	15	1-4	0-1	2-2	4	0	1	4
Team					1			
Totals	200	27-57	12-20	9-10	46	18	16	75
			_					

Notre Dame 27 37 38 Marvland

FG Pct: Notre Dame 36.0, Maryland 47.4. 3-PT FG Pct: Notre Dame 8.3, Maryland 60.0. FT Pct: Notre Dame 44.4, Maryland 90.0. Turnovers: Notre Dame 3, Maryland 15. Blocked Shots: Notre Dame 3 (Peters 2), Maryland 5 (Harper 3), Steals: Notre Dame 7 (Mallory 3), Maryland 0. Attendance: 5,596.

NOTES: Notre Dame suffers just its second loss in 11 Preseason WNIT games all-time; both losses have comes in the tournament semifinals at the hands of the nation's third-ranked team (Tennessee in 1996; Maryland in 2007) ... the Irish also lose for just the third time in 21 regular-season tournament games, dating back to the start of the 1996-97 season (the other loss came in overtime at 20th-ranked Colorado in the 2003 WBCA Classic title game) ... Notre Dame set a school record with only three turnovers against Maryland, two of which occurred on offensive fouls; the previous Maryland, two of which occurred on oriensive rouls; the previous school record for fewest giveaways was six on Feb. 12, 2006 at DePaul ... Maryland also became the first Irish opponent ever to go an entire game without a single steal ... the Terrapins are one of 11 other NCAA champions Notre Dame has played at some point (either before or after they won the title); Baylor (2005) remains the only national champion the Irish have never faced ... Notre Dame is 15-16 (.484) all-time in road openers — 12-9 (.571) in the Muffet McGraw era — and has lost its first road test the past two seasons ... freshman forward Devereaux Peters registered her first career double-digit scoring game ... sophomore guard Ashley Barlow had an abbreviated night, first getting saddled with a pair of fouls two seconds apart in the opening 2:16, then leaving for good when she was shaken up in a collision under the basket midway through the second half.







GAME

#23/24 Notre Dame 94, Central Michigan 41 November 20, 2007 Rose Arena (Mount Pleasant, Mich.)

Notre Dame (94)

Player	min	fg-a	3fg-a	ft-a	reb	ast	pf	tp
Williamson	9	3-6	0-0	0-0	2	1	1	6
Gaines	26	5-8	1-1	0-0	1	3	1	11
Allen	28	2-6	0-1	2-2	7	2	2	6
Barlow	18	5-9	0-1	2-3	11	1	3	12
Schrader	24	5-8	0-0	0-2	5	1	0	10
Tsipis	6	0-1	0-0	2-2	1	1	0	2
Peters	14	2-4	0-0	0-0	7	2	2	4
Mallory	16	3-6	2-5	0-0	4	1	4	8
Lechlitner	23	4-8	1-4	3-3	3	3	2	12
Bruszewski	20	6-9	0-0	1-2	4	1	2	13
D'Amico	16	3-3	0-0	4-5	4	1	0	10
Team					3			
Totals	200	38-68	4-12	14-19	52	17	17	94

Central Michigan (41)

Player	min	fg-a	3fg-a	ft-a	reb	ast	pf	tp
Westover	19	1-2	0-0	0-0	5	0	4	2
Houghton	27	3-8	0-1	1-1	2	1	2	7
Long	22	4-11	0-3	0-1	5	0	2	8
Holman	36	0-7	0-3	1-3	2	0	1	1
Chan	21	1-6	0-3	4-4	2	2	1	6
Verhoff	9	0-3	0-1	0-0	0	0	0	0
Wilson	16	3-7	1-2	0-2	1	0	0	7
Luckett	28	3-14	0-0	0-0	9	0	4	6
Armstrong	18	2-4	0-0	0-0	3	0	4	4
Ramsey	4	0-1	0-0	0-0	0	0	1	0
Team					3			
Totals	200	17-63	1-13	6-11	32	3	19	41

Notre Dame 48 46 - 94 Central Michigan 19 22 - 41

FG Pct: Notre Dame 55.9, Central Michigan 27.0. 3-PT FG Pct: Notre Dame 33.3, Central Michigan 7.7. FT Pct: Notre Dame 73.7, Central Michigan 54.5. Turnovers: Notre Dame 15, Central Michigan 22. Blocked Shots: Notre Dame 8 (Peters 3), Central Michigan 2. Steals: Notre Dame 10 (Schrader 3), Central Michigan 3. Attendance: 771.

NOTES: The 53-point win was the largest for Notre Dame since March 4, 2001, when the Irish defeated Georgetown, 89-33 in a BIG EAST Conference Championship quarterfinal at Storrs, Conn. ... the winning margin also is the second-largest ever recorded by a Notre Dame squad on an opponent's floor — largest of the 21-year Muffet McGraw era — and exceeded only by an 84-27 win at Valparaiso on Jan. 21, 1982 ... the Irish posted their highest point total in a true road game since Jan. 30, 1998, when they posted a 97-59 win at Providence ... Notre Dame had six double-figure scorers in a game for the first time since Nov. 12, 2004, when the Irish also had six double-digit producers against Illinois State in the first round of the Preseason WNIT at the Joyce Center ... Notre Dame shot a blistering .559 from the field, its best field goal percentage since Jan. 4, 2006, when the Irish shot an even 56 percent in a 66-63 loss at St. John's ... Notre Dame held an opposing team without a single double-digit scorer for the first time since Jan. 2, 2005, when the Irish defeated Seton Hall, 54-33 at the Joyce Center (SHU's leading scorer that night was Heta Korpivaara with seven points)... Notre Dame allowed only 41 points, its best defensive effort since March 1, 2005 (a 41-35 win at Seton Hall)... CMU's 19 first-half points matched last year's season-low by a Notre Dame opponent, established by Prairie View A&M on Dec. 28, 2006 at the yce Center ... the Irish picked up their 15th consecutive win over a Mid-American Conference opponent, a streak that dates back to 1995 ... Notre Dame continued an impressive run of balanced production, as freshman forward Becca Bruszewski became the sixth different player (counting both exhibitions) to lead the team in scoring this season; what's more, sophomore guard Ashley Barlow became the fifth different Irish player to lead the squad in rebounding (only freshman forward Devereaux Peters has had multiple team-high rebounding nights vs. Hillsdale and Western Kentucky) ... Barlow's 11 rebounds were a career high, one more than her previous best that she vs. California on March 18, 2007 in the first round of the NCAA Tournament) ... Barlow's double-double was the second of her career, following a 19-point, 10-rebound effort in an overtime win s. Bowling Green on Nov. 13, 2006 at the Joyce Center ... senior guard Tulyah Gaines knocked down her first career three-pointer guard tright claims knocked down his career inter built and at Central Michigan ... in each of Notre Dame's three wins this season, the Irish have not trailed for a single second, and have been tied for a total of 22 seconds after the first basket has been scored (3-3 vs. WKU on Nov. 13).



#23/24 Notre Dame 88, Boston College 58 November 24, 2007 Joyce Center (Notre Dame, Ind.)

Boston College (58)

Player	min	fg-a	3fg-a	ft-a	reb	ast	pf	tp
Miles	12	2-4	1-1	0-0	1	2	1	5
Swords	34	3-7	0-0	5-6	9	1	4	11
Brown	29	3-9	0-3	2-2	4	1	4	8
Thoman	13	1-2	0-0	0-0	1	1	3	2
Picco	25	1-4	0-2	0-0	0	2	0	2
Jones	10	0-0	0-0	0-0	1	2	1	0
Pratt	4	0-1	0-1	0-0	1	0	0	0
Kentish	2	0-0	0-0	0-0	0	0	0	0
Rusin	19	2-4	0-0	1-2	3	0	1	5
Johnson	26	0-5	0-1	7-8	3	3	4	7
Whitehurst	2	0-0	0-0	0-0	1	0	1	0
Murphy	22	7-12	0-0	4-4	10	1	4	18
Wilson	2	0-0	0-0	0-0	0	0	0	0
Team					6			
Totals	200	19-48	1-8	19-22	40	13	23	58

Notre Dame (88)

NOUE Dail								
Player	min	fg-a	3fg-a	ft-a	reb	ast	pf	tp
D'Amico	14	2-4	0-0	0-0	4	1	1	4
Gaines	24	3-5	0-0	0-0	0	3	3	6
Allen	29	5-12	0-2	5-6	1	8	1	15
Barlow	24	4-9	1-3	4-4	7	3	2	13
Schrader	28	7-12	0-0	2-6	8	1	1	16
Tsipis	3	0-0	0-0	0-0	0	0	0	0
Peters	18	2-4	0-0	0-0	2	3	3	4
Mallory	14	4-10	2-6	3-4	1	0	1	13
Lechlitner	22	1-6	0-2	0-0	3	1	0	2
Bruszewski	11	4-5	0-0	2-5	5	0	3	10
Williamson	13	2-6	0-0	1-2	5	0	3	5
Team					1			
Totals	200	34-73	3-13	17-27	37	20	18	88

Boston College 30 28 - 58 Notre Dame 46 42 - 88

FG Pct: Boston College 39.6, Notre Dame 46.6. 3-PT FG Pct: Boston College 12.5, Notre Dame 23.1. FT Pct: Boston College 86.4, Notre Dame 63.0. Turnovers: Boston College 33, Notre Dame 13. Blocked Shots: Boston College 2, Notre Dame 2. Steals: Boston College 5 (Brown 2), Notre Dame 21 (Allen 5). Attendance: 5,960.

NOTES: Notre Dame posts its largest win in the 16-game series with Boston College, topping an 80-51 victory on Jan. 6, 1996 ... the Irish improve to 11-5 all-time against the Eagles, including an 8-0 record at the Joyce Center ... Notre Dame has yet to trail in any of its four wins this season, three of which have come by 30+points (and ND had a 32-point lead midway through the second half of its 78-59 win over Western Kentucky on Nov. 13) ... the Irish now are 19-1 (.950) at home against current ACC members in the Muffet McGraw era (1987-present) ... Notre Dame had five double-figure scorers for the second consecutive game ... the Irish forced a season-high 33 turnovers, their best effort since Feb. 25, 2004, when they caused 37 turnovers in a 93-58 home win over #21/19 Miami (Fla.) ... Notre Dame had a season-high 21 steals, the most thefts for the Irish in a game since Dec. 13, 1997, when they had 22 steals in a 73-50 win over South Florida at the Joyce Center (school record is 29, set twice and most recently on Jan. 31, 1992 at Saint Louis) ... Notre Dame has not committed more than 15 turnovers in a game this season and has had a positive assist-to-turnover ratio in four of five games (only blemish was Nov. 13 vs. WKU) ... since Maryland made 12-of-20 three-pointres in Notre Dame's only loss on Nov. 16, the Irish have held their last two opponents (Central Michigan and Boston College) to a combined 2-of-21 (.095) from beyond the arc ... junior guard Lindsay Schrader became the first Irish player this season to lead the team in scoring more than once — Notre Dame had seen four different players lead it in scoring in its first four games ... senior guard Charel Allen moved into 19th place on the Irish all-time scoring list with 1,114 points, passing Danielle Green (1,106 from 1995-2000), who happened to be in attendance at the BC game ... Allen also recorded a career-high eight assists, two more than her previous best that she set twice (most recently at Villanova on Feb. 13, 2007) ... in addition, Allen tied her career high with five steals, a mark she's set three times previously (most recently at Marquette on Jan. 23, 2007) ... freshman guard Brittany Mallory scored a season-high 13 points, becoming the ninth different Notre Dame player to score in double digits this season.



#22/23 Notre Dame 93, Canisius 47 November 27, 2007 Joyce Center (Notre Dame, Ind.)

Canisius (47)

Player	min	fg-a	3fg-a	ft-a	reb	ast	pf	tp
Williams	20	1-3	0-0	1-2	7	1	3	3
Buetow	31	4-7	0-0	2-2	3	1	3	10
Russell	30	1-9	1-4	4-4	3	1	3	7
Cavo	32	3-8	2-3	2-2	2	0	0	10
Lucas	29	1-6	1-4	0-1	1	1	2	3
Drysdale	23	2-4	1-2	1-3	4	2	4	6
Mullins	16	3-5	0-1	1-2	2	3	3	7
Radke	12	0-2	0-0	0-0	1	0	1	0
Milligan	7	0-0	0-0	1-3	1	1	1	1
Team					4			
Totals	200	15-44	5-14	12-19	28	10	20	47

Notre Dame (93)

Notre Dame

Dui	,	-,						
Player	min	fg-a	3fg-a	ft-a	reb	ast	pf	tp
D'Amico	9	1-4	0-0	0-0	3	0	3	2
Gaines	19	2-2	0-0	0-2	2	2	4	4
Allen	21	7-10	1-1	2-2	5	3	0	17
Barlow	24	5-9	2-4	6-6	7	6	2	18
Schrader	24	5-10	0-1	0-2	6	4	0	10
Tsipis	5	0-0	0-0	2-2	2	1	0	2
Peters	27	5-10	0-0	2-3	6	2	3	12
Mallory	22	4-12	2-6	0-1	6	3	2	10
Lechlitner	19	3-6	1-3	0-0	0	2	2	7
Bruszewski	18	3-5	0-0	0-0	3	1	1	6
Williamson	12	2-4	0-0	1-3	3	1	2	5
Team					3			
Totals	200	37-72	6-15	13-21	46	25	19	93
Canisius		22 25	_	47				

FG Pct: Canisius 34.1, Notre Dame 51.4. 3-PT FG Pct: Canisius 35.7, Notre Dame 40.0. FT Pct: Canisius 63.2, Notre Dame 61.9. Turnovers: Canisius 29, Notre Dame 16.BlockedShots: Canisius 2, Notre Dame 4 (Peters 3). Steals: Canisius 7 (Cavo, Lucas 2), Notre Dame 16 (Barlow 4). Attendance: 5,593.

49

NOTES: Notre Dame has won three consecutive games by at least 30 points for the first time since Jan. 20-30, 1999, when the Irish strung together four such victories against Seton Hall (87-47), St. John's (99-60), Syracuse (94-61) and Providence (97-59)... Notre Dame also posted its third consecutive game with at least 88 points, the first time that's happened since the last three games of that aforementioned series from Jan. 23-30, 1999 ... the Irish had five double-figure scorers for the third consecutive game, the first time they've done that since at least the 1989-90 season (further research pending) ... for the third time in six games this season, all 11 Notre Dame players on the roster scored points (also vs. Miami-Ohio and Central Michigan) ... the Irish forced at least 25 turnovers for the third time this season (also Western Kentucky and Boston College) ... Notre Dame registered doubledigit steals for the third consecutive game and fourth time this season — in the past three games, the Irish are averaging 15.7 steals per game ... Notre Dame knocked down a season-high six three-pointers on a season-best 400 three-point percentage ... the Irish shot better than 50 percent for the third time this season (also Miami-Ohio and Central Michigan) ... Notre Dame has limited its last three opponents to an average of 48.7 points per game and a .200 three-point percentage (7-of-35) ... the Irish now are 22-0 all-time at home (41-3 overall) against New York schools ... Notre Dame has won 16 of its last 17 games (11 in a row) vs. first-time opponents, including a perfect 9-0 record at home in that time (2000-01 to present) ... senior guard Charel Allen scored a season-high 17 points ... senior guard Charel Note in the first round of the NCAA Tournament on March 18, 2007) ... junior guard Lindsay Schrader tied her career high with four assists, the fifth time she's had that total (most recently at Cincinnation Feb. 25, 2006) ... freshman forward Devereaux Peters tied her season high with 12 points and blocked at lea







#22/23 Notre Dame 77, Michigan 46 December 2, 2007 Joyce Center (Notre Dame, Ind.)

Michigan (46)

Player	min	fg-a	3fg-a	ft-a	reb	ast	pf	tp
Walker	31	0-6	0-2	5-6	5	0	0	5
Phillips	16	3-6	0-1	3-4	8	3	5	9
Clement	40	1-6	1-4	2-2	2	2	2	5
Minnfield	36	2-5	2-2	3-4	6	3	2	9
Cooper	39	4-10	2-7	1-2	8	0	2	11
Skrba	10	0-1	0-0	3-4	1	0	2	3
Benson	24	2-10	0-6	0-0	0	0	0	4
Queen	4	0-0	0-0	0-1	0	0	0	0
Team					0			
Totals	200	12-44	5-22	17-23	30	8	13	46

Notre Dame (77)

	(٠,						
Player	min	fg-a	3fg-a	ft-a	reb	ast	pf	tp
D'Amico	19	3-6	0-0	0-0	4	0	1	6
Gaines	21	6-7	1-1	2-2	3	4	2	15
Allen	28	8-11	1-1	2-2	7	5	1	19
Barlow	27	1-5	0-2	2-2	3	3	4	4
Schrader	25	5-11	0-0	1-2	3	1	0	11
Tsipis	4	1-1	1-1	0-0	0	0	1	3
Peters	15	5-6	0-0	0-0	4	1	4	10
Mallory	19	3-10	1-6	0-0	0	1	4	7
Lechlitner	21	0-2	0-1	0-0	3	4	1	0
Bruszewski	11	0-1	0-0	0-0	2	0	1	0
Williamson	10	1-2	0-0	0-0	1	0	2	2
Team					6			
Totals	200	33-62	4-12	7-8	36	19	21	77
Michigan		40 00		16				

Michigan 18 28 — 46 Notre Dame 33 44 — 77

FG Pct: Michigan 27.3, Notre Dame 53.2. 3-PT FG Pct: Michigan 22.7, Notre Dame 33.3. FT Pct: Michigan 73.9, Notre Dame 87.5. Turnovers: Michigan 22, Notre Dame 11. Blocked Shots: Michigan 1, Notre Dame 1. Steals: Michigan 5 (Cooper 4), Notre Dame 13 (Gaines, Peters 3). Attendance: 10,825.

NOTES: Notre Dame posted its fourth consecutive 30-point win, matching its string from Jan. 20-30, 1999 ... the Irish have allowed more than 60 points in a game just once this season, and have held three of their last four opponents (and four of seven this year) to 50 points or less ... Notre Dame just missed having five double-digit scorers for the fourth consecutive game; however, the Irish have had at least three score in double figures in all seven contests and at least four do so on four occasions ... Notre Dame registered double-digit steals for the fourth consecutive game and fifth time this year ... the Irish have been shooting lights out in their last four games, topping 50 percent in three of those outings and posting a combined .516 (142-of-275) from the floor ... the Irish also logged a positive assist-to-turnover ratio for the sixth time in seven games this year and raised their season A/TO ratio to 1.52 (129 assists, 85 turnovers) ... Notre Dame matches its longest series winning streak against Michigan (three) and has taken five of the past six against the Wolverines, opening up a 9-6 series lead on UM ... the 31-point margin just missed being the largest for the Irish in the series, topped only by an 88-54 victory on March 19, 2001 in the second round of the NCAA Tournament at the Joyce Center ... Notre Dame also picks up its eighth win in the past 12 games against the Big Ten Conference ... the Irish hald Michigan to an opponent season-low 18 points in a half (previous low was 19 by Central Michigan in the first half on Nov. 20) ... in its six victories this season, Notre Dame has not trailed by more than three points at any time, with the early 5-2 deficit vs. Michigan (18:10, 1st half) representing the furthest the Irish have trailed in a win ... senior guards Charel Allen and Tulyah Gaines registered season-high point totals (19 for Allen, 15 for Gaines) ... Allen is shooting 15-for-21 (.714) from the floor in the past two games ... Allen also moved into a tie for 18th place on the Irish car

pulling even with former teammate Courtney LaVere (2002-06) ... Gaines is connecting at a .727 clip (16-of-22) from the field in her last four games, and knocked down her second career three-pointer vs. Michigan ... senior walk-on guard Amanda Tsipis canned her first career triple against the Wolverines and tied her career high with three points ... the Joyce Center crowd of 10,825 was the fourth-largest in program history, as well as the fourth of 10,000+ fans in school annals.



#16/20 Notre Dame 86, Bowling Green 84 (OT) December 5, 2007 Anderson Arena (Bowling Green, Ohio)

Notre Dame (86)

Player	min	fg-a	3fg-a	ft-a	reb	ast	pf	tp
D'Amico	6	1-2	0-0	0-0	0	0	1	2
Gaines	20	1-4	0-0	1-2	2	6	4	3
Allen	38	6-13	1-2	4-4	7	2	3	17
Barlow	25	4-9	0-1	2-3	3	2	5	10
Schrader	40-	7-13	0-0	3-4	12	1	1	17
Peters	31	6-11	0-0	2-3	4	0	4	14
Mallory	23	3-7	2-5	4-4	3	0	1	12
Lechlitner	30	2-8	1-4	4-6	1	4	1	9
Bruszewski	6	0-0	0-0	0-0	1	0	1	0
Williamson	6	1-1	0-0	0-0	1	0	0	2
Team					3			
Totals	225	31-68	4-12	20-26	37	15	21	86

Bowling Green (84)

bowling Green (64)								
Player	min	fg-a	3fg-a	ft-a	reb	ast	pf	tp
Murdaugh	29	5-10	0-0	4-4	5	1	4	14
Breske	43	3-9	0-0	4-4	7	2	1	10
Prochaska	24	6-7	5-5	1-1	6	2	5	18
Goldsberry	34	1-4	0-1	4-4	3	4	3	6
Achter	41	6-11	1-2	7-9	4	7	3	20
Pontius	12	2-4	2-3	3-4	1	1	0	9
Taylor	10	1-3	0-2	0-0	0	1	0	2
Albert	6	0-0	0-0	0-0	0	0	0	0
Uhl	4	0-1	0-1	0-0	2	0	1	0
Clapper	14	2-4	1-3	0-0	2	0	1	5
Bugher	8	0-2	0-1	0-0	1	0	0	0
Team					1			
Totals	225	26-55	9-18	23-26	32	18	18	84

Notre Dame 39 35 12 - 86 Bowling Green 37 37 10 - 84

FG Pct: Notre Dame 45.6, Bowling Green 47.3. 3-PT FG Pct: Notre Dame 33.3, Bowling Green 50.0. FT Pct: Notre Dame 76.9, Bowling Green 88.5. Turnovers: Notre Dame 11, Bowling Green 15. Blocked Shots: Notre Dame 6 (Peters 4), Bowling Green 2 (Breske 2). Steals: Notre Dame 10 (Peters 3), Bowling Green 4 (Achter 2). Technical Fouls: Allen (ND), BG bench. Attendance: 2,228.

NOTES: Notre Dame and Bowling Green go to overtime for the second consecutive year, following last season's 85-81 Irish win at the Joyce Center (also the last ND win in OT) ... Notre Dame now has had at least one overtime game in each of the past five seasons (2003-04 to present)... the Irish move back above the .500 mark in overtime games during their 31-year history, improving to 15-14 (.517) when playing bonus basketball; Notre Dame also is now 6-6 all-time in true road OT games and wins its first overtime game away from the Joyce Center since Feb. 25, 2006 (frontically also in the state of Ohio — 75-66 at Cincinnatt) ... Bowling Green becomes the seventh Notre Dame opponent to play multiple overtime games against the Irish and just the second that Notre Dame has defeated in OT more than once ... senior guard Chare Allen's jumper with 00.8 seconds left was the first game-winning last-second shot for Notre Dame since Jan. 10, 2006, when Megan Duffy converted an off-handed layup at the horn in overtime to defeat Marquette, 67-65 at the Joyce Center ... Notre Dame now is 4-0 all-time against Bowling Green and has scored at least 85 points in each game against the Falcons ... the Irish also snapped Bowling Green's 13-game home non-conference winning streak, which dated back to the 2003-04 season ... the Irish pick up their 16th consecutive win against a current Mid-American Conference school, dating back to March 10, 1995 when Notre Dame dropped an 87-64 decision at Northern Illinois in the semifinals of the Midwestern Collegiate Conference Tournament ... Notre Dame handed head coach Muffet McGraw a nice birthday present, improving to 4-1 on Dec. 5 since McGraw arrived in South Bend 21 seasons ago ... the Irish had five double-figure scorers for the fourth time in the past five games ... Allen moved into sole possession of 18th place on the Notre Dame career scoring list with 1,167 points, breaking a tie with former teammate Courtney LaVere (1,150 from 2002-06) ... junior guard Lindsay Schrader notched her third career double-double and first since Dec. 17, 2005, when she had 10 points and 10 rebounds against Arkansas State in the opening round of the Duel in the Desert at Las Vegas ... freshman forward Devereaux Peters tossed in a season-high 14 points, cracking double figures for the third consecutive game, and she blocked four shots (her fourth game this year with three or more rejections) ... freshman guard Brittany Mallory had 10 of her 12 points in the first half and scored in double figures for the third time in four games ... senior guard Tulyah Gaines dished out a season-high six assists without a single turnover despite dodging foul trouble much of the night.



#16/20 Notre Dame 61, Purdue 48 December 8, 2007 Mackey Arena (West Lafayette, Ind.)

Notre Dame (61)

Player	min	fg-a	3fg-a	ft-a	reb	ast	pf	tp
D'Amico	13	1-2	0-0	0-0	1	0	0	2
Gaines	28	3-7	0-0	0-1	1	1	1	6
Allen	32	5-13	0-3	0-0	8	6	2	10
Barlow	34	6-11	3-6	7-7	3	2	2	22
Schrader	29	3-8	0-0	2-2	10	1	0	8
Tsipis	1	0-0	0-0	0-0	0	0	0	0
Peters	15	2-5	0-0	1-1	6	0	3	5
Mallory	11	0-3	0-3	0-0	1	4	0	0
Lechlitner	17	2-4	0-0	0-0	0	1	1	4
Bruszewski	16	2-2	0-0	0-0	2	0	2	4
Williamson	4	0-0	0-0	0-2	0	0	0	0
Team					4			
Totals	200	24-55	3-12	10-13	36	15	11	61

Purdue (48)

	-,							
Player	min	fg-a	3fg-a	ft-a	reb	ast	pf	tp
Bogdanova	30	3-8	1-4	3-4	3	2	1	10
Freeman	40	1-9	1-3	2-4	11	1	2	5
France	33	5-9	1-2	0-0	2	1	2	11
Campbell	36	5-13	0-0	3-3	7	3	2	13
Malone	39	2-10	1-4	0-0	3	4	3	5
Mioton	4	0-2	0-0	0-0	1	0	2	0
Clark	1	0-0	0-0	0-0	0	0	0	0
Dildine	3	0-1	0-0	0-0	1	0	0	0
Woods	14	2-7	0-1	0-0	4	1	0	4
Team					7			
Totals	200	18-59	4-14	8-11	39	12	12	48

Notre Dame 20 41 - 61 Purdue 25 23 - 48

FG Pct: Notre Dame 43.6, Purdue 30.5. 3-PT FG Pct: Notre Dame 25.0, Purdue 28.6. FT Pct: Notre Dame 76.9, Purdue 72.7. Turnovers: Notre Dame 18, Purdue 22. Blocked Shots: Notre Dame 1, Purdue 7 (Campbell 6). Steals: Notre Dame 16 (Barlow 5), Purdue 12 (Campbell, Freeman, Malone 3). Attendance: 9,533.

NOTES: Notre Dame picks up its first win in 10 career visits to Purdue's Mackey Arena; Illinois' Assembly Hall and LSU's Pete Maravich Assembly Center are the only current arenas where the Irish have never won (minimum of two games played) ... the Irish stretch their winning streak to six games, matching their longest success runs in the past two seasons (six wins to open the 2005-06 season; six wins from Feb. 4-21, 2007) ... Notre Dame posts back-to-back series wins over Purdue for the second time 21-game rivalry, duplicating the feat it originally pulled off during the 2000-01 national championship season (regular season and NCAA title game wins) ... for the second consecutive meeting, the Irish held the Boilermakers to their lowest offensive output in the series, trumping last year's 67-58 win with this season's 61-48 conquest ... Notre Dame earns its ninth win in the past 13 games against Big Ten Conference schools and sweeps a pair from that league this season (also defeated Michigan, 77-46 on Dec. 2 at the Joyce Center) ... the Irish now have held seven of their nine opponents to fewer than 60 points (five to 50 or less) ... Notre Dame now has won nine of its last 12 games against in-state opponents ... for the second time all season (first since WKU on Nov. 13), Notre Dame had a negative assist/turnover ratio with 15 assists and a season-high 18 turnovers ... the Irish trailed at halftime for only the second time this year (also 38-32 at #3 Maryland on Nov. 16) ... Notre Dame was held to a season-low 20 points in the first half ... the Irish registered double-digit steals for the sixth consecutive game and seventh time this year ... Notre Dame played the 900th game in program history, improving to 621-279 (.690) in less than 31 seasons ... sophomore guard Ashley Barlow scored a career-high 22 points, one more than her previous best that she set on two occasions (most recently at DePaul on Feb. 26, 2007) ... Barlow's 22 points also were the most by an Irish 20, 2007 ... Barlows 22 points also were the most by an insti-player this season ... in addition, Barlow's five steals were one shy of her career high, set against Western Michigan on Nov. 19, 2006 ... junior guard Lindsay Schrader posted her second consecutive double-digit rebounding night after a 12-board effort three days earlier at Bowling Green ... freshman guard Brittany Mallory dished out a season-high four assists, one more than her previous best against Canisius on Nov. 27.





2007-08 Notre Dame Women's Basketball Box Scores

#17 Notre Dame 94, Valparaiso 56 December 12, 2007 Joyce Center (Notre Dame, Ind.)

Valparaiso	(56)							
Player	min	fg-a	3fg-a	ft-a	reb	ast	pf	tp
Litka	27	6-9	3-5	2-2	5	0	2	17
Ott	25	2-3	1-2	1-1	0	0	3	6
Emig	19	2-4	0-0	0-0	0	0	2	4
Kulaga	26	3-9	0-1	3-4	3	7	0	9
Hochstetler, La	a. 15	1-3	0-0	1-1	1	0	4	3
Helenius	5	1-2	0-0	0-0	0	0	0	2
Ray	18	1-4	1-1	4-6	0	1	3	7
Hochstetler, Le	e. 14	0-0	0-0	0-0	0	0	0	0
Thomas	5	0-1	0-0	0-0	0	0	0	0
Peller	13	1-2	0-0	2-2	2	1	0	4
Farris	20	1-4	0-0	0-0	2	1	3	2
Varner	13	1-4	0-1	0-0	4	1	3	2
Team					5			
Totals	200	19-45	5-10	13-16	22	11	20	56

Notre	Dame	(94)
140116	Daille	いンマル

Player	min	fg-a	3fg-a	ft-a	reb	ast	pf	tp
D'Amico	14	3-4	0-0	1-2	5	0	0	7
Gaines	20	3-7	0-0	2-2	3	6	1	8
Allen	23	7-11	0-0	0-0	4	4	0	14
Barlow	22	8-12	3-4	0-0	5	1	1	19
Schrader	19	2-7	0-0	3-4	4	2	1	7
Tsipis	7	0-2	0-1	2-2	1	0	0	2
Peters	22	4-5	0-0	2-2	3	1	3	10
Mallory	24	2-6	0-3	6-6	3	1	2	10
Lechlitner	26	2-5	0-0	2-2	1	7	2	6
Bruszewski	13	2-2	0-0	1-2	2	0	4	5
Williamson	10	2-3	0-0	2-2	2	0	1	6
Team					3			
Totals	200	35-64	3-8	21-24	36	22	15	94
V-I		00 04						

Valparaiso Notre Dame

FG Pct: Valparaiso 42.2, Notre Dame 54.7. 3-PT FG Pct: Valparaiso 50.0, Notre Dame 37.5. **FT Pct:** Valparaiso 81.3, Notre Dame 87.5. **Turnovers:** Valparaiso 27, Notre Dame 13. **Blocked Shots:** Valparaiso 0, Notre Dame 7 (Peters 3). <u>Steals:</u> Valparaiso 9 (Peller 2), Notre Dame 11 (Mallory 4). <u>Attendance:</u> 5,791.

NOTES: The Irish are off to a 9-1 start (or better) for the third time in four seasons and the fifth time in school history; the only time Notre Dame began a season better than the current one was 2000-01, when the Irish opened with 23 consecutive victories ... Notre Dame posts its sixth 30-point win of the season (all at home) and tops the 90-point mark for the fourth time this year ... Notre Dame's current seven-game winning streak is its longest since a 10-game success string from Jan. 16-Feb. 15, 2005 ... in since a 10-game success string from Jan. 16-Feb. 15, 2005 ... in its six home wins this year, Notre Dame has not trailed by more than three points at any juncture (5-2 vs. Michigan with 18:10 left in the first half on Dec. 2) ... besides improving to 21-0 all-time against Valparaiso, the Irish scored the most points against the Crusaders in series history (previous: 93-60 on Dec. 19, 1987 at the Joyce Center) and posted their largest margin of victory over Valparaiso since Dec. 17, 1995 (90-44, also at home) ... Notre Dame moves to 101-14 (878) all-time against the current Horizon League alignment, including a 51-5 (911) record at the Joyce Center ... the Irish have won five in a row against in-state opponents since 54-51 home loss to Indiana on Dec. 3, 2006 ... Notre Dame had at least four double-digit scorers for the seventh time this year (7-0 record) ... the Irish saw all 11 players score for the fourth time this season ... Notre Dame shot at least 50 percent from the field for the fifth time in 10 games this year ... the Irish forced at least 25 the fifth time in 10 games this year ... the Irish forced at least 25 turnovers for the fourth time this year ... Valparaiso's 22 rebounds are the fewest by a Notre Dame opponent since Jan. 4, 2006, when St. John's had only 21 boards in a 66-63 upset win over the Irish in Queens, N.Y. ... coupling her second half at Purdue with the first half vs. Valparaiso, sophomore guard Ashley Barlow scored 34 points on 11-of-15 (.733) shooting with a .750 three-point percentage (6-of-8) ... senior guard Charel Allen rallied from an 0-for-4 shooting start by making her final seven shots of the night ... freshman forward Devereaux Peters not only tallied her fifth double-figure scoring game of the year (fourth in five games), but also blocked at least three shots for the fifth time this season freshman guard Brittany Mallory registered her fourth double-digit scoring night of the season and added a season-high four steals

for good measure (previous: three steals on three occasions, most recently at Purdue on Dec. 8).

#17 Notre Dame 66. IUPUI 47 December 21, 2007 IUPUI Gymnasium (Indianapolis, Ind.)

Motro	Dame	167

Player	min	fg-a	3fg-a	ft-a	reb	ast	pf	tp
D'Amico	12	1-1	0-0	0-0	1	0	1	2
Gaines	28	2-7	0-0	2-3	7	9	1	6
Allen	26	4-7	0-1	4-4	3	3	1	12
Barlow	30	2-5	0-2	0-0	6	3	3	4
Schrader	23	4-14	0-0	2-2	4	1	1	10
Tsipis	3	0-0	0-0	0-0	0	0	0	0
Peters	24	4-8	0-0	3-4	4	0	2	11
Mallory	20	4-9	0-1	1-1	3	0	1	9
Lechlitner	18	0-5	0-0	1-2	1	1	0	1
Bruszewski	7	0-1	0-0	3-4	1	0	1	3
Williamson	9	3-9	0-0	3-5	7	0	1	9
Team					5			
Totals	200	24-66	0-4	19-25	42	17	12	67

IUPUI (44)

101 01 (77)								
Player	min	fg-a	3fg-a	ft-a	reb	ast	pf	tp
Cann	39	7-15	0-0	1-5	14	5	4	15
Whitted	20	5-11	0-0	0-0	7	0	4	10
Cook	14	0-3	0-2	0-0	0	1	1	0
Conner	18	0-2	0-1	0-0	1	3	2	0
Cunningham	25	0-4	0-1	0-2	5	0	1	0
Bennett	3	1-2	0-1	0-0	1	0	0	2
Tate	26	2-5	0-1	0-0	3	0	1	4
Ransom	8	0-3	0-0	1-2	0	0	0	1
James	28	3-7	0-3	2-2	5	2	3	8
Stackhouse	19	2-5	0-1	0-0	1	0	3	4
Team					6			
Totals	200	20-57	0-10	4-11	43	11	19	44
Notre Dame	•	34 33 27 17		67 44				

FG Pct: Notre Dame 36.4, IUPUI 35.1. 3-PT FG Pct: Notre Dame 0.0, IUPUI 0.0. FT Pct: Notre Dame 76.0, IUPUI 36.4. Turnovers: Notre Dame 15, IUPUI 28. Blocked Shots: Notre Dame 6 (Peters 4), IUPUI 6 (Whitted 3). Steals: Notre Dame 16 (Allen 5), IUPUI 5 (Cunningham 3). Attendance: 703.

NOTES: Notre Dame is off to a 10-1 start for the third time in school history, matching its 11-game record in 2004-05 and one game back of its 11-0 debut in the 2000-01 national championship season ... the Irish reach the 10-win mark faster than any team in season ... the instreach the 10-will mark taster than any tearn in school history except the '04-05 club, which got its 10th victory two days earlier on Dec. 19 (the '00-01 squad also earned win #10 on Dec. 21) ... Notre Dame held an opponent to 50 points or fewer for the sixth time in 11 games this year ... the Irish limited IUPUI to an opponent-season-low 17 points in the second half, the fewer to piets by an Irish pompent in any half sizes Esb. 4. the fewest points by an Irish opponent in any half since Feb. 4, 2007, when West Virginia only managed 17 first-half points in a 77-67 ND win at the Joyce Center ... Notre Dame now has won 20 consecutive games coming off its final exam break, and wins its 12th consecutive contest going into the Christmas holiday ... for the fifth time this season (and second consecutive game), the Irish forced at least 25 opponent turnovers ... Notre Dame has registered double-digit steals in each game of its current win streak ... the Irish bench has outscored the opposition's reserves in every game this season, averaging nearly 33 points per night ... neither galfile this season, averaging hearity or points per inight... heart team made a three-point basket, the first time Notre Dame has played in such a game since Dec. 19, 1992 in a 55-48 Irish win at Loyola (Md.) ... senior guard Tulyah Gaines tied her career high with nine assists, matching the mark she set twice before (most recently at home against Syracuse on Jan. 20, 2007) ... senior guard Charel Allen tied her career high with five steals, a mark she's reached four times previously, including Nov. 24 vs. Boston College at the Joyce Center ... Allen also moved into 16th place on the Notre Dame career scoring list with 1,203 points, passing both Krissi Davis (1,194 points from 1987-91) and Heidi Bunek (1985-89) with her team-high 12 points at IUPUI; next up for Allen is Letitia Bowen, who scored 1,219 points from 1991-95 ... freshman forward Devereaux Peters scored in double figures for the fifth time in six games and also recorded at least three blocks for the sixth time this season ... sophomore center Erica Williamson scored a season-high nine points.

#16 Notre Dame 82, Saint Francis (Pa.) 39 December 29, 2007 Joyce Center (Notre Dame, Ind.)

Saint Francis (Pa.) (39)

Player	mın	tg-a	3tg-a	tt-a	reb	ast	pt	tp
Bollinger	32	1-5	0-0	3-4	7	0	2	5
Killian	20	0-3	0-0	0-0	5	1	1	0
Scott	38	2-8	0-0	0-0	2	2	0	4
Leach	31	3-6	1-2	0-0	1	3	1	7
Hodges	37	5-14	2-5	6-6	1	2	1	18
Daly	9	0-3	0-3	0-0	0	0	2	0
Donahoe	5	0-0	0-0	0-0	1	0	0	0
Smith	2	0-0	0-0	0-0	1	0	1	0
Robinson	26	2-6	0-0	1-2	5	0	4	5
Team					1			
Totals	200	13-45	3-10	10-12	24	8	12	39

Notre Dame (82)

Player	min	fg-a	3fg-a	ft-a	reb	ast	pf	tp
D'Amico	10	2-2	0-0	0-0	2	1	0	4
Gaines	23	3-6	0-1	0-0	1	5	0	6
Allen	22	4-8	0-0	0-0	5	2	0	8
Barlow	14	5-7	2-3	0-0	2	1	3	12
Schrader	22	4-8	0-0	0-0	3	5	1	8
Tsipis	7	1-2	0-0	0-0	2	0	0	2
Peters	25	5-7	0-0	0-2	8	4	1	10
Mallory	18	2-9	1-7	2-2	3	1	2	7
Lechlitner	27	3-9	0-1	0-0	3	4	3	6
Bruszewski	12	1-1	0-0	1-2	1	0	0	3
Williamson	20	6-9	0-0	4-6	8	0	2	16
Team					4			
Totals	200	36-68	3-12	7-12	42	23	12	82

Saint Francis (Pa.) 25 - 39 - 82 39 **Notre Dame** 42 40

FG Pct: Saint Francis (Pa.) 28.9, Notre Dame 52.9. 3-PT FG Pct: Saint Francis (Pa.) 30.0, Notre Dame 25.0. FI Pct: Saint Francis (Pa.) 83.3, Notre Dame 58.3. Turnovers: Saint Francis (Pa.) 24, Notre Dame 13. Blocked Shots: Saint Francis (Pa.) 24 (Notre Dame 6 (Williamson 3). Steals: Saint Francis (Pa.) 16 (Notre Dame 6 (Williamson 3). Steals: Saint Francis (Pa.) 16 (Notre Dame 6 (Williamson 3). (Pa.) 10 (Hodges 6), Notre Dame 8 (Allen, Schrader, Mallory 2). Attendance: 6,405.

NOTES: Notre Dame and Saint Francis were playing one another for the first time ever; the Irish are 17-1 (.944) against first-time opponents since the start of the 2000-01 season (10-0 at home),

including an active 12-game winning streak against new foes ... Notre Dame finished the month of December with a perfect 6-0 record, its first unblemished mark for an entire month since November 2005 (5-0) ... seven of the 11 Irish wins this year have come by 30+ points; that ties for the second-most 30-point wins in a single season by Notre Dame, matching the total of the 1998-99 squad (the school record for 30-point wins is 10, set by the 2000-01 club) ... the Irish have held 10 of their 12 opponents to fewer than 60 points, including seven to 50 points fewer ... Saint Francis scored only 14 second-half points, the fewest allowed by the Irish in a single half since Jan. 2, 2005, when Seton Hall also scored 14 points in the first half of a 54-When Seton Hair also scored 14 points in the first hair of a 34-33 Irish win at the Joyce Center ... the Red Flash scored only 39 points on the day, the fewest allowed by Notre Dame since March 1, 2005, when the Irish took a 41-35 win at Seton Hall ... Notre Dame has not trailed by more than three points at any

time during its seven home wins this season (5-2 vs. Michigan with 18:10 left in first half on Dec. 2) ... the Irish shot at least 50 percent from the field for the sixth time this year ... Notre Dame forced at least 20 opponent turnovers for the 10th time this year, with only (then) third-ranked Maryland and Bowling Green (15 apiece) avoiding the turnover bug against the Irish ... Notre Dame had at least three double-digit scorers for the 11th time in Dame had at least three double-digit scorers for the 11th time in 12 games (lone exception came Dec. 8 at Purdue when the Irish had two in double figures)... all 11 Irish players found the scoring column for the fifth time this season ... sophomore center Erica Williamson had a career-high 16 points, one more than her total almost exactly one year earlier vs. Prairie View A&M (Dec. 28, 2006 at the Joyce Center) ... Williamson added a season-high three blocks and was one rebound shy of her season-best in that extensive views of the season of t category (nine vs. Miami-Ohio on Nov. 9) ... freshman forward Devereaux Peters matched her season high with eight rebounds, a mark she set in each of the first two games of her career (vs. Miami-Ohio and Western Kentucky); Peters also dished out a season-high four assists, one more than her total vs. Boston College on Nov. 24 ... junior guard Lindsay Schrader handed out a career-high five assists after logging four assists in a game on five prior occasions (most recently on Nov. 27 vs. Canisius) ... senior guard Tulyah Gaines recorded at least five assists for the third consecutive game and has a 4.0 assist/turnover ratio in that time (20 assists, five turnovers).





13

#14 Notre Dame 84, Richmond 59 January 2, 2008 Robins Center (Richmond, Va.)

Notre Dame (84)									
Player	min	fg-a	3fg-a	ft-a	reb	ast	pf	tp	
D'Amico	11	2-6	0-0	0-0	4	0	3	4	
Gaines	28	1-7	0-0	2-2	1	1	2	4	
Allen	31	8-15	0-1	2-2	6	1	1	18	
Barlow	27	5-9	0-2	6-8	3	0	2	16	
Schrader	28	3-7	0-0	1-2	10	4	2	7	
Tsipis	3	0-0	0-0	0-0	0	1	0	0	
Peters	21	2-3	0-0	8-10	3	0	4	12	
Lechlitner	23	1-3	1-2	1-2	1	2	1	4	
Bruszewski	11	2-4	0-0	3-4	2	0	2	7	
Williamson	17	4-8	0-0	4-6	6	0	4	12	
Team					4				
Totals	200	28-62	1-5	27-36	40	9	21	84	

	. (=0)							
Richmond Player	1 (59) min	fg-a	3fg-a	ft-a	reb	ast	pf	tp
Holzer	21	1-5	0-0	3-4	8	2	1	5
Campion	34	5-11	0-0	5-6	6	2	2	15
Powell	33	2-3	0-1	2-2	1	3	3	6
Shells	28	3-10	2-5	1-2	2	3	3	9
McKnight	31	6-10	2-2	1-1	3	0	3	15
Thomas	6	0-0	0-0	0-2	1	0	0	0
Bell	20	2-3	1-2	0-0	1	0	4	5
Zygaite	5	0-2	0-0	0-2	0	0	1	0
Flynn	8	1-1	0-0	1-3	3	0	3	3
Goring	14	0-3	0-1	1-2	4	0	3	1
Team					2			
Totals	200	20-48	5-11	14-24	31	10	23	59
Notre Dame		40 44 30 29		84 59				

FG Pct: Notre Dame 45.2, Richmond 41.7. 3-PT FG Pct: Notre Dame 20.0, Richmond 45.5. FT Pct: Notre Dame 75.0, Richmond 45.8.3. Turnovers: Notre Dame 13, Richmond 28. Blocked Shots: Notre Dame 6 (D'Amico, Williamson 2), Richmond 4 (Flynn 2). Steals: Notre Dame 18 (Barlow 6), Richmond 4. Attendance: 1.136.

NOTES: Notre Dame improves to 3-0 all-time against Richmond, chalking up its largest margin of victory in the abbreviated series ... the Irish also earn their 11th consecutive win against the current Atlantic 10 Conference alignment ... with its current 10-game winning streak, Notre Dame now has strung together the 10th double-digit win streak in school history and first since a similar 10-game run from Jan. 16-Feb. 15, 2005 ... the Irish also won their fifth consecutive road game, which ironically also occurred during the aforementioned 2005 winning streak (Jan. 19-Feb. 15) ... Notre Dame's 12-1 start ties for the second-best 13-game debut in school history, equalling the 2004-05 club and trailing only the 2000-01 squad (13-0) ... the Irish now have held 11 of 13 opponents to fewer than 60 points ... the Richmond game marked just the third time all season Notre Dame did not have a positive assist-to-turnover ratio (nine assists and 13 turnovers) Notre Dame forced at least 20 opponent turnovers for the 11th time this season, coming up with at least 25 takeaways for the sixth time (third in four games) ... the 18 steals were the second-most for the Irish this season, behind the 21-steal effort vs. Boston College on Nov. 24 ... Notre Dame went 27-of-36 at 1.0007 vs. Boston College on Nov. 24 ... Notre Dame went 27-of-36 at the foul line, its highest totals from the stripe since Feb. 17, 2007 at Providence (28-of-36) ... the Irish had 21 offensive rebounds at Richmond, tying their second-best mark of the year (vs. Canisius on Nov. 27) and trailing only their 22 offensive boards vs. Boston College on Nov. 24 ... Notre Dame fielded at least three double-digit scorers for the 12th time in 13 games this season, with eight of those game featuring at least four in double figures the case at Richmond's senior quard Charal Allen (as was the case at Richmond) ... senior guard Charel Allen moved into 15th place on the Notre Dame career scoring list with 1,229 points, passing Letitia Bowen (1,219 from 1991-95); next up in Mary Beth Schueth with 1,233 points from 1981-85 ... sophomore guard Ashley Barlow tied her career high with six steals, matching her total from a Nov. 19, 2006 win over Western Michigan at the Joyce Center ... junior guard Lindsay Schrader notched her third double-digit rebounding night of the season and sixth of her career ... senior guard Tulyah Gaines tied her career high with five steals, a mark she originally set on Dec. 16, 2006 against IUPUI at the Joyce Center ... freshman forward Devereaux Peters scored in double figures for the seventh time

in eight games and also tallied a season-high three steals for the fifth time this year (most recently at Bowling Green on Dec. 5) ... sophomore center Erica Williamson scored in double figures for the second consecutive game and eighth time in her career ... freshman guard Brittany Mallory was a late scratch from the Richmond game after experiencing flu-like symptoms.

П			1
2	Н		
4		L	
U			

#3 Tennessee 87, #14 Notre Dame 63 January 5, 2008 Joyce Center (Notre Dame, Ind.)

Tennessee	e (87)							
Player	min	fg-a	3fg-a	ft-a	reb	ast	pf	tp
Parker	31	9-14	0-0	2-3	8	4	1	20
Anosike	20	5-10	0-0	3-3	9	2	3	13
Bobbitt	30	2-6	2-4	0-0	1	6	1	6
Bjorklund	26	7-11	7-9	0-0	3	1	2	21
Hornbuckle	30	4-6	2-2	0-0	3	4	1	10
Smallbone	14	0-2	0-2	2-2	2	2	1	2
Baugh	12	1-5	0-0	0-0	2	1	1	2
Auguste	19	4-7	0-1	1-1	7	2	1	9
Fuller	18	1-5	0-2	2-2	3	1	1	4
Team					1			
Totals	200	33-66	11-20	10-11	39	23	12	87

Notre Dame (63)								
Player	min	fg-a	3fg-a	ft-a	reb	ast	pf	tp
D'Amico	4	0-0	0-0	0-0	0	0	0	Ō
Gaines	20	2-7	0-0	0-0	1	3	3	4
Allen	32	7-13	1-1	2-3	4	2	3	17
Barlow	26	3-9	0-2	2-5	5	3	0	8
Schrader	25	3-7	0-0	1-1	0	2	0	7
Peters	24	5-10	0-0	0-0	8	0	5	10
Mallory	8	1-5	0-1	0-0	1	1	0	2
Lechlitner	23	3-7	0-1	0-0	1	3	0	6
Bruszewski	24	2-3	0-0	0-0	7	1	1	4
Williamson	14	1-3	0-0	3-4	4	0	2	5
Team					4			
Totals	200	27-64	1-5	8-13	35	15	14	63
Tennessee		41 46		37				

FG Pct: Tennessee 50.0, Notre Dame 42.2. 3-PT FG Pct: Tennessee 55.0, Notre Dame 20.0. FT Pct: Tennessee 90.9, Notre Dame 61.5. Turnovers: Tennessee 14, Notre Dame 16. Blocked Shots: Tennessee 4 (Parker 2), Notre Dame 3. Steals: Tennessee 10 (Parker, Bobbitt 3), Notre Dame 10 (Gaines 3). Attendance: 11,418 (capacity).

NOTES: Notre Dame falls to 0-19 all-time against Tennessee, the only opponent the Irish have played a minimum of six times and never defeated ... both of Notre Dame's losses this season have come to the third-ranked team in the country (also 75-59 at Maryland on Nov. 16) ... Notre Dame allowed a season-high 87 points, three more than Bowling Green scored in an 86-84 Irish overtime win on Dec. 5 ... for only the second time all season, Notre Dame failed to place three players in double figures, after also doing so at Purdue on Dec. 8 ... Notre Dame's bench continues to be one of its strengths, as the Irish reserves outscored their Tennessee counterparts, 27-17; Notre Dame has held a bench scoring edge in all 14 games this season, with the Irish second unit averaging 33 points per game and outscoring the opposition's bench by more than 19 points per game ... freshman forward Devereaux Peters scored in double figures for the eighth time in nine games and tied her season high with eight rebounds, a mark she'd hit three times before (most recently on Dec. 29 vs. Saint Francis-Pa) ... freshman forward Beca Bruszewski tied her season high with seven rebounds, having also grabbed seven boards at Maryland on Nov. 16 ... senior guard Charel Allen moved into 14th place on the Notre Dame all-time scoring list with 1,246 points, passing Mary Beth Schueth, who scored 1,233 points from 1981-85; next up for Allen is former teammate Megan Duffy, who collected 1,290 points from 2002-06 ... Notre Dame wore its alternate home uniforms (white with green trim) for the first time this season and fourth time since their inception last year; the Irish are 2-2 when wearing the alternate uniforms, with all four games coming against ranked opponents (wins vs. No. 10/9 Purdue and No. 17/16 Louisville, loss vs. No. 21/22 Rutgers last year) ... the Tennessee game was sold out, marking the fourth Joyce Center capacity crowd of 11,418 fans for a women's basketball game in school history and first since Dec. 31, 2005 (62-51 loss to UT) ... in a

34ME

#14 Notre Dame 82, Louisville 74 January 8, 2008 Freedom Hall (Louisville, Ky.)

Notre Dame (82)									
Player	min	fg-a	3fg-a	ft-a	reb	ast	pf	tp	
Peters	15	2-3	0-0	2-2	3	1	5	6	
Gaines	22	5-8	0-1	3-4	2	3	3	13	
Allen	33	10-16	1-2	5-7	9	0	2	26	
Barlow, A.	28	3-8	0-2	1-1	3	1	2	7	
Schrader	28	4-8	0-0	0-1	7	0	0	8	
Mallory	16	1-3	1-3	0-0	0	1	1	3	
Lechlitner	25	2-7	0-1	1-2	0	3	2	5	
Bruszewski	8	1-3	1-1	0-0	2	0	4	3	
D'Amico	6	0-2	0-0	0-0	2	0	0	0	
Williamson	19	2-3	0-0	7-8	6	0	4	11	
Team					4				
Totals	200	30-61	3-10	19-25	38	9	23	82	

Louisville ((74)							
Player	min	fg-a	3fg-a	ft-a	reb	ast	pf	tp
Bingham	38	9-18	0-0	4-8	8	4	2	22
McCoughtry	38	8-25	0-7	5-8	13	1	2	21
Wright	20	4-7	0-1	4-7	5	0	2	12
Barlow, P.	34	1-5	0-0	1-2	3	5	5	3
Radde	14	2-4	1-2	0-2	3	1	0	5
Evans	2	0-0	0-0	0-0	0	0	1	0
Simmons	12	1-2	0-1	0-0	3	1	2	2
Terry	4	0-0	0-0	1-3	0	1	0	1
Hines	18	2-4	0-0	0-2	5	0	0	4
Byrd	20	2-4	0-2	0-0	2	0	2	4
Team					2			
Totals	200	29-69	1-13	15-32	44	13	17	74
Notre Dame	•	38 44 38 36	_	82 74				

FG Pct: Notre Dame 49.2, Louisville 42.0. 3-PT FG Pct: Notre Dame 30.0, Louisville 7.7. FT Pct: Notre Dame 76.0, Louisville 46.9. Turnovers: Notre Dame 20, Louisville 19. Blocked Shots: Notre Dame 6 (Peters, D'Amico 2), Louisville 5 (Wright 2). Steals: Notre Dame 9 (Gaines, Allen 2), Louisville 6 (Bingham, McCoughtry 3). Technical Foul: UL bench. Attendance: 5,243.

NOTES: Notre Dame wins its sixth consecutive road game, its longest winning streak away from home since a 10-game run from Nov. 17, 2000 to Feb. 14, 2001 ... the Irish even the series with Louisville at 3-3, posting their highest point total ever against the Cardinals and winning at Freedom Hall for the first time since Feb. 21, 1994 (a 69-54 decision) ... Notre Dame's 13-2 record through 15 games matches its second-best start in program history, trailing only the 15-0 debut in 2000-01; the Irish have been 13-2 on four other occasions (1977-78, 1998-99, 1999-2000 and most recently in 2004-05) ... Notre Dame scores at least 80 points for the ninth time this season, going 9-0 in such games and 109-3 (.973) since joining the BIG EAST conference in 1995-96 ... the Irish improve to 9-4 in BIG EAST openers, including a 4-3 mark when opening on the road ... Notre Dame felded at least three double-digit scorers for the 13th time in 15 games ... the Irish shot at least 45 percent from the field for the 10th time this season (10-0 record) ... Notre Dame's bench still has outscored its opponent's reserve unit in every game this season ... the Irish had a streak of 30 consecutive games with 18 or fewer turnovers snapped at Louisville, committing 20 giveaways; it's the highest turnover total for Notre Dame since it had 22 in an overtime loss at South Florida on Jan, 13, 2007 (almost exactly one year earlier) ... senior guard Tulyah Gaines scored in double figures for the third time this season and first since a season-high 15 points against Michigan on Dec. 2 ... sophomore center Erica Williamson cracked double digits for the third time in four games ... freshman forward Devereaux Peters earned her first career start at Louisville ... freshman forward Becca Bruszewski canned her first career three-pointer against the Cardinals ... head coach Muffet McGraw collects her 550th career rictory, improving to 550-222 (.712) in 26 seasons of coaching, with a 462-181 (.719) record at Notre Dame.





2007-08 Notre Dame Women's Basketball Box Scores

16

#16 West Virginia 56, #14 Notre Dame 50 January 13, 2008 WVU Coliseum (Morgantown, W.Va.)

Notre Dame (50)

Player	mın	tg-a	3fg-a	ft-a	reb	ast	pt	tp
Peters	14	0-1	0-0	2-2	5	0	5	2
Williamson	18	3-7	0-0	1-2	3	0	1	7
Gaines	30	2-5	0-0	0-0	3	3	3	4
Allen	38	3-14	1-4	4-4	1	0	1	11
Barlow	21	1-7	1-2	2-2	6	1	2	5
Mallory	18	3-7	3-7	0-0	0	1	4	9
Lechlitner	18	0-5	0-2	1-2	4	2	0	1
Schrader	22	1-5	0-0	4-6	4	0	2	6
Bruszewski	20	0-2	0-1	5-6	4	1	2	5
D'Amico	1	0-0	0-0	0-0	0	0	0	0
Team					6			
Totals	200	13-53	5-16	19-24	36	8	20	50

West Virginia (56)

9.	troot thighna (oo)								
Player	min	fg-a	3fg-a	ft-a	reb	ast	pf	tp	
Cole	38	2-10	0-0	2-4	7	5	4	6	
Sanni	30	6-13	0-0	3-4	6	1	4	15	
Owens	34	1-6	1-3	6-6	7	1	3	9	
Powell	32	1-4	0-0	0-0	10	0	3	2	
Bulger	36	7-13	1-3	2-3	4	0	3	17	
Repella	2	1-1	1-1	0-0	0	0	0	3	
Smith	1	0-0	0-0	0-0	0	0	0	0	
Davis	21	2-8	0-2	0-0	2	0	0	4	
Goodley	2	0-0	0-0	0-0	0	1	0	0	
Joye	2	0-0	0-0	0-0	0	0	0	0	
Small	2	0-0	0-0	0-0	1	0	1	0	
Team					6				
Totals	200	20-55	3-9	13-17	43	8	18	56	

Notre Dame 11 39 - 50 West Virginia 31 25 - 56

FG Pct: Notre Dame 24.5, West Virginia 36.4. 3-PT FG Pct: Notre Dame 31.3, West Virginia 33.3. FT Pct: Notre Dame 79.2, West Virginia 76.5. Turnovers: Notre Dame 18. West Virginia 23. Blocked Shots: Notre Dame 3 (Williamson 2), West Virginia 7 (Bulger 4). Steals: Notre Dame 10 (Peters, Barlow 3), West Virginia 10 (Powell 6). Attendance: 2.542.

NOTES: All three of Notre Dame's losses have come at the hands of Top 25 opponents, including two on the road (at #3 Maryland, vs. #3 Tennessee, at #16 West Virginia) ... the Irish also saw their six-game road winning streak snapped, losing away from the Joyce Center for only the second time in eight games this season ... for the second time in three seasons, Notre Dame nearly pulled off the biggest comeback in school history (after trailing WVU by 22 points with 16:29 left), challenging the mark of 16 points, set against Connecticut on March 30, 2001 in the NCAA Final Four at St. Louis; on Feb. 7, 2006, Notre Dame erased a 21-point deficit vs. Villanova, forcing overtime at the Joyce Center before losing, 69-65 ... the Irish were held to their lowest point total and field goal percentage since Jan. 27, 2007, when they shot 24.2 percent from the field (16-of-66) in a 64-47 loss at #7/5 Connecticut... Notre Dame had an 18-game winning streak snapped when holding opponents to fewer than 60 points (first loss since Dec. 3, 2006, a 54-51 setback at home to Indiana) ... for the first time all season, the Irish had just one double-figure scorer (they had at least three in 13 of the previous 15 games) ... Notre Dame's 11 first-half points were one fewer than the old program record of 12, set in the opening half against #17 Virginia on Feb. 22, 1981 (a 68-40 Cavallier win on a neutral court in Chicago) ... West Virginia earns its second series in 17 games vs. the Irish, with both victories coming in Morgantown (also a 64-51 win on Jan. 17, 2004) ... both teams recorded their lowest point totals in the series ... it was the closest game between the Irish and Mountaineers since a 69-64 Notre Dame win on Feb. 1, 2003 at the Joyce Center (the closest game in the series) Notre Dame held WVU within a 10-point scoring window of 54-64 points for the 11th time in their last 12 meetings (only last year's 77-67 Irish win fell outside that window) ... Notre Dame forced at least 20 turnovers and collected at least 10 steals for the 12th time this season ... the Irish bench continues to have the upper hand on its opponents in every game this season, outscoring the WVU reserves, 21-7 ... freshman guard Brittany Mallory canned a season-high three three-pointers after hitting a pair of treys in five different games earlier this year (most recently on Dec. 5 at Bowling Green) ... freshman forward Devereaux Peters matched her season-high steal total for the sixth time this year, collecting three thefts at WVU (she most recently had three steals on Jan. 2 at Richmond) ... sophomore center Erica Williamson returned to the lineup after starting the first four games of the season (her first career starts)

GAME

#17/15 Notre Dame 69, Villanova 58 January 16, 2008 Joyce Center (Notre Dame, Ind.)

Villanova (58)

Player	min	fg-a	3fg-a	ft-a	reb	ast	pf	tp
Kurz	39	9-15	1-3	1-1	5	1	2	20
Witman	23	6-8	2-3	0-0	1	1	4	14
Karcic	33	4-8	3-4	0-1	4	2	3	11
Getty	31	0-7	0-3	0-0	4	3	2	0
Grant	20	0-1	0-0	0-0	3	1	0	0
Weiss	12	1-1	1-1	0-0	0	0	2	3
O'Connor	31	3-6	2-2	2-2	0	1	4	10
Dougherty	5	0-0	0-0	0-0	1	0	1	0
Swiezynski	2	0-0	0-0	0-0	0	0	0	0
Elliott	4	0-1	0-0	0-0	0	0	0	0
Team					3			
Totals	200	23-47	9-16	3-4	21	9	18	58

Notre Dame (69)

Notic Dail	Notice Daine (03)							
Player	min	fg-a	3fg-a	ft-a	reb	ast	pf	tp
Williamson	8	1-2	0-0	0-0	1	0	1	2
Gaines	33	1-5	0-0	0-0	1	3	2	2
Allen	37	4-9	0-0	5-6	3	3	0	13
Barlow	32	5-8	1-3	5-5	3	3	1	16
Schrader	31	5-5	0-0	2-2	8	2	0	12
Peters	28	5-8	0-0	5-5	6	1	4	15
Mallory	12	1-3	1-2	0-0	0	1	2	3
Lechlitner	14	2-4	0-0	0-0	2	0	2	4
Bruszewski	5	1-2	0-0	0-0	0	0	0	2
Team					1			
Totals	200	25-46	2-5	17-18	25	13	12	69
Villanova Notre Dame		32 26 35 34		58 69				

FG Pct: Villanova 48.9, Notre Dame 54.3. 3-PT FG Pct: Villanova 56.3, Notre Dame 40.0. FT Pct: Villanova 75.0, Notre Dame 94.4. Turnovers: Villanova 24, Notre Dame 19. Blocked Shots: Villanova 3 (Karcic 2), Notre Dame 4 (Peters 3). Steals: Villanova 9 (Karcic 3), Notre Dame 17 (Peters 7). Attendance: 5,523.

NOTES: Notre Dame improves to 15-8 all-time against Villanova and wins back-to-back series games vs. the Wildcast for the first time since a series-long six-game winning streak from 1998-2000 ... the Irish have scored 65+ points in their last three games against Villanova after failing to do so in the previous seven contests ... Notre Dame has forced a combined total of 44 Villanova turnovers in its last two games against the Wildcats; VU came into this year's game leading the nation in fewest turnovers (11.2 per game) ... in fact, Villanova's 24 turnovers were its highest giveaway mark since Dec. 1, 2001, when the Wildcats had 26 turnovers in a 43-35 loss at Big 5 rival Temple ... Notre Dame had at least four double-figure scorers for the ninth time in 17 games this season, improving to 9-0 in those contests ... the Irish shot a season-best .944 (17-of-18) from the foulline, just missing the school record for free throw accuracy (18-of-18 at Valparaiso on Nov. 30, 2004) ... Notre Dame bounced back extremely well from a season-low. 245 field goal percentage at #16 West Virginia, with its .543 percentage against Villanova marking the seventh time this season the Irish have shot better than 50 percent from the floor (first since a .529 mark on Dec. 29 vs. Saint Francis-Pa.) ... Notre Dame collected just 25 rebounds, its lowest total since March 5, 2006, when it had 23 rebounds in a BIG EAST Championship quarterfinal loss to #7 Connecticut ... Villanova's 21 rebounds are the fewest for a Notre Dame opponent since Jan. 4, 2006, when St. John's also had 21 boards in a 66-63 upset win over the visiting Irish ... Notre Dame notched at least 15 steals for the seventh time this season and first since collecting 18 thefts at Richmond on Jan. 2 ... the Irish now have held 13 of their 17 opponents to fewer than 60 points, going 12-1 in those contests ... freshman forward Devereaux Peters scored a season-high 15 points, one more than her total in the overtime win at Bowling Green on Dec.

also had 21 boards in a 66-63 upset win over the visiting Irish ... Notre Dame notched at least 15 steals for the seventh time this season and first since collecting 18 thefts at Richmond on Jan. 2 ... the Irish now have held 13 of their 17 opponents to fewer than 60 points, going 12-1 in those contests ... freshman forward Devereaux Peters scored a season-high 15 points, one more than her total in the overtime win at Bowling Green on Dec. 5 ... Peters also tallied a season-high seven steals, the most for an Irish player since Jan. 30, 2005, when Megan Duffy also had seven thefts in a 65-59 win at #9/10 Connecticut ... in addition, Peters' seven steals the for the fifth-most by an Irish player in Joyce Center history, a mark most recently attained by Duffy, who had seven steals against Colorado State on Nov. 22, 2004 ... senior quard Charel Allen moved into 13th place on the Notre Dame career scoring list with 1,296 points, passing former teammate Duffy, who had 1,290 points from 2002-06 ... junior guard Lindsay Schrader had a perfect shootting ingiht (5-5 FG, 2-2 FT) en route to her highest scoring night since a 17-point, 12-rebound effort on Dec. 5 at Bowling Green; yet it wasn't Schrader's best career shootting performance, as she went 6-of-6 from the field on Dec. 4, 2005 at Wisconsin.

18

#17/15 Notre Dame 104, Georgetown 86 January 19, 2008 McDonough Arena (Washington, D.C.)

Notre Dame (104)

Player	mın	tg-a	3tg-a	tt-a	reb	ast	pt	tp
Williamson	22	3-5	0-0	4-5	5	2	1	10
Gaines	15	0-0	0-0	2-2	2	5	3	2
Allen	28	4-10	1-1	5-6	6	1	1	14
Barlow	28	7-9	3-5	4-4	2	1	4	21
Schrader	29	6-11	0-0	0-0	7	2	3	12
Tsipis	2	0-0	0-0	0-0	0	0	0	0
Peters	15	3-8	0-0	1-5	4	2	5	7
Mallory	23	5-6	2-3	3-5	3	1	1	15
Lechlitner	27	5-6	0-1	3-5	3	6	0	13
Bruszewski	9	3-3	0-0	4-5	0	0	2	10
D'Amico	2	0-1	0-0	0-0	1	0	2	0
Team					4			
Totals	200	36-59	6-10	26-37	37	20	22	104

Georgetown (86)

Player	min	fg-a	3fg-a	ft-a	reb	ast	pf	tp
Butler	13	2-5	0-0	3-4	2	3	5	7
Marlow	38	13-22	0-0	8-9	13	1	3	34
Diop	19	3-7	0-0	3-4	0	1	5	9
Pollack	17	0-4	0-0	0-0	1	3	1	0
Fuller	14	0-2	0-1	0-0	2	2	5	0
Heidloff	25	5-9	3-5	1-1	0	5	2	14
Cox	32	3-6	3-5	1-3	4	4	1	10
McNutt	20	3-6	1-3	1-2	2	0	3	8
Kirkland	8	1-1	0-0	0-1	0	0	4	2
Hatton	14	1-1	0-0	0-1	3	0	2	2
Team					2			
Totals	200	31-63	7-14	17-25	29	19	31	86

Notre Dame 48 56 - 104 Georgetown 42 44 - 86

FG Pct: Notre Dame 61.0, Georgetown 49.2. 3-PT FG Pct: Notre Dame 60.0, Georgetown 50.0. FT Pct: Notre Dame 70.3, Georgetown 68.0. Turnovers: Notre Dame 19, Georgetown 20. Blocked Shots: Notre Dame 2 (Allen 2), Georgetown 6 (Hatton 3). Steals: Notre Dame 7 (Allen, Lechlitner 2), Georgetown 7 (Marlow 2). Attendance: 1,114.

NOTES: Notre Dame scores more than 100 points on an opponent's floor for the first time in school history ... it's also just the second time the Irish have ever scored 100 points away from home (113-35 win vs. Liberty on Nov. 24, 1989, at UCF Rotary Classic in Orlando) ... the Irish point total ties for the seventh-highest single-game mark in school history (the aforementioned 113 points vs. Liberty is the school record) and tit's the 10th triple-digit game in the Notre Dame record books (first since a 107-65 win over Cleveland State on Nov. 26, 2002, at the Joyce Center) ... the Irish set a McDonough Arena record for points by a visiting team, breaking the old mark held by Connecticut on Jan. 5, 1995 in a 103-64 Huskies win ... the 190 combined points are the most in a Notre Dame game since the Irish downed West Virginia, 111-90 on Jan. 7, 1999, at the Joyce Center (setting a school record for combined points with 201) ... Notre Dame improves to 22-2 all-time against Georgetown (9-1 at McDonough Arena) and has won five in a row in the series, while also notching its highest point total in the 24-game series

... Georgetown becomes the third different BIG EAST school that Notre Dame has scored 100 points against during conference play, joining Providence and West Virginia in that category ... the Irish scored 56 second-half points at Georgetown, their highest output in a single half since scoring a school-record 61 points in the first half of the aforementioned 2002 rout over Cleveland State ... Notre Dame puts seven players in double figures for the Irish shoot 61 percent from the floor vs. Georgetown, their best shooting night since Feb. 27, 2001, when they connected at a 6.35 clip in an 82-63 win at Pittsburgh ... Notre Dame shoots a season-best .600 from the three-point line and ties its season high with six three-pointers ... sophomore guard Ashley Barlow posted her second 20-point game of the season, coming one point shy of her career best, which she set on Dec. 8 at Purdue

point shy of her career best, which she set on Dec. 8 at Purdue ... freshman guard Brittany Mallory scored a season-high 15 points, two more than her total vs. Boston College on Nov. 24 ... sophomore guard Melissa Lechlitner scored a season-high 13 points, returning to double figures for the first time since she had 12 points at Central Michigan on Nov. 20 ... Lechlitner also dished out six assists, one short of her season best, set on Dec. 12 against Valparaiso ... freshman forward Becca Bruszewski collected her third double-digit scoring night of the year, and first since Nov. 24 vs. Boston College (10 points).





19

#rv/25 DePaul 81, #16 Notre Dame 80 January 22, 2008 Joyce Center (Notre Dame, Ind.)

De	Pau	ıl <i>(</i> :	211	

Player	min	fg-a	3fg-a	ft-a	reb	ast	pf	tp
Williams	31	6-10	0-0	2-4	4	1	3	14
Smith	15	2-2	1-1	0-0	6	1	5	5
Quigley, A.	34	4-9	1-2	7-7	2	7	3	16
Mitidiero	27	4-8	3-6	1-2	0	5	2	12
Naughton	36	7-11	2-3	4-4	8	0	0	20
Pikes	7	0-0	0-0	0-0	2	2	1	0
Cattell	6	1-2	0-1	0-0	0	1	4	2
Threatt	8	2-3	0-0	0-0	0	2	0	4
Johnson	10	1-1	0-0	0-0	0	1	3	2
Medley	5	1-1	0-0	0-0	1	0	0	2
Chester	21	2-3	0-0	0-0	3	2	5	4
Team					4			
Totals	200	30-50	7-13	14-17	30	22	26	81

Notre Dame (80)

(,											
<u>Player</u>	min	fg-a	3fg-a	ft-a	reb	ast	pf	tp			
Williamson	26	5-10	0-0	6-9	6	1	1	16			
Gaines	31	0-5	0-1	0-2	1	4	3	0			
Allen	34	5-14	1-1	6-8	2	1	1	17			
Barlow	29	8-12	2-3	5-6	7	0	3	23			
Schrader	31	3-7	0-0	2-2	3	4	0	8			
Peters	19	3-7	0-0	1-3	8	0	5	7			
Mallory	8	1-2	0-0	3-3	0	0	1	5			
Lechlitner	16	0-3	0-0	0-0	0	2	1	0			
Bruszewski	3	0-0	0-0	2-2	0	0	0	2			
D'Amico	3	1-2	0-0	0-0	1	0	0	2			
Team					4						
Totals	200	26-62	3-5	25-35	32	12	15	80			
DePaul Notre Dame	9	45 36 43 37		81 80							

FG Pct: DePaul 60.0, Notre Dame 41.9. <u>3-PT FG Pct</u>: DePaul 53.8, Notre Dame 60.0. <u>FT Pct</u>: DePaul 82.4, Notre Dame 71.4. <u>Turnovers</u>: DePaul 19, Notre Dame 10. <u>Blocked Shots</u>: DePaul 5 (Chester 2), Notre Dame 5 (Peters 3). <u>Steals</u>: DePaul 5 (Medley 2), Notre Dame 7 (Peters 2). <u>Attendance</u>: 5,503.

NOTES: All four Notre Dame losses this season have come to teams ranked in one or both of the major national polls (also #3 Maryland, #3 Tennessee and #16 West Virginia)... DePaul wins its third consecutive game in the series, the first time either side has done that since Jan. 27, 1990, when the Blue Demons won the last of a series-long five in a row vs. Notre Dame ... for the first time in nine regular-season games, the road team claims a series win, with DePaul the last to do on Feb. 11, 1992, a 62-49 victory at the Joyce Center ... in each of the past 10 series games, the winning side has scored at least 75 points, with both teams topping 70 points in the past four outings (and five of six)

... four of the past six games in the series have been decided by eight points or less, including three by five points or fewer ... for just the fourth time in 114 games since joining the BIG EAST Conference in 1995-96, Notre Dame loses when scoring at least 80 points (last occurred on Dec. 8, 1998 in a 106-81 loss to #1 Connecticut at the Joyce Center) ... Notre Dame scores at least 80 points for the 11th time this season ... DePaul's 10-point comeback is the largest by an Irish opponent since March 21, 2005, when #RW/24 Arizona State came back from 13 points down to defeat #11/13 Notre Dame, 70-61 in the second round of the NCAA Tournament at Fresno, Calif. ... the Irish lose for the first time in 12 games this season when outrebounding their opponent ... Notre Dame's 10 turnovers were its second-lowest total of the season (school-record three at Maryland on Nov. 16)

... DePaul's .600 field goal percentage is the highest by an Irish opponent since Jan. 7, 1994, when No. 1 Tennessee shot an opponent record .673 (37-55) from the floor in a 105-70 win at the Joyce Center ... sophomore guard Ashley Barlow scored a career-high 23 points, one more than her total at Purdue on Dec. 8... sophomore center Erica Williamson tied her career high with 16 points, matching the output she had against Saint Francis (Pa.) on Dec. 29 ... senior guard Charel Allen moved into 12th place on the Notre Dame career scoring list with 1,327 points, passing Margaret Nowlin (1,312 points from 1988-92).

20

#1 Connecticut 81, #16 Notre Dame 64 January 27, 2008 Joyce Center (Notre Dame, Ind.)

Connecticut (81)

Player	min	fg-a	3fg-a	ft-a	reb	ast	pf	tp
Moore	31	5-8	4-4	1-1	3	1	3	15
Hunter	14	5-8	0-0	1-2	4	0	1	11
Charles	34	9-16	0-0	4-4	8	1	2	22
Montgomery	26	5-7	2-3	0-0	3	1	3	12
Dixon	22	2-6	0-2	0-0	4	5	0	4
Williams	2	0-0	0-0	0-0	0	0	2	0
Swanier	32	2-8	1-5	2-2	5	11	2	7
Fernandes	1	0-0	0-0	0-0	0	0	0	0
Gardler	2	0-0	0-0	2-2	0	0	0	2
Houston	20	3-6	0-0	0-0	8	0	2	6
McLaren	14	0-4	0-0	2-4	2	0	1	2
Kerns	2	0-1	0-0	0-0	0	0	1	0
Team					1			
Totals	200	31-64	7-14	12-15	38	19	17	81

Notre Dame (64)

Notre Dame (04)												
Player	min	fg-a	3fg-a	ft-a	reb	ast	pf	tp				
Williamson	17	0-1	0-0	0-0	3	1	3	Ó				
Gaines	35	3-8	0-0	0-0	5	4	2	6				
Allen	29	5-14	1-1	0-0	3	0	4	11				
Barlow	29	5-15	1-6	4-4	3	0	2	15				
Schrader	29	4-12	0-0	2-3	4	6	0	10				
Tsipis	1	0-0	0-0	0-0	0	0	0	0				
Peters	19	3-9	0-0	4-4	12	2	4	10				
Mallory	12	1-4	1-3	0-0	1	0	1	3				
Lechlitner	9	0-2	0-0	0-0	0	1	1	0				
Bruszewski	10	1-1	0-0	5-5	5	0	1	7				
D'Amico	10	1-2	0-0	0-0	3	1	0	2				
Team					2							
Totals	200	23-68	3-10	15-16	41	15	18	64				

Connecticut 43 38 - 81 Notre Dame 27 37 - 64

FG Pct: Connecticut 48.4, Notre Dame 33.8. 3-PT FG Pct: Connecticut 50.0, Notre Dame 30.0. FT Pct: Connecticut 80.0, Notre Dame 93.8. Turnovers: Connecticut 18, Notre Dame 18. Blocked Shots: Connecticut 5 (Houston 3), Notre Dame 3. Steals: Connecticut 11 (Swanier 4), Notre Dame 7 (Allen, Barlow 2). Attendance: 11,418 (capacity).

NOTES: Notre Dame loses back-to-back games for the first time all season ... all five Irish losses have comes to teams that were ranked in one or both major national polls at tipoff, including three at the hands of top-five opponents (#3 Maryland, #3 Tennessee, #1 Connecticut) ... Notre Dame becomes the first team this season to utrebound Connecticut, with no prior Huskies opponent getting closer than a minus-5 rebound margin (Virginia on Dec. 5; #3 North Carolina on Jan. 21); UConn came into the game ranked first in the nation in rebounding margin (+16.9 rpg) ... Notre Dame drops to 1-5 all-time at home against top-ranked opponents, with the Connecticut game the first for the Irish against a No. 1 team since Dec. 31, 2005 (62-51 loss to Tennessee) ... Connecticut wins its fifth consecutive game over the Irish and improves to 21-4 all-time against Notre Dame (winning by the exact same margin as the teams' last meeting exactly one year earlier) ... Notre Dame had at least four double-figure scorers for the 11th time this season, falling to 10-1 in those contests ... the Irish bench has outscored its opponents in all 20 games this season and is averaging 30.6 points per night ... Notre Dame now has committed fewer than 20 turnovers in 35 of its last 36 games (exception: 20 giveaways on Jan. 8 at Louisville) ... the Irish just missed their best free throw performance of the season, trailing only a .944 outing (17-61-8) vs. Villanova on Jan. 16 ... freshman forward Devereaux Peters collected her first career double-double with 10 points and a season-high 12 rebounds, matching the most by any Irish player this season (12 boards by junior guard Lindsay Schrader at Bowling Green on Dec. 5) ... Schrader dished out a career-high six assists, one more than she had against Saint Francis (Pa.) n Dec. 29 ... the capacity crowd of 11.418 at the Joyce Center marked the fifth sellout in school history and second this season the only ones to feature more than one sellout in a season ... the capacity crowd also represented the f

21

#20 Notre Dame 85, Providence 54 January 30, 2008 Joyce Center (Notre Dame, Ind.)

Providence (54)

Player	min	fg-a	3fg-a	ft-a	reb	ast	pf	tp
Darrian	25	3-6	0-1	4-6	8	0	3	10
Hankins	34	7-14	0-0	1-3	5	1	1	15
Clark	25	3-4	0-0	1-3	6	0	3	7
Dorsey	22	1-5	0-2	0-0	0	2	4	2
Holmes	39	2-12	0-3	0-0	5	6	2	4
Hull	26	2-5	1-2	3-4	2	1	3	8
Lorenc	8	0-0	0-0	0-0	0	0	3	0
Cournoyer	21	2-3	0-0	4-4	2	0	3	8
Team					4			
Totals	200	20-49	1-8	13-20	32	10	22	54

Notre Dame (85)

Player	min	fg-a	3fg-a	ft-a	reb	ast	pf	tp
Williamson	14	1-4	0-0	1-2	3	0	3	3
Gaines	23	4-6	0-1	2-2	1	0	2	10
Allen	25	3-9	0-0	6-8	6	2	0	12
Barlow	25	2-9	0-4	5-6	6	4	2	9
Schrader	17	7-9	0-0	1-2	9	1	2	15
Tsipis	4	0-0	0-0	0-0	1	0	0	0
Peters	23	5-6	0-0	2-2	4	1	3	12
Mallory	15	1-6	0-3	4-6	0	2	2	6
Lechlitner	26	3-12	1-3	3-4	2	4	0	10
Bruszewski	17	2-4	0-0	0-1	3	1	0	4
D'Amico	11	1-2	0-0	2-2	2	0	3	4
Team					8			
Totals	200	29-67	1-11	26-35	45	15	17	85

Providence 19 35 — 54 Notre Dame 36 49 — 85

FG Pct: Providence 40.8, Notre Dame 43.3. 3-PT FG Pct: Providence 12.5, Notre Dame 9.1. FT Pct: Providence 65.0, Notre Dame 74.3. Turnovers: Providence 29, Notre Dame 15. Blocked Shots: Providence 3 (Lorenc 2), Notre Dame 2. Steals: Providence 8 (Hankins 3), Notre Dame 23 (Allen 6). Attendance: 5,287.

NOTES: With the victory, Notre Dame assures itself of finishing with a winning record for the 16th consecutive season, 20th time in the 21-year Muffet McGraw era, and 27th time in the 31-year history of the program ... Notre Dame improves to 16-0 all-time against Providence (8-0 at home), with the Friars remaining the lone current BIG EAST Conference team the Irish have never lost to (minimum of five games played) ... the 85 points are the most for Notre Dame in the series since Feb. 1, 2000 (a 90-60 win in Providence) ... the 31-point margin is the largest in the series since Jan. 30, 1999 (a 97-59 Irish victory, also in Providence) ... Notre Dame picks up its eighth 30-point win of the season, two shy of the school record set in 2000-01 ... the Irish also register their 12th 80-point game of the season ... Notre Dame collects a season-high 23 steals, its highest total since Jan. 28, 1995, when the Irish habbed 23 steals in a 98-50 win over Wisconsin-Milwaukee at the Joyce Center (during Notre Dame's final season in the old Midwestern Collegiate Conference, now the Horizon League) ... the 23 steals also are one short of the BIG EAST record held by three teams, most recently by Georgetown against Notre Dame on Jan. 29, 2000 at the Joyce Center ... Notre Dame forced 29 turnovers, matching its second-best defensive effort of the season (33 by Boston College on Nov. 24; also 29 by Canisius on Nov. 27) ... the Irish caused at least 20 turnovers for the 15th time in 21 games this season and record at least 15 steals for the eighth time ... the 20-2 first-half run is Notre Dame's second-best this season in the opening 20 minutes; the Irish went on a 20-0 run late in the first half at Central Michigan on Nov. 20 ... Notre Dame held Providence to 19 first-half points, one short of the Irish opponent season-low for the opening period, held by Michigan (Dec. 2)

season-low for the opening period, ried by Mincigan (bec.).

... Notre Dame had five double-figure scorers for the sixth time this season (6-0 record) ... the Irish bench now has outscored its counterparts in all 21 games this season (36-16 vs. Providence). senior guard Charel Allen had a career-high six steals, one more than her previous best that had been set five times before (most recently on Dec. 21 at IUPUI) ... Allen also notched her 70th career double-figure scoring game, tying Shari Matvey (1979-83) and Sheila McMillen (1995-99) for ninth place in school history ... junior guard Lindsay Schrader scored in double digits for the fourth time in five games and 12th time this season, just missing her fourth career double-double and second this year (17 points and 12 rebounds on Dec. 5 at Bowling Green).







²²

#20 Notre Dame 73, Cincinnati 41 February 2, 2008 Fifth Third Arena (Cincinnati, Ohio)

Notre Dame (73)

Player	min	fg-a	3fg-a	ft-a	reb	ast	pf	tp
Williamson	15	1-1	0-0	3-4	8	1	1	5
Gaines	26	4-6	0-0	3-4	2	3	2	11
Allen	30	8-17	0-0	0-0	6	5	1	16
Barlow	24	2-9	1-3	6-6	6	2	1	11
Schrader	25	2-6	0-0	3-4	4	2	1	7
Tsipis	4	0-0	0-0	2-2	1	0	0	2
Peters	15	5-8	0-0	2-2	5	0	4	12
Mallory	18	1-2	1-2	4-4	2	0	4	7
Lechlitner	21	1-6	0-2	0-0	4	4	0	2
Bruszewski	15	0-1	0-0	0-0	2	0	3	0
D'Amico	7	0-0	0-0	0-0	1	0	3	0
Team					3			
Totals	200	24-56	2-7	23-26	44	17	20	73

Cincinnati (41)

Player	min	fg-a	3fg-a	ft-a	reb	ast	pf	tp
Stephens	38	5-6	3-3	1-4	9	0	3	14
Graboski	27	0-1	0-0	0-0	4	0	3	0
Roudebush	36	4-15	0-4	3-7	6	1	4	11
Jacobs	28	1-7	1-2	0-0	6	3	1	3
Stevens 31		2-9	1-5	1-2	0	1	5	6
Benson	6	0-1	0-0	1-2	2	0	0	1
Brogan	7	0-3	0-1	0-0	0	0	0	0
Ogide	15	2-5	0-0	2-3	0	1	0	6
Morgan	12	0-1	0-0	0-0	0	1	1	0
Team					4			
Totals	200	14-48	5-15	8-18	31	7	18	41

Notre Dame 26 47 - 73 Cincinnati 26 15 - 41

FG Pct: Notre Dame 42.9, Cincinnati 29.2. 3-PT FG Pct: Notre Dame 28.6, Cincinnati 33.3. FT Pct: Notre Dame 88.5, Cincinnati 44.4. Turnovers: Notre Dame 10, Cincinnati 19. Blocked Shots: Notre Dame 4 (Allen 2), Cincinnati 1. Steals: Notre Dame 12 (Allen 4), Cincinnati 4 (Jacobs 2). Technical Foul: UC bench. Attendance: 702.

NOTES: Notre Dame collects its ninth 30-point win of the season. one short of the school record set during the 2000-01 national championship season ... the Irish hold an opponent to less than 60 points for the 15th time this season (14-1 record), and held the opposition to 50 points or fewer for the eighth time (8-0 record) ... UC's 41 points were the fewest allowed by Notre Dame in BIG EAST play since March 1, 2005, when the Irish took a 41-35 win at Seton Hall ... the 32-point winning margin is the largest for Notre Dame over a BIG EAST opponent since Feb. 25, 2004, when the Irish downed #21/19 Miami (Fla.), 93-58 at the Joyce Center ... it's also the largest winning margin for Notre Dame in a BIG EAST road game since Jan. 9, 2001, when the Irish took an 84-49 victory at St. John's ... the 21-0 run by the Irish was their longest stretch of unanswered points since Dec. 13, 2003, when they opened the game on a 26-0 run vs. Dayton en route to a 78-41 win at the Joyce Center ... Notre Dame's nine-point rally was it largest of the season, topping three eight-point comebacks (twice at Bowling Green and once at Purdue) ... Notre Dame's bench has outscored all 22 opponents' reserve units this season; in fact, the Irish bench actually outscored the entire Cincinnati team in the second half, the Appendix of the Appendix of the Company o .. Notre Dame moves to 4-0 all-time against Cincinnati, posting the largest winning margin in the series (none of the previous three games were decided by more than 11 points) ... the Irish improve to 15-2 all-time in the city of Cincinnati, and haven't lost in the Queen City since March 28, 1997, when #10/11 Tennessee defeated #15/14 Notre Dame, 80-66 in the NCAA Women's Final Four at Riverfront Coliseum ... the Irish had only 10 turnovers, tying their second-lowest giveaway total of the season (three at #3 Maryland on Nov. 16; 10 vs. #rv/25 DePaul on Jan. 22) ... Notre Dame had at least four double-figure scorers for the 13th time this season (12-1 record) ... Notre Dame has shot 70 percent or better from the free throw line in all eight BIG EAST games this season, including five games at 75 percent or better from the charity stripe ... senior guard Charel Allen posted her 71st career double-figure scoring game, breaking a tie for ninth place in school history with Shari Matvey (1979-83) and Sheila McMillen (1995-99) ... senior guard Tulyah Gaines continued her career-long habit of bedeviling Cincinnati; in three career outings, she is averaging 17.0 points, 5.3 rebounds and 4.0 assists with a .556 field goal percentage (15-of-27) and .880 free throw percentage (22-of-25) against the Bearcats ... head coach Muffet McGraw coached her 650th game at Notre Dame, moving to 466-184 (.717) in 21 seasons under the Golden Dome.



#16/17 Notre Dame 81, #15 Pittsburgh 66 February 10, 2008 Joyce Center (Notre Dame, Ind.)

Pittsburgh (66)

Player	min	fg-a	3fg-a	ft-a	reb	ast	pf	tp
Cole	20	2-4	0-0	1-3	7	2	4	5
Walker	33	7-14	0-0	4-8	14	0	4	18
Winn	32	2-13	1-9	1-2	5	5	4	6
Zellous	37	5-22	1-1	5-9	9	1	3	16
Stewart	38	6-13	2-2	2-3	7	2	2	16
Sallard	9	0-1	0-0	0-0	1	1	1	0
Harrison	20	2-8	0-0	1-2	8	1	3	5
Lim	0+	0-0	0-0	0-0	0	0	0	0
Braxton	2	0-1	0-1	0-0	1	0	2	0
Scott	9	0-2	0-0	0-0	2	0	1	0
Tafen	0+	0-0	0-0	0-0	0	0	0	0
Team					2			
Totals	200	24-78	4-13	14-27	56	12	24	66

Notre Dame (81)

Player	min	fg-a	3fg-a	ft-a	reb	ast	pf	tp
Williamson	16	0-3	0-0	6-6	4	1	2	6
Gaines	30	2-8	0-0	9-10	4	3	4	13
Allen	26	3-10	0-1	0-0	6	1	4	6
Barlow	28	1-4	0-1	4-6	4	4	4	6
Schrader	35	6-14	0-0	0-0	8	1	0	12
Peters	13	4-8	0-0	3-4	5	1	2	11
Mallory	9	2-3	0-1	1-2	0	0	0	5
Lechlitner	23	5-7	0-0	2-2	4	3	1	12
Bruszewski	20	4-5	0-0	2-2	6	2	3	10
Team					1			
Totals	200	27-62	0-3	27-32	42	16	20	81

Pittsburgh 25 41 — 66 Notre Dame 29 52 — 81

FG Pct: Pittsburgh 30.8, Notre Dame 43.5. 3-PT FG Pct: Pittsburgh 30.8, Notre Dame 0.0. FT Pct: Pittsburgh 51.9, Notre Dame 84.4. Turnovers: Pittsburgh 17, Notre Dame 9. Blocked Shots: Pittsburgh 5 (Walker 3), Notre Dame 5. Steals: Pittsburgh 5, Notre Dame 8 (Schrader 3). Technical Fouls: Walker (PITT), Zellous (PITT), Gaines (ND). Attendance: 8,831.

NOTES: Notre Dame wins for the first time in five tries this season against AP Top 25 opponents ... the Irish improve to 17-1 all-time against Pittsburgh, including an 8-0 record at the Joyce Center ... Notre Dame posts its highest point total in the series since Feb. 27, 2001, when the Irish won at Pitt, 82-63 to clinch a share of their first-ever BIG EAST regular-season title ... in each of their 17 wins over the Panthers, the Irish have scored at least 65 points each time ... Notre Dame scores at least 80 points for the 13th time this season (12-1 record) ... the Irish have five double-digit scorers for the seventh time this season (7-0 record)

... Notre Dame moves to 73-19 (.793) in the month of February since joining the BIG EAST in 1995-96, including a 42-4 (.913) home record in February during that 13-season span ... the Irish bench has now outscored its opponents' reserves in all 23 games this season, posting a 38-5 spread against Pitt ... Notre Dame's nine turnovers are its second-lowest total of the season, topped only by a school-record three giveaways at No. 3 Maryland on Nov. 16 ... senior guard Tulyah Gaines becomes the sixth different player to lead the Irish in scoring this season, with those six players representing all five floor positions (point guard through center) ... Gaines now has scored in double figures in each of her last three games ... freshman forward Becca Bruszewski logged her fourth double-digit scoring day of the season and first since the Georgetown game on Jan. 19 ... sophomore guard Melissa Lechlither tossed in 12 points, one off her season-high set in that same Georgetown contest ... junior guard Lindsay Schrader collected her 13th double-figure scoring game of the year and tied her career high with three steals (done four times before, most recently at IUPUI on Dec. 21, 2007) ... freshman forward Devereaux Peters scored in double digits for the fourth consecutive game with 11 points in 13 minutes before departing with a knee injury at the 13:44 mark of the second half ... as part of the first-ever WBCA "Think Pink" initiative to promote breast cancer awareness nationwide, Notre Dame head coach Muffet McGraw agreed to donate \$10 for every Irish rebound against Pitt, with her \$420 total donation to be divided evenly between the Kay YowWomen's Basketball Coaches Association (WBCA) Cancer Fund and the Susan G. Komen For The Cure foundation ... the crowd of 8,831 is the 12th-largest in school history and the 19th audience of 8,000 fans or more in school history and the 19th audience of 8,000 fans or more in school history and the 19th audience of 8,000 fans or more in school history and the 19th audience of 8,000 fans or



*1 Tulyah Gaines

Guard • 5-7 • Sr.-3V • North Las Vegas, Nev. (Cheyenne HS)

Honors/Awards

◆ Team tri-captain

2007-08 Highlights

- ◆ Has started past 65 games for Irish (including all 23 this year) ... averaging 6.7 points and 3.61 assists per game with 1.60 assist/turnover ratio ... ranks seventh in BIG EAST in assist/turnover ratio and 13th in assists ... in conference games, tied for 12th in steals (1.89 spg) and 14th in free throw percentage (.792).
- Logged seven points and five assists in season opener vs. Miami (Ohio).
- Registered six points and five assists (no turnovers) in win over Western Kentucky.
- Scored six points and had two assists (no turnovers) at No. 3 Maryland.
- Tossed in 11 points (including first career three-pointer) and game-high three assists at Central Michigan.
- Credited with six points and three assists (no turnovers) vs. Boston College.
- Collected season-high 15 points (6-7 FG), four assists and three steals vs. Michigan.
- Had six assists (no turnovers) at Bowling Green; also made only basket 25 seconds into overtime, putting Irish in front and team never trailed again.
- Delivered eight points and six assists in victory over Valparaiso.
- Turned in one of best all-around efforts of season with six points, season-high seven rebounds and career-high-tying nine assists (two turnovers) at IUPUI.
- Chalked up six points and five assists (one turnover) in win over Saint Francis (Pa.).
- Matched career high with five steals in victory at Richmond.
- Had three more steals against No. 3 Tennessee.
- Bounced back from early foul trouble at Louisville, scoring 13 points (nine in second half), including 3-of-4 free throws in final 31 seconds to seal victory.
- Added three assists and three steals in season-high 33 minutes against Villanova.
- Dished out five assists in 15 minutes at Georgetown.
- Collected six points, five rebounds and four assists against No. 1 Connecticut.
- ◆ Had solid night vs. Providence with 10 points (4-6 FG) and four steals.
- Notched 11 points (4-6 FG) at Cincinnati.
- Posted third consecutive double-figure scoring game with team-high 13 points in win over No. 15 Pittsburgh, including 9-of-10 free throws in final 1:40.
- Averaging 11.3 points and 2.3 steals per game with .500 field goal percentage (10-20 FG) in past three games.

Gaines In The Notre Dame Career Record Book

Appeared in 100th collegiate game on Dec. 12 vs. Valparaiso.



Career Highs

Points

Career......27 vs. Cincinnati (1/10/07)

Rebounds

Career......... 11 at Cincinnati (2/25/06)

Assists

Career....9, three times (MR: at IUPUI, 12/21/07)

Field Goals

Career.....8, three times (MR: vs. Cincinnati, 1/10/07)

Field Goal Attempts

Career.... 15 vs. Bowling Green (11/13/06)

Three-Point Field Goals

Career.... 1, twice (MR: vs. Michigan, 12/2/07)

Three-Point Field Goal Attempts

Career......... 3 at Maryland (11/16/07)

Free Throws

Career........... 11 vs. Cincinnati (1/10/07)

Free Throw Attempts

Career....12, twice (MR: vs. Cincinnati, 1/10/07)

Steals

Career....5, twice (MR: at Richmond, 1/2/08)

Blocked Shots

Career.....2 at DePaul (2/26/07)

Minutes Played

Career...... 40 at Tennessee (12/30/06)

Miscellaneous

Double-doubles	1/0
Double-figure scoring games	24/6
20-point games	3/0
Double-figure assist games	0/0
5-assist games	23/7
5-steal games	2/1
(noted in season/career format)	

Gaines' Career Statistics

Season	GP-GS	MinAvg.	FG-FGA	Pct.	3FG-3FGA	Pct.	FT-FTA	Pct.	Off	Def	Tot	Avg.	PF-DQ	Α	Т	В	S	Pts	Avg.
2004-05	29-0	398-13.7	21-63	.333	0-0	.000	27-42	.643	17	40	57	2.0	39-0	31	56	1	24	69	2.4
2005-06	29-20	618-21.3	42-108	.389	0-0	.000	59-88	.670	29	65	94	3.2	59-0	50	65	2	28	143	4.9
2006-07	32-32	972-30.4	103-237	.435	0-8	.000	101-124	.815	21	60	81	2.5	93-3	125	113	4	66	307	9.6
2007-08	23-23	579-25.2	60-140	.429	2-9	.222	31-45	.689	9	41	50	2.2	49-0	83	52	1	38	153	6.7
TOTALS	113-75	2567-22.7	226-548	.412	2-17	.118	218-299	.729	76	206	282	2.5	240-3	289	286	8	156	672	5.9

2007-08 Game-By-Game	Statis	tics — Tu	ılyah Gair	ies									
Date Opponent	Min	FG-FGA	3FG-FGA	FT-FTA	Off	Def	Tot	PF	Α	то	Blk	Stl	Pts
N9 Miami (Ohio)1^	20	3-8	0-0	1-4	0	2	2	1	5	2	0	0	7
N13 Western Kentucky ¹	30	2-4	0-0	2-2	0	3	3	1	5	0	0	2	6
N16 @ #3 Maryland ¹ ^	27	3-10	0-3	0-1	1	1	2	1	2	0	0	1	6
N20 @ Central Michigan^	26	5-8	1-1	0-0	0	1	1	1	3	4	0	0	11
N24 Boston College^	24	3-5	0-0	0-0	0	0	0	3	3	0	0	2	6
N27 Canisius^	19	2-2	0-0	0-2	1	1	2	4	2	3	0	0	4
D2 Michigan^	21	6-7	1-1	2-2	0	3	3	2	4	1	0	3	15
D5 @ Bowling Green^	20	1-4	0-0	1-2	1	1	2	4	6	0	0	1	3
D8 @ Purdue^	28	3-7	0-0	0-1	0	1	1	1	1	5	0	1	6
D12 Valparaiso^	20	3-7	0-0	2-2	2	1	3	1	6	2	0	0	8
D21 @ IUPUI^	28	2-7	0-0	2-3	1	6	7	1	9	2	0	2	6
D29 Saint Francis (Pa.)^	23	3-6	0-1	0-0	0	1	1	0	5	1	0	1	6
J2 @ Richmond^	28	1-7	0-0	2-2	0	1	1	2	1	5	0	5	4
J5 #3 Tennessee^	20	2-7	0-0	0-0	0	1	1	3	3	3	0	3	4
J8 • @ Louisville^	22	5-8	0-1	3-4	0	2	2	3	3	4	0	2	13
J13 • @ #16 West Virginia^	30	2-5	0-0	0-0	0	3	3	3	3	4	0	2	4
J16 • Villanova^	33	1-5	0-0	0-0	0	1	1	2	3	2	0	3	2
J19 • @ Georgetown^	15	0-0	0-0	2-2	0	2	2	3	5	3	0	1	2
J22 • #rv/25 DePaul^	31	0-5	0-1	0-2	0	1	1	3	4	1	0	1	0
J27 • #1 Connecticut^	35	3-8	0-0	0-0	1	4	5	2	4	5	0	1	6
J30 ● Providence^	23	4-6	0-1	2-2	0	1	1	2	0	1	0	4	10
F2 • @ Cincinnati^	26	4-6	0-0	3-4	1	1	2	2	3	2	0	2	11
F10 • #15 Pittsburgh^	30	2-8	0-0	9-10	1	3	4	4	3	2	1	1	13

F13 • Marquette
• = indicates BIG EAST Conference game // ^ = indicates game started
1 = Preseason WNIT (semifinalist)

Gaines in the BIG EAST Conference

Season	GP-GS	MinAvg.	FG-FGA	Pct.	3FG-3FGA	Pct.	FT-FTA	Pct.	Off	Def	Tot	Avg.	PF-DQ	Α	Т	В	S	Pts	Avg.
2004-05	16-0	221-13.8	11-33	.333	0-0	.000	11-19	.579	10	25	35	2.2	21-0	17	24	1	13	33	2.1
2005-06	16-14	380-23.8	23-61	.377	0-0	.000	34-50	.680	18	38	56	3.5	37-0	35	39	1	17	80	5.0
2006-07	16-16	487-30.4	48-118	.407	0-0	.000	55-65	.846	13	32	45	2.8	41-2	70	47	3	37	151	9.4
2007-08	9-9	245-27.2	21-51	.412	0-3	.000	19-24	.792	3	18	21	2.3	24-0	28	24	1	17	61	6.8
TOTALS	57-39	1333-23.4	103-263	.392	0-3	.000	119-158	.753	44	113	157	2.8	123-2	150	134	6	84	325	5.7

*2 Charel Allen

Guard • 5-11 • Sr.-3V • Monessen, Pa. (Monessen HS)

Honors/Awards

- ◆ Team tri-captain
- Preseason WNIT All-Tournament Team
- ◆ BIG EAST Weekly Honor Roll (Jan. 7)
- Naismith Trophy/Wooden Award midseason candidate lists
- WBCA/State Farm Wade Trophy preseason watch list
- Preseason All-America (The Sporting News second team; CSTV.com honorable mention)
- Preseason All-BIG EAST Conference

2007-08 Highlights

- Started all 23 games, averaging team-high 13.9 points and 2.0 steals per game ... ranks 18th in BIG EAST in scoring and eighth in both steals and free throw percentage (.809) ... during conference games, ranks 20th in BIG EAST in scoring (14.0 ppg), fifth in steals (2.33 spg) and 13th in free throw percentage (.795).
- Collected 16 points, six rebounds and four steals vs. WKU.
- Scored team-high 16 points and grabbed five rebounds at No. 3 Maryland.
- Logged 15 points, career-high eight assists and five steals against Boston College.
- Efficient outing vs. Canisius with 17 points (7-10 FG, 1-1 3FG), five rebounds and three steals in only 21 minutes.
- Set the tone vs. Michigan with 19 points (8-11 FG), team-high seven rebounds and gamebest five assists (no turnovers).
- Scored team-high 17 points at Bowling Green, including seven of team's 12 points in overtime, capped by game-winning foul line jumper with 00.8 seconds left.
- Collected 10 points, eight rebounds and game-high six assists (one turnover) in program's first-ever victory at Purdue.
- ♦ Had 14 points (7-11 FG) and four assists vs. Valparaiso, making final seven shots.
- Tallied team-high 12 points and five steals in win at IUPUI.
- Poured in game-high 18 points (8-15 FG) and grabbed six rebounds at Richmond.
- ◆ Registered team-high 17 points (7-13 FG) against No. 3 Tennessee.
- Posted season highs for points (26 on 10-16 FG) and rebounds (9) at Louisville.
- Dropped in 13 points and added three assists in win over Villanova.
- Contributed 14 points and six rebounds at Georgetown.
- ◆ Collected 17 points against No. rv/25 DePaul.
- Scored 11 points against No. 1 Connecticut, making first four shots in opening 3:54.
- Notched 12 points, six rebounds and career-high six steals against Providence.
- Balanced effort at Cincinnati with game highs of 16 points, five assists and four steals, along with six rebounds.

Allen In The Notre Dame Career Record Book

- 12th in scoring (1,372 points; next up is Shari Matvey (1,373 from '79-83)).
- 6th in field goals attempted (1,250; next up is Karen Robinson (1,304 from '87-91)).
- ◆ 8th in free throw percentage (.795; next up is Karen Robinson (.797 from '87-91)).
- 9th in double-figure scoring games (71; next up is Niele Ivey (76 from '96-01)).
- 9th in minutes played (3,282; next up is Karen Robinson (3,555 from '87-91)).
- Dished out 200th assist at Louisville (Jan. 8), becoming seventh player in school history with 1,000 points, 500 rebounds and 200 assists in career ... 11 steals shy of becoming first player in school history to reach aforementioned marks plus 200 steals.

Allen Against Marquette

- Averaging 12.0 points, 4.3 rebounds and 2.7 steals in three games vs. Marquette.
- Had 17 points, eight rebounds and five steals in last year's game at Marquette.

Allen's Career Statistics

Season	GP-GS	MinAvg.	FG-FGA	Pct.	3FG-3FGA	Pct.	FT-FTA	Pct.	Off	Def	Tot	Avg.	PF-DQ	Α	Т	В	s	Pts	Avg.
2004-05	33-0	794-24.1	87-199	.437	7-16	.438	72-85	.847	48	89	137	4.2	63-1	47	60	11	39	253	7.7
2005-06	30-1	737-24.6	104-285	.365	15-57	.263	32-53	.604	39	91	130	4.3	45-0	39	41	16	41	255	8.5
2006-07	32-32	1082-33.8	213-491	.434	26-85	.306	93-111	.838	63	134	197	6.2	67-1	69	77	18	63	545	17.0
2007-08	23-23	669-29.1	127-275	.462	10-31	.323	55-68	.809	37	79	116	5.0	32-0	58	46	13	46	319	13.9
TOTALS	118-56	3282-27.8	531-1250	.425	58-189	.307	252-317	.795	187	393	580	4.9	207-2	213	224	58	189	1372	11.6



Career Highs

Points

Career......31 vs. St. John's (1/16/07)

Rebounds

Career............ 13 vs. DePaul (2/11/07)

Assists

Career.... 8 vs. Boston College (11/24/07)

Field Goals

Career......14 vs. St. John's (1/16/07)

Field Goal Attempts

Career.....20, five times (MR: at Villanova, 2/13/07)

Three-Point Field Goals

Career....4 vs. North Carolina (3/20/07)

Three-Point Field Goal Attempts

Career.... 7, three times (MR: vs. Rutgers, 2/24/07)

Free Throws

Career......9 vs. West Virginia (2/4/07)

Free Throw Attempts

Career..... 10 vs. West Virginia (2/4/07)

Steals

Career...... 6 vs. Providence (1/30/08)

Blocked Shots

Career......3 vs. South Florida (3/4/06)

Minutes Played

Career.... 40 vs. Bowling Green (11/13/06)

<u>Miscellaneous</u>

Double-doubles	3/0
Double-figure scoring games	.71/19
20-point games	12*/1
Double-figure rebound games	3/0
5-assist games	8/4
5-steal games	6/3
(noted in season/career format)	
* - includes one 30-point game	

2007-08 Game-By-Game	e Statis	tics — Cl	harel Alle	n									
Date Opponent	Min	FG-FGA	3FG-FGA	FT-FTA	Off	Def	Tot	PF	Α	то	Blk	Stl	Pts
N9 Miami (Ohio) ¹ ^	20	4-10	0-0	0-1	3	3	6	3	4	2	0	1	8
N13 Western Kentucky ¹ ^	33	8-18	0-3	0-2	1	5	6	0	2	4	1	4	16
N16 @ #3 Maryland ¹ ^	26	7-15	1-5	1-1	2	3	5	1	1	0	0	0	16
N20 @ Central Michigan^	28	2-6	0-1	2-2	2	5	7	2	2	0	0	0	6
N24 Boston College^	29	5-12	0-2	5-6	0	1	1	1	8	2	0	5	15
N27 Canisius^	21	7-10	1-1	2-2	2	3	5	0	3	1	0	3	17
D2 Michigan^	28	8-11	1-1	2-2	2	5	7	1	5	0	0	1	19
D5 @ Bowling Green^	38	6-13	1-2	4-4	1	6	7	3	2	5	2	1	17
D8 @ Purdue^	32	5-13	0-3	0-0	1	7	8	2	6	1	0	0	10
D12 Valparaiso^	23	7-11	0-0	0-0	0	4	4	0	4	0	1	1	14
D21 @ IUPUI^	26	4-7	0-1	4-4	2	1	3	1	3	1	0	5	12
D29 Saint Francis (Pa.)^	22	4-8	0-0	0-0	1	4	5	0	2	0	1	2	8
J2 @ Richmond^	31	8-15	0-1	2-2	4	2	6	1	1	0	0	0	18
J5 #3 Tennessee^	32	7-13	1-1	2-3	2	2	4	3	2	2	1	2	17
J8 • @ Louisville^	33	10-16	1-2	5-7	1	8	9	2	0	5	1	2	26
J13 • @ #16 West Virginia^	38	3-14	1-4	4-4	0	1	1	1	0	4	0	1	11
J16 • Villanova^	37	4-9	0-0	5-6	1	2	3	0	3	4	0	2	13
J19 • @ Georgetown^	28	4-10	1-1	5-6	5	1	6	1	1	3	2	2	14
J22 • #rv/25 DePaul^	34	5-14	1-1	6-8	2	0	2	1	1	6	0	1	17
J27 • #1 Connecticut^	29	5-14	1-1	0-0	1	2	3	4	0	4	0	2	11
J30 • Providence^	25	3-9	0-0	6-8	3	3	6	0	2	2	1	6	12
F2 • @ Cincinnati^	30	8-17	0-0	0-0	0	6	6	1	5	0	2	4	16
F10 • #15 Pittsburgh^	26	3-10	0-1	0-0	1	5	6	4	1	0	1	1	6

F13 • Marquette
• = indicates BIG EAST Conference game // ^ = indicates game started
1 = Preseason WNIT (semifinalist)

Allen in the BIG EAST Conference

Season	GP-GS	MinAvg.	FG-FGA	Pct.	3FG-3FGA	Pct.	FT-FTA	Pct.	Off	Def	Tot	Avg.	PF-DQ	Α	Т	В	S	Pts	Avg.
2004-05	16-0	403-25.2	50-97	.515	4-7	.571	32-38	.842	26	51	77	4.8	24-0	22	31	2	18	136	8.5
2005-06	16-1	412-25.8	66-179	.369	10-36	.278	10-22	.455	24	42	66	4.1	21-0	19	21	11	25	152	9.5
2006-07	16-16	538-33.6	120-270	.444	12-37	.324	56-65	.862	41	71	112	7.0	33-1	39	36	11	28	308	19.3
2007-08	9-9	280-31.1	45-113	.398	5-10	.500	31-39	.795	14	28	42	4.7	14-0	13	28	7	21	126	14.0
TOTALS	57-26	1633-28.6	281-659	.426	31-90	.344	129-164	.787	105	192	297	5.2	92-1	93	116	31	92	722	12.7

*11 Amanda Tsipis

Guard • 5-9 • Sr.-3V • Perry, Ohio (Perry HS)

Honors/Awards

- ◆ Team tri-captain
- ◆ Dean's List (Fall 2007 3.846 semester GPA in finance & psychology)

2007-08 Highlights

- Has appeared in 15 games, averaging career highs of 1.1 points and 0.6 rebounds per game.
- Played five minutes in season opener vs. Miami (Ohio), scoring career-high three points and grabbing a rebound.
- ◆ Did not score (0-1 3FG) in two minutes against Western Kentucky.
- ◆ Tallied two points (2-2 FT), one rebound, one assist and one steal in season-high six minutes at Central Michigan.
- Played three minutes vs. Boston College.
- Knocked down pair of free throws vs. Canisius, while also tying career high with two rebounds and dishing out one assist in five minutes.
- Matched career high with three points vs. Michigan, connecting on first career triple.
- Appeared in final minute of win at Purdue.
- Scored two points (2-2 FT) and snared a rebound in a career-high-tying seven minutes against Valparaiso.
- Played three minutes in victory at IUPUI.
- Notched two points in career-high-tying seven minutes against Saint Francis (Pa.).
- Delivered an assist in three minutes at Richmond.
- Made first BIG EAST appearance of season in final two minutes at Georgetown.
- Came on in final minute against No. 1 Connecticut.
- Played four minutes against Providence, collecting one rebound.
- Scored two points (2-2 FT) and grabbed an offensive rebound in four minutes of victory at Cincinnati.



Career Highs

Points

Career.... 3, twice (MR: vs. Michigan, 12/2/07)

Rebounds

Career....2, three times (MR: vs. St. Francis, 12/29/07)

Assists

Career.....1, four times (MR: at Richmond, 1/2/08)

Field Goals

Career....1, six times (MR: vs. St. Francis, 12/29/07)

Field Goal Attempts

Career....2, three times (MR: vs. St. Francis, 12/29/07)

Three-Point Field Goals

Career......1 vs. Michigan (12/2/07)

Three-Point Field Goal Attempts

Career......2 vs. St. John's (1/16/07)

Free Throws

Career....2, six times (MR: at Cincinnati, 2/2/08)

Free Throw Attempts

Career.... 2, seven times (MR: at Cincinnati, 2/2/08)

Steals

Career.....2 vs. W. Michigan (11/19/06)

Blocked Shots

Career.....None

Minutes Played

Career....7, three times (MR: vs. St. Francis, 12/29/07)

Miscellaneous

Double-doubles	0/0
Double-figure scoring games	0/0
20-point games	0/0
Double-figure assist games	0/0
5-assist games	0/0
5-steal games	0/0
(noted in season/career format)	

Tsipis' Career Statistics

Season	GP-GS	MinAvg.	FG-FGA	Pct.	3FG-3FGA	Pct.	FT-FTA	Pct.	Off	Def	Tot	Avg.	PF-DQ	Α	Т	В	S	Pts	Avg.
2004-05	12-0	32-2.7	2-5	.400	0-0	.000	2-2	1.000	1	0	1	0.1	1-0	1	2	0	0	6	0.5
2005-06	7-0	14-2.0	0-1	.000	0-1	.000	0-0	.000	0	0	0	0.0	1-0	0	0	0	0	0	0.0
2006-07	16-0	28-1.8	1-4	.250	0-3	.000	2-2	1.000	2	0	2	0.1	2-0	0	1	0	2	4	0.3
2007-08	15-0	57-3.8	3-8	.375	1-3	.333	9-10	.900	3	6	9	0.6	2-0	3	4	0	1	16	1.1
TOTALS	50-0	131-2.6	6-18	.333	1-7	.143	13-14	.929	6	6	12	0.2	6-0	4	7	0	3	26	0.5

2007-08 Game-By-Gam	e Statis	tics — Aı	nanda Ts	ipis									
Date Opponent	Min	FG-FGA	3FG-FGA	FT-FTA	Off	Def	Tot	PF	Α	то	Blk	Stl	Pts
N9 Miami (Ohio) ¹	5	1-1	0-0	1-2	1	0	1	1	0	0	0	0	3
N13 Western Kentucky ¹	2	0-1	0-1	0-0	0	0	0	0	0	1	0	0	0
N16 @ #3 Maryland ¹		Did not pla	у										
N20 @ Central Michigan	6	0-1	0-0	2-2	0	1	1	0	1	0	0	1	2
N24 Boston College	3	0-0	0-0	0-0	0	0	0	0	0	0	0	0	0
N27 Canisius	5	0-0	0-0	2-2	0	2	2	0	1	1	0	0	2
D2 Michigan	4	1-1	1-1	0-0	0	0	0	1	0	0	0	0	3
D5 @ Bowling Green		Did not pla	у										
D8 @ Purdue	1	0-0	0-0	0-0	0	0	0	0	0	0	0	0	0
D12 Valparaiso	7	0-2	0-1	2-2	0	1	1	0	0	2	0	0	2
D21 @ IUPUI	3	0-0	0-0	0-0	0	0	0	0	0	0	0	0	0
D29 Saint Francis (Pa.)	7	1-2	0-0	0-0	1	1	2	0	0	0	0	0	2
J2 @ Richmond	3	0-0	0-0	0-0	0	0	0	0	1	0	0	0	0
J5 #3 Tennessee		Did not pla	У										
J8 • @ Louisville		Did not pla	У										
J13 • @ #16 West Virginia		Did not pla	У										
J16 • Villanova		Did not pla	У										
J19 • @ Georgetown	2	0-0	0-0	0-0	0	0	0	0	0	0	0	0	0
J22 • #rv/25 DePaul		Did not pla	У										
J27 • #1 Connecticut	1	0-0	0-0	0-0	0	0	0	0	0	0	0	0	0
J30 • Providence	4	0-0	0-0	0-0	0	1	1	0	0	0	0	0	0
F2 • @ Cincinnati	4	0-0	0-0	2-2	1	0	1	0	0	0	0	0	2
F10 • #15 Pittsburgh		Did not pla	у										
E40 14													

Tsipis in the BIG EAST Conference

Season	GP-GS	MinAvg.	FG-FGA	Pct.	3FG-3FGA	Pct.	FT-FTA	Pct.	Off	Def	Tot	Avg.	PF-DQ	Α	Т	В	S	Pts	Avg.
2004-05	4-0	11-2.8	1-3	.333	0-0	.000	0-0	.000	1	0	1	0.3	1-0	0	2	0	0	2	0.5
2005-06	3-0	4-1.3	0-0	.000	0-0	.000	0-0	.000	0	0	0	0.0	1-0	0	0	0	0	0	0.0
2006-07	10-0	11-1.1	0-3	.000	0-3	.000	2-2	1.000	0	0	0	0.0	1-0	0	1	0	0	2	0.2
2007-08	4-0	11-2.8	0-0	.000	0-0	.000	2-2	1.000	1	1	2	0.5	0-0	0	0	0	0	2	0.5
TOTALS	21-0	37-1.8	1-6	.167	0-3	.000	4-4	1.000	2	1	3	0.1	3-0	0	3	0	0	6	0.3

F13 • Marquette
• = indicates BIG EAST Conference game // ^ = indicates game started
1 = Preseason WNIT (semifinalist)

*14 Devereaux Peters


Forward • 6-2 • Fr.-HS • Chicago, III. (Fenwick HS)

2007-08 Highlights

- Out for season (torn ACL left knee)
- ◆ Saw action in all 23 games (two starts), averaging 9.0 points and 5.6 rebounds per game with team-leading 1.96 blocks per game, and .522 field goal percentage ... ranks third in BIG EAST in blocked shots (45th in NCAA) and ninth in field goal percentage ... during conference play, ranks eighth in both blocked shots (1.44 bpg) and field goal percentage (.517), and tied for 15th in steals (1.78 spg).
- Made college debut vs. Miami (Ohio), coming off the bench to register six points, eight rebounds and game-high five blocks in 15 minutes.
- Had four points, team-high eight rebounds and three steals against Western Kentucky.
- ◆ Turned in strong performance off the bench at No. 3 Maryland, collecting 12 points (first career double-figure scoring game), six rebounds and two blocks in 34 minutes.
- Carded four points, seven rebounds and three blocks at Central Michigan.
- Registered four points, three assists and three steals against Boston College.
- Returned to double figures with 12 points (5-10 FG) against Canisius, while also chipping in six rebounds and three blocks in team-high 27 minutes.
- Notched 10 points (5-6 FG), four rebounds and three steals in victory over Michigan.
- Tossed in 14 points (6-11 FG), as well as three more steals and four blocks in 31 minutes of overtime win at Bowling Green.
- Had five points (including first-half three-point play) and six rebounds at Purdue.
- Tallied 10 points (4-5 FG), three blocks and two steals in win over Valparaiso.
- Collected 11 points and four blocks at IUPUI.
- Registered 10 points (5-7 FG), eight rebounds and season-best four assists in win over Saint Francis (Pa.).
- Scored 12 points, including season-high 8-10 FT, at Richmond and added three steals.
- Came off bench to tally 10 points (5-10 FG) and eight rebounds vs. No. 3 Tennessee.
- Made first start at Louisville, scoring six points in 15 minutes.
- Notched two points, five rebounds and three steals at No. 16 West Virginia.
- ◆ Had season-high 15 points (5-8 FG, 5-5 FT), six rebounds and season-best seven steals vs. Villanova; most steals by ND player since 1/30/05 (Megan Duffy at Connecticut).
- Scored seven points and grabbed four rebounds at Georgetown.
- Against No. rv/25 DePaul, snared eight rebounds while adding seven points and three blocks.
- Posted first career double-double with 10 points and season-high 12 rebounds in 19 minutes against No. 1 Connecticut.
- Efficient against Providence with 12 points (5-6 FG, 2-2 FT) and four rebounds.
- ♦ Made most of 15 minutes at Cincinnati, tallying 12 points (5-8 FG) and five rebounds.
- Scored 11 points and grabbed five rebounds in 13 minutes vs. No. 15 Pittsburgh before suffering left knee injury at 13:44 mark of second half.
- Sports a 77-inch (6-foot-5) wingspan.

Peters In The Notre Dame Record Book

- 3rd among freshmen in total blocks (45)
- 3rd among freshmen in blocks per game (1.96)



Career Highs

Points

Career...... 15 vs. Villanova (1/16/08)

Rebounds

Career..... 12 vs. Connecticut (1/27/08)

Assists

Career....4 vs. Saint Francis (12/29/07)

Field Goals

Career....6, twice (MR: at BG, 12/5/07)

Field Goal Attempts

Career....... 15 at Maryland (11/16/07)

Three-Point Field Goals

areer.....None

Three-Point Field Goal Attempts

Career.....None

Free Throws

Career.....8 at Richmond (1/2/08)

Free Throw Attempts

Career.....10 at Richmond (1/2/08)

Steals

Career...... 7 vs. Villanova (1/16/08)

Blocked Shots

Career..... 5 vs. Miami (Ohio) (11/9/07)

Minutes Played

Career.......34 at Maryland (11/16/07)

Miscellaneous

Double-doubles	1/1
Double-figure scoring games	. 14/14
20-point games	0/0
Double-figure rebound games	1/1
5-block games	1/1
5-steal games	1/1
(noted in season/career format)	

Peters' Career Statistics

Season	GP-GS	MinAvg.	FG-FGA	Pct.	3FG-3FGA	Pct.	FT-FTA	Pct.	Off	Def	Tot	Avg.	PF-DQ	Α	Т	В	S	Pts	Avg.
2007-08	23-2	468-20.3	82-157	.522	0-0	.000	42-56	.750	57	72	129	5.6	78-5	23	40	45	39	206	9.0
TOTALS	23-2	468-20.3	82-157	.522	0-0	.000	42-56	.750	57	72	129	5.6	78-5	23	40	45	39	206	9.0

2007-08 Game-By-Game Statistics — Devereaux Peters														
Date Opponent	Min	FG-FGA	3FG-FGA	FT-FTA	Off	Def	Tot	PF	Α	то	Blk	Stl	Pts	
N9 Miami (Ohio) ¹	15	2-3	0-0	2-2	2	6	8	3	2	1	5	1	6	
N13 Western Kentucky ¹	22	2-8	0-0	0-0	4	4	8	4	0	2	2	3	4	
N16 @ #3 Maryland ¹	34	6-15	0-0	0-0	4	2	6	0	0	1	2	1	12	
N20 @ Central Michigan	14	2-4	0-0	0-0	2	5	7	2	2	3	3	0	4	
N24 Boston College	18	2-4	0-0	0-0	11	11	2	3	3	1	11	3	4	
N27 Canisius	27	5-10	0-0	2-3	5	11	6	3	2	2	3	1	12	
D2 Michigan	15	5-6	0-0	0-0	1	3	4	4	1	2	11	3	10	
D5 @ Bowling Green	31	6-11	0-0	2-3	2	2	4	4	0	2	4	3	14	
D8 @ Purdue	15	2-5	0-0	1-1	2	4	6	3	0	11	11	1	5	
D12 Valparaiso	22	4-5	0-0	2-2	2	11	3	3	1	2	3	2	10	
D21 @ IUPUI	24	4-8	0-0	3-4	3	11	4	2	0	3	4	0	11	
D29 Saint Francis (Pa.)	25	5-7	0-0	0-2	5	3	8	1	4	2	11	0	10	
J2 @ Richmond	21	2-3	0-0	8-10	2	11	3	4	0	11	11	3	12	
J5 #3 Tennessee	24	5-10	0-0	0-0	4	4	8	5	0	2	11	2	10	
J8 • @ Louisville^	15	2-3	0-0	2-2	1	2	3	5	1	2	2	1	6	
J13 • @ #16 West Virginia^	14	0-1	0-0	2-2	11	4	5	5	0	2	1	3	2	
J16 • Villanova	28	5-8	0-0	5-5	0	6	6	4	1	3	3	7	15	
J19 • @ Georgetown	15	3-8	0-0	1-5	2	2	4	5	2	3	0	0	7	
J22 • #rv/25 DePaul	19	3-7	0-0	1-3	2	6	8	5	0	0	3	2	7	
J27 • #1 Connecticut	19	3-9	0-0	4-4	7	5	12	4	2	1	1	0	10	
J30 • Providence	23	5-6	0-0	2-2	3	1	4	3	1	1	1	11	12	
F2 • @ Cincinnati	15	5-8	0-0	2-2	1	4	5	4	0	1	1	11	12	
F10 • #15 Pittsburgh	13	4-8	0-0	3-4	11	4	5	2	1	2	1	1	11	

Peters in the BIG EAST Conference

Season	GP-GS	MinAvg.	FG-FGA	Pct.	3FG-3FGA	Pct.	FT-FTA	Pct.	Off	Def	Tot	Avg.	PF-DQ	Α	T	В	S	Pts	Avg.
2007-08	9-2	161-17.9	30-58	.517	0-0	.000	22-29	.759	18	34	52	5.8	37-4	8	15	13	16	82	9.1
TOTALS	9-2	161-17.9	30-58	.517	0-0	.000	22-29	.759	18	34	52	5.8	37-4	8	15	13	16	82	9.1

F13 • Marquette
• = indicates BIG EAST Conference game // ^ = indicates game started
1 = Preseason WNIT (semifinalist)

*20 Ashley Barlow

Guard • 5-9 • So.-1V • Indianapolis, Ind. (Pike HS)

Honors/Awards

◆ BIG EAST Weekly Honor Roll (Dec. 17, Jan. 21)

2007-08 Highlights


- Started all 23 games, averaging 12.6 points per game and 1.96 steals per game, along with team-high .348 three-point percentage ... tied for 26th in BIG EAST in scoring, ranks second in free throw percentage (.864; 23rd in NCAA), and is tied for ninth in steals ... during conference play, ranks 24th in scoring (12.6 ppg), second in free throw percentage (.900) and tied for 12th in steals (1.89 spg).
- ◆ Looked strong in season opener vs. Miami (Ohio), scoring 19 points (8-14 FG).
- Paced Irish with game-high 18 points (5-8 FG, 3-4 3FG) against Western Kentucky.
- Played just 12 minutes at No. 3 Maryland due to first-half foul trouble and being shaken up during collision under basket in second half.
- Bounced back well at Central Michigan, posting second career double-double with 12 points (5-9 FG) and career-high 11 rebounds in 18 minutes.
- Chalked up 13 points, seven rebounds and four steals in win over Boston College.
- ◆ Had well-balanced effort against Canisius with game highs of 18 points, seven rebounds, career-best six assists and four steals.
- Scored 10 points before fouling out late in regulation of OT win at Bowling Green.
- ◆ Erupted for (then) career-high 22 points (6-11 FG, 3-6 3FG, 7-7 FT), including 19 in the second half of program's first-ever win at Purdue; sparked 17-5 second-half run with 11 points, including trio of three-pointers (two in 32-second span, second of which put Irish ahead to stay with 12:08 left).
- ◆ Collected game-high 19 points (8-12 FG, 3-4 3FG) in just 22 minutes vs. Valparaiso, scoring 15 points (6-8 FG, 3-4 3FG) in the first half.
- Scored 12 points (5-7 FG, 2-3 3FG) in only 14 minutes against Saint Francis (Pa.).
- Contributed 16 points, including 12 in a pair of key first-half runs, and tied career high with six steals in victory at Richmond.
- Led Irish with team-high 16 points (5-8 FG, 5-5 FT) against Villanova, while also adding four steals and three assists.
- Dropped in team-high 21 points (7-9 FG, 3-5 3FG, 4-4 FT) at Georgetown.
- Rang up career-high (and game-best) 23 points (8-12 FG, 2-3 3FG) and seven rebounds against No. rv/25 DePaul.
- ◆ Led team in scoring for fourth consecutive game with 15 points (13 in second half) against No. 1 Connecticut.
- Tallied 11 points and six rebounds in win at Cincinnati.

Barlow In The Notre Dame Career Record Book

- 3rd in free throw percentage (.843; next up is Megan Duffy (.859 from '02-06)).
- 5th in steals per game (1.96; next up is Michelle Marciniak (2.03 from '91-92)).
- Scored 500th career point on Jan. 5 against No. 3 Tennessee.

Barlow Against Marquette

Collected 12 points (5-9 FG) and six rebounds in last year's game at Marquette.



Career Highs

Points

Career......23 vs. DePaul (1/22/08)

Rebounds

Career....11 at Central Michigan (11/20/07)

Assists

Career........... 6 vs. Canisius (11/27/07)

Field Goals

Career.... 8, three times (MR: vs. DePaul, 1/22/08)

Field Goal Attempts

Career......17 vs. Louisville (2/7/07)

Three-Point Field Goals

Career....3, seven times (MR: at Georgetown, 1/19/08)

Three-Point Field Goal Attempts

Career.... 6, twice (MR: vs. Connecticut, 1/27/08)

Free Throws

Career.... 13 vs. Prairie View (12/28/06)

Free Throw Attempts

Career.... 13 vs. Prairie View (12/28/06)

Steals

Career....6, twice (MR: at Richmond, 1/2/08)

Blocked Shots

Career.....1, four times (MR: vs. Pittsburgh, 2/10/08)

Minutes Played

Career.....38 at Villanova (2/13/07)

Miscellaneous

Double-doubles	2/1
Double-figure scoring games	30/15
20-point games	5/3
Double-figure rebound games	3/1
5-assist games	1/1
5-steal games	5/2
(noted in season/career format)	

Barlow's Career Statistics

Season	GP-GS	MinAvg.	FG-FGA	Pct.	3FG-3FGA	Pct.	FT-FTA	Pct.	Off	Def	Tot	Avg.	PF-DQ	Α	Т	В	s	Pts	Avg.
2006-07	32-3	810-25.3	110-254	.433	19-58	.328	90-109	.826	79	94	173	5.4	80-3	61	70	3	63	329	10.3
2007-08	23-23	581-25.3	95-198	.480	24-69	.348	76-88	.864	37	65	102	4.4	56-1	44	37	1	45	290	12.6
TOTALS	55-26	1391-25.3	205-452	.454	43-127	.339	166-197	.843	116	159	275	5.0	136-4	105	107	4	108	619	11.3

2007-08 Game-By-Game	e Statis	tics — As	shley Bar	low									
Date Opponent	Min	FG-FGA	3FG-FGA	FT-FTA	Off	Def	Tot	PF	Α	то	Blk	Stl	Pts
N9 Miami (Ohio) ¹ ^	29	8-14	1-5	2-2	1	3	4	1	2	1	0	2	19
N13 Western Kentucky ¹ ^	25	5-8	3-4	5-6	1	2	3	4	1	0	0	0	18
N16 @ #3 Maryland ¹ ^	12	0-1	0-1	2-2	0	0	0	3	0	0	0	1	2
N20 @ Central Michigan^	18	5-9	0-1	2-3	3	8	11	3	1	1	0	1	12
N24 Boston College^	24	4-9	1-3	4-4	4	3	7	2	3	1	0	4	13
N27 Canisius^	24	5-9	2-4	6-6	4	3	7	2	6	2	0	4	18
D2 Michigan^	27	1-5	0-2	2-2	0	3	3	4	3	1	0	1	4
D5 @ Bowling Green^	25	4-9	0-1	2-3	2	1	3	5	2	1	0	1	10
D8 @ Purdue^	34	6-11	3-6	7-7	0	3	3	2	2	1	0	5	22
D12 Valparaiso^	22	8-12	3-4	0-0	2	3	5	1	1	1	0	2	19
D21 @ IUPUI^	30	2-5	0-2	0-0	1	5	6	3	3	1	0	1	4
D29 Saint Francis (Pa.)^	14	5-7	2-3	0-0	1	1	2	3	1	2	0	0	12
J2 @ Richmond^	27	5-9	0-2	6-8	2	1	3	2	0	2	0	6	16
J5 #3 Tennessee^	26	3-9	0-2	2-5	2	3	5	0	3	4	0	0	8
J8 • @ Louisville^	28	3-8	0-2	1-1	1	2	3	2	1	1	0	1	7
J13 • @ #16 West Virginia^	21	1-7	1-2	2-2	1	5	6	2	1	4	0	3	5
J16 • Villanova^	32	5-8	1-3	5-5	1	2	3	1	3	4	0	4	16
J19 • @ Georgetown^	28	7-9	3-5	4-4	0	2	2	4	1	4	0	0	21
J22 • #rv/25 DePaul^	29	8-12	2-3	5-6	3	4	7	3	0	2	0	1	23
J27 • #1 Connecticut^	29	5-15	1-6	4-4	0	3	3	2	0	1	0	2	15
J30 ◆ Providence^	25	2-9	0-4	5-6	3	3	6	2	4	0	0	4	9
F2 • @ Cincinnati^	24	2-9	1-3	6-6	3	3	6	1	2	1	0	2	11
F10 • #15 Pittsburgh^	28	1-4	0-1	4-6	2	2	4	4	4	2	1	0	6

Barlow in the BIG EAST Conference

Season	GP-GS	MinAvg.	FG-FGA	Pct.	3FG-3FGA	Pct.	FT-FTA	Pct.	Off	Def	Tot	Avg.	PF-DQ	Α	Т	В	S	Pts	Avg.
2006-07	16-2	408-25.5	62-137	.453	13-34	.382	35-49	.714	34	44	78	4.9	44-2	29	36	1	26	172	10.8
2007-08	9-9	244-27.1	34-81	.420	9-29	.310	36-40	.900	14	26	40	4.4	21-0	16	19	1	17	113	12.6
TOTALS	25-11	652-26.1	96-218	.440	22-63	.349	71-89	.798	48	70	118	4.7	65-2	45	55	2	43	285	11.4

F13 • Marquette
• = indicates BIG EAST Conference game // ^ = indicates game started
1 = Preseason WNIT (semifinalist)

*22 Brittany Mallory

Guard • 5-10 • Fr.-HS • Baltimore, Md. (McDonogh School)

2007-08 Highlights

- Has played in 22 games, averaging 6.6 points and 1.32 steals per game; also second on team with 21 three-point field goals ... during conference play, ranks 12th in BIG EAST with .375 three-point percentage.
- ◆ Made college debut in season opener vs. Miami (Ohio), picking up six points, seven rebounds and two steals in 28 minutes.
- Scored four points in 11 minutes against Western Kentucky.
- ◆ Had three steals in homecoming game at No. 3 Maryland.
- Tallied eight points at Central Michigan, including pair of three-pointers 36 seconds apart that sparked backbreaking 20-0 Irish run late in first half.
- Posted first career double-figure scoring game with 13 points and three steals in 14 minutes against Boston College.
- Scored in double digits for second consecutive outing with 10 points, six rebounds and three assists in win over Canisius.
- Notched seven points against Michigan.
- Came off bench to toss in 12 points at Bowling Green, including 10 in less than five minutes during an 18-6 Irish run late in the first half.
- Tallied season-high four assists and three steals at Purdue.
- Scored 10 points (season-high 6-6 FT) and swiped season-best four steals in victory over Valparaiso.
- Collected nine points and three steals at IUPUI.
- Dropped in seven points with three rebounds and two steals vs. Saint Francis (Pa.).
- Did not play at Richmond after experiencing flu-like symptoms.
- Returned to action vs. No. 3 Tennessee with two points in eight minutes.
- Made BIG EAST debut at Louisville, scoring three points (1-3 3FG) in 16 minutes.
- Had key role in second-half comeback at No. 16 West Virginia, scoring all nine of her points on season-high three three-pointers (seven attempts), including two treys in final five minutes as Irish rallied from 22 points back to within one point twice down stretch.
- Playing at Georgetown in front of nearly 80 family and friends from nearby Baltimore, scored season-high 15 points (5-6 FG, 2-3 3FG) in 23 minutes.
- Scored five points in eight minutes against No. rv/25 DePaul, including two crucial free throws with seven seconds left to pull Irish within one; also forced turnover moments later that gave Irish a look at game-winning shot.
- ◆ Had three points against No. 1 Connecticut; also provided solid defense on Huskies forward Maya Moore, helping to hold her scoreless after opening five minutes.
- Tallied six points with two assists and two steals vs. Providence.
- Collected seven points (1-2 3FG, 4-4 FT) in 18 minutes at Cincinnati.
- Scored five points in nine minutes during win over No. 15 Pittsburgh.



Career Highs

Points

Career..... 15 at Georgetown (1/19/08)

Rebounds

Career..... 7 vs. Miami (Ohio) (11/9/07)

Assists

Career.....4 at Purdue (12/8/07)

Field Goals

Career...... 5 at Georgetown (1/19/08)

Field Goal Attempts

Career......12 vs. Canisius (11/27/07)

Three-Point Field Goals

Career...... 3 at West Virginia (1/13/08)

Three-Point Field Goal Attempts

Career....7, three times (MR: at West Virginia, 1/13/08)

Free Throws

Career.......6 vs. Valparaiso (12/12/07)

Free Throw Attempts

Career....6, twice (MR: vs. Providence, 1/30/08)

Steals

Career......4 vs. Valparaiso (12/12/07)

Blocked Shots

Career......1 vs. Connecticut (1/27/08)

Minutes Played

Career.... 28 vs. Miami (Ohio) (11/9/07)

Miscellaneous

Double-doubles	0/0
Double-figure scoring games	5/5
20-point games	0/0
Double-figure rebound games	0/0
5-assist games	0/0
5-steal games	0/0
(noted in season/career format)	

Mallory's Career Statistics

Season	GP-GS	MinAvg.	FG-FGA	Pct.	3FG-3FGA	Pct.	FT-FTA	Pct.	Off	Def	Tot	Avg.	PF-DQ	Α	T	В	S	Pts	Avg.
2007-08	22-0	362-16.5	46-131	.351	21-79	.266	32-40	.800	14	25	39	1.8	40-0	20	18	1	29	145	6.6
TOTALS	22-0	362-16.5	46-131	.351	21-79	.266	32-40	.800	14	25	39	1.8	40-0	20	18	1	29	145	6.6

200	7-08 Game-By-Game	e Statis	tics — B	rittany Ma	allory									
Date	Opponent	Min	FG-FGA	3FG-FGA	FT-FTA	Off	Def	Tot	PF	Α	то	Blk	Stl	Pts
<u>N9</u>	Miami (Ohio) ¹	28	2-9	2-7	0-0	3	4	7	2	1	2	0	2	6
<u>N13</u>	Western Kentucky ¹	11	2-4	0-2	0-0	0	0	0	3	0	0	0	0	4
<u>N16</u>	@ #3 Maryland1	17	0-5	0-3	1-2	1	0	1	2	1	0	0	3	1
<u>N20</u>	@ Central Michigan	16	3-6	2-5	0-0	0	4	4	4	11	2	0	11	8
<u>N24</u>	Boston College	14	4-10	2-6	3-4	1	0	1	1	0	1	0	3	13
<u>N27</u>	Canisius	22	4-12	2-6	0-1	3	3	6	2	3	0	0	1	10
<u>D2</u>	Michigan	19	3-10	1-6	0-0	0	0	0	4	1	3	0	0	7
<u>D5</u>	@ Bowling Green	23	3-7	2-5	4-4	1	2	3	1	0	0	0	0	12
<u>D8</u>	@ Purdue	11	0-3	0-3	0-0	0	1	1	0	4	1	0	3	0
<u>D12</u>	Valparaiso	24	2-6	0-3	6-6	3	0	3	2	1	1	0	4	10
<u>D21</u>	@ IUPUI	20	4-9	0-1	1-1	0	3	3	1	0	0	0	3	9
<u>D29</u>	Saint Francis (Pa.)	18	2-9	1-7	2-2	1	2	3	2	1	0	0	2	7
<u>J2</u>	@ Richmond	Did	not play (ill	ness)										
<u>J5</u>	#3 Tennessee	8	1-5	0-1	0-0	0	1	1	0	1	0	0	0	2
<u>J8</u>	• @ Louisville	16	1-3	1-3	0-0	0	0	0	1	11	1	0	11	3
<u>J13</u>	• @ #16 West Virginia	18	3-7	3-7	0-0	0	0	0	4	11	0	0	11	9
<u>J16</u>	• Villanova	12	1-3	1-2	0-0	0	0	0	2	11	1	0	0	3
<u>J19</u>	@ Georgetown	23	5-6	2-3	3-5	11	2	3	1	11	0	0	11	15
<u>J22</u>	• #rv/25 DePaul	8	1-2	0-0	3-3	0	0	0	1	0	0	0	0	5
<u>J27</u>	• #1 Connecticut	12	1-4	1-3	0-0	0	1	1	1	0	2	1	0	3
<u>J30</u>	Providence	15	1-6	0-3	4-6	0	0	0	2	2	2	0	2	6
<u>F2</u>	@ Cincinnati	18	1-2	1-2	4-4	0	2	2	4	0	1	0	1	7
<u>F10</u>	• #15 Pittsburgh	9	2-3	0-1	1-2	0	0	0	0	0	1	0	1	5

Mallory in the BIG EAST Conference

Season	GP-GS	MinAvg.	FG-FGA	Pct.	3FG-3FGA	Pct.	FT-FTA	Pct.	Off	Def	Tot	Avg.	PF-DQ	Α	T	В	S	Pts	Avg.
2007-08	9-0	131-14.6	16-36	.444	9-24	.375	15-20	.750	1	5	6	0.7	16-0	6	8	1	7	56	6.2
TOTALS	9-0	131-14.6	16-36	.444	9-24	.375	15-20	.750	1	5	6	0.7	16-0	6	8	1	7	56	6.2

F13 • Marquette
• = indicates BIG EAST Conference game // ^ = indicates game started
1 = Preseason WNIT (semifinalist)

*23 Melissa Lechlitner

Guard • 5-7 • So.-1V • Mishawaka, Ind. (South Bend St. Joseph's HS)

Honors/Awards

Preseason All-America (CSTV.com - honorable mention)

2007-08 Highlights

- Has played in all 23 games, averaging 5.7 points and 2.87 assists per game with 1.74 assist/turnover ratio.
- Registered 10 points (4-7 FG, 2-3 3FG) and game-high six assists in season opener against Miami (Ohio).
- Chalked up 12 points (4-7 FG, 4-5 FT) and career-high-tying four steals in victory over Western Kentucky.
- Reached double figures for third time with 12 points (4-8 FG, 3-3 FT) and game-high three assists at Central Michigan.
- Collected seven points (3-6 FG) and two assists against Canisius.
- ◆ Had four assists with only one turnover in 21 minutes vs. Michigan.
- Played major role off bench in overtime win at Bowling Green, scoring nine points and dishing out four assists (one turnover) in season-high 30 minutes; also converted 3-of-4 free throws in extra period to help Irish earn victory.
- Had four points and two steals in program's first-ever win at Purdue.
- Delivered season-high seven assists (one turnover) along with six points in win over Valparaiso.
- Picked up six points, four assists and three rebounds vs. Saint Francis (Pa.).
- Had four points and two assists (no turnovers) in win at Richmond.
- Tallied six points and three assists against No. 3 Tennessee.
- Scored five points and handed out three assists at Louisville.
- Contributed four points and two rebounds against Villanova.
- Rang up season-high 13 points (5-6 FG) and six assists (one turnover) at Georgetown.
- Collected 10 points and four assists in win over Providence.
- Notched two points, four rebounds and four assists in victory at Cincinnati.
- ◆ Had 12 points (5-7 FG), four rebounds and three assists in win over No. 15 Pittsburgh.
- Averaging 8.0 points and 3.67 assists in past three games.



Career Highs

Points

Career......18 vs. Syracuse (1/20/07)

Rebounds

Career......6 vs. Syracuse (1/20/07)

Assist

Career..........9 vs. St. John's (1/16/07)

Field Goals

Career......7 vs. Syracuse (1/20/07)

Field Goal Attempts

Career.....14 at South Florida (1/13/07)

Three-Point Field Goals

Career....3, twice (MR: vs. Syracuse, 1/20/07)

Three-Point Field Goal Attempts

Career......7 vs. St. John's (1/16/07)

Free Throws

Career......... 8 at Providence (2/17/07)

Free Throw Attempts

Career......... 9 at Providence (2/17/07)

Steals

Career....4, twice (MR: vs. WKU, 11/13/07)

Blocked Shots

Career.....1 at Villanova (2/13/07)

Minutes Played

Career.....36 at South Florida (1/13/07)

Miscellaneous

Double-doubles	0/0
Double-figure scoring games	14/6
20-point games	0/0
Double-figure assist games	0/0
5-assist games	8/3
5-steal games	0/0
(noted in season/career format)	

Lechlitner's Career Statistics

Season	GP-GS	MinAvg.	FG-FGA	Pct.	3FG-3FGA	Pct.	FT-FTA	Pct.	Off	Def	Tot	Avg.	PF-DQ	Α	Т	В	s	Pts	Avg.
2006-07	31-0	744-24.0	68-198	.343	12-61	.197	47-62	.758	14	49	63	2.0	41-1	83	61	1	40	195	6.3
2007-08	23-0	498-21.7	49-134	.366	7-32	.219	25-35	.714	9	29	38	1.7	23-0	66	38	0	23	130	5.7
TOTALS	54-0	1242-23.0	117-332	.352	19-93	.204	72-97	.742	23	78	101	1.9	64-1	149	99	1	63	325	6.0

2007-08 Game-By-Game	e Statis	tics — M	elissa Le	chlitner									
Date Opponent	Min	FG-FGA	3FG-FGA	FT-FTA	Off	Def	Tot	PF	Α	то	Blk	Stl	Pts
N9 Miami (Ohio) ¹	24	4-7	2-3	0-0	0	1	1	0	6	2	0	0	10
N13 Western Kentucky ¹	26	4-7	0-2	4-5	0	1	1	1	2	3	0	4	12
N16 @ #3 Maryland ¹	20	2-5	0-0	0-0	0	0	0	2	1	1	0	0	4
N20 @ Central Michigan	23	4-8	1-4	3-3	0	3	3	2	3	3	0	1	12
N24 Boston College	22	1-6	0-2	0-0	3	0	3	0	1	2	0	2	2
N27 Canisius	19	3-6	1-3	0-0	0	0	0	2	2	3	0	1	7
D2 Michigan	21	0-2	0-1	0-0	0	3	3	1	4	1	0	2	0
D5 @ Bowling Green	30	2-8	1-4	4-6	0	1	1	1	4	1	0	1	9
D8 @ Purdue	17	2-4	0-0	0-0	0	0	0	1	1	0	0	2	4
D12 Valparaiso	26	2-5	0-0	2-2	0	1	1	2	7	1	0	0	6
D21 @ IUPUI	18	0-5	0-0	1-2	0	1	1	0	1	2	0	1	1
D29 Saint Francis (Pa.)	27	3-9	0-1	0-0	0	3	3	3	4	3	0	1	6
J2 @ Richmond	23	1-3	1-2	1-2	0	1	1	1	2	0	0	1	4
J5 #3 Tennessee	23	3-7	0-1	0-0	0	1	1	0	3	2	0	1	6
J8 • @ Louisville	25	2-7	0-1	1-2	0	0	0	2	3	3	0	1	5
J13 • @ #16 West Virginia	18	0-5	0-2	1-2	1	3	4	0	2	0	0	0	1
J16 • Villanova	14	2-4	0-0	0-0	1	1	2	2	0	1	0	1	4
J19 • @ Georgetown	27	5-6	0-1	3-5	2	1	3	0	6	1	0	2	13
J22 • #rv/25 DePaul	16	0-3	0-0	0-0	0	0	0	1	2	0	0	0	0
J27 • #1 Connecticut	9	0-2	0-0	0-0	0	0	0	1	1	2	0	0	0
J30 • Providence	26	3-12	1-3	3-4	1	1	2	0	4	4	0	2	10
F2 • @ Cincinnati	21	1-6	0-2	0-0	1	3	4	0	4	2	0	0	2
F10 • #15 Pittsburgh	23	5-7	0-0	2-2	0	4	4	11	3	1	0	0	12

Lechlitner in the BIG EAST Conference

Season	GP-GS	MinAvg.	FG-FGA	Pct.	3FG-3FGA	Pct.	FT-FTA	Pct.	Off	Def	Tot	Avg.	PF-DQ	Α	Т	В	S	Pts	Avg.
2006-07	15-0	389-25.9	46-114	.404	5-33	.152	22-30	.733	9	22	31	2.1	15-0	48	31	1	18	119	7.9
2007-08	9-0	179-19.9	18-52	.346	1-9	.111	10-15	.667	6	13	19	2.1	7-0	25	14	0	6	47	5.2
TOTALS	24-0	568-23.7	64-166	.386	6-42	.143	32-45	.711	15	35	50	2.1	22-0	73	45	1	24	166	6.9

F13 • Marquette
• = indicates BIG EAST Conference game // ^ = indicates game started
1 = Preseason WNIT (semifinalist)

*24 Lindsay Schrader

Guard • 6-0 • Jr.-1V • Bartlett, Ill. (Bartlett HS)

2007-08 Highlights

- Returning from season-long layoff (torn ACL), has appeared in all 23 games (22 starts), averaging 10.4 points (third on team) and team-high 5.8 rebounds ... during conference play, ranks ninth in BIG EAST in field goal percentage (.494) and is tied for 18th in rebounding (6.0 rpg).
- ◆ Erupted in first meaningful game since March 19, 2006 (nearly 20 months), making her first six shots from the field and scoring game-high 20 points (10-12 FG) in only 17 minutes vs. Miami (Ohio) her first career "point-a-minute" game.
- Scored eight points and grabbed six rebounds against Western Kentucky.
- Collected 10 points and team-high eight rebounds at No. 3 Maryland.
- Picked up 10 points and game-high three steals at Central Michigan.
- Registered team highs of 16 points (7-12 FG) and eight rebounds vs. Boston College.
- Tallied 10 points, six rebounds and four assists in win vs. Canisius.
- Notched 11 points and two steals against Michigan.
- ◆ Earned first double-double since Dec. 17, 2005 with team-high 17 points and game-high 12 rebounds at Bowling Green; also canned three consecutive baskets in 80-second span down stretch in regulation to seemingly clinch victory for Irish.
- Had eight points and team-high 10 rebounds in program's first-ever win at Purdue.
- Collected 10 points and career-high-tying three steals at IUPUI.
- Registered eight points and five assists vs. Saint Francis (Pa.).
- Pulled down game-high 10 rebounds, while adding seven points and four assists in victory at Richmond.
- Tallied eight points and seven rebounds in BIG EAST opener at Louisville.
- Had perfect shooting night vs. Villanova (5-5 FG, 2-2 FT), finishing with 12 points and game-high eight rebounds; second perfect shooting game of career (min. 5 attempts) following 6-for-6 effort at Wisconsin on Dec. 4, 2005.
- Looked sharp at Georgetown with 12 points (6-11 FG) and seven rebounds.
- Notched 10 points and career-high six assists vs. No. 1 Connecticut.
- Finished with game highs of 15 points (7-9 FG) and nine rebounds against Providence.
- ◆ Tallied 12 points, team-high eight rebounds and career-high-tying three steals in win over No. 15 Pittsburgh.

Schrader In The Notre Dame Career Record Book

Scored 500th career point on Jan. 19 at Georgetown.

Schrader Against Marguette

 Had three points, 10 rebounds and four assists in only prior matchup vs. Marquette on Jan. 10, 2006, at the Joyce Center.



Career Highs

Points

Career.... 29 vs. Boston College (3/19/06)

Rebounds

Career......14 vs. Michigan (11/18/05)

Assists

Career...... 6 vs. Connecticut (1/27/08)

Field Goals

Career.... 12 vs. Boston College (3/19/06)

Field Goal Attempts

Career.... 23 vs. Boston College (3/19/06)

Three-Point Field Goals

Career....1, five times (MR: vs. WKU, 11/13/07)

Three-Point Field Goal Attempts

Career...... 2 at Rutgers (1/24/06)

Free Throws

Career.... 6, twice (MR: vs. USF, 3/4/06)

Free Throw Attempts

Career...... 10 at Syracuse (1/31/06)

Steals

Career....3, five times (MR: vs. Pittsburgh, 2/10/08)

Blocked Shots

Career......3 vs. Connecticut (3/5/06)

Minutes Played

Career....40, twice (MR: at BG, 12/5/07)

Miscellaneous

Double-doubles	3/1
Double-figure scoring games	27/13
20-point games	4/1
Double-figure rebound games	6/3
5-assist games	2/2
5-steal games	0/0
(noted in season/career format)	

Schrader's Career Statistics

Season	GP-GS	MinAvg.	FG-FGA	Pct.	3FG-3FGA	Pct.	FT-FTA	Pct.	Off	Def	Tot	Avg.	PF-DQ	Α	Т	В	S	Pts	Avg.
2005-06	30-27	858-28.6	127-287	.443	4-7	.571	58-111	.523	36	126	162	5.4	55-1	52	57	11	33	316	10.5
2006-07			Did n	ot play	(injured)														
2007-08	23-22	607-26.4	103-218	.472	1-2	.500	32-54	.593	49	85	134	5.8	21-0	45	33	0	33	239	10.4
TOTALS	53-49	1465-27.6	230-505	.455	5-9	.556	90-165	.545	85	211	296	5.6	76-1	97	90	11	66	555	10.5

2007-08 Game-By-Gam	e Statis	tics — Li	ndsay Sc	hrader									
Date Opponent	Min	FG-FGA	3FG-FGA	FT-FTA	Off	Def	Tot	PF	Α	то	Blk	Stl	Pts
N9 Miami (Ohio)1A	17	10-12	0-0	0-0	1	0	1	3	3	1	0	1	20
N13 Western Kentucky ¹ ^	23	2-11	1-1	3-4	2	4	6	2	1	2	0	1	8
N16 @ #3 Maryland ¹ ^	33	5-13	0-0	0-3	3	5	8	1	0	0	0	1	10
N20 @ Central Michigan^	24	5-8	0-0	0-2	1	4	5	0	1	0	0	3	10
N24 Boston College^	28	7-12	0-0	2-6	2	6	8	1	1	4	0	2	16
N27 Canisius^	24	5-10	0-1	0-2	3	3	6	0	4	0	0	2	10
D2 Michigan^	25	5-11	0-0	1-2	0	3	3	0	1	1	0	2	11
D5 @ Bowling Green^	40-	7-13	0-0	3-4	4	8	12	1	1	1	0	2	17
D8 @ Purdue^	29	3-8	0-0	2-2	2	8	10	0	1	6	0	1	88
D12 Valparaiso^	19	2-7	0-0	3-4	2	2	4	1	2	1	0	2	7
D21 @ IUPUI^	23	4-14	0-0	2-2	2	2	4	1	1	1	0	3	10
D29 Saint Francis (Pa.)^	22	4-8	0-0	0-0	2	1	3	1	5	2	0	2	88
J2 @ Richmond^	28	3-7	0-0	1-2	4	6	10	2	4	1	0	0	7
J5 #3 Tennessee^	25	3-7	0-0	1-1	0	0	0	0	2	1	0	2	7
J8 • @ Louisville^	28	4-8	0-0	0-1	4	3	7	0	0	3	0	1	88
J13 • @ #16 West Virginia	22	1-5	0-0	4-6	1	3	4	2	0	0	0	0	6
J16 • Villanova^	31	5-5	0-0	2-2	5	3	8	0	2	2	0	0	12
J19 • @ Georgetown^	29	6-11	0-0	0-0	2	5	7	3	2	3	0	1	12
J22 • #rv/25 DePaul^	31	3-7	0-0	2-2	2	1	3	0	4	0	0	1	8
J27 • #1 Connecticut^	29	4-12	0-0	2-3	2	2	4	0	6	1	0	1	10
J30 ● Providence^	17	7-9	0-0	1-2	3	6	9	2	1	2	0	1	15
F2 • @ Cincinnati^	25	2-6	0-0	3-4	0	4	4	11	2	1	0	1	7
F10 • #15 Pittsburgh^	35	6-14	0-0	0-0	2	6	8	0	1	0	0	3	12

Schrader in the BIG EAST Conference

Season	GP-GS	MinAvg.	FG-FGA	Pct.	3FG-3FGA	Pct.	FT-FTA	Pct.	Off	Def	Tot	Avg.	PF-DQ	Α	Т	В	s	Pts	Avg.
2005-06	16-13	442-27.6	63-151	.417	2-5	.400	34-60	.567	19	64	83	5.2	25-0	28	27	5	16	162	10.1
2006-07			Did n	ot play	(injured)														
2007-08	9-8	247-27.4	38-77	.494	0-0	.000	14-20	.700	21	33	54	6.0	8-0	18	12	0	9	90	10.0
TOTALS	25-21	689-27.6	101-228	.443	2-5	.400	48-80	.600	40	97	137	5.5	33-0	46	39	5	25	252	10.1

F13 • Marquette
• = indicates BIG EAST Conference game // ^ = indicates game started
1 = Preseason WNIT (semifinalist)

*32 Becca Bruszewski

Forward • 6-1 • Fr.-HS • Valparaiso, Ind. (Wheeler HS)

2007-08 Highlights

- ◆ Has appeared in all 23 games, averaging 4.5 points and 2.6 rebounds per game with team-high .578 field goal percentage ... during conference play, tied for fifth in BIG EAST in free throw percentage (.857).
- Made college debut in season opener vs. Miami (Ohio), scoring a late bucket and adding one assist.
- Did not score in two minutes against Western Kentucky.
- Provided solid effort off the bench at No. 3 Maryland with four points, seven rebounds and two assists in 11 minutes.
- ◆ Had best scoring day of young career at Central Michigan, dropping in game-high 13 points (6-9 FG) and grabbing four rebounds, all in second half.
- Reached double digits for second consecutive game with 10 points (4-5 FG) and five rebounds in 11 minutes vs. Boston College.
- Collected six points (3-5 FG) and season-high three steals against Canisius.
- Made both of her shots (four points) and snared two rebounds at Purdue.
- Scored five points (2-2 FG) and grabbed two rebounds in win over Valparaiso.
- Tallied three points (3-4 FT) in victory at IUPUI.
- Scored three points in 12 minutes vs. Saint Francis (Pa.).
- Tossed in seven points with two steals in 11 minutes at Richmond.
- Battled well against No. 3 Tennessee, notching four points and season-high-tying seven rebounds in season-best 24 minutes.
- Knocked down first career three-pointer in win at Louisville.
- Registered five points (season-high 5-6 FT) and four rebounds at No. 16 West Virginia.
- Made most of her nine minutes at Georgetown, scoring 10 points (3-3 FG, 4-5 FT); second time this season she's narrowly missed a "point-a-minute" game (minimum of 10 minutes played to qualify).
- ◆ Chalked up seven points (5-5 FT) and five rebounds against No. 1 Connecticut.
- Collected four points and three rebounds in win over Providence.
- ◆ Turned in solid outing against No. 15 Pittsburgh with 10 points (4-5 FG), six rebounds and season-high-tying two assists in 20 minutes.



Career Highs

Points

Career....13 at Central Michigan (11/20/07)

Rebounds

Career....7, twice (MR: vs. Tennessee, 1/5/08)

Assists

Career.... 2, twice (MR: vs. Pittsburgh, 2/10/08)

Field Goals

Career.... 6 at Central Michigan (11/20/07)

Field Goal Attempts

Career....9 at Central Michigan (11/20/07)

Three-Point Field Goals

Career...... 1 at Louisville (1/8/08)

Three-Point Field Goal Attempts

Career....1, twice (MR: at West Virginia, 1/13/08)

Free Throws

Career.... 5, twice (MR: vs. Connecticut, 1/27/08)

Free Throw Attempts

Career...... 6 at West Virginia (1/13/08)

Steals

Career......3 vs. Canisius (11/27/07)

Blocked Shots

Career.... 1, five times (MR: vs. Pittsburgh, 2/10/08)

Minutes Played

Career......24 vs. Tennessee (1/5/08)

Miscellaneous

Double-doubles	0/0
Double-figure scoring games	4/4
20-point games	0/0
Double-figure rebound games	0/0
5-block games	0/0
5-steal games	0/0
(noted in season/career format)	

Bruszewski's Career Statistics

Seas	son	GP-GS	MinAvg.	FG-FGA	Pct.	3FG-3FGA	Pct.	FT-FTA	Pct.	Off	Def	Tot	Avg.	PF-DQ	Α	Т	В	S	Pts	Avg.
2007	'-08	23-0	278-12.1	37-64	.578	1-2	.500	29-40	.725	27	32	59	2.6	36-0	10	22	5	12	104	4.5
TOT	ALS	23-0	278-12.1	37-64	.578	1-2	.500	29-40	.725	27	32	59	2.6	36-0	10	22	5	12	104	4.5

2007-0	8 Game-By-Game	Statist	ics — Be	ecca Brus	zewski									
Date Opp	ponent	Min	FG-FGA	3FG-FGA	FT-FTA	Off	Def	Tot	PF	Α	то	Blk	Stl	Pts
N9 Mia	ımi (Ohio)¹	9	1-2	0-0	0-0	0	0	0	0	1	0	0	0	2
N13 Wes	stern Kentucky1	2	0-0	0-0	0-0	0	0	0	0	0	0	0	0	0
N16 @#	3 Maryland1	11	2-8	0-0	0-0	4	3	7	3	2	0	1	0	4
N20 @ C	Central Michigan	20	6-9	0-0	1-2	3	1	4	2	1	0	1	0	13
N24 Bos	ston College	11	4-5	0-0	2-5	4	1	5	3	0	1	0	0	10
N27 Can	nisius	18	3-5	0-0	0-0	1	2	3	1	1	2	0	3	6
D2 Mic	higan	11	0-1	0-0	0-0	1	1	2	1	0	1	0	1	0
D5 @ B	Bowling Green	6	0-0	0-0	0-0	0	1	1	1	0	0	0	1	0
D8 @ P	Purdue	16	2-2	0-0	0-0	0	2	2	2	0	11	0	1	4
D12 Valp	oaraiso	13	2-2	0-0	1-2	2	0	2	4	0	1	0	0	5
D21 @ IU	JPUI	7	0-1	0-0	3-4	0	1	1	1	0	1	0	0	3
D29 Sair	nt Francis (Pa.)	12	1-1	0-0	1-2	1	0	1	0	0	1	0	0	3
J2 @ R	Richmond	11	2-4	0-0	3-4	0	2	2	2	0	4	1	2	7
J5 #3 7	Tennessee	24	2-3	0-0	0-0	2	5	7	1	1	1	0	0	4
<u>J8 •@</u>	Louisville	8	1-3	1-1	0-0	1	1	2	4	0	0	0	0	3
<u>J13 •@</u>	#16 West Virginia	20	0-2	0-1	5-6	2	2	4	2	1	2	0	0	5
<u>J16 • Vi</u>	illanova	5	1-2	0-0	0-0	0	0	0	0	0	1	0	0	2
<u>J19 •@</u>	Georgetown	9	3-3	0-0	4-5	0	0	0	2	0	0	0	0	10
<u>J22</u> • #r	v/25 DePaul	3	0-0	0-0	2-2	0	0	0	0	0	0	0	0	2
<u>J27</u> • #1	1 Connecticut	10	1-1	0-0	5-5	3	2	5	1	0	1	0	1	7
<u>J30</u> • Pr	rovidence	17	2-4	0-0	0-1	3	0	3	0	1	3	0	1	4
F2 • @	Cincinnati	15	0-1	0-0	0-0	0	2	2	3	0	1	1	1	0
F10 • #1	15 Pittsburgh	20	4-5	0-0	2-2	0	6	6	3	2	1	1	1	10

Bruszewski in the BIG EAST Conference

Season	GP-GS	MinAvg.	FG-FGA	Pct.	3FG-3FGA	Pct.	FT-FTA	Pct.	Off	Def	Tot	Avg.	PF-DQ	Α	Т	В	S	Pts	Avg.
2007-08	9-0	107-11.9	12-21	.571	1-2	.500	18-21	.857	9	13	22	2.4	15-0	4	9	2	4	43	4.8
TOTALS	9-0	107-11.9	12-21	.571	1-2	.500	18-21	.857	9	13	22	2.4	15-0	4	9	2	4	43	4.8

F13 • Marquette
• = indicates BIG EAST Conference game // ^ = indicates game started
1 = Preseason WNIT (semifinalist)

*33 Melissa D'Amico

Center • 6-5 • Sr.-3V • Manorville, N.Y. (William Floyd HS)

2007-08 Highlights

- Has played in 21 games (starting 10 times), averaging 3.3 points and 2.1 rebounds per game with .558 field goal percentage.
- Made most of reserve role in season opener vs. Miami (Ohio), scoring 11 points (3-4 FG, 5-6 FT) while adding five rebounds and two blocks in 15 minutes.
- Efficient effort against Western Kentucky with eight points (4-5 FG) in nine minutes ... scored six points and grabbed two rebounds in final 4:31 of first half when other Irish posts in foul trouble.
- Nearly perfect shooting night at Central Michigan, scoring 10 points (3-3 FG, 4-5 FT) and adding four rebounds, two blocks and two steals in 16 minutes.
- Made first start of season vs. Boston College, scoring four points and grabbing four rebounds in 14 minutes.
- ◆ Had six points (3-6 FG) and four rebounds in season-high 19 minutes vs. Michigan.
- Got Irish rolling in win over Valparaiso, scoring six of her seven points in first 3:33 of contest.
- Matched season high with two blocks in six minutes at Louisville.
- ◆ Had two points on first-half putback against No. rv/25 DePaul.
- Collected two points and three rebounds in 10 minutes vs. No. 1 Connecticut.
- Picked up four points and two rebounds in win over Providence.

D'Amico In The Notre Dame Career Record Book

- 10th in blocked shots (90; next up is Heidi Bunek (93 from '85-89)).
- Scored 500th career point on Nov. 13 vs. Western Kentucky.
- Appeared in 100th career game on Dec. 29 vs. Saint Francis (Pa.).



Career Highs

Points

Career....20, twice (MR: vs. IUPUI, 12/16/06)

Rebounds

Career......11 vs. St. John's (1/16/07)

Assist

Career.....3 vs. W. Michigan (11/19/06)

Field Goals

Career....10 vs. Arkansas St. (12/17/05)

Field Goal Attempts

Career.... 14 vs. Prairie View (12/28/06)

Three-Point Field Goals

areer.....None

Three-Point Field Goal Attempts

Career.....None

Free Throws

Career.... 6 vs. Central Michigan (11/10/06)

Free Throw Attempts

Career......10 vs. Utah (12/18/05)

Steals

Career....2, eight times (MR: at Purdue, 12/8/07)

Blocked Shots

Career.... 3, three times (MR: vs. IUPUI, 12/16/06)

Minutes Played

Career.....35 vs. Indiana (12/3/06)

Miscellaneous

Double-doubles	3/0
Double-figure scoring games	. 24/2
20-point games	2/0
Double-figure rebound games	4/0
5-block games	0/0
(noted in season/career format)	

D'Amico's Career Statistics

Season	GP-GS	MinAvg.	FG-FGA	Pct.	3FG-3FGA	Pct.	FT-FTA	Pct.	Off	Def	Tot	Avg.	PF-DQ	Α	Т	В	S	Pts	Avg.
2004-05	26-0	159-6.1	21-48	.438	0-0	.000	7-16	.438	15	22	37	1.4	34-0	4	14	12	3	49	1.9
2005-06	30-17	561-18.7	72-154	.468	0-0	.000	33-61	.541	38	72	110	3.7	61-0	14	49	35	12	177	5.9
2006-07	32-29	653-20.4	104-197	.528	0-0	.000	48-61	.787	49	99	148	4.6	66-0	17	39	30	16	256	8.0
2007-08	21-10	198-9.4	29-52	.558	0-0	.000	12-15	.800	20	25	45	2.1	21-0	5	12	13	8	70	3.3
TOTALS	109-56	1571-14.4	226-451	.501	0-0	.000	100-153	.654	122	218	340	3.1	182-0	40	114	90	39	552	5.1

2007-08 Game-By-Gam	e Statis	tics — M	elissa D' <i>l</i>	Amico									
Date Opponent	Min	FG-FGA	3FG-FGA	FT-FTA	Off	Def	Tot	PF	Α	то	Blk	Stl	Pts
N9 Miami (Ohio)1	15	3-4	0-0	5-6	1	4	5	2	1	1	2	1	11
N13 Western Kentucky ¹	9	4-5	0-0	0-0	2	0	2	1	0	1	0	0	8
N16 @ #3 Maryland ¹	6	0-0	0-0	0-0	0	0	0	0	0	0	0	0	0
N20 @ Central Michigan	16	3-3	0-0	4-5	1	3	4	0	1	0	2	2	10
N24 Boston College^	14	2-4	0-0	0-0	3	1	4	1	1	1	0	0	4
N27 Canisius^	9	1-4	0-0	0-0	0	3	3	3	0	2	0	1	2
D2 Michigan^	19	3-6	0-0	0-0	1	3	4	1	0	1	0	0	6
D5 @ Bowling Green^	6	1-2	0-0	0-0	0	0	0	1	0	0	0	0	2
D8 @ Purdue^	13	1-2	0-0	0-0	1	0	1	0	0	1	0	2	2
D12 Valparaiso^	14	3-4	0-0	1-2	3	2	5	0	0	2	2	0	7
D21 @ IUPUI^	12	1-1	0-0	0-0	0	1	1	1	0	1	1	1	2
D29 Saint Francis (Pa.)^	10	2-2	0-0	0-0	1	1	2	0	1	1	1	0	4
J2 @ Richmond^	11	2-6	0-0	0-0	3	1	4	3	0	0	2	0	4
J5 #3 Tennessee^	4	0-0	0-0	0-0	0	0	0	0	0	0	0	0	0
J8 • @ Louisville	6	0-2	0-0	0-0	0	2	2	0	0	0	2	0	0
J13 • @ #16 West Virginia	11	0-0	0-0	0-0	0	0	0	0	0	0	0	0	0
J16 • Villanova		Did not pla	у										
J19 • @ Georgetown	2	0-1	0-0	0-0	0	1	1	2	0	0	0	0	0
J22 • #rv/25 DePaul	3	1-2	0-0	0-0	1	0	1	0	0	0	0	0	2
J27 • #1 Connecticut	10	1-2	0-0	0-0	2	1	3	0	1	1	1	0	2
J30 • Providence	11	1-2	0-0	2-2	0	2	2	3	0	0	0	1	4
F2 • @ Cincinnati	7	0-0	0-0	0-0	1	0	1	3	0	0	0	0	0
F10 • #15 Pittsburgh		Did not pla	у										

D'Amico in the BIG EAST Conference

Season	GP-GS	MinAvg.	FG-FGA	Pct.	3FG-3FGA	Pct.	FT-FTA	Pct.	Off	Def	Tot	Avg.	PF-DQ	Α	Т	В	s	Pts	Avg.
2004-05	11-0	47-4.3	7-13	.538	0-0	.000	2-4	.500	2	8	10	0.9	11-0	2	5	3	0	16	1.5
2005-06	16-6	273-17.1	28-72	.389	0-0	.000	7-17	.412	13	32	45	2.8	24-0	10	24	17	6	63	3.9
2006-07	16-14	298-18.6	40-85	.471	0-0	.000	24-28	.857	21	49	70	4.4	30-0	4	20	14	5	104	6.5
2007-08	7-0	40-5.7	3-9	.333	0-0	.000	2-2	1.000	4	6	10	1.4	8-0	1	1	3	1	8	1.1
TOTALS	50-21	658-13.2	78-179	.436	0-0	.000	35-51	.686	40	95	135	2.7	73-0	17	50	37	12	191	3.8

F13 • Marquette
• = indicates BIG EAST Conference game // ^ = indicates game started
1 = Preseason WNIT (semifinalist)

*52 Erica Williamson

Center • 6-4 • So.-1V • Charlotte, N.C. (South Mecklenburg HS)

2007-08 Highlights

- ◆ Played in all 23 games (starting 12 her first career starts), averaging 6.1 points, 4.0 rebounds and 0.9 blocks per game.
- Made debut in starting lineup for season opener vs. Miami (Ohio), registering six points and team-high nine rebounds in 18 minutes.
- Had two points and four rebounds against Western Kentucky.
- Notched four points and career-high-tying two assists at No. 3 Maryland.
- Collected six points (3-6 FG) and two blocks in nine minutes at Central Michigan.
- Came off bench for first time this season vs. Boston College, tallying five points and five rebounds in 13 minutes.
- Tallied five points and three rebounds against Canisius.
- Scored two points in 10 minutes vs. Michigan before leaving with back injury.
- Picked up six points (2-3 FG, 2-2 FT) and two rebounds in 10 minutes vs. Valparaiso.
- Posted nine points (all in second half) and seven rebounds in nine minutes at IUPUI.
- ◆ Registered career-high 16 points (6-9 FG), game-high eight rebounds and season-high three blocks in 20 minutes against Saint Francis (Pa.).
- Continued resurgence with 12 points, six rebounds and two blocks in only 17 minutes at Richmond.
- Collected 11 points (career-best 7-8 FT) and six rebounds at Louisville.
- Made first career BIG EAST start at No. 16 West Virginia, logging seven points, three rebounds and two blocks.
- ◆ Chalked up 10 points (3-5 FG, 4-5 FT), five rebounds and career-high-tying two assists at Georgetown.
- Matched career high with 16 points (5-10 FG, 6-9 FT) against No. rv/25 DePaul, while adding six rebounds and two blocks.
- Tallied five points and team-high eight rebounds at Cincinnati.
- ◆ Had six points (6-6 FT) and four rebounds in win over No. 15 Pittsburgh.

Williamson In The Notre Dame Career Record Book

10th in blocked shots per game (1.09; next up is Katryna Gaither (1.1 from '93-97)).



Career Highs

Points

Career.... 16, twice (MR: vs. DePaul, 1/22/08)

Rebounds

Career.....18 at South Florida (1/13/07)

Assists

Career....2, four times (MR: at Georgetown, 1/19/08)

Field Goals

Career.....7 vs. Prairie View (12/28/06)

Field Goal Attempts

Career......11 at Pittsburgh (1/31/07)

Three-Point Field Goals

Career.....None

Three-Point Field Goal Attempts

Career.....None

Free Throws

Career...... 7 at Louisville (1/8/08)

Free Throw Attempts

Career......9 vs. DePaul (1/22/08)

Steals

Career....2, three times (MR: vs. DePaul, 2/11/07)

Blocked Shots

Career.... 5 vs. Central Michigan (11/10/06)

Minutes Played

Career.....28 at South Florida (1/13/07)

Miscellaneous

Double-doubles1/0
Double-figure scoring games 11/5
20-point games0/0
Double-figure rebound games 2/0
5-block games1/0
(noted in season/career format)

Williamson's Career Statistics

Season	GP-GS	MinAvg.	FG-FGA	Pct.	3FG-3FGA	Pct.	FT-FTA	Pct.	Off	Def	Tot	Avg.	PF-DQ	Α	Т	В	s	Pts	Avg.
2006-07	31-0	516-16.6	64-137	.467	0-0	.000	61-95	.642	59	104	163	5.3	79-1	12	40	39	18	189	6.1
2007-08	23-12	328-14.3	47-98	.480	0-0	.000	46-66	.697	45	47	92	4.0	40-0	13	18	20	4	140	6.1
TOTALS	54-12	844-15.6	111-235	.472	0-0	.000	107-161	.665	104	151	255	4.7	119-1	25	58	59	22	329	6.1

2007-08 Game-By-Game Statistics — Erica Williamson													
Date Opponent	Min	FG-FGA	3FG-FGA	FT-FTA	Off	Def	Tot	PF	Α	то	Blk	Stl	Pts
N9 Miami (Ohio) ¹ ^	18	3-6	0-0	0-0	5	4	9	0	2	0	1	0	6
N13 Western Kentucky ¹ ^	17	1-2	0-0	0-0	1	3	4	4	1	2	1	0	2
N16 @ #3 Maryland ¹ ^	14	2-3	0-0	0-0	1	0	1	1	2	1	0	0	4
N20 @ Central Michigan^	9	3-6	0-0	0-0	1	1	2	1	1	2	2	1	6
N24 Boston College	13	2-6	0-0	1-2	3	2	5	3	0	0	1	0	5
N27 Canisius	12	2-4	0-0	1-3	1	2	3	2	1	0	1	0	5
D2 Michigan	10	1-2	0-0	0-0	0	1	1	2	0	0	0	0	2
D5 @ Bowling Green	6	1-1	0-0	0-0	0	1	1	0	0	1	0	0	2
D8 @ Purdue	4	0-0	0-0	0-2	0	0	0	0	0	1	0	0	0
D12 Valparaiso	10	2-3	0-0	2-2	0	2	2	1	0	0	1	0	6
D21 @ IUPUI	9	3-9	0-0	3-5	4	3	7	1	0	2	1	0	9
D29 Saint Francis (Pa.)	20	6-9	0-0	4-6	5	3	8	2	0	1	3	0	16
J2 @ Richmond	17	4-8	0-0	4-6	3	3	6	4	0	0	2	1	12
J5 #3 Tennessee	14	1-3	0-0	3-4	3	1	4	2	0	1	1	0	5
J8 • @ Louisville	19	2-3	0-0	7-8	4	2	6	4	0	1	1	0	11
J13 • @ #16 West Virginia^	18	3-7	0-0	1-2	2	1	3	1	0	2	2	0	7
J16 • Villanova^	8	1-2	0-0	0-0	0	1	1	1	0	1	1	0	2
J19 • @ Georgetown^	22	3-5	0-0	4-5	3	2	5	1	2	1	0	0	10
J22 • #rv/25 DePaul^	26	5-10	0-0	6-9	2	4	6	1	1	1	2	1	16
J27 • #1 Connecticut^	17	0-1	0-0	0-0	2	1	3	3	1	0	0	0	0
J30 ● Providence^	14	1-4	0-0	1-2	2	1	3	3	0	0	0	1	3
F2 • @ Cincinnati^	15	1-1	0-0	3-4	0	8	8	1	1	1	0	0	5
F10 ● #15 Pittsburgh^	16	0-3	0-0	6-6	3	1	4	2	1	0	0	0	6

Williamson in the BIG EAST Conference

Season	GP-GS	MinAvg.	FG-FGA	Pct.	3FG-3FGA	Pct.	FT-FTA	Pct.	Off	Def	Tot	Avg.	PF-DQ	Α	Т	В	s	Pts	Avg.
2006-07	16-0	277-17.3	30-71	.423	0-0	.000	33-48	.688	30	59	89	5.6	40-1	8	18	18	10	93	5.8
2007-08	9-8	155-17.2	16-36	.444	0-0	.000	28-36	.778	18	21	39	4.3	17-0	6	7	6	2	60	6.7
TOTALS	25-8	432-17.3	46-107	.430	0-0	.000	61-84	.726	48	80	128	5.1	57-1	14	25	24	12	153	6.1

F13 • Marquette
• = indicates BIG EAST Conference game // ^ = indicates game started
1 = Preseason WNIT (semifinalist)