2009-10 NOTRE DAME **MEN'S BASKETBALL**

2009-10 Schedule

Date	Opponent	Time
11/1	LEWIS COLLEGE#	W, 70-54
11/6	QUINCY#	W, 75-54
11/14	NORTH FLORIDA	W, 86-65
11/16	SAINT FRANCIS (PA)	W, 95-72
11/19	LONG BEACH STATE	W, 82-62
11/22	LIBERTY!	W, 91-72
11/24	(23/-) KENNESAW STATE!	W, 80-62
11/27	(23/-) Northwestern!	L, 58-72
11/28	(23/-) Saint Louis!	W, 64-52
12/1	IDAHO STATE	W, 80-70
12/6	UCF	W, 90-72
12/9	IUPUI	W, 93-70
12/12	LOYOLA MARYMOUNT	L, 85-87
12/19	UCLA (CBS)	W, 84-73
12/22	BUCKNELL	W, 101-69
12/30	PROVIDENCE* (BEN)	W, 93-78
1/2	at Connecticut* (10/10) (ESPNU)	L, 70-82
1/5	at USF* (ESPNU)	W, 74-73
1/9	WEST VIRGINIA* (8/8) (ESPNU)	W, 70-68
1/16	at Cincinnati* (ESPNU)	L, 58-60
1/18	SYRACUSE* (5/5) (ESPN)	L, 71-84
1/23	DEPAUL* (BEN)	W, 87-77
1/27	at Villanova* (3/3) (ESPN)	L, 72-90
1/30	at Rutgers* (ESPN2)	L, 73-74
2/4	CINCINNATI* (ESPN)	9:00 p.m.
2/7	USF* (BEN)	Noon
2/11	at Seton Hall* (ESPNU)	7:00 p.m.
2/14	ST. JOHN'S* (BEN)	7:30 p.m.
2/17	at Louisville* (ESPN2)	7:00 p.m.
2/24	PITTSBURGH* (ESPN2)	7:00 p.m.
2/27	at Georgetown* (CBS)	Noon
3/3	CONNECTICUT* (ESPN)	7:00 p.m.
3/6	at Marquette* (BEN)	2:00 p.m.
3/9-13	BIG EAST Championship	
3/18-21	NCAA First & Second Rounds	
3/25-28		
4/3	NCAA Final Four - Semifinals	
4/5	NCAA FInal Four - Final	
	vition Game	

- Chicago Invitational Challenge * - BIG EAST Conference Game

Home games in **BOLD CAPS** All times are EST

) - indicates Associated Press and ESPN/USA Today rankings at time of game

Game 23



Notre Dame (15-7, 4-5) vs. Cincinnati (13-7, 4-4) Thursday, Feb. 4, 2010 • 9:00 p.m. Purcell Pavilion at the Joyce Center (9,154) Notre Dame, Ind.

ESPN

TV:

Dave Pasch (play-by-play analyst) Doris Burke (color analyst)

Radio: Jack Nolan (play-by-play analyst) Jordan Cornette (color analyst)

Notre Dame Sports Properties originates the Notre Dame Radio Network which includes: WSBT AM 960 (South Bend, Ind.); WLS AM 890 (Chicago, III.); WXNT-AM 1420 in Indianapolis, Ind.; WEFM FM 95.9 (Michigan City, Ind.); WLYV AM 1450 (Ft. Wayne, Ind.); ESPN AM 1480 - WRSW (Warsaw, Ind.); WLUV AM 1520 (Rockford, III.); WVIL FM 101.3 (Jacksonville, III.); KWOC AM 930 (Poplar Bluff, Mo.); WJLS AM 560 (Beckley, W. Va.); WKKX AM 1600 (Wheeling, W. Va.); SIRIUS Satellite (159) and XM Radio (117); and www.und.com.

Real-Time Stats: Live in-game statistics are available for all home games via the Notre Dame athletic website (www.und.com).

0 p.m. Notre Dame vs. Cincinnati 0 p.m.

• Notre Dame (15-7, 4-5) returns home for a two-game homestand when the Irish play host to Cincinnati (13-7, 4-4) in the second meeting of the season between the two teams. Notre Dame will be looking to end a twogame slide following back-to-back road losses at Villanova (90-72) and Rutgers (74-73).

• The Bearcats are one of the three repeat opponents the Irish will be facing this year. Their other two repeat opponents are USF and Connecticut. Notre Dame is 1-2 versus its three repeat opponents this season.

• This will be the ninth meeting between the two teams with the Irish leading the all-time series 5-3. In the four meetings between the two schools in BIG EAST play, the series is tied 2-2.

• This will be the Bearcats third visit to Notre Dame. The first was on Dec. 6, 1939 with the Irish earning a 54-17 victory.

 In the only matchup between the teams at Purcell Pavilion, Notre Dame earned a 91-74 on Jan. 15, 2008.

- Mike Brey is 3-2 all-time against Cincinnati.
- Notre Dame is 3-11 in its last 14 BIG EAST regular-season road games.
- Notre Dame is 1-3 versus ranked teams this season. The Irish produced

a 70-68 win over then No. 8 West Virginia at Purcell Pavilion on Jan. 8. The other losses have come against No. 10 Connecticut (70-62) and No. 3

	PROBABLE STARTING LINEUP							
	2009-10 Statistics							
No.	Player	Pos	Ht.	Wt.	Yr.	PPG.	RPG	Notes
1	Tyrone Nash	F	6-8	220	Jr.	7.7	5.3	Averaging career-high figures in points and rebounds
44	Luke Harangody	F	6-8	246	Sr.	24.2	9.7	10 double-doubles (points & rebounds) this season
21	Tim Abromaitis	F	6-8	235	Jr.	16.7	4.7	First career double-double with 17 pts. & 10 rebs. vs. Rutgers
3	Tory Jackson	G	5-11	195	Sr.	8.0	2.8	Carries a 3.68 assist-to-turnover ratio
23	Ben Hansbrough	G	6-3	206	Sr.	11.7	3.4	Tallied 18 pts., five rebs., five assts., & four steals against Rutgers
	OFF THE BENCH							
						20	009-10 St	atistics
No.	Player	Pos	Ht.	Wt.	Yr.	PPG.	RPG	Notes
5	Tom Kopko	G	6-2	183	Jr.	1.0	0.0	Matched a season-high total with three points vs. Bucknell
14	Scott Martin	G	6-8	219	Jr.			Will miss entire season with a torn ACL
20	Jonathan Peoples	G	6-3	207	Sr.	4.7	2.2	Scored a career-high 23 points against Providence
25	Tom Knight	F	6-9	251	Fr.			Has not played this season
32	Joey Brooks	G	6-5	215	Fr.	2.3	0.6	Scored five points versus West Virginia
33	Mike Broghammer	F	6-9	245	Fr.	2.0	1.2	Matched a career-high total with five points versus Bucknell
34	Carleton Scott	F	6-7	217	Jr.	3.2	3.6	Averaging career-high figures in points and rebounds
41	Tim Andree	F	6-8	210	Sr.	0.6	0.4	Fourth-year walk-on; father Tim played basketball at ND (1979-83)
45	Jack Cooley	F	6-9	244	Fr.	0.9	1.8	Notched career-highs in points (5) and rebounds (8) vs. Bucknell

Villanova (90-72) on the road and to No. 5 Syracuse (84-71) at home.

• In the loss at Rutgers, Notre Dame had four players in double figures. Luke Harangody led the Irish with 19 points and seven rebounds, while Tim Abromaitis finished with his first career double-double as he registered 17 points and a career-high 10 rebounds. Ben Hansbrough added 18 points, nine rebounds, five assists and three steals, while Tory Jackson netted 11 points, grabbed six rebounds and dished off three assists.

• Notre Dame has won 65 of its last 70 (.929) home games and is 27-4 (.871) in its last 31 BIG EAST regular-season home contests.

Checking The National Statistics

• **Luke Harangody** currently is third nationally with a 24.2 scoring average and is 29th in rebounding (9.7).

• **Tory Jackson** is second nationally in assist-to-turnover ratio (3.68), while **Ben Hansbrough** is third at 3.44.

• **Tim Abromaitis** is third nationally in three-point field goal percentage (.477) and 40th in free-throw percentage (.859).

• As a team in the national statistics, Notre Dame ranks first in assist-to-turnover ratio (1.78), fourth in assists (18.4), 27th in field goal percentage (.478), 21st in scoring offense (79.9) and 14th in three-point field goal percentage (.403).

Notre Dame Basketball Raises \$250,000 For Haiti

• Fundraising efforts held in conjunction with the Notre Dame men's basketball game against DePaul (Jan. 23) and women's basketball contest versus West Virginia (Jan. 24) raised more than \$250,000 in donations for the relief efforts in Haiti in the aftermath of the devastating earthquake. Notre Dame donated full gate receipts and net concession revenue from both games. In addition, a collection organized by the Notre Dame Student-Athlete Advisory Council raised more than \$25,000 from fans and alumni who contributed during the games. The Notre Dame Monogram Club also added a \$10,000 matching gift to the student total.

Brey Gets Wins No. 200, No. 300

• Notre Dame's win over Providence on Dec. 30 gave head coach Mike Brey his 200th win with the Irish. In his 10th season along the Irish sidelines, he owns a 203-108 (.653) record. He is one of only three coaches in school history with 200 ca-

2009-10 Notre Dame Men's Basketball

reer wins. George Keogan (1923-43) won 327 games during his tenure, while Digger Phelps (1971-91) earned 393 victories during his 20-year tenure. Brey's 100th win with the Irish came on Feb. 16, 2005 in a 70-64 victory at home against Georgetown.

• Brey picked up his 300th career win against USF on Jan. 5. He owns a 302-160 (.654) ledger in 15 seasons as head coach.

Check Out This Stat Line

• In Notre Dame's win against DePaul on Jan. 23, the Irish dished off 22 assists and turned the ball over just twice. The two turnovers were the fewest ever for Notre Dame during Mike Brey's tenure and the fewest for an Irish team in a BIG EAST game. The Irish did not commit a turnover until the 10:31 mark of the second half.

• Notre Dame did not turn the ball over in the first half. It was the first time that an Irish team under Brey did not commit a turnover in the first half and it was the second non-turnover half for the Irish in the Brey era.

• The Fighting Irish have had nine games this season with 20plus assists.

Series vs. Cincinnati							
Notre Dar	Notre Dame leads 5-3						
Home: 2-0), Away: 1-2, Neutral: 2-	1					
Date	Site	Result	Score				
12-6-39	Notre Dame, IN	W	54-17				
3-22-75	Las Cruces, NM* (ot)	L	87-95				
3-13-76	Lawrence, KS#	W	79-78				
11-25-00	Indianapolis, IN&	W	69-51				
2-18-07	Cincinnati, OH	W	76-64				
1-15-08	Notre Dame, IN	W	91-74				
2-4-09	Cincinnati, OH	L	83-93				
1-16-10	1-16-10 Cincinnati, OH L 58-60						
*-NCAA Tournament (third round)							
#-NCAA Tournament (first round)							
&–Wooden Tradition							

Double Duty

• It's been a busy last few weeks for first-year assistant men's basketball coach Martin Ingelsby as he and his wife Colleen became first-time parents. The couple welcomed twins (William Thomas and Kate Elizabeth) on Tuesday, Dec. 15 at 9:30 a.m. Ingelsby, who played point guard for the Irish from 1997-2001 and served as Notre Dame's coordinator of basketball operations for six years, was promoted to his current position in July 2009.

• During the week the twins were born, Ingelsby was the assistant responsible for the UCLA scout on Dec. 19.

Hot Shots

• Notre Dame shot a season-best 60.7 percent against Bucknell on Dec. 22.

• Notre Dame shot 53.8 percent from the field against West Virginia on Jan. 9 which marked the second time this season that the Irish shot better than 50.0 percent.

• The Irish shot 75.0 percent (18-24) in the first half against the Mountaineers and that was the best-ever shooting percentage by a Notre Dame team in a half under head coach Mike Brey. In that contest, the Irish also finished the game by hitting 53.8 percent (7-13) from beyond the three-point arc. The Irish have shot better than 50.0 percent from three-point range in six contests.

Streaking Along

• Luke Harangody, who has scored in double figures in all 22 games this season, has a 27-game double-figure scoring streak heading into the Cincinnati game. That is the second-longest streak of his career. The longest double-figure scoring streak of his career is 50 games.

• Harangody has scored in double figures in all but 13 of the 121 games he has played in during his college career.

Moving Up The Charts

• Luke Harangody reached the 2,000-point plateau against Idaho State with the game's first basket to become the program's seventh 2,000-point scorer and joined Austin Carr - 2,560 points (1968-71); Adrian Dantley - 2,223 (1973-76); Chris Thomas - 2,195 points (2001-05); Pat Garrity - 2,085 (1994-98) and Troy Murphy - 2,058 (1998-01) in that illustrious group. He currently is second in program history with 2,356 career points. Harangody also is the first player in school history to score 2,000 points and grab 1,000 rebounds. Harangody reached the 1,000-rebound mark against Kennesaw State on Nov. 24 and now has 1,163 career rebounds, which ranks second in school history. He is just the fifth player in Notre Dame basketball history to grab 1,000 rebounds.

Ironmen

• Irish seniors **Luke Harangody**, **Tory Jackson** and **Jonathan Peoples** have logged heavy playing time in their Irish careers. The trio has played in a combined 361 contests and been in the starting lineup on 224 occasions.

• Harangody has made 105 consecutive starts in the 121 contests he has played as he earned a spot in the starting lineup in the 16th game of his freshman season. He has averaged 29.4 minutes per game throughout his playing career. He missed the only two games of his career last season when he was diagnosed with pneumonia.

• Jackson has never missed a game during his collegiate career (123 contests) and has started 109 games while averaging 32.3 minutes per game. • Harangody and Jackson are two of eight players in Notre Dame history with 100 or more career starts.

• Peoples has played in 117 career games. He started the first eight games of this season and has earned 10 starts overall during his career.

Thirty Something Guys

• Luke Harangody's season-high 36-point outing against USF on Jan. 5 marked his second straight 30-point performance after finishing with 31 in Notre Dame's loss at Connecticut. It marked the second time in his career that he has produced back-to-back 30-point outings. Last year against Georgetown, he scored 31 points and followed that up with 30-point outing against Seton Hall.

• The last Notre Dame player to score 30-plus points in three consecutive games was Adrian Dantley as he scored 30-plus points in six straight games in 1976 — 34 vs. Pittsburgh (1-13-76), 33 vs. Ball State (1-14-76), 35 vs. Xavier (1-17-76), 30 vs. St. Joseph's (1-21-76), 30 vs. UCLA (1-24-76) and 31 vs. DePaul (1-28-76).

• Harangody notched his fourth 30-point outing of the season and 13th of his career with his 31-point effort against Syracuse on Jan. 18.

• **Tim Abromaitis** has two 30-point outings of his own this season. He scored 31 points against Central Florida on Dec. 6 and netted 30 points against DePaul on Jan. 23 which marked a career-high in BIG EAST play for the Irish junior.

Terrific Tory

• **Tory Jackson** dished off a career-high 15 assists against Syracuse on Jan. 18, including 10 in the first half. It marked the seventh time in his career that he dished off 10 or more assists.

National	Polls (Feb. 1)
АР Тор 25	ESPN/USA Today Coaches Poll
1. Kansas	1. Kansas
2. Villanova	2. Villanova
3. Syracuse	3. Kentucky
4. Kentucky	4. Syracuse
5. Michigan State	5. Michigan State
6. West Virginia	6. West Virginia
7. Georgetown	7. Purdue
8. Purdue	8. Georgetown
9. Texas	9. Duke
10. Kansas State	10. Texas
Duke	11. Kansas State
12. BYU	12. BYU
13. Ohio State	13. Gonzaga
14. Tennessee	14. Tennessee
15. New Mexico	15. Butler
16. Wisconsin	16. Wisconsin
17. Gonzaga	17. Temple
18. Vanderbilt	18. Ohio State
19. Temple	19. Georgia Tech
20. Bayİor	20. Vanderbilt
21. Georgia Tech	21. Pittsburgh
22. Pittsburgh	22. Northern Iowa
23. Butler	23. New Mexico
24. Northern Iowa	24. Baylor
25. Mississippi	25. Cornell



• The 15 assists were the most for an Irish player in a BIG EAST game and the most since Tim Singleton dished off 14 against Dayton on Feb. 21, 1989.

• Jackson has turned the ball over just 34 times this season and has had six games this season in which he hasn't turned the ball over.

Block Party

• Notre Dame's 10 blocked shots against IUPUI on Dec. 9 were the most for the Irish since they blocked 10 against Mt. St. Mary's on Nov. 29, 2003.

• Luke Harangody and Carleton Scott both registered career-high block totals with five and three, respectively, against the Jaguars. Jonathan Peoples and Tim Abromaitis also added blocks in the contest.

• Harangody currently ranks eighth in Notre Dame history with 93 career blocks.

Double Trouble

• Luke Harangody has posted 10 double-doubles this season. He has 61 in his career and eclipsed the program mark of 56 set by LaPhonso Ellis from 1988-92. Harangody notched 25 double-doubles one season ago after registering 19 as a sophomore. He had seven double-doubles during his freshman campaign.

Double The Pleasure Three Times

• Notre Dame got double-doubles from three players in its win over DePaul on Jan. 23. **Luke Harangody** registered his 10th of the season and 61st of his career as he netted 24 points and grabbed 11 rebounds. **Ben Hansbrough** notched his second double-double of the season and second of his career as he scored 15 points and grabbed a career-best 10 rebounds. **Tyrone Nash** was the third Irish player to produce a double-double as he matched his career with 13 points along with collecting 10 boards. It marked the first double-double of his career.

• The last time Notre Dame had three players register double-doubles was on Feb. 9, 2002 when the Irish had four players record double-doubles in a 116-111 victory at Georgetown that was decided in four overtimes.

A New Era In Notre Dame Basketball — Purcell Pavilion 🗌 at the Joyce Center

at the Joyce Center • Notre Dame basketball received a facelift in 2009-10 as the largest renovation in Joyce Center history signaled the opening of Purcell Pavilion. The \$26.3-million project, which began with groundbreaking ceremonies in September 2008, was made possible by lead gifts from Philip J. Purcell III, Vincent J. Naimoli and Mike Leep, Sr. The renovation encompassed construction of a new three-story structure at the south end of the arena that includes a new three-story lobby, the Notre Dame ticket operations (approximately 4,500 square feet) and a varsity shop to sell apparel and souvenirs (approximately 3,000 square feet), in addition to a new club seating and hospitality area. Replacement of the existing Joyce Center arena seating, including the installation of chair-back seating throughout the arena, took place during the summer of 2009 following Commencement Exercises in May.

• The arena is Purcell Pavilion at the Joyce Center — and the new club/hospitality area (and two outdoor patios) will be named the Naimoli Family Sports Club Room. The new varsity shop will be named the Mike Leep Sr. Varsity Shop, while the three-story atrium is named after former Notre Dame athletic director Dick Rosenthal.

Class of 2010 Aims For History

• The Irish senior class of **Luke Harangody**, **Tory Jackson**, **Jonathan Peoples** and **Tim Andree** is looking to become the all-time winningest class in career and BIG EAST Conference regular-season victories at Notre Dame. The quartet has an 85-38 record for a .691 winning percentage and is 37-24 (.607) overall in BIG EAST play. They need eight wins to surpass the 92 wins from the 1975-79 and 1977-81 classes. The most BIG EAST wins are 40 set by Irish teams from 2000-04 and 2004-08.

	BIG EAST Conference All-Time Leaders	
1		

Points (league games only)					
1. Lawrence Moten	Syracuse	1991-95	1,405		
2. Troy Bell	Boston College	1999-03	1,388		
3. Terry Dehere	Seton Hall	1989-93	1,320		
4. Chris Mullin	St. John's	1981-85	1,290		
5. Kerry Kittles	Villanova	1992-96	1,288		
6. Dana Barros	Boston College	1985-89	1,257		
7. Luke Harangody	Notre Dame	2006-	1,255		
8. Felipe Lopez	St. John's	1994-98	1,222		
9. Bill Curley	Boston College	1990-94	1,177		
10. Ryan Gomes	Providence	2001-05	1,173		
11. John Wallace	Syracuse	1992-96	1,170		
12. Malik Sealy	St. John's	1988-92	1,165		
13. Zendon Hamilton	St. John's	1994-98	1,152		
14. Danya Abrams	Boston College	1993-97	1,148		
15. Eric Murdock	Providence	1987-91	1,145		
16. Chris Smith	Connecticut	1988-92	1,140		
17. Jamel Thomas	Providence	1995-99	1,135		
18. Andre McCloud	Seton Hall	1982-86	1,113		
19. Pat Garrity	Notre Dame	1995-98	1,107		
20. Chris Thomas	Notre Dame	2001-05	1,099		
21. Tim James	Miami	1995-99	1,062		
22. Darius Rice	Miami	2000-04	1,060		
23. Charles Smith	Pittsburgh	1984-88	1,047		
24. Richard Hamilton	Connecticut	1996-99	1,046		
25. Jerel McNeal	Marquette	2005-09	1,038		
Rebounds (league game	s only)				
1. Derrick Coleman	Syracuse	1986-90	701		
2. Michael Smith	Providence	1991-94	630		
3. Luke Harangody	Notre Dame	2006-	625		
4. Danya Abrams	Boston College	1993-97	609		
5. Geoff McDermott	Providence	2005-09	598		
6. Patrick Ewing	Georgetown	1981-85	597		
7. John Wallace	Syracuse	1992-96	582		
8. Zendon Hamilton	Śt. John's	1994-98	580		
Jeff Adrien	Connecticut	2005-09	580		
10. Bill Curley	Boston College	1990-94	561		



Andrean Honors Harangody

• Luke Harangody was honored by his alma mater, Andrean High School, in a special ceremony on Dec. 5 as the school designated the evening *Luke Harangody Night*. Harangody's No. 40 jersey that he wore in high school was honored by the school in a pre-game ceremony and was the first-ever to be recognized in this special ceremony.

• Harangody led Andrean to a 67-29 record, won two Athletic Conference crowns (2005 and 2006) and three sectional titles. A two-time all-state and all-conference honoree, he finished his career with 1,527 points (18.8 ppg.) and 850 rebounds (10.5 rpg.).

Harangody Tabbed As National Player of the Week

• Luke Harangody was honored by the United States Basketball Writers Association (USBWA) as the Oscar Robertson National Player of the Week on Jan. 12 after averaging 30.0 points and 5.5 rebounds and shooting 57.9 percent (22-38) in Notre Dame's wins over USF and West Virginia. He topped the 30-point mark for the third time this season when he scored 36 points and grabbed six rebounds in the 74-73 victory against USF. He followed that up with 24 points and five rebounds in the win over the Mountaineers. Harangody also was named the BIG EAST Player of the Week for the fifth time in his career.

Harangody Tops Associated Press Preseason All-America Team

• Luke Harangody was the leading vote-getter on the Associated Press Preseason All-America Team that was announced Nov. 2. Harangody received 57 votes from the 65-member media panel. Joining him on the preseason AP All-America team was junior Cole Aldrich of Kansas (49 votes), senior Sherron Collins of Kansas (39 votes), junior Patrick Patterson of Kentucky (35 votes) and junior Kyle Singler of Duke (30 votes).

• Harangody also was one of nine BIG EAST players named to the 50-person 2009-10 Naismith Trophy Preseason Watch List that was announced by the Atlanta Tipoff Club.

• In August, Harangody was named to the John R. Wooden All-America Team Preseason Top 50 List and also was among 30 players named to the Midseason list. Among the 50 returnees, he is the only two-time member of that squad having earned a spot on the 10-member team in both 2008 and 2009. He was recently named to the Wooden Award Midseason 30 List.

• Harangody also was named as one of 30 candidates in men's basketball for the Lowe's Senior CLASS Award.

Same Game, New Number

• Irish fans and opponents will not see the familiar No. 2 worn by **Tory Jackson** in his first three seasons as he has switched jersey numbers and is wearing No. 3 in 2009-10.

Points a Plenty

• Notre Dame has scored 80-plus points in 13 of 22 contests this season and scored 90-plus points on six occasions.

• The Irish topped the 90-point mark for the second time in as many outings in the 93-78 win over Providence on Dec. 30.

• In a 101-69 victory over Bucknell on Dec. 22, the Irish topped the 100-point mark for the first time this season and the 12th time during Mike Brey's tenure.

• Currently, Notre Dame is averaging 79.9 ppg.

• Through its first five games, Notre Dame was averaging 86.8 points per game and yielding just 66.6 to its opponents. The Irish opened up the season scoring 80 or more points in all five games. The last time Notre Dame topped the 80-point mark in the first five games of a season was in 1978-79.

Teleconference Schedules

2009-10 Notre Dame Men's Basketball Teleconference Phone Number: 877-674-0006 Passcode: 517886

Tues., Feb. 16 10:00 a.m. (ET) Mon., Mar. 1 10:00 a.m. (ET)

2009-10 BIG EAST Teleconferences

(Contact the BIG EAST Conference for				
teleconference	number information)			
Feb. 4 and Feb.	. 18			
11:00 a.m.	Jay Wright, Villanova			
11:08 a.m.	Keno Davis, Providence			
11:16 a.m.	Stan Heath, USF			
11:24 a.m.	Jim Calhoun, Connecticut			
11:32 a.m.	Norm Roberts, St. John's			
11:40 a.m.	Jerry Wainwright, DePaul			
11:48 a.m.	John Thompson, III, Georgetown			
11:56 a.m.	Bobby Gonzalez, Seton Hall			
	,			

Feb. 11 and Feb. 25

11:00 a.m.	Buzz Williams, Marquette
11:08 a.m.	Mike Brey, Notre Dame
11:16 a.m.	Bob Huggins, West Virginia
11:24 a.m.	Fred Hill, Rutgers
11:32 a.m.	Jamie Dixon, Pittsburgh
11:40 a.m.	Mick Cronin, Cincinnati
11:48 a.m.	Jim Boeheim, Syracuse
11:56 a.m.	Rick Pitino, Louisville

• The Irish averaged just 61.0 ppg. in the final two games of the Chicago Invitational Challenge at the UIC Pavilion. The 58 points in a 72-58 loss to Northwestern were the fewest scored by Notre Dame since a 66-48 loss to Georgetown on Jan. 6, 2007.

Irish Aim For Fourth Straight 20-Win Season

• Notre Dame will be looking for its fourth straight 20win season in 2009-10. The Irish recorded a 24-8 record in 2006-07, finished 25-8 in 2008-09 and posted a 21-15 mark in 2008-09. Notre Dame last had three consecutive 20-win campaigns in head coach Mike Brey's first three seasons from 2000-03. The last time Irish teams reached the 20-win mark in four straight campaigns was from 1983-89 when those Notre Dame squads under former head coach Digger Phelps had six consecutive 20-win seasons.

Postseason Stretch

• Notre Dame has earned appearances in the postseason in each of the last 10 years — it's the longest stretch in school history. The Irish have been in the NCAA Tournament on five occasions and in the National Invitation Tournament five times during this current stretch.

• Under 10th-year head coach Mike Brey, Notre Dame has played in the NCAA five times and NIT four times. The Irish advanced to the NCAA Sweet 16 in 2003.



Notre Dame's Records in 2009-10 when ...

Played at the Purcell Pavilion	
Played on the road	1-4
Played at a neutral site	1-1
BIG EAST Conference record (all games)	4-5
Non-conference record	11 0
Leading at halftime	
Trailing at halftime	
Tied at halftime	2-0
Playing an overtime game	0-C
Shoots .500 or better	
Shoots .500 or less	
Opponents shoots .500 or less	12-6
Shoots better than opponent	
Shoots worse than opponent	
Shoots same as opponent	0-C
Makes more free throws than opponent	
Makes less free throws than opponent	
Same number of free throws	
Outrebounds opponents	
Outrebounded by opponent	
Same number of rebounds	0-0
Has more turnovers than opponent	6-2
Has fewer turnovers than opponent	
Has same number of turnovers	
Bench outscores opponent's bench	
Outscored by opponent's bench	
Bench points are the same	0-0
Plays a ranked opponent	1-3
Makes 10 or more three-pointers	
No Notre Dame player fouls out	
One Notre Dame player fouls out	J-4
Two or more Notre Dame players foul out	
Wears White Uniforms	
Wears Blue Uniforms	2-3
Wears Gold Uniforms	0-C
Wears Black Uniforms	
Plays in an In-Season Tournament	
Plays on Television	
Plays in November	5 - 1
Plays in December	6-1
Plays in January	3-5
Plays in February	
Plays in March	
Plays in Day Games	
Plays in Night Games	
Plays on Sundays	2-0
Plays on Mondays	1-1
Plays on Tuesdays	
Plays on Wednesdays	
Plays on Thursdays	
Plays on Fridays	
Plays on Saturdays	
Final Margin is 5 points or less	2-3
Final Margin is 6-10 points	2-0
Final Margin is 11-20 points	
Final Margin is 20-plus points	
Has a player score 20-plus points	5-0
	5-0 13-5
Has a player score 30-plus points	5-0 13-5 4-2
	5-0 13-5 4-2
Has a player score 30-plus points Scores 59 points or less	5-0 13-5 4-2 0-2
Has a player score 30-plus points Scores 59 points or less	5-0 13-5 4-2 0-2 1-0
Has a player score 30-plus points	5-0 13-5 4-2 0-2 1-0 2-4
Has a player score 30-plus points Scores 59 points or less	5-0 13-5 4-2 0-2 1-0 2-4 6-1

Non-Conference Home Win Streak Snapped

• Notre Dame had its 41-game non-conference home win streak snapped on Dec. 12 in its 87-85 loss to Loyola Marymount. The Irish last lost to a non-conference opponent at home when they suffered a 71-57 setback to Michigan on Dec. 3, 2005.

The Captains

• Seniors Luke Harangody, Tory Jackson and Jonathan Peoples have been voted captains for the 2009-10 season.

Harangody Tabbed as BIG EAST Preseason Player of the Year

• For the second straight year, **Luke Harangody** was named the 2009-10 Preseason BIG EAST player of the year by a vote of the league's head coaches. Harangody was chosen for the honor prior to his junior season after earning the conference's player-of-the-year accolade in 2008. Last season, he became the first player in league history to lead the conference in both scoring (25.2) and rebounding (12.8).

The One And Only

• Luke Harangody reached a milestone never before achieved by an Irish basketball player — 2,000 points and 1,000 rebounds — on Dec. 1 against Idaho State. He scored his 2,000th career point against the Bengals and reached the 1,000-rebound mark with his 15 boards against Kennesaw State on Nov. 24 to become only the fifth player in the 105-year history of the program to accomplish that feat.

• Harangody currently ranks second all-time in Notre Dame history with 2,356 points along with standing second with 1,163 rebounds.

• While he is the only player in Notre Dame basketball history with 2,000 points and 1,000 rebounds, he is one of only five players to have scored 1,000 points and grabbed 1,000 rebounds, The others are:

Tom Hawkins (1956-59): 1,746 points, 1,318 rebounds Bob Whitmore (1966-69): 1,580 points, 1,043 rebounds LaPhonso Ellis (1988-92): 1,505 points, 1,075 rebounds Walter Sahm (1962-65): 1,077 points, 1,146 rebounds

Jackson Tops 600 Career Assists

• **Tory Jackson** became the second player in school history to reach 600 career assists with his three assists against Cincinnati on Jan. 16. He has 634 in 123 career outings to rank second all-time in that category. Chris Thomas (2001-05) is Notre Dame's career assists leader with 833.

Elder Statesman

• Mike Brey is in his 10th season along the Irish sidelines and is the third-longest tenured coach in the BIG EAST, behind only Jim Boeheim of Syracuse and Jim Calhoun of Connecticut. Brey stands seventh all-time in the BIG EAST with 96 victories (96-74 overall that includes regular-season and tournament contests). He needs just two wins to move ahead of Steve Lappas, who coached at Villanova, on the career wins list and is four wins shy of becoming just the sixth coach in BIG EAST history to record 100 conference wins.



BIG EAST All-Time Winningest Coaches By Victories (Includes conference regular-season and championship games)

4. Lou Carnesecca, St. John's	139
5. Rollie Massimino, Villanova	123
6. Steve Lappas, Villanova	97
7. Mike Brey, Notre Dame	96

Jackson Becomes 50th 1,000-Point Scorer in Notre Dame History

• Tory Jackson became the 50th player in program history to score 1,000 career points when he reached that mark against Bucknell on Dec. 22. He owns a scoring average of 8.7 points and has played in all 123 games of his Irish career.

• With 634 career assists, he is just the fourth player in school history with 1,000 career points and 500 assists.

• The three other Irish players with 1,000 points and 500 assists are:

Chris Thomas (2001-05): 2,195 points, 833 assists David Rivers (1984-88): 2,011 points, 586 assists Elmer Bennett (1956-59): 1,488 points, 516 assists

A BEN-e-ful Debut

• Senior guard **Ben Hansbrough** had a successful debut in an Irish uniform against North Florida in the season opener as he scored 19 points and dished off four assists in 31 minutes. Hansbrough was 5-6 from the field in the contest.

• He finished 5-5 from three-point range and in the process tied a Purcell Pavilion record for three-point field goal percentage.

• Hansbrough followed that performance up with 18 points and seven assists against St. Francis.

• Hansbrough has scored in double figures 12 times this season. He deposited a season-high 22 points against IUPUI on Dec. 9.

• Hansbrough scored 14 points and dished off a career-high nine assists against Loyola Marymount on Dec. 12.

• He scored Notre Dame's first nine points in the win over UCLA en route to a 14-point performance.

• He had a career-best nine-game double-figure scoring streak snapped against USF when he scored just three points against the Bulls on Jan. 5.

• Hansbrough has notched two double-doubles this season. He registered his first career double-double with 10 points and 10 assists against Providence in the BIG EAST opener on Dec. 30. Hansbrough was one of three Irish players to record a double-double against DePaul on Jan. 23. He had 15 points and a career-high 10 rebounds versus the Blue Demons.

BIG EAST Debut

• **Ben Hansbrough** didn't display any jitters in his BIG EAST debut as he recorded his first career double-double against Providence on Dec. 30 with 10 points and career-high 10 assists. He also had a then career-high eight rebounds in the contest. Hansbrough followed that up with 14 points against Connecticut on Jan. 2.

• In Notre Dame's win over West Virginia, Hansbrough matched his career high with 10 assists while not committing a turnover in 39 minutes. He also grabbed a then personal best nine rebounds. He also did not commit a turnover in 39 minutes of action against Cincinnati.

2009-10 BIG EAST STANDINGS

(as of games played on Feb. 2)

	Overall Record	BIG EAST Record			
Villanova	20-1	9-0			
Syracuse	22-1	9-1			
West Virginia	17-3	6-2			
Georgetown	16-4	6-3			
Pittsburgh	16-5	6-3			
Cincinnati	14-7	5-4			
Louisville	14-8	5-4			
Notre Dame	15-7	4-5			
USF	14-7	4-5			
Marquette	13-8	4-5			
Providence	12-10	4-6			
Connecticut	13-9	3-6			
Seton Hall	12-8	3-6			
St. John's	12-9	2-7			
Rutgers	11-11	2-8			
DePaul	8-13	1-8			
Players of the Week					
Nov. 23 - Wes Johnson (Syracuse)					
Nov. 30 - Da'Sean Butler (West Virginia)					
Dec. 7 - Scottie Reynolds (Villanova)					
Dec. 14 - Greg Monroe (Georgetown)					
Dec. 21 - Dominique Jones (USF)					
Dec 29 Devin Ebanks (Most Virginia)					

Dec. 28 - Devin Ebanks (West Virginia)

Jan. 4 - Ashton Gibbs (Pittsburgh)

Jan. 11 - Luke Harangody (Notre Dame)

Jan. 18 - Scottie Reynolds (Villanova)

Jan. 25 - Dominique Jones (USF)

Feb. 1 - Dominique Jones (USF)

Rookies of the Week

Nov. 23 - Lance Stephenson (Cincinnati)

Nov. 30 - Hollis Thompson (Georgetown)

Dec. 7 - Brandon Triche (Syracuse)

Dec. 14 - Lance Stephenson (Cincinnati)

Dec. 21 - Maalik Wayns (Villanova)

Dec. 28 - Brandon Triche (Syracuse) Jan. 4 - Maalik Wayns (Villanova)

Jan. 11 - Alex Oriakhi (Connecticut)

Jan. 18 - Vincent Council (Providence)

Jan. 25 - Maalik Wayns (Villanova)

Feb. 1 - Cashmere Wright (Cincinnati)

Notre Dame Weekly Honor Roll Honorees Luke Harangody (Nov. 23, Dec. 21, Jan. 4)

Tim Abromaitis (Dec. 7, Jan. 25)

Irish On The Road Under Brey				
	Away	Neutral	Óverall	
2009-10	1-4	1-1	2-5	
2008-09	3-8	3-4	6-12	
2007-08	5-4	3-4	8-8	
2006-07	3-5	3-3	6-8	
2005-06	4-7	0-2	4-9	
2004-05	4-6	0-1	4-7	
2003-04	6-5	2-1	8-6	
2002-03	4-5	6-3	10-8	
2001-02	8-4	5-3	13-7	
2000-01	6-4	2-2	8-6	
Totals	44-52	25-24	69-76	
	(.458)	(.510)	(.476)	

• In Notre Dame's last seven games, spanning 273 minutes, he as turned the ball over just 10 times.

Making It Count

• Junior forward **Tim Abromaitis**, who played in just 12 games as a freshman in 2007-08 and did not play at all during the 2008-09 campaign, has had more than timely contributions in Notre Dame's 21 games as he is averaging 16.7 points (second leading scorer) and 4.7 rebounds this season.

• Making his first career start in Notre Dame's win over UCF on Dec. 6, he scored a career-high 31 points as he connected on 10-17 shots from the field, 3-7 from three-point range and was 8-9 from the charity stripe.

• Abromaitis registered the second 30-plus outing of his career on Jan. 23 as he led the Irish with 30 points versus De-Paul as he connected on 9-16 shots from the field and was 5-9 from three-point range. It marked the most points ever for Abromaitis in a BIG EAST game and came off a 26-point effort against Syracuse in which he connected on 10 field goals (five from three-point range).

• He recorded his first career double-double last Saturday against Rutgers when he scored 17 points and grabbed a career-high 10 rebounds.

• He is shooting 52.6 percent from the field (122-232) and 47.7 from three-point range (62-130) and 85.9 percent from the free-throw line (61-71). He leads the Irish in both three-point and free-throw percentage.

• Abromaitis scored in double figures in Notre Dame's first seven games and in 20 games overall.

• Abromaitis stands third nationally in three-point field goal percentage (.496).

Nearly Perfect

• **Tim Abromaitis** went 8-9 from the charity stripe against UCF on Dec. 6 and missed not only his first free throw of the season, but also the first one of his career.

• Overall in his career, he has converted on 68 of 78 attempts (.872). Prior to the miss against UCF, he had been good on all 21 of his free throw attempts.

Rock Solid

• Notre Dame's backcourt tandem of seniors **Tory Jackson** and **Ben Hansbrough** have combined for 235 assists and they have turned the ball over just 66 times.

• Jackson owns a 3.68 assist-to-turnover ratio (125 assists, 34 turnovers), while Hansbrough stands at 3.44 (110 assists, 32 turnovers). Jackson is second nationally in that category, while Hansbrough is third. Notre Dame is the only school in the country with two players in the top 10 in assist-to-turnover ratio.

• Jackson is averaging a turnover every 23.1 minutes, while Hansbrough is averaging a turnover every 22.8 minutes.

• Against Providence, they dished off 17 of the team's 21 assists and accounted for 17 of the team's 21 assists against West Virgnia.

• In Notre Dame's seven conference games, they have combined for 106 of the team's 160 assists (.663) and have turned the ball over just 30 times while playing a combined 662 minutes.

The Peoples' Choice

• Senior guard **Jonathan Peoples** scored a career-high 23 points and matched his personal best with six rebounds against Providence on Dec. 30. He was 6-7 from the field

and 5-5 from three-point range. He connected on his first five shots (all from three-point range) and had already eclipsed his career high with 17 first-half points.

• Peoples started the first eight games of the 2009-10 campaign and has made 10 starts during his career. In the seasonopening win over North Florida, he played a career-high 30 minutes in the contest and notched his third career doublefigure outing as he scored 11 points on 4-7 shooting, including a 3-5 performance from three-point range. Peoples also reached double figures against Long Beach State as he scored 10 points.

• Overall in his career he has scored in double figures in five games.

A Coming Out Party

• Junior forward **Carleton Scott** had his best outing in an Irish uniform against Kennesaw State on Nov. 24 as he notched seven points and two assists along with grabbing a career-high 11 rebounds in 22 minutes.

• He put together another solid effort against Northwestern as he played a career-high 26 minutes and had seven points and eight rebounds.

• Scott scored a career-high eight points on 4-4 shooting in 21 minutes against Idaho State.

• He had a career-high four blocks against Bucknell on Dec. 22.

Hitting The Boards

• **Tyrone Nash** had one of the most complete outings of the season against DePaul on Jan. 23 as he recorded his first career double-double with 13 points and 10 rebounds.

• Nash has hauled in 10 or more rebounds two times this season and he has scored in double-figures on nine occasions, including five times in the past seven games.

• His recent string of three straight games in double figures is the longest of his career. He matched his career-high with 13 points against West Virginia (Jan. 9) after scoring 11 points in both the Connecticut (Jan. 2) and USF (Jan. 5) contests.

• He scored a career-high 13 points against Loyola Marymount on Dec. 12 and also finished with nine rebounds to post one of the best outings of his career. He followed that up with an 11-point performance against UCLA.

• In Notre Dame's win over Saint Louis on Nov. 28 as he finished with 10 boards.

Hammer Time

• Freshman **Mike Broghammer** has become a crowd favorite and has been affectionately dubbed "The Hammer" by the Irish student body.

• Broghammer played a career-high nine minutes against Idaho State on Dec. 1 and finished with three points and three rebounds. He tallied four points in seven minutes of play against IUPUI on Dec. 9.

Getting In The Act

• Joey Brooks and Jack Cooley had "coming out parties" of their own on Dec. 22 against Bucknell. Both played careerhigh minutes with Brooks seeing action for 12 minutes off the bench and Cooley playing 11 minutes. Brooks scored 12 points and dished off two assists, while Cooley scored five points, grabbed eight rebounds and blocked two shots.



Now That's Something To Talk About

• Notre Dame has won 65 of its last 70 home games that included a school-record 45-game win streak from 2006-09. The Irish also tied a BIG EAST mark by winning 20 straight conference home games during that time period. Notre Dame became the first BIG EAST team in conference history to record back-to-back undefeated seasons at home after finishing 17-0 in '06-'07 and 18-0 in '07-'08. Here's a look at the dominance of the Irish over the course of the last 70 contests at home:

	Notre Dame	Opponents
FG Pct.	1982-4184 (.474)	1756-4310 (.407)
3-FG Pct.	614-1507 (.407)	482-1446 (.333)
Points/Avg.	5,788 (82.7 ppg.)	4,643 (66.3 ppg.)
Margin of Victo	ry +1,145 points (+16.4	per game)

Notre Dame has shot .500 or better in 29 of 70 games; opponents have shot .500 or better in 7 of 70 games. There have been 47 wins by 10-plus points; 24 wins by 20-plus points; 15 wins by 30-plus points; 5 wins by 40-plus points; and 1 win by 50-plus points.

Statistical Champions

• Notre Dame finished first nationally in 2008-09 in two statistical categories — turnovers (9.5) and assist to turnovers (1.75).

• In 2007-08, the Irish led the nation in assists with 18.4 per game.

105 Years Young

• The 2009-10 campaign marks the 105th season of basketball at Notre Dame and the 15th season as a member of the BIG EAST Conference. Notre Dame teams have posted a 1666-915 record for a .645 winning percentage. In 15 seasons as a member of the BIG EAST, the Irish own a 127-118 (.518) record all-time in conference regular-season play.

BIG EAST Turnaround

• During head coach Mike Brey's tenure, Notre Dame has had only two losing seasons in BIG EAST play — 6-10 in 2005-06 and 8-10 in 2008-09. Since the '05-'06 campaign when the Irish finished 6-10 after beginning the BIG EAST campaign with a 1-8 record, Notre Dame has gone 42-26 (.617) over the last 68 regular-season league games.

BIG EAST Formula For Success

• Since his arrival at Notre Dame, Mike Brey has led the Irish to a 92-65 (.586) record in BIG EAST regular-season games and a 4-9 mark in tournament play for an overall record of 96-74 (.565) against league foes. In Brey's first season, the Irish posted their first-ever winning record in BIG EAST play and won the league's West Division title with an 11-5 mark. Prior to Brey's arrival at Notre Dame, Irish teams had a 35-53 (.398) regular-season record from 1995-2000.

361 And Counting

• Entering tonight's contest against Cincinnati, Notre Dame has hit at least one three-pointer in 361 straight games, a mark that dates back to the 1998-99 campaign. The last time an Irish team failed to hit a three-pointer in a game was in a 101-70 loss to Connecticut at the Hartford Civic Center on Jan. 12, 1999 as Notre Dame finished 0-7 from beyond the arc. In 2008-09, the Irish set a single-season three-point record with 319.

Living Large At The Line

• Notre Dame is shooting 71.3 percent from the free throw line, led by **Tim Abromaitis**' 85.9 percent accuracy as he has connected on 61-71 from the charity stripe. As a team, the Irish have outscored their opponents 342-253 from the line, while attempting 139 more free throws (6.3 per game). Notre Dame is 342-480 from the free-throw line, while opponents have made 74.2 percent (253-341).

In the Spotlight

• Notre Dame will appear on national television 14 times during the 2009-10 campaign and that includes two games on CBS (UCLA and Georgetown), seven contests on either ESPN or ESPN2 and five games on ESPNU. The Irish appeared on national television a school-record 23 times in 2008-09.

Irish Sign Three Guards In Early Signing Period

 Irish head coach Mike Brey signed a trio of guards during the early signing period in November: Eric Atkins (Columbia, Md./Mount St. Joseph/6-1, 170); Alex Dragicevich (Northbrook, Ill./Glenbrook North/6-6, 210) and Jerian Grant (Bowie, Md./DeMatha/6-5, 180). Atkins averaged 23.4 points, 6.0 assists, 5.1 rebounds and 3.2 steals en route to earning Baltimore Catholic League player-of-the-year honors and first team all-Baltimore Metro honors. Dragicevich led his Glenbrook North squad to a 23-5 record in 2008-09 while averaging 20.9 points, 6.9 rebounds and 3.5 assists and being selected as the Central Suburban League North Player of the Year. Grant will be one of three members from the current Notre Dame men's basketball family who attended DeMatha, which also is the alma mater of Brey and assistant Rod Balanis. As a junior, he averaged 7.1 points, 6.2 rebounds and 6.0 assists and led his team to a final 32-4 mark and the Washington Catholic Athletic Conference regular-season and tournament titles.

Free-Throw Shooting in Final Five Minutes and Overtime:

Tim Abromaitis	7-10 (.700)
Tim Andree	0-0 (.000)
Joey Brooks	2-4 (.500)
Mike Broghammer	3-7 (.429)
Jack Cooley	3-8 (.375)
Luke Harangody	18-24 (.750)
Ben Hansbrough	11-16 (.688)
Tory Jackson	9-13 (.692)
Tom Knight	0-0 (.000)
Tom Kopko	0-0 (.000)
Tyrone Nash	7-11 (.636)
Jonathan Peoples	6-6 (1.000)
Carleton Scott	0-0 (.000)
Total	66-99 (.667)
Opponents	74-94 (.787)



It's Academic

• The Irish finished the 2009 fall semester with a 2.966 grade point average. The Irish starting five posted a GPA of 3.150 with four of five starters earning better than a 3.00. **Tim Abromaitis** led the way with 3.834, while **Luke Harangody** had a 3.133.

• Notre Dame has achieved a GPA of 3.00 and above in nine of the last 12 semesters and its cumulative grade index has been above a 3.00 in 11 consecutive semeters spanning five-and-a-half years.

• Members of the 2008-09 Irish squad earned a 3.151 following the 2008 fall semester, and, for the academic year, produced a 3.165 GPA.

• Notre Dame won the BIG EAST Academic Sport Excellence Award for men's basketball for the second time in as many years last season. The BIG EAST began recognizing the highest collective grade-point averages in each conference sport in 2008. The Irish men's basketball team has won it each of the two years it has been presented and joined two other Notre Dame squads (men's swimming and diving and women's tennis) as recipients in 2009.

• Seven players were named to the 2008-09 BIG EAST Academic All-Star Team, while 10 of the 14 members of the squad earned a grade point average of 3.00 or better in the spring semester.

Trends Under Brey

• Under Irish head coach Mike Brey, Notre Dame always has been a team that has had a high number of assists and very few turnovers. Here's a look a the Irish under Brey:

	FGs	Assts	TOs	Asst/Bskt	Asst/TO
2000-01	814	527	434	.647	1.21
2001-02	934	629	435	.673	1.45
2002-03	917	558	446	.609	1.25
2003-04	766	434	329	.567	1.32
2004-05	671	415	341	.618	1.22
2005-06	772	468	364	.606	1.29
2006-07	869	552	414	.635	1.33
2007-08	914	608	429	.665	1.42
2008-09	988	601	343	.608	1.75
2009-10	621	404	227	.651	1.78



Irish Record Watch (Career)

<u>SCORING</u>		
1. Austin Carr	1968-71	2,560
2. Luke Harangody	2006-09	2,356
3. Adrian Dantley	1973-76	2,223
4. Chris Thomas	2001-05	2,195
5. Pat Garrity	1994-98	2,085
6. David Rivers	1984-88	2,058
7. Troy Murphy	1998-01	2,011
8. Matt Carroll	1999-03	1,850
9. Tom Hawkins	1956-59	1,820
10. David Graves	1998-02	1,746
SCORING AVERAGE		
1. Austin Carr	1968-71	34.6
2. Adrian Dantley	1973-76	25.8
3. Tom Hawkins	1956-59	23.0
4. John Shumate	1972-74	22.6
5. Troy Murphy	1998-01	21.4
6. Bob Arnzen	1966-69	20.3
7. Luke Harangody	2006-09	19.5
8. Ron Reed	1962-65	18.9
9. Pat Garrity	1994-98	18.8
Robert Whitmore	1966-69	18.8
11. Larry Sheffield	1962-65	18.7
12. David Rivers	1984-88	17.4
12. Daviu Rivers	1904-00	17.4
FIELD GOALS MADE		
1. Austin Carr	1968-71	1,017
2. Luke Harangody	2006-09	893
3. Adrian Dantley	1973-76	804
4. Pat Garrity	1994-98	748
5. Chris Thomas	2001-05	713
6. Tom Hawkins	1956-59	710
7. David Rivers	1984-88	704
8. Troy Murphy	1998-01	680
9. Bob Arnzen	1966-69	666
10. Kelly Tripucka	1977-81	629
FIELD GOALS ATTEM	PTFD	
1. Austin Carr	1968-71	1,925
2. Luke Harangody	2006-09	1,874
3. Chris Thomas	2001-05	1,863
4. Tom Hawkins	1956-59	1,636
5. David Rivers	1984-88	1,593
6. Pat Garrity	1994-98	1,534
7. Adrian Dantley	1973-76	1,430
8. Matt Carroll	1999-03	1,412
9. Richard Rosenthal	1951-54	1,408
10. Bob Arnzen	1966-69	1,374
TO: DOD ATTZET	1900-09	1,574
FREE THROWS MADE		
1. Adrian Dantley	1973-76	615
2. Troy Murphy	1998-01	587
3. David Rivers	1984-88	583
4. Luke Harangody	2006-09	532
5. Austin Carr	1968-71	526
6. Pat Garrity	1994-98	489
7. Chris Thomas	2001-05	467

2009-10 Notre Dame Men's Basketball

vatch (Career)		
8. Kelly Tripucka	1977-81	461
9. Donald Royal	1983-87	449
10. Jack Stephens	1952-55	426
To: Jack Stephens	1552 55	120
FREE THROWS ATTEM	IPTED	
1. Adrian Dantley	1973-76	769
1		755
2. Troy Murphy	1998-01	
3. David Rivers	1984-88	717
4. Jack Stephens	1952-55	686
5. Luke Harangody	2006-09	685
6. Pat Garrity	1994-98	655
7. Austin Carr	1968-71	646
8. Tom Hawkins	1956-59	583
9. Kelly Tripucka	1977-81	578
10. Donald Royal	1983-87	576
,		
REBOUNDS		
1. Tom Hawkins	1956-59	1,318
2. Luke Harangody	2006-09	1,163
3. Walter Sahm	1962-65	1,146
4. LaPhonso Ellis	1988-92	1,075
5. Robert Whitmore	1966-69	1,043
6. Bob Arnzen	1966-69	944
7. Troy Murphy	1998-01	924
8. Michael Graney	1957-60	893
,		
9. Collis Jones	1968-71	884
10. Ron Reed	1962-65	872
REBOUNDING AVERA		16.0
1. Walter Sahm	1962-65	16.9
1. Walter Sahm 2. Tom Hawkins	1962-65 1956-59	16.7
1. Walter Sahm 2. Tom Hawkins 3. Ron Reed	1962-65 1956-59 1962-65	16.7 14.3
 Walter Sahm Tom Hawkins Ron Reed Michael Graney 	1962-65 1956-59 1962-65 1957-60	16.7 14.3 13.3
 Walter Sahm Tom Hawkins Ron Reed Michael Graney Robert Whitmore 	1962-65 1956-59 1962-65 1957-60 1966-69	16.7 14.3 13.3 12.4
 Walter Sahm Tom Hawkins Ron Reed Michael Graney Robert Whitmore John Shumate 	1962-65 1956-59 1962-65 1957-60 1966-69 1972-74	16.7 14.3 13.3 12.4 11.6
 Walter Sahm Tom Hawkins Ron Reed Michael Graney Robert Whitmore John Shumate Bob Arnzen 	1962-65 1956-59 1962-65 1957-60 1966-69	16.7 14.3 13.3 12.4 11.6 11.5
 Walter Sahm Tom Hawkins Ron Reed Michael Graney Robert Whitmore John Shumate 	1962-65 1956-59 1962-65 1957-60 1966-69 1972-74	16.7 14.3 13.3 12.4 11.6
 Walter Sahm Tom Hawkins Ron Reed Michael Graney Robert Whitmore John Shumate Bob Arnzen 	1962-65 1956-59 1962-65 1957-60 1966-69 1972-74 1966-69	16.7 14.3 13.3 12.4 11.6 11.5
 Walter Sahm Tom Hawkins Ron Reed Michael Graney Robert Whitmore John Shumate Bob Arnzen LaPhonso Ellis Collis Jones 	1962-65 1956-59 1962-65 1957-60 1966-69 1972-74 1966-69 1988-92 1968-71	16.7 14.3 13.3 12.4 11.6 11.5 11.1
 Walter Sahm Tom Hawkins Ron Reed Michael Graney Robert Whitmore John Shumate Bob Arnzen LaPhonso Ellis Collis Jones Ryan Humphrey 	1962-65 1956-59 1962-65 1957-60 1966-69 1972-74 1966-69 1988-92 1968-71 2000-02	16.7 14.3 13.3 12.4 11.6 11.5 11.1 10.4 10.0
 Walter Sahm Tom Hawkins Ron Reed Michael Graney Robert Whitmore John Shumate Bob Arnzen LaPhonso Ellis Collis Jones Ryan Humphrey Troy Murphy 	1962-65 1956-59 1962-65 1957-60 1966-69 1972-74 1966-69 1988-92 1968-71 2000-02 1998-01	16.7 14.3 13.3 12.4 11.6 11.5 11.1 10.4 10.0 9.8
 Walter Sahm Tom Hawkins Ron Reed Michael Graney Robert Whitmore John Shumate Bob Arnzen LaPhonso Ellis Collis Jones Ryan Humphrey Troy Murphy Adrian Dantley 	1962-65 1956-59 1962-65 1957-60 1966-69 1972-74 1966-69 1988-92 1968-71 2000-02 1998-01 1973-76	16.7 14.3 13.3 12.4 11.6 11.5 11.1 10.4 10.0 9.8 9.8
 Walter Sahm Tom Hawkins Ron Reed Michael Graney Robert Whitmore John Shumate Bob Arnzen LaPhonso Ellis Collis Jones Ryan Humphrey Troy Murphy Adrian Dantley Luke Harangody 	1962-65 1956-59 1962-65 1957-60 1966-69 1972-74 1966-69 1988-92 1968-71 2000-02 1998-01 1973-76 2006-09	16.7 14.3 13.3 12.4 11.6 11.5 11.1 10.4 10.0 9.8 9.8 9.8 9.6
 Walter Sahm Tom Hawkins Ron Reed Michael Graney Robert Whitmore John Shumate Bob Arnzen LaPhonso Ellis Collis Jones Ryan Humphrey Troy Murphy Adrian Dantley 	1962-65 1956-59 1962-65 1957-60 1966-69 1972-74 1966-69 1988-92 1968-71 2000-02 1998-01 1973-76	16.7 14.3 13.3 12.4 11.6 11.5 11.1 10.4 10.0 9.8 9.8
 Walter Sahm Tom Hawkins Ron Reed Michael Graney Robert Whitmore John Shumate Bob Arnzen LaPhonso Ellis Collis Jones Ryan Humphrey Troy Murphy Adrian Dantley Luke Harangody Armand Reo 	1962-65 1956-59 1962-65 1957-60 1966-69 1972-74 1966-69 1988-92 1968-71 2000-02 1998-01 1973-76 2006-09	16.7 14.3 13.3 12.4 11.6 11.5 11.1 10.4 10.0 9.8 9.8 9.8 9.6
 Walter Sahm Tom Hawkins Ron Reed Michael Graney Robert Whitmore John Shumate Bob Arnzen LaPhonso Ellis Collis Jones Ryan Humphrey Troy Murphy Adrian Dantley Luke Harangody 	1962-65 1956-59 1962-65 1957-60 1966-69 1972-74 1966-69 1988-92 1968-71 2000-02 1998-01 1973-76 2006-09	16.7 14.3 13.3 12.4 11.6 11.5 11.1 10.4 10.0 9.8 9.8 9.8 9.8 9.3
 Walter Sahm Tom Hawkins Ron Reed Michael Graney Robert Whitmore John Shumate Bob Arnzen LaPhonso Ellis Collis Jones Ryan Humphrey Troy Murphy Adrian Dantley Luke Harangody Armand Reo Assists 1. Chris Thomas	1962-65 1956-59 1962-65 1957-60 1966-69 1972-74 1966-69 1988-92 1968-71 2000-02 1998-01 1973-76 2006-09 1959-62	16.7 14.3 13.3 12.4 11.6 11.5 11.1 10.4 10.0 9.8 9.8 9.8 9.8 9.8 9.3
 Walter Sahm Tom Hawkins Ron Reed Michael Graney Robert Whitmore John Shumate Bob Arnzen LaPhonso Ellis Collis Jones Ryan Humphrey Troy Murphy Adrian Dantley Luke Harangody Armand Reo ASSISTS Chris Thomas Tory Jackson 	1962-65 1956-59 1962-65 1957-60 1966-69 1972-74 1966-69 1988-92 1968-71 2000-02 1998-01 1973-76 2006-09 1959-62 2001-05 2006-09	16.7 14.3 13.3 12.4 11.6 11.5 11.1 10.4 10.0 9.8 9.8 9.8 9.8 9.8 9.8 9.3
 Walter Sahm Tom Hawkins Ron Reed Michael Graney Robert Whitmore John Shumate Bob Arnzen LaPhonso Ellis Collis Jones Ryan Humphrey Troy Murphy Adrian Dantley Luke Harangody Armand Reo ASSISTS Chris Thomas David Rivers 	1962-65 1956-59 1962-65 1957-60 1966-69 1972-74 1966-69 1988-92 1968-71 2000-02 1998-01 1973-76 2006-09 1959-62 2001-05 2006-09 1984-88	16.7 14.3 13.3 12.4 11.6 11.5 11.1 10.4 10.0 9.8 9.8 9.8 9.8 9.8 9.8 9.3 833 634 586
 Walter Sahm Tom Hawkins Ron Reed Michael Graney Robert Whitmore John Shumate Bob Arnzen LaPhonso Ellis Collis Jones Ryan Humphrey Troy Murphy Adrian Dantley Luke Harangody Armand Reo Armand Reo Assists Chris Thomas Tory Jackson David Rivers Tim Singleton 	1962-65 1956-59 1962-65 1957-60 1966-69 1972-74 1966-69 1988-92 1968-71 2000-02 1998-01 1973-76 2006-09 1959-62 2001-05 2006-09 1984-88 1987-91	16.7 14.3 13.3 12.4 11.6 11.5 11.1 10.4 10.0 9.8 9.8 9.8 9.8 9.8 9.8 9.8 9.3 833 634 586 549
 Walter Sahm Tom Hawkins Ron Reed Michael Graney Robert Whitmore John Shumate Bob Arnzen LaPhonso Ellis Collis Jones Ryan Humphrey Troy Murphy Adrian Dantley Luke Harangody Armand Reo ASSISTS Chris Thomas Tory Jackson David Rivers Tim Singleton Martin Ingelsby 	1962-65 1956-59 1962-65 1957-60 1966-69 1972-74 1966-69 1988-92 1968-71 2000-02 1998-01 1973-76 2006-09 1959-62 2001-05 2006-09 1984-88 1987-91 1997-01	16.7 14.3 13.3 12.4 11.6 11.5 11.1 10.4 10.0 9.8 9.8 9.8 9.8 9.8 9.8 9.3 833 634 586 549 526
 Walter Sahm Tom Hawkins Ron Reed Michael Graney Robert Whitmore John Shumate Bob Arnzen LaPhonso Ellis Collis Jones Ryan Humphrey Troy Murphy Adrian Dantley Luke Harangody Armand Reo ASSISTS Chris Thomas Tory Jackson David Rivers Tim Singleton Martin Ingelsby Elmer Bennett 	1962-65 1956-59 1962-65 1957-60 1966-69 1972-74 1966-69 1988-92 1968-71 2000-02 1998-01 1973-76 2006-09 1959-62 2001-05 2006-09 1984-88 1987-91 1997-01 1988-92	16.7 14.3 13.3 12.4 11.6 11.5 11.1 10.4 10.0 9.8 9.8 9.8 9.8 9.8 9.8 9.3 833 634 586 549 526 516
 Walter Sahm Tom Hawkins Ron Reed Michael Graney Robert Whitmore John Shumate Bob Arnzen LaPhonso Ellis Collis Jones Ryan Humphrey Troy Murphy Adrian Dantley Luke Harangody Armand Reo ASSISTS Chris Thomas Tory Jackson David Rivers Tim Singleton Martin Ingelsby Elmer Bennett Rich Branning 	1962-65 1956-59 1962-65 1957-60 1966-69 1972-74 1966-69 1988-92 1968-71 2000-02 1998-01 1973-76 2006-09 1959-62 2001-05 2006-09 1984-88 1987-91 1997-01 1988-92 1976-80	16.7 14.3 13.3 12.4 11.6 11.5 11.1 10.4 10.0 9.8 9.8 9.8 9.8 9.8 9.8 9.8 9.3 833 634 586 549 526 516 466
 Walter Sahm Tom Hawkins Ron Reed Michael Graney Robert Whitmore John Shumate Bob Arnzen LaPhonso Ellis Collis Jones Ryan Humphrey Troy Murphy Adrian Dantley Luke Harangody Armand Reo ASSISTS Chris Thomas Tory Jackson David Rivers Tim Singleton Martin Ingelsby Elmer Bennett Rich Branning Chris Quinn 	1962-65 1956-59 1962-65 1957-60 1966-69 1972-74 1966-69 1988-92 1968-71 2000-02 1998-01 1973-76 2006-09 1959-62 2001-05 2006-09 1984-88 1987-91 1997-01 1988-92 1976-80 2002-06	16.7 14.3 13.3 12.4 11.6 11.5 11.1 10.4 10.0 9.8 9.8 9.8 9.8 9.8 9.8 9.8 9.3 833 634 586 549 526 516 466 428
 Walter Sahm Tom Hawkins Ron Reed Michael Graney Robert Whitmore John Shumate Bob Arnzen LaPhonso Ellis Collis Jones Ryan Humphrey Troy Murphy Adrian Dantley Luke Harangody Armand Reo ASSISTS Chris Thomas Tory Jackson David Rivers Tim Singleton Martin Ingelsby Elmer Bennett Rich Branning Chris Quinn John Paxson 	1962-65 1956-59 1962-65 1957-60 1966-69 1972-74 1966-69 1988-92 1968-71 2000-02 1998-01 1973-76 2006-09 1959-62 2001-05 2006-09 1984-88 1987-91 1997-01 1988-92 1976-80 2002-06 1979-83	16.7 14.3 13.3 12.4 11.6 11.5 11.1 10.4 10.0 9.8 9.8 9.8 9.8 9.8 9.8 9.8 9.3 833 634 586 549 526 516 466 428 411
 Walter Sahm Tom Hawkins Ron Reed Michael Graney Robert Whitmore John Shumate Bob Arnzen LaPhonso Ellis Collis Jones Ryan Humphrey Troy Murphy Adrian Dantley Luke Harangody Armand Reo ASSISTS Chris Thomas Tory Jackson David Rivers Tim Singleton Martin Ingelsby Elmer Bennett Rich Branning Chris Quinn 	1962-65 1956-59 1962-65 1957-60 1966-69 1972-74 1966-69 1988-92 1968-71 2000-02 1998-01 1973-76 2006-09 1959-62 2001-05 2006-09 1984-88 1987-91 1997-01 1988-92 1976-80 2002-06	16.7 14.3 13.3 12.4 11.6 11.5 11.1 10.4 10.0 9.8 9.8 9.8 9.8 9.8 9.8 9.8 9.3 833 634 586 549 526 516 466 428



ASSISTS AVERAGE		
1. Chris Thomas	2001-05	6.5
2. Doug Gottlieb	1995-96	5.7
3. Jackie Meehan	1968-71	5.3
4. Tory Jackson	2006-09	5.2
5. David Rivers	1984-88	5.0
6. Tim Singleton	1987-91	4.9
7. Martin Ingelsby	1997-01	4.3
8. Elmer Bennett	1988-92	4.2
9. Rich Branning	1976-80	4.1
10. John Paxson	1979-83	3.7
BLOCKED SHOTS		
1. Jordan Cornette	2001-05	201
2. LaPhonso Ellis	1988-92	200
3. Ryan Humphrey	2000-02	166
4. Torin Francis	2002-06	157
5. Troy Murphy	1998-91	126
6. Rob Kurz	2004-08	122
7. Matt Gotsch	1993-97	97
8. Luke Harangody	2006-09	93
9. Phil Hickey	1995-99	84
BLOCKED SHOT AVER	AGE	
1. Ryan Humphrey	2000-02	2.8
2. LaPhonso Ellis	1988-92	2.1
3. Jordan Cornette	2001-04	1.6
4. Torin Francis	2002-05	1.4
5. Troy Murphy	1998-01	1.3
6. Rob Kurz	2004-08	1.1
7. Matt Gotsch	1993-97	1.0
8. Phil Hickey	1995-99	0.8
Luke Harangody	2006-08	0.8
10. Tracy Jackson	1977-81	0.7
STEALS		
1. Chris Thomas	2001-05	244
2. David Graves	1998-02	202
3. David Rivers	1984-88	202
4. Tory Jackson	2006-09	185
5. Chris Quinn	2002-06	155
6. Elmer Bennett	1988-92	152
7. Ryan Hoover	1992-96	145
8. Tim Singleton	1987-91	144
9. Martin Ingelsby	1997-01	136
10. John Paxson	1979-83	133
10. john raxson	1 57 5-05	
		133
STEALS AVERAGE		
1. Chris Thomas	2001-04	1.9
 Chris Thomas David Rivers 	1984-88	1.9 1.7
 Chris Thomas David Rivers David Graves 	1984-88 1998-02	1.9 1.7 1.6
 Chris Thomas David Rivers David Graves Tory Jackson 	1984-88 1998-02 2006-09	1.9 1.7 1.6 1.5
 Chris Thomas David Rivers David Graves Tory Jackson Doug Gottlieb 	1984-88 1998-02 2006-09 1995-96	1.9 1.7 1.6 1.5 1.3
 Chris Thomas David Rivers David Graves Tory Jackson Doug Gottlieb Ryan Hoover 	1984-88 1998-02 2006-09 1995-96 1992-96	1.9 1.7 1.6 1.5 1.3 1.3
 Chris Thomas David Rivers David Graves Tory Jackson Doug Gottlieb Ryan Hoover Chris Quinn 	1984-88 1998-02 2006-09 1995-96 1992-96 2002-05	1.9 1.7 1.6 1.5 1.3 1.3 1.3
 Chris Thomas David Rivers David Graves Tory Jackson Doug Gottlieb Ryan Hoover Chris Quinn Tim Singleton 	1984-88 1998-02 2006-09 1995-96 1992-96 2002-05 1987-91	1.9 1.7 1.6 1.5 1.3 1.3 1.3 1.3 1.3
 Chris Thomas David Rivers David Graves Tory Jackson Doug Gottlieb Ryan Hoover Chris Quinn 	1984-88 1998-02 2006-09 1995-96 1992-96 2002-05	1.9 1.7 1.6 1.5 1.3 1.3 1.3
 Chris Thomas David Rivers David Graves Tory Jackson Doug Gottlieb Ryan Hoover Chris Quinn Tim Singleton Bill Hanzlik 	1984-88 1998-02 2006-09 1995-96 1992-96 2002-05 1987-91	1.9 1.7 1.6 1.5 1.3 1.3 1.3 1.3 1.3
 Chris Thomas David Rivers David Graves Tory Jackson Doug Gottlieb Ryan Hoover Chris Quinn Tim Singleton Bill Hanzlik GAMES STARTED 	1984-88 1998-02 2006-09 1995-96 1992-96 2002-05 1987-91 1976-80	1.9 1.7 1.6 1.5 1.3 1.3 1.3 1.3 1.3 1.3
 Chris Thomas David Rivers David Graves Tory Jackson Doug Gottlieb Ryan Hoover Chris Quinn Tim Singleton Bill Hanzlik GAMES STARTED Chris Thomas 	1984-88 1998-02 2006-09 1995-96 1992-96 2002-05 1987-91	1.9 1.7 1.6 1.5 1.3 1.3 1.3 1.3 1.3 1.3 1.3
 Chris Thomas David Rivers David Graves Tory Jackson Doug Gottlieb Ryan Hoover Chris Quinn Tim Singleton Bill Hanzlik GAMES STARTED 	1984-88 1998-02 2006-09 1995-96 1992-96 2002-05 1987-91 1976-80 2001-05	1.9 1.7 1.6 1.5 1.3 1.3 1.3 1.3 1.3 1.3 1.3 1.3
 Chris Thomas David Rivers David Graves Tory Jackson Doug Gottlieb Ryan Hoover Chris Quinn Tim Singleton Bill Hanzlik GAMES STARTED Chris Thomas Matt Carroll David Rivers 	1984-88 1998-02 2006-09 1995-96 2002-05 1987-91 1976-80 2001-05 1999-03	1.9 1.7 1.6 1.5 1.3 1.3 1.3 1.3 1.3 1.3 1.3
 Chris Thomas David Rivers David Graves Tory Jackson Doug Gottlieb Ryan Hoover Chris Quinn Tim Singleton Bill Hanzlik GAMES STARTED Chris Thomas Matt Carroll David Rivers Torin Francis 	1984-88 1998-02 2006-09 1995-96 2002-05 1987-91 1976-80 2001-05 1999-03 1984-88	1.9 1.7 1.6 1.5 1.3 1.3 1.3 1.3 1.3 1.3 1.3 1.3
 Chris Thomas David Rivers David Graves Tory Jackson Doug Gottlieb Ryan Hoover Chris Quinn Tim Singleton Bill Hanzlik <u>GAMES STARTED</u> Chris Thomas Matt Carroll David Rivers Torin Francis Pat Garrity 	1984-88 1998-02 2006-09 1995-96 2002-05 1987-91 1976-80 2001-05 1999-03 1984-88 2002-06	1.9 1.7 1.6 1.5 1.3 1.3 1.3 1.3 1.3 1.3 1.3 1.3
 Chris Thomas David Rivers David Graves Tory Jackson Doug Gottlieb Ryan Hoover Chris Quinn Tim Singleton Bill Hanzlik GAMES STARTED Chris Thomas Matt Carroll David Rivers Torin Francis 	1984-88 1998-02 2006-09 1995-96 2002-05 1987-91 1976-80 2001-05 1999-03 1984-88 2002-06 1994-98	1.9 1.7 1.6 1.5 1.3 1.3 1.3 1.3 1.3 1.3 1.3 1.3
 Chris Thomas David Rivers David Graves Tory Jackson Doug Gottlieb Ryan Hoover Chris Quinn Tim Singleton Bill Hanzlik GAMES STARTED Chris Thomas Matt Carroll David Rivers Torin Francis Pat Garrity Tory Jackson 	1984-88 1998-02 2006-09 1995-96 2002-05 1987-91 1976-80 2001-05 1999-03 1984-88 2002-06 1994-98 2006-	1.9 1.7 1.6 1.5 1.3 1.3 1.3 1.3 1.3 1.3 1.3 1.3

Miscellaneous Irish Stats...

Career Games In Double Figures

Luke Harangody	108
Tory Jackson	48
Ben Hansbrough	40 (14 at Notre Dame)
Tim Abromaitis	20
Tyrone Nash	10
Jónathan Peoples	5
Joey Brooks	1

Career Games With 30-Plus Points

Luke Harangody	13
Tim Abromaitis	2

Career Games With 20-Plus Points

62
5 (1 at Notre Dame)
5
3
1

Career Games With 20-Plus Rebounds Luke Harangody 1

Career Games With 10-Plus Rebounds

Luke Harangody	62
Tyrone Nash	3
Tory Jackson	1
Carleton Scott	1
Ben Hansbrough	1 (1 at Notre Dame)
Tim Abromaitis	1

Career Games With 10-Plus Assists

Tory	lackson	
	Hansbrough	

Career Double-Doubles

Luke Harangody	61
Tory Jackson	3
Ben Hansbrough	2 (2 at Notre Dame)
Tyrone Nash	1
Tim Abromaitis	1

Number of Career Games ... Led Irish In Tim Abromaitis

7

2 (2 at Notre Dame)

lim Abromai	lis	lory Jackson	
Scoring	3	Scoring	5
Blocks	3	Assists	87
Steals	4	Steals	60
Assists	1	Rebounds	3
Rebounds	1	Blocks	10
Joey Brooks		Tyrone Nash	
Steals	1	Steals	6
		Blocks	12
Ben Hansbro	ugh	Rebounds	5
Scoring	2		
000000	-		
Rebounds	1	Jonathan Peop	oles
		Scoring	oles 1
Rebounds	1		1 16
Rebounds Assists	1 11	Scoring	1 16 5
Rebounds Assists Steals	1 11 8	Scoring Steals	1 16
Rebounds Assists Steals	1 11 8 2	Scoring Steals Assists	1 16 5
Rebounds Assists Steals Blocks	1 11 8 2	Scoring Steals Assists Blocks Carleton Scot t	1 16 5 5
Rebounds Assists Steals Blocks Luke Harange	1 11 8 2 ody	Scoring Steals Assists Blocks	1 16 5 5 t 12
Rebounds Assists Steals Blocks Luke Harange Scoring	1 11 8 2 ody 68	Scoring Steals Assists Blocks Carleton Scot t	1 16 5 5 t 12 2
Rebounds Assists Steals Blocks Luke Harange Scoring Rebounds	1 11 8 2 ody 68 75	Scoring Steals Assists Blocks Carleton Scot t Blocks	1 16 5 5 t 12
Rebounds Assists Steals Blocks Luke Harange Scoring Rebounds Blocks	1 11 8 2 ody 68 75 40	Scoring Steals Assists Blocks Carleton Scot t Blocks Steals	1 16 5 5 t 12 2



Notre Dame Highs and Lows Under Mike Brey

Notre Dame – Team Game Highs (1st Half)

Notre Dame – leam Game Fighs (1st Hall)
Points
Field Goals Made
24 vs. Syracuse (1/30/07)
Field Goals Attempted 43 vs. New Hampshire (11/16/01)*
43 vs. Šyracuse (1/30/07)
Field Goal Percentage
3 PT Field Goals Made 14 vs. South Dakota (12/2/08)*
3 PT Field Goals Attempted 23 vs. South Dakota (12/2/08)*
3 PT Field Goals Percentage85.7% (6-7) vs. West Virginia (1/9/10)*
Free Throws Made 18 vs. Liberty (11/22/09)*
Free Throws Attempted 24 vs. Liberty (11/22/09)*
Free Throw Percentage 100.0% on 15 occasions
Total Rebounds
Offensive Rebounds15 vs. Savannah State (12/22/08)*
Defensive Rebounds24 vs. Northern Illinois (12/8/07)*
Assists 19 vs. Canisius (12/19/00)*
Steals12 vs. New Hampshire (11/16/01)*
Blocked Shots 13 vs. Belmont (11/17/02)*
Turnovers 14 vs. Monmouth (11/16/07)
Fouls11 vs. Villanova (1/8/05*)

Notre Dame - Team Game Highs (2nd Half)

Field Goals Made	
Field Goal Percentage	72.0% vs. Lafayette (11/14/06)
	11 vs. North Carolina (11/26/08)
3 PT Field Goals Attempted	
3 PT Field Goals Percentage. 75	.0% (6-8) vs. Connecticut (2/21/05)
Free Throws Made	
Free Throws Attempted	30 vs. Seton Hall (2/18/06)
Free Throw Percentage	100.0% on three occasions
Total Rebounds	34 vs. Seton Hall (1/8/01)
	15 vs. Army (12/19/04)*
	25 vs. Sacred Heart (11/18/00)*
Assists	
	14 vs. New Hampshire (11/16/01)*
	6 vs. IUPUI (12/9/09)*
Turnovers	
	13 vs. Marquette (1/12/08)
Fouls	

Notre Dame – Team Game Highs (Total)

Notre Dame – Team Game Highs (Total)
Points
Field Goals Made
Field Goals Attempted
Field Goal Percentage 66.7% (34-51) vs. Pittsburgh (1/30/02)*
3 PT Field Goals Made 19 vs. South Dakota (12/2/08)*#
3 PT Field Goals Attempted
3 PT Field Goals Percentage 72.7% (16-22) vs.Loyola Chicago
(11/22/00)*#
Free Throws Made
Free Throws Attempted
Free Throw Percentage100% (5-5) vs. Illinois (3/22/03)
100% (19-19) vs. Villanova (1/8/05)#*
Total Rebounds
Offensive Rebounds
Defensive Rebounds41 vs. Northern Illinois (12/8/07)*
Assists
Steals
Blocked Shots 19 vs. Belmont (12/17/02)*#
Turnovers
Fouls
0

Notre Dame – Team Game Lows (1st Half)

Notre Dame – Team Game Lows (2nd Half)

Notre Dame – Team Game Lows (2nd Ham)	
Points	Iparaiso (1/5/03)
Field Goals Made5 vs. West	virginia (1/9/10)*
Field Goals Attempted	n three occasions
Field Goal Percentage 21.4% (6-28) vs. Har	rvard (11/19/04)*
3 PT Field Goals Made 0 vs. Loyola Marym	ount (11/22/08)
	ecticut (1/12/99)
	dence (1/31/08)*
3 PT Field Goals Attempted 3 vs. Loyola Maryr	nount (11/22/08)
	ndiana (12/8/04)
3 PT Field Goals Percentage 0.0% (0-6) vs. Provi	dence (1/31/08)*
Free Throws Made 0 vs. Pitt	sburgh (1/12/04)
0 vs. In	diana (11/24/08)
Free Throws Attempted0 vs. In	diana (11/24/08)
Free Throw Percentage0.0% or	n three occasions
Total Rebounds7 vs.	Rutgers (3/1/03)
Offensive Rebounds 2 vs. Charleston Sou	uthern (11/26/04)
Defensive Rebounds 4 vs.	
Assists0 vs. Ha	arvard (11/19/04)
Steals0 o	
Blocked Shots0	
Turnovers 0 vs. West \	/irginia (3/10/04)
Fouls	n three occasions

Notre Dame – Team Game Lows (Total)

four Dune feur Gune Long (four)
Points
Field Goals Made 13 vs. Rutgers (3/1/03)
Field Goals Attempted 43 vs. West Virginia (1/9/07)
Field Goal Percentage 24.5% (13-53) vs. Washington State (3/22/08)
3 PT Field Goals Made 1 vs. Pittsburgh (2/3/01)
3 PT Field Goals Attempted 8 vs. Pittsburgh (2/3/01)
3 PT Field Goals Percentage 10.5% vs. Rutgers (2/14/02)
Free Throws Made 1 vs. Connecticut (2/28/09)
Free Throws Attempted 4 vs. Pittsburgh (3/8/01)
Free Throw Percentage
Total Rebounds
Offensive Rebounds
Defensive Rebounds14 vs. DePaul (12/11/04)*
Assists
Steals 1 on three occasions
Blocked Shots0 on five occasions
Turnovers
Fouls 6 on three occasions

* Indicates game played at the Purcell Pavilion, Notre Dame, Ind. # Indicates school record



Opponent Highs and Lows Under Mike Brey

Opponent – Team Game Highs (1st Half)

Oppolient – lean Game righs (1st rian)
Points
Field Goals Made
Field Goals Attempted 44, Georgetown (3/4/01)*
Field Goal Percentage 61.5% (16-26), UCF (12/6/09)*
3 PT Field Goals Made9, Syracuse (1/11/06)*
9, Lehigh (11/27/06)*
3 PT Field Goals Attempted19, Syracuse (1/11/06)*
3 PT Field Goal Percentage81.8% (9-11), Lehigh (11/26/06)*
Free Throws Made 14, Sacred Heart (11/18/00)*
Free Throws Attempted 19, Sacred Heart (11/18/00)*
Free Throw Percentage100.0%, on 16 occasions
Total Rebounds
Offensive Rebounds
Defensive Rebounds
Assists14, Arizona (3/27/03)
Steals
9, Marquette (1/12/08)
Blocked Shots
Turnovers
Fouls16, twice

Opponent – Team Game Highs (2nd Half)

- Phone	
	68, Georgetown (4 OT) (2/9/02)
Field Goals Made	
Field Goals Attempted	
Field Goal Percentage	2% (15-22), American (12/21/03)*
3 PT Field Goals Made	
	22, Tennessee Tech (12/17/00)*
3 PT Field Goal Percentage	. 100.0% (3-3), Seton Hall (2/5/03)
Free Throws Made	
Free Throw Percentage	
Total Rebounds	38, Georgetown (4 OT) (2/9/02)
Offensive Rebounds	
Defensive Rebounds	27, Georgetown (4 OT) (2/9/02)
Assists	
Steals	
Blocked Shots	11, Georgetown (4 OT) (2/9/02)
	15, New Hampshire (11/16/01)*

Opponent – Team Game Highs (Total)

opponent lean Guine rights (lotal)	
Points111, Georgetown	(4 OT) (2/9/02)
Field Goals Made41, Syra	acuse (3/4/03)*
Field Goals Attempted	cuse (2/24/08)*
Field Goal Percentage 63.0% (29-46), Americ	an (12/21/03)*
3 PT Field Goals Made14, 1	Fexas (12/7/02)
14, Lehi	igh (11/27/06)*
3 PT Field Goals Attempted 37, West Vir	ginia (1/9/10)*
3 PT Field Goal Percentage73.7% (14-19), Lehi	gh (11/27/06)*
Free Throws Made	cinnati (2/4/09)
Free Throws Attempted46, Pittsburgh	
Free Throw Percentage (min. 8 att.) 100%, West	
~	(2/2/00)*
	-8) (12/22/08)*
Total Rebounds 59, Connect	cticut (2/21/04)
Offensive Rebounds 27, Loyola (Chicag	
Defensive Rebounds	icut (1/24/09)*
Assists	(2 OT) (1/4/06)
Steals	
Blocked Shots 19, Connecticut	
Turnovers	ire (11/16/01)*
Fouls	

Opponent – Team Game Lows (1st Half)

Opponent – ream Game Lows	(Ist Hall)
Points	
Field Goals Made	5, The Citadel (11/19/06)*
Field Goals Attempted	
	20.7% (6-29), Pittsburgh (1/12/02)
3 PT Field Goals Made	0, on 10 occasions
3 PT Field Goals Attempted	2, Georgetown (2/9/02)
	0.0%, on 10 occasions
	0, on 25 occasions
Free Throws Attempted	0, on 13 occasions
	0.0%, on 25 occasions
Total Rebounds	
	0, Lafayette (11/14/06)
Defensive Rebounds	5, Fordham, (12/28/05)*
Assists	2, on six occasions
	0, on 10 occasions
Blocked Shots	0, on 27 occasions
Turnovers	1, on three occasions
	1, Pittsburgh (2/12/05)
	1, DePaul (12/31/08)

Opponent – Team Game Lows (2nd Half)

Opponent – ream Game Low	5 (2110 1 latt)
Points	
Field Goals Made	
Field Goal Percentage	13.0% (3-23), Monmouth (11/16/07)
3 PT Field Goals Made	0, on eight occasions
3 PT Field Goals Attempted	
3 PT Field Goal Percentage	0.0% on nine occasions
	0, Monmouth (1/25/01)
Free Throws Attempted	1, Monmouth (1/25/01)
	0.0% (0-1), Monmouth (1/25/01)
-	0.0 % (0-1), West Virginia (1/9/10)*
	7, American (12/21/03)*
Offensive Rebounds	0, Kentucky (3/25/09)*
Defensive Rebounds	
Assists	
Steals	0, on six occasions
Blocked Shots	0, on 20 occasions
Turnovers	0, West Virginia (3/10/04)
	0, Pittsburgh (1/31/09)
Fouls	4, on four occasions

Opponent – Team Game Lows (Total)

Opponent – Team Game Lows (Total)	
Points	outh (11/16/07)
Field Goals Made12, Buckn	
Field Goals Attempted	(utgers (3/1/03)
Field Goal Percentage 21.1% (12-57), Buckn	ell (11/22/02)*
3 PT Field Goals Made 1, on	five occasions
3 PT Field Goals Attempted7, Seto	n Hall (2/5/03)
3 PT Field Goal Percentage5.9% (1-17), Cincin	nati (11/24/00)
Free Throws Made0, Charleston Southe	
Free Throws Attempted0, Charleston Southe	ern (11/26/04)*
Free Throw Percentage 0.0% (0-0), Charleston Southe	ern (11/26/04)*
Total Rebounds 19, Winston-Salem S	St. (11/29/06)*
Offensive Rebounds	ny (12/19/04) *
3, West V	irginia (2/1/06)
Defensive Rebounds13, Fordha	am (12/28/05)*
13, Winston-Salem	n St. (11/29/06)
Assists	ell (11/22/02)*
Steals 1, on t	hree occasions
Blocked Shots0, or	n 11 occasions
Turnovers	ette, (1/26/09)*
Fouls7, Connect	ticut (1/24/09)*
	cticut (2/28/09)

* Indicates game played at the Purcell Pavilion, Notre Dame, Ind

2009-10 Notre Dame Men's Basketball

Notre Dame Highs and Lows in a BIG EAST Game

Notre Dame - BIG EAST Team Game Highs (1st Half)

Notre Dame – BIG EAST leam Game Highs (1st Halt)	
Points	
Field Goals Made	
Field Goals Attempted	
Field Goal Percentage 75.0% (18-24) vs. West Virginia (1/9/10)*	۲
3 PT Field Goals Made 11 vs. Pittsburgh (1/31/09)	
3 PT Field Goals Attempted 22 vs. Pittsburgh (1/31/09)	
3 PT Field Goals Percentage . 85.7% (6-7) vs. West Virginia (1/9/10)*	:
Free Throws Made 12 vs. Villanova (1/27/10))
Free Throws Attempted 19 vs. Villanova (1/27/10))
Free Throw Percentage 100.0% on 10 occasions	;
Total Rebounds29 vs. Connecticut (1/5/08)	
Offensive Rebounds 14 vs. Providence (2/19/05)	
Defensive Rebounds	:
Assists	:
Steals	;
Blocked Shots7 vs. Connecticut (2/9/04)*	:
7 vs. West Virginia (1/19/05))
Turnovers)
Fouls11 vs. Villanova (1/8/05)*	:

Notre Dame - BIG EAST Team Game Highs (2nd Half)

Note Dame – Dig LAST leam Game righs (2nd rian)
Points
Field Goals Made
Field Goals Attempted 63 vs. Georgetown (2/9/02)
Field Goal Percentage
3 PT Field Goals Made11 vs. St. John's (3/6/04)
3 PT Field Goals Attempted 24 vs. Pittsburgh (1/4/06)
3 PT Field Goals Percentage 71.4% (6-8) vs. Connecticut (2/21/05)
Free Throws Made 27 vs. Seton Hall (2/18/06)
Free Throws Attempted 30 vs. Seton Hall (2/18/06)
Free Throw Percentage 100.0% (13-13) vs. Villanova (1/8/05)*
Total Rebounds
Offensive Rebounds 18 vs. Seton Hall (1/8/01)
Defensive Rebounds
Assists
Steals 6 vs. Villanova (1/17/07)
Blocked Shots 4 on four occasions
Turnovers
Fouls
0

Notre Dame – BIG EAST Team Game Highs (Total)

Notice Danie – Dig EAST ream Game rights (Total)
Points 116 vs. Georgetown (2/9/02)
Field Goals Made 41 vs. Georgetown (2/9/02)
Field Goals Attempted
Field Goal Percentage 66.7% (34-51) vs. Pittsburgh (1/30/02)*
3 PT Field Goals Made17 vs. St. John's (3/6/04)#
17 vs. Louisville (2/4/06)#
3 PT Field Goals Attempted
3 PT Field Goals Percentage61.9% (13-21) vs. Providence
Free Throws Made
Free Throws Attempted 42 vs. Cincinnati (1/15/08)*
Free Throw Percentage 100.0% (19-19) vs. Villanova (1/14/03)#*
Total Rebounds
Offensive Rebounds
Defensive Rebounds
Assists
Steals10 on three occasions
Blocked Shots
Turnovers
Fouls
0

*Indicates game played at the Joyce Center, Notre Dame, Ind. #Indicates school record

Notre Dame – BIG EAST Team Game Lows (1st Half)

Notre Dame – Dig LAST leant Game Lows	(ISCITATI)
Points 18 vs	. West Virginia (3/11/09)
Field Goals Made 6 v	s. Connecticut (2/21/04)
	vs. Cincinnati (1/15/08)*
Field Goals Attempted	24 on five occasions
Field Goal Percentage 18.8% (6-32) v	s. Connecticut (2/21/04)
3 PT Field Goals Made 0 v	
	s. Connecticut (1/12/99)
3 PT Field Goals Attempted	5 on three occasions
3 PT Field Goals Percentage 8.3% (1-12)	vs. Providence (1/21/03)
Free Throws Made	0 on seven occasions
Free Throws Attempted	
Free Throw Percentage0	.0% on seven occasions
Total Rebounds10) vs. Pittsburgh (2/9/03)*
Offensive Rebounds	
Defensive Rebounds	7 vs. St. John's (1/23/07)
Assists1	vs. Villanova (1/27/07)*
Steals	0 on four occasions
Blocked Shots	0 on 16 occasions
Turnovers	
Fouls 2 vs	. West Virginia (2/18/09)

Notre Dame - BIG EAST Team Game Lows (2nd Half)

Notre Dame - BIG EAST Team Game Lows (Total)

	DIG L/151 ICum	Guille Lows (lotal)
Points		
Field Goals M	ade	
Field Goals At	tempted	
Field Goal Per	centage 29.	7% (19-64) vs. Connecticut (2/21/04)
3 PT Field Goa	als Made	0 vs. Connecticut (1/12/99)
Free Throws N	1ade	
Free Throws A	ttempted	
Free Throw Pe	rcentage	20.0% (1-5) vs. Connecticut (2/28/09)
Offensive Reb	ounds	
Defensive Reb	ounds	
Assists		
		7 vs. Pittsburgh (3/8/01)
Steals		
		1 vs. Cincinnati (2/4/09)
Blocked Shots		
Fouls		
		0 ,

*Indicates game played at the Purcell Pavilion, Notre Dame, Ind. #Indicates school record



Opponent Highs and Lows in a BIG EAST Game

Opponent – BIG EAST Team Game High (1st Half)

Opponent – BIG EAST leam Game High (1st Halt)	
Points	
Field Goals Attempted	
Field Goal Percentage65	5.2% (15-23), Providence (2/21/96)*
3 PT Field Goals Made	
3 PT Field Goals Attempted	
	19, Syracuse (1/11/06)*
3 PT Field Goals Percentage	100.0% (5-5), Connecticut (2/8/97)*
Free Throws Made	
Free Throws Attempted	
Free Throw Percentage	
Offensive Rebounds	
Defensive Rebounds	
	ova (1/17/07) & Connecticut (1/2/10)
Steals	
Blocked Shots	
Turnovers	
Fouls	15, Villanova (1/27/10)

Opponent – BIG EAST Team Game High (2nd Half)

11	0
Points	
Field Goals Made	
Field Goals Attempted	
Field Goal Percentage 66.7	7 % (20-30), Pittsburgh (3/5/05)*
3 PT Field Goals Made	
3 PT Field Goals Attempted	
3 PT Field Goals Percentage 83.39	
Free Throws Made	
Free Throws Attempted	
Free Throw Percentage10	
Total Rebounds	
Offensive Rebounds	
Defensive Rebounds	
Assists	
Steals	
Blocked Shots	11, Georgetown (4 OT) (2/9/02)
Turnovers	
Fouls	

Opponent – BIG EAST Team Game High (Total)

opponent – Dig EAST leant Game (notal)
Points
Field Goals Made41, Syracuse (3/4/03)*
Field Goals Attempted
Field Goal Percentage 56.5% (34-60), Syracuse (1/17/04)*
3 PT Field Goals Made 14, Syracuse (1/16/00)
3 PT Field Goals Attempted
3 PT Field Goals Percentage 71.4% (5-7), Seton Hall (2/5/03)
Free Throws Made
Free Throws Attempted 46, Pittsburgh (1/4/06)
Free Throw Percentage
Total Rebounds
Offensive Rebounds
Defensive Rebounds
Assists
Steals
Blocked Shots
Turnovers
Fouls

Opponent – BIG EAST Team Game Lows (1st Half)

Opponent – Dio LAST ream Gaine	Lows (Ist Hall)
Points	
Field Goals Made	
Field Goals Attempted	
Field Goal Percentage2	0.7% (6-29), Pittsburgh (1/12/02)
3 PT Field Goals Made	
3 PT Field Goals Attempted	
3 PT Field Goals Percentage	
Free Throws Made	
Free Throws Attempted	
Free Throw Percentage	
Total Rebounds	
Offensive Rebounds	
Defensive Rebounds	
Assists	
Steals	0 on five occasions
Blocked Shots	0 on eight occasions
Turnovers1, Pittsbur	gh (1/12/04) & DePaul (1/23/10)*
Fouls	

Opponent – BIG EAST Team Game Lows (2nd Half)

opponent – bio easi rean Gam	C LOWS (Zhu Hall)
Points	
Field Goals Made	5, West Virginia (1/9/02)
Field Goals Attempted	17, Boston College (1/9/96)
Field Goal Percentage	22.7%, West Virginia (1/9/02)
3 PT Field Goals Made	0, Connecticut (2/26/01)
3 PT Field Goals Attempted	
3 PT Field Goals Percentage	0.0% (0-3), Connecticut (2/26/01)
Free Throws Made	
Free Throws Attempted	
	0, St. John's (1/23/07)
Free Throw Percentage	0.0% on three occasions
Total Rebounds	
	9, Virginia Tech (2/22/03)*
Offensive Rebounds	1, West Virginia (3/10/04)
Defensive Rebounds	
Assists	
Steals	
Blocked Shots	0, on nine occasions
Turnovers	0, West Virginia (3/10/04)
Fouls	

Opponent – BIG EAST Team Game Lows (Total)

opponent bio		
Points		
Field Goals Made		
Field Goals Atten	ıpted	
Field Goal Percer	ntage28.	1% (18-64), Georgetown (3/4/04)*
3 PT Field Goals	Made	1, Georgetown (2/7/98)
		1, South Florida (2/15/06)*
3 PT Field Goals	Attempted	
3 PT Field Goals	Percentage	9.5% (2-21), Seton Hall (2/6/99)
Free Throws Mad	e	
		1, Rutgers (2/25/09)*
Free Throws Atter	npted	
Free Throw Perce	ntage	20.0% (1-5), Rutgers (2/25/09)*
Total Rebounds		
Offensive Rebour	nds	
Defensive Rebou	nds	
Assists		
Blocked Shots		0 on four occasions
		7, Connecticut (2/28/09)

* Indicates game played at the Purcell Pavilion, Notre Dame, Ind.



Notre Dame recorded a ...

30-Point win	was on 12/22/09 - ND 101, Bucknell 69 (32 points)*
40-Point win	
50-Point win	

Notre Dame shot ...

60% on FGs	was on 12/22/09 - 60.7% (37-61) vs. Bucknell (ND 101 - Bucknell 69)*
65% on FGs	was on 1/30/02 - 66.7% (34-51) vs. Pittsburgh (ND 89 - Pittsburgh 76)*
90% on FTs	was on 1/30/10 – 90.0% (9-10) vs. Rutgers (ND 73 - Rutgers 74)

Notre Dame ...

Notre Dame	
Won 10 games in a rowwas from 11/24/07	7 thru 1/5/08 (10 straight)
Won 15 games in a rowwas from 12/31/53	3 thru 3/9/54 (18 straight)
Won 20 games in a row	never
Lost 5 games in a rowwas from 1/12/0	09 thru 2/7/09 (7 straight)
Scored 100 points	(ND) 101 - Bucknell 69)*
- Scored 100 points on the road	ND 103 - Providence 84)
- Scored 100 points at a neutral site was on 3/12/78 (ND 100 - Houston 77) (NCA	A First Round, Tulsa, OK
- Scored 100 points and lost was on 3/20/71 (ND 106 - Houston 119) (NCAA Regional Second Seco	emi-finals at Wichita, KS)
Allowed 100 points was on 11/26/08 vs. North Carolina (ND 8	87 – North Carolina 102)
Scored less than 50 points was on 3/22/08 vs. Washington State (ND 4	1 - Washington State 61
Allowed less than 50 points was on 12/22/08 vs. Savannah State (ND	81 - Savannah State 49)*
Played an Overtime Gamewas on 1/12/09 vs. Louisvill	e (ND 73 - Louisville 87)
['] - Played in a Multi-Overtime Game (ND	87 - Michigan 84 - 201)
Won on a "last second" shot was on 3/19/09 vs. New Mexico (ND 70 - Pittsburgh 68 - Tory	lackson lavup at 00:02)*
Had 5 double figure scorerswas on 12/30/09 vs. Providence (ND 93 – Providence 78) Jonathan Peoples 23, Tim Abroma	itis 22. Luke Harangody 19.
Tory lacks	on 11, Ben Hansbrough 10*
Had 6 double figure scorers was on 12/14/03 vs. DePaul (ND 82 - DePaul 69) Jordan Cornette 17, Chris Thomas 13, Colin Fa	alls 12, Torin Francis 12, Chris
	Quinn 12, Rick Cornett 10
Had 7 double figure scorers	
Had 7 double figure scorers	10. Ben Hansbrough 10*
Had two players with double-doubleswas on 1/23/10 vs. DePaul (ND 87 - DePaul 77) Luke Harangody (24 pts,	11 rebs). Ben Hansbrough
(15 pts. 10 rebs). Tyre	one Nash (13 pts, 10 rebs)*
Had three players with double-doubles . was on 1/23/10 vs. DePaul (ND 87 - DePaul 77) Luke Harangody (24 pts, 11 r	ebs). Ben Hansbrough (15
	one Nash (13 pts, 10 rebs)*
Had two 30-point scorers was on 2/18/06 vs. Seton Hall (ND 102 - Seton Hall 91) Chris Qu	uinn - 34. Colin Falls - 32
Had two 20-point scorers was on 1/23/10 vs. DePaul (ND 87 - DePaul 77) Tim Abromaitis	30. Luke Harangody 24*
Had three 20-point scorerswas on 3/8/07 vs. Syracuse (ND 89 - Syracuse 83) Russell Carter 24, Luke Hara	angody 20. Colin Falls 23
Made 10 three-point field goalswas on 12/30/09 – 11-22 (.500) vs. Providence (N	ND 93 – Providence 78)*
Commited 10 turnovers or less was on 1/30/10 – 7 turnovers vs. Rutg	vers (ND 73 – Rutgers 74)
Committed 5 turnovers or less vas on 1/23/10 – 2 turnovers vs. DePa	
Committed 25 turnoverswas on 2/8/00 - 26 turnovers vs. Villanov	
Forced 25 turnovers	95 - New Hampshire 53)
An Irish player had	
25+ points	aul (ND 87 - DePaul 77)*
30+ points was on $1/23/10-$ Tim Abromatitis (30) vs. DeP	

An opposing player had ...

All opposing player had	
25+ points	
30+ points	
35+ points	
40+ points	
15 rebounds	
20 rebounds	
	was on 2/21/06 - Marcus Williams (18 pts, 10 rebs, 13 asts) Connecticut (ND 74 - Connecticut 75 - OT)
20 points and 10 rebounds	
10 blocks	was on 1/5/08 - Hasheem Thabeet (10), Connecticut (ND 73 - Connecticut 67)*
10 steals	
	#school record @Purcell Pavilion record

*indicates Notre Dame home game; #school record; @Purcell Pavilion record



The Last Time In A BIG EAST Game...

Notre Dame Recorded a ..

30-Point winwas on 2/12/09 - ND 90, Louisville 57 (33 points)*
40-Point winnever
50-Point winnever
30-Point loss was on 1/7/99 – ND 62, Villanova 93 (31 points)

Notre Dame Shot ...

60% on FGs	
65% on FGs	was on 1/30/02 – 66.7% (34-51) vs. Pittsburgh (ND 89 - Pittsburgh 76)*
90% on FTs	was on 1/30/10 – 90.0% (9-10) vs. Rutgers (ND 73 - Rutgers 74)

Notre Dame ...

Notre Dame	
Won 5 BIG EAST games in a rowwas from 1/26/08 thru 2/9/08 (5 straig	zht)
Won 10 BIG EAST games in a rowne	ver
Lost 5 BIG EAST games in a rowwas from 1/12/09 thru 2/4/09 - (6 straig	zht)
Scored 100 points was on 2/21/09 (ND 103 - Providence	84)
Scored 100 points	84)
-Scored 100 points on the neutral site	U-T)
- Scored 100 points of the neutral site	ver
-Scored 100 points and lost	02)
Allowed Too points was on 1/1//07 vs. villatiova (ND 67 - villatiova)	(02)
Scored less than 50 points	00)*
Allowed less than 50 pointswas on 3/4/04 vs. Georgetown (ND 61 - Georgetown 4	$(0)^{\circ}$
Played an Overtime Game	
-Played in a Multi-Overtime Game	<i>i</i>])*
Won on a "last second" shot	.6)*
Had 5 double figure scorerswas on 12/30/09 vs. Providence (ND 93 – Providence 78) Jonathan Peoples 23, Tim Abromaitis 22, Luke Harangody	19,
Tory Jackson 11, Ben Hansbrough	10*
Tory Jackson 11, Ben Hansbrough	ver
Had 7 double figure scorers	ver
Had two double-figure rebounders was on 1/23/10 vs. DePaul (ND 87 - DePaul 77) Luke Harangody 11, Tyrone Nash 10, Ben Hansbrough 1	10*
Had two players with double-doubleswas on 1/23/10 vs. DePaul (ND 87 - DePaul 77) Luke Harangody (24 pts, 11 rebs), Ben Hansbrou	ugh
(15 pts, 10 rebs), Tyrone Nash (13 pts, 10 reb	os)*
Had three players with double-doubles . was on 1/23/10 vs. DePaul (ND 87 - DePaul 77) Luke Harangody (24 pts, 11 rebs), Ben Hansbrough	(15
pts, 10 rebs), Tyrone Nash (13 pts, 10 reb	os)*
Had four players with double-doubleswas on 2/9/02 vs. Georgetown (Notre Dame 116, Georgetown 111 - 4OT) - Matt Carroll (30 pts,	10
rebs. Ryan Humphrey ((23 pts, 14 rebs), Chris Thomas (22 pts, 12 asts,), Harold Swanagan (11 pts, 10 re	∍h)
Had two 30-point scorers	32
Had two 20-point scorers	24*
Had three 20-point scorers was on 3/8/07 vs. Syracuse (ND 89 - Syracuse 83) - Russell Carter 24, Luke Harangody 20, Colin Falls	23
Made 10 three-point field goals	2)*
Committed 10 turnovers or less	74)
Committed 10 turnovers or less	/4/ /7*
Committed 5 turnovers of less	20
Forced 25 turnoversne	ver
An luich player had	
An Irish player had	7)*
25+ points	/)' /7)*
was off 1/23/10 - 1mi Abioinalitis (30) vs. Deraul (ND 07 - Deraul 7	7).
35+ points	/3)
40+ points	90)
15 or more rebounds was on 2/25/09 - Luke Harangody (15) vs. Rutgers (ND 70 - Rutgers 6	(5)
20 rebounds was on 1/8/01 - Troy Murphy (20) vs. Seton Hall (ND 76 - Seton Hall 20	/8)
a "double-double" was on 1/30/10 - Tim Abromaitis (17 pts., 10 rebs.) vs. Rutgers (ND 74 - Rutgers 3	73)
a "triple-double"ne	ver
20 points and 10 rebounds was on 1/23/10 - Luke Harangody (24 pts., 11 rebs.) vs. DePaul (ND 87 - DePaul 7	7)*
20 points and 20 rebounds	78)
10 assists	4)*
10 blocks	Nor

An opposing player had ..

All uppusing player hau	
25+ points	
30+ points	
35+ points	
40+ points	never
15 rebounds	
20 rebounds	
	was on 2/21/06 - Marcus Williams (18 pts, 10 rebs, 13 asts), Connecticut (ND 74 - Connecticut 75 - OT)
20 points and 10 rebounds	
20 points and 20 rebounds	
10 assists	was on 1/2/10 - Jerome Dyson (10), Kemba Walker (10), Connecticut (ND 70 - Connecticut 82)
10 blocks	was on 1/5/08 - Hasheem Thabeet (10), Connecticut (ND 73 - Connecticut 67)*
10 steals	never
	member of the BIG EAST Conference in 1995-96.

* indicates Notre Dame home game; @ indicates Purcell Pavilion record; # indicates school record



Luke Harangody

• Two-time All-American (2008 & 2009)

• Second Team Consensus All-American (2008)

• 2008 BIG EAST Player of the Year

• Two-time all-BIG EAST First Team (2008 & 2009)

Only player in BIG EAST history to lead the league in scoring and rebounding in consecutive seasons - 2007-08 (23.3 ppg, 11.3 rpg), 2008-09 (25.2 ppg, 12.8 rpg)

• Only player in 2008-09 to rank in the top-10 nationally in both scoring (8th) and rebounding (6th)

• Notre Dame's first 2,000-point, 1,000-rebound player

• Owns program record with 61 career double-doubles

Second in Notre Dame history with 2,356 points – needs 205 to break Austin Carr's all-time school record

 Second in school history with 1,163 rebounds – needs 156 to break Tom Hawkins' all-time school record

• His 1,255 points in BIG EAST play are 150 shy of becoming the most in league history

• Currently has 625 rebounds in BIG EAST games and is 77 boards away from becoming the BIG EAST's all-time leading rebounder

2009-10 Preseason Accolades Preseason BIG EAST Player of the Year Leading vote-getter for Associated Press Preseason All-America Team John R. Wooden All-America Team Preseason Top 50 List AT&T Naismith Trophy Preseason Watch List (50 players) Candidate for Lowe's Senior CLASS Award (30 candidates)

Harangody Record Watch

		Thanangouy
SCORING		
1. Austin Carr	1968-71	2,560
2. Luke Harangody	2006-09	2,356
0 1		
3. Adrian Dantley	1973-76	2,223
4. Chris Thomas	2001-05	2,195
5. Pat Garrity	1994-98	2,085
6. David Rivers	1984-88	2,058
7. Troy Murphy	1998-01	2,011
8. Matt Carroll	1999-03	1,850
9. Tom Hawkins	1956-59	1,820
10. David Graves	1998-02	1,746
		.,,
SCORING AVERAGE		
1. Austin Carr	1968-71	34.6
2. Adrian Dantley	1973-76	25.8
3. Tom Hawkins	1956-59	23.0
4. John Shumate	1972-74	22.6
5. Troy Murphy	1998-01	21.4
6. Bob Arnzen	1966-69	20.3
7. Luke Harangody	2006-09	19.5
8. Ron Reed	1962-65	18.9
9. Pat Garrity	1994-98	18.8
Robert Whitmore	1966-69	18.8
11. Larry Sheffield	1962-65	18.7
12. David Rivers	1984-88	17.4
FIELD GOALS MADE		
1. Austin Carr	1968-71	1,017
2. Luke Harangody	2006-09	893
3. Adrian Dantley	1973-76	804
4. Pat Garrity	1994-98	748
5. Chris Thomas	2001-05	713
6. Tom Hawkins	1956-59	710
7. David Rivers	1984-88	704
8. Troy Murphy	1998-01	680
9. Bob Arnzen	1966-69	666
10. Kelly Tripucka	1977-81	629
FIELD GOALS ATTEM		
1. Austin Carr	1968-71	1,925
2. Luke Harangody	2006-09	1,874
3. Chris Thomas	2001-05	1,863
4. Tom Hawkins	1956-59	1,636
5. David Rivers	1984-88	1,593
6. Pat Garrity	1994-98	1,534
,	1973-76	
7. Adrian Dantley		1,430
8. Matt Carroll	1999-03	1,412
9. Richard Rosenthal	1951-54	1,408
10. Bob Arnzen	1966-69	1,374
FREE THROWS MADE		
1. Adrian Dantley	1973-76	615
2. Troy Murphy	1998-01	587
3. David Rivers	1984-88	583
4. Luke Harangody	2006-09	532
5. Austin Carr	1968-71	526
6. Pat Garrity		489
,	1994-98	
7. Chris Thomas	2001-05	467
2009-10 Notre Dame Me	II'S BASKEIDAII	

8. Kelly Tripucka	1977-81	461
9. Donald Royal	1983-87	449
10. Jack Stephens	1952-55	426
	DTED	
FREE THROWS ATTEM		
1. Adrian Dantley	1973-76	769
2. Troy Murphy	1998-01	755
3. David Rivers	1984-88	717
4. Jack Stephens	1952-55	686
5. Luke Harangody	2006-09	685
6. Pat Garrity	1994-98	655
7. Austin Carr	1968-71	646
8. Tom Hawkins	1956-59	583
9. Kelly Tripucka	1977-81	578
10. Donald Royal	1983-87	576
ro. Donard Royal	1909 07	37.0
REBOUNDS		
1. Tom Hawkins	1956-59	1,318
2. Luke Harangody	2006-09	1,163
3. Walter Sahm	1962-65	1,146
4. LaPhonso Ellis	1988-92	1,075
5. Robert Whitmore	1966-69	1,043
6. Bob Arnzen	1966-69	944
7. Troy Murphy	1998-01	924
8. Michael Graney	1957-60	893
9. Collis Jones	1968-71	884
10. Ron Reed	1962-65	872
REBOUNDING AVERA	CE	
		16.0
1. Walter Sahm	1962-65	16.9
2. Tom Hawkins	1956-59	16.7
3. Ron Reed	1962-65	14.3
4. Michael Graney	1957-60	13.3
5. Robert Whitmore	1966-69	12.4
6. John Shumate	1972-74	11.6
	19/2-/4	110
-		
7. Bob Arnzen	1966-69	11.5
-		
7. Bob Arnzen 8. LaPhonso Ellis	1966-69	11.5
 7. Bob Arnzen 8. LaPhonso Ellis 9. Collis Jones 	1966-69 1988-92 1968-71	11.5 11.1 10.4
 7. Bob Arnzen 8. LaPhonso Ellis 9. Collis Jones 10. Ryan Humphrey 	1966-69 1988-92 1968-71 2000-02	11.5 11.1 10.4 10.0
 7. Bob Arnzen 8. LaPhonso Ellis 9. Collis Jones 10. Ryan Humphrey 11. Troy Murphy 	1966-69 1988-92 1968-71 2000-02 1998-01	11.5 11.1 10.4 10.0 9.8
 7. Bob Arnzen 8. LaPhonso Ellis 9. Collis Jones 10. Ryan Humphrey 11. Troy Murphy Adrian Dantley 	1966-69 1988-92 1968-71 2000-02 1998-01 1973-76	11.5 11.1 10.4 10.0 9.8 9.8
 7. Bob Arnzen 8. LaPhonso Ellis 9. Collis Jones 10. Ryan Humphrey 11. Troy Murphy Adrian Dantley 13. Luke Harangody 	1966-69 1988-92 1968-71 2000-02 1998-01 1973-76 2006-09	11.5 11.1 10.4 10.0 9.8 9.8 9.6
 7. Bob Arnzen 8. LaPhonso Ellis 9. Collis Jones 10. Ryan Humphrey 11. Troy Murphy Adrian Dantley 	1966-69 1988-92 1968-71 2000-02 1998-01 1973-76	11.5 11.1 10.4 10.0 9.8 9.8
 7. Bob Arnzen 8. LaPhonso Ellis 9. Collis Jones 10. Ryan Humphrey 11. Troy Murphy Adrian Dantley 13. Luke Harangody 14. Armand Reo 	1966-69 1988-92 1968-71 2000-02 1998-01 1973-76 2006-09	11.5 11.1 10.4 10.0 9.8 9.8 9.6
 7. Bob Arnzen 8. LaPhonso Ellis 9. Collis Jones 10. Ryan Humphrey 11. Troy Murphy Adrian Dantley 13. Luke Harangody 14. Armand Reo BLOCKED SHOTS 	1966-69 1988-92 1968-71 2000-02 1998-01 1973-76 2006-09 1959-62	11.5 11.1 10.4 10.0 9.8 9.8 9.6 9.3
 7. Bob Arnzen 8. LaPhonso Ellis 9. Collis Jones 10. Ryan Humphrey 11. Troy Murphy Adrian Dantley 13. Luke Harangody 14. Armand Reo BLOCKED SHOTS Jordan Cornette 	1966-69 1988-92 1968-71 2000-02 1998-01 1973-76 2006-09 1959-62 2001-05	11.5 11.1 10.4 10.0 9.8 9.8 9.8 9.8 9.3 201
 7. Bob Arnzen 8. LaPhonso Ellis 9. Collis Jones 10. Ryan Humphrey 11. Troy Murphy Adrian Dantley 13. Luke Harangody 14. Armand Reo BLOCKED SHOTS Jordan Cornette LaPhonso Ellis 	1966-69 1988-92 1968-71 2000-02 1998-01 1973-76 2006-09 1959-62	11.5 11.1 10.4 10.0 9.8 9.8 9.8 9.8 9.3 201 200
 7. Bob Arnzen 8. LaPhonso Ellis 9. Collis Jones 10. Ryan Humphrey 11. Troy Murphy Adrian Dantley 13. Luke Harangody 14. Armand Reo BLOCKED SHOTS Jordan Cornette 	1966-69 1988-92 1968-71 2000-02 1998-01 1973-76 2006-09 1959-62 2001-05	11.5 11.1 10.4 10.0 9.8 9.8 9.8 9.8 9.3 201
 7. Bob Arnzen 8. LaPhonso Ellis 9. Collis Jones 10. Ryan Humphrey 11. Troy Murphy Adrian Dantley 13. Luke Harangody 14. Armand Reo BLOCKED SHOTS Jordan Cornette LaPhonso Ellis 	1966-69 1988-92 1968-71 2000-02 1998-01 1973-76 2006-09 1959-62 2001-05 1988-92	11.5 11.1 10.4 10.0 9.8 9.8 9.8 9.6 9.3 201 200 166
 7. Bob Arnzen 8. LaPhonso Ellis 9. Collis Jones 10. Ryan Humphrey 11. Troy Murphy Adrian Dantley 13. Luke Harangody 14. Armand Reo BLOCKED SHOTS Jordan Cornette LaPhonso Ellis Ryan Humphrey Torin Francis 	1966-69 1988-92 1968-71 2000-02 1998-01 1973-76 2006-09 1959-62 2001-05 1988-92 2000-02 2002-06	11.5 11.1 10.4 10.0 9.8 9.8 9.8 9.6 9.3 201 200 166 157
 7. Bob Arnzen 8. LaPhonso Ellis 9. Collis Jones 10. Ryan Humphrey 11. Troy Murphy Adrian Dantley 13. Luke Harangody 14. Armand Reo BLOCKED SHOTS Jordan Cornette LaPhonso Ellis Ryan Humphrey Torin Francis Troy Murphy 	1966-69 1988-92 1968-71 2000-02 1998-01 1973-76 2006-09 1959-62 2001-05 1988-92 2000-02 2002-06 1998-91	11.5 11.1 10.4 10.0 9.8 9.8 9.8 9.6 9.3 201 200 166 157 126
 7. Bob Arnzen 8. LaPhonso Ellis 9. Collis Jones 10. Ryan Humphrey 11. Troy Murphy Adrian Dantley 13. Luke Harangody 14. Armand Reo BLOCKED SHOTS Jordan Cornette LaPhonso Ellis Ryan Humphrey Torin Francis Troy Murphy Rob Kurz 	1966-69 1988-92 1968-71 2000-02 1998-01 1973-76 2006-09 1959-62 2001-05 1988-92 2000-02 2002-06 1998-91 2004-08	11.5 11.1 10.4 10.0 9.8 9.8 9.8 9.6 9.3 201 200 166 157 126 122
 7. Bob Arnzen 8. LaPhonso Ellis 9. Collis Jones 10. Ryan Humphrey 11. Troy Murphy Adrian Dantley 13. Luke Harangody 14. Armand Reo BLOCKED SHOTS Jordan Cornette LaPhonso Ellis Ryan Humphrey Torin Francis Troy Murphy Rob Kurz Matt Gotsch 	1966-69 1988-92 1968-71 2000-02 1998-01 1973-76 2006-09 1959-62 2001-05 1988-92 2000-02 2002-06 1998-91 2004-08 1993-97	11.5 11.1 10.4 10.0 9.8 9.8 9.8 9.6 9.3 201 200 166 157 126 122 97
 7. Bob Arnzen 8. LaPhonso Ellis 9. Collis Jones 10. Ryan Humphrey 11. Troy Murphy Adrian Dantley 13. Luke Harangody 14. Armand Reo BLOCKED SHOTS Jordan Cornette LaPhonso Ellis Ryan Humphrey Torin Francis Troy Murphy Rob Kurz Matt Gotsch 8. Luke Harangody	1966-69 1988-92 1968-71 2000-02 1998-01 1973-76 2006-09 1959-62 2001-05 1988-92 2000-02 2002-06 1998-91 2004-08 1993-97 2006-09	11.5 11.1 10.4 10.0 9.8 9.8 9.6 9.3 201 200 166 157 126 122 97 93
 7. Bob Arnzen 8. LaPhonso Ellis 9. Collis Jones 10. Ryan Humphrey 11. Troy Murphy Adrian Dantley 13. Luke Harangody 14. Armand Reo BLOCKED SHOTS Jordan Cornette LaPhonso Ellis Ryan Humphrey Torin Francis Troy Murphy Rob Kurz Matt Gotsch 	1966-69 1988-92 1968-71 2000-02 1998-01 1973-76 2006-09 1959-62 2001-05 1988-92 2000-02 2002-06 1998-91 2004-08 1993-97	11.5 11.1 10.4 10.0 9.8 9.8 9.8 9.6 9.3 201 200 166 157 126 122 97
 7. Bob Arnzen 8. LaPhonso Ellis 9. Collis Jones 10. Ryan Humphrey 11. Troy Murphy Adrian Dantley 13. Luke Harangody 14. Armand Reo BLOCKED SHOTS Jordan Cornette LaPhonso Ellis Ryan Humphrey Torin Francis Troy Murphy Rob Kurz Matt Gotsch 8. Luke Harangody 9. Phil Hickey	1966-69 1988-92 1968-71 2000-02 1998-01 1973-76 2006-09 1959-62 2001-05 1988-92 2000-02 2002-06 1998-91 2004-08 1993-97 2006-09	11.5 11.1 10.4 10.0 9.8 9.8 9.6 9.3 201 200 166 157 126 122 97 93
 7. Bob Arnzen 8. LaPhonso Ellis 9. Collis Jones 10. Ryan Humphrey 11. Troy Murphy Adrian Dantley 13. Luke Harangody 14. Armand Reo BLOCKED SHOTS Jordan Cornette LaPhonso Ellis Ryan Humphrey Torin Francis Troy Murphy Rob Kurz Matt Gotsch 8. Luke Harangody	1966-69 1988-92 1968-71 2000-02 1998-01 1973-76 2006-09 1959-62 2001-05 1988-92 2000-02 2002-06 1998-91 2004-08 1993-97 2006-09 1995-99	11.5 11.1 10.4 10.0 9.8 9.8 9.8 9.6 9.3 201 200 166 157 126 122 97 93 84





BLOCKED SHOT AVERAGE

1. Ryan Humphrey	2000-02	2.8
2. LaPhonso Ellis	1988-92	2.1
3. Jordan Cornette	2001-04	1.6
4. Torin Francis	2002-05	1.4
5. Troy Murphy	1998-01	1.3
6. Rob Kurz	2004-08	1.1
7. Matt Gotsch	1993-97	1.0
8. Luke Harangody	2006-08	0.8
Phil Hickey	1995-99	0.8
10. Tracy Jackson	1977-81	0.7

Double-Doubles (Career)

Player	Games	Seasons
1. Luke Harangody	61	2006-present
2. LaPhonso Ellis	56	1988-92
3. Robert Whitmore	53	1966-69
4. Bob Arnzen	52	1966-69
5. Troy Murphy	45	1998-2001
Collis Jones	45	1968-71

Double-Doubles (Season)

Double-Doubles (Season)		
Player	Games	Season
1. Luke Harangody	25	2008-09
2. Robert Whitmore	24	1967-68
3. LaPhonso Ellis	23	1991-92
Collis Jones	23	1970-71
5. Ryan Humphrey	22	2001-02
6. Troy Murphy	20	1999-00
7. Luke Harangody	19	2007-08
Bob Arnzen	19	1966-67
Collis Jones	19	1969-70
10. Robert Whitmore	18	1966-67

20+ Point Performances (Career)

<u>20110IIII renormances (ea</u>		
Player	Games	Seasons
1. Austin Carr	70	1968-71
2. Adrian Dantley	63	1973-76
3. Luke Harangody	62	2006-present
4. Troy Murphy	53	1998-2001
5. Pat Garrity	48	1994-98
6. David Rivers	47	1984-88
Bob Arnzen	47	1966-69
8. Chris Thomas	46	2001-05
9. John Shumate	40	1972-74
10. Robert Whitmore	35	1966-69

20+ Point Performances (Season)

511)	
Games	Season
29	1969-70
29	1970-71
25	1974-75
25	1975-76
25	2008-09
24	1999-00
22	1973-74
22	1970-71
18	1987-88
18	1996-97
18	1997-98
18	2007-08
	Games 29 29 25 25 25 24 22 22 18 18 18 18

30+ Point Performances (Career)

<u>50110111111111111111111111111111111111</u>	arcery	
Player	Games	Seasons
1. Austin Carr	48	1968-71
2. Adrian Dantley	33	1973-76
3. Troy Murphy	17	1998-01
4. Luke Harangody	13	2006-present
5. Bob Arnzen	12	1966-69
6. Monty Williams	7	1989-90, 1992-94
Pat Garrity	7	1994-98
8. Collis Jones	6	1968-71
Bob Whitmore	6	1966-68
10. David Rivers	5	1984-88
Chris Thomas	5	2001-05
John Shumate	5	1972-74
Kyle McAlarney	5	2005-2009

<u>30+ Point Performances (Season)</u>

<u>JUT I Unit I CHUInances (J</u>		
Player	Games	Seasons
1. Austin Carr	23	1969-70
Austin Carr	23	1970-71
3. Adrian Dantley	19	1974-75
4. Adrian Dantley	13	1975-76
5. Troy Murphy	8	1999-00
6. Bob Arnzen	7	1966-67
7. Troy Murphy	6	2000-01
Luke Harangody	6	2008-09
9. David Rivers	5	1987-88
Bob Whitmore	5	1967-68



Head Coach Mike Brey 2007 & 2008 BIG EAST Coach of the Year Third Longest Tenured Coach in BIG EAST Record at Notre Dame: 203-108 (.653) Overall Record: 302-160 (.654)

 22-year veteran of the college ranks... University of Notre Dame (head coach) 2000-10 (10th season) University of Delaware (head coach) 1995-2000 (five seasons) Duke University (assistant coach) 1987-95 (nine seasons)

	Overall	BIG EAST (regular season)
2000-01	20-10	11-5 (1st place-West Division)
2001-02	22-11	10-6 (2nd place-West Division)
2002-03	24-10	10-6 (t3rd place-West Division)
2003-04	19-13	9-7 (7th place)
2004-05	17-12	9-7 (6th place)
2005-06	16-14	6-10 (t11th place)
2006-07	24-8	11-5 (4th place)
2007-08	25-8	14-4 (t2nd place)
2008-09	21-15	8-10 (t9th place)
2009-10	15-7	4-5
	203-108 (.655)	92-65 (.586)

• Has guided seven of his 14 teams to NCAA tournament play; 10 of those teams have advanced to the postseason (five NIT appearances)

• Has mentored two BIG EAST Player of the Year honorees — Troy Murphy (2001) and Luke Harangody (2008) — and nine first-team all-BIG EAST honorees

• Spent eight years as an assistant coach under Mike Krzyzewski at Duke and during that time the Blue Devils advanced to the Final Four six times and won national championships in both 1991 and '92

• Played at DeMatha High School under legendary coach Morgan Wootten and graduated from there in 1977. Also served as an assistant coach for Wootten from 1982-87

- Received DeMatha High School's Distinguished Alumnus Award in October 2003
- Awarded an honorary monogram by the Notre Dame Monogram Club in December of 2006 and inducted in University of Delaware Athletic Hall of Fame in November of 2007
- Recipient of 2003 Coaches vs. Cancer Champion Award in recognition of his fund-raising efforts for the Coaches vs. Cancer Program and a member of the CVC National Council

• Along with wife Tish received the Distinguished Service Award and the 2007 March of Dimes Franklin D. Roosvelt Award. The couple has raised nearly \$2 million for the South Bend/Michiana area

Mike Brey vs. Ranked Opponents: Overall: 27-61 at Notre Dame: 27-54

(2009-10: 1-3; 2008-09: 3-9; 2007-08: 2-6; 2006-07: 4-2; 2005-06: 1-7; 2004-05: 2-5; 2003-04: 2-8; 2002-03: 5-6; 2001-02: 3-6; 2000-01: 4-3) at Delaware: 0-6

Mike Brey in Overtime Games at Notre Dame: Overall: 4-6

at Georgetown (2/9/02)	116-111 (4 OT)
at Boston College (1/25/03)	
vs. Georgetown (2/1/03)	
at Pittsburgh (1/4/06)	97-100 (2OT)
vs. Georgetown (1/24/06)	
at Louisville (2/4/06)	
at Connecticut (2/21/06)	74-75
at Michigan (3/20/06)	
vs. Providence (1/31/08)	
vs. Louisville (1/12/09)	73-87

Irish Record Under Brey In Games Decided By

mon record chaci bicy	In Games Declaca by
1 point	11-9
2 points	6-9
3 points	12-15
4 points	3-6
5 points	4-7
6 points	10-5
7 points	15-7
8 points	4-10
9 points	6-4
10 points	12-6
11-15 points	40-20
16-20 points	26-8
21-30 points	22-2
31-40 points	22-0
41-50 points	10-0
50+points	0-0
Total	203-108



BIG EAST Coaching Percentage Regular Season and BIG EAST Tournament \A/ I

• •••••••				
W-L	Pct. Yrs. Tour			
87-38	.696	7	11-5	.688
231-123	.653	20 3	3-13	.717
285-157	.645	24 2	8-17	.622
365-201	.645	31 4	5-25	.643
67-38	.638	6	8-4	.667
139-80	.635	131	2-11	.522
75-44	.630	7	5-5	.500
57-36	.613	5	7-4	.636
34-22	.607	3	3-3	.500
31-19	.620	3	4-2	.667
94-63	.599	9	8-8	.500
43-29	.597	4	8-3	.727
123-92	.572	12 1	3-12.	.520
96-74	.565	10	4-9	.308
	W-L 87-38 231-123 285-157 365-201 67-38 139-80 275-44 57-36 34-22 31-19 94-63 43-29 123-92	87-38 .696 231-123 .653 285-157 .645 365-201 .645 67-38 .638 139-80 .635 275-44 .630 57-36 .613 34-22 .607 31-19 .620 94-63 .599 43-29 .597 123-92 .572	W-L Pct. Yrs. 87-38 .696 7 231-123 .653 20 3 285-157 .645 24 2 365-201 .645 31 4 67-38 .638 6 1 139-80 .635 13 1 57-36 .613 5 34-22 .607 3 31-19 .620 3 94-63 .597 4 123-92 .572 12	W-LPct.Yrs.Tour87-38.696711-5231-123.653203-13285-157.6452428-17365-201.6453145-2567-38.63868-4139-80.6351312-1175-44.63075-557-36.61357-434-22.60733-331-19.62034-294-63.59798-843-29.59748-3123-92.5721213-12.

BIG EAST Coaching Wins

Regular Season and BIG EAST Tournament

Regular Season and Dig LAST roumanient								
	W-L	Pct.						
1. Jim Boeheim, Syracuse	365-201	.645	31	45-25	.643			
2. Jim Calhoun, Connecticut	285-157	.645	24	28-17	.622			
3. John Thompson, Georgetown	231-123	.653	20	33-13	.717			
4. Lou Carnesecca, St. John's	139-80	.635	13	12-11	.522			
5. Rollie Massimino, Villanova	123-92	.572	12	13-12	.520			
6. Steve Lappas, Villanova	97-79	.551	9	10-8	.556			
7. Mike Brey, Notre Dame	96-74	.565	10	4-9	.308			
8. Jay Wright, Villanova	94-63	.599	9	8-8	.500			
9. P.J. Carlesimo, Seton Hall	90-130	.409	9	13-10	.565			
10. Jamie Dixon, Pittsburgh	87-38	.696	7	11-5	.688			





41 • TIM ANDREE 6-8 • 214 • Forward • Sr. Colts Neck, N.J. (Christian Brothers)



As a Senior (2009-10)

- Played two minutes in season opener against North Florida
- Saw two minutes of action against Liberty
- Added two points against Kennesaw State
- Notched one rebound and one steal against IUPUI
- Matched career-high totals in points (2) and assists (1) versus Bucknell

	2009-	10 Ga	ame	-By-Ga	me	Stat	isti	cs			
Opponent	FG			O-D-R		Pts.		то	В	S	Min.
North Florida	0-0	0-0	0-0	0-0-0	0	0	0	1	0	0	2
Saint Francis	DNP										
Long Beach State	DNP										
Liberty	0-1	0-0	0-0	0-0-0	0	0	0	0	0	0	2
Kennesaw State	1-1	0-0	0-0	1-1-2	0	2	0	0	0	0	2
Northwestern	DNP										
Saint Louis	DNP										
Idaho State	0-0	0-0	0-0	0-0-0	0	0	0	0	0	0	1
UCF	0-0	0-0	0-0	0-0-0	0	0	0	0	0	0	1
IUPUI	0-1	0-0	0-0	1-0-1	0	0	0	1	0	1	3
Loyola Marymoun	t DNP										
UČLA	DNP										
Bucknell	1-2	0-0	0-0	0-0-0	0	2	1	1	0	0	3
Providence	DNP										
Connecticut	DNP										
USF	DNP										
West Virginia	DNP										
Cincinnati	DNP										
Syracuse	DNP										
DePaul	DNP										
Villanova	DNP										
Rutgers	DNP										
Cincinnati											
USF											
Seton Hall											
St. John's											
Louisville											
Pittsburgh											
Georgetown											
Connecticut											
Marquette											

		(Career	Stats vs.	. The I	BIG EAST					
Opponent	GP-GS	Min.	FG-A	3PT-A	FT-A	Reb.	А	PF	B	S	Pts.
Cincinnati	0-0	0	0-0	0-0	0-0	0/0.0	0	0	0	0	0/0.0
Connecticut	2-0	2	0-0	0-0	0-0	0/0.0	0	0	0	0	0/0.0
DePaul	0-0	0	0-0	0-0	0-0	0/0.0	0	0	0	0	0/0.0
Georgetown	0-0	0	0-0	0-0	0-0	0/0.0	0	0	0	0	0/0.0
Louisville	1-0	1	0-0	0-0	0-0	0/0.0	0	0	0	0	0/0.0
Marquette	0-0	0	0-0	0-0	0-0	0/0.0	0	0	0	0	0/0.0
Pittsburgh	0-0	0	0-0	0-0	0-0	0/0.0	0	0	0	0	0/0.0
Providence	1-0	0	0-0	0-0	0-0	0/0.0	0	0	0	0	0/0.0
Rutgers	0-0	0	0-0	0-0	0-0	0/0.0	0	0	0	0	0/0.0
St. John's	1-0	1	0-0	0-0	0-0	0/0.0	0	0	0	0	0/0.0
Seton Hall	1-0	1	0-0	0-0	0-0	0/0.0	0	0	0	0	0/0.0
USF	0-0	0	0-0	0-0	0-0	0/0.0	0	0	0	0	0/0.0
Syracuse	0-0	0	0-0	0-0	0-0	0/0.0	0	0	0	0	0/0.0
Villanova	0-0	0	0-0	0-0	0-0	0/0.0	0	0	0	0	0/0.0
West Virginia	0-0	0	0-0	0-0	0-0	0/0.0	0	0	0	0	0/0.0

Career Highs	1				С	areer	Statisti	ics						
Points	Season GP-G	5 MP	FG-FGA	PCT.	3PT-A	PCT.	FT-FTA	PCT.	REB./AVG	A	S	В	PF-D	PTS/AVG.
Field Goals 1, six times	2006-07 5-0	9	1-2	.500	0-0	.000	0-2	.000	1/0.2	0	0	0	1-0	2/0.4
FG Att2, twice	2007-08 5-0	13	2-2	1.000	0-0	.000	2-2	1.000) 4/0.8	1	0	1	2-0	6/1.2
FG Pct	2008-09 11-0	17	3-5	.600	0-0	.000	0-0	.000	3/0.3	0	1	0	3-0	6/0.5
3-Pt. Field Goals	2009-10 7-0	14	2-5	.400	0-0	.000	0-0	.000	3/0.4	1	1	0	0-0	4/0.6
3-Pt.FG Att	TOTAL 28-0	53	8-14	.571	0-0	.000	2-4	.500	11/0.4	2	2	1	6-0	18/0.6
3-Pt. FG Pct														
Free Throws					Career	BIG	EAST S	tatisti	ics					
FT Att2, twice	Season GP-G	5 MP	FG-FGA	PCT.	Career 3PT-A	BIG PCT.	EAST S	tatisti PCT.	i cs Reb./AVG	A	S	В	PF-D	PTS/AVG.
FT Att	Season GP-G 2006-07 0-0	5 MP 0	FG-FGA 0-0				FT-FTA			A 0	S 0	В 0	PF-D 0-0	PTS/AVG. 0/0.0
FT Att2, twice FT Pct				PCT.	3PT-A	PCT.	FT-FTA 0-0	PCT. .000	REB./AVG. 0/0.0		S 0 0			
FT Att2, twice FT Pct	2006-07 0-0		0-0	PCT. .000	3PT-A 0-0	PCT.	FT-FTA 0-0 0-0	PCT. .000	REB./AVG 0/0.0 0/0.0	0	S 0 0	0	0-0	0/0.0
FT Att2, twice FT Pct	2006-07 0-0 2007-08 1-0	0	0-0 0-0	PCT. .000 .000	3PT-A 0-0 0-0	PCT. .000 .000	FT-FTA 0-0 0-0	PCT. .000 .000	REB./AVG 0/0.0 0/0.0	0	S 0 0	0	0-0 0-0	0/0.0



23 • BEN HANSBROUGH 6-3 • 206 • Guard • Sr. Poplar Bluff, Mo. (Poplar Bluff)



As a Senior (2009-10)

- Scored 19 points in Irish debut vs. North Florida and tied a Purcell Pavilion record by going 5-5 from three-point range
- Tallied 18 points and seven assists against Saint Francis
- Scored 11 points on 5-6 shooting against Long Beach State
- Totaled six points, two rebounds and two assists against Liberty
- Added five points and four assists agaisnt Kennesaw State
- Notched 14 points against Saint Louis and Idaho State
- Has scored in double figures in six of nine games
- Totaled 11 points and four assists against UCF
- Led the Irish with 22 points and five assists against IUPUI
- Added 14 points and a career-high nine assists against Loyola Marymount
- Played a season-high 39 minutes and tallied 14 points and a season-best three steals vs. UCLA
- Reached double figures for the seventh straight game with 16 points against Bucknell ... also had five assists
- Notched first career double-double with 10 points and 10 assists versus Providence ... also had a career-high eight rebounds
- Scored in double figures for the ninth straight game with 14 points against Con-
- necticut
- \bullet Totaled three points and three assists against USF
- Set a then-career-high with nine rebounds, tied a career-high with 10 assists and
- added six points against West Virginia
- Added eight points and five assists against Cincinnati
- Scored nine points against Syracuse
 Set now carper high with 10 reheards
- Set new career high with 10 rebounds, en route to second double-double against DePaul (15 points, 10 rebs.)

• Notched 18 points, five rebounds, five assists and four steals against Rutgers

		(Career S	Stats vs	. The B	IG EAST					
Opponent	GP-GS	Min.	FG-A	3PT-A	FT-A	Reb.	А	PF	B	S	Pts.
Cincinnati	1-1	39	3-7	0-3	2-4	1/1.0	5	3	0	0	8/8.0
Connecticut	1-1	38	4-11	3-5	3-4	3/3.0	2	5	0	2	14/14.0
DePaul	1-1	34	4-9	2-4	5-7	10/10.0	7	1	0	0	15/15.0
Georgetown	0-0	0	0-0	0-0	0-0	0/0.0	0	0	0	0	0/0.0
Louisville	0-0	0	0-0	0-0	0-0	0/0.0	0	0	0	0	0/0.0
Marquette	0-0	0	0-0	0-0	0-0	0/0.0	0	0	0	0	0/0.0
Pittsburgh	0-0	0	0-0	0-0	0-0	0/0.0	0	0	0	0	0/0.0
Providence	1-1	39	3-8	1-5	3-5	8/8.0	10) 2	1	0	10/10.0
Rutgers	1-1	37	6-12	3-4	3-3	5/5.0	5	3	0	4	18/18.0
St. John's	0-0	0	0-0	0-0	0-0	0/0.0	0	0	0	0	0/0.0
Seton Hall	0-0	0	0-0	0-0	0-0	0/0.0	0	0	0	0	0/0.0
USF	1-1	36	1-6	0-2	1-2	2/2.0	3	3	0	0	3/3.0
Syracuse	1-1	31	2-7	2-7	3-3	1/1.0	2	4	0	0	9/9.0
Villanova	1-1	19	2-3	1-2	2-2	1/1.0	2	5	0	1	7/7.0
West Virginia	1-1	39	2-4	1-2	1-4	9/9.0	10) 1	0	1	6/6.0

Career Highs

2009-10 Game-By-Game Statistics														
Opponent	FG	3FG	FT	Ó-D-R	PF	Pts.	Α	то	В	S	Min.			
North Florida*	5-6	5-5	4-4	0-2-2	0	19	4	2	0	1	31			
Saint Francis*	5-10	4-6	4-8	2-2-4	1	18	7	1	0	0	36			
Long Beach State	*5-6	1-2	0-0	0-3-3	2	11	7	1	0	2	22			
Liberty*	1-4	1-3	3-3	0-2-2	3	6	2	2	0	1	21			
Kennesaw State*	1-3	1-2	2-4	0-2-2	2	5	4	0	0	0	30			
Northwestern*	1-10	0-7	2-2	0-4-4	4	4	5	1	0	0	38			
Saint Louis*	6-9	0-0	2-2	2-1-3	1	14	5	4	0	2	36			
Idaho State*	4-10	1-4	5-7	1-2-3	1	14	3	0	0	0	30			
UCF*	2-6	2-6	5-7	0-1-1	1	11	4	3	1	3	35			
IUPUI*	6-8	3-5	7-9	1-2-3	2	22	5	1	0	0	32			
Loyola Marymoun	t* 5-8	4-6	0-1	1-2-3	1	14	9	1	0	1	37			
UCLA*	5-7	3-4	1-1	0-3-3	2	14	4	0	0	3	39			
Bucknell*	5-8	2-3	4-4	2-0-2	2	16	5	2	0	1	17			
Providence*	3-8	1-5	3-5	1-7-8	2	10	10	4	1	0	39			
Connecticut*	4-11	3-5	3-4	1-2-3	5	14	2	0	0	2	38			
USF*	1-6	0-2	1-2	0-2-2	3	3	3	2	0	0	36			
West Virginia*	2-4	1-2	1-4	0-9-9	1	6	10	0	0	1	39			
Cincinnati*	3-7	0-3	2-4	1-0-1	3	8	5	0	0	0	39			
Syracuse*	2-7	2-7	3-3	0-1-1	4	9	2	2	0	0	31			
DePaul*	4-9	2-4	5-7	3-7-10	1	15	7	1	0	0	34			
Villanova*	2-3	1-2	2-2	0-1-1	5	7	2	3	0	1	19			
Rutgers*	6-12	3-4	3-3	1-4-5	3	18	5	2	0	4	37			
Cincinnati														
USF														

Seton Hall St. John's Louisville Pittsburgh Georgetown Connecticut Marquette

* indicates games started

Career Highs														
Points 23 vs. Texas A&M-Corpus Christi,						C	areer	Statisti	CS					
12/2/06	Season	GP-GS	MP	FG-FGA	PCT.	3PT-A	PCT.	FT-FTA	PCT.	REB./AVG.	Α	S I	B PF-D	PTS/AVG.
Field Goals	2006-07	35-9	827	75-175	.429	47-114	.440	58-74	.784	98/2.8	112	35 (0 60-1	255/7.3
FG Att13 vs. South Alabama, 12/15/07	2007-08	30-28	1005	98-236	.415	62-173	.358	56-71	.789	115/3.5	77	31.2	2 68-2	314/10.5
FG Pct	2008-09	Did No	t Play (NCAA Trai	nsfer Ru	ules)								
.857 vs. Texas A&M-Corpus Christi,		22-22	728	78-162	.481	40-87	.460	62-86	.721	75/3.4	110	22 2	2 49-2	258/11.7
12/2/06	TOTAL	86-28	2541	249-570	.437	148-37	2.398	174-229	.760	287/3.3	297	87 4	4 172-3	820/9.5
3-Pt. Field Goals5, three times														
3-Pt.FG Att						Care	er SE	C Stati	stics					
10 vs. South Alabama, 12/15/07	Season	GP-GS	MP	FG-FGA	PCT.	3PT-A	PCT.	FT-FTA	PCT.	REB./AVG.	. A	S I	B PF-D	PTS/AVG.
3-Pt. FG Pct1.000, twice	2006-07		337	27-69	.391	21-50	.420	13-18	.722	31/1.9	48	11 (20-0	88/5.5
Free Throws 7, three times	2007-08	-	421	40-93	.430	27-69	.391	20-26	.769	47/3.9	29) 25-1	127/10.6
FT Att 9 vs. IUPUI, 12/9/09	TOTAL	28-11	758	67-162	.414	48-119	.403	33-44	.750	78/2.8	77		2 45-1	215/7.7
FT Pct1.000, 29 times				0, 101						, ,, 110				
Reb 10 vs. DePaul, 1/23/10						Career	RIG	EAST St	atisti	ics				
Assists10, twice	Season	CP CS	MD	EC ECA			_			REB./AVG.	٨	S 1	B PF-D	PTS/AVG.
Blocks 1, four times							ICI.	I IIIA	ICI.	KLD./AVG.	. A	5 1		115/AvG.
Steals	2008-09		- / ·	NCAA Trar										
Minutes 44 vs. Vanderbilt, 3/5/08	2009-10		312	27-67	.403	13-34	.382	23-34	.676	40/4.4	46	8 1	1 27-2	90/10.0
windles in the standard	TOTAL	9-9	312	27-67	.403	13-34	.382	23-34	.676	40/4.4	46	8 1	1 27-2	90/10.0



44 • LUKE HARANGODY 6-8 • 246 • Forward • Sr. Schererville, Ind. (Andrean)



As a Senior (2009-10)

- BIG EAST Player of the Week (1/11)
- BIG EAST Weekly Honor Roll (11/23, 12/21 & 1/4)
- Oscar Robertson National Player of the Week (week of 1/11)
- AP Preseason All-American
- Named to Naismith Trophy Midseason List
- · Candidate for Lowe's Senior CLASS Award
- Currently ranks second all-time in program history with 2,356 points
- Ranks second in Notre Dame history with 1,163 rebounds
- Has made 105 consecutive starts
- Earned 10th career 30+-point performance with 32 points against Liberty
- Became Notre Dame's fifth player to record 1,000 rebounds against Kennesaw State
- Became Notre Dame's first player to score 2,000 points and grab 1,000 rebounds against Idaho State

• Tallied 16 points and 11 rebounds against IUPUI; also added a career-high tying five blocks

• Reached the 20-plus point plateau for the ninth time this season and the 55th time in his career with 23 points against UCLA

• Had 20 points and 11 rebounds versus Bucknell

• Notched program-record 58th career double-double with 19 points and 13 rebounds against Providence

• Tallied 31 points against Connecticut

• Reached the 30-point plateau for the second straight game and third time this season with a season-high 36 points against USF

• Notched his eighth double-double of the season with 14 points and 11 rebounds

against Cincinnati

• Recorded 60th double-double and 13th 30+-point performance of his career against Syracuse

• Registered 24 points and 11 rebounds against DePaul, his 10th double-double of the season

• Tallied 21 points and nine rebounds against Villanova

• Added 19 points and seven rebounds against Rutgers

Career Stats vs. The BIG EAST														
Opponent	GP-GS	Min.	FG-A	3PT-A	FT-A	Reb.	Α	PF	B	S	Pts.			
Cincinnati	4-4	134	26-63	3-6	23-33	40/10.0	11	13	1	2	78/19.5			
Connecticut	5-5	174	49-115	3-10	14-17	55/11.0	5	15	4	1	115/23.0			
DePaul	6-6	172	46-100	0-3	29-38	66/11.0	12	10	5	4	121/20.2			
Georgetown	4-3	96	18-44	0-0	24-27	24/6.0	6	18	1	4	60/15.0			
Louisville	4-3	133	50-88	3-5	12-17	48/12.0	8	13	5	4	115/28.8			
Marquette	5-5	159	38-83	1-3	34-42	60/12.0	7	17	6	3	111/22.2			
Pittsburgh	2-2	70	19-44	0-2	12-14	23/11.5	5	3	2	3	50/25.0			
Providence	4-4	106	25-57	0-2	24-34	37/9.3	5	15	2	3	74/18.5			
Rutgers	5-5	155	27-97	1-5	11-16	48/9.6	7	13	4	5	66/13.2			
St. John's	4-4	110	34-60	2-4	10-16	35/8.8	5	12	2	4	80/20.0			
Seton Hall	3-3	94	23-49	0-0	18-24	34/8.5	7	4	3	4	64/16.0			
USF	5-5	152	33-64	5-6	19-22	48/9.6	7	15	4	1	90/18.0			
Syracuse	5-5	173	43-100	2-8	23-27	68/13.6	6	15	3	2	111/22.2			
Villanova	5-5	159	30-58	0-2	21-33	37/7.4	5	12	5	3	81/16.2			
West Virginia	a 5-4	163	45-80	3-8	24-31	47/9.4	5	5	4	2	117/23.4			

2009-10 Game-By-Game Statistics													
Opponent	FG	3FG	FT	Ó-D-R		Pts.	Α) B	S	Min.		
North Florida*	5-13	0-3	9-9	1-6-7	0	19	4	0	2	0	26		
Saint Francis*	8-17	3-6	8-11	3-6-9	3	27	2	4	2	0	36		
Long Beach State	*13-23	0-2	3-3	1-11-12	0	29	2	5	0	0	37		
Liberty*	10-14	2-2	10-1	0 3-6-9	2	32	1	0	0	2	28		
Kennesaw State*	11-22	0-3	7-8	5-10-15	3	29	4	3	0	0	35		
Northwestern*	7-19	0-6	7-9	1-8-9	4	21	0	0	1	1	39		
Saint Louis*	8-16	1-2	1-3	4-5-9	4	18	3	4	0	2	35		
Idaho State*	12-17	2-2	1-2	1-11-12	1	27	1	2	1	2	31		
UCF*	11-16	0-2	7-7	1-6-7	3	29	1	1	0	1	29		
IUPUI*	7-12	1-1	1-2	3-8-11	2	16	4	1	5	0	32		
Loyola Marymoun	t* 8-20	1-4	7-10)3-8-11	1	24	2	1	0	0	40		
UCLA*	9-19	0-3	5-7	1-6-7	3	23	1	3	0	0	39		
Bucknell*	8-12	0-2	4-4	0-11-11	2	20	5	3	1	0	25		
Providence*	6-21	0-2	7-14	45-8-13	3	19	1	2	1	1	36		
Connecticut*	14-27	1-4	2-2	3-6-9	2	31	0	3	0	1	39		
USF*	13-23	1-3	4-4	3-3-6	3	36	1	2	0	1	40		
West Virginia*	9-15	2-3	4-4	1-4-5	2	24	0	1	1	0	37		
Cincinnati*	5-20	2-5	2-6	0-11-11	4	14	1	4	0	0	38		
Syracuse*	13-26	1-5	4-4	5-9-14	4	31	0	2	0	1	40		
DePaul*	8-20	0-2	8-11	3-8-11	3	24	2	1	2	0	38		
Villanova*	8-14	0-2	5-9	3-6-9	2	21	1	4	1	1	37		
Rutgers*	8-26	1-5	2-2	1-6-7	0	19	2	1	1	0	39		
Cincinnati													
USF													

Seton Hall St. John's Louisville Pittsburgh Georgetown

- Connecticut
- Marquette

* indicates games started

Career Highs						C	areer	Statisti	cs					
Points	Season	GP-GS	MP	FG-FGA	PCT.	3PT-A	PCT.	FT-FTA	PCT.	REB./AVG.	Α	S	B PF-D	PTS/AVG.
Field Goals 16 vs. Louisville, 2/28/08	2006-07	32-16	658	133-290	.459	0-1	.000	93-114	.816	197/6.2	38	28	15 83-3	359/11.2
FG Att	2007-08	33-33	958	259-518	.500	3-9	.333	39-52	.750	351/10.6	55	26	29 85-2	672/20.4
FG Pct778 vs. The Citadel, 11/19/06	2008-09	34-34	1164	300-653	.459	14-38	.368	178-229	.777	401/11.8	70	31	31 77-2	792/23.3
3-Pt. Field Goals3 vs. Louisville, 2/28/08	2009-10	22-22	776	201-412	.488	21-71	.296	110-144	1.764	214/9.7	38	13	18 51-0	533/24.2
3-Pt.FG Att6 vs. Northwestern, 11/27/09	TOTAL	121-105	3555	893-1874	.477	38-119	.319	532-685	.777	1163/9.6	201	98	93 296-7	2356/19.5
3-Pt. FG Pct 1.000, five times														
Free Throws14 vs. Seton Hall, 1/10/09					(Career	BIG	EAST St	atisti	ics				
FT Att16 vs. Seton Hall, 1/10/09	Season	GP-GS	MP	FG-FGA	PCT.	3PT-A			PCT.	REB./AVG.	А	S	B PF-D	PTS/AVG.
FT Pct	2006-07	16-13	354	62-149	.416	0-0	.000	39-52	.750	106/6.6	13	13	7 45-1	163/10.2
Reb22 vs. Washington St., 3/22/08	2007-08	18-18	556	155-311	.498	3-8	.375	106-138	3.768	203/11.3	31	14	20 45-1	419/23.3
Assists 6 vs. Syracuse, 1/17/08	2008-09	18-18	656	176-377	.467	8-21	.381	94-119	.790	231/12.8	45	12	17 53-2	454/25.2
Blocks	2009-10	9-9	344	84-192	.438	11-33	.333	40-59	.678	85/9.4	8	5	6 23-0	219/24.3
Steals5 vs. Indiana, 11/24/08 Minutes45 vs. Louisville , 1/12/09	TOTAL	61-58	1909	477-1030	.463	22-62	.355	279-368	8.758	625/10.2	97	44	50 166-4	1255/20.6



3 • TORY JACKSON 5-11 • 195 • GUARD • SR. SAGINAW, MICH. (BUENA VISTA)



As a Senior (2009-10)

- · Has played in all 118 games during his career
- One of only eight players in Notre Dame history with 100-plus career starts
- Stands second on all-time career assists list with 599
- Totaled nine points, nine assists and seven rebounds against Saint Francis
- Scored 13 points and added four assists against Long Beach State
- •Recorded nine points, four rebounds, four assists and three steals against Liberty · Notched eight points, five rebounds and five assists against
- Kennesaw State
- Scored 11 points and added four assists against Northwestern
- Added seven points against Saint Louis
- · Recorded eight points and three assists against Idaho State
- Totaled four points and nine rebounds against UCF
- Added five points and four assists against IUPUI
- · Reached double figures for the third time this season with 10 points vs. UCLA ... also had seven assists and six boards in the game

• Became 50th player in Notre Dame history to score 1,000 points as he did so against Bucknell ... is just the fourth Irish player to notch 1,000 points and 500 assists

• Played a season-high 40 minutes and scored 11 points and dished out seven assists against Providence

- Played all 40 minutes and had eight assists versus Connecticut ... made his 102nd career start against the Huskies
- · Notched 11 points and three assists against USF
- Totaled five points and seven assists against the Mountaineers

• Added 12 points and three assists against Cincinnati ... dished out his 600th career assist in the contest

- Notched a career-high 15 assists against Syracuse
- Put up five points along with dishing out seven assists against DePaul
- Recorded third straight game with 5+ assists, notching seven against Villanova

• Added 11 points, six rebounds and three assists against Rutgers

Career Stats vs. The BIG EAST														
Opponent	GP-GS	Min.	FG-A	3PT-A	FT-A	Reb.	A PF	B	S	Pts.				
Cincinnati	4-4	137	14-32	2-6	7-7	6/1.5	23 11	0	3	37/9.3				
Connecticut	5-5	182	19-45	8-16	5-7	29/5.8	32 15	1	7	51/10.2				
DePaul	5-5	182	23-47	1-4	7-12	29/5.8	27 9	0	8	54/10.8				
Georgetown	4-4	143	15-37	2-8	8-11	24/6.0	18 11	1	3	40/10.0				
Louisville	4-4	146	15-40	2-8	8-13	19/4.8	1910	1	9	40/10.0				
Marquette	5-5	176	21-58	7-18	12-22	28/5.6	34 17	2	10	61/12.2				
Pittsburgh	2-2	68	6-14	1-4	3-4	17/8.5	11 4	1	3	16/8.0				
Providence	4-4	122	13-27	1-7	10-14	10/2.5	1911	1	7	37/9.3				
Rutgers	5-5	186	24-44	5-10	12-16	29/5.8	30 17	0	6	64/12.8				
St. John's	4-4	140	14-32	2-6	3-6	16/4.0	23 10	1	6	33/8.3				
Seton Hall	3-3	110	11-37	0-1	9-10	18/4.5	21 7	0	5	31/7.8				
USF	5-5	185	15-47	3-9	8-16	21/4.2	29 16	1	6	41/8.2				
Syracuse	5-5	180	11-36	3-14	21-28	16/3.2	38 12	0	12	46/9.2				
Villanova	5-5	173	8-31	3-11	13-19	12/2.5	32 18	0	8	32/6.4				
West Virginia	a 5-5	158	10-33	4-14	5-13	10/2.0	17 14	0	6	29/5.8				

2009-10 Game-By-Game Statistics													
Opponent	FG	3FG	FT	Ó-D-R	PF	Pts.	Α	TC) B	S	Min.		
North Florida*	3-4	3-4	0-0	1-1-2	0	9	7	1	0	0	27		
Saint Francis*	4-8	1-3	0-0	3-4-7	1	9	9	1	0	3	37		
Long Beach State	*4-11	1-4	4-6	1-3-4	2	13	4	3	1	3	36		
Liberty*	3-8	0-1	3-6	0-4-4	1	9	4	2	0	3	32		
Kennesaw State*	3-7	1-3	1-3	1-4-5	1	8	5	0	1	0	37		
Northwestern*	4-9	3-5	0-0	1-1-2	2	11	4	0	0	1	40-		
Saint Louis*	1-5	0-1	5-7	0-2-2	0	7	2	3	1	1	35		
Idaho State*	3-7	1-3	1-1	0-1-1	1	8	3	0	0	2	31		
UCF*	2-4	0-1	0-0	1-1-2	1	4	9	0	0	0	27		
IUPUI*	1-6	0-2	3-6	0-2-2	1	5	4	1	0	1	30		
Loyola Marymoun	t* 2-9	1-4	2-4	0-1-1	3	7	5	1	0	0	38		
UCLA*	4-12	2-5	0-0	2-4-6	0	10	7	5	0	1	39		
Bucknell*	2-3	2-3	0-0	0-2-2	2	6	2	1	0	0	26		
Providence*	4-7	0-2	3-4	0-2-2	2	11	7	0	0	1	40		
Connecticut*	2-7	2-5	0-1	0-3-3	4	6	8	2	0	1	40		
USF*	3-12	1-3	4-4	0-3-3	3	11	3	1	0	1	40		
West Virginia*	1-7	0-3	3-4	0-2-2	2	5	7	4	0	0	38		
Cincinnati*	6-8	0-0	0-0	0-3-3	1	12	3	1	0	2	37		
Syracuse*	0-7	0-3	2-2	0-1-1	1	2	15	3	0	2	40		
DePaul*	1-4	0-1	3-4	1-1-2	3	5	7	0	0	0	37		
Villanova*	2-6	2-4	0-2	0-0-0	3	6	7	3	0	2	38		
Rutgers*	5-8	1-2	0-1	1-5-6	5	11	3	2	0	1	40-		
Cincinnati													

USF Seton Hall St. John's Louisville Pittsburgh Georgetown

Connecticut Marquette

* indicates games started

Concer Highe	1					С	areer	Statisti	CS						
Career Highs	Season	GP-GS	MP	FG-FGA	PCT.	3PT-A	PCT.	FT-FTA	PCT.	REB./AVG.	Α	S	В	PF-D	PTS/AVG.
Points	2006-07	32-20	891	84-202	.416	13-54	.241	68-108	.630	105/3.3	139	9 59	1	80-1	249/7.8
Field Goals 10 vs. Indiana, 11/24/08	2007-08	33-33	1083	97-251	.386	19-63	.302	52-100	.520	168/5.1	193	58	8	79-2	365/8.0
FG Att 17 vs. Indiana, 11/24/08	12008-09	36-34	1220	142-340	.418	29-81	.358	67-105	.638	158/4.4	177	43	5	100-1	380/10.6
FG Pct 1.000, three times	1/009-10	22-22	784	60-159	.377	21-62	.339	34-55	.618	62/2.8	125	5 2 5	3	39-1	175/8.0
3-Pt. Field Goals3 vs. Northwestern, 11/27/08	IUJAI	123-109	3978	383-954	.401	82-261	.314	221-368	8.601	493/4.0	634	185	5 17	298-5	1069/8.7
3-Pt.FG Att															
3-Pt. FG Pct 1.000, seven times					(Career	BIG	EAST St	tatisti	ics					
· · · · · · · · · · · · · · · · · · ·		GP-GS	мр	FG-FGA	РСТ.	Career 3PT-A	_	EAST St FT-FTA		ics REB./AVG	. A	S	в	PF-D	PTS/AVG.
3-Pt. FG Pct 1.000, seven times			MP 560	FG-FGA 50-121			_	FT-FTA			. A 96	S 28	2	PF-D 44-1	PTS/AVG. 150/9.4
3-Pt. FG Pct 1.000, seven times Free Throws 11 vs. Syracuse, 1/30/07	Season 2006-07	16-16			PCT.	3PT-A	PCT. .226	FT-FTA 43-61	PCT.	REB./AVG	96	0	1		
3-Pt. FG Pct 1.000, seven times Free Throws 11 vs. Syracuse, 1/30/07 FT Att 14 vs. Syracuse, 1/30/07 FT Pct 1.000, 16 times Reb 15 vs. Syracuse, 1/18/10	Season <u>2006-07</u> <u>2007-08</u> 2008-09	7 16-16 3 18-18	560	50-121	PCT. .413	3PT-A 7-31	PCT. .226	FT-FTA 43-61	PCT. .705	REB./AVG 62/3.9	96	28	1	44-1	150/9.4
3-Pt. FG Pct. 1.000, seven times Free Throws 11 vs. Syracuse, 1/30/07 FT Att. 14 vs. Syracuse, 1/30/07 FT Pct. 1.000, 16 times Reb. 15 vs. Syracuse, 1/18/10 Assists 11, twice	Season <u>2006-07</u> <u>2007-08</u> <u>2008-09</u> <u>2009-10</u>	7 16-16 8 18-18 9 18-17	560 616	50-121 60-143	PCT. .413 .420	3PT-A 7-31 12-30	PCT. .226 .400	FT-FTA 43-61 32-59	PCT. .705 .542	REB./AVG 62/3.9 99/5.5	96 107	28 735	1 4 4	44-1 47-1	150/9.4 164/9.1
3-Pt. FG Pct 1.000, seven times Free Throws 11 vs. Syracuse, 1/30/07 FT Att 14 vs. Syracuse, 1/30/07 FT Pct 1.000, 16 times Reb 15 vs. Syracuse, 1/18/10	Season 2006-07 2007-08 2008-09 2009-10 TOTAL	7 16-16 8 18-18 9 18-17 9 9-9	560 616 616 350	50-121 60-143 65-172	PCT. .413 .420 .378	3PT-A 7-31 12-30 14-41	PCT. .226 .400 .241 .261	FT-FTA 43-61 32-59 34-47 15-22	PCT. .705 .542 .723 .682	REB./AVG 62/3.9 99/5.5 83/4.6 22/2.4	96 107 88 60	28 735 14	1 4 4 0	44-1 47-1 55-0	150/9.4 164/9.1 178/8.9

C1 1 1



20 • JONATHAN PEOPLES 6-3 • 207 • Guard • Sr. Bellwood, Ill. (St. Joseph)



As a Senior (2009-10)

- Registered double figures for third time in his career with 11 points in season opener against North Florida
- Tied a career high with three steals against Saint Francis
- Scored 10 points in a career-high 34 minutes Long Beach State
- Notched eight points against Liberty
- Added eight points and three rebounds against Kennesaw State
- Grabbed two rebounds and added three assists against Northwestern
- Posted five points and six rebounds against Saint Louis
- Added four assists against Idaho State
- Notched one assist against UCF
- Recorded six points and a career-high tying six rebounds against IUPUI
- Registered nine points and three rebounds vs. UCLA
- Tallied seven points, six assists and three rebounds vs. Bucknell ... was 3-3 from the field against the Bison
- Scored a career-high 23 points and matched a career-high with six re-
- bounds against Providence ... was 5-5 from three-point range
- Notched three points against Cincinnati
- Recorded eight points and three rebounds against Villanova

2009-10 Game-By-Game Statistics													
Opponent	FG	3FG	FT	O-D-R	PF	Pts.	Α	ТО	В	S	Min.		
North Florida*	4-7	3-5	0-0	1-2-3	0	11	3	2	0	1	30		
Saint Francis*	2-4	0-1	0-0	1-0-1	1	4	0	1	1	3	24		
Long Beach State	*4-7	1-3	1-2	2-2-4	0	10	3	2	0	0	34		
Liberty*	3-6	1-3	1-2	0-1-1	1	8	3	1	0	2	29		
Kennesaw State*	3-5	2-3	0-2	0-3-3	3	8	1	5	0	1	25		
Northwestern*	0-4	0-2	0-0	1-1-2	1	0	3	2	0	0	15		
Saint Louis*	2-3	1-2	0-0	0-6-6	2	5	2	0	0	0	29		
Idaho State*	0-2	0-0	0-0	0-0-0	3	0	4	1	0	0	25		
UCF	0-2	0-1	0-0	1-0-1	0	0	1	1	0	1	20		
IUPUI	3-6	0-3	0-0	2-4-6	1	6	3	1	1	2	21		
Loyola Marymoun	t 0-2	0-0	0-0	0-0-0	0	0	0	1	0	1	10		
UCLA	3-5	1-1	2-2	3-0-3	1	9	1	2	0	0	16		
Bucknell	3-3	1-1	0-0	0-3-3	0	7	6	0	0	1	22		
Providence	6-7	5-5	6-8	2-4-6	1	23	2	0	1	2	26		
Connecticut	0-2	0-1	0-0	0-1-1	1	0	1	3	0	1	12		
USF	0-1	0-1	0-0	1-0-1	2	0	1	0	0	0	10		
West Virginia	0-2	0-0	0-0	1-0-1	1	0	1	1	0	1	12		
Cincinnati	1-5	1-2	0-0	1-0-1	0	3	0	0	0	0	20		
Syracuse	0-2	0-2	0-0	0-2-2	3	0	0	1	0	0	13		
DePaul	0-2	0-1	0-0	0-0-0	2	0	1	0	0	1	14		
Villanova	3-7	2-5	0-0	1-2-3	2	8	2	3	2	0	25		
Rutgers	0-3	0-1	2-2	1-0-1	4	2	1	0	0	0	18		
Cincinnati													

-

- USF Seton Hall St. John's
- Louisville
- Pittsburgh Georgetown
- Connecticut
- Marquette
- * indicates games started

Career Stats vs. The BIG EAST													
Opponent (GP-GS	Min.	FG-A	3PT-A	FT-A	Reb.	А	PF	B	S	Pts.		
Cincinnati	3-1	49	5-11	2-3	3-4	5/1.7	1	1	0	2	15/5.0		
Connecticut	5-0	56	4-12	1-4	2-2	7/1.4	2	4	0	3	11/2.2		
DePaul	6-0	48	3-10	0-4	1-1	8/1.3	7	2	0	2	7/1.2		
Georgetown	3-0	30	7-11	3-4	0-0	5/1.3	0	0	0	0	17/8.5		
Louisville	4-0	35	0-3	0-1	2-4	5/1.3	5	1	0	1	2/0.5		
Marquette	5-1	57	4-10	3-4	8-8	11/2.2	4	2	1	0	19/3.8		
Pittsburgh	2-1	18	2-3	2-3	0-0	1/0.5	2	1	0	0	6/3.0		
Providence	4-0	64	11-15	7-8	8-11	10/2.5	11	4	1	3	37/9.3		
Rutgers	5-0	61	2-10	0-3	2-2	9/1.8	4	2	0	0	6/1.2		
St. John's	4-0	33	3-7	1-4	0-0	2/0.5	4	3	0	2	7/1.8		
Seton Hall	3-0	32	4-6	2-3	3-4	4/1.3	4	2	0	0	13/3.6		
USF	5-0	41	1-5	0-2	0-0	6/1.2	4	4	1	0	2/0.4		
Syracuse	4-0	39	5-9	2-4	0-1	7/1.8	3	4	0	0	13/3.3		
Villanova	5-0	76	5-19	2-13	2-4	11/2.2	4	5	2	3	14/2.8		
West Virginia	5-0	57	4-10	1-2	1-2	8/1.6	4	5	1	2	10/2.0		

Career Statistics														
Season	GP-GS	MP	FG-FGA	PCT.	3PT-A	PCT.	FT-FTA	PCT.	REB./AVG.	Α	S	B	PF-D	PTS/AVG.
2006-07	26-0	166	16-34	.471	8-17	.471	8-10	.800	20/0.8	19	8	1	10-0	48/1.8
2007-08	33-0	381	34-77	.442	13-36	.361	27-32	.844	52/1.6	37	7	1	24-0	108/3.3
2008-09	36-2	508	45-119	.378	17-50	.340	9-16	.563	82/2.3	43	15	5	28-0	116/3.2
2009-10	22-8	448	37-87	.425	18-43	.419	12-18	.667	49/2.2	39	17	5	29-0	104/4.7
TOTAL	117-10	1511	132-317	.416	56-146	.384	56-76	.737	203/1.7	138	47	12	91-0	376/3.2
Career BIG EAST Statistics														
	2006-07 2007-08 2008-09 2009-10	Season GP-GS 2006-07 26-0 2007-08 33-0 2008-09 36-2 2009-10 22-8 TOTAL 117-10	2006-07 26-0 166 2007-08 33-0 381 2008-09 36-2 508 2009-10 22-8 448	2006-07 26-0 166 16-34 2007-08 33-0 381 34-77 2008-09 36-2 508 45-119	2006-07 26-0 166 16-34 .471 2007-08 33-0 381 34-77 .442 2008-09 36-2 508 45-119 .378 2009-10 22-8 448 37-87 .425 TOTAL 117-10 1511 132-317 .416	Season GP-GS MP FG-FGA PCT. 3PT-A 2006-07 26-0 166 16-34 .471 8-17 2007-08 33-0 381 34-77 .442 13-36 2008-09 36-2 508 45-119 .378 17-50 2009-10 22-8 448 37-87 .425 18-43 TOTAL 117-10 1511 132-317 .416 56-146	Season GP-GS MP FG-FGA PCT. 3PT-A PCT. 2006-07 26-0 166 16-34 .471 8-17 .471 2007-08 33-0 381 34-77 .442 13-36 .361 2008-09 36-2 508 45-119 .378 17-50 .340 2009-10 22-8 448 37-87 .425 18-43 .419 TOTAL 117-10 1511 132-317 .416 56-146 .384	Season GP-GS MP FG-FGA PCT. 3PT-A PCT. FI-FTA 2006-07 26-0 166 16-34 .471 8-17 .471 8-10 2007-08 33-0 381 34-77 .442 13-36 .361 27-32 2008-09 36-2 508 45-119 .378 17-50 .340 9-16 2009-10 22-8 448 37-87 .425 18-43 .419 12-18 TOTAL 117-10 1511 132-317 .416 56-146 .384 56-76	Season GP-GS MP FG-FGA PCT. 3PT-A PCT. FT-FTA PCT. 2006-07 26-0 166 16-34 .471 8-17 .471 8-10 .800 2007-08 33-0 381 34-77 .442 13-36 .361 27-32 .844 2008-09 36-2 508 45-119 .378 17-50 .340 9-16 .563 2009-10 22-8 448 37-87 .425 18-43 .419 12-18 .667 TOTAL 117-10 1511 132-317 .416 56-146 .384 56-76 .737	Season GP-GS MP FG-FGA PCT. 3PT-A PCT. FT-FTA PCT. REB./AVG. 2006-07 26-0 166 16-34 .471 8-17 .471 8-10 .800 20/0.8 2007-08 33-0 381 34-77 .442 13-36 .361 27-32 .844 52/1.6 2008-09 36-2 508 45-119 .378 17-50 .340 9-16 .563 82/2.3 2009-10 22-8 448 37-87 .425 18-43 .419 12-18 .667 49/2.2	Season GP-GS MP FG-FGA PCT. 3PT-A PCT. FT-FTA PCT. REB./AVG. A 2006-07 26-0 166 16-34 .471 8-17 .471 8-10 .800 20/0.8 19 2007-08 33-0 381 34-77 .442 13-36 .361 27-32 .844 52/1.6 37 2008-09 36-2 508 45-119 .378 17-50 .340 9-16 .563 82/2.3 43 2009-10 22-8 448 37-87 .425 18-43 .419 12-18 .667 49/2.2 39 TOTAL 117-10 1511 132-317 .416 56-146 .384 56-76 .737 203/1.7 138	Season GP-GS MP FG-FGA PCT. 3PT-A PCT. FI-FTA PCT. REB./AVG. A S 2006-07 26-0 166 16-34 .471 8-17 .471 8-10 .800 20/0.8 19 8 2007-08 33-0 381 34-77 .442 13-36 .361 27-32 .844 52/1.6 37 7 2008-09 36-2 508 45-119 .378 17-50 .340 9-16 .563 82/2.3 43 15 2009-10 22-8 448 37-87 .425 18-43 .419 12-18 .667 49/2.2 39 17 TOTAL 117-10 1511 132-317 .416 56-146 .384 56-76 .737 203/1.7 138 47	Season GP-GS MP FG-FGA PCT. 3PT-A PCT. FT-FTA PCT. REB./AVG. A S B 2006-07 26-0 166 16-34 .471 8-17 .471 8-10 .800 20/0.8 19 8 1 2007-08 33-0 381 34-77 .442 13-36 .361 27-32 .844 52/1.6 37 7 1 2008-09 36-2 508 45-119 .378 17-50 .340 9-16 .563 82/2.3 43 15 5 2009-10 22-8 448 37-87 .425 18-43 .419 12-18 .667 49/2.2 39 17 5 TOTAL 117-10 1511 132-317 .416 56-146 .384 56-76 .737 203/1.7 138 47 12	Season GP-GS MP FG-FGA PCT. 3PT-A PCT. FT-FTA PCT. REB./AVG. A S B PF-D 2006-07 26-0 166 16-34 .471 8-17 .471 8-10 .800 20/0.8 19 8 1 10-0 2007-08 33-0 381 34-77 .442 13-36 .361 27-32 .844 52/1.6 .37 7 1 24-0 2008-09 36-2 508 45-119 .378 17-50 .340 9-16 .563 82/2.3 43 15 5 28-0 2009-10 22-8 448 37-87 .425 18-43 .419 12-18 .667 49/2.2 .39 17 5 29-0 TOTAL 117-10 1511 132-317 .416 56-146 .384 56-76 .737 203/1.7 138 47 12 91-0

Thee Throws		Career BIG EAST Statistics Season GP-GS MP FG-FGA PCT. 3PT-A PCT. FT-FTA PCT. REB./AVG. A S B PF-D PTS/AVG.												
FT Att 8, vs. Providence, 12/30/09	Season GP-GS	MP	FG-FGA	PCT.	3PT-A	PCT.	FT-FTA	PCT.	REB./AVG	. A	S	BF	PF-D	PTS/AVG.
FT Pct1.000, 11 times			9-19		5-10	.500			13/0.9		6			26/1.6
Reb6, four times	2007-08 18-0	175	18-33	.545	5-11	.455	13-15	.867	31/1.7	15	3	1 1	11-0	54/3.0
Assists	2008-09 18-2	234	23-53	.434	8-21	.381	8-12	.667	37/2.1	20	4	0 1	13-0	62/3.4
Blocks 2, vs. Villanova 1/27/10	2009-10 9-0	148	10-31	.323	8-18	.444	8-10	.800	16/1.8	9	5	3 1	16-0	36/4.0
Steals	TOTAL 61-2	676	60-136	.441	26-60	.433	32-14	.780	97/1.6	58	18	5 4	48-0	178/2.9

Career Highs

Points 23, vs. Providence, 12/30/09
Field Goals 6, vs. Providence, 12/30/09
FG Att
FG Pct
3-Pt. Field Goals5, vs. Providence, 12/30/09
3-Pt.FG Att5, vs. Providence, 12/30/09
3-Pt. FG Pct 1.000, 18 times
Free Throws 6, vs. Providence, 12/30/09
FT Att 8, vs. Providence, 12/30/09
FT Pct1.000, 11 times
Reb6, four times
Assists9 vs. Providence, 2/21/09
Blocks 2, vs. Villanova 1/27/10
Steals
· · · · · · · · · · · · · · · · · · ·



21 • TIM ABROMAITIS 6-8 • 235 • Forward • Jr. **UNIONVILLE, CONN. (FARMINGTON)**



As a Junior (2009-10)

- BIG EAST Weekly Honor Roll (12/7, 1/25)
- Has scored double figures in 19 of 21 games
- · Posted 13 points and four rebounds vs. North Florida
- Had 17 points and five rebounds against Saint Francis
- Scored 11 points against Long Beach State
- Scored 12 points in 20 minutes against Liberty
- Added 14 points against Kennesaw State
- Notched 13 points and five rebounds against Northwestern
- Totaled 12 points and four rebounds against Saint Louis
- Scored nine points against Idaho State
- · Along with Luke Harangody, was the only Irish player who scored in double figures in first seven games
- Earned his first career start against UCF, scoring a career-high 31 points
- Added 18 points and three assists against IUPUI ... hit a career-high four threepointers
- Matched a career-high with four treys and totaled 23 points and five rebounds against Loyola Marymount
- Had 17 points and matched a career-high with five boards vs. UCLA
- Deposited 15 points against Bucknell
- Reached the 20-point plateau for the third time this season with 22 points against Providence
- · Held to single digits for just the second time all season with eighth points against Connecticut
- Totaled 10 points and three assists against USF
- Added 17 points and a career-high eight rebounds against West Virginia
- Notched 16 points and matched a career-high with eight rebounds versus Cincinnati
- Netted 26 points against Syracuse in a career-high 38 minutes
- Recorded 30 points along with six rebounds in the victory over DePaul
- Registered sixth straight game with 10+ points, scoring 16 against Villanova
 Notched a career-high 10 rebounds with 17 points in a career-high 39 minutes

against Rutgers ... that was his first career double-double

Career Stats vs. The BIG EAST													
Opponent	GP-GS	Min.	FG-A	3PT-A	FT-A	Reb.	А	PF	B	S	Pts.		
Cincinnati	1-1	36	5-10	1-4	5-8	8/8.0	0	1	1	2	16/16.0		
Connecticut	1-1	32	3-9	2-6	0-0	4/4.0	1	4	0	1	8/8.0		
DePaul	1-1	33	9-16	5-9	7-8	6/6.0	3	0	0	1	30/30.0		
Georgetown	1-0	0	0-0	0-0	2-2	0/0.0	0	0	0	0	2/2.0		
Louisville	0-0	0	0-0	0-0	0-0	0/0.0	0	0	0	0	0/0.0		
Marquette	1-0	3	1-2	0-1	0-0	0/0.0	1	0	0	0	2/2.0		
Pittsburgh	0-0	0	0-0	0-0	0-0	0/0.0	0	0	0	0	0/0.0		
Providence	1-1	30	8-14	5-8	1-2	7/7.0	1	2	0	0	22/22.0		
Rutgers	1-1	39	6-13	3-7	2-2	10/10.0	2	4	0	0	17/17.0		
St. John's	0-0	0	0-0	0-0	0-0	0/0.0	0	0	0	0	0/0.0		
Seton Hall	1-0	1	0-0	0-0	0-0	0/0.0	0	1	0	0	0/0.0		
USF	1-1	35	4-10	1-4	1-1	4/4.0	3	0	0	1	10/10.0		
Syracuse	1-1	38	10-17	5-11	1-2	2/2.0	3	4	1	0	26/26.0		
Villanova	1-1	37	3-13	2-8	8-10	5/5.0	2	3	0	0	16/16.0		
West Virginia	a 1-1	34	4-7	3-4	6-6	8/8.0	2	2	0	0	17/17.0		

2009-10 Game-By-Game Statistics													
Opponent	FG	3FG	FT	O-D-R	PF	Pts.	Α	то	В	S	Min.		
North Florida	5-6	3-4	0-0	2-2-4	1	13	0	0	0	0	21		
Saint Francis	6-10	3-6	2-2	2-3-5	2	17	2	1	1	0	27		
Long Beach State	4-5	3-3	0-0	1-3-4	2	11	1	1	0	0	22		
Liberty	4-6	2-3	2-2	0-2-2	3	12	2	2	0	1	20		
Kennesaw State	5-9	2-5	2-2	1-1-2	2	14	0	1	0	0	19		
Northwestern	5-13	3-9	0-0	4-1-5	4	13	1	1	0	0	27		
Saint Louis	3-6	1-3	5-5	0-4-4	0	12	0	0	1	0	25		
Idaho State	4-8	1-3	0-0	0-4-4	0	9	0	1	0	0	23		
UCF*	10-17	3-7	8-9	0-4-4	2	31	2	2	0	2	35		
IUPUI*	6-11	4-8	2-2	0-2-2	3	18	3	2	1	1	22		
Loyola Marymount	t* 7-13	4-8	5-6	0-5-5	3	23	1	1	0	1	36		
UCLA*	5-8	3-4	4-4	1-4-5	3	17	2	1	0	1	26		
Bucknell*	6-11	3-6	0-0	0-4-4	3	15	2	2	1	0	27		
Providence*	8-14	5-8	1-2	4-3-7	2	22	1	5	0	0	30		
Connecticut*	3-9	2-6	0-0	1-3-4	4	8	1	2	0	1	32		
USF*	4-10	1-4	1-1	1-3-4	0	10	3	2	0	1	35		
West Virginia*	4-7	3-4	6-6	0-8-8	2	17	2	3	0	0	34		
Cincinnati*	5-10	1-4	5-8	0-8-8	1	16	0	0	1	2	36		
Syracuse*	10-17	5-11	1-2	2-0-2	4	26	3	1	1	0	38		
DePaul*	9-16	5-9	7-8	0-6-6	0	30	3	0	0	1	33		
Villanova*	3-13	2-8	8-10	2-3-5	3	16	2	0	0	0	37		
Rutgers*	6-13	3-7	2-2	3-7-10	4	17	2	1	0	0	39		
Cincinnati													
USF													

-~ ~ .

Seton Hall St. John's Louisville Pittsburgh Georgetown Connecticut

Marquette

* indicates games started

Career Highs						C		Statisti							
Points	_					-		Statisti				_	_		
Field Goals 10, twice	Season		MP	FG-FGA	PCT.	3PT-A	PCT.	FT-FTA	PCT.	REB./AVG.	Α	S	В	PF-D	PTS/AVG.
FG Att17, twice	2007-08		40	6-21	.286	1-8	.125	7-7	1.000	12/1.0	3	1	1	5-0	20/1.7
FG Pct 1.000 vs. Long Island, 11/12/07	2008-09	Did not	play												
3-Pt. Field Goals	2009-10	22-14	644	122-232	.526	62-130	.477	61-71	.859	104/4.7	33	11	6	48-0	367/16.7
3-Pt.FG Att	TOTAL	34-14	684	128-253	.506	63-138	.457	68-78	.872	116/3.4	36	12	7	53-0	387/11.4
3-Pt. FG Pct1.000 vs. Long Beach State,															
11/14/09															
Euro Thurson Ottomore															
Free Throws						Canoon		EACT	latisti	C C					
,								EAST S							
FT Att 10 at Villanova, 1/27/10	Season	GP-GS	MP	FG-FGA						CS REB./AVG.	A	S	В	PF-D	PTS/AVG.
FT Att 10 at Villanova, 1/27/10 FT Pct 1.000, 13 times	Season		MP 5	FG-FGA 1-2				FT-FTA	PCT.		A 1	S 0	B 0	PF-D 1-0	PTS/AVG. 4/1.3
FT Att 10 at Villanova, 1/27/10 FT Pct 1.000, 13 times Reb 10 vs. Rutgers, 1/30/10	Season <u>2007-08</u> 2008-09	3-0	5		PCT.	3PT-A	PCT.	FT-FTA	PCT.	REB./AVG.	A 1	S 0	B 0		
FT Att	Season <u>2007-08</u> <u>2008-09</u> <u>2000-10</u>	3-0 Did not	5		PCT.	3PT-A	PCT.	FT-FTA	PCT. 1.000	REB./AVG.	A 1	s 0	B 0		
FT Att. 10 at Villanova, 1/27/10 FT Pct. 1.000, 13 times Reb. 10 vs. Rutgers, 1/30/10 Assists 3, twice Blocks 1, five times	Season <u>2007-08</u> <u>2008-09</u> <u>2009-10</u> TOTAL	3-0 Did not 9-9	5 play	1-2	PCT. .500 .477	3PT-A 0-1	PCT. .000 .443	FT-FTA 2-2	PCT. 1.000 .795	REB./AVG. 0/0.0 54/6.0	A 1 17 18	s 0 5 5	B 0	1-0	4/1.3
FT Att	Season <u>2007-08</u> <u>2008-09</u> <u>2009-10</u> TOTAL	3-0 Did not 9-9	5 play 314	1-2 52-109	PCT. .500	3PT-A 0-1 27-61	PCT. .000 .443	FT-FTA 2-2 31-39	PCT. 1.000 .795	REB./AVG .	1	0	B 0 2 2	1-0 20-0	4/1.3

Career Highs



5 • Том Корко 6-2 • 183 • GUARD • JR. CHICAGO, ILL. (ST. LAURENCE)



As a Junior (2009-10)

- Third-year walk-on played in season opener against North Florida
- Scored two points in two minutes against Liberty
- Saw one minute of action against Kennesaw State
- Saw playing time against Idaho State and UCF
- Added three points against IUPUI
- Matched season-high with three points versus Bucknell

2009-10 Game-by-Game Statistics												
Opponent	FG	3FG	FT	O-D-R	PF	Pts.	Α	то	В	S	Min.	
North Florida	0-0	0-0	0-0	0-0-0	0	0	0	1	0	0	2	
Saint Francis	DNP											
Long Beach State	DNP											
Liberty	1-1	0-0	0-0	0-0-0	0	2	0	0	0	0	2	
Kennesaw State	0-1	0-1	0-0	0-0-0	0	0	0	0	0	0	1	
Northwestern	0-0	0-0	0-0	0-0-0	0	0	0	0	0	0	0+	
Saint Louis	DNP											
Idaho State	0-0	0-0	0-0	0-0-0	0	0	0	0	0	0	2	
UCF	0-0	0-0	0-0	0-0-0	0	0	0	0	0	0	1	
IUPUI	1-2	1-2	0-0	0-0-0	2	3	0	0	0	0	2	
Loyola Marymount												
UCLA	DNP											
Bucknell	1-2	1-1	0-0	0-0-0	0	3	0	0	0	0	3	
Providence	DNP											
Connecticut	DNP											
USF	DNP											
West Virginia	DNP											
Cincinnati	DNP											
Syracuse	DNP											
DePaul	DNP											
Villanova	DNP											
Rutgers	DNP											
Cincinnati												
USF												
Seton Hall												
St. John's												
Louisville												
Pittsburgh												
Georgetown												
Connecticut												
Marquette												

2009-10 Game-By-Game Statistics

Career Stats vs. The BIG EAST													
Opponent	GP-GS	Min.	FG-A	3PT-A	FT-A	Reb.	А	PF	B	S	Pts.		
Cincinnati	0-0	0	0-0	0-0	0-0	0/0.0	0	0	0	0	0/0.0		
Connecticut	0-0	0	0-0	0-0	0-0	0/0.0	0	0	0	0	0/0.0		
DePaul	0-0	0	0-0	0-0	0-0	0/0.0	0	0	0	0	0/0.0		
Georgetown	0-0	0	0-0	0-0	0-0	0/0.0	0	0	0	0	0/0.0		
Louisville	0-0	0	0-0	0-0	0-0	0/0.0	0	0	0	0	0/0.0		
Marquette	0-0	0	0-0	0-0	0-0	0/0.0	0	0	0	0	0/0.0		
Pittsburgh	0-0	0	0-0	0-0	0-0	0/0.0	0	0	0	0	0/0.0		
Providence	0-0	0	0-0	0-0	0-0	0/0.0	0	0	0	0	0/0.0		
Rutgers	0-0	0	0-0	0-0	0-0	0/0.0	0	0	0	0	0/0.0		
St. John's	0-0	0	0-0	0-0	0-0	0/0.0	0	0	0	0	0/0.0		
Seton Hall	1-0	1	0-0	0-0	0-0	0/0.0	0	0	0	0	0/0.0		
South Florida	0-0	0	0-0	0-0	0-0	0/0.0	0	0	0	0	0/0.0		
Syracuse	0-0	0	0-0	0-0	0-0	0/0.0	0	0	0	0	0/0.0		
Villanova	0-0	0	0-0	0-0	0-0	0/0.0	0	0	0	0	0/0.0		
West Virginia	0-0	0	0-0	0-0	0-0	0/0.0	0	0	0	0	0/0.0		


C . .

-

DIC FACT

Career Highs Points 5 vs. No.

Career Highs						C	areer	Statisti	cs						
Points 5 vs. No. Illinois, 12/8/07	Season	GP-GS	MP	FG-FGA	PCT.	3PT-A	PCT.	FT-FTA	PCT.	REB./AVG.	Α	S	В	PF-D	PTS/AVG.
Field Goals 2 vs. No. Illinois, 12/8/07	2007-08	5-0	11	2-4	.500	1-3	.333	0-1	.000	2/0.4	0	0	0	1-0	5/1.0
FG Att	2008-09	6-0	12	3-7	.429	0-3	.000	1-2	.500	0/0.0	3	2	0	0-0	7/1.2
FG Pct 1.000, twice	2009-10	8-0	13	3-6	.500	2-4	.500	0-0	.000	0/0.0	0	0	0	2-0	8/1.0
3-Pt. Field Goals1, twice	TOTAL	19-0	36	8-17	.471	3-10	.300	1-3	.333	2/0.1	3	2	0	3-0	20/1.1
3-Pt.FG Att 1, three times															
3-Pt. FG Pct 1.000, twice															
Free Throws 1 vs. Savannah St., 12/22/08						-									
FT Att2 vs. Savannah St., 12/22/08						Career	BIG	EAST S	tatist	ics					
FT Pct500 vs. Savannah St., 12/22/08	Season	GP-GS	MP	FG-FGA	PCT.	3PT-A	PCT.	FT-FTA	PCT.	REB./AVG	. A	S	В	PF-D	PTS/AVG.
Reb2 vs. Monmouth, 11/16/07	2007-08	3 1-0	1	0-0	.000	0-0	.000	0-0	.000	0/0.0	0	0	0	0-0	0/0.0
Assists1, twice	2008-09	9 0-0	0	0-0	.000	0-0	.000	0-0	.000	0/0.0	0	0	0	0-0	0/0.0
Blocks	2009-10)													
DIOCKS	2005 .(
Steals	TOTAL	1-0	1	0-0	.000	0-0	.000	0-0	.000	0/0.0	0	0	0	0-0	0/0.0



TYRONE NASH 6-8 • 232 • Forward • Jr. QUEENS, N.Y. (LAWRENCE WOODMERE/ **NORTHFIELD MT. HERMON)**



As a Junior (2009-10)

• Made second career start in season opener against North Florida and matched career high with three steals

- Scored a career-high 11 points against Saint Francis
- Totaled six points and three rebounds against Long Beach State
- Set a new career high with 12 points against Liberty
- Added three points, four rebounds and a career-high three assists against Kennesaw State
- Totaled two points and five rebounds against Northwestern
- Grabbed 10 rebounds against Saint Louis.
- Scored seven points against Idaho State
- Added seven points and five rebounds against UCF
- Totaled eight points and five rebounds against IUPUI

• Notched a career-high 13 points and nine rebounds against Loyola Marymount

• Scored 11 points and grabbed eight rebounds in a career-high 33 minutes vs. UCLA

• Tallied eight points and eight rebounds versus Providence

· Reached double figures for the fifth time on the season with 11 points versus Connecticut ... also had eight rebounds

• Totaled 11 points and seven rebounds against USF

• Matched career high with 13 points and added six rebounds against West Virginia ... the three-game double-figure scoring streak was the longest of his career

• Recorded first double-double of career against DePaul, scoring 13 points along with grabbing 10 rebounds

- Scored 12 points along with getting six rebounds against Villanova
- Added six points and three steals against Rutgers

Career Stats vs. The BIG EAST													
Opponent	GP-GS	Min.	FG-A	3PT-A	FT-A	Reb.	Α	PF	B	S	Pts.		
Cincinnati	1-1	13	0-0	0-0	0-0	0/0.0	1	5	0	1	0/0.0		
Connecticut	3-1	43	11-20	0-0	1-5	19/6.3	3	4	0	3	23/7.7		
DePaul	2-1	34	4-6	0-0	5-7	10/5.0	2	2	0	0	13/6.5		
Georgetown	2-0	0	0-0	0-0	0-0	0/0	0	0	0	0	0/0.0		
Louisville	1-0	14	0-1	0-0	0-2	6/6.0	1	1	0	0	0/0.0		
Marquette	2-0	11	1-1	0-0	0-0	2/1.0	0	2	0	0	2/1.0		
Pittsburgh	1-0	12	0-1	0-0	0-0	1/1.0	0	3	1	1	0/0.0		
Providence	2-1	38	8-13	0-0	0-0	10/5.0	0	6	1	1	16/8.0		
Rutgers	2-1	34	6-8	0-0	1-4	3/1.5	2	5	0	3	13/4.3		
St. John's	2-0	27	0-2	0-0	0-0	5/2.5	3	1	1	2	0/0.0		
Seton Hall	1-0	4	0-1	0-1	2-4	2/2.0	0	0	0	0	2/2.0		
USF	3-1	42	6-11	0-0	7-8	10/3.3	2	5	0	1	19/6.3		
Syracuse	3-1	21	0-3	0-0	1-2	2/0.7	0	4	0	1	1/0.3		
Villanova	2-2	48	5-8	0-0	6-13	17/8.5	3	8	0	1	16/8.0		
West Virginia	a 3-1	60	5-8	0-0	4-8	17/5.7	4	7	1	0	14/4.7		

2009-10 Game-By-Game Statistics													
Opponent	FG	3FG	FT	O-D-R	PF	Pts.	Α	TO	B	S	Min.		
North Florida*	1-2	0-0	2-4	0-3-3	2	4	1	1	1	3	24		
Saint Francis*	5-6	0-0	1-1	2-1-3	4	11	0	3	0	1	18		
Long Beach State	*2-3	0-0	2-3	0-3-3	3	6	2	2	0	1	27		
Liberty*	4-7	0-0	4-8	1-1-2	3	12	1	2	1	0	17		
Kennesaw State*	0-3	0-0	3-4	1-3-4	1	3	3	0	1	0	18		
Northwestern*	1-2	0-0	0-2	1-4-5	3	2	1	2	1	0	15		
Saint Louis*	1-2	0-0	4-8	3-7-10	4	6	1	2	2	0	26		
Idaho State*	3-5	0-0	1-2	2-2-4	2	7	1	1	0	0	21		
UCF*	3-6	0-0	1-2	3-2-5	3	7	1	1	1	0	23		
IUPUI*	4-6	0-0	0-0	1-4-5	1	8	1	1	0	0	26		
Loyola Marymoun	t*6-10	0-0	1-1	5-4-9	4	13	3	0	0	0	32		
UCLA*	4-8	0-0	3-5	5-3-8	2	11	2	1	0	2	33		
Bucknell*	2-3	0-0	1-1	3-4-7	1	5	2	4	0	0	24		
Providence*	4-7	0-0	0-0	5-3-8	1	8	0	2	1	1	26		
Connecticut*	5-11	0-0	1-1	6-2-8	2	11	2	1	0	2	21		
USF*	3-8	0-0	5-6	6-1-7	2	11	2	1	0	0	31		
West Virginia*	5-5	0-0	3-6	2-4-6	4	13	1	0	1	0	31		
Cincinnati*	0-0	0-0	0-0	0-0-0	5	0	1	0	0	1	13		
Syracuse*	0-3	0-0	1-2	1-1-2	4	1	0	1	0	1	19		
DePaul*	4-6	0-0	5-7	4-6-10	2	13	2	0	0	0	34		
Villanova*	4-5	0-0	4-7	2-4-6	4	12	2	1	0	0	23		
Rutgers*	3-5	0-0	0-0	0-1-1	4	6	2	1	0	3	26		
Cincinnati													

USF Seton Hall St. John's Louisville Pittsburgh Georgetown Connecticut Marquette

* indicates games started


	I.					C	areer	Statisti	CS					
Points	Season	GP-GS	мр	FG-FGA	РСТ	3PT-A	РСТ	FT-FTA	РСТ	RFR /AVG	Α	S	B PF-D	PTS/AVG.
Field Goals 6 vs. Loyola Marymount,				6-13			.000			20/1.3	E	2	1 6-0	15/1.0
12/12/09										20/1.3	5	2	1 0-0	13/1.0
52.4	2008-09	34-1	384	37-73	.507	0-0	.000	27-50	.540	121/3.6	23	15	6 52-2	101/3.0
1/2/10	2009-10	22-22	528	64-113	.566	0-0	.000	42-70	.600	116/5.3	31	14	9 61-1	170/7.7
FG Pct 1.000, eight times	TOTAL	71-23	969	107-199	.538	0-1	.000	72-131	.550	257/3.6	59	31	16119-3	286/4.0
3-Pt. Field Goals														
3-Pt.FG Att1 vs. Seton Hall, 2/6/08														
3-Pt. FG Pct					(Career	BIG	EAST St	tatisti	CS				
Free Throws 6 vs Delaware St 12/20/08	6	CD C C		FO FOL			-					~		DTGUNG
Free Throws 6 vs. Delaware St., 12/20/08	Season	GP-GS	MP	FG-FGA	PCI.	3PI-A	PCI.	FI-FIA	PCI.	REB./AVG	. A	5	B PF-D	PTS/AVG.
FT Att	2007 08	6.0	0	1.0	500	0.1	000	2.4	500	2/0.4	0	0	0 0 0	1/0 7

-						Career	BIG	EAST SI	tatisti	CS					
8	Season	GP-GS	MP	FG-FGA	PCT.	3PT-A	PCT.	FT-FTA	PCT.	REB./AVG.	Α	S	В	PF-D	PTS/AVG.
es	2007-08	6-0	9	1-2	.500	0-1	.000	2-4	.500	2/0.4	0	0	0	0-0	4/0.7
	2008-09	16-1	148	17-30	.567	0-0	.000	5-18	.278	47/2.9 48/5.3	7	6	2	25-1	39/2.4
9	2009-10	9-9	224	28-50	.560	0-0	.000	19-29	.655	48/5.3	12	7	2	28-1	75/8.3
e	TOTAL	31-10	378	46-82	.561	0-1	.000	26-51	.510	97/3.1	19	13	4	53-2	118/3.8

C1 1 1

Career Highs Points

3-Pt. Field Goals
3-Pt.FG Att1 vs. Seton Hall, 2/6/08
3-Pt. FG Pct
Free Throws 6 vs. Delaware St., 12/20/08
FT Att
FT Pct1.000, six times
Reb11 vs. Villanova, 3/2/09
Assists
Blocks 2 vs. Saint Louis, 11/28/09
Steals
Minutes



34 • CARLETON SCOTT 6-7 • 217 • Forward • Jr. San Antonio, Texas (James Madison)



As a Junior (2009-10)

- Scored four points in season opener vs. North Florida
- Totaled five points on 2-2 shooting against Saint Francis and had four rebounds
- Scored two points against Long Beach State
- Notched four points and six rebounds against Liberty
- Set career-highs with 11 rebounds against Kennesaw State
- Tied a career-high with seven points in a career-high 26 minutes against Northwestern
- Scored two points and grabbed two rebounds against Saint Louis
- Scored eight points on 4-4 shooting against Idaho State
- Added six points and seven rebounds against UCF
- Recorded four points, four rebounds and a career-high three blocks against IUPUI
- Added four points against Loyola Marymount
- Hauled in three rebounds versus UCLA
- Notched career-highs in blocks (4) and assists (3) against Bucknell ... also added five points and five rebounds vs. the Bison
- Totaled three points and five rebounds against USF
- Was not in attendance for West Virginia game after taking personal leave of absense
- Added five points and three rebounds against Cincinnati
- Recorded nine rebounds and two points against Syracuse
- Blocked three shots versus Villanova

2009-10 Game-By-Game Statistics														
Opponent	FG	3FG		O-D-R	PF	Pts.	Α	то	В	S	Min.			
North Florida	2-6	0-3	0-0	0-1-1	2	4	1	3	0	0	15			
Saint Francis	2-2	1-1	0-0	0-4-4	1	5	0	1	0	1	16			
Long Beach State	1-2	0-1	0-0	0-0-0	2	2	0	1	0	1	7			
Liberty	2-5	0-2	0-0	3-3-6	2	4	2	0	0	2	17			
Kennesaw State	2-3	0-0	3-4	6-5-11	0	7	2	2	1	1	22			
Northwestern	2-5	1-2	2-2	4-4-8	0	7	1	0	1	1	26			
Saint Louis	1-3	0-1	0-0	0-2-2	1	2	1	2	2	0	14			
Idaho State	4-4	0-0	0-0	1-1-2	2	8	1	1	0	0	21			
UCF	3-5	0-0	0-0	3-4-7	3	6	1	0	1	0	21			
IUPUI	2-3	0-1	0-0	2-2-4	1	4	1	0	3	0	15			
Loyola Marymoun	t 1-2	0-0	2-2	0-1-1	2	4	0	0	1	0	7			
UČLA	0-0	0-0	0-0	0-3-3	0	0	1	0	0	0	8			
Bucknell	2-5	1-2	0-0	0-5-5	0	5	3	2	4	0	21			
Providence	0-1	0-0	0-0	0-0-0	2	0	0	0	0	0	3			
Connecticut	0-3	0-1	0-0	0-1-1	1	0	2	0	1	0	15			
USF	1-1	1-1	0-0	2-3-5	1	3	1	1	2	0	8			
West Virginia	DNP (Persor	nal Le	eave)										
Cincinnati	2-4	1-3	0-1	0-3-3	1	5	0	0	1	1	15			
Syracuse	1-5	0-2	0-0	6-3-9	3	2	2	1	0	0	19			
DePaul	0-2	0-1	0-0	1-0-1	0	0	0	0	0	0	8			
Villanova	0-1	0-1	0-0	1-1-2	3	0	1	0	3	1	11			
Rutgers	0-0	0-0	0-0	0-0-0	0	0	0	0	0	0	0+			
Cincinnati														
USF														

- Seton Hall St. John's Louisville
- Pittsburgh
- Georgetown Connecticut
- Marquette

		(Career S	Stats vs	. The	BIG EAST					
Opponent	GP-GS	Min.	FG-A	3PT-A	FT-A	Reb.	А	PF	В	S	Pts.
Cincinnati	2-0	21	4-7	1-3	0-1	5/2.5	0	4	1	1	9/4.5
Connecticut	3-0	17	0-4	0-2	0-0	2/0.7	2	1	1	0	0/0.0
DePaul	1-0	8	0-2	0-1	0-0	1/1.0	0	0	0	0	0/0.0
Georgetown	0-0	0	0-0	0-0	0-0	0/0	0	0	0	0	0/0.0
Louisville	2-0	3	0-0	0-0	0-0	1/0.5	0	0	1	0	0/0.0
Marquette	0-0	0	0-0	0-0	0-0	0/0	0	0	0	0	0/0.0
Pittsburgh	0-0	0	0-0	0-0	0-0	0/0	0	0	0	0	0/0.0
Providence	2-0	3	0-0	0-0	0-0	1/0.5	0	2	0	0	0/0.0
Rutgers	1-0	0	0-0	0-0	0-0	0/0	0	0	0	0	0/0.0
St. John's	1-0	1	1-1	0-0	0-0	0/0	0	0	0	0	2/2.0
Seton Hall	0-0	0	0-0	0-0	0-0	0/0	0	0	0	0	0/0.0
USF	1-0	8	1-1	1-1	0-0	5/5.0	1	1	2	0	3/3.0
Syracuse	2-0	20	1-5	0-2	0-0	9/4.5	2	3	0	0	2/1.0
Villanova	2-0	13	0-1	0-1	0-0	2/1.0	1	3	3	1	0/0.0
West Virginia	a 1-0	1	1-1	1-1	0-0	0/0	0	0	0	0	3/3.0

T

Career Highs

	Season	GP-GS	MP	FG-FGA	PCT.	3PT-A	PCT.	FT-FTA	PCT.	REB./AVG.	. A	S	В	PF-D	PTS/AVG.
Points	2007-08	Did not	play												
Field Goals4 vs. Idaho State, 12/1/09	2008-09	20-0	91	20-31	.645	3-7	.429	7-9	.778	23/1.2	7	5	3	10-0	50/2.5
FG Att	2009-10	21-0	289	28-62	.452	5-22	.227	7-9	.778	75/3.6	20	8	20	27-0	68/3.2
Field Goals4 vs. Idaho State, 12/1/09 FG Att7 vs. UCLA, 2/7/09 FG Pct1.000, seven times 3-Pt. Field Goals1,seven times	TOTAL	41-0	380	48-93	.516	8-29	.276	14-18	.778	98/2.4	27	13	23	37-0	118/2.9

Career Statistics

Field Goals4 vs. Idaho State, 12/1/09
FG Att7 vs. UCLA, 2/7/09
FG Pct 1.000, seven times
3-Pt. Field Goals1,seven times
3-Pt.FG Att3 vs. Furman, 11/30/08
3-Pt. FG Pct 1.000, three times
Free Throws
11/24/09
FT Att 4 vs. Kennesaw State, 11/24/09
FT Pct 1.000, three times
Reb11 vs. Kennesaw State, 11/24/09
Assists
Blocks4, vs. Bucknell, 12/22/09
Steals
Minutes 26 vs. Northwestern, 11/27/09

	Career BIG EAST Statistics														
	Season	GP-GS	MP	FG-FGA	PCT.	3PT-A	PCT.	FT-FTA	PCT.	REB./AVG	. A	S	В	PF-D	PTS/AVG.
_	2007-08	B Did not	: play												
	2008-09	9 11-0	16	4-6	.667	1-2	.500	0-0	.000	5/0.5	0	0	1	3-0	9/0.8

2008-09 11-0	16	4-6	.667	1-2	.500	0-0	.000	5/0.5	0	0	1	3-0	9/0.8
2009-10 8-0	79	4-17	.235	2-9	.222	0-1	.000	21/2.6	6	2	7	11-0	10/1.43
TOTAL 19-0	96	8-23	.348	3-11	.273	0-1	.000	26/1.4	6	2	8	14-0	19/1.0



33 • MIKE BROGHAMMER 6-9 • 243 • Forward • Fr. **ORONO, MINN. (HOPKINS)**



As a Freshman (2009-10)

• Played nine minutes in first collegiate outing and finished with

- five points and two rebounds versus North Florida
- Scored two points against Saint Francis
- Saw one minute of action against Long Beach State • Grabbed three rebounds in 11 minutes against Liberty
- Scored one point against Kennesaw State
- Added three points and three rebounds against Idaho State
- Totaled two points and one rebound against UCF
- Tallied four points against IUPUI

• Matched career-high totals in points (5) and rebounds (3) against Bucknell ... also had first career blocked shot

2009-10 Game-By-Game Statistics Opponent FG 3FG FT O-D-R PF Pts. A TO B S Min.													
Opponent									В	S	Min.		
North Florida	2-3	0-0	1-2	2-0-2	1	5	0	0	0	0	9		
Saint Francis	1-1	0-0	0-0	0-0-0	0	2	0	0	0	0	2		
Long Beach State	0-0	0-0	0-0	0-0-0	0	0	0	0	0	0	1		
Liberty	0-5	0-1	0-0	2-1-3	2	0	0	0	0	1	11		
Kennesaw State	0-1	0-0	1-2	1-0-1	0	1	0	0	0	0	5		
Northwestern	0-0	0-0	0-0	0-0-0	0	0	0	1	0	0	0+		
Saint Louis	DNP												
Idaho State	1-2	0-1	1-2	2-1-3	3	3	1	0	0	1	9		
UCF	1-1	0-0		0-1-1	0	2	0	1	0	0	4		
IUPUI	2-3	0-0	0-0	0-0-0	1	4	1	0	0	0	7		
Loyola Marymoun													
UCLA	DNP												
Bucknell	2-3	1-2	0-1	0-3-3	1	5	0	1	1	0	9		
Providence	DNP	• =	0.	000		0	0		•	0	5		
Connecticut	0-0	0-0	0-0	0-0-0	0	0	0	0	0	0	1		
USF	DNP	00	00	000	0	0	0	0	0	0			
West Virginia	DNP												
Cincinnati	DNP												
Syracuse	DNP												
DePaul	DNP												
Villanova	DNP												
Rutgers	DNP												
Cincinnati	DINI												
USF													
Seton Hall													
St. John's													
Louisville													
Pittsburgh													
Georgetown													
Connecticut													
Marquette													
Caree	r Stati	stics											

Career Stats vs. The BIG EAST														
Opponent	GP-GS	Min.	FG-A	3PT-A	FT-A	Reb.	Α	PF	B	S	Pts.			
Cincinnati	0-0	0	0-0	0-0	0-0	0/0.0	0	0	0	0	0/0.0			
Connecticut	1-0	1	0-0	0-0	0-0	0/0.0	0	0	0	0	0/0.0			
DePaul	0-0	0	0-0	0-0	0-0	0/0.0	0	0	0	0	0/0.0			
Georgetown	0-0	0	0-0	0-0	0-0	0/0.0	0	0	0	0	0/0.0			
Louisville	0-0	0	0-0	0-0	0-0	0/0.0	0	0	0	0	0/0.0			
Marquette	0-0	0	0-0	0-0	0-0	0/0.0	0	0	0	0	0/0.0			
Pittsburgh	0-0	0	0-0	0-0	0-0	0/0.0	0	0	0	0	0/0.0			
Providence	0-0	0	0-0	0-0	0-0	0/0.0	0	0	0	0	0/0.0			
Rutgers	0-0	0	0-0	0-0	0-0	0/0.0	0	0	0	0	0/0.0			
St. John's	0-0	0	0-0	0-0	0-0	0/0.0	0	0	0	0	0/0.0			
Seton Hall	0-0	0	0-0	0-0	0-0	0/0.0	0	0	0	0	0/0.0			
USF	0-0	0	0-0	0-0	0-0	0/0.0	0	0	0	0	0/0.0			
Syracuse	0-0	0	0-0	0-0	0-0	0/0.0	0	0	0	0	0/0.0			
Villanova	0-0	0	0-0	0-0	0-0	0/0.0	0	0	0	0	0/0.0			
West Virginia	a 0-0	0	0-0	0-0	0-0	0/0.0	0	0	0	0	0/0.0			

Como en Uliolos						C	areer	Statisti	CS						
Career Highs	Season	GP-GS	MP	FG-FGA	PCT.	3PT-A	PCT.	FT-FTA	PCT.	REB./AVG	. A	S	В	PF-D	PTS/AVG.
Points5, twice	2009-10	11-0	58	9-19	.474	1-4	.250	3-7	.429	13/1.2	2	2	1	8-0	22/2.2
Field Goals2, three times	TOTAL	11-0	58	9-19	.474	1-4	.250	3-7	.429	13/1.2	2	2	1	8-0	22/2.2
FG Att5 vs. Liberty, 11/22/09															
FG Pct 1.000 vs. Saint Francis, 11/16/09															
3-Pt. Field Goals.1, vs. Bucknell,12/22/09															
3-Pt.FG Att					(Career	BIG	EAST St	tatisti	cs					
3-Pt. FG Pct500 vs. Bucknell, 12/22/09	Season	GP-GS	MP	FG-FGA	PCT.	3PT-A	PCT.	FT-FTA	PCT.	REB./AVG	. A	S	В	PF-D	PTS/AVG.
Free Throws1, twice	2009-10	1-0	1	0-0	.000	0-0	.000	0-0	.000	0/0.0	0	0	0	0-0	0/0.0
FT Att2, twice	TOTAL	1-0	1	0-0	.000	0-0	.000	0-0	.000	0/0.0	0	0	0	0-0	0/0.0
FT Pct500, twice	-														
Reb3, three times															
Assists1, twice															
Blocks1 vs. Bucknell, 12/22/09															
Steals1, twice															
Minutes 11 vs. Liberty, 11/22/09															



32 · JOEY BROOKS 6-5 • 215 • GUARD • FR. HOUSTON, TEXAS (STRAKE JESUIT)



As a Freshman (2009-10)

- Scored two points in first career outing vs. North Florida
- Notched two points against Saint Francis
- Recorded a steal in one minute against Long Beach State
- Had four points and four rebounds in 12 minutes against Liberty
- Scored one point in three minutes against Kennesaw State
- Added four points against Idaho State
- Notched five points against IUPUI
- Scored a career-high 12 points versus Bucknell ... matched a career-high in playing time with 12 minutes off the bench
- Tallied five points against West Virginia
- Scored two points against Villanova

2	2009-1	10 Ga	ame	-By-Ga	me	Stati	sti	CS			
Opponent	FG	3FG	FT	Ó-D-R	PF	Pts.	Α	то	В	S	Min.
North Florida	1-2	0-1	0-0	0-0-0	1	2	0	0	0	1	4
Saint Francis	1-1	0-0	0-0	0-0-0	0	2	0	0	0	0	2
Long Beach State	0-0	0-0	0-0	0-0-0	0	0	0	1	0	1	1
Liberty	2-4	0-1	0-2	3-1-4	0	4	0	1	0	2	12
Kennesaw State	0-2	0-0	1-2	1-0-1	0	1	0	0	0	0	3
Northwestern	0-1	0-0	0-0	0-0-0	1	0	0	0	0	0	0+
Saint Louis	DNP										
Idaho State	1-2	1-1	1-2	0-0-0	1	4	0	1	0	0	4
UCF	0-1	0-0	0-0	0-0-0	1	0	0	0	0	0	2
IUPUI	2-5	1-1	0-0	1-0-1	0	5	0	1	0	1	6
Loyola Marymount	t DNP										
UČLA	DNP										
Bucknell	3-5	0-1	6-6	0-0-0	3	12	2	0	0	1	12
Providence	DNP										
Connecticut	0-0	0-0	0-0	0-1-1	1	0	1	0	0	0	1
USF	DNP										
West Virginia	2-3	1-1	0-0	0-0-0	1	5	0	0	0	0	9
Cincinnati	0-0	0-0	0-0	0-1-1	0	0	0	0	0	0	2
Syracuse	DNP										
DePaul	0-0	0-0	0-0	0-1-1	0	0	0	0	0	0	2
Villanova	1-2	0-0	0-0	0-0-0	0	2	1	0	0	1	7
Rutgers	0-1	0-0	0-0	0-0-0	0	0	0	0	0	1	3
Cincinnati											
USF											

Seton Hall St. John's

Louisville

Pittsburgh

Georgetown

Connecticut Marquette

		(Career	Stats vs	. The I	BIG EAST					
Opponent	GP-GS	Min.	FG-A	3PT-A	FT-A	Reb.	A	PF	B	S	Pts.
Cincinnati	1-0	2	0-0	0-0	0-0	1/1.0	0	0	0	0	0/0.0
Connecticut	1-0	1	0-0	0-0	0-0	1/1.0	1	1	0	0	0/0.0
DePaul	1-0	2	0-0	0-0	0-0	1/1.0	0	0	0	0	0/0.0
Georgetown	0-0	0	0-0	0-0	0-0	0/0.0	0	0	0	0	0/0.0
Louisville	0-0	0	0-0	0-0	0-0	0/0.0	0	0	0	0	0/0.0
Marquette	0-0	0	0-0	0-0	0-0	0/0.0	0	0	0	0	0/0.0
Pittsburgh	0-0	0	0-0	0-0	0-0	0/0.0	0	0	0	0	0/0.0
Providence	0-0	0	0-0	0-0	0-0	0/0.0	0	0	0	0	0/0.0
Rutgers	1-0	3	0-1	0-0	0-0	0/0.0	0	0	0	1	0/0.0
St. John's	0-0	0	0-0	0-0	0-0	0/0.0	0	0	0	0	0/0.0
Seton Hall	0-0	0	0-0	0-0	0-0	0/0.0	0	0	0	0	0/0.0
USF	0-0	0	0-0	0-0	0-0	0/0.0	0	0	0	0	0/0.0
Syracuse	0-0	0	0-0	0-0	0-0	0/0.0	0	0	0	0	0/0.0
Villanova	1-0	7	1-2	0-0	0-0	0/0.0	1	0	0	1	2/2.0
West Virginia	a 1-0	9	2-3	1-1	0-0	0/0.0	0	1	0	0	5/5.0

					C	areer	Statisti	cs						
Season	GP-GS	MP	FG-FGA	PCT.	3PT-A	PCT.	FT-FTA	PCT.	REB./AVG.	Α	S	В	PF-D	PTS/AVG.
2009-10	16-0	70	13-29	.448	3-6	.500	8-12	.667	9/0.6	4	8	0	9-0	37/2.3
TOTAL	16-0	70	13-29	.448	3-6	.500	8-12	.667	9/0.6	4	8	0	9-0	37/2.3
				(Career	BIG	EAST S	tatisti	cs					
Season	GP-GS	MP	FG-FGA	PCT.	3PT-A	PCT.	FT-FTA	PCT.	REB./AVG.	Α	S	В	PF-D	PTS/AVG.
2009-10	6-0	24	3-6	.500	1-1	1.000	0-0	.000	3/0.5	2	2	0	2-0	7/1.2
TOTAL	6-0	24	3-6	.500	1-1	1.000	0-0	.000	3/0.5	2	2	0	2-0	7/1.2

nts		eer H 2 vs. B		l, 12/22	2/09	Season	GP-
est Virginia	1-0	9	2-3	1-1	0-0	0/0.0	0
lanova	1-0	7	1-2	0-0	0-0	0/0.0	1
acuse	0-0	0	0-0	0-0	0-0	0/0.0	0
F	0-0	0	0-0	0-0	0-0	0/0.0	0
on Hall	0-0	0	0-0	0-0	0-0	0/0.0	0
John's	0-0	0	0-0	0-0	0-0	0/0.0	0
tgers	1-0	3	0-1	0-0	0-0	0/0.0	0
ovidence	0-0	0	0-0	0-0	0-0	0/0.0	0

Points
Field Goals 3 vs. Bucknell, 12/22/09
FG Att5, twice
FG Pct1.000 vs. Saint Francis, 11/16/09
3-Pt. Field Goals1, three times
3-Pt.FG Att 1, six times
3-Pt. FG Pct1.000, twice
Free Throws 6 vs. Bucknell, 12/22/09
FT Att 6 vs. Bucknell, 12/22/09
FT Pct1.000 vs. Bucknell, 12/22/09
Reb4, vs. Liberty, 11/22/09
Assists
Blocks
Steals2 vs. Liberty, 11/22/09
Minutes
Minutes12, twice



45 • JACK COOLEY 6-9 • 244 • Forward • Fr. **GLENVIEW, ILL. (GLENBROOK SOUTH)**



As a Freshman (2009-10)

• Made collegiate debut vs. North Florida and grabbed two rebounds

- Scored the first two points of his Irish career against Liberty
- Added two points and four rebounds against Kennesaw State
- Totaled two points and two rebounds against IUPUI
- Tallied career-high totals in points (5), rebounds (8), blocks (2) and minutes (11) versus Bucknell

		2	2009-1	10 G	ame	-By-Ga	me	Stati	isti	cs			
	Op	ponent	FG			O-D-R		Pts.	A	то	В	S	Min.
		th Florida	0-1	0-0		1-1-2	1	0	1	0	1	1	9
		nt Francis	0-2	0-0		1-0-1	0	0	0	0	0	0	2
		g Beach State		0-0		0-0-0	0	0	0	0	0	0	1
	Libe		1-4	0-0		2-1-3	2	2	0	0	0	0	9
		nesaw State	1-2	0-0		3-1-4	0	2	0	1	0	0	3
		thwestern	0-0	0-0		1-0-1	0	0	0	0	0	0	0+
		nt Louis	DNP	00	0 0		0	0	Ŭ	0	Ŭ	0	01
		no State	0-1	0-0	0-0	0-0-0	0	0	0	0	0	0	3
	UC		0-0	0-0		0-0-0	0	0	0	0	0	Õ	2
	IUP		0-0	0-0		2-0-2	0	2	0	1	0	0	4
		ola Marymoun											
	UĆ		DNP										
		knell	2-4	0-0	1-2	4-4-8	2	5	0	1	2	0	11
		vidence	DNP										
		necticut	0-0	0-0	0-0	0-0-0	0	0	0	0	0	0	1
	USE		DNP										
		st Virginia	DNP										
		cinnati	DNP										
		acuse	DNP										
		Paul	DNP										
	Vill	anova	0-0	0-0	0-0	0-0-0	0	0	0	0	0	0	3
	Rut	gers	DNP										
		cinnati											
	USF												
	Seto	on Hall											
	St. J	ohn's											
	Lou	isville											
	Pitts	sburgh											
	Geo	orgetown											
	Cor	nnecticut											
	Mai	rquette											
		Caree	r Stati	stice									
	РСТ.		FT-FT		т	REB./AV	G A	S	B	PF-D)	ртс	/AVG.
	.286					21/1.8			3	5-0		11/0	
_	.200 .286		3-8			21/1.8	1	1				11/	
			0-0				•	•	3	0-0		/	
					_								
	(Career BIG	FAST	Stati	istic	s							

		(Career	Stats vs	. The	BIG EAST					
Opponent	GP-GS	Min.	FG-A	3PT-A	FT-A	Reb.	Α	PF	B	S	Pts.
Cincinnati	0-0	0	0-0	0-0	0-0	0/0.0	0	0	0	0	0/0.0
Connecticut	1-0	1	0-0	0-0	0-0	0/0.0	0	0	0	0	0/0.0
DePaul	0-0	0	0-0	0-0	0-0	0/0.0	0	0	0	0	0/0.0
Georgetown	0-0	0	0-0	0-0	0-0	0/0.0	0	0	0	0	0/0.0
Louisville	0-0	0	0-0	0-0	0-0	0/0.0	0	0	0	0	0/0.0
Marquette	0-0	0	0-0	0-0	0-0	0/0.0	0	0	0	0	0/0.0
Pittsburgh	0-0	0	0-0	0-0	0-0	0/0.0	0	0	0	0	0/0.0
Providence	0-0	0	0-0	0-0	0-0	0/0.0	0	0	0	0	0/0.0
Rutgers	0-0	0	0-0	0-0	0-0	0/0.0	0	0	0	0	0/0.0
St. John's	0-0	0	0-0	0-0	0-0	0/0.0	0	0	0	0	0/0.0
Seton Hall	0-0	0	0-0	0-0	0-0	0/0.0	0	0	0	0	0/0.0
USF	0-0	0	0-0	0-0	0-0	0/0.0	0	0	0	0	0/0.0
Syracuse	0-0	0	0-0	0-0	0-0	0/0.0	0	0	0	0	0/0.0
Villanova	1-0	3	0-0	0-0	0-0	0/0.0	0	0	0	0	0/0.0
West Virginia	0-0	0	0-0	0-0	0-0	0/0.0	0	0	0	0	0/0.0

Season GP-GS MP

2009-10 12-0 48

12-0 48 FG-FGA

4-14

4-14

Career Highs

Points5 vs. Bucknell, 12/22/09

Blocks......2 vs. Bucknell, 12/22/09 Steals...... 1 vs. North Florida, 11/14/09 Minutes11 vs. Bucknell, 12/22/09

Field Goals2 vs. Bucknell, 12/22/09

	IUIAL	12-0	40	4-14	.200	U-U	.000			21/1.0				3-0	11/0.9
FG Att4, twice						00		00	107.0		•	-	0	00	
FG Pct500, twice															
3-Pt. Field Goals															
3-Pt.FG Att															
3-Pt. FG Pct					(Career	BIG	EAST S	tatisti	rs.					
Free Throws 2 vs. IUPUI, 12/9/09	Season	GP-GS	MP	FG-FGA							i. A	S	В	PF-D	PTS/AVG.
Free Throws	Season 2009-10	2-0	MP 4	FG-FGA 0-0		3PT-A		FT-FTA	PCT.		i. A 0			PF-D 0-0	PTS/AVG. 0/0.0
Free Throws 2 vs. IUPUI, 12/9/09	Season 2009-10	2-0	MP 4 4		PCT.	3PT-A 0-0	PCT.	FT-FTA 0-0	PCT. .000	REB./AVC	0	0	0		
Free Throws	Season 2009-10	2-0	MP 4 4	0-0	PCT. .000	3PT-A 0-0	PCT. .000	FT-FTA 0-0	PCT. .000	REB./AVC 0/0.0	0	0	0	0-0	0/0.0



25 • TOM KNIGHT 6-9 • 251 • Forward • Fr. DIXFIELD, ME. (DIRIGO)



As a Freshman (2009-10)

- Has not played in a game this season Missed first four games with a sprained ankle

2	2009-	10 Ga	ıme	e-By-Ga	me	Stati	isti	CS		
Opponent	FG			O-D-R					S	Min.
North Florida	DNP-	lnj.								
Saint Francis	DNP-I	nj.								
Long Beach State	DNP-I	nj.								
Liberty	DNP-I	nj.								
Kennesaw State	DNP	,								
Northwestern	DNP									
Saint Louis	DNP									
Idaho State	DNP									
UCF	DNP									
IUPUI	DNP									
Loyola Marymount	DNP									
UĆLA	DNP									
Bucknell	DNP									
Providence	DNP									
Connecticut	DNP									
USF	DNP									
West Virginia	DNP									
Cincinnati	DNP									
Syracuse	DNP									
DePaul	DNP									
Villanova	DNP									
Rutgers	DNP									
Cincinnati										
USF										
Seton Hall										
St. John's										
Louisville										
Pittsburgh										
Georgetown										
Connecticut										
Marquette										
marquette										

		(Career	Stats vs	. The I	BIG EAST					
Opponent	GP-GS	Min.	FG-A	3PT-A	FT-A	Reb.	A	PF	B	S	Pts.
Cincinnati	0-0	0	0-0	0-0	0-0	0/0.0	0	0	0	0	0/0.0
Connecticut	0-0	0	0-0	0-0	0-0	0/0.0	0	0	0	0	0/0.0
DePaul	0-0	0	0-0	0-0	0-0	0/0.0	0	0	0	0	0/0.0
Georgetown	0-0	0	0-0	0-0	0-0	0/0.0	0	0	0	0	0/0.0
Louisville	0-0	0	0-0	0-0	0-0	0/0.0	0	0	0	0	0/0.0
Marquette	0-0	0	0-0	0-0	0-0	0/0.0	0	0	0	0	0/0.0
Pittsburgh	0-0	0	0-0	0-0	0-0	0/0.0	0	0	0	0	0/0.0
Providence	0-0	0	0-0	0-0	0-0	0/0.0	0	0	0	0	0/0.0
Rutgers	0-0	0	0-0	0-0	0-0	0/0.0	0	0	0	0	0/0.0
St. John's	0-0	0	0-0	0-0	0-0	0/0.0	0	0	0	0	0/0.0
Seton Hall	0-0	0	0-0	0-0	0-0	0/0.0	0	0	0	0	0/0.0
USF	0-0	0	0-0	0-0	0-0	0/0.0	0	0	0	0	0/0.0
Syracuse	0-0	0	0-0	0-0	0-0	0/0.0	0	0	0	0	0/0.0
Villanova	0-0	0	0-0	0-0	0-0	0/0.0	0	0	0	0	0/0.0
West Virginia	a 0-0	0	0-0	0-0	0-0	0/0.0	0	0	0	0	0/0.0

Career Statistics

Canaan Higha	I.					C	areer	Statisti	CS					
Career Highs	Season	GP-GS	MP	FG-FGA	PCT.	3PT-A	PCT.	FT-FTA	PCT.	REB./AVG. A	S	В	PF-D	PTS/AVG.
Points	2009-10													
Field Goals	TOTAL													
FG Att	IOIAL													
FG Pct														
3-Pt. Field Goals														
3-Pt.FG Att														
3-Pt. FG Pct														
Free Throws						Career	BIG	EAST S	tatist	ics				
FT Att	6	CDCS	MP	FG-FGA			-			REB./AVG. A	S	R	PF-D	PTS/AVG.
	Season													110/111 01
	Season		/***	10-10/1							0	5		
FT Pct	2009-10					_					5			
FT Pct						_								
FT Pct Reb Assists	2009-10													
FT Pct Reb Assists Blocks	2009-10													
FT Pct Reb Assists	2009-10					_								

2009-10 Game-By-Game Statistics

North Florida Notre Dame	Overall FG-A 27-55 28-50	Pct. .491 .560	3-Point FG-A 7-15 14-25	Pct. .467 .560	FT-A 4-5 16-19	Pct. .800 .842	O-D-Tot. 7-15-22 8-21-29	PF 14 8	A 16 21	TO 12 11	B 1 4	S 6 7	Pts 65 86
Saint Francis	26-54	.481	13-19	.684	7-10	.700	6-15-21	24	16	16	1	7	72
Notre Dame	34-61	.557	12-23	.522	15-22	.682	16-24-40	13	20	13	4	8	95
Long Beach State	26-63	.413	4-15	.267	6-11	.545	12-21-33	15	13	17	0	9	62
Notre Dame	33-57	.579	6-15	.400	10-14	.714	5-27-32	11	19	16	1	8	82
Liberty	25-51	.490	7-18	.389	15-20	.750	7-25-32	22	12	19	3	4	72
Notre Dame	31-65	.477	6-16	.375	23-33	.697	15-23-38	19	15	10	1	14	91
Kennesaw State	24-67	.358	9-28	.321	5-8	.625	11-20-31	22	13	7	1	6	62
Notre Dame	27-59	.458	6-17	.353	20-33	.606	20-33-53	12	19	12	3	2	80
Northwestern	24-56	.429	10-25	.400	14-16	.875	7-29-36	16	17	5	6	6	72
Notre Dame	20-63	.317	7-31	.226	11-15	.733	17-26-43	19	15	7	3	3	58
Saint Louis	21-62	.339	3-17	.176	7-9	.778	15-18-33	18	8	10	1	8	52
Notre Dame	22-44	.500	3-9	.333	17-25	.680	10-27-37	12	14	15	6	5	64
ldaho State	26-51	.510	6-13	.462	12-15	.800	4-19-23	13	16	11	2	3	70
Notre Dame	32-58	.552	6-14	.429	10-16	.625	8-23-31	14	14	7	1	5	80
UCF	29-57	.509	5-13	.385	9-14	.643	8-20-28	22	13	13	1	7	72
Notre Dame	32-58	.552	5-17	.294	21-25	.840	9-23-32	14	19	9	3	7	90
IUPUI	24-61	.393	7-18	.389	15-17	.882	13-19-32	20	10	12	1	7	70
Notre Dame	34-63	.540	10-23	.435	15-23	.652	16-25-41	14	22	10	10	6	93
Loyola Marymount	33-64	.516	6-16	.375	15-20	.750	12-28-40	19	17	8	5	1	87
Notre Dame	29-64	.453	10-22	.455	17-24	.708	11-22-33	14	20	6	1	3	85
UCLA	28-57	.491	9-18	.500	8-12	.667	9-18-27	17	16	11	3	11	73
Notre Dame	30-59	.508	9-17	.529	15-19	.789	13-23-36	11	18	12	0	7	84
Bucknell	25-73	.342	9-26	.346	10-16	.625	14-16-30	16	12	9	2	10	69
Notre Dame	37-61	.607	11-21	.524	16-18	.889	9-37-46	16	28	17	9	3	101
Providence	31-76	.408	7-26	.269	9-13	.692	19-22-41	23	9	11	6	5	78
Notre Dame	31-65	.477	11-22	.500	20-33	.606	20-28-48	13	21	13	4	5	93
Connecticut	30-60	.500	3-12	.250	19-23	.826	12-30-42	13	22	13	11	6	82
Notre Dame	28-70	.400	8-22	.364	6-8	.750	14-21-35	20	17	12	1	8	70
∪SF	27-51	.529	5-13	.385	14-17	.824	8-22-30	14	9	11	8	6	73
Notre Dame	25-61	.410	7-16	.438	17-20	.850	16-18-34	14	14	9	2	3	74
West Virginia	27-72	.375	12-37	.324	2-4	.500	19-20-39	19	19	5	1	5	68
Notre Dame	23-43	.535	7-13	.538	17-24	.708	4-28-32	13	21	9	2	2	70
Cincinnati	21-65	.323	5-21	.238	13-18	.722	18-32-50	17	7	8	0	2	60
Notre Dame	22-54	.407	5-17	.294	9-19	.474	4-27-31	15	10	5	2	5	58
Syracuse	26-53	.491	8-17	.471	24-31	.774	13-25-38	14	19	11	5	5	84
Notre Dame	26-67	.388	8-30	.267	11-13	.846	16-19-35	23	22	11	1	4	71
DePaul	31-68	.456	10-26	.385	5-8	.625	10-25-35	25	14	5	5	2	77
Notre Dame	26-59	.441	7-18	.389	28-37	.757	13-29-42	11	22	2	2	2	87
Villanova Notre Dame 2009-10 Notre Dan	29-60 23-51	.483 .451	10-24 7-22	.417 .318	22-28 19-30	.786 .633	16-21-37 14-19-33	23 22	20 18	11 14	2 6	7 6	90 72

2009-10 Notre Dame Men's Basketball

2009-10 Game-By-Game Statistics

	Overall		3-Point										
	FG-A	Pct.	FG-A	Pct.	FT-A	Pct.	O-D-Tot.	PF	Α	TO	В	S	Pts
Rutgers	24-60	.400	8-22	.364	18-26	.692	15-31-46	11	10	12	8	5	74
Notre Dame	28-68	.412	8-19	.421	9-10	.900	10-27-37	20	15	7	1	9	73

2009-10 Box Scores

Game 1

Notre Dame 86, North Florida 65 November 14, 2009 Purcell Pavilion at the Joyce Center - Notre Dame, Ind.

North Florida	FG-A	3-FG-A		REB	PF	ТР	Α	то	BK	ST	MIN	
Andy Diaz	5-10	0-0	0-0	2-0-2	4	10	3	1	0	1	21	
David Jeune	3-5	0-1	0-0	0-2-2	1	6	1	1	0	0	19	
Brad Haugabrook	2-5	0-0	0-0	1-3-4	0	4	0	2	0	0	21	
Jeron Granberry	5-9	2-3	1-1	0-0-0	1	13	3	2 2 1	0	0	25	
Stan Januska 🥤	5-6	4-5	0-0	0-2-2	4	14	3		0	0	17	
William Wilson	3-4	1-1	0-0	1-2-3	0	7	3	0	0	5	26	
Matt Sauey	1-3	0-0	3-4	0-1-1	3	5	0 3 3 2 0	1	1	0	14	
Eni Cuka ′	0-6	0-4	0-0	0-1-1	1	0	0	1	0	0	16	
Germaine Sparks	1-3	0-0	0-0	0-1-1	0	2	1	0	0	0	17	
Zach Riggins	1-3	0-1	0-0	0-0-0	0	2 2	0	1	0	0	16	
Kyle Groothius	1-1	0-0	0-0	1-2-3	0	2	0	0	0	0	8	
Téam				2-1-3				2				
TOTALS	27-55	7-15	4-5	7-15-22	14	65	15	12	1	6	200	
FG%: 1st Half 7-24	1, .292;	2nd Ha	lf 20-	31, .645; 0	Game	e.491	; 3-	PT%	5: 1st	: Ha	ılf 2-7,	.286;
2nd Half 5-8, .625	; Game	e .467; F	T%: 1	st Half 0-0), .00	; 2nd	Ha	lf 4-5	5, .8	00;	Game	.800;
Deadball: 1.												
Notre Dame	FG-A	3-FG-A	FT-A	REB	PF	ТР	А	то	BK	ST	MIN	
Tyrone Nash	1-2	0-0	2-4	0-3-3	2	4	1	1	1	3	24	
Luke Harangody	5-13	0-3	9-9	1-6-7	0	19	4	0	2	0	26	
Tory Jackson	3-4	3-4	0-0	1-1-2	0	9	7	1	2 0	Ō	27	
Jonathan Peoples	4-7	3-5	0-0	1-2-3	Ō	11	3	2	0	1	30	
Ben Hansbrough	5-6	5-5	4-4	0-2-2	Ō	19	4	2 2	0	1	31	
Tom Kopko	0-0	0-0	0-0	0-0-0	0	0	0	1	0	0	2	
Tim Abromaitis	5-6	3-4	0-0	2-2-4	1	13	0	0	0	Ō	21	

0-0 0-0 1-2 0-0 0-0 0-0 2-2-4 0-0-0 2-0-2 0-1-1 0-0-0 1-1-2 0-3-3 2 5 4 0 0 1 0 1 0 0 3 1 0 0 0 0 1 4 9 15 2 9 0-1 0-0 0-3 0-0 0-0 Mike Broghammer Carleton Scott 2-3 2-6 0-0 0-1 1 2 0 0 0 0 1 Tim Andree Jack Cooley 0 ŏ ò 1
 0-3-3
 0-3-3

 TOTALS
 28-50
 14-25
 16-19
 8-21-29
 8
 86
 21
 11
 4
 7
 200

 FG%:
 1st Half
 14-23
 .609; 2nd Half
 14-27, .519; Game .560; 3-PT%:
 1st Half
 8-13, .615; 2nd Half
 6-12, .500; Game .560; FT%:
 1st Half
 11-13, .846; 2nd Half
 5-6, .833; Game .842; Deadball:
 2.

 CORE
 VEPLOC
 CORE
 VEPLOC
 2.
 2.
 2.
 2.
 2.
 2.
 2.
 2.
 2.
 2.
 2.
 2.
 2.
 2.
 2.
 2.
 2.
 2.
 2.
 2.
 2.
 2.
 2.
 2.
 2.
 2.
 2.
 2.
 2.
 2.
 2.
 2.
 2.
 2.
 2.
 2.
 2.
 2.
 2.
 2.
 2.
 2.
 2.
 2.
 2.
 2.
 2.
 2.
 2.
 2.
 2.
 2.
 2.
 2.
 2.
 2.
 2.
 2.
 2.
 <t SCORE BY PERIODS 2 F North Florida Notre Dame 16 47 49 65 86

39

loev Brooks

 A7
 39
 86

 OFFICIALS: Mike Stuart, Brent Hampton, Todd Williams
 TECHNICALS: North Florida - None. Notre Dame - None

 ATTENDANCE: 8,048
 Notes: Notre Dame improved to 2-0 versus North Florida and 7-0 versus teams from the Atlantic Sun Conference ... The Irish improved to 87-18 (829) all-time in season openers and 36-6 (.857) at Purcell Pavilion at the Joyce Center ... Notre Dame is 10-0 in season openers under Mike Brey ... Ben Hansbrough tied a Purcell Pavilion record as he went 5-5 from three-point range en route to a 19-point performance in his Notre Dame debut ... Tim Abromatits scored a career-high 13 points and registered double figures for the first time in his career ... Luke Harangody scored in double figures for the 87th time in his career assist list with 516.

Game 2 Notre Dame 95, Saint Francis (PA) 72 November 16, 2009 Purcell Pavilion 24

Pur	cell	Pavi	lion	at	the	Joyce	Cent	er -	N	otre	Ľ	Dame,	Ind	I.
-----	------	------	------	----	-----	-------	------	------	---	------	---	-------	-----	----

Saint Francis	FG-A	3-FG-A	FT-A	REB	PF	TP	Α	то	BK	ST	MIN
Cedric Latimer	5-7	1-3	1-1	2-0-2	5	12	2	4	0	0	18
Kurt Hoffman	0-1	0-0	2-2	1-3-4	3	2	2	4	0	1	22
Devin Sweeney	6-13	2-2	2-5	0-4-4	4	16	2	4	1	1	30
Chris Johnson '	0-4	0-0	0-0	0-1-1	1	0	6	0	0	2	18
Sorena Orandi	2-4	2-3	2-2	0-1-1	0	8	1	0	0	1	18
Chris McFarland	0-0	0-0	0-0	0-0-0	0	0	0	0	0	0	1
Austin Fowler	1-2	1-1	0-0	0-0-0	0	3	1	0	0	2	10
Umar Shannon	7-11	4-6	0-0	0-0-0	1	18	0	0	0	0	25
Anthony Ervin	4-8	2-3	0-0	0-0-0	2	10	1	1	0	0	22
Tony Peters	0-1	0-0	0-0	1-1-2	3	0	0	0	0	0	13
Will Felder	1-3	1-1	0-0	1-3-4	5	3	1	3	0	0	21
Ron Johnson	0-0	0-0	0-0	0-1-1	0	0	0	0	0	0	2
Team				1-1-2				2			

 Image: Constraint of the system
 Image: Constand of the system
 Image: Constando

Notre Dame	FG-A	3-FG-A	FT-A	REB	PF	TP	Α	то	BK	ST	MIN
Tyrone Nash	5-6	0-0	1-1	2-1-3	4	11	0	3	0	1	18
Luke Harangody	8-17	3-6	8-11	3-6-9	3	27	2	4	2	0	36
Tory Jackson	4-8	1-3	0-0	3-4-7	1	9	9	1	0	3	37
Jonathan Peoples	2-4	0-1	0-0	1-0-1	1	4	0	1	1	3	24
Ben Hansbrough	5-10	4-6	4-8	2-2-4	1	18	7	1	0	0	36
Tim Abromaitis	6-10	3-6	2-2	2-3-5	2	17	2	1	1	0	27
Joey Brooks	1-1	0-0	0-0	0-0-0	0	2	0	0	0	0	2
Mike Broghammer	1-1	0-0	0-0	0-0-0	0	2	0	0	0	0	2
Carleton Scott	2-2	1-1	0-0	0-4-4	1	5	0	1	0	1	16
Jack Cooley	0-2	0-0	0-0	1-0-1	0	0	0	0	0	0	2
Team (2-4-6							
TOTALS	34-61	12-23	15-22	16-24-40	13	95	20	13	4	8	200
FG%: 1st Half 14-2											
.538; 2nd Half 5-10		; Game	.522;	FT%: 1st F	lalf 1	0-13	, .76	59; 2	nd F	Half	5-9, .556;
Game .682; Deadb											
SCORE BY PERIOE	DS		1	2			F				
Saint Francis			38	3/	1		72				

 Saint Francis
 38
 34
 72

 Notre Dame
 45
 50
 95

 OFFICIALS: Ed Corbett, Chris Beaver, Evon Burroughs
 TECHNICALS: Saint Francis - None. Notre Dame - None

 ATTENDANCE: 7,512
 Notes: With the victory, Notre Dame now leads the all-time series 11-0 ...The Irish improved to 23-0 all-time versus teams from the Northeast Conference ... Notre Dame extended it non-conference win streak to 39 games ... Luke Harangody moved into seventh on the all-time career scoring list with 1,869 career points ... Tim Abromaitis registered his second consecutive double-figure outing (first time in his career) ... Tyrone Nash's 11 points marked a career high and was the second time in his career in double figures.
 figures.

2009-10 Notre Dame Men's Basketball

Game 3

Notre Dame 82, Long Beach State 62 November 19, 2009 Purcell Pavilion at the Joyce Center - Notre Dame, Ind.

r urcen ruvnion ut	une joy	ce cent		oure Dunie	.,						
Long Beach State	FG-A	3-FG-A	FT-A	REB	PF	TP	Α	TO	BK	ST	MIN
Eugene Phelps	4-9	0-0	1-2	10-8-18	4	9	2	5	0	0	36
T.J. Robinson	7-10	0-0	2-4	0-6-6	2	16	0 5 3 1	2 4	0	0	32
Larry Anderson	9-15	1-2	1-3	1-3-4	1	20	5		0	3	37
Casper Ware	2-10	0-0	2-2	0-2-2	3	6	3	3	0	1	36
Stephan Gilling	0-4	0-3	0-0	0-0-0	4	0		0	0	0	15
Greg Plater	4-13	3-10	0-0	0-0-0	1	11	1	2	0	4	30
Arturas Lazdauskas		0-0	0-0	1-1-2	0	0	1	0	0	0	9 2 1
Lin Chang	0-0	0-0	0-0	0-1-1	0	0	0	0	0	0	2
Jerramy King	0-0	0-0	0-0	0-0-0	0	0	0	0	0	1	
Kyle Richardson	0-0	0-0	0-0	0-0-0	0	0	0	1	0	0	1
Andrew Fleming	0-0	0-0	0-0	0-0-0	0	0	0	0	0	0	1
Team				0-0-0							
TOTALS		4-15		12-21-33		62		17	0	9	200
FG%: 1st Half 15-3											
.429; 2nd Half 1-8		Game .2	267; F	T%: 1st Ha	alf 2-	-3, .6	67;2	2nd I	Half	4-8	, .500
Game .545; Deadb	oall: 3.										
Notre Dame	FG-A	3-FG-A	FT-A	REB	PF	ТР	А	то	BK	ST	MIN
Tyrone Nash	2-3	0-0	2-3	0-3-3	3	6			0	1	27
Luke Harangody	13-23	0-0	3-3	1-11-12	0	29	2 2 4	2 5 3		0	37
Tory Jackson	4-11	1-4	4-6	1-3-4	2	13	4	3	0 1	3	36
Jonathan Peoples	4-7	1-3	1-2	2-2-4	0	10	2	2	Ó	0	34
Ben Hansbrough	5-6	1-2	0-0	0-3-3	2	11	3 7	2	ŏ	2	34
Tim Abromaitis	4-5	3-3	0-0	1-3-4	2	11	1	1	ŏ	0	22
Joey Brooks	0-0	0-0	0-0	0-0-0	0	0	Ó	1	0	1	1
Mike Broghammer	0-0	0-0	0-0	0-0-0	ő	ő	ŏ	ò	ŏ	Ó	1
Carleton Scott	1-2	0-0	0-0	0-0-0	2	2	0	1	0	1	7

 June cooley
 0-0
 0-0
 0-0-0
 0
 0
 0
 0
 0
 0
 0
 0
 0
 0
 0
 0
 0
 0
 0
 0
 0
 0
 0
 0
 0
 0
 0
 0
 0
 0
 0
 0
 0
 0
 0
 0
 0
 0
 0
 0
 0
 0
 0
 0
 0
 0
 0
 0
 0
 0
 0
 0
 0
 0
 0
 0
 0
 0
 0
 0
 0
 0
 0
 0
 0
 0
 0
 0
 0
 0
 0
 0
 0
 0
 0
 0
 0
 0
 0
 0
 0
 0
 0
 0
 0
 0
 0
 0
 0
 0
 0
 0
 0
 0
 0
 0
 0
 0
 0
 0
 0
 0
 0
 0
 0
 0

SCORE BY PERIODS	1	2	F
Long Beach State	35	27	62
Notre Dame	37	45	82
OFFICIALS: Jim Burr, J.D. Collin	ns, Mike Ro	berts	

OFFICIALS: Jim Burr, J.D. Collins, Mike Roberts **TECHNICALS:** Long Beach State - None. Notre Dame - None **ATTENDANCE:** 7,876 **Notes:** This was the first-ever meeting between the Irish and Long Beach State ... Notre Dame extended its home streak against non-conference opponents to 40 games Notre Dame improved to 4-0 versus teams from the Big West Conference ... Luke Harangody moved into fourth on the all-time career field goals made list with 718 Harangody also notched his 48th career game with 20-plus points Tory Jackson moved into fourth on the all-time career assist list with 529 Tyrone Nash's 27 minutes of playing time marked a personal best.

Game 4 Notre Dame 91, Liberty 72 November 22, 2009

Purcell Pavilion at the Joyce Center - Notre Dame, Ind.

	-										
Liberty	FG-A	3-FG-A		REB	PF	TP	Α	TO	BK		MIN
Patrick Konan	4-4	0-0	2-4	3-2-5	5	10	0	1	0	1	22
Carter McMasters	2-9	1-3	5-6	2-5-7	4	10	2 0	0	1	0	30 21
Kyle Ohman	5-12	3-6	0-0	0-5-5	4 3 3	13		6	0	1	21
David Minaya	4-6	1-3	2-3	0-0-0		11	0	3	0	1	25
Jesse Sanders	2-3 1-3	0-0	0-0	0-6-6	1	4	8	4	0	1	36
Chris Perez		0-0	2-2	1-1-2	0	4	0	2	1	0	12
Johnny Stephene James Spencer Evan Gordan	0-0	0-0	0-0	0-0-0	0	0	0	1	0	0	7
James Spencer	0-0	0-0	0-0	0-1-1	0	0	0	0	0	0	1
Evan Gordan	5-10	2-5	0-0	0-3-3	0	12	2 0	2 0	0	0	26
Jeremy Anderson	0-1	0-1	2-3	0-1-1	4	2 6	0		1	0	13
Antwan Burrus	2-3	0-0	2-2	0-1-1	2		0	0	0	0	4 3
Bill Weaver	0-0	0-0	0-0	0-0-0	0	0	0	0	0	0	3
Team			4 = 00	1-0-1	~~	-	40	4.0	~		000
TOTALS	25-51	7-18	15-20	7-25-32	22	72	12	19	_3_	4	200
FG%: 1st Half 14-2 .545; 2nd Half 1-7	2/,.519	f; 2nd ⊢	lalt I	-24, .458;	Gan	<u>1e .4</u>	90; ±	-PT	%: [st F	lalf 6-11,
.545; 2nd Half 1-7	, .143;	Game .:	389; F	1%: Ist Ha	alf 5-	/,./	14; 2	ina i	Half	10-	13, ./69;
Game .750; Deadb	ball: 1.										
Notre Dame	FG-A	3-FG-A	FT-A	REB	PF	ТР	А	то	BK	ST	MIN
Tyrone Nash	4-7	0-0	4-8	1-1-2		12	1	2	1	0	17
Luke Harangody	10-14		10-10	3-6-9	3 2 1	32	1	0	Ò	ž	28
Tory Jackson	3-8	0-1	3-6	0-4-4	ĩ	9		ž	ŏ	3	32
Jonathan Peoples	3-6	1-3	1-2	Ŭ-1-1	1	8	3	2 1	ŏ	2	29
Ben Hansbrough	1-4	1-3	3-3	0-2-2		6	4 3 2 0 2 0	2	Õ	2 3 2 1	21
Tom Kopko	1-1	0-0	0-0	0-0-0	3 0 3	6 2	ō	2 0 2 1	Õ	Ò	2
Tom Kopko Tim Abromaitis	4-6	2-3	2-2	0-2-2	3	12	2	2	0		20
Joey Brooks	2-4	0-1	0-2	3-1-4	0	4	0	1	0	2	12
Mike Broghammer	0-5	0-1	0-0	2-1-3	2	0	0	0	0	1	11
Carleton Scott	2-5	0-2	0-0	3-3-6	2 2 0 2	4	0 2 0	Ō	0	1 2 1 2	17
Tim Andree	0-1	0-0	0-0	0-0-0	0	0 2	0	0	0	0	2 9
Jack Cooley	1-4	0-0	0-0	2-1-3	2	2	Ō	Ō	Ō	Ō	9
Team (1-1-2							

 Tealling
 1-1-2

 TOTALS
 31-65
 6-16
 23-33
 15-23-38
 19
 91
 15
 10
 1
 14
 200

 FG%:
 1st Half
 12-23, .522;
 2nd Half
 19-42, .452;
 Game .477;
 3-PT%:
 1st Half
 5-10, .500;
 2nd Half
 1-42, .452;
 Game .477;
 3-PT%:
 1st Half
 5-10, .500;
 2nd Half
 1-42, .452;
 Game .477;
 3-PT%:
 1st Half
 5-10, .500;
 2nd Half
 5-9, .556;
 Game .697;
 Deadball:
 4.
 SCORE BY PERIODS
 1
 2
 F

SCORE BY PERIODS	1	2	r
Liberty	39	33	72
Notre Dame	47	44	91
OFFICIALS: Tim Kelly, Tim Co	rner, Jerry He	ater	

OFHCIALS: Iim Kelly, Iim Corner, Jerry Heater TECHNICALS: Liberty - Konan, Patrick Notre Dame - None ATTENDANCE: 7,682 Notes: Notre Dame is 4-0 for the second consecutive year ... With the win over Liberty, the Irish have now won 41 straight games against non-conference foes ... Luke Harangody topped the 30-point mark in his career for the 10th time ... Notre Dame is now 3-1 versus teams from the Big South Conference ... This is the first time that an Irish team has opened the season scoring 80-plus points since the 1978-79 campaign ... Harangody was the 13th player in Notre Dame history to shoot 1.000 from the free-throw line in a single game (minimum 10 attempts) ... Tyrone Nash's 12 points marked a career high ... Carleton Scott six rebounds were a career best.

2009-10 Box Scores

Game 5

Notre Dame 80, Kennesaw State 62 November 24, 2009 Purcell Pavilion at the Joyce Center - Notre Dame, Ind.

Kennesaw State	FG-A	3-FG-A	FT-A	REB	PF	TP	Α	TO	BK		MIN
Markeith Cumming		0-4	2-3	1-0-1	4	12	3	1	0	2	30
Matt Heramb	4-8	2-4	0-0	2-1-3	4	10	0	1	1	0	24
Jon-Michael Nickerson		0-1	1-3	2-7-9	2	7	3	2	0	1	31
Kurtis Woods	6-15	4-9	2-2	1-3-4	0	18	1	1	0	0	36
Kelvin McConnell	1-4	1-3	0-0	0-0-0	3	3	4	0	0	2	28
Spencer Dixon	2-5	1-3	0-0	0-0-0	0	5 2	0	0	0	0	12
LaDaris Dreen	1-3	0-0	0-0	1-6-7	5	2	0	1	0	0	15
Cortez Irby	0-2	0-2	0-0	1-1-2	1	0	0	0	0	0	5
Artie Marine	0-0	0-0	0-0	0-0-0	0	0	0	0	0	0	0+
Jonathan Whipple	2-4	1-2	0-0	1-1-2	2	5	2	1	0	1	19
Team TOTALS	24-67	9-28	- 0	2-1-3 11-20-31	22	63	13	7	1	c	200
FG%: 1st Half 10-3											
.286; 2nd Half 5-1											
Game .625; Deadb		, Game	.321,	11/0.1501	Idii ()-1, .	000,	Znu	IId	11-5-	7,.714,
Game .025, Deau	an. ∠.										
Notre Dame	FG-A	3-FG-A	FT-A	REB	PF	ТР	Α	то	BK	ST	MIN
Tyrone Nash	0-3	0-0	3-4	1-3-4	1	3	3	0	1	0	18
Luke Harangody	11-22	0-3	7-8	5-10-15	3	29	4	3	0	0	35
Tory Jackson	3-7	1-3	1-3	1-4-5	1	8	5	0	1	0	37
Jonathan Peoples	3-5	2-3	0-2	0-3-3	3	8	1	5	0	1	25
Ben Hansbrough	1-3	1-2	2-4	0-2-2	2	5	4	0	0	0	30
Tom Kopko	0-1	0-1	0-0	0-0-0	0	0	0	0	0	0	1
Tim Abromaitis	5-9	2-5	2-2	1-1-2	2	14	0	1	0	0	19
Joey Brooks	0-2	0-0	1-2	1-0-1	0	1	0	0	0	0	3
Mike Broghammer		0-0	1-2	1-0-1	0	1	0	0	0	0	5
Carleton Scott	2-3	0-0	3-4	6-5-11	0	7	2	2	1	1	22
Tim Andree	1-1	0-0	0-0	1-1-2	0	2	0	0	0	0	2
Jack Cooley	1-2	0-0	0-2	3-1-4	0	2	0	1	0	0	3
Team				0-2-2		~ ~				~	
	27-59			20-33-53				12	3		200
FG%: 1st Half 11-2											
.300; 2nd Half 3-7,		Game .:	353; F	1%: 1st Ha	air 8-	15,	533;	2na	на	IT I 4	2-18, .667;
Game .606; Deadb SCORE BY PERIOE			1	2			F				
Kennesaw State	13		24	238	2		г 62				
Notre Dame			33	47			80				
OFFICIALS: J.D. Co	lline F	Roh Test					00				
TECHNICALS: Ken	nosaw	State - T	FAM	Notro Da	mo -	Non	0				
ATTENDANCE 7.0		Jule - I	L/ UVI.	noue Da		14011	C				

ATTENDANCE: 7,015 ATTENDANCE: 7,015 Notes: Luke Harangody became the fifth player in school history to reach 1,000 rebounds ... Harangody recorded his 50th career outing with 20-plus points ... Notre Dame played its second Atlantic Sun Conference opponent and improved to 8-0 all-time versus those teams ... The Irish have scored 80-plus points in the first five games of the season for the first time since 1978-79 ... Notre Dame has made at least five three-pointers in 20 consecutive games ... Carleton Scott matched his career-high with seven points and established a personal best with 11 rebounds.

Game 6

Northwestern 72, Notre Dame 58 November 27, 2009 Purcell Pavilion at the Joyce Center - Notre Dame, Ind.

Northwestern	FG-A	3-FG-A	FT-A	REB	PF	ТР	Α	то	BK	ST	MIN
Drew Crawford	0-1	0-1	0-0	1-1-2	3	0	2	1	0	1	20
John Shurna	9-18	3-5	4-4	3-6-8	2	25	4	2	2	1	38
Kyle Rowley	0-3	0-0	0-0	0-1-1	2	0	0	0	0	0	12
Michael Thompson	6-14	2-6	6-6	0-3-3	1	20	1	0	0	0	40
Jeremy Nash	2-7	2-6	0-0	1-5-6	5	6	5	0	1	2	39
Luka Mirkovic	3-5	0-0	2-4	1-4-5	0	8	3	1	3	0	28
Ivan Peljusic	0-0	0-0	0-0	0-1-1	0	0	0	0	0	0	3
Alex Marcotullio	4-8	3-7	2-2	0-3-3	3	13	2	0	0	2	20
Team				2-5-7							

 TOTALS
 24-56
 10-25
 14-16
 7-29-36
 16
 72
 17
 5
 6
 6
 200

 FG%:
 1st Half
 12-31, .387; 2nd Half
 12-25, .480; Game .429; 3-PT%:
 1st Half
 4-13, .308; 2nd Half
 12-14, .857; .308; Game .875; Deadball: 1.

FG-A	3-FG-A	FT-A	REB	PF	ТР	А	то	BK	ST	MIN
1-2	0-0	0-2	1-4-5	3	2	1	2	1	0	15
7-19	0-6	7-9	1-8-9	4	21	0	0	1	1	39
0-4	0-2	0-0	1-1-2	1	0	3	2	0	0	15
1-10	0-7	2-2	0-4-4	4	4	5	1	0	0	38
4-9	3-5	0-0	1-1-2	2	11	4	0	0	1	40-
5-13	3-9	0-0	4-1-5	4	13	1	1	0	0	27
0-1	0-0	0-0	0-0-0	1	0	0	0	0	0	0+
0-0	0-0	0-0	0-0-0	0	0	0	1	0	0	0+
2-5	1-2	2-2	4-4-8	0	7	1	0	1	1	26
0-0	0-0	0-0	1-0-1	0	0	0	0	0	0	0+
0-0	0-0	0-0	0-0-0	0	0	0	0	0	0	0+
			4-3-7							
20-63	7-31	11-15	17-26-43	19	58	15	7	3	3	200
8, .357	7; 2nd ⊦	lalf 10	-35, .286;	Gan	ne .3	17; 3	S-PT	%: 1	st ⊦	lalf 4-11,
0, .150	; Game	.226;	FT%: 1st F	Half 3	3-6, .	500;	2nd	Ha	f 8-	9, .889;
all: 1.										
)S		1	2			F				
		30	42	2		72				
	1-2 7-19 0-4 1-10 4-9 5-13 0-1 0-0 2-5 0-0 0-0 20-63 (8, .35; 2), .150 vall: 1.	1-2 0-0 7-19 0-6 0-4 0-2 1-10 0-7 4-9 3-5 5-13 3-9 0-1 0-0 0-0 0-0 2-5 1-2 0-0 0-0 0-0 0-0 0-0 0-0 0-0 0-0 0-0 0-0 0-0 0-0 0-0 0-0 0-0 0-0 0-0 0-0 0-0 0-0 0-0 0-0 0-0 0-0 0-0 0-0 0-1 0-0 0-2 5.7 128, 357; 2nd H 0, 150; Game rail: 1.	$\begin{array}{cccccccccccccccccccccccccccccccccccc$	1-2 0-0 0-2 1-4-5 7-19 0-6 7-9 1-8-9 0-4 0-2 0-0 1-12 1-10 0-7 2-2 0-4.4 4-9 3-5 0-0 1-1-2 5-13 3-9 0-0 4-1-5 0-1 0-0 0-0 0-00 0-0 0-0 0-0 0-00 2-5 1-2 2-2 4-4-8 0-0 0-0 0-0 1-0-1 0-0 0-0 0-0 0-0 0-0 0-0 0-0 0-0 0-0 0-0 0-0 0-0 0-0 0-0 0-0 0-0 0-0 0-0 0-0 0-0 0-0 0-0 0-0 0-0 0-0 0-0 0-0 0-0 0-0 0-0 0-0 0-0 0-0 0-0 0-0 0-0 0-0 0-0 0-0 0-0	$\begin{array}{cccccccccccccccccccccccccccccccccccc$	$\begin{array}{cccccccccccccccccccccccccccccccccccc$	1-2 0-0 0-2 1-4-5 3 2 1 7-19 0-6 7-9 1-8-9 4 21 0 0-4 0-2 0-0 1-12 1 0 3 1-10 0-7 2-2 0-4-4 4 4 5 4-9 3-5 0-0 1-1-2 2 11 4 5-13 3-9 0-0 4-1-5 4 13 1 0-1 0-0 0-0 0-0-0 1 0 0 0-0 0-0 0-0-0 1 0 0 0 0-0 0-0 0-0 0-0 0 0 0 0 0-0 0-0 0-0 0-0 0 0 0 0 0 0-0 0-0 0-0 0-0 0 0 0 0 0 0 0 0 0 0 0 0 0 0 <	$\begin{array}{cccccccccccccccccccccccccccccccccccc$	$\begin{array}{cccccccccccccccccccccccccccccccccccc$	$\begin{array}{cccccccccccccccccccccccccccccccccccc$

Notre Dame 27 31 OFFICIALS: Ray Natili, Alan Spainhour, Ron Tyburski TECHNICALS: Northwestern - None. Notre Dame - None 58

ATTENDANCE: 3,308

All IENDANCE: 3,308 Notes: Notre Dame won its fifth straight over the Billikins in the first meeting between the two schools since 2004 ... Tyrone Nash grabbed a season-high 10 rebounds (second time in his career with 10-plus boards) ... Notre Dame had more turnovers than assists fro the first time his season ... The Irish outrebounded an opponent for the sixth time in seven games ... Ben Hansbrough netted double figures for the fourth time in seven con-tests ... Jonathan Peoples matched his career-high with six rebounds ... Tim Abromaitis scored in double figures for the saventh terainbt rame. scored in double figures for the seventh straight game.

Game 7

Notre Dame 64, Saint Louis 52 November 28, 2009 UIC Pavilion - Chicago, III.

Notre Dame FG-A 3-FG-A FT-A REB PF TP A TO BK ST MIN													
Notre Dame	FG-A	3-FG-A	FT-A	REB	PF	ТР	Α	то		ST	MIN		
Tyrone Nash	1-2	0-0	4-8	3-7-10	4	6	1	2	2	0	26		
Luke Harangody	8-16	1-2	1-3	4-5-9	4	18	3	4	0	2	35		
Jonathan Peoples	2-3	1-2	0-0	0-6-6	2	5	2 5 2	0	0	0	29		
Ben Hansbrough	6-9	0-0	2-2	2-1-3	1	14	5	4	0	2	36		
Tory Jackson	1-5	0-1	5-7	0-2-2	0	7		3	1	1	35		
Tim Abromaitis	3-6	1-3	5-5	0-4-4	0	12	0	0	1	0	25		
Carleton Scott	1-3	0-1	0-0	0-2-2	1	2	1	2	2	0	14		
Team				1-0-1									
TOTALS	22-44	3-9	17-25	10-27-37	12	64	14	15	6	5	200		
FG%: 1st Half 10-2	23, .435	5; 2nd F	Half 12	-21, .571;	Gan	ne .50	DO; 3	B-PT	%: 1	st ⊢	lalf 1-4,		
.250; 2nd Half 2-5	, .400;	Game	333; F	T%: 1st Ha	alf 6-	8, .7	50; 2	2nd F	Half	11-	17, .647;		
Game .680; Dead													
Saint Louis	FG-A	3-FG-A		REB	PF	TP	A	TO	BK	ST			
Brian Conklin	5-11	0-0	0-0	2-3-5	2	10	1	1	0	0	32		
Willie Reed	7-19	0-0	6-8	9-6-15	2	20	0	1	0	3	32		
Christian Salecich	0-6	0-4	0-0	0-0-0	3	0	0	0	1	1	28		
Kyle Cassity	0-5	0-4	0-0	0-0-0	0	0	2 3	1	0	0	22		
Kwamain Mitchell		1-6	1-1	0-1-1	3	14	3	4	0	1	33		
Justin Jordan	1-2	1-2	0-0	0-1-1	1	3	1	1	0	2	13		
Femi John	1-2	1-1	0-0	0-1-1	5	3	0	1	0	1	19		
Jon Smith	1-1	0-0	0-0	1-1-2	0	2	1	0	0	0	5		
Jeff Reid	0-0	0-0	0-0	0-0-0	1	0	0	0	0	0	4		
Cory Remekun	0-2	0-0	0-0	0-1-1	1	0	0	1	0	0	12		
Team				3-4-7									
TOTALS	21-62	3-17	7-9	15-18-33	18	25	8	10	1	8	200		
FG%: 1st Half 10-3	33, .303	3; 2nd F	Half 11	-29, .379;	Gan	ne .33	39; 3	B-PT	%: 1	st ⊢	lalf 1-8,		
.125; 2nd Half 2-9													
Game .778; Dead			,				,				. ,		
SCORE BY PERIOI			1	2			F						
Notre Dame			27	37	7		64						
Saint Louis			24	28	3		52						

OFFICIALS: Bernard Clinton, Tony Dawkins, Freddie Williams **TECHNICALS:** Notre Dame - None. Saint Louis - Kwamain Mitchell **ATTENDANCE:** 3,308

ATTENDANCE: 3,308 Notes: Notre Dame won its fifth straight over the Billikins in the first meeting between the two schools since 2004 ... Tyrone Nash grabbed a season-high 10 rebounds (second time in his career with 10-plus boards) ... Notre Dame had more turnovers than assists for the first time his season ... The Irish outrebounded an opponent for the sixth time in seven games ... Ben Hansbrough netted double figures for the fourth time in seven con-tests ... Jonathan Peoples matched his career-high with six rebounds ... Tim Abromaitis scored in double figures for the seventh straight game.

Game 8

Notre Dame 80, Idaho State 70 December 1, 2009 Purcell Pavilion at the Joyce Center - Notre Dame, Ind.

Idaho State	FG-A	3-FG-A	FT-A	REB	PF	ТР	Α	то	BK	ST	MIN
Demetrius Monroe	8-9	0-0	2-2	1-3-4	2	18	1	1	2	1	34
Deividas Busma	0-1	0-0	0-0	0-1-1	0	0	0	2	0	0	12
Amorrow Morgan	2-9	0-2	3-4	0-3-3	2	7	2	1	0	0	27
Broderick Gilchrest	5-8	1-3	1-1	0-3-3	3	12	5	5	0	0	37
Donnie Carson	1-6	0-1	0-0	1-4-5	1	2	2	1	0	0	21
Rolando Little	3-6	0-0	3-4	2-1-3	1	9	1	1	0	0	24
Mike Lacey	0-0	0-0	2-2	0-0-0	0	2	0	0	0	0	4
Todd Starks	1-1	1-1	0-0	0-1-1	0	3	1	0	0	0	1
Sherrod Baldwin	0-1	0-0	1-2	0-0-0	0	1	1	0	0	1	7
Austin Kilpatrick	4-7	4-6	0-0	0-2-2	2	12	3	0	0	0	24
Chron Tatum	2-3	0-0	0-0	0-0-0	2	4	0	0	0	1	9
Team				0-1-1							
TOTALS	26-51	6-13	12-15	4-19-23	13	70	16	11	2	3	200

FG%: 1st Half 16-29, 552; 2nd Half 10-22, 455; Game .510; 3-PT%: 1st Half 3-8, .375; 2nd Half 3-5, .600; Game .462; FT%: 1st Half 2-2, 1.000; 2nd Half 10-13, .769; Game .800; Deadball: 1.

Notre Dame	FG-A	3-FG-A	FT-A	REB	PF	ТР	А	то	BK	ST	MIN
Tyrone Nash	3-5	0-0	1-2	2-2-4	2	7	1	1	0	0	21
Luke Harangody	12-17	2-2	1-2	1-11-12	1	27	1	2	1	2	31
Tory Jackson	3-7	1-3	1-1	0-1-1	1	8	3	0	0	2	30
Jonathan Peoples	0-2	0-0	0-0	0-0-0	3	0	4	1	0	0	25
Ben Hansbrough	4-10	1-4	5-7	1-2-3	1	14	3	0	0	0	30
Tom Kopko	0-0	0-0	0-0	0-0-0	0	0	0	0	0	0	2
Tim Abromaitis	4-8	1-3	0-0	0-4-4	0	9	0	1	0	0	23
Joey Brooks	1-2		1-2	0-0-0	1	4	0	1	0	0	4
Mike Broghammer	1-2	0-1	1-2	2-1-3	3	3	1	0	0	1	9
Carleton Scott	4-4	0-0	0-0	1-1-2	2 0	8	1	1	0	0	21
Tim Andree	0-0	0-0	0-0	0-0-0		0	0	0	0	0	1
Jack Cooley	0-1	0-0	0-0	0-0-0	0	0	0	0	0	0	3
Team				1-1-2							
TOTALS				8-23-31	14	80		7	1		200
.500; 2nd Half 3-8	, .375;	Game .	429; F	Г%: 1st На	alf 5-	9, .5	56; 2	2nd I	Half	5-7	, .714;
SCORE BY PERIOI	DS		1	2			F				
Idaho State			37	33			70				
							80				
TECHNICALS: Idal		- None	e. Noti	re Dame -	Non	е					
Team TOTALS FG%: 1st Half 16-3. 500; 2nd Half 3-8 Game .625; Deadt SCORE BY PERIOI Idaho State Notre Dame OFFICIALS: John C	32-58 30, .533 , .375; ball: 5. DS Cahill, Ja no State	6-14 3; 2nd F Game	10-16 Ialf 16 429; F 1 37 40 ckie, C	1-1-2 8-23-31 -28, .571; Г%: 1st Ha 33 40 Gene Stera	14 Gan alf 5-	80 ne .5 9, .5	14 52; 3 56; 2 F	7 8-PT	1 %: 1	5 st⊢	200 Ialf 3-6

ATTENDANCE: 8,300 Notes: Luke Harangody scored the first basket of the game to become the seventh player in Notre Dame history to score 2,000 points and the first player in school history to record 2,000 points and 1,000 rebounds ... Carleton Scott's eight points on 4-4 shooting marked personal bests in both categories ... Harangody moved into sixth and past Troy Murphy on the all-time career scoring list with 2,025 points ... Harangody's 27 points and 12 rebounds marked his 53rd career double-double and the 52nd time in his career with 20-plus points ... Notre Dame surpassed the 80-point mark for the sixth time in eight games.



Game 9

Notre Dame 90, UCF 72 December 6, 2009 Purcell Pavilion at the Joyce Center - Notre Dame, Ind.

	- /				'						
UCF	FG-A	3-FG-A	FT-A	REB	PF	ТР	Α	то	BK	ST	MIN
Dave Diakite	2-3	0-0	0-0	2-1-3	4	4	1	0	0	0	17
P.J. Gaynor	0-2	0-0	0-0	0-1-1	5	0	1	1	0	0	14
A.J. Tyler	6-12	0-0	1-2	2-3-5	2	13	0	1	0	1	31
A.J. Rompza	5-9	2-3	1-2	0-1-1	4	13	2	1	0	5	27
Isaac Sosa	3-9	1-4	1-2	0-2-2	2	8	2	1	0	1	26
R.J. Scott	1-2	1-2	0-0	0-0-0	0	3	0	0	0	0	2
Ben O'Donnell	0-0	0-0	0-0	0-1-1	0	0	0	0	0	0	1
Marcus Jordan	4-4	1-1	0-0	2-4-6	1	9	2	2	0	0	20
Drew Speraw	0-0	0-0	0-0	0-0-0	0	0	1	0	0	0	3
Taylor Young	2-7	0-3	2-3	0-1-1	1	6	4	1	0	0	25
Jakub Kusmĭeruk	1-1	0-0	0-0	0-0-0	1	2	0	2	0	0	6
Keith Clanton	5-8	0-0	4-5	2-5-7	2	14	0	4	1	0	28

0-0-0 2-5-7 0-1-1
 O-1-1
 O-1-1
 O-1-1
 O-1-1

 TOTALS
 29-57
 5-13
 9-14
 8-20-28
 22
 72
 13
 13
 1
 7
 200

 FG%: 1st Half 16-26, .615; 2nd Half 13-31, .419; Game .509; 3-PT%: 1st Half 1-4, .250; 2nd Half 4-9, .444; Game .385; FT%: 1st Half 8-12, .667; 2nd Half 1-2, .500; Game .643; Deadball: 2.

Notre Dame	FG-A	3-FG-A	FT-A	REB	PF	ТР	Α	то	BK	ST	MIN
Tyrone Nash	3-6	0-0	1-2	3-2-5	3	7	1	1	1	0	23
Tím Abromaitis	10-17	3-7	8-9	0-4-4	2	31	2	2	0	2	35
Luke Harangody	11-16	0-2	7-7	1-6-7	3	29	1	1	0	1	29
Tory Jackson	2-4	0-1	0-0	1-1-2	1	4	9	0	0	0	27
Beń Hansbrough	2-6	2-6	5-7	0-1-1	1	11	4	3	1	3	35
Tom Kopko	0-0	0-0	0-0	0-0-0	0	0	0	0	0	0	1
Jonathan Peoples	0-2	0-1	0-0	1-0-1	0	0	1	1	0	1	20
Joey Brooks	0-1	0-0	0-0	0-0-0	1	0	0	0	0	0	2
Mike Broghammer	1-1	0-0	0-0	0-1-1	0	2	0	1	0	0	4
Carleton Scott	3-5	0-0	0-0	3-4-7	3	6	1	0	1	0	21
Tim Andree	0-0	0-0	0-0	0-0-0	0	0	0	0	0	0	1
Jack Cooley	0-0	0-0	0-0	0-0-0	0	0	0	0	0	0	2
Team (0-4-4							
TOTALS	32-58	5-17	21-25	9-23-32	14	90	19	9	3	7	200
FG%: 1st Half 15-2	25,.600); 2nd F	lalf 17	-33, .515;	Gan	ne .5.	52;3	-PT	%:1	st ⊢	lalf 3-9,
.333; 2nd Half 2-8											
Game .840; Dead	ball: 1.										
SCORE BY PERIOI			1	2			F				
UCF			41	31	1		72				
Notre Dame			41	49)		90				
OFFICIALS: J.D. C	ollins, T	odd Wi	lliams,	Brent Hai	mpto	n					
TECHNICHIC											

TECHNICALS: UCF - None. Notre Dame - None ATTENDANCE: 8,004

All IENDANCE: 8,004 Notes: Tim Abromaitis scored a career-high 31 points in his first career start as he con-nected on 10 of his 17 field goal attempts (both field goals made and attempts were a career-high) ... Abromaitis missed the first free throw of his career as he went 8-9 in the game from the charity stripe ... He made the first 21 free throws of his career ... The contest marked the first-ever meeting between the Irish and UCF ... Notre Dame surpassed the 80-point mark for the seventh time this season ... Notre Dame has shot better than 50.0 percent in six games ... Luke Harangody recorded scored 20-plus points for the 53rd time in his career.

Game 10

Notre Dame 93, IUPUI 70 December 9, 2009 Purcell Pavilion at the Joyce Center - Notre Dame, Ind.

IUPUI	FG-A	3-FG-A	FT-A	REB	PF	ТР	Α	то	BK	ST	MIN
Alex Young	6-17	3-7	3-4	1-1-2	2	18	2	1	0	2	34
Robert Glenn	8-18	0-0	3-3	5-3-8	4	19	1	2	0	1	27
Billy Pettiford	3-5	0-0	7-7	2-5-7	5	13	2	3	0	2	34
Leróv Nobles	6-12	3-6	1-1	0-4-4	2	16	2	3	0	0	36
John Ashworth	1-6	1-4	0-0	0-2-2	1	3	2	2	0	1	30
Sean Esposito	0-1	0-1	0-0	1-1-2	1	0	0	0	0	1	10
Jon Avery	0-2	0-0	1-2	2-2-4	2	1	1	1	1	0	25
Christian Siakam	0-0	0-0	0-0	0-0-0	3	0	Ó	Ó	Ó	Ő	4

 Team
 21-3

 TOTALS
 24-61
 7-18
 15-17
 13-19-32
 20
 70
 10
 12
 1
 7
 200

 FG%:
 1st Half
 7-27, .259;
 2nd Half
 17-34, .500;
 Game .393;
 3-PT%:
 1st Half
 3-9, .333;

 200
 Half
 4-9, .444;
 Game .389;
 FT%:
 1st Half
 5-6, .833;
 2nd Half
 10-11, .909;
 Game
 .882; Deadball: 1.

Notre Dame	FG-A	3-FG-A	FT-A	REB	PF	TP	Α	то	BK	ST	MIN
Tyrone Nash	4-6	0-0	0-0	1-4-5	1	8	1	1	0	0	26
Tím Abromaitis	6-11	4-8	2-2	0-2-2	3	18	3	2	1	1	22
Luke Harangody	7-12	1-1	1-2	3-8-11	2	16	4	1	5	0	32
Tory Jackson	1-6	0-2	3-6	0-2-2	1	5	4	1	0	1	30
Beń Hansbrough	6-8	3-5	7-9	1-2-3	2	22	5	1	0	0	32
Tom Kopko	1-2	1-2	0-0	0-0-0	2	3	0	0	0	0	2
Jonathan Peoples	3-6	0-3	0-0	2-4-6	1	6 5	3	1	1	2	21
Joey Brooks	2-5	1-1	0-0	1-0-1	0	5	0	1	0	1	6
Mike Broghammer	2-3	0-0	0-0	0-0-0	1	4	1	0	0	0	7
Carleton Scott	2-3	0-1	0-0	2-2-4	1	4	1	0	3	0	15
Tim Andree	0-1	0-0	0-0	1-0-1	0	0	0	1	0	1	3
Jack Cooley	0-0	0-0	2-4	2-0-2	0	2	0	1	0	0	4
Team				3-1-4							
TOTALS				16-25-41				10			200
FG%: 1st Half 17-3											
.400; 2nd Half 4-8		Game .4	435; F	Γ%: 1st Ha	alf 5-	7,.7	14; 2	2nd F	Half	10-	16, .625;
Game .652; Deadb											
SCORE BY PERIOD	DS		1	2			F				
IUPUI			22	48			70				
Notre Dame			45	48			93				
OFFICIALS: Ed Hig	ghtowe	r, Chris I	Beaver	, Doug Sh	OWS						

OFFICIALS: Ed Hightower, Chris Beaver, Doug Shows TECHNICALS: IUPUI - None. Notre Dame - None ATTENDANCE: 7,605 Notes: Notre Dame's 10 blocks were the most since Nov. 23, 2003 when that Irish team had 10 blocks versus Mt. St. Mary's ... Notre Dame improved to 12-0 all-time versus teams from the Summit League ... The Irish scored 90-plus points for the fourth time this eason and hit the 80-point mark for the eighth time ... The 22 assists marked a season-high ... Luke Harangody moved into fifth place on the all-time career scoring list and stands fourtht in career rebounds ... Jonathan Peoples tied a career-high with six rebounds ... Harangody recorded his 54th career double-double.

Game 11

Loyola Marymount 87, Notre Dame 85 December 12, 2009 Purcell Pavilion at the lovce Center - Notre Dame, Ind.

_											
Loyola Marymount	FG-A	<u>3-FG-A</u>	FT-A	REB	PF	TP	<u>A</u>	TO	BK	ST	MIN
Tim Diederichs	0-0	0-0	0-0	0-0-0	1	0	0	0	0	0	2
Drew Viney	5-15	1-5	7-8	3-6-9	0	18	4	2	2	0	35
Kevin Young	6-8	0-1	0-0	1-4-5	3	12	0	0	3	0	34
Jarred DuBois	4-10	4-7	0-0	0-3-3	0	12	4	2	0	0	40-
Vernon Teel	10-17	0-1	4-8	3-8-11	3	24	6	2	0	1	39
Ashley Hamilton	3-5	0-0	4-4	2-2-4	4	10	0	0	0	0	16
Brad Śweezy	0-0	0-0	0-0	1-0-1	1	0	0	0	0	0	1
Alex Osborne	1-2	0-0	0-0	0-2-2	5	2	1	1	0	0	14
Larry Davis	4-7	1-2	0-0	1-2-3	2	9	2	0	0	0	19
Team				1-1-2				1			
TOTALS	33-64	6-16	15-20	12-28-40	19	87	17	8	5	1	200
FG%: 1st Half 16-	31, .516	5; 2nd F	Half 17	-33, .515;	Gan	ne .5	16; 3	B-PT	%: 1	st ⊦	lalf 4-
.500; 2nd Half 2-8	3, .250;	Game .	375; F	Г%: 1st На	alf 8-	12, .	667;	2nd	Ha	lf 7-	8, .87
Game .750; Dead	ball: 2.		,			,	,				,
Notre Dame	FG-A	3-FG-A	FT-A	REB	PF	TP	Α	то	BK	ST	MIN
Tyrone Nash	6-10	0-0	1-1	5-4-9	4	13	3	0	0	0	32
Tim Abromaitis	7-13	4-8	5-6	0-5-5	3	23	1	1	0	1	36
Luke Harangody	8-20	1-4	7-10	3-8-11	1	24	2	1	0	0	40
Tory Jackson	2-9	1-4	2-4	0-1-1	3	7	5	1	Ő	Ő	38

Tory Jackson Ben Hansbrough 5-8 4-6 0-1 1-2-3 1 14 9 1 Ő 37 1 Jonathan Peoples 0-2 1-2 0-0 0-0 2-2 0-0-0 0 0 4 0 0 10 0-0 0 Carleton Scott 0-1-1 2 0 1 0 2-1-3 Team
 TOTALS
 29-64
 10-22
 17-24
 11-22-33
 14
 85
 20
 6
 1
 3
 200

 FG%:
 1st Half
 16-32, .500; 2nd Half
 13-32, .406; Game .453; 3-PT%:
 1st Half
 3-6, .500; 2nd Half
 -16, .438; Game .455; FT%:
 1st Half
 10-12, .833; 2nd Half
 7-12, .583;

Game .708; Deadball: 3. **SCORE BY PERIODS** Loyola Marymount 44 43 87 Notre Dame 45 40 85

OFFICIALS: Tom Wood, Mike Greenstein, Tony Padilla TECHNICALS: Loyola Marymount - None. Notre Dame - None ATTENDANCE: 8,574

Notes: Notre Dame had its 41-game non-conference home win streak snapped ... Prior to the loss, the Irish had not been beaten by a non-conference team at home since a 71-67 setback to Michigan on Dec. 3, 2005 ... Notre Dame topped the 80-point mark for the ninth time in 11 games ... Tyrone Nash set a career-high with his 13-point performance ... Notre Dame's six turnovers were the fewest in a game this season ... Luke Harangody moved into fourth on the all-time career scoring list ... Ben Hansbrough's nine assists were a career best.

Game 12 Notre Dame 84, UCLA 73 December 19, 2009

UCLA	FG-A	3-FG-A	FT-A	REB	PF	ТР	Α	то	BK	ST	MIN
Reeves Nelson	5-8	0-0	1-2	2-6-8	4	11	0	2	0	2	30
Nikola Dragovic	4-12	0-2	1-1	1-7-8	2	9	1	2	0	1	35
Malcolm Lee	11-17	4-6	3-4	0-1-1	0	29	4	1	1	2	37
Jerime Anderson	0-2	0-0	1-2	1-0-1	4	1	5	2	0	2	28
Michael Roll	7-10	5-8	0-0	0-1-1	2	19	5	3	0	3	37
Brendan Lane	0-1	0-1	0-0	0-1-1	1	0	0	0	0	0	5
J'mison Morgan	1-4	0-0	0-0	0-0-0	3	2	0	0	1	0	10
Tyler Honeycutt	0-3	0-1	2-3	3-1-4	1	2	1	0	1	1	18
Téam				2-1-3				1			

 2-1-3
 1

 TOTALS
 28-57
 9-18
 8-12
 9-18-27
 17
 73
 16
 11
 3
 11
 200

 FG%:
 1st Half
 15-26
 .577;
 2nd Half
 13-31,
 .419;
 Game
 .491;
 3-PT%:
 1st Half
 4-9,
 .444;
 2nd Half
 5-9,
 .556;
 Game
 .500;
 FT%:
 1st Half
 2-4,
 .500;
 2nd Half
 6-8,
 .750;
 Game
 .667;
 Deadball:
 1.

Notre Dame	FG-A	3-FG-A	FT-A	REB	PF	ТР	Α	то	BK	ST	MIN
Tyrone Nash	4-8	0-0	3-5	5-3-8	2	11	2	1	0	2	33
Tim Abromaitis	5-8	3-4	4-4	1-4-5	3	17	2	1	0	1	26
Luke Harangody	9-19	0-3	5-7	1-6-7	3	23	1	3	0	0	39
Tory Jackson	4-12	2-5	0-0	2-4-6	0	10	7	5	0	1	39
Ben Hansbrough	5-7	3-4	1-1	0-3-3	2	14	4	0	0	3	39
Jonathan Peoples	3-5	1-1	2-2	3-0-3	1	9	1	2	0	0	16
Carleton Scott	0-0	0-0	0-0	0-3-3	0	0	1	0	0	0	8
т				101							

 TOTALS
 30-59
 9-17
 15-19
 13-23-36
 11
 84
 18
 12
 0
 7
 200

 FG%:
 1st Half
 15-34, .441;
 2nd Half
 15-25, .600;
 Game .508;
 3-PT%:
 1st Half
 5-11, .455;
 2nd Half
 4-6, .667;
 Game .529;
 FT%:
 1st Half
 5-8, .625;
 2nd Half
 10-11, .909;
 .909;
 Game .789; Deadball: 2.

SCORE BY PERIODS	1	2	F
UCLA	36	37	73
Notre Dame	40	44	84
OFFICIALS: Jim Burr, John Ca	ahill, Michael	Stephens	
TECHNICALS, UCLA NI-			

HNICALS: UCLA - None. Notre Dame - None ATTENDANCE: 9.149

ATTENDANCE: 9,149 Notes: Luke Harangody topped the 20-plus point mark for the 55th time in his career ... Notre Dame improved to 20-28 all-time against UCLA and 12-11 against the Bruins at Purcell Pavilion ... The victory marked Notre Dame's first over UCLA at home since a 79-63 victory on Feb. 5, 1994 ... The Irish shot 50.0 percent or better for the eighth time in 12 games ... Five players scored in double figures for the second time this season ... Ben Hansbrough scored Notre Dame's first nine points of the game ... Tim Abromaitis notched his 11th double-figure scoring effort of the season ... Tyrone Nash scored in double figures for the fourth time this season ... Notre Dame scored 80-plus points for the 10th time ... Abromaitis tied a career-high with five rebounds.



Game 13

Notre Dame 101, Bucknell 69 December 22, 2009

Purcell Pavilion at the Joyce Center - Notre Dame, Ind.

Bucknell	FG-A	3-FG-A	FT-A	REB	PF	ТР	Α	то	BK	ST	MIN
loe Willman	3-4	0-0	0-0	1-0-1	5	6	0	0	0	2	17
Patrick Behan	2-10	0-0	0-0	1-1-2	2	4	1	2	0	0	20
Darryl Shazier	3-11	1-5	1-2	0-3-3	1	8	3	1	0	1	29
Stephen Tyree	6-9	2-3	1-1	4-2-6	2	15	1	3	0	1	24
Bryan Cohen	3-8	1-5	0-2	0-1-1	3	7	3	2	0	1	27
Probese Leo	0-1	0-0	0-0	0-0-0	0	0	0	0	0	0	1
Colin Klebon	0-9	0-0	1-2	3-1-4	1	1	1	0	1	1	13
Matt Fiery	1-1	1-1	0-0	0-0-0	0	3	0	0	0	0	1
D.J. Rowe	0-0	0-0	0-0	0-0-0	0	0	0	0	0	0	3
Bryson Johnson	4-9	3-8	6-6	0-5-5	1	17	1	0	0	2	22
G.W. Boon	1-4	1-4	1-3	2-1-3	1	4	0	1	0	1	16
Mike Muscala	2-6	0-0	0-0	2-0-2	0	4	1	0	1	0	21
Enoch Andoh	0-0	0-0	0-0	0-1-1	0	0	0	0	0	1	3
Zach Evans	0-1	0-0	0-0	0-0-0	0	0	1	0	0	0	3
Team				1-1-2							

 TOTALS
 25-73
 9-26
 10-16
 14-16-30
 16
 69
 12
 9
 2
 10
 200

 FG%:
 1st Half
 8-33, .242;
 2nd Half
 17-40, .425;
 Game .342;
 3-PT%:
 1st Half
 3-12, .250;
 2nd Half
 6-14, .429;
 Game .346;
 FT%:
 1st Half
 3-4, .750;
 2nd Half
 7-12, .583;
 .366;
 FT%:
 1st Half
 3-4, .750;
 2nd Half
 7-12, .583;
 .366;
 FT%:
 1st Half
 3-4, .750;
 2nd Half
 7-12, .583;
 .366;
 FT%:
 1st Half
 3-4, .750;
 2nd Half
 7-12, .583;
 .366;
 FT%:
 1st Half
 3-4, .750;
 2nd Half
 7-12, .583;
 .366;
 .750;
 2nd Half
 7-12, .583;
 .366;
 .750;
 .366;
 .750;
 .366;
 .750;
 .366;
 .750;
 .750;
 .750;
 .750;
 .750;
 .750;
 .750;
 .750;
 .750;
 .750;
 .750;
 .750;
 .750;
 .750;
 .750;
 .750;
 .750;
 .750;
 . Game .625; Deadball: 3.

Natur Dama		2 5 6 4	ГТ А	ргр	οг	тр		то	DИ	ст	AATNI
Notre Dame	FG-A			REB	<u>PF</u>	<u></u>	<u>A</u>	TO		ST	
Tyrone Nash	2-3	0-0	1-1	3-4-7	1	5	2	4	0	0	24
Tim Abromaitis	6-11	3-6	0-0	0-4-4	3	15	2	2	1	0	27
Luke Harangody	8-12	0-2	4-4	0-11-11	2	20	5	3	1	0	25
Tory Jackson	2-3	2-3	0-0	0-2-2	2	6	2	1	0	0	26
Ben Hansbrough	5-8	2-3	4-4	2-0-2	2	16	5	2	0	1	17
Tom Kopko	1-2	1-1	0-0	0-0-0	0	3	0	0	0	0	3
Jonathan Peoples	3-3	1-1	0-0	0-3-3	0	7	6	0	0	1	22
Joey Brooks	3-5	0-1	6-6	0-0-0	3	12	2	0	0	1	12
Mike Broghammer	2-3	1-2	0-1	0-3-3	1	5	0	1	1	0	9
Carleton Scott	2-5	1-2	0-0	0-5-5	0	5	3	2	4	0	21
Tim Andree	1-2	0-0	0-0	0-0-0	0	2	1	1	0	0	3
Jack Cooley	2-4	0-0	1-2	4-4-8	2	5	0	1	2	0	11
, Team				0-1-1							
TOTALS	37-61	11-21	16-18	9-37-46	16	101	28	17	9	3	200
FG%: 1st Half 17-2	27630): 2nd ⊢	lalf 20	-34, .588;	Gan	ne .60	07:3	B-PT	%:1	st⊢	lalf 9-1
.600; 2nd Half 2-6											
Game .889; Deadb			,			-, .	,				,
SCORE BY PERIOE			1	2			F				
Bucknell			22	47	7		69				
Notre Dame			49	52			101				
OFFICIALS: Bob D	onato	lames B	reedin								
TECHNICALC D	, in the second second	Janes D	. ccum	''''''''''''''''''''''''''''''''''''''							

TECHNICALS: Bucknell - None. Notre Dame - None ATTENDANCE: 8,612

ATTENDANCE: 8,612 Notes: Tory Jackson became the 50th player in Notre Dame history to score 1,000 career points ... Jackson also made the 100th start of his career ... Harangody moved into third on the Notre Dame career rebounding list with 1,078 rebounds ... Notre Dame topped the 100-point mark for the 12th time during the Mike Brey era ... Harangody has scored 20-plus ponts 56 times during his career ... Notre Dame's 28 assists marked a season-high ... Joey Brooks netted double figures for the first time in his career ... Jack Cooley's five points and eight rebounds were both career bests ... The 46-30 rebounding advantage was the second-largest of the season ... Notre Dame's 60.7 percent field goal shooting was the highest of the season and the ninth time this season that they Irish have shot 50.0 percent or better in a game.

Game 14

Notre Dame 93, Providence 78

December 30, 2009 Purcell Pavilion at the Joyce Center - Notre Dame, Ind.

FG-A	3-FG-A	FT-A	REB	PF	ТР	Α	то	BK	ST	MIN
6-16	0-5	0-1	4-2-6	4	12	3	0	0	1	26
8-17	1-4	7-10	2-7-9	1	24	1	1	1	1	30
3-6	0-0	2-2	2-6-8	3	8	0	2	3	0	25
10-21	3-7	0-0	3-4-7	4	23	2	2	0	1	34
1-4	1-3	0-0	1-2-3	3	3	1	2	0	0	23
2-4	1-3	0-0	1-0-1	2	5	0	0	0	0	13
0-0	0-0	0-0	0-0-0	1	0	0	0	0	0	3
1-2	1-2	0-0	0-0-0	2	3	0	1	0	0	7
0-5	0-2	0-0	2-0-2	2	0	2	1	1	2	24
0-1	0-0	0-0	1-0-1	0	0	0	1	1	0	3
0-0	0-0	0-0	1-1-2	0	0	0	1	0	0	3
0-0	0-0	0-0	0-0-0	1	0	0	0	0	0	9
			2-0-2							
31-76	7-26	9-13	19-22-41	23	78	9	11	6	5	200
38, .316	5; 2nd F	lalf 19	-38, .500;	Gan	ne .40	08; 3	B-PT	%: 1	st ⊢	lalf 5-17
, .222;	Game .	269; F	T%: 1st Ha	alf 3-	4, .7	50; 2	2nd I	Half	6-9	, .667;
)	6-16 8-17 3-6 10-21 1-4 2-4 0-0 1-2 0-5 0-1 0-0 0-0 0-0 31-76 38, .316	6-16 0-5 8-17 1-4 3-6 0-0 10-21 3-7 1-4 1-3 2-4 1-3 0-0 0-0 1-2 1-2 0-5 0-2 0-1 0-0 0-0 0-0 31-76 7-26 38, 316; 2nd H , .222; Game	6-16 0-5 0-1 8-17 1-4 7-10 3-6 0-0 2-2 10-21 3-7 0-0 1-4 1-3 0-0 2-4 1-3 0-0 0-0 0-0 0-0 1-2 1-2 0-0 0-5 0-2 0-0 0-1 0-0 0-0 0-0 0-0 0-0 0-1 0-0 0-0 0-1 0-0 0-0 0-2 0-0 0-0 0-1 0-0 0-0 0-1 0-0 0-0 0-0 0-0 0-0 0-0 0-0 0-0 0-0 0-0 0-0 0-0 0-0 0-0 38, .316; 2nd Half 19 .222; Game .269; F	$\begin{array}{cccccccccccccccccccccccccccccccccccc$	6-16 0-5 0-1 4-2-6 4 8-17 1-4 7-10 2-7-9 1 3-6 0-0 2-2 2-6-8 3 10-21 3-7 0-0 3-4-7 4 1-4 1-3 0-0 1-2-3 3 2-4 1-3 0-0 1-0-1 2 0-0 0-0 0-0 0-0 1 1-2 1-2 0-0 0-0-0 1 1-2 0-2 0-0 0-0 1 0-5 0-2 0-0 0-0-0 2 0-5 0-2 0-0 0-0 2 0-1 0-0 0-0 1-0-1 0 0-0 0-0 1-0-1 0 0 0-0 0-0 1-0-1 0 0 0-0 0-0 1-0-1 0 0 0-0 0-0 0-0 1-1-2 0 0-0 0-0 0-0<			$ \begin{array}{c ccccccccccccccccccccccccccccccccccc$		$ \begin{array}{cccccccccccccccccccccccccccccccccccc$

Game .692; Deadball: 2.

Notre Dame	FG-A	3-FG-A	FT-A	REB	PF	ТР	Α	то	BK	ST	MIN
Tyrone Nash	4-7	0-0	0-0	5-3-8	1	8	0	2	1	1	26
Tim Abromaitis	8-14	5-8	1-2	4-3-7	2	22	1	5	0	0	30
Luke Harangody	6-21	0-2	7-14	5-8-13	3	19	1	2	1	1	36
Tory Jackson	4-7	0-2	3-4	0-2-2	2	11	7	0	0	1	40
Ben Hansbrough	3-8	1-5	3-5	1-7-8	2	10	10	4	1	0	39
Jonathan Peoples	6-7	5-5	6-8	2-4-6	1	23	2	0	1	2	26
Carleton Scott	0-1	0-0	0-0	0-0-0	2	0	0	0	0	0	3
Team				3-1-4							
TOTALC	04 CE	11 00	00.00	20.20.40	10	0.0	0.1	10		-	200

 TOTALS
 31-65
 11-22
 20-33
 20-28-48
 13
 93
 21
 13
 4
 5
 200

 FG%:
 1st Half
 20-36
 .556;
 2nd Half
 11-29
 .379;
 Game
 .477;
 3-PT%:
 1st Half
 9-16,
 .563;
 2nd Half
 12-29,
 .379;
 Game
 .477;
 3-PT%:
 1st Half
 9-16,
 .563;
 2nd Half
 2-6,
 .500;
 FT%:
 1st Half
 4-10,
 .400;
 2nd Half
 16-23,
 .696;
 Game
 .606;
 Deadball:
 5.
 .500;
 FT%:
 1st Half
 4-10,
 .400;
 2nd Half
 16-23,
 .696;
 Game
 .606;
 Deadball:
 5.
 .606;
 .606;
 .606;</ 1 2 F

78

40

93

SCORE BY PERIODS Providence 32 46 Notre Dame 53 OFFICIALS: Mike Kitts, Chris Beaver, Brian O'Connell TECHNICALS: Providence - None. Notre Dame - None

ATTENDANCE: 9,149

ATTENDANCE: 9,149 Notes: Mike Brey won his 200th game at Notre Dame and became just the third coach in Notre Dame history to win 200 games ... Notre Dame improved to 14-9 against the Friars in winning their seventh straight versus Providence ... Notre Dame's 53 first-half points were the highest point total of any half this season ... The Irish's 15 first-half assists were the most ever by a Notre Dame team in a BIG EAST games ... Jonathan Peoples scored a career-high 23 points on a personal best five three-pointers ... Tim Abromaitis scored 20-plus points for the third time this season while making a personal-best five three-pointers ... Ben Hansbrough recorded his first career double-double in his BIG EAST debut ... He also grabbed a career-high seven rebounds ... Notre Dame had five players in double figures for the third time this season ... The Irish improved to 9-6 all-time in BIG EAST openers ... Notre Dame scored 90-plus points for the sixth time this season.



Game 15

Connecticut 82, Notre Dame 70 January 2, 2010 XL Center - Hartford, Conn.

Notre Dame	FG-A	3-FG-A	FT-A	REB	PF	TP	Α	то	BK	ST	MIN
Tyrone Nash	5-11	0-0	1-1	6-2-8	2	11	2	1	0	2	21
Tím Abromaitis	3-9	2-6	0-0	1-3-4	4	8	1	2	0	1	32
Luke Harangody	14-27	1-4	2-2	3-6-9	2	31	0	3	0	1	39
Tory Jackson	2-7	2-5	0-1	0-3-3	4	6	8	2	0	1	40
Ben Hansbrough	4-11	3-5	3-4	1-2-3	5	14	2	0	0	2	38
Jonathan Peoples	0-2	0-1	0-0	0-1-1	1	0	1	3	0	1	12
Joey Brooks	0-0	0-0	0-0	0-1-1	1	0	1	0	0	0	1
Mike Broghammer	0-0	0-0	0-0	0-0-0	0	0	0	0	0	0	1
Carleton Scott	0-3	0-1	0-0	0-1-1	1	0	2	0	1	0	15
Jack Cooley	0-0	0-0	0-0	0-0-0	0	0	0	0	0	0	1
Team				3-2-5				1			
TOTALS	28-70	8-22	6-8	14-21-35	20	70	17	12	1	8	200
FG%: 1st Half 12-3	31, .387	7; 2nd ⊢	lalf 16	5-39, .410;	Gan	ne .4	00; 3	B-PT	%: 1	st ⊢	lalf 3-7,
400 0 11116 4	= ` 222	C	264	ETO/ d . i	1 10 1	4	000	>		1.0 4	0 00

.429; 2nd Half 5-15, .333; Game .364; FT%: 1st Half 5-5, 1.000; 2nd Half 1-3, .333; Game .750; Deadball: 0.

Connecticut	FG-A	3-FG-A	FT-A	REB	PF	ТР	Α	то	BK	ST	MIN
Ater Majok	0-0	0-0	0-0	0-1-1	2	0	0	1	1	0	4
Stanley Robinson	9-19	3-6	1-2	4-12-16	1	22	1	2	2	2	36
Alex Óriakhi	1-6	0-0	2-2	4-5-9	1	4	0	1	4	0	24
Jerome Dyson	6-13	0-3	8-10	0-2-2	4	20	10	0	2	2	39
Kemba Walker	3-5	0-1	5-6	0-4-4	0	11	10	6	1	1	37
Donnell Beverly	0-0	0-0	0-0	0-1-1	0	0	0	0	0	0	3
J. Coombs-McDanie	el 0-2	0-2	2-2	0-0-0	1	2	0	1	0	0	16
Gavin Edwards	6-10	0-0	1-1	1-1-2	2	13	1	1	0	1	27
Charles Okwandu	5-5	0-0	0-0	3-2-5	2	10	0	1	1	0	14
Team				0-2-2							
TOTALS	30-60					82		13	11		200
FG%: 1st Half 16-3	32,.500); 2nd ⊢	lalf 14	-28, .500;	Gan	ne .50	00; 3	B-PT	%: 1	st ⊢	lalf 1-6,

.167; 2nd Half 2-6, .333; Game .250; FT%: 1st Half 1-1, 1.000; 2nd Half 18-22, .818;

SCORE BY PERIODS	1	2	F
Notre Dame	32	38	70
Connecticut	34	48	82
OFFICIALS: Jim Burr, James Br	eeding, John	Gaffney	

TECHNICALS: Notre Dame - None. Connecticut - None

ATTENDANCE: 16,294

Notes: Connecticut improved to 16-6 all-time against the Irish and have won four straight in the series and six of the last seven meetings. ... Luke Harangody recorded the 11th 30-plus performance of his career with his 31-point performance ... The Huskies' 11 blocked shots were a season-high against the Irish ... Tyrone Nash reached double figures for the fifth time this season with an 11-point effort ... With his eight rebounds, Nash also grabbed seven-plus rebounds for the sixth time this season ... Tim Abromaitis failed to score in double figures for just the second time this season ... Ben Hansbrough netted double netted to score in the second time this season ... Ben Hansbrough netted to score in the second time this season ... Ben Hansbrough netted to be a season with the second time this season ... Ben Hansbrough netted to be a season and the second time this season ... Ben Hansbrough netted to be a season be a season be a season with the second time this season ... Ben Hansbrough netted to be a season be season be a season be a season be a sea double digits for the ninth straight game.

Game 16 Notre Dame 74, USF 73 January 5, 2010 Sun Dóme - Tampa, Fla. Notre Dame FG-A 3-FG-A FT-A REB BK ST MIN Tyrone Nash Tim Abromaitis 0-0 1-4 5-6 1-1 3-8 6-1-7 1-3-4 11 2 3 $\begin{array}{c} 0 \\ 0 \end{array}$ 0 31 35 4-10 õ 10 2 Luke Harangody 13-23 3-3-6 3 36 2 0 40 4-5 6-7 1 Tory Jackson Ben Hansbrough 3-12 1-6 0-3-3 0-2-2 11 3 1 - 34-4 3 3 3 3 1 0 40 1 0-2 1-2 2 ŏ 0 36 Jonathan Peoples 0-1 0-0 1-0-1 2 0 1 0 0 0 10 0-1 Carleton Scott 1-1 1-1 0-0 2 - 3 - 51 3 1 1 2 0 8 Team 3-3-6
 TOTALS
 25-61
 7-16
 17-20
 16-18-34
 14
 74
 14
 9
 2
 3
 200

 FG%:
 1st Half
 12-32,
 .375;
 2nd Half
 13-29,
 .448;
 Game
 .410;
 3-PT%:
 1st Half
 4-11,

 .364;
 2nd Half
 3-5,
 .600;
 Game
 .438;
 FT%:
 1st Half
 5-6,
 .833;
 2nd Half
 12-14,
 .857;
 Game .850; Deadball: 1. 3 F.C. A. FT.A

USF	FG-A	3-FG-A	FT-A	REB	PF	TP	A	то	BK	ST	MIN	
Jarrid Famous	7-10	0-0	0-0	3-3-6	4	14	0	4	4	0	36	
Toarlyn Fitzpatrick	4-5	0-0	5-7	2-4-6	3	13	0	2	3	0	36	
Chris Howard	2-6	2-4	2-2	1-2-3	2	8	4	1	0	1	40-	
Dominique Jones	9-20	3-7	5-6	1-3-4	1	26	5	3	0	1	40	
Mike Mercer	4-9	0-2	2-2	1-9-10	3	10	0	1	1	4	36	
Ryan Kardok	0-0	0-0	0-0	0-0-0	0	0	0	0	0	0	1	
Mike Burwell	1-1	0-0	0-0	0-0-0	1	2	0	0	0	0	11	
Team				0-1-1								
TOTALS	27-51	5-13	14-17	8-22-30	14	73	9	11	8	6	200	
FG%: 1st Half 13-2	27, .48	1; 2nd F	lalf 14	-24, .583;	Gan	ne .52	29; 3	B-PT	%: 1	st ⊢	lalf 3-8	,
.375; 2nd Half 2-5,	.400;	Game	385; FI	Г%: 1st На	alf 4-	5, .80	00; 2	2nd F	Half	10-	12, .83	3;
Game .824; Deadb	all: 1.											
SCORE BY PERIOD	DS .		1	2			F					

SCORE DI I ERIODS		-	
Notre Dame	33	41	74
USF	33	40	73
OFFICIALS: Mike Kitts, Tim	Clougherty, Joe	Lindsay	
TECHNICALS: Notre Dame	- None, USF -	None	

ATTENDANCE: 5,107

Notes: Mike Brey won his 300th career game ... Luke Harangody recorded the 12th 30-point performance of his career with a season-high 36 points ... Ben Hansbrough had his career-best nine game double-figure scoring streak snapped ... Harangody moved into a tie for second (with Adrian Dantley) on the all-time career scoring list with 2,223 career points ... The Irish improved to 5-1 all-time against USF.

Game 17

Notre Dame 70, West Virginia 68 January 9, 2010 Purcell Pavilion at the Joyce Center - Notre Dame, Ind.

	,.,.,				,						
West Virginia	FG-A	3-FG-A	FT-A	REB	PF	TP	Α	то	BK	ST	MIN
Da'Sean Butler	4-20	3-12	2-2	4-5-9	2	13	3	1	0	2	36
Devin Ebanks	0-4	0-1	0-0	1-2-3	1	0		1	0	0	19
Kevin Jones	8-11	1-3	0-0	8-2-10	2	17	2 2 3 1	0	0	0	34
Wellington Smith	3-10	2-5	0-1	5-2-7	2	8	3	0	0	1	30
Darryl Bryant	4-11	3-6	0-0	0-2-2	4	11	1	Ĩ	Õ	Ò	27
Cam Thoroughmar	n 0-0	0-0	0-0	0-0-0	1	0	Ó	Ó	Õ	Õ	4
Joe Mazzulla	3-3	0-0	0-1	0-3-3	4	6	ĭ	ŏ	ŏ	2	14
Danny Jennings	2-2	0-0	0-0	0-1-1	2	4	Ò	ŏ	ĭ	õ	6
Dalton Pepper	2-6	2-5	0-0	0-1-1	õ	6	3	ĭ	Ò	ŏ	12
Casey Mitchell	1-4	1-4	0-0	0-0-0	ŏ	3	Ő	Ö	ŏ	ŏ	9
John Flowers	0-1	0-1	0-0	0-2-2	ĭ	õ	4	ŏ	ŏ	ŏ	
Team	01	01	00	1-0-1		0		0	0	0	2
TOTALS	27-72	12-37	2.4	19-20-39	19	68	19	5	1	5	200
FG%: 1st Half 10-4											
.167; 2nd Half 9-1											
Game .500; Dead		, Guine				- 57.	,	2.110			.,
Notre Dame	FG-A	3-FG-A	FT-A	REB	PF	TP	Α	TO	BK	ST	MIN
Tyrone Nash	5-5	0-0	3-6	2-4-6	4	13	1	0	1	0	31
Tím Abromaitis	4-7	3-4	6-6	0-8-8	2	17	2	3	0	0	34
Luke Harangody	9-15	2-3	4-4	1-4-5	2	24	0	1	1	0	37
Tory Jackson	1-7	0-3	3-4	0-2-2	2	5	7	4	0	0	38
Beń Hansbrough	2-4	1-2	1-4	0-9-9	1	6	10	0	0	1	39
Jonathan Peoples	0-2	0-0	0-0	1-0-1	1	0	1	1	0	1	12
Joey Brooks	2-3	1-1	0-0	0-0-0	1	5	0	0	0	0	9
Team				0-1-1							
TOTALS	23-43	7-13	17-24	4-28-32	13	70	21	9	2	2	200
FG%: 1st Half 18-2	24, .750); 2nd ⊢	lalf 5-	19, .263; 0	Game	e .53!	5; 3-	PT%	: 1st	t Ha	alf 6-7
2nd Half 1-6, .167	; Ġame	.538; F	T%: 1	st Half 3-4	, .75	0; 2r	nd H	alf 1	4-20), .7	'00; C
708. Deadball: 3	,	- /			,	,				· ·	, -

.708; Deadball: 3.	,	,	,
SCORE BY PERIODS	1	2	F
West Virginia	25	43	68
Notre Dame	45	25	70
OFFICIALS I L C L'IL C	D		

OFFICIALS: John Cahill, Gary Prager, Michael Stephens TECHNICALS: West Virginia - None. Notre Dame - None

TECHNICALS: West Virginia - None. Notre Dame - None ATTENDANCE: 9,149 Notes: Notre Dame posted its first win over a top-10 team since defeating Louisville 90-57 on Feb. 12, 2009 ... The Irish's 75.0 percent field goal shooting percentage (18-24) was the best in a half under Mike Brey ... Notre Dame's 85.7 percent three-point field goal percentage (6-7) in the first half was best in a half ever under Brey ... Notre Dame's 17 assists in the first half were the most ever by an Irish team in a half in a BIG EAST game. . Notre Dame led the game for the final 39:21 of the contest ... Luke Harangody took over sole possession of second place on the all-time career scoring list with 2,247 points ... Harangody recorded 20-plus points for the 59th time in his career ... Harangody made his 100th career start ... Ben Hansbrough set a career high with nine rebounds and matched his career best with 10 assists ... Tim Abromaitis scored in double figures for the fifth time ... Tyrone Nash matched his career high and scored in double figures for a personal best third consecutive contest. third consecutive contest.

Game 18 Cincinnati 60, Notre Dame 58 January 16, 2010 Fifth Third Arena - Cincinnati, Ohio

Notre Dame	FG-A	3-FG-A	FT-A	REB	PF	ТР	Α	то	BK	ST	MIN
Tyrone Nash	0-0	0-0	0-0	0-0-0	5	0	1	0	0	1	13
Tim Abromaitis	5-10	1-4	5-8	0-8-8	1	16	0	0	1	2	36
Luke Harangody	5-20	2-5	2-6	0-11-11	4	14	1	4	0	0	38
Tory Jackson (6-8	0-0	0-0	0-3-3	1	13	3	1	0	2	37
Ben Hansbrough	3-7	0-3	2-4	1-0-1	3	8	5	0	0	0	39
Jonathan Peoples	1-5	1-2	0-0	1-0-1	0	3	0	0	0	0	20
Joey Brooks	0-0	0-0	0-0	0-1-1	0	0	0	0	0	0	2
Carleton Scott	2-4	1-3	0-1	0-3-3	1	5	0	0	1	1	15
Team				2-1-3							
TOTALS	22 54	E 17	0 10	1 27 21	15	50	10	F	2	E	200

FG%: 1st Half 12-30, .400; 2nd Half 10-24, .417; Game .407; 3-PT%: 1st Half 2-10, .200; 2nd Half 3-7, .429; Game .294; FT%: 1st Half 6-9, .667; 2nd Half 3-10, .300; Game .474; Deadball: 6, 2.

Cincinnati	FG-A	3-FG-A	FT-A	REB	PF	ТР	Α	то	BK	ST	MIN
Yancy Gates	5-11	0-0	1-2	6-7-13	2	11	0	0	0	0	32
Stevé Toyloy	0-2	0-0	0-0	0-2-2	1	0	0	0	0	0	13
Deonta Ýaúghn	5-13	3-9	2-2	0-7-7	3	15	0	1	0	0	36
Larry Davis	0-5	0-4	0-0	1-1-2	2	0	1	3	0	0	19
Lance Stephenson	3-9	0-1	3-5	2-3-5	1	9	2	3	0	1	25
Dion Dixon	2-9	0-2	3-3	2-3-5	0	7	2	0	0	0	24
Darnell Wilks	1-4	0-0	0-0	2-6-8	3	2	0	0	0	0	12
Rashad Bishop	3-7	1-2	3-4	3-2-5	2	10	1	1	0	1	24
Ibrahima Thomas	0-1	0-0	1-2	0-1-1	0	1	0	0	0	0	3
Jaguon Parker	2-4	1-3	0-0	0-0-0	2	5	1	0	0	0	12
Team				0-1-1							
TOTALS	01 CF	E 91	13 10	10 22 50	17	60	-	0	•		200

 TOTALS
 21-65
 5-21
 13-18
 18-32-50
 17
 60
 7
 8
 0
 2
 200

 FG%:
 1st Half
 10-34, .294;
 2nd Half
 11-31, .355;
 Game
 .323;
 3-PT%:
 1st Half
 3-13, .231;
 2nd Half
 2-8, .250;
 Game
 .238;
 FT%:
 1st Half
 1-13, .846;
 .446;
 .446;
 .446;
 .446;
 .446;
 .446;
 .446;
 .446;
 .446;
 .446;
 .446;
 .446;
 .446;
 .446;
 .446;
 .446;
 .446;
 .446;
 .446;
 .446;
 .446;
 .446;
 .446;
 .446;
 .446;
 .446;
 .446;
 .446;
 .446;
 .446;
 .446;
 .446;
 .446;
 .446;
 .446;
 .446;
 .446;
 .446;
 .446;
 .446;
 .446;
 .446;
 .446;
 .446;
 .446;
 .446;
 .446;
 .446;
 .446;
 .446;
 .446;
 .446;
 .446;
 .446;
 .446;
 .446;
 .446;
 .446

Game .722; Deadball: 2.			
SCORE BY PERIODS	1	2	F
Notre Dame	32	26	58
Cincinnati	25	35	60
OFFICIALS: Karl Hess, Pat Drisc	oll, Brian (D'Connell	
TECHNICALS: Notre Dame - No	one. Cincin	nati - TEAM	

TECHNICALS: Notre Dame - None. Cincinnati - TEAM **ATTENDANCE:** 11,589 **Notes:** Notre Dame lost at Cincinnati for the second straight year ... Tory Jackson dished off his 600th career assist in the game to become just the second player in school his-tory to reach that milestone ... The Irish committed a season-low five turnovers in the game and has nine or fewer turnovers in three consecutive contests ... Ben Hansbrough did not commit a turnover for the second straight game spanning 78 minutes ... It was the sixth contest this season that he did not commit a turnover in a game ... Luke Har-angody recorded his 59th career double-double ... Tim Abromaitis matched his career high with eight rebounds ... Cincinnati's 32.3 shooting percentage was the lowest by an Irish opponent this season ... The rebounding margin (+19) for the Bearcats was the largest against Notre Dame this season.

Game 19

Syracuse 84, Notre Dame 71 January 18, 2010 Purcell Pavilion at the Joyce Center - Notre Dame, Ind.

Syracuse	FG-A	3-FG-A	FT-A	REB	PF	ТР	Α	то	BK	ST	MIN
Rick Jackson	2-4	0-0	2-2	2-2-4	0	6	2	3	3	0	25
Wesley Johnson	8-15	2-4	4-6	1-7-8	4	22	3	0	0	1	40
Arinze Ónuaku	4-7	0-0	5-9	3-4-7	3	13	2 3 1 2 4	2	1	1	33
Andy Rautins	5-9	5-9	6-6	1-3-4	3	21	2	2 5 1	0	1	38
Brandon Triche	2-8		3-3	0-1-1	2	8	4	1	Ĩ	1	27
Scoop Jardine	2-4	0-0	2-2	1-2-3	0	6	6	1	0	0	15
Kris Joseph	3-6	0-0	2-3	3-2-5	2	8	1	0	Ő	1	22
Team				2-4-6							
TOTALS	26-53	8-17	24-31	13-25-38	14	84	19	11	5	5	200
FG%: 1st Half 14-	26. 538						91:3	3-PT	%:1	st ⊢	lalf 7-11
.636; 2nd Half 1-6	5167:	Game .	471: F	Г%: 1st Ha	alf 4-	66	67:2	2nd I	Half	20-	25800
Game .774; Dead			,.			-,					
,											
Notre Dame	FG-A	3-FG-A		REB	PF	TP	Α	то	BK	ST	MIN
Tyrone Nash	0-3	0-0	1-2	1-1-2	4	1	0	1	0	1	19
Tím Abromaitis	10-17	5-11	1-2	2-0-2	4	26	3	1	1	0	38
Luke Harangody	13-26	1-5	4-4	5-9-14	4	31	0	2 3	0	1	40
Tory Jackson	0-7	0-3	2-2	0-1-1	1	2	15	3	0	2	40
Ben Hansbrough	2-7	2-7	3-3	0-1-1	4	9	2	2 1	0	0	31
Jonathan Peoples	0-2	0-2	0-0	0-2-2	3	0	0	1	0	0	13
Carleton Scott	1-5	0-2	0-0	6-3-9	3	2	2	1	0	0	19
Team				2-2-4							
TOTALC	ac (7	0 20	11 12	16-19-35	23	71	22	11	1	4	200
TOTALS	26-6/	0-30	11-13								
FG%: 1st Half 13-									%:1		
FG%: 1st Half 13-	34, .382	2; 2nd H	lalf 13	-33, .394;	Gan	ne .38	88; 3	3-PT		st⊦	lalf 5-15
FG%: 1st Half 13- .333; 2nd Half 3-1	-34, .382 15, .200	2; 2nd H	lalf 13	-33, .394;	Gan	ne .38	88; 3	3-PT		st⊦	lalf 5-15
FG%: 1st Half 13-	-34, .382 15, .200 Iball: 2.	2; 2nd H	lalf 13	-33, .394;	Gan	ne .38	88; 3	3-PT		st⊦	lalf 5-15
FG%: 1st Half 13- .333; 2nd Half 3-1 Game .846; Dead	-34, .382 15, .200 Iball: 2.	2; 2nd H	lalf 13	-33, .394; FT%: 1st F	Gan Ialf 1	ne .38	88; 3 500;	3-PT		st⊦	lalf 5-15

OFFICIALS: Tim Higgins, Ed Hightower, Tim Clougherty TECHNICALS: Syracuse - None. Notre Dame - None ATTENDANCE: 9,149

ATTENDANCE: 9,149 Notes: Luke Harangody notched his fourth 30-plus point performance and 13th of his career his with his 31-point performance ... He also registered his 60th career double-double and ninth of the season ... Tim Abromaitis topped the 20-point mark for the fourth time with his 26 points (personal best in a BIG EAST game)... Syracuse improved to 23-18 in the 41 meetings between the two teams ... Tory Jackson's 15 assists were a career high and marked the most-ever by an Irish player in a BIG EAST game ... Jackson has dished off 10-plus career assists in seven career outings ... Notre Dame has dished off 20-plus assists in eight contests this season.

Game 20

Notre Dame 87, DePaul 77 January 23, 2010 Purcell Pavilion at the Joyce Center - Notre Dame, Ind.

DePaul	FG-A	3-FG-A	FT-A	REB	PF	ТР	А	то	BK	ST	MIN
Devin Hill	6-11	1-3	2-4	3-5-8	5	15	1	0	4	0	38
Krys Faber	1-5	0-0	2-2	2-2-4	4	4	1	1	0	0	18
Jeremiah Kelly	0-6	0-4	0-0	2-0-2	0	0	4	1	0	1	40
Eric Wallace '	3-6	0-1	0-1	1-2-3	3	6	0	0	1	0	19
Will Walker	15-30	4-13	1-1	0-5-5	1	35	4	1	0	1	40
Mike Stovall	5-9	4-4	0-0	0-3-3	4	14	4	0	0	0	25
Nate Rogers	1-1	1-1	0-0	1-3-4	3	3	0	1	0	0	12
Tony Freeland	0-0	0-0	0-0	0-1-1	2	0	0	0	0	0	3
Jimmy Drew	0-0	0-0	0-0	0-0-0	1	0	0	0	0	0	1
Kene Obi	0-0	0-0	0-0	0-2-2	2	Ō	0	1	0	0	4
Team				1-2-3							

 TOTALS
 31-68
 10-26
 5-8
 10-25-35
 25
 77
 14
 5
 5
 2
 200

 FG%:
 1st Half
 12-33, .364; 2nd Half
 19-35, .543; Game .456; 3-PT%:
 1st Half
 3-11, .273; 2nd Half
 7-15, .467; Game .385; FT%:
 1st Half
 0-1, .000; 2nd Half
 5-7, .714; .273; 2nd Half
 2
 200
 1
 1
 1
 1
 1
 1
 1
 1
 1
 1
 1
 1
 1
 1
 1
 1
 1
 1
 1
 1
 1
 1
 1
 1
 1
 1
 1
 1
 1
 1
 1
 1
 1
 1
 1
 1
 1
 1
 1
 1
 1
 1
 1
 1
 1
 1
 1
 1
 1
 1
 1
 1
 1
 1
 1
 1
 1
 1
 1
 1
 1
 1
 1
 1
 1
 1
 1
 1
 1
 1
 1
 1
 Game .625; Deadball: 1.

Notre Dame	FG-A	3-FG-A	FT-A	REB	PF	ТР	Α	то	BK	ST	MIN
Tyrone Nash	4-6	0-0	5-7	4-6-10	2	13	2	0	0	0	34
Tím Abromaitis	9-16	5-9	7-8	0-6-6	0	30	3	0	0	1	33
Luke Harangody	8-20	0-2	8-11	3-8-11	3	24	2	1	2	0	38
Tory Jackson	1-4	0-1	3-4	1-1-2	3	5	7	0	0	0	37
Beń Hansbrough	4-9	2-4	5-7	3-7-10	1	15	7	1	0	0	34
Jonathan Peoples	0-2	0-1	0-0	0-0-0	2	0	1	0	0	1	14
Joey Brooks	0-0	0-0	0-0	0-1-1	0	0	0	0	0	0	2
Carleton Scott	0-2	0-1	0-0	1-0-1	Ő	Ō	0	Ő	Ō	Ō	8
Toam				1 0 1							

 1-0-1
 1-0-1

 TOTALS
 26-59

 7-18
 28-37

 73.29-42
 11

 87
 22

 20
 2

 200

 FG%: 1st Half 14-31, .452; 2nd Half 12-28, .429; Game .441; 3-PT%: 1st Half 4-11, .364; 2nd Half 3-7, .429; Game .389; FT%: 1st Half 5-10, .500; 2nd Half 23-27, .852; Game .575; Deadball: 4.

 SCORE BY PERIODS
 1

 2
 2

 4
 2

 4
 2

 4
 2

 4
 2

 5
 0

 4
 2

 4
 2

 5
 0

 4
 2

 4
 2

 5
 0

 4
 2

 4
 2

 5
 0

 4
 2

 4
 4

 4
 4

 5
 0

 4
 4

 4
 4

 4
 4

 4
 4

 4
 4

 4
 4

 5
 0

 4
 4

 4
 4

 4
 4

 5
 0

 5
 0

 6

 <

F 77 87

TECHNICALS: DePaul - None. Notre Dame - None **ATTENDANCE:** 9,149 **Notes:** Notre Dame and DePaul met for the 100th time ... Notre Dame now leads the all-time series 56-44 and has won five straight over the Blue Demons ... Luke Harangody registered his 61st career double-double and 10th of the season ... It also marked the 61st time in his career with 20-plus points ... Harangody moved into second on Notre Dame's all-time career rebounding list with 1,147 ... Ben Hansbrough's 10 rebounds was a new career high and the double-double was the second of his career ... Tyrone Nash notched his first career double-double .. Tim Abromaitis topped the 30-point mark for the second time this season and his 30 points marked a BIG EAST career-high ... Abromaitis won the Wendell Smith Award which is given annually to the game's most outstanding player ... Notre Dame finished the first half with no turnovers, the first time in the Mike Brey era that the Irish did not have a turnover in the first half ... The two turnovers were the fewest ever under Brey ... Notre Dame's three players with double-doubles were the most since the Irish had four with double-doubles on Feb. 9, 2002 in a 116-111 quadruple overtime win against at Georgetown.

Game 21

Villanova 90, Notre Dame 72 January 27, 2010 Wachovia Center - Philadelphia, Pa

Wachovia Center -	Philad	elphia, l	Pa.									
Notre Dame	FG-A	3-FG-A	FT-A	REB	PF	ТР	А	то	BK	ST	MIN	
Tyrone Nash	4-5	0-0	4-7	2-4-6	4	12		1	0	0	23	
Tim Abromaitis	3-13	2-8	8-10	2-3-5	3	16	2 2 1	0	0	Ō	37	
Luke Harangody	8-14	0-2	5-9	3-6-9	2	21		4	1	1	37	
Tory Jackson	2-6	2-4	0-2	0-0-0	3	6	7	3	0	2 1	38	
Ben Hansbrough	2-3	1-2	2-2	0-1-1	5	7	2	3 3 3	0		19	
Jonathan Peoples	3-7	2-5	0-0	1-2-3	2	8	2 2 1	3	2	0	25	
Joey Brooks	1-2	0-0	0-0	0-0-0	0	2		0	0	1	7	
Carleton Scott	0-1	0-1	0-0	1-1-2	3	0	1	0	3	1	11	
Jack Cooley	0-0	0-0	0-0	0-0-0	0	0	0	0	0	0	3	
Team	00 54	= 00	10.00	5-2-7		70	10	4.4	~	~	200	
TOTALS	23-51			14-19-33				14 DT	6		200	11
FG%: 1st Half 13-3												
.182; 2nd Half 5-1		; Game	.318;	FT%: ISt F	lall	12-19	, .6.	52; Z	nar	lall	/-11,	.636;
Game .633; Deadb	Dall: 4.											
Villanova	FG-A	3-FG-A	FT-A	REB	PF	ТР	А	то	BK	ST	MIN	
Antonio Pena	5-8	0-0	4-6	2-8-10	2	14	3	1	0	0	32	
Scottie Reynolds	6-13	1-4	4-4	1-0-1	3	17	1	1	Õ	3	23	
Corey Fisher	5-7	2-3	5-5	1-1-2	2	17	6	3	0	1	27	
Reggie Redding	3-4	1-2	2-3	2-2-4	2 3	9	3	0	0	3	20	
Corey Stokes	3-8	2-6	1-2	1-3-4	2 3	9	3 2 4	1	1	0	27	
Maalik Wayns	2-6	1-1	5-6	0-1-1		10		3	0	0	21	
Mouphtaoú Yarou	1-1	0-0	0-0	0-1-1	1	2	1	1	0	0	9	
Domic Cheek	1-3	1-2	1-2	2-1-3	0	4	0	0	0	0	10	
Maurice Sutton	0-1	0-0	0-0	0-0-0	0	0	0	0	0	0	3	
Taylor King	3-9	2-6	0-0	2-2-4	3	8	0	1	1	0	22	
Isaiah Armwwod	0-0	0-0	0-0	0-0-0	4	0	0	0	0	0	6	
Team	20 (0	10.24		5-2-7	22	90	20	11	2	-	200	
TOTALS FG%: 1st Half 14-3				16-21-37				11 D DTO				15
.400; 2nd Half 4-9												
Game .786; Deadb		Game	+I/,I	1 /0. 150116	111 / -		550,	Znu	IId)-1/,	.002,
SCORE BY PERIOE			1	2			F					
Notre Dame			40	32	,		72					
Villanova			41	49			90					
OFFICIALS: John C	Cahill, F	arl Walt					- •					
TECHNICALS, Not												

OFFICIALS: John Cahill, Earl Walton, Brian O'Connell TECHNICALS: Notre Dame - None. Villanova - None ATTENDANCE: 17,619 Notes: Notre Dame fell to 1-3 against ranked opponents as the Irish faced their fourth top-10 team of the season ... The Irish are now 2-11 in their last 13 BIG EAST regular-season road games ... Notre Dame is 14-18 all-time against Villanova ... Luke Harangody topped the 20-point mark for the 62nd time in his career ... Tyrone Nash reached double figures for the ninth time this season ... Tim Abromaitis extended his double-figure scoring streak to six games.

Game 22 Rutgers 74, Notre Dame 73 January 30, 2010

Louis Brown Athletic Center - Piscataway, N.J.

Notre Dame	FG-A	3-FG-A	FT-A	REB	PF	TP	A	TO	BK	ST	MIN
Tyrone Nash	3-5	0-0	0-0	0-1-1	4	6	2	1	0	3	26
Tím Abromaitis	6-13	3-7	2-2	3-7-10	4	17	2	1	0	0	39
Luke Harangody	8-26	1-5	2-2	1-6-7	0	19	2	1	1	0	39
Tory Jackson	5-8	1-2	0-1	1-5-6	5	11	3	2	0	1	39
Ben Hansbrough	6-12	3-4	3-3	1-4-5	3	18	5	2	0	4	37
Jonathan Peoples	0-3	0-1	2-2	1-0-1	4	2	1	0	0	0	16
Joey Brooks	0-1	0-0	0-0	0-0-0	0	0	0	0	0	1	3
Carleton Scott	0-0	0-0	0-0	0-0-0	Ō	Ō	0	0	0	0	1
T				0 4 7							

 3.4.7
 0.0
 0.0
 0.0
 1

 TOTALS
 26-68
 8-19
 9-10
 10-27-37
 20
 73
 15
 7
 1
 9
 200

 FG%:
 1st Half 14-32, .438; 2nd Half 14-36, .389; Game .412; 3-PT%:
 1st Half 2-7, .286; 2nd Half 6-12, .500; Game .421; FT%:
 1st Half 5-5, 1.000; 2nd Half 4-5, .800; Game .900; Deadball:
 0.0
 0.0
 1
 1
 1
 1
 1
 1
 1
 1
 1
 1
 1
 1
 1
 1
 1
 1
 1
 1
 1
 1
 1
 1
 1
 1
 1
 1
 1
 1
 1
 1
 1
 1
 1
 1
 1
 1
 1
 1
 1
 1
 1
 1
 1
 1
 1
 1
 1
 1
 1
 1
 1
 1
 1
 1
 1
 1
 1
 1
 1
 1
 1
 1
 1
 1
 1
 1
 1
 1
 1
 1
 <td

Rutgers	FG-A	3-FG-A	FT-A	REB	PF	ТР	Α	то	BK	ST	MIN
Dane Miller	4-15	1-5	3-5	5-5-10	1	12	2	5	0	1	35
Jonathan Mitchell	5-14	2-5	0-0	4-3-7	1	12	0	0	0	1	34
Hamady Ndiaye	3-6	0-0	4-5	1-4-5	3	10	0	1	6	0	38
Mike Rósario '	8-15	4-8	4-4	2-5-7	2	24	1	2	0	0	33
James Beatty	3-6	1-2	3-6	1-8-9	1	10	5	2	0	3	33
Austin Johnson	0-0	0-0	0-0	0-2-2	3	0	0	1	1	0	8
Patrick Jackson	0-1	0-1	0-0	0-2-2	0	0	0	1	1	0	5
Mike Coburn	1-3	0-1	4-6	0-1-1	0	6	2	0	0	0	14
Team				212							

 Z-1-3
 Z-1-3

 TOTALS
 24-60
 8-22
 18-26
 15-31-46
 11
 74
 10
 12
 8
 5
 200

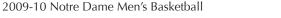
 FG%: 1st Half 12-33, .364; 2nd Half 12-27, .444; Game .400; 3-PT%: 1st Half 6-16, .375; 2nd Half 2-6, .333; Game .364; FT%: 1st Half 3-5, .600; 2nd Half 15-21, .714; Game .692; Deadball: 2.
 2.

. 73 74

SCORE BY PERIODS	1	2
Notre Dame	35	38
Rutgers	33	41
OFFICIALS: Bob Donato, J	John Gaffney, Gary	Prager

TECHNICALS: Notre Dame - None. Rutgers - None

ATTENDANCE: 7,049 **Notes:** Tim Abromaitis recorded his first career double-double with 17 points and a career-high 10 rebounds ... Luke Harangody extended his double-figure scoring streak to 27 straight games ... Notre Dame's nine steals were the second most this season and most in a BIG EAST game. ... Notre Dame has dished off 10-plus assists in all 22 games ... The loss snapped a five-game win streak for the Irish against Rutgers.



Score bit Ferriols
 1
 2

 DePaul
 27
 50

 Notre Dame
 37
 50

 OFFICIALS: Mike Kitts, Wally Rutecki, Bill McCarthy
 TECHNICALS: DePaul - None. Notre Dame - None

 ATTENDANCE: 0.140

2009-10 Notre Dame Men's Basketball Notre Dame Combined Team Statistics (as of Jan 30, 2010) All games

	RECOR				ov	'ERAI	_L		IOME			WAY			NEU		L	_				
	ALL GA		_			15-7			13-2			1-4				-1						
	CONFE			_		4-5			3-1			1-4				-0						
	NON-C	ONFE	RENC	E		11-2			10-1			0-0			1	-1						
					Total		3-Poi	nt	F-Thro	w		Rebou	nds									
##	Player	gp-gs	min	avg	fg-fga	fg%	3fg-fga	3fg%	ft-fta	ft%	off	def	tot	avg	pf	dq	а	to	blk	stl	pts	avg
44	HARANGODY, Luke	22-22	776	35.3	201-412	.488	21-71	.296	110-144	.764	51	163	214	9.7	51	0	38	47	18	13	533	24.2
21	ABROMAITIS, Tim	22-14	644	29.3	122-232	.526	62-130	.477	61-71	.859	24	80	104	4.7	48	0	33	29	6	11	367	16.7
23	HANSBROUGH, Ben	22-22	728	33.1	78-162	.481	40-87	.460	62-86	.721	16	59	75	3.4	49	2	110	32	2	22	258	11.7
03	JACKSON, Tory	22-22	784	35.6	60-159	.377	21-62	.339	34-55	.618	12	50	62	2.8	39	1	125	34	3	25	175	8.0
01	NASH, Tyrone	22-22	528	24.0	64-113	.566	0-0	.000	42-70	.600	53	63	116	5.3	61	1	31	27	9	14	170	7.7
20	PEOPLES, Jonathan	22-8	448	20.4	37-87	.425	18-43	.419	12-18	.667	18	31	49	2.2	29	0	39	27	5	17	104	4.7
34	SCOTT, Carleton	21-0		13.8	28-62	.452	5-22	.227	7-9	.778	29	46	75	3.6	27	0	20	14	20	8	68	3.2
32	BROOKS, Joey	16-0	70		13-29	.448	3-6	.500	8-12	.667	5	4	9	0.6	9	0	4	4	0	8	37	2.3
33	BROGHAMMER, Mike	11-0	58	5.3	9-19	.474	1-4	.250	3-7	.429	7	6	13	1.2	8	0	2	3	1	2	22	2.0
45	COOLEY, Jack	12-0	48		4-14	.286	0-0	.000	3-8	.375	14	7	21	1.8	5	0	1	3	3	1	11	0.9
05	KOPKO, Tom	8-0	13	1.6	3-6	.500	2-4	.500	0-0	.000	0	0	0	0.0	2	0		1	0	0	8	1.0
	ANDREE, Tim	7-0	14	2.0	2-5	.400	0-0	.000	0-0	.000	2	1	3	0.4	0	0	1	3	0	1	4	0.6
11	Team	10	17	2.0	25	.100	00	.000	00	.000	37	40	77	0.4	0	0	-	3	0		т	0.0
	Total	22	4400		621-1300	178	173-429	103	342-480	.713	268	550		37.2	328	4	404	227	67	122	1757	79.9
	Opponents	22	4400		584-1336		163-439		253-341			491		33.9				237			1584	72.0
	орронениз	22	4400		504-1550	.437	103-437	.371	200-041	.742	233	471	740	33.7	371		500	237	15	120	1304	12.0
TE	AM STATISTICS			ND	OP	P			Date	0	ppone	ent							Scor	e		Att.
SC	ORING			757	158	34			11-14-09	N	ORTH	FLOF	RIDA				W		86-6	5	8	048
	pints per game			79.9	72	.0			11-16-09	S	T. FRA	ANCIS	(PA)				W		95-7	2	7	512
	coring margin			-7.9		-			11-19-09			BEACH	I STA	TE			W		82-6			876
	LD GOALS-ATT		621-1		584-133				11-22-09		BERT			_			W		91-7			682
	eld goal pct OINT FG-ATT		173-	478 420	.43 163-43				11-24-09			SAW		-			W		80-6			015
	point FG pct			403	.37				11-27-09 11-28-09		S NORT	nweste	ern				L		58-7 64-5			308 308
	pt FG made per game		•	7.9		.4			12-1-09			STAT	E				W		04-5 80-7			033
	EE THROWS-ATT		342-		253-34				12-6-09		CF	JIAI	L				W		90-7			0033
Fr	ee throw pct			713	.74	12			12-9-09		PUI						w		93-7			605
F-	Throws made per game			15.5	11				12-12-09			A MAF	RYMO	UNT			L		85-8	7		574
	BOUNDS			818	74				12-19-09	U	CLA						W		84-7	3	9	149
	ebounds per game			37.2	33	.9			12-22-09		JCKN						W		101-6			612
R	ebounding margin			-3.3	20	-			12-30-09			DENCI					W		93-7			149
	SISTS			404 18.4	30 14				1-2-10			ecticu	t				L		70-8			294
	ssists per game RNOVERS			227	23				1-5-10 1-9-10		USF	/IRGII					W		74-7 70-6			107 149
	irnovers per game			10.3	10				1-9-10		Cinci		MA				W		70-0 58-6			589
	urnover margin			-0.5		-			1-18-10		YRAC						L		50-0 71-8			149
As	ssist/turnover ratio			1.8	1	.3			1-23-10		EPAU						w		87-7			149
	EALS			122	12	28			1-27-10		Villan						L		72-9			619
	eals per game			5.5		.8		*	1-30-10	at	Rutge	ers					L		73-7	4	7	049
	CKS			67		13																
	ocks per game		104	3.0		.3			Conferen													
			124		6427 5 1153			^ =	Chicago	Invitati	onal C	haller	ige									
	ome games-Avg/Game eutral site-Avg/Game		15-8	J14 -	5-1153 2-330																	
140				-	2-000																	
		st 2n		tals																		
Not	re Dame 8	62 89	5 1	757																		

 Notre Dame
 862
 895
 1757

 Opponents
 697
 887
 1584

2009-10 Notre Dame Men's Basketball Notre Dame Season Box Score (as of Jan 30, 2010) All games

RECORD:	OVERALL	HOME	AWAY	NEUTRAL
ALL GAMES	15-7	13-2	1-4	1-1
CONFERENCE	4-5	3-1	1-4	0-0
NON-CONFERENCE	11-2	10-1	0-0	1-1

					Total		3-Point F-Throw		w	Rebounds												
##	Player	gp-gs	min	avg	fg-fga	fg%	3fg-fga	3fg%	ft-fta	ft%	off	def	tot	avg	pf	dq	а	to	blk	stl	pts	avg
44	HARANGODY, Luke	22-22	776	35.3	201-412	.488	21-71	.296	110-144	.764	51	163	214	9.7	51	0	38	47	18	13	533	24.2
21	ABROMAITIS, Tim	22-14	644	29.3	122-232	.526	62-130	.477	61-71	.859	24	80	104	4.7	48	0	33	29	6	11	367	16.7
23	HANSBROUGH, Ben	22-22	728	33.1	78-162	.481	40-87	.460	62-86	.721	16	59	75	3.4	49	2	110	32	2	22	258	11.7
03	JACKSON, Tory	22-22	784	35.6	60-159	.377	21-62	.339	34-55	.618	12	50	62	2.8	39	1	125	34	3	25	175	8.0
01	NASH, Tyrone	22-22	528	24.0	64-113	.566	0-0	.000	42-70	.600	53	63	116	5.3	61	1	31	27	9	14	170	7.7
20	PEOPLES, Jonathan	22-8	448	20.4	37-87	.425	18-43	.419	12-18	.667	18	31	49	2.2	29	0	39	27	5	17	104	4.7
34	SCOTT, Carleton	21-0	289	13.8	28-62	.452	5-22	.227	7-9	.778	29	46	75	3.6	27	0	20	14	20	8	68	3.2
32	BROOKS, Joey	16-0	70	4.4	13-29	.448	3-6	.500	8-12	.667	5	4	9	0.6	9	0	4	4	0	8	37	2.3
33	BROGHAMMER, Mike	11-0	58	5.3	9-19	.474	1-4	.250	3-7	.429	7	6	13	1.2	8	0	2	3	1	2	22	2.0
45	COOLEY, Jack	12-0	48	4.0	4-14	.286	0-0	.000	3-8	.375	14	7	21	1.8	5	0	1	3	3	1	11	0.9
05	KOPKO, Tom	8-0	13	1.6	3-6	.500	2-4	.500	0-0	.000	0	0	0	0.0	2	0	0	1	0	0	8	1.0
41	ANDREE, Tim	7-0	14	2.0	2-5	.400	0-0	.000	0-0	.000	2	1	3	0.4	0	0	1	3	0	1	4	0.6
	Team										37	40	77					3				
	Total	22	4400		621-1300	.478	173-429	.403	342-480	.713	268	550	818	37.2	328	4	404	227	67	122	1757	79.9
	Opponents	22	4400		584-1336	.437	163-439	.371	253-341	.742	255	491	746	33.9	397	11	308	237	73	128	1584	72.0

Score by Periods	1st	2nd	Totals
Notre Dame	862	895	1757
Opponents	697	887	1584

2009-10 Notre Dame Men's Basketball Notre Dame Season Box Score (as of Jan 30, 2010) Conference games

RECORD:	OVERALL	HOME	AWAY	NEUTRAL
ALL GAMES	4-5	3-1	1-4	0-0
CONFERENCE	4-5	3-1	1-4	0-0
NON-CONFERENCE	0-0	0-0	0-0	0-0

					Total		3-Poi	nt	F-Thro	w	Rebounds		Rebounds										
##	Player	gp-gs	min	avg	fg-fga	fg%	3fg-fga	3fg%	ft-fta	ft%	off	def	tot	avg	pf	dq	а	to	blk	stl	pts	avg	
44	HARANGODY, Luke	9-9	344	38.2	84-192	.438	11-33	.333	40-59	.678	24	61	85	9.4	23	0	8	20	6	5	219	24.3	
21	ABROMAITIS, Tim	9-9	314	34.9	52-109	.477	27-61	.443	31-39	.795	13	41	54	6.0	20	0	17	14	2	5	162	18.0	
23	HANSBROUGH, Ben	9-9	312	34.7	27-67	.403	13-34	.382	23-34	.676	7	33	40	4.4	27	2	46	14	1	8	90	10.0	
01	NASH, Tyrone	9-9	224	24.9	28-50	.560	0-0	.000	19-29	.655	26	22	48	5.3	28	1	12	7	2	7	75	8.3	
03	JACKSON, Tory	9-9	350	38.9	24-66	.364	6-23	.261	15-22	.682	2	20	22	2.4	24	1	60	16	0	10	69	7.7	
20	PEOPLES, Jonathan	9-0	148	16.4	10-31	.323	8-18	.444	8-10	.800	7	9	16	1.8	16	0	9	8	3	5	36	4.0	
34	SCOTT, Carleton	8-0	79	9.9	4-17	.235	2-9	.222	0-1	.000	10	11	21	2.6	11	0	6	2	7	2	10	1.3	
32	BROOKS, Joey	6-0	24	4.0	3-6	.500	1-1	1.000	0-0	.000	0	3	3	0.5	2	0	2	0	0	2	7	1.2	
45	COOLEY, Jack	2-0	4	2.0	0-0	.000	0-0	.000	0-0	.000	0	0	0	0.0	0	0	0	0	0	0	0	0.0	
33	BROGHAMMER, Mike	1-0	1	1.0	0-0	.000	0-0	.000	0-0	.000	0	0	0	0.0	0	0	0	0	0	0	0	0.0	
	Team										22	16	38					1					
	Total	9	1800		232-538	.431	68-179	.380	136-194	.701	111	216	327	36.3	151	4	160	82	21	44	668	74.2	
	Opponents	9	1800		246-565	.435	68-198	.343	126-168	.750	130	228	358	39.8	159	1	129	87	46	43	686	76.2	

Score by Periods	1st	2nd	Totals
Notre Dame	339	329	668
Opponents	289	397	686

2009-10 Notre Dame Men's Basketball Notre Dame Season Schedule/Results & Leaders (as of Jan 30, 2010) All games

ALL GAMES15-713-2CONFERENCE4-53-1NON-CONFERENCE11-210-1DateOpponentScoreAtt.	1-4 1-1 1-4 0-0 0-0 1-1 High Points High Rebounds
NON-CONFERENCE 11-2 10-1	0-0 1-1
Date Opponent Score Att.	High Points High Rebounds
11-14-09 NORTH FLORIDA W 86-65 8048	(19)HANSBROUGH, Ben (7)HARANGODY, Luke
	(19)HARANGODY, Luke
11-16-09 ST. FRANCIS (PA) W 95-72 7512	(27)HARANGODY, Luke (9)HARANGODY, Luke
	(29)HARANGODY, Luke (12)HARANGODY, Luke
11-22-09 ^LIBERTY W 91-72 7682	(32)HARANGODY, Luke (9)HARANGODY, Luke
11-24-09 ^KENNESAW STATE W 80-62 7015	(29)HARANGODY, Luke (15)HARANGODY, Luke
11-27-09 ^vs Northwestern 58-72 L 3308	(21)HARANGODY, Luke (9)HARANGODY, Luke
11-28-09 ^vs St. Louis W 64-52 3308	(18)HARANGODY, Luke (10)Nash, Tyrone
12-1-09 IDAHO STATE W 80-70 8033	(27)HARANGODY, Luke (12)HARANGODY, Luke
12-6-09 UCF W 90-72 8004	(31)ABROMAITIS, Tim (7)SCOTT, Carleton
	(7)HARANGODY, Luke
12-9-09 IUPUI W 93-70 7605	(22)HANSBROUGH, Ben (11)HARANGODY, Luke
12-12-09 LOYOLA MARYMOUNT 85-87 L 8574	(24)HARANGODY, Luke (11)HARANGODY, Luke
12-19-09 UCLA W 84-73 9149	(23)HARANGODY, Luke (8)NASH, Tyrone
12-22-09 BUCKNELL W 101-69 8612	(20)HARANGODY, Luke (11)HARANGODY, Luke
12-30-09 *PROVIDENCE W 93-78 9149	(23) PEOPLES, Jonathan (13) HARANGODY, Luke
1-2-10 *at Connecticut 70-82 L 16294	(31)HARANGODY, Luke (9)HARANGODY, Luke
1-5-10 *at USF W 74-73 5107	(36)HARANGODY, Luke (7)NASH, Tyrone
1-9-10 *WEST VIRGINIA W 70-68 9149	(24)HARANGODY, Luke (9)HANSBROUGH, Ben
1-16-10 *at Cincinnati 58-60 L 11589	(16)ABROMAITIS, Tim (11)HARANGODY, Luke
1-18-10 *SYRACUSE 71-84 L 9149	(31)HARANGODY, Luke (14)HARANGODY, Luke
1-23-10 *DEPAUL W 87-77 9149	(30)ABROMAITIS, Tim (11)HARANGODY, Luke
1-27-10 *at Villanova 72-90 L 17619	(21)HARANGODY, Luke (9)HARANGODY, Luke
1-30-10 *at Rutgers 73-74 L 7049	(19)HARANGODY, Luke (10)ABROMAITIS, Tim

* = Conference game

^ = Chicago Invitational Challenge

Attendance Summary	Games	Attend	Avg/Game
Home	15	124706	8314
Away	5	57658	11532
Neutral	2	6616	3308
Total	22	188980	8590

2009-10 Notre Dame Men's Basketball Notre Dame Extended Season Box Score (as of Jan 30, 2010) All games

RECORD:	OVERALL	HOME	AWAY	NEUTRAL
ALL GAMES	15-7	13-2	1-4	1-1
CONFERENCE	4-5	3-1	1-4	0-0
NON-CONFERENCE	11-2	10-1	0-0	1-1

					Total		3-Poin	t	F-Throw	V		Rebo	unds													
##	Player	gp-gs	min	avg	fg-fga	fg%	3fg-fga	3fg%	ft-fta	ft%	off	def	tot	avg	pf	dq	а	a/g	to	to/g	a/to	blk	blk/g	stl stl/g	pts	avg
44	HARANGODY, Luke	22-22	776	35.3	201-412	.488	21-71	.296	110-144	.764	51	163	214	9.7	51	0	38	1.73	47	2.14	0.81	18	0.82	13 0.59	533	24.2
21	ABROMAITIS, Tim	22-14	644	29.3	122-232	.526	62-130	.477	61-71	.859	24	80	104	4.7	48	0	33	1.50	29	1.32	1.14	6	0.27	11 0.50	367	16.7
23	HANSBROUGH, Ben	22-22	728	33.1	78-162	.481	40-87	.460	62-86	.721	16	59	75	3.4	49	2	110	5.00	32	1.45	3.44	2	0.09	22 1.00	258	11.7
03	JACKSON, Tory	22-22	784	35.6	60-159	.377	21-62	.339	34-55	.618	12	50	62	2.8	39	1	125	5.68	34	1.55	3.68	3	0.14	25 1.14	175	8.0
01	NASH, Tyrone	22-22	528	24.0	64-113	.566	0-0	.000	42-70	.600	53	63	116	5.3	61	1	31	1.41	27	1.23	1.15	9	0.41	14 0.64	170	7.7
20	PEOPLES, Jonathan	22-8	448	20.4	37-87	.425	18-43	.419	12-18	.667	18	31	49	2.2	29	0	39	1.77	27	1.23	1.44	5	0.23	17 0.77	104	4.7
34	SCOTT, Carleton	21-0	289	13.8	28-62	.452	5-22	.227	7-9	.778	29	46	75	3.6	27	0	20	0.95	14	0.67	1.43	20	0.95	8 0.38	68	3.2
32	BROOKS, Joey	16-0	70	4.4	13-29	.448	3-6	.500	8-12	.667	5	4	9	0.6	9	0	4	0.25	4	0.25	1.00	0	0.00	8 0.50	37	2.3
33	BROGHAMMER, Mike	11-0	58	5.3	9-19	.474	1-4	.250	3-7	.429	7	6	13	1.2	8	0	2	0.18	3	0.27	0.67	1	0.09	2 0.18	22	2.0
45	COOLEY, Jack	12-0	48	4.0	4-14	.286	0-0	.000	3-8	.375	14	7	21	1.8	5	0	1	0.08	3	0.25	0.33	3	0.25	1 0.08	11	0.9
05	KOPKO, Tom	8-0	13	1.6	3-6	.500	2-4	.500	0-0	.000	0	0	0	0.0	2	0	0	0.00	1	0.13	0.00	0	0.00	0 0.00	8	1.0
41	ANDREE, Tim	7-0	14	2.0	2-5	.400	0-0	.000	0-0	.000	2	1	3	0.4	0	0	1	0.14	3	0.43	0.33	0	0.00	1 0.14	4	0.6
	Total	22	4400		621-1300	.478	173-429	.403	342-480	.713	268	550	818	37.2	328	4	404	18.36	227	10.32	1.78	67	3.05	122 5.55	1757	79.9
	Opponents	22	4400		584-1336	.437	163-439	.371	253-341	.742	255	491	746	33.9	397	11	308	14.00	237	10.77	1.30	73	3.32	128 5.82	1584	72.0

Score by Periods	1st	2nd	Totals
Notre Dame	862	895	1757
Opponents	697	887	1584

2009-10 Notre Dame Men's Basketball Notre Dame Overall Team Statistics (as of Jan 30, 2010) All games

TEAM STATISTICS	ND	OPP
SCORING	1757	1584
Points per game	79.9	72.0
Scoring margin	+7.9	-
FIELD GOALS-ATT	621-1300	584-1336
Field goal pct	.478	.437
3 POINT FG-ATT	173-429	163-439
3-point FG pct	.403	.371
3-pt FG made per game	7.9	7.4
FREE THROWS-ATT	342-480	253-341
Free throw pct	.713	.742
F-Throws made per game	15.5	11.5
REBOUNDS	818	746
Rebounds per game	37.2	33.9
Rebounding margin	+3.3	-
ASSISTS	404	308
Assists per game	18.4	14.0
TURNOVERS	227	237
Turnovers per game	10.3	10.8
Turnover margin	+0.5	-
Assist/turnover ratio	1.8	1.3
STEALS	122	128
Steals per game	5.5	5.8
BLOCKS	67	73
Blocks per game	3.0	3.3
WINNING STREAK	0	-
Home win streak	1	-
ATTENDANCE	124706	64274
Home games-Avg/Game	15-8314	5-11532
Neutral site-Avg/Game	-	2-3308

Score by Periods	1st	2nd	Totals
Notre Dame	862	895	1757
Opponents	697	887	1584

2009-10 Notre Dame Men's Basketball Notre Dame Team Game-by-Game Comparison (as of Jan 30, 2010) All games

Opponent	1st	2nd	Score	Mar	Total FG	FG Pct	3-Pointers	3FG Pct	Free Throws	FT Pct	Rebo	unds	Assist	T/Over	Block	Steal	Fouls
NORTH FLORIDA	47/16	39/49	86-65	+21	28-50/27-55	.560/.491	14-25/7-15	.560/.467	16-19/4-5	.842/.800	29/22	+7	21/16	11/12	4/1	7/6	8/14
ST. FRANCIS (PA)	45/38	50/34	95-72	+23	34-61/26-54	.557/.481	12-23/13-19	.522/.684	15-22/7-10	.682/.700	40/21	+19	20/16	13/16	4/1	8/7	13/24
LONG BEACH STATE	37/35	45/27	82-62	+20	33-57/26-63	.579/.413	6-15/4-15	.400/.267	10-14/6-11	.714/.545	32/33	(1)	19/13	16/17	1/0	8/9	11/15
LIBERTY	47/39	44/33	91-72	+19	31-65/25-51	.477/.490	6-16/7-18	.375/.389	23-33/15-20	.697/.750	38/32	+6	15/12	10/19	1/3	14/4	19/22
KENNESAW STATE	33/24	47/38	80-62	+18	27-59/24-67	.458/.358	6-17/9-28	.353/.321	20-33/5-8	.606/.625	53/31	+22	19/13	12/7	3/1	2/6	12/22
Northwestern	27/30	31/42	58-72	(14)	20-63/24-56	.317/.429	7-31/10-25	.226/.400	11-15/14-16	.733/.875	43/36	+7	15/17	7/5	3/6	3/6	19/16
St. Louis	27/24	37/28	64-52	+12	22-44/21-62	.500/.339	3-9/3-17	.333/.176	17-25/7-9	.680/.778	37/33	+4	14/8	15/10	6/1	5/8	12/18
IDAHO STATE	40/37	40/33	80-70	+10	32-58/26-51	.552/.510	6-14/6-13	.429/.462	10-16/12-15	.625/.800	31/23	+8	14/16	7/11	1/2	5/3	14/13
UCF	41/41	49/31	90-72	+18	32-58/29-57	.552/.509	5-17/5-13	.294/.385	21-25/9-14	.840/.643	32/28	+4	19/13	9/13	3/1	7/7	14/22
IUPUI	45/22	48/48	93-70	+23	34-63/24-61	.540/.393	10-23/7-18	.435/.389	15-23/15-17	.652/.882	41/32	+9	22/10	10/12	10/1	6/7	14/20
LOYOLA MARYMOUNT	45/44	40/43	85-87	(2)	29-64/33-64	.453/.516	10-22/6-16	.455/.375	17-24/15-20	.708/.750	33/40	(7)	20/17	6/8	1/5	3/1	14/19
UCLA	40/36	44/37	84-73	+11	30-59/28-57	.508/.491	9-17/9-18	.529/.500	15-19/8-12	.789/.667	36/27	+9	18/16	12/11	0/3	7/11	11/17
BUCKNELL	49/22	52/47	101-69	+32	37-61/25-73	.607/.342	11-21/9-26	.524/.346	16-18/10-16	.889/.625	46/30	+16	28/12	17/9	9/2	3/10	16/16
PROVIDENCE	53/32	40/46	93-78	+15	31-65/31-76	.477/.408	11-22/7-26	.500/.269	20-33/9-13	.606/.692	48/41	+7	21/9	13/11	4/6	5/5	13/23
Connecticut	32/34	38/48	70-82	(12)	28-70/30-60	.400/.500	8-22/3-12	.364/.250	6-8/19-23	.750/.826	35/42	(7)	17/22	12/13	1/11	8/6	20/13
USF	33/33	41/40	74-73	+1	25-61/27-51	.410/.529	7-16/5-13	.438/.385	17-20/14-17	.850/.824	34/30	+4	14/9	9/11	2/8	3/6	14/14
WEST VIRGINIA	45/25	25/43	70-68	+2	23-43/27-72	.535/.375	7-13/12-37	.538/.324	17-24/2-4	.708/.500	32/39	(7)	21/19	9/5	2/1	2/5	13/19
Cincinnati	32/25	26/35	58-60	(2)	22-54/21-65	.407/.323	5-17/5-21	.294/.238	9-19/13-18	.474/.722	31/50	(19)	10/7	5/8	2/0	5/2	15/17
SYRACUSE	32/39	39/45	71-84	(13)	26-67/26-53	.388/.491	8-30/8-17	.267/.471	11-13/24-31	.846/.774	35/38	(3)	22/19	11/11	1/5	4/5	23/14
DEPAUL	37/27	50/50	87-77	+10	26-59/31-68	.441/.456	7-18/10-26	.389/.385	28-37/5-8	.757/.625	42/35	+7	22/14	2/5	2/5	2/2	11/25
Villanova	40/41	32/49	72-90	(18)	23-51/29-60	.451/.483	7-22/10-24	.318/.417	19-30/22-28	.633/.786	33/37	(4)	18/20	14/11	6/2	6/7	22/23
Rutgers	35/33	38/41	73-74	(1)	28-68/24-60	.412/.400	8-19/8-22	.421/.364	9-10/18-26	.900/.692	37/46	(9)	15/10	7/12	1/8	9/5	20/11

Note: Game totals are displayed in the format TEAM/OPPONENT for each category

2009-10 Notre Dame Men's Basketball Notre Dame Points-Rebounds-Assists (as of Jan 30, 2010) All games

				01	03	05	20	21	23	32
Opponent	Date	Score		NASH, TYRON	JACKSON,TO	КОРКО,ТОМ	PEOPLES, JO	ABROMAITIS	HANSBROUGH	BROOKS, JOE
NORTH FLORIDA	11-14-09	86-65	W	4-3-1	9-2-7	0-0-0	11-3-3	13-4-0	19-2-4	2-0-0
ST. FRANCIS (PA)	11-16-09	95-72	W	11-3-0	9-7-9	DNP	4-1-0	17-5-2	18-4-7	2-0-0
LONG BEACH STATE	11-19-09	82-62	W	6-3-2	13-4-4	DNP	10-4-3	11-4-1	11-3-7	0-0-0
LIBERTY	11-22-09	91-72	W	12-2-1	9-4-4	2-0-0	8-1-3	12-2-2	6-2-2	4-4-0
KENNESAW STATE	11-24-09	80-62	W	3-4-3	8-5-5	0-0-0	8-3-1	14-2-0	5-2-4	1-1-0
vs Northwestern	11-27-09	58-72	L	2-5-1	11-2-4	0-0-0	0-2-3	13-5-1	4-4-5	0-0-0
vs St. Louis	11-28-09	64-52	W	6-10-1	7-2-2	DNP	5-6-2	12-4-0	14-3-5	DNP
IDAHO STATE	12-1-09	80-70	W	7-4-1	8-1-3	0-0-0	0-0-4	9-4-0	14-3-3	4-0-0
UCF	12-6-09	90-72	W	7-5-1	4-2-9	0-0-0	0-1-1	31-4-2	11-1-4	0-0-0
IUPUI	12-9-09	93-70	W	8-5-1	5-2-4	3-0-0	6-6-3	18-2-3	22-3-5	5-1-0
LOYOLA MARYMOUNT	12-12-09	85-87	L	13-9-3	7-1-5	DNP	0-0-0	23-5-1	14-3-9	DNP
UCLA	12-19-09	84-73	W	11-8-2	10-6-7	DNP	9-3-1	17-5-2	14-3-4	DNP
BUCKNELL	12-22-09	101-69	W	5-7-2	6-2-2	3-0-0	7-3-6	15-4-2	16-2-5	12-0-2
PROVIDENCE	12-30-09	93-78	W	8-8-0	11-2-7	DNP	23-6-2	22-7-1	10-8-10	DNP
at Connecticut	1-2-10	70-82	L	11-8-2	6-3-8	DNP	0-1-1	8-4-1	14-3-2	0-1-1
at USF	1-5-10	74-73	W	11-7-2	11-3-3	DNP	0-1-1	10-4-3	3-2-3	DNP
WEST VIRGINIA	1-9-10	70-68	W	13-6-1	5-2-7	DNP	0-1-1	17-8-2	6-9-10	5-0-0
at Cincinnati	1-16-10	58-60	L	0-0-1	12-3-3	DNP	3-1-0	16-8-0	8-1-5	0-1-0
SYRACUSE	1-18-10	71-84	L	1-2-0	2-1-15	DNP	0-2-0	26-2-3	9-1-2	DNP
DEPAUL	1-23-10	87-77	W	13-10-2	5-2-7	DNP	0-0-1	30-6-3	15-10-7	0-1-0
at Villanova	1-27-10	72-90	L	12-6-2	6-0-7	DNP	8-3-2	16-5-2	7-1-2	2-0-1
at Rutgers	1-30-10	73-74	L	6-1-2	11-6-3	DNP	2-1-1	17-10-2	18-5-5	0-0-0

				33	34	41	44	45
Opponent	Date	Score		BROGHAMME	SCOTT,CARL	ANDREE,TIM	HARANGODY,	COOLEY, JAC
NORTH FLORIDA	11-14-09	86-65	W	5-2-0	4-1-1	0-0-0	19-7-4	0-2-1
ST. FRANCIS (PA)	11-16-09	95-72	W	2-0-0	5-4-0	DNP	27-9-2	0-1-0
LONG BEACH STATE	11-19-09	82-62	W	0-0-0	2-0-0	DNP	29-12-2	0-0-0
LIBERTY	11-22-09	91-72	W	0-3-0	4-6-2	0-0-0	32-9-1	2-3-0
KENNESAW STATE	11-24-09	80-62	W	1-1-0	7-11-2	2-2-0	29-15-4	2-4-0
vs Northwestern	11-27-09	58-72	L	0-0-0	7-8-1	DNP	21-9-0	0-1-0
vs St. Louis	11-28-09	64-52	W	DNP	2-2-1	DNP	18-9-3	DNP
IDAHO STATE	12-1-09	80-70	W	3-3-1	8-2-1	0-0-0	27-12-1	0-0-0
UCF	12-6-09	90-72	W	2-1-0	6-7-1	0-0-0	29-7-1	0-0-0
IUPUI	12-9-09	93-70	W	4-0-1	4-4-1	0-1-0	16-11-4	2-2-0
LOYOLA MARYMOUNT	12-12-09	85-87	L	DNP	4-1-0	DNP	24-11-2	DNP
UCLA	12-19-09	84-73	W	DNP	0-3-1	DNP	23-7-1	DNP
BUCKNELL	12-22-09	101-69	W	5-3-0	5-5-3	2-0-1	20-11-5	5-8-0
PROVIDENCE	12-30-09	93-78	W	DNP	0-0-0	DNP	19-13-1	DNP
at Connecticut	1-2-10	70-82	L	0-0-0	0-1-2	DNP	31-9-0	0-0-0
at USF	1-5-10	74-73	W	DNP	3-5-1	DNP	36-6-1	DNP
WEST VIRGINIA	1-9-10	70-68	W	DNP	DNP	DNP	24-5-0	DNP
at Cincinnati	1-16-10	58-60	L	DNP	5-3-0	DNP	14-11-1	DNP
SYRACUSE	1-18-10	71-84	L	DNP	2-9-2	DNP	31-14-0	DNP
DEPAUL	1-23-10	87-77	W	DNP	0-1-0	DNP	24-11-2	DNP
at Villanova	1-27-10	72-90	L	DNP	0-2-1	DNP	21-9-1	0-0-0
at Rutgers	1-30-10	73-74	Т	DNP	0-0-0	DNP	19-7-2	DNP

2009-10 Notre Dame Men's Basketball Notre Dame Team High/Low Analysis (as of Jan 30, 2010) All games

Notre Dame - TEAM GAME HIGHS

POINTS	101		BUCKNELL (12-22-09)
	95		ST. FRANCIS (PA) (11-16-09)
	93		PROVIDENCE (12-30-09)
	93		IUPUI (12-9-09)
	91		LIBERTY (11-22-09)
FIELD GOALS MADE	37		BUCKNELL (12-22-09)
	34		IUPUI (12-9-09)
	34		ST. FRANCIS (PA) (11-16-09)
FIELD GOAL ATTEMPTS	70		at Connecticut (1-2-10)
	68		at Rutgers (1-30-10)
FIELD GOAL PERCENTAGE	.607	(37-61)	BUCKNELL (12-22-09)
	.579	(33-57)	LONG BEACH STATE (11-19-09)
3 PT FIELD GOALS MADE	14	(/	NORTH FLORIDA (11-14-09)
	12		ST. FRANCIS (PA) (11-16-09)
3 PT FG ATTEMPTS	31		vs Northwestern (11-27-09)
	30		SYRACUSE (1-18-10)
3 PT FG PERCENTAGE	.560	(14-25)	NORTH FLORIDA (11-14-09)
	.538	(7-13)	WEST VIRGINIA (1-9-10)
FREE THROWS MADE	28	(-)	DEPAUL (1-23-10)
	23		LIBERTY (11-22-09)
FREE THROW ATTEMPTS	37		DEPAUL (1-23-10)
	33		PROVIDENCE (12-30-09)
	33		KENNESAW STATE (11-24-09)
	33		LIBERTY (11-22-09)
FREE THROW PERCENTAGE	.900	(9-10)	at Rutgers (1-30-10)
	.889	(16-18)	BUCKNELL (12-22-09)
REBOUNDS	53	()	KENNESAW STATE (11-24-09)
	48		PROVIDENCE (12-30-09)
ASSISTS	28		BUCKNELL (12-22-09)
	22		DEPAUL (1-23-10)
	22		SYRACUSE (1-18-10)
	22		IUPUI (12-9-09)
STEALS	14		LIBERTY (11-22-09)
	9		at Rutgers (1-30-10)
BLOCKED SHOTS	10		IUPUI (12-9-09)
	9		BUCKNELL (12-22-09)
TURNOVERS	17		BUCKNELL (12-22-09)
	16		LONG BEACH STATE (11-19-09)
FOULS	23		SYRACUSE (1-18-10)
	22		at Villanova (1-27-10)

2009-10 Notre Dame Men's Basketball Notre Dame High/Low Analysis (as of Jan 30, 2010) All games

Opponent - GAME HIGHS

POINTS	90		at Villanova (1-27-10)
	87		LOYOLA MARYMOUNT (12-12-09)
	84		SYRACUSE (1-18-10)
	82		at Connecticut (1-2-10)
	78		PROVIDENCE (12-30-09)
FIELD GOALS MADE	33		LOYOLA MARYMOUNT (12-12-09)
	31		DEPAUL (1-23-10)
	31		PROVIDENCE (12-30-09)
FIELD GOAL ATTEMPTS	76		PROVIDENCE (12-30-09)
	73		BUCKNELL (12-22-09)
FIELD GOAL PERCENTAGE	.529	(27-51)	at USF (1-5-10)
	.516	(33-64)	LOYOLA MARYMOUNT (12-12-09)
3 PT FIELD GOALS MADE	13	(/	ST. FRANCIS (PA) (11-16-09)
	12		WEST VIRGINIA (1-9-10)
3 PT FG ATTEMPTS	37		WEST VIRGINIA (1-9-10)
	28		KENNESAW STATE (11-24-09)
3 PT FG PERCENTAGE	.684	(13-19)	ST. FRANCIS (PA) (11-16-09)
	.500	(9-18)	UCLA (12-19-09)
FREE THROWS MADE	24	()	SYRACUSE (1-18-10)
	22		at Villanova (1-27-10)
FREE THROW ATTEMPTS	31		SYRACUSE (1-18-10)
	28		at Villanova (1-27-10)
FREE THROW PERCENTAGE	.882	(15-17)	IUPUI (12-9-09)
	.875	(14-16)	vs Northwestern (11-27-09)
REBOUNDS	50	\ -/	at Cincinnati (1-16-10)
	46		at Rutgers (1-30-10)
ASSISTS	22		at Connecticut (1-2-10)
	20		at Villanova (1-27-10)
STEALS	11		UCLA (12-19-09)
	10		BUCKNELL (12-22-09)
BLOCKED SHOTS	11		at Connecticut (1-2-10)
	8		at Rutgers (1-30-10)
	8		at USF (1-5-10)
TURNOVERS	19		LIBERTY (11-22-09)
	17		LONG BEACH STATE (11-19-09)
FOULS	25		DEPAUL (1-23-10)
	24		ST. FRANCIS (PA) (11-16-09)

2009-10 Notre Dame Men's Basketball Notre Dame High/Low Analysis (as of Jan 30, 2010) All games

Notre Dame - GAME LOWS

DOINTO	50		
POINTS	58		vs Northwestern (11-27-09)
	58		at Cincinnati (1-16-10)
	64		vs St. Louis (11-28-09)
	70		at Connecticut (1-2-10)
	70		WEST VIRGINIA (1-9-10)
FIELD GOALS MADE	20		vs Northwestern (11-27-09)
	22		vs St. Louis (11-28-09)
	22		at Cincinnati (1-16-10)
FIELD GOAL ATTEMPTS	43		WEST VIRGINIA (1-9-10)
	44	(00,00)	vs St. Louis (11-28-09)
FIELD GOAL PERCENTAGE	.317	(20-63)	vs Northwestern (11-27-09)
	.388	(26-67)	SYRACUSE (1-18-10)
3 PT FIELD GOALS MADE	3		vs St. Louis (11-28-09)
	5		UCF (12-6-09)
	5		at Cincinnati (1-16-10)
3 PT FG ATTEMPTS	9		vs St. Louis (11-28-09)
	13	(7.04)	WEST VIRGINIA (1-9-10)
3 PT FG PERCENTAGE	.226	(7-31)	vs Northwestern (11-27-09)
	.267	(8-30)	SYRACUSE (1-18-10)
FREE THROWS MADE	6		at Connecticut (1-2-10)
	9		at Cincinnati (1-16-10)
	9		at Rutgers (1-30-10)
FREE THROW ATTEMPTS	8		at Connecticut (1-2-10)
	10	(0, (0))	at Rutgers (1-30-10)
FREE THROW PERCENTAGE	.474	(9-19)	at Cincinnati (1-16-10)
	.606	(20-33)	KENNESAW STATE (11-24-09)
	.606	(20-33)	PROVIDENCE (12-30-09)
REBOUNDS	29		NORTH FLORIDA (11-14-09)
	31		IDAHO STATE (12-1-09)
1001070	31		at Cincinnati (1-16-10)
ASSISTS	10		at Cincinnati (1-16-10)
	14		vs St. Louis (11-28-09)
	14		IDAHO STATE (12-1-09)
	14		at USF (1-5-10)
STEALS	2		KENNESAW STATE (11-24-09)
	2		WEST VIRGINIA (1-9-10)
	2		DEPAUL (1-23-10)
BLOCKED SHOTS	0		UCLA (12-19-09)
	1		LONG BEACH STATE (11-19-09)
	1		LIBERTY (11-22-09)
	1		
	1		LOYOLA MARYMOUNT (12-12-09)
	1		at Connecticut (1-2-10)
	1		SYRACUSE (1-18-10)
	1		at Rutgers (1-30-10)
TURNOVERS	2		DEPAUL (1-23-10)
	5		at Cincinnati (1-16-10)
FOULS	8		NORTH FLORIDA (11-14-09)
	11		LONG BEACH STATE (11-19-09)
	11		UCLA (12-19-09)
	11		DEPAUL (1-23-10)

2009-10 Notre Dame Men's Basketball Notre Dame High/Low Analysis (as of Jan 30, 2010) All games

Opponent - GAME LOWS

Bit Discrete Bit Discrete 60 at Cincinnati (1-16-10) 62 LONG BEACH STATE (11-124-09) 62 KENNESAW STATE (11-24-09) 65 NORTH FLORIDA (11-14-09) FIELD GOALS MADE 21 vs St. Louis (11-28-09) 21 at Cincinnati (1-16-10) FIELD GOAL ATTEMPTS 51 LIBERTY (11-22-09) 51 at USF (1-5-10) FIELD GOAL PERCENTAGE .323 (21-65) 39 (21-62) vs St. Louis (11-28-09) 13 UCF (12-6-09) 13 at USF (1-5-10) 3 PT FG PERCENTAGE .16 14 NORTH FLORIDA (11-14-09) FREE THROW MADE 2 WEST VIRGINIA (1-9-10) FREE THROW ATTEMPTS 4 WORTH FLORIDA (11-14-09) <th>POINTS</th> <th>52</th> <th></th> <th>vs St. Louis (11-28-09)</th>	POINTS	52		vs St. Louis (11-28-09)
62 LONG BEACH STATE (11-19-09) 62 KENNESAW STATE (11-14-09) FIELD GOALS MADE 21 vs St. Louis (11-28-09) 7 at Cincinnati (1-16-10) 7 IDAHO STATE (12-1-09) 51 IDAHO STATE (12-1-09) 51 IDAHO STATE (12-109) 7 at USF (15-510) 7 St. Louis (11-28-09) 39 St. Louis (11-28-09) 30 (21-62) vs St. Louis (11-28-09) 30 at Connecticut (1-2-10) 30 UCF (12-6-09) 13 UCF (12-6-09) 13 at USF (1-5-10) 30 St. Louis (11-28-09) 23 WEST VIRGINIA (1-9-10) 4 NORTH FLORIDA (11-14-09) 7 St. Louis (11-28-09) 23 (5-21) at Cincinnati (1-16-10) 7 St. Louis (11-28-09) 7 KEST VIRG				· · · · ·
62 KENNESAW STATE (11-24-09) 65 NORTH FLORIDA (11-14-09) FIELD GOALS MADE 21 vs St. Louis (11-28-09) 21 at Cincinnati (1-16-10) FIELD GOAL ATTEMPTS 51 LIBERTY (11-22-09) 51 IDAHO STATE (12-1-09) 51 at USF (1-5-10) FIELD GOAL PERCENTAGE 323 (21-65) 39 (21-65) at Cincinati (1-18-10) 39 (21-65) at Connecticut (1-2-09) 3 PT FG ATTEMPTS 12 at Connecticut (1-2-10) 3 PT FG ATTEMPTS 12 at Connecticut (1-2-10) 3 PT FG PERCENTAGE .176 (3-17) 13 UDCF (12-6-09) .238 .238 (5-21) at USF (1-5-10) 3 PT FG PERCENTAGE .176 (3-17) .238 (5-21) at USF (1-5-10) 3 PT FG PERCENTAGE .176 (3-17) .238 (5-21) at USF (1-5-10) 3 PT FG PERCENTAGE .176 (3-17) .238 (5-21) at USF (1-6-10) <				· · · · ·
65 NORTH FLORIDA (11-14-09) FIELD GOALS MADE 21 vs St. Louis (11-28-09) 21 at Cincinnati (1-16-10) FIELD GOAL ATTEMPTS 51 LIBERTY (11-22-09) 51 IDAHO STATE (12-1-09) 51 at USF (15-10) FIELD GOAL PERCENTAGE .323 (21-62) .39 (21-62) vs St. Louis (11-28-09) .39 TF FIELD GOALS MADE 3 at Connecticut (1-2-10) 3 PT FG ATTEMPTS 12 at Connecticut (1-2-10) 13 IDAHO STATE (12-1-09)				· /
FIELD GOALS MADE 21 vs St. Louis (11-28-09) 1 at Cincinnati (1-16-10) FIELD GOAL ATTEMPTS 51 LIBERTY (11-22-09) 51 at USF (1-5-10) FIELD GOAL PERCENTAGE 323 (21-65) 3 PT FIELD GOALS MADE 3 vs St. Louis (11-28-09) 3 PT FIELD GOALS MADE 3 vs St. Louis (11-28-09) 3 PT FG ATTEMPTS 12 at Connecticut (1-2-10) 3 PT FG ATTEMPTS 12 at Connecticut (1-2-10) 3 PT FG PERCENTAGE .176 (3-17) 13 UCF (12-6-09) 13 3 PT FG PERCENTAGE .176 (3-17) .238 (5-21) at Connenticut (1-2-10) 3 PT FG PERCENTAGE .176 (3-17) .238 (5-21) at Conisnati (1-16-10) FREE THROWS MADE 2 WEST VIRGINIA (1-9-10) FREE THROW ATTEMPTS 4 WEST VIRGINIA (1-9-10) FREE THROW PERCENTAGE .500 (2-4) WEST VIRGINIA (1-9-10) FREE THROW PERCENTAGE .500 (2-4) WEST VIRGINIA (1-9-1				
21 at Cincinnati (1-16-10) FIELD GOAL ATTEMPTS 51 LIBERTY (11-22-09) 51 IDAHO STATE (12-1-09) 51 at USF (1-5-10) FIELD GOAL PERCENTAGE .323 (21-62) .39 (21-62) vs St. Louis (11-28-09) 3 PT FIELD GOALS MADE 3 at Connecticut (1-2-10) 3 PT FG ATTEMPTS 12 at Connecticut (1-2-10) 3 PT FG ATTEMPTS 12 at Connecticut (1-2-10) 3 PT FG PERCENTAGE .176 (3-17) 13 UCF (12-6-09) 13 3 PT FG PERCENTAGE .176 (3-17) .238 (5-21) at Cincinnati (1-16-10) FREE THROW SMADE 2 WEST VIRGINIA (1-9-10) FREE THROW ATTEMPTS 4 NORTH FLORIDA (11-14-09) FREE THROW PERCENTAGE .500 (2-4) WEST VIRGINIA (1-9-10) FREE THROW PERCENTAGE .500 (2-4) WEST VIRGINIA (1-9-10) FREE THROW PERCENTAGE .500 (2-4) WEST VIRGINIA (1-9-10) STEALS 1 LONG BEACH STATE (11-19-0	FIELD GOALS MADE			· · · · ·
FIELD GOAL ATTEMPTS 51 LIBERTY (11-22-09) 51 IDAHO STATE (12-1-09) 51 at USF (1-5-10) FIELD GOAL PERCENTAGE .323 (21-62) vs St. Louis (11-28-09) 3 PT FIELD GOALS MADE 3 vs St. Louis (11-28-09) 3 PT FG ATTEMPTS 12 at Connecticut (1-2-10) 3 PT FG ATTEMPTS 12 at Connecticut (1-2-10) 3 UCF (12-6-09) 13 UCF (12-6-09) 13 UCF (12-6-09) 13 3 PT FG PERCENTAGE .176 (3-17) 288 (5-21) at Cincinnati (1-16-10) FREE THROW SMADE 2 WEST VIRGINIA (1-9-10) 278 (5-21) at Cincinnati (1-14-09) FREE THROW ATTEMPTS 4 WEST VIRGINIA (1-9-10) FREE THROW ATTEMPTS 5 NORTH FLORIDA (11-14-09) FREE THROW PERCENTAGE .500 (2-4) 8 VEST VIRGINIA (1-9-10) 6 .500 (2-4) 8 VEST VIRGINA (1-9-10) 8 VEST VIRGINA (1-9-10) 8 </td <td></td> <td></td> <td></td> <td></td>				
51 IDAHO STATE (12-1-09) 51 at USF (1-5-10) FIELD GOAL PERCENTAGE 323 (21-62) vs St. Louis (11-28-09) 3 PT FIELD GOALS MADE 3 at Connecticut (1-2-10) 3 PT FG ATTEMPTS 12 at Connecticut (1-2-10) 3 PT FG ATTEMPTS 12 at Connecticut (1-2-10) 3 PT FG PERCENTAGE .13 IDAHO STATE (12-109) 13 UCF (12-6-09)	FIELD GOAL ATTEMPTS			· · · ·
51 at USF (1-5-10) FIELD GOAL PERCENTAGE .323 (21-65) at Cincinnati (1-16-10) .339 (21-62) vs St. Louis (11-28-09) 3 3 PT FIELD GOALS MADE 3 at Connecticut (1-2-10) 3 3 PT FG ATTEMPTS 12 at Connecticut (1-2-10) 3 3 PT FG ATTEMPTS 12 at Connecticut (1-2-10) 3 3 PT FG PERCENTAGE .176 (3-17) vs St. Louis (11-28-09) 13 UCF (12-6-09) 13 at USF (1-5-10) 3 PT FG PERCENTAGE .176 (3-17) vs St. Louis (11-28-09) .238 (5-21) at Cincinnati (1-16-10) FREE THROWS MADE 2 WEST VIRGINIA (1-9-10) FREE THROW ATTEMPTS 4 WORTH FLORIDA (11-14-09) FREE THROW PERCENTAGE .500 (2-4) WEST VIRGINIA (1-9-10) FREE THROW PERCENTAGE .500 (2-4) WEST VIRGINIA (1-9-10) .545 (6-11) LONG BEACH STATE (11-14-09) REBOUNDS .21 ST. FRANCIS (PA) (11-16-09) .22 NORTH				
FIELD GOAL PERCENTAGE .323 (21-62) vs St. Louis (11-28-09) 3 PT FIELD GOALS MADE 3 vs St. Louis (11-28-09) 3 PT FG ATTEMPTS 12 at Connecticut (1-2-10) 3 PT FG ATTEMPTS 12 at Connecticut (1-2-10) 13 IDAHO STATE (12-109) 13 13 UCF (12-6-09) 13 13 UCF (12-6-09) 13 14 UCF (12-6-09) 13 15 UCF (12-6-09) 13 16 UCF (12-6-09) 13 17 vs St. Louis (11-28-09) 14 18 UCF (12-6-10) 15 19 238 (5-21) at Cincinnati (1-6-10) FREE THROWS MADE 2 WEST VIRGINIA (1-9-10) FREE THROW ATTEMPTS 4 WEST VIRGINIA (1-9-10) FREE THROW PERCENTAGE 500 (2-4) WEST VIRGINIA (1-9-10) FREE THROW PERCENTAGE 500 (2-4) WEST VIRGINIA (1-9-10) STEALS 21 ST. FRANCIS (PA) (11-16-09) 2 REBOUNDS 21 <td></td> <td></td> <td></td> <td></td>				
.339 (21-62) vs St. Louis (11-28-09) 3 PT FIELD GOALS MADE 3 vs St. Louis (11-28-09) 3 at Connecticut (1-2-10) 3 PT FG ATTEMPTS 12 at Connecticut (1-2-10) 13 IDAHO STATE (12-1-09) 13 13 UCF (12-6-09) 13 13 UCF (12-6-09) 13 3 PT FG PERCENTAGE .176 (3-17) .238 (5-21) at Cincinnati (1-16-10) FREE THROWS MADE 2 WEST VIRGINIA (1-9-10) 4 NORTH FLORIDA (11-14-09) 14 FREE THROW ATTEMPTS 4 WEST VIRGINIA (1-9-10) 5 NORTH FLORIDA (11-14-09) 15 FREE THROW PERCENTAGE .500 (2-4) .545 (6-11) LONG BEACH STATE (11-19-09) REBOUNDS 21 ST. FRANCIS (PA) (11-16-09) REBOUNDS 21 ST. FRANCIS (PA) (11-16-09) ASSISTS 7 at Cincinnati (1-16-10) 2 DEPAUL (1-23-10) 2 3 UCYOLA MARYMOUNT (12-12-09)	FIELD GOAL PERCENTAGE		(21-65)	
3 PT FIELD GOALS MADE 3 vs St. Louis (11-28-09) 3 PT FG ATTEMPTS 12 at Connecticut (1-2-10) 3 PT FG ATTEMPTS 12 at Connecticut (1-2-10) 13 IDAHO STATE (12-1-09) 13 3 PT FG PERCENTAGE .176 (3-17) vs St. Louis (11-28-09) .238 (5-21) at USF (1-5-10) 3 PT FG PERCENTAGE .238 (5-21) at Cincinnati (1-16-10) FREE THROWS MADE 2 WEST VIRGINIA (1-9-10) - - 4 NORTH FLORIDA (11-4-09) FREE THROW ATTEMPTS 4 WEST VIRGINIA (1-9-10) - - - NORTH FLORIDA (11-14-09) FREE THROW PERCENTAGE .500 (2-4) WEST VIRGINIA (1-9-10) - .545 (6-11) LONG BEACH STATE (11-19-09) REBOUNDS 21 ST. FRANCIS (PA) (11-16-09) ASSISTS 7 at Cincinnati (1-16-10) - 2 NORTH FLORIDA (11-14-09) STEALS 1 LOYOLA MARYMOUNT (12-12-09) - 2 DEPAUL (1-23-10) BLOCKED SHOTS 0 LONG BEACH STATE (· · · ·
3 at Connecticut (1-2-10) 3 PT FG ATTEMPTS 12 at Connecticut (1-2-10) 13 IDAHO STATE (12-1-09) 13 UCF (12-6-09) 13 at USF (1-5-10) 3 PT FG PERCENTAGE .176 .238 (5-21) at USF (1-5-10) 3 PT FG PERCENTAGE .176 .238 (5-21) at Cincinnati (1-16-10) FREE THROWS MADE 2 4 NORTH FLORIDA (11-14-09) FREE THROW ATTEMPTS 4 4 WEST VIRGINIA (1-9-10) 5 NORTH FLORIDA (11-14-09) FREE THROW PERCENTAGE .500 500 (2-4) WEST VIRGINIA (1-9-10) 5 NORTH FLORIDA (11-14-09) FREE THROW PERCENTAGE .500 500 (2-4) WEST VIRGINIA (1-9-10) 5 NORTH FLORIDA (11-14-09) 7 at Cincinnati (1-16-09) 2 NORTH FLORIDA (11-14-09) 4 SISTS 7 at Cincinnati (1-16-10) <td>3 PT FIELD GOALS MADE</td> <td></td> <td>(=: •=)</td> <td></td>	3 PT FIELD GOALS MADE		(=: •=)	
3 PT FG ATTEMPTS 12 at Connecticut (1-2-10) 13 IDAHO STATE (12-1-09) 13 13 UCF (12-6-09) 13 at USF (1-5-10) 3 PT FG PERCENTAGE .176 (3-17) .238 (5-21) at Cincinnati (1-16-10) FREE THROWS MADE 2 WEST VIRGINIA (1-9-10) FREE THROW ATTEMPTS 4 NORTH FLORIDA (11-14-09) FREE THROW ATTEMPTS 4 WEST VIRGINIA (1-9-10) 5 NORTH FLORIDA (11-14-09) 5 FREE THROW PERCENTAGE .500 (2-4) WEST VIRGINIA (1-9-10) 5 NORTH FLORIDA (11-14-09) 5 FREE FREE THROW PERCENTAGE .500 (2-4) WEST VIRGINIA (1-9-10) 6 STERALS 1 LONG BEACH STATE (11-19-09) 7 at Cincinnati (1-16-0) 2 NORTH FLORIDA (11-14-09) 8 vs St. Louis (11-28-09) 3 2 9 2 NORTH FLORIDA (11-14-09) 3 4 LOYOLA MARYMOUNT (12-12-09) 3 2		-		
13 IDAHO STATE (12-1-09) 13 UCF (12-6-09) 13 at USF (1-5-10) 3 PT FG PERCENTAGE .176 .238 (5-21) .238 (5-21) .238 (5-21) .238 (5-21) .238 (5-21) .238 (5-21) .238 (5-21) .238 (5-21) .238 (5-21) .238 (5-21) .238 (5-21) .238 (5-21) .238 (5-21) .238 (5-21) .238 (5-21) .238 (5-21) .238 (5-21) .238 .238 .238 .238 .238 .238 .238 .238 .239 .239 .24 WEST VIRGINIA (1-9-10) .24 NORTH FLORIDA (11-14-09) .25 .2 .26 NORTH FLORIDA (11-14-09) .2	3 PT FG ATTEMPTS			
13 UCF (12-6-09) 3 PT FG PERCENTAGE .176 (3-17) vs St. Louis (11-28-09) .238 (5-21) at Cincinnati (1-16-10) FREE THROWS MADE 2 WEST VIRGINIA (1-9-10) 4 NORTH FLORIDA (11-14-09) FREE THROW ATTEMPTS 4 WEST VIRGINIA (1-9-10) 5 NORTH FLORIDA (11-14-09) FREE THROW PERCENTAGE .500 (2-4) .545 (6-11) LONG BEACH STATE (11-19-09) REBOUNDS 21 ST. FRANCIS (PA) (11-16-09) 22 NORTH FLORIDA (11-14-09) ASSISTS 7 at Cincinnati (1-16-10) 8 vs St. Louis (11-28-09) STEALS 1 LOYOLA MARYMOUNT (12-12-09) 2 at Cincinnati (1-16-10) 3 DEPAUL (1-23-10) BLOCKED SHOTS 0 LONG BEACH STATE (11-19-09)<				
13 at USF (1-5-10) 3 PT FG PERCENTAGE .176 (3-17) vs St. Louis (11-28-09) .238 (5-21) at Cincinnati (1-16-10) FREE THROWS MADE 2 WEST VIRGINIA (1-9-10) FREE THROW ATTEMPTS 4 NORTH FLORIDA (11-14-09) FREE THROW ATTEMPTS 4 WEST VIRGINIA (1-9-10) 5 NORTH FLORIDA (11-14-09) FREE THROW PERCENTAGE .500 (2-4) .545 (6-11) LONG BEACH STATE (11-19-09) REBOUNDS 21 ST. FRANCIS (PA) (11-16-09) REBOUNDS 22 NORTH FLORIDA (11-14-09) ASSISTS 7 at Cincinnati (1-16-10) 8 vs St. Louis (11-28-09) STEALS 1 LOYOLA MARYMOUNT (12-12-09) 2 at Cincinnati (1-16-10) 2 at Cincinnati (1-16-10) 2 DEPAUL (1-23-10) BLOCKED SHOTS 0 LONG BEACH STATE (11-19-09) 3 UNG BEACH STATE (11-19-09) 5 5 VS Northwestern (11-27-09) 5 DEPAUL (1-23-				
3 PT FG PERCENTAGE .176 (3-17) vs St. Louis (11-28-09) .238 (5-21) at Cincinnati (1-16-10) FREE THROWS MADE 2 WEST VIRGINIA (1-9-10) 4 NORTH FLORIDA (11-14-09) FREE THROW ATTEMPTS 4 WEST VIRGINIA (1-9-10) 5 NORTH FLORIDA (11-14-09) FREE THROW PERCENTAGE .500 (2-4) .545 (6-11) LONG BEACH STATE (11-19-09) REBOUNDS 21 ST. FRANCIS (PA) (11-16-09) .545 (6-11) LONG BEACH STATE (11-19-09) REBOUNDS 21 ST. FRANCIS (PA) (11-16-09) .645 NORTH FLORIDA (11-14-09) 3 ASSISTS 7 at Cincinnati (1-16-10) .22 NORTH FLORIDA (11-14-09) 3 ASSISTS 7 at Cincinnati (1-16-10) .22 NORTH FLORIDA (11-14-09) 3 .32 DEPAUL (1-23-10) 3 BLOCKED SHOTS 0 LOYOLA MARYMOUNT (12-12-09) .2 DEPAUL (1-23-10) 3 BLOCKED SHOTS 0 LONG BEACH STATE (11-19-09) .3 WEST VIRGINI				
.238 (5-21) at Cincinnati (1-16-10) FREE THROWS MADE 2 WEST VIRGINIA (1-9-10) FREE THROW ATTEMPTS 4 WEST VIRGINIA (1-9-10) FREE THROW PERCENTAGE .500 (2-4) WEST VIRGINIA (1-9-10) FREE THROW PERCENTAGE .500 (2-4) WEST VIRGINIA (1-9-10) FREE THROW PERCENTAGE .500 (2-4) WEST VIRGINIA (1-9-10) REBOUNDS 21 ST. FRANCIS (PA) (11-16-09) REBOUNDS 21 ST. FRANCIS (PA) (11-16-09) ASSISTS 7 at Cincinnati (1-16-10) 22 NORTH FLORIDA (11-14-09) 3 ASSISTS 7 at Cincinnati (1-16-10) 23 STEALS 1 LOYOLA MARYMOUNT (12-12-09) 24 at Cincinnati (1-16-10) 2 25 DEPAUL (1-23-10) 1 BLOCKED SHOTS 0 LONG BEACH STATE (11-19-09) 35 VS Northwestern (11-27-09) 1 45 VIRGINIA (1-9-10) 1 46 VIRGINIA (1-23-10) 1 5 DEPAUL (1-23-10) 1 5 DEPAUL (1-23-10) </td <td>3 PT FG PERCENTAGE</td> <td></td> <td>(3-17)</td> <td></td>	3 PT FG PERCENTAGE		(3-17)	
FREE THROWS MADE 2 WEST VIRGINIA (1-9-10) FREE THROW ATTEMPTS 4 NORTH FLORIDA (11-14-09) FREE THROW ATTEMPTS 4 WEST VIRGINIA (1-9-10) FREE THROW PERCENTAGE .500 (2-4) WEST VIRGINIA (1-9-10) .545 (6-11) LONG BEACH STATE (11-19-09) 11-14-09 REBOUNDS 21 ST. FRANCIS (PA) (11-16-09) 12-12-09 ASSISTS 7 at Cincinnati (1-16-10) 12-22 NORTH FLORIDA (11-14-09) ASSISTS 7 at Cincinnati (1-16-10) 12-22 12-22-20 12-22-20 STEALS 1 LOYOLA MARYMOUNT (12-12-09) 12-22-09 12-22-09 STEALS 1 LOYOLA MARYMOUNT (12-12-09) 12-22-09 12-22-09 BLOCKED SHOTS 0 LONG BEACH STATE (11-19-09) 12-22-09 12-22-09 12-22-09 0 at Cincinnati (1-16-10) 12-22-09 12-22-09 12-22-09 12-22-09 10 LONG BEACH STATE (11-19-09) 12-22-09 12-22-09 12-22-09 12-22-09 12-27-09 12-22-09 12				
4 NORTH FLORIDA (11-14-09) FREE THROW ATTEMPTS 4 WEST VIRGINIA (1-9-10) 5 NORTH FLORIDA (11-14-09) FREE THROW PERCENTAGE .500 (2-4) WEST VIRGINIA (1-9-10) .545 (6-11) LONG BEACH STATE (11-19-09) REBOUNDS 21 ST. FRANCIS (PA) (11-16-09) ASSISTS 7 at Cincinnati (1-16-10) 8 vs St. Louis (11-28-09) STEALS 1 LOYOLA MARYMOUNT (12-12-09) 2 at Cincinnati (1-16-10) 2 DEPAUL (1-23-10) BLOCKED SHOTS 0 LONG BEACH STATE (11-19-09) 3 IDEPAUL (1-23-10) FURNOVERS 5 vs Northwestern (11-27-09) 4 ST VIRGINIA (1-9-10) 5 5 VIRGINIA (1-9-10) 5 5 DEPAUL (1-23-10) 5 6 DEPAUL (1-23-10) 5 7 5 VIRGINIA (1-9-10) 7 5 DEPAUL (1-23-10) 7 5 DEPAUL (1-23-10) 7 <td>FREE THROWS MADE</td> <td></td> <td>(• _ ·)</td> <td></td>	FREE THROWS MADE		(• _ ·)	
FREE THROW ATTEMPTS 4 WEST VIRGINIA (1-9-10) 5 NORTH FLORIDA (11-14-09) FREE THROW PERCENTAGE .500 (2-4) WEST VIRGINIA (1-9-10) .545 (6-11) LONG BEACH STATE (11-19-09) REBOUNDS 21 ST. FRANCIS (PA) (11-16-09) ASSISTS 7 at Cincinnati (1-16-10) ASSISTS 7 at Cincinnati (1-16-10) 8 vs St. Louis (11-28-09) STEALS 1 LOYOLA MARYMOUNT (12-12-09) 2 at Cincinnati (1-16-10) 2 DEPAUL (1-23-10) BLOCKED SHOTS 0 LONG BEACH STATE (11-19-09) 3 URNOVERS 5 5 VEST VIRGINIA (1-9-10) FURNOVERS 5 DEPAUL (1-23-10) FOULS 11 at Rutgers (1-30-10) 13 IDAHO STATE (12-1-09)				
5 NORTH FLORIDA (11-14-09) FREE THROW PERCENTAGE .500 (2-4) WEST VIRGINIA (1-9-10) .545 (6-11) LONG BEACH STATE (11-19-09) REBOUNDS 21 ST. FRANCIS (PA) (11-16-09) ASSISTS 7 at Cincinnati (1-16-10) 8 vs St. Louis (11-28-09) STEALS 1 LOYOLA MARYMOUNT (12-12-09) 2 DEPAUL (1-23-10) BLOCKED SHOTS 0 LONG BEACH STATE (11-19-09) 0 at Cincinnati (1-16-10) 1 LOYOLA MARYMOUNT (12-12-09) 2 DEPAUL (1-23-10) BLOCKED SHOTS 0 LONG BEACH STATE (11-19-09) 0 at Cincinnati (1-16-10) 1 UNG BEACH STATE (11-19-09) 0 at Cincinnati (1-16-10) 1 UNG BEACH STATE (11-19-09) 0 at Cincinnati (1-16-10) 1 UNG BEACH STATE (11-27-09) 5 VEST VIRGINIA (1-9-10) 5 DEPAUL (1-23-10) 6 DEPAUL (1-23-10) 7 States (1-30-10)	FREE THROW ATTEMPTS	4		
FREE THROW PERCENTAGE .500 (2-4) WEST VIRGINIA (1-9-10) .545 (6-11) LONG BEACH STATE (11-19-09) REBOUNDS 21 ST. FRANCIS (PA) (11-16-09) 22 NORTH FLORIDA (11-14-09) ASSISTS 7 at Cincinnati (1-16-10) 8 vs St. Louis (11-28-09) STEALS 1 LOYOLA MARYMOUNT (12-12-09) 2 at Cincinnati (1-16-10) 2 DEPAUL (1-23-10) BLOCKED SHOTS 0 LONG BEACH STATE (11-19-09) 0 at Cincinnati (1-16-10) 1 UNROVERS 5 0 at Cincinnati (1-16-10) 1 UNG BEACH STATE (11-19-09) 0 at Cincinnati (1-16-10) 1 UNG BEACH STATE (11-19-09) 0 at Cincinnati (1-16-10) 1 UNG BEACH STATE (11-19-09) 0 at Cincinnati (1-16-10) 1 UNG BEACH STATE (11-27-09) 5 VEST VIRGINIA (1-9-10) 5 DEPAUL (1-23-10) 6 DEPAUL (1-23-10) 6 DEPAUL (1-23-10) 11 at Rutgers				
.545 (6-11) LONG BEACH STATE (11-19-09) REBOUNDS 21 ST. FRANCIS (PA) (11-16-09) 22 NORTH FLORIDA (11-14-09) ASSISTS 7 at Cincinnati (1-16-10) 8 vs St. Louis (11-28-09) STEALS 1 LOYOLA MARYMOUNT (12-12-09) 2 at Cincinnati (1-16-10) 2 DEPAUL (1-23-10) BLOCKED SHOTS 0 LONG BEACH STATE (11-19-09) 0 at Cincinnati (1-16-10) 1 UNGR BEACH STATE (11-19-09) 0 at Cincinnati (1-16-10) 1 UNG BEACH STATE (11-19-09) 0 at Cincinnati (1-16-10) 1 UNG BEACH STATE (11-19-09) 0 at Cincinnati (1-16-10) 1 TURNOVERS 5 5 VEST VIRGINIA (1-9-10) 5 DEPAUL (1-23-10) 6 DEPAUL (1-23-10) 7 11 at Rutgers (1-30-10) 13 IDAHO STATE (12-1-09)	FREE THROW PERCENTAGE		(2-4)	
REBOUNDS 21 ST. FRANCIS (PA) (11-16-09) 22 NORTH FLORIDA (11-14-09) ASSISTS 7 at Cincinnati (1-16-10) 8 vs St. Louis (11-28-09) STEALS 1 2 at Cincinnati (1-16-10) 2 at Cincinnati (1-16-10) 2 at Cincinnati (1-16-10) 2 DEPAUL (1-23-10) BLOCKED SHOTS 0 LONG BEACH STATE (11-19-09) 0 at Cincinnati (1-16-10) 1 UNNG BEACH STATE (11-19-09) 0 at Cincinnati (1-16-10) 1 UNNOVERS 5 Vs Northwestern (11-27-09) 5 WEST VIRGINIA (1-9-10) 5 DEPAUL (1-23-10) FOULS 11 at Rutgers (1-30-10) 13 IDAHO STATE (12-1-09)			· · ·	
22 NORTH FLORIDA (11-14-09) ASSISTS 7 at Cincinnati (1-16-10) 8 vs St. Louis (11-28-09) STEALS 1 LOYOLA MARYMOUNT (12-12-09) 2 at Cincinnati (1-16-10) 2 DEPAUL (1-23-10) BLOCKED SHOTS 0 LONG BEACH STATE (11-19-09) 0 at Cincinnati (1-16-10) 1 UNRNOVERS 5 5 VS Northwestern (11-27-09) 5 DEPAUL (1-23-10) 6 DEPAUL (1-23-10) 7 5 7 STEALS 8 11 8 11 9 13 10AHO STATE (12-1-09)	REBOUNDS		(••••)	
ASSISTS 7 at Cincinnati (1-16-10) 8 vs St. Louis (11-28-09) STEALS 1 LOYOLA MARYMOUNT (12-12-09) 2 at Cincinnati (1-16-10) 2 DEPAUL (1-23-10) BLOCKED SHOTS 0 LONG BEACH STATE (11-19-09) 0 at Cincinnati (1-16-10) TURNOVERS 5 vs Northwestern (11-27-09) 5 WEST VIRGINIA (1-9-10) 5 DEPAUL (1-23-10) 6 DEPAUL (1-23-10) 6 DEPAUL (1-23-10) 7 11 13 IDAHO STATE (12-1-09)		22		
8 vs St. Louis (11-28-09) STEALS 1 LOYOLA MARYMOUNT (12-12-09) 2 at Cincinnati (1-16-10) 2 DEPAUL (1-23-10) BLOCKED SHOTS 0 LONG BEACH STATE (11-19-09) 0 at Cincinnati (1-16-10) TURNOVERS 5 vs Northwestern (11-27-09) 5 WEST VIRGINIA (1-9-10) 6 DEPAUL (1-23-10) 70 11 at Rutgers (1-30-10) 13 IDAHO STATE (12-1-09)	ASSISTS			
STEALS 1 LOYOLA MARYMOUNT (12-12-09) 2 at Cincinnati (1-16-10) 2 DEPAUL (1-23-10) BLOCKED SHOTS 0 LONG BEACH STATE (11-19-09) 0 at Cincinnati (1-16-10) TURNOVERS 5 vs Northwestern (11-27-09) 5 WEST VIRGINIA (1-9-10) FOULS 11 at Rutgers (1-30-10) 13 IDAHO STATE (12-1-09)				· · · ·
2 at Cincinnati (1-16-10) 2 DEPAUL (1-23-10) BLOCKED SHOTS 0 LONG BEACH STATE (11-19-09) 0 at Cincinnati (1-16-10) TURNOVERS 5 vs Northwestern (11-27-09) 5 WEST VIRGINIA (1-9-10) FOULS 11 at Rutgers (1-30-10) 13 IDAHO STATE (12-1-09)	STEALS			
2 DEPAUL (1-23-10) BLOCKED SHOTS 0 LONG BEACH STATE (11-19-09) 0 at Cincinnati (1-16-10) TURNOVERS 5 vs Northwestern (11-27-09) 5 WEST VIRGINIA (1-9-10) 5 DEPAUL (1-23-10) FOULS 11 at Rutgers (1-30-10) 13 IDAHO STATE (12-1-09)		2		· ·
BLOCKED SHOTS 0 LONG BEACH STATE (11-19-09) 0 at Cincinnati (1-16-10) TURNOVERS 5 vs Northwestern (11-27-09) 5 WEST VIRGINIA (1-9-10) 5 DEPAUL (1-23-10) FOULS 11 at Rutgers (1-30-10) 13 IDAHO STATE (12-1-09)		2		· · · · ·
0 at Cincinnati (1-16-10) TURNOVERS 5 vs Northwestern (11-27-09) 5 WEST VIRGINIA (1-9-10) 5 DEPAUL (1-23-10) FOULS 11 at Rutgers (1-30-10) 13 IDAHO STATE (12-1-09)	BLOCKED SHOTS	0		
TURNOVERS 5 vs Northwestern (11-27-09) 5 WEST VIRGINIA (1-9-10) 5 DEPAUL (1-23-10) FOULS 11 at Rutgers (1-30-10) 13 IDAHO STATE (12-1-09)				
5 WEST VIRGINIA (1-9-10) 5 DEPAUL (1-23-10) FOULS 11 at Rutgers (1-30-10) 13 IDAHO STATE (12-1-09)	TURNOVERS	5		· · · ·
5 DEPAUL (1-23-10) FOULS 11 at Rutgers (1-30-10) 13 IDAHO STATE (12-1-09)				
FOULS 11 at Rutgers (1-30-10) 13 IDAHO STATE (12-1-09)				
13 IDAHŎ STÀTE (12-1-09)	FOULS			
		13		

2009-10 Notre Dame Men's Basketball Notre Dame Player High/Low Analysis (as of Jan 30, 2010) All games

Notre Dame - INDIVIDUAL GAME HIGHS

Points	36		HARANGODY, Luke at USF (1-5-10)
	32		HARANGODY, Luke vs Liberty (11-22-09)
	31		HARANGODY, Luke vs Syracuse (1-18-10)
	31		HARANGODY, Luke at Connecticut (1-2-10)
	31		ABROMAITIS, Tim vs UCF (12-6-09)
Field Goals Made	14		HARANGODY, Luke at Connecticut (1-2-10)
	13		HARANGODY, Luke vs Syracuse (1-18-10)
	13		HARANGODY, Luke at USF (1-5-10)
	13		HARANGODY, Luke vs Long Beach State (11-19-09)
Field Goal Att.	27		HARANGODY, Luke at Connecticut (1-2-10)
	26		HARANGODY, Luke at Rutgers (1-30-10)
	26		HARANGODY, Luke vs Syracuse (1-18-10)
FG Pct (min 5 made)	1.000	(5-5)	NASH, Tyrone vs West Virginia (1-9-10)
	.857	(6-7)	PEOPLES, Jonathan vs Providence (12-30-09)
3-Point FG Made	.007	(0 1)	ABROMAITIS, Tim vs DePaul (1-23-10)
	5		ABROMAITIS, Tim vs Syracuse (1-18-10)
	5		ABROMAITIS, Tim vs Providence (12-30-09)
	5		PEOPLES, Jonathan vs Providence (12-30-09)
	5		HANSBROUGH, Ben vs North Florida (11-14-09)
3-Point FG Att.	11		ABROMAITIS, Tim vs Syracuse (1-18-10)
5-Folint FG Att.	9		ABROMATIS, Tim vs DePaul (1-23-10)
	9		ABROMATIS, Tim vs Northwestern (11-27-09)
3-Pt FG Pct (min 2 made)		(5 5)	
3-Ft FG FCt (min 2 made)	1.000	(5-5)	PEOPLES, Jonathan vs Providence (12-30-09) HANSBROUGH, Ben vs North Florida (11-14-09)
	1.000	(5-5)	
	1.000	(3-3)	ABROMAITIS, Tim vs Long Beach State (11-19-09)
	1.000	(2-2)	HARANGODY, Luke vs Idaho State (12-1-09)
Free Throws Mede	1.000	(2-2)	HARANGODY, Luke vs Liberty (11-22-09)
Free Throws Made	10		HARANGODY, Luke vs Liberty (11-22-09)
Free Throw Att	9		HARANGODY, Luke vs North Florida (11-14-09)
Free Throw Att.	14		HARANGODY, Luke vs Providence (12-30-09)
	11 11		HARANGODY, Luke vs DePaul (1-23-10)
FT Det (min 2 mede)		(10, 10)	HARANGODY, Luke vs St. Francis (PA) (11-16-09)
FT Pct (min 3 made)	1.000	(10-10)	HARANGODY, Luke vs Liberty (11-22-09)
	1.000	(9-9)	HARANGODY, Luke vs North Florida (11-14-09)
	1.000 1.000	(7-7)	HARANGODY, Luke vs UCF (12-6-09)
		(6-6)	ABROMAITIS, Tim vs West Virginia (1-9-10) BROOKS, Joey vs Bucknell (12-22-09)
	1.000	(6-6)	· · · · ·
	1.000 1.000	(5-5)	ABROMAITIS, Tim vs St. Louis (11-28-09)
		(4-4)	HARANGODY, Luke vs Syracuse (1-18-10)
	1.000	(4-4)	HARANGODY, Luke vs West Virginia (1-9-10)
	1.000	(4-4)	JACKSON, Tory at USF (1-5-10)
	1.000	(4-4)	HARANGODY, Luke vs Bucknell (12-22-09)
	1.000	(4-4)	HANSBROUGH, Ben vs Bucknell (12-22-09)
	1.000	(4-4)	ABROMAITIS, Tim vs UCLA (12-19-09)
	1.000	(4-4)	HANSBROUGH, Ben vs North Florida (11-14-09)
	1.000 1.000	(3-3)	HANSBROUGH, Ben at Rutgers (1-30-10)
		(3-3)	HANSBROUGH, Ben vs Syracuse (1-18-10)
	1.000	(3-3)	HANSBROUGH, Ben vs Liberty (11-22-09)
Debounds	1.000	(3-3)	HARANGODY, Luke vs Long Beach State (11-19-09)
Rebounds	15		HARANGODY, Luke vs Kennesaw State (11-24-09)
Accieta	14		HARANGODY, Luke vs Syracuse (1-18-10)
Assists	15		JACKSON, Tory vs Syracuse (1-18-10)
	10		HANSBROUGH, Ben vs West Virginia (1-9-10)

	10	HANSBROUGH, Ben vs Providence (12-30-09)
Steals	4	HANSBROUGH, Ben at Rutgers (1-30-10)
	3	NASH, Tyrone at Rutgers (1-30-10)
	3	HANSBROUGH, Ben vs UCLA (12-19-09)
	3	HANSBROUGH, Ben vs UCF (12-6-09)
	3	JACKSON, Tory vs Liberty (11-22-09)
	3	JACKSON, Tory vs Long Beach State (11-19-09)
	3	PEOPLES, Jonathan vs St. Francis (PA) (11-16-09)
	3	JACKSON, Tory vs St. Francis (PA) (11-16-09)
	3	NASH, Tyrone vs North Florida (11-14-09)
Blocked Shots	5	HARANGODY, Luke vs IUPUI (12-9-09)
	4	SCOTT, Carleton vs Bucknell (12-22-09)
Turnovers	5	ABROMAITIS, Tim vs Providence (12-30-09)
	5	JACKSON, Tory vs UCLA (12-19-09)
	5	PEOPLES, Jonathan vs Kennesaw State (11-24-09)
	5	HARANGODY, Luke vs Long Beach State (11-19-09)
Fouls	5	JACKSON, Tory at Rutgers (1-30-10)
	5	HANSBROUGH, Ben at Villanova (1-27-10)
	5	NASH, Tyrone at Cincinnati (1-16-10)
	5	HANSBROUGH, Ben at Connecticut (1-2-10)

2009-10 Notre Dame Men's Basketball Notre Dame Opponent High/Low Analysis (as of Jan 30, 2010) All games

OPPONENT INDIVIDUAL GAME HIGHS

Points	35		WALKER, Will vs DePaul (1-23-10)
	29		LEE, Malcolm vs UCLA (12-19-09)
	26		JONES, Dominique at USF (1-5-10)
	25		Shurna, John vs Northwestern (11-27-09)
	24		ROSARIO, Mike at Rutgers (1-30-10)
	24		PETERSON, Jamine vs Providence (12-30-09)
	24		TEEL, Vernon vs Loyola Marymount (12-12-09)
Field Goals Made	15		WALKER, Will vs DePaul (1-23-10)
Tield Obais Made	11		LEE, Malcolm vs UCLA (12-19-09)
Field Goal Att.	30		WALKER, Will vs DePaul (1-23-10)
Tield Goal All.	21		CURRY, Sharaud vs Providence (12-30-09)
FG Pct (min 5 made)	1.000	(5-5)	OKWANDU, Charles at Connecticut (1-2-10)
	.889	(8-9)	MONROE, Demetrius vs Idaho State (12-1-09)
3-Point FG Made	.009	(0-9)	
3-FOILT FG Made	5		RAUTINS, Andy vs Syracuse (1-18-10)
2 Daint EC Att			ROLL, Michael vs UCLA (12-19-09)
3-Point FG Att.	13		WALKER, Will vs DePaul (1-23-10)
2 Dt FC Dat (min 2 made)	12	(A A)	BUTLER, Da'Sean vs West Virginia (1-9-10)
3-Pt FG Pct (min 2 made)	1.000	(4-4)	STOVALL, Mike vs DePaul (1-23-10)
	1.000	(2-2)	SWEETNEY, Devin vs St. Francis (PA) (11-16-09)
Free Throws Made	8		DYSON, Jerome at Connecticut (1-2-10)
	7		PETERSON, Jamine vs Providence (12-30-09)
	7		VINEY, Drew vs Loyola Marymount (12-12-09)
	7		PETTIFORD, Billy vs IUPUI (12-9-09)
Free Throw Att.	10		DYSON, Jerome at Connecticut (1-2-10)
	10		PETERSON, Jamine vs Providence (12-30-09)
FT Pct (min 3 made)	1.000	(7-7)	PETTIFORD, Billy vs IUPUI (12-9-09)
	1.000	(6-6)	RAUTINS, Andy vs Syracuse (1-18-10)
	1.000	(6-6)	Johnson, Bryson vs Bucknell (12-22-09)
	1.000	(6-6)	Thompson, Michael vs Northwestern (11-27-09)
	1.000	(5-5)	FISHER, Corey at Villanova (1-27-10)
	1.000	(4-4)	ROSARIO, Mike at Rutgers (1-30-10)
	1.000	(4-4)	REYNOLDS, Scottie at Villanova (1-27-10)
	1.000	(4-4)	HAMILTON, Ashley vs Loyola Marymount (12-12-09)
	1.000	(4-4)	Shurna, John vs Northwestern (11-27-09)
	1.000	(3-3)	TRICHE, Brandon vs Syracuse (1-18-10)
	1.000	(3-3)	DIXON, Dion at Cincinnati (1-16-10)
	1.000	(3-3)	GLENN, Robert vs IUPUI (12-9-09)
Rebounds	18		Phelps, Eugene vs Long Beach State (11-19-09)
	16		ROBINSON, Stanley at Connecticut (1-2-10)
Assists	10		WALKER, Kemba at Connecticut (1-2-10)
	10		DYSON, Jerome at Connecticut (1-2-10)
Steals	5		ROMPZA, A.J. vs UCF (12-6-09)
	5		WILSON, William vs North Florida (11-14-09)
Blocked Shots	6		NDIAYE, Hamady at Rutgers (1-30-10)
	4		HILL, Devin vs DePaul (1-23-10)
	4		FAMOUS, Jarrid at USF (1-5-10)
	4		ORIAKHI, Alex at Connecticut (1-2-10)
Turnovers	6		WALKER, Kemba at Connecticut (1-2-10)
	6		OHMAN, Kyle vs Liberty (11-22-09)
Fouls	5		HILL, Devin vs DePaul (1-23-10)
	5		Willman, Joe vs Bucknell (12-22-09)
	5		OSBORNE, Alex vs Loyola Marymount (12-12-09)
	5		PETTIFORD, Billy vs IUPUI (12-9-09)

5	GAYNOR, P.J. vs UCF (12-6-09)
5	John, Femi vs St. Louis (11-28-09)
5	Nash, Jeremy vs Northwestern (11-27-09)
5	DREEN, LaDaris vs Kennesaw State (11-24-09)
5	KONAN, Patrick vs Liberty (11-22-09)
5	LATIMER, Cedric vs St. Francis (PA) (11-16-09)
5	FELDER, Will vs St. Francis (PA) (11-16-09)