

Fighting Irish Media Contacts

Alan Wasielewski • awasiele@nd.edu • 574-532-4167

Robby Hamman • rhamman@nd.edu • 574-808-9575

SCHEDULE/RESULTS

Date	ND Ran	k Opponent	TV	Time/Result
N12		+Bryant	ACCNetXtra	W, 89-64
N16		+Seattle	ACCNetXtra	W, 92-49
N18		Loyola (MD)	ACCNetXtra	W, 83-48
N21		+vs. Colorado	ESPN2	W, 89-83
N22		+vs. Northwestern	ESPN2	W, 70-66
N26		Chicago State	ACCNetXtra	W, 91-60
N29		\$lowa	ESPN2	W, 92-78
D4		North Carolina A&T	ACCNetXtra	W, 107-53
D6	23/22	Fort Wayne	ESPNU	W, 87-72
D10	23/22	&vs. 1/1 Villanova	CBS	L, 66-74
D17	21/21	^vs. 15/16 Purdue	ESPN2	L, 81-86
D19	25/24	Colgate	ACCNetXtra	W, 77-62
D28	24/24	St. Peter's	ACCNetXtra	W, 63-55
D31	24/24	at Pittsburgh	ACCNetwork	W, 78-77 OT
J4	23/21	9/9 Louisville	ACCNetwork	W, 77-70
J7	23/21	Clemson	ESPNU	W, 75-70
J12	20/20	at Miami (FL)	ESPN	W, 67-62
J14	20/20	at Virginia Tech	ACCNetwork	W, 76-71
J18	15/15	at 10/12 Florida State	RSN	L, 80-83
J21	15/15	Syracuse	ESPN	W, 84-66
J24	14/12	12/13 Virginia	ACCNetwork	L 54-71
J28	14/12	at Georgia Tech	ESPNU	L, 60-62
J30	20/18	21/21 Duke	ESPN	L, 74-84
F4	20/18	at 12/10 North Carolina	ESPNews	L, 76-83
F7	-/24	Wake Forest	ESPNews	W, 88-81
F11		14/15 Florida State	ESPN	6:00 p.m.
F14		at Boston College	ESPNU	7:00 p.m.
F18		at NC State	ESPN	12:00 p.m.
F26		Georgia Tech	ESPNU	6:30 p.m.
M1		Boston College	ACCNetwork	8:00 p.m.
M4		at 4/4 Louisville	CBS	2:00 p.m.
ACC C M7-1		n ship (March 7-11, Barc TBA	lays Center, B i TBA	rooklyn, N.Y.) TBA

Bold indicates 2016–17 home game

TBA

% - Exhibition game | + - Legends Classic

\$ - ACC/Big Ten Challenge | & - Never Forget Tribute Classic

∧ - Crossroads Classic

NCAA Championship M14 - A3

Rankings are AP/USA Today Coaches

POST SEASON RATINGS

TBA

TBA

NCAA RPI	28
NCAA SOS:	28
Vs. RPI Top 50	4-6
Vs. RPI 51-100	5-1
ESPN BPI	20
Sagarin Rating	23

NOTRE DAME VS. FLORIDA STATE

MEN'S BASKETBALL

-/24 NOTRE DAME FIGHTING IRISH

2016-17: 18-7, 7-5 ACC

HEAD COACH: Mike Brev **CAREER RECORD:** 473-236 / 22 **RECORD AT ND:** 374-184 / 17

#14/15 FLORDIA STATE **SEMINOLES**

2016-17: 21-4, 9-3 ACC

HEAD COACH: Leonard Hamilton **CAREER RECORD:** 477-401 / 30 **RECORD AT FSU:** 277-191 / 15



ESPN NATIONAL BROADCAST

Play-by-Play: Dave O'Brien Analyst: Dick Vitale Sideline: Allison Williams

NOTRE DAME BASKETBALL RADIO NETWORK

Play-by-Play: Jack Nolan | Analyst: Zach Hillesland LISTEN AT: WatchND.tv | ND Basketball Radio Network

Also available on Sirius/XM Channel 84

BY THE NUMBERS: IRISH VS. SEMINOLES

1	Junior Bonzie Colson , a selection for the Wooden Award Late Season Top 20, is the only player out of the other 19 on the list to shoot .500 from the field, .800 at the free throw line, average over 10.0 rebounds per game and have over 30 blocks this season. Colson also was named to the Naismith Award Top 30 on Feb. 9.
1.71	Assist-to-turnover ratio for Notre Dame this sesason, the second-best in the nation behind UCLA (1.83).
3.1	Team grade-point-average (rounded up from the official number of 3.096) for the Irish in the fall semester of 2016, the best combined group average posted by a Notre Dame men's basketball team since the spring of 2009.
9.8	Turnovers-per-game average for the Irish this season, second-best in the nation behind Michigan (9.5).
10.8	Rebounds-per-game average for Bonzie Colson , which leads the ACC and is 11th in the country (as of Feb. 9). Colson also leads the ACC in overall double-doubles (15), double-doubles in ACC competition (8) and 10-rebound performances (16).
11.5	Improved points-per-game scoring average for junior Matt Farrell (14.1 this season compared to 2.6 from 2015-16), the best mark in the ACC and second for a player from the Brey era (1st, +14.4, Tim Abromaitis, 2009-10, 3rd, Chris Quinn, +10.4, 2003-04).
12	Notre Dame blocked 12 shots against Wake Forest on Feb. 7, the most in an ACC game for the Irish. Bonzie Colson (5) and V.J. Beachem (4) both posted career highs for blocked shots in the game.
13	Notre Dame has shot at least 80 percent from the free throw line 13 times this season, including a 17-of-21 performance (.810) against Wake Forest.
14	Freshman T.J. Gibbs , who has seen an increase in playing time over the past five games, has converted on 14 straight free throw attempts, dating back to the Virginia game on Jan. 24.
74	Victories over the past three seasons for the Irish (32 in 2014–15, 24 in 2015–16 and 18 this season) matching the all-time best three-season mark of 74 in 2010–11 (27), 2011–12 (22) and 2012–13 (25). See page 3 of this notes package for more details.
80.7	Free-throw percentage for Notre Dame this season, the best in the nation.
90.5	Free throw percentage for Steve Vasturia this season, first in the ACC and 15th in the nation.
106	Consecutive games started by Steve Vasturia , dating back to the final seven games of the 2013-14 season. Vasturia is the fourth Irish player to start 100 consecutive games during his career (see page 5 of this note package for more details).
269	Total rebounds collected by Bonzie Colson this season, seventh in the nation and first in the ACC.
374	Victories at Notre Dame for head coach Mike Brey , the second-most in Notre Dame history and 19 away from the all-time record (393).
981	Career points scored for Bonzie Colson , who could become the third Irish player (Steve Vasturia, V.J. Beachem) to reach 1,000 career points this season – a feat the program has not seen since 1991–92 (see page 4 for more details).

Conference

2016-17 NOTRE DAME ROSTER

Number	Name	Position	Eligibility	Height	Weight	Hometown	High School
0	Rex Pflueger	Guard	Sophomore	6-6	202	Dana Point, CA	Mater Dei
1	Austin Torres	Forward	Senior	6-7	241	Granger, IN	Penn
2	Temple 'T.J.' Gibbs	Guard	Freshman	6-3	200	Scotch Plains, NJ	Seton Hall Prep
3	V.J. Beachem (C)	Forward	Senior	6-8	201	Fort Wayne, IN	New Haven
4	Matt Ryan	Forward	Sophomore	6-7	228	Cortlandt Manor, NY	Iona Prepatory
5	Matt Farrell	Guard	Junior	6-1	178	Bridgewater, NJ	Point Pleasant Beach
12	Elijah Burns	Forward	Sophomore	6-8	235	Troy, NY	Blair Academy (N.J.)
13	Nikola Djogo	Guard	Freshman	6-7	203	Hamilton, Ontario, Canada	Athlete Institute Prep
21	Matt Gregory	Forward	Junior	6-8	201	Avon, IN	Cathedral
23	Martinas Geben	Forward	Junior	6-10	255	Vilnius, Lithuania	St. Maria Goretti
32	Steve Vasturia (C)	Guard	Senior	6-6	212	Medford, NJ	St. Joseph's Prep
33	John Mooney	Forward	Freshman	6-9	245	Orlando, FL	Lake Brantley
34	Patrick Mazza	Forward	Graduate	6-10	255	Glen Ellyn, IL	Glenbard West
35	Bonzie Colson (C)	Forward	Junior	6-5	225	New Bedford, MA	St. Andrew's School (R.I.)

George Washington '82 Head Coach Mike Brey 374-184 (.670), 17th at ND 473-236 (.667), 22 career Associate Head Coach Rod Balanis Georgia Tech '83 17th year at ND Assistant Coach Notre Dame '09 First year at ND Ryan Ayers Notre Dame '02 First year at ND Assistant Coach Ryan Humphrey Director of Basketball Operations Harold Swanagan Notre Dame '02 Eighth year at ND Fric Atkins Notre Dame '14 First year at ND Video Coordinator

IRISH - SEMINOLES REMATCH SET FOR ESPN PRIME TIME SPOTLIGHT:

The University of Notre Dame men's basketball team (18-7, 7-5 ACC) welcomes No. 14/15 Florida State to Purcell Pavilion on Saturday evening (6 p.m. ET, ESPN). The Irish and Seminoles will be meeting for the second time this season, a follow up of the thriller in Tallahassee on Jan. 18, 2017, when Florida State outlasted Notre Dame 83-80 in a contest that featured 10 lead changes and seven ties (see the game box score on page 37 of this notes package).

NOTRE DAME vs. FLORIDA STATE SERIES HISTORY:

Notre Dame and Florida State will be meeting for the sixth time on Saturday evening. The Seminoles hold a 4-1 advantage in the series, with the Irish claiming their only victory in the series at Purcell Pavilion on Dec. 13, 2014 (the first ACC game of the 2014-15 season for both teams).

NOTRE DAME vs. FLORIDA STATE | 1-4 | HOME | 1-0 | AWAY 0-3 | NEUTRAL 0-2 | ACC 1-4

Date	City	Site	ND rank	Opp rank	W/L	ND	Орр
3/20/2011	+Chicago, IL	United Center	5/4		L	57	71
1/21/2014	~Tallahassee, FL	Donald L. Tucker Civic Co	enter		L	74	76
12/13/2014	~Notre Dame, IN	Purcell Pavilion	24 / nr		W	83	63
2/27/2016	~Tallahassee, FL	Donald L. Tucker Civic Co	enter 23 / 20		L	56	77
1/18/2017	~Tallahassee, FL	Donald L. Tucker Civic Co	enter 15 / 15	10 / 12	L	80	83

^{+ -} NCAA Tournament | ~ - ACC Game.

THREE-YEAR RECORD WIN TOTAL ON THE LINE:

As the only program in the nation with back-to-back NCAA Elite Eight apperances, Notre Dame has compiled the best two-year stretch of victories already, posting a program-best 56 wins in 2014-15 and 2015-16.

With 18 victories so far in 2016-17, the Irish have matched the 2010-11, 2011-12 and 2012-13 teams for the program-best total of 74 wins in three years.

Season 1	Wins	Season 2	Wins	Season 3	Wins	Total
2010-11	27	2011-12	22	2012-13	25	74
2014-15	32	2015-16	24	2016-17	18	74
2013-14	15	2014-15	32	2015-16	24	71
2008-09	21	2009-10	23	2010-11	27	71

PRONUNCIATIONS

Nikola Djogo - Knee-Cola Joe-Go Martinas Geben - Mar-TIN-ess Gebb-in Steve Vasturia - Steve Vas-STORF-ee-uh Rod Balanis - Rod Buh-lahn-iss Ryan Ayers - Ryan Airs Ryan Humphrey - Ryan HUMP-free Harold Swanagan - Harold SWON-uh-gan Alan Wasielewski - Alan Waz-uh-lou-skee

TEAM INFORMATION

Atlantic Coast

Home Arena (Capacity) Purcell Pavilion at the Joyce Center (9,149) Starters Returning/Lost Monogram Winners Returning/Lost 9/3 Newcomers 4 First Season 1898 Full Seasons 111 All-Time Record 1837-990 (.651) NCAA Appearances/Record 35 / 37-39 First/Last NCAA Appearance 1953 / 2016 ACC Member 2013-14 - present ACC Regular Season 38-28 (.576) ACC Tournament 4-2 (.667) ACC Championships 1 - 2015

NATIONAL RANKINGS

AP TOP 25 (Feb. 6, 2016)

- Gonzaga Villanova
- 2. 3. 4. 5. Kansas Louisville
- Oregon 6. Baylor
- 7. 8. Wisconsin North Carolina
- 9. Arizona 10. UCLA Cincinnati
- 11. Virginia 12. 13. West Virginia
- Florida Štate 14. 15. 16. Kentucky
- Purdue 17. Florida
- 18. Duke 19. South Carolina
- 20. Saint Mary's (CA) 21. Maryland
- Butler Creighton 23. 24. Xavier
- SMII

Others: Wichita State, Southern Cal, NOTRE DAME, Northwestern, California, Iowa State, Monmouth. New Mexico State, VCU, Kansas State, Oklahoma State, Vermont.

USA TODAY COACHES POLL

- (Feb. 6, 2016) Gonzaga **Villanova**
- 2. 3. 4. Kansas **Louisville** 5. Wisconsin
- Oregon 6. North Carolina
- 8. Baylor 9. UĆLA 10. Arizona
- Cincinnati 11. 12. Kentucky Virginia
- 13. 14. 15. West Virginia Florida Štate
- 16. South Carolina Florida 18. Purdue
- 19. 20. Duke Saint Mary's (CA)
- 21. Butler 22. Maryland
- 23. Creighton 24. NOTRE DAME

25. Xavier

Others: SMU, Southern Cal, Northwestern, Wichita State, New Mexico State, Kansas State, Iowa State, Miami, UNC-Wilimington, Oklahoma State, Akron, Dayton, MTSU. **Bold** = ND Opponents

NOTRE DAME RECORD Game played at the Purcell Pavilion 13-2 3-3 Game played on the road 2-2 Game played at a neutral site 7-5 Vs. ACC opponents Vs. Non-conference opponents 11-2 Leading at halftime 14-2 Trailing at halftime 3-5 1-0 Tied at halftime In overtime 1-0 Shoots .500 or better 4-0 14-7 Shoots less than .500 Shoots better than opponent 14-1 Shoots worse than opponent 4-6 Shoots same as opponent 0-0 12-1 Makes more free throws than opponent 5-5 Makes fewer free throws than opponent Same number of free throws 1-1 10-0 Outrebounds opponents 8-7 Outrebounded by opponent Same number of rebounds 0-0 Has fewer turnovers than opponent 12-5 Has more turnovers than opponent 3-2 Has same number of turnovers 3-0 9-2 Bench outscores opponent's bench Outscored by opponent's bench 8-5 1-0 Bench points are the same Plays a ranked opponent 1-6 Makes 10 or more three-pointers 10-1 Wears White Uniforms 9-2 Wears Blue Uniforms 6-4 Wears Gold Uniforms 1-0 Wears Green Uniforms 2-1 Plays in November 7-0 Plays in December 5-2 Plays in January 5-4 Plays in February 1-1 Plays in March 0-0 Plays in Day Games 5-4 13-3 Plays in Night Games Plays on Sundays 1-1 2-1 Plays on Mondays Plays on Tuesdays 4-1 Plays on Wednesdays 3-1 Plays on Thursdays 1-0 Plays on Fridays 1-0 Plays on Saturdays 6-3 5-3 Final Margin is 5 points or less Final Margin is 6-10 points 4-3 Final Margin is 11-19 points 4-1 Final Margin is 20-plus points 5-0 Has a player score 20-plus points 5-2 Has a player score 30-plus points 1-0 Scores 59 points or less 0-1 Scores 60-69 points 2-1 Scores 70-79 points 6-3 Scores 80-89 points 6-2 Scores 90-plus points 4-0

COLSON WOODEN AWARD LATE SEASON TOP 20 SELECTION:

Junior forward Bonzie Colson has been named to the Late Season Top 20 list as the 2017 John R. Wooden Award continues to pare down the list of candidates for its player-of-the-year trophy.

Colson, who leads the Atlantic Coast Conference in rebounds per game (10.8) and double-doubles (15) while leading the Fighting Irish in scoring (16.1 points-per-game), is one of two players to appear in the Late Season Top 20 who were not on the Midseason Top 25.

Compared to the other 20 candidates, Colson is the only player shooting .500 from the field, .800 from the free throw line and averaging over 10.0 rebounds per game. He also is the only candidate with over 30 blocked shots (39).

The New Bedford, Massachusetts, native is coming off one of the best efforts of the season against Wake Forest on Tuesday, Feb. 7, leading the Irish with 27 points, 16 rebounds and a career-best five blocked shots. Colson has five 20-point, 10-rebound performances this year (second-most in the ACC) and, as of February 8, 2017, is 11th in the country in rebounds-per-game.

Colson has helped the Irish post their best start (9–0) and conference start (5–0) of the Mike Brey era so far this season. He also has been named one of 10 finalists for the 2017 Karl Malone Award for the nation's top power forward and is on the Naismith Award's Top 30 as of February 9.

Players not on this most recent list are still eligible for the final ballot, which will consist of 15 top players who have proven to their universities that they are also making progress toward graduation and are maintaining at least a cumulative 2.0 GPA. Voting begins at the end of the season, and voters, consisting of nearly 1,000 members of the national college basketball media, will take into account the opening rounds of the NCAA Tournament.

Fans can follow the candidates en route to the Wooden Award presentation and get the latest news throughout the season by liking the Wooden Award Facebook page or following @WoodenAward on Twitter and Instagram.

DOUBLE-DOUBLE WATCH:

Junior forward Bonzie Colson continues to post impressive scoring and rebounding numbers this season. His ACC-leading 15 double-doubles are the sixth-most in a single season at Notre Dame during the Mike Brey era (2000–01 – current). A list of the top single-season double-double totals of the Mike Brey era (minimum of eight):

Name	Season	Season Double-Doubles	Career Double-Doubles
Luke Harangody	2008-09	25	64
Ryan Humphrey	2001-02	22	32
Zach Auguste	2015-16	20	25
Jack Cooley	2012-13	19	32
Luke Harangody	2007-08	19	64
Bonzie Colson	2016-17	15	19
Jack Cooley	2011-12	13	32
Luke Harangody	2009-10	13	64
Troy Murphy	2000-01	13	45
Torin Francis	2002-03	10	30
Ryan Humphrey	2000-01	10	32
Pat Connaughton	2014-15	8	15
Rob Kurz	2007-08	8	18
Rob Kurz	2006-07	8	18
Torin Francis	2005-06	8	30

FARRELL -THE MOST IMPROVED IN THE ACC:

Junior guard Matt Farrell has made a case as the most improved player in the nation this season. After starting Notre Dame's final four games of the 2015-16 season (his first four career starts as the Irish advanced to the NCAA Elite Eight) Farrell has stepped up his game even further in 2016-17.

Averaging 14.1 points per game (along with 5.4 assists per game and .444 3FG%) Farrell is the most improved player, in terms of points-per-game average, in the ACC with an 11.5 improvement.

As of February 9, Farrell leads the Irish in three-point shooting (.508), assists (61, 5.1 pg) and is second in scoring (15.2) in ACC games.

BREY REACHES 700-GAME MILESTONE:

Notre Dame head coach Mike Brey coached his 700th career game on Saturday, Jan. 7, in the victory over Clemson. Brey is the 35th active Division I head coach to reach the 700-game plateau.

Brey entered the 2016-17 season 30th on the winningest active coaches list and 36th on the active total wins list.

Brey is 19 wins away from the all-time mark at Notre Dame of 394 victories and coached his 550th game at Notre Dame against Miami on Thursday, Jan. 12. He also is approaching the school record for games coached at Notre Dame (590).

TEAM-HIGH TOTALS THIS SEASON

Career	figure	in	parenthesis
Calcci	Hyure	ш	parcillicals

Career figure ii	n pare	nthesis			
V.J. BEACH Points Rebounds Assists Blocks	10 0 1 11	(16) (3) (2) (27)	MATT RYAN Points Steals Blocks	1 1 0	(2) (5) (1)
Steals	8	(20)	AUSTIN TO	RRES	
BONZIE CO Points Rebounds	LSO I 9 21	N (19) (31)	Rebounds Blocks Steals	0 3 1	(1) (4) (2)
Blocks Steals	12	(33) (19)	STEVE VAS Points Rebounds	TURI 6 1	(16) (2)
MATT FARI Points Assists Blocks Steals	3 21 2 8	(3) (22) (2) (11)	Assists Steals Blocks	4 10 1	(17) (26) (3)
MARTINAS Rebounds Blocks	1 2	(1) (5)			
T.J. GIBBS Assists Steals	3	(3) (2)			
REX PFLUE Steals	GER 5	(10)			

GAMES THIS SEASON WITH...

Career figure in parenthesis

Assists Blocks

DOUBLE-FIGURE POINTS		
Steve Vasturia	19	(69)
V.J. Beachem	20	(54)
Bonzie Colson	23	(50)
Matt Farrell	20	(21)
T.J. Gibbs	5	(5)
Matt Ryan	2	(5)
Rex Pfleuger	2	(3)
Martinas Geben	1	(2)
Austin Torres	0	(1)

30-PLUS POINTSBonzie Colson

DOTIZIC COIDOTT	U	(' /
V.J. Beachem	1	(1)

0 (1)

(0)

20-PLUS POINTS

v.J. Deachelli	0	(2)
Bonzie Colson	7	(9)
Steve Vasturia	4	(8)
Matt Farrell	3	(3)
Matt Ryan	1	(1)

10-PLUS REBOUNDS

Bonzie Colson	16	(21)
Martinas Geben	1	(1)

10-PLUS ASSISTS

Matt Farrell	1	(1)	

DOUBLE-DOUBLES

Bonzie Colson	15	(19)
Matt Farrell	1	(1)

606 AND COUNTING

Notre Dame has made at least one three-pointer in 606 straight contests dating back to the 1998-99 campaign. The Fighting Irish have made at least one three pointer during every game of the Mike Brey era. The last time an Irish team failed to hit a three-pointer in a game was in a 101-70 loss to Connecticut at the Hartford Civic Center on Jan. 12, 1999. Notre Dame finished 0-7 from beyond the arc in that contest.

GAME-BY-GAME STARTING LINEUP

DATE	OPPONENT	RESULT	STARTING LINEUP	LINEUP RECORD
11/12/16	Bryant	W. 89-64	Beachem, Colson, Farrell, Geben, Vasturia	1-0
11/16/16	Seattle	W. 92-49	Beachem, Colson, Farrell, Geben, Vasturia	2-0
11/18/16	Lovola Marvland	W. 83-48	Beachem, Colson, Farrell, Geben, Vasturia	3-0
11/21/16	vs. Colorado	W. 89-83	Beachem, Colson, Farrell, Geben, Vasturia	4-0
11/22/16	vs. Northwestern	W. 70-66	Beachem, Colson, Farrell, Geben, Vasturia	5-0
11/26/16	Chicago State	W. 91-60	Beachem, Colson, Farrell, Geben, Vasturia	6-0
11/29/16	lowa	W. 92-78	Beachem, Colson, Farrell, Geben, Vasturia	7-0
12/4/16	North Carolina A&T	W. 107-53	Beachem, Colson, Farrell, Geben, Vasturia	8-0
12/6/16	Fort Wayne	W. 87-72	Beachem, Colson, Farrell, Geben, Vasturia	9-0
12/10/16	vs. Villanova	L, 66-74	Beachem, Colson, Farrell, Geben, Vasturia	9-1
12/17/16	vs. Purdue	L, 81-86	Beachem, Colson, Farrell, Geben, Vasturia	9-2
12/19/16	Colgate	W, 77-62	Beachem, Colson, Farrell, Geben, Vasturia	10-2
12/28/16	Saint Peter's	W, 63-55	Beachem, Colson, Farrell, Geben, Vasturia	11-2
12/31/16	at Pittsburgh	W, 78-77 OT	Beachem, Colson, Farrell, Geben, Vasturia	12-2
1/4/17	Louisville	W, 77-70	Beachem, Colson, Farrell, Geben, Vasturia	13-2
1/7/17	Clemson	W, 75-70	Beachem, Colson, Farrell, Geben, Vasturia	14-2
1/12/17	at Miami	W, 67-62	Beachem, Colson, Farrell, Geben, Vasturia	15-2
1/14/17	at Virginia Tech	W, 76-71	Beachem, Colson, Farrell, Geben, Vasturia	16-2
1/18/17	at Florida State	L, 80-83	Beachem, Colson, Farrell, Geben, Vasturia	16-3
1/21/17	Syracuse	W, 84-66	Beachem, Colson, Farrell, Geben, Vasturia	17-3
1/24/17	Virginia	L, 54-71	Beachem, Colson, Farrell, Geben, Vasturia	17-4
1/28/17	at Ğeorgia Tech	L, 60-62	Beachem, Colson, Farrell, Geben, Vasturia	17-5
1/30/17	Duke	L, 74-84	Beachem, Colson, Farrell, Geben, Vasturia	17-6
2/5/17	at North Carolina	L, 76-83	Beachem, Colson, Farrell, Torres, Vasturia	0-1
2/7/17	Wake Forest	W, 88-81	Beachem, Colson, Farrell, Pflueger, Vasturia	1-0

COLSON ACC LEADING REBOUNDER:

Junior forward Bonzie Colson is currently averaging 10.8 rebounds per game, which leads the ACC and is 11th in the country. He has 15 double-doubles in 2016-17, which also leads the ACC is is seventh in the country.

Colson has increased his rebounding from 6.7 per game a year ago to 10.8 – a 4.1 improvement per game – while also increasing his scoring output from 11.1 last season to 16.1 (5.0 improvement) per game in 2016–17.

VASTURIA CAREER NUMBERS:

Senior Steve Vasturia continues to climb the career charts - at Notre Dame, in the ACC and the NCAA.

As of February 9, 2017, Vasturia is seventh on the list of active career scorers in the ACC play with 1,278 points and fourth in career assists with 204

On the Notre Dame career charts, Vasturia currently ranks second in FT% (.846), fourth in consecutive starts (106), 11th in 3FG attempted (473), 20th in 3FG% (.376), 19th in assists (294), 17th in steals (115) and 31st in scoring (1,278).

For NCAA Division I career numbers for active players, Vasturia is 36th in games played (127), 40th in FT% (.846), 88th in 3FGM (178), 95th in points (1,278) and 108th in assists (294).

VASTURIA = CLUTCH:

Notre Dame's first four ACC victories would not be possible without three clutch plays at the end of each game from Steve Vasturia. In the ACC opener at Pittsburgh, Vasturia's two FTs pushed the game to overtime and his three pointer with 2.5 seconds remaining proved to be the game winner in the 78–77 OT victory.

Vasturia would end the Pittsburgh game scoring 10 of Notre Dame's final 12 points while assisting on the other field goal.

Against No. 9/9 Louisville, Vasturia poured in a career-best 24 points, none more important than his runner in the lane with :19 seconds remaining to put the Irish ahead 73-68 in the eventual 77-70 victory.

In the win over Clemson, Vasturia nailed a corner three-point field goal at the shot clock buzzer off an inbounds play with 1:45 remaining, pushing the Irish ahead 70-68 in an eventual 75-70 victory.

On the road at Miami, Vasturia's drive to the basket with :08 seconds remaining pushed the Irish ahead 65-62 in an eventual 67-62 victory.

Vasturia followed up the clutch score against Miami to score 20 points at Virginia Tech and was named the co-ACC Player of the Week on Monday, Jan. 16.

THE 1,000-POINT CLUB:

The Notre Dame men's basketball program has welcomed two players to the 1,000-point career point club this season - and is poised to add one more name to the list very soon.

Notre Dame's three captains - senior Steve Vasturia, senior V.J. Beachem and junior Bonzie Colson will soon be members of the 1,000-point club.

Vasturia reached the plateau against Northwestern on Nov. 22, 2016, as his 18th point in the game moved him to 1,000 for his career. Beachem entered the game at Georgia Tech needing 10 points to reach 1,000 and eclipsed the mark in the first half, eventually scoring 23 points in McCamish Pavilion.

Colson enters the game with Florida State with 981 career points, needing 19 more to join his fellow captains in reaching the 1,000-point career scoring mark this season. He would be the 61st Notre Dame player to reach the milestone.

Should Colson reach the 1,000-point plateau this season, it will be the first time since the 1991-92 season that three Irish players have reached 1,000 career points in the same year. LaPhonso Ellis (1,505), Elmer Bennett (1,488) and Daimon Sweet (1,410) all reached the milestone during the 1991-92 season.

A final note for the 1,000-point club. When Colson reaches the mark, it will mean that every Irish player who played in the ACC Championship game against North Carolina in 2015 reached at least 1,000 career points (Jerian Grant, Pat Connaughton, Demetrius Jackson, Zach Auguste, Steve Vasturia, V.J. Beachem and Bonzie Colson).

USE INK TO PUT VASTURIA IN THE STARTING LINEUP:

Senior guard and team tri-captain Steve Vasturia, who head coach Mike Brey has said keeps him calm on the sidelines while in the lineup, has started 104 consecutive games for the Irish. As a freshman guard, Vasturia's first start came at Maryland on Jan. 15, 2014, but he entered the starting line up permanently on February 16, 2014, playing 30 minutes and scoring seven points in a victory at Boston College. The Philadelphia, Pa., native has not left the Irish starting five since that game.

Vasturia is the fourth Notre Dame player to start 100 consecutive games in a career.

CONSECUTIVE GAMES STARTED AT NOTRE DAME:

Games	Name	Years
139	Pat Connaughton	2012-15
128	Chris Thomas	2001-05
111	Pat Garrity	1994-98
106	Steve Vasturia	2013-17

NOTRE DAME REACHES 1800-WIN MILESTONE:

Notre Dame's 84-79 victory at Illinois on Dec. 2, 2015 marked the 1800th win in program history. The Fighting Irish are 1839-989 (.649) all-time in 112 seasons.

Notre Dame entered the season ranked seventh in Division I in all-time program wins behind Kentucky, Kansas, North Carolina, Duke, Temple and Syracuse. The Irish have improved five spots in the all-time wins list since Mike Brey took over the program for the 2000-01 season, surpassing Indiana, Oregon State, Pennsylvania and St. John's.

Notre Dame is the only NCAA program to rank in the top 10 for men's basketball and football victories.

POSTSEASON SUCCESS:

Not only did Notre Dame advance to the NCAA Championship Elite Eight for the second consecutive season for the first time since 1978-79, but the Irish combined for six NCAA tournament wins over the past two seasons - the most in program history over a two-year stretch. The previous high was Notre Dame's three wins in 1978 (the team's lone appearance in the Final Four) and two victories the next season.

The Irish were the only team in the nation to advance to the Elite Eight in both the 2014–15 and 2015–16 seasons and the back-to-back regional final games are a first for the program since the NCAA touranment expanded to 64 or more teams in 1985.

Notre Dame's six NCAA touranment victories over the past two seasons:

Teams	Date	Site	Region	Outcome	Score
#3 Notre Dame vs. #14 Northeastern	3-19-15	Pittsburgh, Pa.	Midwest	W	69-65
#3 Notre Dame vs. #6 Butler	3-21-15	Pittsburgh, Pa.	Midwest	W (OT)	67-64
#3 Notre Dame vs. #7 Wichita State	3-26-15	Cleveland, OH	Midwest	W	81-70
#6 Notre Dame vs. #11 Michigan	3-18-16	Brooklyn, NY	East	W	70-63
#6 Notre Dame vs. #14 Stephen F. Austin	3-20-16	Brooklyn, NY	East	W	76-75
#6 Notre Dame vs. #10 Wisconsin	3-25-16	Philadelphia, PA	East	W	61-56

ACC STANDINGS AS OF FEBRUARY 9, 2016

	Team	ACC Record	Overall Record
1.	North Carolina	9-2	21-4
2.	Florida State	9-3	21-4
3.	Virginia	8-3	18-5
4.	Syracuse	8-4	16-9
5.	Louisville	7-4	19-5
6.	Duke	6-4	18-5
7.	NOTRE DAME	7-5	18-7
8.	Miami	6-5	16-7
9.	Virginia Tech	5-6	16-7
10.	Georgia Tech	5-6	14-10
11.	Wake Forest	5-7	14-10
12.	Clemson	3-8	13-10
13.	NC State	3-9	14-11
14.	Pittsburgh	2-9	13-11
15.	Boston College	2-10	9-16

ACC WEEKLY AWARDS

PLAYER(S) OF THE WEEK

Nov. 14	Joel Berry II, North Carolina
	Michael Young, Pittsburgh
Nov. 21	Michael Young, Pittsburgh
Nov. 28	Joel Berry II, North Carolina
Dec. 5	BONZIE COLSON, NOTRE DAME
Dec. 12	Amile Jefferson, Duke
Dec. 19	Jerome Robinson, BC
	Justin Jackson, UNC
Dec. 26	Quentin Snider, Louisville
Jan. 3	Dwayne Bacon, Florida State
Jan. 9	Joel Berry II, North Carolina
Jan. 16	STEVE VASTURIA, NOTRE DAME
	Joel Berry II, North Carolina
Jan. 23	John Collins, Wake Forest
Jan. 30	Donovan Mitchell, Louisville
Feb. 6	John Gillon, Syracuse

ROOKIE OF THE WEEK

Nov. 14	Frank Jackson, Duke
Nov. 21	Jonathan Isaac, Florida State
Nov. 28	Josh Okogie, Georgia Tech
Dec. 5	Bruce Bowen, Miami
Dec. 12	Jayson Tatum, Duke
Dec. 19	Dennis Smith Jr., NC State
Dec. 26	Ky Bowman, Boston College
Jan. 3	Ky Bowman, Boston College
	Josh Okogie, Georgia Tech
Jan. 9	Dennis Smith Jr., NC State
Jan. 16	Josh Okogie, Georgia Tech
Jan. 23	Jonathan Isaac, Florida State
Jan. 30	Josh Okogie, Georgia Tech
Feb. 6	Dennis Smith Jr., NC State

IRISH IN ACC STAT RANKINGS AS OF FEBRUARY 9, 2016

SCORING

Rank	Name	Stat
11	Bonzie Colson	16.1
16	V.J. Beachem	15.2
23	Matt Farrell	14.1
t-24	Steve Vasturia	14.0

REBOUNDING

1 Bonzie Colson	10.8	
-----------------	------	--

ASSISTS

3 Matt Farrell	5.44
----------------	------

FREE THROW PERCENTAGE

1	Steve Vasturia	.905
---	----------------	------

FIELD GOAL PERCENTAGE

7	Bonzie Colson	.500	
---	---------------	------	--

THREE-POINT PERCENTAGE

2	Matt Farrell	.444
---	--------------	------

ASSIST/TURNOVER RATIO

9	Matt Farrell	2.09
---	--------------	------

BLOCKED SHOTS

5 Bonzie Colson 1.56

DEFENSIVE REBOUNDS

1 Bonzie Colson 7.68

MINUTES PLAYED

9	Steve Vasturia	33.96
10	Matt Farrell	33.84

TEAM ACC STAT RANKINGS Scoring Offense 79.0 Scoring Defense 69.2 6 6 +9.8 Scoring Margin Free Throw Percentage .807 7 Field Goal Percentage Defense .419 2 Three-Point FG Percentage .400 8 Field Goal Percentage .465 Assists 16.68 5 Steals 7.00 3 +2.96 Turnover Margin Assist/Turnover Ratio 1.71 Three-Point FG Made 9.56

FORMER STANDOUTS RETURN TO THE IRISH BENCH:

For the first time in the Mike Brey era, the Irish head coach was tasked with replacing two assistant coaches in the same season. Long time aides Martin Ingelsby accepted the Delaware head coaching job (the same first-time Division I job Brey assumed in 1995–96) while Anthony Solomon joined the Georgetown coaching staff in the offeseason.

Brey immediately looked to his former players, hiring 2002 Notre Dame graduate and All-American Ryan Humphrey and 2009 stand out shooting guard Ryan Ayers to fill his two coaching vacancies. Three-time team captain Eric Atkins, a 2014 Notre Dame graduate, then came aboard as the video coordinator.

Joining long time director of basketball operations Harold Swanagan (2002 Notre Dame graduate), Brey's staff now features four of his former players on the game day bench.

Here is a breakdown of the Irish staff members and their statistics at Notre Dame (Humphrey played his first two seasons at Oklahoma, those numbers are not included here).

	G-GS	FG-A	Pct.	3FG-3A	Pct.	FTM-FTA	Reb	Avg	Ast.	Stl.	Blk.	Pts	Avg
Ayers	117-51	257-590	.436	170-401	.424	79-101	284	2.4	106	72	47	763	11.1
Atkins	133-105	480-1149	.418	178-469	.380	283-412	343	2.6	589	249	12	1421	10.7
Humphrey	60-60	397-801	.495	8-21	.381	195-344	597	10.0	121	54	166	997	16.6
Swanagan	127-78	301-529	.569	0-2	.000	182-296	587	4.6	113	72	49	784	6.2
TOTALS	437-294	1435-3069	.468	356-893	.399	739-1153	1811	4.1	929	447	274	3965	9.1

IRISH PICKED SEVENTH IN PRESEASON ACC POLL:

On Oct. 26, 2016, during Operation Basketball for the ACC (media day) the league announced its preseason poll. The Irish were selected to finish seventh in the conference this season.

Here is a breakdown of Notre Dame's projection, final position and conference record in its three full years in the ACC.

Year	Preseason Poll	Final Position	Conference Record
2014	5th	13th	6-12
2015	7th	3rd	14-4
2016	4th	6th	11-7

HOME WINS OVER AP TOP 10 TEAMS MIKE BREY ERA

Opponent	Date	Rank	ND Rank	Score
Boston College	2/21/01	10/9	18/18	76-75
Pittsburgh	2/9/03	4/4	10/10	66-64
Connecticut	2/9/04	5/5		80-74
Boston College	2/8/05	4/4		68-65
Alabama	12/7/06	4/5		99-85
Georgetown	1/5/09	9/10	13/13	73-67
West Virginia	1/9/10	8/8		70-68
Georgetown	12/29/10	9/9	15/15	69-55
Connecticut	1/19/11	8/9	14/15	73-70
Pittsburgh	1/24/11	2/2	15/14	56-51
Syracuse	1/21/12	1/1		67-58
Duke	1/4/14	7/8		79-77
Duke	1/28/15	4/4	8/8	77-73
North Carolina	2/6/16	2/1		80-76
Louisville	1/4/17	9/9	23/21	77-70
rankings are AP/US	SA Today Coac	hes Poll		

TE	AM NCAA STAT E AS OF FEBRUARY 9, 2016	
1	Free Throw Percentage	80.7
2	Assist/Turnover Ratio	1.71
2	Turnovers Per Game	9.8
9	Personal Fouls Per Game	15.5
10	Fewest Turnovers	244
15	Total Assists	417
18	3FG Percentage	40.0
18	Total 3FG Made	239
23	3FG Per Game	9.6
32	Fewest Fouls	387
34	Turnover Margin	3.0
37	Scoring Margin	9.8

LEGENDS CLASSIC CHAMPIONS:

Notre Dame claimed its first in-season tournament title since 2010 with a 70-66 victory over Northwestern on Tuesday, Nov. 22, in the championship game of the 2016 Legends Classic at the Barclays Center in Brooklyn, New York.

The four victories for the Irish in the tournament (over Bryant, Seattle, Colorado and Northwestern) mark the most the Irish have ever won in an in-season tournament. The trophy was the first in-season award claimed by the Irish since they won three games in 2010 to claim the Old Spice Classic at Disney's Wide World of Sports. Previous to the 2010 Old Spice victory, Notre Dame's most recent in-season tournament title came at the Hawaii-Pacific Thanksgiving Classic in 2001.

LEGENDS CLASSIC MVP:

Bridgewater, New Jersey, native Matt Farrell enjoyed his return to the Barclays Center, not far from the area where he played during his prep career, for the Legends Classic semifinal and final victories over Colorado and Northwestern, respectively.

Farrell, whose first two career starts came in Notre Dame's two NCAA tournament victories over Michigan and Stephen F. Austin in the Barclays Center during March of 2016, played a career-best game in the semifinal over Colorado, scoring 20 points with six assists and three steals.

He followed up that performance with 18 points and six assists against Northwestern in the championship game, including scoring Notre Dame's final five points in the come-from-behind victory.

With a 19 point-per-game average in the two games at Barclays Center, along with 6.0 assists and 2.0 steals per game, Farrell was the easy choice as the tournament's most valuable player.

FARRELL LOVES NEW YORK/NEW JERSEY:

Junior guard Matt Farrell has made a claim as one of the most improved players in the nation this season, leading the team in assists (65, 5.9 per game) while scoring 13.8 points-per-game and converting on all 27 of his free throw attempts.

Farrell's stellar play in the 2016 Legend Classic tournament games at Barclays Center in Brooklyn, New York, earned him the tournament MVP award and his impressive perfromance against No. 1/1 Villanova on Dec. 10 in the Never Forget Tribute Classic in Newark, New Jersey, proved that the Bridgewater, New Jersey, native loves to compete in front of his hometown fans.

Here is a breakdown of Farrell's preformances in New York and New Jersey this season:

Date	Opponent	Min	FG-A	3FG-A	FT-A	O-D-R	PF	Α	TO	В	S	Pts
11/21	Colorado	32	7-13	2-4	4-4	0-1-1	3	6	0	0	3	20
11/22	Northwestern	34	5-11	2-4	6-6	1-2-3	2	6	1	0	1	18
12/10	Villanova	37	8-13	2-5	0-0	0-2-2	4	6	2	0	2	18
Totals		103	20-37	6-13	10-10	1-5-6	9	18	3	0	6	56
Averages		34.3	.541	.462	1.000	2.0	3.0	6.0	1.0	0	2.0	18.7

BARCLAYS CENTER SUCCESS:

Notre Dame's victory over Northwestern in the 2016 Legends Classic championship game marked the program's fifth-straight victory in the home of the 2017 ACC Championship.

Notre Dame at the Barclays Center:

Date	ND Rank	Opponent	Opp Rank	Result	Score	Tournament
11-16-12	20/21	St. Joseph's		L (OT)	70-79	Coaches vs. Cancer Classic
11-17-12	20/21	BYU		W	78-68	Coaches vs. Cancer Classic
3-18-16		Michigan		W	70-63	NCAA Tournament
3-20-16		Stephen F. Austin		W	76-75	NCAA Tournament
11-21-16		Colorado		W	89-83	Legends Classic
11-22-16		Northwestern		W	70-66	Legends Classic

CAREER STAT RANKINGS

SCORING

Rnk	Name	Statistic
28	Jack Stephens	1314
29	Tracy Jackson	1293
30	Torin Francis	1280
31	Steve Vasturia	1278
32	Zach Auguste	1274
46	Gary Novak	1103
47	Walt Sahm	1077
48	Keith Robinson	1073
49	V.J. Beachem	1072
50	Kevin O'Shea	1065

ASSISTS

18	Matt Carroll	314
19	Steve Vasturia	294
20	Ryan Hoover	264

STEALS

15	Jordan Cornette	122
16	Matt Carroll	119
17	Steve Vasturia	115
	Scott Hicks	115

FREE THROW PERCENTAGE

1	Chris Thomas	.868
2	Steve Vasturia	.846
2	Ryan Hoover	.846
4	Matt Carroll	.825
11	Adrian Dantley	.800
12	David Graves	.7982
13	Kelly Tripucka	.7975
14	Jerian Grant	.790
15	Bonzie Colson	.782

3FG PERCENTAGE

Tim Abromaitis	.410
Rob Kurz	.409
Russell Carter	.4064
David Rivers	.4060
V.J. Beachem	.403
Colin Falls	.401
Eric Atkins	.380
Jamere Jackson	.380
Jonathan Peoples	.377
Steve Vasturia	.376
Kevin Ellery	.372
	Rob Kurz Russell Carter David Rivers V.J. Beachem Colin Falls Eric Atkins Jamere Jackson Jonathan Peoples Steve Vasturia

3FG ATTEMPTED

9	Jerian Grant	519
10	V.J. Beachem	499
11	Steve Vasturia	473
12	Eric Atkins	469
13	Ryan Ayers	401

BLOCKED SHOTS

7	Jack Cooley	116
8	Bonzie Colson	97
	Carelton Scott	97
	Matt Gotsch	97
11	Luke Harangody	95
14	Pat Connaughton	71
14	V.J. Beachem	68
16	Keith Tower	65
	Ken Barlow	65

IRISH MENTIONS ON TWITTER

Seth Davis, CBS/Sports Illustrated

1/15/17

(Farrell's diving steal at the end of the Virginia Tech game) "Play of the year."

Seth Greenberg, ESPN

1/14/17

"Impressive poise by @NDMbb and the fighting @NDMikeBrey. **Matt Farrell** is a tough dude. Embraces the moment."

Jeff Eisenberg, Yahoo! Sports

1/12/17

"The list of point guards I'd rather have this season than Notre Dame's **Matt Farrell** is very short. Such a good decision maker."

Jordan Cornette, Campus Insiders

1/12/17

"Steve Vasturia is so cool under pressure the sheep count him when he sleeps."

Seth Davis, CBS/Sports Illustrated

1/12/17

"Mike Brey is a great example of a coach who has built a winning culture. Guys move on, guys move up."

Jay Bilas, ESPN

1/7/17

"Vasturia, Pflueger, Colson, Farrell... Notre Dame makes fearless offensive plays when the chips are down. Impressive."

Rob Dauster, NBCSports.com

12/17/16

"Notre Dame's **Matt Farrell** once against playing out of his mind. He's so underrated."

Tony Patelis, CollegeHoopsNews.com

12/17/16

"Bonzie Colson is a LEGIT NPOY candidate right now. Legit."

Jay Bilas, ESPN

12/10/16

"Notre Dame's **Matt Farrell** may be the most improved player in the country. Legit."

Jay Bilas, ESPN

12/6/16

"Notre Dame is the only remaining unbeaten team in the ACC. Yet again, serial good guy **Mike Brey** proves to be among the best in the game."

Fran Fraschilla, ESPN

11/22/16

"Matt Farrell another guy who waited his turn for Irish. Mike Brey develops both skills & confidence."

Seth Greenburg, ESPN

12/6/16

"My guy (**Mike Brey**) is so normal he is abnormal. He empowers players and recruits to his institution and system."

Jon Rothstein, CBS Sports

11/12/16

"Betting against **Mike Brey** is like betting against Christian Bale in a Batman movie."

NOTRE DAME HELPS LEAGUE WIN THE ACC/BIG TEN CHALLENGE:

Notre Dame boasts a 3-1 record in the ACC/Big Ten Challenge and avenged its only loss in the event with a 92-78 victory over lowa on Tuesday, Nov. 29

The Irish hosted the event for just the second time at Purcell Pavilion in the win over the Hawkeyes, with their other two victories coming last season at Illinois, where the Irish spoiled the dedication game of the State Farm Center with a victory over the Illini and in 2014 over #19/18 Michigan State in overtime at home.

The ACC ended up taking the ACC/Big Ten Challenge with a 9-4 record, claiming a victory in the event for the first time since 2008.

NOTRE DAME ACC/BIG TEN CHAILENGE HISTORY

Date	Opponent	City	Site	ND Rank	Opp Ranks	W/L	ND	Орр
12/3/2013	vs. lowa	Iowa City, IA	Carver-Hawkeye Arena		23 / 24	L	93	98
12/3/2014	vs. Michigan State	Notre Dame, IN	Purcell Pavilion		19/18	W (OT)	79	78
12/2/2015	vs. Illinois	Champaign, IL	State Farm Center			W	84	79
11/29/2016	vs. lowa	Notre Dame, IN	Purcell Pavilion			W	92	78

2017 COACHES VS. CANCER THREE POINT CHALLENGE:

The American Cancer Society, the National Association of Basketball Coaches and the nation's premier college basketball programs are teaming up for the Coaches vs Cancer Three-Point Challenge. Teams from coast to coast are squaring off to see who can raise the most money from behind the arc.

You can support the Notre Dame Fighting Irish by pledging for every three-point shot the team makes this February.

Follow the national competition at *3pointchallenge.org* and make a pledge at *https://pledgeit.org/cvc-notre-dame*. The team raising the most from their three pointers will be crowned champion. All proceeds of the 3–Point Challenge will benefit the American Cancer Society and Coaches vs Cancer.

BROKAW TO BE HONORED AS AN ACC LEGEND:

Fourteen former standout players and an inspirational national championship coach headline this year's class of Atlantic Coast Conference Basketball Legends presented by New York Life, including Notre Dame All-American Gary Brokaw.

The Legends will be recognized during the 2017 New York Life ACC Tournament, which will be held March 7-11 at Barclays Center in Brooklyn, New York.

The 2017 ACC Legends Class:

Troy Bell, Boston College

Edward Scott, Clemson

Shelden Williams, Duke Tim Pickett, Florida State

Matt Harpring, Georgia Tech

Rodney McCray, Louisville

Wayne Beckner, Miami

Antawn Jamison, North Carolina

Jim Valvano, NC State

GARY BROKAW, NOTRE DAME

Curtis Aiken, Pitt

Pearl Washington, Syracuse

Junior Burrough, Virginia

Bobby Beecher, Virginia Tech

Josh Howard, Wake Forest

Gary Brokaw, Notre Dame (1972-74) — A native of New Brunswick, New Jersey, Brokaw starred for the early Fighting Irish teams coached by Digger Phelps. The 6-foot-4 guard earned third-team All-America honors in 1974 and scored 1,001 points in 58 games over his two-year varsity career. He shot 56 percent from the floor in his final season, in which he averaged 17.1 points per game. Brokaw played a leading role in the Fighting Irish's 71-70 upset of No. 1 UCLA in January of 1974, which snapped the Bruins' historic NCAA-record 88-game win streak. Brokaw led all scorers with 25 points, shooting 10-of-16 from the floor.

Brokaw was selected by the Milwaukee Bucks as the No. 18 overall pick in the 1974 NBA Draft, and he went on to play three seasons professionally before entering the coaching ranks. In addition to a head coaching stint at lona, he returned to Notre Dame as Phelps' assistant and also served as the NBA's director of basketball operations (1991–95) and an assistant coach for the Charlotte Bobcats.

MIKE BREY, HEAD COACH

17th Season at ND | George Washington '82 | Career Record: 473-236 | ND Record: 374-184



RECOGNITIONS

INDIVIDUAL

- 2012 AP, Henry Iba, Basketball Times, CollegeInsider.com National Coach of the Year
- 2007, 2008 & 2011 BIG EAST Coach of the Year
- 2008 Inaugural Skip Prosser Award
- 2006 University of Notre Dame Honorary Monogram
- George Washington and Delaware Athletics Hall of Fame

TEAM

- 2015 ACC Champions
- 2015 & 2016 NCAA Elite Eight
- 13 NCAA Championship Appearances (11 at Notre Dame)
- 18 Postseason Appearances Notre Dame: 11 NCAA, 4 NIT | Delaware: 2 NCAA, 1 NIT
- 3 Conference Players of the Year
- 6 NBA Draft Selections
- 18 All-Conference Selections

	NO	TRE DAME SEASON-BY-S	EASON UNDER MIKE BREY	
	Overall	BE/ACC (regular season)	BE/ACC Tournament	Postseason
2000-01 (BE)	20-10	11-5 (1st-West Division)	0-1 (Quarterfinals)	NCAA: 1-1 (Second Round)
2001-02 (BE)	22-11	10-6 (2nd-West Division)	1–1 (Semifinals)	NCAA: 1-1 (Second Round)
2002-03 (BE)	24-10	10-6 (t-3rd-West Division)	0-1 (Quarterfinals)	NCAA: 2-1 (Sweet 16)
2003-04 (BE)	19-13	9-7 (7th)	1–1 (Quarterfinals)	NIT: 2-1 (Quarterfinals)
2004-05 (BE)	17-12	9-7 (6th)	0-1 (First Round)	NIT: 0-1 (First Round)
2005-06 (BE)	16-14	6-10 (t-11th)	0-1 (First Round)	NIT: 1-1 (Second Round)
2006-07 (BE)	24-8	11-5 (4th)	1–1 (Semifinals)	NCAA: 0-1 (First Round)
2007-08 (BE)	25-8	14-4 (t-2nd)	0-1 (Quarterfinals)	NCAA: 1-1 (Second Round)
2008-09 (BE)	21-15	8-10 (t-9th)	1-1 (Second Round)	NIT: 3-1 (Semifinals)
2009-10 (BE)	23-12	10-8 (t-7th)	2–1 (Semifinals)	NCAA: 0-1 (First Round)
2010-11 (BE)	27-7	14-4 (2nd)	1–1 (Semifinals)	NCAA: 1-1 (Third Round)
2011-12 (BE)	22-12	13-5 (3rd)	1–1 (Semifinals)	NCAA: 0-1 (Second Round)
2012-13 (BE)	25-10	11-7 (t-5th)	2–1 (Semifinals)	NCAA: 0-1 (Second Round)
2013-14 (ACC)	15-17	6-12 (t-11th)	0-1 (First Round)	· <u>-</u>
2014-15 (ACC)	32-6	14-4 (3rd)	3-0 (Champion)	NCAA: 3-1 (Elite Eight)
2015-16 (ACC)	24-12	11-7 (t-4th)	1–2 (Semifinals)	NCAA: 3-1 (Elite Eight)
2016-17 (ACC)	18-7	7-5	= ' '	
Totals	374-184 (.670)	ACC: 38-28 (.576)	BE/ACC: 14-15 (.483)	NCAA: 12-11 (.522)

FIGHTING IRISH UNDER MIKE BREY

IN OVERTIME
at Georgetown (2/9/02) W, 116-111 (4ot) at Boston College (1/25/03) W, 101-96 vs. Georgetown (2/7/03) W, 93-92 (2ot) at Pittsburgh (1/4/06) L, 97-100 (2ot) vs. Georgetown (1/24/06) , 82-85 (2ot) at Louisville (2/4/06) , 86-89 at Connecticut (2/21/06) L, 74-75 at Michigan (3/20/06) K, 84-87 (2ot) vs. Providence (1/31/08) W, 81-74 st Louisville (1/12/00) 172-87
at Boston College (1/25/03) W 101-96
vs. Georgetown (2/1/03) W 93–92 (2nt)
at Pittshurgh (1/4/06) 1 97–100 (20t)
vs. Georgetown (1/24/06) 1. 82-85 (2ot)
at Louisville (2/4/06)
at Connecticut (2/21/06)L., 74-75
at Michigan (3/20/06)L', 84-87 (2ot)
vs. Providence (1/31/08)
at Louisville (1/12/09)L, 73-87
Tat Louisville (1/12/09) 1,73-87 at Louisville (2/17/10) L, 89-91 (2ot) at Marquette (3/6/10) W, 63-60 vs. Georgia (11/25/10) W, 89-83 (2ot) vs. Louisville (2/9/11) W, 89-79 vs. Louisville (2/9/11) W, 89-79 vs. Louisville (2/11/11) (2/9/11)
at Marquette (3/6/10)
vs. Georgia (11/25/10)
vs. Louisville (2/9/11)
vs. Louisville (3/11/11)
at Louisville (1///12)
at villanova (2/18/12)
vs. Louisville (2/9/11)
25. Janil Josephs (11/10/12)
vs Louisville (2/9/13) W 104-101 (5ot)
vs. DePaul (2/13/13) W 82-78
vs. Canisius (12/29/13) W 87-81
vs. Boston College (2/1/14)
vs. Clemson (2/11/14)
vs. Pittsburgh (3/1/14)L, 81-85
vs. Michigan State (12/3/14)
vs. Georgia lech (1/3/15)
at NC State (1/25/15)
vs. Butler (3/21/15)
VS. DUKE (3/10/16)
vs. Dissoli Cultege (27/7/4)
IUIdI

IN GAMES DECIDED BY		
1 point	16-14	
2 points	11-16	
3 points	23-19	
4 points	14-13	
5 points	17-11	
6 points	19-8	
7 points	24-15	
8 points	16-13	
9 points	13-6	
10 points	15-7	
11-15 points	68-35	
16-20 points	38-19	
21-30 points	50-8	
31-40 points	35-0	
41-50 points	14-0	
50+points	1-0	
Total	374-184	

2000-01	4-3
2001-02	3-6
2002-03	5-6
2003-04	2-8
2004-05	2-5
2005-06	1-7
2006-07	4-2
2007-08	2-6
2008-09	3-9
2009-10	4-4
2010-11	8-3
2011-12	5-5
2012-13	5-4
2013-14	1-5
2014-15	8-3
2015-16	4-6
2016-17	1-6
Total	62-89

VS. RANKED OPPONENTS

Year	Away	Neutral	Overall
2000-01	6-4	2-2	8-6
2001-02	8-4	5-3	13-7
2002-03	4-5	6-3	10-8
2003-04	6-5	2-1	8-6
2004-05	4-6	0-1	4-7
2005-06	4-7	0-2	4-9
2006-07	3-5	3-3	6-8
2007-08	5-4	3-4	8-8
2008-09	3-8	3-4	6-12
2009-10	3-6	3-3	6-9
2010-11	5-4	5-3	10-7
2011-12	5-5	1-6	6-11
2012-13	4-5	3-4	7-9
2013-14	1-9	1-2	2-11
2014-15	7-2	8-2	15-4
2015-16	5-5	5-5	7-10
2016-17	3-3	2-2	5-2
Totals	76-86	52-50	128_13/

AWAY FROM HOME

NOTRE DAME BASKETBALL RADIO NETWORK

The Notre Dame Men's Basketball Radio Network is produced by Fighting Irish Media and features play-by-play announcer Jack Nolan, in his 35th year of announcing Notre Dame Basketball on radio or television, and four former Irish alumni as analysts: LaPhonso Ellis (1992), Jordan Cornette (2005), Colin Falls (2007) and Zach Hillesland (2009).

Notre Dame Basketball Network Affiliates:

Online	WatchND.tv
Sirius/XM:	Channel Number TBA
South Bend, Ind.:	WSBT AM 960 / FM 96.1
Chicago, III.:	ESPN AM 1000
Indianapolis, Ind.:	WXNT AM 1430
Fort Wayne, Ind.:	WFGA FM 106.7
Michigan City/Gary, Ind.:	WEFM FM 95.9
Merrill, Wis.:	WMZK FM 104.1
Rockford, III.:	WLUV AM 1520
Wheeling, W.V.:	WKKX AM 1600
Woodstock, Ontario, Canada:	CJFH-FM FM 94.3

THE MIKE BREY **RADIO SHOW**

The Mike Brey Radio Show is broadcast live from O'Rourke's Public House just south of the Notre Dame campus in Eddy Street Commons from 7:00 - 8:00 p.m. ET. Irish fans can join Notre Dame head coach Mike Brey for the show, which also features a member of the current Irish team as a guest and is broadcast live on WatchND.tv and locally in the Notre Dame area on WSBT Radio AM 960/FM 96.1.

The Mike Brey Radio Show Dates:

Thursday, Feb. 9, 2017 Thursday, Feb. 16, 2017 Thursday, Feb. 23, 2017 Thursday, March 3, 2017

MEDIA INFORMATION

INSIDE NOTRE DAME **BASKETBALL**

Inside Notre Dame Basketball is the official coaches television show for head coach Mike Brey and the Fighting Irish hoops team. Produced throughout the season by Fighting Irish Media, it is available to network and local cable affiliates throughout the country. The 30-minute show is hosted by veteran play-by-play announcer Jack Nolan, who joins Mike Brey to breakdown the games from the previous week, previewing Notre Dame's upcoming opponents along with exclusive features from inside the Irish basketball program.

Inside Notre Dame Basketball Affiliates

	1
Birmingham, Ala.	WBPN-TV 27
Chicago, III.	CSN Chicago
Clarksburg, W.V.	TKMi Broadcasting
Cleveland, Ohio	SportsTime Ohio
Colorado Springs, Colo.	KWHS-TV 51
Denver, Colo.	KETD-TV 53.2
Detroit, Mich.	Fox Sports Detroit
Florida	Sun Sports Network
Harrisburg, Pa.	TCN Philadelphia
Honolulu, Hawaii	KWHE-TV 14
Houston, Texas	Root Sports Southwest
Huntsville, Ala.	WYAM-TV 51
Indianapolis, Ind.	WHMB-TV 40
Jasper, Ind.	WJTS-TV 27
Las Vegas, Nev.	KEEN-TV 17
New England	CSN New England
New Orleans, La.	Cox Sports Television
New Orleans, La.	WHNO-TV2 20
New York, N.Y.	SportsNet New York
Madison, Wis.	CW57 Sports
Middle East	METV
Midwest	Fox Sports Midwest
Oregon/Washington	CSN Northwest
Philadelphia, Pa.	CSN Philadelphia
Pittsburgh, Pa.	Root Sports Pitt
Rochester, N.Y.	WRWB-TV 16/Time Warners SN
San Francisco, Calif.	CSN California
South Bend, Ind.	WNDU-TV 16
St. Croix, V.I.	WCVI-TV 23
Toledo, Ohio	WMNT-TV
Tulsa, Okla.	KWHB-TV 47
Wichita, Kan.	KGPT-TV 49
United States	Family Entertainment Television
Washington, D.C.	CSN Washington DC
Wilkes-Barre, Pa.	WQMY-TV/My TV
Worldwide	WatchND.tv On-Demand
Xfinity	Xfinity On-Demand

ATHLETIC COMMUNICATIONS

Primary Men's Basketball Contact:

Alan Wasielewski, Associate Athletics Communcation Director awasiele@nd.edu

0: 574-631-8458 | C: 574-532-4167 @NDmbbSID

Secondary Men's Basketball Contact:

Robby Hamman, Assistant Athletics Communications Director rhamman@nd.edu

0: 574-631-8032 | C: 574-808-9575

Credential Requests:

To request credentials to Notre Dame men's basketball home games, please utilize our online application system at und.com/credentials. E-mailed requests will not be accepted.

Media Live Statistics:

You can access the Notre Dame Stat Broadcast in-game statistics at www.und.com/media stats.

Media Wi Fi Internet Access:

Media can access internet wi fi service via the 'ND-quest' network.

Media Meal:

For most games, the media meal is available in the back of the Monogram Room, located on the second level of Purcell Pavilion behind and to the right of the upper press box.

Media Will Call/Media Entrance:

All game day credentials will be available at Gate 8 of Purcell Pavilion at the Joyce Center, starting 90 minutes before tip off. Gate 8 will also serve as the media entrance to Purcell Pavilion, all credentialed media are expected to enter the arena through Gate 8. Gate 8 is on the southeast corner of the Joyce Center, facing Frank Eck Stadium.

Media Parking:

Parking for Notre Dame men's basketball games is free of charge in the large lot just south of Purcell Pavilion at the Joyce Center.

Media Post Game Access:

Selected Notre Dame student-athletes will be made available in the team lounge area of the Irish locker room after the game. Media are asked to wait outside the locker room until access is granted by a member of the athletics communication staff.

Post Game Press Conference:

The visiting head coach, followed by Coach Brey, will be available in the Hammes Basketball Auditorium. Exit Purcell Pavilion through the tunnel across from the visiting team bench and the arena ushers will guide you in the direction of the auditorium. For non-ACC games, or games with a 9:00 p.m. or 8:00 p.m. ET tip off time, check with the athletics communications staff of both teams for updated post game press conference arrangements.

Post Game Audio:

The visiting coach, selected Notre Dame players and Coach Brey's press conference will recorded and made available for download to members of the media by request. Please e-mail awasiele@nd.edu to request access to the audio files.



REX PFLUEGER

GUARD | 6-6 / 202 | SOPHOMORE | DANA POINT, CA | MATER DEI

GAMES WITH	I		
	Season	Career	
Double Figure Points	2	3	
20-Plus Points	0		
30-Plus Points	0		
10-Plus Rebounds	0		
10-Plus Assists	0		
Double-Double	0		

NOTABLES

- First start of the season and second of career came vs. Wake Forest, playing 26 minutes with 3 rebounds an a career-best matching 3 blocked shots.

 Drive and dish to Bonzie Colson with 1:00 remaining broke a 70–70 tie in Notre Dame's eventual 75–70 victory over Clemson.

 Began the season with 11 consecutive games and 218 minutes without committing a turnover. The streak ended in the first half against Suit Pater's

- without committing a turnover. The streak ended in the first half against Saint Peter's. Matched his career-high for three-point field goals in the victory over Fort Wayne, shooting 3-of-5 from three-point range for nine points, while also playing a season-high 26 minutes. Posted career-highs for rebounds (five), assists (five) and blocks (three) in the victory over North Carolina A&T. Returned to the lineup against lowa and helped hold Hawkeyes leading score Peter Jok to 4-20 shooting and 15 points. Did not play against Chicago State to rest bruised ribs suffered Nov. 18 vs. Loyola Maryland. Filled up the stat sheet against vs. Loyola Maryland with seven points, three rebounds, two assists and two steals. Set career-highs for points (12) and field goals made (five) in the 92-49 victory over Seattle.

- Scored six points with three assists and three rebounds as the sixth man in the season-opening victory over Bryant.

2015-16:

- 16: Tipped in the game-winning rebound with 1.5 seconds remaining vs. Stephen F. Austin (3/20/16) in Notre Dame's 76-75 NCAA second round victory. It marked the lone field goal of the game for Pfleuger (1-2) in 14 minutes of action. Ited the NCAA first round victory over Michigan (3/18/16), converting two free throws with .5 seconds remaining to provide the seven-point winning margin, giving him four points scored in Notre Dame's final two seconds of its first two NCAA tournament wins last season

- Notre Dame's nnat two seconds of its first two NCAA tournament wins last season.

 Stepped up both on defense and offense vs. NC State (3/11/16) with a career-high four steals and a career- high three three-point field goals on the way to nine points in 24 minutes.

 Staked his bid for more playing time in 2015–16 with seven points, two blocks and two assists during Notre Dame's 95–91 victory at Duke (1/16/16), playing a then season-high 23 minutes.

 Saw a steady increase in playing time after the Duke game, culminating in a career game vs. Boston College (1/23/16) with 32 minutes played, 11 points and three rebounds.

2016-17 GAME-BY-GAME

	Opponent	Min	FG-A	3FG-A	FT-A	0-D-R	PF	Α	TO	В	S	Pts
11/12	Bryant	17	2-4	0-2	2-2	1-2-3	2	3	0	0	2	6
11/16	Seattle	19	5-7	2-3	0-0	0-1-1	0	4	0	1	2	12
11/18	Loyola MD	21	3-6	1-2	0-2	0-3-3	1	2	0	0	2	7
11/21	vs Colorado	17	0-0	0-0	2-2	1-2-3	2	0	0	0	0	2
11/22	vs Northwestern	19	0-2	0-0	0-0	1-1-2	3	1	0	0	0	0
11/26	Chicago State				DNP							
11/29	lowa	24	1-2	1-1	0-0	0-2-2	1	0	0	1	1	3
12/4	NC A&T	18	4-7	1-3	1-1	0-5-5	0	5	0	3	1	10
12/6	Fort Wayne	26	3-8	3-5	0-0	1-0-1	0	2	0	0	1	9
12/10	vs Villanova	19	2-2	1-1	0-0	1-2-3	2	1	0	0	0	5
12/17	vs Purdue	14	1-2	0-1	0-0	0-0-0	2	0	0	0	0	2
12/19	Colgate	16	0-3	0-2	0-0	2-2-4	1	2	0	2	1	0
12/28	Saint Peter's	18	3-5	0-1	0-0	0-1-1	0	1	2	0	1	6
12/31	at Pittsburgh	25	1-2	1-2	0-0	0-2-2	2	2	1	1	1	3
1/4	Louisville	19	1-2	1-2	0-0	1-1-2	3	0	3	0	0	3
1/7	Clemson	27	2-4	1-3	0-0	1-3-4	1	3	0	0	0	5
1/12	at Miami	24	1-4	1-3	2-2	0-1-1	2	0	1	0	2	5
1/14	at Virginia Tech	21	2-5	2-4	1-2	0-0-0	2	2	1	0	1	7
1/18	at Florida State	10	1-4	1-3	0-0	1-1-2	3	3	1	0	2	3
1/21	Syracuse	24	2-4	1-3	0-0	0-2-2	2	3	0	0	3	5
1/24	Virginia	18	2-5	0-1	0-0	0-4-4	2	0	0	0	2	4
1/28	at Georgia Tech	13	0-1	0-1	0-0	0-0-0	1	2	1	0	0	0
1/30	Duke	20	2-4	1-2	2-3	0-4-4	3	2	1	0	0	7
2/5	at N. Carolina	23	2-5	2-4	0-0	1-1-2	1	1	1	1	0	6
2/7	*Wake Forest	26	1-4	0-1	0-0	0-3-3	3	2	1	3	2	2
* - gam	nes started											

Earned first career start at Syracuse (1/28/16), playing 28 minutes and dishing out a career-best six assists

- INAL: Full name is Charles Rex Pflueger. Born in Mission Viejo, California. Son of Russell and Rebecca Pflueger with older brother, Devon. Enrolled in the Mendoza College of Business.

CAREER AND SEASON HIGHS

Points	
Season	12 vs. Seattle (11/16/16)
Career	12 vs. Seattle (11/16/16)
Rebounds	
Season	5 vs. North Carolina A&T (12/4/16)
Career	5 vs. North Carolina A&T (12/4/16)
Assists	
Season	5 vs. North Carolina A&T (12/4/16)
Career	6 vs. Syracuse (1/28/16)
Steals	
Season	3 vs. Syracuse (1/21/17)
Career	4 vs. NC State (3/5/16)
Blocks	
Season	3 twice
Career	3 twice
Field Goals Made	
Season	5 vs. Seattle (11/16/16)
Career	5 vs. Seattle (11/16/16)
3-Point FGs Made	
Season	3 vs. Fort Wayne (12/6/16)
Career	3 vs. Fort Wayne (12/6/16)
	3 vs. NC State (3/5/16)
FTs Made	
Season	2 twice
Career	4 vs. Boston College (1/23/16)
Minutes	
Season	27 vs. Clemson (1/7/17)
Career	32 vs. Boston College (1/23/16)

CAREER STATISTICS Total 3-Point F-Throws Rebounds Scoring min/avg ft-fta off def blk pts avg fg-fga fg-fga tot fo Season gp-gs pct pct pct avg ast to stl 1.3 2.3 2015-16 30-1 398/13.3 21-55 .382 8-25 .320 20-21 .952 10 30 40 40 0 32 10 7 18 70 2.3 .400 0 41 13 12 24 2016-17 24-1 478/19.9 41-92 .446 20-50 10-14 .714 11 43 54 39 112 4.7 42 TOTAL 54-2 876/16.2 62-147 .422 28-75 .373 30-35 .857 21 73 94 1.7 0 73 23 19 182 3.4 CONFERENCE STATISTICS

			i otai		3-Point	.	F-I nrow	s		Rebo	ounas								Scori	ng
Season	gp-gs	min/avg	fg-fga	pct	fg-fga	pct	ft-fta	pct	off	def	tot	avg	pf	fo	ast	to	blk	stl	pts	avg
2015-16	17-1	296/17.4	16-39	.410	6-18	.333	18-19	.947	5	22	27	1.6	30	0	25	4	5	14	56	3.3
2016-17	12-1	250/20.8	17-44	.386	11-29	.379	5-7	.714	4	22	26	2.2	25	0	20	11	5	13	50	4.2
TOTAL	29-2	546/18.8	33-83	.398	17-47	.362	23-26	.885	9	44	53	1.8	55	0	45	15	10	27	106	3.7



AUSTIN TORRES

FORWARD | 6-7 / 241 | SENIOR | GRANGER, IN | PENN

GAMES WITE	I	
	Season	Career
Double Figure Points	0	1
20-Plus Points	0	0
30-Plus Points	0	0
10-Plus Rebounds	0	0
10-Plus Assists	0	0
Double-Double	0	0

NOTABLES

2016-17:

- Has been the first Irish 'big man' off the bench, capable of adding instant energy and a defensive presence.
- Made his first career start at North Carolina (game played in Greensboro, N.C.)
- Announced on Jan. 19, 2017, at the Mike Brey Radio Show, his intention to return for a fifth year of eligibility in 2017–18 and pursue an MBA in the Mendoza College of Business.
- Focuses on playing short minutes at his highest effort on the defensive end.
 Provided huge minutes off the bench in the quick turnaround at Virginia Tech, playing nine minutes with four points and three rebounds.
- Played perhaps his best game in a Notre Dame uniform at Miami, scoring a season-high eight points on 4-of-5 shooting with two offensive rebounds
- Made a huge impact in four minutes against No. 9/9 Louisville, stealing a pass on the first possession on which he entered the game, eventually scoring six points with two blocks.
- Dished out a career-best three assists in the victory over North Carolina A&T.
 Scored a season high five points in the Legends Classic title game with Northwestern.
- Matched his career high in rebounds by pulling down six in the Legends Classic semifinal with Colorado.
- Played a then-season high 12 minutes vs. Loyola Maryland with two points, two assists and two rebounds.

2015-16:

- Provided instant energy off the Irish bench.
- Played a season-high 14 minutes at Virginia.

2014-15:

- Played in 27 contests in second season with Irish program after not seeing action during his freshman season in 2013-14
- Averaged 2.1 ppg.(55 points) and 1.6 rebounds (28 rebounds) in 7.1 minutes per game
- Played in 14 ACC contests and averaged 5.4 minutes in those games
- Played 10-plus minutes in 10 contests
- Reached double figures for the first time in his career against Purdue at the Crossroads Classic in Indianapolis, as he finished with 11 points

2016-17 GAME-BY-GAME

,	Opponent	Min	FG-A	3FG-A	FT-A	O-D-R	PF	Α	TO	В	S	Pts
11/12 E	Bryant	8	1-1	0-0	0-0	0-0-0	3	0	0	0	0	2
11/16	Seattle	10	0-0	0-0	0-0	0-2-2	2	0	1	0	1	0
11/18 L	Loyola MD	12	1-1	0-0	0-0	2-0-2	2	2	0	0	0	2
11/21 v	vs Colorado	18	0-3	0-0	0-2	2-4-6	4	0	1	0	0	0
11/22 v	vs Northwestern	8	2-2	0-0	1-2	0-0-0	0	0	0	0	0	5
11/26 (Chicago State	12	1-1	0-0	0-0	2-2-4	3	1	0	1	1	2
11/29	owa	5	1-2	0-0	0-0	1-0-1	2	0	0	0	0	2
12/4 N	NC A&T	15	1-3	0-0	0-0	0-2-2	1	3	1	0	0	2
12/6 F	Fort Wayne	1	0-0	0-0	0-0	0-0-0	1	0	0	0	0	0
12/10 v	vs Villanova	2	0-0	0-0	0-0	0-0-0	0	0	0	0	0	0
12/17 v	vs Purdue	5	1-1	0-0	0-0	0-0-0	3	0	0	0	1	2
12/19 (Colgate	8	1-1	0-0	1-2	0-1-1	1	0	0	2	2	3
12/28	Saint Peter's	9	0-0	0-0	0-0	0-1-1	0	0	0	0	0	0
12/31 a	at Pittsburgh	1	0-0	0-0	0-0	0-0-0	0	0	0	0	0	0
1/4 L	Louisville	4	2-2	0-0	2-2	1-0-1	2	0	0	2	1	6
1/7 (Clemson	5	0-0	0-0	0-0	0-0-0	2	0	1	1	0	0
1/12 a	at Miami	8	4-5	0-0	0-0	2-0-2	1	0	0	0	1	8
1/14 a	at Virginia Tech	9	2-2	0-0	0-0	0-3-3	1	0	0	0	0	4
1/18 a	at Florida State	13	0-0	0-0	0-0	0-3-3	4	0	0	1	0	0
1/21	Syracuse	12	1-2	0-0	0-0	3-2-5	2	0	1	0	1	2
1/24 \	/irginia	3	0-0	0-0	0-0	0-0-0	1	0	0	0	0	0
1/28 a	at Georgia Tech	21	1-4	0-0	0-2	3-2-5	1	0	0	0	0	2
1/30 [Duke	8	0-0	0-0	0-4	1-0-1	1	0	0	0	0	0
2/5 *	*at N. Carolina	5	0-0	0-0	0-0	0-2-2	0	0	0	0	0	0
2/7 \ * gama	Wake Forest	2	0-1	0-0	0-0	1-0-1	0	0	0	0	0	0

^{* -} games started

PERSONAL:

- Full name is Austin Michael Torres.
- Born in South Bend, Indiana.
- Son of Rick and Brenda Torres with younger brother, Anthony and younger sister, Alyssa.
- Mother Brenda is a Notre Dame graduate and played soccer for the Fighting Irish women's soccer team (1990-93).
- Grandfather Bernie Gorski attended Notre Dame.
- Represents men's basketball team on Notre Dame Student-Athlete Advisory Council (SAAC).
- Enrolled in the Mendoza College of Business as a management consulting major.

CAREER AND SEASON HIGHS

Points	
Season	8 at Miami (1/12/17)
Career	11 vs. Purdue (12/20/14)
Rebounds	
Season	6 vs. Colorado (11/21/16)
Career	6 vs. Colorado (11/21/16)
	6 vs. Wake Forest (2/17/15)
Assists	
Season	3 vs. North Carolina A&T (12/4/16)
Career	3 vs. North Carolina A&T (12/4/16)
Steals	
Season	2 vs. Colgate (12/19/16)
Career	4 vs. UMass Lowell (11/21/15)
Blocks	
Season	2 twice
Career	2 three times
Field Goals Made	
Season	4 at Miami (1/12/17)
Career	4 at Miami (1/12/17)
	4 vs. Purdue (12/20/14)
3-Point FGs Made	
Season	-
Career	=
Free Throws Made	
Season	2 vs. Louisville (1/4/17)
Career	3 vs. Purdue (12/20/14)
Minutes	
Season	21 at Georgia Tech (1/28/17)
Career	21 at Georgia Tech (1/28/17)

	ISTICS		Total		3-Point		F-Throw	s		Rebo	unds								Scori	ng
Season	gp-gs	min/avg	fg-fga	pct	fg-fga	pct	ft-fta	pct	off	def	tot	avg	pf	fo	ast	to	blk	stl	pts	avg
2014-15	27-0	192/7.1	24-35	.686	0-0	.000	7-10	.700	17	27	44	1.6	21	0	4	6	1	3	55	2.0
2015-16	27-0	120/4.4	10-20	.500	0-0	.000	4-10	.400	15	10	25	0.9	20	1	3	6	5	9	24	0.9
2016-17	25-1	204/8.2	19-32	.594	0-0	.000	4-14	.286	18	24	42	1.7	35	0	6	5	7	8	42	1.7
TOTAL	79-1	516/6.5	53-87	.609	0-0	.000	15-34	.441	50	61	111	1.4	76	1	13	17	13	20	121	1.5
NFERENCE STATISTICS		TICS	Total 3-Point		F-Throws		Rebounds								ı	Scori	ng			
Season	gp-gs	min/avg	fg-fga	pct	fg-fga	pct	ft-fta	pct	off	def	tot	avg	pf	fo	ast	to	blk	stl	pts	avg
2014-15	14-0	75/5.4	10-15	.667	0-0	.000	1-3	.333	5	8	13	0.9	13	0	2	0	0	2	21	1.5
	15-0	68/4.5	3-9	.333	0-0	.000	1-4	.250	8	5	13	0.9	11	1	2	3	0	4	7	0.5
	15-0													_	_	_		اہ		
2015-16 2016-17	12-1	91/7.6	10-16	.625	0-0	.000	2-8	.250	11	12	23	1.9	15	0	0	2	4	3	22	1.8



T.J. GIBBS

GUARD | 6-3 / 200 | FRESHMAN | SCOTCH PLAINS, NJ | SETON HALL PREP

GAMES WITE			
	Season	Career	
Double Figure Points	5	5	
20-Plus Points	0	0	
30-Plus Points	0	0	
10-Plus Rebounds	0	0	
10-Plus Assists	0	0	
Double-Double	0	0	

NOTABLES

2016-17:

- Mentally strong freshman guard capable of backing up both Matt Farrell and Steve Vasturia.
- Has converted 14 consecutive free throws dating back to the game vs. Virginia.
- Came off the bench to score 12 points, including 2-for-2 from 3FG range against No. 21/21 Duke.

- range against No. 21/21 Duke.
 Played a career-high 25 minutes, scoring 12 points (first back-to-back double-digit scoring games of his career) at No. 10/12 Florida State, shooting 4-of-5 from the field with two 3FGs.
 Delivered huge bench minutes in the victory at Virginia Tech, scoring a career-high 13 points, shooting 5-of-7 from the floor.
 Played a key role in the road victory at Pittsburgh his first career ACC game stepping up in the second half off the bench to tie the game at 49-49 with a three pointer (13:32 reamaining). Also deflected a handful of passes at the top of the 2-3 zone, allowing the Irish to get key defensive stops.
 Logged 20 minutes, scored 12 points and dished off a career-high seven assists in the victory over North Carolina A&T.
 Matched career-best by playing 20 minutes against Chicago State,
- Matched career-best by playing 20 minutes against Chicago State, finishing with eight points and five assists.
- Finished up with three rebounds and a team-high five assists off the bench against Loyola Maryland.
- Was all over the court in the victory over Seattle, scoring 11 points | and leading the team in assists (fivé) and steals (three).
- Made his first career appearance in an Irish uniform in the seasonopening victory over Bryant, playing 18 minutes, scoring his first career field goal, free throw, assist and steal against the Bulldogs.

- All-time leading scorer in Seton Hall Prep school history. First team all-state selection in 2015-16 after leading Seton Hall prep to a 29-1 record, averaging 20.6 ppg, 4.2 rpg, 3.6 apg and 2.4
- spg.
 Participated in the Kentucky Derby All-Star Game in Louisville, Ky., and won the event's three-point shooting competition.

2016-17 GAME-BY-GAME

	Opponent	Min	FG-A	3FG-A	FT-A	0-D-R	PF	Α	TO	В	S	Pts
11/12	Bryant	18	1-4	0-0	3-4	0-0-0	1	2	0	0	1	5
11/16	Seattle	20	4-8	1-4	2-3	0-1-1	2	5	0	0	3	11
11/18	Loyola MD	17	0-4	0-1	0-0	0-3-3	0	5	1	0	2	0
11/21	vs Colorado	9	1-2	0-1	0-0	1-0-1	1	1	0	0	0	2
11/22	vs Northwestern	10	0-0	0-0	0-0	0-0-0	0	0	0	0	0	0
11/26	Chicago State	20	3-4	2-2	0-0	0-4-4	2	5	2	0	1	8
11/29	lowa	3	1-2	0-0	2-3	0-0-0	0	0	2	0	0	4
12/4	NC A&T	20	4-7	4-6	0-0	1-3-4	2	7	1	0	1	12
12/6	Fort Wayne	15	2-5	1-3	1-2	0-1-1	1	4	0	0	0	6
12/10	vs Villanova	10	1-2	1-2	2-2	0-0-0	1	1	0	0	0	5
12/17	vs Purdue	14	3-6	1-3	0-0	1-1-2	1	0	0	0	0	7
12/19	Colgate	17	1-3	0-2	2-2	1-1-2	2	2	2	0	0	4
12/28	Saint Peter's	12	1-2	0-1	3-4	0-2-2	1	2	1	1	1	5
12/31	at Pittsburgh	12	3-6	1-3	0-0	0-0-0	1	1	0	0	0	7
1/4	Louisville	12	1-4	0-1	0-0	0-2-2	2	1	0	0	0	2
1/7	Clemson	14	0-2	0-1	1-2	1-1-2	1	2	1	0	0	1
1/12	at Miami	13	1-5	0-1	0-0	0-1-1	2	2	0	0	1	2
1/14	at Virginia Tech	17	5-7	1-2	2-2	0-3-3	2	1	2	0	1	13
1/18	at Florida St.	25	4-5	2-2	2-4	0-1-1	3	1	2	0	1	12
1/21	Syracuse	8	0-0	0-0	0-0	0-1-1	0	0	3	0	1	0
1/24	Virginia	17	1-2	0-0	1-2	0-0-0	1	0	0	0	2	3
1/28	at Georgia Tech	11	0-2	0-1	0-0	0-0-0	1	1	1	0	0	0
1/30	Duke	19	3-7	2-2	4-4	2-1-3	4	1	2	0	1	12
2/5	at N. Carolina	18	0-3	0-1	4-4	0-0-0	2	1	0	0	0	4
2/7	Wake Forest	22	1-5	0-2	5-5	0-0-0	3	4	0	0	0	7

Invited to play in the Capital Classic in Washington, D.C.

PERSONAL:

- Full name is Temple Dupree Gibbs Junior.
- Son of Temple and Jacqui Gibbs along with older brothers Ashton and
- Father, Temple, played football at Temple University.
- Brother, Ashton, played basketball at the University of Pittsburgh and currently plays for Österreichische Basketball Bundesliga in the Austria Baskétball League.
- Brother, Sterling, played basketball at Texas, Seton Hall and Connecticut and was a member of the Washington Wizards NBA Summer League team in 2016.
- One of the few freshman players of the Brey era to take on 18 hours in first semester at Notre Dame and finish with a GPA over 3.0.
- Enrolled in the First Year of Studies.

CAREER AND SEASON HIGHS

Points	
Season	13 at Virginia Tech (1/14/17)
Career	13 at Virginia Tech (1/14/17)
Rebounds	
Season	4 twice
Career	4 twice
Assists	
Season	7 vs. North Carolina A&T (12/4/16)
Career	7 vs. North Carolina A&T (12/4/16)
Steals	
Season	3 vs. Seattle (11/16/16)
Career	3 vs. Seattle (11/16/16)
Blocks	
Season	1 vs. Saint Peter's (12/28/16)
Career	1 vs. Saint Peter's (12/28/16)
Field Goals Made	
Season	5 at Virginia Tech (1/14/17)
Career	5 at Virginia Tech (1/14/17)
3-Point FGs Made	
Season	4 vs. North Carolina A&T (12/4/16)
Career	4 vs. North Carolina A&T (12/4/16)
Free Throws Made	
Season	5 vs. Wake Forest (2/7/17)
Career	5 vs. Wake Forest (2/7/17)
Minutes	
Season	25 at Florida State (1/18/17)
Career	25 at Florida State (1/18/17)

CAREER STATISTICS

		- 1	Total	ĺ	3-Point	t	F-Throw	s		Rebo	unds								Scori	ng
Season	gp-gs	min/avg	fg-fga	pct	fg-fga	pct	ft-fta	pct	off	def	tot	avg	pf	fo	ast	to	blk	stl	pts	avg
2016-17	25-0	373/14.9	41-97	.423	16-41	.390	34-43	.791	7	26	33	1.3	36	0	49	20	1	16	132	5.3
TOTAL	25-0	373/14 9	41-97	423	16-41	390	34-43	791	7	26	33	1.3	36	0	49	20	1	16	132	5.3

CONFERENCE STATISTICS

			Total		3-Point	:	F-Throw	s		Rebo	unds								Scori	ng
Season	gp-gs	min/avg	fg-fga	pct	fg-fga	pct	ft-fta	pct	off	def	tot	avg	pf	fo	ast	to	blk	stl	pts	avg
2016-17	12-0	188/15.7	19-48	.396	6-16	.375	19-23	.826	3	10	13	1.1	22	0	15	11	0	7	63	5.3
TOTAL	12-0	188/15.7	19-48	.396	6-16	.375	19-23	.826	3	10	13	1.1	22	0	15	11	0	7	63	5.3



V.J. BEACHEM

FORWARD | 6-8 / 201 | SENIOR | FORT WAYNE, IN | NEW HAVEN

Min EG-A 3EG-A ET-A O-D-R PE A TO R S Pts

GAMES WITH		
	Season	Career
Double Figure Points	20	54
20-Plus Points	8	9
30-Plus Points	1	1
10-Plus Rebounds	0	0
10-Plus Assists	0	0
Double-Double	0	0

NOTABLES

HONORS AND AWARDS:

- RS AND AWARDS:
 2017 Wendy's Wooden Award Watch List (Player of the Year)
 2017 Naismith Award Watch List (Player of the Year)
 2017 Julus Erving Award Watch List (top SF in the nation)
 2016 NCAA East Regional All-Tournament Team
 2016 Notre Dame Most Improved Player

2016-17:

- Just missed his fourth consecutive game with 20 points, scoring 19 in the victory over Wake Forest with 5 3FGs and a career-high four blocked

- shots.

 Scored a game-high 20 points at No. 12/10 North Carolina, shooting
 6-for-12 from the field and 6-for-6 from the free throw line.

 Posted first back-to-back 20-point games against No. 21/21 Duke, leading the team with 20 points on 7-of-14 shooting.

 Led the Irish with 23 points on 10-of-15 shooting at Georgia Tech, with his 10th point becoming the 1,000th of his career. Beachem is the 60th Irish player to score 1,000 or more points in a career.
- Exploded for a career-high 30 points on 12-22 shooting against Syracuse,
- hitting 6-of-10 from three-point range and grabbing seven rebounds. Scored 11 of his 14 points in the second half at No. 10/12 Florida State, shooting 4-of-8 from the field, 3-of-3 from 3FG range with four
- leadings. Led the Irish to victory over Clemson with a career-tying six 3FG for a team-high 22 points. Shot 6-0f-15 from the field for a game-high 18 points against Saint
- Peter's.

- Peters.

 Rebounded from two tough outings to pace the Irish with 20 points, his third 20-point performance of the season, on a career-high six three-point field goals in the victory over Colgate. Had double-figure scoring game streak of 15 games (last six games of 2015–16, first nine games of 2016–17) snapped vs. #1 Villanova. Grabbed a season-high eight rebounds in the win over Fort Wayne. Logged another great second half in the victory over North Carolina A&T, scoring 16 points in the game's final 20 minutes to post a game-high 19 points.
- Posted 11 of his 16 points and three of his season-high four three pointers in the second half of the victory over lowa.
- Scored 17 points with a season-high seven rebounds vs. Colorado in the Legends Classic semifinal.
- Hit 20 points for the second time in three games against Loyola Maryland, leading the team with 21 points and a career-high four steals.

2016-17 GAME-BY-GAME

Opponent	Min	FG-A	3FG-A	FI-A	0-D-K	PΕ	Α	10	В	5	Pts
*Bryant	33	7-12	1-2	7-7	0-5-5	0	0	1	3	1	22
*Seattle	23	5-10	3-6	3-4	0-4-4	2	3	1	0	0	16
*Loyola MD	29	8-15	3-7	2-3	1-3-4	0	1	1	1	4	21
*vs Colorado	37	5-15	2-7	5-5	1-6-7	2	1	1	1	1	17
*vs Northwestern	35	3-11	1-4	4-7	1-1-2	1	0	1	1	1	11
*Chicago State	31	6-12	3-7	0-0	0-4-4	0	2	1	0	0	15
*lowa	36	5-10	4-8	2-2	0-5-5	2	1	2	0	1	16
*NC A&T	27	7-14	2-6	3-3	1-1-2	0	1	1	0	0	19
*Fort Wayne	33	4-14	2-11	4-5	1-7-8	0	0	2	2	0	14
*vs Villanova	37	2-11	0-5	0-0	0-5-5	1	1	1	1	0	4
*vs Purdue	35	4-8	2-3	0-0	0-4-4	0	2	2	1	0	10
*Colgate	34	7-13	6-10	0-0	0-2-2	3	2	4	1	3	20
*Saint Peter's	34	6-15	2-7	4-5	1-4-5	2	3	1	1	1	18
*at Pittsburgh	35	3-10	0-5	0-2	0-2-2	0	2	0	1	1	6
*Louisville	34	1-3	0-0	0-0	1-2-3	2	1	0	1	1	2
*Clemson	35	8-14	6-10	0-0	0-1-1	1	1	2	0	2	22
*at Miami	36	4-11	1-5	4-5	2-2-4	1	0	0	0	1	13
*at Virginia Tech	34	2-8	0-4	0-0	0-3-3	1	0	0	2	0	4
*at Florida State	31	5-11	4-5	0-0	1-3-4	2	2	3	0	0	14
*Syracuse	38	12-22	6-10	0-0	1-6-7	2	1	1	2	1	30
*Virginia	30	1-10	0-5	1-1	0-2-2	0	0	3	3	0	3
*at Georgia Tech	37	10-16	3-6	0-0	0-4-4	0	0	0	0	0	23
*Duke	35	7-14	2-6	4-4	2-1-3	2	0	1	2	2	20
*at N. Carolina	34	6-12	2-7	6-6	0-1-1	4	0	0	1	1	20
*Wake Forest	36	7-14	5-12	0-0	0-1-1	Λ	Λ	Λ	4	2	19
	*Bryant *Seattle *Loyola MD *vs Colorado *vs Northwestern *Chicago State *lowa *NC A&T *Fort Wayne *vs Villanova *vs Purdue *Colgate *Saint Peter's *at Pittsburgh *Louisville *Clemson *at Miami *at Virginia Tech *at Fiorida State *Syracuse *Virginia *at Georgia Tech *Duke *at N. Carolina	*Bryant 33 *Seattle 23 *Loyola MD 29 *vs Colorado 37 *vs Northwesterr 35 *Chicago State 31 *lowa 36 *NC A&T 27 *Fort Wayne 33 *vs Villanova 37 *vs Purdue 35 *Colgate 34 *Saint Peter's 34 *at Pittsburgh 35 *Louisville 34 *Clemson 35 *at Miami 36 *at Virginia Tech 31 *Syracuse 38 *Virginia 30 *at Georgia Tech 37 *buke 35	*Seattle 23 5-10 *Loyola MD 29 8-15 *vs Colorado 37 5-15 *vs Northwester 35 3-11 *Chicago State 36 5-10 *NC A&T 36 5-10 *Vs Villanova 37 2-11 *vs Purdue 34 7-13 *Saint Peter's 34 6-15 *A Pittsburgh 35 3-10 *Clemson 35 8-14 *A Hidmin 36 1-10 *A Tignia Feth 31 5-11 *Syracuse 38 12-22 *Virginia 30 1-10 *A Georgia Feth 35 7-14	*Bryant 33 7-12 1-2 *Seattle 23 5-10 3-6 *Loyola MD 29 8-15 3-7 *vs Colorado 37 5-15 2-7 *vs Northwestern 35 3-11 1-4 *Chicago State 31 6-12 3-7 *lowa 36 5-10 4-8 *NC A&T 27 7-14 2-6 *Fort Wayne 37 2-11 0-5 *vs Purdue 37 2-11 0-5 *vs Purdue 37 2-11 0-5 *vs Purdue 37 2-11 0-5 *tolgate 34 7-13 6-10 *Saint Peter's 34 6-15 2-7 *at Pittsburgh 35 3-10 0-5 *Louisville 34 1-3 0-0 *Clemson 35 8-14 6-10 *at Miami 36 4-11 1-5 *at Miami 37 1-10 1-5 *Syracuse 38 12-22 6-10 *Virginia 30 1-10 0-5 *tuke 35 7-14 2-6 *at N. Carolina 34 6-12 2-7	**Rryant 33 7-12 1-2 7-7 *Seattle 23 5-10 3-6 3-4 *Loyola MD 29 8-15 3-7 2-3 *vs Colorado 37 5-15 2-7 5-5 *vs Northwesterr 35 3-11 1-4 4-7 *Chicago State 31 6-12 3-7 0-0 *lowa 36 5-10 4-8 2-2 *NC A&T 27 7-14 2-6 3-3 *Fort Wayne 33 4-14 2-11 4-5 *vs Villanowa 37 2-11 0-5 0-0 *vs Purdue 35 4-8 2-3 0-0 *vs Purdue 35 4-8 2-3 0-0 *Colgate 34 7-13 6-10 0-0 *Saint Peter's 34 6-15 2-7 4-5 *at Pittsburgh 35 3-10 0-5 0-2 *Louisville 34 1-3 0-0 0-0 *Clemson 35 8-14 6-10 0-0 *at Rimimi 36 4-11 1-5 4-5 *at Viriginia Tech 34 2-8 0-4 0-0 *at Hioria State 31 1-1 1-5 0-0 *at Hioria State 31 1-1 1-5 0-0 *Syracuse 38 12-22 6-10 0-0 *Viriginia 30 1-10 0-5 1-1 *at Georgia Tech 37 10-16 3-6 0-0 *Unde 38 7-14 2-6 0-0 *Unde 39 7-14 2-6 0-0 *at Georgia Tech 37 10-16 3-6 0-0 *Unde 30 7-14 2-6 0-0 *at Rocolinia 34 6-12 2-7 6-6	**Bryant 33 7-12 1-2 7-7 0-5-8 **Seattle 23 5-10 3-6 3-4 0-4-4 **Loyola MD 29 8-15 3-7 2-3 1-3-4 **vs Colorado 37 5-15 2-7 5-5 1-6-7 **vs Northwester 35 3-11 1-4 4-7 1-1-2 **Chicago State 31 6-12 3-7 0-0 0-4-4 **lowa 36 5-10 4-8 2-2 0-5-5 **NC A&T 27 7-14 2-6 3-3 1-1-2 **Fort Wayne 33 4-14 2-11 4-5 1-7-8 **vs Villanova 37 2-11 0-5 0-0 0-5-5 **vs Purdue 35 4-8 2-3 0-0 0-4-4 **Colgate 34 7-13 6-10 0-0 0-2-2 **Saint Peter's 34 6-15 2-7 4-5 1-4-5 **at Pittsburgh 35 3-10 0-5 0-2 0-2-2 **Louisville 34 1-3 0-0 0-0 1-2-3 **Clemson 35 8-14 6-10 0-0 1-2-3 **at Miami 36 4-11 1-5 4-5 2-2-4 **at Miami 36 4-11 1-5 4-5 2-2-4 **at Viriginia Tech 36 4-11 1-5 4-5 2-2-4 **at Viriginia Tech 37 10-16 3-6 0-0 1-6-7 **Virginia 30 1-10 0-5 1-1 0-2-2 **At Georgia Tech 37 10-16 3-6 0-0 0-4-4 **Uke 37 10-16 3-6 0-0 0-4-4 **Duke 37 7-14 2-6 4-4 2-1-3 **at N. Carolina 34 6-12 2-7 6-6 0-1-1	**Bryant 33 7-12 1-2 7-7 0-5-5 0 **Seattle 23 5-10 3-6 3-4 0-4-4 2 **Loyola MD 29 8-15 3-7 2-3 1-3-4 0 **vs Colorado 37 5-15 2-7 5-5 1-6-7 2 **vs Northwester 35 3-11 1-4 4-7 1-1-2 1 **Chicago State 3-1 6-12 3-7 0-0 0-4-4 0 **lowa 36 5-10 4-8 2-2 0-5-5 2 **NC A&T 27 7-14 2-6 3-3 1-1-2 0 **Tort Wayne 33 4-14 2-11 4-5 1-7-8 0 **vs Purdue 35 4-8 2-3 0-0 0-5-5 1 **vs Purdue 35 4-8 2-3 0-0 0-5-5 1 **vs Purdue 35 4-8 2-3 0-0 0-2-2 3 **Colgate 34 7-13 6-10 0-0 0-2-2 3 **Saint Peter's 34 6-15 2-7 4-5 1-4-5 2 **at Pittsburgh 35 3-10 0-5 0-0 0-2-2 0 **Louisville 34 1-3 0-0 0-0 1-2-3 2 **Louisville 34 1-3 0-0 0-0 1-2-3 2 **Louisville 34 1-3 0-0 0-0 0-1-1 1 **at Miami 36 4-11 1-5 4-5 2-2-4 1 **at Miami 36 4-11 1-5 4-5 2-2-4 1 **at Miami 36 4-11 1-5 0-0 0-3-3 1 **at Hiorida State 31 5-11 4-5 0-0 1-3-4 2 **Syracuse 38 12-22 6-10 0-0 1-6-7 2 **Virginia 30 1-10 0-5 1-1 0-2-2 0 **Louisvilie 30 1-10 0-5 0-0 0-4-4 0 **Louisvilie 30 0-4 0-0 0-3-3 1 **Louisvilie 30 0-4	**Bryant 33 7-12 1-2 7-7 0-5-5 0 0 0 **Seattle 23 5-10 3-6 3-4 0-4-4 2 3 **Loyola MD 29 8-15 3-7 2-3 1-3-4 0 1 **vs Colorado 37 5-15 2-7 5-5 1-6-7 2 1 **vs Northwestern 35 3-11 1-4 4-7 1-1-2 1 0 **Chicago State 31 6-12 3-7 0-0 0-4-4 0 2 **lowa 36 5-10 4-8 2-2 0-5-5 2 1 **NC A&T 27 7-14 2-6 3-3 1-1-2 0 1 **Tort Wayne 33 4-14 2-11 4-5 1-7-8 0 0 **vs Villanova 37 2-11 0-5 0-0 0-5-5 1 1 1 **vs Purdue 35 4-8 2-3 0-0 0-4-4 0 2 **clogate 34 7-13 6-10 0-0 0-2-2 3 2 **Colgate 34 7-13 6-10 0-0 0-2-2 3 2 **Saint Peter's 34 6-15 0-0 0-0 0-2-2 3 2 **Saint Peter's 35 3-10 0-0 0-0 0-2-2 3 2 **Saint Peter's 36 3-10 0-0 0-2-2 3 2 **Saint Peter's 37 3-10 0-0 0-2-2 3 2 **Saint Peter's 38 3-10 0-0 0-2-2 3 2 **Saint Peter's 38 3-10 0-0 0-2-2 3 2 **Saint Peter's 39 3-10 0-0 0-2-2 3 3 **Tort Pitris 39 3-10 0-0 0-2-2 3 3 **Saint Peter's 39 3-10 0-0 0-2-2 3 *	*Bryant 33 7-12 1-2 7-7 0-5-5 0 1 1 - *Seattle 23 5-10 3-6 3-4 0-4-4 2 3 1 1 - *Loyola MD 29 8-15 3-7 2-3 1-3-4 0 1 1 - *vs Colorado 37 5-15 2-7 5-5 1-6-7 2 1 1 1 - *vs Northwester 53 3-11 1-4 4-7 1-1-2 1 0 1 1 - *Chicago State 31 6-12 3-7 0-0 0-4-4 0 2 1 1 1 1 - *Chicago State 31 6-12 3-7 0-0 0-4-4 0 2 1 1 1 1 1 1 1 1 1 1 1 1 1 1 1 1 1 1	**Bryant 33 7-12 1-2 7-7 0-5-5 0 0 1 3 3 **Seattle 23 5-10 3-6 3-4 0-4-4 2 3 1 0 0 **Loyola MD 29 8-15 3-7 2-3 1-3-4 0 1 1 1 1 ****Seotarbhesters 35 5-15 2-7 5-5 1-6-7 2 1 1 1 1 1 **\text{**Seotarbhesters 35 3-11 1-4 4-7 1-1-2 1 0 1 1 1 1 **\text{**Chicago State 31 6-12 3-7 0-0 0-4-4 0 2 1 1 0 1 1 1 1 1 1 1 1 1 1 1 1 1 1 1	*Bryant 33 7-12 1-2 7-7 0-5-5 0 0 0 1 3 1 *Seattle 23 5-10 3-6 3-4 0-4-4 2 3 1 0 0 0 *Loyola MD 29 8-15 3-7 2-3 1-3-4 0 1 1 1 4 *vs Colorado 37 5-15 2-7 5-5 1-6-7 2 1 1 1 1 1 *vs Northwestern 35 3-11 1-4 4-7 1-1-2 1 0 1 1 1 1 *Chicago State 31 6-12 3-7 0-0 0-4-4 0 2 1 1 0 0 *lowa 36 5-10 4-8 2-2 0-5-5 2 1 1 1 0 0 *NC A&T 27 7-14 2-6 3-3 1-1-2 0 1 1 1 0 0 *The Name 36 5-10 4-8 2-2 0-5-5 2 1 1 1 0 0 *The Name 37 2-11 0-5 0-0 0-5-5 1 1 1 1 1 0 0 *vs Purdue 35 4-8 2-3 0-0 0-4-4 0 2 2 2 0 0 *vs Purdue 35 4-8 2-3 0-0 0-4-4 0 2 2 2 1 0 *vs Purdue 35 4-8 2-3 0-0 0-4-4 0 2 2 2 1 0 *tolagate 34 7-13 6-10 0-0 0-5-5 1 1 1 1 1 1 0 *Clogate 34 7-13 6-10 0-0 0-2-2 3 2 1 1 1 1 1 *At Pittsburgh 35 3-10 0-5 0-2 0-2-2 0 2 2 0 1 1 1 *Louisville 34 1-3 0-0 0-0 0-2-2 3 2 1 0 1 1 *Louisville 34 1-3 0-0 0-0 0-1-1 1 0 1 1 1 1 1 *telemson 35 8-14 6-10 0-0 0-1-1 1 0 0 0 0 1 1 *at Miami 36 4-11 1-5 4-5 2-2-4 1 0 0 0 0 1 1 *at Miami 36 4-11 1-5 4-5 2-2-4 1 0 0 0 0 0 1 *at Holinda State 31 5-11 4-5 0-0 1-3-3 1 0 0 0 0 0 1 *strifiginia Tech 34 2-8 0-4 0-0 0-3-3 1 0 0 0 0 0 0 0 *strifiginia Tech 34 12-22 6-10 0-0 1-6-7 2 1 1 1 2 1 *Uriginia 30 1-10 0-5 1-1 0-2-2 0 0 0 0 0 0 0 0 0 0 0 0 0 0 0 0 0

^{* -} games started

2015-16:

Named to the 2016 NCAA East Regional All–Tournament team after averaging 17.5 ppg and shooting .429 from three point range (12–28) in four NCAA tournament games

Scored a team-high 19 points and matched a career high with three steals in the

NCAA third round victory over Wisconsin (3/25/16).
Grabbed a key defensive rebound vs. Wisconsin with nine seconds left, then hit two clutch free throw shots to put the Irish up by three points. Posted a team-high 18 points and shot 7-7 from the field (4-4 from three point range) in the corne-from-behind victory over Michigan (3/18/16) in the first round of the NCAA tournament.

round of the NCAA dournament. Made a handful of key plays down the stretch vs. the Wolverines; a three pointer with 6:12 remaining to tie the game at 56-56; a three pointer at 3:43 to break a 59-59 tie and give Notre Dame its first lead of the game; then a pull up jumper on ND's next possession to put the Irish up five.

Stepped up in the come-from-behind victory vs. Duke (3/10/16) in the ACC Quarterfinals, scoring 19 points with four three pointers, two coming late in sculpting and one in purpling.

CAREER AND SEASON HIGHS

Points	
Season	30 vs. Syracuse (1/21/17)
Career	30 vs. Syracuse (1/21/17)
Rebounds	
Season	8 vs. Fort Wayne (12/6/16)
Career	9 vs. Monmouth (11/26/15)
Assists	
Season	3 twice
Career	4 vs. Loyola Chicago (12/13/15)
Steals	
Season	4 vs. Loyola MD (11/18/16)
Career	4 vs. Loyola MD (11/18/16)
Blocks	
Season	4 vs. Wake Forest (2/7/17)
Career	4 vs. Wake Forst (2/7/17)
Field Goals Mad	e
Season	12 vs. Syracuse (1/21/17)
Career	12 vs. Syracuse (1/21/17)
3-Point FGs Mad	le
Season	6 three times
Career	6 three times
FTs Made	
Season	7 vs. Bryant (11/12/16)
Career	7 vs. Bryant (11/12/16)
Minutes	
Season	38 vs. Syracuse (1/21/17)
Career	38 three times

Declared his eligibility for the 2016 NBA Draft on April 12, 2016, taking advantage of new NCAA guidelines that allow a player to declare for the draft without signing with an agent and retain their respective NCAA

eligibility.

Returned to the team officially for the 2016–17 season and ended his activity with the 2016 NBA Draft on May 2, 2016.

PERSONAL:

- NAL: Full name is Victor Eric Beachem Born in Fort Wayne, Indiana The only child of Victor and Berdonna Beachem Marketing major enrolled in the Mendoza College of Puripage

CAR	EER STA	TISTICS		Total		3-Point		F-Throw	s		Rebo	unds								Scori	ng
	Season	gp-gs	min/avg	fg-fga	pct	fg-fga	pct	ft-fta	pct	off	def	tot	avg	pf	fo	ast	to	blk	stl	pts	avg
	2013-14	27-1	229/8.5	23-72	.319	11-42	.262	7-10	.700	7	12	19	0.7	14	0	7	7	2	5	64	2.4
	2014-15	33-0	483/14.6	66-145	.455	42-101	.416	22-29	.759	10	37	47	1.4	28	0	15	18	8	8	196	5.9
	2015-16	36-36	1126/31.3	159-334	.476	88-198	.444	27-47	.574	27	112	139	3.9	60	0	28	31	30	29	433	12.0
	2016-17	25-25	839/33.6	135-305	.443	60-158	.380	49-59	.831	13	79	92	3.7	28	0	24	29	28	24	379	15.2
	TOTAL	121-62	2677/22.1	383-856	.447	201-499	.403	105-145	.724	57	240	297	2.5	130	0	74	85	68	66	1072	8.9
CONI	FERENCE	STATIS	STICS I		1		- 1		- 1				i						- 1		
	LICHIOL			Total		3-Point		F-Throw	s		Rebo	unds								Scori	ng
	Season	gp-gs	min/avg	Total fg-fga	pct	3-Point fg-fga	pct	F-Throw ft-fta	s pct	off	Rebo def	ounds tot	avg	pf	fo	ast	to	blk	stl	Scori pts	ng avg
					pct .345				· .	off 5			avg 0.8	pf 12	fo	ast 4	to	blk 2	stl 3		•
	Season	gp-gs	min/avg	fg-fga		fg-fga	pct	ft-fta	pct		def	tot		12	fo 0 0	ast 4 9		blk 2 5		pts	avg
	Season 2013-14	gp-gs 18-1	min/avg 170/9.4	fg-fga 19-55	.345	fg-fga 9-32	pct .281	ft-fta 6-9	pct .667		def 9	tot 14	0.8	12	0 0 0	4	6	blk 2 5 16	3	pts 53	avg 2.9
	Season 2013-14 2014-15	gp-gs 18-1 17-0	min/avg 170/9.4 295/17.4	fg-fga 19-55 37-91	.345 .407	fg-fga 9-32 23-62	.281 .371	ft-fta 6-9 12-19	pct .667 .632	5 7	def 9 22	tot 14 29	0.8 1.7	12 16	0	4 9	6	2 5	3 5	pts 53 109	2.9 6.4



MATT RYAN

FORWARD | 6-7 / 228 | SOPHOMORE | CORTLANDT MANOR, NY | IONA PREP

GAMES WITH		
	Season	Career
Double Figure Points	2	5
20-Plus Points	1	1
30-Plus Points		
10-Plus Rebounds		
10-Plus Assists		
Double-Double		

NOTABLES

HONORS AND AWARDS:

2015-16 All-ACC Academic Team

2016-17:

- Three-point shooting specialist capable of running off a string of shots from deep.
- Leads the Irish in three-point shooting percentage (.435).

 Scored 17 points on 5-of-7 shooting from three-point range, while collecting a season-high five rebounds, in the victory over North Carolina A&T.
- Exploded off the bench against Chicago State, hitting first five 3FG attempts and eventually finishing 7-14 from three-point range with a career-high 23 points.
- Hit 2-of-5 from three point range with four rebounds vs. Loyola Maryland.
- Increased time on court in victory over Seattle, hitting three three-pointers in 17 minutes and grabbing three offensive rebounds.
- Missed time during preseason practice to rest a stress reaction in his right foot. Returned to full practice a week before the season began and played 13 minutes in the season-opening victory over Bryant.

2015-16:

- Hit a key three pointer with 12:18 remaining in the second half vs. Michigan (3/18/16) during the first round of the NCAA tournament to cap Notre Dame's comeback from a 12-point halftime deficit.
- Exploded for a career-high 17 points off the bench in the first half vs. NC State (3/5/16), scoring eight consecutive points on his first three shots of the game (two three pointers, one jumper).
- Made his first career start vs. Georgia Tech (1/13/16), scoring 10 points and grabbing a career-best seven rebounds while playing a career-high 35 minutes.
- Played 26 minutes and scored 11 points against lowa (11/27/15) in the Advocare Invitational.
- His 46 three pointers made as a freshman were the fourth-most for a first-year player at Notre Dame.

2016-17 GAME-BY-GAME

	Opponent	Min	FG-A	3FG-A	FT-A	0-D-R	PF	Α	TO	B S	Pts
11/12	Bryant	13	1-3	0-2	0-0	0-2-2	0	0	0	0 1	2
11/16	Seattle	17	3-9	3-8	0-0	3-1-4	2	2	1	0 1	9
11/18	Loyola MD	15	2-7	2-5	0-0	0-4-4	2	1	2	1 0	6
11/21	vs Colorado	6	1-1	1-1	0-0	0-0-0	2	0	0	0 0	3
11/22	vs Northwestern	10	1-2	1-2	0-0	0-0-0	0	0	1	0 0	3
11/26	Chicago State	23	8-15	7-14	0-1	0-3-3	1	3	1	0 0	23
11/29	lowa	8	0-0	0-0	3-3	0-0-0	0	0	1	0 1	3
12/4	NC A&T	18	6-8	5-7	0-0	0-5-5	1	1	1	0 1	17
12/6	Fort Wayne	10	1-4	1-3	0-0	1-0-1	2	0	1	0 0	3
12/10	vs Villanova	8	0-0	0-0	0-0	1-0-1	2	0	1	0 0	0
12/17	vs Purdue	7	1-2	1-2	0-0	0-0-0	1	0	0	0 0	3
12/19	Colgate	11	3-5	3-5	0-0	0-0-0	2	2	0	0 0	9
12/28	Saint Peter's	7	1-2	1-2	0-0	0-1-1	3	0	2	0 0	3
12/31	at Pittsburgh	6	0-1	0-1	0-0	1-1-2	0	0	0	0 0	0
1/4	Louisville	3	0-1	0-1	0-0	0-0-0	1	1	0	0 0	0
1/7	Clemson	3	1-2	1-2	0-0	0-1-1	0	0	0	0 0	3
1/12	at Miami	4	0-2	0-2	0-0	0-0-0	0	0	0	0 0	0
1/14	at Virginia Tech	4	0-0	0-0	0-0	0-1-1	0	0	0	0 0	0
1/18	at Florida State	2	1-1	1-1	0-0	0-0-0	1	0	0	0 0	3
1/21	Syracuse	4	0-3	0-2	0-0	0-0-0	0	0	0	0 0	0
1/24	Virginia	9	1-3	0-2	0-0	0-0-0	1	0	0	0 0	2
1/28	at Georgia Tech	2	0-1	0-0	0-0	0-0-0	0	0	1	0 0	0
1/30	Duke	2	0-0	0-0	0-0	0-0-0	1	0	0	0 0	0
2/5	at N. Carolina	1	0-0	0-0	0-0	0-0-0	0	0	0	0 0	0
2/7	Wake Forest	3	0-0	0-0	0-0	0-0-0	0	0	0	0 0	0

PERSONAL:

- Full name is Matthew Richard Ryan. Born in White Plains, New York.
- Son of Richard and Laurie Ryan, along with older sister, Mikela and younger brother, Michael.
- Member of National Honor Society, National Latin Honor Society and National Italian Honor Society
- Enrolled in the Mendoza College of Business.

CAREER AND SEASON HIGHS

AREER AN	D SEASON HIGHS
Points	
Season	23 vs. Chicago State (11/26/16)
Career	23 vs. Chicago State (11/26/16)
Rebounds	
Season	5 vs. North Carolina A&T (12/4/16)
Career	7 vs Georgia Tech (1/13/16)
Assists	
Season	3 vs. Chicago State (11/26/16)
Career	3 vs. Chicago State (11/26/16)
Steals	
Season	1 three times
Career	2 vs. Duke (1/16/16)
Blocks	
Season	1 vs. Loyola MD (11/18/16)
Career	3 vs. Indiana (12/19/15)
Field Goals Made	
Season	8 vs. Chicago State (11/26/16)
Career	8 vs. Chicago State (11/26/16)
3-Point FGs Made	
Season	7 vs. Chicago State (11/26/16)
Career	7 vs. Chicago State (11/26/16)
Free Throws Made	
Season	3 vs. lowa (11/29/16)
Career	3 four times
Minutes	
Season	23 vs. Chicago State (11/26/16)

35 vs Georgia Tech (1/13/16)

Career

CAREER STAT	CAREER STATISTICS																			
		[Total		3-Point	:	F-Throw	s		Rebo	unds	- 1						- 1	Scori	ng
Season	gp-gs	min/avg	fg-fga	pct	fg-fga	pct	ft-fta	pct	off	def	tot	avg	pf	fo	ast	to	blk	stl	pts	avg
2015-16	36-4	521/14.5	60-144	.417	46-123	.374	19-24	.792	4	56	60	1.7	55	0	18	6	3	9	185	5.1
2016-17	25-0	196/7.8	31-72	.431	27-62	.435	3-4	.750	6	19	25	1.0	22	0	10	12	1	4	92	3.7
TOTAL	61-4	717/11.8	91-216	.421	73-185	.395	22-28	.786	10	75	85	1.4	77	0	28	18	4	13	277	4.5

CONFERENCE STATISTICS

			Total		3-Point	:	F-Throw	ıs	Rebounds			Rebounds							Scoring		
Season	gp-gs	min/avg	fg-fga	pct	fg-fga	pct	ft-fta	pct	off	def	tot	avg	pf	fo	ast	to	blk	stl	pts	avg	
2015-16	18-4	272/15.1	33-75	.440	23-61	.377	12-15	.800	3	32	35	1.9	31	0	4	3	0	5	101	5.6	
2016-17	12-0	43/3.6	3-14	.214	2-11	.182	0-0	.000	1	3	4	0.3	4	0	1	1	0	0	8	0.7	
TOTAL	30-4	315/10.5	36-89	.404	25-72	.347	12-15	.800	4	35	39	1.3	35	0	5	4	0	5	109	3.6	



MATT FARRELL

GUARD | 6-1 / 178 | JUNIOR | BRIDGEWATER, NJ | POINT PLEASANT BEACH

GAMES WITH	I		
	Season	Career	
Double Figure Points	20	21	
20-Plus Points	3	3	
30-Plus Points	0	0	
10-Plus Rebounds	0	0	
10-Plus Assists	1	1	
Double-Double	1	1	

NOTABLES

HONORS AND AWARDS:

- 2016 Legends Classic Tournament Most Valuable Player
- 2016 Legends Classic All-Tournament Team NBCSports.com Midseason All-American (third team)

2016-17

- Making a case as the most improved player in the nation
- Leads the ACC in most improved points-per-game at 11.5 (from 2.6 last season to 14.1 this season).
- Dished off an ACC-game personal best nine assists in the victory over
- Syracuse.
 Shook off another tough first half at No. 10/12 Florida State to score 11 points with seven assists and just one turnover (after committing five in the first half).
- Rebounded from a tough first half against Clemson to shoot 4-of-6 in the second half (3-of-4 from 3FG) with 12 points, three assists, two steals and the game-sealing 3FG with:09 seconds left in the 75-70 victory. Faced the Louisville pressure defense and came up with a career-high matching 22 points, a career-best eight free throws, three rebounds and
- National Acceptance of the points and the game-winning assist, finding Steve Vasturia in the corner as the clock wound down in overtime on a drive into the paint. Vasturia hit the game-winning the wind in the corner as the clock wound down in overtime on a drive into the paint. Vasturia hit the game-winning three pointer with 2.5 remaining.
- One of the best players on the floor in the battle with No. 15/16 Purdue in the Crossroads Classic, scoring a career-high 22 points while adding a career-best 10 assists to record his first career double-double.
- The 20-point 10-assist performance was the first for Notre Dame since Jerian Grant accomplished the feat in the 2015 ACC Championship game against North Carolina.
- The first Notre Dame player in the Mike Brey era to connect on his first 27 free throw attempts of the season.

 String of 31 consecutive successful free throw attempts, dating back to the
- 2015—16 season, was snapped in the Saint Peter's game when he missed the front end of a flagrant foul call.

 Named the Legends Classic Tournament Most Valuable Player for his performance in the semifinals and finals at the Barclays Center (the site of his first two career starts with the lrish in the 2016 NCAA Tournament)
- variance and such a series and such the final multiple and the two victories. Scored Notre Dame's final five points in a come-from-behind victory over Northwestern in the Legends Classic championship game, including a drive/circus-shot'and-one'to give Notre Dame the lead. His two free throws after grabbing a key defensive rebound sealed the four-point
- Broke out for a career game in the Legends Classic semifinal with Colora-

2016-17 GAME-BY-GAME

	Opponent	Min	FG-A	3FG-A	FT-A	0-D-R	PF	Α	TO	В	S	Pts
11/12	*Bryant	28	2-8	0-2	0-0	0-1-1	2	6	1	0	3	4
11/16	*Seattle	23	4-9	3-7	2-2	1-3-4	1	4	2	0	2	13
11/18	*Loyola MD	23	3-8	1-4	1-1	0-0-0	2	3	1	0	1	8
11/21	*vs Colorado	32	7-13	2-4	4-4	0-1-1	2	6	0	0	3	20
11/22	*vs Northwestern	34	5-11	2-4	6-6	1-2-3	2	6	1	0	1	18
11/26	*Chicago State	27	2-8	0-4	2-2	0-0-0	2	7	2	2	0	8
11/29	*lowa	38	5-12	3-5	4-4	0-1-1	1	7	5	1	0	16
12/4	*NC A&T	22	5-7	4-5	1-1	0-2-2	2	4	1	0	1	15
12/6	*Fort Wayne	34	4-10	0-4	4-4	0-2-2	0	6	3	0	1	12
12/10	*vs Villanova	36	8-13	2-5	0-0	0-2-2	4	6	2	0	2	18
12/17	*vs Purdue	39	8-15	3-6	3-3	1-4-5	2	10	2	0	0	22
12/19	*Colgate	37	5-11	3-7	0-0	0-3-3	1	7	4	0	2	13
12/28	*Saint Peter's	31	2-5	1-3	1-2	0-4-4	3	3	4	0	0	6
12/31	*at Pittsburgh	42	6-14	4-7	0-1	1-4-5	0	3	3	0	1	16
1/4	*Louisville	38	6-15	2-4	8-9	0-3-3	4	2	4	0	1	22
1/7	*Clemson	33	5-10	4-7	1-2	0-1-1	3	7	4	0	2	15
1/12	*at Miami	36	5-14	2-6	3-4	1-3-4	3	6	1	1	0	15
1/14	*at Virginia Tech	35	5-11	1-4	3-5	1-0-1	2	5	3	0	3	14
1/18	*at Florida State	37	6-13	3-4	2-2	0-0-0	2	7	6	0	1	17
1/21	*Syracuse	37	6-10	3-5	0-0	0-2-2	3	9	3	0	2	15
1/24	*Virginia	35	3-6	1-3	1-3	1-1-2	1	5	2	0	1	8
1/28	*at Georgia Tech	39	5-14	3-5	2-2	0-0-0	2	4	3	0	3	15
1/30	*Duke	37	3-9	2-5	3-4	0-2-2	2	4	2	0	3	11
2/5	*at N. Carolina	37	7-12	4-8	0-0	0-3-3	2	3	3	0	0	18
2/7	*Wake Forest	36	6-11	3-5	1-2	0-2-2	2	6	3	0	0	16

- games started

do, scoring a career-high 20 points with six assists and three steals. 2015-16:

- First four career starts came in Notre Dame's run to the Elite Eight in the 2015–16
- NCAA Tournament.
 Finished the four-game stretch averaging 26.8 minutes, 6.5 ppg and 3.5 apg.
 Scored 10 points in the ACC/Big Ten Challenge victory at Illinois (12/2/15), his
- first career game in double-figures.
 Saw action in 28 games during the season.
 Played with the East Coast All-Stars in the summer of 2016, traveling to Italy and helping the team to a 3-1 record, averaging 11.5 ppg and 4.3 apg.

PERSONAL:

- Full name is Matthew Thomas Farrell. Born in New Brunswick, New Jersey.
- - Son of Robert and Michelle Farrell along with his older brother, Robert III.

 Brother, Robert "Bo" Farrell, is a 1st Lieutenant in the 3rd Calvary Regiment currently stationed at OB Fenty, Jalalabad, Afghanistan.
 - Bo surprised Matt by returning early from overseas in a reunion that made

CAREER AND SEASON HIGHS


Points	
Season	22 twice
Career	22 twice
Rebounds	
Season	5 twice
Career	5 twice
Assists	
Season	10 vs. Purdue (12/17/16)
Career	10 vs. Purdue (12/17/16)
Steals	
Season	3 three times
Career	3 three times
Blocks	
Season	2 vs. Chicago State (11/26/16)
Career	2 vs. Chicago State (11/26/16)
Field Goals Made	
Season	8 twice
Career	8 twice
3-Point FGs Made	
Season	4 twice
Career	4 twice
FTs Made	
Season	8 vs. Louisville (1/4/17)
Career	8 vs. Louisville (1/4/17)
Minutes	
Season	42 at Pittsburgh (12/31/16)
Career	42 at Pittsburgh (13/31/16)

- headlines across the country after the Colgate game on Dec. 19, 2016.
- Grandfather Robert Farrell Sr. is a 1954 Notre Dame graduate.
- Enrolled in the College of Arts and Letters with a major in Film, Television and Theatre.

BO FARRELL DETAILS:

- TSL Lieutenant, 4th Squadron, 3rd Calvary Regiment from Ft. Hood, Texas. Was stationed at OB Fenty, Jalalabad, Arghanistan during deployment. University of Tampa graduate.
- 26 years old.

AREER STAT	TISTICS																			
			Total		3-Point		F-Throw	s		Rebo	unds								Scori	ng
Season	gp-gs	min/avg	fg-fga	pct	fg-fga	pct	ft-fta	pct	off	def	tot	avg	pf	fo	ast	to	blk	stl	pts	avg
2014-15	15-0	62/4.1	3-13	.231	1-6	.167	7-8	.875	0	6	6	0.4	3	0	7	3	0	2	14	0.9
2015-16	28-4	374/13.4	23-63	.365	11-34	.324	15-17	.882	6	15	21	8.0	25	0	45	17	0	5	72	2.6
2016-17	25-25	846/33.8	123-269	.457	55-124	.444	52-63	.825	7	46	53	2.1	51	0	136	65	4	33	353	14.1
TOTAL	68-29	1282/18.9	149-345	.432	67-164	.409	74-88	.841	13	67	80	1.2	79	0	188	85	4	40	439	6.5
ONFERENCE	STATIS	TICS	Total		3-Point	I	F-Throw	s		Rebo	unds	I						ı	Scori	ng
Season	gp-gs	min/avg	fg-fga	pct	fg-fga	pct	ft-fta	pct	off	def	tot	avg	pf	fo	ast	to	blk	stl	pts	avg
2014-15	5-0	13/2.6	0-3	.000	0-2	.000	2-2	1.000	0	2	2	0.4	0	0	1	1	0	1	2	0.4
2015-16	11-0	60/5.5	1-8	.125	1-4	.250	0-0	.000	1	1	2	0.2	5	0	9	3	0	2	3	0.3
2016-17	12-12	442/36.8	63-139	.453	32-63	.508	24-34	.706	4	21	25	2.1	26	0	61	37	1	17	182	15.2
TOTAL	28-12	515/18.4	64-150	.427	33-69	.478	26-36	.722	5	24	29	1.0	31	Λ	71	41	4	20	187	6.7



ELIJAH BURNS

12

FORWARD | 6-8 / 235 | SOPHOMORE | TROY, NY | BLAIR ACADEMY (NJ)

GAMES WITH	ī	
	Season	Career
Double Figure Points		
20-Plus Points		
30-Plus Points		
10-Plus Rebounds		
10-Plus Assists		
Double-Double		

NOTABLES

2016-17:

- Athletic front court player who has a bright future in the program.
- Logged eight minutes of action against North Carolina A&T.
- Recorded his first official field goal, a dunk, in the victory over Chicago State also while collecting a career-best three rebounds.
- Saw his first action in a Notre Dame uniform in the season-opening victory over Bryant, playing six minutes and hitting five-of-six free throws.

2015-16:

 Did not play in 2015–16 after recovering from offseason ankle surgery.

PERSONAL:

- Full name is Elijah Ross Burns.
- Born in Troy, New York.
- Son of Harold and Dolores Burns along with older brother, Jordan.
- Participated in a National Youth Leadership Conference.
- Enrolled in the College of Arts and Letters.

CAREER AND SEASON HIGHS

	Opponent	Min	FG-A	3FG-A	FT-A	0-D-R	PF	Α	TO	В	S	Pts
11/12	Bryant	6	0-0	0-0	5-6	1-1-2	2	0	0	0	0	5
11/16	Seattle	10	0-1	0-0	0-0	0-1-1	0	0	0	0	0	0
11/18	Loyola MD	7	0-1	0-0	0-0	0-0-0	0	0	1	1	0	0
11/21	vs Colorado				DNP							
11/22	vs Northwestern				DNP							
11/26	Chicago State	5	1-1	0-0	0-0	2-1-3	1	0	1	0	0	2
11/29	lowa				DNP							
12/4	NC A&T	8	0-1	0-1	2-2	2-1-3	0	0	0	0	1	2
12/6	Fort Wayne				DNP							
12/10	vs Villanova				DNP							
12/17	vs Purdue				DNP							
12/19	Colgate	2	0-0	0-0	0-0	0-1-1	0	0	0	0	0	0
12/28	Saint Peter's	1	0-0	0-0	0-0	0-0-0	0	0	0	0	0	0
12/31	at Pittsburgh				DNP							
1/4	Louisville				DNP							
1/7	Clemson				DNP							
1/12	at Miami				DNP							
1/14	at Virginia Tech				DNP							
1/18	at Florida State				DNP							
1/21	Syracuse				DNP							
1/24	Virginia	2	0-0	0-0	0-0	0-0-0	0	0	0	0	0	0
1/28	at Georgia Tech				DNP							
1/30	Duke	1	0-0	0-0	0-0	0-0-0	0	0	0	0	0	0
2/5	at N. Carolina	1	0-0	0-0	0-0	0-0-0	0	0	0	0	0	0
2/7	Wake Forest				DNP							

2016-17 GAME-BY-GAME

Points	
Season	5 vs. Bryant (11/12/16)
Career	5 vs. Bryant (11/12/16)
Rebounds	
Season	3 twice
Career	3 twice
Assists	
Season	-
Career	_
Steals	
Season	1 vs. North Carolina A&T (12/4/16)
Career	1 vs. North Carolina A&T (12/4/16)
Blocks	
Season	1 vs. Loyola MD (11/18/16)
Career	1 vs. Loyola MD (11/18/16)
Field Goals Made	
Season	1 vs. Chicago State (11/26/16)
Career	1 vs. Chicago State (11/26/16)
3-Point FGs Made	
Season	_
Career	-
Free Throws Made	
Season	5 vs. Bryant (11/12/16)
Career	5 vs. Bryant (11/12/16)
Minutes	
Season	10 vs. Seattle (11/16/16)
Career	10 vs. Seattle (11/16/16)

CAREER STAT	ISTICS		Total		3-Point		F-Throws	s		Rebo	unds	-							Scori	ng
Season	gp-gs	min/avg	fg-fga	pct	fg-fga	pct	ft-fta	pct	off	def	tot	avg	pf	fo	ast	to	blk	stl	pts	avg
2016-17	10-0	43/4.3	1-4	.250	0-1	.000	7-8	.875	5	5	10	1.0	5	0	0	2	1	1	9	0.9
TOTAL	10-0	43/4.3	1-4	.250	0-1	.000	7-8	.875	5	5	10	1.0	5	0	0	2	1	1	9	0.9

CONFERENCE STATISTICS Scoring Total 3-Point F-Throws Rebounds fg-fga fg-fga ft-fta off def Season gp-gs min/avg pct tot avg ast blk pts avg 2016-17 3-0 4/1.3 0-0 .000 0-0 .000 0-0 .000 0 0 0 0.0 0 0 0 0 0 0 0.0 TOTAL 4/1.3 0-0 .000 0-0 .000 0-0 .000 0 0 0 0.0 0.0



NIKOLA DJOGO

13

FORWARD | 6-7 / 203 | FRESHMAN | HAMILTON, ONTARIO | ATHLETE INST. PREP

GAMES WITH	I		
	Season	Career	
Double Figure Points	0	0	
20-Plus Points	0	0	
30-Plus Points	0	0	
10-Plus Rebounds	0	0	
10-Plus Assists	0	0	
Double-Double	0	0	

NOTABLES

2016-17 OUTLOOK:

- Plans to sit out the 2016-17 season to preserve a year of eligibility.
- "I love Nikola's size, athletic ability and feel for the game. There is a
 log jam on our perimeter right now and we want to be patient with
 him and for him to be patient with his development. Physically, he
 is ready to play as a freshman and it will be interesting to see him
 compete in the fall. He has a feel for the game and is a shot maker.
 He can run all day, is active and can rebound. He has a bright future
 for us."
 - Notre Dame head coach Mike Brey

HIGH SCHOOL:

- Attended Saltfleet for his freshman through junior season before transferring to Athlete Institute Prep for his final year of prep competition.
- Averaged 18 points, 10 rebounds and seven assists in his junior season at Saltfleet, helping them to the Triple A OFSAA Championship (equal of state championship in United States).
- Helped Athletes Institute win the inaugural OSBA Championship in 2016.
- Also competed in volleyball and soccer during his prep career.

PERSONAL:

- Full name is Nikola Djogo.
- Born in Hamilton, Ontario, Canada.
- Son of Djordje and Zana Djogo, along with older sister Anja.
- Parents moved from the former Yugoslavia to Ontario, Canada, to escape the Yugoslav Civil War fought throughout the 1990s.
- Enrolled in the First Year of Studies.

2016-17 GAME-BY-GAME

	Opponent	Min	FG-A	3FG-A	FT-A	0-D-R	PF	Α	T0	В	S	Pts
11/12	Bryant				DNP							
11/16	Seattle				DNP							
11/18	Loyola MD				DNP							
11/21	vs Colorado				DNP							
11/22	vs Northwestern				DNP							
11/26	Chicago State				DNP							
12/4	NC A&T				DNP							
12/6	Fort Wayne				DNP							
12/10	vs Villanova				DNP							
12/17	vs Purdue				DNP							
12/19	Colgate				DNP							
12/28	Saint Peter's				DNP							
12/31	at Pittsburgh				DNP							
1/4	Louisville				DNP							
1/7	Clemson				DNP							
1/12	at Miami				DNP							
1/14	at Virginia Tech				DNP							
1/18	at Florida State				DNP							
1/21	Syracuse				DNP							
1/24	Virginia				DNP							
1/28	at Georgia Tech				DNP							
1/30	Duke				DNP							
2/5	at N. Carolina				DNP							
2/7	Wake Forest				DNP							

CAREER AND SEASON HIGHS

Points	
Season	-
Career	-
Rebounds	
Season	=
Career	=
Assists	
Season	=
Career	=
Steals	
Season	
Career	-
Caleel	-
Blocks	
Season	-
Career	-
Field Goals Made	
Season	=
Career	-
3-Point FGs Made	
Season	=
Career	-
Free Throws Made	
Season	-
Career	-
Minutes	
Season	=
Career	-

CAREER STATISTICS

CONFERENCE STATISTICS



MATT GREGORY

21

FORWARD | 6-8 / 201 | JUNIOR | AVON, IN | CATHEDRAL

GAMES WITH	i		
	Season	Career	
Double Figure Points	0	0	
20-Plus Points	0	0	
30-Plus Points	0	0	
10-Plus Rebounds	0	0	
10-Plus Assists	0	0	
Double-Double	0	0	
20-Plus Points 30-Plus Points 10-Plus Rebounds 10-Plus Assists	0 0 0 0 0	0 0 0 0	

NOTABLES

AWARDS AND HONORS:

ACC Academic Honor Roll (2014–15)

2016-17:

- Now in his third season as a walk-on member of the Irish roster.
- Saw action in the team's first two victories of the season over Bryant and Seattle and the win over Chicago State.

2015-16:

 Saw action in four games during the season, playing a minute each versus St. Francis, UMass-Lowell, Boston College and Wake Forest.

2014-15:

- Played in 11 contests during his rookie season.
- Scored first career field goal in the win over Chicago State (11/29/14)
- Saw action in one Atlantic Coast Conference game against Florida State (12/13/14).
- Played a career-high five minutes versus Mount Saint Mary's (12/9/14).

PERSONAL:

- Full name is Matthew Robert Gregory
- Born in Indianapolis, Indiana.
- Son of Kevin and Susan Gregory along with younger sister, Annie.
- His father is the chief meteorologist at WRTV-6 in Indianapolis and played tennis at Purdue where he earned all-Big Ten honors and received the Big Ten Medal of Honor.
- Valedictorian of Cathedral High School class of 2014.
- Recipient of Joe Dezelan Award, given annually to male and female varsity top senior athlete at Cathedral.
- Represents men's basketball on Notre Dame Student-Athlete Advisory Council (SAAC).
- Enrolled in the College of Arts and Letters with a dual major in preprofessional studies and psychology.

2016-17 GAME-BY-GAME

	Opponent	Min	FG-A	3FG-A	FT-A	O-D-R	PF	Α	TO	В	S	Pts
11/12	Bryant	2	0-0	0-0	0-0	0-0-0	0	0	0	0	0	0
11/16	Seattle	1	0-1	0-0	0-0	0-0-0	0	0	0	0	0	0
11/18	Loyola MD				DNP							
11/21	vs Colorado				DNP							
11/22	vs Northwestern				DNP							
11/26	Chicago State	1	0-2	0-2	0-0	0	0	0	0	0	0	0
11/29	lowa				DNP							
12/4	NC A&T	1	0-1	0-1	0-0	0-0-0	0	0	0	0	0	0
12/6	Fort Wayne				DNP							
12/10	vs Villanova				DNP							
12/17	vs Purdue				DNP							
12/19	Colgate				DNP							
12/28	Saint Peter's				DNP							
12/31	at Pittsburgh				DNP							
1/4	Louisville				DNP							
1/7	Clemson				DNP							
1/12	at Miami				DNP							
1/14	at Virginia Tech				DNP							
1/18	at Florida State				DNP							
1/21	Syracuse				DNP							
1/24	Virginia				DNP							
1/28	at Georgia Tech				DNP							
1/30	Duke				DNP							
2/5	at N. Carolina				DNP							
2/7	Wake Forest				DNP							

CAREER AND SEASON HIGHS

Points	
Season	_
Career	2 vs. Chicago State (11/29/14)
Rebounds	
Season	-
Career	1 on two occasions
Assists	
Season	=
Career	_
Steals	
Season	=
Career	_
Blocks	
Season	-
Career	-
Field Goals Made	
Season	_
Career	1 vs. Chicago State (11/29/14)
3-Point FGs Made	
Season	_
Career	-
Free Throws Made	
Season	_
Career	2 vs. Fairleigh Dickinson (12/6/14)
Minutes	
Season	2 vs. Bryant (11/12/16)
Career	5 vs. Mount St. Mary's (12/9/14)

CAREER STA	TISTICS		Total		3-Point	[F-Throw	s		Rebo	unds								Scori	ng
Season	gp-gs	min/avg	fg-fga	pct	fg-fga	pct	ft-fta	pct	off	def	tot	avg	pf	fo	ast	to	blk	stl	pts	avg
2014-15	11-0	21/1.9	1-3	.333	0-0	.000	2-4	.500	1	2	3	0.3	0	0	0	1	0	0	4	0.4
2015-16	5-0	6/1.2	0-3	.000	0-2	.000	0-0	.000	0	0	0	0.0	0	0	0	0	0	0	0	0.0
2016-17	4-0	5/1.3	0-4	.000	0-4	.000	0-0	.000	0	0	0	0.0	0	0	0	0	0	0	0	0.0
TOTAL	20-0	32/1.6	1-10	.100	0-6	.000	2-4	.500	1	2	3	0.2	0	0	0	1	0	0	4	0.2

JNFERENC	E STATIS	TIUS	Total		3-Point	:	F-Throw	s		Rebo	unds								Scori	ng
Season	gp-gs	min/avg	fg-fga	pct	fg-fga	pct	ft-fta	pct	off	def	tot	avg	pf	fo	ast	to	blk	stl	pts	avg
2014-15	1-0	1/1.0	0-0	.000	0-0	.000	0-0	.000	0	0	0	0.0	0	0	0	0	0	0	0	0.0
2015-16	2-0	2/1.0	0-1	.000	0-1	.000	0-0	.000	0	0	0	0.0	0	0	0	0	0	0	0	0.0
TOTAL	3-0	3/1.0	0-1	.000	0-1	.000	0-0	.000	0	0	0	0.0	0	0	0	0	0	0	0	0.0



MARTINAS GEBEN

FORWARD | 6-10 / 255 | JUNIOR | VINIUS, LITHUANIA | ST. MARIA GORETTI (MD)

GAMES WITH	I		
	Season	Career	
Double Figure Points	0	1	
20-Plus Points	0	0	
30-Plus Points	0	0	
10-Plus Rebounds	1	1	
10-Plus Assists	0	0	
Double-Double	0	0	

NOTABLES

2016-17:

Paint protector and enforcer down low who is equally adept at setting picks and defending them.

Posted perhaps most complete game in an Irish uniform at Pittsburgh, just

rosted perilaps filos comprete gaine in an instrument a ricesourin, just missing first career double-double with 10 points and nine rebounds - and hitting all of his field goal (4-for-4) and free throw (2-for-2) attempts. His 28 minutes played at Pittsburgh surpassed his total for ACC play from 2015–16 and was more than half of his total (55) from his freshman season. Played 19 minutes with seven rebounds, four points and two blocks in the victory area.

victory over Saint Peter's.

Logged 22 minutes against No. 15/16 Purdue in the Crossroads Classic, scoring a season-high 9 points, dishing out a career-best 3 assists and connecting on 3-of-4 free throws.

Provided an instant boost off the bench in the second half over lowa, making key plays during a run which allowed the Irish to seize control of the victory finished the game with nine rebounds and one block in 11 minutes of action (after two quick fouls sent him to the bench early in the game).

Grabbed a career-high 10 rebounds in the victory over Loyola Maryland and

continued to play solid interior defense.
Set the tone in the team's win over Seattle with great post defense against the Red Hawks'7–3 center Aaron Menzies along with a put-back dunk in the game's first few minutes.

Made his second career start against Bryant in the season-opening victory, grabbing a career-high seven rebounds in 12 minutes of action.

2015-16:

Saw action in 16 games during the season.

Played a season-high nine minutes in the season-opening victory over St. Francis (11/13/15)

Francis (11/13/13). Fifth European player to attend Notre Dame and play for Mike Brey. The other four players were Ivan Kartelo and Jere Macura (Split, Croatia), Tom Timmermans (Driehuis, Netherlands) and Eric Katenda (Paris, France). Member of the East Coast All-Stars team, along with classmate Matt Farrell, that traveled to Italy in the summer of 2016 and compiled a 3-1 record. Was a dominant force in the paint for the East Coast All-Stars, averaging 15.5 and 11.3 rehounds in four game. 11.3 rebounds in four games.

- 2014-15:
 Played in 22 contests during his rookie season with the Irish.

 Notre Dame's win at Made only start of the season in Notre Dame's win at Georgia Tech

- (1714/15). Saw action in nine ACC contests during his rookie season. Registered career highs of 12 points and six rebounds in third game of the season versus Coppin State (11/19/14) Played 10-plus minutes in 10 of the 22 contests he saw action in.

2016-17 GAME-BY-GAME

	Opponent	Min	FG-A	3FG-A	FT-A	0-D-R	PF	Α	T0	В	S	Pts
11/12	*Bryant	12	2-4	0-0	0-0	2-5-7	0	0	0	1	0	4
11/16	*Seattle	19	1-1	0-0	0-0	1-3-4	1	0	0	2	1	2
11/18	*Loyola MD	15	2-3	0-0	0-0	3-7-10	4	2	1	1	0	4
11/21	*vs Colorado	21	2-5	0-0	2-2	4-4-8	4	0	1	0	0	6
11/22	*vs Northwestern	11	1-1	0-0	0-0	0-0-0	2	1	1	0	0	2
11/26	*Chicago State	14	1-1	0-0	1-2	1-2-3	3	0	1	1	0	3
11/29	*lowa	11	1-1	0-0	0-2	2-7-9	5	1	2	0	1	2
12/4	*NC A&T	14	2-3	0-0	1-1	2-2-4	5	1	1	0	0	5
12/6	*Fort Wayne	17	1-2	0-0	1-2	1-1-2	2	1	0	1	1	3
12/10	*vs Villanova	16	2-3	0-0	1-1	2-1-3	3	1	1	0	1	5
12/17	*vs Purdue	22	3-4	0-0	3-4	1-5-6	3	3	1	0	1	9
12/19	*Colgate	13	4-6	0-0	0-0	3-1-4	0	1	0	0	1	8
12/28	*Saint Peter's	19	2-3	0-0	0-0	1-6-7	1	1	1	2	0	4
12/31	*at Pittsburgh	28	4-4	0-0	2-2	2-7-9	5	2	0	1	1	10
1/4	*Louisville	18	0-1	0-0	0-0	0-3-3	0	0	1	0	0	0
1/7	*Clemson	10	1-3	0-0	0-0	2-1-3	2	0	1	0	0	2
1/12	*at Miami	15	3-4	0-0	0-0	1-2-3	0	1	1	0	0	6
1/14	*at Virginia Tech	13	0-0	0-0	0-0	1-2-3	2	1	2	0	1	0
1/18	*at Florida State	15	1-1	0-0	2-2	0-2-2	0	2	0	0	0	4
1/21	*Syracuse	17	1-1	0-0	5-6	2-2-4	3	0	0	0	0	7
1/24	*Virginia	15	0-1	0-0	0-0	0-1-1	1	0	1	0	0	0
1/28	*at Georgia Tech	8	0-2	0-0	2-2	0-1-1	2	2	0	0	1	2
1/30	*Duke	7	0-0	0-0	0-0	0-1-1	0	0	1	0	0	0
2/5	at N. Carolina	8	1-2	0-0	0-0	1-1-2	4	2	0	0	0	2
2/7	Wake Forest	4	0-1	0-0	0-0	1-0-1	3	0	0	0	0	0

^{* -} games started

Spent time as a member of the Lithuanian National Team at the 2013 FIBA U-19 World Championship in Prague, Czech Republic, earning a bronze medal and averaging 5.9 ppg, 5.2 rpg and shooting 61 percent from the field in nine games.

PERSONAL:

- Full name is Martinas Geben.

Born in Vilnius, Lithuania. Son of Artur and Elena Geben along with younger sister, Karolina. Enrolled in the Mendoza College of Business with a major in Management Consultina

CAREER AND SEASON HIGHS

Points	40 - 00-1 - 1 (40 (04 (17)
Season	10 at Pittsburgh (12/31/16)
Career	12 vs. Coppin State (11/19/14)
Rebounds	
Season	10 vs. Loyola MD (11/18/16)
Career	10 vs. Loyola MD (11/18/16)
Assists	
Season	3 vs. Purdue (12/17/16)
Career	3 vs. Purdue (12/17/16)
Steals	
Season	1 five time
Career	1 six times
Blocks	
Season	2 twice
Career	2 on four occasions
Field Goals Made	
Season	4 twice
Career	4 twice
3-Point FGs Made	
Season	-
Career	-
Free Throws Made	
Season	5 vs. Syracuse (1/21/17)
Career	6 vs. Coppin State (11/19/14)
Minutes	
Season	28 at Pittsburgh (12/31/16)
Career	28 at Pittsburgh (12/31/16)

REER STA	FISTICS	1		1		1		ı				ı						1		
			Total		3-Point		F-Throw	s		Rebo	unds								Scori	ng
Season	gp-gs	min/avg	fg-fga	pct	fg-fga	pct	ft-fta	pct	off	def	tot	avg	pf	fo	ast	to	blk	stl	pts	avg
2014-15	22-1	194/8.8	11-20	.550	0-0	.000	14-20	.700	9	26	35	1.6	23	1	9	13	8	1	36	1.6
2015-16	16-0	48/3.0	6-11	.545	0-0	.000	10-10	1.000	5	10	15	0.9	11	0	0	4	2	1	22	1.4
2016-17	25-23	362/14.5	35-57	.614	0-0	.000	20-26	.769	33	67	100	4.0	55	3	22	15	9	8	90	3.6
TOTAL	63-24	604/9.6	52-88	.591	0-0	.000	44-56	.786	47	103	150	2.4	89	4	31	32	19	10	148	2.3
NFERENCE	STATIS	TICS		1		ı														
			Total		3-Point		F-Throv	/S		Rebo	unds								Scori	ng
Season	gp-gs	min/avg	fg-fga	pct	fg-fga	pct	ft-fta	pct	off	def	tot	avg	pf	fo	ast	to	blk	stl	pts	avg
2014-15	9-1	55/6.1	2-6	.333	0-0	.000	1-2	.500	1	8	9	1.0	8	0	3	1	1	0	5	0.6
2015-16	8-0	15/1.9	3-5	.600	0-0	.000	2-2	1.000	2	3	5	0.6	4	0	0	1	1	1	8	1.0
2016-17	12-10	158/13.2	11-20	.550	0-0	.000	11-12	.917	10	23	33	2.8	22	1	10	7	0	2	33	2.8
2010 17																				



STEVE VASTURIA

GUARD | 6-6 / 212 | SENIOR | MEDFORD, NJ | ST. JOSEPH'S PREP

	Season	Career
Double Figure Points	19	69
20-Plus Points	4	8
30-Plus Points	0	0
10-Plus Rebounds	0	0
10-Plus Assists	0	0
Double-Double	0	0

AWARDS AND HONORS:

- DS AND HONORS:
 Jerry West Award Watch List Finalist (Nation's Top SG) (Jan. 31, 2017)
 ACC Player of the Week (Jan. 16, 2017)
 2016 Legends Classic All-Iournament Team
 2015 ACC All-Tournament First Team
 2015 & 2016 Notre Dame Defensive Player of the Year
 2014 Notre Dame Newcomer of the Year
 ACC Rookie of the Week (Jan. 6, 2014)

- 2016-17:
 Scored 17 points with seven rebounds in the victory over Wake Forest.
 Team leader who has made clutch late-game plays in all of the five ACC victories to begin conference play.
 Named ACC Player of the Week on Monday, Jan. 16, after averaging 15.0 ppg, 5.0 rpg and 5.0 apg in Notre Dame's two road victories at Miami and Virginia Tech.

 Has started a team-high 106 consecutive games, becoming the fourth Notre

- Named ACC Player of the Week on Monday, Jan. 16, after averaging 15.0 ppg. 5.0 ppg and 5.0 apg in Notre Dame's two road victories at Miami and Virginia Tech.

 Has Started a team-high 106 consecutive games, becoming the fourth Notre Dame player to start 100 consecutive games in a career.

 Logged a team-high 18 points on four 3FG all four coming in the second half at No. 10/12 Florida State.

 Scored a team-high 20 points at Virginia Tech, including a momentum swinging three-point field goal with 5.07 left to break a 59-59 tie in eventual 76-71 victory.

 Made the game-clinching play yet again at Miami, putting the Irish up 3 with :08 seconds remaining on a driving runner in the lane with just :03 remaining on the shot clock.

 Also had a season-high six assists at Miami Connected on 32 consecutive F1 attempts at one point this season (missed first F1A of season, then converted the next 32).

 Continued his late game heroics against Clemson, hitting a comer 3FG with 1:45 remaining to erase a one-point Tiger lead, giving the Irish a 67-66 lead in an eventual 75-70 victory.

 Led the Irish to victory over No. 9/9 Louisville with a career-high 24 points, including a game-clinching pull-up jumper with 19 seconds remaining to put the Irish ahead 73-68.

 Delivered several late-game plays to deliver Notre Dame's ACC-opening victory at Pittsburgh in overtime: with 0:25 left in regulation, hit two free throws to push the game into overtime after the Irish stopped pittsburgh on its final possession; scored Notre Dame's first FG of overtime, then assisted on Bonzie Colson's jumper for NDS second FG of the extra frame; ended the game with two consecutive 3FGs one at 1:13 to the the game at 75-75, then the game winner with 2.5 remaining, Including the assist to Colson in overtime at Pitt, played a role (either scoring or assisting) on all 12 of Notre Dame's first FG of overtime, then assisted on Bonzie Colson's jumper for NDS second FG of the extra frame; ended the game with two consecutive 3FGs one at 1:13 to the the game a

- games. Scored 19 points in the victory over Chicago State, along with three assists
- With his 18th point against Northwestern, became the 59th Notre Dame .

2016-17 GAME-BY-GAME

	Opponent	Min	FG-A	3FG-A	FT-A	0-D-R	PF	Α	T0	В	S	Pts
11/12	*Bryant	31	6-14	1-5	3-4	1-1-2	4	2	0	0	0	16
11/16	*Seattle	24	4-6	3-4	2-2	0-2-2	2	4	2	0	0	13
11/18	*Loyola MD	27	4-9	1-3	0-0	2-0-2	2	4	1	0	3	9
11/21	*vs Colorado	33	6-14	0-3	5-5	0-0-0	1	3	1	0	1	17
11/22	*vs Northwestern	35	6-11	3-5	3-3	1-7-8	2	3	2	0	3	18
11/26	*Chicago State	29	8-13	3-5	0-0	2-1-3	1	3	1	0	3	19
11/29	*lowa	38	6-12	3-5	7-7	2-7-9	3	3	2	0	1	22
12/4	*NC A&T	25	4-7	3-5	2-2	1-0-1	0	4	2	0	1	13
12/6	*Fort Wayne	29	6-11	1-4	8-8	0-4-4	2	2	0	0	1	21
12/10	*vs Villanova	37	7-15	2-6	2-2	0-0-0	2	3	2	0	2	18
12/17	*vs Purdue	33	1-8	1-3	0-0	0-2-2	5	3	3	0	0	3
12/19	*Colgate	35	2-5	2-4	1-2	1-5-6	2	4	1	0	1	7
12/28	*Saint Peter's	36	4-6	2-4	1-2	0-4-4	0	3	1	0	0	11
12/31	*at Pittsburgh	36	4-12	3-8	4-4	1-1-2	4	5	3	0	2	15
1/4	*Louisville	37	9-15	2-4	4-4	0-6-6	2	1	3	1	1	24
1/7	*Clemson	39	6-15	2-6	0-0	0-3-3	1	2	0	0	2	14
1/12	*at Miami	35	5-10	0-1	0-0	1-5-6	1	6	1	0	2	10
1/14	*at Virginia Tech	36	8-14	3-4	1-2	1-3-4	3	4	2	0	1	20
1/18	*at Florida State	33	6-15	4-6	2-2	0-3-3	2	1	4	1	1	18
1/21	*Syracuse	36	3-9	1-6	4-4	0-3-3	3	4	2	0	1	11
1/24	*Virginia	37	4-10	2-5	4-4	0-5-5	0	4	2	0	0	14
1/28	*at Georgia Tech	39	1-7	1-4	2-2	1-3-4	3	3	3	0	3	5
1/30	*Duke	36	1-9	0-5	5-6	0-2-2	3	4	1	0	0	7
2/5	*at N. Carolina	38	4-11	0-4	1-2	1-1-2	4	4	3	1	0	9
2/7	*Wake Forest	35	4-7	3-5	6-7	1-6-7	2	3	1	0	0	17

- les staffed player to score 1,000 points in a career. Paced the Irish with 18 points, eight rebounds (seven defensive), three assists and three steals in the Legends Classic championship game against Northwestern earning all-tournament team honors. Scored 17 points with three assists and along with a perfect 5-for-5 from the free throw line in the Legends Classic semifinal with Colorado.

- 2015-16:

 Overcame a tough shooting day to score five of Notre Dame's 14 points in the overtime win over Duke (3/10/16) in the ACC Quarterfinals.
 Scored a career-high 22 points in Notre Dame's victory at Duke (1/16/16), while matching his career-best with four three-point field goals.

- 2014-15:
 Reached double figure scoring in 21 contests.
 Registered the first 20-point performance of his career when he led the Irish wifh 20 points in a win over Butler (3/21/15) in the third round of the NCAA Championship, a victory that sent Notre Dame into the NCAA Sweet 16 for the first time since 2003. Connected on 6-11 shots from the field and grabbed six rebounds while polaying a career-high 43 minutes in the overtime victory.
 Named to the ACC All-Tournament First Team after averaging 13.0 points per

CAREER AND SEASON HIGHS

Points	
Season	24 vs. Louisville (1/4/17)
Career	24 vs. Louisville (1/4/17)
Rebounds	
Season	9 vs. lowa (11/29/16)
Career	9 vs. lowa (11/29/16)
Assists	
Season	6 at Miami (1/12/17)
Career	8 vs. Youngstown State (12/21/15)
Steals	
Season	3 four times
Career	4 on four occasions
Blocks	
Season	1 twice
Career	2 vs. Syracuse (1/28/16)
Field Goals Made	
Season	9 vs. Louisville (1/4/17)
Career	9 vs. Louisville (1/4/17)
	9 vs. Illinois (12/2/15)
3-Point FGs Made	
Season	4 at Florida State (1/18/17)
Career	4 three times
Free Throws Made	
Season	8 vs. Fort Wayne (12/6/16)
Career	9 vs. Boston College (01/23/16)
Minutes	
Season	39 twice
Career	43 vs. Duke (3/10/16)
	43 vs. Butler (3/21/15)

game and shooting over 52.0 percent from the field in Notre Dame's victories over Miami (3/12/15), Duke (3/13/15) and North Carolina (3/14/15) as the Irish claimed the program's first ACC Championship.

- PERSONAL.

 Full name is Stephen Paul Vasturia.

 Born in Philadelphia, Pennsylvania.

 Son of John and Kathleen Vasturia, along with older brother Patrick and younger brother Michael.

 Father John played baseball and football at Pennsylvania and mother Kathleen played basketball at DicKinson College.

 Enrolled in the Mendoza College of Business with a major in Management Consulting.

CAREER STA	TISTICS	s	Total		3-Point		F-Throw	s		Rebo	ounds								Scori	ng
Season	gp-gs	min/avg	fg-fga	pct	fg-fga	pct	ft-fta	pct	off	def	tot	avg	pf	fo	ast	to	blk	stl	pts	avg
2013-14	27-12	623/23.1	41-117	.350	27-82	.329	26-38	.684	15	54	69	2.6	35	0	32	20	3	17	135	5.0
2014-15	38-38	1235/32.5	133-271	.491	60-146	.411	57-66	.864	18	96	114	3.0	84	1	65	45	5	42	383	10.1
2015-16	36-36	1300/36.1	147-340	.432	45-131	.344	70-82	.854	23	70	93	2.6	80	0	115	67	6	27	409	11.4
2016-17	25-25	849/34.0	119-265	.449	46-114	.404	67-74	.905	16	74	90	3.6	53	1	82	43	3	29	351	14.0
TOTAL	126-111	4007/31.8	440-993	.443	178-473	.376	220-260	.846	72	294	366	2.9	252	2	294	175	17	115	1278	10.1
CONFERENC:	E STATI	STICS	Total		3-Point		F-Throw	s		Rebo	ounds								Scori	ng
Season	gp-gs	min/avg	fg-fga	pct	fg-fga	pct	ft-fta	pct	off	def	tot	avg	pf	fo	ast	to	blk	stl	pts	avg
2013-14	18-11	511/28.4	35-97	.361	23-68	.338	22-33	.667	13	44	57	3.2	29	0	24	17	3	15	115	6.4
2014-15	18-18	595/33.1	60-131	.458	27-70	.386	26-31	.839	9	44	53	2.9	41	1	30	22	2	15	173	9.6
2015-16	18-18	681/37.8	80-180	.444	23-62	.371	38-41	.927	7	39	46	2.6	38	0	57	31	4	15	221	12.3
2016-17	12-12	437/36.4	55-134	.410	21-58	.362	33-37	.892	6	41	47	3.9	28	0	41	25	3	13	164	13.7
TOTAL	66-59	2224/33.7	230-542	.424	94-258	.364	119-142	.838	35	168	203	3.1	136	1	152	95	12	58	673	10.2



JOHN MOONEY

33

FORWARD | 6-9 / 245 | FRESHMAN | ORLANDO, FL | LAKE BRANTLEY

GAMES WITH	ī		
	Season	Career	
Double Figure Points	0	0	
20-Plus Points	0	0	
30-Plus Points	0	0	
10-Plus Rebounds	0	0	
10-Plus Assists	0	0	
Double-Double	0	0	

NOTABLES

2016-17:

- Stretch four big man who will play a key role on Notre Dame's front line in the coming seasons.
- Made the most of his seven minutes of action against Loyola Maryland with seven points, four rebounds and his first career three point field goal.
- Grabbed a career-best five rebounds off the bench in the victory over Seattle.
- Made his Notre Dame debut in the season-opening win over Bryant, playing four minutes and grabbing two rebounds.

HIGH SCHOOL:

- Led Lake Brantley High School to a 22-4 record as a senior, averaging 24 points, 14 rebounds and five blocks per game.
- Named Orlando Sentinel Player of the Year, Florida 8A Player of the Year and first-team all-Florida.
- Named the MVP of the Toyota Classic in Lexington, Ky., posting 24 points and 26 rebounds in the championship game.
- Finished as Lake Brantley's all-time leading rebounder and scorer while averaging 19 wins per season throughout his high school career.
- Member of the Nike Team Florida AAU team.
- Earned Lake Brantley's Gary Hayes Memorial Award for a studentathlete who shows leadership.

PERSONAL:

- Full name is John Patrick Mooney.
- Born in Baltimore, Md.
- Son of Kevin and Margaret Mooney, along with older brother Brendan and older sister Caitlin.
- Brother, Brendan, played basketball at Spring Hill College in Mobile, Ala., following in the footsteps of father, Kevin, who played golf at Spring Hill College.
- Enrolled in the First Year of Studies.

2016-17 GAME-BY-GAME

	Opponent	Min	FG-A	3FG-A	FT-A	0-D-R	PF	Α	TO	В	S	Pts
11/12	Bryant	4	0-0	0-0	0-0	0-2-2	0	1	0	0	0	0
11/16	Seattle	10	0-1	0-1	0-0	1-4-5	2	1	0	0	0	0
11/18	Loyola MD	7	3-4	1-2	0-0	2-2-4	0	0	0	0	1	7
11/21	vs Colorado				DNP							
11/22	vs Northwestern				DNP							
11/26	Chicago State	9	1-1	1-1	0-0	0-4-4	1	0	0	0	0	3
11/29	lowa				DNP							
12/4	NC A&T	5	0-0	0-0	2-2	1-1-2	0	0	0	0	0	2
12/6	Fort Wayne	3	1-1	0-0	0-0	2-0-2	1	0	0	0	0	2
12/10	vs Villanova				DNP							
12/17	vs Purdue				DNP							
12/19	Colgate	2	0-0	0-0	0-0	0-0-0	0	0	0	1	0	0
12/28	Saint Peter's	1	0-0	0-0	0-0	0-0-0	1	0	0	0	0	0
12/31	at Pittsburgh				DNP							
1/4	Louisville				DNP							
1/7	Clemson				DNP							
1/12	at Miami				DNP							
1/14	at Virginia Tech				DNP							
1/18	at Florida State				DNP							
1/21	Syracuse				DNP							
1/24	Virginia	2	0-0	0-0	0-0	0-0-0	0	0	1	0	0	0
1/28	at Georgia Tech				DNP							
1/30	Duke	1	0-1	0-0	0-0	0-0-0	0	0	0	0	0	0
2/5	at N. Carolina	1	0-0	0-0	0-0	0-0-0	0	0	0	0	0	0
2/7	Wake Forest				DNP							

CAREER AND SEASON HIGHS

Points	
Season	7 vs. Loyola MD (11/18/16)
Career	7 vs. Loyola MD (11/18/16)
Rebounds	
Season	5 vs. Seattle (11/16/16)
Career	5 vs. Seattle (11/16/16)
Assists	
Season	1 twice
Career	1 twice
Steals	
Season	1 vs. Loyola MD (11/18/16)
Career	1 vs. Loyola MD (11/18/16)
Blocks	
Season	1 vs. Colgate (12/16/19)
Career	1 vs. Colgate (12/16/19)
Field Goals Made	
Season	3 vs. Loyola MD (11/18/16)
Career	3 vs. Loyola MD (11/18/16)
3-Point FGs Made	
Season	1 vs. Loyola MD (11/18/16)
Career	1 vs. Loyola MD (11/18/16)
Free Throws Made	
Season	2 vs. North Carolina A&T (12/4/16)
Career	2 vs. North Carolina A&T (12/4/16)
Minutes	
Season	10 vs. Seattle (11/16/16)
Career	10 vs. Seattle (11/16/16)

CAREER STA	TISTICS																				
			Total		3-Point		F-Throws			Rebo	unds								Scori	ng	
Season	gp-gs	min/avg	fg-fga	pct	fg-fga	pct	ft-fta	pct	off	def	tot	avg	pf	fo	ast	to	blk	stl	pts	avg	
2016-17	11-0	45/4.1	5-8	.625	2-4	.500	2-2 1	.000	6	13	19	1.7	5	0	2	1	1	1	14	1.3	
TOTAL	11-0	45/4.1	5-8	.625	2-4	.500	2-2 1	1.000	6	13	19	1.7	5	0	2	1	1	1	14	1.3	

CONFERENCE STATISTICS

			Total		3-Point	:	F-Throw	/s		Rebo	unds								Scori	ng
Season	gp-gs	min/avg	fg-fga	pct	fg-fga	pct	ft-fta	pct	off	def	tot	avg	pf	fo	ast	to	blk	stl	pts	avg
2016-17	3-0	4/1.3	0-1	.000	0-0	.000	0-0	.000	0	0	0	0.0	0	0	0	1	0	0	0	0.0
TOTAL	3-0	4/1.3	0-1	.000	0-0	.000	0-0	.000	0	0	0	0.0	0	0	0	1	0	0	0	0.0



PATRICK MAZZA

34

FORWARD | 6-10 / 255 | GRADUATE | GLEN ELLYN, IL | GLENBARD WEST

GAMES WITH	ι	
	Season	Career
Double Figure Points	0	0
20-Plus Points	0	0
30-Plus Points	0	0
10-Plus Rebounds	0	0
10-Plus Assists	0	0
Double-Double	0	0

NOTABLES

2016-17 OUTLOOK:

- Graduate student walk on who provides front line practice depth.
- Made his debut in an Irish uniform by playing the final minute of the team's victory over Seattle.
- Saw action against Chicago State and North Carolina A&T.
- "Pat brings physicality to our practices. We saw him in the Bookstore
 championship game and were impressed with his skill. I know what we are
 losing on the front line. He is a huge body for us in practice. He is a motivated
 student who wants to go to medical school. It gives us another man and
 more maturity in our locker room which has been a big part of our culture."

 Notre Dame head coach Mike Brey

AS A MEMBER OF THE NOTRE DAME FOOTBALL TEAM (2014-16):

- Walk-on defensive end for the Notre Dame football team from January 2014 through January 2016. Lone play of his football career ended up as the last play of the 2015-16 season, as he was inserted into the game in an attempt to block Stanford's game-winning field goal in the Cardinal 38-36 victory on Nov. 28, 2015.
- Two-time Bookstore Basketball Team Champion and two-time Bookstore Basketball Most Valuable Player (2015 and 2016).
- Employed as a technician at Notre Dame's Genomics and Bioinformatics Core Facility.
- Has served as an ambassador for Saint Joseph's Regional Health System's Family Medicine Center.

PERSONAL

- Full name is Patrick Michael Mazza.
- Son of Michael and Mary Ellen Mazza, along with older sisters Mary Ellen and Katie and younger sister Mia.
- Both Michael and Mary Ellen Mazza attended the University of Notre Dame, with Michael graduating in 1986 and Mary Ellen in 1987. Sister, Mary Ellen, is a 2010 graduate of Notre Dame.
- Mother, Mary Ellen, started her collegiate career as a full scholarship track and field athlete at Texas A&M before transferring to Notre Dame.
- Father, Michael, was a Bengal Bouts champion in 1986.

2016-17 GAME-BY-GAME

	Opponent	Min	FG-A	3FG-A	FT-A	O-D-R	PF	Α	TO	В	S	Pts
11/12	Bryant				DNP							
11/16	Seattle	1	0-0	0-0	0-0	0-0-0	0	0	0	0	0	0
11/18	Loyola MD				DNP							
11/21	vs Colorado				DNP							
11/22	vs Northwestern				DNP							
11/26	Chicago State	1	0-0	0-0	0-0	0-0-0	0	0	0	0	0	0
11/29	lowa				DNP							
12/4	NC A&T	1	0-0	0-0	0-0	0-0-0	0	0	0	0	0	0
12/6	Fort Wayne				DNP							
12/10	vs Villanova				DNP							
12/17	vs Purdue				DNP							
12/19	Colgate				DNP							
12/28	Saint Peter's				DNP							
12/31	at Pittsburgh				DNP							
1/4	Louisville				DNP							
1/7	Clemson				DNP							
1/12	at Miami				DNP							
1/14	at Virginia Tech				DNP							
1/18	at Florida State				DNP							
1/21	Syracuse				DNP							
1/28	at Georgia Tech				DNP							
1/30	Duke				DNP							
2/5	at N. Carolina				DNP							
2/7	Wake Forest				DNP							

CAREER AND SEASON HIGHS

Points	
Season	-
Career	-
Rebounds	
Season	-
Career	-
Assists	
Season	-
Career	-
Steals	
Season	-
Career	-
Blocks	
Season	-
Career	-
Field Goals Made	
Season	=
Career	-
3-Point FGs Made	
Season	-
Career	-
Free Throws Made	
Season	=
Career	-
Minutes	
Season	1 three times
Career	1 three times

CAREER STATISTICS

			Total		3-Point	t	F-Throw	s	Rebounds									Scori	ng	
Season	gp-gs	min/avg	fg-fga	pct	fg-fga	pct	ft-fta	pct	off	def	tot	avg	pf	fo	ast	to	blk	stl	pts	avg
2016-17	3-0	3/1.0	0-0	.000	0-0	.000	0-0	.000	0	0	0	0.0	0	0	0	0	0	0	0	0.0
TOTAL	3-0	3/1.0	0-0	.000	0-0	.000	0-0	.000	0	0	0	0.0	0	0	0	0	0	0	0	0.0

CONFERENCE STATISTICS



BONZIE COLSON

FORWARD | 6-5 / 225 | JUNIOR | NEW BEDFORD, MA | ST. ANDREW'S SCHOOL (RI)

Min EC A 2EC A ET A O D D DE A TO D C Dtc

GAMES WITH					
	Season	Career			
Double Figure Points	22	49			
20-Plus Points	6	8			
30-Plus Points	0	1			
10-Plus Rebounds	15	20			
10-Plus Assists	0	0			
Double-Double	15	19			

NOTABLES

AWARDS AND HONORS:

- Wooden Award Last Season Top 20 (Feb. 8, 2017) Naismith Award Top 30 (Feb. 9, 2017)
- ACC Player of the Week (Dec. 5, 2016)
- 2017 Karl Malone Watch List Finalist (Nation's Top PF) (Feb. 2, 2017) 2015 Notre Dame Newcomer of the Year
- CollegeInsider.com Lute Olson "Player of the Week" (2/18/16)

2016-17-

- Has a 'bulldog' mentality while battling in the paint against taller opponents.
- Compiled yet another impressive double-double performance, perhaps the best of his career, against Wake Forest, with a game-high 27 points, 16 rebounds and a careerbest five blocked shots.
- Posted perhaps his toughest double-double of the year at North Carolina, battling the Tar Heel front line to grab 10 rebounds with 17 points his ACC-leading 14th double-double of the year.
- Earned the 13th double-double of the season at Georgia Tech, tallying 13 points and 13 rebounds in 30 minutes.
- Logged his sixth 20-point scoring game of the season against No. 12/13 Virginia,
- shooting 8–6-11 from the floor for 20 points, and three blocks.

 Posted his 12th double-double of the season (and fifth in ACC play) despite playing just six minutes in the first half against Syracuse due to foul trouble ended game with 14 points and game-high 14 rebounds (10 points and 10 rebounds in the second
- Battled against the Louisville front line to post his ninth double-double of the season, grabbing a game-high 14 rebounds along with 18 points.
 Posted a career-high 40 minutes in the victory at Pittsburgh, compiling his eighth
- double-double of the season with 21 points and a game-high 14 rebounds.
- Recorded seventh double-double of the season with 23 points and 10 rebounds vs. No. 15/16 Purdue in the Crossroads Classic.
- First non-guard at Notre Dame to score double-figure points in a season's first 16 games since Luke Harangody in 2009–10.
 Named ACC Player of the Week for the first time in his career of Monday, Dec. 4, after
- averaging 17.0 pts, 14.0 rebounds and 2.5 blocks per game in Notre Dame's victories over lowa and North Carolina A&T. Recorded sixth double-double of the season with 17 points, a game-high 14
- rebounds and shot 6-of-11 from the floor in the win over Fort Wayne while hitting a career-high three-point field goals.
 Was a force in the paint during the Legends Classic semifinal and final, posting back-
- to-back double-doubles against Colorado (22 pts, 12 reb) and Northwestern (13 pts, 11 reb).

2015-16:

- Registered his first career 30-point game with 31 points and 11 rebounds at Duke
- (1/16/16), helping the Irish claim their first win at Cameron Indoor Stadium.

 Posted fourth double-double of the season vs. Duke (3/10/16) in the ACC Quarterfinals, scoring 12 points with a career-high 12 rebounds.

2016-17 GAME-BY-GAME

	Opponent	Min	FG-A	3FG-A	FT-A	O-D-R	PF	Α	TO	В	S	Pts
11/12	*Bryant	28	8-11	1-3	6-6	2-7-9	2	1	1	2	1	23
11/16	*Seattle	23	6-12	0-0	4-5	4-4-8	1	0	1	0	2	16
11/18	*Loyola MD	27	8-12	1-1	2-2	3-4-7	1	3	1	4	0	19
11/21	*vs Colorado	27	6-13	1-1	9-9	4-8-12	4	0	2	1	2	22
11/22	*vs Northwestern	38	4-13	1-3	4-6	4-7-11	1	2	0	0	1	13
11/26	*Chicago State	28	3-8	1-2	3-4	4-7-11	3	5	2	1	1	10
11/29	*lowa	37	6-14	0-3	12-12	6-11-17	3	0	1	3	0	24
12/4	*NC A&T	26	4-8	0-1	2-2	4-7-11	1	2	1	2	1	10
12/6	*Fort Wayne	32	6-11	3-5	2-2	2-12-14	0	5	0	0	1	17
12/10	*vs Villanova	35	5-12	0-3	1-1	2-6-8	2	3	2	0	2	11
12/17	*vs Purdue	31	11-21	0-2	1-1	4-6-10	4	0	2	2	2	23
12/19	*Colgate	25	5-9	0-1	3-4	0-7-7	2	3	3	1	2	13
12/28	*Saint Peter's	32	5-11	0-1	0-0	1-7-8	1	2	2	2	2	10
12/31	*at Pittsburgh	40	10-20	0-1	1-1	6-8-14	2	3	2	1	1	21
1/4	*Louisville	35	5-14	0-0	8-10	5-9-14	1	0	1	3	1	18
1/7	*Clemson	34	5-10	1-3	2-2	5-7-12	2	3	0	1	0	13
1/12	*at Miami	29	2-12	1-2	3-3	2-9-11	1	0	1	0	2	8
1/14	*at Virginia Tech	31	4-7	0-0	6-9	3-9-12	3	1	3	2	1	14
1/18	*at Florida State	34	3-8	0-0	3-5	2-6-8	3	2	1	0	1	9
1/21	*Syracuse	24	4-8	0-0	6-6	4-10-14	3	3	1	0	0	14
1/24	*Virginia	32	8-11	0-2	4-7	0-3-3	3	0	1	3	1	20
1/28	*at Georgia Tech	30	6-10	0-0	1-3	3-10-13	2	1	2	1	1	13
1/30	*Duke	34	8-12	0-1	1-3	2-7-9	4	1	0	2	0	17
2/5	*at N. Carolina	34	5-11	1-2	6-8	3-7-10	4	3	2	3	0	17
2/7	*Wake Forest	36	10-16	2-2	5-7	2-14-16	3	2	2	5	2	27

* - games started

- Dominated the second half of the victory over No. 2/1 North Carolina (2/6/16) with
- 13 points (4–6 from the field) and seven rebounds, including four offensive rebounds. Started 24 contests during the season season but also embraced a role to add energy off the Irish bench in 11 games.
- Earned his third double-double of the season and career vs. North Carolina (3/11/16) in the ACC Semifinals, leading the team with 19 points and 10 rebounds
- Scored in double figures 22 times in 35 games, adding five 10-plus rebound performances.

- Enjoyed strong rookie outing with the Irish as he logged more minutes than any freshman on the squad.
- Saw action in 15 ACC contests and made his only career start in a win at home versus Miami (1/17/15).
- In his return back to the New England area when the Irish faced Boston College (2/21/15), he finished with 16 points (on 8-9 shooting from the field) and six rebounds in just 14 minutes off the bench.
- Posted a 17-point performance in ACC Championship semifinal win over Duke

CAREER AND SEASON HIGHS

Points	
Season	27 vs. Wake Forest (2/7/17)
Career	31 vs. Duke (1/16/16)
Rebounds	
Season	17 vs. lowa (11/29/16)
Career	17 vs. lowa (11/29/16)
Assists	
Season	5 vs. twice
Career	5 vs. twice
Steals	
Season	2 six times
Career	3 three times
Blocks	
Season	5 vs. Wake Forest (2/7/17)
Career	5 vs. Wake Forest (2/7/17)
Field Goals Made	
Season	11 vs. Purdue (12/17/16)
Career	12 vs. Duke (1/16/16)
3-Point FGs Made	
Season	3 vs. Fort Wayne (12/6/16)
Career	3 vs. Fort Wayne (12/6/16)
Free Throws Made	
Season	12 vs. lowa (11/29/16)
Career	12 vs. lowa (11/29/16)
Minutes	
Season	40 at Pittsburgh (12/31/16)
Career	40 at Pittsburgh (12/31/16)

PERSONAL

- Full name is Bonzie Alexander Colson II. Born in Washington, D.C
- Son of Bonzie and Cynthia Colson, along with younger sister Svdni.
- His father was a four-year starting center at the University of Rhode Island and one of the Rams career shot block leaders. During the 1987-88 campaign, the elder Colson helped Rhode Island to a school-best 28-7 record and an appearance
- in the NCAA Championship Sweet 16. Bonzie Sr. also spent time as an assistant coach on the George Washington and Boston College coaching staffs.
- Enrolled in the College of Arts and Letters with a major in Film. Television and Theatre.

CAREER STA	TISTICS	6	Total		3-Point		F-Throw	s		Rebo	ounds								Scoring
Season	gp-gs	min/avg	fg-fga	pct	fg-fga	pct	ft-fta	pct	off	def	tot	avg	pf	fo	ast	to	blk	stl	pts avg
2014-15	32-1	386/12.1	66-111	.595	1-7	.143	46-61	.754	27	59	86	2.7	42	0	13	14	22	19	179 5.6
2015-16	36-24	910/25.3	150-282	.532	4-12	.333	96-124	.774	87	153	240	6.7	86	1	34	36	36	31	400 11.1
2016-17	25-25	782/31.3	147-294	.500	13-39	.333	95-118	.805	77	192	269	10.8	56	0	45	34	39	27	402 16.1
TOTAL	93-50	2078/22.3	363-687	.528	18-58	.310	237-303	.782	191	404	595	6.4	184	1	92	84	97	77	981 10.5
CONFERENC	CONFERENCE STATISTICS Total 3-Point F-Throws Rebounds Scoring																		
		min/ava			• • • • • • • • • • • • • • • • • • • •		ft-fta		off		tot				4	4.	LII.	-41	. •
Season	gp-gs	5	fg-fga	pct	fg-fga	pct		pct		def		avg	pt	fo	ast	to	blk	stl	pts avg
2014-15	15-1	215/14.3	41-61	.672	0-2	.000	26-33	.788	16	38	54	3.6	25	0	6	7	13	9	108 7.2
2015-16	18-10	463/25.7	81-157	.516	2-5	.400	51-60	.850	48	71	119	6.6	47	0	14	18	17	11	215 11.9
2016-17	12-12	393/32.8	70-139	.504	5-13	.385	46-64	.719	37	99	136	11.3	31	0	19	16	21	10	191 15.9
201011		1071/23.8	192-357	.538	7-20	.350	123-157	.783	101	208	309	6.9	103	0	39		51		514 11.4

LAST WIN/LOSS VS. RANKED OPPONENT IN ASSOCIATED PRESS POLL

	Date	ND Rank	Opponent	Location	Score
Win vs. #1	1-21-12		Syracuse	Purcell Pavilion	67-58
Loss vs. #1	12-10-16	23	Villanova\$	Prudential Center	66-74
Win vs. #2	2-6-16		North Carolina	Purcell Pavilion	80-76
Loss vs. #2	2-28-09		Connecticut	Gampel Pavilion	65-72
Win vs. #3	3-3-90		Missouri	Purcell Pavilion	98-67
Loss vs. #3	3-27-16		North Carolina	Wells Fargo Arena	74-88
Win vs. #4	1-28-15	8	Duke	Purcell Pavilion	77-73
Loss vs. #4	2-7-15	10	Duke	Cameron Indoor	60-90
Win vs. #5	2-12-09		Louisville	Purcell Pavilion	90-57
Loss vs. #5	1-2-16		Virginia	J. P. Jones Arena	66-77
Win vs. #6	11-25-08	8	Texas!	Lahaina Civic Center	81-80
Loss vs. #6	1-6-03	5	Pittsburgh	Petersen Events Center	55-72
Win vs. #7	1-4-14		Duke	Purcell Pavilion	79-77
Loss vs. #7	3-11-14		North Carolina%	Verizon Center	47-78
Win vs. #8	11-29-12		Kentucky	Purcell Pavilion	64-50
Loss vs. #8	3-9-13	24	Louisville	KFC Yum! Center	57-73
Win vs. #9	1-4-17	23	Louisville	Purcell Pavilion	77-70
Loss vs. #9	2-4-13	25	Syracuse	Carrier Dome	47-63
Win vs. #10	2-21-01	18	Boston College	Purcell Pavilion	76-75
Loss vs. #10	1-18-17	15	Florida State	Tucker Center	80-83
Win vs. #11	2-9-13	25	Louisville (50T)	Purcell Pavilion	104-101
Loss vs. #11	2-27-12	20	Georgetown	Verizon Center	41-59
Win vs. #12	3-14-13	24	Marquette*	Madison Square Garden	73-65
Loss vs. #12	2-5-17	20	North Carolina	Greensboro Colisuem	76-83
Win vs. #13	2-13-16		Louisville	KFC Yum! Center	71-66
Loss vs. #13	2-28-08	17	Louisville	Freedom Hall	85-90
Win vs. #14	3-26-15	8	Wichita State\$	Quicken Loans Arena	81-70
Loss vs. #14	3-3-14		North Carolina	Dean Smith Center	61-63

Win vs. #15	2-4-12		Marquette	Purcell Pavilion	76-59
Loss vs. #15	12-17-16		Purdue#	BankersLife Fieldhouse	81-86
Win vs. #16	3-4-15	12	Louisville	KFC Yum! Center	71-59
Loss vs. #16	1-18-03	10	Kentucky	Rupp Arena	73-88
Win vs. #17	3-7-70	15	Ohio U.\$	UD Arena	112-82
Loss vs. #17	2-3-16		Miami	BankUnited Center	70-79
Win vs. #18	1-5-15	13	North Carolina	Dean Smith Center	71-70
Loss vs. #18	12-17-11		Indiana#	BankersLife Fieldhouse	58-69
Win vs. #19	3-10-15		Duke%	Verizon Center	84-79
Loss vs. #19	11-30-11		Gonzaga	McCarthy Ath. Center	53-73
Win vs. #20	2-18-13	25	Pittsburgh	Petersen Events Center	51-42
Loss vs. #20	1-12-09	12	Louisville	Freedom Hall	73-87
Win vs. #21	1-7-13	17	Cincinnati	Fifth Third Arena	66-60
Loss vs. #21	1-30-17	20	Duke	Purcell Pavilion	74-84
Win vs. #22	12-27-11		Pittsburgh	Purcell Pavilion	72-59
Loss vs. #22	3-2-13	21	Marquette	Bradley Center	64-72
Win vs. #23	12-3-06		Maryland@	Verizon Center	81-74
Loss vs. #23	12-3-13		lowa	Carver-Hawkeye Arena	93-98
Win vs. #24	3-21-15	8	Butler\$ (OT)	Consol Energy Center	67-64
Loss vs. #24	1-9-16		Pittsburgh	Purcell Pavilion	82-86
Win vs. #25	3-10-11	4	Cincinnati*	Madison Square Garden	89-51
Loss vs. #25	3-13-08		Marquette*	Madison Square Garden	79-89
Event Notes	Tributo Classic				

- \$ Never Forget Tribute Classic
- % ACC Tournament
- * Big East Tournament
- ! Maui Invitational
- # Crossroads Classic
- @ BB&T Classic
- # Crossroads Classic

THE LAST TIME ...

NOTES DAME DECORDED A	IIIL DAG		•
NOTRE DAME RECORDED A		AN IRISH PLAYER HAD	
1-Point win	78-77 (OT), at Pittsburgh (12/31/16)	25+ points	vs. Wake Forest (2/7/17)*
30-Point win	31, vs. Chicago State (11/26/16)*	20	Bonzie Colson (27)
40-Point win	43, vs. Seattle (11/16/16)*	30+ points	vs. Syracuse (1/21/17)*
50-Point win 30-Point loss	54, vs. North Carolina A&T (12/4/16)*@ 30, vs. Duke (2/7/15)	35+ points	V.J. Beachem (30) vs. Cincinnati (2/4/10)*
30-F 0111t 1033	30, vs. Duke (2/// 13)	33+ politis	Luke Harangody (37)
NOTRE DAME SHOT		40+ points	vs. Louisville (2/28/08)
	FC 10/ (27 CC) vs North Carolina AOT (12/4/10)*		Luke Harangody (40)
55% on FGs	56.1% (37-66), vs. North Carolina A&T (12/4/16)*	50+ points	vs. TCU (3/13/71)
60% on FGs 65% on FGs	62.3% (33-53), vs. Boston College (1/7/16) 66.0% (35-53), vs. Boston College (2/21/15)	·	Austin Carr 52
90% on FTs (10+ att)	93.8% (15-16) vs. Syracuse (1/21/17)*	15 or more rebounds	vs. Wake Forst (2/7/17)*
70% on 3FGs (10+ att)	71.4% (15-21), at Florida State (1/18/17)		Bonzie Colson 16
100% on FTs (10+ att)	1.000% (14-14) vs. North Carolina A&T (12/4/16)*	20 rebounds	vs. Duke (3/10/16)
100% on FTs	1.000% (6-6) vs. Villanova (12/10/16)	. Joseph Joseph	Zach Auguste 22
		a double-double	vs. Wake Forest (2/7/17)* Bonzie Colson (27 points, 16 rebounds)
NOTRE DAME		a triple-double	vs. New Hampshire (11/16/01)*#
Won 10 games in a row	11, (11/26/14 - 1/5/15)	a triple double	Chris Thomas (24 pts, 11 ast, 11 steals)
Won 15 games in a row	18, (12/31/53 - 3/9/54)	20 points & 10 rebounds	vs. Wake Forest (2/7/17)*
Won 20 games in a row	Never		Bonzie Colson (27 points, 16 rebounds)
Lost 5 games in a row	7, (1/12/09 - 2/7/09)	25+ points and 15+ rebounds	vs. Wake Forest (2/7/17)*
Scored 100 points	107 vs. North Carolina A&T (12/4/16)*		Bonzie Colson (27 points, 16 rebounds)
Scored 100 points on the road	103, vs. Providence (2/21/09)	20 points & 20 rebounds	vs. Seton Hall (1/8/01)
Scored 100 points at a neutral site	100, vs. Houston (3/12/78)		Troy Murphy (25 pts, 20 rebs)
Scored 100 points and lost	106, vs. Houston 119) (3/20/71)	20 points & 10 assists	vs. Purdue (12/17/16)
Allowed 100 points	101, vs. Louisville (2/9/13)*	10	Matt Farrell (22 pts, 10 asts)
Scored less than 50 points Allowed less than 40 points	47 vs. North Carolina (3/11/16) 39, vs. Binghamton (11/14/14)*	10 assists	vs. Purdue (12/17/16)
Allowed less than 50 points	48, vs. Loyola Maryland (11/18/16)*	10 blocks	Matt Farrell (10) vs. Belmont (11/17/02)*#
Played an Overtime Game	vs. Pittsburgh (12/31/16), W, 78-77	10 DIOCKS	Jordan Cornette (11)
Played in a Multi-Overtime Game	20T, vs. Georgia Tech (1/3/15)*	10 steals	vs. New Hampshire (11/16/01)*#
Won on a "last second" shot	at Pittsburgh, (12/31/16) - Vasturia 3FG, 2.5 remaining	To steals	Chris Thomas (11)
Had 5 double-figure scorers	vs. Duke (3/10/16)	Five three-point FGs	vs. Wake Forest (2/7/17)*
	Zach Auguste (19), Demetrius Jackson (13), V.J. Beachem (19)	· ·	V.J. Beachem (5–12)
	Bonzie Colson (12), Steve Vasturia (12)	Seven three-point FGs	vs. Chicago State (11/26/16)*
Had 6 double-figure scorers	vs. Seattle (11/16/16)*		Matt Ryan (7-14)
	Bonzie Colson 16, V.J. Beachem 16	3 consecutive 20-point games	at Georgia Tech (1/28/17), vs. Duke (1/30/17), at UNC (2/5/17)
	Matt Farrell 13, Steve Vasturia 13		V.J. Beachem (23, 20, 20)
Had 7 dauble Enura secure	Rex Pflueger 12, T.J. Gibbs 11 vs. North Carolina A&T (12/4/16)*#	4 consecutive 20-point games	vs. Providence (2/23/11), Seton Hall (2/26/11), Villanova (2-28-11),
Had 7 double-figure scorers	V.J. Beachem 19, Matt Ryan 17		Connecticut (3/5/11), Cincinnati (3-10-11)
	Matt Farrell 15, Steve Vasturia 13	5 consecutive 20-point games	Ben Hansbrough (32, 21, 30, 21, 23) vs. Providence (2/23/11), Seton Hall (2/26/11), Villanova (2-28-11),
	T.J. Gibbs 12, Rex Pflueger 10	5 consecutive 20 point games	Connecticut (3/5/11), Cincinnati (3-10-11)
	Bonzie Colson 10		Ben Hansbrough (32, 21, 30, 21, 23)
Had two double-figure rebounders	vs. Duke (3/10/16)		
	Zach Auguste (22), Bonzie Colson (12)	AN OPPOSING PLAYER HAD	
Had two players with 10 or more assists	vs. Chicago State (11/26/12)*	25+ points	Georgia Tech (1/28/17)
	Eric Atkins (11), Jerian Grant (10)*	25 i politis	Tadric Jackson (25)
Had two players with double-doubles	vs. Purdue (12/17/16)	30+ points	Clemson (2/8/16)
Hadahara da waxa Milada da	Bonzie Colson (23 pts, 10 rebs), Matt Farrell (22 pts, 10 assts)		Jaron Blossomgame (30)
Had three players with double-doubles	vs. Chicago State (11/26/12)* Jerian Grant (22 pts, 10 assts), Eric Atkins (13 pts, 11 assts),	35+ points	Villanova (12/10/16)
	Jack Cooley (11 pts, 11 rebs)*		Josh Hart (37)
Had two 30-point scorers	vs. Villanova (2/28/11)	40+ points	Providence (2/23/11)
naa en o so pomeseorers	Ben Hansbrough – 30, Tim Abromaitis – 30*		Marshon Brooks (52)
Had two 20-point scorers	vs. Louisville (1/4/17)*	50+ points	Providence (2/23/11)
	Steve Vasturia (24), Matt Farrell (22)	1E rahounda	Marshon Brooks (52)
Had three 20-point scorers	vs. Duke (1/16/16)	15 rebounds	Butler (3/21/15) Kameron Woods (15)
	Bonzie Colson (31), Demetrius Jackson (24), Steve Vasturia (22)	20 rebounds	Pittsburgh (1/31/09)
Made 10 or more three-point field goals	48.1% (13-27), vs. Wake Forest (2/7/17)*	Zo resounds	DeJuan Blair (22)
Made 20 three-point field goals	62.5% (20-32), vs. Villanova (2/28/11)*	a double-double	Wake Forest (2/7/17)*
Made 10 three-point field goals in a half Made 30 free throws	66.7% (10-15), vs. North Carolina A&T (2nd Half) (12/4/16)* 30-33, vs. lowa (11/29/16)*		John Collins (24 points, 14 rebounds)
Had 25 or more assists	29, vs. North Carolina A&T (12/4/16)*	a triple-double	Connecticut (2/21/06)
Committed 5 turnovers or less	3 turnovers vs. Bryant (11/12/16)*		Marcus Williams (18 pts, 10 rebs, 13 asts)
Committed 10 turnovers or less	7 turnovers vs. Wake Forest (2/7/17)*	20 points & 10 rebounds	Wake Forest (2/7/17)*
Committed 25 turnovers	26 turnovers, vs. Villanova (2/8/00)	20 1 20 1	John Collins (24 points, 14 rebounds)
Forced 25 turnovers	30 turnovers, vs. New Hampshire (11/16/01)	20 points & 20 rebounds	Pittsburgh (1/31/09)
		10 assists	DeJuan Blair (23 pts., 22 rebs.) Milwaukee (11/17/15)
		10 0331313	Akeem Springs (10)
		10 blocks	Connecticut (1/5/08)*
			Hasheem Thabeet (10)
		10 steals	Temple (1/29/89)*
			Mark Macon (11)

Mark Macon (11)

*indicates Notre Dame home game; #school record; @Purcell Pavilion record;

THE LAST TIME IN AN ACC GAME ...

NOTRE DAME RECORDED A	
1-Point win	78-77 at Pittsburgh (12/31/16)
20-Point win	27, vs. Boston College (1/23/16)
30-Point win	Never
40-Point win	Never
50-Point win	Never
30-Point loss	30, vs. Duke (2/7/15)
NOTRE DAME SHOT	
60% on FGs	62.3% (33-53), vs. Boston College (1/7/16)
65% on FGs	66.0% (35-53), vs. Boston College (2/21/15)
70% on 3FGs (min 10 att)	71.4% (15-21), at Florida State (1/18/17)
90% on FTs (min 10 att)	93.8% (15-16), vs. Syracuse (1/21/17)
NOTRE DAME	
Won 10 games in a row	Never
Won 15 games in a row	Never
Won 20 games in a row	Never
Lost 5 games in a row	7, (1/12/09 - 2/7/09)
Scored 100 points	Never
Scored 100 points on the road	Never
Scored 100 points at a neutral site	Never
Scored 100 points and lost	Never
Allowed 100 points	Never
Scored less than 50 points	47 vs. North Carolina (3/11/16)
Allowed less than 50 points	Never
Played an Overtime Game	at Pittsburgh (12/31/16), W, 78-77
Played in a Multi-Overtime Game	20T, vs. Georgia Tech (1/3/15)*
Won on a "last second" shot	at Pittsburgh (12/31/16), 2.5 Steve Vasturia 3FG
Had 5 double-figure scorers	vs. Duke (3/10/16)
	V.J. Beachem (19), Zach Auguste (19), Demetrius Jackson (13) Bonzie Colson (12), Steve Vasturia (12)
Had 6 double-figure scorers	vs. Boston College (2/21/15)
nad o double inguite scorers	Bonzie Colson 16, Demetrius Jackson 15, Zach Auguste 14,
	Jerian Grant 10, Steve Vasturia 10, V.J. Beachem 10
Had 7 double-figure scorers	Never
Had two double-figure rebounders	vs. Louisville (2/13/16)*
	Zach Auguste (12), Bonzie Colson (10)
Had two players with 10 or more assists	Never
Had two players with double-doubles	vs. North Carolina (2/6/16)* Zach Auguste (15 pts, 10 rbs), Bonzie Colson (19 pts, 10 rbs)
Had three players with double-doubles	Never
Had two 30-point scorers	Never
Had two 20-point scorers	vs. Louisville (1/4/17)
Had three 20-point scorers	Steve Vasturia (24), Matt Farrell (22) vs. Duke (1/16/16)
	Bonzie Colson (31), Demetrius Jackson (24), Steve Vasturia (22)
Made 10 or more three-point field goals	48.1% (13-27), vs. Wake Forest (2/7/17)*
Made 15 or more three-point field goals	71.4% (15-21) at Florida State (1/18/17)
Made 20 three-point field goals	Never
Made 10 three-point field goals in a half	Never
Committed 5 turnovers or less	2 vs. North Carolina (2/6/16)*
Committed 10 turnovers or less	7 turnovers vs. Wake Forest (2/7/17)*
Committed 25 turnovers	Never

Never

Forced 25 turnovers

7774 7706	, 011111
AN IRISH PLAYER HAD	
25+ points	Bonzie Colson (27) vs. Wake Forest (2/7/17)*
30+ points	V.J. Beachem (30) vs. Syracuse (1/21/17)*
35+ points	Never
40+ points	Never
50+ points	Never
15 or more rebounds	Bonzie Colson (16) vs. Wake Forest (2/7/17)*
20 rebounds	Zach Auguste (22) vs. Duke (3/10/16)
a double-double	vs. Wake Forest (2/7/17)*
	Bonzie Colson (27 points, 16 rebounds)
a triple-double	Never
20 points & 10 rebounds	vs. Wake Forest (2/7/17)*
	Bonzie Colson (27 points, 16 rebounds)
25+ points and 15+ rebounds	vs. Wake Forest (2/7/17)*
	Bonzie Colson (27 points, 16 rebounds)
20 points and 20 rebounds	Never
20 points and 10 assists	vs. North Carolina (3/14/15)
	Jerian Grant (24 pts, 10 assts)
10 assists	vs. North Carolina (3/14/15)
	Jerian Grant (10)
10 blocks	Never
10 steals	Never
Five three-point FGs	vs. Wake Forest (2/7/17)*
C. T. D. FILLS	V.J. Beachem (5-12)
Six Three-Point Field Goals	vs. Syracuse (1/21/17)*
2	V.J. Beachem (6-10)
3 consecutive 20-point games	at Georgia Tech (1/28/17), vs. Duke (1/30/17), at UNC (2/5/17)
	V.J. Beachem (23, 20, 20)
AN ODDOCING DI AVED HAD	
AN OPPOSING PLAYER HAD	
25+ points	Georgia Tech (1/28/17)
	Tadric Jackson (25)
30+ points	Clemson (2/8/16)
	Jaron Blossomgame (30)
35+ points	Never
40+ points	Never
50+ points	Never
15 rebounds	North Carolina (3/11/16)
	Isaiah Hicks (15)
20 rebounds	Never
a double-double	Wake Forest (2/7/17)*
s estate decida	John Collins (24 points, 14 rebounds)
a triple-double	Never
20 points & 10 rebounds	Wake Forest (2/7/17)*
20 mainte and 20 mahaum da	John Collins (24 points, 14 rebounds)
20 points and 20 rebounds	Never
10 assists	Pittsburgh (1/31/15)

Pittsburgh (1/31/15) James Robinson (10)

Florida State (1/18/17) Jonathan Isaac (7)

Never

Never

6 blocks

10 blocks

10 steals

^{* -} indicates Notre Dame home game;

NOTRE DAME HIGHS & LOWS UNDER MIKE BREY

NOTRE DAME - TEAM GAME HIGHS (1ST HALF)

Points	62 vs. Loyola-Chicago (11/22/00)
	62 vs. Georgia Southern (11/12/10)*
Field Goals Made	24 vs. IPFW (11/10/06)*
	24 vs. Syracuse (1/30/07)
Field Goals Attempted	43 vs. New Hampshire (11/16/01)*
	43 vs. Syracuse (1/30/07)
Field Goal Percentage	75.0% (18-24) vs. West Virginia (1/9/10)*
3 PT Field Goals Made	14 vs. South Dakota (12/2/08)*
3 PT Field Goals Attempted	23 vs. South Dakota (12/2/08)*
3 PT Field Goals Percentage	85.7% (6-7) vs. West Virginia (1/9/10)*
Free Throws Made	18 vs. Liberty (11/22/09)*
	18 vs. Maine (11/22/10)*
Free Throws Attempted	24 vs. Liberty (11/22/09)*
Free Throw Percentage	100.0% on 41 occasions
Total Rebounds	32 vs. Chicago State (11/17/10)*
Assists	19 vs. Canisius (12/19/00)*
Steals	12 vs. New Hampshire (11/16/01)*
Blocked Shots	13 vs. Belmont (11/17/02)*
Turnovers	14 on three occasions
Fouls	13 vs. St. John's (1/16/11)

NOTRE DAME - TEAM GAME HIGHS (2ND HALF)

NOTRE DAME - TEAM GAME HIGHS (ZND HALF)					
62 vs. North Carolina A&T (12/4/16)*					
68 vs. Georgetown (40T) (2/9/02)					
24 vs. Pittsburgh (1/4/06)					
24 vs. Army (11/24/13)*					
63 vs. Georgetown (40T) (2/9/02)					
75.0% on four occasions					
11 vs. St. John's (3/6/04)					
11 vs. North Carolina (11/26/08)					
24 vs. Pittsburgh (1/4/06)					
66.7% (9-12) at Florida State (1/18/17)					
27 vs. Seton Hall (2/18/06)					
32 vs. California (11/26/10)					
100.0% on 10 occasions					
34 vs. Seton Hall (1/8/01)					
19 vs. Army (11/24/13)*					
14 vs. New Hampshire (11/16/01)*					
6 on six occasions					
13 vs. Niagara (12/21/05)*					
13 vs. Marquette (1/12/08)					
26 vs. Pittsburgh (1/4/06)					

NOTRE DAME - TEAM GAME HIGHS (TOTAL)

	,
Points	116 vs. Georgetown (40T) (2/9/02)
Field Goals Made	42 vs. Canisius (12/19/00)*
Field Goals Attempted	94 vs. Georgetown (40T) (2/9/02)
Field Goal Percentage	66.7% (34-51) vs. Pittsburgh (1/30/02)*
3 PT Field Goals Made	20 vs. Villanova (2/28/11)*#
3 PT Field Goals Attempted	44 vs. Canisius (12/22/00)
3 PT Field Goals Percentage	72.7% (16-22) vs. Loyola Chicago (11/22/00)*#
Free Throws Made	34 vs. Cincinnati (1/15/08)*
Free Throws Attempted	49 vs. Louisville (50T) (2/9/13)*
Free Throw Percentage	100% (19-19) vs. Villanova (1/8/05)#*
Total Rebounds	64 vs. Georgetown (40T) (2/9/02)
Assists	32 vs. Canisius (12/19/00)*#
Steals	26 vs. New Hampshire (11/16/01)*#
Blocked Shots	19 vs. Belmont (12/17/02)*#
Turnovers	24 vs. Marquette (1/12/08)
Fouls	32 vs. Pittsburgh (1/4/06)
	32 vs. Louisville (50T) (2/9/13)*
Bench Points	45 vs. North Carolina A&T (12/4/16)*

- * Indicates game played at the Purcell Pavilion
- # Indicates school record

NOTRE DAME - TEAM GAME LOWS (1ST HALF)

Points	17 vs. Connecticut (3/3/10)* 17 vs. USF (3/8/12)
Field Goals Made	4 vs. St. John's (1/16/11)
	4 vs. Indiana (12/17/11)
Field Goals Attempted	14 vs. St. John's (1/16/11)
Field Goal Percentage	18.8% (6-32) vs. Connecticut (2/21/04)
3 PT Field Goals Made	0 eight occasions
3 PT Field Goals Attempted	2 vs. Northeastern (3/19/15)
3 PT Field Goals Percentage	0.0% on eight occasions
Free Throws Made	0 on 17 occasions
Free Throws Attempted	0 on 10 occasions
Free Throw Percentage	0.0% on 17 occasions
Total Rebounds	7 vs. North Carolina (3/27/16)
Assists	1 vs. Villanova (1/27/07)*
Steals	0 on 23 occasions
Blocked Shots	0 on 64 occasions
Turnovers	0 vs. Pittsburgh (1/9/16)*
	0 vs. DePaul (1/23/10)*
Fouls	0 vs. Samford (12/30/04)*

NOTRE DAME - TEAM GAME LOWS (2ND HALF)

	,
Points	18 vs. Pittsburgh (3/11/10)
Field Goals Made	5 vs. West Virginia (1/9/10)*
	5 vs. Pittsburgh (3/11/10)
Field Goals Attempted	13 vs. Pittsburgh (3/11/10)
Field Goal Percentage	21.4% (6-28) vs. Harvard (11/19/04)*
3 PT Field Goals Made	0 on nine occasions
3 PT Field Goals Attempted	2 vs. Rutgers (2/6/11)*
	2 vs. Duke (3/13/15)
3 PT Field Goals Percentage	0.0% on nine occasions
Free Throws Made	0 vs. Pittsburgh (1/12/04)
	0 vs. Indiana (11/24/08)
	0 vs. Old Dominion (3/18/10)
	0 vs. Indiana (12/19/15
Free Throws Attempted	0 vs. Indiana (11/24/08)
	0 vs. Old Dominion (3/18/10)
Free Throw Percentage	0.0% on five occasions
Total Rebounds	7 vs. Rutgers (3/1/03)
	7 vs. Northeastern (3/19/15)
Assists	0 vs. Harvard (11/19/04)
Steals	0 on 20 occasions
Blocked Shots	0 on 64 occasions
Turnovers	0 on three occasions
Fouls	3 on six occasions

NOTRE DAME - TEAM GAME LOWS (TOTAL)

NOTRE DAME - TEAM GAME LOWS (TOTAL)	
Points	41 vs. Washington State (3/22/08)
	41 vs. Georgetown (2/27/12)
Field Goals Made	13 on three occasions
Field Goals Attempted	34 vs. Pittsburgh (3/11/10)
Field Goal Percentage	24.5% (13-53) vs. Washington State (3/22/08)
3 PT Field Goals Made	1 on four occasions
3 PT Field Goals Attempted	6 vs. Northeastern (3/19/15)
3 PT Field Goals Percentage	5.0% (1-20) vs. California (11/26/10)
Free Throws Made	1 vs. Connecticut (2/28/09)
Free Throws Attempted	3 vs. Old Dominion (3/18/10)
Free Throw Percentage	20.0% (1-5) vs. Connecticut (2/28/09)
Total Rebounds	15 vs. North Carolina (3/27/16)
Assists	6 vs. Mississippi (3/18/01)
	6 vs. Gonzaga (11/30/11)
Steals	1 on seven occasions
Blocked Shots	0 on 14 occasions
Turnovers	2 vs. DePaul (1/23/10)* 2 vs. North Carolina (2/6/16)*
Fouls	6 on three occasions

OPPONENT HIGHS & LOWS UNDER MIKE BREY

OPPONENT - TEAM GAME HIGHS (1ST HALF)

,	,
Points	53, Arizona (3/27/03)
Field Goals Made	23, Arizona (3/27/03)
Field Goals Attempted	44, Georgetown (3/4/01)*
Field Goal Percentage	81.0% (17-21), Duke (2/7/15)
3 PT Field Goals Made	9, Syracuse (1/11/06)*
	9, Lehigh (11/27/06)*
3 PT Field Goals Attempted	19, Syracuse (1/11/06)*
3 PT Field Goal Percentage (min. 5 att.)	87.5% (7-8), Duke (2/7/15)
Free Throws Made	14, Sacred Heart (11/18/00)*
Free Throws Attempted	19, Sacred Heart (11/18/00)*
Free Throw Percentage	100.0%, on 54 occasions
Total Rebounds	33, Connecticut (2/21/04)
Assists	15, Seton Hall (2/11/10)
Steals	9, Miami (Fla.) (2/23/02)
	9, Marquette (1/12/08)
Blocked Shots	10, Connecticut (2/21/04)
Turnovers	16, Loyola (Chicago) (11/22/00)*
Fouls	16, on four occasions

OPPONENT - TEAM GAME HIGHS (2ND HALF)

Points	68, Georgetown (4 OT) (2/9/02)
Field Goals Made	21, Syracuse (2/24/08)*
Field Goals Attempted	49, Syracuse (2/24/08)*
Field Goal Percentage	76.2% (16-21), Virginia (2/22/14)
3 PT Field Goals Made	9, on three occasions
3 PT Field Goals Attempted	22, Tennessee Tech (12/17/00)*
3 PT Field Goal Percentage	100.0% on three occasions
Free Throws Made	24, Pittsburgh (2 OT) (1/4/06)
Free Throws Attempted	39, Pittsburgh (2 OT) (1/4/06)
Free Throw Percentage	100.0% on 24 occasions
Total Rebounds	38, Georgetown (4 OT) (2/9/02)
Assists	19, Pittsburgh (2 OT) (1/4/06)
Steals	9, on two occasions
Blocked Shots	11, Georgetown (4 OT) (2/9/02)
Turnovers	15, New Hampshire (11/16/01)*
Fouls	20, Seton Hall (2/18/06)
	20, Rutgers (2/6/11)

OPPONENT - TEAM GAME HIGHS (TOTAL)

Points	111, Georgetown (4 OT) (2/9/02)
Field Goals Made	41, Syracuse (3/4/03)*
Field Goals Attempted	82, Syracuse (2/24/08)*
Field Goal Percentage	63.6% (28-44), Virginia (2/22/14)
3 PT Field Goals Made	14, Texas (12/7/02)
	14, Lehigh (11/27/06)*
3 PT Field Goals Attempted	37, West Virginia (1/9/10)*
3 PT Field Goal Percentage	73.7% (14-19), Lehigh (11/27/06)*
Free Throws Made	35, Louisville (20T) (2/17/10)
Free Throws Attempted	48, Louisville (50T) (2/9/13)*
Free Throw Percentage (min. 8 att.)	100%, on eight occasions
Total Rebounds	59, Connecticut (2/21/04)
Assists	30, Pittsburgh (2 OT) (1/4/06)
Steals	13, Niagara (12/21/05)*
	13, North Carolina (2/8/14)*
Blocked Shots	19, Connecticut (OT) (2/21/06)
Turnovers	30, New Hampshire (11/16/01)*
Fouls	34, Louisville (50T) (2/9/13)*

OPPONENT - TEAM GAME LOWS (1ST HALF)

Points	5, California (11/26/10)
Field Goals Made	2, California (11/26/10)
Field Goals Attempted	18, Georgetown (2/27/10)
Field Goal Percentage	8.0% (2-25), California (11/26/10)
3 PT Field Goals Made	0, on 21 occasions
3 PT Field Goals Attempted	1, Marquette (3/14/13)
3 PT Field Goal Percentage	0.0%, on 21 occasions
Free Throws Made	0, on 41 occasions
Free Throws Attempted	0, on 21 occasions
Free Throw Percentage	0.0%, on 41 occasions
Total Rebounds	7, Georgetown (2/27/10)
	7, Maine (11/22/10)*
Assists	1, on four occasions
Steals	0, on 24 occasions
Blocked Shots	0, on 78 occasions
Turnovers	1, on 10 occasions
Fouls	1, on three occasions

OPPONENT - TEAM GAME LOWS (2ND HALF)

Points	8, Monmouth (11/16/07)
Field Goals Made	3, Monmouth (11/16/07)
Field Goals Attempted	16, Wake Forest (3/12/14)
Field Goal Percentage	13.0% (3-23), Monmouth (11/16/07)
3 PT Field Goals Made	0, on 21 occasions
3 PT Field Goals Attempted	2 on three occasions
3 PT Field Goal Percentage	0.0% on 20 occasions
Free Throws Made	0, on seven occasions
Free Throws Attempted	0, on two occasions
Free Throw Percentage	0.0%, on seven occasions
Total Rebounds	5, Boston College (2/21/15)
Assists	1 on five occasions
Steals	0, on 20 occasions
Blocked Shots	0, on 66 occasions
Turnovers	0, Monmouth (11/26/15)
	0, West Virginia (3/10/04)
	0, Pittsburgh (1/31/09)
Fouls	2, Boston College (1/7/16
	2. Connecticut (2/21/05)

OPPONENT - TEAM GAME LOWS (TOTAL)

Points	33, Monmouth (11/16/07)
Field Goals Made	12, Bucknell (11/22/02)*
Field Goals Attempted	35, Rutgers (3/1/03)
Field Goal Percentage	21.1% (12-57), Bucknell (11/22/02)*
3 PT Field Goals Made	0, Pittsburgh (2/18/13)
3 PT Field Goals Attempted	7, Seton Hall (2/5/03)
	7, Indiana (12/17/11)
3 PT Field Goal Percentage	0.0% (0-8), Pittsburgh (2/18/13)
Free Throws Made	0, Loyola Chicago (12/13/15)*
	0, Charleston Southern (11/26/04)*
Free Throws Attempted	0, Charleston Southern (11/26/04)*
Free Throw Percentage	0.0% (0-0), Loyola Chicago (12/13/15)*
	0.0% (0-0), Charleston Southern (11/26/04)*
Total Rebounds	17, Kennesaw State (12/19/12)*
Assists	4 on four occasions
Steals	0, Mikwaukee (11/17/15)*
	0, Binghamton (11/14/14)*
Blocked Shots	0, on 27 occasions
Turnovers	3 on four occasions
Fouls	7, Connecticut (1/24/09)*
	7, Connecticut (2/28/09)

^{* -} Indicates games played at Purcell Pavilion

NOTRE DAME HIGHS & LOWS IN AN ACC GAME

NOTRE DAME - TEAM GAME HIGHS (1ST HALF)

Points	45 vs. NC State (3/5/16)* 45 vs. Duke (1/16/16)
Field Goals Made	19 vs. Duke (1/16/16)
Field Goals Attempted	38 vs. Georgia Tech (1/11/14)
Field Goal Percentage	73.7% (14-19) vs. Pittsburgh (3/1/14)*
3 PT Field Goals Made	8 vs. Clemson (1/7/17)*
	8 vs. Miami (3/12/15)
3 PT Field Goals Attempted	18 vs. Clemson (1/7/17)*
3 PT Field Goals Percentage	77.8% (7-9) vs. Pittsburgh (3/1/14)*
Free Throws Made	12 vs. Wake Forest (2/17/15)*
	12 vs. North Carolina (2/6/16)*
Free Throws Attempted	14 vs. North Carolina (2/6/16)*
Free Throw Percentage	100.0% on 10 occasions
Total Rebounds	24 vs. Georgia Tech (1/13/16)*
	24 vs. Duke (1/4/14)*
Assists	13 vs. Clemson (3/7/15)*
Steals	7 vs. Syracuse (1/21/17)*
Blocked Shots	8 vs. Wake Forest (2/7/17)*
Turnovers	13 at Florida State (1/18/17)
	13 vs. Virginia (1/28/14)*
Fouls	12 vs. Duke (1/16/16)

NOTRE DAME - TEAM GAME HIGHS (2ND HALF)

54 vs. Clemson (2/8/16)
18 vs. Boston College (1/7/16)
18 vs. Boston College (2/21/15)
36 vs. Duke (1/16/16)
36 vs. North Carolina State (1/7/14)*
36 vs. Duke (2/7/15)
75.0% (18-24) vs. Boston College (2/21/15)
9 vs. Wake Forest (2/7/17)*
9 at Florida State (1/18/17)
17 vs. Virginia Tech (1/19/14)*
75.0% (9-12) at Florida State (1/18/17)
19 vs. North Carolina (2/6/16)*
24 vs. North Carolina (2/6/16)*
100.0% (15-15) vs. Wake Forest (2/17/15)*
100.0% (10-10) vs. Boston College (2/21/15)
24 vs. North Carolina State (1/7/14)*
24 vs. North Carolina (2/6/16)*
11 on four occasions
7 vs. Miami (2/19/14)
6 vs. Pittsburgh (1/9/16)*
9 vs. Miami (3/12/15)
16 vs. Maryland (1/15/14)

NOTRE DAME — TEAM GAME HIGHS (TOTAL)

NOTICE DAMLE TEAM GAME HIGHS (TOTA	IL/
Points	90 vs. North Carolina (3/14/15)
Field Goals Made	35 vs. Boston College (2/21/15)
Field Goals Attempted	70 vs. Georgia Tech (1/11/14
Field Goal Percentage	66.0% (35-53) vs. Boston College (2/21/15)
3 PT Field Goals Made	71.4% (15-21) at Florida State (1/18/17)
	15 (15-32) vs. Clemson (1/7/17)*
3 PT Field Goals Attempted	32 vs. Clemson (1/7/17)*
3 PT Field Goals Percentage	71.4% (15-21) at Florida State (1/18/17)
Free Throws Made	31 vs. North Carolina (2/6/16)*
Free Throws Attempted	38 vs. North Carolina (2/6/16)*
Free Throw Percentage	96.4% (27-28) vs. Wake Forest (2/17/15)*
Total Rebounds	43 on five occasions
Assists	20 vs. Syracuse (1/21/17)*
	20 vs. Clemson (3/7/15)*
Steals	12 vs. Wake Forest (2/17/15)*
Blocked Shots	12 vs. Wake Forest (2/7/17)*
Turnovers	20 vs. Virginia (1/28/14)*
Fouls	24 vs. Wake Forest (3/12/14)

NOTRE DAME - TEAM GAME LOWS (1ST HALF)

Points	18 vs. Syracuse (2/3/14)
Field Goals Made	5 vs. Syracuse (2/24/15)*
Field Goals Attempted	19 vs. Virginia (1/28/14)*
	19 vs. Pittsburgh (3/1/14)*
Field Goal Percentage	20.8% (5-24) vs. Syracuse (2/24/15)*
3 PT Field Goals Made	0 vs. North Carolina (2/6/16)*
3 PT Field Goals Attempted	4 on three occasions
3 PT Field Goals Percentage	9.1% (1-11) vs. NC State (1/25/15)
Free Throws Made	0 vs. Boston College (2/21/15)
Free Throws Attempted	2 on seven occasions
Free Throw Percentage	0.0% (0-2) vs. Boston College (2/21/15)
Total Rebounds	8 vs. Pittsburgh (1/9/16)*
	8 vs. Pittsburgh (3/1/14)*
Assists	2 vs. North Carolina (3/11/16)
Steals	0 on six occasions
Blocked Shots	0 on 13 occasions
Turnovers	0 vs. Pittsburgh (1/9/16)*
Fouls	3 vs. Miami (1/17/15)*
	3 vs. Boston College (2/4/15)*

NOTRE DAME - TEAM GAME LOWS (2ND HALF)

Points	19 vs. Virginia (2/22/14)
Field Goals Made	6 vs. Miami (3/12/15)
Field Goals Attempted	15 vs. Virginia (2/22/14)
Field Goal Percentage	26.9 (7-26) vs. North Carolina (3/11/16)
3 PT Field Goals Made	0 on three occasions
3 PT Field Goals Attempted	2 vs. Duke (3/13/15)
3 PT Field Goals Percentage	0.0% on three occasions
Free Throws Made	1 vs. Clemson (1/7/17)*
	1 vs. Miami (2/19/14)
	1 vs. Virginia (2/22/14)
Free Throws Attempted	2 vs. Clemson (1/7/17)*
	2 vs. Miami (2/19/14)
Free Throw Percentage	20.0% (1-5) vs. Virginia (2/22/14)
Total Rebounds	9 vs. Georgia Tech (20T) (1/3/15)*
Assists	3 vs. Virginia (1/24/17)*
	3 vs. Miami (3/12/15)
Steals	0 on four occasions
Blocked Shots	0 on 17 occasions
Turnovers	1 on four occasions
Fouls	4 at Miami (1/12/17)
	4 vs. Boston College (2/4/15)*

NOTRE DAME — TEAM GAME LOWS (TOTAL)

Points	49 vs. Virginia (2/22/14)*
Field Goals Made	15 vs. North Carolina (3/11/16)
Field Goals Attempted	42 vs. Pittsburgh (3/1/14)*
Field Goal Percentage	30.0% (15-50) vs. North Carolina (3/11/16)
3 PT Field Goals Made	2 on four occasions
3 PT Field Goals Attempted	8 vs. Duke (3/13/15)
3 PT Field Goals Percentage	12.5% (2-16) vs. Wake Forest (1/25/14)
Free Throws Made	2 vs. Virginia (2/22/14)
Free Throws Attempted	6 vs. Miami (2/19/14)
Free Throw Percentage	28.6% (2-7) vs. Virginia (2/22/14)
Total Rebounds	22 vs. Virginia (1/24/17)*
	22 vs. Pittsburgh (3/1/14)*
Assists	8 four times, most recent
	8 vs. North Carolina (3/11/16)
Steals	1 vs. Virginia (2/22/14)
Blocked Shots	0 on four occasions
Turnovers	2 vs. North Carolina (2/6/16)*
Fouls	7 vs. Boston College (2/4/15)*

^{* -} Indicates games played at Purcell Pavilion

OPPONENT HIGHS & LOWS IN AN ACC GAME

OPPONENT - TEAM GAME HIGHS (1ST HALF)

Points	50, Duke (1/16/16)
	50, Duke (2/7/15)
Field Goals Made	18, NC State (1/25/15)
Field Goals Attempted	38, Florida State (12/13/14)*
Field Goal Percentage	81.0% (17-21), Duke (2/7/15)
3 PT Field Goals Made	8, Duke (1/4/14)*
3 PT Field Goals Attempted	19, Pittsburgh (12/31/16)
3 PT Field Goal Percentage (min. 5 att.)	87.5% (7-8), Duke (2/7/15)
Free Throws Made	9 on five occasions
Free Throws Attempted	14. Duke (1/16/16)
Free Throw Percentage	100.0% on eight occasions
Total Rebounds	24, North Carolina (2/5/17)
	24, Wake Forest (2/24/16)
Assists	13, North Carolina (2/5/17)
	13, NC State (1/25/15)
Steals	8, Virginia (1/28/14)*
Blocked Shots	7, Miami (1/12/17)
Turnovers	15, Florida State (1/18/17)
Fouls	10, Virginia Tech (1/19/14)*
	10. Syracuse (2/24/15)*

OPPONENT - TEAM GAME HIGHS (2ND HALF)

OTT ONLINE TEAM GAME HIGHS (ZND HA	ill)							
Points	54, Clemson (2/8/16)							
Field Goals Made	20, Clemson (2/8/16)							
Field Goals Attempted	44, Clemson(2/11/14)*							
Field Goal Percentage	76.2% (16-21), Virginia (2/22/14)							
3 PT Field Goals Made	6, Boston College (1/7/16)							
	6, North Carolina (3/14/15)							
3 PT Field Goals Attempted	18, Clemson (2/11/14)*							
3 PT Field Goal Percentage	80.0% (4-5), Wake Forest (3/12/14)							
Free Throws Made	20, Duke (1/30/17)*							
Free Throws Attempted	25, Wake Forest (3/12/14)							
Free Throw Percentage	100.0% (6-6), Boston College (1/7/16)							
	100.0% (10-10), Miami (2/19/14)							
Total Rebounds	28, Miami (1/12/17)							
	28, Duke (2/7/15)							
Assists	12, North Carolina (3/11/16)							
	12, Pittsburgh (1/31/15)							
Steals	8, North Carolina (2/8/14)*							
Blocked Shots	7, Florida State (1/18/17)							
Turnovers	10, Wake Forest (3/12/14)							
Fouls	18, Duke (1/30/17)*							

OPPONENT - TEAM GAME HIGHS (TOTAL)

	•
Points	90, Duke (2/7/15)
Field Goals Made	35, North Carolina (3/14/15)
Field Goals Attempted	73, Georgia Tech (20T) (1/3/15)*
Field Goal Percentage	63.6% (28-44), Virginia (2/22/14)
3 PT Field Goals Made	12, Pittsburgh (12/31/16)
	12, Duke (1/4/14)*
3 PT Field Goals Attempted	31, Pittsburgh (12/31/16)
3 PT Field Goal Percentage	70.0% (7-10), Wake Forest (3/12/14)
Free Throws Made	25,North Carolina State (1/7/14)*
Free Throws Attempted	32, North Carolina State (1/7/14)*
	32, Wake Forest (3/12/14)
Free Throw Percentage (min 10 att)	100.0% (12-12), Boston College (1/7/16)
Total Rebounds	49, North Carolina (3/11/16)
Assists	24, Pittsburgh (1/31/15)
Steals	13, North Carolina (2/8/14)
Blocked Shots	12, Miami (1/12/17)
Turnovers	17, Virginia Tech (1/19/14)*
Fouls	27, Duke (1/30/17)*

^{* -} Indicates games played at Purcell Pavilion

OPPONENT – TEAM GAME LOWS (1ST HALF)

Points	24, Boston College (1/7/16)
	24, Virginia Tech (1/19/14)*
	24, Virginia (1/10/15)*
Field Goals Made	8, Boston College (1/7/16)
Field Goals Attempted	21, Miami (2/19/14)
	21, Duke (2/7/15)
Field Goal Percentage	25% (9-36), Georgia Tech (1/13/16)*
3 PT Field Goals Made	1 on 10 occasions
3 PT Field Goals Attempted	5, Boston College (1/7/16)*
3 PT Field Goal Percentage	10.0% (1-10), Miami (3/12/15)
Free Throws Made	0 on seven occasions
Free Throws Attempted	0, three times, most recent
	0, Virginia (1/14/17)*
Free Throw Percentage	0.0% on six occasions
Total Rebounds	9, Virginia (1/28/14)*
Assists	1, on three occasions
Steals	0 on five occasions
Blocked Shots	0 on 10 occasions
Turnovers	1, Georgia Tech (2/26/14)*
Fouls	2, Boston College (2/4/15)*

OPPONENT - TEAM GAME LOWS (2ND HALF)

Points	20, Boston College (1/23/16)*
Field Goals Made	6, Georgia Tech (1/14/15)
	6, Boston College (1/23/16)*
Field Goals Attempted	16, Wake Forest (3/12/14)
Field Goal Percentage	20.0% (6-30), Boston College (1/23/16)*
3 PT Field Goals Made	0, North Carolina (3/3/14)
3 PT Field Goals Attempted	2, North Carolina (3/3/14)
	2, Pittsburgh (1/31/15)
3 PT Field Goal Percentage min 5 att	16.7% (1-6), Clemson (1/7/17)*
Free Throws Made	1, Boston College (2/4/15)*
Free Throws Attempted	2, Boston College (2/4/15)*
Free Throw Percentage	30.8% (4–13), North Carolina (3/3/14)
Total Rebounds	5, Boston College (2/21/15)
Assists	3, Duke (1/30/17)*
	3, Duke (1/4/14)*
Steals	0 on six occasions
Blocked Shots	0 on 12 occasions
Turnovers	2 on four occasions
Fouls	2, Boston College (1/7/16)

OPPONENT - TEAM GAME LOWS (TOTAL)

Points	49, Boston College (1/23/16)*
Field Goals Made	16, Boston College (1/23/16)*
Field Goals Attempted	41, Wake Forest (3/12/14)
Field Goal Percentage	28.6% (16-56), Boston College (1/23/16)*
3 PT Field Goals Made	3 on three occasions
3 PT Field Goals Attempted	8, Pittsburgh (1/31/15)
3 PT Field Goal Percentage	17.6% (3-17), Duke (3/13/15)
Free Throws Made	3, Boston College (2/4/15)*
Free Throws Attempted	5, Clemson (2/10/15)
Free Throw Percentage	45.5% (10-22), North Carolina (3/3/14)
	45.5% (5-11), Virginia Tech (1/22/15)
Total Rebounds	20, Boston College (2/21/15)
Assists	5, Miami (3/12/15)
Steals	1 on three occasions
Blocked Shots	0, Miami (3/12/15)
Turnovers	6, Duke (1/4/14)*
	6, Georgia Tech (2/26/14)*
	6, Miami (3/3/16)*
Fouls	10, Miami (2/19/14)

NOTRE DAME BROADCAST ROSTER



REX PFLUEGER

SO | G | 6-6 | 200

DANA POINT, CA



AUSTIN TORRES
SO | F | 6-7 | 241
GRANGER, IN



T.J. GIBBS FR | G | 6-3 | 200 SCOTCH PLAINS, NJ




V.J. BEACHEM SR|F|6-8|201 FORT WAYNE, IN




4 MATT RYAN
SO | F | 6-7 | 228
CORTLANDT MANOR, NY



JR | G | 6-1 | 178 BRIDGEWATER, NJ



12 ELIJAH BURNS 50 | F | 6-8 | 235 TROY, NY



NIKOLA DJOGO FR | G | 6-7 | 203 HAMILTON, ONTARIO



21 MATT GREGORY

JR | F | 6-8 | 201

AVON, IN



23 MARTINAS GEBEN
JR | F | 6-10 | 255
VILNIUS, LITHUANIA



32 STEVE VASTURIA SR | G | 6-6 | 212 MEDFORD, NJ



33 JOHN MOONEY FR | F | 6-9 | 245 ORLANDO, FL



34 PATRICK MAZZA GR|F|6-10|255 GLEN ELLYN, IL



35 BONZIE COLSON
JR | F | 6-5 | 225
NEW BEDFORD, MA



MIKE BREY
HEAD COACH



ROD BALANIS
ASSOCIATE HEAD COACH



RYAN AYERS
ASSISTANT COACH



RYAN HUMPHREY
ASSISTANT COACH



ERIC ATKINS
VIDEO COORDINATOR



HAROLD SWANAGAN
DIRECTOR OF OPERATIONS

2016-17 Notre Dame Men's Basketball Notre Dame Combined Team Statistics (as of Feb 07, 2017) All games

RECORD:	OVERALL	HOME	AWAY	NEUTRAL
ALL GAMES	18-7	13-2	3-3	2-2
CONFERENCE	7-5	4-2	3-3	0-0
NON-CONFERENCE	11-2	9-0	0-0	2-2

					Total		3-Poir	nt	F-Thro	W		Rebounds										
##	Player	gp-gs	min	avg	fg-fga	fg%	3fg-fga	3fg%	ft-fta	ft%	off	def	tot	avg	pf	dq	а	to	blk	stl	pts	avg
35	Colson,Bonzie	25-25	782	31.3	147-294	.500	13-39	.333	95-118	.805	77	192	269	10.8	56	0	45	34	39	27	402	16.1
03	Beachem,VJ	25-25	839	33.6	135-305	.443	60-158	.380	49-59	.831	13	79	92	3.7	28	0	24	29	28	24	379	15.2
05	Farrell,Matt	25-25	846	33.8	123-269	.457	55-124	.444	52-63	.825	7	46	53	2.1	51	0	136	65	4	33	353	14.1
32	Vasturia,Steve	25-25	849	34.0	119-265	.449	46-114	.404	67-74	.905	16	74	90	3.6	53	1	82	43	3	29	351	14.0
02	Gibbs,TJ	25-0	373	14.9	41-97	.423	16-41	.390	34-43	.791	7	26	33	1.3	36	0	49	20	1	16	132	5.3
00	Pflueger,Rex	24-1	478	19.9	41-92	.446	20-50	.400	10-14	.714	11	43	54	2.3	39	0	41	13	12	24	112	4.7
04	Ryan,Matt	25-0	196	7.8	31-72	.431	27-62	.435	3-4	.750	6	19	25	1.0	22	0	10	12	1	4	92	3.7
23	Geben, Martinas	25-23	362	14.5	35-57	.614	0-0	.000	20-26	.769	33	67	100	4.0	55	3	22	15	9	8	90	3.6
01	Torres, Austin	25-1	204	8.2	19-32	.594	0-0	.000	4-14	.286	18	24	42	1.7	35	0	6	5	7	8	42	1.7
33	Mooney, John	11-0	45	4.1	5-8	.625	2-4	.500	2-2	1.000	6	13	19	1.7	5	0	2	1	1	1	14	1.3
12	Burns,Elijah	10-0	43	4.3	1-4	.250	0-1	.000	7-8	.875	5	5	10	1.0	5	0	0	2	1	1	9	0.9
34	Mazza,Patrick	3-0	3	1.0	0-0	.000	0-0	.000	0-0	.000	0	0	0	0.0	0	0	0	0	0	0	0	0.0
21	Gregory,Matt	4-0	5	1.3	0-4	.000	0-4	.000	0-0	.000	0	0	0	0.0	0	0	0	0	0	0	0	0.0
	Team										41	32	73		2			5				
	Total	25	5025		697-1499	.465	239-597	.400	343-425	.807	240	620	860	34.4	387	4	417	244	106	175	1976	79.0
	Opponents	25	5025		622-1486	.419	181-536	.338	305-405	.753	290	600	890	35.6	403	-	333	318	107	132	1730	69.2

Date

Opponent

TEAM STATISTICS	ND	OPP
SCORING	1976	1730
Points per game	79.0	69.2
Scoring margin	+9.8	-
FIELD GOALS-ATT	697-1499	622-1486
Field goal pct	.465	.419
3 POINT FG-ATT	239-597	181-536
3-point FG pct	.400	.338
3-pt FG made per game	9.6	7.2
FREE THROWS-ATT	343-425	305-405
Free throw pct	.807	.753
F-Throws made per game	13.7	12.2
REBOUNDS	860	890
Rebounds per game	34.4	35.6
Rebounding margin	-1.2	-
ASSISTS	417	333
Assists per game	16.7	13.3
TURNOVERS	244	318
Turnovers per game	9.8	12.7
Turnover margin	+3.0	-
Assist/turnover ratio	1.7	1.0
STEALS	175	132
Steals per game	7.0	5.3
BLOCKS	106	107
Blocks per game	4.2	4.3
ATTENDANCE	121257	111196
Home games-Avg/Game	15-8084	6-10643
Neutral site-Avg/Game	-	4-11835

_		- при попи			- 1111
	11/12/16	BRYANT	W	89-64	7062
	11/16/16	SEATTLE	W	92-49	6598
	11/18/16	LOYOLA	W	83-48	8894
	11/21/16	vs Colorado	W	89-83	6780
	11/22/16	vs Northwestern	W	70-66	5711
	11/26/16	CHICAGO STATE	W	91-60	6804
	11/29/16	IOWA	W	92-78	7660
	12/04/16	NORTH CAROLINA A&T	W	107-53	7801
	12/06/16	FORT WAYNE	W	87-72	7204
	12/10/16	vs Villanova	L	66-74	16165
	12/17/16	vs Purdue	L	81-86	18684
	12/19/16	COLGATE	W	77-62	6817
	12/28/16	SAINT PETER'S	W	63-55	8550
*	12/31/16	at Pitt	Wot	78-77	10131
*	1/4/17	LOUISVILLE	W	77-70	8420
*	1/7/17	CLEMSON	W	75-70	9149
*	1/12/17	at Miami	W	67-62	7972
*	1/14/17	at Virginia Tech	W	76-71	9567
*	01/18/17	at Florida State	L	80-83	10535
*	1/21/17	SYRACUSE	W	84-66	9149
*	1/24/17	VIRGINIA	L	54-71	9149
*	1/28/17	at Georgia Tech	L	60-62	8600
*	1/30/17	DUKE	L	74-84	9149
*	2/5/17	at North Carolina	L	76-83	17051
*	2/7/17	WAKE FOREST	W	88-81	8851

Score

Att.

^{* -} Conference game

Score by Periods
 1st
 2nd
 OT
 Totals

 Notre Dame
 968
 998
 10
 1976

 Opponents
 813
 908
 9
 1730

2016-17 Notre Dame Men's Basketball Notre Dame Combined Team Statistics (as of Feb 07, 2017) Conference games

RECORD:	OVERALL	HOME	AWAY	NEUTRAL
ALL GAMES	7-5	4-2	3-3	0-0
CONFERENCE	7-5	4-2	3-3	0-0
NON-CONFERENCE	0-0	0-0	0-0	0-0

					Total		3-Poir	nt	F-Thro	w		Rebou	ınds									
##	Player	gp-gs	min	avg	fg-fga	fg%	3fg-fga	3fg%	ft-fta	ft%	off	def	tot	avg	pf	dq	а	to	blk	stl	pts	avg
35	Bonzie Colson	12-12	393	32.8	70-139	.504	5-13	.385	46-64	.719	37	99	136	11.3	31	0	19	16	21	10	191	15.9
05	Matt Farrell	12-12	442	36.8	63-139	.453	32-63	.508	24-34	.706	4	21	25	2.1	26	0	61	37	1	17	182	15.2
03	VJ Beachem	12-12	415	34.6	66-145	.455	29-75	.387	15-18	.833	7	28	35	2.9	15	0	7	10	16	11	176	14.7
32	Steve Vasturia	12-12	437	36.4	55-134	.410	21-58	.362	33-37	.892	6	41	47	3.9	28	0	41	25	3	13	164	13.7
02	TJ Gibbs	12-0	188	15.7	19-48	.396	6-16	.375	19-23	.826	3	10	13	1.1	22	0	15	11	0	7	63	5.3
00	Rex Pflueger	12-1	250	20.8	17-44	.386	11-29	.379	5-7	.714	4	22	26	2.2	25	0	20	11	5	13	50	4.2
23	Martinas Geben	12-10	158	13.2	11-20	.550	0-0	.000	11-12	.917	10	23	33	2.8	22	1	10	7	0	2	33	2.8
01	Austin Torres	12-1	91	7.6	10-16	.625	0-0	.000	2-8	.250	11	12	23	1.9	15	0	0	2	4	3	22	1.8
04	Matt Ryan	12-0	43	3.6	3-14	.214	2-11	.182	0-0	.000	1	3	4	0.3	4	0	1	1	0	0	8	0.7
12	Elijah Burns	3-0	4	1.3	0-0	.000	0-0	.000	0-0	.000	0	0	0	0.0	0	0	0	0	0	0	0	0.0
33	John Mooney	3-0	4	1.3	0-1	.000	0-0	.000	0-0	.000	0	0	0	0.0	0	0	0	1	0	0	0	0.0
	Team										23	15	38		2			3				
	Total	12	2425		314-700	.449	106-265	.400	155-203	.764	106	274	380	31.7	190	1	174	124	50	76	889	74.1
	Opponents	12	2425		322-721	.447	82-233	.352	154-214	.720	152	302	454	37.8	200	-	170	146	66	73	880	73.3

TEAM STATISTICS	ND	OPP
SCORING	889	880
Points per game	74.1	73.3
Scoring margin	+0.8	-
FIELD GOALS-ATT	314-700	322-721
Field goal pct	.449	.447
3 POINT FG-ATT	106-265	82-233
3-point FG pct	.400	.352
3-pt FG made per game	8.8	6.8
FREE THROWS-ATT	155-203	154-214
Free throw pct	.764	.720
F-Throws made per game	12.9	12.8
REBOUNDS	380	454
Rebounds per game	31.7	37.8
Rebounding margin	-6.2	-
ASSISTS	174	170
Assists per game	14.5	14.2
TURNOVERS	124	146
Turnovers per game	10.3	12.2
Turnover margin	+1.8	-
Assist/turnover ratio	1.4	1.2
STEALS	76	73
Steals per game	6.3	6.1
BLOCKS	50	66
Blocks per game	4.2	5.5
ATTENDANCE	53867	63856
Home games-Avg/Game	6-8978	6-10643
Neutral site-Avg/Game	-	0-0

Score by Periods	1st	2nd	OT	Totals
Notre Dame	402	477	10	889
Opponents	425	446	9	880

	Date	Opponent		Score	Att.
*	12/31/16	at Pitt	Wot	78-77	10131
*	1/4/17	LOUISVILLE	W	77-70	8420
*	1/7/17	CLEMSON	W	75-70	9149
*	1/12/17	at Miami	W	67-62	7972
*	1/14/17	at Virginia Tech	W	76-71	9567
*	01/18/17	at Florida State	L	80-83	10535
*	1/21/17	SYRACUSE	W	84-66	9149
*	1/24/17	VIRGINIA	L	54-71	9149
*	1/28/17	at Georgia Tech	L	60-62	8600
*	1/30/17	DUKE	L	74-84	9149
*	2/5/17	at North Carolina	L	76-83	17051
*	2/7/17	WAKE FOREST	W	88-81	8851

^{* -} Conference game

2016-17 Notre Dame Men's Basketball Notre Dame Combined Team Statistics (as of Feb 07, 2017)

LAST FIVE GAMES

RECORD:	OVERALL	HOME	AWAY	NEUTRAL
ALL GAMES	1-4	1-2	0-2	0-0
CONFERENCE	1-4	1-2	0-2	0-0
NON-CONFERENCE	0-0	0-0	0-0	0-0

					Total		3-Poi	nt	F-Thre	w		Rebou	ınds									
##	Player	gp-gs	min	avg	fg-fga	fg%	3fg-fga	3fg%	ft-fta	ft%	off	def	tot	avg	pf	dq	а	to	blk	stl	pts	avg
35	Bonzie Colson	5-5	166	33.2	37-60	.617	3-7	.429	17-28	.607	10	41	51	10.2	16	0	7	7	14	4	94	18.8
03	VJ Beachem	5-5	172	34.4	31-66	.470	12-36	.333	11-11	1.000	2	9	11	2.2	6	0	0	4	10	5	85	17.0
05	Matt Farrell	5-5	184	36.8	24-52	.462	13-26	.500	7-11	.636	1	8	9	1.8	9	0	22	13	0	7	68	13.6
32	Steve Vasturia	5-5	185	37.0	14-44	.318	6-23	.261	18-21	.857	3	17	20	4.0	12	0	18	10	1	3	52	10.4
02	TJ Gibbs	5-0	87	17.4	5-19	.263	2-6	.333	14-15	.933	2	1	3	0.6	11	0	7	3	0	3	26	5.2
00	Rex Pflueger	5-1	100	20.0	7-19	.368	3-9	.333	2-3	.667	1	12	13	2.6	10	0	7	4	4	4	19	3.8
23	Martinas Geben	5-3	42	8.4	1-6	.167	0-0	.000	2-2	1.000	2	4	6	1.2	10	0	4	2	0	1	4	0.8
01	Austin Torres	5-1	39	7.8	1-5	.200	0-0	.000	0-6	.000	5	4	9	1.8	3	0	0	0	0	0	2	0.4
04	Matt Ryan	5-0	17	3.4	1-4	.250	0-2	.000	0-0	.000	0	0	0	0.0	2	0	0	1	0	0	2	0.4
33	John Mooney	3-0	4	1.3	0-1	.000	0-0	.000	0-0	.000	0	0	0	0.0	0	0	0	1	0	0	0	0.0
12	Elijah Burns	3-0	4	1.3	0-0	.000	0-0	.000	0-0	.000	0	0	0	0.0	0	0	0	0	0	0	0	0.0
	Team										7	8	15		1							
	Total	5	1000		121-276	.438	39-109	.358	71-97	.732	33	104	137	27.4	80	0	65	45	29	27	352	70.4
	Opponents	5	1000		137-293	.468	32-85	.376	75-99	.758	65	135	200	40.0	93	-	82	61	20	29	381	76.2

TEAM STATISTICS	ND	OPP
SCORING	352	381
Points per game	70.4	76.2
Scoring margin	-5.8	-
FIELD GOALS-ATT	121-276	137-293
Field goal pct	.438	.468
3 POINT FG-ATT	39-109	32-85
3-point FG pct	.358	.376
3-pt FG made per game	7.8	6.4
FREE THROWS-ATT	71-97	75-99
Free throw pct	.732	.758
F-Throws made per game	14.2	15.0
REBOUNDS	137	200
Rebounds per game	27.4	40.0
Rebounding margin	-12.6	-
ASSISTS	65	82
Assists per game	13.0	16.4
TURNOVERS	45	61
Turnovers per game	9.0	12.2
Turnover margin	+3.2	-
Assist/turnover ratio	1.4	1.3
STEALS	27	29
Steals per game	5.4	5.8
BLOCKS	29	20
Blocks per game	5.8	4.0
ATTENDANCE	27149	25651
Home games-Avg/Game	3-9050	2-12826
Neutral site-Avg/Game	-	0-0

Score by Periods	1st	2nd	Totals
Notre Dame	152	200	352
Opponents	182	199	381

	Date	Opponent		Score	Att.
*	1/24/17	VIRGINIA	L	54-71	9149
*	1/28/17	at Georgia Tech	L	60-62	8600
*	1/30/17	DUKE	L	74-84	9149
*	2/5/17	at North Carolina	L	76-83	17051
*	2/7/17	WAKE FOREST	W	88-81	8851

^{* -} Conference game

2016-17 Notre Dame Men's Basketball Notre Dame Team Game-by-Game Comparison (as of Feb 07, 2017) All games

Opponent	1st	2nd	Score	Mar	Total FG	FG Pct	3-Pointers	3FG Pct	Free Throws	FT Pct	Rebounds		Assist	T/Over	Block	Steal	Fouls
BRYANT	43/31	46/33	89-64	+25	30-61/24-59	.492/.407	3-16/5-21	.188/.238	26-29/11-17	.897/.647	34/37		15/15	3/13	6/2	9/2	16/24
SEATTLE	56/25	36/24	92-49	+43	32-65/16-55	.492/.291	15-34/9-30	.441/.300	13-16/8-11	.813/.727	40/33	<u>_</u>	23/10	8/21	3/2	12/2	15/15
LOYOLA	38/24	45/24	83-48	+35	34-70/16-54	.486/.296	10-25/7-18	.400/.389	5-8/9-12	.625/.750	46/31	+15	23/10	9/18	2/8	13/5	13/7
Colorado	50/35	39/48	89-83	9	28-66/29-69	.424/.420	6-17/7-22	.353/.318	27-29/18-19	.931/.947	41/38	ర్ష	11/15	8/10	2/3	7/1	23/20
Northwestern	40/34	30/32	99-02	+4	22-53/24-54	.415/.444	8-18/11-19	.444/.579	18-24/7-8	.750/.875	27/37	(10)	13/15	6/15	1/6	6/2	11/17
CHICAGO STATE	50/31	41/29	91-60	+31	34-66/22-57	.515/.386	17-37/9-26	.459/.346	6-9/7-16	.667/.438	43/30	+13	26/10	11/15	2/0	9/2	17/12
IOWA	41/39	51/39	92-78	+14	26-55/27-71	.473/.380	10-23/12-35	.435/.343	30-33/12-16	.909/.750	45/32	+13	11/22	14/6	6/2	4/8	17/23
NORTH CAROLINA A&T	45/29	_	107-53	+54	37-66/19-63	.561/.302	19-35/7-32	.543/.219	14-14/8-10	1000/.800	44/31	+13	29/7	8/13	5/1	9/8	12/14
FORT WAYNE	41/23	7	87-72	+15	28-67/28-61	.418/.459	11-35/8-23	.314/.348	20-23/8-8	.870/1000	37/38	£	20/11	6/15	3/4	9/2	9/20
Villanova	41/36		66-74	(8)	27-58/25-50	.466/.500	6-22/4-16	.273/.250	6-6/20-22	1000/.909	25/33	8	16/10	9/10	1/4	2//2	17/10
Purdue	52/38	29/48	81-86	(2)	33-67/30-66	.493/.455	8-20/7-18	.400/.389	7-8/19-23	.875/.826	30/40	(10)	18/19	10/9	3/2	4/4	21/13
COLGATE	36/20	41/42	77-62	+15	28-56/20-50	.500/.400	14-31/6-19	.452/.316	7-10/16-18	.700/.889	31/28	ర్ష	23/9	14/18	7/3	12/6	14/16
SAINT PETER'S	33/23	30/32	63-55	8	24-49/20-56	.490/.357	6-19/7-24	.316/.292	9-13/8-11	.692/.727	37/28	တ္	15/10	14/9	6/2	2/8	12/12
Pit	34/36		78-77	+	31-69/27-72	.449/.375	9-27/12-31	.333/.387	7-10/11-14	.700/.786	39/45	9	18/18	6/6	3/3	9/2	14/13
LOUISVILLE	42/37	٠,	77-70		25-57/25-64	.439/.391	5-12/7-27	.417/.259	22-25/13-18	.880/.722	38/35	ర్ష	6/14	12/11	2/1	2/8	17/21
CLEMSON	33/40	•	75-70	+2	28-60/28-57	.467/.491	15-32/7-18	.469/.389	4-6/7-8	.667/.875	29/33	(4)	18/14	10/12	2/5	9/9	13/9
Miami	28/28	• •	67-62	+2	25-67/24-63	.373/.381	5-20/6-18	.250/.333	12-14/8-14	.857/.571	38/47	6)	15/7	6/13	1/12	9/3	11/12
Virginia Tech	39/31		76-71	+2	28-54/28-57	.519/.491	7-18/5-18	.389/.278	13-20/10-18	.650/.556	31/32	£	14/12	13/13	4/4	8/4	16/18
Florida State	33/39	•	80-83	(3)	27-58/30-60	.466/.500	15-21/7-17	.714/.412	11-15/16-23	.733/.696	29/34	(2)	18/15	18/16	2/11	8/9	21/18
SYRACUSE	41/32	7	84-66	+18	29-59/23-55	.492/.418	11-26/6-19	.423/.316	15-16/14-20	.938/.700	39/28	+	20/8	11/11	2/4	9/10	18/16
VIRGINIA	26/27	28/44	54-71	(17)	20-48/25-54	.417/.463	3-18/9-19	.167/.474	11-17/12-14	.647/.857	22/38	(16)	9/13	10/11	6/1	2/9	10/17
- Georgia Tech	31/35	29/27	60-62	(2)	23-57/26-54	.404/.481	7-17/4-16	.412/.250	7-11/6-12	.636/.500	29/37	8	13/18	11/15	1/7	8/8	12/9
DUKE	25/37	49/47	74-84	(10)	24-56/28-54	.429/.519	7-21/5-12	.333/.417	19-28/23-24	.679/.958	26/38	(12)	12/11	8/15	4/3	6/4	21/27
North Carolina	34/42	42/41	76-83	(-)	25-56/30-61	.446/.492	9-26/6-17	.346/.353	17-20/17-28	.850/.607	25/44	(19)	14/23	9/11	9/9	1/7	21/22
WAKE FOREST	36/41	52/40	88-81		29-59/28-70	.492/.400	13-27/8-21	.481/.381	17-21/17-21	.810/.810	35/43	(8)	17/17	6//	12/3	6/3	16/18

Note: Game totals are displayed in the format TEAM/OPPONENT for each category

Official Basketball Box Score -- Game Totals -- Final Statistics Notre Dame vs Florida State 01/18/17 7:00 pm at the Tucker Center - Tallahassee, Florida

Notre Dame 80 ● 16-3, 5-1 ACC

		Total	. 3-Ptr		Rel	ooun	ds							
##	Player	FG-FGA	FG-FGA	FT-FTA	Off	Def	Tot	PF	TP	Α	TO	Blk	Stl	Min
03	Beachem, VJ f	5-11	4-5	0-0	1	3	4	2	14	2	3	0	0	31
23	Geben, Martinas f	1-1	0-0	2-2	0	2	2	0	4	2	0	0	0	15
35	Colson, Bonzie f	3-8	0-0	3-5	2	6	8	3	9	2	1	0	1	34
05	Farrell, Matt g	6-13	3-4	2-2	0	0	0	2	17	7	6	0	1	37
32	Vasturia, Steve g	6-15	4-6	2-2	0	3	3	2	18	1	4	1	1	33
00	Pflueger, Rex	1-4	1-3	0-0	1	1	2	3	3	3	1	0	2	10
01	Torres, Austin	0-0	0-0	0-0	0	3	3	4	0	0	0	1	0	13
02	Gibbs, TJ	4-5	2-2	2-4	0	1	1	3	12	1	2	0	1	25
04	Ryan, Matt	1-1	1-1	0-0	0	0	0	1	3	0	0	0	0	2
	Team				4	2	6	1			1			
	Totals	27-58	15-21	11-15	8	21	29	21	80	18	18	2	6	200

FG % 1st Half: 12-26 46.2% 2nd half: 15-32 46.9% Game: 27-58 46.6% 3FG % 1st Half: 6-9 66.7% 2nd half: 9-12 75.0% Game: 15-21 71.4% FT % 1st Half: 3-4 75.0% 2nd half: 8-11 72.7% Game: 11-15 73.3%

Deadball Rebounds 2,2

Deadball

Rebounds 3,2

Florida State 83 • 17-2, 5-1 ACC

			Total	3-Ptr		Rebounds									
##	Player		FG-FGA	FG-FGA	FT-FTA	Off	Def	Tot	PF	TP	Α	TO	Blk	Stl	Min
01	Isaac, Jonathan	f	7-9	2-2	7-7	3	7	10	1	23	1	5	7	1	25
50	Ojo, Michael	С	1-2	0-0	0-0	1	0	1	2	2	0	3	1	0	8
04	Bacon, Dwayne	g	5-13	1-3	0-3	0	4	4	5	11	2	3	0	1	31
14	Mann, Terance	g	0-2	0-0	0-0	0	0	0	0	0	2	1	1	4	21
22	Rathan-Mayes, Xavier	g	4-7	0-1	0-0	0	3	3	1	8	7	1	0	2	29
00	Cofer, Phil		1-2	0-0	0-0	1	3	4	0	2	0	0	0	0	7
02	Walker, CJ		3-5	1-2	2-3	0	0	0	1	9	1	2	0	0	18
03	Forrest, Trent		2-4	0-0	0-0	2	0	2	2	4	1	0	0	0	10
05	Savoy, PJ		3-7	3-6	3-3	0	1	1	2	12	0	0	1	0	14
11	Angola-Rodas, Braian		0-1	0-1	0-0	0	0	0	0	0	0	0	0	0	3
21	Koumadje, Christ		1-1	0-0	0-0	0	2	2	1	2	0	1	0	0	7
23	Smith, Jarquez		3-6	0-1	4-7	4	1	5	3	10	1	0	1	0	21
40	Allen, Brandon		0-1	0-1	0-0	0	0	0	0	0	0	0	0	0	6
	Team					0	2	2							
	Totals		30-60	7-17	16-23	11	23	34	18	83	15	16	11	8	200

FG % 1st Half: 15-33 45.5% 2nd half: 15-27 55.6% Game: 30-60 50.0% 3FG % 1st Half: 4-8 50.0% 2nd half: 3-9 33.3% Game: 7-17 41.2% FT % 1st Half: 5-9 55.6% 2nd half: 11-14 78.6% Game: 16-23 69.6%

Officials: Les Jones, Jamie Luckie, Brent Hampton Technical fouls: Notre Dame-TEAM. Florida State-None.

Attendance: 10535

Score by periods	1st	2nd	Total
Notre Dame	33	47	80
Florida State	39	44	83

Last FG - ND 2nd-00:04, FS 2nd-00:57. Largest lead - ND by 4 1st-08:20, FS by 8 1st-02:57. ND led for 09:28. FS led for 27:22. Game was tied for 03:08.

Ιn Off Fast 2nd **Points** Bench Paint T/O Chance Break ND15 24 11 4 18 FS 36 19 14 11 39

> Score tied - 7 times. Lead changed - 10 times.