

2001 NGA Champion • 2011 NGA National Finalist 1997 NGAA Final Four • 9 NGAA Sweet 16 Berths

2011-12 ND Women's Basketball: Game 25

#2/2 Notre Dame Fighting Irish (23-1 / 10-0 BIG EAST) vs. Syracuse Orange (15-9 / 4-6 BIG EAST)

♦DΔTF February 7, 2012 **♦TIME**: 7:00 p.m. ET ♦AT: Syracuse, N.Y.

◆RADIO: Pulse FM (96.9/92.1) (live) UND.com (live) Bob Nagle, p-b-p Carrier Dome (34,616)

♦WEBCAST:

♦SERIES: ND leads 24-2 **♦LIVE STATS**: UND.com **♦1ST MTG**: ND 81-64 (1/16/88) **♦TWITTER**: @ndwbbsid **♦LAST MTG**: ND 71-48 (2/1/11) **♦TICKETS**: (888) 366-3849



Storylines

- ♦ Notre Dame is 51-5 (.911) all-time against New York schools following its 71-56 win at St. John's last month.
- Tuesday marks the seventh time this season the Fighting Irish will be playing for the second time in 48 hours (Notre Dame is 6-0 on the back half of these tight turnarounds, winning by an average of 43.3 points per game).

or the second time in 10 days, No. 2 Notre Dame visits the state of New York as the Fighting Irish head to Syracuse on Tuesday for a 7 p.m. (ET) BIG EAST Conference matchup with the Orange at the Carrier Dome. Not only does it mark a return trip to the Empire State for Notre Dame, but it also is the third road game in the last four outings for the Fighting Irish.

Notre Dame (23-1, 10-0) collected its 20th consecutive victory, and its eighth in a row by at least 15 points with a 90-70 win over No. RV/23 DePaul on Sunday afternoon at Purcell Pavilion. The Fighting Irish scorched the nets in the first half to the tune of a .719 field goal percentage, hitting on 22 of 24 shots during a stretch of 16:36 that crossed into the second half.

Senior guard Natalie Novosel led five Notre Dame players in double figures with 21 points, while junior guard Skylar Diggins chalked up her third double-double of the season with 11 points and a game-high 10 assists.

Rankings

- Notre Dame is No. 2 in this week's Associated Press poll and was No. 2 in last week's ESPN/USA Today poll.
- Syracuse is not ranked.

Web Sites

suathletics.com (PPV-live)

◆ Notre Dame: www.UND.com ◆ Syracuse: www.suathletics.com ◆ BIG EAST: www.bigeast.org

Setting The Standard

Under the guidance of 25th-year head coach Muffet McGraw, Notre Dame has evolved into one of the country's leading women's basketball powers. The Irish have appeared in 18 NCAA Tournaments (including a current streak of 16 in a row) and advanced to the NCAA Sweet 16 nine times in the past 15 seasons. Notre Dame also has reached the NCAA Women's Final Four three times, winning college basketball's ultimate prize with the 2001 national championship.

In its history, Notre Dame has developed 13 All-Americans, 10 WNBA players (including seven draft picks in the past 11 years) and 14 international basketball veterans (24 medals won). Now in their 35th season in 2011-12, the Irish own an all-time record of 743-311 (.705).

Notre Dame Head Coach Muffet McGraw

Saint Joseph's '77

- ◆ 25th season at Notre Dame
- 579-212 (.732) at Notre Dame
- 667-253 (.725) in 30th season overall ◆ 2011 Women's Basketball Hall of Fame inductee
- ◆ 2001 consensus National Coach of the Year ◆ Four-time Naismith Coach of the Year finalist
- ◆ Four-time conference Coach of the Year
- ◆ 2011-12 NCAA D-I Issues Committee (chair)
- ◆ 2009 WBCA Carol Eckman Award recipient

2011-12 Schedule

23-1 / 10-0 BIG EAST

20	i / io o bia Lagi	
N2	(2/2) Windsor (exhibition)	W, 83-34
N11	(2/2) Akron ¹	W, 81-61
N13	(2/2) Indiana State ¹	W, 99-34
N17	(2/2) Hartford ¹	W, 98-43
N20	(2/2) @ Baylor (1/1)1-CBSSN	L, 81-94
N25	(4/3) vs. USC ²	W, 80-58
N26	(4/3) vs. Duke (7/6) ²	W, 56-54
D2	(3/3) Penn	W, 69-38
D4	(3/3) @ Creighton	W, 76-48
D7	(3/3) • Marquette	W, 95-42
D10	(3/3) @ Purdue (12/14)BTN	W, 66-38
D18	(3/3) Kentucky (8/7) ^{ESPNU}	W, 92-83
D20	(3/3) UCF	W, 90-38
D28	(3/3) Longwood	W, 92-26
D30	(3/3) @ Mercer	W, 128-42
J4	(3/3) • @ Seton Hall	W, 74-36
J7	(3/3) • Connecticut (2/2) ^{CBS}	W, 74-67 ^{OT}
J10	(2/2) • @ Georgetown (18/17) ^{CBSSN}	W, 80-60
J14	(2/2) • @ Cincinnati	W, 76-50
J17	(2/2) • Pittsburgh	W, 120-44
J21	(2/2) • Villanova	W, 76-43
J23	(2/2) Tennessee (7/9) ^{ESPN2-BM}	W, 72-44
J28	(2/2) • @ St. John's ^{BETV}	W, 71-56
J31	(2/2) • @ Rutgers (13/14) ^{CBSSN}	W, 71-41
F5	(2/2) • DePaul (RV/23) ^{ESPNU}	W, 90-70
F7	@ Syracuse	7:00 ET
F12	 West Virginia^{ESPNU} 	3:30 ET
F14	 Providence 	7:00 ET
F20	@ Louisville ^{ESPN-BM}	2:00 ET
F25	 South Florida 	2:00 ET
F27	@ Connecticut ^{ESPN2-BM}	9:00 ET
M2	BIG EAST 1st Round ³	TBA
МЗ	BIG EAST 2nd Round ^{3-BETV}	TBA
M4	BIG EAST Quarterfinal ^{3-ESPNU}	TBA
M5	BIG EAST Semifinal ^{3-ESPNU}	6/8:00 ET
M6	BIG EAST Final ^{3-ESPN/ESPN2}	7:00 ET
M18	NCAA 1st Round ^{4-ESPN/ESPN2}	TBA
M20	NCAA 2nd Round ^{4-ESPN/ESPN2}	TBA
M24- 27	NCAA Regionals ^{5-ESPN}	TBA
A1	NCAA National Semifinals ^{6-ESPN}	TBA
A3	NCAA Championship Game ^{6-ESPN}	TBA

Notre Dame's Possible Starting Lineup (C = captain)

No	Name	Pos	Ht	Yr*	PPG	RPG	Other	Notes
14	Devereaux Peters (C)	F	6-2	5th	12.0	8.3	2.1 spg	 Averaging 15.1 ppg., 9.8 rpg., last 8 gms
4	Skylar Diggins	G	5-9	Jr.	16.8	2.8	5.9 apg	 Top 20 NCAA in asst., A/TO ratio (2.39)
21	Natalie Novosel (C)	G	5-11	Sr.	15.2	3.7	2.3 apg	 Game-high 21 pts vs. DPU (made 1st 6 FG)
22	Brittany Mallory (C)	G	5-10	5th	5.9	2.5	2.4 apg	 136 career games played (tied ND record)
23	Kayla McBride	G	5-11	So.	11.6	5.0	2.1 apg	 Averaging 7.4 rebounds in past 5 gms
Off t	the Bench For the I	Fighti	ng Ir	ish				
3	Whitney Holloway	G	5-4	Fr.	1.2	1.2	1.0 apg	 1 of 10 ND players w/dbl-fig steals this yr
5	Madison Cable	G	5-11	Fr.	_	_		 Out for season (stress fracture - left foot)
11	Natalie Achonwa	F	6-3	So.	9.0	4.6	1.3 apg	 15.5 ppg., 6.0 rpg., .750 FG% last wk
12	Fraderica Miller	G	5-10	Sr.	2.3	3.2	2.0 spg	 1 steal per 7.1 min. played in career
15	Kaila Turner	G	5-8	Jr.	4.0	1.4	1.2 apg	 Averaging career highs in points/rebounds
34	Markisha Wright	F	6-2	Fr.	4.7	3.0	0.5 apg	 2nd among ND reserves w/ 4 dbl-fig gms
44	Ariel Braker	F	6-1	So.	3.0	2.8	0.5 spg	 Tied career high with 10 pts vs. Villanova
* = pla	vers listed by academic class (N	lallory an	d Peters	are fifth	n-year sen	iors who e	earned their un	ndergraduate degrees and are enrolled in graduate studies)

Pronunciations: Achonwa (uh-CHAWN-wuh); Fraderica (fruh-DARE-uh-kuh); Kaila (KAY-luh); Markisha (marr-KEY-shuh); Novosel (KNOW-vuh-sell)

1 = Preseason WNIT (campus sites) 2 = Junkanoo Jam (St. Georges High School - Freeport, Bahamas)
3 = BIG EAST Championship (XL Center - Hartford, Conn.)
4 = NCAA 1st/2nd rounds (Purcell Pavilion - Notre Dame, Ind.)

(x) = numbers before opponent name indicate ND rank in Associated Press/ESPN-USA Today polls: numbers after are opponent rank: when

BIG EAST Conference game

only one ranking is shown, it is from the AP poll,

5 = NCAA Regionals (at Des Moines, Fresno, Kingston, Raleigh) 6 = NCAA Women's Final Four (Pepsi Center - Denver, Colo.)

BM = Games to be televised as part of ESPN's Big Monday package CBSSN = Games televised on CBS Sports Network BETV = Games to be televised on BIG EAST Network (syndicated) BTN = Game televised on Big Ten Network

NOTE: All home games not scheduled for commercial TV will be webcast live and free of charge on www.UND.com

All games will be broadcast live on South Bend's Pulse FM (96.9/92.1) and worldwide on the Internet at www.UND.com

All times Eastern // Dates and times subject to change



ring

Ħe

Quick Hitters

- Notre Dame appears in the top 15 of 11 different NCAA statistical categories, including nine top-eight appearances. The Fighting Irish lead the nation in scoring offense (83.6 ppg.) and field goal percentage (.490), rank second in steals (14.0 spg.), assists (19.9 apg.) and scoring margin (+33.2 ppg.), while placing fifth in turnover margin (+7.83), sixth in scoring defense (50.4 ppg.), eighth in rebounding margin (+10.9 rpg.) and assist/turnover ratio (1.22), 14th in free throw percentage (.763) and 15th in field goal percentage defense (.342).
- Notre Dame's current 20-game winning streak is tied for the second-longest in school history and is its longest since a school-record 23-game run to open the 2000-01 season.
- The Fighting Irish have matched the best record after 24 games in school history (23-1), also set in 2000-01 and 2009-10.
- Notre Dame has reached the 20-win mark for the 18th time in 19 seasons and 22nd time in the 25-year tenure of head coach Muffet McGraw. What's more, the Fighting Irish reached that total quicker than any team in school history, doing so eight days faster than the 2000-01 squad.
- The Fighting Irish have opened BIG EAST play with a 10-0 record for the first time in 11 seasons (2000-01), and the fourth time since joining the conference in 1995-96.
- Notre Dame is 8-1 against Top 25 opponents this season (4-1 away from home), including four victories in five outings against teams in the top 10.

LAST IRISH GAME

#2 Notre Dame 90, #RV/23 DePaul 70 February 5, 2012 Purcell Pavilion (Notre Dame, Ind.)

DePaul (70)

	· .			_				
Player	min	fg-a	3fg-a	ft-a	reb	ast	pf	tp
Penny	38	8-12	0-0	8-9	6	1	1	24
Harry	37	10-15	0-0	0-0	9	2	2	20
Martin	34	3-18	0-4	3-3	0	2	4	9
Hrynko	30	3-9	2-5	1-2	3	9	4	9
Ortiz	31	1-2	0-1	0-0	4	2	1	2
Reynolds	20	3-6	0-2	0-0	3	2	0	6
Rogowski	10	0-0	0-0	0-0	0	1	0	0
Team					5			
Totals	200	28-62	2-12	12-14	30	19	12	70

Notre Dame (90)

Player	min	fg-a	3fg-a	ft-a	reb	ast	pf	tp
Peters	20	5-8	0-0	1-1	7	2	2	11
Diggins	24	4-7	0-0	3-4	2	10	1	11
Novosel	27	8-12	3-4	2-2	5	5	0	21
Mallory	27	5-8	4-6	0-0	1	4	2	14
McBride	29	3-10	0-2	1-2	4	1	2	7
Holloway	10	0-1	0-0	0-0	0	0	1	0
Achonwa	14	6-8	0-0	4-4	5	2	1	16
Miller	18	1-1	0-0	0-0	3	1	1	2
Turner	18	2-3	2-3	0-0	1	0	0	6
Wright	10	1-2	0-0	0-0	1	0	1	2
Braker	3	0-0	0-0	0-0	1	0	1	0
Team					1			
Totals	200	35-60	9-15	11-13	31	25	12	90
DePaul	;	31 39	_	70				

FG Pct: DePaul 45.2, Notre Dame 58.3. 3-PT FG Pct: DePaul 16.7, Notre Dame 60.0. FT Pct: DePaul 85.7, Notre Dame 84.6. Turnovers: DePaul 21, Notre Dame 18. Blocked Shots: DePaul 1, Notre Dame 5 (Peters 3). Steals: DePaul 8 (Harry 3), Notre Dame 13 (Mallory 4). Attendance: 9,149 (sellout).

- This marks the third time in school history Notre Dame has posted four top-10 wins (AP poll) in the regular season, having also done so in 2000-01 and 2004-05.
- Notre Dame is just the second school ever to defeat both Connecticut and Tennessee in consecutive seasons, matching the feat first pulled off by North Carolina in 2005-06 and 2006-07.
- Five of the eight Fighting Irish victories against Top 25 opponents this season have been by 20 points or more, including a 30-point win at No. 13/14 Rutgers on Jan. 31 (Notre Dame's largest margin of victory ever on the road at a ranked opponent) and a 28-point win over No. 7/9 Tennessee on Jan. 23 (the largest margin of victory ever and fewest points ever allowed by Notre Dame against a top-10 team).
- Of the 23 Fighting Irish wins, 19 have come by 20+ points, and 11 by at least 30 points. In 20 victories this year, Notre Dame has held its opponent to 61 points or fewer, with a school-record 15 when the opponent had 50 points or fewer (and a school-record six of 40 or fewer).
- The Fighting Irish have scored at least 100 points twice this year, while going over 90 points a school-record nine times (including a school-record four in a row from Dec. 18-30) and topping the 80-point mark 13 times.
- Notre Dame was ranked No. 2 in last week's Associated Press and ESPN/USA Today polls, marking the 13th consecutive week the Fighting Irish appeared in the top five of both major national polls. That's the secondlongest uninterrupted streak of consensus top-five poll appearances in school history behind only the final 18 weeks of the 2000-01 season (Notre Dame was ranked sixth in the preseason AP poll that year).
- With this week's No. 2 ranking in the AP poll, Notre Dame has appeared in the media rankings for 91 consecutive weeks, extending a program record that dates back to the 2007-08 preseason poll. In fact, every current Fighting Irish player has competed for a ranked Notre Dame squad throughout her career, with more than half that time (53 weeks) spent in the AP Top 10.
- With 579 victories in 25 seasons at Notre Dame, head coach Muffet McGraw is tied for second on the Fighting Irish athletics alltime coaching wins list (across all sports), trailing only men's/women's fencing coach Michael DeCicco (774-80 from 1962-95) and tied with men's tennis/wrestling coach Tom Fallon (579-268-4 from 1957-87).
- McGraw is just the ninth Fighting Irish coach in the 125-year history of Notre Dame athletics to lead her team for 25 seasons, and the first to solely coach a women's sport (Joe Piane is in his 37th year as men's/women's track & field coach, while Michael DeCicco guided both Fighting Irish fencing teams during his 34-year career). Four of the nine members of this Silver Anniversary coaching club currently are active at Notre Dame Piane (37 years), Tim Welsh (28th year with men's swimming & diving), McGraw and Bob Bayliss (25th year with men's tennis).

Notre Dame Athletic Media Relations

C112 Joyce Center, Second Floor Notre Dame, IN 46556

phone (574) 631-7516 // fax (574) 631-7941 Chris Masters, Associate Media Relations Director (

Chris Masters, Associate Media Relations Director (WBB) masters.5@nd.edu // cell (574) 532-4166

Media Services

The official Notre Dame athletics web site contains schedules, rosters, updated statistics and some historical information from previous seasons. High-resolution color headshots and action photos of Fighting Irish players, coaches and staff are available upon request.

Official Notre Dame athletics web site:

http://www.UND.com

In-Season Interview Policy

All requests for Notre Dame player, coach or staff interviews must be made through **Chris Masters** and 24 hours' notice is appreciated. Please be aware that student-athletes' academic obligations always take precedence before any interview requests.

Media members also may speak to Fighting Irish team personnel before or after practice sessions. While most practices are open to the media, some may be closed at the coaching staff's discretion — contact **Chris Masters** for the latest practice schedule and availability.

On game days, no interviews will be granted with any Notre Dame player or coach prior to competition.

Credentials / Parking

Season credentials will be issued to all media covering the Fighting Irish on a regular basis. Please note — all Notre Dame basketball season credentials offer access to both Fighting Irish women's and men's basketball games.

For single-game credentials, contact **Chris Masters** no later than 24 hours before tipoff. Credential requests may be submitted via phone, fax or e-mail. Passes will be left at the media will call entrance (Gate 8) of Purcell Pavilion.

Parking is free for all Fighting Irish women's basketball games in the large lot south of Purcell Pavilion. Media members may park in the Gold Lot (adjacent to the baseball/soccer stadia southeast of the arena). Broadcast media may temporarily stop at the Gate 6 (loading dock) arena entrance to unload/load their equipment, but then must park in the designated media lot.

Credentials remain the property of the University of Notre Dame and may be revoked at any time.

Game Notes

Notre Dame's game notes package is made available on-line through the official Fighting Irish athletics web site during the season, usually at least one day prior to tipoff. Notre Dame's game notes are in Adobe PDF format and will be distributed via electronic means only (e-mail or web).

Please contact **Chris Masters** if you wish to be added to the e-mail distribution list for Notre Dame's regular women's basketball releases.

Gameday Services

Gameday packages containing game notes, programs and other information will be available prior to all home contests. A pre-game meal also will be served in the Monogram Room media area (exit through stands above Gate 6 to right of press row, entrance on right after exiting outer concourse doors) beginning one hour before tipoff.

A bank of statistics monitors is located on press row for the media's convenience. Final statistics books include an official NCAA box score and play-by-play. Purcell Pavilion also offers wireless Internet capability — check with **Chris Masters** for access.

Post-Game Interviews

Following each Notre Dame home game, Fighting Irish head coach **Muffet McGraw** and selected players, as well as the visiting head coach and selected players, will be available to speak with the media. Post-game press conferences are held in the Hammes Auditorium, located between Gates 1 & 2 on the first floor of Purcell Pavilion (exit court via Gate 1 ramp on opposite end of court from press row, go straight and turn right at the Notre Dame women's basketball office; auditorium entrance will be on your left).

Media members should submit player requests for post-game interviews to **Chris Masters** at the final media timeout of the second half.



Ħe

BIG

EAS1



2011-12 Standings (thru Feb. 5)

	BIG	EAST	Ove	erall
	W	L	W	L
♦(2/2) NOTRE DAME	10	0	23	1
(3/3) Connecticut	9	1	21	2
(14/15) Georgetown	7	3	18	5
West Virginia	7	3	17	6
St. John's	7	3	15	8
(20/12) Louisville	6	4	17	6
(17/14) Rutgers	6	4	17	6
(RV/23) DePaul	5	5	17	7
Villanova	5	5	15	8
Syracuse	4	6	15	9
Marquette	4	6	13	10
Providence	4	6	12	11
USF	4	6	12	12
Cincinnati	2	8	11	12
Pittsburgh	0	10	8	15
Seton Hall	0	10	7	17
(n) Ranking in Feb. 6 AP/Jan. 3	1 ESPN-US	A Today	polls	

BIG EAST Player of the Week

DIU EASI	Player of the week
Nov. 21	Skylar Diggins, Notre Dame
Nov. 28	Jasmine Crew, Seton Hall
Dec. 5	Laura Sweeney, Villanova
Dec. 12	Sugar Rodgers, Georgetown
Dec. 19	Natalie Novosel, Notre Dame
Dec. 26	Sugar Rodgers, Georgetown
Jan. 2	Sugar Rodgers, Georgetown
Jan. 9	Skylar Diggins, Notre Dame
Jan. 16	Anna Martin, DePaul
Jan. 23	Devereaux Peters, Notre Dame
Jan. 30	Tiffany Hayes, Connecticut
Feb. 6	lasia Hemingway. Syracuse

BIG EAST Freshman of the Week

DIG EAG	1105iiiidii Oi tiio IIOOK
Nov. 21	Kaleena Mosqueda-Lewis, Connecticut
Nov. 28	Kaleena Mosqueda-Lewis, Connecticut
Dec. 5	Kaleena Mosqueda-Lewis, Connecticut
Dec. 12	Kaleena Mosqueda-Lewis, Connecticut
Dec. 19	Brittany Hrynko, DePaul
Dec. 26	Brianna Kiesel, Pittsburgh
Jan. 2	Markisha Wright, Notre Dame
	Markisha Wright, Notre Dame
Jan. 9	o ,
Jan. 9 Jan. 16	Bria Smith, Louisville
Jan. 9 Jan. 16 Jan. 23	Bria Smith, Louisville Kaleena Mosqueda-Lewis, Connecticut
Jan. 9 Jan. 16 Jan. 23 Jan. 30	Bria Smith, Louisville Kaleena Mosqueda-Lewis, Connecticut Kaleena Mosqueda-Lewis, Connecticut

Upcoming BIG EAST Games

Upcoming BIG EAST Games	
Tuesday, February 7	
Notre Dame at Syracuse	7:00p
 Cincinnati at Providence 	7:00p
 Connecticut at Louisville (CBS SN) 	7:00p
Wednesday, February 8	
USF at St. John's	11:30a
 Seton Hall at Georgetown (FiOS1 DC) 	7:00p
 Villanova at DePaul 	8:00p
Saturday, February 11	
Pittsburgh at Cincinnati	2:00p
 Syracuse at Louisville 	2:00p
 Seton Hall at Providence (Cox Sports) 	2:00p
 Georgetown at Connecticut (@Storrs-BETV) 	4:00p
 Villanova at USF 	7:00p
Sunday, February 12	
Marquette at DePaul (ESPN2)	2:30p
West Virginia at Notre Dame (ESPNU)	3:30p
 St. John's at Rutgers (ESPN2) 	5:00p
Monday, February 13	

q00:e

• - indicates BIG EAST Conference game All times <u>Eastern</u> and subject to change

Connecticut at Oklahoma (ESPN2)



Other Notre Dame Notables

- Notre Dame is among the nation's winningest programs during the past 16 seasons (1996-97 to present), ranking fourth with 397 victories.
 - sons (1996-97 to present), ranking fourth with 397 victories.

 Notre Dame has

 451

 A397

 NOTRE DAME

 396

 Louisiana Tech
 384

 Purdue
 378

 Old Dominion

 MOIE: through games of Feb. 5.

530

492

Winningest Teams

(1996-97 to present)

Connecticut

Tennessee

- ranked among the top 20 in the nation in attendance each of the past 11 seasons. The Fighting Irish currently are averaging 8,780 fans per home game (good for fourth in the nation) after the program finished fifth in the NCAA attendance rankings with a school-record 8,553 fans a night. The Fighting Irish also have drawn 5,000-or-more fans to 171 of their last 173 home games, logging 23 Purcell Pavilion sellouts, including 17 in the past three seasons alone, and a school record-tying six this year (most recently on Feb. 5 vs. DePaul).
- The Fighting Irish have become a regular fixture in the WNBA Draft in recent years, as seven Notre Dame players have been selected in the past 11 seasons. Charel Allen was the most recent Fighting Irish player to be chosen, going to the Sacramento Monarchs in the third round (43rd overall pick) of the 2008 WNBA Draft. Ruth Riley (San Antonio) was active in the league during the '11 season, helping the Silver Stars return to the playoffs for the fifth consecutive season. Three of Notre Dame's eight WNBA alums have won a total of four league championships - Riley won a pair of crowns with the Detroit Shock (2003 Finals MVP, 2006), Coquese Washington toiled for the 2000 Houston Comets, while Jacqueline Batteast was Riley's teammate on the 2006 title-winning squad in Detroit.
- For the fifth year in a row, the Fighting Irish posted a perfect 100-percent Graduation Success Rate (GSR), according to figures released by the NCAA in October. What's more, since **Muffet McGraw** became head coach in 1987, every Notre Dame women's basketball player who has completed her athletic and academic eligibility at the University has earned her bachelor's degree (a 64-for-64 success rate). The Fighting Irish also are one of only four schools in the past four years to record a 100-percent GSR and play for a national championship in the same season.

A Quick Look At Syracuse

Behind a core group of experienced leaders that includes 10 returning letterwinners and three returning starters, Syracuse is aiming to take the next step in its resurgence by getting back to the NCAA Championship following a 25-win season and berth in the WNIT quarterfinals last year.

The Orange (15-9, 4-6) looked sharp during nonconference play, then hit a rough patch during the early part of the BIG EAST slate, but they appear to have righted the ship in the past week with convincing victories at Providence

LAST IRISH GAME vs. SYRACUSE

#8 Notre Dame 71, #RV/25 Syracuse 48 February 1, 2011 Purcell Pavilion (Notre Dame, Ind.)

Syracuse	(48)							
Player	min	fg-a	3fg-a	ft-a	reb	ast	pf	tp
Alexander	23	5-9	0-0	9-11	5	0	3	19
Hall	29	0-3	0-1	0-1	2	0	2	0
Harris	25	0-2	0-1	2-2	1	2	3	2
Morrow	29	2-8	2-5	2-4	4	2	1	8
Hemingway	27	2-8	0-0	5-7	5	3	3	9
Williams	2	0-0	0-0	0-0	1	0	0	0
Coffey	7	0-2	0-2	0-0	1	1	1	0
Taft	4	0-2	0-2	2-2	1	1	0	2
Berry	11	0-3	0-0	0-0	0	0	3	0
Bullard	3	0-0	0-0	0-0	2	0	0	0
Leary	17	2-2	0-0	0-2	2	0	3	4
Tyson-Thomas	23	2-12	0-3	0-0	5	0	2	4
Team					5			
Totals	200	13-51	2-14	20-29	34	9	21	48

Notre Dame (71)									
Player	min	fç	ı-a	3fg-a	ft-a	reb	ast	pf	tp
Peters	26	5	-7	0-0	5-10	11	4	2	15
Bruszewski	25	5	-7	0-0	2-2	7	1	4	12
Diggins	31	2	-9	0-2	4-4	7	5	3	8
Novosel	28	4-	11	1-2	4-6	4	2	2	13
Mallory	32	2	-5	1-4	1-2	1	3	2	6
Achonwa	18	6	-9	1-1	0-3	2	1	3	13
Miller	10	0	-1	0-0	0-0	0	1	0	0
Turner	25	0	-5	0-3	1-2	1	3	2	1
Forr	1	1	-1	0-0	0-0	1	0	0	2
Braker	4	0	-0	0-0	1-2	1	0	3	1
Team						9			
Totals	200	25	-55	3-12	18-31	44	20	21	71
Syracuse Notre Dame	•	20 34	28 37	=	48 71				

FGPct: Syracuse 25.5, Notre Dame 45.5. 3-PTFGPct: Syracuse 14.3, Notre Dame 25.0. FT Pct: Syracuse 69.0, Notre Dame 58.1. Turnovers: Syracuse 24, Notre Dame 18. Blocked Shot: Syracuse 3, Notre Dame 3. Steals: Syracuse 11 (Harris, Coffey, Leary 2), Notre Dame 16 (Diggins 5). Attendance: 7,797.

(80-54) and at home against USF (76-61). Senior forward **lasia Hemingway** locked up BIG EAST Player of the Week honors by scoring 24 points in each game and connecting on 67 percent of her shots (18-of-27) during the two victories.

Hemingway currently leads Syracuse in scoring (16.5 ppg.) while adding 6.6 rebounds per game and a .485 field goal percentage. Junior center **Kayla Alexander** gives the Orange a strong 1-2 punch in the post, averaging 15.0 points, 7.3 rebounds and a conference-leading 2.6 blocks per game, while junior guard **Carmen Tyson-Thomas** chips in 10.9 points and a teamhigh 7.6 rebounds per game, helping pace SU's conference-best rebounding average (47.7 rpg.).

Head coach **Quentin Hillsman** is in his sixth season at Syracuse with a 113-74 (.604) record, including an 0-5 mark against Notre Dame.

The Notre Dame-Syracuse Series

Notre Dame and Syracuse will square off for the 27th time on Tuesday night, with the Fighting Irish holding a 24-2 edge in the series with the Orange, including an active 11-game winning streak. Notre Dame also is 20-0 all-time against Syracuse since joining the BIG EAST Conference in 1995-96.

The Fighting Irish are 11-1 on the road all-time against the Orange, and 3-0 since SU began playing regularly at the Carrier Dome in 2005-06.

The Last Time Notre Dame And Syracuse Met

Becca Bruszewski became the 27th player



in Notre Dame history to score 1,000 points and **Devereaux Peters** had 15 points and 11 rebounds as the eighth-ranked Fighting Irish beat No. RV/25 Syracuse 71-48 on Feb. 1, 2011, at Purcell Pavilion.

The Fighting Irish dominated in the paint, outscoring the Orange, 36-16 inside. Notre Dame also outrebounded Syracuse, 44-34.

Syracuse struggled offensively all night, shooting 25.5 percent from the field and turning the ball over 24 times. From behind the arc, the Orange were 2 for 14.

Elashier Hall, Syracuse's leading scorer, was scoreless on 0 for 3 from the field.

Kayla Alexander led the Orange with 19 points and five rebounds.

Natalie Achonwa had 13 points off the bench for the Fighting Irish.

Skylar Diggins did a little bit of everything for the Fighting Irish, scoring eight points and adding seven rebounds, five assists and five steals for good measure.

The Last Time Notre Dame And Syracuse Met At The Carrier Dome

Notre Dame coach **Muffet McGraw** winced when **Ashley Barlow** launched from beyond the arc in the final minute and the third-ranked Fighting Irish trailed Syracuse by a basket.

But Barlow, who had missed her previous four three-point attempts, was true from the right wing with 34.2 seconds left and Notre Dame escaped with a 74-73 victory on Jan. 30, 2010, at the Carrier Dome in Syracuse, N.Y.

Juanita Ward's three-point play had given the Orange a 73-71 lead with a minute left, but Barlow got open on the wing and saved Notre Dame.

After the Fighting Irish's **Lindsay Schrader** missed the front end of a 1-and-1, a held ball gave Syracuse one final possession with less than a second left. **Tasha Harris'** inbounds pass to **Kayla Alexander** in the lane was deflected away.

Skylar Diggins led all scorers with 21 points for Notre Dame, while Barlow added 19 and **Brittany Mallory** came off the bench to score 11 points.

Ward led Syracuse with 16 points, **Erica Morrow** had 14, **Vionca Murray** 12 and **Nicole Michael** 11 before fouling out in the final minute.

Other Notre Dame-Syracuse Series Tidbits

- After dropping their first-ever game at Syracuse, the Fighting Irish have won their last 11 series games in central New York, including their three prior visits to the Carrier Dome.
- Notre Dame has scored at least 70 points in 21 of the 26 series games with Syracuse (including seven of the past eight), while the Orange have topped that mark four times in the series.
- The 74-73 Fighting Irish win in 2010 was the closest victory for Notre Dame in the 26-game series and the second single-digit margin among its 24 series wins (71-66 on Dec. 8, 1990, at Purcell Pavilion).
- Syracuse is one of four programs against which the Fighting Irish have at least 24

Notre Dame In the Polls

Associated Press Poll

Associated Fiess	OII			
			Week	s Ranked
Week	Pts	Rank	11-12	All-Time
Oct. 29, 2011 (Pre)	934 (6)	2	1	217
Nov. 14, 2011	935 (4)	2	2	218
Nov. 21, 2011	888	4	3	219
Nov. 28, 2011	902	3	4	220
Dec. 5, 2011	895	3	5	221
Dec. 12, 2011	896	3	6	222
Dec. 19, 2011	926	3	7	223
Dec. 26, 2011	927	3	8	224
Jan. 2, 2012	903	3	9	225
Jan. 9, 2012	935	2	10	226
Jan. 16, 2012	936	2	11	227
Jan. 23, 2012	960	2	12	228
Jan. 30, 2012	960	2	13	229
Feb. 6, 2012	960	2	14	230
SEASON HIGHS	960 (6)	2	14*	91*

ESPN/USA Today/WBCA Coaches' Poll

			<u>Week</u>	<u>s Ranked</u>
Week	Pts	Rank	11-12	All-Time
Nov. 1, 2011 (Pre)	728 (5)	2	1	210
Nov. 15, 2011	734 (2)	2	2	211
Nov. 22, 2011	701	3	3	212
Nov. 29, 2011	704	3	4	213
Dec. 6, 2011	711	3	5	214
Dec. 13, 2011	713	3	6	215
Dec. 20, 2011	717	3	7	216
Dec. 27, 2011	715	3	8	217
Jan. 3, 2012	714	3	9	218
Jan. 10, 2012	743	2	10	219
Jan. 17, 2012	741	2	11	220
Jan. 24, 2012	742	2	12	221
Jan. 31, 2012	742	2	13	222
SEASON HIGHS	743 (5)	2	13*	53*

* = current streak of poll appearances // first-place votes in parentheses

series victories, along with Marquette (31), Georgetown (25) and Valparaiso (24).

- In six of the past eight games vs. Syracuse, Notre Dame has had at least one player set (at the time) a new career scoring high Breona Gray (17 on Jan. 5, 2005), Charel Allen (17 on Jan. 19, 2005), Lindsay Schrader (24 on Jan. 31, 2006), Melissa Lechlitner (18 on Jan. 20, 2007), Becca Bruszewski (20 on Feb. 24, 2009) and Skylar Diggins (21 on Jan. 30, 2010). Each player eclipsed those point totals later in their careers.
- Notre Dame sophomore forward Natalie Achonwa and Syracuse junior center Kayla Alexander are two of the rising young stars in the Canada Basketball program. Achonwa and Alexander were teammates (and the top two scorers) on Canada's 2009 Junior National Team that posted the best finish in their nation's history (fourth) at the FIBA U19 World Championships in Thailand (a tournament won by the United States, piloted by head coach/current Notre Dame associate coach Carol Owens and team co-captain/ current Notre Dame junior guard Skylar Diggins). Alexander led Canada in scoring (11.3 ppg.) and rebounding (11.3 rpg.), while Achonwa was second in scoring (10.3 ppg.), third in rebounding (6.1 rpg.) and tops in steals (1.4 spg.).

New York State Of Mind

Notre Dame is 51-5 (.911) all-time against New York-based teams, including a 19-4 (.826) record on the road. The Fighting Irish are facing

Associated Press Poll

February 6, 2012: Poll #14

Team (First-Place Votes)

• F	ebruary 6, 2012: Poll #14			
	Team (First-Place Votes)	Rec	Pts	LW
1_	◆Baylor (40)	23-0	1,000	1
2_	NOTRE DAME	23-1	960	2
3	♦ Connecticut	21-2	917	3
4	Stanford	20-1	882	4
5	♦Duke	18-3	805	5
6	Miami (Fla.)	20-3	803	7
7	♦ Kentucky	21-3	728	6
8	Maryland	19-3	709	9
9	Wisconsin-Green Bay	20-0	659	10
10	Ohio State	20-2	651	11
11	♦ Tennessee	17-6	582	8
12	Delaware	20-1	556	12
13	Nebraska	19-3	507	16
14	◆Georgetown	18-5	444	17
15	Texas A&M	16-5	417	18
<u>16</u>	♦ Purdue	19-5	385	15
17	♦Rutgers	17-6	334	13
18	Penn State	18-5	307	19
19	Gonzaga	21-3	268	20
20	♦Louisville	17-6	217	14
21	Georgia	18-6	207	21
22	(tie) Georgia Tech	17-6	128	24
	(tie) North Carolina	17-5	128	23
24	South Carolina	18-5	123	_
25	St. Bonaventure	22-2	82	_
Oth	ers Receiving Votes: xx			

ESPN/USA Today/WBCA Coaches' Poli

 January 31, 2012: Poll #13 				
	Team (First-Place Votes)	Rec	Pts	LW
1	◆Baylor (31)	21-0	775	1
2	NOTRE DAME	21-1	742	2
3	◆ Connecticut	20-2	712	3
4	Stanford	18-1	684	4
5	♦Kentucky	20-2	642	6
6	♦Duke	17-3	621	5
7	Miami (Fla.)	19-3	588	8
8	♦Tennessee	16-5	528	9
9	Wisconsin-Green Bay	19-0	501	9
10	Maryland	18-3	493	7
11	Ohio State	20-2	454	9
12	♦Louisville	17-4	441	14
13	Delaware	18-1	382	16
14	♦Rutgers	17-4	372	12
15	♦ Georgetown	17-5	338	18
16	Texas A&M	14-5	333	13
17	♦Purdue	18-4	244	17
18	Nebraska	18-3	226	21
19	Gonzaga	19-3	219	20
20	Georgia	16-6	182	15
21	Penn State	16-5	154	19
22	Georgia Tech	16-6	104	24
23	♦ DePaul	16-6	86	22
24	North Carolina	16-5	53	25
25	Kansas	16-4	45	_
Oth	ore Receiving Votes: Texas	Tech 30	Vanderhilt	23

Others Receiving Votes: Texas Tech 30, Vanderbilt 23, St. Bonaventure 19, Middle Tennessee 15, Florida Gulf Coast 14, South Carolina 13, California 12, BYU 8, Michigan State 6, Princeton 3, UTEP 3, UNLV 3, ◆St. John's 2, Fresno State 2, Kansas State 2, ◆USF 1.

LW = last week

♦ = 2011-12 Notre Dame opponent







Notre Dame Leads Series 24-2

<u>iame Leaus 5</u>	GI IGO A	L7- <i>L</i>
Site	Result	Score
Notre Dame	W	81-64
Syracuse	L	56-63
Notre Dame	W	71-66
Syracuse	W	81-60
Notre Dame	W	91-52
Storrs, Conn.1	W	70-55
Syracuse	W	72-45
Notre Dame	W	90-73
Syracuse	W	87-69
Syracuse	W	94-61
Notre Dame	W	82-60
Notre Dame	W	71-56
Syracuse	W	75-61
Notre Dame	W	71-46
Piscataway, N.J.1	L	79-84
Syracuse	W	62-54
Syracuse	W	64-35
Notre Dame	W	54-33
Notre Dame	W	75-58
Syracuse	W	74-61
Syracuse*	W	67-55
Notre Dame	W	83-55
Syracuse*	W	79-67
Notre Dame	W	90-79
Syracuse*	W	74-73
Notre Dame	W	71-48
	Site Notre Dame Syracuse Notre Dame Syracuse Notre Dame Storrs, Conn.¹ Syracuse Notre Dame Syracuse Notre Dame Syracuse Notre Dame Notre Dame Notre Dame Notre Dame Piscataway, N.J.¹ Syracuse Notre Dame Piscataway, N.J.¹ Syracuse Syracuse Notre Dame Notre Dame Notre Dame Syracuse Notre Dame Syracuse Notre Dame Syracuse Notre Dame Syracuse*	Site Result Notre Dame W Syracuse W Notre Dame W Syracuse W Notre Dame W Storrs, Conn.¹ W Syracuse W Notre Dame W Syracuse W Syracuse* W Syracuse* W Syracuse* W Syracuse* W

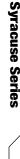
^{1 =} BIG EAST Championship (quarterfinal)
* - Game played at Carrier Dome

Series Scoring	Total	Average
Notre Dame	1,964	75.5
Syracuse	1,533	59.0

Current Win Streak: Notre Dame - 11 games Muffet McGraw vs. Syracuse: 24-2 Quentin Hillsman vs. Notre Dame: 0-5 McGraw vs. Hillsman: McGraw leads 5-0 ND Biggest Win: 39 (91-52 on 1/10/96) SU Biggest Win: 7 (63-56 on 2/4/89) ND Longest Win Streak: 12 (1990-2002) SU Longest Win Streak: 1, twice (1989; 2002)

THE TALE OF THE TAPE

	ND	SU
Overall/BIG EAST record	23-1/10-0	15-9/4-6
AP/ESPN-USA Today poll*	2/2	_
<u>SCORING</u>		
Points scored per game	83.6	70.1
Points allowed per game	50.4	60.8
Field goal percentage	.490	.379
Three-point percentage	.355	.236
Free throw percentage	.763	.762
REBOUNDING		
Rebounds per game	42.1	47.7
Opponent rebs. per game	31.2	36.0
Rebounding margin	+10.9	+11.7
<u>OTHER</u>		
Assists per game	19.9	12.9
Turnovers per game	16.3	18.5
Assist/turnover ratio	1.22	0.70
Blocked shots per game	4.1	5.0
Steals per game	14.0	9.0
* - rankings from Feb. 6 AP/Jan. 31 ES	SPN-USA Today p	oolls



the second of two New York schools this season, having earned a 71-56 victory at St. John's on Jan. 28.

Coincidentally, St. John's and Syracuse account for all five New York wins over Notre Dame

ND vs. State of New York		
	Overall	Road
Army	1-0	0-0
Canisius	1-0	0-0
Fordham	1-0	0-0
Iona	3-0	0-0
St. John's	21-3	8-3
♦ Syracuse	24-2	11-1
TOTAL	51-5	19-4
	(.911)	(.826)

(three for the Red Storm, two for the Orange — four road, one neutral site).

Peaking When It Counts

When the regular season enters its stretch run in the month of February, Notre Dame historically seems to raise its level of play. Since joining the BIG EAST Conference in 1995-96, the Fighting Irish are 94-27 (.777) in February games, including a 54-5 (.915) mark at home.

In the 25-year **Muffet McGraw** era (1987-present), the Fighting Irish are 142-42 (.772) in the month of February, including a 76-11 (.874) home record. In that time, Notre Dame has not had a losing February (including this year's 6-1 record), and only once did the Fighting Irish end the month at .500 (4-4 in 1988-89, McGraw's second season in South Bend).

48 Hours

Since the start of the 2008-09 season, Notre Dame has played 29 times when it has had a short one-day break (or less) between games, including two games in three days on the opening weekend of this season (Nov. 11 & 13 in first two rounds of the Preseason WNIT vs. Akron and Indiana State) and games on consecutive days at the Junkanoo Jam in the Bahamas (Nov. 25-26 vs. USC and No. 7/6 Duke).

When faced with such a tight turnaround, the Fighting Irish have risen to the occasion in recent seasons, going 22-7 (.759) on the back half of these two-game (or more) blitzes, including a 6-0 record this year (wins over Indiana State, No. 7/6 Duke, Creighton, UCF, Mercer and No. 7/9 Tennessee).

Start Me Up

For the third time in school history (and second in three seasons), Notre Dame has opened with a 23-1 record.

In their 2000-01 national championship season, the Fighting Irish opened with a school-

record 23-game winning streak before losing in the 24th game (54-53 at Rutgers on Feb. 17, 2001). Notre Dame then would win its next five in a row before losing at

Notre Dame Record Through 24 Games		
♦23-1	2011-12	
23-1	2009-10	
23-1	2000-01	
22-2	1999-2000	

Connecticut, 78-76 in the BIG EAST Championship title game, the only other time the Fighting Irish would fall during their 34-2 run to the national championship.

In 2009-10, Notre Dame won its first 15 games, lost in its 16th contest, then won eight in a row before suffering its only back-to-back defeats of the season at St. John's and Georgetown (when All-America guard **Lindsay Schrader** was sidelined with an ankle injury).

Beyond The Midpoint

Notre Dame is off to a 10-0 start in BIG EAST Conference play for the first time in 11 seasons and the fourth time since the program joined the BIG EAST in 1995-96.

The last time the Fighting Irish opened the conference season with 10 consecutive wins (or had any sort of 10-game league winning streak) was 2000-01

Notre Dame		
Best BIG EAST Starts		
15-0	1999-2000	
12-0	2000-01	
12-0	1996-97	
♦10-0	2011-12	
6-0	1995-96	

when they began the BIG EAST slate with a 12-0 record on the way to earning a share of their first regular season conference title with a 15-1 record.

The school record for the best start to a BIG EAST season is 15-0, set back in 1999-2000.

Streak Stats

Notre Dame's current 20-game winning streak is tied for the secondlongest success string in program history, and it's the longest since the Fighting Irish opened their 2000-01 national

ND Longest Winning Streaks		
23	2000-01	
♦20	2011-present	
20	1999-2000	
15	2009-10	
15	1990-91	

championship season on a school-record 23-game winning streak.

Conference Call

For the 16th time in its 17-year membership in the BIG EAST Conference, Notre Dame has posted double-digit league wins. With the exception of 2005-06 (when they went 8-8), the Fighting Irish have never posted fewer than 10 BIG EAST wins in a season, finishing among the top four in the conference 13 times in their first 16 seasons in the league.

Taking it a step further, Notre Dame now has registered double-digit conference wins in 22 of head coach **Muffet McGraw's** 25 seasons under the Golden Dome, with the only other exceptions coming in 1987-88 (her first season when the Fighting Irish went 7-3 in the now-defunct North Star Conference) and 1991-92 (when Notre Dame went 8-4 in the Midwestern Collegiate Conference/Horizon League, then won three in a row at the conference tournament to earn the program's first-ever NCAA Championship berth, despite a losing overall record of 14-16, becoming the first school ever to pull off that feat).

Twenty Questions

Notre Dame reached the 20-win mark for the 18th time in the past 19 seasons with its 72-44 victory over No. 7/9 Tennessee on Jan. 23 at Purcell Pavilion. It was the earliest (in terms of the calendar) that the Fighting Irish have ever earned their 20th win, eight days faster than the 2000-01 club, which did so on Jan. 31 with a 64-44 victory over Providence, also at Purcell Pavilion.

Notre Dame now has registered 20-or-more wins 22 times in the 25-year **Muffet McGraw** era and 26 times in the program's 35-year history.

McGraw herself has coached 24 20-win seasons (adding in two during her five-year tenure at



Lehigh from 1982-87), placing her ninth all-time among NCAA Division I coaches.

Fighting Irish Scoring Early TKOs

Penn

Part of Notre Dame's success this season can be traced to its penchant for jumping out to huge

early leads and then keep its foot on the gas the rest of the way.

Ιn 1 2 games this year, the Fighting Irish have charged to a 20-point lead inside the opening 13 minutes of the game, going on to win all 12 of those contests by an average of 50.9 points per game.

Overall, Notre Dame is outscoring its opponents

(led 32-7 with 6:32 left in 1st half) at Creighton......23-3 (10:56) (led 30-3 with 5:38 left in 1st half) Marquette 34-14 (8:21) (led 49-21 with 1:29 left in 1st half) at #12/14 Purdue......25-5 (10:14) (led 35-11 with 4:48 left in 1st half) UCF26-5 (12:31) (led 39-7 with 6:58 left in 1st half) Longwood 27-0 (12:33) (led 45-12 with 1:15 left in 1st half) (led 55-15 with 4:55 left in 1st half) at Seton Hall.....29-9 (7:11) (led 49-16 with 0:00 left in 1st half) Pittsburgh 30-9 (8:27) (led 54-19 with 0:32 left in 1st half)

Villanova 32-11 (7:41)

(led 44-16 with 0:06 left in 1st half)

ND Game-Opening Runs

Indiana State 22-2 (13:59 left)

(led 39-9 with 9:35 left in 1st half) Hartford31-10 (9:46)

(led 42-12 with 5:41 left in 1st half)

.....28-7 (7:47)

in the first half this season by nearly a 2-to-1 margin (1,056-558), with an average halftime score of 44-23.

Born To Run

In the latest NCAA statistics report, Notre Dame leads the nation in scoring offense, averaging 83.6 points per game this season. That's just one of six NCAA offensive categories in which the Fighting Irish rank among the top 15, along with field goal percentage (first at .490), scoring margin (second at +33.2 ppg.), assists (second at 19.9 apg.) and assist/turnover ratio (eighth at 1.22) and free throw percentage (14th at .763).

Notre Dame also has topped the 100-point mark twice (first time since 1998-99, second time in school history), and has scored at least 90 points in a game eight times this year, tying the school record set last season.

What's more, Notre Dame has done an excellent job of putting teams away, recording 19 20-point wins, and 11 victories by at least 30 points (second-most in school history behind the 12 30-point wins last year).

Century City

Twice this season, Notre Dame has gone "over the top", scoring 100 points in a game during victories at Mercer (128-42 on Dec. 30) and at home against BIG EAST Conference rival Pittsburgh (120-44 on Jan. 17).

Prior to this season, the Fighting Irish had never scored more than 113 points in a game (113-35 win over Liberty on Nov. 24, 1989, at the UCF Rotary Classic in Orlando, Fla.), and had scored in triple digits just 13 times in the program's first 34 seasons.

What's more, this marks just the second time Notre Dame has ever posted multiple 100-point games in the same season — in 1998-99, the Fighting Irish defeated No. 25/23 Illinois, 101-93, on Nov. 24 at Purcell Pavilion, before defeating West Virginia, 111-90, on Jan. 7, also at home.

As one might expect, Notre Dame's two offensive explosions rank as the top two single-game point totals in the nation in 2011-12. Oklahoma is third with a 117-point night against visiting Sacramento State on Nov. 13.

Lock It Up

Notre Dame ranks among the top 15 in the nation in five NCAA defensive statistical categories — steals (second at 14.0 spg.), turnover margin (fifth at +7.83), scoring defense (sixth at 50.4 ppg.), rebound margin (eighth at +10.9 rpg.) and field goal percentage defense (15th at .342).

The Fighting Irish have held 20 of their 24 opponents to 61 points or fewer, with a school record 15 failing to score more than 50 points against Notre Dame — last year's Fighting Irish squad had 14 games in which it allowed 50 points or fewer.

Notre Dame's defensive effort has extended to smaller increments as well. In their last 37 halves of basketball (dating back to the second half against No. 7/6 Duke on Nov. 26), the Fighting Irish have held their opponents to 25 points or fewer 24 times, including 15 halves when the opposition didn't crack 20 points.

'Tis The Season For Taking

Fueled by its aggressive defense, Notre Dame has been in the taking mood this year, forcing its opponents into at least 20 turnovers in 16 games thus far, with Fighting Irish foes averaging 24.1 giveaways per game, and Notre Dame chalking up a +7.83 turnover margin that is fifth-best in the nation.

The Fighting Irish wasted little time in setting the tone for their opponents this season, forcing a combined 112 turnovers in their first three games, an average of 37.3 per night, and converting those into 142 points (47.3 ppg.). That run was highlighted by an opponent season-high 46 turnovers against Akron on Nov. 11 at Purcell Pavilion, the third-most takeaways in school history, and second-most in the program's Division I era (49 vs. New Hampshire on Nov. 12, 2010).

The Fighting Irish have been especially hard on opponents in their 13 home games this season, forcing 27.8 turnovers per game and collecting at least 19 in each Purcell Pavilion contest thus far.

The Five-Finger Discount

Notre Dame comes into Tuesday's game ranked second in the nation in steals with 14.0 thefts per game. The Fighting Irish also have recorded double-digit steals in 18 games this season, including three contests with 20-plus steals.

Highlighting this year's takeaway brigade for Notre Dame was a season-high 29-steal performance in the opening night victory against Akron on Nov. 11 at Purcell Pavilion. The Fighting Irish followed that up two days later with 25 thefts in a win over Indiana State, and nabbed 26 steals in a Dec. 28 win over Longwood.

Prior to last season, Notre Dame had posted 23 steals in a game just seven times in the first 33 years (and 991 games) of the Fighting Irish

Day of the Week Sunday

011-12

? Trends

Sunday	4-1
Monday	1-0
Tuesday	4-0
Wednesday	3-0
Thursday	1-0
Friday	4-0
Saturday	6-0

Time of Game

Day games (before 6 p.m local time)	11-1
Night games (6 p.m. or later local time)	12-0

Location Home games

Road games	8-1
Neutral site games	2-0
Halftime score	
Landing of the half	01.0

Leading at the half	21-0
Tied at the half	1-0
Trailing at the half	1-1

Iwo or fewer double-figure scorers	2-0
Three double-figure scorers	8-1
Four double-figure scorers	6-0
Five or more double-figure scorers	7-0

Rebounding margin

Individual scoring

Grab more rebounds than opponents	20-0
Grab same number of rebounds	1-0
Grab fewer rebounds than opponents	2-1

Field goal shooting

Higher pct. than opponent	22-0
Same pct. as opponent	0-0
Lower pct. than opponent	1-1
Shoot 45% or better	13-0
Shoot less than 45%	10-1
Hold opponent under 40%	18-0

Free throw margin

Make more free throws	19-0
Make same number of free throws	3-0
Make fewer free throws	1-1

Turnovers

Commit fewer turnovers	17-0
Commit same number of turnovers	2-1
Commit more turnovers	4-0

Miscellaneous

Vs. Top 25 (AP or ESPN/USA Today polls)	8-1
On commercial television	8-1
In white jerseys	11-0
In alternate white jerseys (green trim)	3-0
In alternate white jerseys (pink trim)	0-0
In blue jerseys	9-1
In green iersevs	0-0

Margin of Victory

1-0
2-0
1-1
3-0
16-0
1-0

Conference Affiliation

America East	1-0
Atlantic Coast	1-0
Atlantic Sun	1-0
BIG EAST	10-0
Big Ten	1-0
Big 12	0-1
Conference USA	1-0
Independent	1-0
Ivy League	1-0
Mid-American	1-0
Missouri Valley	2-0
Pac-12	1-0
Southeastern	2-0

Month

Month	
November	5-1
December	8-0
January	9-0
February	1-0
March	0-0
April	0.0





Notre Dame Quick Facts

Official Name: University of Notre Dame

Location: Notre Dame, Ind.

Enrollment: 8,372 (undergraduate) / 11,985 (overall)

Founded: 1842
Colors: Gold and Blue
Nickname: Fighting Irish

School Fight Song: Notre Dame Victory March

Conference: BIG EAST

Arena: Purcell Pavilion at the Joyce Center (cap. 9,149)

President: Rev. John I. Jenkins, C.S.C

Provost: Thomas G. Burish

Executive Vice President: John Affleck-Graves NCAA Faculty Representative: Patricia Bellia

Director of Athletics: Jack Swarbrick

Senior Deputy Athletics Director/SWA: Missy Conboy Associate Athletics Director (WBB): Jill Bodensteiner

Head Coach: Muffet McGraw (Saint Joseph's (Pa.) '77)

Record: 667-253 (.725) - 30th season **At Notre Dame:** 579-212 (.732) - 25th season

At Purcell Pavilion: 290-54 (.843)
Associate Head Coach:

Jonathan Tsipis (North Carolina '96) - 9th season

Associate Coach:

Carol Owens (Northern Illinois '90) - 12th season

Assistant Coach:

Niele Ivey (Notre Dame '00) - 5th season

Coordinator of Basketball Operations:

Stephanie Menio (Pittsburgh '04) - 7th season

Associate Director of Operations & Technology:

Angie Potthoff (Penn State '97) - 7th season

Athletic Trainer: Anne Marquez

Strength & Conditioning Coach: Craig Cheek

Academic Counselor: Chad Grotegut

Equipment Manager: Kathy Speybroeck

Student Managers:

Lucy Eckard (Sr., Orinda, Calif.) Nick Sigmund (Sr., Lakewood, Ill.)

Women's Basketball History

35th Season:

1st game, Dec. 3, 1977 vs. Valparaiso (W, 48-41)

All-Time Record: 743-311 (.705)

Record At Purcell Pavilion: 35th season, 367-88 (.807)

Record In The BIG EAST (regular season):

17th season, 211-63 (.770)
Conference/Membership Affiliations:

AIAW D-III independent (1977-78 through 1979-80)

AIAW D-I independent (1980-81)

NCAA D-I independent (1981-82 through 1982-83)

North Star (1983-84 through 1987-88)

*Midwestern Collegiate (1988-89 through 1994-95) BIG EAST (1995-96 to present)

Regular-Season Conference Championships (8):

North Star - 1985, 1986

*Midwestern Collegiate - 1989, 1990, 1991, 1994, 1995 BIG EAST - 2001

Conference Tournament Championships (5):

North Star - N/A

*Midwestern Collegiate - 1989, 1990, 1991, 1992, 1994

BIG EAST - None

NCAA Championship Appearances (18):

National Champion - 2001

National Finalist - 2011

Final Four - 1997, 2001, 2011

Elite 8 - 1997, 2001, 2011

 $Sweet\ 16-1997,\ 1998,\ 2000,\ 2001,\ 2003,\ 2004,\ 2008,\ 2010,\ 2011$

Berths - 1994, 1996-2011

Consecutive NCAA Championship Appearances:

16 (1996-present)

NIT Appearances (4):

1986 (3rd place), 1989 (7th place), 1991 (8th place),

1995 (3rd place)

Consecutive Postseason Appearances:

18 (1994-present); 17 NCAAs, 1 NIT

* - now known as the Horizon League

EAST

women's basketball program, and only three games with 25-plus steals in that time, none since a then-record tying 29 steals at Saint Louis on Jan. 31, 1991. What's more, Notre Dame had not earned a conference steals title since 1989-90, when it led the Midwestern Collegiate Conference (now the Horizon League) with 10.9 spg.

Yet, in the past two years (63 games), the Fighting Irish have had eight 23-steal games, with five outings of at least 25 thefts, and they claimed last year's BIG EAST steals crown with 11.8 steals per game during regular-season league play.

Individually, Notre Dame has 10 different players with double-digit steals this season (including three with at least 50 thefts), led by junior guard **Skylar Diggins**, who is fourth in the conference at 2.5 steals per game, and fifth-year senior guard **Brittany Mallory**, who is sixth at 2.3 spg.

Helping Hands

Continuing a trend from last season, Notre Dame has shared the basketball very well during the first 23 games of the year.

In the latest NCAA statistics report, the Fighting Irish are second in the nation (and second in the BIG EAST) at 19.9 assists per game, including a season-high 33 assists against Pittsburgh on Jan. 17 (one of 13 games with 20-or-more assists this year, including six with 25 assists).

Individually, junior guard **Skylar Diggins** is 14th in the nation in assists (BIG EAST-best 5.9 apg.) and 12th in the country with a 2.39 assist/turnover ratio (also tops in the conference).

What's more, Notre Dame has assisted on 65.7 percent of its field goals this season (478 of 727), compared to last year when the Fighting Irish registered assists on 60.9 percent of their baskets (669 of 1,099), with 16 games of at least 20 assists.

Experience Matters

Notre Dame has benefited from an experienced lineup this season, using the same starting five (guards **Skylar Diggins**, **Brittany Mallory**, **Kayla McBride** and **Natalie Novosel**, and forward **Devereaux Peters**) for all but two games this year (Dec. 30 at Mercer, when senior guard and Atlanta-area native **Fraderica Miller** earned the nod in her homecoming game; Jan. 7 vs. No. 2 Connecticut).

The foundation of this stable lineup has been the quartet of Diggins, Mallory, Novosel and Peters, who also started 34 of 39 games last year (Mallory missed two games with an ankle injury and came off the bench for two more, while Diggins relinquished her starting spot for Senior Day last year to allow walk-on forward Mary Forr to make the start). In the four games Mallory was not in the lineup last year, McBride earned the first starts of her college career.

Collectively, the current Notre Dame lineup has started 315 games in their careers (Diggins-92, Novosel-67, Peters-66, Mallory-64, McBride-26).

Spread The Wealth

Notre Dame has featured a balanced offense thus far, with at least three players scoring in double figures in 21 games, and at least four

2011-12 Notre	Dame	Top	Bench	Scorers
---------------	------	-----	-------	---------

Player	Points	Opponent/Date
Markisha Wright	24	at Mercer, 12/30/11
Natalie Achonwa	20	at Creighton, 12/4/11
Natalie Achonwa	19	Pittsburgh, 1/17/12
Kaila Turner	17	at Mercer, 12/30/11
Natalie Achonwa	16	DePaul, 2/5/12
Natalie Achonwa	15	at Rutgers, 1/31/12
Natalie Achonwa	15	Kentucky, 12/18/11
Kaila Turner	14	Pittsburgh, 1/17/12
Markisha Wright	14	Indiana State, 11/13/11
Natalie Achonwa	13	at Mercer, 12/30/11
Kaila Turner	13	UCF, 12/20/11
Natalie Achonwa	12	UCF, 12/20/11
Markisha Wright	12	Akron, 11/11/11
Markisha Wright	11	Pittsburgh, 1/17/12
Kayla McBride	11	at Mercer, 12/30/11
Natalie Achonwa	11	at Purdue, 12/10/11
Ariel Braker	10	Villanova, 1/21/12
Kayla McBride	10	Connecticut, 1/7/12
Fraderica Miller	10	Longwood, 12/28/11
Fraderica Miller	10	Indiana State, 11/13/11
Game-high scorers in italic	S	

double-digit scorers in 13 games, including a season-high (and school record-tying) eight with at least 10 points against Pittsburgh on Jan. 17.

During the past three seasons (2009-10 to present), Notre Dame is 47-4 (.922) when it has at least four players score in double figures, with two of those losses coming in overtime (March 28, 2010 - 77-72 vs. Oklahoma in NCAA Sweet 16 at Kansas City; Nov. 18, 2010 - 86-83 in double overtime vs. UCLA at Purcell Pavilion) and a third by a single point (Feb. 28, 2011 - 70-69 at DePaul).

The Fighting Irish also have had six different players lead them in scoring this season. Five of the six leading scorers this year also have registered at least one 20-point game to date, while 10 different Notre Dame players (of the 11 healthy Fighting Irish who have seen action to date) have scored in double figures at least once this year.

Improvement Continues On The Glass

After averaging 37.2 rebounds in its first six games (and holding the upper hand in that category only three times, with an aggregate minus-2 rebounding margin), Notre Dame has featured a marked improvement on the boards since its return from the Bahamas after the Thanksgiving weekend.

In their last 18 games, the Fighting Irish are averaging 43.7 rebounds a night, with an average rebounding margin of +14.8 rpg. Furthermore, Notre Dame has grabbed at least 40 rebounds 15 times in the past 18 games after not reaching that mark once in its first six contests.

According to the latest NCAA statistics report, Notre Dame ranks eighth in the country in rebounding margin (+10.9 rpg.) this year.

Windy City Warrior

Fifth-year senior forward **Devereaux Peters** is in the midst of one of the best stretches of her college career, averaging 15.7 points and 10.7 rebounds per game with a .612 field goal percentage (41-of-67) in her last six outings.

Here's a look at some of the rare feats Peters (the Jan. 23 BIG EAST Player of the Week and a member of last week's BIG EAST Honor Roll) has been accomplished in the past two weeks:



- Peters chalked up consecutive double-doubles against No. 7/9 Tennessee (16 points, 16 rebounds), at St. John's (18 points, 15 rebounds), and at No. 13/14 Rutgers (10 points, career-high 17 rebounds) while adding a career high-tying six assists vs. UT and a season-best five blocks at St. John's.
- Peters is the first Notre Dame player with three consecutive 15-rebound games since Feb. 16-24, 1979, when Jane Politiski had four consecutive games with at least 15 rebounds during the program's AIAW Division III era (21 at Marion, 15 vs. Valparaiso, 18 vs. Saint Mary's-Ind., 16 vs. St. Joseph's-Ind.).
- Peters is the fifth Fighting Irish player with three 15-rebound games in a single <u>season</u>, with **Katryna Gaither** the last to do so (four in 1996-97). The others in this elite club are **Jane Politiski** (school-record seven in 1977-78, four in 1978-79), **Shari Matvey** (five in 1979-80) and **Letitia Bowen** (three in 1992-93, four in 1993-94).
- Peters became the first Notre Dame player in nearly 20 years to record back-to-back 15-point/15-rebound games. Letitia Bowen was the last to pull that off, doing so on Dec. 21, 1992, vs. No. 20 Georgia (16 points, 15 rebounds) and then again on Dec. 30, 1992, vs. Georgetown (16 points, 18 rebounds).
- Peters became the first Fighting Irish player with three consecutive double-doubles since the 2004 NCAA Championship, when Jacqueline Batteast did so against Missouri State (17p/11r), Middle Tennessee (22p/12r) and No. 5/7 Penn State (22p/12r) from March 21-27, 2004.

The Diggins Factor

Notre Dame has posted an 83-15 (.847) record in the past three seasons, a mark that can be traced in no small part to the arrival of guard

Skylar Diggins. The South Bend native has helped lead the Fighting Irish to a spot in the 2011 NCAA national championship game and a berth in the 2010 NCAA Sweet 16, as well as a 13-9 record against AP Top 25 teams (7-7 vs. the AP Top 10) and an active 62-game winning streak against unranked opponents

ND Before & Since Skylar Diggins' Arrival

	07-09	'10-12
PPG	72.7	78.7
90p gms	11	21
30p wins	15	31
Opp <40p	2	12
Opp <50p	14	34
FG%	.434	.473
APG	14.8	18.2
A/TO ratio	0.94	1.08
SPG	10.7	13.1
Opp TO/gm	20.5	22.8

NOTE: ND played 97 games in three years prior to Diggins' arrival for 2009-10 season, has played 98 games since.

(not appearing in the AP poll) since the start of the 2009-10 season.

Upon closer examination, Notre Dame's 15 losses in Diggins' career primarily have been verdicts that could have gone either way, with nine decided by single digits (five that were in doubt inside the final minute), and two that went to overtime.

With Diggins in uniform, the Fighting Irish have posted two of the top 10 most prolific offensive seasons in school history, averaging 77.0 ppg. last year after logging 77.1 ppg. in her freshman season (and Notre Dame is on pace to go well beyond those figures this year).

In addition, thanks to Diggins' penchant for steals (she has a 2.29 spg. career mark), the Fighting Irish have recorded the top two single-season steal marks in program history with 495 thefts last year and 450 steals the season before. Last season also saw Notre Dame post the third-best defensive scoring average in school history, allowing just 56.2 ppg. (the best since the 2000-01 Fighting Irish yielded 55.8 ppg. en route to the national championship).

A Rally To Remember

Notre Dame tied a school record by digging out of an 18-point second-half hole to defeat No. 7/6 Duke, 56-54 on Nov. 26 in the Junkanoo Jam Freeport Division championship game at

St. Georges High School in Freeport, Bahamas.

N e a r l y three years earlier on Dec. 30, 2008, the Fighting Irish trailed 46-28 at No. 20/19

ND Largest Comeback Wins

- 18 vs. Duke (11/26/11) W, 56-54 (trailed 38-20 19:15 left in 2nd)
- 18 at Vanderbilt (12/30/08) W, 59-57 (trailed 46-28 15:56 left in 2nd)
 16 vs. Connecticut (3/30/01) W, 90-75
- (trailed 47-31 2:02 left in 1st) 15 vs. Pittsburgh (2/28/06) - W, 72-65
- 15 vs. Pittsburgh (2/28/06) W, 72-69 (trailed 38-23 2:26 left in 1st)

Vanderbilt with 15:56 left and came back to win, 59-57 at Memorial Gym in Nashville, Tenn.

This year's comeback victory over Duke marked the fourth time in program history Notre Dame has ralled from a deficit of 15 points or more to post a victory, with all four of these comebacks occurring in the past 11 seasons.

Beat The Clock

Senior guard **Natalie Novosel** hit a running bank shot at the foul line as the buzzer sounded to give Notre

Dame a 56-54 win over No. 7/6 Duke on Nov. 26 in the Junkanoo Jam Freeport Division championship game at St. Georges High School

Novosel In Crunch Time

in Freeport, Bahamas.

Novosel's buzzer-beater was the first winning shot at the horn by a Notre Dame player since Jan. 10, 2006, when **Megan Duffy** scored the last of her career-high 32 points with an off-handed layup at the overtime siren to earn a 67-65 win over Marquette at Purcell Pavilion.

Notre Dame also has had several players nail winning shots in the final minute of games during recent seasons. Prior to Novosel, **Ashley Barlow** was the last Fighting Irish player to pull off such late-game heroics, canning a three-pointer with 34.2 seconds remaining to help Notre Dame take a 74-73 win at Syracuse on Jan. 30, 2010.

Another notable recent "beat-the-clock" moment for Notre Dame occurred on Dec. 5, 2007, when **Charel Allen** sank a foul-line jumper with 0.8 seconds remaining in overtime, lifting the Fighting Irish to an 86-84 win at Bowling Green.

Notre Dame Superlatives In The BIG EAST Era (1995-96 to present)

Longest winning streak: 23 games (Nov. 17, 2000-Feb. 14, 2001)

Longest BIG EAST winning streak: 15 games (Jan. 5-Feb. 22, 2000)

Longest losing streak: 3 games, four times (most recently: Feb. 24-March 3, 2007)

Longest BIG EAST losing streak: 3 games, twice (most recently: Feb. 24-March 3, 2007)

*Most points scored in a game: 128 at Mercer, Dec. 30, 2011

*Most points scored in a BIG EAST game: 120 vs. Pittsburgh, Jan. 17, 2012

Fewest points scored in a game: 38 vs. Villanova, Jan. 24, 2004

Fewest points scored in a non-BIG EAST game: 39 vs. Villanova, March 9, 2003 (tournament)

Most points allowed in a game: 106 by Connecticut, Dec. 8, 1998

Most points allowed in a non-BIG EAST game: 96 by Connecticut, March 2, 1999 (tournament)

Fewest points allowed in a game: 21 by Southeast
Missouri State, Jan. 2, 2011

Fewest points allowed in a BIG EAST game: 31 by St. John's, Feb. 13, 2002

*Largest margin of victory: 86 at Mercer (128-42), Dec. 30, 2011

*Largest margin of victory in BIG EAST game: 76 vs. Pittsburgh, Jan. 17, 2012

*Largest margin of victory in home game: 76, twice (MR: vs. Pittsburgh, Jan. 17, 2012)

*Largest margin of victory in road game: 86 at Mercer (128-42), Dec. 30, 2011

Largest losing margin: 39 at Tennessee (89-50), March 17, 2002

Most points allowed in a win: 93 by Illinois (101-93), Nov. 24, 1998

Most points scored in a loss: 84 vs. Texas A&M (88-84, ot), Dec. 3, 1995

Fewest points scored in a win: 38 vs. Villanova (38-36), Jan. 24, 2004

Fewest points allowed in a loss: 48 vs. Villanova (48-45), Feb. 26, 2002

*Largest deficit overcome to win a game: 18, twice (MR: vs. Duke (56-54), Nov. 26, 2011)

Largest deficit overcome to win a home game: 15 vs.
Pittsburgh (72-65), Feb. 28, 2006

Largest lead given up in a loss: 17 vs. Texas Tech (69-65), March 25, 2000

Most consecutive points scored: 36 vs. Southeast Missouri State (97-21), Jan. 2, 2011

Most consecutive points scored (start of game): 36 vs. Southeast Missouri State (97-21), Jan. 2, 2011

*Largest halftime lead: 43 vs. Indiana State (58-15), Nov. 13, 2011

Largest halftime deficit: 26 at Tennessee (53-27), March 17, 2002

*Highest field goal percentage: .702 (40-57) at Mercer, Dec. 30, 2011

Lowest field goal percentage: .220 (13-59) at Seton Hall, March 1, 2005

Highest three-point percentage: 1.000 (5-5) vs. Duke, Nov. 17, 2004

Highest free throw percentage: 1.000 (18-18) at Valparaiso, Nov. 30, 2004

Most three-point field goals made: 13, twice (most recently: at Miami (Fla.), Jan. 2, 2002)

*Most free throws made: 43 at Mercer, Dec. 30, 2011

Most rebounds: 67 vs. Duke, Nov. 21, 1998

*Most assists: 33 vs. Pittsburgh, Jan. 17, 2012

Most blocked shots: 16 vs. Boston College, Feb. 10, 2002

Most steals: 36 vs. New Hampshire, Nov. 12, 2010

Most turnovers forced: 49 vs. New Hampshire,
Nov. 12, 2010

Fewest turnovers committed: 3 at Maryland, Nov. 16, 2007

^{* -} mark set during 2011-12 season



2011-12



F Natalie Achonwa

BIG EAST Weekly Honor Roll (Feb. 6)

G Skylar Diggins

John R. Wooden Award Midseason Top 20 List
BIG EAST Player of the Week (Jan. 9)
BIG EAST Player of the Week (Nov. 21)
BIG EAST Weekly Honor Roll (Jan. 30)
BIG EAST Weekly Honor Roll (Jan. 2)
BIG EAST Weekly Honor Roll (Nov. 28)
Junkanoo Jam (Freeport Division) All-Tournament Team
Preseason WNIT All-Tournament Team
Associated Press Preseason All-American
ESPN.com Preseason All-American
Sporting News Preseason First-Team All-American
Athlon Sports Preseason First-Team All-American
WBCA/State Farm Wade Trophy Watch List
Naismith Trophy Watch List
BIG EAST Preseason Player of the Year
Preseason All-BIG EAST (unanimous)

G Natalie Novosel

Lowe's Senior CLASS Award Finalist
John R. Wooden Award Midseason Top 20 List
Junkanoo Jam (Freeport Division) MVP
BIG EAST Player of the Week (Dec. 19)
BIG EAST Weekly Honor Roll (Jan. 16)
Preseason WNIT All-Tournament Team
Sporting News Preseason Second-Team All-American
WBCA/State Farm Wade Trophy Watch List
Naismith Trophy Watch List
Preseason All-BIG EAST

F Devereaux Peters

BIG EAST Player of the Week (Jan. 23)
BIG EAST Weekly Honor Roll (Jan. 30)
Associated Press Preseason All-American (hon. mention)
Sporting News Preseason Third-Team All-American
WBCA/State Farm Wade Trophy Watch List
John R. Wooden Award Watch List
Naismith Trophy Watch List
Preseason All-BIG EAST

F Markisha Wright

BIG EAST Freshman of the Week (Jan. 2)

Top Purcell Pavilion Crowds

IUH	ruice	II Favilluli Gluv	/uə					
Rk.	Date	Opponent	Result	Atten.				
T1.	1/15/01	#1 Connecticut	W, 92-76	11,418*				
T1.	2/24/01	Georgetown	W, 65-53	11,418*				
	12/31/05	#1 Tennessee	L, 51-62	11,418*				
T1.	1/5/08	#3 Tennessee	L, 63-87	11,418*				
T1.	1/27/08	#1 Connecticut	L, 64-81	11,418*				
T1.	12/7/08	#17 Purdue	W, 62-51	11,418*				
7.	12/2/07	Michigan	W, 77-46	10,825				
8.	1/27/09	Rutgers	L, 68-78	10,082				
9.	2/8/09	#25 DePaul	W, 62-59	10,011				
10.	2/10/02	#16 Boston College	W, 60-44	9,676				
11.	3/19/01	Michigan (NCAA)	W, 88-54	9,597				
12.	12/3/06	Indiana	L, 51-54	9,494				
13.	1/4/03	#7 Purdue	L, 54-71	9,483				
T14.	12/31/09	#18 Vanderbilt	W, 74-69	9,149*				
T14.	1/24/10	#16 West Virginia	W, 74-66	9,149*				
T14.	2/6/10	Pittsburgh	W, 86-76	9,149*				
T14.	2/14/10	DePaul	W, 90-66	9,149*				
T14.	2/23/10	Marquette	W, 82-67	9,149*				
T14.	3/1/10	#1 Connecticut	L, 51-76	9,149*				
T14.	12/5/10	Purdue	W, 72-51	9,149*				
T14.	1/8/11	#2 Connecticut	L, 76-79	9,149*				
T14.	1/23/11	St. John's	W, 69-36	9,149*				
T14.	2/12/11	Rutgers	W, 71-49	9,149*				
T14.	2/26/11	Cincinnati	W, 66-48	9,149*				
T14.	12/18/11	#8 Kentucky	W, 92-83	9,149*				
T14.	12/28/11	Longwood	W, 92-26	9,149*				
T14.	1/7/12	#2 Connecticut	W, 74-67 (ot)	9,149*				
T14.	1/21/12	Villanova	W, 76-43	9,149*				
T14.	1/23/12	#7 Tennessee	W, 72-44	9,149*				
	2/5/12	DePaul	W, 90-70	9,149*				
* = indicates sellout crowd (11,418 thru '08-09; currently 9,149)								

* = indicates sellout crowd (11,418 thru '08-09; currently 9,149, Rankings from AP poll // **Boldface** games played in 2011-12

EAST

The Model Of Consistency

The Jan. 23 win over No. 7/9 Tennessee marked the end to a remarkable streak, as senior guard/tri-captain **Natalie Novosel** was held to four points, her first single-digit point total since March 7, 2011, when she had eight points in Notre Dame's 71-67 BIG EAST Championship

semifinal win over No. 9/13 DePaul at the XL Center in Hartford, Conn.

Novosel's 27 - g a m e double-digit scoring streak is the secondlongest in school his-

ND Consecutive Games Scoring In Double Figures

76 Katryna Gaither (Dec. 28, 1994-Jan. 21, 1997)

27 Natalie Novosel (March 8, 2011-Jan. 21, 2012)

a m e de digit streak econdest in (Dec. 4, 1987-Feb. 25, 1988)

24 Beth Morgan (Feb. 10, 1994-Jan. 19, 1995)
25 Ruth Riley (Dec. 3, 2000-Feb. 27, 2001)
26 Sandy Botham (Dec. 4, 1987-Feb. 25, 1988)

tory, and was the longest by a Fighting Irish player in 15 seasons.

Katryna Gaither staked an ironclad claim to the school record with a remarkable 76-game double-figure scoring streak from 1994-97.

A Grand Trio

Notre Dame has had two of its captains score their 1,000th career point this season — senior guard **Natalie Novosel** hit the milestone on a free throw with 14:20 remaining on Nov. 13 against Indiana State, while fifth-year senior forward **Devereaux Peters** reached the landmark on a layup 16:52 left on Dec. 28 vs. Longwood.

Novosel currently ranks 16th in school history with 1,343 points, while Peters became the 30th member of the Fighting Irish 1,000-Point Club and presently stands 25th with 1,147 points.

Together with junior guard **Skylar Diggins** (10th with 1,471 points), Notre Dame has three

active players in that elite Fighting Irish club for the third time in school history. In both 2000-01 and 2009-10, Notre Dame also had three 1,000-point

	ND 1,000-Point Scorers
8.	Charel Allen ('04-'08) 1,566
9.	Ashley Barlow ('06-'10) 1,492
10.	♦Skylar Diggins ('09-pres.) 1,471
14.	Lindsay Schrader ('05-'10) 1,429
15.	Shari Matvey ('79-'83) 1,373
16.	♦Natalie Novosel ('08-pres.) 1,343
22.	Krissi Davis ('87-'91) 1,194
23.	Courtney LaVere ('02-'06) 1,150
24.	Becca Bruszewski ('07-'11) 1,148
25.	Devereaux Peters ('07-pres.) 1,147

players on the roster, with the third reaching that total in her final career game (**Kelley Siemon** in 2001 NCAA national championship game vs. Purdue, **Melissa Lechlitner** in 2010 NCAA Sweet 16 game vs. Oklahoma).

The Fighting Irish could have a fourth player reach the scoring millennium later this season — fifth-year senior guard **Brittany Mallory** has 896 career points. Should Mallory hit the 1,000-point mark, it would be the first time in the 35-year history of Notre Dame women's basketball that a quartet of active 1,000-point scorers were on the roster at the same time.

What's more, Peters became the seventh player from Notre Dame's 2009-10 NCAA Sweet 16 team to reach the 1,000-point plateau during her career, along with Diggins, Novosel, Lechlitner, **Ashley Barlow** (ninth at 1,492), **Lindsay Schrader** (14th at 1,429) and **Becca**

Bruszewski (24th at 1,148) — and that doesn't even include Mallory, who also was part of that season's 13-player roster.

More Than Tough Enough

Fifth-year senior guard/tri-captain **Brittany Mallory** is closing in on a a somewhat-overlooked and key career milestone, as she has tied the school record with 136 career games played, matching the total of her former teammate and co-captain **Becca Bruszewski**, who also played in 136 games from 2007-11.

Aside from the 2008-09 season that Mallory largely missed after injuring her knee in the seventh game at Michigan, she has missed only three other games in her career to date — one as a freshman in 2007-08 (at Richmond) due to an acute illness and two last season (at Kentucky, vs. IUPUI) following an ankle injury suffered against UCLA.

Not bad for a player who also was an All-America lacrosse standout coming from the McDonogh School in suburban Baltimore. In fact, head coach **Muffet McGraw** foreshadowed Mallory's endurance at Notre Dame way back on Signing Day, when she said — "You know she's going to be tough when she's used to getting beat in the head with a lacrosse stick every day."

Game #24 Recap: DePaul

Notre Dame was nearly perfect on offense for a 16-minute stretch against No. RV/23 DePaul.

Yet after the game, coach **Muffet McGraw** was more concerned about the team's defense in the second-ranked Fighting Irish's 90-70 win over the visiting Blue Demons on Sunday.

The offense couldn't get much better during that 16-minute stretch. Notre Dame (23-1, 10-0 BIG EAST) didn't miss many shots during its 56-point first half. The Fighting Irish shot a blistering 72 percent from the field. From the 13:54 mark of the first half to the 17:18 mark in the second half, they hit 22 of their 24 shots to build a 34-point lead.

McGraw started subbing liberally and the Blue Demons rallied behind Jasmine Penny's 24 points and Katherine Harry's 20.

DePaul (17-7, 5-5) was coming off an 86-61 rout of No. 14/12 Louisville on Jan. 31. The Blue Demons, who are down to only seven healthy players because of injuries, had a much tougher time against Notre Dame.

Natalie Novosel scored 17 of her 21 points in the first half. Skylar Diggins had a double-double (11 points, 10 assists), Brittany Mallory scored a season-high 14, Devereaux Peters 11, and reserve Natalie Achonwa added 16.

Beyond The Box Score — DePaul

- Notre Dame logged its 20th consecutive home victory, its longest since a 25-game Purcell Pavilion winning streak from 2003-04.
- Notre Dame's current 10-game BIG EAST win streak is its longest since 2000-01, when the Fighting Irish won their first 12 conference games.
- Notre Dame is 8-1 against ranked opponents this season (DePaul was No. 23 in the ESPN/ USA Today coaches' poll at tipoff), including a 4-0 record at home.
- DePaul still leads the all-time series with

Notre Dame, 19-17, although the Fighting Irish have won six of the past seven in the series — they also are 10-6 against the Blue Demons at Purcell Pavilion (where they have won seven of their last eight matchups).

- Notre Dame shot a season-high 60 percent from the three-point line, and tied its season best with nine three-pointers made.
- Diggins registered her third double-double of the season, and fifth of her career.
- Diggins also chalked up her fourth doubledigit assist game of the season, the most by a Fighting Irish player in one year since 2004-05, when Megan Duffy also had four 10-assist outings.
- In addition to her season-high 14 points, Mallory tied her season best with four threepointers made.
- Mallory moved into a tie for sixth place in school history with 139 career three-pointers, drawing even with former teammate Ashley Barlow (139 from 2006-10).
- Novosel logged her seventh 20-point game of the season, and 14th of her career.
- Novosel moved into a tie for 10th place on Notre Dame's career games played list with 129, equaling the totals by Ericka Haney (1998-2002) and Charel Allen (2004-08).
- Peters jumped to a tie for eighth place in program history with 774 career rebounds, drawing even with Sandy Botham (1984-88) in that category.

Polling Station

Notre Dame is ranked No. 2 in this week's Associated Press poll, its 14th consecutive week in the top five of the media balloting. The Fighting Irish also earned a preseason No. 2 ranking that was their highest since the final 2000-01 poll (taken before the NCAA Championship), and also was the highest Notre Dame had ever been ranked in the AP preseason poll, topping its No. 4 debut in 2009-10.

Notre Dame received six first-place votes in the 2011-12 AP preseason poll (and four the following week), the first time it received consideration for the top spot since March 11, 2001, when the Fighting Irish earned five first-place votes (they were ranked No. 2 after falling at Connecticut, 79-76 in the BIG EAST tournament final). The previous week, Notre Dame had 33 first-place votes in its sixth week with the No. 1 ranking in the AP poll.

This week's No. 2 ranking marks the 91st consecutive AP poll appearance for the Fighting Irish, extending the program record that started with the AP preseason poll in 2007-08 (the old record was 59 consecutive weeks from 1998-2001). In fact, every current Notre Dame player has competed for a ranked Fighting Irish squad throughout her career. spending more than

AP Poll Appearances Active D-I Coaches

Summitt (Tenn) 613
 Landers (UGa) 474
 VanDerveer (Stan) 421
 Blair (TAMU) 260
 ♦McGraw (ND) 230

All-Time D-I Coaches

1. Summitt (Tenn) 613
2. Landers (UGa) 474
3. VanDerveer (Stan) 421
19. Blair (TAMU) 260
20. ◆McGraw (ND) 230
21. Weller (Md) 227

NOTE: through Feb. 6 AP poll; most recent team coached is listed

half (53) of those appearances in the AP Top 10.

This year's No. 2 preseason ranking also represents the 12th time in the past 13 years (starting with the 1999-2000 campaign) that Notre Dame has appeared in the initial AP poll, something only nine schools in the nation have done — Connecticut, Duke and Tennessee have shown up in all 13 during that span, while Georgia, North Carolina, Oklahoma and Stanford join the Fighting Irish with 12 preseason AP poll berths.

Notre Dame has been ranked in the AP poll for 230 weeks during the program's 35-year history, with every one of those appearances coming in the **Muffet McGraw** era (since 1987-88). McGraw ranks 11th among all active NCAA Division I head coaches for weeks in the AP poll, and 20th all-time in that category.

In addition, the Fighting Irish were No. 2 in last week's ESPN/USA Today/WBCA coaches' poll, holding that spot for the fourth consecutive week after they also held it for the first two weeks of the season. Like the AP poll, Notre Dame earned its best-ever preseason ranking (second) in the coaches' poll, topping its No. 5 placement to begin the 2000-01 campaign. The Fighting Irish also collected five first-place votes in this year's preseason coaches' survey (and two a week later), their first nods for the top spot since the final '00-01 balloting, when they received all 40 first-place votes after winning the national championship.

Notre Dame has been ranked in the coaches' poll for 91 of the past 92 weeks (not counting this week's poll that will come out Tuesday afternoon), falling just outside the Top 25 in the final poll of the 2008-09 season. Nevertheless, the Fighting Irish have appeared in the coaches' poll for a total of 222 weeks during their history (all coming during McGraw's tenure).

This marks the fourth consecutive season Notre Dame has been ranked in the top 10 of the ESPN/USA Today/WBCA poll, as well as 10 of the past 14 campaigns (1998-99 to present).

More Polling Data

Notre Dame head coach Muffet McGraw is one of 31 people in NCAA Division I women's basketball history who have both played for and coached a team that has appeared in the Associated Press Top 25 poll.

Besides her 230 AP poll appearances while coaching at Notre Dame, McGraw was the starting point guard at Saint Joseph's (Pa.) as a senior in 1977, helping the Hawks to No. 3 in the nation.

Of the 31 people on this list, 16 currently are NCAA Division I head coaches (see accompanying chart), with McGraw and Baylor's

AP Poll Appearances As Player & Coach (active coaches only)

Amanda Butler (Florida)
Cori Close (UCLA)
Sylvia Crawley (Boston Coll.)
June Daugherty (Wash. St.)
Nell Fortner (Auburn)
MaChelle Joseph (Ga. Tech)
Joanne McCallie (Duke)
Muffet McGraw (ND)
Katie Meier (Miami-Fla.)
Kim Mulkey (Baylor)
Kathy Olivier (UNLV)
Jennifer Rizzotti (Hartford)
Dawn Staley (S. Carollina)
Charli Turner-Thorne (Ariz. St.)
Coquese Washington (Penn St.)

NOTES: Current teams listed ... all coaches shown have made AP power with current teams except Daugherty (did so at Boise State and Washington) and Olivier (ICLA)... Butler and Olivier are coaching at their alma maters ... Turner-Thorne is on sabbatical for the 2011-12 season.

Terri Williams-Flournoy (G'town)

Kim Mulkey are the only active skippers to play for and coach a team in the AP poll, and coach Notre Dame head women's basketball coach **Muffet McGraw** announced Nov. 9 that three of the country's top high
school student-athletes have chosen to continue their academic and athletic careers with the Fighting Irish, each signing a
National Letter of Intent to attend Notre Dame beginning in the
fall of 2012.

Hannah Huffman, a 5-9 guard from Diablo, Calif. (Carondelet High School), Jewell Loyd, a 5-10 guard from Lincolnwood, Ill. (Niles West High School) and Michaela Mabrey, a 5-10 guard from Belmar, N.J. (Manasquan High School) all made their official commitments to the Fighting Irish during the early signing period.

All three student-athletes are rated among the top 40 players in the country by various national recruiting services. As a group, this trio currently is ranked No. 3 by multiple recruiting outlets and is a consensus top-10 class by all major services, giving Notre Dame a Top 25 class for the 16th consecutive year, a streak only two other schools in the country (Connecticut and Tennessee) can match.

A capsule look at the newest additions to the Notre Dame women's basketball program follows:

HANNAH HUFFMAN, 5-9, G (Diablo, Calif./Carondelet)

Statistics/Records: Beginning fourth year at Carondelet (combined record of 85-14, 859) ... career per-game statistical averages of 11.8 points, 4.5 rebounds, 3.5 assists and 2.7 steals ... coming off best season to date in 2010-11, helping Carondelet to 29-4 record and No. 20 national ranking by MaxPreps while averaging 16.3 ppg, 6.3 rpg., 3.6 apg, 3.5 apg, and 1.2 bpg. (led team in scoring assists and steals, finished second in rebounds and blocks) ... shot 53-percent from the floor, including 48-percent from three-point line, both of which also were team highs ... averaged 31.0 ppg, in final three games of state tournament, including a game-high 30 points in NorCal Division I championship game vs. Berkeley ... also played for high-powered East Bay Xplosion AAU team.

Awards/Honors: Sporting News honorable mention All-American (2011)... NorCall Preps/Rivals.com Northern California Division I Player of the Year (2011)... consensus all-state selection in 2011 ... three-time first-team all-state choice in her class ... 2011 first-team all-region pick ... 2011 San Francisco Chronicle Contra Costa/Tri-Valley Player of the Year ... 2011 first-team all-metro selection ... ranked 27th by All-Star Girls Report ... ranked 52nd by ESPN Hoopgurlz ... ranked 63rd by Blue Star Basketball.

JEWELL LOYD, 5-10, G (Lincolnwood, Ill./Niles West)

Statistics/Records: Entering fourth year as starter at Niles West (combined record of 71-22, .763) ... career per-game statistical averages of 25.0 points, 11.7 rebounds, 4.7 assists, 4.0 steals and 3.3 steals ...begins senior year with 2,241 career points, and could become just seventh player in Illinois girls' basketball history to score 3,000 points (only the third in 20 years) ... as a junior in 2010-11, averaged 30.1 ppg., 15.0 rpg., 4.5 spg., 4.1 apg. and 3.2 bpg., while registering 24 double-doubles (including one triple-double) and shooting 53-percent from the field ... played AAU ball for Midwest Elite with career per-game statistical averages of 24.0 points, 11.0 rebounds, 5.3 assists, 4.3 steals and 3.0 blocks ... member of 2010 USA Basketball Under-17 World Championship Team that went 8-0 and captured the gold medal in Toulouse, France ... averaged 8.6 points and 4.0 rebounds per game while shooting .460 from the field and .353 from the three-point line.

Awards/Honors: Naismith Player of the Year Watch List (2012) ... MaxPreps honorable mention All-American (2011) ... ESPN Rise Underclass All-American (2010) ... three-time all-state, all-area and all-conference selection ... ranked No. 3 in Class of 2012 by Blue Star Basketball, All-Star Girls Report and Collegiate Girls Basketball Report ... ranked No. 4 by ESPN Hoopgurlz.

MICHAELA MABREY, 5-10, G (Belmar, N.J./Manasquan)

Statistics/Records: Beginning fourth prep season (third at Manasquan)... career per-game statistical averages in two seasons at Manasquan of 24.8 points, 7.3 rebounds, 3.2 assists and 1.8 steals ... as a junior in 2010-11, averaged 23.4 ppg., 9.0 rpg., 5.9 apg. and 3.8 spg., while knocking down 42 three-pointers and .883 from the free throw line ... sparkled on AAU circuit, playing for New Jersey Demons.

Awards/Honors: 2011 second-team all-state selection ... 2011 all-metro (tri-state) first-team pick ... 2011 Coast Star Offensive Player of the Year ... 2010 Newark Star-Ledger Sophomore of the Year ... three-time all-region and all-conference choice ... ranked 20th by Blue Star Basketball ... ranked 32nd by ESPN Hoopgurtz ... ranked 36th by All-Star Girls Report ... ranked 76th by Collegiate Girls Basketball Report.

Notre Dame Incoming Class of 2012

Notice Danie incomin	9 01055 01 2012
Hannah Huffman	5-9, G, Diablo, Calif. (Carondelet)
Jewell Loyd	5-10, G, Lincolnwood, III. (Niles West)
Michaela Mabrey	5-10, G. Belmar, N.J. (Manasquan)



Record



INDIVIDUAL CAREER RECORDS

Sc	oring Average
1.	Beth Morgan (1993-97)18.6
2.	Katryna Gaither (1993-97)16.6
3.	Ruth Riley (1997-2001)15.8
4.	Jacqueline Batteast (2001-05)15.2
5.	♦Skylar Diggins (2009-p)15.0
Ca	reer 20-Point Games
4.	Jacqueline Batteast (2001-05)32
5.	Charel Allen (2004-08)29
	Trena Keys (1982-86)29
7.	♦Skylar Diggins (2009-p)27
Hid	ghest Field Goal Percentage (min. 400 att.)
3.	Heidi Bunek (1985-89)
4.	Sandy Botham (1984-88)588 (594-1010)
5.	Krissi Davis (1987-91)579 (462-798)
6.	◆Devereaux Peters (2007-p)560 (476-850)
7.	Carrie Bates (1981-85)553 (439-794)
M	ost 3-Point Field Goals Made
4.	Niele Ivey (1996-2001)190
5.	Megan Duffy (2002-06)161
6.	♦Brittany Mallory (2007-p)139
٥.	Ashley Barlow (2006-10)139
M	net Eroo Throws Mado
1	ost Free Throws Made Ruth Riley (1997-2001)518
2.	Beth Morgan (1993-97)447
3.	Megan Duffy (2002-06)403
4.	♦Natalie Novosel (2008-p)395
٦.	▼ Natalie 140 VOSEI (2000-р)
Mo	ost Rebounds
6.	DST REDOUNDS Lindsay Schrader (2005-10)828
7.	Margaret Nowlin (1988-92)826
8.	◆Devereaux Peters (2010-11)774
	Sandy Botham (1984-88)774
M	ost Assists
4.	Karen Robinson (1987-91)579
5.	Coquese Washington (1989-93)554
6.	Megan Duffy (2002-06)500
7.	♦Skylar Diggins (2009-p)439
R.A.	not Blocked Chate
1.	ost Blocked Shots Ruth Riley (1997-2001)370
2.	◆Devereaux Peters (2007-p)181
3.	Amanda Barksdale (1999-2002)170
0.	/ Intalida Balksdale (1999 2002)
Mo	ost Steals
3.	Ashley Barlow (2006-10)
_	Mary Gavin (1984-88)281
5.	♦Brittany Mallory (2007-p)247
6.	Karen Robinson (1987-91)228
7. 8.	Krissi Davis (1987-91)
	, , , , ,
Ga	mes Played
1.	♦Brittany Mallory (2007-p)136
_	Becca Bruszewski (2007-11)136
3.	Niele Ivey (1996-2001)132
4.	Melissa Lechlitner (2006-10)
	Ruth Riley (1997-2001)131
_	Sheila McMillen (1995-99)131
7.	Ashley Barlow (2006-10)
	Alicia Ratay (1999-2003)
	Julie Henderson (1996-2000)
10.	. ♦Natalie Novosel (2008-p)129
	Charel Allen (2004-08)
	Ericka Haney (1998-2002)129

that team to a national title (McGraw in 2001, Mulkey in 2005).

Half And Half

During the past 11 seasons, Notre Dame has been nearly unbeatable when it has the lead at halftime. The Fighting Irish are 237-18 (.929) since the start of the 2000-01 campaign when they go into the dressing room with the lead, including wins in 165 of their last 177 such contests (.932).

What's more, in the past three seasons (2009-10 to present), Notre Dame is 74-1 (.987) when leading at the half, with the only loss coming on April 5, 2011, in the NCAA national championship game at Conseco Fieldhouse in Indianapolis (Notre Dame led Texas A&M, 35-33 at intermission before falling 76-70).

The Best Offense Is A Good Defense...

During the past 17 seasons, Notre Dame has discovered that a solid defensive effort can almost certainly guarantee a victory. In fact, since the beginning of the 1995-96 season (Notre Dame's first in the BIG EAST Conference), the Fighting Irish have an amazing 249-15 (.943) record when they hold their opponents below 60 points in a game, including 19 contests this year.

...But Sometimes You Have To Score If You Want To Win

Not resting solely on its defensive laurels, Notre Dame also seemingly has found the magic mark when it comes to outscoring its opponents. During the past 17 seasons (since 1995-96), the Fighting Irish are 165-6 (.965) when they score at least 80 points in a game. The only blemishes on that record are three overtime losses to Texas A&M (88-84) and Michigan State (87-83) in 1995 and UCLA (86-83 in double OT) in 2010, as well as a 106-81 loss to Connecticut in 1998, an 81-80 loss to DePaul in 2008, and a 94-81 setback at Baylor in 2011

In the past three years (2009-10 to present), Notre Dame is 42-2 (.955) when topping the 80-point mark, having reached that level in 13 games this season and winning 12 times.

Now That's A Home Court Advantage

One of the hallmarks of Notre Dame's success has been its stellar play at home. In fact, the Fighting Irish have been virtually untouchable at home in recent years, winning 217 of their last 244 games (.889) at the 9,149-seat Purcell Pavilion, including winning streaks of 51 and 25 games in that span (and an active run of 20 in a row). Notre Dame also has a 118-19 (.861) record in BIG EAST Conference play at the former Joyce Center, sporting a program-record 31-game league winning streak at home before it ended with a 48-45 loss to Villanova in the '02 home finale.

The Fighting Irish have been particularly strong when it comes to non-conference games at home, winning 101 of their last 109 non-BIG EAST contests (.927) at Purcell Pavilion, dating back to the 1994-95 season. Five of the eight losses in that span came at the hands

of Big Ten Conference opponents (four by 12 points or less) — Wisconsin in 1996 (81-69), Purdue in 2003 (71-54), Michigan State in 2004 (82-73 OT), Indiana in 2006 (54-51) and Minnesota in 2009 (79-71) — with the other defeats coming to Tennessee in 2005 (62-51) and 2008 (87-63), and to UCLA in 2010 (86-83 in 2OT). The Purdue loss also snapped a 33-game nonconference home winning streak which began after the LIW setback

Since its inaugural season in 1977-78, Notre Dame has played all of its games at the former Joyce Center, posting a 367-88 (.807) record at the venerable facility. Three times (1999-2000, 2000-01 and 2003-04), the Fighting Irish went a perfect 15-0 at home, which was the school record for home victories in a season prior to the 2009-10 campaign, when Notre Dame went 16-1, capped by an 84-66 triumph over Vermont in the second round of the NCAA Championship.

Irish Are The Hottest Ticket In Town

The past two seasons have seen an unprecedented surge in fan support for Notre Dame women's basketball, as the Fighting Irish set new program records for the highest year-end NCAA attendance ranking (fourth in 2009-10), highest average attendance (8,553 fans per game in 2010-11) and most sellouts in a single season (six in 2009-10). And, as the old saying goes — "you ain't seen nothin' yet."

For the third consecutive year, Notre Dame fans exhausted the program's season ticket packages (7,500) and have snapped up singlegame ducats at a rate that helped the Fighting Irish already sell out a school record-tying six games (Dec. 18 vs. Kentucky, Dec. 28 vs. Longwood, Jan. 7 vs. Connecticut, Jan. 21 vs. Villanova, Jan. 23 vs. Tennessee, Feb. 5 vs. DePaul), and put two others (Feb. 12 vs. West Virginia and Feb. 25 vs. USF) within striking distance of a sellout.

What's more, through its first 13 home games this season, Notre Dame is averaging 8,780 fans per game (good for fourth in the nation), including those aforementioned six sellouts (9,149). The Fighting Irish now have posted 17 sellouts in the past three seasons and 23 in program history.

While some additional tickets may be available on the day or week of the game for individual contests this season (depending on returned inventory by visiting teams and other constituencies), it's entirely possible that Notre Dame will flirt with a sell out for every one of its home games during the 2011-12 regular season.

Fighting Irish On Your Radio Dial

Beginning with the 2008-09 athletics year, the Notre Dame athletics department announced it had partnered with the LeSEA Broadcasting Network, making Pulse FM (96.9/92.1) the new radio home of Notre Dame women's basketball in the South Bend market.

LeSEA originates all Notre Dame women's basketball games, with those events carried on Pulse FM (96.9/92.1), marking a return to the FM side of the dial for the first time since the 1998-99 season. Combined,



◆Devereaux Peters (2007-p)114

Heart

The

these two stations blanket the nation's No. 91 media market (South Bend-Elkhart), covering a 21-county area in northern Indiana and southwest Michigan that contains more than 1.4 million listeners (better than 800,000 in the greater South Bend area alone). All told, Notre Dame's women's basketball network stretches from Kalamazoo, Mich., to the north, North Judson, Ind., to the west, Macy, Ind., (home of former Fighting Irish All-America center Ruth Riley) to the south, and LaGrange, Ind., to the east.

Women's basketball game broadcasts also continue to be streamed live and free of charge on Notre Dame's official athletics web site (www.UND.com) through the Fighting Irish Digital Media package.

Bob Nagle, the voice of Notre Dame women's basketball from 1996-97 through 1998-99 (including the program's first NCAA Final Four berth in 1997), is now in the fourth season of his second stint as the radio play-by-play broadcaster for the Fighting Irish.

Notre Dame On The Small Screen

Notre Dame will have at least 23 regular season games televised during the 2011-12 season. Highlighting this year's broadcast schedule are 11 nationally- or regionally-televised Fighting Irish women's basketball contests, including the program's fifth-ever appearance on network television, and second in as many years (Jan. 7 vs. Connecticut on CBS) and six showings on the ESPN family of networks, including three appearances on that entity's famed "Big Monday" telecast.

In addition, Notre Dame continues to expand its broadcast reach globally on the Internet. For the sixth consecutive season, all Fighting Irish regular-season home games not selected for commercial TV coverage (as well as the Nov. 2 exhibition vs. Windsor) will be webcast live on the official Notre Dame athletics web site, www.UND.com, via the site's free Fighting Irish Video Channel.

This year's TV slate continues a trend that has seen the Fighting Irish become a regular fixture on television. Beginning with the NCAA championship season of 2000-01 and continuing through the Feb. 5 game against DePaul (televised live on ESPNU), Notre Dame has played in 219 televised games, including 163 that were broadcast nationally.

Oh Captain, My Captain

Fifth-year senior guard Brittany Mallory, senior guard Natalie Novosel and fifth-year senior forward Devereaux Peters are serving as Notre Dame's team captains for the 2011-12 season. Mallory is in her second season as team captain, while Novosel and Peters received the captain's honor for the first time in their respective careers following a preseason vote by their teammates.

Irish Fans Crave Another Big Mac Attack

It's year five of Notre Dame's wildly-successful "Big Mac" promotion, offering fans a coupon for a free Big Mac from South Bendarea McDonald's restaurants if the Fighting

Irish score at least 88 points in a home game.

In the five-year history of the promotion (and counting exhibition games), Notre Dame has hit the 88-point mark 34 times, most recently in the Feb. 5 win over DePaul.

It should come as no surprise that in the short history of the promotion, the Notre Dame player with the most "Big Mac" baskets shares the same initials with the tasty burger fifth-year senior **Brittany** guard Mallory, who has sent the crowd home happy (and presumably with full bellies) five times, including four during the promotion's inaugural run in 2007-08.

And for those tracking such things (or perhaps falling under the heading of "the media relations director has way too much time on his

hands"), 19 different players have converted the "burger ball", including eight current members of the Fighting Irish roster.

What's more, of the 34 Big Mac games to date, 16 have been reached on two-point baskets, 13 on free throws, and five on threepointers.

Next Game: West Virginia

Notre Dame will play host to its fourth annual Pink Zone game at 3:30 p.m. (ET) Sunday when it welcomes BIG EAST foe West Virginia to Purcell Pavilion. The game, which will be televised nationally on ESPNU, is the focal point of the yearly Fighting Irish fundraising drive for breast cancer awareness and research, with Notre Dame women's basketball having raised more than \$275,000 in the first three years of the event.

WVU (17-6, 7-3) has won seven of its last nine games and comes to town on a threegame winning streak following a 66-50 victory over No. 14/12 Louisville last Saturday in Morgantown. The Mountaineers are in the midst of an eight-day break before they take on Notre Dame next weekend.

ND's "Big Mac Baskets" 2011-12

Indiana State Braker FT Hartford Wright FG Marquette Turner 3FG Diggins FT Kentucky UCF Braker FT Longwood Wright FT Pittsburgh Miller FG DePaul Wright FG 2010-11

*Michigan Tech McBride FG New Hampshire McBride FG Morehead State Turner FG **IUPUI** Achonwa FT Wake Forest Solomon FT Creighton Forr FG SE Missouri St. Badway 3FG Seton Hall Mallory FT 2009-10

*Indianapolis Solomon FT Bruszewski FT Williamson FG **IPFW** Valparaiso Novosel 3FG Charlotte Christiansen 3FG Bruszewski FT DePaul 2008-09

Novosel FT *Gannon Solomon FG Evansville Loyola-Chicago Novosel FG Syracuse Lechlitner FG 2007-08

*So. Indiana Williamson FG *Hillsdale Mallory FT Barlow FG Miami (Ohio) Boston Coll. Mallory FG Canisius Mallory 3FG Valparaiso Mallory FT Marguette Allen FG Schrader FG USF - exhibition game

For the third consecutive year, the Notre Dame women's basketball team will be front and center in the South Bend and greater Michiana communities with its groundbreaking outreach program (renamed "Heart of the Irish"), which will involve numerous interactive events during the 2011-12 season. The goal of this year's "Heart of the Irish" program is to highlight community leaders who are making a difference, as well as encourage fans to give back to their community and make an impact through a variety of special initiatives.

The first of five cornerstone events for the 2011-12 "Heart of the Irish" drive took place on Dec. 2, when Notre Dame played host to Penn at Purcell Pavilion. During that game, the Fighting Irish held their seventh annual Teddy Bear Toss, collecting new teddy bears and other stuffed animals for patients at Riley Children's Hospital, which serves many Michiana children, as well as local youth patients. The highlight of the event came at halftime, when fans were invited to toss their stuffed animals onto the court, where they were then collected by volunteers. including member of the U.S. Marine Corps.

Notre Dame's second outreach event, called Food For Friends, was held in conjunction with the Fighting Irish BIG EAST Conference opener against Marguette on Dec. 7 at Purcell Pavilion. Fans were invited to bring to the game a variety of non-perishable food items that were collected and subsequently delivered as part of the Food Drive for the St. Joseph County chapter of the Saint Vincent de Paul Society.

Notre Dame's third special "Heart of the Irish" event was entitled Reading One on One and it took place Jan. 17, when the Fighting Irish played host to Pittsburgh at Purcell Pavilion. That evening, the team collected children's books for the South Bend Community School Corporation in support of the Public Education Foundation.

The Fighting Irish will hold their annual fundraising game in support of breast cancer awareness and research on Feb. 12 (3:30 p.m. ET vs. West Virginia) at Purcell Pavilion. Known locally as the Pink Zone game (and nationally renamed as Play4Kay), it will feature numerous informational booths and donation opportunities for fans to contribute to the fight against breast cancer, with the highlight being the always-memorable halftime ceremony to honor those who have been touched by (and in many cases, conquered) the disease. Last year, Notre Dame raised more than \$130,000 through its Pink Zone game for the Foundation of Saint Joseph Regional Medical Center and the Kay Yow Cancer Fund, lifting its threeyear donation total to more than a quarter of a million

The last event in the "Heart of the Irish" series comes on Valentine's Day (Feb. 14), when Notre Dame welcomes Providence to Purcell Pavilion for a 7 p.m. (ET) tipoff. This will be the inaugural Splish Splash, in which fans can bring towels, wash cloths or toiletries such as small bottles of shampoo, soap or toothpaste for the YWCA of St. Joseph County.

Throughout the season, the Fighting Irish also will recognize community leaders who have made exceptional contributions.

In addition to this five-event series. Notre Dame women's basketball will take part in a cooperative effort with the University's Office of Sustainability as the Fighting Irish encourage all fans to recycle in their daily lives, particularly when they attend Notre Dame basketball games at Purcell Pavilion.

Originally called the "Spirit of Giving" program, Notre Dame's community outreach efforts began in earnest during the summer of 2009. Since then, Fighting Irish players, coaches, staff and fans have taken part in hundreds of hours of service projects designed to give back to the South Bend and greater Michiana communities.

The Notre Dame women's basketball team was honored for its community outreach efforts in 2008-09, receiving the Trophy Award (symbolic of the Fighting Irish program with the most service hours in one academic year) from the Notre Dame athletics department.







Notre Dame on the BIG EAST Conference and NCAA statistical leaderboards

Individual Statistics							
			IG EAST - All Games		NCAA Division I		ST - Conference Games Only
Category			Leader	Rank	Leader	Rank	Leader
Scoring (Top 30 BIG EAST / To							
Skylar Diggins	16.8	4	19.8, Sugar Rodgers, GU	72	28.1, Elena Delle Donne, Delaware		20.1, Sugar Rodgers, GU
Natalie Novosel	15.2	8		_		15.1, 9	
Devereaux Peters	12.0	26		_		13.1, t-15	
Kayla McBride	11.6	29		_		11.3, -	
Rebounding (Top 20 BIG EAS)	T / Top 10	00 NC/	4A)				
Devereaux Peters	8.3	t-4	9.3, Katherine Harry, DPU	_	12.5, two tied		10.7, Katherine Harry, DPU
Kayla McBride	5.0	_		_		5.9, t-19	
Field Goal Percentage (Top 15	BIG EAS	ST / To	p 100 NCAA)				
Natalie Achonwa	.603	1	.603, Natalie Achonwa, ND	_	.627, Brittney Griner, Baylor	.632, 1	.632, Natalie Achonwa, ND
Devereaux Peters	.579	4		6		.602, 3	
Skylar Diggins	.530	10		27		.509, 11	
Kayla McBride	.505	13		_		.476, 14	
Natalie Novosel	.471			81		.472, -	
Assists (Top 15 BIG EAST / To		CAA)					
Skylar Diggins	5.9	1	5.9, Skylar Diggins, ND	14	7.8, Jericka Jenkins, Hampton		5.9, Skylar Diggins, ND
Brittany Mallory	2.4	_		_		2.9, t-14	
Natalie Novosel	2.3	<u> </u>		_		2.9, t-14	
Free Throw Percentage (Top 1	5 BIG EA	SI/[op 100 NCAA)		050 ALL OF BUL		000 1/ 1 14 5 11 115
Kayla McBride	.859		.895, Devon Kane, VU	_	.952, Abby Oliver, Richmond	.903, 1	.903, Kayla McBride, ND
Skylar Diggins	.828	. 4		58		.833, t-5	
Natalie Novosel	.821	t-5		75		.902, 2	
Steals (Top 15 BIG EAST / Top					45 5 8 1 1 D 1 0 1 1 1		0.4.14
Skylar Diggins	2.5	4	2.8, Jasmine Wynne, USF	89	4.5, Felicia Barron, Quinnipiac		3.1, Magee, GU/Rodgers, GU
Brittany Mallory	2.3	6		_		1.6, -	
Devereaux Peters	2.1	14	400 NOAA)			1.8, -	
Three-Point Percentage (Top 1	15 BIG EA	451/1	op 100 NCAA)		FOO Manua Vannua Fairfield	574 4	F74 Natalia Nassasal ND
Natalie Novosel	.455		.455, Natalie Novosel, ND	_	.500, Alexys Vazquez, Fairfield		.571, Natalie Novosel, ND
Brittany Mallory	.347	13	IOAA)			.387, 10	
Blocked Shots (Top 15 BIG EA	451 / 10p	1001	ICAA)		E.O. Drittman Crimer Deviler	170	2.0. Asya Dyesia MA/III
Devereaux Peters	1.3	T / Tan	2.6, Kayla Alexander, SU		5.2, Brittney Griner, Baylor	1.7, 3	3.2, Asya Bussie, WVU
Assist/Turnover Ratio (Top 15 Skylar Diggins	2.4	1 / 10p	0.4 Skyley Dissing ND	40	2.00 Janes Emin Cal Daly	074	0.7 Clarles Discine ND
Offensive Rebounds (Top 15 E		<u> </u>	2.4, Skylar Diggins, ND	12	3.22, Jonae Ervin, Cal Poly	2.7, 1	2.7, Skylar Diggins, ND
Devereaux Peters	3.1		4.5, Teya Wright, PC		not kept	21+7	3.9, Tajay Ashmeade, SHU
Defensive Rebounds (Top 15 I		<u> </u>	4.5, leya wilgili, FC		ποι κεμι	J. I, I-1	o.s, iajay Asiiiileaue, SHU
Devereaux Peters	5.2	, 6	6.3, Katherine Harry, DPU		not kept	50 /	7.7, Katherine Harry, DPU
Kayla McBride	3.5	0	0.5, Natherine Harry, DPU	_	not veht	5.6, 4 4.4. t-14	1.1, Namenne Harry, DPU
Nayia Micbilde	3.3					4.4, l-14	

Conference stats through Feb. 5 // NCAA stats through Feb. 5

bold = BIG EAST leader OR NCAA Top 25

336 Division I teams

Team Statistics

		В	IG EAST - All Games	}	NCAA Division I	BIG E	ST - Conference Games Only
Category		Rank	Leader	Rank	Leader	Rank	Leader
Scoring Offense	83.6	1	83.6, Notre Dame	1	83.6, Notre Dame	82.7, 1	82.7, Notre Dame
Scoring Defense	50.4	3	44.6, Connecticut	6	44.6, Connecticut	50.9, 2	48.6, Connecticut
Scoring Margin	+33.2	2	+35.2, Connecticut	2	+35.2, Connecticut	+31.8, 1	+31.8, Notre Dame
FT Percentage	.763 (451-591)	1	.763, Notre Dame	14	.819, Delaware	.823 (181-220), 1	.823, Notre Dame
FG Percentage	.490 (727-1485)	1	.490, Notre Dame	1	.490, Notre Dame	.503 (300-596), 1	.503, Notre Dame
FG Pct. Defense	.342 (437-1276)	4	.300, Connecticut	15	.300, Connecticut	.352 (190-540), 4	.325, Connecticut
3-Point FG Pct.	.355 (102-287)	3	.365, Connecticut	24	.404, Loyola-Chicago	.411 (46-112), 1	.411, Notre Dame
3-Point FG Pct. Def.	.271 (84-310)	5	.251, Georgetown	42	.198, South Carolina	.227 (29-128), 1	.227, Notre Dame
3-Point FG Made	4.3	10	8.3, Villanova	215	11.0, Florida Gulf Coast	4.6, 9	9.2, Villanova
Rebounding	42.1	4	47.7, Syracuse		not kept	42.1, 1	42.1, Notre Dame
Opponent Reboundi	ng 31.2	2	30.1, Connecticut		not kept	28.0, 1	28.0, Notre Dame
Rebounding Margin	+10.9	3	+12.7, Connecticut	8	+15.7, Liberty	+14.1, 1	+14.1, Notre Dame
Offensive Rebounds	15.1	5	21.3, Syracuse		not kept	13.4, 7	18.3, Syracuse
Defensive Rebounds	s 27.0	3	28.3, Connecticut		not kept	28.7, 1	28.7, Notre Dame
Blocked Shots	4.1		5.2, West Virginia	98	8.0, Baylor	4.2, 6	5.0, Connecticut/St. John's
Assists	19.9	2	20.4, Connecticut	2	20.4, Connecticut	21.1, 1	21.1, Notre Dame
Steals	14.0	1	14.0, Notre Dame	2	14.7, Oral Roberts	11.4, t-2	13.1, Georgetown
Turnover Margin	+7.8	1	+7.8, Notre Dame	5	+11.92, Kentucky	+5.3, 4	+7.3, Georgetown
Turnover Average	16.3		not kept	98	11.8, Villanova		not kept
Assist/Turnover Rati		3	1.4, Connecticut	8	1.39, Connecticut	1.3, 1	1.3, Notre Dame
Personal Fouls	17.2		not kept	228		•	not kept
Won-Loss Percentag	ge .958		not kept	3	1.000, Baylor/Green Bay		not kept

Conference stats through Feb. 5 $\,$ // NCAA stats through Feb. 5

bold = BIG EAST leader OR NCAA Top 25

336 Division I teams







2011-12 University of Notre Dame Women's Basketball Results

Overall Record: 23-1 (Home: 13-0, Away: 8-1, Neutral: 2-0); BIG EAST Conference Record: 10-0

 — — Notre L	Jame Highs	 _
 D. L	I	

Date	ND NR	Opp NR	Opponent	Time/Re	sult/Score	Streak	Record	Conf	Scorer	Rebounder	Assists	<u>Attendance</u>
Nov. 11	2/2		(1) AKRON	W	81-61	W1	1-0		Diggins-21	Peters-8	Diggins-8	8,516
Nov. 13	2/2		(1) INDIANA STATE	W	99-34	W2	2-0		McBride-16	Wright-11	Diggins-7	8,157
Nov. 17	2/2		(1) HARTFORD	W	98-43	W3	3-0		Diggins-22	Peters-8	Diggins-6	8,292
Nov. 20	2/2	1/1	(1) at Baylor CBSSN	L	81-94	L1	3-1		Novosel-28	Peters-8	Mallory-4	9,477
Nov. 25	4/3		(2) vs. USC	W	80-58	W1	4-1		Diggins-22	Wright-8	Diggins-3	271
Nov. 26	4/3	7/6	(2) vs. Duke	W	56-54	W2	5-1		Diggins-19	Diggins-8	Diggins-3	435
Dec. 2	3/3		PENN	W	69-38	W3	6-1		Peters-16	McBride-9	Diggins-5	8,463
Dec. 4	3/3		at Creighton	W	76-48	W4	7-1		Achonwa-20	Peters-9	Diggins-8	1,312
Dec. 7	3/3		 MARQUETTE 	W	95-42	W5	8-1	1-0	McBride-19	Peters-10	Diggins-7	8,450
Dec. 10	3/3	12/14	at PurdueBTN	W	66-38	W6	9-1		Novosel-17	Peters-11	Diggins-7	8,992
Dec. 18	3/3	8/7	KENTUCKYESPNU	W	92-83	W7	10-1		Novosel-23	Peters-13	Diggins-11	9,149 (s)
Dec. 20	3/3		UCF	W	90-38	W8	11-1		Diggins-14	Achonwa-8	Turner-4	8,766
Dec. 28	3/3		LONGWOOD	W	92-26	W9	12-1		Peters-19	Peters-10	Diggins-10	9,149 (s)
Dec. 30	3/3		at Mercer	W	128-42	W10	13-1		Wright-24	Miller-11	Diggins-4	2,387
Jan. 4	3/3		 at Seton Hall 	W	74-36	W11	14-1	2-0	two with 14	Peters-10	three with 3	637
Jan. 7	3/3	2/2	 CONNECTICUTCBS 	W	74-67 (ot)	W12	15-1	3-0	Diggins-22	McBride-12	Peters-5	9,149 (s)
Jan. 10	2/2	18/17	 at Georgetown^{CBSSN} 	W	80-60	W13	16-1	4-0	Diggins-22	Peters-8	Novosel-5	2,119
Jan. 14	2/2		 at Cincinnati 	W	76-50	W14	17-1	5-0	Novosel-21	two with 7	Diggins-11	2,906
Jan. 17	2/2		 PITTSBURGH 	W	120-44	W15	18-1	6-0	Peters-20	Achonwa-7	Diggins-9	8,600
Jan. 21	2/2		 VILLANOVA 	W	76-43	W16	19-1	7-0	Diggins-20	three with 6	Diggins-4	9,149 (s)
Jan. 23	2/2	7/9	TENNESSEE ^{ESPN2-BM}	W	72-44	W17	20-1		Diggins-27	Peters-16	Peters-6	9,149 (s)
Jan. 28	2/2		 at St. John's^{BETV} 	W	71-56	W18	21-1	8-0	Diggins-24	Peters-15	Diggins-6	1,808
Jan. 31	2/2	13/14	 at Rutgers^{CBSSN} 	W	71-41	W19	22-1	9-0	Diggins-18	Peters-17	three with 4	3,530
Feb. 5	2/2	RV/23	 DePAUL^{ESPNU} 	W	90-70	W20	23-1	10-0	Novosel-21	Peters-7	Diggins-10	9,149 (s)
Feb. 7			 at Syracuse 		7 p.m.							
Feb. 12			 WEST VIRGINIA^{ESPN} 	U	3:30 p.m.							
Feb. 14			 PROVIDENCE 		7 p.m.							
Feb. 20			 at Louisville^{ESPN-BM} 		2 p.m.							
Feb. 25			 SOUTH FLORIDA 		2 p.m.							
Feb. 27			 at Connecticut^{ESPN2-I} 	BM	9 p.m.							

BIG EAST Championship (Hartford, Conn. - XL Center)

March 2	First Round	TBA
March 3	Second Round ^{BETV}	TBA
March 4	Quarterfinals ^{ESPNU}	TBA
March 5	Semifinals ^{ESPNU}	6/8 p.m.
March 6	Final ^{ESPN/ESPN2}	7 p.m.

NCAA Championship - First & Second Rounds (Notre Dame, Ind. - Purcell Pavilion)

March 18 First Round ESPN/ESPN2 Second Round ESPN/ESPN2 March 20 TBA

NCAA Regionals (Des Moines Iowa; Fresno, Calif.; Kingston, R.I.; Raleigh, N.C.)

Regional Semifinals ESPN/ESPN2 March 24-25 TBA Regional Final ESPN/ESPN2 March 26-27 TBA

NCAA Women's Final Four (Denver, Colo. - Pepsi Center)

National Semifinals ESPN April 1 TRA April 3 National Championship ESPN

= indicates BIG EAST Conference game

NR = national ranking (listed as Associated Press/ESPN-USA Today)

(s) = indicates sellout crowd

(1) = Preseason WNIT (played at campus sites)

(2) = Junkanoo Jam (Freeport, Bahamas - St. Georges High School) BM = Games to be televised live as part of ESPN's Big Monday package

CBSSN = Games televised live on CBS Sports Network (formerly CBS College Sports)

BIG EAST TV = Games to be televised live as part of BIG EAST Network (check local listings)

BTN = Game televised live on Big Ten Network

NOTE: All home games not scheduled for commercial TV will be webcast live at www.UND.com

Home games listed in ALL CAPS and played inside Purcell Pavilion at the Joyce Center (capacity 9,149) All times Eastern // Dates and times subject to change

2011-12 ATTENDANCE

	Totals	Avg.	High
All Games:	148,012	6,167	9,477 (11/20-Baylor)
Home:	114,138	8,780	9,149 (six times)
Away:	33,168	3,685	9,477 (11/20-Baylor)
Neutral:	706	353	435 (11/26-Duke)







2011-12 Statistics

	All Games: 23-1	(Home: 13-0.	, Away: 8-1	, Neutral: 2-0)
--	-----------------	--------------	-------------	-----------------

Player	GP-GS	MinAvg.	FG-A	Pct.	3FG-A	Pct.	FT-A	Pct.	OR	DR	Tot.	Avg.	PF-DQ	Α	Т	В	S	Pts.	Avg.
Diggins, Skylar	24-24	673-28.0	140-264	.530	21-52	.404	101-122	.828	24	44	68	2.8	40-0	141	59	12	59	402	16.8
Novosel, Natalie	24-24	591-24.6	122-259	.471	25-55	.455	96-117	.821	29	59	88	3.7	38-1	54	51	9	29	365	15.2
Peters, Devereaux	24-24	526-21.9	121-209	.579	0-0	.000	45-67	.672	75	125	200	8.3	56-2	49	46	32	50	287	12.0
McBride, Kayla	24-22	633-26.4	107-212	.505	9-29	.310	55-64	.859	37	84	121	5.0	47-0	50	45	2	34	278	11.6
Achonwa, Natalie	21-1	345-16.4	73-121	.603	2-8	.250	40-58	.690	34	62	96	4.6	38-0	27	33	19	11	188	9.0
Mallory, Brittany	24-24	645-26.9	49-121	.405	25-72	.347	18-26	.692	6	53	59	2.5	45-0	58	43	5	56	141	5.9
Wright, Markisha	24-0	306-12.8	38-80	.475	0-0	.000	36-53	.679	28	43	71	3.0	24-0	11	18	7	9	112	4.7
Turner, Kaila	24-0	372-15.5	34-107	.318	19-64	.297	10-11	.909	8	26	34	1.4	38-0	29	15	1	19	97	4.0
Braker, Ariel	21-0	180-8.6	14-31	.452	0-0	.000	34-44	.773	28	30	58	2.8	17-0	7	21	9	10	62	3.0
Miller, Fraderica	22-1	337-15.3	19-46	.413	0-0	.000	12-19	.632	29	41	70	3.2	56-2	31	34	2	43	50	2.3
Holloway, Whitney	21-0	217-10.3	10-35	.286	1-7	.143	4-10	.400	5	20	25	1.2	13-0	21	21	0	15	25	1.2
Team									59	62	121	5.0			5				
Notre Dame	24	4825	727-1485	.490	102-287	.355	451-591	.763	362	649	1011	42.1	412-5	478	391	98	335	2007	83.6
Opponents	24	4825	437-1276	.342	84-310	.271	252-407	.619	275	473	748	31.2	481-10	250	579	79	203	1210	50.4

BIG EAST Games: 10-0 (Home: 5-0. Away: 5-0)

Did EACT dat		0 0 (1101	,		<u>,,,,,,,,,,,,,,,,,,,,,,,,,,,,,,,,,,,,,</u>														
Player	GP-GS	MinAvg.	FG-A	Pct.	3FG-A	Pct.	FT-A	Pct.	OR	DR	Tot.	Avg.	PF-DQ	Α	T	В	S	Pts.	Avg.
Diggins, Skylar	10-10	291-29.1	55-108	.509	8-22	.364	45-54	.833	8	21	29	2.9	13-0	59	22	5	23	163	16.3
Novosel, Natalie	10-10	252-25.2	51-108	.472	12-21	.571	37-41	.902	12	30	42	4.2	15-0	29	20	4	9	151	15.1
Peters, Devereaux	10-10	244-24.4	53-88	.602	0-0	.000	25-33	.758	31	58	89	8.9	21-0	21	20	17	18	131	13.1
McBride, Kayla	10-9	266-26.6	40-84	.476	5-10	.500	28-31	.903	15	44	59	5.9	20-0	21	18	1	13	113	11.3
Achonwa, Natalie	10-1	168-16.8	36-57	.632	2-5	.400	13-18	.722	13	29	42	4.2	15-0	13	18	8	6	87	8.7
Mallory, Brittany	10-10	279-27.9	26-52	.500	12-31	.387	5-5	1.000	1	26	27	2.7	22-0	29	17	2	16	69	6.9
Braker, Ariel	8-0	60-7.5	10-14	.714	0-0	.000	12-16	.750	8	8	16	2.0	12-0	2	9	3	2	32	4.0
Turner, Kaila	10-0	143-14.3	14-42	.333	7-22	.318	2-2	1.000	5	8	13	1.3	18-0	8	5	0	3	37	3.7
Wright, Markisha	10-0	102-10.2	10-19	.526	0-0	.000	12-14	.857	8	17	25	2.5	3-0	5	7	2	6	32	3.2
Miller, Fraderica	9-0	145-16.1	4-15	.267	0-0	.000	1-2	.500	10	14	24	2.7	17-0	14	18	0	14	9	1.0
Holloway, Whitney	9-0	75-8.3	1-9	.111	0-1	.000	1-4	.250	0	10	10	1.1	7-0	10	10	0	4	3	0.3
Team									23	22	45	4.5			1				
Notre Dame	10	2025	300-596	.503	46-112	.411	181-220	.823	134	287	421	42.1	163-0	211	165	42	114	827	82.7
Opponents	10	2025	190-540	.352	29-128	.227	100-159	.629	101	179	280	28.0	184-2	106	218	29	89	509	50.9

All Games	ND	Opp
SCORING		
Points per game		
Scoring margin	+33.2	
FIELD GOALS-ATT	727-1485	437-1276
Field goal pct	490	342
3 POINT FG-ATT	102-287	84-310
3-point FG pct		
3-pt FG made per game	4.3	3.5
FREE THROWS-ATT	451-591	252-407
Free throw pct	763	619
F-Throws made per game	18.8	10.5
REBOUNDS		
Rebounds per game		31.2
Rebounding margin		
ASSISTS		
Assists per game	19.9	10.4
TURNOVERS		
Turnovers per game	16.3	24.1
Turnover margin		
Assist/turnover ratio	1.2	0.4
STEALS	335	203
Steals per game	14.0	8.5
BLOCKS		
Blocks per game	4.1	3.3

Score by Periods	1st	2nd	ОТ	Total	
Notre Dame	1056	940	11	2007	
Opponents	558	648	4	1210	

Notre	Dame's	Larg	est	

Overall: 86 (128-42 (0:31 - 2nd) at Mercer, 12/30) BIG EAST: 78 (120-42 (0:36 - 2nd) vs. Pittsburgh, 1/17)

DEFICIT

Overall: 19 (90-71 (1:48 - 2nd) at Baylor, 11/20) BIG EAST: 8, twice (MR: 53-45 (9:19 - 2nd) vs. Connecticut, 1/7)

MARGIN OF VICTORY

Overall: 86 (128-42 at Mercer, 12/30) (school record)

BIG EAST: 76 (120-44 vs. Pittsburgh, 1/17)

MARGIN OF DEFEAT

Overall: 13 (94-81 at Baylor, 11/20)

BIG EAST:

HALFTIME LEAD

Overall: 43 (58-15 vs. Indiana State, 11/13) (school record) **BIG EAST:** 35 (54-19 vs. Pittsburgh, 1/17)

HALFTIME DEFICIT

Overall: 16 (36-20 vs. Duke, 11/26)

BIG EAST:

HOME CROWD

Overall: 9,149 (sellout), six times (MR: vs. DePaul, 2/5) BIG EAST: 9,149 (sellout), three times (MR: vs. DePaul, 2/5)

ROAD CROWD

Overall: 9,477 (at Baylor, 11/20)

BIG EAST: 3,530 (at Rutgers, 1/31) **NEUTRAL CROWD**

Overall: 435 (vs. Duke, 11/26)

BIG EAST: N/A

BIG EAST Games	ND	Opp
SCORING		
Points per game		
Scoring margin		
FIELD GOALS-ATT		190-540
Field goal pct	503	352
3 POINT FG-ATT		
3-point FG pct	411	227
3-pt FG made per game	4.6	2.9
FREE THROWS-ATT		
Free throw pct	823	629
F-Throws made per game.	18.1	10.0
REBOUNDS		
Rebounds per game	42.1	28.0
Rebounding margin	+14.1	
ASSISTS	211	106
Assists per game	21.1	10.6
TURNOVERS	165	218
Turnovers per game	16.5	21.8
Turnover margin	+5.3	
Assist/turnover ratio	1.3	0.5
STEALS	114	89
Steals per game	11.4	8.9
BLOCKS		
Blocks per game	4.2	2.9

Score by Periods	1st	2nd	ОТ	Total
Notre Dame	447	369	11	827
Opponents	219	286	4	509







2011-12 Notre Dame Points-Rebounds-Assists

Opponent	Holloway	Diggins	Cable	Achonwa	Miller	Peters	Turner	Novosel	Mallory	McBride	Wright	Braker
(1) AKRON	0-0-2	21-2-8	DNP	DNP	4-1-2	10-8-4	2-1-2	13-3-1	2-2-2	15-7-1	12-7-2	2-2-0
(1) INDIANA STATE	5-1-0	14-1-7	DNP	DNP	10-6-3	14-4-3	5-0-2	10-2-6	8-1-0	16-1-2	14-11-2	3-5-0
(1) HARTFORD	6-2-1	22-0-6	DNP	DNP	1-3-2	7-8-2	6-3-4	20-2-0	12-3-1	14-7-3	6-2-0	4-4-2
(1) at #1 Baylor	DNP	27-4-3	DNP	0-4-0	1-6-0	6-8-2	0-0-0	28-5-1	2-4-4	13-4-0	4-0-1	DNP
(2) vs. USC	2-1-0	22-0-3	DNP	8-1-1	2-0-1	8-7-0	5-0-0	17-3-1	7-3-1	6-5-2	1-8-0	2-2-0
(2) vs. #7/6 Duke	DNP	19-8-3	DNP	0-7-0	0-2-0	4-2-0	0-1-0	15-4-0	6-4-1	12-1-1	0-2-0	0-0-0
PENN	2-2-0	8-2-5	DNP	7-7-0	0-2-0	16-6-2	0-5-1	14-0-2	2-4-0	10-9-3	7-2-0	3-2-0
at Creighton	1-1-1	8-0-8	DNP	20-4-1	DNP	10-9-2	0-0-5	17-4-1	3-2-4	9-2-2	4-4-0	4-2-0
MARQUETTE	0-4-4	17-3-7	DNP	6-1-1	2-2-3	9-10-1	8-2-3	11-3-3	11-2-3	19-4-1	6-3-2	6-3-1
at #12/14 Purdue	0-2-0	9-6-7	DNP	11-6-2	3-2-2	16-11-0	2-3-0	17-5-3	2-2-2	6-4-3	0-0-0	0-0-0
#8/7 KENTUCKY	0-0-0	16-2-11	DNP	15-5-2	0-2-0	13-13-2	2-0-1	23-7-1	6-4-2	17-3-3	0-0-0	0-0-0
UCF	4-1-2	14-4-2	DNP	12-8-2	2-4-1	11-7-1	13-2-4	12-2-3	7-1-3	11-6-3	0-1-0	4-7-1
LONGWOOD	2-2-2	11-5-10	DNP	8-5-1	10-5-3	19-10-2	8-3-1	11-3-2	3-0-4	8-6-1	8-4-0	4-9-0
at Mercer	0-3-3	21-0-4	DNP	13-4-2	8-11-2	6-2-2	17-3-1	13-5-1	11-1-3	11-1-0	24-4-1	4-8-2
at Seton Hall	1-1-1	14-2-3	DNP	7-4-1	0-3-2	8-10-1	3-4-1	13-3-2	5-5-3	14-2-3	5-2-1	4-2-0
• #2/2 CONNECTICUT	DNP	22-2-2	DNP	4-4-3	DNP	9-7-5	0-0-0	20-5-3	9-3-1	10-12-4	0-3-0	DNP
at #18/17 Georgetown	0-0-0	22-3-4	DNP	7-7-1	2-0-0	10-8-1	0-0-1	21-7-5	2-3-4	16-7-2	0-0-0	DNP
at Cincinnati	0-2-2	4-7-11	DNP	8-1-1	0-1-2	17-6-2	4-0-0	21-4-1	2-3-0	7-1-2	6-7-0	7-2-0
PITTSBURGH	2-3-3	11-4-9	DNP	19-7-3	3-6-3	20-3-1	14-2-3	13-4-4	11-3-4	11-2-0	11-4-2	5-2-1
• VILLANOVA	0-0-0	20-3-4	DNP	1-3-1	0-6-1	19-6-2	2-1-0	10-3-2	4-2-3	8-6-2	2-2-0	10-5-0
#7/9 TENNESSEE	0-0-0	27-5-5	DNP	7-3-3	0-2-1	16-16-6	0-0-0	4-1-3	1-1-2	17-6-5	0-1-0	0-1-0
at St. John's	0-0-0	24-2-6	DNP	4-3-0	0-1-0	18-15-2	0-0-0	15-5-2	2-3-3	8-11-2	0-0-0	0-0-0
• at #13/14 Rutgers	0-0-0	18-1-3	DNP	15-7-0	0-2-2	10-17-4	0-3-0	6-3-2	9-2-4	13-10-4	0-3-0	0-1-0
• #RV/23 DePAUL	0-0-0	11-2-10	DNP	16-5-2	2-3-1	11-7-2	6-1-0	21-5-5	14-1-4	7-4-1	2-1-0	0-1-0

[•] at Syracuse

Games started in **boldface** // home games in ALL CAPS // • = BIG EAST game

1 = Preseason WNIT (campus sites) // 2 = Junkanoo Jam (Freeport, Bahamas)

Starting	Lingung
ətai tillü	LIIIUU5

Date	Opponent	F	G	G	G	G
N11	AKRON	Peters	McBride	Diggins	Mallory	Novosel
N13	INDIANA STATE	Peters	McBride	Diggins	Mallory	Novosel
N17	HARTFORD	Peters	McBride	Diggins	Mallory	Novosel
N20	at #1 Baylor	Peters	McBride	Diggins	Mallory	Novosel
N25	vs. USC	Peters	McBride	Diggins	Mallory	Novosel
N26	vs. #7/6 Duke	Peters	McBride	Diggins	Mallory	Novosel
D2	PENN	Peters	McBride	Diggins	Mallory	Novosel
D4	at Creighton	Peters	McBride	Diggins	Mallory	Novosel
D7	MARQUETTE	Peters	McBride	Diggins	Mallory	Novosel
D10	at #12/14 Purdue	Peters	McBride	Diggins	Mallory	Novosel
D18	#8/7 KENTUCKY	Peters	McBride	Diggins	Mallory	Novosel
D20	UCF	Peters	McBride	Diggins	Mallory	Novosel
D28	LONGWOOD	Peters	McBride	Diggins	Mallory	Novosel
D30	at Mercer	Peters	Miller	Diggins	Mallory	Novosel
J4	at Seton Hall	Peters	McBride	Diggins	Mallory	Novosel
J7	#2 CONNECTICUT	Peters	Achonwa (F)	Diggins	Mallory	Novosel
J10	at #18/17 Georgetown	Peters	McBride	Diggins	Mallory	Novosel
J14	at Cincinnati	Peters	McBride	Diggins	Mallory	Novosel
J17	PITTSBURGH	Peters	McBride	Diggins	Mallory	Novosel
J21	VILLANOVA	Peters	McBride	Diggins	Mallory	Novosel
J23	#7/9 TENNESSEE	Peters	McBride	Diggins	Mallory	Novosel
J28	at St. John's	Peters	McBride	Diggins	Mallory	Novosel
J31	at #13/14 Rutgers	Peters	McBride	Diggins	Mallory	Novosel
F5	#RV/23 DePAUL	Peters	McBride	Diggins	Mallory	Novosel

Specialty Stats (ND/Opp)

Date	Opponent	Paint	OffTO	2ndCh	FBreak	Bench
N11	AKRON	52/28	50/15	22/14	10/8	20/20
N13	INDIANA STATE	52/8	51/2	18/3	22/0	37/6
N17	HARTFORD	44/12	41/9	12/12	6/2	23/15
N20	at #1 Baylor	40/52	16/14	9/21	4/4	5/32
N25	vs. USC	40/10	24/8	5/6	10/2	20/12
N26	vs. #7/6 Duke	28/26	11/8	14/12	8/0	0/15
D2	PENN	42/22	34/6	25/11	8/0	19/22
D4	at Creighton	46/14	32/8	8/9	10/2	29/16
D7	MARQUETTE	52/16	46/10	4/10	16/0	28/5
D10	at #12/14 Purdue	30/12	26/12	13/6	*	16/17
D18	#8/7 KENTUCKY	52/38	21/27	22/21	10/2	17/14
D20	UCF	44/22	41/18	21/6	10/2	35/6
D28	LONGWOOD	58/10	42/10	25/8	16/2	40/11
D30	at Mercer	60/10	55/4	15/3	18/2	69/15
<u>J4</u>	at Seton Hall	30/14	19/13	10/3	4/7	20/11
J7	#2 CONNECTICUT	36/34	29/16	8/10	8/14	10/9
J10	at #18/17 Georgetown	34/26	12/15	7/13	4/3	9/11
J14	at Cincinnati	40/24	20/7	9/6	6/15	25/13
J17	PITTSBURGH	68/30	45/4	22/1	8/0	54/15
J21	VILLANOVA	46/30	32/10	17/9	10/0	15/12
J23	#7/9 TENNESSEE	48/20	26/13	11/8	12/2	7/14
J28	at St. John's	42/24	17/20	15/9	14/2	4/15
J31	at #13/14 Rutgers	30/30	19/14	19/13	8/6	15/12
F5	#RV/23 DePAUL	40/38	27/28	16/21	6/8	26/6
* - not t	racked by home statistics crew					



[•] WEST VIRGINIA

[•] PROVIDENCE

[•] at Louisville

[•] SOUTH FLORIDA

[•] at Connecticut





2011-12 Single Game Highs & Lows

Team Superlatives

NOTRE DAME HIGH	NOTRE DAME LOW	CATEGORY	OPPONENT HIGH	OPPONENT LOW
128 at Mercer (12/30/11)	56 vs. Duke (11/26/11)	Points/Game	94 by Baylor (11/20/11)	26 by Longwood (12/28/11)
72 (1st) at Mercer (12/30/11)	20 (1st) vs. Duke (11/26/11)	Points/Half	47 (1st/2nd) by Baylor (11/20/11)	11 (1st) by Creighton (12/4/11)
48 vs. Pittsburgh (1/17/12)	18 vs. Duke (11/26/11)	Field Goals Made	31, twice (MR: by Kentucky, 12/18/11)	11, twice (MR: by Longwood, 12/28/11)
87 vs. Longwood (12/28/11)	44 at Georgetown (1/10/12)	Field Goal Attempts	72 by Georgetown (1/10/12)	36 by Indiana State (11/13/11)
.702 at Mercer (12/30/11)	.327 vs. Duke (11/26/11)	FG Percentage	.470 by Baylor (11/20/11)	.239 by Longwood (12/28/11)
9, twice (MR: vs. DePaul, 2/5/12)	0 vs. Villanova (1/21/12)	3-Point FG Made	8 by Akron (11/11/11)	0 by Pittsburgh (1/17/12)
21 vs. Longwood (12/28/11)	5 vs. Villanova (1/21/12)	3-Point FG Attempts	23, twice (MR: by Georgetown, 1/10/12)	7 by Rutgers (1/31/12)
.600 vs. DePaul (2/5/12)	.000 vs. Villanova (1/21/12)	3-Point FG Percentage	.500, twice (MR: by USC, 11/25/11)	.000 by Pittsburgh (1/17/12)
43 at Mercer (12/30/11)	7 vs. Tennessee (1/23/12)	Free Throws Made	29 by Baylor (11/20/11)	2, twice (MR: by Villanova, 1/21/12)
52 at Mercer (12/30/11)	11 vs. Tennessee (1/23/12)	Free Throw Attempts	38 by Baylor (11/20/11)	6, three times (MR: by Villanova, 1/21/12)
.895 at Creighton (12/4/11)	.593 vs. UCF (12/20/11)	FT Percentage	.857 by DePaul (2/5/12)	.222 by Hartford (11/17/11)
58 vs. Longwood (12/28/11)	31 vs. DePaul (2/5/12)	Rebounds	52 by Baylor (11/20/11)	17 by Pittsburgh (1/17/12)
33 vs. Pittsburgh (1/17/12)	5 vs. Duke (11/26/11)	Assists	19 by DePaul (2/5/12)	4 by Seton Hall (1/4/12)
29 vs. Akron (11/11/11)	4 at Georgetown (1/10/12)	Steals	14 by Akron (11/11/11)	4, five times (MR: by Pittsburgh, 1/17/12)
9, twice (MR: at St. John's, 1/28/12)	0 vs. USC (11/25/11)	Blocked Shots	9 by Duke (11/26/11)	0, twice (MR: by UCF, 12/20/11)
27 vs. Akron (11/11/11)	9, twice (MR: vs. Villanova, 1/21/12)	Turnovers	46 by Akron (11/11/11)	12 by Georgetown (1/10/12)
30 at Baylor (11/20/11)	8 vs. Longwood (12/28/11)	Fouls	37 by Mercer (12/30/11)	12, twice (MR: by DePaul, 2/5/12)

Individual Superlatives

	NOTRE DAME	OPPONENT
Points Scored	28 by Natalie Novosel at Baylor (11/20/11)	32 by Brittney Griner of Baylor (11/20/11)
Field Goals Made	10, twice (MR: by Skylar Diggins vs. Tennessee, 1/23/12)	14 by Brittney Griner of Baylor (11/20/11)
Field Goal Attempts	20, three times (MR: by Natalie Novosel vs. Connecticut, 1/7/12)	19 by Bria Hartley of Connecticut (1/7/12)
Highest FG Percentage (min. 5 made)	1.000 (8-8) by Skylar Diggins at Mercer (12/30/11)	.778 (14-18) by Brittney Griner of Baylor (11/20/11)
3-Point Field Goals Made	5 by Skylar Diggins vs. Tennessee (1/23/12)	3, three times (MR: by Ally Jensen of Creighton, 12/4/11)
3-Point Field Goal Attempts	9 by Kaila Turner vs. Longwood (12/28/11)	11 by Sugar Rodgers of Georgetown (1/10/12)
3-Point FG Percentage (min. 2 made)	1.000 (4-4) by Brittany Mallory vs. Hartford (11/17/11)	1.000 (2-2), twice (MR: by Ry'van Buchanan of Mercer, 12/30/11)
Free Throws Made	11, twice (MR: by Natalie Novosel vs. USC, 11/25/11)	12 by Odyssey Sims of Baylor (11/20/11)
Free Throw Attempts	15 by Natalie Novosel at Baylor (11/20/11)	14 by Odyssey Sims of Baylor (11/20/11)
Free Throw Percentage (min. 3 made)	1.000 (8-8) by Natalie Novosel vs. Kentucky (12/18/11)	1.000 (4-4), three times (MR: by Marquel Davis of Pittsburgh, 1/17/12)
Rebounds	17 by Devereaux Peters at Rutgers (1/31/12)	14 by Brittney Griner of Baylor (11/20/11)
Assists	11, twice (MR: by Skylar Diggins at Cincinnati, 1/14/12)	9 by Brittany Hrynko of DePaul (2/5/12)
Steals	7 by Fraderica Miller vs. Akron (11/11/11)	6 by Odyssey Sims of Baylor (11/20/11)
Blocked Shots	5 by Devereaux Peters at St. John's (1/28/12)	7 by Elizabeth Williams of Duke (11/26/11)
Turnovers	8 by Natalie Novosel vs. Kentucky (12/18/11)	10 by Crystal Smith of Longwood (12/28/11)
Minutes Played	42 by Skylar Diggins vs. Connecticut (1/7/12)	45 by Bria Hartley of Connecticut (1/7/12)







2011-12 Game-By-Game Team Statistics

	_		_		erall		oint			Rebs.		_		_			
	Opponent	W/L	Score	FG-A	Pct.	FG-A	Pct.	FT-A	-	Off-Def-Tot			то		S 1-2-		Tot
N11	NOTRE DAME AKRON	h1W	81-61	33-74 23-56	.446 .411	2-12 8-23	.167 .348	13-21 7-11	.619 .636	19-19-38 17-27-44	18-0 20-1	24 16	27 46		29 44-3 4 30-3		81 61
N13	NOTRE DAME	h1W	99-34	36-62	.581	8-14	.571	19-28	.679	15-19-34	13-0	25	11		25 58-4		99
INIO	INDIANA STATE	11100	99-34	11-36	.306	4-13	.308	8-10	.800	6-17-23	22-0	9	36		4 15-		34
N17	NOTRE DAME	h1W	98-43	32-57	.561	8-14	.571	26-35	.743	14-23-37	15-0	21	14		5 50-4		98
	HARTFORD		00 10	17-43	.395	5-10	.500	4-18	.222	9-15-24	25-1	10	30		9 20-2		43
N20	NOTRE DAME	a1L	81-94	28-72	.389	3-18	.167	22-28	.786	17-20-37	30-2	11	17		9 36-4		81
	at #1/1 Baylor			31-66	.470	3-9	.333	29-38	.763	20-32-52	19-0	18	17	5 1	3 47-		94
N25	NOTRE DAME	n2W	80-58	25-58	.431	3-15	.200	27-33	.818	10-28-38	22-0	9	11	0 1	1 42-	38	80
	vs. USC			17-51	.333	7-14	.500	17-26	.654	9-26-35	23-0	6	21	2	4 30-2	28	58
N26	NOTRE DAME	n2W	56-54	18-55	.327	3-12	.250	17-26	.654	12-27-39	21-1	5	12	2	8 20-		56
	vs. #7/6 Duke			18-56	.321	2-10	.200	16-24	.667	15-32-47	22-0	7	15		4 36-		54
D2	NOTRE DAME	hW	69-38	25-66	.379	1-12	.083	18-26	.692	21-28-49	13-0	13	12		5 40-2		69
	PENN			15-52	.288	3-16	.188	5-6	.833	10-24-34	22-1	10	23		4 15-2		38
D4	NOTRE DAME	aW	76-48	29-53	.547	1-7	.143	17-19	.895	8-24-32	17-0	24	15		5 41-		76
	at Creighton			16-43	.372	5-14	.357	11-18	.611	10-18-28	17-0	12	25		7 11-		48
D7	NOTRE DAME	hW	95-42	37-64	.578	7-13	.538	14-17	.824	11-29-40	22-0	29	22		8 51-4		95
D10	MARQUETTE DAME	-14/	00.00	13-44	.295	2-11	.182	14-25	.560	11-17-28	19-0	6	37	2 1			42
D10	NOTRE DAME	aW	66-38	27-62	.435	1-9	.111	11-14	.786 .611	15-32-47	19-1	19 5	21 24	3 1			66
D18	at #12/14 Purdue NOTRE DAME	hW	92-83	13-54 32-62	.241	1-10 3-8	.100	11-18 25-36	.694	12-20-32 21-23-44	14-0 23-1	22	22		0 17-2 6 46-4		38 92
סוט	#8/7 KENTUCKY	TIVV	92-63	32-62	.443	ა-ი 4-11	.364	25-36 17-23	.739	20-16-36	23-1 27-1	13	19	2 1			92 83
D20	NOTRE DAME	hW	90-38	34-65	.523	6-12	.500	16-27	.593	22-24-46	14-0	22	17	5 1			90
D20	UCF	1100	90-30	14-49	.286	1-12	.083	9-15	.600	13-15-28	21-0	9	25	0 1			38
D28	NOTRE DAME	hW	92-26	38-87	.437	7-21	.333	9-15	.600	30-28-58	8-0	26	10		26 45-4		92
DLO	LONGWOOD		02 20	11-46	.239	2-11	.182	2-6	.333	9-23-32	12-0	8	33		6 14-		26
D30	NOTRE DAME	aW	128-42	40-57	.702	5-9	.556	43-52	.827	13-34-47	20-0	21	18		9 72-		128
	at Mercer			13-53	.245	7-21	.333	9-19	.474	9-9-18	37-4	9	28		7 30-		42
J4	NOTRE DAME	aW	74-36	24-46	.522	6-11	.545	20-25	.800	10-31-41	17-0	18	21	1	9 49-2	25	74
	at Seton Hall			12-43	.279	2-14	.143	10-20	.500	5-13-18	22-1	4	19	3 1	3 16-2	20	36
J7	NOTRE DAME	hW	74-67 (OT)	24-67	.358	3-11	.273	23-29	.793	12-31-43	15-0	18	20	4 1	4 31-32	:-11	74
	#2/2 CONNECTICUT			24-59	.407	7-18	.389	12-20	.600	9-34-43	23-1	17	27	2 1	2 31-3	2-4	67
J10	 NOTRE DAME 	aW	80-60	25-44	.568	2-9	.222	28-32	.875	6-34-40	23-0	18	18		4 37-4		80
	at #18/17 Georgetown			20-72	.278	5-23	.217	15-25	.600	22-14-36	24-0	12	12		9 16-4		60
J14	NOTRE DAME	aW	76-50	29-61	.475	2-8	.250	16-20	.800	14-23-37	18-0	21	12		2 42-3		76
	at Cincinnati			19-50	.380	3-8	.375	9-16	.563	11-19-30	16-0	11	22		7 21-2		50
J17	NOTRE DAME	hW	120-44	48-74	.649	9-17	.529	15-18	.833	15-31-46	14-0	33	9		4 54-6		120
104	PITTSBURGH	1-14/	70.40	17-48	.354	0-10	.000	10-13	.769	3-14-17	17-0	6	26		4 19-2		44
J21	NOTRE DAME VILLANOVA	hW	76-43	26-58 19-47	.448 .404	0-5 3-15	.000 .200	24-29 2-6	.828 .333	17-25-42 7-18-25	15-0 18-0	15 14	9 20		0 44-3 6 16-2		76 43
J23	NOTRE DAME	hW	72-44	30-59	.508	5-13	.417	7-11	.636	11-33-44	16-0	25	19	5 1			72
JZS	#7/9 TENNESSEE	TIVV	72-44	30-59 17-61	.279	3-12	.375	7-11 7-16	.438	15-20-35	16-0	12	19		8 18-2		72 44
J28	NOTRE DAME	aW	71-56	28-64	.438	2-7	.286	13-16		14-35-49	16-0		19	9 1			71
020	at St. John's	avv	71 30	22-62	.355	4-10	.400	8-10		7-22-29	17-0	11	17		9 23-3		56
J31	NOTRE DAME	aW	71-41	24-58	.414	6-16	.375	17-21		23-29-52	11-0	19	17		9 40-3		71
001	at #13/14 Rutgers	۵,,		16-53	.302	1-7	.143	8-10		10-14-24	16-0		17		9 23-		41
F5	NOTRE DAME	hW	90-70	35-60	.583	9-15	.600	11-13		12-19-31	12-0	25	18	5 1			90
	#RV/23 DePAUL			28-62	.452	2-12	.167	12-14		16-14-30	12-0		21	1	8 31-3	39	70
F7	NOTRE DAME																
	at Syracuse																
F12	NOTRE DAME																
	WEST VIRGINIA																
F14	NOTRE DAME																
	PROVIDENCE																
F20	NOTRE DAME																
	at Louisville																
F25	NOTRE DAME																
	SOUTH FLORIDA																
F27	NOTRE DAME																
	at Connecticut																

• = BIG EAST game // h1/a1 = Preseason WNIT (campus sites) // n2 = Junkanoo Jam (Freeport, Bahamas)





Miscellaneous Notre Dame Statistics

LEADING SCORER	
Skylar Diggins	12 (39)
Natalie Novosel	5 (20)
Kayla McBride	3 (6)
Devereaux Peters	3 (16)
Natalie Achonwa	1 (2)
Markisha Wright	1
Brittany Mallory	0 (4)
LEADING REBOUNDER	
Devereaux Peters	15 (50)
Kayla McBride	3 (4)
Markisha Wright	3
Natalie Achonwa	2 (9)

	•
Devereaux Peters	15 (50)
Kayla McBride	3 (4)
Markisha Wright	3
Natalie Achonwa	2 (9)
Skylar Diggins	2 (6)
Fraderica Miller	2 (3)
Natalie Novosel	0 (2)
Ariel Braker	0 (1)

LEADER IN ASSISTS	
Skylar Diggins	18 (55)
Brittany Mallory	3 (14)
Devereaux Peters	3 (5)
Kayla McBride	2 (3)
Natalie Novosel	1 (12)
Kaila Turner	1 (2)
Natalie Achonwa	0 (1)

GAMES STARTED	
Skylar Diggins	24 (92)
Brittany Mallory	24 (64)
Natalie Novosel	24 (67)
Devereaux Peters	24 (66)
Kayla McBride	22 (26)
Natalie Achonwa	1 (1)
Fraderica Miller	1 (1)

CHARGES TAKEN	
Opponents	22
Notre Dame	28
Natalie Achonwa	9 (12)
Natalie Novosel	7 (12)
Brittany Mallory	4 (15)
Skylar Diggins	2 (8)
Devereaux Peters	2 (6)
Kaila Turner	2 (3)
Markisha Wright	2

20-POINT SCORING O	SAMES
Opponents	6
Notre Dame	19
Skylar Diggins	9 (27)
Natalie Novosel	7 (14)
Natalie Achonwa	1 (1)
Devereaux Peters	1 (5)
Markisha Wright	1
Brittany Mallory	0 (2)
Kayla McBride	0 (1)

30-POINT SCORING GAMES	
Opponents	1
Notre Dame	0

TECHNICAL FOULS	
Opponents	2
Notre Dame	0
FOUR-POINT PLAYS	
Opponents	0
Notre Dame	0
THREE-POINT PLAYS	
Opponents	19
Notre Dame	49
Skylar Diggins	11
	_
Kayla McBride	8
Kayla McBride Natalie Novosel	<u>8</u> 7
Natalie Novosel	7
Natalie Novosel Devereaux Peters	7 6 4
Natalie Novosel Devereaux Peters Natalie Achonwa	7 6 4
Natalie Novosel Devereaux Peters Natalie Achonwa Markisha Wright	7 6 4
Natalie Novosel Devereaux Peters Natalie Achonwa Markisha Wright Ariel Braker	7 6
Natalie Novosel Devereaux Peters Natalie Achonwa Markisha Wright Ariel Braker Brittany Mallory	7 6 4

ND'S FIRST SUBSTITUTION	
Natalie Achonwa	13
Fraderica Miller	7
Markisha Wright	5
Kaila Turner	4
Kayla McBride	1

BENCH POINT	rs
Opponents	324 (13.5 ppg.
Notre Dame	544 (22.7 ppg.
SHOT CLOCK FORCED	VIOLATIONS
Opponents	
Notre Dame	16

JUMP BALLS CONTROLLED		
Opponents	9	
Notre Dame	16	
Devereaux Peters	16/25 (.640)	
	, ,	
FIRST SCORE		

Opponents	6
Notre Dame	18
Skylar Diggins	6
Natalie Novosel	5
Brittany Mallory	3
Kayla McBride	2
Devereaux Peters	2

RUNS OF 10-0 OR BETTER	
Opponents	0
Notre Dame	42

LARGEST HALFTIME LEAD 43, 58-15 vs. Indiana State (11/13/11) (school record)

LARGEST HALFTIME DEFICIT 16, 36-20 vs. Duke (11/26/11)

LARGEST LEAD

86, 128-42 (0:31 - 2nd) at Mercer (12/30/11)

LARGEST DEFICIT

19, 90-71 (1:48 - 2nd) at Baylor (11/20/11)

LARGEST WIN

86, 128-42 at Mercer (12/30/11) (school record)

LARGEST DEFEAT

13, 94-81 at Baylor (11/20/11)

MOST CONSECUTIVE PTS

27 (20:00 - 1st to 12:33 - 1st) vs. Longwood (12/28/11)

MOST CONSECUTIVE OPP PTS

9 (6:03 - 1st to 4:54 - 1st) by Kentucky (12/18/11)

LONGEST WINNING STREAK 20 (11/25-present)

LONGEST LOSING STREAK 1 (11/20)

LARGEST HOME CROWD

9,149 (sellout), six times (MR: vs. DePaul, 2/5/12)

LARGEST ROAD CROWD

9,477 at Baylor (11/20/11)

LARGEST NEUTRAL CROWD

435 vs. Duke (11/26/11)

NOTE: totals may not add up to games played due to ties ... figures in parentheses by player totals are career totals (charges taken first tracked in '08-09)

Double-Figure Points		
	2011-12	Career
Natalie Achonwa	8	21
Ariel Braker	1	2 76
Skylar Diggins	20	76
Brittany Mallory	5	30 23 3
Kayla McBride	16	23
Fraderica Miller	2	3
Natalie Novosel	22	69 61
Devereaux Peters	16	61
Kaila Turner	3	5
Markisha Wright	4	4

Double-Figure Rebounds/Assists

	2011-12	Career
Natalie Achonwa	0	2
Skylar Diggins	0/4*	2/5*
Brittany Mallory	0/0*	0/1*
Kayla McBride	3	3 2
Fraderica Miller	1	2
Devereaux Peters	8	21
Markisha Wright	1	1
* - assists		

5-5-5 Games (aka "Stat Sheet Stuffers")

	2011-12	Career
Skylar Diggins	7	24
Brittany Mallory	0	5
Kayla McBride	1	1
Natalie Novosel	2	5
Devereaux Peters	3	9
Fraderica Miller	1	1
Kaila Turner	0	1
NOTE: At least 5 in three of		egories (points,
robounde acciete etaale or	hlocks)	

Double-Doubles

	2011-12	Career
Natalie Achonwa	0	1
Skylar Diggins	3	5
16 pts., 11 asst. v	vs. Kentucky, 12/18	3
11 pts., 10 asst. v	vs. Longwood, 12/2	28
11 pts., 10 asst. v	vs. DePaul, 2/5	
Brittany Mallory	0	1
Kayla McBride	2	2
10 pts., 12 rebs.	vs. Connecticut, 1/	7
13 pts., 10 rebs.	at Rutgers, 1/31	
Devereaux Peters	6	17
16 pts., 11 rebs.	at Purdue, 12/10	
13 pts., 13 rebs.	vs. Kentucky, 12/18	3
19 pts., 10 rebs.	vs. Longwood, 12/2	28
16 pts., 16 rebs.	vs. Tennessee, 1/23	3
18 pts., 15 rebs.	at St. John's, 1/28	
10 pts., 17 rebs.	at Rutgers, 1/31	
Markisha Wright	1	1
14 pts., 11 rebs.	vs. Indiana State, 1	1/13

Clutch Free Throws (final 5 min. + 0T)

	FI-FIA	ru.
Natalie Novosel	20-25	.800
Fraderica Miller	7-9	.778
Devereaux Peters	3-4	.750
Kayla McBride	8-11	.727
Ariel Braker	18-26	.692
Skylar Diggins	11-16	.688
Markisha Wright	13-20	.650
Natalie Achonwa	6-10	.600
Brittany Mallory	1-2	.500
Kaila Turner	1-2	.500
Whitney Holloway	0-2	.000
'11-12 Team Totals	88-127	.693



fighting irish women's basketball 2011-12

The Last Time Notre Dame...

SCORING

Player scored 25 points: Skylar Diggins (27) vs. Tennessee, 1/23/12

Player scored 30 points: Skylar Diggins (31) vs. Vermont, 3/23/10

Player scored 35 points: Charel Allen (35) vs. Oklahoma, 3/25/08 (@ West Lafayette, Ind.)

Player scored 40 points: Ruth Riley (41) at Providence, 1/30/99

Player came off bench and scored 20 points: Markisha Wright (24) at Mercer, 12/30/11

Two players scored 20 points: Skylar Diggins (22) and Natalie Novosel (21) at Georgetown, 1/10/12 Three players scored 20 points: Danielle Green (28), Sheila McMillen (26), Ruth Riley (23) vs. West

Virginia, 1/7/99 Two players scored 25 points: Natalie Novosel (28) and Skylar Diggins (27) at Baylor, 11/20/11

Player scored 25 points/3 consecutive games: Charel Allen (25 vs. DePaul, 2/11/07; 25 at Villanova, 2/13/07; 26 at Providence, 2/17/07)

None in double figures: at Seton Hall, 2/8/04

One in double figures: Skylar Diggins (10) at Connecticut, 3/8/10

Six in double figures: see eight in double figures Seven in double figures: see eight in double figures

Eight in double figures: Devereaux Peters (20), Natalie Achonwa (19), Kaila Turner (14), Natalie Novosel (13), Skylar Diggins (11), Brittany Mallory (11), Kayla McBride (11) and Markisha Wright (11)

vs. Pittsburgh, 1/17/12

ND scored 50 points/half: see 55 points/half

ND scored 55 points/half: 56 (1st half) vs. DePaul, 2/5/12 ND scored 60 points/half: 66 (2nd half) vs. Pittsburgh, 1/17/12 ND scored 100 points/game: 120 vs. Pittsburgh, 1/17/12 ND scored 100 points/road game: 128 at Mercer, 12/30/11

ND scored 100 points/BIG EAST game: 120 vs. Pittsburgh, 1/17/12 ND scored fewer than 15 points/half: 11 (1st half) at West Virginia, 1/13/08 ND scored fewer than 20 points/half: 19 (1st half) at Connecticut, 1/16/10

ND scored fewer than 50 points/game: 44 at Connecticut, 3/8/10

FIELD GOAL SHOOTING

Player made every shot from the field (min. 7): Skylar Diggins (8-8) at Mercer, 12/30/11

ND shot 55 percent/game: 58.3 (35-60) vs. DePaul, 2/5/12

ND shot 55 percent/consecutive games: 58.1 (36-62) vs. Indiana State, 11/13/11; and 56.1 (32-

ND shot 60 percent/game: 64.9 (48-74) vs. Pittsburgh, 1/17/12

ND shot 65 percent/game: see 70 percent/game

ND shot 70 percent/game: 70.2 (40-57) at Mercer, 12/30/11

ND shot below 25 percent/game: 24.5 (13-53) at West Virginia, 1/13/08 ND shot below 30 percent/game: 26.9 (18-67) at Connecticut, 1/16/10

ND shot below 35 percent/game: 32.7 (18-55) vs. Duke, 11/26/11 (@ Freeport, Bahamas)

ND shot below 35 percent/game and won: see below 35 percent/game

ND shot 55 percent/half: see 70 percent/half ND shot 60 percent/half: see 70 percent/half ND shot 65 percent/half: see 70 percent/half

ND shot 70 percent/half: 71.9 (23-32), 1st half vs. DePaul, 2/5/12

ND shot 55 percent/both halves: 60.5 (23-38) and 69.4 (25-36) vs. Pittsburgh, 1/17/12 ND shot below 25 percent/half: 23.1 (6-26), 1st half vs. Duke, 11/26/11 (@ Freeport, Bahamas)

ND shot below 30 percent/half: see below 25 percent/half

THREE-POINT SHOOTING

Player made 4 three-pointers/half: Brittany Mallory (1st half) vs. Hartford, 11/17/11

Player made 5 three-pointers/half: Kellie Watson (1st half) vs. Michigan State, 11/29/08

Player made 5 three-pointers: Skylar Diggins vs. Tennessee, 1/23/12

Player made 6 three-pointers: Brittany Mallory vs. Oklahoma, 3/26/11 (@ Dayton, Ohio)

Player made 7 three-pointers: Alicia Ratay at Providence, 2/16/03

Player made 8 three-pointers: Sheila McMillen vs. St. John's, 2/28/98 (@ Piscataway, N.J.) Player attempted 10 three-pointers: Brittany Mallory vs. Oklahoma, 3/26/11 (@ Dayton, Ohio)

ND made 10 three-pointers: 10 at Syracuse, 1/30/10 ND did not make a three-pointer: vs. Villanova, 1/21/12 ND attempted 20 three-pointers: 21 vs. Longwood, 12/28/11 ND shot 60 percent 3FG (min. 5 att.): 60.0 (6-10) vs. DePaul, 2/5/12

FREE THROW SHOOTING

Player made 10 for 10 or better: 12-12 by Charel Allen vs. Oklahoma, 3/25/08 (@ West Lafayette, Ind.)

ND shot 90 percent (min. 10 att.): 91.7 (11-12) vs. Evansville, 11/19/08

ND shot below 50 percent (min. 10 att.): 33.3 (4-12) vs. Cincinnati, 1/31/09

ND made 30 free throws: 43 (attempted 52) at Mercer, 12/30/11

ND made fewer than five FTs: 2 (attempted 2) vs. Connecticut, 3/8/10 (@ Hartford, Conn.)

ND attempted 40 free throws: 52 (made 43) at Mercer, 12/30/11

ND attempted fewer than 5 FTs: 2 (made 2) vs. Connecticut, 3/8/10 (@ Hartford, Conn.)

Player had 15 rebounds: Devereaux Peters (17) at Rutgers, 1/31/12

Player had 20 rebounds: Heidi Bunek (20) at DePaul, 1/20/88

Two players had double-figure rebounds: Devereaux Peters (17) and Kayla McBride (10) at Rutgers, 1/31/12

Three players had double-figure rebounds: Katryna Gaither (14), Beth Morgan (11) and Carey

Poor (10) at Michigan State, 12/21/95

ND had 60 rebounds: 66 vs. Southeast Missouri State, 1/2/11 ND had 20 offensive rebounds: 23 at Rutgers, 1/31/12 ND had 25 offensive rebounds: see 30 offensive rebounds

ND had 30 offensive rebounds: 30 vs. Longwood, 12/28/11

DOUBLE-DOUBLES

Points & rebounds: Devereaux Peters (10/17) and Kayla McBride (13/10) at Rutgers, 1/31/12

Points & rebounds/consecutive games: see 3 consecutive games

Points & rebounds/3 consecutive games: Devereaux Peters (16/16) vs. Tennessee, 1/23/12; (18/15) at St. John's, 1/28/12; (10/17) at Rutgers, 1/31/12

Points & rebounds/4 consecutive games: Jacqueline Batteast (14/11) vs. Virginia Tech, 1/10/04; (23/11) vs. Connecticut, 1/13/04; (22/10) at West Virginia, 1/17/04; (12/10) at Syracuse, 1/21/04

Points & rebounds/5 consecutive games: Jacqueline Batteast (20/10) vs. Western Michigan, 12/12/01; (11/12) vs. Marquette, 12/22/01; (23/10) at Rice, 12/28/01; (25/14) vs. DePaul, 12/31/01; (12/13) at Miami (Fla.), 1/2/02

Points & assists: Skylar Diggins (11/10) vs. DePaul, 2/5/12

Points & assists/consecutive games: Niele Ivey (12/10) at Valparaiso, 11/17/00; (14/11) vs. Arizona, 11/20/00 Two players had double-doubles: Devereaux Peters (10p/17r) and Kayla McBride (13p/10r) at

Three players had double-doubles: Crystal Erwin (14p/10r), Megan Duffy (14p/10a) and Jacqueline Batteast (10p/10r) vs. St. John's, 1/26/05

15 points and 15 rebounds: Devereaux Peters (18/15) at St. John's, 1/28/12

20 points and 10 rebounds: Devereaux Peters (21/11) vs. Texas A&M, 4/5/11 (@ Indianapolis, Ind.) 20 points and 20 rebounds: Heidi Bunek (25/20) at DePaul, 1/20/88

TRIPLE-DOUBLES (only two in school history)

Points, rebounds, assists: Sara Liebscher (17p/12r/10a) vs. Detroit, 2/15/90 Points, assists, steals: Mary Gavin (11p/14a/10s) vs. Marquette, 1/31/87

ASSISTS

Player had 10 assists: Skylar Diggins (10) vs. DePaul, 2/5/12

Player had 10 assists/consecutive games: Megan Duffy (11 vs. Rutgers, 1/23/05; 10 vs. St. John's, 1/26/05)

Player had 15 assists: Mary Gavin (17) at Marquette, 2/28/87

ND had 30 assists: 33 vs. Pittsburgh, 1/17/12

ND had fewer than 10 assists: 5 vs. Duke, 11/26/11 (@ Freeport, Bahamas)

ND had fewer than 5 assists: 3 vs. Villanova, 3/8/09 (@ Hartford, Conn.)

BLOCKED SHOTS

Player blocked 5 shots: Devereaux Peters at St. John's, 1/28/12

Player blocked 6 shots: Devereaux Peters vs. Louisville, 3/6/11 (@ Hartford, Conn.) Player blocked 10 shots: Amanda Barksdale (11) vs. Boston College, 2/10/02

ND blocked 10 shots: 10 at St. John's, 2/16/10 ND blocked 15 shots: 16 vs. Boston College, 2/10/02

ND blocked 0 shots: vs. USC, 11/25/11 (@ Freeport, Bahamas)

Player had 7 steals: Fraderica Miller vs. Akron, 11/11/11

Player had 8 steals: Ashley Barlow vs. Cincinnati, 1/31/09

ND had 20 steals: 26 vs. Longwood, 12/28/11

ND committed 25 or more: 27 vs. Akron, 11/11/11

ND committed 25 or more and won: see 25 or more

ND committed 30 or more: 30 at West Virginia, 2/22/11 ND committed 10 or fewer: 9 vs. Villanova, 1/21/12

ND committed 10 or fewer/consecutive games: 9 vs. Pittsburgh, 1/17/12; 9 vs. Villanova, 1/21/12

ND committed 5 or fewer: 3 at Maryland, 11/16/07

MISCELLANEOUS

Led ND in points/rebounds/assists: Skylar Diggins (19p/8r/3a) vs. Duke, 11/26/11 (@ Freeport, Bahamas) Hit "final minute" game-winning shot: Natalie Novosel (FG/0:00) vs. Duke, 11/26/11 (@ Freeport, Bahamas) Four-point play: Ashley Barlow (0:08.4, 1st half) at Syracuse, 1/30/10

Made shot from midcourt or beyond: Breona Gray (48 feet at 0:00, 1st half) at Seton Hall, 1/2/07 Played every minute: Melissa Lechlitner (40) vs. St. John's, 1/17/09

Played more than 40 minutes: Skylar Diggins (42) & Natalie Novosel (41) vs. Connecticut, 1/7/12 ND rallied from 10-point deficit to win: see rallied from 15-point deficit to win

ND rallied from 15-point deficit to win: trailed vs. Duke, 20-38 (19:15 - 2nd); won 56-54, 11/26/11 (@ Freeport, Bahamas)

ND scored 20 straight points: 22-0 run at Mercer, 12/30/11 ND scored 25 straight points: 27-0 run vs. Longwood, 12/28/11

ND scored 30 straight points: 36-0 run vs. Southeast Missouri State, 1/2/11

OVERTIME

ND played an OT game: vs. Connecticut (W, 74-67), 1/7/12

ND played two overtimes: vs. UCLA (L, 86-83), 11/18/10

ND won an OT game: see played an OT game

ND won an OT game at home: see played an OT game
ND won an OT game on the road: at Bowling Green (86-84), 12/5/07

ND lost an OT game: see played two overtimes

Played the No. 1 team in the AP poll: lost at Baylor (94-81), 11/20/11

Played the No. 1 team in the ESPN/USA Today/WBCA poll: see played No. 1 team in AP poll

Defeated top-10 opponent: vs. #7/9 Tennessee (72-44), 1/23/12

Defeated top-10 opponent at home: see defeated top-10 opponent

Defeated top-10 opponent on the road: at #9/10 Connecticut (65-59), 1/30/05 Defeated top-10 opponent by double digits: vs. #7/9 Tennessee (72-44), 1/23/12





The Last Time An Opponent...

SCORING

Player scored 25 points: Bria Hartley (25), Connecticut, 1/7/12

Player scored 30 points: Brittney Griner (32) at Baylor, 11/20/11

Player scored 35 points: Maya Moore (36), Connecticut, 4/3/11 (@ Indianapolis, Ind.)

Two players scored 20 points: Jasmine Penny (24) and Katherine Harry (20), DePaul, 2/5/12

Three players scored 20 points: Angela Simpson (37), Bridgette Williams (24) and Stephanie Shaw (22), Northwestern State, 3/24/95 (@ Amarillo, Texas)

Two players scored 25 points: Brittney Griner (32) and Odyssey Sims (25) at Baylor, 11/20/11

None in double figures: Longwood, 12/28/11 (Brittanni Billups - 8 pts)

One in double figures: Monique Oliver (17) at Rutgers, 1/31/12

Five in double figures: Brittney Griner (21), Brooklyn Pope (20), Kimetria Hayden (14), Odyssey Sims (11) and Melissa Jones (10) at Baylor, 12/1/10

Six in double figures: Jannon Roland (21), Danielle McCulley (14), Jennifer Jacoby (12), Stacey Lovelace (12), Nicole Erickson (11) and Shannon Lindsey (11), Purdue, 11/30/94

Scored 50 points/half: 50 (2nd half), San Diego State, 11/26/09 (@ St. Thomas, U.S. Virgin Islands)

Scored 55 points/half: see 60 points/half

Scored 60 points/half: 63 (2nd half), Northwestern State, 3/24/95 (@ Amarillo, Texas)

Scored 100 points/game: 106, Connecticut, 12/8/98

Scored 100 points/non-conference game: 103, Northwestern State, 3/24/95 (@ Amarillo, Texas)

Scored fewer than 15 points/half: 12 (2nd half) at Mercer, 12/30/11 Scored fewer than 20 points/half: 18 (2nd half) at Rutgers, 1/31/12 Scored fewer than 40 points/game: 36 at Seton Hall, 1/4/12

FIELD GOAL SHOOTING

Shot 50 percent/game: 54.7 (29-53), Texas A&M, 4/5/11 (@ Indianapolis, Ind.) Shot 55 percent/game: 55.6 (30-54), Connecticut, 3/1/10

Shot 60 percent/game: 60.0 (30-50), DePaul, 1/22/08 Shot below 25 percent/game: 24.5 (13-53) at Mercer, 12/30/11 Shot below 30 percent/game: 27.9 (17-61), Tennessee, 1/23/12 Shot 50 percent/half: 50.0 (12-24), 2nd half, Villanova, 1/21/12 Shot 55 percent/half: 56.5 (13-23), 2nd half at Creighton, 12/4/11

Shot 60 percent/half: see 65 percent/half

Shot 65 percent/half: 68.2 (15-22), 2nd half by Texas A&M, 4/5/11 (@ Indianapolis, Ind.)

Shot 70 percent/half: 70.0 (14-20), 2nd half by New Hampshire, 11/12/10 Shot 50 percent/both halves: 53.3 (16-30) and 56.5 (13-23) at Connecticut, 2/19/11 Shot below 20 percent/half: 18.4 (7-38), 1st half at Georgetown, 1/10/12

Shot below 25 percent/half: 24.0 (6-25), 2nd half at Rutgers, 1/31/12

Shot below 30 percent/half: see below 25 percent/half

Shot below 30 percent/both halves: 27.3 (6-22) and 28.6 (6-21) at Seton Hall, 1/4/12

THREE-POINT SHOOTING

Player made 5 three-pointers: Maya Moore, Connecticut, 4/3/11 (@ Indianapolis, Ind.)

Player made 6 three-pointers: Anne Boese, IPFW, 12/8/09 Player made 7 three-pointers: Angie Bjorklund, Tennessee, 1/5/08

Player attempted 10 three-pointers: Sugar Rodgers (11) at Georgetown, 1/10/12

Made 10 three-pointers: 11 by IPFW, 12/8/09 Did not make a three-pointer: Pittsburgh, 1/17/12

Shot 50 percent 3FG (min. 5 att.): 50.0 (7-14) by USC, 11/25/11 (@ Freeport, Bahamas) Shot 60 percent 3FG (min. 5 att.): 61.5 (8-13) by Temple, 3/21/11 (@ Salt Lake City, Utah)

FREE THROW SHOOTING

Player made 10 free throws: Odyssey Sims (12) at Baylor, 11/20/11

Player made 15 free throws: Nok Duany (15) at Georgetown, 2/23/02

Player attempted 15 free throws: Candace Parker (17), Tennessee, 3/30/08 (@ Oklahoma City,

Player made 10 for 10 or better: Kelly Faris (10-10), Connecticut, 1/8/11

Shot 90 percent (min. 10 att.): 96.3 (26-27), Connecticut, 1/8/11

Shot below 50 percent (min. 10 att.): 43.8 (7-16), Tennessee, 1/23/12 Made 30 free throws: 32 (attempted 37) by Illinois, 11/24/98

Made fewer than five FTs: 2 (attempted 6), Villanova, 1/21/12

Attempted 40 free throws: 45 (made 28) at South Florida, 1/13/07

Attempted fewer than 5 FTs: 2 (made 1), Southeast Missouri State, 1/2/11

Player had 15 rebounds: Michelle Harrison (16) at Utah, 3/19/11

Player had 20 rebounds: Wendy Scholtens (20) at Vanderbilt, 1/8/89

Two players had double-figure rebounds: Brittney Griner (14) and Destiny Williams (13) at Baylor,

Three players had double-figure rebounds: Aurora Adams (16), Brenda McCunn (11) and Paula Langseth (10), Hawaii, 3/22/81 (@ Anchorage, Alaska)

Had 50 or more rebounds: 52 at Baylor, 11/20/11

Out-rebounded ND by 10 or more: 15 at Baylor, 11/20/11 (BU 52, ND 37)

DOUBLE-DOUBLES

Points & rebounds: Elizabeth Williams (16/13), Duke, 11/26/11 (@ Freeport, Bahamas)

Points & assists: Liad Suez-Karni (14/10), Villanova, 2/7/06

Two players had double-doubles: Brittney Griner (32/14) and Destiny Williams (15/13) at Baylor,

Three players had double-doubles: Mary Raese (24p/10r), Mary Westerwelle (11p/10r) and Netra McGrew (10p/10a), Idaho, 3/21/86 (@ Amarillo, Texas)

15 points and 15 rebounds: Tina Charles (16/17), Connecticut, 3/8/10 (@ Hartford, Conn.)

20 points and 10 rebounds: Brittney Griner (32/14) at Baylor, 11/20/11 20 points and 20 rebounds: Wendy Scholtens (29/20) at Vanderbilt, 1/8/89

TRIPLE-DOUBLES

Points, rebounds, assists: Liad Suez-Karni (14p/10r/10a), Villanova, 2/7/06 Points, rebounds, steals: Diana Vines (23p/11r/12s) at DePaul, 1/24/89

Player had 10 assists: Ketia Swanier (11), Connecticut, 1/27/08 Player had 15 assists: Veronica Pettry (16) at Lovola-Chicago, 2/18/89 Had 25 assists: 27, Connecticut, 3/2/99 (@ Piscataway, N.J.) Had 30 assists: 30 at Loyola-Chicago, 2/18/89 Had fewer than 10 assists: 6 at Rutgers, 1/31/12

BLOCKED SHOTS

Player blocked 5 shots: Elizabeth Williams (7), Duke, 11/26/11 (@ Freeport, Bahamas)

Blocked 10 shots: see blocked 15 shots Blocked 15 shots: 16 at Connecticut, 1/27/07 Blocked 0 shots: UCF, 12/20/11

Player had 5 steals: Odyssey Sims (6) and Terran Condrey (5) at Baylor, 11/20/11

Player had 7 steals: Courtnay Pilypaitis, Vermont, 3/23/10 Player had 10 steals: Katie Smrcka-Duffy, Georgetown, 1/29/00 Had 15 steals: 15, Louisville, 3/6/11 (@ Hartford, Conn.)

Had 20 steals: 24, Georgetown, 1/29/00

TURNOVERS

Player committed 10 turnovers: Crystal Smith (10), Longwood, 12/28/11 Committed 20 turnovers or more and won: 24 at DePaul, 2/26/11 Committed 25 turnovers or more: 26, Pittsburgh, 1/17/12 Committed 30 turnovers or more: 33, Longwood, 12/28/11 Committed 35 turnovers or more: 37, Marquette, 12/7/11 Committed 40 turnovers or more: 46, Akron, 11/11/11 Committed 5 turnovers or fewer: 5 at Villanova, 1/25/03

MISCELLANEOUS

Led team in points/rebounds/assists: Ashlee Anderson (14p/3r/2a), Pittsburgh, 1/17/12 Hit "final minute" game-winning shot: Felicia Chester (layup/0:05.9) at DePaul, 2/26/11 Played every minute: Bria Hartley (40), Connecticut, 4/3/11 (@ Indianapolis, Ind.) Played more than 40 minutes: Bria Hartley (45-), Connecticut, 1/7/12

Rallied from 10-point deficit to win: Villanova, 3/8/09 (ND led 15-5 with 9:18 left in 1st half, VU won 58-47) (@ Hartford, Conn.)

Led ND by 10 or more at halftime: see led by 15 or more

Committed 10 turnovers or fewer: 10, Georgetown, 2/20/10

Led ND by 15 or more at halftime: 16 by Duke (36-20), 11/26/11 (@ Freeport, Bahamas) Led ND by 25 or more points: 30 by Connecticut (71-41 at 2:58 of 2nd half), 3/1/10

SCORING MARGINS — The Last Time...

ND won by 30-plus points: 30 - ND 71, at Rutgers 41, 1/31/12

ND won by 30-plus points at home: 33 - at ND 76, Villanova 43, 1/21/12

ND won by 30-plus points on the road: see 30

ND won by 40-plus points: see 70 ND won by 50-plus points: see 70

ND won by 60-plus points: see 70

ND won by **70-plus points:** 76 — at ND 120, Pittsburgh 44, 1/17/12

ND lost by 10-19 points: 13 — at Baylor 94, ND 81, 11/20/11

ND lost by 10-19 points at home: 10 — Rutgers 78, at ND 68, 1/27/09

ND lost by 10-19 points on the road: see 10-19

ND lost by 20-29 points: 21 - at Connecticut 78, ND 57, 2/19/11 ND lost by 20-29 points at home: 25 — Connecticut 76, at ND 51, 3/1/10

ND lost by 20-29 points on the road: see 20-29

ND lost by 30-plus points: 39 — at Tennessee 89, ND 50, 3/17/02







2011-12 Box Scores

#2 Notre Dame 81, Akron 61
Preseason WNIT — First Round November 11, 2011 Purcell Pavilion (Notre Dame, Ind.)

Akron	(61)

Player	min	fg-a	3fg-a	ft-a	reb	ast	pf	tp
Tecca	26	5-10	0-0	3-3	8	2	4	13
Young	25	4-8	2-6	0-1	5	3	3	10
Cassell	18	2-8	2-4	0-0	4	0	1	6
Lubergh	28	2-4	1-2	0-0	4	0	1	5
Ruper	32	2-8	2-7	1-2	6	3	1	7
Williams	22	2-4	1-2	2-2	3	4	2	7
Stubbs	10	1-3	0-0	0-1	2	0	5	2
Mushington	20	2-6	0-1	1-2	2	3	3	5
King	19	3-5	0-1	0-0	3	1	0	6
Team					7			
Totals	200	23-56	8-23	7-11	44	16	20	61

Notre Dame (81)

Notre Dame

Player	min	fg-a	3fg-a	ft-a	reb	ast	pf	tp
Peters	28	5-9	0-0	0-2	8	4	3	10
Diggins	33	7-14	1-3	6-8	2	8	2	21
Novosel	25	5-14	0-3	3-6	3	1	2	13
Mallory	22	1-4	0-2	0-0	2	2	1	2
McBride	23	6-11	1-1	2-3	7	1	2	15
Holloway	8	0-1	0-1	0-0	0	2	0	0
Miller	16	2-3	0-0	0-0	1	2	4	4
Turner	20	1-5	0-2	0-0	1	2	1	2
Wright	19	5-10	0-0	2-2	7	2	2	12
Braker	6	1-3	0-0	0-0	2	0	1	2
Team					5			
Totals	200	33-74	2-12	13-21	38	24	18	81
Akron		30 31	_	61				

FG Pct: Akron 41.1, Notre Dame 44.6. <u>3-PT FG Pct</u>: Akron 34.8, Notre Dame 16.7. <u>FT Pct</u>: Akron 63.6, Notre Dame 61.9. <u>Turnovers</u>: Akron 46, Notre Dame 27. <u>Blocked Shots</u>: Akron 3 (Tecca 2), Notre Dame 3 (Diggins 2). <u>Steals</u>: Akron 14 (Tecca, Cassell, Stubbs 3), Notre Dame 29 (Miller 7). Attendance: 8,516.

44 37 - 81

NOTES: Notre Dame improves to 27-8 (.771) all-time in season openers, including a 22-3 (.880) record in the 25-year Muffet McGraw era ... the Fighting Irish have won 17 consecutive season openers, matching up exactly with their membership in the BIG EAST Conference ... the Fighting Irish move to 74-16 (822) all-time against schools from the state of Ohio, including a 38-7 (.844) record at Purcell Pavilion and an active 18-game a 38-7 (.844) record at Purcell Payllon and an active 18-game home winning streak against Ohio schools, stretching back to March 1993 ... Notre Dame improves to 36-14 (.720) against the current Mid-American Conference membership and extends its winning streak against MAC opponents to 19 games ... the Fighting Irish have a 22-4 (.846) record against the MAC at Purcell Payllion, as well as a 21-5 (.808) mark in the McGraw era and 13-1 (.929) home record vs. the MAC since McGraw came to Natro Drepa in 1997 (.98). Notre Dame in 1987-88 ... for the third time in four Preseason WNIT appearances, Notre Dame opened at home against a MAC opponent, having won all three times (66-41 vs. Kent State in 1996; 98-50 vs. Miami-Ohio in 2007) ... the Fighting Irish forced 46 Akron turnovers, third-most by a Fighting Irish opponent in school history behind the 49 giveaways by New Hampshire in last year's season opener (Nov. 12, 2010 at Purcell Pavilion), and 48 turnovers by SIU-Edwardsville on Jan. 11, 1980 (in Dekalb, III.) ... the 29 Notre Dame steals set a new Preseason WNIT record (previous: 20 by Northwestern State vs. Arkansas in 1995) and tied for second in school history (record: 36 in last year's win over New Hampshire) ... Fraderica Miller had a career-high seven steals (previous was five on four occasions, the last vs. Southeast Missouri State on Jan. 2, 2011 at Purcell Pavilion), the most by a Notre Dame player in a single game since Natalie Novosel had seven steals in the win over New Hampshire ... Kayla McBride registered a career-high seven rebounds (previous was six on four occasions, the last on Jan. 12, 2011, vs. Louisville at Purcell four occasions, the last on Jan. 12, 2011, vs. Louisville at Purcell Pavilion) and a career-best four steals (previous was three on two occasions, the last on Nov. 26, 2010, vs. IUPUI at Purcell Pavilion) ... Skylar Diggins dished out a game-high eight assists, the most by a Notre Dame player in a season opener since Nov. 18, 2005, when Megan Duffy had eight assists in a 55-45 win over Michigan at Purcell Pavilion (a game better known for being McGraw's 500th career victory).

#2 Notre Dame 99, Indiana State 34 Preseason WNIT - Quarterfinal November 13, 2011 Purcell Pavilion (Notre Dame, Ind.)

Indiana State (34)

Player	min	fg-a	3fg-a	ft-a	reb	ast	pf	tp
Thomas	31	2-2	0-0	3-4	5	1	2	7
Oyer	21	0-3	0-1	0-0	0	1	4	0
Zurek	16	0-0	0-0	3-4	4	4	0	3
Schoen	32	1-4	1-4	2-2	1	0	3	5
Munn	27	5-13	3-6	0-0	3	0	4	13
Valley	23	1-7	0-1	0-0	0	2	4	2
Gunning	2	0-0	0-0	0-0	0	0	0	0
Mattox	22	1-4	0-1	0-0	2	1	3	2
Rademacher	14	0-1	0-0	0-0	1	0	2	0
Franklin	12	1-2	0-0	0-0	1	0	0	2
Team					6			
Totale	200	11_36	4-13	8_10	23	۵	22	24

Notre Dame (99)

Player	min	fg-a	3fg-a	ft-a	reb	ast	pf	tp
Peters	16	6-9	0-0	2-2	4	3	2	14
Diggins	20	6-9	1-1	1-1	1	7	1	14
Novosel	21	3-10	1-3	3-4	2	6	0	10
Mallory	14	2-3	2-2	2-2	1	0	1	8
McBride	20	6-7	2-2	2-2	1	2	2	16
Holloway	22	2-6	1-3	0-0	1	0	3	5
Miller	20	4-5	0-0	2-4	6	3	3	10
Turner	21	1-4	1-3	2-2	0	2	0	5
Wright	29	6-9	0-0	2-7	11	2	1	14
Braker	17	0-0	0-0	3-4	5	0	0	3
Team					2			
Totals	200	36-62	8-14	19-28	34	25	13	99

Indiana State 15 19

FG Pct: Indiana State 30.6, Notre Dame 58.1. 3-PT FG Pct: Indiana State 30.8, Notre Dame 57.1. FT Pct: Indiana State 80.0, Notre Dame 67.9. Turnovers: Indiana State 36, Notre Dame 11. Blocked Shots: Indiana State 2, Notre Dame 4 (Wright, Braker 2). Steals: Indiana State 4 (Schoen, Munn 2), Notre Dame 25 (Peters, Diggins 6). Attendance: 8,157.

NOTES: Notre Dame's 25 steals are second-most in a Preseason WNIT game, topped only by the 29 Fighting Irish thefts recorded two days earlier vs. Akron ... the Fighting Irish set a school record with their 43-point halftime lead (previous: 55-12 vs. New Hampshire on Nov. 12, 2010) ... Notre Dame has advanced to the semifinals of the Preseason WNIT for the fourth time in as many appearances (also 1996, 2004 and 2007) ... Notre Dame's 65-point parties of victors it the fourth Irrect in exheal histograph the nargin of victory is the fourth-largest in school history, and third 65-point win in less than a calendar year ... the Fighting Irish scored 58 points in the first half, tying for the third-most points in one 58 points in the first half, tying for the third-most points in one half in school history (and matching the second-most in the first half of a game) — Notre Dame last scored that many points in a half on Nov. 15, 2009, with a similar 58-point first half in a 102-54 win over visiting Arkansas-Pine Bluff ... the Fighting Irish had six double-figure scorers for the first time since they also had six in last year's Seton Hall win (Feb. 8, 2011) ... Notre Dame is 27-2 (.931) against the current Missouri Valley Conference alignment (19,1) the 25 year Miffett McGreu erg) including a 14 (1922) (18-1 in the 25-year Muffet McGraw era), including a 14-1 (.933) record at home (11-0 in the McGraw era); Notre Dame also has won nine consecutive games overall and 13 in a row at home against MVC teams ... Indiana State was the 21st different in-state opponent the Fighting Irish have faced, with Notre Dame rising to 122-32 (.792) against other Indiana schools and a 61-11 (.847 record at home and an active 17-game winning streak against the Hoosier State ... ISU is the eighth of the other nine NCAA Division I schools in Indiana that Notre Dame has played, with Division 1 scribots in Indiana that Notice Dather has played, which the lone exception being Ball State ... Natalie Novosel became the 29th player in school history to score 1,000 points, passing the milestone on a pair of free throws with 14:20 remaining. Markisha Wright registered her first career double-double (14 points/11 rebounds) in her second college game, the earliest a Fighting Irish rookie has posted a double-double in her career since Nov. 13, 2006, when Ashley Barlow chalked up 19 points and 10 rebounds in an 85-81 overtime win over Bowling Green at Purcell Pavilion

#2 Notre Dame 98, Hartford 43 Preseason WNIT - Semifinal November 17, 2011 Purcell Pavilion (Notre Dame, Ind.)

Hartford (43)

Player `	min	fg-a	3fg-a	ft-a	reb	ast	pf	tp
Doherty	22	4-11	0-1	0-6	2	3	2	8
Smith	21	1-2	0-0	0-0	3	1	3	2
Elliott	31	3-7	2-4	1-2	2	3	4	9
Hall	18	1-3	0-0	2-4	3	0	5	4
Bepko	24	2-3	1-1	0-0	0	0	3	5
Clark	17	0-1	0-0	0-2	3	0	2	0
Gilbert	20	2-4	0-0	0-0	5	1	4	4
Bultron	9	0-3	0-2	1-2	0	0	1	1
Englert	17	2-3	1-1	0-0	1	2	0	5
Moore	21	2-6	1-1	0-2	1	0	1	5
Team					4			
Totals	200	17-43	5-10	4-18	24	10	25	43

Notre Dame (98)

min	fg-a	3fg-a	ft-a	reb	ast	pf	tp
18	1-6	0-0	5-8	8	2	2	7
23	9-14	0-2	4-4	0	6	2	22
22	6-7	2-2	6-6	2	0	1	20
26	4-4	4-4	0-0	3	1	1	12
24	6-9	0-1	2-3	7	3	0	14
14	2-3	0-1	2-2	2	1	0	6
19	0-0	0-0	1-2	3	2	4	1
22	2-6	2-4	0-0	3	4	3	6
22	1-6	0-0	4-6	2	0	1	6
10	1-2	0-0	2-4	4	2	1	4
				3			
200	32-57	8-14	26-35	37	21	15	98
	18 23 22 26 24 14 19 22 22	18 1-6 23 9-14 22 6-7 26 4-4 24 6-9 14 2-3 19 0-0 22 2-6 22 1-6 10 1-2	18 1-6 0-0 23 9-14 0-2 22 6-7 2-2 26 4-4 4-4 24 6-9 0-1 14 2-3 0-1 19 0-0 0-0 22 2-6 2-4 22 1-6 0-0 10 1-2 0-0	18 1-6 0-0 5-8 23 9-14 0-2 4-4 22 6-7 2-2 6-6 26 4-4 4-4 0-0 24 6-9 0-1 2-3 14 2-3 0-1 2-2 19 0-0 0-0 1-2 22 2-6 2-4 0-0 22 1-6 0-0 4-6 10 1-2 0-0 2-4	18 1-6 0-0 5-8 8 23 9-14 0-2 4-4 0 22 6-7 2-2 6-6 2 26 4-4 4-4 0-0 3 24 6-9 0-1 2-3 7 14 2-3 0-1 2-2 2 19 0-0 0-0 1-2 3 22 2-6 2-4 0-0 3 22 1-6 0-0 4-6 2 10 1-2 0-0 2-4 4	18 1-6 0-0 5-8 8 2 23 9-14 0-2 4-4 0-0 22 6-7 2-2 6-6 2 0 26 4-4 4-4 0-0 3 1 24 6-9 0-1 2-3 7 3 14 2-3 0-1 2-2 2 1 19 0-0 0-0 1-2 3 2 22 2-6 2-4 0-0 3 4 22 1-6 0-0 4-6 2 0 10 1-2 0-0 2-4 4 2	18

Hartford Notre Dame

FG Pct: Hartford 39.5, Notre Dame 56.1. 3-PT FG Pct: Hartford 50.0, Notre Dame 57.1. FT Pct: Hartford 22.2, Notre Dame 74.3. Turnovers: Hartford 30, Notre Dame 14. Blocked Shots: Hartford 3 (Clark 2), Notre Dame 4 (Novosel 2). Steals: Hartford 9 (Doherty 5), Notre Dame 15 (Diggins 4). Attendance: 8,292.

NOTES: Notre Dame advances to the Preseason WNIT championship game for the second time in four tournament appearances, having won the 2004 crown ... this marks the eighth time in the 17-year history of the tournament that a BIG EAST team has reached the Preseason WNIT final, with DePaul the most recent league school to advance that far in 2010 (BIG EAST teams are 4-3 in the Preseason WNIT championship game after the Blue Demons' 67-58 loss at Purdue last year) ... for the first time in the 35-year history of Fighting Irish women's basketball, Notre Dame scored at least 98 points in consecutive games ... the combined 197 points in the past two games are the most scored by the Fighting Irish in a two-game span since Nov. 19-23, 2008, when they piled up 198 points in a home win over Evansville (96-61) and aroad victory at Boston College (102-54) ... Notre Dame registered consecutive wins by at least 55 points for the first time in school history ... Brittany Mallory is the eighth Notre Dame player to go perfect from the three-point line (min. four attempts), and first since Nov. 22, 2000, when current Fighting Irish assistant coach Niele Ivey knocked down all four of her long-distance tries in an 83-56 victory at No. 19/RV Wisconsin in the Coaches vs. Cancer 83-30 Victory at No. 19/HW visconism tine Codacties vs. Cancer Challenge ... Mallory is fourth Notre Dame player to go 4-for-4 or better on three-pointers at Purcell Pavilion, and the first since Dec. 8, 1998, when Sheila McMillen set an arena record by going 5-for-5 in a 106-81 loss to Connecticut ... the Fighting Irish held their opponent without a double-figure scorer for the first time since Jan. 23, 2011, in a 69-36 win over No. RV/23 St. John's at Purcell Pavilion ... Notre Dame had at least four double-digit scorers for the third time in as many games this year, improving to 37-4 in such outings during the past three seasons (2009-10 to present) ... the Fighting Irish have won 29 of their last 32 regular-season tournament games, and rise to 12-2 all-time in the Preseason WNIT, including a 10-0 record at home ... Notre Dame reseasor with, including a 10-drecord at littine ... Note Dame is 49-7 (.875) against first-time opponents since joining the BIG EAST in 1995-96, including a 29-3 (.906) mark against new foes since the start of the 2000-01 season ... the Fighting Irish have won 26 consecutive home games against first-time opponents dating back to January 1996 ... the victory was No. 559 of head coach Muffet McGraw's career, giving her sole possession of third place on the Notre Dame all-time coaching wins list (for all sports), passing baseball coach Jake Kline (558 from 1934-75) ... prior to the game, a banner was raised at Purcell Pavilion to recognize McGraw's induction into the Women's Basketball Hall of Fame in June 2011.





2011-12 Box Scores

GAME

#1 Baylor 94, #2 Notre Dame 81
Preseason WNIT — Championship
November 20, 2011
Ferrell Center (Waco, Texas)

Notre Dame (81)

<u>Player</u>	min	fg-a	3fg-a	ft-a	reb	ast	pf	tp
Peters	26	3-10	0-0	0-0	8	2	4	6
Diggins	36	9-20	1-3	8-9	4	3	4	27
Novosel	35	8-18	1-5	11-15	5	1	5	28
Mallory	32	1-6	0-5	0-0	4	4	4	2
McBride	27	6-13	1-3	0-0	4	0	3	13
Achonwa	12	0-2	0-1	0-0	4	0	2	0
Miller	16	0-1	0-0	1-2	6	0	5	1
Turner	3	0-1	0-1	0-0	0	0	1	0
Wright	13	1-1	0-0	2-2	0	1	2	4
Team					2			
Totals	200	28-72	3-18	22-28	37	11	30	81

Baylor (94)

Daylor (37								
Player	min	fg-a	3fg-a	ft-a	reb	ast	pf	tp
Williams	29	5-10	0-0	5-9	13	1	2	15
Pope	13	1-7	0-0	2-4	8	1	2	4
Griner	40-	14-18	0-0	4-5	14	0	2	32
Hayden	37	2-10	1-3	4-4	6	1	2	9
Madden	12	1-1	0-0	0-0	0	3	3	2
Sims	38	6-15	1-3	12-14	0	6	4	25
Robertson	0+	0-0	0-0	0-0	0	0	0	0
Condrey	31	2-5	1-3	2-2	6	6	3	7
Agbuke	0+	0-0	0-0	0-0	0	0	0	0
Field	0+	0-0	0-0	0-0	0	0	0	0
Palmer	0+	0-0	0-0	0-0	0	0	1	0
Team					5			
Totals	200	31-66	3-9	29-38	52	18	19	94
Notre Dame	•	36 45	_	81				

FG Pct: Notre Dame 38.9, Baylor 47.0. 3-PT FG Pct: Notre Dame 16.7, Baylor 33.3. FT Pct: Notre Dame 78.6, Baylor 76.3. Turnovers: Notre Dame 17, Baylor 17. Blocked Shots: Notre Dame 3 (Peters 2), Baylor 5 (Griner 5). Steals: Notre Dame 9 (Mallory, McBride 2), Baylor 13 (Sims 6). Technical Foul: Sims (BU). Attendance: 9,477.

NOTES: Notre Dame finished the Preseason WNIT with a record-setting 78 steals, easily smashing the old mark of 58 steals set by Rutgers in 1998 ... the Fighting Irish lost for only the fourth time in their last 33 regular-season tournament games, with three of those four defeats coming away from home in the Preseason WNIT against opponents ranked in the top three (also 72-59 vs. No. 3/2 Tennessee in 1996 semifinals at Ruston, 1a.; 75-59 at No. 3 Maryland in 2007 semifinals) ... the Fighting Irish are 1-2 all-time in "1-vs-2" matchups, having previously split a pair of contests with Connecticut in 2000-01 (lost to No. 2 UConn, 78-76 in BIG EAST final; won 90-75 vs. No. 1 UConn in NCAA national semifinals at St. Louis) ... Notre Dame falls to 8-9 against the current Big 12 alignment, with it last five losses to Big 12 teams coming by 13 points or fewer ... the BIG EAST now is 4-4 all-time in Preseason WNIT title games, with Notre Dame going 1-1 in hose contests (the Fighting Irish won the 2004 championship, 66-62 over No. 10/9 Ohio State) ... the home team now has won 10 of the past 11 Preseason WNIT championship games with vote Dame had two players score at least 25 points in the same game for the first time since Feb. 19, 2000, when Alicia Ratay and Ruth Riley each scored 26 points in a 78-74 overtime win at Rutgers ... Notre Dame's 81 points tied for the 10th-most points scored in a loss in school history, and most by the Fighting Irish in a regulation defeat since Dec. 8, 1998 (a 106-81 loss to Connecticut) ... for only the sixth time in 162 games since joining the BIG EAST Conference 17 seasons ago (1995-96), and only the second time in 35 games during the past three seasons (2009-10 to present), Notre Dame lost when scoring at least 80 points ... the Fighting Irish were whistled for 30 fouls, tying for ninth-most in school history, and most in a regulation game since Dec. 8, 1997, when they were called for 32 fouls at Wisconsine ... Baylor's 52 rebounds were the most by a Notre Dame opponent since Feb. 10,



#4/3 Notre Dame 80, USC 58

Junkanoo Jam — Freeport Division

November 25, 2011

St. Georges High School (Freeport, Bahamas)

USC (58)								
Player	min	fg-a	3fg-a	ft-a	reb	ast	pf	tp
Marinacci	23	1-3	0-0	0-0	5	0	1	ż
Harberts	18	1-5	0-0	1-2	1	0	4	3
Gilbreath, B.	24	2-5	1-1	6-12	2	1	4	11
Gemelos	36	3-11	1-2	6-8	8	1	1	13
Corral	32	6-12	3-6	2-2	1	2	1	17
Bradley	9	3-3	2-2	0-0	2	0	2	8
Cook	10	0-3	0-2	2-2	0	1	2	2
Gilbreath, S.	14	0-2	0-1	0-0	1	1	2	0
Vaioletama	20	1-5	0-0	0-0	4	0	3	2
Southall	14	0-2	0-0	0-0	4	0	3	0
Team					7			
Totals	200	17-51	7-14	17-26	35	6	23	58

N	lotro	Dame	(RN
I٧	oue	Danie	เดบ

Notice Daine (60)									
Player	min	fg	-a	3fg-a	ft-a	reb	ast	pf	tp
Peters	13	4-	5	0-0	0-0	7	0	3	8
Diggins	30	7-	14	1-3	7-7	0	3	2	22
Novosel	23	3-	10	0-2	11-14	3	1	3	17
Mallory	33	1-	2	1-2	4-4	3	1	1	7
McBride	32	2-	10	0-4	2-2	5	2	3	6
Holloway	4	1-	3	0-0	0-0	1	0	0	2
Achonwa	19	4-	6	0-0	0-0	1	1	3	8
Miller	6	1-	2	0-0	0-0	0	1	2	2
Turner	20	2-	5	1-4	0-0	0	0	2	5
Wright	15	0-	0	0-0	1-4	8	0	2	1
Braker	5	0-	1	0-0	2-2	2	0	1	2
Team						8			
Totals	200	25-	58	3-15	27-33	38	9	22	80
USC Notre Dame	•	30 42	28 38	_	58 80				

FG Pct: USC 33.3, Notre Dame 43.1. 3-PT FG Pct: USC 50.0, Notre Dame 20.0. FT Pct: USC 65.4, Notre Dame 81.8. Turnovers: USC 21, Notre Dame 11. Blocked Shots: USC 2, Notre Dame 0. Steals: USC 4 (B. Gilbreath 2), Notre Dame 11 (Diggins 5). Attendance: 271.

NOTES: Notre Dame improves to 8-2 all-time against USC, earning its first win over the Trojans since Nov. 27, 2005 (a 73-62 victory in South Bend) ... the 22-point margin was the largest by either side in the 10-game series (previous was 16 by USC in a 69-53 win on Jan. 2, 1985, in Fullerton, Calif.) ... the 80 points scored by the Fighting Irish also were a series best, while the 58 points were the fewest allowed by Notre Dame to USC since Nov. 26, 2004 (a 60-56 Fighting Irish win over the Trojans at the Los Angeles Sports Arena) ... Notre Dame is 22-13 (629) when playing its first game after Thanksgiving, including an 18-7 (.720) record in the 25-year Muffet McGraw era ... the Fighting Irish moveto 23-15 (.605) all-time against California schools, including a 14-11 (.560) record away from home and a 21-7 (.750) mark in the McGraw era ... Notre Dame also improves to 22-20 (.524) against the current Pac-12 Conference alignment, winning for the 19th time in its last 26 games against that league ... Natalie Novosel moved into 25th place on the Fighting Irish career scoring list with 1,066 points, passing Carrie Bates (1,060 points from 1981-85) ... Novosel has gone 22-of-29 at the foul line in her last two games ... as a team, Notre Dame shot a season-best haveraging 31 trips to the line (and 23.5 free throws made) in their last four games.

GAME

#4/3 Notre Dame 56, #7/6 Duke 54 Junkanoo Jam — Freeport Division Final November 26, 2011 St. Georges High School (Freeport, Bahamas)

Notre Dame (56)

Player	min	fg-a	3fg-a	ft-a	reb	ast	pf	tp
Peters	11	1-2	0-0	2-2	2	0	5	4
Diggins	37	5-12	1-3	8-10	8	3	3	19
Novosel	32	6-20	1-3	2-5	4	0	1	15
Mallory	37	2-7	1-4	1-2	4	1	3	6
McBride	33	4-9	0-2	4-5	1	1	2	12
Achonwa	21	0-3	0-0	0-1	7	0	3	0
Miller	12	0-0	0-0	0-0	2	0	2	0
Turner	4	0-0	0-0	0-0	1	0	0	0
Wright	12	0-2	0-0	0-1	2	0	2	0
Braker	1	0-0	0-0	0-0	0	0	0	0
Team					8			
Totals	200	18-55	3-12	17-26	39	5	21	56

Duke (54)

Notre Dame

Duke

20

Player` ´	min	fg-a	3fg-a	ft-a	reb	ast	pf	tp
Peters	28	3-6	0-1	2-2	4	0	3	8
Williams	34	5-11	0-0	6-11	13	2	4	16
Selby	25	1-5	0-1	2-2	2	0	3	4
Wells	15	0-6	0-0	0-0	2	0	3	0
Gray	36	4-14	1-5	2-2	6	2	2	11
Jackson	23	0-5	0-0	3-4	6	1	2	3
Scheer	1	0-0	0-0	0-0	1	0	0	0
Liston	23	2-5	1-3	0-0	3	1	2	5
Vernerey	15	3-4	0-0	1-3	5	1	3	7
Team					5			
Totals	200	18-56	2-10	16-24	47	7	22	54

FG Pct: Notre Dame 32.7, Duke 32.1. 3-PT FG Pct: Notre Dame 25.0, Duke 20.0. FT Pct: Notre Dame 65.4, Duke 66.7. Turnovers: Notre Dame 12, Duke 15. Blocked Shots: Notre Dame 2, Duke 9 (Williams 7). Steals: Notre Dame 8 (Mallory 3), Duke 4. Attendance: 435.

NOTES: Notre Dame tied a school record for the largest comeback victory in school history, matching the 18-point rally it posted in a 59-57 win at No. 20/18 Vanderbilt on Dec. 30, 2008, in Nashville, Tenn. (the Fighting Irish trailed 46-28 with 15:56 to play in that game before coming back to earn the victory)... Natalie Novosel's shot was the first buzzer-beating game-winner by a Notre Dame player since Jan. 10, 2006, when Megan Duffy hit an off-handed layup at the buzzer in overtime for a 67-65 win over Marquette at Purcell Pavilion... the Fighting Irish won their ninth regular-season tournament title in the past 11 tries, dating back to the 1996-97 season, and their first since last year's State Farm Holiday Hoops Classic in Seattle... the Fighting Irish have won 31 of their last 35 regular-season tournament titles... Notre Dame is 5-0 all-time when playing in the Caribbean (the Fighting Irish won three in a row to claim the 2009 Paradise Jam title in the U.S Virgin Islands), and 10-0 all-time in tournament sponsored by Basketball Travelers, Inc. (adding in three wins at the 2010 WBCA Classic and two at the 2005 Duel in the Desert) ... Notre Dame earns its first win over a top-10 opponent this season ... the Fighting Irish finish with 5-1 record in the month of November, improving to 71-14 (,835) all-time in the opening month of the season ... Notre Dame is 5-1 all-time against Duke and has defeated the Blue Devils in their last three series matchups, all when Duke was ranked seventh or higher in the Associated Press poll ... the 54 points are the fewest Notre Dame has allowed to the Blue Devils in the six-game series ... Notre Dame allowed its fewest points against a top-10 opponent since Jan. 23, 2005, when it defeated No. 6/7 Rutgers, 63-47 at Purcell Pavilion ... it's also the fewest points the Fighting Irish have allowed to a top-10 foe away from home (road or neutral sites) since March 27, 2004, when Notre Dame fell to No. 5/7 Penn State, 55-49 in the NCAA East Regional semifinals at the XL Center in H





2011-12 Box Scores



#3 Notre Dame 69, Penn 38 December 2, 2011 Purcell Pavilion (Notre Dame, Ind.)

Penn (38)								
Player `	min	fg-a	3fg-a	ft-a	reb	ast	pf	tp
Knapp	20	2-5	0-2	0-0	2	1	4	4
Banks	14	1-3	0-0	0-0	2	0	3	2
Baron	35	3-15	1-3	0-1	5	1	3	7
McCullough	16	1-3	1-2	0-0	1	1	5	3
Busch	10	0-3	0-2	0-0	1	1	1	0
Roche	13	0-2	0-2	0-0	3	2	0	0
Bradford	13	1-5	1-2	0-0	1	2	2	3
Kates	21	0-3	0-2	2-2	1	1	0	2
Kody	12	1-2	0-1	0-0	2	0	0	2
Bonenberge	r 22	3-7	0-0	3-3	7	0	4	9
Allen	20	3-4	0-0	0-0	4	1	0	6
Wilson	4	0-0	0-0	0-0	1	0	0	0
Team					4			
Totals	200	15-52	3-16	5-6	34	10	22	38

Notre Dame (69)								
Player	min	′ fg-a	3fg-a	ft-a	reb	ast	pf	tp
Peters	18	6-9	0-0	4-4	6	2	0	16
Diggins	22	3-8	0-2	2-3	2	5	1	8
Novosel	23	5-9	1-3	3-4	0	2	1	14
Mallory	22	1-3	0-2	0-3	4	0	1	2
McBride	24	5-11	0-0	0-0	9	3	4	10
Holloway	17	1-5	0-1	0-0	2	0	0	2
Achonwa	13	3-8	0-1	1-2	7	0	1	7
Miller	11	0-1	0-0	0-0	2	0	1	0
Turner	25	0-6	0-3	0-0	5	1	2	0
Wright	15	1-3	0-0	5-6	2	0	2	7
Braker	10	0-3	0-0	3-4	2	0	0	3
Team					8			
Totals	200	25-66	1-12	18-26	49	13	13	69
Penn Notre Dame		15 23 40 29	_	38 69				

FG Pct: Penn 28.8, Notre Dame 37.9. <u>3-PT FG Pct</u>: Penn 18.8, Notre Dame 8.3. <u>FT Pct</u>: Penn 83.3, Notre Dame 69.2. <u>Turnovers</u>: Penn 23, Notre Dame 12. <u>Blocked Shots</u>: Penn 6 (Baron, Bonenberger 2), Notre Dame 1. <u>Steals</u>: Penn 4 (Baron 2), Notre Dame 15 (Diggins 5). <u>Attendance</u>: 8,463.

NOTES: Notre Dame posts its third 30-point win of the season, while holding an opponent to fewer than 40 points for the sec-ond time this year ... the Fighting Irish held Penn to 15 first-half points, marking the fifth time in 14 halves this year that Notre Dame has limited an opponent to 20 points or fewer in a single half ... for the second time this season, the Fighting Irish did not allow an opposing player to score in double figures, having also pulled off that feat on Nov. 17 in a 98-43 win over Hartford in the Preseason WNIT semifinals at Purcell Pavilion ... Notre Dame chalked up double-digit steals for the fifth time in seven games this season, nabbing 15 or more thefts for the fourth time ... the Fighting Irish grabbed a season-high 49 rebounds and ended up with a season-best +15 rebounding margin ... Notre Dame also held Penn to an opponent season-low .288 field goal percentage (previous was .306 by Indiana State on Nov. 13) ... the Fighting Irish were charged with only 12 turnovers, the fifth time in seven games this year they have had 14 giveaways or fewer, including each of the past three contests (season-low is 11 turnovers on Nov. 13 vs. Indiana State, as well as Nov. 25 vs. USC) ... Notre Dame is 2-0 all-time against Penn, having faced basis in state of the first time since Dec. 18, 1981 (a break of 29 years, 11 months and 14 days — the longest hiatus between series games in the 35-year history of Fighting Irish women's basketball) ... Penn also was the first lvy League school ever to play at Purcell Pavilion, while this game was just the third all-time for Notre Dame against an Ivy League opponent (the Fighting Irish are 3-0) ... Notre Dame improves to 27-18 (.600) all-time against Philadelphia Big Five schools, with a 13-4 (.765) record at home ... Kayla McBride snared a career-high nine rebounds. two more than her previous best set earlier this year against Akron on Nov. 11) ... Kaila Turner added a personal-high five rebounds after grabbing four rebounds on four occasions, the last on Feb. 22, 2011, at West Virginia ... Skylar Diggins chalked up her first "5-5-5" game of the season (and 19th of her career) with eight points and game-highs of five assists and five steals ... Diggins also topped the 1,200-point mark for her career (now at 1,202) and moved into a tie with Heidi Bunek (1985-89) for 19th place on the Fighting Irish all-time scoring list; in the process, Diggins broke out of a tie with Krissi Davis for 20th place (1,194 from 1007.01). 1987-91) ... head coach Muffet McGraw won the 650th game of her coaching career, improving to 650-253 (.720) in 30 seasons, including a 562-212 (.726) record in 25 years at Notre Dame.

GAME 8

#3 Notre Dame 76, Creighton 48 December 4, 2011 D.J. Sokol Arena (Omaha, Neb.)

Notre Dame (76)								
Player	min	fg-a	3fg-a	ft-a	reb	ast	pf	tp
Peters	22	5-7	0-0	0-0	9	2	1	10
Diggins	26	4-5	0-1	0-0	0	8	2	8
Novosel	23	6-8	0-1	5-5	4	1	2	17
Mallory	30	1-4	1-1	0-0	2	4	2	3
McBride	27	3-11	0-2	3-3	2	2	1	9
Holloway	12	0-0	0-0	1-2	1	1	1	1
Achonwa	18	8-11	0-0	4-5	4	1	2	20
Turner	18	0-3	0-2	0-0	0	5	2	0
Wright	16	1-2	0-0	2-2	4	0	4	4
Braker	8	1-2	0-0	2-2	2	0	0	4
Team					4			
Totals	200	29-53	1-7	17-19	32	24	17	76

Creighton	Creighton (48)							
<u>Player</u>	min	fg-a	3fg-a	ft-a	reb	ast	pf	tp
Moore	26	1-6	0-0	0-0	8	2	1	2
Nelson	27	3-4	0-0	1-2	3	3	4	7
Fujan	13	0-1	0-0	2-2	0	2	3	2
Jensen, A.	24	4-6	3-5	1-2	1	0	1	12
Tritz	13	3-6	0-0	3-6	2	1	0	9
Jensen, S.	17	1-2	1-2	0-0	0	2	2	3
Johnson	23	1-4	1-3	0-0	1	1	3	3
Corbin	15	1-2	0-1	0-0	1	0	0	2
Garrison	14	1-5	0-3	0-0	4	1	1	2
Akin-Otiko	16	0-6	0-0	4-6	3	0	0	4
Kamphaus	12	1-1	0-0	0-0	2	0	2	2
Team					3			
Totals	200	16-43	5-14	11-18	28	12	17	48
Notre Dame Creighton	•	41 35 11 37		76 48				

FG Pct: Notre Dame 54.7, Creighton 37.2. 3-PT FG Pct: Notre Dame 14.3, Creighton 35.7, FT Pct: Notre Dame 89.5, Creighton 61.1. Turnovers: Notre Dame 15, Creighton 25. Blocked Shots: Notre Dame 6 (Diggins, Achonwa 2), Creighton 0. Steals: Notre Dame 15 (Mallory 6), Creighton 7 (Moore 3). Attendance: 1,312.

NOTES: Notre Dame set or tied nine team and individual opponent records at Creighton's D.J. Sokol Arena including: largest margin of victory, fewest points allowed in a half, lowest field goal percentage allowed in a half (CU shot .150 in the first 20 minutes), most turnovers forced, highest field goal percentage, most free throws made, assists, assists by individual and steals by individual ... the 28-point margin was the largest winning spread for Notre Dame on the road since Jan. 15, 2011, when it posted an 82-50 victory at Pittsburgh ... the Fighting Irish held Creighton to an opponent season-low 11 first-half points, the fewest by a Notre Dame foe since Jan. 2, 2011, when Southeast Missouri State scored an opponent record-low six points in the first half of a 97-21 Fighting Irish win at Purcell Pavilion ... dating back to the start of the 2008-09 season, the Fighting Irish are 19-7 (.731) when playing for the second time in a 48-hour span ... Notre Dame improves to 28-2 (.933) all-time against the current Missouri Valley Conference membership, with a 14-1 (.933) mark away from Purcell Pavilion (road/neutral sites combined) ... the Fighting Irish have won 10 consecutive games against MVC schools and are 19-1 (.950) against that conference in the 25-year Muffet McGraw era (1987-present) ... Notre Dame is 3-0 all-time against Creighton, with this marking not only its first visit to Omaha, but its first-ever game in the state of Nebraska ... Notre Dame shot a season-high .895 (17-of-19) from the free throw line, its best performance at the charity stripe (with a minimum of 10 attempts) since Nov. 19, 2008, when the Fighting Irish made 11 of 12 foul shots (.917) in a 96-61 win over Evansville at Purcell Pavilion ... Achonwa easily topped her old career scoring high of 14 points that she set twice as a rookie last season, including the 91-54 Fighting Irish win over Creighton last Dec. 11 at Purcell Pavilion (more recently on Feb. 5, 2011, at South Florida) ... Achonwa (who also set a career high with eight field goals and tied another with 11 field goal attempts) became the fifth different Notre Dame player to lead the team in scoring at least once this season ... she also is the third Fighting Irish player to notch a 20-point game this year ... Achonwa scored her 20 points in only 18 minutes, notching her first career "point-a-minute" game and the first by a Notre Dame player since Nov. 12, 2010, when Devereaux Peters scored a career-high 23 points in 16 minutes against New Hampshire ... Achonwa's 20 points are the most by a Fighting Irish reserve Actoriwas 20 points are the flost by a righting instruse visince Dec. 30, 2010, when Kayla McBride had a career-high 20 points in a 91-47 victory over Loyola Marymount ... Diggins and Turner tied their season high for assists ... Mallory tied her career high with six steals ... Novosel moved into 24th place on the Fighting Irish all-time scoring list with 1,112 points, passing Danielle Green (1,106 from 1995-2000).

#3 Notre Dame 95, Marquette 42 December 7, 2011 Purcell Pavilion (Notre Dame, Ind.)

Marquette	e (42)							
Player	min	fg-a	3fg-a	ft-a	reb	ast	pf	tp
Plouffe	25	3-7	0-0	3-4	4	0	2	9
Simmons	28	5-12	2-4	2-4	5	0	3	14
Ojulu	34	2-5	0-0	2-4	2	0	1	6
Morse	26	1-6	0-2	2-3	1	2	2	4
Minix	28	1-4	0-0	2-4	3	3	1	4
Young	8	0-4	0-3	0-0	0	0	2	0
Dupuy	10	0-2	0-2	2-2	0	0	2	2
Butler	19	0-3	0-0	1-2	3	0	3	1
Bigica	22	1-1	0-0	0-2	3	1	3	2
Team					7			
Totals	200	13-44	2-11	14-25	28	6	19	42

Notre Dan	ne (9	5)						
Player	min	fg-a	3fg-a	ft-a	reb	ast	pf	tp
Peters	23	4-8	0-0	1-2	10	1	1	9
Diggins	25	6-11	1-2	4-4	3	7	0	17
Novosel	11	5-9	0-1	1-1	3	3	3	11
Mallory	23	4-4	3-3	0-0	2	3	1	11
McBride	20	8-9	1-1	2-2	4	1	3	19
Holloway	15	0-3	0-1	0-0	4	4	4	0
Achonwa	15	3-5	0-1	0-0	1	1	2	6
Miller	17	1-2	0-0	0-0	2	3	2	2
Turner	22	3-8	2-4	0-0	2	3	2	8
Wright	17	1-3	0-0	4-4	3	2	0	6
Braker	12	2-2	0-0	2-4	3	1	4	6
Team					3			
Totals	200	37-64	7-13	14-17	40	29	22	95
Marquette		23 19		42				
Notre Dame	į	51 44	_	95				

FG Pct: Marquette 29.5, Notre Dame 57.8. 3-PT FG Pct: Marquette 18.2, Notre Dame 53.8. FT Pct: Marquette 56.0, Notre Dame 82.4. Turnovers: Marquette 37, Notre Dame 22. Blocked Shots: Marquette 2, Notre Dame 6 (Wright 2). Steals: Marquette 12 (Ojulu 4), Notre Dame 18 (Diggins 6). Attendance: 8,450.

NOTES: Notre Dame is 13-4 (.765) in BIG EAST openers since joining the conference in 1995-96, including wins in 11 of its last 13 league lidlifters ... the 53-point margin of victory was the largest for the Fighting Irish in a BIG EAST regular-season game since Jan. 31, 1998, when Notre Dame defeated Seton Hall, 91-35 at Purcell Pavilion (the program record for largest winning margin in a BIG EAST regular-season game) ... the last time Notre Dame knocked off a conference opponent by 53 points or more came on March 4, 2001, when the Fighting Irish downed Georgetown, 89-33, in the quarterfinals of the BIG EAST Championship at Gampel Pavilion in Storrs, Conn. ... this was the largest margin of victory for Notre Dame in any conference opener (regardless of affilation) since the Fighting Irish first joined a league for women's basketball in 1983-84 with the now-defunct North Star Conference — the previous largest win in a conference opener was an 81-46 victory over Villanova on Jan. 9, 2010, at Purcell Pavilion ... the margin also tied the largest spread in the 37-game series between Notre Dame and Marquette (109-56 ND win on Dec. 21, 1990, at Purcell Pavilion), a rivalry that dates back to the first season of Fighting Irish women's basketball in 1977-78 ... the Fighting Irish lead the all-time series with the Golden Eagles, 31-6, including a 19-1 record at home (and an active 18-game winning streak at Purcell Pavilion, starting with the 1981-82 season ... Notre Dame topped the 50-point mark in the first half for the third time this season ... the Fighting Irish hotch their third 50-point win of the season ... Notre Dame list, and are the most they have logged in a game since Nov. 15, 2009, when they had 31 handouts in a 102-67 win over Arkansas-Pine Bluff at Purcell Pavilion ... Notre Dame forced its opponent into at least 30 turnovers for the fourth time this year ... the Fighting Irish had four double-digit scorers for the fourth time ... the Fighting Irish had four double-digit scorers for the fourth time ... th





2011-12 Box Scores

10

#3 Notre Dame 66, #12/14 Purdue 38 December 10, 2011 Mackey Arena (West Lafayette, Ind.)

Notre Dame (66)

Player	min	fg-a	3fg-a	ft-a	reb	ast	pf	tp
Peters	27	8-17	0-0	0-0	11	0	3	16
Diggins	31	4-8	0-1	1-2	6	7	1	9
Novosel	26	6-10	1-1	4-5	5	3	0	17
Mallory	32	1-6	0-4	0-0	2	2	2	2
McBride	28	3-6	0-1	0-0	4	3	4	6
Holloway	4	0-1	0-0	0-0	2	0	0	0
Achonwa	21	3-8	0-1	5-6	6	2	2	11
Miller	12	1-3	0-0	1-1	2	2	5	3
Turner	11	1-2	0-1	0-0	3	0	2	2
Wright	4	0-1	0-0	0-0	0	0	0	0
Braker	4	0-0	0-0	0-0	0	0	0	0
Team					6			
Totals	200	27-62	1-9	11-14	47	19	19	66

Purdue (38)

	٠,							
Player	min	fg-a	3fg-a	ft-a	reb	ast	pf	tp
Ostarello	20	0-6	0-0	0-0	3	1	2	Ò
Jones	22	0-2	0-0	0-0	2	0	2	0
Rayburn	24	1-7	0-1	2-2	2	0	2	4
Moses	27	5-13	0-4	4-4	4	0	1	14
Houser	14	1-4	1-2	0-0	0	1	0	3
Howard	21	4-8	0-1	5-7	4	1	1	13
Thornton	7	0-1	0-0	0-0	0	0	1	0
Williams	21	0-1	0-0	0-4	3	1	0	0
Clemons	4	0-0	0-0	0-0	0	0	1	0
Guyton	15	2-4	0-0	0-0	2	1	3	4
Poston	14	0-6	0-1	0-1	5	0	0	0
Woods	11	0-2	0-1	0-0	1	0	1	0
Team					6			
Totals	200	13-54	1-10	11-18	32	5	14	38

Notre Dame 36 30 - 66 Purdue 17 21 - 38

FGPct: Notre Dame 43.5, Purdue 24.1. 3-PTFGPct: Notre Dame 11.1, Purdue 10.0. FTPct: Notre Dame 78.6, Purdue 61.1. Turnovers: Notre Dame 21, Purdue 24. Blocked Shots: Notre Dame 3 (Achonwa 2), Purdue 4 (Ostarello 2). Steals: Notre Dame 14 (Mallory 4), Purdue 10 (Ostarello, Howard 3). Attendance: 8,992.

NOTES: Notre Dame registers its largest win over an AP Top 25 opponent since Feb. 25, 2004, when it downed No. 21/19 Miami (Fla.), 93-58, at Purcell Pavilion ... it's the largest win on the home floor of an AP Top 25 opponent for the Fighting Irish in school history, eclipsing the 83-56 victory at No. 19 Wisconsin on Nov. 22, 2000 ... the 38 points are the fewest Notre Dame has allowed to an AP Top 25 opponent since Jan. 24, 2004, when the Fighting Irish edged No. 23/25 Villanova, 38-36 at Purcell Pavilion ... the 38 points also are a school record for fewest points allowed on an AP Top 25 opponent's home court, erasing a 54-47 win at No. 25/22 Boston College on Feb. 15, 2005 ... Notre Dame improves to 11-14 all-time against Purdue and earns its sixth consecutive victory over the Boilermakers, matching the longest winning streak by either side in the 25-game series ... the Fighting Irish held the Boilermakers to 38 points, the fewest by either team in the series, and tying for the fourth-fewest points Purdue has ever scored in a game (matching lowest Boilermaker point total at Mackey Arena in past 35 seasons) ... the 28-point margin of victory is the largest for Notre Dame in the series, topping last year's 72-51 win at Purcell Pavilion, and it's the sixth-largest margin of defeat for Purdue at Mackey Arena in school history (second-largest in past 32 seasons) ... the Fighting Irish earn their fifth consecutive victory at Mackey Arena (third in a row over Purdue) after not winning in their first eight visits to West Lafayette ... Notre Dame improves to 43-49 (467) all-time against Big Ten Conference opponents, including a 16-26 (.381) record on the road — in the 25-year Muffet McGraw era, the Fighting Irish are 36-34 (.514) vs. the Big Ten, with a 14-15 (.483) road record ... Notre Dame has won 15 of its last 21 games against Big Ten teams, including its last four in a row ... the Fighting Irish are 36-34 (.514) vs. the Big Ten, with a 14-15 (.483) road record ... Notre Dame has won 15 of its last 21 games agai

... Purdue shot opponent season lows of .241 (13-of-54) from the floor — the fifth-lowest in Boilermaker history — and .100 (1-of-10) from the three-point line, while its 13 made field goals tied for third-fewest in Purdue history ... Notre Dame matched its season high with a +15 rebound margin (47-32), having also hit that mark on Dec. 2 vs. Penn at Purcell Pavilion ... Devereaux Peters chalked up her first double-double of the year (and 12th of her career) with 16 points and a season-high/game-best 11 rebounds ... Skylar Diggins moved up to 17th place on the Notre Dame career scoring list with 1,236 points, passing Mary Beth Schueth (1,233 from 1981-85).

GAME

#3 Notre Dame 92, #8/7 Kentucky 83 December 18, 2011 Purcell Pavilion (Notre Dame, Ind.)

Kentucky (83)

Player	min	fg-a	3fg-a	ft-a	reb	ast	pf	tp
Drake	22	8-11	0-0	5-7	4	0	4	21
Mathies	21	5-8	2-3	5-6	3	3	5	17
Goss	35	6-17	0-1	2-2	5	2	3	14
Smith	33	5-8	1-2	2-2	4	4	4	13
Evans	32	1-7	0-2	2-2	3	2	3	4
Riley	3	0-1	0-0	0-0	1	0	1	0
Snowden	5	0-0	0-0	0-0	1	0	1	0
Pinkett	17	2-6	1-2	0-2	4	2	1	5
Conwright	9	0-5	0-1	0-0	0	0	0	0
Walker	12	3-5	0-0	1-2	7	0	4	7
Henderson	7	0-0	0-0	0-0	0	0	0	0
Bishop	4	1-2	0-0	0-0	0	0	1	2
Team					4			
Totals	200	31-70	4-11	17-23	36	13	27	83

Notre Dame (92)

	,	-,						
Player	min	fg-a	3fg-a	ft-a	reb	ast	pf	tp
Peters	27	5-8	0-0	3-8	13	2	5	13
Diggins	37	5-12	1-1	5-8	2	11	2	16
Novosel	30	7-13	1-2	8-8	7	1	4	23
Mallory	37	2-10	1-3	1-2	4	2	3	6
McBride	35	7-10	0-1	3-4	3	3	3	17
Holloway	0+	0-0	0-0	0-0	0	0	0	0
Achonwa	19	5-6	0-0	5-6	5	2	3	15
Miller	8	0-1	0-0	0-0	2	0	2	0
Turner	7	1-2	0-1	0-0	0	1	1	2
Wright	0+	0-0	0-0	0-0	0	0	0	0
Braker	0+	0-0	0-0	0-0	0	0	0	0
Team					8			
Totals	200	32-62	3-8	25-36	44	22	23	92

Kentucky 40 43 - 83 Notre Dame 46 46 - 92

FG Pct: Kentucky 44.3, Notre Dame 51.6. 3-PT FG Pct: Kentucky 36.4, Notre Dame 37.5. FT Pct: Kentucky 73.9, Notre Dame 69.4. Turnovers: Kentucky 19, Notre Dame 22. Blocked Shots: Kentucky 2, Notre Dame 7 (Peters 3). Steals: Kentucky 13 (Pinkett 3), Notre Dame 6 (Mallory, Turner 2). Attendance: 9,149 (sellout).

NOTES: Notre Dame earns its third win against a Top 25 opponent NOTe: Note Darie earististing will against a lop 25 opponent in four fries this season, while also picking up its second victory over a top-10 foe this year ... this marks the third time in four years the Fighting Irish have collected three wins over ranked opponents prior to Christmas ... Notre Dame registers two top-10 wins before Christmas for the fifth time in school history and first since the 2004-05 season, when it defeated No. 6 Duke (76-65) and No. 10/9 Ohio State (66-62) at Purcell Pavilion in the semifinals and final of the Preseason WNIT ... the Fighting Irish post their first win at home against a top-10 opponent since Jan. 23, 2005, when they defeated No. 6/7 Rutgers, 63-47 ... Notre Dame's 92 points are the most it has scored against a ranked opponent since Feb. 25, 2003 (93-58 vs. No. 21/19 Miami-Fla. at Purcell Pavilion), and the most against a top-10 foe since Jan. 15, 2001 (92-76 vs. No. 1 Connecticut, also at Purcell Pavilion) ... the Fighting Irish have won 24 consecutive games when coming off their mid-December final exam break ... the Fighting Irish have won six of their last seven games against Southeastern Conference teams ... Notre Dame had five double-figure scorers for the third time this season ... Notre Dame had two players post double-doubles in the same game for the first time since Dec. 29, 2010, in a 70-61 win over Gonzaga in Seattle, Wash. (Skylar Diggins - 19 pts/11 rebs; Devereaux Peters - 10 pts/10 rebs) ... Diggins notched her third career double-double with a season-high 11 assists, becoming the first Fighting Irish player to tally a points/assists double-double since Feb. 12, 2011, when Brittany Mallory had 10 points and 10 assists vs. Rutgers ... Diggins posted her second career double-digit assist game, logging a career-high 12 assists on March 26, 2011, against No. 21/20 Oklahoma in a 78-53 victory in the NCAA Dayton Regional semifinals in Dayton, Ohio ... Diggins has dished out at least seven assists in the past four games (33 total), the first time a Notre Dame assists in the past our gaines (35 total), the first time a voter Daine player has had four consecutive seven-assist outings since Jan. 13-24, 2001, when current Fighting Irish assistant coach Niele Ivey pulled off a similar feat ... Peters collected her 13th career double-double, and second in as many games ... Peters was the last Notre Dame player with double-doubles in consecutive games, doing so against Temple (17 pts/12 rebs) and Oklahoma (17 pts/13 rebs) in the second round and regional semifinals of last year's NCAA Championship ... Notre Dame welcomed its first women's basketball sellout crowd of the season, as well as the 12th in the past three years and 18th in school history (first since Feb. 26, 2011, vs. Cincinnati).

12

#3 Notre Dame 90, UCF 38 December 20, 2011 Purcell Pavilion (Notre Dame, Ind.)

UCF (38)

Player	min	fg-a	3fg-a	ft-a	reb	ast	pf	tp
Kelly	24	2-5	1-3	2-2	2	0	4	7
Keough, K.	32	3-8	0-0	0-0	5	2	3	6
Hines	33	1-8	0-2	5-6	2	1	0	7
Carter	7	1-4	0-2	0-0	0	0	2	2
Patrick	23	5-10	0-1	0-1	1	3	3	10
Montalvo	21	1-5	0-4	1-3	1	2	0	3
Blair	10	0-1	0-0	1-2	1	0	1	1
Keough, M.	9	0-1	0-0	0-0	0	0	2	0
Davis	8	1-1	0-0	0-0	1	0	1	2
Green	11	0-3	0-0	0-0	3	0	2	0
Taylor	4	0-1	0-0	0-0	0	1	1	0
Jones	18	0-2	0-0	0-1	2	0	2	0
Team					10			
Totals	200	14-49	1-12	9-15	28	9	21	38

Notre Dame (90)

Da	,	-,						
Player	min	fg-a	3fg-a	ft-a	reb	ast	pf	tp
Peters	14	5-11	0-0	1-4	7	1	2	11
Diggins	16	4-5	0-0	6-6	4	2	1	14
Novosel	17	4-7	2-2	2-2	2	3	1	12
Mallory	18	3-5	1-2	0-2	1	3	0	7
McBride	18	5-6	0-0	1-1	6	3	0	11
Holloway	21	2-3	0-0	0-0	1	2	2	4
Achonwa	18	5-9	0-0	2-6	8	2	2	12
Miller	16	1-3	0-0	0-0	4	1	2	2
Turner	27	5-12	3-8	0-0	2	4	1	13
Wright	15	0-3	0-0	0-0	1	0	2	0
Braker	20	0-1	0-0	4-6	7	1	1	4
Team					3			
Totals	200	34-65	6-12	16-27	46	22	14	90
LICE		16 22		20				

UCF 16 22 - 38 Notre Dame 51 39 - 90

FG Pct: UCF 28.6, Notre Dame 52.3. 3-PT FG Pct: UCF 8.3, Notre Dame 50.0. FT Pct: UCF 60.0, Notre Dame 59.3. <u>Turnovers</u>: UCF 25, Notre Dame 17. <u>Blocked Shots</u>: UCF 0, Notre Dame 5. <u>Steals</u>: UCF 11 (Montalvo 3), Notre Dame 18 (Braker 4). <u>Technical Foul</u>: Blair (UCF). <u>Attendance</u>: 8,766.

NOTES: Notre Dame tops the 90-point mark for the fifth time this season, and the third time in four games... the Fighting Irish hold their opponent to fewer than 40 points for the fourth time this year, and below 50 points for the seventh time ... Notre Dame earns its fourth 50-point win of the season, and seventh by at least 25 points ... the Fighting Irish scored at least 50 points in the first half for the fourth time this season, and held its opponent to 23 points or fewer in a half for the 12th time this year after UCF failed to reach that total in either half ... UCF shot an opponent season-low. 083 from the three-point line and tied an opponent season-low with one made three-pointer, and that triple came courtesy of Ashia Kelly with 1:56 left in the game ... Notre Dame matched its season high with six players in double figures, a feat they first pulled off against Indiana State on Nov. 13 ... Notre Dame forced at least 20 turnovers and logged double-digit steals for the ninth time this season ... the Fighting Irish recorded their seventh game with at least 20 assists ... Notre Dame grabbed a season-high 22 offensive rebounds and topped the 40-rebound mark for the fourth consecutive game, and fifth time in the past six outings ... the Fighting Irish stretch their winning streak in the final game before Christmas to 16 consecutive games and move to 26-9 (.743) all-time in their last contest before the holiday break ... Notre Dame is 4-0 this season when playing its second game in a 48-hour span, and 20-7 (.741) in such outings during the past four years ... the Fighting Irish move to 3-0 all-time against UCF, notching the largest margin of victory, most points scored and fewest points allowed in the abbreviated series with the Knights ... Notre Dame is 9-2 (.818) all-time against the current Conference USA membership, with a 4-0 record at Purcell Pavilion (UCF was the first C-USA school to visit South Bend since Dec. 31, 2000, when the Fighting Irish defeated Rice, 80-40) ... Notre Dame moves to 25-5 (.833







2011-12 Box Scores

13

#3 Notre Dame 92, Longwood 26 December 28, 2011 Purcell Pavilion (Notre Dame, Ind.)

Longwoo	d (26)							
Player	min	fg-a	3fg-a	ft-a	reb	ast	pf	tp
Billups	29	4-10	0-0	0-0	3	0	1	8
Smith, M.	26	0-3	0-1	0-0	2	0	4	0
Coward	26	2-13	0-5	0-0	5	2	0	4
Smith, C.	28	0-5	0-2	0-0	1	4	1	0
Frazer	22	1-2	1-1	0-0	3	1	1	3
Elkington	20	1-5	0-1	1-3	6	1	1	3
Oliver	2	0-1	0-0	0-0	0	0	0	0
Tobeck	19	1-4	0-0	0-1	3	0	1	2
Sullivan	2	0-0	0-0	0-0	0	0	0	0
Baltzell	22	2-3	1-1	1-2	4	0	3	6
Long	4	0-0	0-0	0-0	0	0	0	0
Team					5			
Totale	200	11-46	2-11	2-6	32	R	12	26

Notre Dan	aa (O	2)						
Player	min		3fg-a	ft-a	reb	ast	pf	tn
Peters	18	fg-a 9-13	0-0	1-2	10	2	1	tp 19
Diggins	18	4-10	1-2	2-3	5	10	1	11
Novosel	20	4-7	3-5	0-0	3	2	0	11
Mallory	17	1-6	1-4	0-0	0	4	1	3
McBride	21	4-8	0-1	0-0	6	1	0	8
Holloway	18	1-2	0-0	0-0	2	2	0	2
Achonwa	13	4-5	0-0	0-2	5	1	0	8
Miller	20	4-8	0-0	2-2	5	3	3	10
Turner	25	3-13	2-9	0-0	3	1	2	8
Wright	14	3-12	0-0	2-4	4	0	0	8
Braker	16	1-3	0-0	2-2	9	0	0	4
Team					6			
Totals	200	38-87	7-21	9-15	58	26	8	92
Longwood		14 12	_	26				
Notre Dame	•	45 47	_	92				
11010000								

FG Pct: Longwood 23.9, Notre Dame 43.7. 3-PT FG Pct: Longwood 18.2, Notre Dame 33.3. FT Pct: Longwood 33.3, Notre Dame 60.0. Turnovers: Longwood 33, Notre Dame 10. Blocked Shots: Longwood 8 (Billups, Tobeck 3), Notre Dame 9 (Braker 3). Steals: Longwood 6 (C. Smith 2), Notre Dame 26 (Miller 5). Attendance: 9,149 (sellout).

NOTES: Notre Dame posted its largest margin of victory (66 points) this season while tying the third-largest margin in school history... this was the fourth 60-point win for the Fighting Irish in the past 13 months (first since Jan. 2, 2011, when they defeated Southeast Missouri, 97-21 at Purcell Pavilion) after recording three 60-point margins in the program's first 33 seasons of existence... Notre Dame tied a school record with its third consecutive 90-point game, the first time the Fighting Irish have done that since Jan. 23-30, 1999 ... the 26 points allowed were the third-fewest in Notre Dame history, exceeded only by the aforementioned win last year over Southeast Missouri, as well as a 68-25 win over Grace College on Jan. 31, 1978, at Purcell Pavilion... the Fighting Irish held an opponent to 40 points or fewer for the fifth time this year, tying the school record set last season ... Notre Dame's 30 offensive rebounds are believed to be a school record, topping the previous high of 29 set on two occasions (most recently on Dec. 30, 1993, at Georgetown)... Notre Dame attempted 87 field goals, the sixth-highest total in school history and most since Feb. 19, 1991, when the Fighting Irish made 39-of-88 shots in an 87-47 win over Saint Louis at Purcell Pavilion ... Notre Dame's 30 opponent turnovers for the fifth time this year... the Fighting Irish made 39-of-88 shots in an 30 opponent turnovers for the fifth time this year... the Fighting Irish rade field goals and 58 rebounds were season highs ... Notre Dame committed a season-low 10 turnovers, while forcing at least 30 opponent turnovers for the fifth time this year ... the Fighting Irish are 50-7 (.877) against first-time opponents since joining the BIG EAST Conference in 1995-96 ... Notre Dame has won 27 consecutive home games against first-time opponents ... the Fighting Irish are 24-11 (.686) in their first game after the Christmas break, including an active nine-game winning streak ... Peters logged her third double-double of the season while Diggin

Diggins picked up her second double-double this year... Peters begame the 30th player in school history to score 1,000 career points, reaching the mark on a layup with 16:52 to play in the game... Novosel scored in double figures for the 20th consecutive game, good for the sixth-longest run in school history and longest since Ruth Riley's 22-game streak from Dec. 3, 2000-Feb. 27, 2001 ... Notre Dame piled up a season-high nine blocked shots ... the game was the second sellout this year and 13th in the past three seasons (19th time in school history) Notre Dame has played before a capacity crowd.

14

#3 Notre Dame 128, Mercer 42 December 30, 2011 University Center (Macon, Ga.)

Notre Dame (128)										
Player	min	fg-a	3fg-a	ft-a	reb	ast	pf	tp		
Peters	10	2-2	0-0	2-2	2	2	3	6		
Diggins	16	8-8	1-1	4-4	0	4	2	21		
Miller	27	2-4	0-0	4-6	11	2	3	8		
Novosel	19	6-10	0-0	1-1	5	1	0	13		
Mallory	18	3-5	1-3	4-4	1	3	2	11		
Holloway	20	0-2	0-0	0-2	3	3	0	0		
Achonwa	12	2-2	0-0	9-10	4	2	1	13		
Turner	23	4-6	3-4	6-7	3	1	3	17		
McBride	17	3-5	0-1	5-7	1	0	3	11		
Wright	20	10-12	0-0	4-5	4	1	2	24		
Braker	18	0-1	0-0	4-4	8	2	1	4		
Team					5					
Totals	200	40-57	5-9	43-52	47	21	20	128		

Mercer (42	Mercer (42)									
Player	min	fç	ı-a	3fg-a	ft-a	reb	ast	pf	tp	
Buchanan	18	3	-7	2-2	1-2	2	1	5	9	
Smith	18	3	-3	0-0	0-0	6	0	5	6	
Williams, A.	33	2-	-13	1-4	2-2	3	3	2	7	
Bridges	11	0	-1	0-0	0-0	1	0	4	0	
Bradshaw	25	2	-7	1-5	0-2	0	0	3	5	
Williams, B.	23	2-	-12	2-6	4-5	0	3	5	10	
Phillips	28	0	-3	0-1	1-2	4	0	4	1	
Blakemore	13	0	-2	0-0	1-2	1	0	5	1	
Barnes	28	1	-5	1-3	0-2	0	2	4	3	
Robinson	3	0	-0	0-0	0-2	0	0	0	0	
Team						1				
Totals	200	13	-53	7-21	9-19	18	9	37	42	
Notre Dame Mercer	•	72 30	56 12	_	128 42					

FG Pct: Notre Dame 70.2, Mercer 24.5. 3-PT FG Pct: Notre Dame 55.6, Mercer 33.3. FT Pct: Notre Dame 82.7, Mercer 47.4. Turnovers: Notre Dame 18, Mercer 28. Blocked Shots: Notre Dame 4 (Achonwa 3), Mercer 2. Steals: Notre Dame 19 (Mallory 4), Mercer 7 (Bradshaw 2). Attendance: 2,387.

NOTES: Notre Dame set or tied eight school records — points in a game, points in a road game, margin of victory, points in a single half, points in the first half, field goal percentage, free throws made and free throws attempted ... Notre Dame's 128 points also tied for 17th-most in a single game in NCAA Division I history, and most since Nov. 29, 2002 (Tennessee scored 136 points against Puerto Rico-Mayaguez) ... the 72 points in the first half tied for eighth-most in a single half in NCAA Division I history and most since Nov. 30, 1996 (Richmond scored 73 in a half against Delaware State) ... the Fighting Irish shot 80 percent (24-of-30) from the floor in the first half, the fourth-highest single-half field goal percentage in school history and best since Jan. 25, 1990 (second-best in a first half behind record. 824 on Dec. 4, 1987, at Wisconsin-Green Bay) ... Notre Dame set a school record with its fourth consecutive 90-point game, topping the old mark of three in a row set from Jan. 23-30, 1999 ... Diggins' S-for-8 shooting night was the best by a Fighting Irish player (minimum seven attempts) since Dec. 11, 2004, when Crystal Erwin made all nine of her shots in a win over Washington at Purcell Pavilion ... Mercer set a Notre Dame opponent record with 37 foulls, topping the old mark of 35 fouls set by Xavier on Feb. 8, 1986, at Purcell Pavilion ... Novosel extended her streak of consecutive games scoring in double figures to 21 in a row, tying Karen Robinson (Dec. 29, 1990-March 9, 1991) for the fifth-longest run in school history. ... Notre Dame's current 10-game winning streak is its longest since a 15-game run to open the 2009-10 season ... the Fighting Irish are off to a 13-1 start or better for the fifth time in school history, and the third time in four years ... the Fighting Irish finished a perfect 8-0 in the month of December, the seventh unblemished December in school history and fourth in the 25-year Nuffet McGraw era ... the Fightting Irish are 21-14 (600) in their final game of the calendar ye

15 game

#3 Notre Dame 74, Seton Hall 36 January 4, 2012 Walsh Gymnasium (South Orange, N.J.)

Notre Dame (74)								
Player	min	fg-a	3fg-a	ft-a	reb	ast	pf	tp
Peters	24	2-3	0-0	4-4	10	1	1	8
Diggins	21	3-6	2-2	6-6	2	3	0	14
Novosel	17	6-10	1-1	0-0	3	2	0	13
Mallory	25	2-5	1-4	0-0	5	3	2	5
McBride	26	6-7	1-1	1-1	2	3	2	14
Holloway	11	0-0	0-0	1-4	1	1	0	1
Achonwa	13	3-6	0-0	1-1	4	1	2	7
Miller	21	0-0	0-0	0-0	3	2	4	0
Turner	22	1-5	1-3	0-0	4	1	3	3
Wright	11	0-3	0-0	5-6	2	1	1	5
Braker	9	1-1	0-0	2-3	2	0	2	4
Team					3			
Totals	200	24-46	6-11	20-25	41	18	17	74

Braker Team	9	1-1	0-0	2-3	2	Ó	2	4
Totals	200	24-4	6 6-11	20-25	41	18	17	74
Seton Hall								
Player	min	fg-a	3fg-a		reb	<u>ast</u>	pf	tp
Henry	22	0-3	0-1	0-0	1	0	2	0
Ashmeade	22	0-2	0-0	1-2	7	1	0	1
Morris	25	2-8	1-5	0-4	0	0	1	5
Brown	32	1-6	0-0	0-2	5	0	3	2
Crew	35	5-14	0-3	7-9	3	2	3	17
Ekedigwe	8	0-0	0-0	2-2	0	0	3	2
Maseko	11	3-3	0-0	0-0	1	0	5	6
Johnson	13	0-1	0-0	0-0	0	1	1	0
Green	25	1-6	1-5	0-1	0	0	3	3
Jones	7	0-0	0-0	0-0	1	0	1	0
Team					0			
Totals	200	12-4	3 2-14	10-20	18	4	22	36
Notre Dame	,	49 2	5 —	74				
Seton Hall		16 2	0 —	36				

FG Pct: Notre Dame 52.2, Seton Hall 27.9. 3-PT FG Pct: Notre Dame 54.5, Seton Hall 14.3. FT Pct: Notre Dame 80.0, Seton Hall 50.0. Turnovers: Notre Dame 21, Seton Hall 19. Blocked Shots: Notre Dame 1, Seton Hall 3. Steals: Notre Dame 9 (Peters 3), Seton Hall 13 (Brown 4). Attendance: 637.

NOTES: For the 10th time this season, Notre Dame held its opponent to fewer than 50 points, with this marking the sixth time the Fighting Irish have held a team to fewer than 40 points (including three of the past four and four of six) ... Notre Dame also has held its opponent to 23 points or fewer in 15 of its last 19 halves of basketball, dating back to the second half against No. 7/6 Duke on Nov. 26 in Freeport, Bahamas ... the Fighting Irish had at least three double-figure scorers for the 13th time this year ... Notre Dame registered its eighth 30-point win of the season, and fourth in a row ... for the seventh time this year (all in the past nine games), the Fighting Irish held their opponent to a sub-.300 field goal percentage ... Notre Dame grabbed at least 40 rebounds for the seventh consecutive game and eighth time this year after not reaching that total in its first six outings ... conversely, Seton Hall tied a Fighting Irish opponent season low with 18 rebounds, set by Mercer on Dec. 30, and set a new opponent low this year with five offensive boards (previous was six by Indiana State on Nov. 13 at Purcell Pavilion) ... for the 10th time this season, the Fighting Irish jumped out to a 20-point lead in the opening 13 minutes of the game, going on to win those 10 contests by an average of 50.2 points per game ... Notre Dame improves to 15-2 (.882) in its first game of a new calendar year since joining the BIG EAST Conference in 1995-96, including wins in eight of the past nine seasons ... the Fighting Irish rise to 20-4 (.833) all-time against Seton Hall, with an active six-game series win streak ... Notre Dame also moves to 10-2 (.833) all-time at Walsh Gymnasium, where it has won its last four games ... the Fighting Irish have held the Pirates to 61 points or fewer in 20 of the past 21 series games ... Novosel scored in double figures for the 22nd consecutive game, tying Ruth Riley (Dec. 3, 2000-Feb. 27, 2001) and Sandy Botham (Dec. 4, 1987-Feb. 25, 1988) for the third-longest streak in school history ... Novosel jumped up to 20th place on the Notre Dame career scoring list with 1,212 points, passing Heidi Bunek, who had 1,202 points from 1985-89 ... Diggins moved into a tie for 15th place on the Fighting Irish all-time scoring ladder with Margaret Nowlin (1988-92) with 1,312 points ... Peters has recorded double-digit rebounds in five of the past seven games and just missed her fourth double-double in the past six outings.





2011-12 Box Scores

16

#3 Notre Dame 74, #2 Connecticut 67 (OT) January 7, 2012 Purcell Pavilion (Notre Dame, Ind.)

Connecticut (67)

Player	min	fg-a	3fg-a	ft-a	reb	ast	pf	tp
Dolson	36	4-8	0-0	1-2	10	4	3	9
Hayes	23	2-7	0-1	6-8	5	1	4	10
Doty	29	2-8	1-3	0-0	1	1	2	5
Hartley	45-	10-19	2-4	3-6	9	6	5	25
Faris	43	3-7	2-4	1-2	1	2	4	9
Banks	4	0-1	0-1	0-0	2	0	0	0
Mosqueda-Lewis	33	2-7	2-5	1-2	4	3	2	7
Stokes	12	1-2	0-0	0-0	7	0	3	2
Team					4			
Totals	225	24-59	7-18	12-20	43	17	23	67

Notre Dame (74)

Player	min	fg-a	3fg-a	ft-a	reb	ast	pf	tp
Achonwa	20	2-2	0-0	0-0	4	3	2	4
Peters	30	3-7	0-0	3-5	7	5	4	9
Diggins	42	7-19	2-5	6-8	2	2	1	22
Novosel	41	5-20	0-1	10-11	5	3	2	20
Mallory	40	3-5	1-2	2-2	3	1	4	9
Turner	8	0-2	0-1	0-0	0	0	0	0
McBride	35	4-12	0-2	2-3	12	4	2	10
Wright	9	0-0	0-0	0-0	3	0	0	0
Team					7			
Totals	225	24-67	3-11	23-29	43	18	15	74

Connecticut 31 32 4 - 67 Notre Dame 31 32 11 - 74

FG Pct: Connecticut 40.7, Notre Dame 35.8. 3-PT FG Pct: Connecticut 38.9, Notre Dame 27.3. FT Pct: Connecticut 60.0, Notre Dame 79.3. Turnovers: Connecticut 27, Notre Dame 20. Blocked Shots: Connecticut 2, Notre Dame 4. Steals: Connecticut 12 (Hayes, Faris 3), Notre Dame 14 (Diggins 4). Attendance: 9,149 (sellout).

NOTES: Notre Dame improves to 4-1 against ranked opponents this season (all five teams were ranked 12th or higher in the Associated Press poll), including a 3-1 record against the AP Top 10 (all four teams were ranked eighth or higher in the media poll) ... this win was the sixth all-time for the Fighting Irish against an AP top-five opponent, and first since last year's 72-63 win over top-ranked Connecticut in the NCAA national semifinals at Conseco Fieldhouse in Indianapolis ... Notre Dame posts consecutive wins over Connecticut for the first time in the 34-game series

with over connecticut to the first in the first page against Connecticut since Feb. 5, 2008, when Rutgers games against Connecticut since Feb. 5, 2008, when Rutgers logged its second consecutive victory over the Huskies ... the Fighting Irish victory snapped Connecticut's 57-game BIG EAST regular-season winning streak, dating back to that 2008 win by Rutgers ... the Fighting Irish have more wins over Connecticut since 2000-01 (six) than any other team in the nation (Rutgers is next with five) ... this was the first game between the Fighting Irish and Huskies to go to overtime ... Notre Dame earns its first win over Connecticut at Purcell Pavilion since Jan. 13, 2004 ... Notre Dame registers its first overtime win since March 25, 2008, when it defeated No. 14/13 Oklahoma, 79-75, in the second round of the NCAA Championship (Oklahoma City Region) at West Lafayette, Ind. ... the Fighting Irish collect their first overtime win at Purcell Pavilion since Nov. 13, 2006, when they ousted Bowling Green, 85-81 ... Notre Dame is 8-6 all-time in OT games at home, and evens its all-time overtime record at 17-17 ... Notre Dame forced at least 20 opponent turnovers for the 12th time this year, topping the 25-takeaway mark for the ninth time ... Connecticut's 27 turnovers were the most it has committed in a game since Dec. 21, 2007 (28 at San Diego State), and third-most in that program's history ... Novosel extended her streak of consecutive double-figure scoring games to 23, taking sole possession of third on the all-time Fighting Irish is its ... Novosel on the Notre Dame all-time scoring chart with 1,232 points, passing Letitia Bowen (1,219 from 1991-95).

... Diggins took over sole possession of 15th place on the Notre Dame career scoring list with 1,334 points, breaking out of a tie with Margaret Nowlin (1,312 from 1988-92)... McBride registered her first career double-double with 10 points and a career-high 12 rebounds (previous high was nine rebounds vs. Penn on Dec. 2) ... McBride is the fourth Fighting Irish player to record a double-double this year ... Notre Dame posted its third women's basketball sellout of the season, as well as its 14th in the past three years and 20th in program history ... several members of the 1997 Fighting Irish team that made the program's first-ever NCAA Women's Final Four appearance returned to campus to celebrate the 15th anniversary of that memorable season, with those players and support staff recognized in an on-court ceremony during a first-half timeout.

17

#2 Notre Dame 80, #18/17 Georgetown 60 January 10, 2012 McDonough Arena (Washington, D.C.)

Notre Dame (80)

Player	min	fg-a	3fg-a	ft-a	reb	ast	pf	tp
Peters	24	3-4	0-0	4-4	8	1	4	10
Diggins	35	7-12	0-3	8-10	3	4	4	22
Novosel	36	6-8	2-4	7-8	7	5	4	21
Mallory	34	1-4	0-2	0-0	3	4	4	2
McBride	36	5-11	0-0	6-6	7	2	2	16
Holloway	0+	0-0	0-0	0-0	0	0	0	0
Achonwa	18	2-4	0-0	3-4	7	1	2	7
Miller	12	1-1	0-0	0-0	0	0	1	2
Turner	4	0-0	0-0	0-0	0	1	2	0
Wright	1	0-0	0-0	0-0	0	0	0	0
Team					5			
Totals	200	25-44	2-9	28-32	40	18	23	80

Georgetown (60)

deorgetown (00)									
Player	min	fg-a	3fg-a	ft-a	reb	ast	pf	tp	
Magee	32	3-9	0-1	4-7	8	3	4	10	
Crawford	33	4-10	0-0	2-5	9	1	4	10	
Wilson	20	2-10	0-0	2-4	3	0	3	6	
Wright	38	4-16	2-7	0-0	4	5	4	10	
Rodgers	31	3-18	2-11	5-7	4	2	3	13	
Brown	2	0-0	0-0	0-0	0	0	0	0	
White	1	0-0	0-0	0-0	0	0	0	0	
McBride	8	1-1	0-0	0-0	2	0	1	2	
Williams	13	2-2	1-1	0-0	0	1	1	5	
Powell	8	0-1	0-1	0-0	1	0	2	0	
Reese	8	1-3	0-0	2-2	3	0	1	4	
Roche	6	0-2	0-2	0-0	0	0	1	0	
Team					2				
Totals	200	20-72	5-23	15-25	36	12	24	60	

Notre Dame 37 43 - 80 Georgetown 16 44 - 60

FG Pct: Notre Dame 56.8, Georgetown 27.8. 3-PT FG Pct: Notre Dame 22.2, Georgetown 21.7. FT Pct: Notre Dame 87.5, Georgetown 60.0. Turnovers: Notre Dame 18, Georgetown 12. Blocked Shots: Notre Dame 5 (Peters, Novosel 2), Georgetown 1. Steals: Notre Dame 4 (Novosel 2), Georgetown 9 (Wright 3). Attendance: 2.119.

NOTES: Notre Dame improves to 5-1 this season against ranked opponents ... this was the second time this season the Fighting Irish had played Top 25 opponents in consecutive games, and both times Notre Dame won each end of this ranked doubleheade ... Notre Dame's 16-1 start ties the second-best record after 17 games in school history ... the current 13-game Fighting Irish winning streak is fifth-longest in school history ... Notre Dame posted its 13th win of the season by 20 points or more ... the Fighting Irish had four or more double-figure scorers for the ninth time this year ... Notre Dame collected at least 40 rebounds for the 10th time in the past 11 games ... the Fighting Irish set season lows with 44 field goal attempts and four steals ... Notre Dame shot better than 50 percent from the field for the ninth time this year, topping the 55-percent level for the fifth time ... Notre Dame also scored at least 80 points for the 11th time this season Georgetown produced a Fighting Irish opponent season-low with 12 turnovers, while the Hoyas' 23 three-point attempts tied an opponent season high ... Notre Dame held its opponent to 61 points or fewer for the 14th time this season ... the Fighting Irish also kept their opponent to a sub-.300 field goal percentage for the eighth time this year, including the fifth time in six games ... Notre Dame rises to 25-3 all-time against Georgetown, the secondmost wins against one opponent in school history (Marquette-31) ... the Fighting Irish also are 10-2 all-time at McDonough Arena, returning to the win column in Washington, D.C., for the first time since Jan. 19, 2008 (a 104-86 victory over Georgetown) ... Notre Dame has held the Hoyas to fewer than 70 points in 20 of the 23 BIG EAST Conference matchups, going 20-0 in these games ... Notre Dame held Georgetown to a season-low 16 points in ... Notre Dame held Georgetown to a season-low 16 points in the first half ... Novosel scored in double figures for the 24th consecutive game, tying Beth Morgan (Feb. 10, 1994-Jan. 19, 1995) for the second-longest streak in school history ... Novosel also jumped one spot into 18th place on the Fighting Irish career scoring list with 1,253 points, passing Mary Beth Schueth (1,233 points from 1981-85) ... Peters moved up to 27th place on the Notre Dame all-time scoring chart with 1,036 points, passing Mollie Peirick (1,034 points from 1994-98) ... Diggins scored at least 20 points for the eighth time this year (third in four games) and the 24th time in her career, rising to eighth place in school history and breaking a tie in that category with Shari Matvey (1979-83) and Heidi Bunek (1985-89) ... Diggins also jumped to seventh place in the Fighting Irish record books with 391 career

seventh place in the Fighting Irish record books with 391 career assists, passing former teammate Melissa Lechlither (388 from 2006-10). Mallory appeared in her 129th career game, tying for ninth place on the Notre Dame career games played list.

18

#2 Notre Dame 76, Cincinnati 50 January 14, 2012 Fifth Third Arena (Cincinnati, Ohio)

Notre Dame (76)

<u>Player</u>	min	fg-a	3fg-a	ft-a	reb	ast	pf	tp
Peters	23	8-12	0-0	1-3	6	2	3	17
Diggins	25	1-5	0-0	2-3	7	11	1	4
Novosel	26	7-11	2-2	5-5	4	1	1	21
Mallory	27	1-5	0-3	0-0	3	0	2	2
McBride	18	3-6	0-0	1-1	1	2	3	7
Holloway	11	0-1	0-0	0-0	2	2	0	0
Achonwa	19	4-8	0-1	0-0	1	1	1	8
Miller	17	0-1	0-0	0-0	1	2	2	0
Turner	13	1-6	0-2	2-2	0	0	4	4
Wright	14	2-3	0-0	2-2	7	0	0	6
Braker	7	2-3	0-0	3-4	2	0	1	7
Team					3			
Totals	200	29-61	2-8	16-20	37	21	18	76

Pittsburgh (50)

Player	min	fg-a	3fg-a	ft-a	reb	ast	pf	tp
Turner	23	2-5	0-0	1-3	5	1	2	5
Chisholm	34	2-10	0-1	3-6	5	0	3	7
Cook	21	1-2	1-2	0-0	2	2	1	3
Reaves	30	3-11	2-4	0-0	1	1	4	8
Hollins	38	6-11	0-0	2-4	4	4	4	14
Lovett	29	2-6	0-1	2-2	0	2	2	6
Banks	3	1-2	0-0	0-0	2	0	0	2
Jamison	1	0-0	0-0	0-0	0	0	0	0
Randolph	20	2-3	0-0	1-1	3	1	0	5
Hamilton	1	0-0	0-0	0-0	0	0	0	0
Team					8			
Totals	200	19-50	3-8	9-16	30	11	16	50

Notre Dame 42 34 - 76 Cincinnati 21 29 - 50

FG Pct: Notre Dame 47.5, Cincinnati 38.0. <u>3-PT FG Pct</u>: Notre Dame 25.0, Cincinnati 37.5 <u>FT Pct</u>: Notre Dame 80.0, Cincinnati 56.3. <u>Turnovers</u>: Notre Dame 12, Cincinnati 22. <u>Blocked Shots</u>: Notre Dame 5 (Achonwa 3), Cincinnati 3. <u>Steals</u>: Notre Dame 12 (Diggins 4), Cincinnati 7 (Chisholm 3). <u>Attendance</u>: 2,906.

NOTES: Notre Dame's 17-1 record ties for the second-best 18-game start in school history... the Fighting Irish open BIG EAST Conference play with a 5-0 record for the first time since starting 2000-01, and the the fifth time in school history... Notre Dame's 14-game winning streak is fifth-longest in school history, and longest since a 15-game streak to open the 2009-10 season ... the Fighting Irish registered their 14th 20-point win of the season, and hold their opponent to 50 points or fewer for the 11th time this year ... the Fighting Irish move to 8-0 all-time against Cincinnati (4-0 at home, 4-0 on the road), with the Bearcats joining Providence (19-0) as the two BIG EAST opponents Notre Dame has never lost to ... the margin was the second-largest in the series with Cincinnati, topped only by a 73-41 Fighting Irish win on Feb. 2, 2008, also at Fifth Third Arena ... Notre Dame has held the Bearcats to 50 points or fewer in the past five series games ... the Fighting Irish rise to 75-16 (.824) all-time against Ohio schools, including a 32-7 (.821) record on the road ... Notre Dame is 17-2 (.895) all-time when playing in the city of Cincinnati ... the Fighting Irish forced at least 20 opponent turnovers for the 13th time this year ... Notre Dame recorded at least 20 assists for the 10th time this season ... this marked just the second time all season the Fighting Irish did have at least three players score in double figures (the other was an 80-58 win over Southern California on Nov. 25 at the Junkanoo Jam in Treeport, Bahamas) ... Novosel scored in double figures for the 25th consecutive game, taking over sole possession of second place on the Fighting Irish charts ... Novosel also posted her third consecutive 20-point game, giving her six this season (13 in her career) and making her the second Notre Dame player this year to record three consecutive 20-point unings (Diggins also pulled off that feat against Hartford, at #1 Baylor and against Southern California from Nov, 17-25)

... Diggins logged her third double-digit assist game of the year (and fourth of her career), tying her season high with 11 assists ... Diggins is the first Fighting Irish player with three double-digit assist games in one season since 2004-05 when Megan Duffy had four games with 10+ assists ... Diggins also delivered her 400th career assist (she now has 402), becoming the seventh player in school history to reach that milestone ... Braker scored a season-high seven points ... Mallory appeared in her 130th career game, tying for sixth place in school history.





2011-12 Box Scores

19

#2 Notre Dame 120, Pittsburgh 44 January 17, 2012 Purcell Pavilion (Notre Dame, Ind.)

	Pitts	burg	h (4	4)
--	-------	------	------	----

Player	min	fg-a	3fg-a	ft-a	reb	ast	pf	tp
Dunn	18	2-3	0-0	0-1	0	0	1	4
Logan	26	3-8	0-0	1-2	3	0	2	7
Kiesel	34	1-8	0-3	0-0	1	2	2	2
Dowd	31	1-4	0-3	0-0	0	0	2	2
Anderson	26	5-11	0-3	4-5	3	2	2	14
Davis	28	2-10	0-1	4-4	1	2	2	8
Porter	13	0-1	0-0	0-0	1	0	4	0
Golden	24	3-3	0-0	1-1	3	0	2	7
Team					5			
Totals	200	17-48	0-10	10-13	17	6	17	44

Notre Dame (120)

Player	min	fg-a	3fg-a	ft-a	reb	ast	pf	tp
Peters	18	9-13	0-0	2-2	3	1	0	20
Diggins	24	3-7	0-2	5-5	4	9	2	11
Novosel	18	4-8	2-4	3-4	4	4	1	13
Mallory	21	4-5	2-3	1-1	3	4	2	11
McBride	15	5-7	1-1	0-0	2	0	0	11
Holloway	18	1-3	0-0	0-0	3	3	1	2
Achonwa	17	8-9	2-3	1-3	7	3	3	19
Miller	16	1-3	0-0	1-1	6	3	1	3
Turner	20	6-8	2-4	0-0	2	3	2	14
Wright	21	5-7	0-0	1-1	4	2	1	11
Braker	12	2-4	0-0	1-1	2	1	1	5
Team					6			
Totals	200	48-74	9-17	15-18	46	33	14	120

Pittsburgh 19 25 - 44 Notre Dame 54 66 - 120

FG Pct: Pittsburgh 35.4, Notre Dame 64.9. 3-PT FG Pct: Pittsburgh 0.0, Notre Dame 52.9. FT Pct: Pittsburgh 76.9, Notre Dame 83.3. Turnovers: Pittsburgh 26, Notre Dame 9. Blocked Shots: Pittsburgh 1, Notre Dame 1. Steals: Pittsburgh 4, Notre Dame 14 (Wright 3). Attendance: 8,600.

NOTES: Notre Dame set/tied six school records during the win — most field goals made (also a BIG EAST regular season record), margin of victory in BIG EAST game, margin of victory in a home game (tied), points in home game, points in BIG EAST game and most players in double figures (tied) ... the 120 points also represented the fourth-highest point total ever in a BIG EAST regular season game and most since Jan. 6, 1998 (Connecticut defeated Providence, 126-48 in Storrs, Conn.) ... this is the first time the Fighting Irish have had multiple 100-point games in a season since they did it twice in 1998-99 (the only other time Notre Dame pulled off that feat in the program's 35-year history); Notre Dame now has the top two single-game point totals in the nation this season ... Pittsburgh is the fourth different BIG EAST opponent the Fighting Irish have scored 100 points against since joining the conference in 1995-96 ... Notre Dame tops the 100-point mark at home for the first time since Nov. 15, 2009 (a 102-57 win over Arkansas-Pine Bluff) and does so in BIG EAST play for the first since Jan. 19, 2008 (104-86 at Georgetown) ... the Fighting Irish shot .649 from the field, the sixth-best field goal percentage in school history (fourth in a home game) and second-best ever in BIG EAST play ... Notre Dame's 33 assists are fourth-most in school history (most ever in BIG EAST action), and most since a school-record 38 handouts against Marquette on Dec. 21, 1990 ... Notre Dame's 76-point margin of victory ties for the third-largest in school history (most ever in BIG EAST action), and most since a school-record 38 handouts against Marquette on Dec. 21, 1990 ... Notre Dame's 76-point margin of victory ties for the third-largest in school history (most ever in BIG EAST action), and most since a school-record 38 handouts against Marquette on Dec. 21, 1990 ... Notre Dame's 76-point margin of victory ties for the third-largest in school history ... the Fighting Irish held the opponent without a three-point field goal for the

20

#2 Notre Dame 76, Villanova 43 January 21, 2012

Purcell Pavilion (Notre Dame, Ind.)

Vil	lar	าก	va	(43

Player	` min	fg-a	3fg-a	ft-a	reb	ast	pf	tp
Kimmel	16	1-2	1-2	0-0	1	1	3	3
Burford	23	2-5	0-3	0-0	0	4	3	4
Sweeney	15	5-10	0-1	0-1	4	0	4	10
Roberts	35	6-9	2-4	0-0	6	0	1	14
Carey	14	0-2	0-1	0-0	2	4	1	0
Holeman	15	0-5	0-0	0-1	1	0	1	0
Kane	27	0-4	0-1	1-2	3	3	1	1
Pearson	26	1-2	0-1	1-2	4	1	1	3
Suhey	3	0-1	0-1	0-0	0	0	0	0
Leer	26	4-7	0-1	0-0	1	1	3	8
Team					3			
Totals	200	19-47	3-15	2-6	25	14	18	43

Notre Dame (76)

Notic Dan	110 (1	υ,						
Player	min	fg-a	3fg-a	ft-a	reb	ast	pf	tp
Peters	22	7-12	0-0	5-8	6	2	1	19
Diggins	25	9-15	0-1	2-2	3	4	0	20
Novosel	27	2-6	0-1	6-6	3	2	0	10
Mallory	26	2-4	0-1	0-0	2	3	0	4
McBride	21	1-7	0-0	6-6	6	2	4	8
Holloway	7	0-1	0-0	0-0	0	0	1	0
Achonwa	10	0-2	0-0	1-2	3	1	1	1
Miller	21	0-2	0-0	0-0	6	1	3	0
Turner	19	1-4	0-2	0-0	1	0	3	2
Wright	11	1-1	0-0	0-1	2	0	0	2
Braker	11	3-4	0-0	4-4	5	0	2	10
Team					5			
Totals	200	26-58	0-5	24-29	42	15	15	76
Villanova Notre Dame	<u>.</u>	16 27 44 32	_	43 76				

FG Pct: Villanova 40.4, Notre Dame 44.8. 3-PT FG Pct: Villanova 20.0, Notre Dame 0.0, FT Pct: Villanova 33.3, Notre Dame 82.8. Turnovers: Villanova 20, Notre Dame 9. Blocked Shots: Villanova 20, Notre Dame 4 (Braker 2). Steals: Villanova 6 (Pearson 2), Notre Dame 10 (Miller 3). Attendance: 9,149 (sellout).

NOTES: Notre Dame extends its winning streak to 16 games, the third-longest in school history and longest since 2000-01; when the Fighting Irish opened that season on a school-record 23-game winning streak ... that 2000-01 campaign also marked the last time Notre Dame began a BIG EAST season with a record of 7-0 or better (currently the fourth-best start in school history) — in '00-01, the Fighting Irish opened conference play with a 12-0 record ... the Fighting Irish opened conference play with a 12-0 record ... the Fighting Irish forced at least 20 opponent turnovers for the 15th time this season (Villanova came into the game leading the nation with just 11.9 turnovers per game, but had nine at halftime) ... conversely, Notre Dame tied its season low with nine turnovers, a mark it set four days ago against Pittsburgh — the last time the Fighting Irish had consecutive games with 10 turnovers or fewer was Dec. 8 & 11, 2010, when they had 10 apiece in wins at Providence and at home against Creighton ... the Fighting Irish improve to 18-10 all-time against Villanova (9-2 at home), winning their third consecutive game sqainst the Wildcats (something neither side had done in the series since Notre Dame won a series-long six in a row from March 1, 1998-Dec. 6, 2000) ... Notre Dame was held without a three-point field goal for the first time since Jan. 29, 2011, when it went 0-for-4 at Villanova ... Braker tied her career high with 10 points, matching the mark she first set on Nov. 26, 2010, against IUPUI at Purcell Pavilion — Braker is the 10th different Notre Dame player to score in double figures this year ... Novosel extended her streak of consecutive games scoring in double figures to 27 in a row, second-longest in school history ... Diggins poved up to 14th place on Notre Dame's all-time scoring list with 1,391 points, passing Shari Matvey (1,371 from 1979-83) ... Novosel rose to 17th place on the Fighting Irish career scoring list with 1,391 points, passing Megan Duffy (1,290 from 2002-06) ... Novosel also mov

21

#2 Notre Dame 72, #7/9 Tennessee 44 January 23, 2012 Purcell Pavilion (Notre Dame, Ind.)

Tennessee (44)

Player	min	fg-a	3fg-a	ft-a	reb	ast	pf	tp
Manning	12	0-3	0-0	0-0	2	0	1	Ó
Johnson	28	3-12	0-0	3-10	9	1	1	9
Massengale	35	1-3	1-2	0-1	1	4	2	3
Simmons	28	5-15	1-3	2-3	2	0	1	13
Stricklen	28	2-10	1-3	0-0	7	3	2	5
Bass	4	0-0	0-0	0-0	0	0	1	0
Williams	3	0-1	0-0	0-0	0	0	1	0
Burdick	18	2-6	0-0	0-0	5	2	3	4
Spani	9	0-2	0-0	0-0	2	1	0	0
Harrison	9	0-0	0-0	2-2	0	0	1	2
Baugh	26	4-9	0-0	0-0	6	1	3	8
Team					1			
Totals	200	17-61	3-8	7-16	35	12	16	44

Notre Dame (72)

Player	min	′fg-a	3fg-a	ft-a	reb	ast	pf	tp
Peters	34	8-13	0-0	0-0	16	6	1	16
Diggins	37	10-17	5-7	2-3	5	5	3	27
Novosel	23	2-8	0-2	0-1	1	3	3	4
Mallory	28	0-4	0-3	1-2	1	2	1	1
McBride	38	7-12	0-0	3-3	6	5	0	17
Holloway	2	0-0	0-0	0-0	0	0	0	0
Achonwa	11	3-4	0-0	1-2	3	3	4	7
Miller	9	0-0	0-0	0-0	2	1	3	0
Turner	3	0-0	0-0	0-0	0	0	0	0
Wright	10	0-0	0-0	0-0	1	0	1	0
Braker	5	0-1	0-0	0-0	1	0	0	0
Team					8			
Totals	200	30-59	5-12	7-11	44	25	16	72

Tennessee 18 26 - 44 Notre Dame 28 44 - 72

FG Pct: Tennessee 27.9, Notre Dame 50.8. 3-PT FG Pct: Tennessee 37.5, Notre Dame 41.7. FT Pct: Tennessee 43.8, Notre Dame 63.6. Turnovers: Tennessee 19, Notre Dame 19. Blocked Shots: Tennessee 4 (Baugh 2), Notre Dame 5 (Peters 3). Steals: Tennessee 8 (Johnson, Massengale, Burdick 2), Notre Dame 11 (Diggins 4). Attendance: 9,149 (sellout).

NOTES: Notre Dame is just the second school ever to defeat both Connecticut and Tennessee in consecutive seasons, duplicating the feat first pulled off by North Carolina in 2005-06 (77-54 vs. Connecticut, 75-63 vs. Tennessee) and 2006-07 (82-76 vs. Connecticut, 75-63 vs. Tennessee) and 2006-07 (82-76 vs. Connecticut, 70-57 vs. Tennessee) ... the Fighting Irish move to 6-1 against ranked opponents this season, including a 4-1 mark against top-10 teams (all of which were ranked No. 8 or higher in the Associated Press poll at tipoff) ... Notre Dame posts its largest win ever against a top-10 opponent, besting the 84-57 victory it recorded against No. 6/4 Duke on Nov. 21, 1998, at Purcell Pavilion ... the Fighting Irish also set a school record for fewest points allowed to a top-10 opponent, with the old mark coming on Jan. 6, 2001, in a 67-46 win over No. 9/10 Rutgers at Purcell Pavilion ... Notre Dame earns its second consecutive series win against Tennessee after losing its first 20 meetings with the Lady Vols — the victory also was its first in nine series games at Purcell Pavilion ... Tennessee's 44 points were the fewest scored by the Lady Vols in head coach Pat Summitt's career ... the 28-point margin of defeat was the second-largest in the Summitt era ... Notre Dame has won seven of its last eight meetings with SEC opponents, including both this year against top-10 SEC foes ... Notre Dame reaches the 20-win mark faster than any tean in school history (in terms of calendar date), hitting that milestone eight days earlier than the 2000-01 Fighting Irish squad (Jan. 31, 2001 - 64-44 win at home over Providence) ... the Fighting Irish have posted at least 20 wins for the 18th time in 19 seasons (22nd in 25-year Muffet McGraw era) ... the Fighting Irish tied a school record with their 14th game of the season holding the opponent to 50 points or fewer (including the past four) ... Peters logged her fourth double-double of the year (15th of her career), adding a career-high 16 rebounds and career-best six assists

their fifth sellout of the season (all in the past seven games), as well as 16th in the past three years and 22nd in school history.





2011-12 Box Scores

22

#2 Notre Dame 71, St. John's 56 January 28, 2012 Carnesecca Arena (Jamaica, N.Y.)

Notre Dame (71)

<u>Player</u>	min	fg-a	3fg-a	ft-a	reb	ast	pf	tp
Peters	34	8-12	0-0	2-2	15	2	4	18
Diggins	38	9-15	0-2	6-8	2	6	1	24
Novosel	34	6-17	1-2	2-2	5	2	3	15
Mallory	26	1-4	0-2	0-0	3	3	3	2
McBride	33	2-9	1-1	3-4	11	2	1	8
Holloway	1	0-0	0-0	0-0	0	0	0	0
Achonwa	18	2-5	0-0	0-0	3	0	0	4
Miller	10	0-2	0-0	0-0	1	0	2	0
Turner	2	0-0	0-0	0-0	0	0	1	0
Wright	1	0-0	0-0	0-0	0	0	0	0
Braker	3	0-0	0-0	0-0	0	0	1	0
Team					9			
Totals	200	28-64	2-7	13-16	49	15	16	71

St. John's (56)

Player	min	fg-a	3fg-a	ft-a	reb	ast	pf	tp
Stevens	33	5-11	0-0	0-1	2	3	4	10
Nwachukwu	22	2-8	0-0	0-0	4	1	1	4
McKenith	32	4-11	1-3	0-0	7	4	4	9
McPherson	31	3-12	0-3	2-2	4	1	3	8
Smith	36	4-8	0-0	2-2	5	2	3	10
Thompson	8	0-2	0-0	3-4	2	0	0	3
Brown	6	0-0	0-0	0-0	0	0	0	0
Blanding	1	0-0	0-0	0-0	0	0	0	0
Langley	17	2-5	1-1	1-1	1	0	2	6
Jones	1	0-0	0-0	0-0	0	0	0	0
Harris	13	2-5	2-3	0-0	1	0	0	6
Team					3			
Totals	200	22-62	4-10	8-10	29	11	17	56

Notre Dame 43 28 - 71 St. John's 23 33 - 56

FG Pct: Notre Dame 43.8, St. John's 35.5. 3-PT FG Pct: Notre Dame 28.6, St. John's 40.0. FT Pct: Notre Dame 81.3, St. John's 80.0. Turnovers: Notre Dame 19, St. John's 17. Blocked Shots: Notre Dame 9 (Peters 5), St. John's 6 (Nwachukwu 4). Steals: Notre Dame 11 (Peters 4), St. John's 9 (McPherson 4). Attendance: 1,808.

NOTES: The Fighting Irish reach the midpoint of the BIG EAST Conference season undefeated for the fourth time since joining the BIG EAST in 1995-96, and the first time since 2000-01 ... Notre Dame improves to 21-3 all-time against St. John's, earning its first win at Carnesecca Arena since Feb. 17, 2004 (a 69-56 triumph) ... the Fighting Irish are 51-5 (911) all-time against teams from the state of New York, including a 19-4 (.826) record on the road ... the Fighting Irish grabbed 49 rebounds, their highest total in BIG EAST play this year and the 14th time in the past 16 games they have piled up at least 40 rebounds ... prior to the Jan. 23 Tennessee game, Notre Dame had gone more than three years without a player recording a 15-point/15-rebound game — now it has had a player do so in consecutive games ... Peters is the first Notre Dame player to post consecutive 15-point/15-rebound games, as well as consecutive 15-rebound games since Dec. 21 & 30, 1992, when Letitia Bowen had 16 points and 15 rebounds against Georgia, followed by 16 points and 18 rebounds against Georgia, followed by 16 points and 18 rebounds against Georgetown ... Peters is the first Fighting Irish player with two 15-rebound games in one season since Ruth Riley did so in 1998-90 ... Peters also collected a season-high five blocked shots, the fifth time in her career she has posted a five-block outing ... Peters moved to ninth place on Notre Dame's career rebounding list with 750 boards, passing Shari Matvey (742 from 1979-83) ... for the second time this season, Diggins has strung together three consecutive 20-point games, following up on her 20-point afternoon against Villanova on Jan. 21, and 27 points two nights later against No. 7/9 Tennessee ... Diggins rose to 11th place on Notre Dame's all-time scoring list with 700,09, at the Paradise Jam in the U.S. Virgin Islands ... Diggins rose to 11th place on Notre Dame's all-time scoring list with 1,442 points, passing Jorme tearnmate Lindsay Schrader (1,429 from 2005-10), current Fighting Iri

23

#2 Notre Dame 71, #13/14 Rutgers 41 January 31, 2012 Louis Brown Athletic Center (Piscataway, N.J.)

Notre Dame (71

I TOUC DU	110 (1	• /						
Player	min	fg-a	3fg-a	ft-a	reb	ast	pf	tp
Peters	26	4-9	0-0	2-2	17	4	1	10
Diggins	32	6-11	3-5	3-4	1	3	2	18
Novosel	15	2-7	1-1	1-2	3	2	2	6
Mallory	30	3-8	1-5	2-2	2	4	2	9
McBride	35	3-6	1-2	6-6	10	4	1	13
Holloway	2	0-0	0-0	0-0	0	0	0	0
Achonwa	24	6-8	0-0	3-4	7	0	1	15
Miller	13	0-3	0-0	0-1	2	2	1	0
Turner	15	0-6	0-3	0-0	3	0	1	0
Wright	7	0-0	0-0	0-0	3	0	0	0
Braker	3	0-0	0-0	0-0	1	0	0	0
Team					3			
Totals	200	24-58	6-16	17-21	52	19	11	71

Rutgers (41)

nuigeis (4	rı <i>)</i>							
Player	min	fg-a	3fg-a	ft-a	reb	ast	pf	tp
Evans	23	0-2	0-0	0-0	2	1	1	Ò
Oliver	26	5-11	1-1	6-8	9	1	3	17
Laney	27	1-4	0-0	2-2	3	1	3	4
Davis	26	1-6	0-0	0-0	2	0	3	2
Canty	29	3-8	0-0	0-0	2	2	0	6
Wheeler	27	4-10	0-5	0-0	2	0	1	8
Speed	9	0-1	0-0	0-0	2	0	2	0
Richardson	11	1-2	0-0	0-0	0	1	1	2
Sykes	22	1-9	0-1	0-0	1	0	2	2
Team					1			
Totals	200	16-53	1-7	8-10	24	6	16	41
Notre Dame Rutgers		40 31 23 18	_	71 41				

FG Pct: Notre Dame 41.4, Rutgers 30.2. 3-PT FG Pct: Notre Dame 37.5, Rutgers 14.3. FT Pct: Notre Dame 81.0, Rutgers 80.0. Turnovers: Notre Dame 17, Rutgers 17. Blocked Shots: Notre Dame 2 (Peters 2), Rutgers 8 (Oliver, Wheeler 2). Steals: Notre Dame 9 (Novosel, Mallory, McBride 2), Rutgers 9 (Canty 3). Attendance: 3,530.

NOTES: Notre Dame improves to 7-1 against ranked opponents this season, including a 4-1 record away from home (3-1 on the floor of a Top 25 opponent) ... four of the seven Fighting Irish wins over ranked opponents have been by 20 points or more, including three by at least 28 points (two of those three on the road — 66-38 at No. 12/14 Purdue on Dec. 10; 71-41 at No. 13/14 Rutgers) ... the 30-point margin is the largest for Notre Dame ever on the home court of an Associated Press Top 25 opponent, topping the 28-point spread at Purdue earlier this year ... the margin also is the largest for the Fighting Irish against an AP Top 25 opponent since Feb. 25, 2004, when they defeated No. 21/19 Miami (Fla.), 93-58 at Purcell Pavilion ... Notre Dame sets a school record by holding its opponent to 50 points or fewer for the 15th time this year (old mark was 14, set last season) ... Notre Dame earns its third consecutive win in the series with Rutgers, the first time the Fighting Irish have ever posted three wins in a row over the Scarlet Knights ... Notre Dame picks up its second consecutive win over Rutgers at the Louis Brown Athletic Center, the first time the Fighting Irish have downed the Scarlet Knights on back-to-back visits to Piscataway, N.J., since March 1, 1999 and Feb. 19, 2000 ... Notre Dame posts its largest margin of victory in the series with Rutgers and holds the Scarlet Knights to their lowest point total in the series ... Notre Dame's 52 rebounds were the most it has piled up in BIG EAST play this year, topping the 49-rebound effort at St. John's on Jan. 28 ... Notre Dame completes the month of January undefeated for the first time since 2000-01, and the fifth time in the 25-year Muffet McGraw era ... Peters posted her third consecutive double-double, the first Fighting Irish player to pull off that feat since March 21-27, 2004, when Jacqueline Batteast had three in a row in the NCAA Championship ... Peters also chalked up her third consecutive 15-rebound game, a feat no Notre Dame player has accomplishe

24

#2 Notre Dame 90, #RV/23 DePaul 70 February 5, 2012 Purcell Pavilion (Notre Dame, Ind.)

DePaul (70)

min	fg-a	3fg-a	ft-a	reb	ast	pf	tp
38	8-12	0-0	8-9	6	1	1	24
37	10-15	0-0	0-0	9	2	2	20
34	3-18	0-4	3-3	0	2	4	9
30	3-9	2-5	1-2	3	9	4	9
31	1-2	0-1	0-0	4	2	1	2
20	3-6	0-2	0-0	3	2	0	6
10	0-0	0-0	0-0	0	1	0	0
				5			
200	28-62	2-12	12-14	30	19	12	70
	38 37 34 30 31 20 10	38 8-12 37 10-15 34 3-18 30 3-9 31 1-2 20 3-6 10 0-0	38 8-12 0-0 37 10-15 0-0 34 3-18 0-4 30 3-9 2-5 31 1-2 0-1 20 3-6 0-2 10 0-0 0-0	38 8-12 0-0 8-9 37 10-15 0-0 0-0 34 3-18 0-4 3-3 30 3-9 2-5 1-2 31 1-2 0-1 0-0 20 3-6 0-2 0-0 10 0-0 0-0 0-0	38 8-12 0-0 8-9 6 37 10-15 0-0 0-0 9 34 3-18 0-4 3-3 0 30 3-9 2-5 1-2 3 31 1-2 0-1 0-0 4 20 3-6 0-2 0-0 3 10 0-0 0-0 0-5	38 8-12 0-0 8-9 6 1 37 10-15 0-0 0-0 9 2 34 3-18 0-4 3-3 0 2 30 3-9 2-5 1-2 3 9 31 1-2 0-1 0-0 4 2 20 3-6 0-2 0-0 3 2 10 0-0 0-0 0-0 0 1	38 8-12 0-0 8-9 6 1 1 37 10-15 0-0 0-0 9 2 2 34 3-18 0-4 3-3 0 2 4 30 3-9 2-5 1-2 3 9 4 31 1-2 0-1 0-0 4 2 1 20 3-6 0-2 0-0 3 2 0 10 0-0 0-0 0-0 0 1 0

Notre Dame (90)

Player	min	fg	-a	3fg-a	ft-a	reb	ast	pf	tp
Peters	20	5	-8	0-0	1-1	7	2	2	11
Diggins	24	4	-7	0-0	3-4	2	10	1	11
Novosel	27	8-	12	3-4	2-2	5	5	0	21
Mallory	27	5	-8	4-6	0-0	1	4	2	14
McBride	29	3-	10	0-2	1-2	4	1	2	7
Holloway	10	0	-1	0-0	0-0	0	0	1	0
Achonwa	14	6	-8	0-0	4-4	5	2	1	16
Miller	18	1	-1	0-0	0-0	3	1	1	2
Turner	18	2	-3	2-3	0-0	1	0	0	6
Wright	10	- 1	-2	0-0	0-0	1	0	1	2
Braker	3	0	-0	0-0	0-0	1	0	1	0
Team						1			
Totals	200	35	-60	9-15	11-13	31	25	12	90
DePaul Notre Dame	•	31 56	39 34	_	70 90				

FG Pct: DePaul 45.2, Notre Dame 58.3. 3-PT FG Pct: DePaul 16.7, Notre Dame 60.0. FT Pct: DePaul 85.7, Notre Dame 84.6. Turnovers: DePaul 21, Notre Dame 18. Blocked Shots: DePaul 1, Notre Dame 5 (Peters 3). Steals: DePaul 8 (Harry 3), Notre Dame 13 (Mallory 4). Attendance: 9,149 (sellout).

NOTES: Notre Dame's 20-game winning streak ties for the second-longest in school history (1999-2000). Notre Dame also logged its 20th consecutive home victory (longest since 2003-04)... the Fighting Irish match the best 24-game record in school history (also 23-1 in 2000-01)... for the 16th time in its 17 seasons as a BIG EAST member, Notre Dame has posted double-digit wins in conference play (lone exception was 8-8 record in 2005-06)... Notre Dame's current 10-game BIG EAST win streak is its longest since 2000-01 (12 in a row)... Notre Dame is 8-1 against ranked opponents this season, including a 4-0 record at home ... the Fighting Irish reach the 90-point mark for a school-record ninth time this year, topping the previous standard set last season ... DePaul still leads the all-time series with Notre Dame, 19-17, although the Fighting Irish have won six of the past seven in the series — they also are 10-6 against the Blue Demons at Purcell Pavillion (where they have won seven of their last eight matchups) ... this was just the third time in the last nine meetings (and fifth in

... this was just the third time in the last nine meetings (and fifth in 13 series games) that the Notre Dame-DePaul contest was decided by double digits ... Notre Dame had five double-figure scorers for the seventh time this year, and improves to 47-4 (.922) with at least four double-figure scorers doring the past three seasons. Notre Dame shot better than 55 percent from the field for the seventh time this season ... DePaul's .452 field goal percentage was second-highest by a Fighting Irish opponent this year (.470 by Baylor on Nov. 20) ... the 70 points were the most allowed by Notre Dame since Dec. 18, when the Fighting Irish defeated No. 8/7 Kentucky, 92-83 at Purcell Pavilion ... Notre Dame shot a season-high 60 percent from the three-point line, and tied its season best with nine three-pointers made ... Diggins registered her third double-double of the season, and fifth of her career, with 11 points and 10 assists ... Diggins also chalked up her fourth double-digit assist game of the season, the most by a Fighting Irish player in one year since 2004-05, when Megan Duffy also had four 10-assist outings ... Diggins took oversole possession of 10th place on Notre Dame's all-time scoring list with 1,471 points, pulling free from Sandy Botham (1,460 from 1984-88) ... Mallory tied a school record with her 136th game played, matching her former teammate and fellow 2010-11 captain, Becca Bruszewski (2007-11) ... Mallory had a season-high 14 points and tied her season best with four three-pointers made ... McGraw recorded her 579th win at Notre Dame (579-221 in 25 seasons), tying the late longtime Fighting Irish men's tennis/wrestling coach Tom Fallon (579-268-4 combined record in those two sports from 1957-87) for the second-most wins by any coach in the 125-year history of Notre Dame athletics ... Notre Dame drew its sixth sellout of the season, tying the school record for sellouts in one year first set in 2009-10 — it's also the 17th sellout for the Fighting Irish in the past three seasons and 23rd in program





TOTAL

3 Whitney Holloway

5-4 • Freshman • Guard Plainfield, III. • Montini Catholic Nicknames: Whit, Shorty Major: First Year of Studies

As a Freshman (2011-12): Scored first career points during 22 minutes of action against Indiana State with a five-point effort and three steals • grabbed a pair of rebounds with two steals and six points in a win over Hartford • season-best four rebounds and four assists with two steals in a home rout of Marquette • four points, two assists and a pair of steals vs. UCF • two rebounds and two assists at Cincinnati.

Career Highs
Points
Rebounds 4 vs. Marquette (12/7/11)
Assists 4 vs. Marquette (12/7/11)
Field Goals2 (three times) last vs. UCF (12/20/11)
Field Goal Attempts6 vs. Indiana State (11/13/11)
3-Point Field Goals1 vs. Indiana State (11/13/11)
3-Point Field Goal Attempts 3 vs. Indiana State (11/13/11)
Free Throws
Free Throw Attempts 4 at Seton Hall (1/4/12)
Steals
Blocked Shots
Minutes Played22 vs. Indiana State (11/13/11)
Tidbits
Double-doubles Double-figure scoring games 20-point games 5-steal games

10 10

Holloway	's Caı	reer S	Statis	stics	(all ga	ames)																			
Year	GP	GS	Min	Avg	FG	FGA	Pct	FG	FGA	Pct	FT	FTA	Pct	Off	Def	Tot	Avg	PF	FO	Ast	то	Blk	Stl	Pts	Avg
2011-12	21	0	217	10.3	10	35	.286	1	7	.143	4	10	.400	5	20	25	1.2	13	0	21	21	00	15	25	1.2
TOTAL	21	0	217	10.3	10	35	.286	1	7	.143	4	10	.400	5	20	25	1.2	13	0	21	21	0	15	25	1.2
Holloway	's Car	reer S	Statis	stics	(BIG	EAST	games	3)																	
Year	GP	GS	Min	Avg	FG	FGA	Pct	FG	FGA	Pct	FT	FTA	Pct	Off	Def	Tot	Avg	PF	FO	Ast	то	Blk	Stl	Pts	Avg
2011-12	9	0	75	8.3	1	9	.111	0	1	.000	1	4	.250	0	10	10	1.1	7	0	10	10	0	4	3	0.3

.250


10 10 1.1

.111 0 1

.000

75 8.3 1 9

Holloway's 201	11-12 Gan	ne-k	y-Ga	me I	Result	s																		
Opponent	Date	GS	Min	FG	FGA	Pct	3FG	FGA	Pct	FT	FTA	Pct	Off	Def	Tot	Avg	PF	FO	Α	то	Blk	Stl	Pts	Avg
AKRON	11/11/11		8	0	1	.000	0	1	.000	0	0	.000	0	0	0	0.0	0	0	2	0	0	1	0	0.0
INDIANA STATE	11/13/11		22	2	6	.333	1	3	.333	0	0	.000	0	1	1	0.5	3	0	0	3	0	3	5	2.5
HARTFORD	11/17/11		14	2	3	.667	0	_1	.000	2	2	1.000	_1_	1	2	1.0	0	0	1_	0	0	2	6	3.7
vs USC	11/25/11		4	1	3	.333	0	0	.000	0	0	.000	1	0	1	1.0	0	0	0	0	0	0	2	3.3
PENN	12/02/11		17	1	5	.200	0	1	.000	0	0	.000	1	1	2	1.2	0	0	0	2	0	1	2	3.0
at Creighton	12/04/11		12	0	0	.000	0	0	.000	1	2	.500	1	0	1	1.2	1	0	1	0	0	0	1	2.7
MARQUETTE	12/07/11		15	0	3	.000	0	1	.000	0	0	.000	0	4	4	1.6	4	0	4	2	0	2	0	2.3
at Purdue	12/10/11		4	0	1	.000	0	0	.000	0	0	.000	0	2	2	1.6	0	0	0	1	0	0	0	2.0
KENTUCKY	12/18/11		0	0	0	.000	0	0	.000	0	0	.000	0	0	0	1.4	0	0	0	0	0	0	0	1.8
UCF	12/20/11		21	2	3	.667	0	0	.000	0	0	.000	1	0	1	1.4	2	0	2	1	0	2	4	2.0
LONGWOOD	12/28/11		18	1_	2	.500	0	0	.000	0	0	.000	0	2	2	1.5	0	0	2	0	0	0	2	2.0
at Mercer	12/30/11		20	0	2	.000	0	0	.000	0	2	.000	0	3	3	1.6	0	0	3	4	0	2	0	1.8
at Seton Hall	01/04/12		11	0	0	.000	0	0	.000	1	4	.250	0	1	1	1.5	0	0	1	2	0	0	1	1.8
at Georgetown	01/10/12		0	0	0	.000	0	0	.000	0	0	.000	0	0	0	1.4	0	0	0	0	0	0	0	1.6
at Cincinnati	01/14/12		11	0	11	.000	0	0	.000	0	0	.000	0	2	2	1.5	0	0	2	2	0	0	0	1.5
PITTSBURGH	01/17/12		18	1	3	.333	0	0	.000	0	0	.000	0	3	3	1.6	1	0	3	1	0	1	2	1.6
VILLANOVA	01/21/12		7	0	1	.000	0	0	.000	0	0	.000	0	0	0	1.5	1	0	0	0	0	0	0	1.5
TENNESSEE	01/23/12		2	0	0	.000	0	0	.000	0	0	.000	0	0	0	1.4	0	0	0	0	0	0	0	1.4
at St. John's	01/28/12		1	0	0	.000	0	0	.000	0	0	.000	0	0	0	1.3	0	0	0	1	0	1	0	1.3
at Rutgers	01/31/12		2	0	0	.000	0	0	.000	0	0	.000	0	0	0	1.3	0	0	0	0	0	0	0	1.3
DEPAUL	02/05/12		10	0	11	.000	0	0	.000	0	0	.000	0	0	0	1.2	1	0	0	2	0	0	0	1.2
TOTAL		0	217	10	35	.286	1	7	.143	4	10	.400	5	20	25	1.2	13	0	21	21	0	15	25	1.2



2011-12

TOTAL

10 291 29.1

40 1277 30.4 202 459

55 108

.509

.440 37 110

4

Skylar Diggins

5-9 • Junior • Guard South Bend, Ind. • Washington Nickname: Sky

Major: Management-Entrepreneurship

2011-12 Honors: John R. Wooden Award Midseason Top 20 List • AP Preseason All-American

- ESPN.com Preseason All-American BIG EAST Preseason Player of the Year Candidate for State Farm Wade Trophy and Naismith Trophy Preseason All-BIG EAST (unanimous)
 - Two-time BIG EAST Player of the Week (Nov. 21, Jan. 9) Preseason WNIT All-Tournament Team
 - Junkanoo Jam (Freeport Division) All-Tournament Team
 - BIG EAST Weekly Honor Roll (Nov. 28, Jan. 2, Jan. 30)

As a Junior (2011-12): Ranks fourth in BIG EAST in scoring (16.8 ppg.), as well as first in the league in assists (5.9 apg. - 14th in NCAA) and assist/turnover ratio (2.4 -12th in NCAA), fourth in steals (2.5 spg.), fourth in free throw percentage (.828) and 10th in field goal percentage (.530) • scored 20+ points in four of the season's first six contests • named BIG EAST Player of the Week (Nov. 21) after averaging 21.0 points, 6.0 assists and 3.3 steals per game with a .544 field goal percentage (31-of-57), .864 free throw percentage (19-of-22) and 1.5 assist-to-turnover ratio in leading Notre Dame to a runner-up finish in the Preseason WNIT • had 21 points and seasonhigh eight assists vs. Akron • tallied 14 points (6-9 FG), seven assists (no turnovers) and six steals against Indiana State • piled up 22 points (9-14 FG), six assists and four steals against Hartford • had season-high 27 points in Preseason WNIT title game at #1 Baylor • scored 22 points with five steals vs. USC • tallied 19 points and eight rebounds vs. #7/6 Duke, including game-tying layup with 13.9 seconds left ● totaled five assists and five steals against Penn • matched season high with eight assists at Creighton • filled the stat sheet against Marquette to open BIG EAST play with 17 points, seven assists and six of Notre Dame's 18 steals • had more assists (7) than Purdue's entire team (5) while scoring nine points with six rebounds against the 12thranked Boilermakers • registered third career double-double with 16 points and 11 assists vs. #8/7 Kentucky, becoming the first Notre Dame player since 2001 to dish out at least seven assists in four straight contests • scored 14 points in 16 minutes vs. UCF good for another double-double with 11 points and 10 assists in only 18 minutes of action against Longwood • had 21 points in 16 minutes at Mercer, becoming the first Fighting Irish player in seven years not to miss a shot from the floor (8-8 FG, 1-1 3FG, 4-4 FT) • perfect from the line (6-6 FT) and scored 14 points in 21 minutes at Seton Hall recorded team-high 22 points - 16 of which came in the second half and overtime - to help hand #2 Connecticut its first BIG EAST defeat since 2008 • also had gamehigh four steals as the Irish forced the Huskies to commit a season-high 27 turnovers en route to being named the BIG EAST Player of the Week for the second time on the season • scored over 20 points for the third time in four outings with 22 points (7-12 FG, 8-10 FT) with four assists at #18/17 Georgetown • 11 steals, four steals and seven

Career Highs
Points
Rebounds 11 vs. Gonzaga (12/29/10)
Assists
Field Goals
Field Goal Attempts21 (twice) last vs. UCLA (11/18/10)
3-Point Field Goals 5 vs. Tennessee (1/23/12)
3-Point Field Goal Attempts9 at Syracuse (1/30/10)
Free Throws10 (twice) last at DePaul (2/28/11)
Free Throw Attempts13 at DePaul (2/28/11)
Steals
Blocked Shots
Minutes Played
Tidbits
Double-doubles 5
Double-figure scoring games 76
20-point games27
30-point games1
Double-figure rebound games
5-assist games
5-steal games 10

23 163

91 614 14.6

182 124

18

16.3

Diggins'	Caree	r Sta	atistic	cs (all	gam	es)																			
Year	GP	GS	Min	Avg	FG	FGA	Pct	FG	FGA	Pct	FT	FTA	Pct	Off	Def	Tot	Avg	PF	FO	Ast	то	Blk	Stl	Pts	Avg
2009-10	35	30	1028	29.4	169	385	.439	35	100	.350	111	142	.782	48	95	143	4.1	80	0	112	97	23	90	484	13.8
2010-11	39	38	1226	31.4	202	468	.432	36	108	.333	145	198	.732	42	114	156	4.0	72	0	186	155	17	75	585	15.0
2011-12	24	24	673	28.0	140	264	.530	21	52	.404	101	122	.828	24	44	68	2.8	40	0	141	59	12	59	402	16.8
TOTAL	98	92	2927	29.9	511	1117	.457	92	260	.354	357	462	.773	114	253	367	3.7	192	0	439	311	52	224	1471	15.0
Diggins'	Caree	r Sta	atistic	cs (Bl	G EA	ST ga	mes)																		
Year	GP	GS	Min	Avg	FG	FGA	Pct	FG	FGA	Pct	FT	FTA	Pct	Off	Def	Tot	Avg	PF	FO	Ast	то	Blk	Stl	Pts	Avg
2009-10	16	15	479	29.9	76	172	.442	17	49	.347	53	70	.757	21	38	59	3.7	41	0	50	39	7	36	222	13.9
2010-11	16	15	507	31.7	71	179	.397	12	39	.308	75	98	.765	21	55	76	4.8	34	0	73	63	6	32	229	14.3

.779

50

114 164

45

.336 173

(continued) rebounds at Cincinnati • posted 20 points and four assists during a home victory vs. Villanova • matched a season-high mark with 27 points (including career-high 5-7 3FG) and added five rebounds, five assists and four steals in a home blowout win over #7 Tennessee • hit 9 of 15 shots from the field to total 24 points and had six assists while matching a career-best three blocks at St. John's • game-high 18 points at #13/14 Rutgers including three three-pointers during a 22-6 first-half spurt • third double-double of the season came behind 11 points and 10 assists vs. #23 DePaul (her fourth double-digit assist game of the season, the most by an Irish player in one year since 2004-05).


Diggins' 2011-	12 Game	-by-	Game	Res	sults																			
Opponent	Date	GS	Min	FG	FGA	Pct	3FG	FGA	Pct	FT	FTA	Pct	Off	Def	Tot	Avg	PF	FO	Α	то	Blk	Stl	Pts	Avg
AKRON	11/11/11	*	33	7	14	.500	1	3	.333	6	8	.750	2	0	2	2.0	2	0	8	5	2	2	21	21.0
INDIANA STATE	11/13/11	*	20	6	9	.667	1	1	1.000	1	1	1.000	1	0	1	1.5	1	0	7	0	0	6	14	17.5
HARTFORD	11/17/11	*	23	9	14	.643	0	2	.000	4	4	1.000	0	0	0	1.0	2	0	6	4	0	4	22	19.0
at Baylor	11/20/11	*	36	9	20	.450	1	3	.333	8	9	.889	3	1	4	1.8	4	0	3	7	0	1_	27	21.0
vs USC	11/25/11	*	30	7	14	.500	1	3	.333	7	7	1.000	0	0	0	1.4	2	0	3	0	0	5	22	21.2
vs Duke	11/26/11	*	37	5	12	.417	1	3	.333	8	10	.800	2	6	8	2.5	3	0	3	4	0	1	19	20.8
PENN	12/02/11	*	22	3	8	.375	0	2	.000	2	3	.667	0	2	2	2.4	1_	0	5	1_	0	5	8	19.0
at Creighton	12/04/11	*	26	4	5	.800	0	1	.000	0	0	.000	0	0	0	2.1	2	0	8	3	2	2	8	17.6
MARQUETTE	12/07/11	*	25	6	11	.545	1	2	.500	4	4	1.000	2	1	3	2.2	0	0	7	3	0	6	17	17.6
at Purdue	12/10/11	*	31	4	8	.500	0	1	.000	1	2	.500	1	5	6	2.6	1_	0	7	3	1	1_	9	16.7
KENTUCKY	12/18/11	*	37	5	12	.417	1	1	1.000	5	8	.625	1	1	2	2.5	2	0	11	3	0	0	16	16.6
UCF	12/20/11	*	16	4	5	.800	0	0	.000	6	6	1.000	1	3	4	2.7	1_	0	2	0	1	1_	14	16.4
LONGWOOD	12/28/11	*	18	4	10	.400	1	2	.500	2	3	.667	4	1	5	2.8	1	0	10	1	1	3	11	16.0
at Mercer	12/30/11	*	16	8	8	1.000	1	1	1.000	4	4	1.000	0	0	0	2.6	2	0	4	1	0	1	21	16.4
at Seton Hall	01/04/12	*	21	3	6	.500	2	2	1.000	6	6	1.000	0	2	2	2.6	0	0	3	2	0	1	14	16.2
CONNECTICUT	01/07/12	*	42	7	19	.368	2	5	.400	6	8	.750	0	2	2	2.6	2	0	2	2	1	4	22	16.6
at Cincinnati	01/14/12	*	25	1	5	.200	0	0	.000	2	3	.667	2	5	7	2.8	1	0	11	2	0	4	4	16.2
PITTSBURGH	01/17/12	*	24	3	7	.429	0	2	.000	5	5	1.000	1	3	4	2.9	2	0	9	0	0	2	11	15.9
VILLANOVA	01/21/12	*	25	9	15	.600	0	1	.000	2	2	1.000	1	2	3	2.9	0	0	4	0	1	2	20	16.1
TENNESSEE	01/23/12	*	37	10	17	.588	5	7	.714	2	3	.667	1	4	5	3.0	3	0	5	5	0	4	27	16.6
at St. John's	01/28/12	*	38	9	15	.600	0	2	.000	6	8	.750	0	2	2	3.0	1	0	6	3	3	0	24	17.0
at Rutgers	01/31/12	*	32	6	11	.545	3	5	.600	3	4	.750	1	0	1	2.9	2	0	3	2	0	1_	18	17.0
DEPAUL	02/05/12	*	24	4	7	.571	0	0	.000	3	4	.750	1	1	2	2.8	1	0	10	3	0	2	11	16.8
TOTAL		24	673	140	264	.530	21	52	.404	101	122	.828	24	44	68	2.8	40	0	141	59	12	59	402	16.8



Madison Cable

5-11 • Freshman • Guard
Mt. Lebanon, Pa. • Mt. Lebanon
Nickname: Maddie
Major: First Year of Studies

																	т							
As a Fresh stress fractu										er o	f the	seas	on a	fter	suffe	ring		Points			reer H	ighs		
																	F	Rebour	ıds					
																	A	Assists.						
																	F	Field G	oals					
																	F	Field G	oal At	tempts	S			
																	3	3-Point	Field	Goals				
																	3	3-Point	Field	Goal /	Att			
																	F	ree Th	rows.					
																	F	ree Th	row A	ttemp	ts			
																	\$	Steals						
																	E	Blocked	d Shot	s				
																	ľ	Minutes	Playe	ed				
																		Double-	-doub		Tidbit			
																	[Double-	-figure	scori	ng gai	mes		
																	[Double-	-figure	rebou	und ga	ames		
																			-					
																	_							
Cable's 2011-	12 Ga	me-by-	Gar	ne Re	sults																			
Opponent	Date			FG F			3FG FG/	Po	t	FT	FTA	Pct	Off	Def	Tot	Avg	PF	FO	Α	то	Blk	Stl	Pts	Avg
TOTAL	-		•	_	-	-		-		•	-	-	-	-	-	-	-	-	-	-	-	-	-	-
Cable's Caree	r Stat	istics (a	all aa	ames))																			
Year GP		Min A				Pct	FG FG	Po	t	FT	FTA	Pct	Off	Def	Tot	Avg	PF	FO	Ast	то	Blk	Stl	Pts	Avg
<u>2011-12 -</u> <u>TOTAL -</u>	-		-	-	-	-		-		-	-	-	-	-	-	-	-		-	-	-	-	-	-
Cable's Caree	r Stat	istics (E	3IG	<u>EAST</u>	gam	es)																		
	GS	Min A	vg	FG F	GA	Pct	FG FG/	Po	:t	FT	FTA	Pct	Off	Def	Tot	Avg	PF	FO	Ast	то	Blk	Stl	Pts	Avg
2011-12 - TOTAL -	-		-	-	-	-				-	-	-	-	-	-	-	-	-	-	-	-	-	-	



Natalie Achonwa

NATALIE UH • CHAWN • WUH 6-3 • Sophomore • Forward Guelph, Ontario • St. Mary's Catholic Nickname: Ace Major: Undeclared

Caroor Highs

2011-12 Honors: BIG EAST Weekly Honor Roll (Feb. 6)

As a Sophomore (2011-12): Leads BIG EAST with .603 field goal percentage (conference-high .632 mark in BIG EAST play) • missed first three games of season while recovering from preseason surgery to correct torn meniscus (suffered in preseason practice) • first action of the season came during a scoreless 12 minutes at Baylor which yielded four rebounds • eight points in 19 minutes against USC • seven points and seven rebounds in 13 minutes against Penn • scorched Creighton for a career-high 20 points (8-11 FG) in 18 minutes off the bench • blocked two shots and scored 11 points at Purdue • scored 15 points with five rebounds vs. #8/7 Kentucky • collected a season-best eight rebounds and scored in double digits (12) for the fourth time in five games vs. UCF • blocked two shots with eight points and five rebounds in a home win over Longwood • connected on nine of 10 free throws while totaling 13 points and three blocks in 12 minutes at Mercer ● earned first career start vs. #2 Connecticut and produced four points, four rebounds and three assists in 20 minutes of action • seven points and seven rebounds at #18/17 Georgetown matched a career-best with three blocks at Cincinnati, adding eight points and a pair of steals • dropped in 19 points (8-9 FG, career-high 2-3 3FG) and grabbed seven rebounds in just 17 minutes against Pittsburgh • needed 11 minutes against #7 Tennessee to record seven points and three assists • used a 6-of-8 shooting effort for 15 points at #13/14 Rutgers • 16 points and five rebounds on a second straight 6-of-8 shooting performance vs. #23 DePaul.

	Career Highs
	Points
ı	Rebounds
ı	Assists
ı	Field Goals
ı	Field Goal Attempts11 (three times) last at Creighton (12/4/11)
ı	3-Point Field Goals
ı	3-Point Field Goal Attempts
I	Free Throws
ı	Free Throw Attempts 10 (twice) last at Mercer (12/30/11)
ı	Steals
I	Blocked Shots
ı	Minutes Played28 vs. UCLA (11/18/10)
ı	Tidbits
	Double-doubles 1 Double-figure scoring games 21 20-point games 1 Double-figure rebound games 2 5-block games - 5-assist games 1

Achonwa	's Car	eer :	Statis	tics ((all ga	ames)																			
Year	GP	GS	Min	Avg	FG	FGA	Pct	FG	FGA	Pct	FT	FTA	Pct	Off	Def	Tot	Avg	PF	FO	Ast	то	Blk	Stl	Pts	Avg
2010-11	39	0	713	18.3	112	198	.566	2	4	.500	44	77	.571	86	122	208	5.3	73	2	44	64	17	32	270	6.9
2011-12	21	1	345	16.4	73	121	.603	2	8	.250	40	58	.690	34	62	96	4.6	38	0	27	33	19	11	188	9.0
TOTAL	60	1	1058	17.6	185	319	.580	4	12	.333	84	135	.622	120	184	304	5.1	111	2	71	97	36	43	458	7.6
Achonwa	's Car	eer (Statis	tics	(BIG	EAST	games	s)																	
Year	011-12																								
2010-11	16	0	283	17.7	41	80	.513	1	3	.333	23	42	.548	30	49	79	4.9	26	0	15	23	5	6	106	6.6
2011-12	10	1	168	16.8	36	57	.632	2	5	.400	13	18	.722	13	29	42	4.2	15	0	13	18	8	6	87	8.7
TOTAL	26		451	17.3		137	.562	3		.375	36	60	.600	43	78	121	4.7	41		28		13	12	193	7.4

Achonwa's 20	Achonwa's 2011-12 Game-by-Game Results																							
Opponent	Date	GS	Min	FG	FGA	Pct	3FG	FGA	Pct	FT	FTA	Pct	Off	Def	Tot	Avg	PF	FO	Α	то	Blk	Stl	Pts	Avg
at Baylor	11/20/11		12	0	2	.000	0	1	.000	0	0	.000	1	3	4	4.0	2	0	0	1	0	0	0	0.0
vs USC	11/25/11		19	4	6	.667	0	0	.000	0	0	.000	0	1	1	2.5	3	0	1	4	0	0	8	4.0
vs Duke	11/26/11		21	0	3	.000	0	0	.000	0	1	.000	1	6	7	4.0	3	0	0	0	0	1	0	2.7
PENN	12/02/11		13	3	8	.375	0	1	.000	1	2	.500	2	5	7	4.8	1	0	0	1	0	0	7	3.8
at Creighton	12/04/11		18	8	11	.727	0	0	.000	4	5	.800	0	4	4	4.6	2	0	1	1	2	0	20	7.0
MARQUETTE	12/07/11		15	3	5	.600	0	1	.000	0	0	.000	1	0	1	4.0	2	0	1	3	1	1_	6	6.8
at Purdue	12/10/11		21	3	8	.375	0	1	.000	5	6	.833	3	3	6	4.3	2	0	2	4	2	0	11	7.4
KENTUCKY	12/18/11		19	5	6	.833	0	0	.000	5	6	.833	4	1	5	4.4	3	0	2	1	2	0	15	8.4
UCF	12/20/11		18	5	9	.556	0	0	.000	2	6	.333	3	5	8	4.8	2	0	2	0	0	1_	12	8.8
LONGWOOD	12/28/11		13	4	5	.800	0	0	.000	0	2	.000	3	2	5	4.8	0	0	1	1	2	2	8	8.7
at Mercer	12/30/11		12	2	2	1.000	0	0	.000	9	10	.900	3	1	4	4.7	1	0	2	1	3	0	13	9.1
at Seton Hall	01/04/12		13	3	6	.500	0	0	.000	1	1	1.000	2	2	4	4.7	2	0	1	1	1	0	7	8.9
CONNECTICUT	01/07/12	*	20	2	2	1.000	0	0	.000	0	0	.000	0	4	4	4.6	2	0	3	1	1	0	4	8.5
at Georgetown	01/10/12		18	2	4	.500	0	0	.000	3	4	.750	0	7	7	4.8	2	0	1	3	1	0	7	8.4
at Cincinnati	01/14/12		19	4	8	.500	0	1	.000	0	0	.000	1	0	1	4.5	1	0	1	2	3	2	8	8.4
PITTSBURGH	01/17/12		17	8	9	.889	2	3	.667	1	3	.333	4	3	7	4.7	3	0	3	_1_	0	_1_	19	9.1
VILLANOVA	01/21/12		10	0	2	.000	0	0	.000	1	2	.500	0	3	3	4.6	1	0	1	0	0	0	1	8.6
TENNESSEE	01/23/12		11	3	4	.750	0	0	.000	1	2	.500	1	2	3	4.5	4	0	3	1	0	1	7	8.5
at St. John's	01/28/12		18	2	5	.400	0	0	.000	0	0	.000	0	3	3	4.4	0	0	0	1	0	1	4	8.3
at Rutgers	01/31/12		24	6	8	.750	0	0	.000	3	4	.750	3	4	7	4.6	1	0	0	4	0	1	15	8.6
DEPAUL	02/05/12		14	6	8	.750	0	0	.000	4	4	1.000	2	3	5	4.6	1_	0	2	2	1_	0	16	9.0
TOTAL		1	345	73	121	.603	2	8	.250	40	58	.690	34	62	96	4.6	38	0	27	33	19	11	188	9.0



Fraderica Miller

FRUH•DARE•UH•KUH MILLER 5-10 • Senior • Guard Atlanta, Ga. • The Marist School Nickname: Fred

Major: Marketing / Film, TV & Theater

As a Senior (2011-12): Had career-high seven steals in season opener vs. Akron • posted second career double-figure scoring game with 10 points (plus six rebounds and four steals) in Preseason WNIT quarterfinal win over Indiana State • sparked school record-tying 18-point second-half rally vs. #7/6 Duke by helping hold three starting Blue Devil guards (Shay Selby, Chloe Wells, Chelsea Gray) to a combined six points on 2-for-14 shooting with four turnovers in final 20 minutes • matched a career high with three assists vs. Marquette • scored 10 of Notre Dame's 40 bench points while chipping in five rebounds, three assists and five steals against Longwood • made first career start in homecoming game at Mercer with a career-high 11 rebounds in 27 minutes of action • two steals and two assists at Cincinnati • six rebounds and three steals vs. Villanova.

Career Highs
Points
Rebounds
Assists3 (six times) last vs. Pittsburgh (1/17/12)
Field Goals
Field Goal Attempts8 (twice) last vs. Longwood (12/28/11)
3-Point Field Goals
3-Point Field Goal Attempts
Free Throws
Free Throw Attempts6 (twice) last at Mercer (12/30/11)
Steals
Blocked Shots1 (four times) last at Mercer (12/30/11)
Minutes Played27 at Mercer (12/30/11)
Tidbits
Double-doubles Double-figure scoring games
Double-figure rebound games

Miller's C	Miller's Career Statistics (all games)																								
Year	GP	GS	Min	Avg	FG	FGA	Pct	FG	FGA	Pct	FT	FTA	Pct	Off	Def	Tot	Avg	PF	FO	Ast	то	Blk	Stl	Pts	Avg
2008-09	23	0	92	4.0	8	11	.727	0	0	.000	1	5	.200	6	7	13	0.6	25	0	8	5	0	15	17	0.7
2009-10	15	0	118	7.9	16	23	.696	0	0	.000	5	10	.500	16	14	30	2.0	13	0	9	17	2	16	37	2.5
2010-11	33	0	318	9.6	22	51	.431	0	0	.000	19	32	.594	27	42	69	2.1	47	0	25	25	2	48	63	1.9
2011-12	22	1	337	15.3	19	46	.413	0	0	.000	12	19	.632	29	41	70	3.2	56	2	31	34	2	43	50	2.3
TOTAL		_			~=	404	400	•	_																
															1.8										
		1 Stat								.000	37	66	.561	78_	104	182	2.0	141	2	73	81	6	122	167	1.8
		1 Stat GS	istics	s (BIG	EAS	ST gam			FGA	.000	37 FT	66 FTA	.561 Pct	78 Off	104 Def	182 Tot	2.0 Avg	141 PF	PO FO	73 Ast	81 TO	6 Blk			1.8 Avg
Miller's C	areer		istics	s (BIG	EAS	ST gam	nes)		FGA																
Miller's C Year	areer	GS	istics Min	s (BIG Avg	EAS FG	ST gam	nes) Pct	FG	FGA 0 0	Pct	FT	FTA	Pct	Off	Def	Tot	Avg	PF	FO	Ast		Blk		Pts	Avg
Miller's C Year 2008-09	areer	GS 0	istics Min	8 (BIG Avg 3.3	EAS FG	ST gam	nes) Pct .667	FG 0	FGA 0 0 0	Pct .000	FT 0	FTA 0	Pct .000	Off 2	Def 4	Tot 6	Avg 0.5	PF	FO	Ast		Blk 0	Stl 7	Pts 4	Avg 0.3
Miller's C Year 2008-09 2009-10	Career GP 13	GS 0	istics Min 43	8 (BIG Avg 3.3 5.0	EAS FG	ST gam FGA 3	nes) Pct .667	FG 0	FGA 0 0 0	Pct .000	FT 0 2	FTA 0 2	Pct .000 1.000	Off 2 0	Def 4 0	Tot 6 0	Avg 0.5 0.0	PF 10 0	FO	Ast 5 0	TO 2 0	Blk 0	Stl 7	Pts 4 2	Avg 0.3 2.0

Opponent	Date	GS	Min	FG	FGA	Pct	3FG	FGA	Pct	FT	FTA	Pct	Off	Def	Tot	Avg	PF	FO	Α	TO	Blk	Stl	Pts	Avg
AKRON	11/11/11		16	2	3	.667	0	0	.000	0	0	.000	0	1	1	1.0	4	0	2	3	0	7	4	4.0
INDIANA STATE	11/13/11		20	4	5	.800	0	0	.000	2	4	.500	3	3	6	3.5	3	0	3	0	0	4	10	7.0
HARTFORD	11/17/11		19	0	0	.000	0	0	.000	1	2	.500	0	3	3	3.3	4	0	2	2	0	3	1	5.0
at Baylor	11/20/11		16	0	1	.000	0	0	.000	1_	2	.500	1	5	6	4.0	5	1	0	1	0	1_	1	4.0
vs USC	11/25/11		6	1	2	.500	0	0	.000	0	0	.000	0	0	0	3.2	2	0	1	0	0	1	2	3.6
vs Duke	11/26/11		12	0	0	.000	0	0	.000	0	0	.000	1	1	2	3.0	2	0	0	1	0	0	0	3.0
PENN	12/02/11		11	0	11	.000	0	0	.000	0	0	.000	1	1	2	2.9	1	0	0	1	0	0	0	2.6
MARQUETTE	12/07/11		17	1	2	.500	0	0	.000	0	0	.000	1	1	2	2.8	2	0	3	2	0	1	2	2.5
at Purdue	12/10/11		12	1_	3	.333	0	0	.000	1_	1	1.000	2	0	2	2.7	5	1	2	1	0	3	3	2.6
KENTUCKY	12/18/11		8	0	1	.000	0	0	.000	0	0	.000	1	1	2	2.6	2	0	0	0	0	1	0	2.3
UCF	12/20/11		16	_1_	3	.333	0	00	.000	0	00	.000	3	1	4	2.7	2	0	_1_	3	1	0	2	2.3
LONGWOOD	12/28/11		20	4	8	.500	0	0	.000	2	2	1.000	4	1	5	2.9	3	0	3	1	0	5	10	2.9
at Mercer	12/30/11	*	27	2	4	.500	0	0	.000	4	6	.667	3	8	11	3.5	3	0	2	3	1	3	8	3.3
at Seton Hall	01/04/12		21	0	0	.000	0	0	.000	0	0	.000	2	1	3	3.5	4	0	2	4	0	2	0	3.1
at Georgetown	01/10/12		12	1_	1	1.000	0	0	.000	0	0	.000	0	0	0	3.3	1	0	0	1	0	0	2	3.0
at Cincinnati	01/14/12		17	0	1	.000	0	0	.000	0	0	.000	0	1	_1_	3.1	2	0	2	0	0	2	0	2.8
<u>PITTSBURGH</u>	01/17/12		16	1_	3	.333	0	0	.000	_1_	1	1.000	3	3	6	3.3	1	0	3	2	0	2	3	2.8
VILLANOVA	01/21/12		21	0	2	.000	0	0	.000	0	0	.000	11	5	6	3.4	3	0	1_	3	0	3_	0	2.7
TENNESSEE	01/23/12		9	0	0	.000	0	0	.000	0	0	.000	0	2	2	3.4	3	0	_1_	0	0	_1_	0	2.5
at St. John's	01/28/12		10	0	2	.000	0	0	.000	0	0	.000	0	1	1	3.3	2	0	0	2	0	3	0	2.4
at Rutgers	01/31/12		13	0	3	.000	0	0	.000	0	1	.000	2	0	2	3.2	1	0	2	0	0	1_	0	2.3
DEPAUL	02/05/12		18	1_	1	1.000	0	0	.000	0	0	.000	1	2	3	3.2	1	0	1	4	0	0	2	2.3
TOTAL		1	337	19	46	.413	0	0	.000	12	19	.632	29	41	70	3.2	56	2	31	34	2	43	50	2.3



Devereaux Peters

DEV•ER•OH PETERS
6-2• 5th-Year Sr. • Forward
Chicago, III. • Fenwick
Nickname: Dev
Major: Graduate Studies

2011-12 Honors: AP Preseason All-American *(honorable mention)* • Candidate for State Farm Wade Trophy, John R. Wooden Award and Naismith Trophy

- Preseason All-BIG EAST Team BIG EAST Player of the Week (Jan. 23)
 - BIG EAST Weekly Honor Roll (Jan. 30)

As a Fifth-Year Senior (2011-12): Ranks fourth in BIG EAST in field goal percentage (.579 - sixth in NCAA) and tied for fourth in rebounding (8.3 rpg.) • 26th in scoring (12.0 ppg.) • scored in double figures in season's first two games with Akron (10) and Indiana State (14) • grabbed six of eight rebounds on the offensive glass against Hartford • dodged foul trouble to collect eight points and seven rebounds vs. USC • hit six of nine shots and made each of her four free throws for 16 points in a home win over Penn • nearly notched a double-double at Creighton with 10 points and nine rebounds, reversing those numbers one game later vs. Marguette with nine points and 10 rebounds • chalked up first double-double of the season (and 12th of her career) with 16 points and a game-high 11 rebounds at #12 Purdue • second consecutive double-double came in a home win against #8/7 Kentucky after collecting 13 points, 13 rebounds and season-high three blocks • piled up 11 points, seven rebounds and two steals vs. UCF • joined Notre Dame's 1,000-point club while nabbing a third double-double in four outings after posting 19 points and 10 rebounds vs. Longwood • eight points and 10 rebounds with three steals at Seton Hall • outsanding all-around performance in a home win against #2 Connecticut with nine points, seven rebounds, five assists and two steals • posted 10 points and eight rebounds in a road win at #18/17 Georgetown • went 8-for-12 from the field at Cincinnati for 17 points to go along with six rebounds, two assists, two blocks and two steals • set the pace in dominating win over Pittsburgh with season-high 20 points (9-13 FG) in just 18 minutes • posted 19 points against Villanova, including 17 in the first half when she single-handedly outscored the Wildcats, 17-16 to earn BIG EAST Player of the Week (Jan. 23) honors • logged fourth double-double of the season behind 16 points, 16 rebounds and career-best six assists vs. #7/9 Tennessee (first Notre Dame player since January 2009 with at least 15 points and 15 rebounds in a game) • second consecutive double-double came in the form of an 18-point, 15-rebound outing at St. John's to become the first Irish player to post consecutive 15-point/15-rebound games since Letitia Bowen did so in 1992 • added season-high five blocks and four steals against the Red Storm • dominated #13/14 Rutgers with a career-best

_	
	Career Highs Points
	vs. New Hampshire (11/12/10)
	Rebounds
	Assists
	Field Goals11 vs. New Hampshire (11/12/10)
	Field Goal Attempts17 at Purdue (12/10/11)
	Three-Point Field Goals
	Three-Point Field Goal Attempts
	Free Throws
	Free Throw Attempts10 (twice) last vs. Syracuse (2/1/11)
	Steals
	Blocked Shots
	Minutes Played
	Tidbits
	Double-doubles 17 Double-figure scoring games 61 20-point games 5 Double-figure rebound games 21 5-block games 5 5-steal games 3

Peters' Career Statistics (all games) Year GP GS Min Avg FG FGA Pct FG FGA Pct FT FTA Pct Off Def Tot Avg PF FO Ast TO Blk Stl Pts Avg																									
Year	GP	GS	Min	Avg	FG	FGA	Pct	FG	FGA	Pct	FT	FTA	Pct	Off	Def	Tot	Avg	PF	FO	Ast	то	Blk	Stl	Pts	Avg
2007-08	23	2	468	20.3	82	157	.522	0	0	.000	42	56	.750	57	72	129	5.6	78	5	23	40	45	39	206	9.0
2008-09	3	1	61	20.3	11	16	.688	0	0	.000	0	3	.000	3	10	13	4.3	6	0	5	4	6	5	22	7.3
2009-10	25	0	455	18.2	67	139	.482	0	1	.000	33	60	.550	48	91	139	5.6	69	0	27	30	30	34	167	6.7
2010-11	39	39	953	24.4	195	329	.593	0	0	.000	75	103	.728	128	165	293	7.5	96	3	63	71	68	66	465	11.9
2011-12	24	24	526	21.9	121	209	.579	0	0	.000	45	67	.672	75	125	200	8.3	56	2	49	46	32	50	287	12.0
TOTAL	114	66	2462	21.6	476	850	.560	0	4	.000	195	289	.675	311	463	774	6.8	305	10	167	191	181	194	11/17	10 1
IOIAL	117	-00	2403	21.0	4/0	000	.500		_ !	.000	190	209	.075	011	700	,,,	0.0	303	10	101	191	101	177	117/	10.1
										.000	133	209	.013	311	700	117	0.0	303	10	101	191	101	134	117/	10.1
Peters' C										.000	190	209	.075	311	700	174	0.0	303	10	107	191	101	134	1177	10.1
						ST gam			FGA	Pct	FT	FTA	Pct	Off	Def	Tot	Avg	PF	FO	Ast	TO	Blk		Pts	Avg
Peters' C	areer	Stat	tistics	s (BIG	EAS	ST gam	nes)		FGA 0																
Peters' C	areer GP	Stat	tistics Min	s (BIG Avg	EAS FG	ST gam	nes) Pct		FGA 0 1	Pct	FT	FTA	Pct	Off	Def	Tot	Avg	PF	FO	Ast	то	Blk	Stl 16	Pts	Avg
Peters' C Year 2007-08	areer GP	Stat	tistics Min 161	<i>(BIG</i> Avg 17.9	<i>EAS</i> FG 30	T gam FGA 58	nes) Pct .517		FGA 0 1 0	Pct .000	FT 22	FTA 29	Pct .759	Off 18	Def 34	Tot 52	Avg 5.8	PF 37	FO 4	Ast 8	TO 15	Blk 13	Stl 16 19	Pts 82	Avg 9.1
Peters' C Year 2007-08 2009-10	GP 9	Stat GS 2 0	tistics Min 161 297	Avg 17.9	FG 30 42	T gam FGA 58 84	nes) Pct .517		FGA 0 1 0 0	Pct .000	FT 22 25	FTA 29 39	Pct .759	Off 18 30	Def 34 62	Tot 52 92	Avg 5.8 5.8	PF 37 45	FO 4 0	Ast 8 12	TO 15 20	Blk 13 18	Stl 16 19	Pts 82 109	Avg 9.1 6.8

(continued) 17 rebounds along with 15 points • the effort against the Scarlet Knights made her the first Fighting Irish player to record three consecutive double-doubles since Jacqueline Batteast did so during the 2004 NCAA Tournament • the third straight 15-rebound game was a feat that no Notre Dame player has accomplished since Feb. 16-24, 1979, when Jane Politiski did so during the program's AlAW Division III era • good for 11 points, three blocks and two steals with seven rebounds vs. #23 DePaul.

Peters' 2011-1	2 Game-l	oy-G	ame	Res	ults																			
Opponent	Date	GS	Min	FG	FGA	Pct	3FG	FGA	Pct	FT	FTA	Pct	Off	Def	Tot	Avg	PF	FO	Α	то	Blk	Stl	Pts	Avg
AKRON	11/11/11	*	28	5	9	.556	0	0	.000	0	2	.000	3	5	8	8.0	3	0	4	7	1	4	10	10.0
INDIANA STATE	11/13/11	*	16	6	9	.667	0	0	.000	2	2	1.000	1	3	4	6.0	2	0	3	0	0	6	14	12.0
HARTFORD	11/17/11	*	18	1	6	.167	0	0	.000	5	8	.625	6	2	8	6.7	2	0	2	2	1	3	7	10.3
at Baylor	11/20/11	*	26	3	10	.300	0	0	.000	0	0	.000	3	5	8	7.0	4	0	2	3	2	1	6	9.3
vs USC	11/25/11	*	13	4	5	.800	0	0	.000	0	0	.000	2	5	7	7.0	3	0	0	2	0	0	8	9.0
vs Duke	11/26/11	*	11	1	2	.500	0	0	.000	2	2	1.000	1	1	2	6.2	5	1	0	1	1	0	4	8.2
PENN	12/02/11	*	18	6	9	.667	0	0	.000	4	4	1.000	3	3	6	6.1	0	0	2	1	0	0	16	9.3
at Creighton	12/04/11	*	22	5	7	.714	0	0	.000	0	0	.000	4	5	9	6.5	1	0	2	0	1	4	10	9.4
MARQUETTE	12/07/11	*	23	4	8	.500	0	0	.000	1	2	.500	2	8	10	6.9	1	0	1	4	11	2	9	9.3
at Purdue	12/10/11	*	27	8	17	.471	0	0	.000	0	0	.000	3	8	11	7.3	3	0	0	2	0	3	16	10.0
KENTUCKY	12/18/11	*	27	5	8	.625	0	0	.000	3	8	.375	5	8	13	7.8	5	_1_	2	0	3	0	13	10.3
UCF	12/20/11	*	14	5	11	.455	0	0	.000	1	4	.250	4	3	7	7.8	2	0	1	3	1	2	11	10.3
LONGWOOD	12/28/11	*	18	9	13	.692	0	0	.000	1	2	.500	4	6	10	7.9	1	0	2	1	2	4	19	11.0
at Mercer	12/30/11	*	10	2	2	1.000	0	0	.000	2	2	1.000	0	2	2	7.5	3	0	2	2	0	3	6	10.6
at Seton Hall	01/04/12	*	24	2	3	.667	0	0	.000	4	4	1.000	1	9	10	7.7	1	0	1	1	0	3	8	10.5
CONNECTICUT	01/07/12	*	30	3	7	.429	0	0	.000	3	5	.600	4	3	7	7.6	4	0	5	4	0	2	9	10.4
at Georgetown	01/10/12	*	24	3	4	.750	0	0	.000	4	4	1.000	2	6	8	7.6	4	0	1	2	2	0	10	10.4
at Cincinnati	01/14/12	*	23	8	12	.667	0	0	.000	1	3	.333	3	3	6	7.6	3	0	2	2	2	2	17	10.7
PITTSBURGH	01/17/12	*	18	9	13	.692	0	0	.000	2	2	1.000	1	2	3	7.3	0	0	1_	11	1	1	20	11.2
VILLANOVA	01/21/12	*	22	7	12	.583	0	0	.000	5	8	.625	4	2	6	7.3	1	0	2	0	1	2	19	11.6
TENNESSEE	01/23/12	*	34	8	13	.615	0	0	.000	0	0	.000	5	11	16	7.7	1_	0	6	2	3	2	16	11.8
at St. John's	01/28/12	*	34	8	12	.667	0	0	.000	2	2	1.000	4	11	15	8.0	4	0	2	5	5	4	18	12.1
at Rutgers	01/31/12	*	26	4	9	.444	0	0	.000	2	2	1.000	7	10	17	8.4	1	0	4	1	2	0	10	12.0
DEPAUL	02/05/12	*	20	5	8	.625	0	0	.000	1	1_	1.000	3	4	7	8.3	2	0	2	0	3	2	11	12.0
TOTAL		24	526	121	209	.579	0	0	.000	45	67	.672	75	125	200	8.3	56	2	49	46	32	50	287	12.0



Kaila Turner

5-8 • Junior • Guard Joilet, III. • Marian Catholic Nickname: K.T. Major: Psychology

As a Junior (2011-12): Logged over 20 minutes of action in five of first seven contests of the campaign • totaled six points and four assists in 20 minutes against Hartford • grabbed a career-high five rebounds against Penn • dished out season-high five assists at Creighton • opened the BIG EAST portion of the schedule vs. Marquette with season-high eight points and three assists • scored 13 points (career-best-tying 3 3FG) with game-high four assists and three steals vs. UCF • eight points and four steals vs. Longwood • had a career day at Mercer with 17 points while connecting on a trio of three-pointers • returned to double figures against Pittsburgh with 14 points on one of best shooting days of her career (6-8 FG, 2-4 3FG) • played 18 minutes and made two three-pointers for six points vs. #23 DePaul.

Career Highs Points17
at Mercer (12/30/11)
Rebounds 5 vs. Penn (12/2/11)
Assists
Field Goals
Field Goal Attempts
3-Point Field Goals3 (three times) last at Mercer (12/30/11)
3-Point Field Goal Attempts9 vs. Longwood (12/28/11)
Free Throws 6 at Mercer (12/30/11)
Free Throw Attempts7 at Mercer (12/30/11)
Steals
Blocked Shots1 (twice) last at Creighton (12/4/11)
Minutes Played28 vs. IUPUI (11/26/10)
Tidbits
Double-doubles - Double-figure scoring games 5 20-point games - 5-assist games 5 5-steal games 2

Turner's (Caree	r Sta	tistic	s (all	gam	es)																			
Year	GP	GS	Min	Avg	FG	FGA	Pct	FG I	FGA	Pct	FT	FTA	Pct	Off	Def	Tot	Avg	PF	FO	Ast	то	Blk	Stl	Pts	Avg
2009-10	21	0	128	6.1	15	36	.417	3	16	.188	6	10	.600	1	14	15	0.7	8	0	18	12	0	7	39	1.9
2010-11	39	0	617	15.8	31	103	.301	19	59	.322	24	29	.828	4	39	43	1.1	43	0	65	50	1	31	105	2.7
2011-12	24	0	372	15.5	34	107	.318	19	64	.297	10	11	.909	8	26	34	1.4	38	0	29	15	1	19	97	4.0
TOTAL	84	0	1117	13.3	80	246	.325	41	139	.295	40	50	.800	13	79	92	1.1	89	0	112	77	2	57	241	2.9
Turner's (Caree	r Sta	tistic	s (BIC	<u> 3 EA</u>	ST gai	mes)																		
Year	GP	GS	Min	Avg	FG	FGA	Pct	FG I	FGA	Pct	FT	FTA	Pct	Off	Def	Tot	Avg	PF	FO	Ast	то	Blk	Stl	Pts	Avg

Year	GP	GS	Min Avg	FG	FGA	Pct	FG	FGA	Pct	FT	FTA	Pct	Off	Def	Tot	Avg	PF	FO	Ast	TO	Blk	Stl	Pts	Avg
2009-10	11	0	31 2.8	3	10	.300	0	4	.000	1	2	.500	0	5	5	0.5	2	0	4	2	0	1	7	0.6
2010-11	16	0	259 16.2	14	45	.311	9	23	.391	8	10	.800	2	18	20	1.3	21	0	20	29	1	11	45	2.8
2011-12	10	0	143 14.3	14	42	.333	7	22	.318	2	2	1.000	5	8	13	1.3	18	0	8	5	0	3	37	3.7
TOTAL	37	0	433 11.7	31	97	.320	16	49	.327	11	14	.786	7	31	38	1.0	41	0	32	36	1	15	89	2.4

Turner's 2011-	12 Game	-by-(Game	Res	sults																			
Opponent	Date	GS	Min	FG	FGA	Pct	3FG	FGA	Pct	FT	FTA	Pct	Off	Def	Tot	Avg	PF	FO	Α	то	Blk	StI	Pts	Avg
AKRON	11/11/11		20	1_	5	.200	0	2	.000	0	0	.000	1_	0	1	1.0	1_	0	2	0	0	1_	2	2.0
INDIANA STATE	11/13/11		21	1	4	.250	1	3	.333	2	2	1.000	0	0	0	0.5	0	0	2	0	0	1	5	3.5
HARTFORD	11/17/11		22	2	6	.333	2	4	.500	0	0	.000	1	2	3	1.3	3	0	4	0	0	0	6	4.3
at Baylor	11/20/11		3	0	11	.000	0	_1_	.000	0	0	.000	0	0	0	1.0	_1_	0	0	0	0	0	0	3.3
vs USC	11/25/11		20	2	5	.400	1	4	.250	0	0	.000	0	0	0	8.0	2	0	0	1	0	0	5	3.6
vs Duke	11/26/11		4	0	0	.000	0	0	.000	0	0	.000	1	0	1	0.8	0	0	0	1	0	0	0	3.0
PENN	12/02/11		25	0	6	.000	0	3	.000	0	0	.000	0	5	5	1.4	2	0	1	0	0	1	0	2.6
at Creighton	12/04/11		18	0	3	.000	0	2	.000	0	0	.000	0	0	0	1.3	2	0	5	1	1	2	0	2.3
MARQUETTE	12/07/11		22	3	8	.375	2	4	.500	0	0	.000	0	2	2	1.3	2	0	3	1_	0	2	8	2.9
at Purdue	12/10/11		11	1	2	.500	0	1	.000	0	0	.000	0	3	3	1.5	2	0	0	2	0	2	2	2.8
KENTUCKY	12/18/11		7	1	2	.500	0	1	.000	0	0	.000	0	0	0	1.4	1	0	1	1	0	2	2	2.7
UCF	12/20/11		27	5	12	.417	3	8	.375	0	0	.000	0	2	2	1.4	1	0	4	1	0	3	13	3.6
LONGWOOD	12/28/11		25	3	13	.231	2	9	.222	0	0	.000	0	3	3	1.5	2	0	1	1	0	4	8	3.9
at Mercer	12/30/11		23	4	6	.667	3	4	.750	6	7	.857	0	3	3	1.6	3	0	1	2	0	0	17	4.9
at Seton Hall	01/04/12		22	1	5	.200	1	3	.333	0	0	.000	1	3	4	1.8	3	0	1	1	0	0	3	4.7
CONNECTICUT	01/07/12		8	0	2	.000	0	1	.000	0	0	.000	0	0	0	1.7	0	0	0	1_	0	0	0	4.4
at Georgetown	01/10/12		4	0	0	.000	0	0	.000	0	0	.000	0	0	0	1.6	2	0	1	0	0	0	0	4.2
at Cincinnati	01/14/12		13	_1_	6	.167	0	2	.000	2	2	1.000	0	0	0	1.5	4	0	0	0	0	0	4	4.2
PITTSBURGH	01/17/12		20	6	88	.750	2	4	.500	0	0	.000	0	2	2	1.5	2	0	3	1_	0	1	14	4.7
VILLANOVA	01/21/12		19	1	4	.250	0	2	.000	0	0	.000	0	1	1	1.5	3	0	0	0	0	0	2	4.6
TENNESSEE	01/23/12		3	0	0	.000	0	0	.000	0	0	.000	0	0	0	1.4	0	0	0	0	0	0	0	4.3
at St. John's	01/28/12		2	0	0	.000	0	0	.000	0	0	.000	0	0	0	1.4	1	0	0	0	0	0	0	4.1
at Rutgers	01/31/12		15	0	6	.000	0	3	.000	0	0	.000	3	0	3	1.4	_1_	0	0	1	0	0	0	4.0
DEPAUL	02/05/12		18	2	3	.667	2	3	.667	0	0	.000	1_	0	1	1.4	0	0	0	0	0	0	6	4.0
TOTAL		0	372	34	107	.318	19	64	.297	10	11	.909	8	26	34	1.4	38	0	29	15	1	19	97	4.0



Natalie Novosel

NATALIE KNOW•VUH•SELL 5-11 • Senior • Guard Lexington, Ky. • Lexington Catholic Nickname: Nasty Major: Anthropology

2011-12 Honors: John R. Wooden Award Midseason Top 20 List • Candidate for State Farm Wade Trophy and Naismith Trophy • Preseason All-BIG EAST

- Lowe's Senior CLASS Award Finalist Junkanoo Jam (Freeport Division) MVP
- Preseason WNIT All-Tournament Team BIG EAST Player of the Week (Dec. 19)
 BIG EAST Weekly Honor Roll (Jan. 16)

As a Senior (2011-12): Leading the BIG EAST in three-point field goal percentage (.455) • eighth in BIG EAST in scoring at 15.2 points per game and tied for fifth in free throw percentage (.821) • scored in double figures in 21 games this season (27-game streak dating back to last year was second-longest in school history before ending Jan. 23 vs. #7/9 Tennessee) • tallied 1,000th career point on a free throw in second half of win over Indiana State • scored 20 points against Hartford on near-perfect shooting (6-7 FG, 2-2 3FG, 6-6 FT) • had career-high 28-point outburst (11-15 FT) with five rebounds at #1 Baylor in Preseason WNIT final • good for 17 points (11-14 FT) against USC • added 15 points vs. #7/6 Duke in the Junkanoo Jam title game, while also banking in the game-winner from the foul line at the buzzer • totaled 14 points against Penn • had 17 points (6-8 FG, 5-5 FT) at Creighton • chalked up 11 points in 11 minutes vs. Marguette • posted 17 points with five rebounds at #12 Purdue • scored team-high 23 points (7-13 FG, 8-8 FT) against #8/7 Kentucky • 12 points and three assist came in a home rout of UCF • matched a career-high with three buckets made from long range vs. Longwood • 13 points and five rebounds at Mercer, followed by a 13-point output at Seton Hall • totaled 20 points, three assists, three steals and sank 10 of 11 free throw attempts - including all six in overtime - during a home win over #2 Connecticut • filled the box score against #18/17 Georgetown with 21 points, seven rebounds, five assists, two steals and matched a career-best with two blocks • made 7-11 FG at Cincinnati (including first six of the game, along with 2-2 3FG and 5-5 FT) for game-high 21 points • hit 6-of-6 free throws and scored 10 points vs. Villanova • scored 15 points at St. John's • fired in a trio of three-pointers while going 8-for-12 from the field vs. #23 DePaul, finishing with a team-high 21 points while adding five assists.

_	
Ро	Career Highs ints
Re	bounds8 (four times) last at South Florida (2/5/11)
As	sists
Fie	eld Goals
Fie	eld Goal Attempts24 at Kentucky (11/21/10)
3-1	Point Field Goals3 (four times) last vs. DePaul (2/6/12)
3-1	Point Field Goal Attempts
Fre	ee Throws11 (twice) last at Baylor (11/20/11)
Fre	ee Throw Attempts
Ste	eals
Blo	ocked Shots2 (five times) last at Georgetown (1/10/12)
Mi	nutes Played41 vs. Connecticut (1/7/12)
	Tidbits
Do 20 Do 5-a	uble-doubles - uble-figure scoring games 69 -point games 14 uble-figure assist games - assist games 10 steal games 3
_	

Novosel's	Care	er S	tatist	ics (a	ll gar	nes)																			
Year	GP	GS	Min	Avg	FG	FGA	Pct	FG	FGA	Pct	FT	FTA	Pct	Off	Def	Tot	Avg	PF	FO	Ast	то	Blk	Stl	Pts	Avg
2008-09	31	0	638	20.6	74	150	.493	1	10	.100	65	90	.722	44	45	89	2.9	57	0	47	60	3	45	214	6.9
2009-10	35	4	527	15.1	59	138	.428	7	20	.350	51	67	.761	26	51	77	2.2	48	0	61	60	7	47	176	5.0
2010-11	39	39	1102	28.3	187	414	.452	31	75	.413	183	232	.789	47	110	157	4.0	64	1	75	102	11	75	588	15.1
2011-12	24	24	591	24.6	122	259	.471	25	55	.455	96	117	.821	29	59	88	3.7	38	1	54	51	9	29	365	15.2
TOTAL	129	67	2858	22.2	442	961	.460	64	160	.400	395	506	.781	146	265	411	3.2	207	2	237	273	30	196	1343	10.4
Novosel's	Care	er S	tatist	ics (E	BIG E	AST g	ames)																		
Year	GP	GS	Min	Avg	FG	FGA	Pct	FG	FGA	Pct	FT	FTA	Pct	Off	Def	Tot	Avg	PF	FO	Ast	то	Blk	Stl	Pts	Avg

Year	GP	GS	Min	Avg	FG	FGA	Pct	FG	FGA	Pct	FT	FTA	Pct	Off	Def	Tot	Avg	PF	FO	Ast	TO	Blk	Stl	Pts	Avg
2008-09	16	0	341	21.3	42	85	.494	0	1	.000	34	48	.708	22	22	44	2.8	34	0	28	30	2	29	118	7.4
2009-10	16	0	233	14.6	28	61	.459	2	5	.400	16	21	.762	10	18	28	1.8	16	0	23	23	2	13	74	4.6
2010-11	16	16	470	29.4	73	169	.432	8	22	.364	77	102	.755	19	48	67	4.2	22	0	31	38	4	29	231	14.4
2011-12	10	10	252	25.2	51	108	.472	12	21	.571	37	41	.902	12	30	42	4.2	15	0	29	20	4	9	151	15.1
TOTAL	58	26	1296	22.3	194	423	.459	22	49	.449	164	212	.774	63	118	181	3.1	87	0	111	111	12	80	574	9.9

Novosel's 2011	I-12 Gam	e-by	/-Gan	ne R	esults																			
Opponent	Date	GS	Min	FG	FGA	Pct	3FG	FGA	Pct	FT	FTA	Pct	Off	Def	Tot	Avg	PF	FO	Α	то	Blk	Stl	Pts	Avg
AKRON	11/11/11	*	25	5	14	.357	0	3	.000	3	6	.500	1	2	3	3.0	2	0	1	4	0	2	13	13.0
INDIANA STATE	11/13/11	*	21	3	10	.300	1	3	.333	3	4	.750	0	2	2	2.5	0	0	6	1	0	1	10	11.5
HARTFORD	11/17/11	*	22	6	7	.857	2	2	1.000	6	6	1.000	0	2	2	2.3	_1_	0	0	3	2	1_	20	14.3
at Baylor	11/20/11	*	35	8	18	.444	1	5	.200	11	15	.733	4	1	5	3.0	5	1	1	3	0	1	28	17.8
vs USC	11/25/11	*	23	3	10	.300	0	2	.000	11	14	.786	1	2	3	3.0	3	0	1_	1_	0	3	17	17.6
vs Duke	11/26/11	*	32	6	20	.300	11	3	.333	2	5	.400	1	3	4	3.2	1_	0	0	1	0	2	15	17.2
PENN	12/02/11	*	23	5	9	.556	1	3	.333	3	4	.750	0	0	0	2.7	1	0	2	1	0	3	14	16.7
at Creighton	12/04/11	*	23	6	8	.750	0	1	.000	5	5	1.000	1	3	4	2.9	2	0	1	1	0	1_	17	16.8
MARQUETTE	12/07/11	*	11	5	9	.556	0	1	.000	1	1	1.000	0	3	3	2.9	3	0	3	2	0	0	11	16.1
at Purdue	12/10/11	*	26	6	10	.600	1	1	1.000	4	5	.800	2	3	5	3.1	0	0	3	3	0	0	17	16.2
KENTUCKY	12/18/11	*	30	7	13	.538	1	2	.500	8	8	1.000	5	2	7	3.5	4	0	1_	8	2	1_	23	16.8
UCF	12/20/11	*	17	4	7	.571	2	2	1.000	2	2	1.000	0	2	2	3.3	1	0	3	1	1	1	12	16.4
LONGWOOD	12/28/11	*	20	4	7	.571	3	5	.600	0	0	.000	_1_	2	3	3.3	0	00	2	_1_	0	2	11	16.0
at Mercer	12/30/11	*	19	6	10	.600	0	0	.000	1	1	1.000	1	4	5	3.4	0	0	1	1	0	1	13	15.8
at Seton Hall	01/04/12	*	17	6	10	.600	1	1	1.000	0	0	.000	2	1	3	3.4	0	0	2	_1_	0	0	13	15.6
CONNECTICUT	01/07/12	*	41	5	20	.250	0	1	.000	10	11	.909	2	3	5	3.5	1	0	3	5	0	3	20	15.9
at Georgetown	01/10/12	*	36	6	8	.750	2	4	.500	7	8	.875	1	6	7	3.7	4	0	5	3	2	2	21	16.2
at Cincinnati	01/14/12	*	26	7	11	.636	2	2	1.000	_5_	5	1.000	2	2	4	3.7	_1_	00	_1_	0	0	0	21	16.4
PITTSBURGH	01/17/12	*	18	4	8	.500	2	4	.500	3	4	.750	11	3	4	3.7	1	0	4	1	0	0	13	16.3
VILLANOVA	01/21/12	*	27	2	6	.333	0	1	.000	6	6	1.000	0	3	3	3.7	0	0	2	_1_	0	0	10	16.0
TENNESSEE	01/23/12	*	23	2	8	.250	0	2	.000	0	1	.000	0	11	1	3.6	3	0	3	2	0	1	4	15.4
at St. John's	01/28/12	*	34	6	17	.353	1	2	.500	2	2	1.000	1	4	5	3.6	3	0	2	3	1	0	15	15.4
at Rutgers	01/31/12	*	15	2	7	.286	1	1	1.000	_1_	2	.500	_1_	2	3	3.6	2	00	2	2	0	2	6	15.0
DEPAUL	02/05/12	*	27	8	12	.667	3	4	.750	2	2	1.000	2	3	5	3.7	0	0	5	2	1	2	21	15.2
TOTAL		24	591	122	259	.471	25	55	.455	96	117	.821	29	59	88	3.7	38	_1_	54	51	9	29	365	15.2



Brittany Mallory

5-10 • 5th-Year Sr. • Guard Baltimore, Md. • McDonogh School Nicknames: Britt, Chip, Mom Major: Graduate Studies

As a Fifth-Year Senior (2011-12): Ranks sixth in BIG EAST in steals (2.3 spg.) and 13th in three-point field goal percentage (.347) • had five steals in opener vs. Akron • tied Purcell Pavilion record by going 4-for-4 from the three-point line (12 points) against Hartford • scored six points while adding four rebounds and three steals in Junkanoo Jam final vs. #7/6 Duke • matched her career high with six steals at Creighton • perfect from the field in BIG EAST opener against Marquette (including 3-for-3 from three-point land) for 11 points • recorded four steals at #12/14 Purdue handed out three assists while scoring seven points against UCF • also had four steals against Longwood • 11 points, four steals and three assists at Mercer • posted nine points against #2 Connecticut with three rebounds and a pair of steals in a career-high 40 minutes played • locked down #18/17 Georgetown's Sugar Rodgers with a defensive effort that held the BIG EAST's leading scorer to 13 points on 3-for-18 shooting • chalked up 11 points (4-5 FG, 2-3 3FG) and four assists in victory over Pittsburgh • career-high two blocks vs. #7/9 Tennessee • posted nine points (seven in the opening six minutes) and four assists with a pair of steals at #13/14 Rutgers blitzed #23 DePaul with season-high 14 points (matching a season-best with four 3FG) along with four assists and four steals in 27 minutes against the Blue Demons.

Mallory's	Caree	er St	atisti	cs (all	l gan	nes)																		
Year	GP	GS	Min	Avg	FG	FGA	Pct	FG FGA	Pct	FT	FTA	Pct	Off	Def	Tot	Avg	PF	FO	Ast	то	Blk	Stl	Pts	Avg
2007-08	33	0	533	16.2	64	187	.342	34 122	.279	46	57	.807	26	46	72	2.2	52	0	29	36	3	42	208	6.3
2008-09	7	3	154	22.0	21	45	.467	7 20	.350	8	13	.615	5	18	23	3.3	15	0	20	9	1	11	57	8.1
2009-10	35	2	676	19.3	76	206	.369	28 91	.308	49	66	.742	32	74	106	3.0	62	0	79	56	5	61	229	6.5
2010-11	37	35	1021	27.6	83	194	.428	45 112	.402	50	68	.735	19	64	83	2.2	76	1	101	64	1	77	261	7.1
2011-12	24	24	645	26.9	49	121	.405	25 72	.347	18	26	.692	6	53	59	2.5	45	0	58	43	5	56	141	5.9
TOTAL	136	64	3029	22.3	293	753	.389	139 417	.333	171	230	.743	88	255	343	2.5	250	1	287	208	15	247	896	6.6
TOTAL Mallory's								139 417	.333	171	230	.743	88	255	343	2.5	250	1	287	208	15	247	896	6.6
					IG EA			139 417 FG FGA	.333 Pct	171 FT	230 FTA	.743 Pct	88 Off	255 Def	343 Tot	2.5 Avg	250 PF	f0	287 Ast	208 TO	15 Blk	247 Stl	896 Pts	6.6 Avg
Mallory's	Caree	er St	atisti	cs (BI	IG EA	AST ga	ames)											FO 0						
Mallory's Year	Caree GP	er St GS	atisti Min	cs (Bl	IG EA	AST ga	ames) Pct	FG FGA	Pct	FT	FTA	Pct	Off	Def	Tot	Avg	PF		Ast	то	Blk	Stl	Pts	Avg
Mallory's Year 2007-08	Caree	er St GS	atistic Min 246	cs (BI Avg 15.4	IG EA FG 30	AST ga FGA 73	emes) Pct .411	FG FGA 21 55	Pct .382	FT 24	FTA 30	Pct .800	Off 9	Def 15	Tot 24	Avg 1.5	PF 24		Ast 14	TO 20	Blk 2	Stl 16	Pts 105	Avg 6.6
Mallory's Year 2007-08 2009-10	Care e GP 16 16	er St GS 0 2	Min 246 320	CS (BI Avg 15.4 20.0	IG EA FG 30 25	AST ga FGA 73 90	Pct .411 .278	FG FGA 21 55 10 40	Pct .382 .250	FT 24	FTA 30 32	Pct .800 .813	Off 9 13	Def 15 29	Tot 24 42	Avg 1.5 2.6	PF 24 29		Ast 14 36	TO 20 26	Blk 2	Stl 16 30	Pts 105 86	Avg 6.6 5.4

Opponent	Date	GS	Min	FG	FGA	Pct	3FG	FGA	Pct	FT	FTA	Pct	Off	Def	Tot	Ava	PF	FO	Α	то	Blk	Stl	Pts	Avg
AKRON	11/11/11	*	22	1	4	.250	0	2	.000	0	0	.000	0	2	2	2.0	1	0	2	5	0	5	2	2.0
INDIANA STATE	11/13/11	*	14	2	3	.667	2	2	1.000	2	2	1.000	1	0	1	1.5	1	0	0	1	0	2	8	5.0
HARTFORD	11/17/11	*	26	4	4	1.000	4	4	1.000	0	0	.000	0	3	3	2.0	1	0	1	1	0	2	12	7.3
at Baylor	11/20/11	*	32	1	6	.167	0	5	.000	0	0	.000	1	3	4	2.5	4	0	4	1	0	2	2	6.0
vs USC	11/25/11	*	33	1	2	.500	1	2	.500	4	4	1.000	0	3	3	2.6	1	0	1	0	0	2	7	6.2
vs Duke	11/26/11	*	37	2	7	.286	1	4	.250	1	2	.500	1	3	4	2.8	3	0	1	2	0	3	6	6.2
PENN	12/02/11	*	22	1	3	.333	0	2	.000	0	3	.000	0	4	4	3.0	1	0	0	1	0	2	2	5.6
at Creighton	12/04/11	*	30	1	4	.250	1	1	1.000	0	0	.000	1	1	2	2.9	2	0	4	4	0	6	3	5.3
MARQUETTE	12/07/11	*	23	4	4	1.000	3	3	1.000	0	0	.000	0	2	2	2.8	1	0	3	2	1	2	11	5.9
at Purdue	12/10/11	*	32	1	6	.167	0	4	.000	0	0	.000	0	2	2	2.7	2	0	2	1	0	4	2	5.5
KENTUCKY	12/18/11	*	37	2	10	.200	1	3	.333	1	2	.500	0	4	4	2.8	3	0	2	2	0	2	6	5.5
UCF	12/20/11	*	18	3	5	.600	1	2	.500	0	2	.000	1	0	1	2.7	0	0	3	0	0	1	7	5.7
LONGWOOD	12/28/11	*	17	1	6	.167	1	4	.250	0	0	.000	0	0	0	2.5	1	0	4	2	1	4	3	5.5
at Mercer	12/30/11	*	18	3	5	.600	1	3	.333	4	4	1.000	0	1	1	2.4	2	0	3	1	0	4	11	5.9
at Seton Hall	01/04/12	*	25	2	5	.400	1	4	.250	0	0	.000	0	5	5	2.5	2	0	3	1	0	2	5	5.8
CONNECTICUT	01/07/12	*	40	3	5	.600	1	2	.500	2	2	1.000	1	2	3	2.6	4	0	1	3	1	2	9	6.0
at Georgetown	01/10/12	*	34	1	4	.250	0	2	.000	0	0	.000	0	3	3	2.6	4	0	4	0	0	1	2	5.8
at Cincinnati	01/14/12	*	27	1_	5	.200	0	3	.000	0	0	.000	0	3	3	2.6	2	0	0	1	0	0	2	5.6
PITTSBURGH	01/17/12	*	21	4	5	.800	2	3	.667	1	1	1.000	0	3	3	2.6	2	0	4	1	0	1	11	5.8
VILLANOVA	01/21/12	*	26	2	4	.500	0	1	.000	0	0	.000	0	2	2	2.6	0	0	3	2	0	1	4	5.8
TENNESSEE	01/23/12	*	28	0	4	.000	0	3	.000	1	2	.500	0	1	1	2.5	1	0	2	5	2	1	1	5.5
at St. John's	01/28/12	*	26	1	4	.250	0	2	.000	0	0	.000	0	3	3	2.5	3	0	3	3	0	1	2	5.4
at Rutgers	01/31/12	*	30	3	8	.375	1	5	.200	2	2	1.000	0	2	2	2.5	2	0	4	3	0	2	9	5.5
DEPAUL	02/05/12	*	27	5	8	.625	4	6	.667	0	0	.000	0	1	1	2.5	2	0	4	1	0	4	14	5.9
TOTAL		24	645	49	121	.405	25	72	.347	18	26	.692	6	53	59	2.5	45	0	58	43	5	56	141	5.9



Kayla McBride

5-11 • Sophomore • Guard Erie, Pa. • Villa Maria Academy Nickname: K-Mac Major: Undeclared


As a Sophomore (2011-12): Ranks fourth on team (13th in BIG EAST) with .505 field goal percentage • also fourth on team in scoring (11.6 ppg.) • second in BIG EAST in overall free throw percentage (.859) • piled up 15 points, four steals and seven boards against Akron • had near-perfect shooting day (6-7 FG, 2-2 3FG, 2-2 FT) en route to 16 points against Indiana State • came back from first-half foul trouble to chip in 13 points and two steals in Preseason WNIT final at #1 Baylor • scored 12 points in Junkanoo Jam title game against #7/6 Duke, including key offensive rebound and free throw in final minute as Irish completed school record-tying 18-point comeback win • pulled down a career-high nine rebounds (five offensive) in win over Penn • one point short (19) of matching her career-high mark vs. Marquette (8-9 FG, 1-1 3FG, 2-2 FT) • dropped 17 points in a home win over #8/7 Kentucky • went 5-for-6 from the field for 11 points with three assists and three steals to help the Irish defeat UCF • checked out with 11 points and three steals at Mercer • hit 6-of-7 shots from the field and totaled 14 points at Seton Hall • registered first career double-double with 10 points and career-high 12 rebounds in a home win over #2 Connecticut - also made game-tying layup with 20.2 seconds left in regulation and clinching basket with 1:01 left in overtime • scored in double figures for the fifth straight time with 16 points and seven rebounds at #18/17 Georgetown • drained each of her six free throw attempts and pulled down game-high six rebounds in a home win over Villanova • scored 17 points (including nine of team's first 11 on 4-4 FG) while adding six rebounds and career-best five assists in 38 minutes vs. #7 Tennessee • snatched 11 caroms and scored eight points at St. John's • second double-double of the season came at #13/14 Rutgers (13 points, 10 rebounds).

Career Highs Points
Rebounds
Assists
Field Goals9 vs. Loyola Marymount (12/30/10)
Field Goal Attempts14 vs. Loyola Marymount (12/30/10)
3-Point Field Goals2 (twice) last vs. Indiana State (11/13/11)
3-Point Field Goal Attempts 4 vs. USC (11/25/11)
Free Throws
Free Throw Attempts7 at Mercer (12/30/11)
Steals
Blocked Shots
Minutes Played
Tidbits Double-doubles2
Double-figure scoring games

McBride'	's Car	eer S	tatis	tics (a	all da	mes)																			
Year	GP	GS		Avg			Pct	FG	FGA	Pct	FT	FTA	Pct	Off	Def	Tot	Avg	PF	FO	Ast	то	Blk	Stl	Pts	Avg
2010-11	19	4	452	23.8	68	122	.557	4	17	.235	25	29	.862	20	43	63	3.3	22	0	29	33	3	18	165	8.7
2011-12	24	22	633	26.4	107	212	.505	9	29	.310	55	64	.859	37	84	121	5.0	47	0	50	45	2	34	278	11.6
TOTAL	43	26	1085	25.2	175	334	.524	13	46	.283	80	93	.860	57	127	184	4.3	69	0	79	78	5	52	443	10.3
McBride'	's Care	eer S	tatis	tics (E	BIG E	EAST o	games))																	
Year	GP	GS	Min	Δνα	FG	FGΔ	Pct	FG	FGΔ	Pct	FT	FΤΔ	Pct	Off	Def	Tot	Ανα	PF	FΩ	Δst	TΩ	Blk	Stl	Pts	Ανα

Year	GP	GS	Min Avg	FG	FGA	Pct	FG	FGA	Pct	FT	FTA	Pct	Off	Def	Tot	Avg	PF	FO	Ast	то	Blk	Stl	Pts	Avg
2010-11	5	0	104 20.8	11	20	.550	1	1	1.000	5	6	.833	5	12	17	3.4	11	0	6	12	0	2	28	5.6
2011-12	10	9	266 26.6	40	84	.476	5	10	.500	28	31	.903	15	44	59	5.9	20	0	21	18	1	13	113	11.3
TOTAL	15	9	370 24.7	51	104	.490	6	11	.545	33	37	.892	20	56	76	5.1	31	0	27	30	1	15	141	9.4

Opponent	Date	GS	Min	FG	FGA	Pct	3FG	EGΛ	Pct	FT	FTA	Pct	Off	Def	Tot	Ava	PF	FO	Α	то	Blk	StI	Pts	Avg
AKRON	11/11/11	*	23	6	11	.545	1	1	1.000	2	3	.667	4	3	7	7.0	2	0	1	2	0	4	15	15.0
INDIANA STATE	11/13/11	*	20	6	7	.857	2	2	1.000	2	2	1.000	1	0	1	4.0	2	0	2	2	0	2	16	15.5
HARTFORD	11/17/11	*	24	6	9	.667	0	1	.000	2	3	.667	2	5	7	5.0	0	0	3	2	0	0	14	15.0
at Baylor	11/20/11	*	27	6	13	.462	1	3	.333	0	0	.000	3	1	4	4.8	3	0	0	1	0	2	13	14.5
vs USC	11/25/11	*	32	2	10	.200	0	4	.000	2	2	1.000	0	5	5	4.8	3	0	2	0	0	0	6	12.8
vs Duke	11/26/11	*	33	4	9	.444	0	2	.000	4	5	.800	0	1	1	4.2	2	0	1	1	1	1	12	12.7
PENN	12/02/11	*	24	5	11	.455	0	0	.000	0	0	.000	5	4	9	4.9	4	0	3	3	0	2	10	12.3
at Creighton	12/04/11	*	27	3	11	.273	0	2	.000	3	3	1.000	0	2	2	4.5	1	0	2	1	0	0	9	11.9
MARQUETTE	12/07/11	*	20	8	9	.889	1	1	1.000	2	2	1.000	1	3	4	4.4	3	0	1	1	0	1	19	12.7
at Purdue	12/10/11	*	28	3	6	.500	0	1	.000	0	0	.000	1	3	4	4.4	4	0	3	3	0	1	6	12.0
KENTUCKY	12/18/11	*	35	7	10	.700	0	1	.000	3	4	.750	1	2	3	4.3	3	0	3	7	0	0	17	12.5
UCF	12/20/11	*	18	5	6	.833	0	0	.000	1	1	1.000	3	3	6	4.4	0	0	3	3	0	3	11	12.3
LONGWOOD	12/28/11	*	21	4	8	.500	0	1	.000	0	0	.000	2	4	6	4.5	0	0	1	0	0	2	8	12.0
at Mercer	12/30/11		17	3	5	.600	0	_1_	.000	5	7	.714	0	_1_	1	4.3	3	0	0	1	0	3	11	11.9
at Seton Hall	01/04/12	*	26	6	7	.857	1	1	1.000	1	1	1.000	0	2	2	4.1	2	0	3	4	0	1	14	12.1
CONNECTICUT	01/07/12		35	4	12	.333	0	2	.000	2	3	.667	2	10	12	4.6	2	0	4	3	1	3	10	11.9
at Georgetown	01/10/12	*	36	5	11	.455	0	0	.000	6	6	1.000	0	7	7	4.8	2	0	2	4	0	0	16	12.2
at Cincinnati	01/14/12	*	18	3	6	.500	0	0	.000	1	1	1.000	0	1	1	4.6	3	0	2	2	0	1	7	11.9
PITTSBURGH	01/17/12	*	15	5	7	.714	1	_1_	1.000	0	0	.000	1	1	2	4.4	0	0	0	0	0	1	11	11.8
VILLANOVA	01/21/12	*	21	1	7	.143	0	0	.000	6	6	1.000	4	2	6	4.5	4	0	2	0	0	1	8	11.7
TENNESSEE	01/23/12	*	38	7_	12	.583	0	0	.000	3	3	1.000	0	6	6	4.6	0	0	5	_1_	0	1_	17	11.9
at St. John's	01/28/12	*	33	2	9	.222	1	11	1.000	3	4	.750	3	8	11	4.9	1	0	2	1	0	1_	8	11.7
at Rutgers	01/31/12	*	33	3	6	.500	1	2	.500	6	6	1.000	4	6	10	5.1	1	0	4	1	0	2	13	11.8
DEPAUL	02/05/12	*	29	3	10	.300	0	2	.000	1	2	.500	0	4	4	5.0	2	0	1_	2	0	2	7	11.6
TOTAL		22	633	107	212	.505	9	29	.310	55	64	.859	37	84	121	5.0	47	0	50	45	2	34	278	11.6



TOTAL

10 0 102 10.2 10 19

.526 0 0

34

Markisha Wright

MARR•KEE•SHUH WRIGHT 6-2 • Freshman • Forward Des Moines, Iowa • Des Moines East Nickname: Kish Major: First Year of Studies

2011-12 Honors: BIG EAST Freshman of the Week (Jan. 2)

As a Freshman (2011-12): Debuted with 12 points (5-10 FG) and seven rebounds against Akron • first career double-double came against Indiana State with 14 points (6-9 FG) and game-high 11 rebounds while adding two blocks • snared game-high eight rebounds in Junkanoo Jam win over USC • sank 5-6 FT against Penn • blocked two shots during a home rout of Marquette • scored eight points and pulled down four rebounds vs. Longwood • scored a career-high (and game-best) 24 points on 10-of-12 shooting and collected four rebounds in 20 minutes of action at Mercer • named BIG EAST Freshman of the Week (Jan. 2) after averaging 16.0 points and 4.0 rebounds with a .542 FG% in two games that week • went 5-for-6 at the FT line during a road win over Seton Hall • six points and seven rebounds at Cincinnati • tallied 11 points and season highs of three steals and two assists in win over Pittsburgh.

	Career Highs
Ī	Points
F	Rebounds
4	Assists
F	Field Goals
F	Field Goal Attempts12 (twice) last at Mercer (12/30/11)
3	B-Point Field Goals
3	3-Point Field Goal Attempts
F	Free Throws 5 (twice) last at Seton Hall (1/4/12)
F	Free Throw Attempts
5	Steals
E	Blocked Shots2 (twice) vs. Marquette (12/7/11)
N	Minutes Played29 vs. Indiana State (11/13/11)
	Tidbits
2 2 5	Double-doubles 1 Double-figure scoring games 4 20-point games 1 Double-figure rebound games 1 5-block games - 5-steal games -

Wright's	Caree	r Sta	tistic	s (all	gam	es)																			
Year	GP	GS	Min	Avg	FG	FGA	Pct	FG	FGA	Pct	FT	FTA	Pct	Off	Def	Tot	Avg	PF	FO	Ast	то	Blk	Stl	Pts	Avg
2011-12	24	0	306	12.8	38	80	.475	0	0	.000	36	53	.679	28	43	71	3.0	24	0	11	18	7	9	112	4.7
TOTAL	24	0	306	12.8	38	80	.475	0	0	.000	36	53	.679	28	43	71	3.0	24	0	11	18	7	9	112	4.7
Wright's	Caree	r Sta	tistic	s (BI	G EA	ST ga	mes)																		
Year	GP	GS	Min	Avg	FG	FGA	Pct	FG	FGA	Pct	FT	FTA	Pct	Off	Def	Tot	Avg	PF	FO	Ast	то	Blk	Stl	Pts	Avg
2011-12	10	0	102	10.2	10	19	.526	0	0	.000	12	14	.857	8	17	25	2.5	3	0	5	7	2	6	32	3.2

.857

.000 12 14

17 25 2.5

Wright's 2011-	12 Game	-by-	Game	e Re	sults																			
Opponent	Date	GS	Min	FG	FGA	Pct	3FG	FGA	Pct	FT	FTA	Pct	Off	Def	Tot	Avg	PF	FO	Α	то	Blk	Stl	Pts	Avg
AKRON	11/11/11		19	5	10	.500	0	0	.000	2	2	1.000	5	2	7	7.0	2	0	2	0	0	1_	12	12.0
INDIANA STATE	11/13/11		29	6	9	.667	0	0	.000	2	7	.286	4	7	11	9.0	1	0	2	2	2	0	14	13.0
HARTFORD	11/17/11		22	_1_	6	.167	0	0	.000	4	6	.667	_1_	_1_	2	6.7	1_	0	0	0	1_	0	6	10.7
at Baylor	11/20/11		13	1_	1	1.000	0	0	.000	2	2	1.000	0	0	0	5.0	2	0	1	0	1_	1_	4	9.0
vs USC	11/25/11		15	0	0	.000	0	0	.000	1_	4	.250	3	5	8	5.6	2	0	0	3	0	0	1_	7.4
vs Duke	11/26/11		12	0	2	.000	0	0	.000	0	_1_	.000	_1_	_1_	2	5.0	2	0	0	_1_	0	0	0	6.2
PENN	12/02/11		15	1_	3	.333	0	0	.000	5	6	.833	1_	1_	2	4.6	2	0	0	0	0	0	7	6.3
at Creighton	12/04/11		16	1_	2	.500	0	0	.000	2	2	1.000	0	4	4	4.5	4	0	0	2	0	0	4	6.0
MARQUETTE	12/07/11		17	1	3	.333	0	0	.000	4	4	1.000	1_	2	3	4.3	0	0	2	0	2	1_	6	6.0
at Purdue	12/10/11		4	0	1	.000	0	0	.000	0	0	.000	0	0	0	3.9	0	0	0	1	0	0	0	5.4
KENTUCKY	12/18/11		0	0	0	.000	0	0	.000	0	0	.000	0	0	0	3.5	0	0	0	0	0	0	0	4.9
UCF	12/20/11		15	0	3	.000	0	0	.000	0	0	.000	1	0	1	3.3	2	0	0	_1_	1_	0	0	4.5
LONGWOOD	12/28/11		14	3	12	.250	0	0	.000	2	4	.500	4	0	4	3.4	0	0	0	0	0	0	8	4.8
at Mercer	12/30/11		20	10	12	.833	0	0	.000	4	5	.800	0	4	4	3.4	2	0	1	0	0	1_	24	6.1
at Seton Hall	01/04/12		11	0	3	.000	0	0	.000	5	6	.833	_1_	_1_	2	3.3	_1_	00	_1_	3	0	0	5	6.1
CONNECTICUT	01/07/12		9	0	0	.000	0	0	.000	0	0	.000	0	3	3	3.3	0	0	0	_1_	0	0	0	5.7
at Georgetown	01/10/12		1_	0	0	.000	0	0	.000	0	0	.000	0	0	0	3.1	0	0	0	0	0	0	0	5.4
at Cincinnati	01/14/12		14	2	3	.667	0	0	.000	2	2	1.000	3	4	7	3.3	0	0	0	0	0	_1_	6	5.4
PITTSBURGH	01/17/12		21	5	7	.714	0	0	.000	1	1_	1.000	1_	3	4	3.4	1	0	2	1_	0	3	11	5.7
VILLANOVA	01/21/12		11	_1_	1_	1.000	0	0	.000	0	_1_	.000	_1_	_1_	2	3.3	0	0	0	_1_	0	0	2	5.5
TENNESSEE	01/23/12		10	0	0	.000	0	0	.000	0	0	.000	0	_1_	1	3.2	1	0	0	_1_	0	0	0	5.2
at St. John's	01/28/12		1_	0	0	.000	0	0	.000	0	0	.000	0	0	0	3.0	0	0	0	0	0	0	0	5.0
at Rutgers	01/31/12		7	0	0	.000	0	0	.000	0	0	.000	0	3	3	3.0	0	0	0	0	0	0	0	4.8
DEPAUL	02/05/12		10	1_	2	.500	0	0	.000	0	0	.000	1_	0	1	3.0	1	0	0	1_	0	1_	2	4.7
TOTAL		0	306	38	80	.475	0	0	.000	36	53	.679	28	43	71	3.0	24	0	11	18	7	9	112	4.7



Ariel Braker

ARIEL BREAK•ERR

6-1 • Sophomore • Forward Grosse Pointe Woods, Mich. Grosse Pointe North Nickname: Earl Major: Undeclared

Career Highs

As a Sophomore (2011-12): Finished with three points, five rebounds and two blocks against Indiana State • scored four points with four rebounds vs. Hartford • tossed in season-high six points in BIG EAST opener vs. Marquette • tied career high with four steals and four free throws made while grabbing seven rebounds in win over UCF • matched a career-high with three blocks and set a personal-best with nine rebounds vs. Longwood • had four points and eight rebounds at Mercer • scored seven points in seven minutes at Cincinnati • collected five points against Pittsburgh • went 4-for-4 from the charity stripe and matched a career-best with 10 points to help the Irish down visiting Villanova.

Points	
Reboundsvs. Longwood (12/28/1	
Assists2 (four time last at Mercer (12/30/1	
Field Goals4 (twice last at Valparaiso (12/20/1	
Field Goal Attemptsvs. IUPUI (11/26/1	
Three-Point Field Goals	
Three-Point Field Goal Attempts	
Free Throws4 (three time last vs. Villanova (1/21/1	
Free Throw Attemptsvs. Southeast Missouri (1/2/1	
Steals	
Blocked Shots3 (twice last vs. Longwood (12/28/1	,
Minutes Played17 (twice last vs. Indiana State (11/13/1	
Tidbits	
Double-doubles	2

Braker's	Caree	r Sta	itistic	s (all	gam	es)																			
Year	GP	GS	Min	Avg	FG	FGA	Pct	FG	FGA	Pct	FT	FTA	Pct	Off	Def	Tot	Avg	PF	FO	Ast	то	Blk	Stl	Pts	Avg
2010-11	26	0	149	5.7	12	34	.353	0	0	.000	17	36	.472	25	31	56	2.2	17	0	7	9	14	13	41	1.6
2011-12	21	0	180	8.6	14	31	.452	0	0	.000	34	44	.773	28	30	58	2.8	17	0	7	21	9	10	62	3.0
TOTAL	47	0	329	7.0	26	65	.400	0	0	.000	51	80	.638	53	61	114	2.4	34	0	14	30	23	23	103	2.2
Braker's	Caree	r Sta	itistic	s (BI	G EA	ST ga	mes)																		
Year	GP	GS	Min	Avg	FG	FGA	Pct	FG	FGA	Pct	FT	FTA	Pct	Off	Def	Tot	Avg	PF	FO	Ast	TO	Blk	Stl	Pts	Avg
2010-11	14	0	63	4.5	0	7	.000	0	0	.000	5	13	.385	8	12	20	1.4	12	0	2	4	3	5	5	0.4
2011-12	8	0	60	7.5	10	14	.714	0	0	.000	12	16	.750	8	8	16	2.0	12	0	2	9	3	2	32	4.0
TOTAL	22	Λ	122	56	10	21	476	0	0	000	17	20	586	16	20	36	16	2/	0	1	12	6	7	37	17

Opponent	Date	GS	Min	FG	FGA	Pct	3FG	FGA	Pct	FT	FTA	Pct	Off	Def	Tot	Ava	PF	FO	Α	то	Blk	Stl	Pts	Avg
AKRON	11/11/11	40	6	1	3	.333	<u> </u>	0	.000	0	0	.000	1	1	2	2.0	<u> </u>	<u></u>	0	1	0	2	2	2.0
INDIANA STATE	11/13/11		17	0	0	.000	0	0	.000	3	4	.750	2	3	5	3.5	0	0	0	1	2	0	3	2.5
HARTFORD	11/17/11		10	1	2	.500	0	0	.000	2	4	.500	1	3	4	3.7	1	0	2	0	0	0	4	3.0
vs USC	11/25/11		5	0	1	.000	0	0	.000	2	2	1.000	1	1	2	3.3	1	0	0	0	0	0	2	2.8
vs Duke	11/26/11		1	0	0	.000	0	0	.000	0	0	.000	0	0	0	2.6	0	0	0	0	0	0	0	2.2
PENN	12/02/11		10	0	3	.000	0	0	.000	3	4	.750	2	0	2	2.5	0	0	0	0	1	1	3	2.3
at Creighton	12/04/11		8	1	2	.500	0	0	.000	2	2	1.000	1	1	2	2.4	0	0	0	2	0	0	4	2.6
MARQUETTE	12/07/11		12	2	2	1.000	0	0	.000	2	4	.500	1	2	3	2.5	4	0	1	2	1	0	6	3.0
at Purdue	12/10/11		4	0	0	.000	0	0	.000	0	0	.000	0	0	0	2.2	0	0	0	0	0	0	0	2.7
KENTUCKY	12/18/11		0	0	0	.000	0	0	.000	0	0	.000	0	0	0	2.0	0	0	0	0	0	0	0	2.4
UCF	12/20/11		20	0	1	.000	0	0	.000	4	6	.667	4	3	7	2.5	1_	0	1_	4	0	4	4	2.5
LONGWOOD	12/28/11		16	1	3	.333	0	0	.000	2	2	1.000	4	5	9	3.0	0	0	0	1	3	0	4	2.7
at Mercer	12/30/11		18	0	1	.000	0	0	.000	4	4	1.000	3	5	8	3.4	1_	0	2	2	0	1_	4	2.8
at Seton Hall	01/04/12		9	1	1	1.000	0	0	.000	2	3	.667	0	2	2	3.3	2	0	0	1	0	0	4	2.9
at Cincinnati	01/14/12		7	2	3	.667	0	0	.000	3	4	.750	2	0	2	3.2	1	0	0	1	0	0	7	3.1
PITTSBURGH	01/17/12		12	2	4	.500	0	0	.000	1	1	1.000	1	1	2	3.1	1	0	1	0	0	1	5	3.3
VILLANOVA	01/21/12		11	3	4	.750	0	0	.000	4	4	1.000	3	2	5	3.2	2	0	0	2	2	1	10	3.6
TENNESSEE	01/23/12		5	0	1	.000	0	0	.000	0	0	.000	1	0	1	3.1	0	0	0	1	0	0	0	3.4
at St. John's	01/28/12		3	0	0	.000	0	0	.000	0	0	.000	0	0	0	2.9	1	0	0	0	0	0	0	3.3
DEPAUL	02/05/12		3	0	0	.000	0	0	.000	0	0	.000	1	0	1	2.8	1	0	0	1	0	0	0	3.0
TOTAL		0	180	14	31	.452	0	0	.000	34	44	.773	28	30	58	2.8	17	0	7	21	9	10	62	3.0



Head Coach Muffet McGraw

25th season at Notre Dame 579-212 (.732) 30th season overall 667-253 (.725) Saint Joseph's (Pa.) '77

"If we searched for an entire year, I don't think we would find anyone better suited for our program."

With those words, former Notre Dame athletics director **Gene Corrigan** announced the hiring of **Muffet McGraw** as the third head coach of the Fighting Irish women's basketball program on May 18, 1987. Corrigan may not have realized it at the time, but he also ushered in an era of unparalleled success in women's basketball at Notre Dame, brought to life on the shoulders of a 5-foot-6 dynamo who accepts nothing less than the very best from herself, her players and her program.

Ask anyone familiar with women's basketball about McGraw and her Notre Dame program and inevitably, you'll hear the same two words — consistency and excellence. And it's no wonder, when you consider what McGraw and the Fighting Irish have achieved in the past quarter-century:

- The 2001 NCAA Championship, defeating Purdue in the title game, 68-66.
 McGraw is one of only eight active Division I coaches to guide her team to a national title.
- Two trips in the NCAA Division I national championship game, adding a berth in
 the 2011 final against Texas A&M. McGraw is one of just seven active Division
 I coaches (and 11 all-time) with multiple appearances in the NCAA national
 championship game and one of only four active Division I coaches with
 multiple title-game berths AND a national championship to her credit.
- Three trips to the NCAA Women's Final Four (1997, 2001 and 2011). McGraw
 is one of just nine active Division I coaches to lead her team to three Women's
 Final Four appearances.
- Nine NCAA Sweet 16 trips, all in the past 15 seasons (1997-2011). The Fighting Irish are one of only eight programs in the nation that can make that claim.
- Ranks ninth among active NCAA Division I coaches with 667 career wins (reaching the 600-win milestone on Jan. 19, 2010, at Louisville in her 839th game, at the time tying for 10th-fastest to 600 wins in Division I history) and 18th among active Division I coaches with a .725 all-time winning percentage.
- 22 seasons with 20-or-more victories, including 18 in the past 19 years (1993-2012). Notre Dame also has posted eight 25-win seasons and three 30-win campaigns in the past 15 years (1997-2011).
- 18 NCAA tournament appearances, including a current string of 16 consecutive NCAA tournament berths (the sixth-longest active run of consecutive appearances and 10th-longest streak at any time in NCAA tournament history).
 During this current streak (1996-2011), Notre Dame has won at least one NCAA postseason game 14 times.
- 82 wins over ranked opponents, including 70 in the past 14 seasons alone (1998-2012). In addition, 27 of those wins have come against top-10 opponents, including six against top-five teams and three against No. 1-ranked squads.
- 230 appearances in the Associated Press Top 25 poll (including an active school-record streak of 91 consecutive weeks in the AP poll). McGraw is 11th among active Division I coaches and 20th all-time in terms of AP poll appearances (through the Feb. 6, 2012 poll). Notre Dame also has spent 117 weeks ranked among the top 10 teams in the nation, all in the past 14 seasons (1907 2012).
- 13 top-four finishes in the BIG EAST Conference during Notre Dame's first 16 years in that league (1995-96 through 2010-11). The Fighting Irish also won a share of the 2001 BIG EAST regular-season title.
- 15 consecutive top-20 recruiting classes, dating back to the incoming class of 1997 (and including the incoming class of 2011, ranked as high as No. 9 in the nation). Notre Dame is one of just three programs in the nation that owns an active streak of that length.
- Tied for second on the all-time wins list (regardless of sport) in the 125-year history of Fighting Irish athletics, trailing only former men's/women's fencing coach **Michael DeCicco** (774-80 combined record from 1962-95) and knotted with the late men's tennis/wrestling coach **Tom Fallon** (579-268-4 combined from 1957-87)
- Far and away the winningest basketball coach (men's or women's) in school history, with noted men's skipper **Digger Phelps** second on that list (393 wins).
- A perfect 100-percent graduation rate for all players entering the program since 1987 who have completed their athletic and academic eligibility at Notre Dame (a spotless 64-for-64 success rate, including two 2011-12 fifth-year players who earned their diplomas in May 2011). The Fighting Irish have posted a perfect 100-percent NCAA Graduation Success Rate (GSR) score in each of the past five years, and they are one of only four programs in the country to record a perfect GSR and play for the national title in the same season.

Add it all up and you have the framework for a Hall of Fame career. And, on June 11, 2011, that's exactly what McGraw became, as she officially was the first Notre Dame representative to be inducted into the Women's Basketball Hall of Fame, an accomplishment now immortalized with a banner hanging in Purcell Pavilion.

Still, with all of those accomplishments in hand, McGraw has shown no signs of slowing down any time soon. In July 2008, the veteran head coach signed a contract extension that will keep her patrolling the Irish sidelines through the 2014-15 campaign.

"For nearly 25 years, Muffet has led our program with integrity and passion, and, of course, to much success," said **Rev. John I. Jenkins, C.S.C.**, Notre Dame's president. "As we look forward to many more years together, I am confident that the excellence she has achieved on and off the court will continue."

Under McGraw's guidance, the past 17 seasons (1995-96 to 2011-12) have been the most successful in Notre Dame's history. Since joining the BIG EAST prior to that '95-96 season, the Fighting Irish have compiled an impressive 420-132 (.761) record, including a sparkling 211-63 (.770) regular-season mark in conference play, the second-best winning percentage in BIG EAST history. Notre Dame also has averaged nearly 25 victories per year during that span, with three 30-win seasons and eight 25-win campaigns to its credit. The Fighting Irish have won at least one NCAA Tournament game 14 times in the past 16 years, advancing to the Sweet 16 nine times (1997, 1998, 2000, 2001, 2003, 2004, 2008, 2010, 2011), the Final Four three times (1997, 2001 and 2011), the NCAA national championship twice (2001 and 2011) and winning the 2001 NCAA title.

Success for McGraw also has meant coaching great players. During her illustrious career, the Notre Dame skipper has coached 13 All-Americans, including 2001 consensus National Player of the Year Ruth Riley, and three Fighting Irish players who have returned in 2011-12 — guards Skylar Diggins and Natalie Novosel, and forward Devereaux Peters. McGraw also has worked with seven players who have been selected for USA Basketball National Teams, with those players going on to win a total of 12 medals (highlighted by Riley's gold with the '04 U.S. Olympic Team). In addition, McGraw has coached 24 players who have earned all-conference recognition a total of 51 times, including 18 first-team picks who have been chosen a total of 30 times, and has helped shape several other national award winners, namely two Frances Pomeroy Naismith award recipients (Niele Ivey in 2001, Megan Duffy in 2006) and 2002 United States Basketball Writers Association (USBWA) National Freshman of the Year Jacqueline Batteast.

Another sign of McGraw's success has been her ability to prepare her players for the next level. No less than 22 Notre Dame cagers have gone on to play professionally (domestically or overseas), including nine who either have been drafted or signed as free agents with WNBA teams. The past 11 seasons have seen the greatest influx of Fighting Irish talent into the WNBA, with seven Notre Dame players having been selected in the league's annual draft since 2001. Four of those players — Riley, Ivey, **Kelley Siemon** and **Ericka Haney** — were starters on the '01 NCAA championship team, and five of the recent Fighting Irish WNBA draftees (Riley, Ivey, Batteast, Duffy and **Charel Allen**) earned All-America status during their careers at Notre Dame.

Dedicated to helping grow and further the sport in any way possible, McGraw has groomed 13 of her former players and/or assistant coaches who currently are serving on basketball staffs at either the high school or college level. Of those 13 proteges, five presently are Division I head coaches — 1988 Notre Dame graduate Sandy Botham (Wisconsin-Milwaukee), 1997 Notre Dame graduate and the school's all-time leading scorer Beth (Morgan) Cunningham (Virginia Commonwealth), Bill Fennelly (Iowa State), Kevin McGuff (Washington) and 1991 Notre Dame graduate Coquese Washington (Penn State). McGuff and Washington (along with current Fighting Irish associate coach Carol Owens) comprised McGraw's assistant coaching staff on Notre Dame's 2001 NCAA national championship squad, while McGuff and Owens also were on staff for the Fighting Irish during their run to the 1997 NCAA Women's Final Four.

A native of West Chester, Pa., McGraw earned her bachelor's degree in sociology from Saint Joseph's University (Pa.) in 1977. Following graduation, she coached for two seasons at Archbishop Carroll High School (50-3 record) in the Philadelphia suburb of Radnor, and two more at her alma mater as an assistant coach under **Jim Foster** (now the head coach at Ohio State). In 1982, McGraw was named head coach at Lehigh University, her teams finishing 88-41 (.683) during her five-year tenure.

McGraw and her husband, **Matt**, celebrated their 34th wedding anniversary in 2011 and make their home in Granger, Ind. They are the proud parents of 21-year-old son **Murphy**, who now is in his senior year at Indiana University.