

Raskeii

2001NCNA Champions > 1997NOM Final Four 7NOM Sweet 16 Berths • 16 NOM Tourney Appearances

2009-10 ND Women's Basketball: Game 22

#3/3 Notre Dame Fighting Irish (20-1 / 7-1 BIG EAST) vs. Pittsburgh Panthers (12-9 / 1-7 BIG EAST)

♦DΔTF February 6, 2010 **♦TIME**: 2:00 p.m. ET ♦AT: Notre Dame, Ind.

Purcell Pavilion (9.149)

♦SERIES: ND leads 17-3 ◆1ST MTG: ND 90-51 (2/7/96) ◆LAST MTG: PITT 82-70 (2/3/09) ♦WEBCAST: UND.com (live) ◆RADIO: Pulse FM (96.9/92.1) UND.com

Bob Nagle, p-b-p **♦LIVE STATS**: UND.com

♦TWITTER: @ndwbbsid **♦TICKETS**: (574) 631-7356



Storylines

- ♦ Since the Irish clinched a share of the 2001 BIG EAST title with a win at Pittsburgh, eight of the past 10 games against the Panthers have been decided by 12 points or fewer.
- Notre Dame is set to join Connecticut as the only BIG EAST programs to have three active players with 500 career rebounds (Irish senior center Erica Williamson is at 498).

fter a grueling two-game road swing that tested its mental and physical endurance, No. 3 Notre Dame opens the second half of the BIG EAST Conference season on Saturday with a 2 p.m. (ET) matinee against Pittsburgh at Purcell Pavilion. The game, which is approaching sellout status, will be webcast live and free of charge on the official Irish athletics web site, www.UND.com.

Notre Dame (20-1, 7-1) reached the 20-win mark for the 16th time in 17 years on Monday with a 75-63 victory at Rutgers. The Irish used a 10-0 run midway through the first half to take the lead for good, then fashioned a 12-3 gameclinching spurt in the final five minutes after the Scarlet Knights closed within two points.

Five Notre Dame players scored in double figures to spark the victory, led by freshman guard Skylar Diggins (14 points) and junior forward Becca Bruszewski (13 points).

Rankings

- Notre Dame is No. 3 in the latest Associated Press and ESPN/USA Today polls.
- Pittsburgh is not ranked.

Web Sites

◆ Notre Dame: www.UND.com ◆ Pittsburgh: www.pittsburghpanthers.com ◆ BIG EAST: www.bigeast.org

Setting The Standard

Under the guidance of 23rd-year head coach Muffet McGraw, Notre Dame has evolved into one of the country's leading women's basketball powers. The Irish have appeared in 16 NCAA Tournaments (including a current streak of 14 in a row) and advanced to the NCAA Sweet 16 seven times in the past 12 years. Notre Dame also has reached the NCAA Women's Final Four twice, winning college basketball's ultimate prize with the 2001 national championship.

In its history, Notre Dame has developed nine All-Americans, 10 WNBA players (including seven draft picks in the past nine years) and four USA Basketball veterans (eight medals won). Now in their 33rd season in 2008-09, the Irish own an all-time record of 680-297 (.696).

Notre Dame Head Coach Muffet McGraw

Saint Joseph's '77

- ◆ 23rd season at Notre Dame
 - 516-198 (.723) at Notre Dame.
 - 604-239 (.716) in 28th season overall.
- ◆ 2001 consensus National Coach of the Year
- ◆ Four-time Naismith Coach of the Year finalist ◆ Four-time conference Coach of the Year
 - BIG EAST (2001)
 - Midwestern Collegiate/Horizon League (1991)
 - North Star (1988)
 - East Coast (@ Lehigh 1983)
- ◆ 2009 WBCA Carol Eckman Award recipient

2009-10 Schedule

20-1 / 7-1 BIG EAST

	I / I-I DIU LAJI	
N3	(4) Indianapolis (exhibition)	W, 97-53
N15	(4/7) Arkansas-Pine Bluff	W, 102-57
N19	(5/6) @ Michigan State (21/21)BTN	W, 68-67
N22	(5/6) Iona	W, 80-45
N26	(5/6) vs. San Diego St. (23/24)1-FCS B	W, 84-79
N27	(5/6) vs. South Carolina1-FCS B	W, 78-55
N28	(5/6) vs. Oklahoma (20/17)1-FCS B	W, 81-71
D2	(5/6) Eastern Michigan	W, 69-59
D8	(3/4) IPFW	W, 96-60
D12	(3/4) Valparaiso	W, 88-47
D20	(4/4) Charlotte	W, 90-31
D29	(3/3) @ Central Florida ^{CBS C}	W, 85-52
D31	(3/3) Vanderbilt (18/16) ^{CBS C}	W, 74-69
J4	(3/3) @ Purdue ^{ESPN2}	W, 79-75
J9	(3/3) • Villanova ^{BETV}	W, 81-46
J12	(3/3) • South Florida	W, 81-64
J16	(3/3) • @ Connecticut (1/1)ESPN	L, 46-70
J19	(4/5) • @ Louisville ^{CBS C}	W, 78-60
J24	(4/5) • West Virginia (16/11) ^{ESPNU}	W, 74-66
J27	(3/3) • Providence	W, 84-59
J30	(3/3) • @ Syracuse	W, 74-73
F1	(3/3) • @ Rutgers ^{ESPN2}	W, 75-63
F6	Pittsburgh	2:00 E1
F9	@ Cincinnati	7:00 ET
F14	DePaul ^{ESPN2}	3:00 ET
F16	• @ St. John's	7:00 E1
F20	@ Georgetown	3:00 ET
F23	Marquette	7:00 E1
F27	@ Seton Hall	2:00 ET
M1	Connecticut ^{ESPN2}	7:00 E1
M5	BIG EAST 1st Round ²	TBA
M6	BIG EAST 2nd Round ^{2-BETV}	TBA
M7	BIG EAST Quarterfinal ^{2-ESPNU}	TBA
M8	BIG EAST Semifinal ^{2-ESPNU}	TBA
M9	BIG EAST Final ^{2-ESPN}	7:00 E1
1404	NCAA 1st Round ^{3-ESPN/ESPN2}	TBA
M21	NIO A A O . I D IS ESPN/ESPNS	TBA
M23	NCAA 2nd Round	107
M23	NCAA 2nd Round ^{3-ESPN/ESPN2} NCAA Regional Semifinal ^{3-ESPN}	
	NCAA Regional Semifinal ^{3-ESPN}	TBA
M23 M27 M28	NCAA Regional Semifinal ^{3-ESPN} NCAA Regional Semifinal ^{3-ESPN}	TBA TBA
M23 M27 M28 M29	NCAA Regional Semifinal ^{3-ESPN} NCAA Regional Semifinal ^{3-ESPN} NCAA Regional Final ^{3-ESPN}	TBA TBA TBA
M23 M27 M28	NCAA Regional Semifinal ^{3-ESPN} NCAA Regional Semifinal ^{3-ESPN}	TBA TBA

(x) = numbers before opponent name indicate ND rank in AP/ ESPN-USA Today polls; numbers after are opponent rank

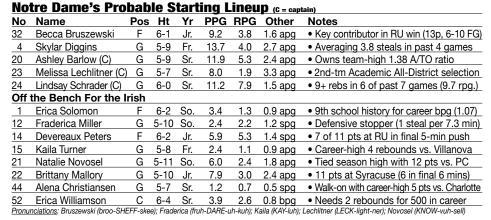
- = BIG EAST Conference game
- Bio EAST Confinentice gaine
 Paradise Jam (St. Thomas, U.S. Virgin Islands)
 BIG EAST Championship (Hartford, Conn.)
 NCAA Championship (1st/2nd rounds at Purcell Pavilion; Regionals at Dayton, Ohio; Kansas City, Mo.; Memphis, Tenn.: Sacramento, Calif.)
- 4 = NCAA Women's Final Four (San Antonio, Texas)

CBS C = Game televised live on CBS College Sports BETV = Game to be televised live on BIG EAST TV package BTN = Game televised live on Big Ten Network FCS B = Game webcast live on Fox College Sports Broadband

NOTE: All regular-season home games not scheduled for commercial TV (except Nov. 15 vs. Arkansas-Pine Bluff) will be webcast live on UND.com.

All games will air live on radio on South Bend's Pulse FM (96.9/92.1) and worldwide on the Internet at UND.com.

All times Eastern and subject to change





ring

the

Quick Hitters

- The Irish have appeared in the top five of the AP poll all 13 weeks this season (through Feb. 1), marking the second-longest string of consecutive AP Top 5 rankings in program history behind only the final 17 weeks in 2000-01.
- Notre Dame's 15-game winning streak earlier this season tied for the third-longest in school history, and longest since a school-record 23-game run from Nov. 17, 2000-Feb. 14, 2001.
- At 15-0, the Irish posted the second-best start in program history, topped only by a 23-0 debut in 2000-01 (the season in which Notre Dame won its first NCAA title).
- Notre Dame has defeated five ranked opponents (Michigan State, San Diego State, Oklahoma, Vanderbilt, West Virginia) in six tries this season, including three wins away from home.
- The Irish won the 2009 Paradise Jam Island Division title (their first regular-season tourney crown since the 2005 Duel in the Desert in Las Vegas), with freshman guard Skylar Diggins capturing MVP honors and senior guard/tri-captain Melissa Lechlitner making the all-tournament team.
- Seven different players have led the Irish in scoring, rebounding and assists this season. In addition, 11 of the 13 players on the Notre Dame roster have scored in double figures at least once this year.
- In Friday's NCAA statistical rankings, Notre Dame appears among the top 30 in eight categories, including top-10 rankings in six areas - steals (3rd, 13.8 spg.), won-loss

percentage (3rd at .952), turnover margin (4th at +7.52), assists (5th at 18.1 apg.), scoring offense (7th at 79.4 ppg.) and scoring margin (8th at +19.0 ppg.).

- Conversely, Notre Dame has only one player ranking among the top 100 in any NCAA statistical category — freshman guard **Skylar** Diggins ranks 78th in the land in steals (2.4 per game).
- Notre Dame is forcing 24.9 turnovers per game this season, including 27.6 at home. The Irish also have caused at least 20 takeaways in 18 of 21 games to date, with no fewer than 25 opponent turnovers in seven of 11 home games this year.
- Notre Dame is averaging 8,505 fans per game this year, unofficially ranking fifth in the nation and showing a 18.7-percent increase from last year (7,168). The Irish also are the only school from the top 25 of the final 2008-09 NCAA attendance rankings to see an increase in attendance this year.

Other Notre Dame Notables

Notre Dame is among the nation's winningest programs during the past 14 seasons (1996-97 to present), ranking seventh with 334 victories.

Connecticut 430 Tennessee 390 352 Louisiana Tech 342 Old Dominion 341 Purdue **♦334** NOTRE DAME

Winningest Teams

(1996-97 to present)

NOTE: through games of Feb. 4.

Duke

Notre Dame has ranked among the

> top 20 in the nation in attendance each of the past nine seasons. Last year, the program finished ninth in the country for the second year in a row with an average of 7,168 fans for its 13 home games (the second-highest single-season attendance average in school history). The Irish also have drawn 5,000-or-more fans to 135 of their last 137 home games, including eight Purcell Pavilion sellouts (most recently on Jan. 24, 2010 vs. West Virginia).

The Irish have become a regular fixture in the WNBA Draft in recent years, as seven Notre Dame players have been selected in the past nine seasons. Charel Allen was the most recent Irish player to be chosen, going to the Sacramento Monarchs in the third round (43rd overall pick) of the 2008 WNBA Draft. Ruth Riley (San Antonio) was active in the league during the '09 season, helping the Silver Stars return to the playoffs for the third consecutive season. Three of Notre Dame's eight WNBA alums have won a total of four league championships - Riley won a pair of crowns with the Detroit Shock (2003 Finals MVP, 2006), Coquese Washington toiled for the 2000 Houston Comets, while Jacqueline Batteast was Riley's teammate on the '06 title-winning squad in Detroit.

For the fourth year in a row, the Irish posted a perfect 100-percent Graduation Success Rate (GSR), according to figures released by the NCAA in October 2009. What's more, since Muffet McGraw became the Irish head coach in 1987, every Notre Dame women's basketball player that has com-

Notre Dame Sports Information

C112 Joyce Center, Second Floor Notre Dame, IN 46556 phone (574) 631-7516 // fax (574) 631-7941 Chris Masters, Asst. Sports Information Director (WBB) masters.5@nd.edu // cell (574) 532-4166

Media Services

The official Notre Dame athletics web site contains schedules, rosters, updated statistics and some historical information from previous seasons. High-resolution color headshots and action photos of Notre Dame players, coaches and staff are available upon request.

Official Notre Dame athletics web site:

http://www.UND.com

In-Season Interview Policy

All requests for Notre Dame player, coach or staff interviews must be made through Chris Masters and 24 hours' notice is appreciated. Please be aware that student-athletes' academic obligations always take precedence before any interview requests.

Media members also may speak to Irish team personnel before or after practice sessions. While most practices are open to the media, some may be closed at the coaching staff's discretion - contact Chris Masters for the latest practice schedule and availability.

On game days, no interviews will be granted with any Notre Dame player or coach prior to competition.

Credentials / Parking

Season credentials will be issued to all media covering the Irish on a regular basis. Please note - any Notre Dame men's basketball season credential also offers access to all Irish women's basketball games.

For single-game credentials, contact Chris Masters no later than 24 hours before tipoff. Credential requests may be submitted via phone, fax or e-mail. Passes will be left at the media will call entrance (Gate 1) of Purcell Pavilion.

Parking is free for all Irish women's basketball games in the large lot south of Purcell Pavilion. Due to construction in the vicinity of the arena, there are no designated parking lots or specific parking passes for media members.

Credentials remain the property of the University of Notre Dame and may be revoked at any time.

Game Notes

Notre Dame's game notes package is completed and made available on-line through the official Irish athletics web site during the season, usually at least one day prior to tipoff. Notre Dame's game notes are in Adobe PDF format and will be distributed via electronic means only (e-mail or web). Fax distribution is by request only.

Please contact Chris Masters if you wish to be added to the e-mail distribution list for Notre Dame's regular women's basketball releases.

Gameday Services

Gameday packages containing game notes, programs and other information will be available prior to all home contests. A pre-game meal also will be served in the Monogram Room media area (exit through stands above Gate 8 to right of press row, entrance on right after exiting outer concourse doors) beginning 75 minutes before tipoff.

A bank of statistics monitors is located on press row for the media's convenience. Final statistics books include an official NCAA box score and play-by-play. Telephone, copier and fax services are available on a first-come, firstserved basis. Purcell Pavilion also offers wireless Internet capability - check with Chris Masters for access.

Post-Game Interviews

Following each Notre Dame home game, Irish head coach Muffet McGraw and selected players, as well as the visiting head coach and selected players, will be available to speak with the media. Post-game press conferences are held in the Hammes Auditorium, located between Gates 1 & 2 on the first floor of Purcell Pavilion (exit court via Gate 1 ramp on opposite end of court from press row, go straight and turn right at the Notre Dame women's basketball office: auditorium entrance will be on your left).

Media members should submit player requests for post-game interviews to Chris Masters at the final media timeout of the second half.

LAST IRISH GAME

#3 Notre Dame 75, Rutgers 63 February 1, 2010 Louis Brown Athletic Center (Piscataway, N.J.)

Notre Dan	ne (75	5)						
Player	min	fg-a	3fg-a	ft-a	reb	ast	pf	tp
Bruszewski	20	6-10	1-2	0-0	2	0	4	13
Diggins	36	5-14	0-2	4-6	4	1	3	14
Barlow	30	2-5	2-2	3-4	4	2	2	9
Lechlitner	30	3-8	0-1	6-7	3	4	0	12
Schrader	29	2-4	0-0	6-8	9	0	3	10
Peters	19	3-6	0-0	5-6	5	0	3	11
Novosel	11	1-3	0-0	0-0	0	1	1	2
Mallory	16	0-5	0-2	0-0	4	1	1	0
Williamson	9	1-2	0-0	2-2	5	0	1	4
Team					2			
Totals	200	23-57	3-9	26-33	38	9	18	75

Rutgers (63)

Ruigers (0	13)							
Player	min	fg-a	3fg-a	ft-a	reb	ast	pf	tp
McCurdy	30	5-7	0-0	4-5	6	0	2	14
Lee	25	4-6	0-0	3-3	10	0	4	11
Rushdan	36	7-16	0-1	2-4	8	7	5	16
Sykes	24	0-10	0-2	2-2	0	3	2	2
Ray	38	2-10	1-4	3-4	4	5	4	8
Wheeler	12	1-4	0-0	0-0	1	1	4	2
Speed	14	1-2	0-0	0-0	2	4	2	2
Junaid	11	4-7	0-0	0-0	2	0	2	8
Oliver	10	0-2	0-0	0-0	4	0	1	0
Team					7			
Totals	200	24-64	1-7	14-18	44	20	26	63
Notre Dame	•	31 44	_	75				

FG Pct: Notre Dame 40.4, Rutgers 37.5. 3-PT FG Pct: Notre Dame 33.3, Rutgers 14.3. FT Pct: Notre Dame 78.8, Rutgers 77.8. Turnovers: Notre Dame 18, Rutgers 22. Blocked Shots: Notre Dame 2, Rutgers 5 (Oliver 2). Steals: Notre Dame 10 (Diggins 4), Rutgers 11 (Ray 4). Attendance: 3,648.



Around

Ħe

BIG

EAS1



2009-10 Standings (thru Feb. 5)

		EAST		erall
	W	L	W	L
(1/1) Connecticut	9	0	22	0
(18/16) Georgetown	8	1	19	3
♦(3/3) NOTRE DAME	7	_1_	20	1
(11/8) West Virginia	7	2	20	3
(25/25) St. John's	6	3	18	4
Marquette	4	4	13	8
South Florida	4	4	13	8
Rutgers	4	4	12	10
Syracuse	4	5	17	5
DePaul	4	5	15	8
Providence	4	5	13	9
Louisville	3	6	11	11
Cincinnati	3	6	10	11
Pittsburgh	1	7	12	9
Seton Hall	1	8	9	13
Villanova	0	8	11	10

(n) Ranking in Associated Press/ESPN-USA Today polls

Player of the Week

riayti	UI LIIG WEEK
Nov. 23	Tina Charles, Connecticut
Nov. 30	Erica Morrow, Syracuse
Dec. 7	Chelsea Marandola, Providence
Dec. 14	Jessica Lawson, South Florida
Dec. 21	Brittany Ray, Rutgers
Dec. 28	Maya Moore, Connecticut
Jan. 4	Tina Charles, Connecticut
Jan. 11	Tina Charles, Connecticut
Jan. 18	Tina Charles, Connecticut
Jan. 25	Maya Moore, Connecticut
Feb. 1	Jessica Lawson, South Florida

Freshman of the Week

	4110 110011
Nov. 23	Skylar Diggins, Notre Dame
Nov. 30	Sugar Rodgers, Georgetown
Dec. 7	Kayla Alexander, Syracuse
Dec. 14	Asya Bussie, West Virginia
Dec. 21	Shenneika Smith, St. John's
Dec. 28	Sugar Rodgers, Georgetown
Jan. 4	Sugar Rodgers, Georgetown
Jan. 11	Skylar Diggins, Notre Dame
Jan. 18	Sugar Rodgers, Georgetown
Jan. 25	Skylar Diggins, Notre Dame
Feb. 1	Shenneika Smith, St. John's

Upcoming BIG EAST Games

Saturday, February 6	
Marquette at Syracuse	1:00p
 Pittsburgh at Notre Dame 	2:00p
 Rutgers at South Florida (BIG EAST TV) 	2:00p
West Virginia at Providence	2:30p
Villanova at DePaul	8:00p
Sunday, February 7	
 Connecticut at Louisville (ESPNU) 	Noon

2:00p

. St. John's at Seton Hall

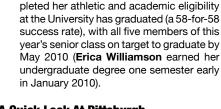
Monday, February 8 No games scheduled

Tuesday.	February	9

iesday, February 9	
Notre Dame at Cincinnati	7:00p
 Syracuse at Villanova (CBS C) 	7:00p
 South Florida at Marquette (CBS C) 	9:00p

ednesday, February 10	
 Georgetown at Pittsburgh 	7:00p
 Louisville at St. John's 	7:00p
 Seton Hall at Rutgers 	7:30p
Connecticut at DePaul	8:00p

- indicates BIG EAST Conference game All times Eastern and subject to change



A Quick Look At Pittsburgh

Pittsburgh has a strong nucleus in place for future success, with nine veterans back in the fold from last year's club that made the program's second consecutive trip to the NCAA Sweet 16.

The Panthers (12-9, 1-7 BIG EAST) have had to battle through injuries and other adversities this season, coming into Saturday's game on the heels of an 87-80 overtime loss at home to Syracuse on Tuesday night. Junior guard Shayla Scott tallied a double-double (21 points, 10 rebounds), while classmate and backcourt partner Jania Sims chalked up 18 points and a game-high six assists for Pittsburgh.

Sims leads the Panthers in scoring (13.5 ppg.) and assists (4.1 apg.) this season, while junior guard Taneisha Harrison is second in both categories (12.7 ppg., 3.5 apg.), as well as the team leader in steals (1.1 spg.). Junior forward Chelsea Cole also has been a force on the glass, ranking among the BIG EAST leaders at 10.6 rebounds per game, while sophomore center Pepper Wilson is among the conference's best with a .626 field goal percentage - both players average around 1.5 blocks per game, putting them in the top 10 in the BIG EAST as well.

Head coach Agnus Berenato is in her seventh season at Pittsburgh with a 126-83 (.603) record. She has a 26-year career record of 409-347 (.541) that includes a 3-5 mark against Notre Dame.

The Notre Dame-Pittsburgh Series

Notre Dame and Pittsburgh will meet for the 21st time on Saturday, with the Irish holding a 17-3 lead in the series with the Panthers, including an 8-0 record at Purcell Pavilion. Notre Dame won the first 16 series with Pittsburgh, but the Panthers have had the upper hand of late, winning three of the past four meetings (two in the Steel City and one in the 2008 BIG EAST Championship quarterfinals at Hartford, Conn.).

The Last Time Notre Dame and Pittsburgh Met

Shavonte Zellous scored 29 points and No. 22/24 Pittsburgh beat No. 19/16 Notre Dame 82-70 on Feb. 3, 2009, at the Petersen Events Center in Pittsburgh.

Xenia Stewart and Taneisha Harrison scored 17 points and Shayla Scott added 11 points and a career-high 18 rebounds for the Panthers (17-4, 7-2 BIG EAST).

Pepper Wilson had 12 rebounds for Pittsburgh. Becca Bruszewski and Erica Solomon scored 14 points for Notre Dame (16-5, 5-4), which lost for the fourth time in six games.

Notre Dame, which never led, closed to 49-48 on Erica Williamson's basket five minutes into the second half. Zellous then scored eight points

LAST IRISH GAME vs. PITTSBURGH

#22/24 Pittsburgh 82, #19/16 Notre Dame 70 February 3, 2009 Petersen Events Center (Pittsburgh, Pa.)

Notre Dame (70)

Player	min	fg-a	3fg-a	ft-a	reb	ast	pf	tp
Bruszewski	30	7-13	0-1	0-0	6	3	3	14
Williamson	10	2-4	0-0	2-2	1	0	4	6
Barlow	32	3-9	0-1	0-0	3	4	2	6
Lechlitner	31	3-11	1-3	2-4	2	4	3	9
Schrader	28	3-15	0-0	2-3	7	2	0	8
Solomon	23	6-11	0-0	2-4	8	1	4	14
Watson	19	2-8	1-5	0-0	3	2	0	5
Novosel	27	3-7	0-0	2-2	4	3	2	8
Team					8			
Totals	200	29-78	2-10	10-15	42	19	18	70

Pittsburgh (82)

i ittobuigi	. (02)							
Player	min	fg-a	3fg-a	ft-a	reb	ast	pf	tp
Sallard	25	1-3	0-0	0-0	0	2	0	2
Scott	35	5-13	1-3	0-0	18	3	3	11
Wilson	35	2-7	0-0	0-1	12	1	2	4
Zellous	31	10-18	4-5	5-7	7	3	2	29
Stewart	37	5-10	2-3	5-6	4	7	0	17
Harrison	25	6-13	0-1	5-5	3	3	4	17
Cole	5	0-0	0-0	0-0	0	0	2	0
Ogoke	1	0-0	0-0	0-0	0	0	0	0
Popovec	6	1-2	0-0	0-0	1	0	1	2
Team					3			
Totals	200	30-66	7-12	15-19	48	19	14	82

Notre Dame 40 42 Pittsburgh

FG Pct: Notre Dame 37.2, Pittsburgh 45.5. 3-PT FG Pct: Notre Dame 20.0, Pittsburgh 58.3. FT Pct: Notre Dame 66.7, Pittsburgh 78.9. Turnovers: Notre Dame 9, Pittsburgh 18. Blocked Shots: Notre Dame 6 (Bruszewski 3), Pittsburgh 6 (Wilson 3). Steals: Notre Dame 7 (Lechlitner, Novosel 2), Pittsburgh 1.

during a 14-6 Pitt run which put the Panthers ahead 63-54. The Irish got no closer than seven points the rest of the way.

The Last Time Notre Dame and **Pittsburgh Met At Purcell Pavilion**

Tulyah Gaines scored 13 points and No. 16/17 Notre Dame held 15th-ranked Pittsburgh to 31 percent shooting in an 81-66 victory on Feb. 10, 2008, at Purcell Pavilion.

Melissa Lechlitner added 12 points for the Fighting Irish, who had a 13-point advantage on free-throw points despite taking just five more shots. The Panthers were just 14-of-27 from the free throw line.

The Irish improved to 7-0 in the 2007-08 season when they had five players in double figures. They managed that despite their two leading scorers, Charel Allen and Ashley Barlow, being held to six points each because of foul trouble.

Gaines made 9-of-10 free throws, all in the final 1:40, to become the sixth different leading scorer for Notre Dame in the '07-08 season. Lindsay Schrader had 12 points and added a team-high eight rebounds for the Irish, while Devereaux Peters was leading the Irish with 11 points when she left the game with 13:44 left with an injured left knee.

Becca Bruszewski added 10 points for the Irish.

Marcedes Walker, who missed Pitt's previous game with an ankle injury, had 18 points and 14 rebounds. Shavonte Zellous had 16 points (on 5-of-22 shooting) and grabbed nine rebounds, and Xenia Stewart added 16 points.





Walker twice had chances to give Pitt the lead early in the second half, but both times she failed to convert a free throw for three-point plays. The Irish opened a 38-33 lead when Peters made a free throw for a three-point play. She extended the lead to 45-35 moments later when she converted on another three-point play.

Other Notre Dame-Pittsburgh Series Tidbits

- Ten of the first 11 series games were decided by double digits, before five of the next six games in the series featured single-digit victory margins by an average spread of 7.2 points per game. However, the past three contests wound up being double-figure wins, with the Irish taking the 2007-08 regular-season matchup, 81-66, and Pittsburgh returning the favor in that year's BIG EAST Championship quarterfinals by a 64-53 count, before the Panthers claimed last year's contest, 82-70 in Pittsburgh.
- Notre Dame has scored 65 or more points in all but two of its 20 meetings with Pitt, with both exceptions resulting in Panther victories (71-62 in 2007 and 64-53 at last year's BIG EAST Championship). Pitt has reached that standard nine times against the Irish, including seven of the past nine games.
- The two head coaches in Saturday afternoon's game have faced one another on the sidelines 13 times during the past three decades. Irish head coach Muffet McGraw is 10-3 in these head-to-head contests with Pitt head coach Agnus Berenato, with the first five games coming when McGraw was at Lehigh and Berenato at Rider in the 1980s.
- Notre Dame junior guard Brittany Mallory and Pitt junior guard Taneisha Harrison were teammaes on the Fairfax (Va.) Stars AAU 16-and-under squad in 2006. Mallory's father, Bob, was an assistant on that team.
- Notre Dame freshman guard Skylar Diggins and Pittsburgh sophomore center Pepper Wilson both competed at the 2009 USA Basketball U19 World Championship Team Trials in Colorado Springs last summer. Diggins made the squad (and was a co-captain in leading Team USA to the gold medal), while Wilson was a finalist, but withdrew from consideration because of a knee injury.
- Notre Dame freshman guard Kaila Turner and Pittsburgh freshman guard Ashlee Anderson were key players in one of the more dramatic playoff games in Illinois girls' high school basketball history, and it came just last year in the Class 4A St. Xavier Supersectional (one step from a trip to the state semifinals). On March 2, 2009, Turner scored a team-high 24 points and rallied her Marian Catholic squad from an early seven-point deficit, helping send the game to double overtime before Anderson's Whitney Young team prevailed, 78-76 on a miraculous half-court shot at the buzzer. Anderson scored 21 points in the game.
- Fifth-year Notre Dame coordinator of basketball operations Stephanie Menio graduated from Pittsburgh in 2004 with a degree in business administration. Menio spent two years as a marketing assistant with the

Notre Dame In the Polls

Associated Press Poll

Associated Fies	3 F UII			
			Weeks	Ranked
Week	Points	Rank	09-10	All Time
Oct. 30, 2009 (Pre	9 799	4	1	179
Nov. 16, 2009	844	5	2	180
Nov. 23, 2009	833	5	3	181
Nov. 30, 2009	850	5	4	182
Dec. 7, 2009	900	3	5	183
Dec. 14, 2009	900	4	6	184
Dec. 21, 2009	913	3	7	185
Dec. 28, 2009	923	3	8	186
Jan. 4, 2010	918	3	9	187
Jan. 11, 2010	923	3	10	188
Jan. 18, 2010	852	4	11	189
Jan. 25, 2010	890	3	12	190
Feb. 1, 2010	896	3	13	191
SEASON HIGHS	923	3	13*	51*

ESPN/USA Today/WBCA Coaches' Poll

			Weeks	<u>Ranked</u>
Week	Points	Rank	09-10	All Time
Nov. 4, 2009 (Pre)	438	7	1	171
Nov. 17, 2009	578	6	2	172
Nov. 24, 2009	608	6	3	173
Dec. 1, 2009	614	6	4	174
Dec. 8, 2009	669	4	5	175
Dec. 15, 2009	677	4	6	176
Dec. 22, 2009	704	3	7	177
Dec. 29, 2009	717	3	8	178
Jan. 5, 2010	714	3	9	179
Jan. 12, 2010	717	3	10	180
Jan. 19, 2010	655	5	11	181
Jan. 26, 2010	702	3	12	182
Feb. 2, 2010	702	3	13	183
SEASON HIGHS	717	3	13*	13*

Panthers' women's basketball program, and in conjunction with the debut of the Petersen Events Center, she aided in the program's 114-percent increase in attendance from 2002-04, as well as the first sellout in program history (12,632 vs. Connecticut on Jan. 25, 2003).

- Fifth-year Notre Dame assistant coach Angie (Potthoff) Barber spent three seasons (2002-05) coaching the girls' basketball team at Beaver (Pa.) Area High School, located 45 minutes northwest of Pittsburgh; she was an assistant for two seasons before taking over as head coach during her final year.
- Barber also was a three-year college assistant (1999-2002), spending her first year as a graduate aide at Indiana (Pa.), located 70 miles east of Pittsburgh, then two more seasons as a full assistant at Robert Morris in Moon Township, Pa. (located near Pittsburgh International Airport).

Lechlitner Named Second-Team Academic All-District

Senior guard/tri-captain **Melissa Lechlitner** has been named to the 2010 *ESPN The Magazine* Academic All-District V Second Team, it was announced Thursday by the College Sports Information Directors of America (CoSIDA).

It's the first time Lechlitner has earned the award, and she is the first Fighting Irish player to garner academic all-district status since 2006, when former Notre Dame point guard **Megan Duffy** received her second consecutive district award and parlayed that into first-team

Associated Press Poll February 1, 2010: Poll #13 Team (First-Place Votes)

• F	ebruary 1, 2010: Poll #13			
	Team (First-Place Votes)	Rec	Pts	LW
1	◆Connecticut (40)	21-0	1,000	1
2	Stanford	19-1	960	2
2 3 4 5 6	NOTRE DAME	19-1	896	3
4	Nebraska	19-0	869	6
5	Tennessee	19-2	858	5
6	Duke	18-3	809	7
7	Xavier	16-3	721	10
8	Ohio State	21-3	665	4
9	North Carolina	16-3	655	12
10	Oklahoma State	18-3	632	15
11	♦West Virginia	20-2	593	16
12	Texas A&M	15-4	529	8
13	♦Oklahoma	15-5	493	11
14	Georgia	18-4	478	ç
15	(tie) Baylor	15-5	431	14
	(tie) Florida State	18-4	431	13
17	Texas	14-6	357	19
18	♦ Georgetown	18-3	288	17
19	LSU	15-5	239	18
20	Kentucky	18-3	228	_
21	Georgia Tech	18-5	152	25
22	Iowa State	16-4	130	22
23	Wisconsin-Green Bay	18-2	126	24
24	Gonzaga	18-4	83	_
25	♦St. John's	18-3	78	
Oth	ners Receiving Votes: TCU 72	. Michie	an State	e 70

Others Receiving Votes: TCU 72, ◆Michigan State 70, Virginia 67, ◆Vanderbilt 40, Hartford 29, Penn State 6, Princeton 4, ◆DePaul 3, Marist 3, Vermont 3, Mississippi State 2.

ESPN/USA Today/WBCA Coaches' Poll

• F	ebruary 2, 2010: Poll #13			
	Team (First-Place Votes)	Rec	Pts	LW
1	◆Connecticut (31)	21-0	775	1
2	Stanford	19-1	742	2
2 3	NOTRE DAME	20-1	702	3
4	Nebraska	19-0	693	4
<u>5</u>	Tennessee	19-2	650	5
6	Duke	18-3	617	7
7	Xavier	16-3	581	10
8	♦West Virginia	20-2	554	11
9	Ohio State	21-3	507	6
10	Texas A&M	15-4	440	8
11	Oklahoma State	18-3	434	17
12	Florida State	19-4	417	14
13	♦Oklahoma	15-5	388	12
14	Georgia	18-4	381	9
15	North Carolina	16-4	346	13
16	♦Georgetown	18-3	329	15
17	Baylor	15-5	270	16
18	Kentucky	18-3	245	23
19	Iowa State	16-4	194	18
20	Wisconsin-Green Bay	18-2	151	22
21	LSU	15-5	137	19
22	♦Vanderbilt	16-6	104	24
23	Texas	14-6	101	25
24	Virginia	15-6	67	20
25	♦St. John's	18-3	58	
Oth	ore Possiving Votos: Conzag	a 40 TCLL	46 Ha	rtford

Others Receiving Votes: Gonzaga 49, TCU 46, Hartford 31, East Carolina 14, Gardner-Webb 11, Georgia Tech 6, Vermont 5, ◆DePaul 4, SMU 4, ◆Marquette 3, Dayton 3, Fresno State 3, Penn State 3, USC 3, ◆San Diego State 2, Toledo 2, ◆Syracuse 1, Miami (Fla.) 1, Tulane 1.

LW = last week

♦ = 2009-10 Notre Dame opponent



Pittsburgh Series





Notre Dame Leads Series 17-3

HOUSE D	MINO EUMAU U	01100	<u> </u>
Date	Site	Result	Score
2/7/96	Notre Dame	W	90-51
2/17/96	Pittsburgh	W	89-51
1/18/97	Notre Dame	W	65-49
12/31/97	Pittsburgh	W	66-46
2/15/98	Notre Dame	W	75-60
1/16/99	Pittsburgh	W	81-72
1/18/00	Pittsburgh	W	67-53
2/9/00	Notre Dame	W	81-74
2/7/01	Notre Dame	W	72-58
2/27/01	Pittsburgh	W	82-63
2/5/02	Pittsburgh	W	68-56
2/26/03	Notre Dame	W	77-69
3/8/03	Piscataway, N.J.1	W	73-65
2/21/04	Pittsburgh	W	72-68
2/5/05	Pittsburgh	W	75-47
2/28/06	Notre Dame	W	72-65
1/31/07	Pittsburgh	L	62-71
2/10/08	Notre Dame	W	81-66
3/9/08	Hartford, Conn.2	L	53-64
2/3/09	Pittsburgh	Ĺ	70-82
			· ·

1 = BIG EAST Championship (first round) 2 = BIG EAST Championship (quarterfinal)

Series Scoring	Total	Average
Notre Dame	1,471	73.6
Pittsburgh	1,230	61.5

Current Win Streak: Pittsburgh - 2 games Muffet McGraw vs. Pittsburgh: 17-3 Agnus Berenato vs. Notre Dame: 3-5 McGraw vs. Berenato: McGraw leads 10-3 ND Biggest Win: 39 (90-51 on 2/7/96) PITT Biggest Win: 12 (82-70 on 2/3/09) ND Longest Win Streak: 16 (1996-2006) PITT Longest Win Streak: 2 (2008-present)

THE TALE OF THE TAPE

	ND	PITT
Overall/BIG EAST record	20-1/7-1	12-9/1-7
AP/ESPN- <i>USA Today</i> rank	3/3	_
SCORING		
Points scored per game	79.4	68.2
Points allowed per game	60.4	63.0
Field goal percentage	.447	.406
Three-point percentage	.348	.312
Free throw percentage	.689	.656
REBOUNDING		
Rebounds per game	40.8	43.8
Opponent rebs. per game	36.2	39.2
Rebounding margin	+4.6	+4.6
OTHER		
Assists per game	18.1	15.5
Turnovers per game	17.4	18.1
Assist/turnover ratio	1.04	0.85
Blocked shots per game	3.3	5.6
Steals per game	13.8	6.1

Academic All-America honors. What's more, Lechlitner becomes the eighth Fighting Irish women's basketball player in the past 12 seasons to be an academic all-district selection.

Lechlitner currently maintains a 3.377 cumulative grade-point average (GPA) in the College of Arts and Letters, where is pursuing her bachelor's degree in psychology. She earned dean's list honors in the spring of 2007 with a 3.75 semester GPA, and is coming off a stellar fall 2009 term that saw her post a 3.583 GPA. In addition, she is a three-time BIG EAST Conference All-Academic Team selection and is a prime candidate to make that squad once again this year.

On the court, Lechlitner has started all 21 games this season, ranking among the BIG EAST leaders in assists (13th - 3.3 apg.) and assist/turnover ratio (9th - 1.33), while also averaging 8.0 points per game and leading the team in both three-point percentage (.455) and free throw percentage (.818), although she has not made enough shots in either category to qualify for a conference ranking (1.0 three-pointers/game and 2.0 free throws/game).

In league play, she ranks 12th in the BIG EAST in assists (3.3 apg.) and fifth in assist/turnover ratio (1.30), along with 8.9 points per game, a .438 three-point percentage and a .923 free throw percentage. Furthermore, she was named to the BIG EAST Weekly Honor Roll on Jan. 11 after a week that was highlighted by a career-high 22 points in a nationally-televised win at Purdue, one of eight double-digit scoring games this season for the Fighting Irish veteran.

For her career, Lechlitner ranks ninth in school history with 345 assists, and she is closing in on the program's all-time Top 10 list in total games played (117; 10th place is 127) and minutes played (3,127; she's one of three current players with more than 3,000 minutes, while 10th place entering this season was 3,279). A two-year team captain, she has helped lead Notre Dame to a 42-10 (.808) record since taking over as the starting point guard prior to last season.

Twenty Questions

Notre Dame reached the 20-win mark for the 16th time in the past 17 seasons with its 75-63 victory at Rutgers on Feb. 1. The Irish now have registered 20-or-more wins 20 times in the 23-year **Muffet McGraw** era and 24 times in the program's 33-year history.

Notre Dame also hit the 20-win plateau in its 21st game this season, reaching that milestone faster than all but one Irish team — the 2000-01 squad that opened 23-0 and earned its 20th victory at Providence on Jan. 31, 2001 (one calendar day earlier than this year's club).

Peaking When It Counts

When the regular season enters its stretch run in the month of February, Notre Dame historically seems to raise its level of play. Since joining the BIG EAST Conference in 1995-96, the Irish are 82-23 (.781) in February games, including a 46-5 (.902) mark at home.

In the 23-year **Muffet McGraw** era (1987-present), the Irish are 130-38 (.774) in the month of February, including a 68-11 (.861) home record. In that time, Notre Dame has not had a losing February, and only once did the Irish end the

month at .500 (4-4 in 1988-89, McGraw's second season in South Bend).

Tough Enough

Notre Dame already has faced a rigorous schedule through the first two months of the 2009-10 season, taking on six ranked opponents in its first 21 games. The Irish also have risen to that challenge quite well, winning five of those six contests (Michigan State, San Diego State, Oklahoma, Vanderbilt and West Virginia), including three victories away from home (MSU, SDSU and OU).

Four of Notre Dame's five wins over ranked opponents came during the non-conference portion of the schedule, marking the second consecutive year in which the Irish defeated four Top 25 nonconference foes.

Comeback Kids

Notre Dame has rallied from a double-digit deficit to win three times this season. The Irish erased a 10-point first-half margin at Purdue on Jan. 4, followed by a 12-point first-half spread at Louisville on Jan. 19, and most recently, they wiped out a 13-point second-half gap at home against West Virginia on Jan. 24.

The three double-digit comeback victories are the most for Notre Dame in a single season since 2002-03, when it came back to win at West Virginia (trailed by 14), at Providence (trailed by 10) and home vs. Seton Hall (trailed twice by 12).

Spread The Wealth

Notre Dame has seen seven different players led the team in scoring, rebounding and assists this season.

In addition, 11 of the 13 players on the Irish roster have scored in double figures at least once this season, including sophomore guard **Fraderica Miller**, and freshman guards **Skylar Diggins** and **Kaila Turner**, who each topped the 10-point mark for the first time in their careers.

Stat Sheet Stuffers

Another sign of Notre Dame's versatility is seen in the number of "5-5-5" games (5 or more in points, rebounds, assists, blocks and/or steals) posted by its players this year.

Junior guard **Brittany Mallory** (Arkansas-Pine Bluff, Oklahoma and Vanderbilt) and freshman guard **Skylar Diggins** (UAPB, Charlotte and Syracuse) have a team-high three 5-5-5 games, while senior guard **Ashley Barlow** (Iona and South Florida) has two 5-5-5 outings, and junior forward **Becca Bruszewski** (Louisville) and sophomore guard **Natalie Novosel** (Eastern Michigan) each have one.

Taking What We Can Get

Fueled by a renewed attention to defense this offseason, Notre Dame has been in the taking mood this year, forcing its opponents into at least 20 turnovers in 18 of 21 games thus far, with Irish foes averaging 24.9 giveaways per game.

In a two-game stretch bookending the Christmas holiday, Notre Dame harassed its opponents into a combined 79 turnovers (43 by Charlotte on Dec. 20 and 36 at UCF on Dec. 29).

Charlotte's 43 turnovers tied for the second-



Tied at the half

Turnovers

Trailing at the half

most opponent giveaways in a game in school history and the most since Dec. 8, 1981, when the Irish forced sister school Saint Mary's (Ind.) into 43 turnovers during the program's second season at the Division I level. The Notre Dame record for opponent turnovers in a game is 48 by Southern Illinois-Edwardsville on Jan. 11, 1980, at DeKalb, Ill.

The Irish also are making even the most disciplined teams fall victim to their aggressive defensive style. Villanova came into its Jan. 9 game with Notre Dame ranked second in the nation with just 12.6 turnovers per game, but the Irish dogged the Wildcats into 34 turnovers (17 in each half).

Notre Dame has been especially hard on opponents in 11 home games this season, forcing 27.6 turnovers per game (at least 25 in seven Purcell Pavilion contests) while holding visitors to 54.8 points a night.

The Five-Finger Discount

According to Friday's NCAA statistical report, Notre Dame ranks third in the nation in steals (13.8 spg.). The Irish have posted double-digit steal totals in 15 of their 21 games this season, including five 20-steal efforts.

Individually, Notre Dame has four players with at least 35 steals this year, led by freshman guard **Skylar Diggins**, who has 51 thefts. She is the seventh Irish rookie to record at least 50 steals in her freshman season, and the first to do so since 2006-07, when current Notre Dame senior guard/co-captain **Ashley Barlow** registered 63 steals.

Glass Houses

Notre Dame, Connecticut and Providence are the only three BIG EAST teams with at least two current players having 500+ career rebounds. Irish fifth-year senior guard/tri-captain **Lindsay Schrader** is eighth all-time at Notre Dame with 766 boards, while senior guard tri-captain **Ashley Barlow** has 584 caroms.

The Irish will soon join UConn and have a third player in this group, as senior center **Erica Williamson** has 498 career rebounds.

Schrader Added To State Farm Wade Trophy Watch List

Fifth-year senior guard/tri-captain **Lindsay Schrader** was one of seven players added to the 2009-10 State Farm Wade Trophy Watch List, it was announced Jan. 28 by the Women's Basketball Coaches Association (WBCA). Schrader and her fellow mid-season additions earned their spots on this year's Wade Watch List by virtue of their on-court performances to date during the '09-10 campaign, and they expand the player pool for this season's national player-of-the-year award to 32, as selected by the State Farm Wade Trophy Committee.

Schrader, a preseason all-BIG EAST Conference selection and three-time BIG EAST Weekly Honor Roll choice this year, becomes the fifth Notre Dame player named to the Wade Watch List in the past seven seasons, and the first since **Charel Allen** in 2007-08.

In addition, Schrader is the third Notre Dame player this season to earn a place on a national

player-of-the-year award watch list. Senior guard/tri-captain **Ashley Barlow** was both a preseason Naismith Trophy candidate and a midseason John R. Wooden Award Top 20 choice, while freshman guard **Skylar Diggins** joined Barlow on this year's preseason Naismith Trophy candidate slate.

Getting The Jump

At 15-0, Notre Dame got off to the second-best start in the program's 33-year history. The only time the Irish opened with a better record that this season was in 2000-01, when they reeled off a school-record 23 consecutive wins en route to a 34-2 final record and the program's first national championship.

Streak Stats

Notre Dame's seasonopening 15-game winning streak tied for the third-longest success string in program history (at any time), and it was the longest since the school-record 23-

	ND Longest		
•	Winning Streaks		
,	23	2000-01	
•	20	1999-2000	
	♦15	2009-10	
	15	1990-91	
,	12	1989-90	

game run to begin the 2000-01 season.

Road Warriors

Notre Dame is 26-10 (.722) in true road games since the start of the 2007-08 season, including a 6-1 record this year.

In addition, seven of the past eight road losses for the Irish have been decided by an average of 8.4 points per game (all by 12 points or fewer), including all five road setbacks last season (average margin of 8.6 ppg.).

Notre Dame posted 10 wins on the road in each of the past two years, marking just the second time in school history the Irish have logged double-digit win totals away from home in consecutive seasons (11 wins in 1989-90; 10 wins in 1990-91).

Polling Station

Notre Dame is ranked third in this week's Associated Press poll, appearing in the top five for the 13th consecutive week — it's the second-longest run in the AP Top 5 in program history, and the longest for the Irish since the 2000-01 season, when Notre Dame was a top-five fixture for the final 17 weeks

In addition to their current poll appearance run of 51 consecutive weeks (the second-longest in school history behind a 56-week stretch from 1998-2002), the Irish have spent a total of seven weeks this year at a season-high No. 3 ranking. That is Notre Dame's highest poll position since the week of Nov. 29, 2004, when the Irish also were ranked third.

What's more, Notre Dame's No. 4 preseason ranking on Oct. 30 was its the highest ever, topping its No. 6 debut in the 2000-01 poll.

With this week's poll position, the Irish now have appeared in the top 10 of the AP poll during 10 of the past 14 seasons (1996-97 through 2009-10).

Notre Dame has been ranked in the AP poll for 191 weeks during the program's 33-year history, with every one of those appearances

2009-10 Trends

Day of the Week Sunday 4-0 Monday 2-0 Tuesday 4-0 Wednesday 2-0 Thursday 3-0 Friday 1-0 Saturday 4-1

Time of Game Day games (before 6 p.m local time) 11-6 Night games (6 p.m. or later local time) 9

Home games	11-0
Road games	6-1
Neutral site games	3-0
Halftime score	
Leading at the half	17-0

Individual scoring	
Two or fewer double-figure scorers	3-1
Three double-figure scorers	5-0
Four double-figure scorers	8-0
Five or more double-figure scorers	4-0

Rebounding margin	
Grab more rebounds than opponents	13-0
Grab same number of rebounds	0-0
Grab fewer rebounds than opponents	7-1

Field goal shooting	
Higher pct. than opponent	15-0
Lower pct. than opponent	5-1
Same pct. as opponent	0-0
Shoot 45% or better	11-0
Shoot less than 45%	9-1
Hold opponent under 40%	8-0

Free throw margin	
Make more free throws	15-0
Make same number of free throws	2-0
Make fewer free throws	3-1

Commit fewer turnovers	19-0
Commit same number of turnovers	0-0
Commit more turnovers	1-1
Miscellaneous	
Vs. Top 25 (AP or ESPN/USA Today polls)	5-1
On commercial talevision	0 1

On commercial television	8-1
In white jerseys	13-0
In alternate white jerseys (green trim)	0-0
In alternate white jerseys (pink trim)	0-0
In blue jerseys	7-0
In green jerseys	0-1

Margin of Victory	
1-5 points	5-0
6-10 points	3-0
11-15 points	1-0
16-20 points	2-0
21+ points	9-1
In overtime games	0-0

In overtime games	0-0
Conference Affiliation	
Atlantic 10	1-0
BIG EAST	7-1
Big Ten	2-0
Big 12	1-0
Conference USA	1-0
Horizon League	1-0
Metro Atlantic Athletic	1-0
Mid-American	1-0
Mountain West	1-0
Southeastern	2-0
Southwestern Athletic	1-0
Summit League	1-0

Month	
November	6-
December	6-
January	7-
February	1-
March	0-



Ę



Notre Dame Quick Facts

Official Name: University of Notre Dame Location: Notre Dame, Ind.

Enrollment: 8,371 (undergraduate) / 11,733 (overall)

Founded: 1842 Colors: Gold and Blue Nickname: Fighting Irish

School Fight Song: Notre Dame Victory March

Conference: BIG EAST

Arena: Purcell Pavilion at the Joyce Center (cap. 9.149)

President: Rev. John I. Jenkins, C.S.C

Provost: Thomas G. Burish

Executive Vice President: John Affleck-Graves NCAA Faculty Representative: Patricia Bellia

Director of Athletics: Jack Swarbrick

Senior Deputy Athletics Director/SWA: Missy Conboy Associate Athletics Director (WBB): Jill Bodensteiner

Head Coach: Muffet McGraw (Saint Joseph's (Pa.) '77) Record: 604-239 (.716) - 28th season

At Notre Dame: 516-198 (.723) - 23rd season

At Purcell Pavilion: 257-51 (.834)

Associate Head Coach:

Jonathan Tsipis (North Carolina '96) - 7th season

Assistant Coaches:

Angie Potthoff-Barber (Penn State '97) - 5th season Niele Ivey (Notre Dame '00) - 3rd season

Coordinator of Basketball Operations:

Stephanie Menio (Pittsburgh '04) - 5th season

Administrative Assistant: Tinia Scott

Athletic Trainer: Anne Marquez

Strength & Conditioning Coach: Craig Cheek

Academic Counselor: Chad Grotegut Equipment Manager: Kathy Speybroeck

Student Managers:

Tom Bascik (Sr., Colonia, N.J.) Bryant Welters (Sr., McLean, Va.)

Women's Basketball History

1st game, Dec. 3, 1977 vs. Valparaiso (W, 48-41)

All-Time Record: 680-297 (.696)

Record At Purcell Pavilion:

33rd season, 334-85 (.797)

Record In The BIG EAST:

15th season, 183-57 (.763)

Conference/Membership Affiliations: AIAW D-III independent (1977-78 through 1979-80)

AIAW D-I independent (1980-81)

NCAA D-I independent (1981-82 through 1982-83)

North Star (1983-84 through 1987-88)

*Midwestern Collegiate (1988-89 through 1994-95)

BIG EAST (1995-96 to present)

Regular-Season Conference Championships (8):

North Star - 1985, 1986

*Midwestern Collegiate - 1989, 1990, 1991, 1994, 1995 BIG EAST - 2001

Conference Tournament Championships (5):

North Star - N/A

*Midwestern Collegiate - 1989, 1990, 1991, 1992, 1994

BIG EAST - None

NCAA Championship Appearances (16):

National Champion - 2001

Final Four - 1997, 2001 Elite 8 - 1997, 2001

Sweet 16 - 1997, 1998, 2000, 2001, 2003, 2004, 2008

Berths - 1994, 1996-2009

Consecutive NCAA Championship Appearances:

14 (1996-2009)

NIT Appearances (4):

1986 (3rd place), 1989 (7th place), 1991 (8th place), 1995 (3rd place)

Consecutive Postseason Appearances:

16 (1994-2009); 15 NCAAs, 1 NIT

* - now known as the Horizon League

coming in the Muffet McGraw era (since 1987-88). McGraw ranks 13th among all active NCAA Division I head coaches for weeks in the AP poll. and also is 22nd alltime in that category.

In addition, the Irish checked in at No. 3 in this week's ESPN/ USA Today/WBCA coaches' poll. It's the sixth time in seven weeks Notre Dame has reached its sea-

AP Poll Appearances **Active D-I Coaches** Summitt (Tenn) 574 444 Landers (UGa) Stringer (RU) 388 11. Chancellor (LSU) 255 12. Blair (TAMU) 221 13. ♦McGraw (ND) 191 **All-Time D-I Coaches**

444

225

221

1. Summitt (Tenn) 574 2. Landers (UGa) Conradt (Texas) 395 20. Grentz (Illinois) 21. Blair (TAMU) 22. ♦McGraw (ND) 191 NOTE: through Feb. 1 AP poll; only

son high in the ESPN/USA Today poll, while also being the highest it has been ranked in the coaches' survey since the 2004-05 season, when the Irish were third for two separate weeks (Nov. 30 and Jan. 5) during the year. It also is the first time they were in the top three in consecutive weeks since the final 14 weeks of the 2000-01 season (capped by a No. 1 ranking in the final poll after winning the national championship).

This marks the second consecutive season Notre Dame has been ranked in the top 10 of the ESPN/USA Today/WBCA poll, as well as eight of the past 12 campaigns (1998-99 to present).

Notre Dame was ranked in the coaches' survey for 38 consecutive weeks before falling just outside the Top 25 in the final poll of last season. With their No. 3 ranking this week, the Irish have appeared in the coaches' poll for 183 weeks during their history (all coming during McGraw's tenure).

More Polling Data

Notre Dame head coach Muffet McGraw is one of 27 people in NCAA Division I women's basketball history who have both played for and coached a team that has appeared in the Associated Press Top

25 poll.

Besides her 191 AP poll appearances while coaching at Notre Dame, McGraw was the starting point guard at Saint Joseph's (Pa.) as a senior in 1977. helping the Hawks rise to No. 3 in the nation.

Of the 27 people on this list, 15 currently are NCAA Division I head coaches (see accompanying chart), including former Irish point guard and assistant coach Coquese Washington ('92), who helped Notre Dame to its first-ever AP poll ranking in 1990-91, and is in her third sea-

AP Poll Appearances As Player & Coach (active coaches only)

Amanda Butler (Florida)

June Daugherty (Wash. St.) Nell Fortner (Auburn) MaChelle Joseph (Ga. Tech) Wendy Larry (ODU) Joanne McCallie (Duke) Kathy McConnell-Miller (Colo.) ♦Muffet McGraw (ND) Katie Meier (Miami-Fla.) Kim Mulkey (Baylor) Kathy Olivier (UNLV) Dawn Staley (S. Carolina) Charli Turner Thorne (Ariz, St.) Coquese Washington (Penn St.) Terri Williams-Flournoy (G'town)

NOTES: Current teams listed ... all coaches shown have made AP poll with current teams except Daugherty (did so at Boise State and Washington), Olivier (UCLA) and Staley (Tem-ple) ... Butler, Larry and Olivier are coaching at their alma maters.

son as head coach at Penn State, guiding the Lady Lions into the Jan. 25 AP poll at No. 23.

2009-10 Notre Dame Top Bench Scorers				
Player	Points	Opponent/Date		
Brittany Mallory	22	Valparaiso, 12/12/09		
Skylar Diggins	21	vs. San Diego State, 11/26/09		
Skylar Diggins	17	Iona, 11/22/09		
Brittany Mallory	16	at UCF, 12/29/09		
Brittany Mallory	15	vs. San Diego State, 11/26/09		
Brittany Mallory	15	vs. Oklahoma, 11/28/09		
Skylar Diggins	14	ArkPine Bluff, 11/15/09		
Natalie Novosel	12	Valparaiso, 12/12/09		
Natalie Novosel	12	South Florida, 1/12/10		
Devereaux Peters	12	at Connecticut, 1/16/10		
Natalie Novosel	12	Providence, 1/27/10		
Brittany Mallory	11	at Syracuse, 1/30/10		
Devereaux Peters	11	at Rutgers, 2/1/10		
Game-high scorers in italic:	S	-		

Game #21 Recap: Rutgers

Notre Dame looked tired in its fourth game in eight days. The Irish were clinging to a two-point lead against hard-charging Rutgers, and their coach still wasn't worried.

Head coach Muffet McGraw's team just keeps finding ways to win.

Skylar Diggins scored 14 points and keyed a late run to help the third-ranked Irish beat Rutgers 75-63 on Monday night at the Louis Brown Athletic Center in Piscataway, N.J.

"It's the veterans. At the end of the game I'm so confident in this team," McGraw said. "In timeouts I don't have anything to say. They know what they have to do and go out and do

The Irish are 5-0 since their loss to top-ranked UConn on Jan. 16, but haven't played their best basketball. Notre Dame (20-1, 7-1 BIG EAST) trailed by double digits against Louisville and West Virginia, and blew a 16-point lead against Syracuse before rallying for a late victory.

"Champions will find a way to win," said **Melissa Lechlitner**, who finished with 12 points against the Scarlet Knights. "That's what made us so successful so far into the season, digging down and finding a way to get a win."

Becca Bruszewski added 13 to help Notre Dame beat Rutgers for the first time since 2005.

Khadijah Rushdan scored 16 points and Myia McCurdy matched her career high with 14 - all in the second half - for Rutgers (12-10, 4-4), which has lost three straight games.

Notre Dame was leading 44-36 midway through the second half when Rutgers started to rally behind McCurdy and Chelsey Lee. The two combined for 13 straight points for the Scarlet Knights, and Lee's two free throws with 5:12 left cut the deficit to 52-50.

The Scarlet Knights trailed 55-52 after Rushdan's putback with 4:05 to go, but Diggins' layup kicked off a 9-1 run for Notre Dame. Leading 57-53, the Irish called a timeout and Ashley Barlow hit a three-pointer to extend the advantage to seven and put the game away.

"That was a huge shot," McGraw said. "I thought her three was really big, so important as it stretched the lead a little bit."

Notre Dame trailed 9-5 before going on a 16-4 run over the next 6 minutes. Lechlitner started the spurt with a layup and Diggins added consecutive baskets. The Irish scored 10 straight before Rashidat Junaid's layup ended a fiveminute scoring drought for the Scarlet Knights and made it 15-11. The Irish then scored six



EAS1

746

784

808

809

839

839

of the next eight points, capped by Natalie Novosel's layup.

The Irish extended the advantage to 12 on Barlow's three-pointer before Rutgers started pressing and trimmed the deficit to 31-23 at the half.

Rutgers is in the midst of a brutal stretch in the schedule. The Scarlet Knights lost to Connecticut, then fell to then-No. 17 Georgetown two days before Monday's game against the

"The type of schedule we play you don't have easy games," Rutgers coach C. Vivian Stringer said. "Everyone you play, they're legitimate."

Rutgers' leading scorer Brittany Ray has really struggled against the tough competition. She was 1 for 21, including going 0 for 10 from behind the arc, against UConn and Georgetown. Ray hit just 2 of 10 shots against the Irish, making her first three-pointer. She missed her next seven shots before hitting a jumper in the final minute.

Noting The Rutgers Game

- Notre Dame snaps a five-game series losing streak vs. Rutgers, collecting its first win over the Scarlet Knights since Jan. 23, 2005 (a 63-47 triumph at Purcell Pavilion).
- The Fighting Irish also break a four-game skid at the Louis Brown Athletic Center, earning their first victory over Rutgers in Piscataway since Feb. 16, 2002 (a 57-52 win).
- The 12-point margin of victory is Notre Dame's largest in its four series wins at Rutgers, with the other three victories all coming by single digits.
- Notre Dame's 75 points are the most it has scored against the Scarlet Knights since Feb. 19, 2000, when it logged a 78-74 overtime win in Piscataway (a game best remembered for then-freshman guard Alicia Ratay's 7-for-7 effort from the three-point line, including two triples in the final 16 seconds of regulation that forced the OT period).
- This marks the fourth time this season Notre Dame has played twice in a three-day span, with the Fighting Irish improving to 4-0 on the back half of these tight turnarounds (and 8-1 in such contests during the past two seasons).
- The Fighting Irish have five double-figure scorers for the fourth time this season, and second in three games.
- Fifth-year senior guard/tri-captain Lindsay Schrader moves into 15th place on the Notre Dame career scoring list with 1,293 points, passing Megan Duffy (1,290 points from 2002-06).
- Junior forward **Devereaux Peters** tallies her second double-figure scoring game of the year, adding to her 12-point effort at topranked Connecticut on Jan. 16.
- Junior forward Becca Bruszewski posts her eight double-digit scoring night of the season, and second in three games.
- Freshman guard Skylar Diggins notches a game-high four steals, giving her a teamhigh 51 thefts for the season and making her the seventh Notre Dame freshman in history to record 50 steals in her rookie campaign (current Fighting Irish senior guard/tri-

captain Ashley Barlow was the most recent player to accomplish that feat with 63 steals in 2006-07).

McGraw Earns 600th Career Win

Irish head coach Muffet McGraw reached her second important career milestone of the season

NCAA Division I Coaches

Fastest To 600 Victories

*Geno Auriemma (UConn) 716

*Tara VanDerveer (Stanford) 767

*C. Vivian Stringer (Rutgers) 785

*Pat Summitt (Tennessee)

Jody Conradt (Texas)

*Robin Selvig (Montana)

*Andy Landers (Georgia)

Rene Portland (Penn St.)

◆*Muffet McGraw (ND)

Mike Granelli (St. Peter's)

NOTE: Amy Ruley (North Dakota State) earned her 600th win in her 755th game (2003-04) when NDSU was still a Division II member // * - indicates active coach

Joe Ciampi (Auburn)

on Jan. 19, as she became the 19th Division I coach to record 600 career wins when the Irish posted a 78-60 victory at Louisville.

McGraw earned the milestone win in her 839th career game (she now has a 28-year mark of 604-239,

.716), tying her with former Saint Peter's coach Mike Granelli as the 10th-fastest to the 600-win plateau in Division I history.

In honor of the historic 600th victory, Notre Dame fans at Purcell Pavilion held up signs with the number "600" on them when McGraw and her staff took the floor prior to the Jan. 24 win over No. 16/11 West Virginia. The visibly-moved Irish coach later called the scene "one of the top five moments" of her Notre Dame career.

McGraw Joins Elite Notre Dame Club

With a 84-79 win over No. 23/24 San Diego State on Thanksgiving Day (Nov. 26) at the Paradise Jam in the U.S. Virgin Islands, Irish head coach Muffet McGraw reached a personal milestone, becoming the fourth coach in school history (in any sport) to register 500 victories while coaching under the Golden Dome. McGraw now has a record of 516-198 (.723) in 23 seasons at Notre Dame (1987-88 to present) and a 604-239 (.716) record in 28 seasons overall - including a fiveyear stint at Lehigh from 1982-87.

Fencing's Michael DeCicco (680-45 from 1962-86) and Yves Auriol (525-33 from 1986-2002), and baseball's Jake Kline (558-449-5 from 1934-75) are the only other members of the "Fighting Irish Five Hundred Club," with one able to connect 75 years of Notre Dame ath-

Winningest Notre Dame

Coaches (All Sports)

Michael DeCicco (Fencing) 680

◆*Muffet McGraw (WBB) 516

*Debbie Brown (Volleyball) 445

*Janusz Bednarski (Fencing) 407

*Jay Louderback (WTennis) 390

NOTE: Some sports, such as track & field, do not offer direct head-to-head competition, while fencing features combined men's/women's victories; only wins at Notre Dame are listed (as of Feb. 5) // *- active coach

558

525

404

393

Jake Kline (Baseball)

Yves Auriol (Fencing)

*Bob Bayliss (MTennis)

Digger Phelps (MBB)

letics history and success via just four degrees of separation (Kline to DeCicco to Auriol to McGraw).

McGraw reached two other mileposts on Dec. 2 vs. Eastern Michigan, as she coached her 700th game at Notre Dame, as well as

her 300th at Purcell Pavilion.

As it turned out, that EMU game also saw the school honor McGraw with an on-court postgame celebration for her 500th win, capped by a visit from her 19-year-old son, Murphy, who secretly drove four hours from his college

Notre Dame Superlatives In The BIG EAST Era (1995-96 to present)

Longest winning streak: 23 games (Nov. 17, 2000-Feb. 14, 2001)

Longest BIG EAST winning streak: 11 games (Jan. 3-Feb. 14, 2001)

Longest losing streak: 3 games, four times (most recently: Feb. 24-March 3, 2007)

Longest BIG EAST losing streak: 3 games, twice (most recently: Feb. 24-March 3, 2007)

Most points scored in a game: 111 vs. West Virginia, Jan. 7, 1999

Most points scored in a BIG EAST game: 111 vs. West Virginia, Jan. 7, 1999

Fewest points scored in a game: 38 vs. Villanova, Jan. 24 2004

Fewest points scored in a BIG EAST game: 38 vs. Villanova, Jan. 24, 2004

Most points allowed in a game: 106 by Connecticut, Dec. 8, 1998

Most points allowed in a BIG EAST game: 106 by Connecticut, Dec. 8, 1998

Fewest points allowed in a game: 31, twice (MR: by Charlotte, Dec. 20, 2009)

Fewest points allowed in a BIG EAST game: 31 by St. John's, Feb. 13, 2002

Largest margin of victory: 59 vs. Charlotte (90-31), Dec. 20, 2009

Largest margin of victory in BIG EAST game: 56 vs. Seton Hall (91-35), Jan. 31, 1998

Largest margin of victory in home game: 59 vs. Charlotte (90-31), Dec. 20, 2009

Largest margin of victory in road game: 53 at Central Michigan (94-41), Nov. 29, 2007

Largest losing margin: 39 at Tennessee (89-50), March 17, 2002

Most points allowed in a win: 93 by Illinois (101-93), Nov. 24, 1998

Most points scored in a loss: 84 vs. Texas A&M (88-84, ot), Dec. 3, 1995

Fewest points scored in a win: 38 vs. Villanova (38-36), Jan. 24, 2004

Fewest points allowed in a loss: 48 vs. Villanova (48-45), Feb. 26, 2002

Largest deficit overcome to win a game: 18 at Vanderbilt (59-57), Dec. 30, 2008

Largest deficit overcome to win a home game: 15 vs. Pittsburgh (72-65), Feb. 28, 2006

Largest lead given up in a loss: 17 vs. Texas Tech (69-65), March 25, 2000

Most consecutive points scored: 31 vs. Pittsburgh, Jan. 18, 1997 Most consecutive points scored (start of game): 26

vs. Dayton, Dec. 13, 2003 Highest field goal percentage: .680 (34-50) vs. Boston

College, Feb. 12, 1997

Lowest field goal percentage: .220 (13-59) at Seton Hall, March 1, 2005

Highest three-point percentage: 1.000 (5-5) vs. Duke, Nov. 17, 2004

Highest free throw percentage: 1.000 (18-18) at Valparaiso, Nov. 30, 2004

Most three-point field goals made: 13, twice (most recently: at Miami (Fla.), Jan. 2, 2002)

Most free throws made: 33, twice (most recently: vs. West Virginia, Feb. 4, 2007)

Most assists: 32 vs. Michigan State, Dec. 11, 1999 Most blocked shots: 16 vs. Boston College, Feb. 10,

2002

Most steals: 24 vs. Charlotte, Dec. 20, 2009 Most turnovers forced: 43 vs. Charlotte, Dec. 20, 2009 Fewest turnovers committed: 3 at Maryland, Nov.

16, 2007



2009-10

Awards



G Ashley Barlow

Preseason All-BIG EAST
Preseason AP Honorable Mention All-American
Preseason Naismith Trophy Watch List
Midseason Wooden Award Top 20 List
BIG EAST Weekly Honor Roll (Nov. 23, Dec. 21)

G Skylar Diggins

Preseason BIG EAST Freshman of the Year
Preseason Naismith Trophy Watch List
Paradise Jam Island Division Most Valuable Player
BIG EAST Freshman of the Week
(Nov. 23, Jan. 11, Jan. 25)
BIG EAST Weekly Honor Roll (Nov. 30)

<u>G Melissa Lec</u>hlitner

Paradise Jam Island Division All-Tournament Team ESPN The Magazine Second-Team Academic All-District BIG EAST Weekly Honor Roll (Jan. 11)

G Lindsay Schrader

State Farm Wade Trophy Watch List
Preseason All-BIG EAST
BIG EAST Weekly Honor Roll (Dec. 7, Jan. 4, Jan. 25)

campus at Indiana University in Bloomington to surprise his mother with a bouquet of flowers and the game ball from her milestone win.

Keeping It Close To Home

Although Notre Dame has traditionally had a national reputation in recruiting circles, in recent seasons, the Irish have found their strongest talent comes from right in their own backyard. In fact, of the 13 players on this year's Notre Dame roster, four are from Indiana, while five others are from states that border Indiana (including sophomore forward **Erica Solomon**, who lived in Oak Park, Mich., and graduated from Detroit Country Day School in 2008 before her family moved back to her birthplace of Charleston, W.Va., this past summer).

What's more, of the five current Notre Dame starters, four are from the state of Indiana — senior guard **Ashley Barlow** (Indianapolis), junior forward **Becca Bruszewski** (Valparaiso) and the all-South Bend backcourt of senior guard **Melissa Lechlitner** and freshman guard **Skylar Diggins** — while the fifth starter (fifth-year senior guard **Lindsay Schrader**) is from Bartlett, Ill., located right outside Chicago.

As if that weren't enough, the quartet of Barlow, Lechlitner, Bruszewski and Schrader have been mainstays in the Irish lineup for the past two seasons and have a combined total of 300 career starts between them.

Schrader reached a personal milestone on Dec. 12 against Valparaiso, becoming the 12th player in school history with 100 starting assignments in her career. Schrader now stands eighth in school history with 112 career starts, including a current streak of 70 in a row (putting her four away from moving into the Notre Dame top five in that category).

Experience Matters

For the first time in Notre Dame women's basket-ball history, four players have hit the 100 games played mark in the same season. Senior guards/ tri-captains Ashley Barlow, Melissa Lechlitner and Lindsay Schrader, along with senior center Erica Williamson, all reached the century mark during the Thanksgiving weekend at the Paradise Jam (Lechlitner and Williamson on Nov. 26 vs. San Diego State, Barlow and Schrader on Nov. 27 vs. South Carolina).

Current Irish assistant coach **Niele Ivey** holds the school record with 132 games played from 1996-2001, while the current Irish senior quartet is closing in on 10th place (127) in that category (Lechlitner at 117, the other three at 116).

Upwardly Mobile

Two of Notre Dame's senior guards and tri-captains — **Ashley Barlow** and **Lindsay Schrader**

— are already members of the program's 1,000-Point Club, and will spend this season trying to work their

ND 1,000-Point Scorers
11. Niele Ivey ('96-'01)......... 1,430
12. Shari Matvey ('79-'83)..... 1,373
13. ◆A. Barlow ('06-pres.)... 1,356
14. Margaret Nowlin ('88-'92)... 1,312
15. ◆L. Schrader ('05-pres.)... 1,293

way up the Irish all-time scoring ladder.

Barlow currently ranks 13th in school history with 1,356 career points, while Schrader is 15th

with 1,293 points. They could be joined by their fellow senior guard and tri-captain, **Melissa Lechlitner**, who has 878 points to date.

Only one other time in program history has Notre Dame fielded three 1,000-point scorers on its roster at the same time — and it literally happened for less than one game. Ruth Riley, Niele Ivey and Kelley Siemon all reached the millennium mark and played on the 2000-01 Irish national championship squad, with Siemon reaching the milestone after scoring 10 points in her final collegiate contest — Notre Dame's 68-66 title-game victory over Purdue in St. Louis.

Tournament Tested

Notre Dame has felt right at home in tournament situations during the past 14 years. Starting with the 1996-97 season, the Irish have won 21 of their last 24 regular-season tournament games

(multi-game events only), most recently capping a three-game run to the 2009 Paradise Jam Island Division championship over the Thanksgiving weekend in the U.S. Virgin Islands.

The only Notre Dame losses during this current stretch were a

ND Regular Season Tournament Titles Since 1996-97

1996-97
Comfort Inn Downtown Classic
1999-2000
Wachovia WBB Invitational
2000-01
Coaches vs. Cancer Challenge
2004-05
Preseason WNIT
2005-06
Duel in the Desert (Gray Div.)
2009-10
Paradise Jam (Island Division)

pair of defeats to third-ranked teams in the Preseason WNIT semifinals (72-59 vs. Tennessee at Ruston, La., in 1996; 75-59 at Maryland in 2007) and a 67-63 overtime setback at No. 20 Colorado on Nov. 15, 2003 in the finals of the WBCA Classic — a game that saw the Buffaloes sink a desperation 30-footer at the end of regulation to force the extra session.

High Value Freshman

Freshman guard **Skylar Diggins** was named the most valuable player in the Island Division of the 2009 Paradise Jam after averaging 16.3 points, 4.7 rebounds and 3.0 assists per game with a .538 field goal percentage (21-of-39) and a .545 three-point ratio (6-of-11) at the tournament.

Diggins, who also earned a spot on the BIG EAST Conference Weekly Honor Roll for her efforts, was the first Notre Dame rookie in a decade to collect all-tournament team honors in a regular-season event. Alicia Ratay was the last to do so, garnering a place on the 1999 Wachovia Women's Basketball Invitational all-tournament team after helping Notre Dame to wins over No. 9/12 North Carolina (99-86) and Liberty (85-68) in Richmond, Va.

Pomp And Circumstance

On Jan. 3, senior center **Erica Williamson** received her bachelor's degree in film, television & theater from Notre Dame's College of Arts and Letters. Williamson, who also serves as the president of the school's Student-Athlete Advisory Council (SAAC), graduated a full semester early and has begun graduate studies this spring.





With Williamson collecting her diploma, all 58 Notre Dame women's basketball student-athletes who have completed their athletic and academic eligibility under head coach **Muffet McGraw** (1987-present) have earned their degrees.

Eight Is Enough (For Now)

Notre Dame had a school-record eight players score in double figures in its 102-57 win over Arkansas-Pine Bluff on Nov. 15 at Purcell Pavilion. That eclipsed the old standard of seven double-digit scorers that was first set on Feb. 6, 1997 vs. Syracuse (90-73 win at the Joyce Center) and matched on Jan. 19, 2008, in a 104-86 win at Georgetown.

Century City

With its 102-57 season-opening win over Arkansas-Pine Bluff on Nov. 15 at Purcell Pavilion, Notre Dame topped the 100-point mark for the 13th time in school history, and the third time in less than two years (104-86 at Georgetown on Jan. 19, 2008;

ND 100-Point Games

11/15/09 @ND 102, UAPB 57 ND 102, @BC 54 11/23/08 1/19/08 ND 104. @G'town 86 11/26/02 @ND 107. ClevSt 65 1/7/99 @ND 111, WVU 90 @ND 101, Illinois 93 11/24/98 1/24/98 @ND 109, PC 60 @ND 103, WVU 58 1/9/97 12/21/90 @ND 109, Marg 56 11/24/89 ND 113, Liberty 35* 12/9/87 @ND 100, Oakland 51 2/8/86 @ND 104, XU 57 @ND 107, XU 61 2/9/95 * - UCF Rotary Classic (Orlando, Fla.)

102-54 at Boston College on Nov. 23, 2008).

Notre Dame also hit the century mark at home for the first time since Nov. 26, 2002, when the Irish toppled Cleveland State, 107-65 in the 2002-03 season opener.

First Impressions

Freshman guard Skylar Diggins had 14 points in the Nov. 15 season opener vs. Arkansas-Pine Bluff, the fifthmost by an Irish rookie in her debut game during the 23-year Muffet McGraw era (1987-88 to

ND Freshmen Debuts Top Scorers (McGraw era)

18 C. LaVere vs. Clev. St., 2002

- 18 *A. Ratay @ Toledo, 1999
- 16 *M. Marciniak vs. Penn St., 199115 C. Washington vs. Liberty, 1989
- 14 ◆S. Diggins vs. UAPB, 2009
- 14 *T. Borton vs. Valpo., 2001
- 14 S. Hills vs. UCLA, 199812 *B. Morgan vs. UIC, 1993
- 11 J. Joyce @ Valparaiso, 2000
- 11 *K. Siemon vs. Butler, 1997

* = starte

present), and the most since **Courtney LaVere** began her career with 18 points in a 2002 win over Cleveland State.

Dishing Thirty-One Flavors

Notre Dame's 31 assists against Arkansas-Pine Bluff on Nov. 15 were the most for the Irish in a single game since Nov. 20, 2000, when they also recorded 31 assists in a 95-65 win over Arizona at the Joyce Center.

Leading the way for Notre Dame on that night was current Irish assistant coach **Niele Ivey**, who had a double-double with 14 points and 11 assists.

Half And Half

During the past decade, Notre Dame has been

nearly unbeatable when it has the lead at halftime. The Irish are 180-17 (.914) since the start of the 2000-01 campaign when they go into the dressing room with the lead, including wins in 108 of their last 119 such contests.

Notre Dame has led at the break in 17 games this season and has gone on to earn victories each time.

The Best Offense Is A Good Defense...

During the past 15 seasons, Notre Dame has discovered that a solid defensive effort can almost certainly guarantee a victory. In fact, since the beginning of the 1995-96 season (Notre Dame's first in the BIG EAST Conference), the Irish have an amazing 204-14 (.936) record when they hold their opponents below 60 points in a game.

Notre Dame has added nine more wins to the ledger this season with victories over Arkansas-Pine Bluff, Iona, South Carolina, Eastern Michigan, Valparaiso, Charlotte, UCF, Villanova and Providence.

...But Sometimes You Have To Score If You Want To Win

Not resting solely on its defensive laurels, Notre Dame also seemingly has found the magic mark when it comes to outscoring its opponents. During the past 15 seasons (since 1995-96), the Irish are 134-4 (.971) when they score at least 80 points in a game. The only blemishes on that record are a pair of overtime losses to Texas A&M (88-84) and Michigan State (87-83) in 1995, a 106-81 loss to Connecticut in 1998, and an 81-80 loss to DePaul in 2008.

Notre Dame already has added 11 more wins to this ongoing record with its conquests of Arkansas-Pine Bluff, Iona, No. 23/24 San Diego State, No. 20/17 Oklahoma, IPFW, Valparaiso, Charlotte, Villanova, South Florida and Providence.

Now That's A Home Court Advantage

One of the hallmarks of Notre Dame's success has been its stellar play at home. In fact, the Irish have been virtually untouchable at home in recent years, winning 184 of their last 208 games (.885) at the 9,149-seat Purcell Pavilion, including winning streaks of 51 and 25 games in that span. Notre Dame also has a 103-17 (.858) record in BIG EAST Conference play at the former Joyce Center, sporting a 31-game league winning streak at home before it ended with a 48-45 loss to Villanova in the '02 home finale.

The Irish have been particularly strong when it comes to non-conference games at home, winning 83 of their last 90 non-BIG EAST contests (.922) at Purcell Pavilion, dating back to the 1994-95 season. Five of the seven losses in that span came at the hands of Big Ten Conference opponents (four by 12 points or less) — Wisconsin in 1996 (81-69), Purdue in 2003 (71-54), Michigan State in 2004 (82-73 OT), Indiana in 2006 (54-51) and Minnesota in 2009 (79-71) — with the other two defeats coming to Tennessee in 2005 (62-51) and 2008 (87-63). The Purdue loss also snapped a

Notre Dame Student-Athletes Rank Among Nation's Best

By virtually any measurement, the University of Notre Dame wins the 2009 national championship for graduating its student-athletes.

Whether measured by the federal government in its Department of Education report or by the NCAA through its Graduation Success Rate (GSR) numbers, graduation rates for Notre Dame student-athletes rank either number one or among the handful of national leaders in all major categories among all major football-playing colleges and universities.

Notre Dame's institutional research found that Irish student-athletes ranked number one in eight of 10 major categories, ranking second in one and third in another. Those are far and away the best results for Notre Dame in the five years the NCAA has published both the GSR and federal numbers. The eight top rankings are four more than ever achieved in any other year (the four No. 1 rankings came in 2008).

Notre Dame led the nation in the GSR ratings for all student-athletes (at 99), while also ranking first in both the GSR and federal standings for male student-athletes (98 GSR, 88 federal), female student-athletes (100 GSR, 94 federal) and black student-athletes (97 GSR, 85 federal) — as well as first in the GSR listing for football student-athletes (96).

In calculations for all student-athletes in all sports, Notre Dame was first among the FBS schools in the GSR figures initiated in 2005 by the NCAA. The University's 99 percent GSR for all its student-athletes ranked ahead of the 98 figure for the U.S. Naval Academy. Using the federal formula, Notre Dame graduated a four-year average of 90 percent of its student-athletes, just behind Stanford at 91 percent.

Notre Dame graduated 94 percent of all women competing in varsity athletics, to rank first among its peer institutions based on the federal calculations (ahead of Stanford, Northwestern and Rice at 93). Notre Dame also graduated 85 percent of its black student-athletes, ranking first nationally based on the federal rate.

In the GSR standings, the Irish scored a sweep. In addition to its number-one ranking for all student-athletes, Notre Dame finished tied for first (with the Naval Academy) among female student athletes at 100, first among male student-athletes at 98 percent (ahead of the Naval Academy and Duke at 97), and first among black student-athletes at 97 percent (ahead of the Naval Academy and Vanderbilt at 93).

The NCAA also calculated graduation rates over a 10-year period (student-athletes who entered from 1993-94 through 2002-03). During those 10 years, Notre Dame had 635 student-athletes who exhausted their eligibility — and 100 percent of them graduated within the allotted six-year period. By comparison, Northwestern had a 100 percent rate, Vanderbilt, Duke and Boston College recorded 99 percent, and Rice had a 98 percent rate.

Academic All-Americans

Entering the 2009-10 academic year, Notre Dame ranks second in the nation with 210 Academic All-America® selections, including a national-best 84 in the past decade. The Academic All-America® Program is administered by the College Sports Information Directors of America (CoSIDA), whose membership votes on the award winners, and the program is sponsored by ESPN The Magazine.

The Notre Dame women's basketball program has produced five Academic All-America® honorees in its 33-year history, with those five players winning a total of seven citations. In addition, two-time first-team Academic All-America® pick Ruth Riley was tapped as the 2001 Academic All-America® Women's Basketball Team Member of the Year, as well as the Academic All-America® Team Member of the Year. Riley also is one of only 12 student-athletes in Notre Dame history to earn All-America and Academic All-America® honors twice in her career.

Megan Duffy was the latest honoree in 2006, when she was named a first-team Academic All-America® selection, becoming the second Irish player to attain that distinction.

ND Women's Basketball Academic All-Americans

Megan Duffy	2006 (First Team)
Maggie Lally	1980, 1981 (Second Team)
Shari Matvey	1981 (Second Team)
Ruth Riley	2000, 2001* (First Team)
Mary Beth Schueth	1983 (Second Team)

^{* -} also Academic All-America® Women's Basketball Team Member of the Ye and Academic All-America® Team Member of the Year



Notre Dame Enjoys Successful Tour of Europe In Summer of 2009

In May 2009, the Notre Dame women's basketball program embarked on a memorable 11-day adventure to France, Monaco and Italy, visiting some of the world's most historic landmarks, including the Eiffel Tower in Paris, the Prince's Palace in Monaco, picturesque Lake Como in the foothills of the Italian Alps, the famed El Duomo cathedral in Milan, the Colosseum and Forum in Rome, as well as St. Peter's Basilica and the Sistine Chapel located at The Vatican.

The Irish also had the chance to play three exhibition games against international opponents on the tour, winning all three contests against the French Junior National Team (77-44) and Italian professional teams GEAS Sesto San Giovanni (78-68) and Roma Athena Basket (94-39). The win over the French side was particularly noteworthy, as it came only weeks before France won the gold medal at the European U20 Championships with much of the same team that faced the Irish last May.

Senior guard/tri-captain Ashley Barlow led Notre Dame in scoring (13.0 ppg.) and three-point percentage (.727, 8-11) on the trip, while junior forward Becca Bruszewski was second in scoring (12.0 ppg.) and fourth in rebounding (5.7 rpg.). Other statistical leaders included: fifth-year senior guard Lindsay Schrader (6.3 rpg.), sophomore guard Natalie Novosel (3.3 spg.), senior guard Melissa Lechlitner (3.3 apg.) and sophomore forward Erica Solomon (2.5 bpg.).

Decade Recap

Overall record

The recently-completed decade of the 2000s represented the most successful 10-year period in the 33-year history of the Notre Dame women's basketball program. Here's a look at some of the Fighting Irish numbers from the decade gone by:

Notre Dame Women's Basketball - 2000-09

BIG EAST regular season record	117-43 (.731)
Home record	134-20 (.870)
Road record	80-47 (.630)
Neutral site record	25-18 (.581)
NCAA National Champions	2001

NCAA Sweet 16s 5 (2000, 2001, 2003, 2004, 2008) NCAA Tournament bids 10 (2000-09) **BIG EAST Regular Season Champions** 2001 (tied) Regular Season Tournament Titles

2000 Coaches vs. Cancer Challenge 2004 Preseason WNIT 2005 Duel in the Desert (Gray Division) 2009 Paradise Jam (Island Division)

239-85 (.738)

Weeks in AP poll	125
Weeks in top 10 of AP poll	63
Weeks in top 5 of AP poll	35
Weeks at No. 1 in AP poll	6

All-America Selections

10 Ruth Riley (2000, 2001) Alicia Ratay (2000, 2002) Niele Ivey (2001) Jacqueline Batteast (2004, 2005) Megan Duffy (2005, 2006) Charel Allen (2008)

Academic All-America Selections

Ruth Riley (2000, 2001) Megan Duffy (2006)

BIG EAST Players of the Year

Ruth Riley (2001) Jacqueline Batteast (2005)

RIG EAST Rookies of the Year

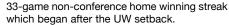
Alicia Ratay (2000)

Jacqueline Batteast (2002)

BIG EAST Coach of the Year

Muffet McGraw (2001) Other BIG EAST award winners 8 (4 players) 21 (9 players)

All-BIG EAST Selections **BIG EAST All-Freshman Selections**



Since its inaugural season in 1977-78, Notre Dame has played all of its games at the former Joyce Center, posting a 334-85 (.797) record at the venerable facility. Three times (1999-2000, 2000-01 and 2003-04), the Irish went a perfect 15-0 at home, setting a school record for home wins in a season.

It's Fan-Demonium At Notre Dame

If the preseason was any indication, Notre Dame women's basketball is easily the hottest ticket in South Bend. For the first time in school history, all Irish women's basketball season ticket packages (close to 7,500) have been sold, including more than 1,000 packages to first-time season ticket purchasers when they went on sale Aug. 14. Furthermore, fans were waiting in line at the Purcell Pavilion ticket office as early as 4:30 that morning, more than four hours before the ticket windows opened. Those early birds were rewarded with a visit from Irish head coach Muffet McGraw, who delivered coffee and bagels, courtesy of McGraw and athletics director Jack Swarbrick.

While it's likely that some tickets will be made available for individual games during the weeks and days prior to the contests, there's a very real possibility that Notre Dame could approach a sell out for every one of its regularseason home games at the newly-refurbished 9,149-seat Purcell Pavilion. In fact, the crowd of 9,080 for the Nov. 15 win over Arkansas-Pine Bluff was the largest season-opening audience in program history, more than 1,100 higher than the old mark set in 2001-02 (7,960 vs. Valparaiso).

Through 11 home games this season, Notre Dame is averaging 8,505 fans per game, putting the Irish nearly 700 fans ahead of their school-record attendance average of 7,825 fans per game, also set in 2001-02.

Notre Dame has posted eight sellouts in program history, the most recent coming on Jan. 24, when the Irish drew 9,149 fans to Purcell Pavilion for their win over No. 16/11 West Virginia - it was the second women's basketball sellout since the renovated arena opened this fall (the other capacity crowd coming on New Year's Eve for a win over No. 18/16 Vanderbilt).

Irish On Your Radio Dial

Beginning with the 2008-09 athletics year, the Notre Dame athletics department announced it had partnered with the LeSEA Broadcasting Network, making Pulse FM (96.9/92.1) the new radio home of Notre Dame women's basketball in the South Bend market.

LeSEA originates all Notre Dame women's basketball games, with those events carried on Pulse FM (96.9/92.1), marking a return to the FM side of the dial for the first time since the 1998-99 season. Combined, these two stations blanket the nation's No. 89 media market (South Bend-Elkhart), covering a 21-county area in northern Indiana and southwest Michigan that contains more than 1.35 million listeners (better than 800,000 in the

greater South Bend area alone). All told, Notre Dame's women's basketball network stretches from Kalamazoo, Mich., to the north, North Judson, Ind., to the west, Macy, Ind., (home of former Irish All-America center Ruth Riley) to the south, and LaGrange, Ind., to the east.

Women's basketball game broadcasts also continue to be streamed live and free of charge on Notre Dame's official athletics web site (www.UND.com) through the Fighting Irish All-Access multimedia package.

Bob Nagle, the voice of Notre Dame women's basketball from 1996-97 through 1998-99 (including the program's first NCAA Final Four berth in 1997), returns for his second season in his second stint as the radio play-by-play broadcaster for the Irish.

Notre Dame On The Small Screen

Notre Dame will have at least 18 games televised during the 2009-10 season. Highlighting this year's broadcast schedule are 11 nationally-televised Irish women's basketball contests, including at least six games on the ESPN family of networks and four others on CBS College Sports (check schedule on page 1 of these notes for exact broadcast coverage).

In addition, Notre Dame continues to expand its broadcast reach globally on the Internet. All Irish regular-season home games not selected for commercial TV coverage (with the exception of the Nov. 15 game vs. Arkansas-Pine Bluff) will be webcast live on the official Notre Dame athletics web site, www.UND.com, via the site's free multimedia package, Fighting Irish All-Access. And, the Thanksgiving weekend Paradise Jam was webcast in its entirety through Fox College Sports Broadband on a pay-per-view basis.

This year's TV slate continues a recent trend that has seen the Irish become a regular fixture on television. Beginning with the NCAA championship season of 2000-01 and continuing through this year, Notre Dame has played in 157 televised games, including 104 that were broadcast nationally.

Oh Captain, My Captain

Fifth-year senior guard Lindsay Schrader and senior guards Ashley Barlow and Melissa Lechlitner all return for their second year as team captains for the 2009-10 season. All three players received the captain's honor following a vote of their teammates prior to the season.

This marks the first time in program history that the same players are serving as captains in consecutive seasons.

Irish Sign Three For 2010-11 Season

Notre Dame head coach Muffet McGraw announced Nov. 13 that three of the country's top high school student-athletes have chosen to continue their academic and athletic careers with the Fighting Irish, each signing a National Letter of Intent to attend Notre Dame beginning in the fall of 2010.

Natalie Achonwa (last name pronounced uh-CHAWN-wuh), a 6-3 forward from Guelph, Ontario (St. Mary's Catholic Secondary School/



National Elite Development Academy), **Ariel Braker**, a 6-1 forward from Grosse Pointe Woods, Mich. (Grosse Pointe North High School) and **Kayla McBride**, a 5-11 guard from Erie, Pa. (Villa Maria Academy) all made their official commitments to the Fighting Irish during the early signing period, which ended Nov. 18.

All three student-athletes are rated among the top 50 players in the country by various national recruiting services. As a group, this trio is ranked as the No. 10 recruiting class in the country by *All-Star Girls Report* (and a consensus top-16 class by other recruiting services), giving Notre Dame a Top 25 recruiting class for the 14th consecutive year, a streak only two other schools in the country (Connecticut and Tennessee) can match. It's also the third consecutive top-10 recruiting class for the Fighting Irish.

"I'm very excited about the class that we're signing this year," McGraw said. "I think we really addressed our needs, with three very good players coming in. They're going to change the way we do some things at both ends of the floor next year. We're going to be able to be more aggressive on defense because we're adding athleticism, length and speed, and on offense, we'll look at ways that we can take advantage of the size that we're going to have. It will probably be a whole new look, going from the more guard-oriented team that we have now, to next year when we'll have some depth in the post as well."

"Notre Dame emphasized strengthening their perimeter game and did so with size, athleticism and versatility," said **Dan Olson**, director of the *Collegiate Girls Basketball Report*.

The full press release, with a complete look at the newest members of the Notre Dame women's basketball program, is available online at http://www.und.com/sports/w-baskbl/spec-rel/111309aab.html.

Irish Fans Crave Another Big Mac Attack

It's year three of Notre Dame's wildly-successful "Big Mac" promotion, offering fans a coupon for a free Big Mac from South Bend-area

McDonald's restaurants if the Irish score at least 88 points in a home game.

In the three-year history of the promotion (and counting exhibition games), Notre Dame has hit the 88-point mark 17 times, including wins this year over Indianapolis, Arkansas-Pine Bluff, IPFW, Valparaiso and Charlotte.

It should come as no surprise that in the short history of the promotion, the Notre Dame player 2009-10
*Indianapolis Solomon FT
UAPB Bruszewski FT
IPFW Williamson FG
Valparaiso Novosel 3FG
Charlotte Christiansen 3FG
2008-09

ND's "Big Mac Baskets"

*Gannon Novosel FT Evansville Solomon FG Loyola-Chicago Novosel FG Syracuse Lechlitner FG 2007-08

*So. Indiana Williamson FG
*Hillsdale Mallory FT
Miami (Ohio)
Boston Coll.
Canisius Mallory FG
Canisius Mallory FG
Valparaiso Mallory FT
Marquette So. Florida

with the most "Big Mac" baskets shares the same initials with the tasty burger - junior

guard **Brittany Mallory**, who sent the crowd home happy (and presumably with full bellies) four times during the promotion's inaugural run in 2007-08.

And for those tracking such things (or perhaps falling under the heading of "SID has too much time on his hands"), 10 different players have converted the "burger ball", including nine current members of the Irish roster.

What's more, of the 17 Big Mac games to date, nine have been reached on two-point baskets, five on free throws, and three on three-pointers.

Irish Lend Hand For Haiti Earthquake Relief

Fundraising efforts held in conjunction with two University of Notre Dame home basketball games have resulted in more than \$250,000 in donations that will go toward relief efforts in Haiti in the aftermath of the devastating earthquake that hit the island nation on Jan. 12.

Through the generosity of fans and alumni, as well as contributions from the University and the Notre Dame Monogram Club, the money was raised at the men's and women's basketball games that were played Jan. 23 and 24, respectively, at Purcell Pavilion.

Notre Dame donated full gate receipts and net concession revenue from both games to the relief effort. In addition, a collection organized by the Notre Dame Student-Athlete Advisory Council (SAAC) — led by president and current Irish women's basketball senior center **Erica Williamson**, as well as baseball player **Ryan Connolly** and rower **Emily Crosby** — raised more than \$25,000 from fans and alumni who contributed during the games. The Monogram Club added a \$10,000 matching gift to the student total

Money raised will benefit short-term needs and long-term rebuilding efforts in Haiti and will be distributed to the Notre Dame Haiti Program, which works to eradicate the debilitating mosquito-borne disease lymphatic filariasis; the Congregation of Holy Cross, which has served in Haiti since 1944 and was heavily affected by the earthquake; and Catholic Relief Services, the international humanitarian agency of the Catholic community in the United States.

Next Game: Cincinnati

The Irish head back on the open road Tuesday for a 7 p.m. (ET) BIG EAST contest at Cincinnati. The Bearcats (10-11, 3-6), under the guidance of first-year head coach (and former Connecticut assistant) **Jamelle Elliott**, are off this weekend, having most recently earned a 74-68 overtime win at Louisville on Feb. 2.

Following an intensive five-month, \$26.3 million interior renovation, the arena for the newly-christened **Purcell Pavilion at the Joyce Center** made its regular season women's basketball debut on Nov. 15 when Notre Dame defeated Arkansas-Pine Bluff, 102-57.

The UAPB game was part of the culmination of a two-year project to upgrade the home for Notre Dame basketball and volleyball.

The first (exterior) phase of the project, that began in September 2008, involved construction of a new three-story structure at the south end of the arena. That structure included a new three-story lobby, which houses the Notre Dame ticket operations (approximately 4,500 square feet) and a varsity shop to sell apparel and souvenirs (approximately 3,000 square feet), in addition to a new club seating and hospitality area.

Replacement of the existing arena seating footprint, including installation of single-color chair-back seating throughout the arena, began following the University's Commencement Exercises in May 2009 and was completed in time for the Irish volleyball team to play the first athletic event in the facility on Oct. 30 (a 3-1 win over Seton Hall).

One of the other unique features of this renovation stage was an intensive theming initiative on the upper concourse inside the arena walls, featuring many of the historic moments and visitors to the arena during its four-decade history. In addition, the facility signage took on a Celtic script, while the evolution of the distinctive Notre Dame monogram logo is prominently displayed on the concourse.

The University announced in October 2007 that this ambitious arena renovation had received a \$12.5 million leadership gift from Notre Dame alumnus and Trustee **Philip J. Purcell III**, the retired chairman and chief executive officer of Morgan Stanley.

Additional cornerstone donations were made by: Vincent J. Naimoli ('59), whose \$5 million contribution led to the creation of the new Naimoli Family Club Room, and South Bend-area auto dealership owner Mike Leep Sr., whose generous gift has been recognized with the naming of the Mike Leep Sr. Varsity Shop.

Both of those areas, along with the three-story Rosenthal Atrium (named for former Notre Dame director of athletics **Dick Rosenthal**) opened to the public on Jan. 9, 2010, when the Irish basketball teams swept a BIG EAST doubleheader (women defeated Villanova, 81-46; men upset No. 8 West Virginia, 70-68).

Purcell Pavilion was officially dedicated at the Feb. 4 men's basketball game vs. Cincinnati, while the Naimoli Family Club Room will be dedicated at Saturday's women's basketball game vs. Pittsburgh.

Top Purcell Pavilion Crowds

Top	Purce l	ll Pavilion Crov	ıds 💮	
Rk.	Date	Opponent	Result	Atten.
T1.	1/15/01	#1 Connecticut	W, 92-76	11,418*
T1.	2/24/01	Georgetown	W, 65-53	11,418*
T1.	12/31/05	#1 Tennessee	L, 51-62	11,418*
<u>T1.</u>	1/5/08	#3 Tennessee	L, 63-87	11,418*
T1.	1/27/08	#1 Connecticut	L, 64-81	11,418*
T1.	12/7/08	#17 Purdue	W, 62-51	11,418*
7.	12/2/07	Michigan	W, 77-46	10,825
8.	1/27/09	Rutgers	L, 68-78	10,082
9.	2/8/09	#25 DePaul	W, 62-59	10,011
10.	2/10/02	#16 Boston College	W, 60-44	9,676
<u>11.</u>	3/19/01	Michigan (NCAA)	W, 88-54	9,597
12.	12/3/06	Indiana	L, 51-54	9,494
13.	1/4/03	#7 Purdue	L, 54-71	9,483
T14.	12/31/09	#18 Vanderbilt	W, 74-69	9,149*
T14.	1/24/10	#16 West Virginia	W, 74-66	9,149*
16.	11/15/09	ArkPine Bluff	W, 102-57	9,080
<u>17.</u>	1/9/10	Villanova	W, 81-46	8,917
18.	1/26/02	#16 Virginia Tech	W, 64-57	8,878
<u>19.</u>	2/10/08	#15 Pittsburgh	W, 81-66	8,831
20.	12/20/09	Charlotte	W, 90-31	8,821
* = in	dicates sello	ut crowd (11,418 thru '08	-09; currently	9,149)

* = indicates sellout crowd (11,418 thru '08-09; currently 9,149) Rankings from AP poll // **Boldface** games played this season







Notre Dame on the BIG EAST Conference and NCAA statistical leaderboards

Individual Statistics						
	E	BIG EAST - All Games		NCAA Division I	BIG EA	ST - Conference Games Only
Category	Rank	Leader	Rank	Leader	Rank	Leader
Scoring (Top 30 BIG EAST / T	Top 100 NCAA)					
Skylar Diggins	13.7 14	19.0, Sugar Rodgers, GU	_	25.8, Andrea Riley, Oklahoma St.	14.8, 10	19.7, Sugar Rodgers, GU
Ashley Barlow	11.9 24		_		11.5, 25	
Rebounding (Top 20 BIG EAS	ST / Top 100 NC	AA)				
Lindsay Schrader	7.9 8	10.6, Jessica Lawson, USF	_	14.4, Judie Lomax, Columbia	8.9, 6	10.0, two tied
Offensive Rebounds (Top 15	BIG EAST)					
Lindsay Schrader	2.6 —	4.4, Chelsea Cole, PITT		not kept	2.8, t-8	4.4, Chelsea Cole, PITT
Defensive Rebounds (Top 15	BIG EAST)					
Lindsay Schrader		7.1, Jessica Lawson, USF		not kept	6.1, 5	6.7, Da'Shena Stevens, STJ
Assists (Top 15 BIG EAST / T	op 100 NCAA)					
Melissa Lechlitner	3.3 13	6.5, Sarah Miles, WVU	_	9.3, Courtney Vandersloot, Gonzaga	3.3, 12	6.1, Sarah Miles, WVU
Ashley Barlow	2.4 —		_		2.9, t-13	
Assist/Turnover Ratio (Top 15	BIG EAST / To	p 100 NCAA)				
Melissa Lechlitner	1.3 9	2.2, Maya Moore, UCONN	_	3.19, Allison Lacey, Iowa State	1.3, 5	1.9, Maya Moore, UCONN
Steals (Top 15 BIG EAST / To	p 100 NCAA)					
Skylar Diggins	2.4 t-3	3.0, Sarah Miles, WVU	78	4.4, Kevi Luper, Oral Roberts	2.8, 2	2.8, Sarah Miles, WVU
Ashley Barlow	2.2 5		_		2.0, t-8	
Brittany Mallory	1.8 14		_		1.5, —	
Field Goal Percentage (Top 1	5 BIG EAST / To	p 100 NCAA)				
Lindsay Schrader		.624, Tina Charles, UCONN	_	.668, Carolyn Swords, Boston College	.593, 4	.692, Vionca Murray, SU
Free Throw Percentage (Top	15 BIG EAST / T	Гор 100 NCAA)				
Ashley Barlow		.912, Chelsea Marandola, PC	-	.934, Kelsey Luna, Indiana State	.857, 5	1.000, Chelsea Marandola, PC
Three-Point Percentage (Top						
Skylar Diggins	.373 13	.470, Chelsea Marandola, PC	; _	.536, Maggie Cosgrove, Sacred Heart	.400, 7	.531, Kelly McManmon, STJ

Conference stats through Feb. 5 // NCAA stats through Feb. 4

bold = BIG EAST leader OR NCAA Top 25

332 Division I teams

Team Statistics

		BI	G EAST - All Games		NCAA Division I	BIG EA	ST - Conference Games Only
Category		Rank	Leader	Rank	Leader	Rank	Leader
Scoring Offense	79.4	2	83.7, Connecticut	7	85.3, Oregon	74.1, 2	80.1, Connecticut
Scoring Defense	60.4	10	44.6, Connecticut	96	44.6, Connecticut	62.6, t-9	42.2, Connecticut
Scoring Margin	+19.0	2	+39.0, Connecticut	8	+39.0, Connecticut	+11.5, 2	+37.9, Connecticut
FT Percentage .6	89 (346-502)	9	.757, Connecticut	149	.809, Drexel	.729 (124-170), 5	.779, Connecticut
FG Percentage .44	7 (604-1352)	2	.527, Connecticut	25	.527, Connecticut	.434 (216-498), 3	.515, Connecticut
FG Pct. Defense .39	5 (470-1191)	13	.304, Connecticut	170	.304, Connecticut	.428 (187-437), 14	.280, Connecticut
3-Point FG Pct3	48 (113-325)	1	.348, Notre Dame	65	.412, Sacred Heart	.325 (37-114), 7	.396, St. John's
3-Point FG Pct. Def	310 (85-274)	9	.249, Connecticut	145	.238, Wake Forest	.320 (33-103), 9	.227, Connecticut
3-Point FG Made	5.4	t-6	7.5, Villanova	139	10.4, Morehead State	4.6, 10	7.4, Villanova
Rebounding	40.8	8	45.8, Syracuse		not kept	36.2, 11	42.0, Syracuse
Opponent Rebounding	36.2	11	29.6, Connecticut		not kept	36.9, 8	30.9, Connecticut
Rebounding Margin	+4.6	6	+12.7, Connecticut	54	+15.7, Liberty	_(-0.7), 11	+10.6, Connecticut
Offensive Rebounds	15.2	6	17.3, Syracuse		not kept	14.1, 5	15.4, Pittsburgh
Defensive Rebounds	25.6	8	29.9, Connecticut		not kept	22.1, 14	30.1, Connecticut
Blocked Shots	3.3	9	5.6, Pittsburgh	148	7.5, Baylor	1.8, 15	5.4, Rutgers
Assists	18.1		20.6, Connecticut		20.6, Connecticut		20.1, Connecticut
Steals	13.8	2	14.1, Georgetown	3	15.5, Oral Roberts	12.0, 2	12.4, Georgetown
Turnover Margin	+7.5	2	+8.8, Georgetown	4	+8.82, Georgetown	+7.3, 1	+7.3, Notre Dame
Turnover Average	17.4		not kept	126	12.3, New Mexico		not kept
Assist/Turnover Ratio	1.0	2	1.4, Connecticut	14	1.41, Connecticut	1.0, 2	1.4, Connecticut
Personal Fouls	17.3		not kept	160	-,		not kept
Won-Loss Percentage	.952		not kept	3	1.000, two tied		not kept

Conference stats through Feb. 5 // NCAA stats through Feb. 4

bold = BIG EAST leader OR NCAA Top 25

332 Division I teams







2009-10 University of Notre Dame Women's Basketball Results

Overall Record: 20-1 (Home: 11-0, Away: 6-1, Neutral: 3-0); BIG EAST Conference Record: 7-1

	Notre	Dame	Highs	
--	-------	------	-------	--

Date	ND NR	Opp NR	Opponent	Tim	e/Result	Streak	Record	BEC	Scorer	Rebounder	Assists	<u>Attendance</u>
Nov. 15	4/7		ARKANSAS-PINE BLUFF	W	102-57	W1	1-0		Bruszewski-19	Bruszewski-10	two with 6	9,080
Nov. 19	5/6	21/21	at Michigan State ^{B™}	W	68-67	W2	2-0		Barlow-18	Schrader-14	Novosel-3	5,274
Nov. 22	5/6		IONA	W	80-45	W3	3-0		Diggins-17	Schrader-9	two with 4	8,511
Nov. 26	5/6	23/24	(1) vs. San Diego StateFCS B	W	84-79	W4	4-0		Diggins-21	two with 7	Lechlitner-6	506
Nov. 27	5/6		(1) vs. South CarolinaFCS B	W	78-55	W5	5-0		Lechlitner-15	Barlow-6	Barlow-4	577
Nov. 28	5/6	20/17	(1) vs. Oklahoma ^{FCS B}	W	81-71	W6	6-0		Diggins-16	two with 7	Mallory-5	711
Dec. 2	5/6		EASTERN MICHIGAN	W	69-59	W7	7-0		two with 15	Novosel-8	Novosel-5	8,024
Dec. 8	3/4		IPFW	W	96-60	W8	8-0		Bruszewski-18	Schrader-8	Bruszewski-5	7,776
Dec. 12	3/4		VALPARAISO	W	88-47	W9	9-0		Mallory-22	Schrader-8	Lechlitner-6	8,326
Dec. 20	4/4		CHARLOTTE	W	90-31	W10	10-0		Barlow-19	Barlow-8	Mallory-7	8,821
Dec. 29	3/3		at Central Florida ^{CBS C}	W	85-52	W11	11-0		Mallory-16	Schrader-7	Lechlitner-6	809
Dec. 31	3/3	18/16	VANDERBILT ^{CBS C}	W	74-69	W12	12-0		Schrader-18	Schrader-14	Mallory-5	9,149 (c)
Jan. 4	3/3		at Purdue ^{ESPN2}	W	79-75	W13	13-0		Lechlitner-20	two with 8	two with 4	10,453
Jan. 9	3/3		 VILLANOVABIG EAST TV 	W	81-46	W14	14-0	1-0	Diggins-18	two with 4	two with 3	8,917
Jan. 12	3/3		 SOUTH FLORIDA 	W	81-64	W15	15-0	2-0	Schrader-18	Schrader-13	Barlow-5	8,097
Jan. 16	3/3	1/1	 at Connecticut^{ESPN} 	L	46-70	L1	15-1	2-1	Peters-12	Schrader-9	two with 2	10,167 (c)
Jan. 19	4/5		 at Louisville^{CBS C} 	W	78-60	W1	16-1	3-1	Diggins-20	Schrader-10	Bruszewski-7	6,324
Jan. 24	4/5	16/11	 WEST VIRGINIA^{ESPNU} 	W	74-66	W2	17-1	4-1	Schrader-16	Schrader-12	Barlow-7	9,149 (c)
Jan. 27	3/3		 PROVIDENCE 	W	84-59	W3	18-1	5-1	Schrader-14	Schrader-9	two with 5	7,708
Jan. 30	3/3		 at Syracuse 	W	74-73	W4	19-1	6-1	Diggins-21	Peters-7	Diggins-6	3,436
Feb. 1	3/3		 at Rutgers^{ESPN2} 	W	75-63	W5	20-1	7-1	Diggins-14	Schrader-9	Lechlitner-4	3,648
Feb. 6			 PITTSBURGH 	2	? p.m.							
Feb. 9			 at Cincinnati 	7	p.m.							
Feb. 14			DEPAUL ^{ESPN2}	3	p.m.							
Feb. 16			 at St. John's 	7	p.m.							

BIG EAST Championship (Hartford, Conn. - XL Center)

March 5	First Round	TBA
March 6	Second Round ^{BIG EAST TV}	TBA
March 7	Quarterfinals ^{ESPNU}	TBA
March 8	Semifinals ^{ESPNU}	6/8 p.m.
March 9	FinalESPN	7 n m

• at Georgetown

• MARQUETTE

• at Seton Hall

• CONNECTICUTESPN2

NCAA Championship - First & Second Rounds (Notre Dame, Ind. - Purcell Pavilion at the Joyce Center)

3 p.m.

7 p.m.

2 p.m.

7 p.m.

March 21 First Round ESPN/ESPN2 TBA March 23 Second Round ESPN/ESPN2 TBA

NCAA Regionals (Dayton, Ohio/Kansas City, Mo./Memphis, Tenn./Sacramento, Calif.)

March 27-28 Regional Semifinals ESPN TBA March 29-30 Regional Finals^{ESPN} TBA

NCAA Women's Final Four (San Antonio, Texas - Alamodome)

National Semifinals^{ESPN} April 4 TBA April 6 National Championship ESPN TBA

All times listed are Eastern and are subject to change

• = indicates BIG EAST Conference game

(1) = Paradise Jam (St. Thomas, U.S. Virgin Islands)

(c) = indicates capacity crowd

NR = national ranking (listed as Associated Press/ESPN-USA Today)

CBS CS = Game televised live on CBS College Sports

BIG EAST TV = Game to be televised live as part of BIG EAST-Regional Sports Networks package

BTN = Game televised live on the Big Ten Network

FCS B = Game webcast live on Fox College Sports Broadband

NOTE: All regular-season home games not scheduled for commercial TV (except Nov. 15) will be webcast live at UND.com

Home games listed in ALL CAPS and played inside Purcell Pavilion at the Joyce Center (capacity 9,149)

2009-10 ATTENDANCE

Totals	Avg.	High
135,463	6,451	10,453 (1/4 - PUR)
93,558	8,505	9,149 (twice)
40,111	5,730	10,453 (1/4 - PUR)
1,794	598	711 (11/28 - OU)
	135,463 93,558 40,111	135,463 6,451 93,558 8,505 40,111 5,730



Feb. 20

Feb. 23

Feb. 27

March 1





2009-10 Notre Dame Women's Basketball Statistics — All Games

Overall Record: 20-1 (Home: 11-0, Away: 6-1, Neutral: 3-0)

Player	GP-GS	MinAvg.	FG-A	Pct.	3FG-A	Pct.	FT-A	Pct.	OR	DR	Tot.	Avg.	PF-DQ	Α	Т	В	S	Pts.	Avg.
Diggins, Skylar	21-17	603-28.7	105-236	.445	25-67	.373	53-71	.746	33	52	85	4.0	48-0	57	60	11	51	288	13.7
Barlow, Ashley	21-21	574-27.3	80-183	.437	31-85	.365	58-74	.784	46	66	112	5.3	33-0	51	37	2	47	249	11.9
Schrader, Lindsay	21-21	552-26.3	97-173	.561	0-1	.000	42-75	.560	54	112	166	7.9	28-0	32	42	4	15	236	11.2
Bruszewski, Becca	20-20	380-19.0	73-154	.474	7-25	.280	30-44	.682	34	41	75	3.8	51-2	31	29	7	17	183	9.2
Lechlitner, Melissa	21-21	597-28.4	60-166	.361	20-45	.444	27-33	.818	8	31	39	1.9	25-0	69	52	3	29	167	8.0
Mallory, Brittany	21-0	393-18.7	54-137	.394	20-61	.328	38-51	.745	20	44	64	3.0	39-0	50	40	2	38	166	7.9
Novosel, Natalie	21-4	342-16.3	42-98	.429	6-16	.375	36-51	.706	19	32	51	2.4	39-0	38	38	4	36	126	6.0
Peters, Devereaux	11-0	192-17.5	26-63	.413	0-1	.000	13-25	.520	22	36	58	5.3	31-0	10	14	11	15	65	5.9
Williamson, Erica	20-1	210-10.5	26-48	.542	0-0	.000	26-41	.634	15	36	51	2.6	29-0	11	12	16	7	78	3.9
Solomon, Erica	11-0	107-9.7	12-31	.387	0-1	.000	13-19	.684	7	7	14	1.3	18-0	10	9	7	7	37	3.4
Turner, Kaila	12-0	89-7.4	11-27.	407	2-12	.167	5-8	.625	1	12	13	1.1	5-0	11	9	0	7	29	2.4
Miller, Fraderica	13-0	110-8.5	14-21	.667	0-0	.000	3-8	.375	15	13	28	2.2	13-0	9	16	2	15	31	2.4
Christiansen, Alena	10-0	38-3.8	4-12	.333	2-8	.250	2-2	1.000	3	4	7	0.7	3-0	0	3	0	5	12	1.2
*Watson, Kellie	1-0	13-13.0	0-3	.000	0-3	.000	0-0	.000	0	1	1	1.0	2-0	1	0	1	1	0	0.0
Team									43	50	93	4.4			4				
Notre Dame	21	4200	604-1352	.447	113-325	.348	346-502	.689	320	537	857	40.8	364-2	380	365	70	290	1667	79.4
Opponents	21	4200	470-1191	.395	85-274	.310	243-359	.677	249	512	761	36.2	420-15	269	523	77	180	1268	60.4

Deadball Rebounds: Notre Dame 71, Opponents 51 // * - no longer on team

Score by Periods	1st	2nd		Total
Notre Dame	836	831	_	1667
Opponents	641	627	_	1268

Gam	9	F	G	G	G	G
N15	ARKPINE BLUFF	Bruszewski	Schrader	Barlow	Lechlitner	Novose
N19	at Michigan State	Bruszewski	Schrader	Barlow	Lechlitner	Novose
N22	IONA	Bruszewski	Schrader	Barlow	Lechlitner	Novose
N26	vs. San Diego State	Bruszewski	Schrader	Barlow	Lechlitner	Novose
N27	vs. South Carolina	Bruszewski	Schrader	Barlow	Lechlitner	Diggins
N28	vs. Oklahoma	Bruszewski	Schrader	Barlow	Lechlitner	Diggins
D2	EASTERN MICHIGAN	Bruszewski	Schrader	Barlow	Lechlitner	Diggins
D8	IPFW	Bruszewski	Schrader	Barlow	Lechlitner	Diggins
D12	VALPARAISO	Bruszewski	Schrader	Barlow	Lechlitner	Diggins
D20	CHARLOTTE	Bruszewski	Schrader	Barlow	Lechlitner	Diggins
D29	at Central Florida	Bruszewski	Schrader	Barlow	Lechlitner	Diggins
D31	VANDERBILT	Bruszewski	Schrader	Barlow	Lechlitner	Diggin
J4	at Purdue	Williamson	Schrader	Barlow	Lechlitner	Diggin
J9	VILLANOVA	Bruszewski	Schrader	Barlow	Lechlitner	Diggin
J12	SOUTH FLORIDA	Bruszewski	Schrader	Barlow	Lechlitner	Diggin
J16	at Connecticut	Bruszewski	Schrader	Barlow	Lechlitner	Diggin
J19	at Louisville	Bruszewski	Schrader	Barlow	Lechlitner	Diggin
J24	WEST VIRGINIA	Bruszewski	Schrader	Barlow	Lechlitner	Diggin
J27	PROVIDENCE	Bruszewski	Schrader	Barlow	Lechlitner	Diggin
J30	at Syracuse	Bruszewski	Schrader	Barlow	Lechlitner	Diggin
F1	at Rutgers	Bruszewski	Schrader	Barlow	Lechlitner	Diggin
F6	PITTSBURGH					
F9	at Cincinnati					
F14	DEPAUL					
F16	at St. John's					
F20	at Georgetown					
F23	MARQUETTE					
F27	at Seton Hall					
M1	CONNECTICUT					

	ecially Stats					
Gam		Paint	OffTO	2ndCh	FBreak	Bench
N15	ARKPINE BLUFF	64/26	41/15	26/14	16/6	47/19
N19	at Michigan State	30/44	23/13	15/17	2/0	20/23
N22	IONA	30/14	34/10	19/2	10/2	37/8
N26	vs. San Diego State	52/48	24/19	13/11	28/18	44/7
N27	vs. South Carolina	34/16	21/13	17/8	6/3	18/25
N28	vs. Oklahoma	36/44	25/23	15/7	14/26	30/9
D2	EASTERN MICHIGAN	38/28	18/14	6/8	6/8	12/13
D8	IPFW	62/12	37/11	15/4	18/2	41/22
D12	VALPARAISO	34/22	36/14	21/14	2/0	48/24
D20	CHARLOTTE	32/20	44/13	20/7	6/4	52/6
D29	at Central Florida	50/16	36/17	12/6	8/4	36/16
D31	VANDERBILT	34/42	11/23	22/10	2/6	16/13
J4	at Purdue	*	16/6	10/7	*	15/18
J9	VILLANOVA	44/14	40/8	4/6	6/2	33/20
J12	SOUTH FLORIDA	42/36	30/20	5/9	6/2	21/11
J16	at Connecticut	28/44	21/28	12/10	7/10	20/7
J19	at Louisville	32/36	18/11	9/13	2/4	9/5
J24	WEST VIRGINIA	30/28	19/23	20/8	4/2	13/10
J27	PROVIDENCE	52/26	24/18	17/10	8/4	31/13
J30	at Syracuse	20/38	23/16	14/17	8/17	20/15
F1	at Rutgers	34/34	17/9	10/11	10/12	17/12
F6	PITTSBURGH					
F9	at Cincinnati					
F14	DEPAUL					
F16	at St. John's					
F20	at Georgetown					
F23	MARQUETTE					
F27	at Seton Hall					
M1	CONNECTICUT					
*	oints not tracked by home s	etatietice crov	,			

Specialty State (ND/Opp)







2009-10 Notre Dame Women's Basketball Statistics — BIG EAST Games

Overall Record: 7-1 (Home: 4-0, Away: 3-1)

Player	GP-GS	MinAvg.	FG-A	Pct.	3FG-A	Pct.	FT-A	Pct.	OR	DR	Tot.	Avg.	PF-DQ	Α	Т	В	s	Pts.	Avg.
Diggins, Skylar	8-8	243-30.4	45-98	.459	12-30	.400	16-23	.696	11	15	26	3.3	19-0	21	23	2	22	118	14.8
Barlow, Ashley	8-8	239-29.9	29-69	.420	10-33	.303	24-28	.857	14	25	39	4.9	17-0	23	15	1	16	92	11.5
Schrader, Lindsay	8-8	221-27.6	35-59	.593	0-0	.000	16-28	.571	22	49	71	8.9	10-0	11	16	2	4	86	10.8
Lechlitner, Melissa	8-8	239-29.9	26-70	.371	7-16	.438	12-13	.923	5	7	12	1.5	8-0	26	20	1	8	71	8.9
Bruszewski, Becca	8-8	157-19.6	25-62	.403	2-10	.200	10-13	.769	10	14	24	3.0	22-1	12	7	2	7	62	7.8
Peters, Devereaux	8-0	149-18.6	20-41	.488	0-1	.000	10-20	.500	14	26	40	5.0	21-0	5	12	3	11	50	6.3
Novosel, Natalie	8-0	114-14.3	15-32	.469	2-3	.667	11-15	.733	5	7	12	1.5	9-0	12	11	0	9	43	5.4
Mallory, Brittany	8-0	133-16.6	9-37	.243	4-17	.235	15-17	.882	4	9	13	1.6	15-0	16	13	0	12	37	4.6
Solomon, Erica	1-0	10-10.0	2-4	.500	0-0	.000	0-0	.000	0	0	0	0.0	1-0	2	1	0	2	4	4.0
Williamson, Erica	8-0	69-8.6	7-15	.467	0-0	.000	8-11	.727	7	9	16	2.0	10-0	2	6	3	2	22	2.8
Miller, Fraderica	1-0	5-5.0	0-1	.000	0-0	.000	2-2	1.000	0	0	0	0.0	0-0	0	0	0	2	2	2.0
Turner, Kaila	5-0	13-2.6	2-7	.286	0-3	.000	0-0	.000	0	4	4	0.8	0-0	2	0	0	1	4	0.8
Christiansen, Alena	4-0	8-2.0	1-3	.333	0-1	.000	0-0	.000	1	1	2	0.5	0-0	0	2	0	0	2	0.5
Team									20	11	31	3.9			1				
Notre Dame	8	1600	216-498	.434	37-114	.325	124-170	.729	113	177	290	36.2	132-1	132	127	14	96	593	74.1
Opponents	8	1600	187-437	.428	33-103	.320	94-134	.701	97	198	295	36.9	157-7	115	185	26	62	501	62.6

Deadball Rebounds: Notre Dame 17, Opponents 16

Score by Periods 1st 2nd **Total** 286 307 593 Notre Dame 258 243 501 Opponents

	200)9-1	0 N	otre	e Da	ıme	Poi	nts-	Reb	ounc	ls-A	ssists	;	
Opponent	Solomon	Diggins	Watson	Miller	Peters	Turner	Barlow	Novosel	Mallory	Lechlitner	Schrader	Bruszewski	Christiansen	Williamson
ARKANSAS-PINE BLUFF		14-8-5	0-1-1	11-7-2	INJ	2-1-2	15-5-2	10-4-6	10-6-3	0-4-6	11-2-2	19-10-2	INJ	10-5-0
at Michigan State	2-2-0	9-1-2	INJ	0-0-0	INJ	DNP	18-7-2	6-1-3	5-2-1	7-3-2	12-14-1	5-5-1	DNP	4-1-0
IONA	0-0-1	17-4-3	INJ	2-1-1	INJ	2-1-1	8-5-3	8-3-0	9-4-3	7-2-4	6-9-4	14-3-1	3-1-0	4-1-0
(1) vs. San Diego State	6-4-1	21-6-3	INJ	0-0-0	INJ	DNP	7-7-3	2-2-1	15-2-1	8-4-6	16-7-1	7-0-1	DNP	2-2-1
(1) vs. South Carolina	9-4-1	12-4-2	INJ	0-4-0	INJ	0-0-1	14-6-4	3-3-0	2-3-0	15-1-1	8-5-2	11-4-0	0-0-0	4-1-2
(1) vs. Oklahoma	7-4-2	16-4-4	INJ	DNP	INJ	DNP	12-6-0	8-2-1	15-7-5	5-1-4	11-6-0	7-7-1	DNP	0-0-0
EASTERN MICHIGAN	0-0-0	15-6-1	INJ	0-2-0	INJ	DNP	5-5-3	7-8-5	5-3-2	8-0-4	15-7-1	14-6-1	DNP	DNP
IPFW	DNP	9-3-0	INJ	6-6-2	INJ	5-2-3	12-0-3	10-6-4	9-4-3	2-2-0	14-8-3	18-2-5	0-1-0	11-4-2
VALPARAISO	DNP	6-4-3	INJ	4-4-2	INJ	3-1-0	11-6-3	12-4-2	22-3-1	3-0-6	9-8-2	11-7-3	0-1-0	7-5-1
CHARLOTTE	8-0-1	9-6-5	INJ	2-2-1	INJ	11-4-1	19-8-1	8-2-1	8-4-7	2-3-0	4-6-0	4-3-2	5-1-0	10-5-1
at Central Florida	1-0-0	12-4-0	INJ	2-2-0	2-2-0	2-0-1	15-2-1	8-3-2	16-4-0	3-1-6	11-7-1	8-1-2	2-1-0	3-1-1
VANDERBILT	0-0-1	15-7-4	INJ	0-0-1	7-8-2	DNP	8-8-2	1-0-1	8-5-5	14-3-3	18-14-0	3-3-0	DNP	0-4-0
at Purdue	0-0-1	15-2-4	*	2-0-0	6-8-3	DNP	13-8-1	0-1-0	5-4-3	22-3-1	15-2-4	ILL	DNP	1-6-1
VILLANOVA	4-0-2	18-2-2	*	2-0-0	6-4-1	2-4-1	7-3-2	6-1-1	8-0-3	11-0-3	5-3-2	7-1-1	2-1-0	3-1-0
SOUTH FLORIDA	DNP	14-4-1	*	INJ	2-4-2	0-0-0	9-11-5	12-2-1	7-1-4	11-1-4	18-13-2	8-4-4	0-0-0	0-1-2
at Connecticut	DNP	6-1-2	*	INJ	12-8-0	2-0-0	10-6-0	0-1-1	3-1-1	0-1-1	6-9-2	4-1-0	DNP	3-3-0
at Louisville	DNP	20-3-2	*	INJ	6-5-0	0-0-0	18-7-3	3-2-0	0-0-1	14-0-2	12-10-2	5-6-7	0-0-0	0-0-0
WEST VIRGINIA	DNP	15-3-3	*	INJ	0-3-0	DNP	10-4-7	8-2-1	5-4-1	12-1-2	16-12-0	8-6-0	DNP	0-0-0
PROVIDENCE	DNP	10-3-4	*	INJ	8-4-0	0-0-1	10-2-4	12-4-5	3-1-1	9-3-5	14-9-3	10-3-0	0-1-0	8-3-0
at Syracuse	DNP	21-6-6	*	INJ	5-7-2	DNP	19-2-0	0-0-2	11-2-4	2-3-5	5-6-0	7-1-0	DNP	4-3-0
at Rutgers	DNP	14-4-1	*	INJ	11-5-0	DNP	9-4-2	2-0-1	0-4-1	12-3-4	10-9-0	13-2-0	DNP	4-5-0
• PITTSBURGH														
at Cincinnati														
• DEPAUL														
4 04 1-11-	-	-			-	-	-		-					

- at St. John's at Georgetown
- MARQUETTE
- at Seton Hall
- CONNECTICUT
- = BIG EAST Conference game // 1 = Paradise Jam (St. Thomas, U.S. Virgin Islands) // * = no longer on team







2009-10 Single Game Highs & Lows

Team Superlatives

NOTRE DAME HIGH	NOTRE DAME LOW	CATEGORY	OPPONENT HIGH	OPPONENT LOW
102 vs. ArkPine Bluff (11/15/09)	46 at Connecticut (1/16/10)	Points/Game	79 by San Diego State (11/26/09)	31 by Charlotte (12/20/09)
58 (1st) vs. ArkPine Bluff (11/15/09)	19 (1st) at Connecticut (1/16/10)	Points/Half	50 (2nd) by San Diego State (11/26/09)	14 (1st) by Charlotte (12/20/09)
42 vs. ArkPine Bluff (11/15/09)	18 at Connecticut (1/16/10)	Field Goals Made	30 by Oklahoma (11/28/09)	13 by Charlotte (12/20/09)
79 vs. ArkPine Bluff (11/15/09)	55 vs. West Virginia (1/24/10)	Field Goal Attempts	69 by San Diego State (11/26/09)	41 by Villanova (1/9/10)
.578 vs. IPFW (12/8/09)	.269 at Connecticut (1/16/10)	FG Percentage	.492 by Oklahoma (11/28/09)	.245 by Charlotte (12/20/09)
10 at Syracuse (1/30/10)	1 at UCF (12/29/09)	3-Point FG Made	11 by IPFW (12/8/09)	1, three times (MR: by Rutgers, 2/1/10)
29 at Syracuse (1/30/10)	7 vs. Villanova (1/9/10)	3-Point FG Attempts	23 by ArkPine Bluff (11/15/09)	7, three times (MR: by Rutgers, 2/1/10)
.571 vs. Villanova (1/9/10)	.111 at UCF (12/29/09)	3-Point FG Percentage	.600 by West Virginia (1/24/10)	.100 by Charlotte (12/20/09)
26 at Rutgers (2/1/10)	7 at Connecticut (1/16/10)	Free Throws Made	23 by Syracuse (1/30/10)	1 by Villanova (1/9/10)
35 vs. Valparaiso (12/12/09)	12 at Connecticut (1/16/10)	Free Throw Attempts	37 by Syracuse (1/30/10)	2 by Villanova (1/9/10)
.889 vs. Charlotte (12/20/09)	.520 vs. ArkPine Bluff (11/15/09)	FT Percentage	.917, twice (MR: by Valparaiso, 12/12/09)	.333 by Charlotte (12/20/09)
58 vs. ArkPine Bluff (11/15/09)	25 vs. Villanova (1/9/10)	Rebounds	49 by Syracuse (1/30/10)	27 by IPFW (12/8/09)
31 vs. ArkPine Bluff (11/15/09)	7 at Connecticut (1/16/10)	Assists	20, twice (MR: by Rutgers, 2/1/10)	4 by Charlotte (12/20/09)
24 vs. Charlotte (12/20/09)	7, twice (MR: at Louisville, 1/19/10)	Steals	17 by ArkPine Bluff (11/15/09)	3, twice (MR: by Louisville, 1/19/10)
10 vs. Vanderbilt (12/31/09)	0 vs. Villanova (1/9/10)	Blocked Shots	9 by Michigan State (11/19/09)	0 by Louisville (1/19/10)
27 vs. ArkPine Bluff (11/15/09)	9, twice (MR: vs. Villanova, 1/9/10)	Turnovers	43 by Charlotte (12/20/09)	13 by Purdue (1/4/10)
27 at Syracuse (1/30/10)	7 vs. Villanova (1/9/10)	Fouls	26 by Rutgers (2/1/10)	12 by Connecticut (1/16/10)

Individual Superlatives

	NOTRE DAME	OPPONENT
Points Scored	22, twice (MR: by Melissa Lechlitner at Purdue, 1/4/10)	32 by Jene Morris of San Diego State (11/26/09)
Field Goals Made	9, twice (MR: by Lindsay Schrader vs. South Florida, 1/12/10)	12 by Jene Morris of San Diego State (11/26/09)
Field Goal Attempts	18 by Skylar Diggins at Syracuse (1/30/10)	25 by Jene Morris of San Diego State (11/26/09)
Highest FG Percentage (min. 5 made)	.833 (5-6), twice (MR: by Lindsay Schrader at Louisville, 1/19/10)	.833 (5-6) by Vionca Murray of Syracuse (1/30/10)
3-Point Field Goals Made	4, four times (MR: by Ashley Barlow/Skylar Diggins at Syracuse, 1/30/10)	6 by Anne Boese of IPFW (12/8/09)
3-Point Field Goal Attempts	12 by Ashley Barlow at Syracuse (1/30/10)	9 by Rekevia Brown of Arkansas-Pine Bluff (11/15/09)
3-Point FG Percentage (min. 2 made)	1.000 (2-2), three times (MR: by Ashley Barlow at Rutgers, 2/1/10)	1.000 (2-2) by Kyle Dougherty of Villanova (1/9/10)
Free Throws Made	8 by Skylar Diggins vs. Iona (11/22/09)	7, three times (MR: by Monique Reid of Louisville, 1/19/10)
Free Throw Attempts	10, three times (MR: by Lindsay Schrader vs. Vanderbilt, 12/31/09)	10 by Monique Reid of Louisville (1/19/10)
Free Throw Percentage (min. 3 made)	1.000 (6-6) by Natalie Novosel vs. Charlotte (12/20/09)	1.000 (7-7) by Jodi Howell of Purdue (1/4/10)
Rebounds	14, twice (MR: by Lindsay Schrader vs. Vanderbilt, 12/31/09)	13 by Tina Charles of Connecticut (1/16/10)
Assists	7, three times (MR: by Ashley Barlow vs. West Virginia, 1/24/10)	9 by Sarah Miles of West Virginia (1/24/10)
Steals	6 by Brittany Mallory vs. Arkansas-Pine Bluff (11/15/09)	6, twice (MR: by Jene Morris of San Diego State, 11/26/09)
Blocked Shots	4 by Devereaux Peters vs. Vanderbilt (12/31/09)	4 by Allyssa DeHaan of Michigan State (11/19/09)
Turnovers	7 by Natalie Novosel vs. Arkansas-Pine Bluff (11/15/09)	9 by Shannon McCallum of Charlotte (12/20/09)
Minutes Played	38 by Melissa Lechlitner at Purdue (1/4/10)	40, three times (MR: by Liz Repella of West Virginia, 1/24/10)







2009-10 Notre Dame Game-By-Game Team Statistics

				Ove	rall	3-P	oint			Rebs.							
Date	Opponent	W/L	Score	FG-A	Pct.	FG-A	Pct.	FT-A	Pct.	Off-Def-Tot	PF-DQ	Α	TO	В	S	1 - 2	Tot
N15	NOTRE DAME	hW	102-57	42-79	.532	5-16	.313	13-25	.520	25-33-58	16-0	31	27	2	21	58-44	102
	ARKPINE BLUFF			21-68	.309	6-23	.261	9-16	.563	18-20-38	21-0	14	33	4	17	34-23	57
N19	NOTRE DAME	aW	68-67	22-65	.338	5-16	.313	19-25	.760	15-29-44	20-0	12	17	6	9	41-27	68
	at Michigan State (21/21	I)		26-64	.406	1-7	.143	14-22	.636	14-31-45	22-2	13	21	9	6	33-34	67
N22	NOTRE DAME	hW	80-45	28-66	.424	8-20	.400	16-24	.667	16-25-41	18-0	21	15	2	21	38-42	80
	IONA			15-42	.357	6-16	.375	9-13	.692	4-26-30	20-0	11	33	4	6	24-21	45
N26	NOTRE DAME	n1W	84-79	32-63	.508	3-11	.273	17-32	.531	13-27-40	19-0	18	20	4	13	44-40	84
	vs. San Diego State (23/			29-69	.420	4-11	.364	17-24	.708	17-26-43	25-2	15	23	3	13	29-50	79
N27	NOTRE DAME	n1W	78-55	31-66	.470	5-18	.278	11-20	.550	16-25-41	20-0	13	11	4	9	44-34	78
	vs. South Carolina			16-50	.320	4-11	.364	19-27	.704	10-24-34	21-0	7	21	2	4	37-18	55
N28	NOTRE DAME	n1W	81-71	30-67	.448	8-19	.421	13-17	.765	12-29-41	18-0	17	19	2	9	41-40	81
	vs. Oklahoma (20/17)			30-61	.492	3-12	.250	8-12	.667	5-26-31	16-0	16	20	4	8	33-38	71
D2	NOTRE DAME	hW	69-59	25-62	.403	4-15	.267	15-20	.750	9-34-43	20-1	17	19	4	11	35-34	69
l	EASTERN MICHIGAN			21-65	.323	2-15	.133	15-23	.652	15-30-45	19-0	10	21	6	11	27-32	59
D8	NOTRE DAME	hW	96-60	37-64	.578	6-11	.545	16-25	.640	12-27-39	17-0	25	20	5	22	41-55	96
	IPFW			19-53	.358	11-22	.500	11-12	.917	8-19-27	17-0	10	31		11	28-32	60
D12	NOTRE DAME	hW	88-47	28-57	.491	8-18	.444	24-35	.686	15-31-46	18-0	23	22	4	17	45-43	88
	VALPARAISO			17-58	.293	2-10	.200	11-12	.917	10-18-28	20-0	6	29	4	9	22-25	47
D20	NOTRE DAME	hW	90-31	29-66	.439	8-20	.400	24-27	.889	19-30-49	14-0	20	26	3	24	43-47	90
	CHARLOTTE	147	05.50	13-53	.245	1-10	.100	4-12	.333	15-21-36	21-1	4	43	4	13	14-17	31
D29	NOTRE DAME	aW	85-52	31-61	.508	1-9	.111	22-34	.647	13-20-33	17-0	14	17	5	21	44-41	85
D04	at UCF	1-14/	74.00	21-49	.429	3-9	.333	7-12	.583	10-21-31	25-0	9	36	3	9	29-23	52
D31	NOTRE DAME	hW	74-69	27-72 28-67	.375 .418	7-17 5-15	.412 .333	13-24 8-15	.542 .533	26-30-56 15-26-41	17-0 20-2	19 19	16 14	10	7 8	40-34 34-35	74 69
J4	VANDERBILT (18/16) NOTRE DAME	-\^/	79-75	26-66	.394	8-21	.381		.826	16-20-36	18-0	18	9	<u>4</u> 5	10	36-43	79
J4	at Purdue	aW	79-75	26-66 27-55	.394 .491	8-21 4-10	.400	19-23 17-25	.680	11-26-37	16-1	20	13	2	3	36-43 39-36	79 75
J9	NOTRE DAME	hW	81-46	32-61	.525	4-10	.400	13-16	.813	7-18-25	7-0	18	9	0	19		81
19	VILLANOVA	TIVV	01-40	3∠-61 18-41	.525 .439	4-7 9-19	.474	1-2	.500	5-24-29	13-0	14	34	2	6	43-38 22-24	46
J12	NOTRE DAME	hW	81-64	33-72	.458	4-14	.286	11-17	.647	20-27-47	16-0	25	14	2	9	37-44	81
012	SOUTH FLORIDA	IIVV	01-04	24-53	.453	4-14	.444	12-17	.706	7-23-30	21-1	16	20	3	5	31-33	64
J16	NOTRE DAME	aL	46-70	18-67	.269	3-19	.158	7-12	.583	20-19-39	17-0	7	19	1	13	19-27	46
310	at Connecticut (1/1)	aL	40-70	27-60	.450	2-18	.111	14-17	.824	14-31-45	12-0	19	18	7	9	42-28	70
J19	NOTRE DAME	aW	78-60	29-58	.500	6-15	.400	14-17	.824	11-22-33	18-0	17	15	3	7	37-41	78
010	at Louisville	avv	70 00	23-51	.451	3-7	.429	11-17	.647	9-20-29	19-1	9	20	0	3	37-23	60
J24	NOTRE DAME	hW	74-66	25-55	.455	3-12	.250	21-29	.724	13-24-37	13-0	14	17	2	10	31-43	74
024	WEST VIRGINIA (16/11)		74 00	25-59	.424	9-15	.600	7-12	.583	13-21-34	22-2	15	20	_	13	42-24	66
J27	NOTRE DAME	hW	84-59	32-66	.485	4-9	.444	16-23	.696	16-21-37	16-0	23	17	1	11	35-49	84
02.	PROVIDENCE		0.00	22-53	.415	3-16	.188	12-14	.857	12-23-35	25-1	9	26	6	7	22-37	59
J30	NOTRE DAME	aW	74-73	24-62	.387	10-29	.345	16-23	.696	13-21-34	27-1	19	18	3	17	53-21	74
	at Syracuse	٠.,	•	24-56	.429	2-12	.167	23-37	.622	19-30-49	19-1	13	25	1	8	39-34	73
F1	NOTRE DAME	aW	75-63	23-57	.404	3-9	.333	26-33	.788	13-25-38	18-1	9	18	2	10	31-44	75
	at Rutgers	٠.,		24-64	.375	1-7	.143	14-18	.778	18-26-44	26-1	20	22		11	23-40	63
1																	

• = BIG EAST Conference game // n1 = Paradise Jam (St. Thomas, U.S. Virgin Islands)







Career

8

8

6

5

2

3

5

3

3

72

31

<u> 16</u>

41

15

14

17 70

7

21

6

2

20

6

9

3

4

3

2

Career

Career

Miscellane Statistics

LEADING SCORER	
Skylar Diggins	8
Lindsay Schrader	5 (25)
Becca Bruszewski	2 (7)
Ashley Barlow	2 (25)
Melissa Lechlitner	2 (8)
Brittany Mallory	2 (3)
Devereaux Peters	1 (1)
LEADING REBOUNDER	3
Lindsay Schrader	12 (52)
Ashley Barlow	4 (24)
Devereaux Peters	3 (9)
Becca Bruszewski	2 (5)
Brittany Mallory	1 (2)
Natalie Novosel	1 (1)
Kaila Turner	1 (1)
italia farrici	<u>'</u>
LEADER IN ASSISTS	
Melissa Lechlitner	8 (41)
Brittany Mallory	4 (6)
Natalie Novosel	4 (6)
Lindsay Schrader	4 (22)
Ashley Barlow	3 (25)
Skylar Diggins	3
Becca Bruszewski	1 (5)
GAMES STARTED	04 (04)
Ashley Barlow	21 (84)
Melissa Lechlitner	21 (53)
Lindsay Schrader	21 (112)
Becca Bruszewski	20 (51)
Skylar Diggins	17
Natalie Novosel	4 (4)
Erica Willamson	1 (52)
CHARGES TAKEN	
Opponents	19
Notre Dame	31
	31
Becca Bruszewski	31 9 (11)
Becca Bruszewski Lindsay Schrader	9 (11) 5 (6)
Becca Bruszewski Lindsay Schrader Ashley Barlow	9 (11) 5 (6) 4 (7)
Becca Bruszewski Lindsay Schrader Ashley Barlow Erica Williamson	9 (11) 5 (6) 4 (7) 4 (16)
Becca Bruszewski Lindsay Schrader Ashley Barlow Erica Williamson	9 (11) 5 (6) 4 (7)
Becca Bruszewski Lindsay Schrader Ashley Barlow Erica Williamson Brittany Mallory Natalie Novosel	9 (11) 5 (6) 4 (7) 4 (16) 3 (3) 3 (4)
Becca Bruszewski Lindsay Schrader Ashley Barlow Erica Williamson Brittany Mallory Natalie Novosel	9 (11) 5 (6) 4 (7) 4 (16) 3 (3) 3 (4)
Becca Bruszewski Lindsay Schrader Ashley Barlow Erica Williamson Brittany Mallory Natalie Novosel Skylar Diggins	9 (11) 5 (6) 4 (7) 4 (16) 3 (3) 3 (4)
Becca Bruszewski Lindsay Schrader Ashley Barlow Erica Williamson Brittany Mallory Natalie Novosel Skylar Diggins Melissa Lechlitner	9 (11) 5 (6) 4 (7) 4 (16) 3 (3) 3 (4) 1 (1)
Becca Bruszewski Lindsay Schrader Ashley Barlow Erica Williamson Brittany Mallory Natalie Novosel Skylar Diggins Melissa Lechlitner Devereaux Peters	9 (11) 5 (6) 4 (7) 4 (16) 3 (3) 3 (4) 1 (1) 1 (1)
Becca Bruszewski Lindsay Schrader Ashley Barlow Erica Williamson Brittany Mallory Natalie Novosel Skylar Diggins Melissa Lechlitner Devereaux Peters 20-POINT SCORING G	9 (11) 5 (6) 4 (7) 4 (16) 3 (3) 3 (4) 1 (1) 1 (1)
Becca Bruszewski Lindsay Schrader Ashley Barlow Erica Williamson Brittany Mallory Natalie Novosel Skylar Diggins Melissa Lechlitner Devereaux Peters 20-POINT SCORING G.	9 (11) 5 (6) 4 (7) 4 (16) 3 (3) 3 (4) 1 (1) 1 (1) AMES 10
Becca Bruszewski Lindsay Schrader Ashley Barlow Erica Williamson Brittany Mallory Natalie Novosel Skylar Diggins Melissa Lechlitner Devereaux Peters 20-POINT SCORING G.	9 (11) 5 (6) 4 (7) 4 (16) 3 (3) 3 (4) 1 (1) 1 (1)
Becca Bruszewski Lindsay Schrader Ashley Barlow Erica Williamson Brittany Mallory Natalie Novosel Skylar Diggins Melissa Lechlitner Devereaux Peters 20-POINT SCORING G. Opponents Notre Dame Skylar Diggins	9 (11) 5 (6) 4 (7) 4 (16) 3 (3) 3 (4) 1 1 (1) 1 (1) AMES 10 5
Becca Bruszewski Lindsay Schrader Ashley Barlow Erica Williamson Brittany Mallory Natalie Novosel Skylar Diggins Melissa Lechlitner Devereaux Peters 20-POINT SCORING G. Opponents Notre Dame Skylar Diggins	9 (11) 5 (6) 4 (7) 4 (16) 3 (3) 3 (4) 1 1 (1) 1 (1) AMES 10 5
Becca Bruszewski Lindsay Schrader Ashley Barlow Erica Williamson Brittany Mallory Natalie Novosel Skylar Diggins Melissa Lechlitner Devereaux Peters 20-POINT SCORING G. Opponents Notre Dame Skylar Diggins Melissa Lechlitner	9 (11) 5 (6) 4 (7) 4 (16) 3 (3) 3 (4) 1 1 (1) 1 (1) AMES 10 5
Becca Bruszewski Lindsay Schrader Ashley Barlow Erica Williamson Brittany Mallory Natalie Novosel Skylar Diggins Melissa Lechlitner Devereaux Peters 20-POINT SCORING G. Opponents Notre Dame Skylar Diggins Melissa Lechlitner Brittany Mallory	9 (11) 5 (6) 4 (7) 4 (16) 3 (3) 3 (4) 1 (1) 1 (1) AMES 10 5 1 (1) 1 (1)
Becca Bruszewski Lindsay Schrader Ashley Barlow Erica Williamson Brittany Mallory Natalie Novosel Skylar Diggins Melissa Lechlitner Devereaux Peters 20-POINT SCORING G. Opponents Notre Dame Skylar Diggins Melissa Lechlitner Brittany Mallory 30-POINT SCORING G.	31 9 (11) 5 (6) 4 (7) 4 (16) 3 (3) 3 (4) 1 (1) 1 (1) AMES 10 5 3 (1) 1 (1) 1 (1)
Becca Bruszewski Lindsay Schrader Ashley Barlow Erica Williamson Brittany Mallory Natalie Novosel Skylar Diggins Melissa Lechlitner Devereaux Peters 20-POINT SCORING G. Opponents Notre Dame Skylar Diggins Melissa Lechlitner Brittany Mallory 30-POINT SCORING G. Opponents	31 9 (11) 5 (6) 4 (7) 4 (16) 3 (3) 3 (4) 1 (1) 1 (1) AMES 3 (1) 1 (1) 1 (1)
Becca Bruszewski Lindsay Schrader Ashley Barlow Erica Williamson Brittany Mallory Natalie Novosel Skylar Diggins Melissa Lechlitner Devereaux Peters 20-POINT SCORING G. Opponents Notre Dame Skylar Diggins Melissa Lechlitner Brittany Mallory 30-POINT SCORING G. Opponents	31 9 (11) 5 (6) 4 (7) 4 (16) 3 (3) 3 (4) 1 (1) 1 (1) AMES 10 5 3 (1) 1 (1) 1 (1)
Becca Bruszewski Lindsay Schrader Ashley Barlow Erica Williamson Brittany Mallory Natalie Novosel Skylar Diggins Melissa Lechlitner Devereaux Peters 20-POINT SCORING G. Opponents Notre Dame Skylar Diggins Melissa Lechlitner Brittany Mallory 30-POINT SCORING G. Opponents Notre Dame	31 9 (11) 5 (6) 4 (7) 4 (16) 3 (3) 3 (4) 1 (1) 1 (1) AMES 3 (1) 1 (1) 1 (1)
Becca Bruszewski Lindsay Schrader Ashley Barlow Erica Williamson Brittany Mallory Natalie Novosel Skylar Diggins Melissa Lechlitner Devereaux Peters 20-POINT SCORING G. Opponents Notre Dame Skylar Diggins Melissa Lechlitner Brittany Mallory 30-POINT SCORING G. Opponents Notre Dame TECHNICAL FOULS	31 9 (11) 5 (6) 4 (7) 4 (16) 3 (3) 3 (4) 1 (1) 1 (1) AMES 3 1 (1) 1 (1) 4 (16) 5
Becca Bruszewski Lindsay Schrader Ashley Barlow Erica Williamson Brittany Mallory Natalie Novosel Skylar Diggins Melissa Lechlitner Devereaux Peters 20-POINT SCORING G. Opponents Notre Dame Skylar Diggins Melissa Lechlitner Brittany Mallory 30-POINT SCORING G. Opponents Notre Dame TECHNICAL FOULS Opponents	31 9 (11) 5 (6) 4 (7) 4 (16) 3 (3) 3 (4) 1 (1) 1 (1) AMES 3 1 (1) 1 (1) 4 (16) 5
Becca Bruszewski Lindsay Schrader Ashley Barlow Erica Williamson Brittany Mallory Natalie Novosel Skylar Diggins Melissa Lechlitner Devereaux Peters 20-POINT SCORING G. Opponents Notre Dame Skylar Diggins Melissa Lechlitner Brittany Mallory 30-POINT SCORING G. Opponents Notre Dame TECHNICAL FOULS	31 9 (11) 5 (6) 4 (7) 4 (16) 3 (3) 3 (4) 1 (1) 1 (1) AMES 10 5 3 (1) 1 (1) 1 (1) AMES 1 (1) 1 (1) 1 (1)

ous Notre Dame
FOUR-POINT PLAYS Opponents 0
Notre Dame 2
Ashley Barlow 1 Becca Bruszewski 1
THREE-POINT PLAYS Opponents 25 Notre Dame 30
Ashley Barlow 7 Skylar Diggins 7 Becca Bruszewski 3
Brittany Mallory 3 Lindsay Schrader 3
Erica Solomon3Natalie Novosel2
Kaila Turner1Erica Williamson1
ND'S FIRST SUBSTITUTION Brittany Mallory 10
Devereaux Peters 9
Skylar Diggins4Erica Williamson3
Natalie Novosel 1
Erica Solomon 1
BENCH POINTS Opponents 296 (14.1 ppg.) Notre Dame 580 (27.6 ppg.)
SHOT CLOCK VIOLATIONS
Opponents 14 Notre Dame 6
Opponents 14
Opponents 14 Notre Dame 6 JUMP BALLS CONTROLLED Opponents 15
Opponents 14 Notre Dame 6 JUMP BALLS CONTROLLED Opponents 15 Notre Dame 6 Becca Bruszewski 5/20 (.250)
Opponents 14 Notre Dame 6 JUMP BALLS CONTROLLED Opponents Opponents 15 Notre Dame 6 Becca Bruszewski 5/20 (.250) Erica Williamson 1/1 (1.000) FIRST SCORE Opponents Opponents 10
Opponents 14 Notre Dame 6 JUMP BALLS CONTROLLED Opponents 15 Notre Dame 6 Becca Bruszewski 5/20 (.250) Erica Williamson 1/1 (1.000) FIRST SCORE Opponents 10 Notre Dame 11 Becca Bruszewski 4 Ashley Barlow 2 Skylar Diggins 2 Melissa Lechlitner 2
Opponents 14 Notre Dame 6 JUMP BALLS CONTROLLED Opponents 15 Notre Dame 6 Becca Bruszewski 5/20 (.250) Erica Williamson 1/1 (1.000) FIRST SCORE Opponents 10 Notre Dame 11 Becca Bruszewski 4 Ashley Barlow 2 Skylar Diggins 2 Melissa Lechlitner 2 Natalie Novosel 1 RUNS OF 10-0 OR BETTER Opponents 7

LARGEST HALFTIME DEFICIT 23, 42-19 at Connecticut

(1/16/10)

	1(
OUR-POINT PLAYS	
	0
otre Dame	2
	1
ecca Bruszewski	1
HREE-POINT PLAYS	
	5
•	0
	_
shley Barlow	7
	7
lecca Bruszewski	3
	3
indent Cobroder	3
	_
	3
	2
	<u>1</u>
rica Williamson	1
ID'S FIRST SUBSTITUTION	
	Λ
	0
	9
	4
	3
latalie Novosel	<u>1</u>
rica Solomon	1
ENCH POINTS Opponents 296 (14.1 ppg	
lotre Dame 580 (27.6 ppg	.) .)
lotre Dame 580 (27.6 ppg	. <u>)</u> .)
lotre Dame 580 (27.6 ppg HOT CLOCK VIOLATIONS	.)
lotre Dame 580 (27.6 ppg HOT CLOCK VIOLATIONS Opponents 1	<u>.)</u>
HOT CLOCK VIOLATIONS Opponents 1 lotre Dame	.) 4 6
State Dame State State	.) 4 6
HOT CLOCK VIOLATIONS Opponents 1 Hotre Dame UMP BALLS CONTROLLED Opponents 1	.) 4 6
HOT CLOCK VIOLATIONS Opponents 1 Hotre Dame UMP BALLS CONTROLLED Opponents 1	.) 4 6
HOT CLOCK VIOLATIONS Opponents 1 Hotre Dame UMP BALLS CONTROLLED Opponents 1 Hotre Dame	.) 4 6
HOT CLOCK VIOLATIONS Opponents 1 Hotre Dame UMP BALLS CONTROLLED Opponents 1 Hotre Dame Lotre Dame Lotre Dame Lotre Dame	.) 4 6 5 6
HOT CLOCK VIOLATIONS Opponents 1 Hotre Dame UMP BALLS CONTROLLED Opponents 1 Hotre Dame Lotre Dame Lotre Dame Lotre Dame	.) 4 6 5 6
Section Sect	.) 4 6 5 6
Second	.) 46 56 0)
HOT CLOCK VIOLATIONS Deponents 1 lotre Dame UMP BALLS CONTROLLED Deponents 1 lotre Dame Jecca Bruszewski 5/20 (.250 rica Williamson 1/1 (1.000 IRST SCORE Deponents 1	.) 46 56 0)
HOT CLOCK VIOLATIONS Deponents 1 lotre Dame UMP BALLS CONTROLLED Deponents 1 lotre Dame Jecca Bruszewski 5/20 (.250 rica Williamson 1/1 (1.000 IRST SCORE Deponents 1	.) 46 56 0)
HOT CLOCK VIOLATIONS Deponents 1 lotre Dame UMP BALLS CONTROLLED Deponents 1 lotre Dame Secca Bruszewski 5/20 (.250 rica Williamson 1/1 (1.000 IRST SCORE Deponents 1 lotre Dame 1	.) 46 56 0)
Second S	.) 46 56 0) 01 4
Second S	.) 46 56 0) 01 42
Second S	.) 46 56 0) 0 1 422
HOT CLOCK VIOLATIONS Deponents 1 lotre Dame UMP BALLS CONTROLLED Deponents 1 lotre Dame Secca Bruszewski 5/20 (.250 rica Williamson 1/1 (1.000 IRST SCORE Deponents 1 lotre Dame 1 Secca Bruszewski shley Barlow kylar Diggins Melissa Lechlitner	.) 46 56 0) 01 42 22
SHOT CLOCK VIOLATIONS Deponents 1 Intro Dame UMP BALLS CONTROLLED Deponents 1 Intro Dame Secca Bruszewski 5/20 (.250 Crica Williamson 1/1 (1.000 URST SCORE Deponents 1 Intro Dame 1 Secca Bruszewski 1	.) 46 56 0) 0 1 422
SHOT CLOCK VIOLATIONS Opponents 1 Iotre Dame UMP BALLS CONTROLLED Opponents 1 Iotre Dame Secca Bruszewski 5/20 (.250 crica Williamson 1/1 (1.000 URST SCORE Opponents 1 Iotre Dame 1 Secca Bruszewski shley Barlow Skylar Diggins Melissa Lechlitner	.) 46 56 0) 01 42 22
Interest Dame 580 (27.6 ppg SHOT CLOCK VIOLATIONS Deponents 1 Interest Deponents 1 Interest Dame 1 Interest Deponents Interest De	.) 46 56 0) 01 42 22
HOT CLOCK VIOLATIONS Deponents 1 Intre Dame UMP BALLS CONTROLLED Deponents 1 Intre Dame Becca Bruszewski 5/20 (.250 Grica Williamson 1/1 (1.000 URST SCORE Deponents 1 Intre Dame 1 Becca Bruszewski shley Barlow Bekylar Diggins Melissa Lechlitner Idatalie Novosel BUNS OF 10-0 OR BETTER Deponents	.) 46 56 0) 01 42 22
Interest Dame 580 (27.6 ppg SHOT CLOCK VIOLATIONS Deponents 1 Interest Deponents 1 Interest Dame 1 Interest Deponents Interest De	.) 46 56 0) 01 42 22
Interest Dame 580 (27.6 ppg SHOT CLOCK VIOLATIONS Deponents 1 Interest Deponents I	.) 46 56 0) 01 42 22
HOT CLOCK VIOLATIONS Deponents 1 Intere Dame UMP BALLS CONTROLLED Deponents 1 Intere Dame Justin Balls Solver So	.) 46 56 0) 01 42 22
Section	.) 46 56 0) 01 42 22
HOT CLOCK VIOLATIONS pponents 1 otre Dame UMP BALLS CONTROLLED pponents 1 otre Dame Ecca Bruszewski 5/20 (.256 rica Williamson 1/1 (1.006 IRST SCORE pponents 1 otre Dame 1 Ecca Bruszewski 5/20 (.256 INST SCORE pponents 1 OTRE DAME 1 ECCA Bruszewski 5/20 (.256 ENTROPHY INTERPOLED BETTER PROPOLED UNS OF 10-0 OR BETTER PROPOLED UNS OF 10-0 OR BETTER PROPOLED ECCA BRUSZEWSKI 5/20 (.256 ENTROPHY INTERPOLED ECCA BRUSZEWSKI 5/20 (.256 ENTROPHY INTERPOLED ECCA BRUSZEWSKI 5/20 (.256 ENTROPHY INTERPOLED ENTROPHY INTERPOLE	.) 46 56 0) 01 4222

Double-Figure Points 2009-10 Ashley Barlow LARGEST ND LEAD Becca Bruszewski 59, 90-31 vs. Charlotte Skylar Diggins 16 (12/20/09) Melissa Lechlitner **Brittany Mallory** LARGEST ND DEFICIT Fraderica Miller 28, twice (52-24, 59-31 at Con-Natalie Novosel necticut, 1/16/10) **Devereaux Peters** Lindsay Schrader 14 LARGEST ND WIN Erica Solomon 59, 90-31 vs. Charlotte Kaila Turner (12/20/09) Erica Williamson LARGEST ND DEFEAT **Double-Figure Rebounds/Assists** 24, 70-46 at Connecticut 2009-10 (1/16/10)Ashley Barlow Becca Bruszewski MOST CONSECUTIVE ND PTS **Devereaux Peters** 20 vs. Oklahoma (11/28/09) Lindsay Schrader Erica Solomon MOST CONSECUTIVE OPP PTS Erica Williamson 15 by Connecticut (1/16/10) 5-5-5 Games (aka "Stat Sheet Stuffers") LONGEST WINNING STREAK 2009-10 15 (11/15 - 1/12) Ashley Barlow Becca Bruszewski LONGEST LOSING STREAK Skylar Diggins 1 (1/16) Melissa Lechlitner **Brittany Mallory** LARGEST HOME CROWD Natalie Novosel 9,149 (sellout), twice (MR: vs. **Devereaux Peters** West Virginia, 1/24/10) Lindsay Schrader Erica Williamson LARGEST ROAD CROWD NOTE: At least 5 in three of five statistical categories (points, rebounds, assists, steals or blocks) 10,453 at Purdue (1/4/10) LARGEST NEUTRAL CROWD 711 vs. Oklahoma (St. Thomas, U.S.V.I.) (11/28/09) NOTE: totals may not add up to games played due to ties ... figures in parentheses by player totals are career totals (charges

taken first tracked in '08-09)

Double-Doubles		
2	2009-10	Career
Ashley Barlow	-	4
Becca Bruszewski	1	2
19 pts/10 reb vs. Ar	kPine Bluff	, 11/15
Devereaux Peters	-	1
Lindsay Schrader	5	16
12 pts/14 reb at Mid	chigan State,	11/19
18 pts/14 reb vs. Va	anderbilt, 12/	31
18 pts/13 reb vs. So	outh Florida,	1/12
12 pts/10 reb at Lou	uisville, 1/19	
16 pts/12 reb vs. W	est Virginia,	1/24
Erica Williamson	-	4

Clutch Free Thro	WS (final 5 m	in. + OT)
	FT-FTA	Pct.
Becca Bruszewski	2-2	1.000
Alena Christiansen	2-2	1.000
Erica Solomon	6-7	.857
Melissa Lechlitner	8-10	.800
Skylar Diggins	15-19	.789
Ashley Barlow	10-13	.769
Kaila Turner	3-4	.750
Natalie Novosel	5-7	.714
Devereaux Peters	7-10	.700
Lindsay Schrader	12-18	.667
Brittany Mallory	11-17	.647
Erica Williamson	9-19	.474
Fraderica Miller	1-5	.200
'09-10 Team Totals	91-134	.679



Team (administrative)





The Last Time Notre Dame...

SCORING

Player scored 25 points: Lindsay Schrader (26) at South Florida, 2/17/09

Player scored 30 points: see 35 points

Player scored 35 points: Charel Allen (35) vs. Oklahoma, 3/25/08 (@ West Lafayette, Ind.)

Player scored 40 points: Ruth Riley (41) at Providence, 1/30/99

Two players scored 20 points: Lindsay Schrader (23) and Becca Bruszewski (20) vs. Syracuse, 2/24/09 Three players scored 20 points: Danielle Green (28), Sheila McMillen (26), Ruth Riley (23) vs. West

Two players scored 25 points: Alicia Ratay (26) and Ruth Riley (26) at Rutgers, 2/19/00

Player scored 25 points/3 consecutive games: Charel Allen (25 vs. DePaul, 2/11/07; 25 at Villanova, 2/13/07; 26 at Providence, 2/17/07)

None in double figures: at Seton Hall, 2/8/04

One in double figures: Ashley Barlow (11) at Villanova, 1/24/09

Six in double figures: see eight in double figures Seven in double figures: see eight in double figures

Eight in double figures: Becca Bruszewski (19), Ashley Barlow (15), Skylar Diggins (14), Fraderica Miller (11), Lindsay Schrader (11), Brittany Mallory (10) and Natalie Novosel (10) vs. Arkansas-Pine

ND scored 50 points/half: 53 (1st half) at Syracuse, 1/30/10 ND scored 55 points/half: 55 (2nd half) vs. IPFW, 12/8/09 ND scored 60 points/half: 61 (1st half) vs. Cleveland State, 11/26/02 ND scored 100 points/BIG EAST game: 104 at Georgetown, 1/19/08 ND scored 100 points/non-BIG EAST game: see 100 points/home game
ND scored 100 points/home game: 102 vs. Arkansas-Pine Bluff, 11/15/09 ND scored fewer than 15 points/half: 11 (1st half) at West Virginia, 1/13/08 ND scored fewer than 20 points/half: 19 (1st half) at Connecticut, 1/16/10 ND scored fewer than 50 points/game: 46 at Connecticut, 1/16/10

FIELD GOAL SHOOTING

Player made every shot from the field (min. 7): Crystal Erwin (9-9) vs. Washington, 12/11/04

ND shot 55 percent/game: 57.8 (37-64) vs. IPFW, 12/8/09

ND shot 55 percent/consecutive games: 64.6 (42-65) at Boston College, 11/23/08; and 56.1 (32-57) vs. Georgia Southern, 11/25/08

ND shot 60 percent/game: 64.6 (42-65) at Boston College, 11/23/08 ND shot 65 percent/game: 68.0 (34-50) vs. Boston College, 2/12/97

ND shot 70 percent/game: 70.2 (40-57) vs. Xavier, 2/9/85

ND shot below 25 percent/game: 24.5 (13-53) at West Virginia, 1/13/08

ND shot below 30 percent/game: 26.9 (18-67) at Connecticut, 1/16/10

ND shot below 35 percent/game: see 30 percent/game

ND shot below 35 percent/game and won: 33.8 (22-65) at Michigan State, 11/19/09

ND shot 55 percent/half: 56.3 (18-32), 2nd half vs. Providence, 1/27/10

ND shot 60 percent/half: see 65 percent/half

ND shot 65 percent/half: 66.7 (18-27), 2nd half vs. Georgetown, 1/10/09 ND shot 70 percent/half: 71.0 (22-31), 2nd half at Boston College, 11/23/08 ND shot 55 percent/both halves: 57.1 (16-28) and 58.3 (21-36) vs. IPFW, 12/8/09 ND shot below 25 percent/half: 22.9 (8-35), 1st half at Connecticut, 1/16/10

ND shot below 30 percent/half: see 25 percent/half

THREE-POINT SHOOTING

Player made 4 three-pointers/half: Skylar Diggins (1st half) at Syracuse, 1/30/10

Player made 5 three-pointers/half: Kellie Watson (1st half) vs. Michigan State, 11/29/08

Player made 5 three-pointers: see 6 three-pointers Player made 6 three-pointers: Kellie Watson vs. Michigan State, 11/29/08

Player made 7 three-pointers: Alicia Ratay at Providence, 2/16/03

Player made 8 three-pointers: Sheila McMillen vs. St. John's, 2/28/98 (@ Piscataway, N.J.)

Player attempted 10 three-pointers: 12 by Ashley Barlow at Syracuse, 1/30/10

ND made 10 three-pointers: 10 at Syracuse, 1/30/10 ND did not make a three-pointer: at Seton Hall, 1/3/09 ND attempted 20 three-pointers: 29 at Syracuse, 1/30/10

ND shot 60 percent 3FG (min. 5 att.): 87.5 (7-8) at Boston College, 11/23/08

FREE THROW SHOOTING

Player made 10 for 10 or better: 12-12 by Charel Allen vs. Oklahoma, 3/25/08 @ West Lafayette, Ind.)

ND shot 90 percent (min. 10 att.): 91.7 (11-12) vs. Evansville, 11/19/08

ND shot below 50 percent (min. 10 att.): 33.3 (4-12) vs. Cincinnati, 1/31/09

ND made 30 free throws: 30 (attempted 35) at South Florida, 2/17/09

ND made fewer than five FTs: 4 vs. Cincinnati, 1/31/09

ND attempted 40 free throws: 40 (made 25) at Eastern Michigan, 12/2/08

ND attempted fewer than 5 FTs: 3 (made 2) vs. Santa Clara, 3/21/91 (@ Amarillo, Texas)

Player had 15 rebounds: Lindsay Schrader (15) vs. Cincinnati, 1/31/09

Player had 20 rebounds: Heidi Bunek (20) at DePaul, 1/20/88

Two players had double-figure rebounds: Lindsay Schrader (13) and Ashley Barlow (11) vs. South Florida, 1/12/10

Three players had double-figure rebounds: Katryna Gaither (14), Beth Morgan (11) and Carey Poor (10) at Michigan State, 12/21/95

ND had 60 rebounds: 60 at Eastern Michigan, 12/2/08 ND had 20 offensive rebounds: 20 at Connecticut, 1/16/10 ND had 25 offensive rebounds: 26 vs. Vanderbilt, 12/31/09

DOUBLE-DOUBLES

Points & rebounds: Lindsay Schrader (16/12) vs. West Virginia, 1/24/10

Points & rebounds/consecutive games: Lindsay Schrader (12/10) at Louisville, 1/19/10; (16/12) vs. West Virginia, 1/24/10

Points & rebounds/3 consecutive games: Jacqueline Batteast (17/11) vs. Missouri State, 3/21/04; (27/12) vs. Middle Tennessee, 3/23/04; (22/12) vs. Penn State, 3/27/04 (@ Hartford, Conn.)

Points & rebounds/4 consecutive games: Jacqueline Batteast (14/11) vs. Virginia Tech, 1/10/04; (23/11) vs. Connecticut, 1/13/04; (22/10) at West Virginia, 1/17/04; (12/10) at Syracuse, 1/21/04

Points & rebounds/5 consecutive games: Jacqueline Batteast (20/10) vs. Western Michigan, 12/12/01; (11/12) vs. Marquette, 12/22/01; (23/10) at Rice, 12/28/01; (25/14) vs. DePaul, 12/31/01; (12/13) at Miami (Fla.), 1/2/02

Points & assists: Megan Duffy (12/10) vs. West Virginia, 2/26/05

Points & assists/consecutive games: Niele Ivey (12/10) at Valparaiso, 11/17/00; (14/11) vs. Ari-

Two players had double-doubles: Ashley Barlow (20p/12r) and Charel Allen (14p/11r) vs. SMU, 3/23/08 (@ West Lafayette, Ind.)

Three players had double-doubles: Crystal Erwin (14p/10r), Megan Duffy (14p/10a) and Jacqueline Batteast (10p/10r) vs. St. John's, 1/26/05

15 points and 15 rebounds: Lindsay Schrader (19/15) vs. Cincinnati, 1/31/09 20 points and 10 rebounds: Lindsay Schrader (26/11) at South Florida, 2/17/09

20 points and 20 rebounds: Heidi Bunek (25/20) at DePaul, 1/20/88

Points, rebounds, assists: Sara Liebscher (17p/12r/10a) vs. Detroit, 2/15/90 Points, assists, steals: Mary Gavin (11p/14a/10s) vs. Marquette, 1/31/87

ASSISTS

Player had 10 assists: Megan Duffy vs. West Virginia, 2/26/05

Player had 10 assists/consecutive games: Megan Duffy (11 vs. Rutgers, 1/23/05; 10 vs. St.

John's, 1/26/05)

Player had 15 assists: Mary Gavin (17) at Marquette, 2/28/87 ND had 30 assists: 31 vs. Arkansas-Pine Bluff, 11/15/09 ND had fewer than 10 assists: 9 at Rutgers, 2/1/10

ND had fewer than 5 assists: 3 vs. Villanova, 3/8/09 (@ Hartford, Conn.)

BLOCKED SHOTS

Player blocked 5 shots: Erica Williamson vs. Syracuse, 2/24/09

Player blocked 6 shots: Teresa Borton vs. Michigan State, 12/2/04

Player blocked 10 shots: Amanda Barksdale (11) vs. Boston College, 2/10/02 ND blocked 10 shots: 10 vs. Vanderbilt, 12/31/09 ND blocked 15 shots: 16 vs. Boston College, 2/10/02

ND blocked 0 shots: vs. Villanova, 1/9/10

Player had 8 steals: Ashley Barlow vs. Cincinnati, 1/31/09

ND had 20 steals: 21 at UCF, 12/29/09

TURNOVERS

ND committed 25 or more; see 25 or more and won

ND committed 25 or more and won: 26 vs. Charlotte, 12/20/09

ND committed 30 or more: 30 at Colorado, 11/15/03 ND committed fewer than 10: 9 vs. Villanova. 1/9/10

ND committed 10 or fewer/consecutive games: 9 at Purdue, 1/4/10; 9 vs. Villanova, 1/9/10

ND committed fewer than 5: 3 at Maryland, 11/16/07

MISCELLANEOUS

Led ND in points/rebounds/assists: Lindsay Schrader (16p/11r/5a) vs. St. John's, 3/7/09 (@ Hart-

Hit "final minute" game-winning shot: Ashley Barlow (3FG/0:34.2 2nd) at Syracuse, 1/30/10

Four-point play: Ashley Barlow (0:08.4, 1st half) at Syracuse, 1/30/10 Made shot from midcourt or beyond: Breona Gray (48 feet at 0:00, 1st half) at Seton Hall, 1/2/07

Played every minute: Melissa Lechlitner vs. St. John's, 1/17/09 Played more than 40 minutes: 41 by Charel Allen vs. Oklahoma, 3/25/08 (@ West Lafayette, Ind.)

ND rallied from a 10-point deficit to win: trailed vs. West Virginia, 31-44 with 19:25 left in 2nd half and won, 74-66, 1/24/10

ND rallied from a 15-point deficit to win: trailed at Vanderbilt, 28-46 with 15:56 to play and won, 59-57. 12/30/08

ND scored 20 straight points: 20-0 run vs. Oklahoma, 11/28/09 (@ St. Thomas, U.S. Virgin Islands) ND scored 25 straight points: 27-0 run vs. Georgia Southern, 11/25/08

ND played an OT game: at Michigan (L, 59-63), 12/10/08

ND played two overtimes: at UCLA (W, 93-91), 11/30/97

ND won an OT game: vs. Oklahoma (79-75), 3/25/08 (@ West Lafayette, Ind.)

ND won an OT game at home: vs. Bowling Green (85-81), 11/13/06 ND won an OT game on the road: at Bowling Green (86-84), 12/5/07

ND lost an OT game: see played an OT game

Played the No. 1 team in the AP poll: lost at Connecticut (70-46), 1/16/10

Played the No. 1 team in the ESPN/USA Today/WBCA poll: see played No. 1 team in AP poll

Defeated top-10 opponent: vs. #10/9 Purdue (67-58), 12/6/06

Defeated top-10 opponent on the road: at #9/10 Connecticut (65-59), 1/30/05

Defeated top-10 opponent by double digits: vs. #6/7 Rutgers (63-47), 1/23/05





The Last Time An Opponent...

SCORING

Player scored 25 points: Danielle Robinson (26), Oklahoma, 11/28/09 (@ St. Thomas, U.S. Virgin Islands)

Player scored 30 points: Jene Morris (32), San Diego State, 11/26/09 (@ St. Thomas, U.S. Virgin Islands)

Player scored 35 points: Angela Simpson (37), Northwestern State, 3/24/95 (@ Amarillo, Texas) Two players scored 20 points: Tina Charles (23) and Maya Moore (20) at Connecticut, 1/16/10 Three players scored 20 points: Angela Simpson (37), Bridgette Williams (24) and Stephanie Shaw

(22), Northwestern State, 3/24/95 (@ Amarillo, Texas) Two players scored 25 points: Jene Morris (32) and Quenese Davis (25), San Diego State, 11/26/09 (@ St. Thomas, U.S. Virgin Islands)

None in double figures: Georgia Southern, 11/25/08 (three with eight points)

One in double figures: Maria Getty (10), Villanova, 1/9/10

Five in double figures: Janae Stokes (16), Jazmine Sepulveda (15), Porche Grant (14), Jessica Lawson (12) and Shantia Grace (11) at South Florida, 2/17/09

Six in double figures: Jannon Roland (21), Danielle McCulley (14), Jennifer Jacoby (12), Stacey Lovelace (12), Nicole Erickson (11) and Shannon Lindsey (11), Purdue, 11/30/94

Scored 50 points/half: 50 (2nd half), San Diego State, 11/26/09 (@ St. Thomas, U.S. Virgin Islands) Scored 55 points/half: see 60 points/half

Scored 60 points/half: 63 (2nd half), Northwestern State, 3/24/95 (@ Amarillo, Texas)

Scored 100 points/BIG EAST game: 106, Connecticut, 12/8/98

Scored 100 points/non-BIG EAST game: 103, Northwestern State, 3/24/95 (@ Amarillo, Texas)

Scored fewer than 15 points/half: 14 (1st half), Charlotte, 12/20/09 Scored fewer than 20 points/half: 17 (2nd half), Charlotte, 12/20/09 Scored fewer than 40 points/game: 31, Charlotte, 12/20/09

FIELD GOAL SHOOTING

Shot 50 percent/game: see 60 percent/game Shot 55 percent/game: see 60 percent/game Shot 60 percent/game: 60.0 (30-50), DePaul, 1/22/08 Shot below 25 percent/game: 24.5 (13-53), Charlotte, 12/20/09 Shot below 30 percent/game: see below 25 percent/game Shot 50 percent/half: 50.0 (13-26), 2nd half by Providence, 1/27/10 **Shot 55 percent/half:** 55.6 (15-27), 1st half at Purdue, 1/4/10 Shot 60 percent/half: 62.5 (15-24), 2nd half by Minnesota, 3/22/09

Shot 50 percent/both halves: 53.8 (14-26) and 56.0 (14-25) at Marquette, 1/23/07

Shot below 20 percent/half: 19.2 (5-26), 2nd half by South Carolina, 11/27/09 (@ St. Thomas, U.S. Virgin Islands)

Shot below 25 percent/half: 24.0 (6-25), 1st half by Charlotte, 12/20/09 Shot below 30 percent/half: 25.0 (7-28), 2nd half by Charlotte, 12/20/09

Shot below 30 percent/both halves: 24.0 (6-25) and 25.0 (7-28) by Charlotte, 12/20/09

THREE-POINT SHOOTING

Player made 5 three-pointers: Liz Repella, West Virginia, 1/24/10 Player made 6 three-pointers: Anne Boese, IPFW, 12/8/09 Player made 7 three-pointers: Angie Bjorklund, Tennessee, 1/5/08

Player attempted 10 three-pointers: Janae Stokes (14) and Jazmine Sepulveda (10) at South

Florida. 2/17/09

Made 10 three-pointers: 11 by IPFW, 12/8/09 Did not make a three-pointer: 0 at LSU, 11/16/08 Shot 50 percent 3FG (min. 5 att.): see 60 percent

Shot 60 percent 3FG (min. 5 att.): 60.0 (9-15) by West Virginia, 1/24/10

FREE THROW SHOOTING

Player made 10 free throws: Epiphanny Prince (12), Rutgers, 1/27/09 Player made 15 free throws: Nok Duany (15) at Georgetown, 2/23/02

Player attempted 15 free throws: Candace Parker (17), Tennessee, 3/30/08 (@ Oklahoma City,

Player made 10 for 10 or better: Epiphanny Prince (12-12), Rutgers, 1/27/09 Shot 90 percent (min. 10 att.): 91.7 (11-12) by Valparaiso, 12/12/09 Shot below 50 percent (min. 10 att.): 33.3 (4-12) by Charlotte, 12/20/09

Made 30 free throws: 32 (attempted 37) by Illinois, 11/24/98 Made fewer than five FTs: 1 (attempted 2) by Villanova, 1/9/10 Attempted 40 free throws: 45 (made 28) at South Florida, 1/13/07 Attempted fewer than 5 FTs: 2 (made 1) by Villanova, 1/9/10

Player had 15 rebounds: Shayla Scott (18) at Pittsburgh, 2/3/09 Player had 20 rebounds: Wendy Scholtens (20) at Vanderbilt, 1/8/89

Two players had double-figure rebounds: Tina Charles (13) and Maya Moore (11) at Connecticut,

Three players had double-figure rebounds: Aurora Adams (16), Brenda McCunn (11) and Paula Langseth (10), Hawaii, 3/22/81 (@ Anchorage, Alaska)

Had 50 rebounds: 56 by Pittsburgh, 2/10/08

Out-rebounded ND by 10 or more: 15 at Syracuse, 1/30/10 (SU 49, ND 34)

DOUBLE-DOUBLES

Points & rebounds: Chelsey Lee (11/10) at Rutgers, 2/1/10 Points & assists: Liad Suez-Karni (14/10), Villanova, 2/7/06

Two players had double-doubles: Tina Charles (23p/13r) and Maya Moore (20p/11r) at Connecti-

Three players had double-doubles: Mary Raese (24p/10r), Mary Westerwelle (11p/10r) and Netra McGrew (10p/10a), Idaho, 3/21/86 (@ Amarillo, Texas)

15 points and 15 rebounds: Courtney Paris (24/16), Oklahoma, 3/25/08 (@ West Lafayette, Ind.) 20 points and 10 rebounds: Tina Charles (23/13) and Maya Moore (20/11) at Connecticut, 1/16/10 20 points and 20 rebounds: Wendy Scholtens (29/20) at Vanderbilt, 1/8/89

TRIPLE-DOUBLES

Points, rebounds, assists: Liad Suez-Karni (14p/10r/10a), Villanova, 2/7/06 Points, rebounds, steals: Diana Vines (23p/11r/12s) at DePaul, 1/24/89

ASSISTS

Player had 10 assists: Ketia Swanier (11), Connecticut, 1/27/08 Player had 15 assists: Veronica Pettry (16) at Loyola-Chicago, 2/18/89 Had 25 assists: 27, Connecticut, 3/2/99 (@ Piscataway, N.J.) Had 30 assists: 30 at Loyola-Chicago, 2/18/89 Had fewer than 10 assists: 9 by Providence, 1/27/10

Player blocked 5 shots: Courtney Paris (5), Oklahoma, 3/25/08 (@ West Lafayette, Ind.)

Blocked 10 shots: see blocked 15 shots Blocked 15 shots: 16 at Connecticut, 1/27/07 Blocked 0 shots: at Louisville, 1/19/10

STEALS

Player had 5 steals: Sarah Miles (5), West Virginia, 1/24/10 Player had 7 steals: Angel McCoughtry (8), Louisville, 2/11/09 Player had 10 steals: Katie Smrcka-Duffy (10), Georgetown, 1/29/00 Had 15 steals: 17. Arkansas-Pine Bluff, 11/15/09

Had 20 steals: 24. Georgetown, 1/29/00

TURNOVERS

Player committed 10 turnovers: Chanivia Broussard (13) and Yalonda McCormick (10), Miami (Fla.), 2/25/04

Committed 20 turnovers or more and won: 20 at Marquette, 1/13/09 Committed 25 turnovers or more: 25 at Syracuse, 1/30/10 Committed 30 turnovers or more: 34, Villanova, 1/9/10 Committed 35 turnovers or more: 36 at UCF, 12/29/09

Committed 40 turnovers or more: 43, Charlotte, 12/20/09 Committed 5 turnovers or fewer: 5 at Villanova, 1/25/03 Committed 10 turnovers or fewer: 9 at Connecticut, 2/22/09

Led team in points/rebounds/assists: Angel Robinson (19p/9r/6a) at Marquette, 1/13/09

Hit "final minute" game-winning shot: Kelly Mazzante (jumper/0:46), Penn State, 3/27/04 (@ Hartford, Conn.) Played every minute: Liz Repella, West Virginia, 1/24/10

Played more than 40 minutes: Jessica Minnfield (45) at Michigan, 12/10/08

Rallied from a 10-point deficit to win: Villanova, 3/8/09 (ND led 15-5 with 9:18 left in 1st half, VU won 58-47) (@ Hartford, Conn.)

Led ND by 10 or more at halftime: 11 by West Virginia (42-31), 1/24/10

Led ND by 15 or more at halftime: see 10 or more

Led ND by 25 or more points: 28 by Connecticut (59-31 at 8:15 of 2nd half), 1/16/10

SCORING MARGINS — The Last Time...

ND won by 30-plus points: 35 — at ND 81, Villanova 46, 1/9/10

ND won by 30-plus points on the road: 33 - ND 85, at UCF 52, 12/29/09

ND won by 40-plus points: see 50

ND won by 50-plus points: 59 — at ND 90, Charlotte 31, 12/20/09

ND won by 60-plus points: 78 — ND 113, Liberty 35, 11/24/89 (@ Orlando, Fla.)

ND lost by 10-19 points: 11 — Villanova 58, ND 47, 3/8/09 (@ Hartford, Conn.)
ND lost by 10-19 points at home: 10 — Rutgers 78, at ND 68, 1/27/09
ND lost by 20-29 points: 24 — at Connecticut 70, ND 46, 1/16/10

ND lost by 20-29 points at home: 24 — Tennessee 87, at ND 63, 1/5/08 **ND lost by 30-plus points:** 39 — at Tennessee 89, ND 50, 3/17/02







11 20 45

30

2009-10 Notre Dame Women's Basketball Box Scores

#4/7 Notre Dame 102, Ark.-Pine Bluff 57 November 15, 2009 Purcell Pavilion (Notre Dame, Ind.)

Arkansas-Pine Bluff (57)

Airairaa		Dian (,,,					
Player	min	fg-a	3fg-a	ft-a	reb	ast	pf	tp
Holmes	35	4-14	2-5	4-9	5	2	3	14
Smith	17	2-6	0-0	0-0	6	0	1	4
Okwumabua	a 21	1-4	0-0	0-0	5	3	3	2
Slaton	35	2-8	0-2	2-2	3	5	2	6
Brown	31	4-9	4-9	0-0	4	1	3	12
Hammond	7	0-3	0-2	0-0	0	0	3	0
Blanks	6	0-3	0-1	0-0	0	0	1	0
Walker	1	0-0	0-0	0-0	0	0	1	0
Vaughn	2	0-0	0-0	0-0	0	0	0	0
Jackson	23	3-8	0-2	0-2	5	3	2	6
Cooper	0+	0-1	0-0	0-0	0	0	0	0
Abrams	21	5-12	0-2	3-3	3	0	2	13
Gentry	1	0-0	0-0	0-0	0	0	0	0
Team					7			
Totals	200	21-68	6-23	9-16	38	14	21	57

Notre Dame (102)

I TOUC DUI	(<i>,_</i> ,						
Player	min	fg-a	3fg-a	ft-a	reb	ast	pf	tp
Bruszewski	22	8-14	0-1	3-4	10	2	1	19
Barlow	16	5-8	2-3	3-3	5	2	3	15
Novosel	24	4-8	0-1	2-4	4	6	3	10
Lechlitner	23	0-6	0-1	0-0	4	6	0	0
Schrader	21	5-7	0-0	1-5	2	2	0	11
Diggins	23	6-10	1-2	1-3	8	5	1	14
Watson	13	0-3	0-3	0-0	1	1	2	0
Miller	20	5-8	0-0	1-2	7	2	3	11
Turner	11	1-2	0-1	0-0	1	2	0	2
Mallory	19	4-7	2-4	0-0	6	3	1	10
Williamson	8	4-6	0-0	2-4	5	0	2	10
Team					5			
Totals	200	42-79	5-16	13-25	58	31	16	102

Ark.-Pine Bluff 34 - 57 - 102 **Notre Dame** 58

FG Pct: Arkansas-Pine Bluff30.9, Notre Dame 53.2.3-PT FG Pct: Arkansas-Pine Bluff 26.1, Notre Dame 31.3. FT Pct: Arkansas-Pine Bluff 56.3, Notre Dame 52.0. Turnovers: Arkansas-Pine Bluff 33, Notre Dame 27. Blocked Shots: Arkansas-Pine Bluff 4 (Abrams 2), Notre Dame 2. Steals: Arkansas-Pine Bluff 17 (Slaton 6), Notre Dame 2. Steals: Arkansas-Pine Bluff 17 (Slaton 6), Notre Dame 21 (Mallory 6). Attendance: 9,080.

NOTES: Notre Dame had a school-record eight players score in double figures, eclipsing the old standard of seven double-digit scorers that was first set on Feb. 6, 1997 vs. Syracuse (90-73 win at the Joyce Center) and matched on Jan. 19, 2008, in a 104-86 win at Georgetown ... Notre Dame improves to 25-8 (.758) all-time in season openers, including a 20-3 (.870) record in the Muffet McGraw era (1987-88 to present) and an active 15-game winning streak that mirrors the program's membership in the BIG EAST (1995-96 to present) ... The Irish also raise their record in home openers to 25-8 (.759), with a 19-4 (.826) mark in the McGraw era ... Arkansas-Pine Bluff was the 179th different opponent in the 33-year history of Notre Dame women's basketball, with the lrish moving to 40-5 (.889) against new opponents since joining the BIG EAST, and a 20-1 (.952) record since 2000-01 and a current 15-game winning streak ... Notre Dame now has won 18 consecutive home games vs. first-time opponents ... the Irish topped the 100-point mark for the 13th time in school history, and the third time in less than two calendar years (104-86 at Georgetown on Jan. 19, 2008; 102-54 at Boston College on Nov. 23, 2008) ... Notre Dame hits the century mark at home for the first time since Nov. 26, 2002, when the Irish toppled Cleveland State, 107-65 ... Notre Dame's 45-point margin of victory was its third-largest in a season opener, topped only by a 113-35 win over Liberty at the UCF Rotary Classic in Orlando on Nov. 24, 1989, and a 98-50 win over Miami (Ohio) on Nov. 9, 2007, in the opening round of the Preseason WNIT at the Joyce Center . Notre Dame's 31 assists were the most for the Irish in a single game since Nov. 20, 2000, when they also recorded 31 assists in a 95-65 win over Arizona at the Joyce Center; leading the way for Notre Dame on that night was current Irish assistant coach Niele Ivey, who had a double-double with 14 points and 11 assists ... Becca Bruszewski logged her second career double-double Fraderica Miller posted new career highs with 11 points and seven rebounds ... Brittany Mallory saw her first action since suffering a torn ACL in her left knee on Dec. 10, 2008 at Michigan and had a career-high six steals ... Natalie Novosel earned her first career start and dished out a career-high six assists ... the crowd of 9,080 for the regular-season debut of the newly-renovated Purcell Pavilion was the 14th-highest attendance in arena history and the largest home crowd ever for a Notre Dame women's basketball season opener.

#5/6 Notre Dame 68, #21 Michigan State 67 November 19, 2009 Breslin Center (East Lansing, Mich.)

Notre Dame (68)

Player	min	fg-a	3fg-a	ft-a	reb	ast	pf	tp
Bruszewski	21	2-10	0-3	1-2	5	1	1	5
Barlow	34	4-10	3-5	7-10	7	2	0	18
Novosel	12	2-4	0-1	2-2	1	3	4	6
Lechlitner	34	2-9	1-3	2-2	3	2	2	7
Schrader	34	6-14	0-0	0-1	14	1	3	12
Solomon	10	1-3	0-0	0-0	2	0	2	2
Diggins	25	1-6	0-0	7-8	1	2	2	9
Miller	1	0-0	0-0	0-0	0	0	2	0
Mallory	17	2-6	1-3	0-0	2	1	1	5
Williamson	12	2-3	0-0	0-0	1	0	3	4
Team					8			
Totals	200	22-65	5-16	19-25	44	12	20	68

Michigan State (67)

Wilchigan	State	(01)						
Player	min	fg-a	3fg-a	ft-a	reb	ast	pf	tp
Jefferson	20	2-6	0-0	0-1	2	0	1	4
Johnson	34	5-7	1-2	3-4	12	3	5	14
DeHaan	25	7-16	0-1	6-9	8	1	1	20
Washington	18	2-2	0-0	0-0	1	1	0	4
Thomas, B.	30	0-7	0-1	2-2	1	1	2	2
Thomas, J.	11	4-7	0-0	0-0	3	0	4	8
Piechowski	4	0-0	0-0	0-0	1	1	0	0
Poole	21	3-5	0-2	2-4	1	0	2	8
Wilson	7	2-2	0-0	0-0	0	1	1	4
Keane	19	0-4	0-1	1-2	5	4	5	1
Aitch	11	1-8	0-0	0-0	6	1	1	2
Team					5			
Totals	200	26-64	1-7	14-22	45	13	22	67
Natur Bana		44 07		^^				

Notre Dame Michigan State 33 34

FG Pct: Notre Dame 33.8, Michigan State 40.6. **3-PT FG Pct:** Notre Dame 31.3, Michigan State 14.3. FT Pct: Notre Dame 76.0, Michigan State 63.6. Turnovers: Notre Dame 17, Michigan State 14.3. FT Pct: Notre Dame 17, Michigan State 9 (DeHaan 4). Steals: Notre Dame 6 (Williamson 2), Michigan State 9 (DeHaan 4). Steals: Notre Dame 9 (Barlow, Novosel, Lechlitner 2), Michigan State 6 (Keane 3). Technical Foul: Team (ND). Attendance: 5,274.

NOTES: Notre Dame picks up its first win over a ranked opponent since Feb. 8, 2009, when the Fighting Irish defeated visiting No. 25 DePaul, 62-59 at the former Joyce Center ... it's also the first road win for Notre Dame at a ranked team since Dec. 30, 2008, when the Fighting Irish capped a school-record 18-point comeback for a 59-57 win at No. 20/19 Vanderbilt ... Notre Dame earns its first win at Michigan State since Dec. 21, 1998, when the Fighting Irish defeated the Spartans, 75-64 at the Breslin Center ... Notre Dame claims its second consecutive win over MSU and trims the Spartans' all-time series lead to 8-6 (Michigan State's record books add one more MSU win to the total in a game that was played before Notre Dame's program achieved varsity status in 1977-78) ... eight of the 14 series games between the Fighting Irish and Spartans have been decided by single digits, including a pair of overtime contests (both MSU wins) ... Notre Dame improves to of the 2007-08 season ... the Fighting Irish have won 12 of their last 18 games against Big Ten Conference opponents, and are 39-48 (.448) all-time against that league ... Notre Dame moves to 53-20 (.726) all-time against Michigan schools, with a 33-8 (.805) record in the 23-year Muffet McGraw era ... fifth-year senior guard Lindsay Schrader logged her 12th career double-double tying current assistant coach Niele Ivey's school record for career double-doubles by a guard set from 1996-2001 ... Schrader's 14 rebounds were one off her career of 15 boards, set on Jan. 31, 2009 in a win over Cincinnati at the former Joyce Center ... Notre Dame's technical foul was assessed for having six players on the floor (substitute heard clock horn sound erroneously and stepped onto floor while game was in progress).

Team

Totals

#5/6 Notre Dame 80, Iona 45 November 22, 2009 Purcell Pavilion (Notre Dame, Ind.)

Iona (45)								
Player '	min	fg-a	3fg-a	ft-a	reb	ast	pf	tp
Ford	22	27	2-4	2-2	2	3	3	8
Ivkovic	25	2-3	0-1	3-6	2	2	4	7
McLean	32	4-5	0-0	2-2	6	1	4	10
Fregosi	26	0-1	0-0	0-0	2	3	0	0
Cook	36	5-13	2-6	0-0	10	0	3	12
Bacic	12	0-3	0-1	0-0	1	2	1	0
Paligoric	5	0-0	0-0	0-0	1	0	0	0
Scannell	2	0-0	0-0	0-1	0	0	0	0
Hubbard	6	1-5	1-2	0-0	0	0	0	3
Kochanek	4	1-1	1-1	0-0	0	0	0	3
Flagg	14	0-3	0-0	0-0	1	0	3	0
Schoof	2	0-0	0-0	0-0	0	0	0	0
Kopp	2	0-0	0-0	0-0	0	0	0	0
Lutz	12	0-1	0-1	2-2	0	0	2	2

200 15-42 6-16 9-13

Notre Dame (80) Player 3fg-a ft-a reb ast Bruszewski Barlow 8 23 27 2-7 3-7 0 4 Novosel 2 8 7 6 1-3 0-0 Lechlitner 19 Schrader 0-0 0-1 9 25 11 Solomon 0 17 2 2 Diggins Miller 1-3 3 4-12 8-10 0-0 0-1 Turner Mallory 15 4-6 1-2 0-0 3 9 5 10 Christiansen 0-0 3 Williamson Team **Totals** 200 28-66 8-20 16-24 41 21 18 80

Iona 42 **Notre Dame**

FG Pct: Iona 35.7, Notre Dame 42.4. 3-PT FG Pct: Iona 37.5, Notre Dame 40.0. FTPct: Iona 69.2, Notre Dame 66.7. Turnovers: Iona 33, Notre Dame 15. Blocked Shots: Iona 4, Notre Dame 2. Steals: Iona 6 (Cook 3), Notre Dame 21 (Barlow, Novosel 5). Attendance: 8,511.

NOTES: Notre Dame posts its second 35-point win in three games this season, having defeated Arkansas-Pine Bluff by 45 points (102-57) back on Nov. 15 at Purcell Pavilion ... the Fighting Irish tied their season high by forcing 33 opponent turnovers, having also reached that mark against UAPB ... similarly, Notre Dame tied the 21-steal total it originally posted against Arkansas-Pine Bluff In lona's 45 points are the fewest allowed by Notre Dame since March 7, 2009, when the Fighting Irish ousted St. John's, 62-45, in the second round of the BIG EAST Conference Championship in Hartford, Conn....it's the fewest points allowed by Notre Dame in a regular season game since Dec. 20, 2008, when the Fighting Irish toppled Loyola-Chicago, 89-45 at the former Joyce Center ... Notre Dame also extends its run of success against New York schools, rising to 46-4 (.920) all-time against the Empire State, including a 25-0 record at home; what's more 22 of those 25 home wins have been by double digits ... the Fighting Irish are 3-0 all-time against lona (2-0 at home), and 7-0 all-time against Metro Atlantic Athletic Conference teams (3-0 at home) ... freshman guard Skylar Diggins scored a career-high 17 points, the highest output for a Notre Dame reserve to date in this young season ... sophomore guard Natalie Novosel tied her career high with five steals against lona, having first set that mark at Providence on Feb. 28, 2009 ... sophomore guard Fraderica Miller also tied her Feb. 28, 2009 ... sopnomore guard Fraderica Miller also tied her career high with three steals, after having three thefts on Dec. 20, 2008 vs. Loyola-Chicago ... senior guard/tri-captain Ashley Barlow registered at least five steals for the ninth time in her career ... Barlow now has 210 career steals, moving her past both Charel Allen (206 from 2004-08) and Katryna Gaither (207 from 1993-97) into seventh place on the Notre Dame career charts ... senior walk-on guard Alena Christiansen knocked down her first career hasket a three-pointer with 12 seconds to lay. basket, a three-pointer with 12 seconds to play







GAME

#5/6 Notre Dame 84, #23/24 San Diego State 79 Paradise Jam - Island Division November 26, 2009 Sports & Fitness Ctr. (St. Thomas, U.S.V.I.)

San Diego State (79)									
Player	min	fg-a	3fg-a	ft-a	reb	ast	pf	tp	
Bradley	28	5-8	0-0	2-4	8	3	4	12	
Johnson	14	1-7	0-0	1-2	3	1	5	3	
Davis, C.	31	0-6	0-2	0-0	7	5	3	0	
Davis, Q.	40	9-18	0-1	7-8	9	5	2	25	
Morris	36	12-25	4-8	4-4	5	0	3	32	
Williams	9	0-0	0-0	0-0	0	0	2	0	
Duffy, All.	32	2-5	0-0	0-2	6	0	5	4	
Chambers	2	0-0	0-0	0-0	0	0	0	0	
Tutt	8	0-0	0-0	3-4	1	1	0	3	
Team					4				
Totals	200	29-69	4-11	17-24	43	15	25	79	

Notre Dame (84)								
Player	min	fg-a	3fg-a	ft-a	reb	ast	pf	tp
Bruszewski	16	3-5	0-1	1-3	0	1	4	7
Barlow	23	3-6	0-1	1-2	7	3	1	7
Novosel	16	1-4	0-1	0-2	2	1	1	2
Lechlitner	35	3-6	0-1	2-4	4	6	2	8
Schrader	32	7-12	0-1	2-3	7	1	0	16
Solomon	12	1-7	0-0	4-7	4	1	2	6
Diggins	29	9-16	2-4	1-3	6	3	3	21
Miller	3	0-0	0-0	0-0	0	0	0	0
Mallory	21	4-5	1-2	6-8	2	1	3	15
Williamson	13	1-2	0-0	0-0	2	1	3	2
Team					6			
Totals	200	32-63	3-11	17-32	40	18	19	84

San Diego State 29 50 - 79 Notre Dame 44 40 - 84

FG Pct: San Diego State 42.0, Notre Dame 50.8. 3-PT FG Pct: San Diego State 36.4, Notre Dame 27.3. FT Pct: San Diego State 70.8, Notre Dame 53.1. Turnovers: San Diego State 23, Notre Dame 20. Blocked Shots: San Diego State 3 (Bradley 2), Notre Dame 4 (Diggins 3). Steals: San Diego State 13 (Morris 6), Notre Dame 13 (Barlow, Novosel 3). Technical Foul: Team (SDSU). Attendance: 506.

NOTES: Muffet McGraw becomes the fourth Notre Dame coach (in any sport) to record 500 career wins at the helm of a Fighting Irish athletics program, joining fencing skippers Michael DeCicco (680-45 from 1962-86) and Yves Auriol (525-33 from 1986-2002), and baseball coach Jake Kline (558-449-5 from 1934-75) in the prestigious "Fighting Irish Five Hundred" coaching club ... Notre Dame earns its second win over a ranked opponent in a week having also won at No. 21 Michigan State (68-67) back on Nov. 19 ... Notre Dame evens its series record with San Diego State at 1-1, having last faced the Aztecs on March 21, 1981 at the Northern Lights Invitational in Anchorage, Alaska (a 71-34 SDSU win); the series hiatus of 28 years, eight months and five days is the longest in Notre Dame women's basketball history, with the two series games to date also being played on neutral courts nearly 5,000 miles apart ... the Fighting Irish improve to 9-2 (.818) against the current Mountain West Conference alignment (also 8-2 in the McGraw era, and 6-2 at road/neutral sites) ... Notre Dame moves to 22-14 (.611) all-time against California schools, with a 20-6 (.769) mark in the 23-year McGraw era and 13-11 (.542) record at road/neutral sites ... the Fighting Irish were playing on Thanksgiving Day for the first time in the program's 33-year history ... the Fighting Irish were playing a regular season game outside the continental United States for the first time since Dec. 1-3, 1995, when they participated in the Kona Women's Basketball Classic in Kona, Hawai'i ... senior guard Melissa Lechlitner and senior center Erica Williamson both appeared in their 100th caree games ... senior guard Ashley Barlow scored seven points against SDSU, giving her 1,155 career points and moving her into 19th place on the Notre Dame all-time scoring list, passing Courtney place on the Notre Dame all-time scoring list, passing Courtney
LaVere (1,150 from 2002-06) ... junior guard Brittany Mallory
scored a season-high 15 points, her best offensive output since
returning from off-season ACL surgery, and her highest scoring
night in almost exactly a year, when she chalked up a career-high
10 points in a home viewer Coercie Cutters (May 26, 2009) Is points in a home win over Georgia Southern (Nov. 25, 2008)

... freshman guard Skylar Diggins' season/career-high 21 points are the most for a Notre Dame rookie in a game since Feb. 26, 2007, when Barlow tossed in a (then) career-best 21 points at DePaul ... SDSU's technical foul was assessed after the Aztecs began the second half with a different starting lineup from the one submitted to the official scorekeeper.

GAME

#5/6 Notre Dame 78, South Carolina 55 Paradise Jam - Island Division November 27, 2009 Sports & Fitness Ctr. (St. Thomas, U.S.V.I.)

Notre Dame (78)								
Player	min	fg-a	3fg-a	ft-a	reb	ast	pf	tp
Bruszewski	11	5-9	0-1	1-1	4	0	4	11
Diggins	27	6-11	0-1	0-0	4	2	0	12
Barlow	29	5-12	2-6	2-4	6	4	0	14
Lechlitner	28	6-12	2-4	1-2	1	1	0	15
Schrader	23	4-7	0-0	0-3	5	2	3	8
Solomon	15	2-2	0-0	5-6	4	1	3	9
Miller	8	0-1	0-0	0-0	4	0	1	0
Turner	4	0-0	0-0	0-0	0	1	2	0
Novosel	17	1-4	1-2	0-0	3	0	1	3
Mallory	20	1-5	0-3	0-0	3	0	2	2
Christiansen	3	0-1	0-1	0-0	0	0	1	0
Williamson	15	1-2	0-0	2-4	1	2	3	4
Team					6			
Totals	200	31-66	5-18	11-20	41	13	20	78

South Carolina (55)									
Player	min	fg-a	3fg-a	ft-a	reb	ast	pf	tp	
Stephens	15	0-1	0-0	2-2	3	1	2	2	
May	4	1-2	0-0	0-0	1	0	3	2	
Kennedy	30	1-3	1-2	0-0	2	3	1	3	
Sutton	29	3-9	0-1	2-2	2	1	0	8	
Nainima	27	4-10	2-6	5-7	1	2	2	15	
Wilson	8	0-1	0-0	1-2	2	0	1	1	
Falohun	16	0-0	0-0	0-0	1	0	4	0	
Bone	28	5-14	0-0	4-4	8	0	1	14	
Walker	10	1-5	0-0	2-4	2	0	1	4	
Bruner	14	0-3	0-1	3-6	8	0	3	3	
Newton	19	1-2	1-1	0-0	1	0	3	3	
Team					3				
Totals	200	16-50	4-11	19-27	34	7	21	55	

Notre Dame 44 34 - 78 South Carolina 37 18 - 55

FG Pct: Notre Dame 47.0, South Carolina 32.0. 3-PT FG Pct: Notre Dame 27.8, South Carolina 36.4. FT Pct: Notre Dame 55.0, South Carolina 70.4. Turnovers: Notre Dame 11, South Carolina 21. Blocked Shots: Notre Dame 4, South Carolina 2. Steals: Notre Dame 9 (Diggins 4), South Carolina 4 (Bruner 3). Attendance: 577.

NOTES: Notre Dame and South Carolina were meeting for the first time in 27 years, nine months and seven days, making it the second-longest hiatus between series games in Fighting Irish women's basketball history (topped only by the previous day's renewal of the San Diego State series)... Notre Dame earns its first win in three tries against South Carolina ... the Fighting Irish also collect their third consecutive win over a Southeastern Conference opponent (all away from home) and are 6-7 in their last 13 games against the SEC ... the Fighting Irish held South Carolina to 18 second-half points (on 5-of-26 shooting, .192), the fewest by an opponent in one half since Nov. 25, 2008, when Georgia Southern scored just 17 first-half points at the former Joyce Center in a 85-38 Notre Dame win ... the Fighting Irish committed a season-low 11 turnovers, four fewer than their previous season low vs. Iona on Nov. 22 at Purcell Pavilion ... senior guard Melissa Lechlitner scored a season-high 15 points, her best offensive day since last year's NCAA Tournament opener vs. Minnesota (16 points)... senior guards Ashley Barlow and Lindsay Schrader both played in the 100th game of their careers, one day after Lechlitner and senior center Erica Williamson reached that landmark; this represents the first time in the 33-year history of the Notre Dame women's basketball program that four players have appeared in their 100th career game in the same season ... Schrader has 1,110 career points, moving into 21st place on the Fighting Irish career scoring list, passing Danielle Green (1,106 from 1995-2000) ... Barlow added a season-high four assists ... junior forward Becca Bruszewski logged her first career "point-a-minute" game with 11 points in 11 minutes (due to foul trouble); it's the first "point-a-minute" game for a Notre Dame player (min. 10 minutes played) since Nov. 23, 2008, when current sophomore forward Erica Solomon had 15 points in 14 minutes at Boston College ... freshman guard Skylar Diggins made her first career start,

GAMIE 9 #5/6 Notre Dame 81, #20/17 Oklahoma 71 Paradise Jam - Island Division November 28, 2009 Sports & Fitness Ctr. (St. Thomas, U.S.V.I.)

Oklahoma	(71)							
Player	min	fg-a	3fg-a	ft-a	reb	ast	pf	tp
Roethlisberge	r 32	4-10	2-5	1-1	6	3	2	11
Thompson	33	6-10	0-1	0-0	5	2	3	12
Olajuwon	25	4-10	0-0	3-4	7	0	2	11
Stevenson	35	1-6	0-4	0-0	4	4	2	2
Robinson	36	11-15	0-0	4-4	3	6	4	26
Willis	8	1-3	1-1	0-0	1	0	0	3
Cloman	3	0-0	0-0	0-0	0	0	1	0
Hartman	14	0-3	0-1	0-0	0	1	1	0
McFarland	14	3-4	0-0	0-3	3	0	1	6
Team					2			
Totals	200	30-61	3-12	8-12	31	16	16	71

Notre Dame (81)									
Player	min	fg-a	3fg-a	a ft-a	reb	ast	pf	tp	
Bruszewski	20	3-9	1-3	0-0	7	1	2	7	
Diggins	32	6-12	4-6	0-0	4	4	4	16	
Barlow	30	4-8	1-3	3-3	6	0	1	12	
Lechlitner	33	2-8	1-3	0-0	1	4	2	5	
Schrader	27	3-7	0-0	5-8	6	0	2	11	
Solomon	15	3-6	0-0	1-1	4	2	3	7	
Novosel	14	3-5	0-1	2-2	2	1	2	8	
Mallory	26	6-12	1-3	2-3	7	5	2	15	
Williamson	3	0-0	0-0	0-0	0	0	0	0	
Team					4				
Totals	200	30-67	8-19	13-17	41	17	18	81	
Oklahoma Notre Dame	4	33 38 41 40		71 81					

FGPct: Oklahoma 49.2, Notre Dame 44.8. 3-PTFGPct: Oklahoma 25.0, Notre Dame 42.1. FT Pct: Oklahoma 66.7, Notre Dame 76.5. Turnovers: Oklahoma 20, Notre Dame 19. Blocked Shots: Oklahoma 4 (Thompson 2), Notre Dame 2. Steals: Oklahoma 8 (Thompson 5), Notre Dame 9 (Barlow 3). Attendance: 711.

NOTES: Notre Dame wins its first regular season tournament title since the 2005 Duel in the Desert (Gray Division) in Las Vegas ... Notre Dame set a Paradise Jam record with 243 points in the three-game tournament, one more than Tennessee's total (242)

in 2005 ... the Fighting Irish now have won 21 of their last 24 regular season tournament games, dating back to the 1996-97 season ... for the second time in school history, Notre Dame has defeated three ranked opponents in its first six games, having also done so in 1998-99 (#6 UCLA, 99-82; #6/4 Duke 84-57; #25/23 Illinois, 101-93) — all three in '98-99 came at home, unlike this year's trio of ranked wins, all of which came away from home (one road, two neutral) and all within a span of nine days ... Notre Dame improves to 6-8 (.429) all-time against the current Big 12 Conference alignment, including wins in six of their last eight games (all since the formation of the Big 12 in 1996-97 and all in tournament settings) ... the Fighting Irish rise to 2-1 all-time against Oklahoma, with all three series games coming on neutral floors (1986 at Seattle Times Husky Classic in Seattle -L, 57-54; 2008 at NCAA Championship second round in West Lafayette, Ind. - W, 79-75 OT) ... Notre Dame continues its run of success in the month of November, moving to 61-11 (.847) all-time in the penultimate month of the year, including an active 14-game winning streak ... the Fighting Irish forced 20 Oklahoma turnovers and now have forced at least 20 opponent turnovers in all six games this season ... freshman guard Skylar Diggins is the first regular-season tournament MVP for Notre Dame since Melissa D'Amico took home top individual honors at the 2005 Duel in the Desert (Gray Division) in Las Vegas; meanwhile, senior guard Melissa Lechlitner earned her first career all-tournament team honor ... junior guard Brittany Mallory tied her career high with seven rebounds (previously set twice, most recently on Feb. 27, 2008 vs. South Florida) ... Mallory's 15 points also tied a season high that she set two days ago in a win over #23/24 San Diego State ... Notre Dame tied a season high with eight three-pointers and set a new season best with a .421 three-point percentage, having gone 8-20 (.400) in a win over lona on Nov 22 at Purcell Pavil







#5/6 Notre Dame 69, Eastern Michigan 59 December 2, 2009 Purcell Pavilion (Notre Dame, Ind.)

Easter	rn Mic	higa	n (59)

<u>Player</u>	min	fg-a	3fg-a	ft-a	reb	ast	pf	tp
Thomas	26	1-7	0-0	0-1	6	3	4	2
Redditt	34	2-9	0-0	0-0	6	0	4	4
Mahone	25	4-10	0-5	2-2	9	0	1	10
Schrock	37	2-7	0-1	5-9	6	4	2	9
James	29	8-21	0-4	5-5	5	2	4	21
Johnson	0+	0-0	0-0	0-0	0	0	0	0
Huntley-Rogers	23	3-8	2-4	2-4	2	0	2	10
Wills	4	0-1	0-1	0-0	0	0	0	0
Miller	21	1-2	0-0	1-2	6	1	2	3
Hairston	1	0-0	0-0	0-0	1	0	0	0
Team					4			
Totals	200	21-65	2-15	15-23	45	10	19	59

Notre Dame (69)

Player	min	fg-a	3fg-a	ft-a	reb	ast	pf	tp
Bruszewski	22	6-8	1-2	1-3	6	1	5	14
Diggins	29	5-12	0-4	5-5	6	1	4	15
Barlow	27	1-5	1-3	2-2	5	3	2	5
Lechlitner	30	2-9	1-1	3-4	0	4	2	8
Schrader	33	7-13	0-0	1-2	7	1	1	15
Solomon	6	0-0	0-0	0-0	0	0	1	0
Miller	2	0-1	0-0	0-0	2	0	0	0
Novosel	32	2-5	0-0	3-4	8	5	2	7
Mallory	19	2-9	1-5	0-0	3	2	3	5
Team					6			
Totals	200	25-62	4-15	15-20	43	17	20	69

Eastern Michigan 27 32 - 59 Notre Dame 35 34 - 69

FG Pct: Eastern Michigan 32.3, Notre Dame 40.3. 3-PT FG Pct: Eastern Michigan 13.3, Notre Dame 26.7. FT Pct: Eastern Michigan 65.2, Notre Dame 75.0. Turnovers: Eastern Michigan 21, Notre Dame 19. Blocked Shots: Eastern Michigan 6 (Redditt 3), Notre Dame 4 (Bruszewski 2). Steals: Eastern Michigan 11 (Thomas 4), Notre Dame 11 (Barlow 4). Attendance: 8,024.

NOTES: Notre Dame is off to a 7-0 start for the second consecutive season and the fourth time in the program's 33-year history, all in this decade (2000-01, 2004-05, 2008-09, 2009-10) ... the Fighting Irish improve to 4-0 all-time against Eastern Michigan (2-0 at home, where the teams were meeting for the first time since Dec. 15, 1982) ... Notre Dame is 35-14 (.714) all-time against the current Mid-American Conference alignment, with a 21-4 (820) record at home; the Fighting Irish also rise to 20-5 (800) against the MAC in the 23-year Muffet McGraw era (1987-88 to present) and 12-1 (.923) at home ... Notre Dame now has won 18 consecutive games against current MAC schools since an 87-64 (1985-88) and 18-25 (1985-88) and 18-25 (1985-88) are simply and 18-25 (1985-88). loss to Northern Illinois on March 10, 1995, in the semifinals of the Midwestern Collegiate Conference (now Horizon League) Tournament, when both ND and NIU were members of that conference ... the Fighting Irish have won 11 of their last 12 games against Michigan schools and are 54-20 (.730) all-time against the Great Lakes State, with a 34-8 (.810) record in the McGraw era ... the Fighting Irish have forced at least 20 turnovers in all seven games this season ... on the night she was honored in a post-game ceremony for logging her 500th win at Notre Dame, McGraw coached both her 700th career game at the University (now 503-197, .719) and her 300th contest at Purcell Pavilion (now 249-51, .830) ... Notre Dame has not trailed by more than five points at any time in its first seven games this season (56-51, 10:16 of 2nd half at #21 Michigan State on Nov. 19); since that MSU game, the largest Fighting Irish deficit has been one possession (three points) ... sophomore guard Natalie Novosel tied her career high with eight rebounds, matching the mark she set exactly one year ago in last year's 83-63 win at Eastern Michigan

... Novosel's five assists also were one off her career high, set on Nov. 15 vs. Arkansas-Pine Bluff at Purcell Pavilion, and her 32 minutes played were one shy of the personal-best total she had in last season's win at EMU ... Eastern Michigan came into the game shooting .394 from the three-point line (43-of-109) before the Notre Dame defense held the Eagles to a .133 three-point percentage (2-of-15) ... during the past six seasons (2004-09). Paradise Jam champions have traditionally suffered from a case of "island hangover", with three of 11 recent tournament winners losing in their next game after returning from the Virgin Islands (2004 - Rutgers lost at Old Dominion, 69-61; 2005 - Minnesota lost at New Mexico, 62-44; 2009 - Rutgers lost at home to Temple, 62-51), while four others won by 15 points or fewer (2006 - Marquette won at Wisconsin-Milwaukee, 74-63; 2007 - Wake Forest won at Northwestern, 60-45; 2008 - Wisconsin won at home vs. Wisconsin-Milwaukee, 71-69 in double overtime; 2009 - Notre Dame won at home vs. Eastern Michigan, 69-59).

#3/4 Notre Dame 96, IPFW 60 December 8, 2009 Purcell Pavilion (Notre Dame, Ind.)

IPFW (60)

11 1 11 (00)								
Player ` ´	min	fg-a	3fg-a	ft-a	reb	ast	pf	tp
Rosado	22	1-12	0-1	6-6	7	0	3	8
Ivanova	19	0-3	0-0	0-0	2	0	2	0
Reed	29	1-5	1-5	0-0	2	2	1	3
Zuppe	30	1-4	1-4	0-0	2	3	2	3
Boese	36	7-10	6-8	4-4	1	1	2	24
Haluska	12	1-4	0-1	1-2	4	2	1	3
Jones	2	0-1	0-0	0-0	0	0	1	0
Kline	4	2-2	2-2	0-0	0	0	1	6
Jackson	18	5-9	1-1	0-0	2	2	4	11
Hammond	4	0-0	0-0	0-0	1	0	0	0
Weinert	17	1-3	0-0	0-0	2	0	0	2
Gerhardt	7	0-0	0-0	0-0	0	0	0	0
Team					4			
Totals	200	19-53	11-22	11-12	27	10	17	60

Notre Dame (96)

Dui	,.,	-,						
Player	min	fg-a	3fg-a	ft-a	reb	ast	pf	tp
Bruszewski	23	7-12	0-0	4-6	2	5	3	18
Diggins	25	4-8	1-1	0-0	3	0	2	9
Barlow	24	5-7	2-3	0-0	0	3	0	12
Lechlitner	14	0-1	0-0	2-2	2	0	1	2
Schrader	23	5-7	0-0	4-5	8	3	2	14
Miller	16	3-4	0-0	0-0	6	2	1	6
Turner	10	1-1	1-1	2-2	2	3	1	5
Novosel	19	4-7	1-1	1-3	6	4	4	10
Mallory	28	4-7	1-3	0-0	4	3	1	9
Christiansen		0-2	0-2	0-0	1	0	1	0
Williamson	13	4-8	0-0	3-7	4	2	1	11
Team					1			
Totals	200	37-64	6-11	16-25	39	25	17	96

Notre Dame

FG Pct: IPFW 35.8, Notre Dame 57.8. 3-PT FG Pct: IPFW 50.0, Notre Dame 54.5. **FT Pct**: IPFW 91.7, Notre Dame 64.0. **Turnovers**: IPFW 31, Notre Dame 20. **Blocked Shots**: IPFW 2 (Weinert 2), Notre Dame 5 (Williamson 3). **Steals**: IPFW 11 (Zuppe 3), Notre Dame 22 (Bruszewski, Mallory 4). **Attendance**: 7,776.

NOTES: Notre Dame is off to an 8-0 start for the second time in school history, following a 23-0 debut in 2000-01, the season in which the Fighting Irish won their first national championship ... the Fighting Irish are 4-0 all-time against IPFW, and 7-0 all-time against the current Summit League alignment ... IPFW was the first of three in-state opponents for Notre Dame, with the Fighting Irish moving to 115-32 (782) all-time against Indiana schools and 56-11 (,836) at Purcell Pavilion ... Notre Dame also has won 10 consecutive games against in-state opponents (six in a row at home) since a 54-51 loss at home to Indiana on Dec. 3, 2006 ... the Fighting Irish posted their third 35-point win of the season, having similarly defeated Arkansas-Pine Bluff (102-57) and Iona (80-45) .. for the third time in four home games this season, Notre Dame forced at least 30 opponent turnovers ... the Fighting Irish also have caused at least 20 opponent turnovers in all eight games this season ... Notre Dame nabbed a season-high 22 steals, one shy of its high-water mark in its BIG EAST Conference era (1995-96 to present) ... Notre Dame shot a season-best .578 from the floor, its highest field goal percentage since Nov. 23, 2008, when the Fighting Irish connected at a blistering .646 clip in a 102-54 win at Boston College ... Notre Dame also posted a season-high .545 three-point percentage, its sharpest shooting effort from distance since going 7-for-8 (.875) outside the arc in the aforementioned win at BC ... the Fighting Irish scored 55 second-half points, their best total in the final 20 minutes since Jan. 19, 2008, when they chalked up 56 second-half points in a 104-86 win at Georgetown ... junior forward Becca Bruszewski dished out a career-high five assists and tied her personal best with four steals ... sophomore guard Natalie Novosel came off the bench to tie her season high with 10 points ... senior center Erica Williamson dropped in a season-best 11 points and added a season-high three blocks ... freshman guard Kaila Turner notched a season-best five points (including her first career three-pointer) and three assists ... senior guard/tri-captain Ashley Barlow moved into 18th place on the Notre Dame career scoring list with 1,198 points, passing Krissi Davis (1,194 from 1987-91) ... Barlow also took over sole possession of sixth place on the school's career steals list with 223 thefts, passing Megan Duffy (220 from 2002-06) ... fifth-year senior guard/tri-captain Lindsay Schrader jumped into a tie for 20th place on the Fighting Irish all-time scoring chart with former teammate Courtney LaVere (2002-06), with both players tallying 1,150 points under the Golden Dome ... sophomore guard Fraderica Miller tied her career highs with two assists and one block.

#3/4 Notre Dame 88, Valparaiso 47 December 12, 2009 Purcell Pavilion (Notre Dame, Ind.)

Valparaiso (47)

Valparaiso	(47)							
Player	min	fg-a	3fg-a	ft-a	reb	ast	pf	tp
Kenney	22	6-11	0-0	0-0	6	0	2	12
Varner	15	0-1	0-1	5-6	2	0	3	5
Zabielewicz	4	0-3	0-0	0-0	0	0	0	0
Gick	29	3-8	0-0	0-0	1	3	2	6
Adams	30	0-8	0-3	0-0	1	1	1	0
Ray	8	0-0	0-0	0-0	0	0	2	0
Richards	16	0-1	0-0	0-0	0	0	0	0
Thomas	3	0-0	0-0	0-0	0	0	0	0
Moore	24	5-11	1-2	5-5	4	0	3	16
Farris	27	1-8	1-3	0-0	6	2	2	3
Lange	5	0-1	0-0	0-0	1	0	1	0
Watts	17	2-6	0-1	1-1	5	0	4	5
Team					2			
Totals	200	17-58	2-10	11-12	28	6	20	47

Notre Dame (88)

Player	min	fg-a	3fg-a	ft-a	reb	ast	pf	tp
Bruszewski	22	5-8	0-1	1-2	7	3	3	11
Diggins	25	2-6	1-1	1-2	4	3	1	6
Barlow	21	2-6	2-4	5-8	6	3	2	11
Lechlitner	17	1-2	1-1	0-0	0	6	2	3
Schrader	20	3-5	0-0	3-3	8	2	1	9
Miller	15	2-2	0-0	0-1	4	2	4	4
Turner	14	1-4	0-2	1-2	1	0	0	3
Novosel	25	4-8	1-3	3-4	4	2	3	12
Mallory	20	7-13	3-5	5-7	3	1	2	22
Christiansen	6	0-1	0-1	0-0	1	0	0	0
Williamson	15	1-2	0-0	5-6	5	1	0	7
Team					3			
Totals	200	28-57	8-18	24-35	46	23	18	88

Valparaiso **Notre Dame**

FG Pct: Valparaiso 29.3, Notre Dame 49.1. 3-PT FG Pct: Valparaiso 20.0, Notre Dame 44.4, FT Pct: Valparaiso 91.7, Notre Dame 68.6. Turnovers: Valparaiso 29, Notre Dame 22. Blocked Shots: Valparaiso 4 (Moore 2), Notre Dame 4 (Williamson 2). Steals: Valparaiso 9 (Varner, Gick, Richards 2), Notre Dame 17 (Miller 5). Attendance: 8,326.

NOTES: Notre Dame's current nine-game winning streak is its longest since a 10-game run from Nov. 20, 2007-Jan. 2, 2008 ... the Fighting Irish improve to 23-0 all-time against Valparaiso (11-0 at home), with its 41-point margin being the largest in South Bend since Dec. 17, 1995 (90-44 ND win) ... the Fighting Irish also have held the Crusaders to fewer than 60 points in 21 of 23 series meetings, while topping that 60-point mark themselves in 16 of 23 series contests ... Notre Dame now is 116-21 (.784) all-time against in-state opponents, with a 57-11 (.838) home record and against in-state opportents, with a 57-1 (300) inher lector and active 11-game winning streak (seven in a row at home)... the Fighting Irish are 104-14 (.881) all-time against current Horizon League members, with a 53-5 (.914) record at Purcell Pavilion... the Fighting Irish tied a school record with their fourth 35-point win of the season, matching last year's mark ... after allowing IPFW of the season, matching last year's mark... after anowing IPFw to make 11-of-22 three-pointers, Notre Dame clamped down at the three-point line against Valparaiso, holding the Crusaders to 2-of-10 from beyond the arc... the Fighting Irish also held the Horizon League's top scorer, Valparaiso's Betsy Adams (17.1 ppg. at tipoff), scoreless in 30 minutes of action (0-8 FG, 0-3 3FG).... Notre Dame limited the Crusaders to an opponent season-low 22 points in the first half and held Valparaiso to an opponent 22 points in the list han aird held valaparasis of an opporter season-low .293 field goal percentage for the game ... Notre Dame tied its season high with eight three-pointers and set new season bests for free throws made and attempted ... Brittany Mallory becomes the sixth different player to lead the Fighting Irish in scoring this season, and the second to do so off the bench; Skylar Diggins scored a season-high 21 points (then the most by a Notre Dame player this year) as a reserve in an 84-79 win over #23/24 San Diego State on Nov. 26 at the Paradise Jam in the U.S. Virgin Islands ... Mallory not only set a new career high in scoring, but also tied a personal best for field goals made, set a new career high for field goal attempts and logged her first career "point-a-minute" game ... Mallory is the second Notre Dame player this season with a "point-a-minute" effort, following Becca Bruszewski's 11 points in 11 minutes vs. South Carolina on Nov. 27... Natalie Novosel scored a season-high 12 points ... Fraderica Miller nabbed a career-high five steals ... for the third time this year, Melissa Lechlitner dished out a season-high six assists ... Lindsay Schrader made her 100th career start, becoming the 12th player in school history to reach that milestone (and the first since Jacqueline Batteast in 2004-05).







10 table

#4 Notre Dame 90, Charlotte 31 December 20, 2009 Purcell Pavilion (Notre Dame, Ind.)

Charlotte (31)	١
-------------	-----	---

Player	min	fg-a	3fg-a	ft-a	reb	ast	pf	tp
Floyd	30	2-10	0-1	0-0	3	1	1	4
Spriggs	30	1-5	0-0	1-2	0	1	3	3
Holmes	31	3-8	0-3	0-0	6	0	3	6
McCallum	27	4-14	1-2	1-1	8	0	2	10
Jones	21	1-7	0-2	0-0	6	0	5	2
Hubbard	8	0-0	0-0	0-0	1	0	0	0
Dowe	6	0-1	0-0	0-0	1	0	1	0
Hargraves	5	0-0	0-0	0-0	0	0	0	0
Forney	15	0-4	0-1	0-1	1	2	1	0
Hailey	15	2-2	0-0	2-8	3	0	3	6
McAdoo	5	0-0	0-0	0-0	0	0	1	0
Coward	7	0-2	0-1	0-0	2	0	1	0
Team					5			
Totals	200	13-53	1-10	4-12	36	4	21	31

Notre Dame (90)

Player	min	fg-a	3fg-a	ft-a	reb	ast	pf	tp
Bruszewski	14	2-3	0-0	0-0	3	2	0	4
Diggins	24	3-12	1-5	2-2	6	5	2	9
Barlow	21	7-12	3-4	2-3	8	1	2	19
Lechlitner	23	0-4	0-0	2-2	3	0	0	2
Schrader	17	2-6	0-0	0-0	6	0	0	4
Solomon	16	3-6	0-1	2-2	0	1	3	8
Miller	13	1-1	0-0	0-0	2	1	1	2
Turner	14	4-7	1-3	2-4	4	1	0	11
Novosel	16	1-4	0-1	6-6	2	1	4	8
Mallory	22	2-6	2-5	2-2	4	7	0	8
Christiansen	5	1-1	1-1	2-2	1	0	0	5
Williamson	15	3-4	0-0	4-4	5	1	2	10
Team					5			
Totals	200	29-66	8-20	24-27	49	20	14	90

Charlotte 14 17 - 31 Notre Dame 43 47 - 90

FG Pct: Charlotte 24.5, Notre Dame 43.9. 3-PT FG Pct: Charlotte 10.0, Notre Dame 40.0. FT Pct: Charlotte 33.3, Notre Dame 88.9. Turnovers: Charlotte 43, Notre Dame 26. Blocked Shots: Charlotte 4 (McAdoo 2), Notre Dame 3. Steals: Charlotte 13 (Spriggs, McCallum, Forney 3), Notre Dame 24 (Turner 5). Attendance: 8,821.

NOTES: Notre Dame posts the fourth-largest margin of victory in program history and its largest since Nov, 24, 1989, when the Fighting Irish set a school record in that category by defeating Liberty, 113-35, in the first round of the UCF Rotary Classic in Orlando, Fla. . . . it also is Notre Dame's largest margin of victory at home in the 23-year Muffet McGraw era, dating back to Feb. 28, 1985 (a 99-36 win over Butler) . . . the Fighting Irish opened the game on a 16-0 run, their largest game-opening surge since Dec. 13, 2003, when they scored the game's first 26 points (a school record for a game-opening run) in a 78-41 win over Dayton at the Joyce Center ... Notre Dame also set a school record with its fifth win this season by at least 35 points . . . the Fighting Irish held Charlotte to 31 points, the fewest by a Notre Dame opponent since Feb. 13, 2002, when the Fighting Irish posted a 66-31 win over BIG EAST foe St. John's at the Joyce Center ... Notre Dame set new high-water marks in its BIG EAST Conference era (1995-96 to present) with 43 turnovers forced and 24 steals ... Charlotte's 43 turnovers were the most caused by the Fighting Irish in a single game since the Dec. 8, 1981 win over Saint Mary's (Ind.) (also 43), establishing a new high in the McGraw era ... Charlotte's four assists are the fewest by a Notre Dame opponent since Nov. 20, 2007, when Central Michigan had three helpers in a 94-41 Fighting Irish win in Mount Pleasant, Mich. ... Notre Dame's 24 steals were its highest total since tying the school record with 29 thefts at Saint Louis on Jan. 31, 1991 ... the Fighting Irish defense held Charlotte to an opponent season-low. .245 field goal percentage, the lowest by a Notre Dame foe since Nov. 25, 2008 (214 by Georgia Southern); the 49ers also connected on an opponent season-low 1-0f-10 (100) from the three-pointer in. . Ashley Barlow scored a career-high 19 points and became Notre Dame's sixth different leading scorer in the past six games ... Kalla Turner scored a career-high 19 points and b

GAME

#3 Notre Dame 85, UCF 52 December 29, 2009 UCF Arena (Orlando, Fla.)

Notre Dame (85)

Player	min	fg-a	3fg-a	ft-a	reb	ast	pf	tp
Bruszewski	18	2-4	0-0	4-4	1	2	2	8
Diggins	26	4-10	0-2	4-5	4	0	2	12
Barlow	22	5-10	1-4	4-4	2	1	1	15
Lechlitner	23	1-3	0-1	1-2	1	6	1	3
Schrader	20	5-6	0-0	1-2	7	1	1	11
Solomon	5	0-1	0-0	1-2	0	0	1	1
Miller	10	1-1	0-0	0-2	2	0	1	2
Peters	10	1-2	0-0	0-0	2	0	2	2
Turner	11	1-2	0-0	0-0	0	1	1	2
Novosel	18	3-6	0-0	2-3	3	2	1	8
Mallory	18	6-11	0-1	4-7	4	0	3	16
Christiansen	6	1-3	0-1	0-0	1	0	0	2
Williamson	13	1-2	0-0	1-3	1	1	1	3
Team					5			
Totals	200	31-61	1-9	22-34	33	14	17	85

UCF (52)

001 (32)								
Player ´	min	fg-a	3fg-a	ft-a	reb	ast	pf	tp
Cannon	35	2-4	0-0	4-6	8	3	4	8
Daniels	31	5-9	0-0	0-1	4	0	4	10
Patrick	33	0-3	0-0	0-1	8	1	3	0
Wiley	11	3-5	0-1	0-0	0	1	3	6
White	27	4-9	2-4	2-3	3	0	4	12
Mealing	17	3-7	1-2	0-0	2	2	3	7
Carter	21	3-7	0-1	1-1	1	2	3	7
Kelly	5	0-0	0-0	0-0	0	0	0	0
Caldwell	18	1-5	0-1	0-0	1	0	1	2
Paige	2	0-0	0-0	0-0	0	0	0	0
Team					4			
Totals	200	21-49	3-9	7-12	31	9	25	52

Notre Dame 44 41 - 85 UCF 29 23 - 52

FG Pct: Notre Dame 50.8, UCF 42.9. 3-PT FG Pct: Notre Dame 11.1, UCF 33.3, FT Pct: Notre Dame 64.7, UCF 58.3. Turnovers: Notre Dame 17, UCF 36. Blocked Shots: Notre Dame 5 (Peters 2), UCF 3 (Mealing 2). Steals: Notre Dame 21 (Mallory 5), UCF 9 (Cannon, Patrick 3). Attendance: 809.

NOTES: Notre Dame's 11-game winning streak ties for the fifthlongest in school history, and longest since the 2000-01 Fighting longest in school history, and longest since the 2000-01 Fighting Irish opened with their 23-game winning streak en route to the national championship ... The Fighting Irish record their largest win on the road since Nov. 20, 2007, when they posted a 94-41 win at Central Michigan ... Notre Dame is 22-9 (710) in true road games character of the 2007 200 cases including a 20 people this since the start of the 2007-08 season, including a 2-0 mark this season ... the Fighting Irish improve to 2-0 all-time against UCF, having faced the Knights for the first time since Nov. 25, 1989 (as 81-61 Notre Dame win in Orlando) ... the Fighting Irish are 22-5 (.815) all-time against Florida schools, with a 12-2 (.857) record on the road and a 15-3 (.833) record all-time when playing in the Sunshine State, regardless of the opponent ... Notre Dame moves to 22-11 (.667) all-time in its first game after the Christmas holiday with a 10-5 (.667) record on the road and 16-7 (.696) mark in the 23-year Muffet McGraw era; the Fighting Irish also now have won their last seven games coming off the Christmas break ... Notre Dame forced at least 30 opponent turnovers for the fifth time in 11 games this season, including the third time in four games ... in the past two games, the Fighting Irish have registered two of their highest opponent turnover marks in the past decade (43 vs. Charlotte on Dec. 20, 36 at UCF) ... the Fighting Irish logged at least 20 steals for the fifth time this season, and third in four games ... Notre Dame shot better than 50 percent from the floor for the fourth time this year ... all 13 Fighting Irish players in uniform cracked the scoring column ... junior guard Brittany Mallory chalked up her fifth double-figure scoring game of the season (she had nine in the first two years of her career combined), not bad considering Mallory has come off the bench in all 11 games to date ... senior guard/tri-captain Melissa Lechlitner tied her career high with four steals (achieved twice before, most recently vs. Western Kentucky on Nov. 13, 2007) and matched her season high with six assists ... senior guard/tri-captain Ashley Barlow moved into 15th place on Notre Dame's career scoring list with 1,243 points, passing Mary Beth Schueth (1,233 from 1981-85) ... Barlow also rose into fourth place on the Fighting Irish career steals list with 229 thefts, passing Karen Robinson (228 from 1987-91) ... fifth-year senior guard/fri-captain Lindsay Schrader made her 102nd career start, tying for ninth place on the program's all-time list with Letitia Bowen (1991-95) ... senior walk-on guard (and Fort Lauderdale native) Alena Christiansen tied her career highs with two steals and six minutes played — she had two thefts in Notre Dame's previous outing vs. Charlotte (Dec. 20) and six minutes of action in the game prior to that (Dec. 12 vs. Valparaiso).

12

#3 Notre Dame 74, #18/16 Vanderbilt 69 December 31, 2009 Purcell Pavilion (Notre Dame, Ind.)

Vanderbilt (69)

min	fg-a	3fg-a	ft-a	reb	ast	pf	tp	
33	4-10	0-0	0-3	9	4	2	8	
24	4-13	0-0	3-3	9	2	5	11	
30	3-6	2-5	0-0	8	1	2	8	
40	7-15	1-1	3-3	2	2	2	18	
39	4-12	2-8	1-2	3	8	5	11	
21	5-10	0-1	0-2	1	2	1	10	
9	1-1	0-0	0-0	0	0	3	2	
4	0-0	0-0	1-2	2	0	0	1	
				7				
200	28-67	5-15	8-15	41	19	20	69	
	24 30 40 39 21 9 4	33 4-10 24 4-13 30 3-6 40 7-15 39 4-12 21 5-10 9 1-1 4 0-0	33 4-10 0-0 24 4-13 0-0 30 3-6 2-5 40 7-15 1-1 39 4-12 2-8 21 5-10 0-1 9 1-1 0-0 4 0-0 0-0	33 4-10 0-0 0-3 24 4-13 0-0 3-3 30 3-6 2-5 0-0 40 7-15 1-1 3-3 39 4-12 2-8 1-2 21 5-10 0-1 0-2 9 1-1 0-0 0-0 4 0-0 0-0 1-2	33 4-10 0-0 0-3 9 24 4-13 0-0 3-3 9 30 3-6 2-5 0-0 8 40 7-15 1-1 3-3 2 39 4-12 2-8 1-2 3 21 5-10 0-1 0-2 1 9 1-1 0-0 0-0 0-0 4 0-0 0-0 1-2 2 7	33 4-10 0-0 0-3 9 4 24 4-13 0-0 3-3 9 2 30 3-6 2-5 0-0 8 1 40 7-15 1-1 3-3 2 2 39 4-12 2-8 1-2 3 8 21 5-10 0-1 0-2 1 2 9 1-1 0-0 0-0 0 0 4 0-0 0-0 1-2 2 0	33 4-10 0-0 0-3 9 4 2 24 4-13 0-0 3-3 9 2 5 30 3-6 2-5 0-0 8 1 2 40 7-15 1-1 3-3 2 2 2 2 39 4-12 2-8 1-2 3 8 5 21 5-10 0-1 0-2 1 2 1 9 1-1 0-0 0-0 0 0 3 4 0-0 0-0 1-2 2 0 0	33 4-10 0-0 0-3 9 4 2 8 24 4-13 0-0 3-3 9 2 5 11 30 3-6 2-5 0-0 8 1 2 8 40 7-15 1-1 3-3 2 2 2 18 39 4-12 2-8 1-2 3 8 5 11 21 5-10 0-1 0-2 1 2 1 10 9 1-1 0-0 0-0 0 0 3 2 4 0-0 0-0 1-2 2 0 1

Notre Dame (74)

	··• ,·	٠, .					_	
Player	min	fg-a	3fg-a	ft-a	reb	ast	pf	tp
Bruszewski	13	1-4	1-1	0-0	3	0	3	3
Diggins	33	6-11	1-2	2-3	7	4	3	15
Barlow	32	3-10	1-4	1-1	8	2	2	8
Lechlitner	33	6-13	2-4	0-0	3	3	1	14
Schrader	35	6-16	0-0	6-10	14	0	2	18
Solomon	4	0-0	0-0	0-0	0	1	0	0
Miller	1	0-0	0-0	0-0	0	1	0	0
Peters	14	3-7	0-0	1-3	8	2	4	7
Novosel	8	0-3	0-1	1-2	0	1	1	1
Mallory	19	2-8	2-5	2-5	5	5	0	8
Williamson	8	0-0	0-0	0-0	4	0	1	0
Team					4			
Totals	200	27-72	7-17	13-24	56	19	17	74

Vanderbilt 34 35 — 6

FG Pct: Vanderbilt 41.8, Notre Dame 37.5. 3-PT FG Pct: Vanderbilt 33.3, Notre Dame 41.2. FT Pct: Vanderbilt 53.3, Notre Dame 54.2. Turnovers: Vanderbilt 14, Notre Dame 16. Blocked Shots: Vanderbilt 4 (Clarke 3), Notre Dame 10 (Peters 4). Steals: Vanderbilt 8 (Rhoads 3), Notre Dame 7 (Barlow, Lechlitner 2). Attendance: 9,149 (capacity).

NOTES: Notre Dame's 12-game winning streak ties for the fourth-longest in school history (first set by the 1989-90 squad), and it remains the longest since a school-record 23-game run to open the 2000-01 season ... the Fighting Irish knock off their fourth ranked opponent this season, while also toppling four ranked non-conference foes for the second year in a row ... Notre Dame has led by double figures in all four of its ranked victories this season ... Notre Dame improves to 4-1 all-time against Vanderbilt, having won four in a row ... Notre Dame has won four consecutive games against Southeastern Conference opponents dating back to the start of last season, extending the longest run against the SEC in program history ... this was the first home win over an SEC opponent for the Fighting Irish since Dec. 19, 1993, when Notre Dame defeated LSU, 82-80 at Purcell Pavilion ... the Fighting Irish collected 26 offensive rebounds, their highest total since Nov. 26, 2001 (26 vs. Army at Purcell Pavilion) ... Notre Dame blocked a season-high 10 shots, its first time reaching double figures in that category since a 10-block night at St. John's on March 3, 2008 ... Notre Dame trailed by eight points three times in the first seven minutes, marking its largest deficit of the season (previously was five points, 56-51 with 10:16 left at Michigan State on Nov. 19) ... fifth-year senior guard/tri-captain Linday Schrader set a new school record for guards with her 13th career double-double, breaking the old mark previously held by current Fighting Irish assistant coach Niele levg (1996-2001) ... the crowd of 9,149 marked the seventh sellout in program history and the first since the renovated Purcell Pavilion opened with the smaller capacity this season ... the crowd also was the 14th-largest in school history (the other 13 all came with the older and larger version of the Joyce Center with a capacity of 11,418) ... Notre Dame is 6-2 (.750) all-time when playing on New Year's Eve and has won five of the past six times it has p







#3 Notre Dame 79, Purdue 75 January 4, 2010 Mackey Arena (West Lafayette, Ind.)

Notre	Dame	(79)
-------	------	------

Player	min	fg-a	3fg-a	ft-a	reb	ast	pf	tp
Williamson	16	0-1	0-0	1-2	6	1	2	1
Diggins	37	4-12	1-5	6-7	2	4	2	15
Barlow	33	4-9	2-6	3-4	8	1	1	13
Lechlitner	38	8-16	4-7	3-3	3	1	2	22
Schrader	27	6-8	0-0	3-4	2	4	2	15
Solomon	5	0-0	0-0	0-0	0	1	1	0
Miller	5	1-1	0-0	0-0	0	0	0	2
Peters	19	2-13	0-0	2-2	8	3	4	6
Novosel	4	0-1	0-0	0-0	1	0	2	0
Mallory	16	1-5	1-3	2-2	4	3	2	5
Team					2			
Totals	200	26-66	8-21	19-23	36	18	18	79

Purdue (75)

	-, .							
Player	min	fg-a	3fg-a	ft-a	reb	ast	pf	tp
Woods	26	5-8	2-3	0-0	2	1	1	12
Jones	36	7-12	0-0	2-4	6	4	5	16
Howell	31	5-9	1-3	7-7	4	5	1	18
Rayburn	34	2-7	0-1	1-2	5	1	2	5
Malone	33	3-8	0-2	0-0	4	5	2	6
Houser	14	2-4	0-0	4-7	3	1	1	8
Ostarello	13	2-5	1-1	2-4	3	1	1	7
Guyton	3	1-1	0-0	1-1	0	0	3	3
Wilson	10	0-1	0-0	0-0	1	2	0	0
Team					9			
Totals	200	27-55	4-10	17-25	37	20	16	75

Notre Dame

FG Pct: Notre Dame 39.4, Purdue 49.1. 3-PT FG Pct: Notre Dame 38.1, Purdue 40.0. FT Pct: Notre Dame 82.6, Purdue 68.0. Turnovers: Notre Dame 9, Purdue 13. Blocked Shots: Notre Dame 5 (Peters 2), Purdue 2. Steals: Notre Dame 10 (Schrader 3), Purdue 3 (Malone 3). Attendance: 10,453.

NOTES: Notre Dame extends its season-opening win streak to 13 games, the second-longest to begin a season and fourth-longest overall run in program history (the last time the Fighting Irish had a longer success string was the start of the 2000-01 season when they won 23 in a row) ... Notre Dame earns its fourth consecu-tive series win over Purdue and fifth in six games, although the Boilermakers still lead the all-time series, 14-9 (the Fighting Irish take a 9-8 edge since they joined the BIG EAST Conference in 1995-96) ... after losing its first eight games to Purdue at Mackey Arena, Notre Dame has won its last two series games in West Lafayette, and four in a row overall in the building (counting 2008 NCAA Tournament first and second round wins over SMU and Oklahoma) ... another series trend that continued — at least one of the two teams has scored 70 points in 15 of the 23 games, with the first team to reach that mark earning the win all 15 times ... Notre Dame recorded its third-highest point total in the Purdue series (and highest ever at Mackey Arena), exceeding only by an 86-69 win in 2005 and a 87-83 loss in 1994, both at Purcell Pavilion ... the Fighting Irish won both of their games against Big Ten Conference opponents this year (also 68-67 at #21 Michigan State on Nov. 19) and have 13 of their last 19 against the Big Ten .. Notre Dame has won 12 consecutive games against in-state

opponents since a 54-51 home loss to Indiana on Dec. 3, 2006
... the Fighting Irish are 23-9 on the road in the past two-plus seasons (start of 2007-08 to present) ... Notre Dame committed a season-low nine turnovers (previous: 11 vs. South Carolina on Nov. 27 in the Virgin Islands) and its fewest in a game since Feb. 3, 2009 at Pittsburgh (also nine) ... for the first time all season, Notre Dame trailed at halftime ... the Fighting Irish faced their largest deficit of the season when Purdue moved out to a 23-13 lead with 9:20 left in the first half; it was the first time Notre Dame rallied from a double-digit deficit to win since Feb. 17, 2009, when the Fighting Irish trailed by 14 points (33-19) in the first half at South Florida, but came back to win, 86-79 ... Notre Dame tied its season high with eight three-pointers, hitting that mark for the fifth time this year (last vs. Charlotte on Dec. 20) ... Melissa Lechlitrer scored a career-high 22 points, three more than her previous high set in last year's 62-51 win over Purdue at Purcell Pavilion ... Lechlitrer also had a career-high four three-pointers and eight total field goals at Purdue ... Lindsay Schrader, who scored all 15 of her points in the second half after being saddled with first-half foul trouble, jumped two spots into 18th place on the Notre Dame career scoring list with 1,207 points, passing both Krissi Davis (1,194 from 1987-91) and Heidi Bunek (1,202 from 1985-89) ... Erica Williamson earned her first start of the season (52nd of her career) in place of Becca Bruszewski, who did not dress due to illness

#3 Notre Dame 81, Villanova 46 January 9, 2010 Purcell Pavilion (Notre Dame, Ind.)

Villanova (46)

Player	min	fg-a	3fg-a	ft-a	reb	ast	pf	tp
Pearson	30	2-8	2-5	0-0	3	3	1	6
Elliott	22	2-5	2-3	0-0	5	0	2	6
Scanlon	19	2-3	0-1	0-0	2	2	1	4
Carey	23	0-2	0-1	0-0	2	2	2	0
Getty	33	4-8	2-4	0-0	1	3	1	10
Jones	16	1-2	0-0	0-0	3	1	0	2
Dougherty	27	3-4	2-2	0-0	1	0	2	8
Suhey	8	2-4	1-2	0-0	1	0	0	5
Sweeney	22	2-5	0-1	1-2	9	3	4	5
Team					2			
Totals	200	18-41	9-19	1-2	29	14	13	46

Notre Dame (81)

Player	min	′fg-a	3fg-a	ft-a	reb	ast	pf	tp
Bruszewski	18	3-5	1-1	0-0	1	1	Ō	7
Diggins	27	7-9	1-1	3-3	2	2	1	18
Barlow	25	3-3	1-1	0-0	3	2	2	7
Lechlitner	21	5-10	1-1	0-0	0	3	0	11
Schrader	19	2-5	0-0	1-2	3	2	1	5
Solomon	10	2-4	0-0	0-0	0	2	1	4
Miller	5	0-1	0-0	2-2	0	0	0	2
Peters	20	3-7	0-0	0-0	4	1	2	6
Turner	8	1-6	0-3	0-0	4	1	0	2
Novosel	20	2-5	0-0	2-2	1	1	0	6
Mallory	17	2-4	0-0	4-5	0	3	0	8
Christiansen		1-1	0-0	0-0	1	0	0	2
Williamson	5	1-1	0-0	1-2	1	0	0	3
Team					5			
Totals	200	32-61	4-7	13-16	25	18	7	81

Villanova **Notre Dame**

FG Pct: Villanova 43.9, Notre Dame 52.5. 3-PT FG Pct: Villanova 47.4, Notre Dame 57.1. FT Pct: Villanova 50.0, Notre Dame 81.3. Turnovers: Villanova 34, Notre Dame 9. Blocked Shots: Villanova 2, Notre Dame 0. Steals: Villanova 6 (Carey, Sweeney 2), Notre Dame 19 (Barlow, Peters, Mallory 3). Attendance: 8,917.

NOTES: Notre Dame snaps a two-game series losing streak to Villanova, improving to 16-10 all-time against the Wildcats (8-2 at Purcell Pavilion)... the Fighting Irish post their largest win ever against Villanova, topping the 64-33 victory they registered on Dec. 6, 2000, in South Bend ... Notre Dame scored 80 points against Villanova for only the third time in the series and the first time since Feb. 28, 1999 (83-53 win in BIG EAST Championship quarterfinals at Piscataway, N.J.) ... the Fighting Irish held the Wildcats to their lowest series point total since Jan. 24, 2004, when Notre Dame pulled out a memorable 38-36 win at Purcell when Notre Dame pulled out a memorable 38-36 win at Purcell Pavilion ... the Fighting Irish have forced 106 Villanova turnovers in the past five series games, averaging 21.2 takeaways in that time; in all five games, the Wildcats came into the contest ranked among the top five in the nation for fewest turnovers committed (they were second prior to Saturday's tipoff at 12.6 per game) ... Notre Dame moves to 11-4 (.733) in BIG EAST openers since joining the conference in 1995-96, including a 6-1 (.857) record when tipping off BIG EAST play at home (this was only the second when upping on Isid EAST play at normal (Inits was only the second time in nine seasons the Fighting Irish opened conference action at Purcell Pavilion) ... Notre Dame logs its largest margin of victory ever in any conference opener (BIG EAST, Midwestern Collegiate/Horizon League, and North Star), with this margin exceeding its previous BIG EAST best (31) set in the 2000 win over Villanova. ... the Fighting Irish held an opponent to fewer than 50 points for the fourth time this season, with Villanova's 46 points being the fewest yielded by Notre Dame in a BIG EAST opener since Jan. 2. 2005 (a 54-33 win over Seton Hall at Purcell Pavilion) ... Notre Dame registers its sixth 35-point win over the season, extending

its school record in that category ... the Fighting Irish forced 30+ turnovers for the sixth time this season and have forced at least 29 turnovers in six of eight home games this year ... the Fighting Irish collected 19 steals, marking the 10th time that Notre Dame has nabbed double-digit steals (sixth with 19+ thefts) ... conversely the Fighting Irish tied their season best with only nine turnovers (at Purdue), posting back-to-back games with 10 turnovers or fewer for the first time since Feb. 2 & 10, 2008 at Cincinnati (10) and vs. Pittsburgh (9) ... Notre Dame shoots a season-best .571 (4-7) from the three-point line, topping the .545 (6-11) mark it posted against IPFW on Dec. 8 ... for the third time in five games, every against IPFW on Dec. 8 ... for the third time in five games, every Fighting Irish player in uniform got into the scoring column (12 vs. Charlotte on Dec. 20; 13 at UCF on Dec. 29) ... Notre Dame has had a different leading scorer in six of the past seven games, with only junior guard Brittany Mallory repeating with top scoring honors in that time (Valparaiso and UCF) ... the Fighting Irish earn their 100th BIG EAST win at Purcell Pavilion, improving to 100-17 (.855) all-time in BIG EAST play at the arena.

#3 Notre Dame 81, South Florida 64 January 12, 2010 Purcell Pavilion (Notre Dame, Ind.)

South Florida (64)

Player	min	fg-a	3fg-a	ft-a	reb	ast	pf	tp
Griffin	31	5-7	1-1	5-6	1	5	4	16
Lawson	27	4-10	0-0	1-2	6	2	5	9
Wynne	37	3-10	1-2	1-2	4	5	4	8
Doomes-Stepher	ns 36	4-9	0-0	4-5	5	2	4	12
Stokes	40-	3-11	2-6	0-0	4	2	2	8
Conner	14	2-3	0-0	0-0	4	0	0	4
English	4	1-1	0-0	1-2	0	0	0	3
Johnson	2	0-0	0-0	0-0	0	0	0	0
Dalembert	9	2-2	0-0	0-0	3	0	2	4
Team					3			
Totals	200	24-53	4-9	12-17	30	16	21	64

Notre Dame (81)

Player	min	fg-a	3fg-a	ft-a	reb	ast	pf	tp
Bruszewski	21	3-10	0-2	2-3	4	4	2	8
Diggins	27	5-11	1-3	3-4	4	1	3	14
Barlow	32	3-7	0-1	3-4	11	5	0	9
Lechlitner	35	4-13	1-3	2-2	1	4	1	11
Schrader	28	9-14	0-0	0-1	13	2	1	18
Peters	12	1-1	0-0	0-2	4	2	3	2
Turner	1	0-0	0-0	0-0	0	0	0	0
Novosel	18	5-7	1-1	1-1	2	1	3	12
Mallory	22	3-9	1-4	0-0	1	4	3	7
Christiansen	1	0-0	0-0	0-0	0	0	0	0
Williamson	3	0-0	0-0	0-0	1	2	0	0
Team					6			
Totals	200	33-72	4-14	11-17	47	25	16	81

South Florida - 64 - 81 **Notre Dame** 37

FG Pct: South Florida 45.3, Notre Dame 45.8. 3-PT FG Pct: South Florida 44.4, Notre Dame 28.6. **FT Pct:** South Florida 70.6, Notre Dame 64.7. **Turnovers:** South Florida 20, Notre Dame 14. Blocked Shots: South Florida 3, Notre Dame 2. Steals: South Florida 5 (Doomes-Stephens 2), Notre Dame 9 (Mallory 3). Attendance: 8,097.

NOTES: Notre Dame extends its winning streak to 15 games, tying for the third-longest run in school history (also in 1990-91) tying for the third-longest run in school history (also in 1990-91) and trailing only streaks of 20 games (1999-2000) and 23 games (2000-01) in the program's record books ... the Fighting Irish improve to 6-2 all-time against South Florida (3-2 in BIG EAST regular-season play) and earn their third consecutive series win over the Bulls ... this was only the second in six series match-ups under the BIG EAST banner (including a 2006 conference tournament quarterfinal game) that was decided by double digits (Notre Dame won 92-49 on USF's last visit to Purcell Pavilion on Feb. 27, 2008) ... the Fighting Irish are 23-5 (821) all-time against Florida schools (9-3 at home), including a 2-0 record this season (also won 85-52 at UCF on Dec. 29) ... Notre Dame has forced 20+ turnovers in 13 of 15 games this season ... the Fighting Irish grabbed 20+ offensive rebounds for the third time Fighting Irish grabbed 20+ offensive rebounds for the third time this season, having also done so against UAPB (25) and on Dec. 31 vs. Vanderbilt (26) ... for just the second time in nine home games this year, a Notre Dame opponent scored more than 60 points at Purcell Pavilion (Vanderbilt scored 69) ... the Fighting Irish notch the 675th win in the program's 33-year history, now sporting a 675-296 (.695) all-time record ... Notre Dame head coach Muffet McGraw earned her 599th career win, improving to 599-238 (.716) in 28 seasons as a collegiate coach, the past 23 at Notre Damé following a five-year stint at Lehigh (1982-87) ... Lindsay Schrader collected her third double-double of the season and the 14th of her career, tying her season-high point total set in the Vanderbilt win ... Schrader also moved into 10th place on Notre Dame's career rebounds list with 711 boards, passing Kelley Siemon (707 from 1997-2001)... in addition, Schrader climbed into 17th place on the Fighting Irish all-time scoring chart with 1,230 points, supplanting Letitia Bowen (1,129 from 1991-95) on that list ... Schrader broke out of a tie for eighth place on Notre Dame's career starts list with her 106th assignment, easing by Mary Gavin (1984-88) in that category ... Ashley Barlow snared a season-high 11 rebounds and delivered a season-best five a season-light in rebounds and delivered a season-best in a season-best in a season-best may be assists, both totals being one away from her career high in each category ... Barlow also picked up her second "5-5-5" game of the season and ninth of her career ... Natalie Novosel came off the bench to tie her season high with 12 points, matching her output vs. Valparaiso on Dec. 12 ... Melissa Lechlitner scored in double figures for the fourth consecutive game, matching the longest double-digit scoring streak of her career (also Dec. are longest double-digit scoring site and in the careful also decided in 13-30, 2008) ... Lechlitner also dished out four assists, giving her 326 career helpers and moving her into a tie for 10th place on the Notre Dame all-time assist chart (with Laura Dougherty, who had 326 assists from 1981-85).





2009-10 Notre Dame Women's Basketball Box Scores

16

#1 Connecticut 70, #3 Notre Dame 46 January 16, 2010 Gampel Pavilion (Storrs, Conn.)

Notre Dame (46)

Player	min	fg-a	3fg-a	ft-a	reb	ast	pf	tp
Bruszewski	18	1-7	0-3	2-2	1	0	3	4
Diggins	34	2-13	2-7	0-0	1	2	2	6
Barlow	30	4-13	1-6	1-2	6	0	2	10
Lechlitner	25	0-3	0-0	0-0	1	1	1	0
Schrader	27	3-9	0-0	0-0	9	2	1	6
Peters	21	6-11	0-0	0-2	8	0	3	12
Turner	2	1-1	0-0	0-0	0	0	0	2
Novosel	10	0-1	0-0	0-0	1	1	0	0
Mallory	19	0-6	0-3	3-4	1	1	3	3
Williamson	14	1-3	0-0	1-2	3	0	2	3
Team					8			
Totals	200	18-67	3-19	7-12	39	7	17	46

Connecticut (70)

min							
1111111	fg-a	3fg-a	ft-a	reb	ast	pf	tp
31	8-18	1-7	3-4	11	3	1	20
33	9-12	0-0	5-5	13	1	3	23
30	0-4	0-2	0-0	2	8	2	0
33	3-9	1-7	0-0	4	1	0	7
31	5-11	0-0	3-4	4	2	3	13
2	0-0	0-0	0-0	0	0	0	0
1	0-0	0-0	0-0	0	0	0	0
3	0-1	0-1	0-0	1	0	0	0
17	0-1	0-1	3-4	5	3	0	3
9	0-0	0-0	0-0	0	0	1	0
10	2-4	0-0	0-0	4	1	2	4
				1			
200	27-60	2-18	14-17	45	19	12	70
	33 30 33 31 2 1 3 17 9	31 8-18 33 9-12 30 0-4 33 3-9 31 5-11 2 0-0 1 0-0 3 0-1 17 0-1 9 0-0 10 2-4	31 8-18 1-7 33 9-12 0-0 30 0-4 0-2 33 3-9 1-7 31 5-11 0-0 1 0-0 0-0 1 0-0 1 0-1 17 0-1 0-1 9 0-0 0-0 10 2-4 0-0	31 8-18 1-7 3-4 33 9-12 0-0 5-5 30 0-4 0-2 0-0 31 3-9 1-7 0-0 31 5-11 0-0 3-4 2 0-0 0-0 0-0 1 0-0 0-0 0-0 3 0-1 0-1 0-0 17 0-1 0-1 3-4 9 0-0 0-0 0-0 10 2-4 0-0 0-0	31 8-18 1-7 3-4 11 33 9-12 0-0 5-5 13 30 0-4 0-2 0-0 2 33 3-9 1-7 0-0 4 31 5-11 0-0 3-4 4 2 0-0 0-0 0-0 0 1 0-0 0-0 0-0 1 17 0-1 0-1 3-4 5 9 0-0 0-0 0-0 0 10 2-4 0-0 0-0 1	31 8-18 1-7 3-4 11 3 33 9-12 0-0 5-5 13 1 30 0-4 0-2 0-0 2 8 33 3-9 1-7 0-0 4 1 31 5-11 0-0 3-4 4 2 2 0-0 0-0 0-0 0 0 1 0-0 0-0 0-0 0 0 3 0-1 0-1 0-0 1 0 17 0-1 0-1 3-4 5 3 9 0-0 0-0 0-0 0 0 10 2-4 0-0 0-0 4 1	31 8-18 1-7 3-4 11 3 1 33 9-12 0-0 5-5 13 1 3 30 0-4 0-2 0-0 2 8 2 33 3-9 1-7 0-0 4 1 0 31 5-11 0-0 3-4 4 2 3 2 0-0 0-0 0-0 0 0 0 0 1 0-0 0-0 0-0 0 0 0 0 3 0-1 0-1 0-0 1 0 0 17 0-1 0-1 3-4 5 3 0 9 0-0 0-0 0-0 0 0 1 10 2-4 0-0 0-0 4 1 2

Notre Dame 19 27 - 46 Connecticut 42 28 - 70

FG Pct: Notre Dame 26.9, Connecticut 45.0. 3-PT FG Pct: Notre Dame 15.8, Connecticut 11.1. FT Pct: Notre Dame 58.3, Connecticut 82.4. Turnovers: Notre Dame 19, Connecticut 18. Blocked Shots: Notre Dame 1, Connecticut 7 (Moore, Hayes 2). Steals: Notre Dame 13 (Diggins 5), Connecticut 9 (Hayes, Greene 3). Attendance: 10,167 (capacity).

NOTES: Notre Dame sees its 15-game winning streak snapped, ending the third-longest string in school history (tied with a similar run in 1990-91) and the second-longest streak to start a season in program annals (the 2000-01 club was the last to have success strings of a longer length, opening 23-0). ... the Fighting Irish suffer their first road loss since last year's 76-66 loss at Connecticut, and fall to 23-10 on the road in the past two-plus seasons (2007-08 to present) ... entering the game, Notre Dame had not trailed by more than 10 points (23-13 at Purdue on Jan. 4) at any time all season ... the Fighting Irish were held to 46 points, their lowest scoring total since Jan. 24, 2006 (a 69-43 loss at #10/9 Rutgers) ... Notre Dame also shot a season-low .269 from the field ... the Fighting Irish trailed at halfitime for only the second time all year (also at Purdue on Jan. 4) ... Notre Dame posted double-digit steals for the 11th time this season ... the Fighting Irish collected at least 20 offensive rebounds for the fourth time this year ... Notre Dame drops to 2-14 all-time against top-ranked opponents ... the Fighting Irish now are 4-23 in the series against Connecticut, with a 1-12 series record on the road ... junior forward Devereaux Peters became the seventh different leading scorer for Notre Dame this season, and the seventh different scoring leader in the past nine games

and the seventh different scoring leader in the past nine games ... Peters tallied a season-high 12 points (her best output since Nov, 16, 2008, when she also scored 12 at #24/22 LSU in the State Farm Tip-Off Classic) and tied her season best with eight rebounds ... Peters' six field goals made also tied her career high that she set three times before (most recently in the LSU game last year) ... senior guard/tri-captain Ashley Barlow moved into a tie for 14th place on the Notre Dame career scoring list with 1,20 points, matching Megan Duffy's total from 2002-06 ... fifth-year senior guard/tri-captain Lindsay Schrader rose to 16th place on the Fighting Irish career scoring chart with 1,236 points, passing Mary Beth Schueth, who scored 1,233 points from 1981-85 ... freshman guard Skylar Diggins recorded a career-high five steals, after notching four on two other occasions this season (most recently vs. South Carolina on Nov. 27 at the Paradise Jam in the U.S. Virgin Islands).

game 17

#4/5 Notre Dame 78, Louisville 60 January 19, 2010 Freedom Hall (Louisville, Ky.)

Notre Dame (78)

Player	min	fg-a	3fg-a	ft-a	reb	ast	pf	tp
Bruszewski	25	2-6	0-0	1-2	6	7	4	5
Diggins	30	8-13	2-4	2-2	3	2	3	20
Barlow	33	6-13	2-8	4-4	7	3	2	18
Lechlitner	35	6-9	2-2	0-0	0	2	0	14
Schrader	32	5-6	0-0	2-3	10	2	0	12
Peters	15	2-5	0-0	2-2	5	0	4	6
Turner	0+	0-0	0-0	0-0	0	0	0	0
Novosel	18	0-3	0-1	3-4	2	0	2	3
Mallory	8	0-1	0-0	0-0	0	1	3	0
Christiansen	0+	0-1	0-0	0-0	0	0	0	0
Williamson	4	0-1	0-0	0-0	0	0	0	0
Team					0			
Totals	200	29-58	6-15	14-17	33	17	18	78

Louisville (60)

Louisville	(00)							
Player	min	fg-a	3fg-a	ft-a	reb	ast	pf	tp
Rainey	26	2-3	0-0	0-0	4	0	3	4
Reid [']	38	8-16	0-0	7-10	9	0	2	23
Hines	39	4-8	0-0	2-2	6	4	4	10
Harper	29	1-4	0-1	0-0	0	3	5	2
Burke	38	6-14	3-5	1-2	5	2	1	16
Rucker	11	1-3	0-0	0-0	1	0	2	2
Burton	14	1-2	0-0	1-2	1	0	1	3
Story	1	0-0	0-0	0-0	1	0	0	0
Taylor	4	0-1	0-1	0-1	0	0	1	0
Team					2			
Totals	200	23-51	3-7	11-17	29	9	19	60

Notre Dame 37 41 - 78 Louisville 37 23 - 60

FGPct: Notre Dame 50.0, Louisville 45.1. 3-PTFGPct: Notre Dame 40.0, Louisville 42.9. FT Pct: Notre Dame 82.4, Louisville 64.7. Turnovers: Notre Dame 15, Louisville 20. Blocked Shots: Notre Dame 3, Louisville 0. Steals: Notre Dame 7 (Peters 2), Louisville 3 (Burton 2). Attendance: 6,324.

NOTES: Notre Dame head coach Muffet McGraw becomes the 19th NCAA Division I coach to record 600 career wins, and ties former Saint Peter's coach Mike Granelli for 10th on the list of fastest D-I coaches to 600 victories (both McGraw and Granelli hit the mark in game #839) McGraw now has a career record of 600-239 (715) in her 28th season as a collegiate coach, including a 512-198 (.721) record in 23 years at Notre Dame ... the Fighting Irish now are 53-14 (.791) in "bounce back" games (first after a double-digit loss) since joining the BIG EAST Conference in 1995-96, with a 78-31 (.716) record in "bounce back" games during the McGraw era (1987-88 to present) ... Notre Dame ties its all-time series with Louisville at 4-4, while earning its third win in four tries at Louisville ... the 18-point margin is the largest by either team in the series (previous: 69-54 ND win at Louisville on the road during the past two-plus seasons (since the start of the 2007-08 campaign), including a 4-1 record this year ... the Fighting Irish forced at least 20 opponent turnovers for the 14th time in 17 games this season ... Notre Dame trailed by 12 points in the first half (33-21) before coming back for the victory, the second double-digit rally for the Fighting Irish this season (trailed by 10 at Purdue on Jan. 4 before winning 79-75) ... Notre Dame shoots 50 percent or better from the field for the sixth time this year ... the Fighting Irish posted at least four double-figure scorers in a game for the ninth time this season (9-0 record) ... freshman guard Skylar Diggins registers her second 20-point game of the year, having tossed in a career-high 21 points against #23/24 San Diego State on Nov. 26 at the Paradise Jam in the U.S. Virgin Islands (ironically, that was the day McGraw earned her 500th win at Notre Dame) ... fifth-year senior guard Lindsay Schrader logs her fourth double-double of the season, and 15th of her career ... Schrader moves into a tie for ninth place on the Notre Dame

... Schrader moves into a tie for ninth place on the Notre Dame career rebounds list with 730 boards, matching Krissi Davis' output from 1987-91 ... junior forward Becca Bruszewski dished out a career-high seven assists, two more than her previous best set on Dec. 8 vs. IPFW ... Bruszewski also earned her first career "5-5-5" game with five points, six rebounds and seven assists ... Bruszewski is the seventh different Fighting Irish player to lead the team in assists in a game this season ... senior guard/tri-captain Ashley Barlow takes over sole possession of 14th place on Notre Dame's career scoring list with 1,308 points, passing Megan Duffy (1,290 from 2002-06).

18

#4/5 Notre Dame 64, #16/11 West Virginia 66 January 24, 2010 Purcell Pavilion (Notre Dame, Ind.)

West Virginia (66)

Player	min	fg-a	3fg-a	ft-a	reb	ast	pf	tp
Ali	12	1-2	0-0	0-0	3	0	3	2
Bussie	26	3-8	0-0	3-5	4	0	5	9
Miles	36	4-12	1-2	0-0	1	9	5	9
Repella	40	9-17	5-7	1-2	7	2	4	24
Campbell	35	4-9	2-4	2-2	9	0	3	12
House	34	3-8	1-2	1-2	4	4	1	8
Richards	3	0-1	0-0	0-0	1	0	0	0
Burton	14	1-2	0-0	0-1	4	0	1	2
Team					1			
Totals	200	25-59	9-15	7-12	34	15	22	66

Notre Dame (74)

Player	min	fg-a	3fg-a	ft-a	reb	ast	pf	tp
Bruszewski	26	3-8	0-2	2-2	6	0	3	8
Diggins	30	6-13	1-2	2-5	3	3	3	15
Barlow	36	2-7	0-2	6-7	4	7	3	10
Lechlitner	31	4-12	2-5	2-2	1	2	1	12
Schrader	32	6-8	0-0	4-8	12	0	1	16
Peters	16	0-0	0-0	0-0	3	0	1	0
Novosel	11	3-4	0-0	2-2	2	1	0	8
Mallory	15	1-3	0-1	3-3	4	1	1	5
Williamson	3	0-0	0-0	0-0	0	0	0	0
Team					2			
Totals	200	25-55	3-12	21-29	37	14	13	74

West Virginia 42 24 — 66 Notre Dame 31 43 — 74

FG Pct: West Virginia 42.4, Notre Dame 45.5. <u>3-PT FG Pct</u>: West Virginia 60.0, Notre Dame 25.0. <u>FT Pct</u>: West Virginia 58.3, Notre Dame 72.4. <u>Turnovers</u>: West Virginia 20, Notre Dame 17. <u>Blocked Shots</u>: West Virginia 2, Notre Dame 2. <u>Steals</u>: West Virginia 13 (Bussie 5), Notre Dame 10 (Diggins, Barlow 4). <u>Attendance</u>: 9,149 (*capacity*).

NOTES: Notre Dame and West Virginia came into the game as two of only seven teams in the country with one loss or fewer ... for the second consecutive season, the Fighting Irish have registered five wins over ranked opponents, their highest total since the 2004-05 season, when they had seven Top 25 victories ... WVU is the highest AP-ranked opponent (#16) Notre Dame has defeated since March 25, 2008, when the Fighting Irish downed #14 Oklahoma 70-75 in overtime in the second round of the

... WVO is then place IAP-rainked oppoient (#) ho) note Dame has defeated since March 25, 2008, when the Fighting Irish downed #14 Oklahoma, 79-75 in overtime in the second round of the NCAA Championship in West Lafayette, Ind. ... the Mountainees are the highest ESPN/USA Today-ranked opponent (#11) Notre Dame has defeated since Dec. 6, 2006, when the Fighting Irish toppled ninth-ranked Purdue, 67-58 at Purcell Pavilion ... Notre Dame improves to 17-2 all-time against West Virginia, including a 10-0 record at Purcell Pavilion ... the past six series games all have been decided by 12 points or fewer, with the past three decided by single digits ... the Fighting Irish trailed at halftime for only the third time all season (also at Purdue and Connecticut) ... for the second consecutive game (and third time this year). Notre Dame rallied from a double-digit deficit to post a victory, coming back from a season-high 13-point deficit to win over WVU; the other double-digit comebacks were at Purdue (10 points) and at Louisville (12 points) ... Notre Dame forced 20+ turnovers for the 15th time in 18 games this season ... the Fighting Irish recorded double-digit steals for the 12th time this year ... Notre Dame is 10-0 this season when fielding at least four double-figure scorers ... the Fighting Irish registered a season-high five "old-fashioned" three-point plays in six opportunities ... Lindsay Schrader notched her second consecutive double-double, third in four games, fifth of the season and 16th of her career ... Schrader also jumped into a tie for eighth place on Notre Dame's career rebounding list with 742 boards, sharting that spot with Shari Matvey (1979-83) ... Ashley Barlow dished out a career-high seven assists, one

... Ashley Barlow dished out a career-high seven assists, one more than her previous best, set on six occasions (most recently on Feb. 24, 2009 vs. Syracuse)... Barlow also moved into 13th place on the Notre Dame all-time scoring list with 1,318 career points, passing Margaret Nowlin, who scored 1,312 points from 1988-92... Barlow posted her 70th career double-digit scoring game, tying her for 10th place in school history with Matvey and Sheila McMillen (1995-99)... Melissa Lechlitner celebrated her 22nd birthday by scoring in double figures for the sixth time in seven games ... Notre Dame welcomed its second sellout crowd of the season (also Vanderbilt on Dec. 31) and eighth in the program's history... all the proceeds (gate receipts and net concessions revenue) from the game, as well as the previous day's home men's basketball contest vs. DePaul, were donated by the Notre Dame athletics department to assist with Haitian earthquake relief (the Notre Dame SAAC also collected donations in the stands during both games, with the overall final donation total for the weekend being more than \$250,000).







#3 Notre Dame 84, Providence 59 January 27, 2010 Purcell Pavilion (Notre Dame, Ind.)

Providence (59)
--------------	-----

Player	min	fg-a	3fg-a	ft-a	reb	ast	pf	tp
Cournoyer	27	3-9	0-2	6-6	2	1	5	12
Marandola	27	6-10	2-4	4-4	6	1	4	18
Roberts	28	2-3	0-0	0-0	5	1	3	4
Hankins	26	5-9	0-0	0-0	2	0	3	10
Dorsey	9	1-5	0-2	0-0	2	1	3	2
McCabe	16	2-6	0-3	0-1	5	0	0	4
Hull	25	3-6	1-2	2-2	4	1	1	9
Hurd	8	0-1	0-1	0-0	1	1	1	0
Wells	12	0-3	0-2	0-0	2	1	0	0
Edwards	7	0-0	0-0	0-0	1	0	1	0
Clark	15	0-1	0-0	0-1	4	2	4	0
Team					1			
Totals	200	22-53	3-16	12-14	35	9	25	59

Notre Dame (84)

Player	min	fg-a	3fg-a	ft-a	reb	ast	pf	tp
Bruszewski	20	4-12	0-0	2-2	3	0	1	10
Diggins	28	4-7	1-2	1-1	3	4	1	10
Barlow	22	3-5	0-1	4-4	2	4	3	10
Lechlitner	29	3-8	1-2	2-2	3	5	1	9
Schrader	24	6-11	0-0	2-3	9	3	1	14
Peters	18	4-7	0-0	0-2	4	0	1	8
Turner	2	0-0	0-0	0-0	0	1	0	0
Novosel	20	4-7	1-1	3-6	4	5	1	12
Mallory	17	1-4	1-2	0-0	1	1	3	3
Christiansen	2	0-1	0-1	0-0	1	0	0	0
Williamson	18	3-4	0-0	2-3	3	0	4	8
Team					4			
Totals	200	32-66	4-9	16-23	37	23	16	84

Providence Notre Dame

FG Pct: Providence 41.5, Notre Dame 48.5. 3-PT FG Pct: Providence 18.8, Notre Dame 44.4. FT Pct: Providence 85.7, Notre Dame 69.6. Turnovers: Providence 26, Notre Dame 17. Blocked Shots: Providence 6 (Clark 3), Notre Dame 1. Steals: Providence 7 (Hull 2), Notre Dame 11 (Diggins 3). Attendance: 7,708.

NOTES: Notre Dame improves to 18-0 all-time against Providence. including a 9-0 record against the Friars at Purcell Pavilion; PC and Cincinnati (5-0) are the two BIG EAST Conference programs the Fighting Irish have not lost to (with a minimum of five games played)... Notre Dame has scored at least 80 points in 10 of the 18 series games with Providence, while holding the Friars to 60 points or fewer for the 12th time in the past 15 series games (after PC topped the 70-point mark in its first three matchups with the Fighting Irish in 1996 and 1997)... Notre Dame has won 15 of the 18 series games with Providence by double figures, including eight of nine in South Bend ... the Fighting Irish fielded at least five double-figure scorers for the third time this season, and first since Dec. 8 vs. IPFW ... Notre Dame forced at least 20 opponent turnovers for the 15th time in 18 games this season (eighth 25-takeaway night), while logging double-digit steals for the 13th time this year ... sophomore guard Natalie Novosel tied her season high with 12 points, matching her output against Valparaiso (Dec. 12) and South Florida (Jan. 12) ... fifth-year senior guard/tri-captain Lindsay Schrader took over sole pos-session of eighth place on Notre Dame's career rebounding list with 751 boards, passing Shari Matvey (742 from 1979-83) ... Schrader also narrowly missed becoming the first Fighting Irish player in six years to record three consecutive double-doubles, a feat last pulled off by Jacqueline Batteast in the 2004 NCAA Championship (vs. Missouri State, Middle Tennessee and Penn Championismip (vs. Missouri State, Mindole Herinessee and Penis State) ... senior guard/tri-captain Ashley Barlow notched her 71st career double-digit scoring game, moving all alone into 10th place on the Fighting Irish all-time list (Matvey and Sheila McMillen [1995-99] each had 70 double-figure scoring nights) ... senior guard/tri-captain Melissa Lechlitner posted her 22nd career five-assist game (fifth this year) and jumped into ninth place on the Notre Dame career assist chart with 336 helpers, one more than former teammate Tulyah Gaines had from 2004-08 ... senior center Erica Williamson played a season-high 18 minutes and turned in her best offensive output since a 10-point game vs. Charlotte on Dec. 20.

#3 Notre Dame 74, Syracuse 73 January 30, 2010 Carrier Dome (Syracuse, N.Y.)

Notre Dame (74)

Player	min	′fg-a	3fg-a	ft-a	reb	ast	pf	tp
Bruszewski	9	3-4	0-0	1-2	1	0	5	7
Diggins	31	8-18	4-9	1-2	6	6	3	21
Barlow	31	6-16	4-12	3-3	2	0	3	19
Lechlitner	33	1-7	0-2	0-0	3	5	4	2
Schrader	30	2-2	0-0	1-3	6	0	2	5
Peters	28	1-4	0-1	3-6	7	2	4	5
Novosel	6	0-2	0-0	0-0	0	2	2	0
Mallory	19	2-5	2-5	5-5	2	4	1	11
Williamson	13	1-4	0-0	2-2	3	0	3	4
Team					4			
Totals	200	24-62	10-29	16-23	34	19	27	74

Syracuse (73)

Player	min	fg-a	3fg-a	ft-a	reb	ast	pf	tp
Murray	20	5-6	0-0	2-5	6	0	2	12
Ward	19	5-9	0-0	6-9	7	0	4	16
Michael	28	4-13	0-3	3-6	9	0	5	11
Harris	29	1-2	1-2	2-2	3	5	3	5
Morrow	34	5-12	0-4	4-6	7	2	0	14
Williams	0+	0-0	0-0	0-0	0	0	0	0
Hall	17	1-5	1-2	3-4	5	1	2	6
Berry	8	2-2	0-0	1-1	2	0	0	5
Ash	16	1-4	0-0	0-0	2	1	0	2
Alexander	14	0-2	0-0	2-4	3	1	1	2
Tyson-Thoma	as 15	0-1	0-1	0-0	2	3	2	0
Team					3			
Totals	200	24-56	2-12	23-37	49	13	19	73

Notre Dame Syracuse 39

FGPct: Notre Dame 38.7, Syracuse 42.9. 3-PTFGPct: Notre Dame 34.5, Syracuse 16.7. **FT Pct:** Notre Dame 69.6, Syracuse 62.2. **Turnovers:** Notre Dame 18, Syracuse 25. **Blocked Shots:** Notre Dame 3 (Williamson 2), Syracuse 1. <u>Steals:</u> Notre Dame 17 (Diggins, Peters 4), Syracuse 8 (Harris, Morrow 2). <u>Attendance:</u> 3,436.

NOTES: Notre Dame wins its 10th consecutive game in the series and improves to 23-2 all-time against Syracuse (11-1 on the road, 11-game road win streak) ... the 23 series wins vs. Syracuse tie for the second-most all-time against one opponent (also Georgetown and Valparaiso), trailing only the 28 wins registered against Marquette ... five of past six series games with Syracuse have been decided by 13 points or fewer, including four at SU ... the Fighting Irish rise to 47-4 (JS22) all-time against New York schools. including an 18-3 (.857) record on the road ... Notre Dame moves to 25-10 (.714) on the road in the past two-plus seasons (since the start of the 2007-08 campaign), including a 5-1 record this year ... the Fighting Irish had three double-digit scorers for the 16th time the Fighting instant lared couble-digit scores for the 16rt must his season (16-0 record) ... Notre Dame canned a season-high 10 three-pointers, the most for the Fighting Irish in a single game since March 3, 2002, when they also made 10 treys in an 84-79 loss to Syracuse in the BIG EAST Championship quarterfinals at Piscataway, N.J. ... Notre Dame's 53 first-half points were its highest output in the opening 20 minutes since Dec. 8 vs. IPFW, when the Fighting Irish tallied 55 points in a 96-60 win at Purcell Pavilion ... Notre Dame forced at least 25 opponent turnovers for the ninth time this season, and second time in as many games the Fighting Irish logged double-digit steals for the 14th time in 20 games this season, topping the 15-steal mark for the seventh time (first since Jan. 9 when they had 19 thefts vs. Villanova at Purcell Pavilion) ... for the sixth time in the past seven games vs. Syracuse a Notre Dame player tied or set a new career high, as freshman guard Skylar Diggins matched her season best with 21 points ... Diggins also set new personal highs with six assists (previous high was five on two occasins, the last on Dec. 20 vs. Charlotte) and four three-pointers (tying her production vs. #20/17 Oklahoma on Nov. 28 at the Paradise Jam in the U.S. Virgin Islands) ... Diggins notched her third "5-5-5" game of the season, tying junior guard Brittany Mallory for team-high honors this season ... senior guard/tri-captain Ashley Barlow matched her season best with 19 points (also vs. Charlotte on Dec. 20) and tied her career high with four three-pointers (first set on Feb. 22, 2009 at Connecticut) ... Barlow also converted the third four-point play of her career (all in the past season and a half) with 8.4 seconds left in the first half it's the second four-pointer of the year for the Fighting Irish, who got an unconventional four-point play from junior forward Becca Bruszewski on Dec. 8 vs. IPFW (Bruszewski made a breakaway layup and was intentionally fouled, making both free throws) ... Mallory chalked up her sixth double-digit scoring game of the year and first since Dec. 29 at UCF (16 points) ... junior forward Devereaux Peters tallied a season-high four steals.

#3 Notre Dame 75, Rutgers 63 February 1, 2010 Louis Brown Ath. Ctr. (Piscataway, N.J.)

Notre Dame (75)

<u>Player</u>	min	fg-a	3fg-a	ft-a	reb	ast	pf	tp
Bruszewski	20	6-10	1-2	0-0	2	0	4	13
Diggins	36	5-14	0-2	4-6	4	1	3	14
Barlow	30	2-5	2-2	3-4	4	2	2	9
Lechlitner	30	3-8	0-1	6-7	3	4	0	12
Schrader	29	2-4	0-0	6-8	9	0	3	10
Peters	19	3-6	0-0	5-6	5	0	3	11
Novosel	11	1-3	0-0	0-0	0	1	1	2
Mallory	16	0-5	0-2	0-0	4	1	1	0
Williamson	9	1-2	0-0	2-2	5	0	1	4
Team					2			
Totals	200	23-57	3-9	26-33	38	9	18	75

Rutgers (63)

	,							
<u>Player</u>	min	fg-a	3fg-a	ft-a	reb	ast	pf	tp
McCurdy	30	5-7	0-0	4-5	6	0	2	14
Lee	25	4-6	0-0	3-3	10	0	4	11
Rushdan	36	7-16	0-1	2-4	8	7	5	16
Sykes	24	0-10	0-2	2-2	0	3	2	2
Ray	38	2-10	1-4	3-4	4	5	4	8
Wheeler	12	1-4	0-0	0-0	1	1	4	2
Speed	14	1-2	0-0	0-0	2	4	2	2
Junaid	11	4-7	0-0	0-0	2	0	2	8
Oliver	10	0-2	0-0	0-0	4	0	1	0
Team					7			
Totals	200	24-64	1-7	14-18	44	20	26	63

Notre Dame 23 40 Rutgers

FG Pct: Notre Dame 40.4, Rutgers 37.5. 3-PT FG Pct: Notre Dame 33.3, Rutgers 14.3. FT Pct: Notre Dame 78.8, Rutgers 77.8. Turnovers: Notre Dame 18, Rutgers 22. Blocked Shots: Notre Dame 2, Rutgers 5 (Oliver 2). Steals: Notre Dame 10 (Diggins 4), Rutgers 11 (Ray 4). Attendance: 3,648.

NOTES: Notre Dame registers its 20th victory of the season, marking the program's 16th 20-win campaign in the past 17 seasons and 20th in the 23-year Muffet McGraw era (1987-88 to present) ... the Fighting Irish earn their 20th win in their 21 st game, with only the 2000-01 club getting to that milestone faster (that crew, which included current assistant coach Niele Ivey, did it in 20 games, as well as one calendar day earlier on Jan. 31, 2001, 20 games, as well as one calendar day earlier on Jan. 31, 2001, with a 64-44 home win over Providence) ... Notre Dame snaps a five-game series losing streak vs. Rutgers, collecting its first win over the Scarlet Knights since Jan. 23, 2005 (a 63-47 triumph at Purcell Pavilion) ... the Fighting Irish also break a four-game skid at the Louis Brown Athletic Center, earning their first victory over Rutgers in Piscataway since Feb. 16, 2002 (a 57-52 win) ... the 12-point margin of victory is Notre Dame's largest in its four series wins at Rutgers, with the other three victories all coming by single digits ... Notre Dame's 75 points are the most it has scored against the Scarlet Knights since Feb. 19, 2000, when it logged a 78-74 overtime win in Piscataway (a game best remembered for then-freshman guard Alicia Ratay's 7-for-7 effort from the three-point line, including two triples in the final 16 seconds of regulation that forced the OT period)... this marks the fourth time this season Notre Dame has played twice in a three-day span, with the Fighting Irish improving to 4-0 on the back half of these tight turnarounds (and 8-1 in such contests during the past two seasons)... since the start of the 2007-08 season, Notre Dame seasons)... since the start of the 2007-00 states, notice that is 26-10 (.722) on the road, with a 6-1 record this season ... the Fighting Irish open the month of February with a win, continuing a trend that has seen them go 82-23 (.781) in February games since joining the BIG EAST in 1995-96, and 130-38 (.774) in the month of February during the McGraw era ... Notre Dame forces at least 20 opponent turnovers for the 18th time this season, while notching double-digit steals for the 15th time ... the Fighting Irish have five double-figure scorers for the fourth time this season, and second in three games ... fifth-year senior guard/tri-captain Lindsay Schrader moves into 15th place on the Notre Dame career scoring list with 1,293 points, passing Megan Duffy (1,290 points from 2002-06) ... junior forward Devereaux Peters tallies her second double-figure scoring game of the year, adding to her 12-point effort at top-ranked Connecticut on Jan. 16 ... junior forward Becca Bruszewski posts her eight double-digit scoring night of the season, and second in three games ... freshman guard Skylar Diggins notches a game-high four steals, giving her a team-high 51 thefts for the season and making her the seventh Notre Dame freshman in history to record 50 steals in her rookie campaign (current Fighting Irish senior guard/tri-captain Ashley Barlow was the most recent player to accomplish that feat with



Head Coach Muffet McGraw

23rd season at ND (516-198, .723) • 28th season overall (604-239, .716)

"If we searched for an entire year, I don't think we would find anyone better suited for our program."

With those words, former Notre Dame athletics director **Gene Corrigan** announced the hiring of **Muffet McGraw** as the third head coach of the Irish women's basketball program on May 18, 1987. Corrigan may not have realized it at the time, but he also ushered in an era of unparalleled success in women's basketball at Notre Dame, brought to life on the shoulders of a 5-foot-6 dynamo who accepts nothing less than the very best from herself, her players and her program.

Ask anyone familiar with women's basketball about McGraw and her Notre Dame program and inevitably, you'll hear the same two words — consistency and excellence. And it's no wonder, when you consider what McGraw and the Irish have achieved in the past 22-plus years:

- The 2001 NCAA Championship, defeating Purdue in the title game, 68-66. McGraw is one of only eight active Division I coaches to guide her team to a national title.
- Two trips to the NCAA Final Four (1997 and 2001). McGraw is one of just 14 active Division I coaches to lead her team to multiple Final Four appearances.
- Seven NCAA Sweet 16 trips, all in the past 13 seasons (1997-2009). The Irish are one of only 11 programs in the nation that can make that claim.
- 20 seasons with 20-or-more victories, including 16 in the past 17 years (1993-2010). Notre Dame also has posted six 25win seasons and two 30-win campaigns in the past 12 years (1997-2008).
- 16 NCAA Tournament appearances, including a current string of 14 consecutive NCAA Tournament berths. During the present 14-year streak (1996-2009), Notre Dame has won at least one NCAA postseason game 12 times.
- 65 wins over ranked opponents, including 55 in the past 11plus seasons alone (1998-2010). In addition, 20 of those wins have come against top-10 opponents.
- 191 appearances in the Associated Press Top 25 poll, putting McGraw 13th among active Division I coaches and 22nd alltime on that list (through Feb. 1, 2010). Notre Dame also has spent 89 weeks ranked among the top 10 teams in the nation, all in the past 12-plus seasons (1997-2010).
- 11 top-four finishes in the BIG EAST Conference during Notre Dame's first 14 years in that league (1995-96 through 2008-09). The Irish also won a share of the 2001 BIG EAST regular-season title.
- 14 consecutive top-20 recruiting classes, dating to the incoming class of 1997. Notre Dame is one of just three programs in the nation that owns an active streak of that length.
- One of only four coaches in the 123-year history of Fighting Irish athletics to win 500 games at Notre Dame, joining fencing's Michael DeCicco and Yves Auriol, and baseball's Jake Kline.
- The winningest basketball coach (men's or women's) in school history, with noted men's skipper Richard "Digger" Phelps second on that list (393 wins).
- A perfect 100-percent graduation rate for all players entering the program since 1987 who have completed their athletic and academic eligibility at Notre Dame (a spotless 58-for-58 success rate, including current senior center Erica Williamson, who officially earned her diploma a full semester early on Jan. 3, 2010).

McGraw also ranks among the top 20 active NCAA Division I coaches with 604 career wins (reaching the 600-win milestone on Jan. 19, 2010, at Louisville in her 839th game, tying for 10th-fastest in Division I history) and a .716 all-time winning percentage.

Still, with all of those accomplishments in hand, McGraw has shown no signs of slowing down any time soon. In July 2008, the veteran head coach signed a contract extension that will keep her patrolling the Irish sidelines through the 2014-15 campaign.

"For more than 20 years, Muffet has led our program with integrity and passion, and, of course, to much success," said Rev. John I. Jenkins, C.S.C., Notre Dame's president. "As we look forward to many more years together, I am confident that the excellence she has achieved on and off the court will continue."

Under McGraw's guidance, the past 14-plus seasons (1995-96 to 2009-10) have been the most successful in Notre Dame's history. The Irish have compiled an impressive 357-118 (.752) record, including a sparkling 183-57 (.763) regular-season mark in BIG EAST play, the second-best winning percentage in league history. Notre Dame also has averaged better than 24 victories per year during that span, with two 30-win seasons and six 25-win campaigns to its credit.

Success for McGraw also has meant coaching great players. During her illustrious career, the Notre Dame skipper has coached nine All-Americans, including 2001 consensus National Player of the Year **Ruth Riley**. She also has worked with five players who have been selected for USA Basketball National Teams, with those players going on to win a total of nine medals (highlighted by Riley's gold with the '04 U.S. Olympic Team). In addition, McGraw has coached 21 players who have earned all-conference recognition a total of 45 times, including 15 first-team picks who have been chosen a total of 26 times, and has helped shape several other national award winners, namely two Frances Pomeroy Naismith award recipients (**Niele Ivey** in 2001, **Megan Duffy** in 2006) and 2002 United States Basketball Writers Association (USBWA) National Freshman of the Year **Jacqueline Batteast**.

Another sign of McGraw's success has been her ability to prepare her players for the next level. No less than 18 Notre Dame cagers have gone on to play professionally (domestically or overseas), including nine who either have been drafted or signed as free agents with WNBA teams. The past nine years have seen the greatest influx of Irish talent into the WNBA, with seven Notre Dame players having been selected in the league's annual draft since 2001. Four of those players — Riley, Ivey, Kelley Siemon and Ericka Haney — were starters on the '01 Irish NCAA championship team, and five of the recent Irish WNBA draftees (Riley, Ivey, Batteast, Duffy and Charel Allen) earned All-America status during their careers at Notre Dame.

Dedicated to helping grow and further the sport in any way possible, McGraw has groomed 12 of her former players and/or assistant coaches who currently are serving as coaches at either the high school or college level. Of those dozen proteges, seven presently are Division I head coaches — 1988 Notre Dame graduate Sandy Botham (Wisconsin-Milwaukee), 1997 Notre Dame graduate and the school's all-time leading scorer Beth (Morgan) Cunningham (Virginia Commonwealth), Bill Fennelly (Iowa State), Kevin McGuff (Xavier), Carol Owens (Northern Illinois), 1991 Notre Dame graduate Coquese Washington (Penn State) and most recently, 1994 Notre Dame graduate Kristin (Knapp) Cole (New Hampshire). McGuff, Owens and Washington comprised McGraw's assistant coaching staff on the 2001 Irish NCA national championship squad, while McGuff and Owens also were on staff for Notre Dame's run to the 1997 NCAA Final Four.

A native of West Chester, Pa., McGraw received her bachelor's degree in sociology from Saint Joseph's University (Pa.) in 1977. Following graduation, she coached for two seasons at Philadelphia's Archbishop Carroll High School where she guided her teams to a 50-3 record. McGraw then played point guard for one year with the California Dreams, a team in the since-folded Women's Professional Basketball League (WBL). She returned to her alma mater in 1980, serving as an assistant coach under Jim Foster (now the head coach at Ohio State). Two years later, McGraw was named head coach at Lehigh University, her teams finishing 88-41 (.683) during her five-year tenure.

In 1986, she was inducted into the SJU Women's Basketball Hall of Fame, followed by her enshrinement into the Philadelphia Big Five Women's Hall of Fame in 1989. In November 2002, McGraw's alma mater came calling once again, inducting her into the SJU Athletics Hall of Fame. McGraw also was named an honorary alumna by the Notre Dame Alumni Association in 1997 and received an honorary monogram from the Notre Dame Monogram Club that same year.

McGraw and her husband, **Matt**, celebrated their 32nd wedding anniversary in 2009 and make their home in Granger, Ind. They are the proud parents of 19-year-old son **Murphy**, who is a sophomore at Indiana University.



Consensus National Coach of the Year, 2001

Naismith National Coach of the Year Finalist, 1997, 1998, 2001, 2005

Conference Coach of the Year, 1983, 1988, 1991, 2001

NCAA National Champion, 2001

NCAA Final Four 1997, 2001

NCAA Tournament 1992, 1994, 1996-2009

NIT 1989, 1991, 1995

NOTE: McGraw's complete bio, including year-by-year records/ results can be found on 72-77 of this year's Notre Dame women's basketball media guide.

***1 Erica Solomon**

Forward • 6-2 • So.-1V • Charleston, W.Va. (Detroit (Mich.) Country Day School)

Did You Know?

- Nickname is "Rock" after her middle name (Raquel).
- Graduated from same high school that produced NBA standouts Chris Webber and Shane Battier, as well as former Irish All-America women's soccer player/current U.S. National Team member Kate (Sobrero) Markgraf, among others.
- One of seven Irish basketball players who also competed in another sport in high school — was a successful high jumper, setting school record in the event (5 ft., 6 in.).
- Ranks ninth in school history with 1.071 career blocks average.

2009-10 Highlights

- Collected four points, career-high-tying two assists and two steals in BIG EAST opener against Villanova.
- Played season-high 16 minutes against Charlotte, dropping in eight points.
- Turned in solid weekend at Paradise Jam, averaging 7.3 ppg. and 4.0 rpg. in three-game set.
- Tied career best with two assists, in addition to seven points, vs. #20/17 Oklahoma at Paradise Jam.
- Scored season-high nine points against South Carolina at Paradise Jam.
- Grabbed four rebounds in each of three games at Paradise Jam.
- Made season debut at #21 Michigan State after missing UAPB game with sprained ankle suffered in practice.

Solomon Game-by-Game

2009-10MP	FG	3FG	FI	U-R	Α		В	5	Pts
ArkPine BluffDie	d not p	olay (inju	red)						
at Michigan St10	1-3	0-0	0-0	1-2	0	1	1	0	2
lona9	0-2	0-0	0-0	0-0	1	0	1	1	0
vs. San Diego St12	1-7	0-0	4-7	3-4	1	0	1	1	6
vs. South Carolina 15	2-2	0-0	5-6	2-4	1	0	1	1	9
vs. Oklahoma15	3-6	0-0	1-1	1-4	2	1	1	2	7
Eastern Michigan6	0-0	0-0	0-0	0-0	0	2	1	0	0
IPFWDi	d not p	olay							
ValparaisoDi	d not p	olay							
Charlotte16	3-6	0-1	2-2	0-0	1	3	0	0	8
at Central Florida5	0-1	0-0	1-2	0-0	0	0	0	0	1
Vanderbilt4	0-0	0-0	0-0	0-0	1	0	0	0	0
at Purdue5	0-0	0-0	0-0	0-0	1	1	1	0	0
Villanova10	2-4	0-0	0-0	0-0	2	1	0	2	4
South FloridaDi	d not p	olay							
at ConnecticutDi	d not p	olay							
at LouisvilleDi									
West VirginiaDi									
ProvidenceDi									
at SyracuseDi		•							
at RutgersDi	d not p	olay							

Pittsburgh at Cincinnati DePaul

at St. John's at Georgetown Marquette at Seton Hall

Connecticut
* - game started



Career Highs

Points

15 at Boston College (11/23/08)

Rebounds

10 at Villanova (1/24/09)

Acciete

2. seven times (MR: vs. Villanova, 1/9/10)

Field Goals

6 at Pittsburgh (2/3/09)

Field Goal Attempts 11 at Pittsburgh (2/3/09)

3-Point Field Goals

None

3-Point Field Goal Attempts

1 vs. Charlotte (12/20/09)

Free Throws

6, twice (MR: at EMU, 12/2/08)

Free Throw Attempts

10 at Eastern Michigan (12/2/08)

Steals

3 at Valparaiso (12/13/08)

Blocked Shots

4 at Eastern Michigan (12/2/08)

Minutes Played

24, twice (MR: at USF, 2/17/09)

<u>Miscellaneous</u>

Double-doubles	0
Double-figure scoring games .	7
20-point games	0
Double-figure rebound games	1
5-block games	0
5-steal games	0

Solomon's Career Statistics — All Games

Season	GP-GS	MinAvg.	FG-FGA	Pct.	3FG-3FGA	Pct.	FT-FTA	Pct.	Off	Def	Reb	Avg.	PF-DQ	Α	Т	В	S	Pts	Avg.
2008-09	31-0	512-16.5	66-154	.429	0-0	.000	53-86	.616	70	68	138	4.5	75-0	21	44	38	17	185	6.0
2009-10	11-0	107-9.7	12-31	.387	0-1	.000	13-19	.684	7	7	14	1.3	18-0	10	9	7	7	37	3.4
TOTALS	42-0	619-14.7	78-185	.422	0-1	.000	66-105	.629	77	75	152	3.6	93-0	31	53	45	24	222	5.3

Solomon's Career Statistics — BIG EAST Games

Season	GP-GS	MinAvg.	FG-FGA	Pct.	3FG-3FGA	Pct.	FT-FTA	Pct.	Off	Def	Reb	Avg.	PF-DQ	A	<u> </u>	В	s_	Pts	Avg.
2008-09	16-0	260-16.3	33-73	.452	0-0	.000	18-35	.514	39	33	72	4.5	50-0	10	26	20	8	84	5.3
2009-10	1-0	10-10.0	2-4	.500	0-0	.000	0-0	.000	0	0	0	0.0	1-0	2	1	0	2	4	4.0
TOTALS	17-0	270-15.9	35-77	.455	0-0	.000	18-35	.514	39	33	72	4.2	51-0	12	27	20	10	88	5.2

***4 Skylar Diggins**

Guard • 5-9 • Fr.-HS • South Bend, Ind. (Washington HS)

Awards/Honors

- Preseason Naismith Trophy Watch List
- BIG EAST Preseason Freshman of the Year
- ◆ Paradise Jam Island Division MVP
- ♦ BIG EAST Freshman of the Week (Nov. 23, Jan. 11, Jan. 25)
- ◆ BIG EAST Weekly Honor Roll (Nov. 30)

Did You Know?

- One of three McDonald's All-Americans (Peters, Schrader) and three former high school Miss Basketball selections (Schrader, Watson) on 2009-10 Irish roster.
- One of seven Irish basketball players who also competed in another sport in high school — was two-time all-conference selection in volleyball.
- Graduated sixth in her high school class (of 300 students) and has designs on a career as an orthopedic surgeon.
- Also a talented disc jockey, who often worked the tables during her spare time in high school.

2009-10 Highlights

- Leads team in scoring (13.7 ppg.) and steals (2.4 spg.), ranks second in assists (2.7 apg.), and third in three-point percentage (.373) and free throw percentage (.746); also has three "5-5-5" games (tied for team lead) ... started past 17 games after coming off bench in first four.
- Averaging 15.0 points, 3.8 steals and 3.5 assists in past four games.
- Had team-high 14 points and four steals in win at Rutgers, including pair of buckets in 12-3 run late in second half after RU has closed to within two points.
- Another stat sheet stuffer at Syracuse with game-high (and season-high-tying) 21 points (4-9 3FG), season-best six assists, six rebounds and game-high four steals, notching her third "5-5-5" game of season ... scored 13 of 21 points in opening 11 minutes, hitting four treys.
- Had well-rounded effort vs. Providence with 10 points (4-7 FG), four assists, game-high three steals and three rebounds.
- Scored 15 points and nabbed team-high four steals vs. #16/11 West Virginia, tallying eight of team's first 11 points, then seven in a 2:06 span during second-half rally.
- Powered second-half surge for Irish at Louisville, scoring 15 of team-high 20 points (on 6-7 FG) in final 20 minutes.
- ♦ Had career-high five steals at #1 Connecticut.
- ♦ Registered 14 points and four rebounds in win over USF.
- Had sharp BIG EAST debut vs. Villanova with game-high 18 points (7-9 FG, 1-1 3FG, 3-3 FT).
- Chalked up 15 points, four assists and two steals in seasonhigh 37 minutes at Purdue ... had six points, steal and assist in 12-2 run bridging halftime to help Irish wipe out early 10-point deficit.
- Collected 15 points, seven rebounds (five offensive) and four assists against #18/16 Vanderbilt.
- Tallied 12 points and four rebounds in win at UCF.

Diggins Game-by-Game

2009-10MP	FG	3FG	FI	O-R	Α	- 1	В	S	Pts
ArkPine Bluff23	6-10	1-2	1-3	4-8	5	4	0	4	14
at Michigan St25	1-6	0-1	7-8	0-1	2	3	1	1	9
lona25	4-12	1-3	8-10	0-4	3	1	0	2	17
vs. San Diego St29	9-16	2-4	1-3	0-6	3	3	3	2	21
vs. South Carolina*27	6-11	0-1	0-0	2-4	2	1	0	4	12
vs. Oklahoma*32	6-12	4-6	0-0	0-4	4	4	0	1	16
Eastern Michigan* 29	5-12	0-4	5-5	2-6	1	2	1	3	15
IPFW*25	4-8	1-1	0-0	1-3	0	3	0	2	9
Valparaiso*25	2-6	1-1	1-2	3-4	3	1	1	2	6
Charlotte*24	3-12	1-5	2-2	3-6	5	5	1	3	9
at Central Florida*26	4-10	0-2	4-5	2-4	0	5	0	2	12
Vanderbilt*33	6-11	1-2	2-3	5-7	4	4	1	1	15
at Purdue*37	4-12	1-5	6-7	0-2	4	1	1	2	15
Villanova*27	7-9	1-1	3-3	1-2	2	3	0	2	18
South Florida*27	5-11	1-3	3-4	2-4	1	4	0	0	14
at Connecticut*34	2-13	2-7	0-0	1-1	2	4	0	5	6
at Louisville*30	8-13	2-4	2-2	2-3	2	3	1	0	20
West Virginia*30	6-13	1-2	2-5	2-3	3	3	0	4	15
Providence*28	4-7	1-2	1-1	0-3	4	3	1	3	10
at Syracuse*31	8-18	4-9	1-2	3-6	6	2	0	4	21
at Rutgers*36	5-14	0-2	4-6	0-4	1	1	0	4	14
Dittehurah									

Pittsburgh at Cincinnati DePaul

at St. John's at Georgetown Marquette

at Seton Hall

Connecticut
* - game started

- Packed stat sheet vs. Charlotte with nine points, six rebounds, five assists and three steals, her second "5-5-5" game of season.
- Shared team-high scoring honors vs. Eastern Michigan with 15 points, including go-ahead three-point play with 11:09 left and four key points in 8-0 run after final second-half media timpout
- Named MVP of Paradise Jam Island Division after averaging 16.3 ppg., 4.7 rpg., 3.0 apg., with .538 FG% (21-39) and .545 3FG% (6-11) and leading Irish to three wins and tournament title
- Scored 14 of team-high 16 points vs. #20/17 Oklahoma in first half, connecting on all four three-point attempts in the period (finished 4-6 on 3FG).
- Made first career start vs. South Carolina at Paradise Jam, tallying 12 points and four steals.
- Dropped in season-high 21 points and added personal bests of 9-16 FG and three blocks in win over #23/24 San Diego State at Paradise Jam.
- ♦ Scored 17 points (season-high 8-10 FT) in win over Iona.
- Made college debut vs. Arkansas-Pine Bluff with 14 points (10 in the first half), eight rebounds, five assists and four steals (her first "5-5-5" game).



Career Highs

Points

21, twice (MR: at Syracuse, 1/30/10)

Rebounds

8 vs. Ark.-Pine Bluff (11/15/09)

Assist

6 at Syracuse (1/30/10)

Field Goals

9 vs. San Diego St. (11/26/09)

Field Goal Attempts

18 at Syracuse (1/30/10)

3-Point Field Goals

4, twice (MR: at Syracuse, 1/30/10)

3-Point Field Goal Attempts

9 at Syracuse (1/30/10)

Free Throws

8 vs. lona (11/22/09)

Free Throw Attempts

10 vs. lona (11/22/09)

Steals

5 at Connecticut (1/16/10)

Blocked Shots

3 vs. San Diego St. (11/26/09)

Minutes Played

37 at Purdue (1/4/10)

<u>Miscellaneous</u>

Double-doubles0
Double-figure scoring games .16
20-point games3
Double-figure rebound games0
5-assist games3
5-steal games1

Diggins' Career Statistics — All Games

Season	GP-GS	MinAvg.	FG-FGA	Pct.	3FG-3FGA	Pct.	FT-FTA	Pct.	Off	Def	Reb	Avg.	PF-DQ	Α	Т	В	S	Pts	Avg.
2009-10	21-17	603-28.7	105-236	.445	25-67	.373	53-71	.746	33	52	85	4.0	48-0	57	60	11	51	288	13.7
TOTALS	21-17	603-28.7	105-236	.445	25-67	.373	53-71	.746	33	52	85	4.0	48-0	57	60	11	51	288	13.7

Diggins' Career Statistics — BIG EAST Games

Season	GP-GS	MinAvg.	FG-FGA	Pct.	3FG-3FGA	Pct.	FT-FTA	Pct.	Off	Def	Reb	Avg.	PF-DQ	Α	Т	В	S	Pts	Avg.
2009-10	8-8	243-30.4	45-98	.459	12-30	.400	16-23	.696	11	15	26	3.3	19-0	21	23	2	22	118	14.8
TOTALS	8-8	243-30.4	45-98	.459	12-30	.400	16-23	.696	11	15	26	3.3	19-0	21	23	2	22	118	14.8

*12 Fraderica Miller

Guard • 5-10 • So.-1V • Ellenwood, Ga. (The Marist School)

Did You Know?

- First name is pronounced "fruh-DARE-uh-kuh" ... nickname is "Fred".
- Among team's most improved players this season, having already met or exceeded last year's production in nearly all categories.
- Shot team-high .636 (7-11) from floor and started twice on Notre Dame's 2009 European tour, while also finishing third on squad in steals (2.7 spg.).
- Also strong in the classroom, earning dean's list honors in spring 2009 with 3.667 semester GPA (she is enrolled in Notre Dame's Mendoza College of Business but has not yet declared a major).
- One of seven Irish basketball players who also competed in another sport in high school ran track & field, competing primarily in sprints (100m/200m/400m).

2009-10 Highlights

- ◆ Underwent arthroscopic surgery Jan. 18 to repair meniscus injury in left knee - currently rehabilitating from surgery.
- Had two points (first two FT of season) and two steals in BIG EAST opener vs. Villanova.
- Drove baseline for pretty reverse layup during five minutes of action at Purdue.
- Had steal, assist and forced shot clock violation in lone minute late in first half of win over #18/16 Vanderbilt.
- Nabbed career-high five steals vs. Valparaiso, adding four points and four rebounds in 15 minutes.
- Made the most of her 16 minutes vs. IPFW with six points, six rebounds, two steals, and careerhigh-tying two assists and one block.
- Collected four rebounds and first career blocked shot vs. South Carolina at Paradise Jam.
- Provided spark off bench vs. Iona with two points and three steals in 11 minutes.
- Enjoyed finest night of her career in season opener vs. Arkansas-Pine Bluff, logging personal bests in points (11), rebounds (7), field goals madeattempted (5-8), free throws made (1) and minutes played (20) ... also was her first career double-digit scoring night (scored 17 points all of last year).

Miller Game-by-Game

at Syracuse......Did not play (injured)

at Rutgers.....Did not play (injured)

2	009-10MP	FG	3FG	FT	O-R	Α	Т	В	s	Pts
Α	rkPine Bluff20	5-8	0-0	1-2	3-7	2	3	0	0	11
а	t Michigan St1	0-0	0-0	0-0	0-0	0	0	0	0	0
lo	ona 11	1-1	0-0	0-1	1-1	1	1	0	3	2
V	s. San Diego St3	0-0	0-0	0-0	0-0	0	0	0	0	0
V	s. South Carolina 8	0-1	0-0	0-0	2-4	0	2	1	0	0
V	s. OklahomaDid	d not p	lay							
Е	astern Michigan2	0-1	0-0	0-0	1-2	0	1	0	0	0
- IF	PFW16	3-4	0-0	0-0	3-6	2	2	1	2	6
٧	alparaiso15	2-2	0-0	0-1	2-4	2	3	0	5	4
C	harlotte13	1-1	0-0	0-0	2-2	1	2	0	1	2
а	t Central Florida10	1-1	0-0	0-2	1-2	0	1	0	1	2
V	anderbilt1	0-0	0-0	0-0	0-0	1	0	0	1	0
а	t Purdue5	1-1	0-0	0-0	0-0	0	1	0	0	2
٧	illanova5	0-1	0-0	2-2	0-0	0	0	0	2	2
S	outh Florida Did	d not p	lay (inju	red)						
а	t ConnecticutDid	d not p	lay (inju	red)						
а	t LouisvilleDid	d not p	lay (inju	red)						
٧	Vest VirginiaDid	d not p	lay (inju	red)						
Ρ	rovidenceDid	d not r	lav (iniu	red)						

Pittsburgh at Cincinnati

at St. John's at Georgetown Marquette at Seton Hall

Connecticut - game started



Career Highs

Points

11 vs. Ark.-Pine Bluff (11/15/09)

Rebounds

7 vs. Ark.-Pine Bluff (11/15/09)

2. five times (MR: vs. Valpo., 12/12/09)

Field Goals

5 vs. Ark.-Pine Bluff (11/15/09)

Field Goal Attempts

8 vs. Ark.-Pine Bluff (11/15/09)

3-Point Field Goals

None

3-Point Field Goal Attempts None

Free Throws

2 vs. Villanova (1/9/10)

Free Throw Attempts

5 vs. Loyola-Chicago (12/20/08)

5 vs. Valparaiso (12/12/09)

Blocked Shots

1, twice (MR: vs. IPFW, 12/8/09)

Minutes Played

20 vs. Ark.-Pine Bluff (11/15/09)

Miscellaneous

Double-doubles0	
Double-figure scoring games1	
20-point games0	
Double-figure assist games0	
5-assist games0	
5-steal games1	

Miller's Career Statistics — All Games

Season	GP-GS	MinAvg.	FG-FGA	Pct.	3FG-3FGA	Pct.	FT-FTA	Pct.	Off	Def	Reb	Avg.	PF-DQ	Α	Т	В	S	Pts	Avg.
2008-09	23-0	92-4.0	8-11	.727	0-0	.000	1-5	.200	6	7	13	0.6	25-0	8	5	0	15	17	0.7
2009-10	13-0	110-8.5	14-21	.667	0-0	.000	3-8	.375	15	13	28	2.2	13-0	9	16	2	15	31	2.4
TOTALS	36-0	202-5.6	22-32	.688	0-0	.000	4-13	.308	21	20	41	1.1	38-0	17	21	2	30	48	1.3

Miller's Career Statistics — BIG EAST Games

Season	GP-GS	MinAvg.	FG-FGA	Pct.	3FG-3FGA	Pct.	FT-FTA	Pct.	Off	Def	Reb	Avg.	PF-DQ	Α	T	В	S	Pts	Avg.
2008-09	13-0	43-3.3	2-3	.667	0-0	.000	0-0	.000	2	4	6	0.5	10-0	5	2	0	7	4	0.3
2009-10	1-0	5-5.0	0-1	.000	0-0	.000	2-2	1.000	0	0	0	0.0	0-0	0	0	0	2	2	2.0
TOTALS	14-0	48-3.4	2-4	.500	0-0	.000	2-2	1.000	2	4	6	0.4	10-0	5	2	0	9	6	0.4

*14 Devereaux Peters

Forward • 6-2 • Jr.-1V • Chicago, III. (Fenwick HS)

Did You Know?

- First name is pronounced "DEV-er-OH" ... nickname is "Dev".
- Has a 77-inch (6-foot-5) wingspan that, if turned vertically, would be taller than any player on Irish roster (senior center Erica Williamson is 6-foot-4).
- Peters' alma mater, Fenwick High School in Oak Park, Ill., holds a special place in Notre Dame athletics history, having produced numerous Irish greats in several sports — the most notable is 1953 Heisman Trophy John Lattner.
- One of two Irish players who had an uncle play professional football — Peters' uncle, Tom Seabron, played linebacker at Michigan and was a fifth-round draft pick of the San Francisco 49ers in 1979; Ashley Barlow's uncle, Ron, was a fullback at Kansas State and was selected by the New York Jets in the 1965 American Football League redshirt draft.
- Has registered two career "5-5-5" games, both as a rookie in 2007-08
- Ranks third in school history with 1.68 career blocks average, and just outside Irish top 10 with 1.59 career steals average.

2009-10 Highlights

- Leads team in blocks (1.0 bpg.) and is second in rebounding (tied-5.3 rpg.) ... second on team with .488 field goal percentage in BIG EAST play.
- Scored 11 points and grabbed five rebounds at Rutgers; seven points (season-high 5-6 FT) and four rebounds came in final five minutes after RU came within two points.
- Played season-high 28 minutes at Syracuse, finishing with five points, team-high seven rebounds and season-best four steals.
- Offered boost off bench vs. Providence with eight points (4-7 FG) and four rebounds.
- Tallied six points, five rebounds and two steals in win at Louisville.
- Had best game since return from knee injury at #1 Connecticut, scoring team-high 12 points (6-11 FG) and grabbing eight rebounds.
- Played first BIG EAST game in 23 months vs. Villanova, finishing with six points, four rebounds and three steals.
- Packed stat sheet at Purdue with six points, game-high eight rebounds, three assists, two blocks and two steals ... also had defensive play of night, blocking Samantha Woods' game-tying three-point attempt in right corner with four seconds left.
- Continued return from knee surgery with seven points, eight rebounds and four blocks in 14 minutes against #18/16 Vanderhilt
- Made first appearance in 13 months at UCF, playing 10 minutes (two points, two rebounds, two blocked shots).
- Missed first 10 games of season while rehabilitating from two-part surgery (February/May 2009) to repair torn ACL in left knee suffered on Nov. 23, 2008 at Boston College.

Peters Game-by-Game

ı	2009-10MP	FG	3FG	FT	O-R	Α	Т	В	s	Pts
	ArkPine BluffD	id not p	lay (inju	ıred)						
	at Michigan StD	id not p	lay (inju	ıred)						
	lonaD	id not p	lay (inju	ıred)						
	vs. San Diego StD	id not p	lay (inju	ıred)						
	vs. South Carolina D	id not p	lay (inju	ıred)						
	vs. OklahomaD	id not p	lay (inju	ıred)						
	Eastern MichiganD	id not p	lay (inju	ıred)						
	IPFWD	id not p	lay (inju	ıred)						
	ValparaisoD	id not p	lay (inju	ıred)						
	CharlotteD	id not p	lay (inju	ıred)						
	at Central Florida10	1-2	0-0	0-0	1-2	0	1	2	1	2
	Vanderbilt14	3-7	0-0	1-3	3-8	2	0	4	1	7
	at Purdue19	2-13	0-0	2-2	4-8	3	1	2	2	6
	Villanova20	3-7	0-0	0-0	0-4	1	1	0	3	6
	South Florida12	1-1	0-0	0-2	2-4	2	1	1	0	2
	at Connecticut21	6-11	0-0	0-2	5-8	0	1	0	2	12
	at Louisville15	2-5	0-0	2-2	3-5	0	0	1	2	6
	West Virginia16	0-0	0-0	0-0	0-3	0	2	0	0	0
	Providence18	4-7	0-0	0-2	1-4	0	2	0	0	8
	at Syracuse28	1-4	0-1	3-6	1-7	2	4	1	4	5
	at Rutgers19	3-6	0-0	5-6	2-5	0	1	0	0	11
	Pittsburgh									

at Cincinnati
DePaul
at St. John's
at Georgetown
Marquette
at Seton Hall

Connecticut
*-game started



Career Highs

Points

15 vs. Villanova (1/16/08)

Rebounds

12 vs. Connecticut (1/27/08)

Assists

4 vs. Saint Francis-Pa. (12/29/07)

Field Goals

6, four times (MR: at UConn, 1/16/10)

Field Goal Attempts 15 at Maryland (11/16/07)

O Daint Field Cools

3-Point Field Goals

140110

3-Point Field Goal Attempts 1 at Syracuse (1/30/10)

Free Throws

8 at Richmond (1/2/08)

Free Throw Attempts

10 at Richmond (1/2/08)

Steals

7 vs. Villanova (1/16/08)

Blocked Shots

5 vs. Miami-Ohio (11/9/07)

Minutes Played

34 at Maryland (11/16/07)

Miscellaneous

Double-doubles1
Double-figure scoring games17
20-point games0
Double-figure rebound games1
5-block games1
5-steal games1

Peters' Career Statistics — All Games

Season	GP-GS	MinAvg.	FG-FGA	Pct.	3FG-3FGA	Pct.	FT-FTA	Pct.	Off	Def	Reb	Avg.	PF-DQ	Α	Т	В	S	Pts	Avg.
2007-08	23-2	468-20.3	82-157	.522	0-0	.000	42-56	.750	57	72	129	5.6	78-5	23	40	45	39	206	9.0
2008-09	3-1	61-20.3	11-16	.688	0-0	.000	0-3	.000	3	10	13	4.3	6-0	5	4	6	5	22	7.3
2009-10	11-0	192-17.5	26-63	.413	0-1	.000	13-25	.520	22	36	58	5.3	31-0	10	14	11	15	65	5.9
TOTALS	37-3	721-19 5	119-236	504	0-1	000	55-84	655	82	118	200	5.4	115-5	38	58	62	59	293	79

Peters' Career Statistics — BIG EAST Games

Season	GP-GS	MinAvg.	FG-FGA	Pct.	3FG-3FGA	Pct.	FT-FTA	Pct.	Off	Def	Reb	Avg.	PF-DQ	Α	Т	В	S	Pts	Avg.
2007-08	9-2	161-17.9	30-58	.517	0-0	.000	22-29	.759	18	34	52	5.8	37-4	8	15	13	16	82	9.1
2008-09			id not play	(injured)														
2009-10	8-0	149-18.6	20-41	.488	0-1	.000	10-20	.500	14	26	40	5.0	21-0	5	12	3	11	50	6.3
TOTALS	17-2	310-18.2	50-99	.505	0-1	.000	32-49	.653	32	60	92	5.4	58-4	13	27	16	27	132	7.8

***15 Kaila Turner**

Guard • 5-8 • Fr.-HS • Joliet, III. (Marian Catholic HS)

Did You Know?

From the "if you can't beat 'em, join 'em" files, Turner's high school team advanced to the Illinois Class AA semifinals during her junior year (2007-08), only to be defeated by eventual champion Fenwick High School, which was led by her new Notre Dame teammate, junior forward Devereaux Peters (Turner's team came back to win the state third-place game).

2009-10 Highlights

- Notched assist in final minutes vs. Providence.
- Hit jumper late in game at Connecticut.
- Tied career high with four rebounds in BIG EAST debut against Villanova.
- Had best day of her young career in most recent outing vs. Charlotte, posting career highs of 11 points (4-7 FG), four rebounds and five steals in 14 minutes.
- Played career-high 14 minutes vs. Valparaiso, scoring three points.
- Chalked up five points (first career 3FG and FTs), three assists and two rebounds vs. IPFW.
- Picked up assist and steal in closing minutes of win over South Carolina at Paradise Jam.
- Saw 12 minutes of action vs. lona, collecting two points and an assist.
- Made college debut against Arkansas-Pine Bluff, knocking down a second-half jumper and dishing out a pair of assists in 11 minutes.

Turner Game-by-Game

2009-10	.MP	FG	3FG	FT	O-R	Α	Т	В	s	Pts
ArkPine Bluff	11	1-2	0-1	0-0	0-1	2	2	0	0	2
at Michigan St	Dic	d not p	lay							
Iona		1-4	0-2	0-0	0-1	1	1	0	0	2
vs. San Diego St	Dic	d not p	lay							
vs. South Carolina	4	0-0	0-0	0-0	0-0	1	0	0	1	0
vs. Oklahoma										
Eastern Michigan		d not p	lay							
IPFW		1-1	1-1	2-2	0-2	3	0	0	0	5
Valparaiso		1-4	0-2	1-2	0-1	0	2	0	0	3
Charlotte		4-7	1-3	2-4	1-4	1	3	0	5	11
at Central Florida		1-2	0-0	0-0	0-0	1	1	0	0	2
Vanderbilt	Dic	d not p	lay							
at Purdue	Dic	d not p	lay							
Villanova		1-6	0-3	0-0	0-4	1	0	0	1	2
South Florida		0-0	0-0	0-0	0-0	0	0	0	0	0
at Connecticut	2	1-1	0-0	0-0	0-0	0	0	0	0	2
at Louisville		0-0	0-0	0-0	0-0	0	0	0	0	0
West Virginia			lay							
Providence	2	0-0	0-0	0-0	0-0	1	0	0	0	0
at Syracuse										
at Rutgers	Dic	d not p	lay							
Pittsburah										

at Cincinnati
DePaul
at St. John's
at Georgetown
Marquette
at Seton Hall

Connecticut
* - game started



Career Highs

Points

11 vs. Charlotte (12/20/09)

Rebounds

4, twice (MR: vs. Villanova, 1/9/10)

Assists

3 vs. IPFW (12/8/09)

Field Goals

4 vs. Charlotte (12/20/09)

Field Goal Attempts

7 vs. Charlotte (12/20/09)

3-Point Field Goals

1, twice (MR: vs. Charlotte, 12/20/09)

3-Point Field Goal Attempts

3, twice (MR: vs. Villanova, 1/9/10)

Free Throws

2, twice (MR: vs. Charlotte, 12/20/09)

Free Throw Attempts

4 vs. Charlotte (12/20/09)

Steals

5 vs. Charlotte (12/20/09)

Blocked Shots

None

Minutes Played

14, twice (MR: vs. Charlotte, 12/20/09)

Miscellaneous

Double-doubles0	
Double-figure scoring games1	
20-point games0	
Double-figure rebound games0	
5-assist games0	
5-steal games1	

Turner's Career Statistics — All Games

Season	GP-GS	MinAvg.	FG-FGA	Pct.	3FG-3FGA	Pct.	FT-FTA	Pct.	Off	Def	Reb	Avg.	PF-DQ	Α	Т	В	S	Pts	Avg.
2009-10	12-0	89-7.4	11-27	.407	2-12	.167	5-8	.625	1	12	13	1.1	5-0	11	9	0	7	29	2.4
TOTALS	12-0	89-7.4	11-27	.407	2-12	.167	5-8	.625	1	12	13	1.1	5-0	11	9	0	7	29	2.4

Turner's Career Statistics — BIG EAST Games

Season	GP-GS	MinAvg.	FG-FGA	Pct.	3FG-3FGA	Pct.	FT-FTA	Pct.	Off	Def	Reb	Avg.	PF-DQ	Α	Т	В	S	Pts	Avg.
2009-10	5-0	13-2.6	2-7	.286	0-3	.000	0-0	.000	0	4	4	0.8	0-0	2	0	0	1	4	0.8
TOTALS	5-0	13-2.6	2-7	.286	0-3	.000	0-0	.000	0	4	4	0.8	0-0	2	0	0	1	4	0.8

*20 Ashley Barlow

Guard • 5-9 • Sr.-3V • Indianapolis, Ind. (Pike HS)

Awards/Honors

- ♦ Midseason Wooden Award Top 20 List
- Preseason Naismith Trophy Watch List
- ◆ Preseason AP Honorable Mention All-American
- ♦ BIG EAST Preseason All-Conference Team
- ♦ BIG EAST Weekly Honor Roll (Nov. 23, Dec. 21)

Did You Know?

- One of three returning team captains this year with Melissa Lechlitner and Lindsay Schrader.
- On pace to become third player in school history with 60+ steals in four consecutive seasons, joining Coquese Washington (1989-93) and current assistant coach Niele Ivey (1997-2001).
- Joins former All-America teammate Charel Allen (2004-08) as only Notre Dame players ever to amass 1,000 points, 500 rebounds, 200 assists and 200 steals in their careers.
- Ranks among top 10 in school history for career three-pointers (117 7th), three-point attempts (342 tie/6th), free throws (333 6th), free throw attempts (416 8th), free throw percentage (.800 6th), steals (248 4th), steals per game (2.14 4th) and double-figure scoring games (72 10th) ... ranks 13th all-time at Notre Dame with 1,356 points.
- Has posted nine career "5-5-5" games, including two this season (lona and South Florida).
- Has missed only two games in college career (Dec. 2 & 7, 2008 vs. Eastern Michigan/Purdue due to concussion).

2009-10 Highlights

- Second on team in scoring (11.9 ppg.), rebounding (tied/career-high 5.3 rpg.), steals (2.2 spg.) and free throw percentage (.784), third in assists (2.4 apg.), fourth in three-point percentage (career-high .365), and tops in assist/turnover ratio (1.38).
- Buried clutch trey with 3:10 left at Rutgers, the dagger in a 12-3 second-half run after RU got within two points.
- Tied season high with 19 points at Syracuse, including game-winning three-pointer with 34.2 seconds left (careerhigh-tying fourth trey of game).
- Dodged unfamiliar foul trouble to register 10 points and four assists in 22 minutes against Providence.
- Collected 10 points, career-high seven assists and team-high four steals in win over #16/11 West Virginia; also scored five points in 10-1 game-clinching run during final 2:21.
- Dropped in 18 points and tacked on seven rebounds at Louisville.
- ♦ Scored 10 points and added six rebounds at Connecticut.
- Stuffed stat sheet against South Florida with nine points, season-high 11 rebounds and five assists, logging her second "5-5-5" game of the year.
- Had perfect shooting day in BIG EAST opener vs. Villanova with seven points (3-3 FG, 1-1 3FG) and three steals.

Barlow Game-by-Game

2009-10IVIP	ru	3FG	гі	U-H	А		•	3	PIS
ArkPine Bluff*16	5-8	2-3	3-3	3-5	2	4	0	2	15
at Michigan St.*34	4-10	3-5	7-10	1-7	2	1	0	2	18
Iona*23	3-11	1-6	1-2	2-5	3	2	0	5	8
vs. San Diego St.* 23	3-6	0-1	1-2	3-7	3	6	0	3	7
vs. South Carolina*29	5-12	2-6	2-4	4-6	4	0	0	0	14
vs. Oklahoma*30	4-8	1-3	3-3	2-6	0	1	0	3	12
Eastern Michigan* 27	1-5	1-3	2-2	0-5	3	1	0	4	5
IPFW*24	5-7	2-3	0-0	0-0	3	3	0	3	12
Valparaiso*21	2-6	2-4	5-8	1-6	3	1	0	3	11
Charlotte*21	7-12	3-4	2-3	5-8	1	1	0	1	19
at Central Florida*22	5-10	1-4	4-4	2-2	1	1	0	2	15
Vanderbilt*32	3-10	1-4	1-1	4-8	2	0	1	2	8
at Purdue*33	4-9	2-6	3-4	5-8	1	1	0	1	13
Villanova*25	3-3	1-1	0-0	0-3	2	1	0	3	7
South Florida*32	3-7	0-1	3-4	4-11	5	2	1	2	9
at Connecticut*30	4-13	1-6	1-2	1-6	0	3	0	2	10
at Louisville*33	6-13	2-8	4-4	2-7	3	2	0	1	18
West Virginia*36	2-7	0-2	6-7	3-4	7	2	0	4	10
Providence*22	3-5	0-1	4-4	1-2	4	1	0	2	10
at Syracuse*31	6-16	4-12	3-3	1-2	0	2	0	1	19
at Rutgers*30	2-5	2-2	3-4	2-4	2	2	0	1	9
Pittsburgh									
at Cincinnati									

at Cincinnati DePaul at St. John's

at Georgetown Marquette at Seton Hall

Connecticut
*- game started

- Notched 13 points (including game-clinching foul shot with 2.6 ticks left) and game-high eight rebounds at Purdue.
- Logged 15 points at UCF, including pair of layups in 13-0 run at end of first half that sealed win.
- Set pace against Charlotte with game highs of 19 points (7-12 FG, 3-4 3FG) and eight rebounds.
- Tallied 11 points vs. Valparaiso, canning 100th career threepointer (8th player in ND history).
- Chalked up 12 points (5-7 FG, 2-3 3FG) in win over IPFW.
- Piled up 12 points, six rebounds and team-high three steals in win over #20/17 Oklahoma at Paradise Jam.
- Didn't miss a beat vs. South Carolina at Paradise Jam with 14 points and team bests of six rebounds and four assists (no turnovers) ... also collected milestone 500th rebound (see note in previous section) in 100th career game.
- Had seven points, team-high seven rebounds and team-best three steals vs. #23/24 San Diego State at Paradise Jam before being sidelined with 6:19 left after cut over right eye (required seven stitches) caused by errant SDSU elbow.
- Posted ninth career five-steal game vs. Iona on the way to eighth career "5-5-5" game (first of season).
- Team-high 18 points at #21 Michigan State, including trio of three-pointers in opening five minutes.
- Efficient night in season opener vs. Arkansas-Pine Bluff with 15 points in 16 minutes.



Career Highs

Points

23 vs. DePaul (1/22/08)

Rebounds

12 vs. SMU (3/23/08)

Assists

7 vs. West Virginia (1/24/10)

Field Goals

8, three times (MR: vs. DePaul, 1/22/08)

Field Goal Attempts

18, twice (MR: vs. Louisville, 2/11/09)

3-Point Field Goals

4, twice (MR: at Syracuse, 1/30/10)

4, twice (IVIII). at Syracuse, 1/30/10

3-Point Field Goal Attempts

12 at Syracuse (1/30/10)

Free Throws

13 vs. Prairie View (12/28/06)

Free Throw Attempts

13 vs. Prairie View (12/28/06)

Steals

8 vs. Cincinnati (1/31/09)

Blocked Shots

1, nine times (MR: vs. USF, 1/12/10)

Minutes Played

39 at Villanova (1/24/09)

<u>Miscellaneous</u>

Double-doubles	4
Double-figure scoring games	72
20-point games	7
Double-figure rebound games.	
5-assist games	8
5-steal games	

Barlow's Career Statistics — All Games

Season	GP-GS	MinAvg.	FG-FGA	Pct.	3FG-3FGA	Pct.	FT-FTA	Pct.	Off	Def	Reb	Avg.	PF-DQ	Α	Т	В	s	Pts	Avg.
2006-07	32-3	810-25.3	110-254	.433	19-58	.328	90-109	.826	79	94	173	5.4	80-3	61	70	3	63	329	10.3
2007-08	34-32	898-26.4	136-290	.469	27-89	.303	111-138	.804	64	95	159	4.7	86-2	64	60	2	68	410	12.1
2008-09	29-28	955-32.9	127-317	.401	40-110	.364	74-95	.779	50	90	140	4.8	51-0	80	75	3	70	368	12.7
2009-10	21-21	574-27.3	80-183	.437	31-85	.365	58-74	.784	46	66	112	5.3	33-0	51	37	2	47	249	11.9
TOTALS	116-84	3237-27.9	453-1044	.434	117-342	.342	333-416	.800	239	345	584	5.0	250-5	256	242	10	248	1356	11.7

Barlow's Career Statistics — BIG EAST Games

Season	GP-GS	MinAvg.	FG-FGA	Pct.	3FG-3FGA	Pct.	FT-FTA	Pct.	Off	Def	Reb	Avg.	PF-DQ	Α	Т	В	S	Pts	Avg.
2006-07	16-2	408-25.5	62-137	.453	13-34	.382	35-49	.714	34	44	78	4.9	44-2	29	36	1	26	172	10.8
2007-08	16-14	433-27.1	55-133	.414	10-40	.250	55-69	.797	33	42	75	4.7	44-1	30	35	2	31	175	10.9
2008-09	16-16	533-33.3	67-172	.390	25-64	.391	48-64	.750	30	45	75	4.7	29-0	44	43	1	39	207	12.9
2009-10	8-8	239-29.9	29-69	.420	10-33	.303	24-28	.857	14	25	39	4.9	17-0	23	15	1	16	92	11.5
TOTALS	56-40	1613-28.8	213-511	.417	58-171	.339	162-210	.771	111	156	267	4.8	134-3	126	129	5	112	646	11.5

***21 Natalie Novosel**

Guard • 5-11 • So.-1V • Lexington, Ky. (Lexington Catholic HS)

DePaul

at St. John's

at Seton Hall

- game started

Connecticut

Marquette

at Georgetown

Did You Know?

- One of most improved players on Irish roster, with highly-productive off-season including a sharper three-point shot and increased athleticism.
- Her 45 steals last season were eighth-most by Irish freshman, and marked third consecutive season a Notre Dame rookie had 40+ steals (Barlow 63/ Lechlitner 40 in 2006-07; Mallory 42 in 2007-08).
- Ranked third on team in scoring (11.3 ppg.) during May 2009 European tour, while also leading team in steals (3.3 spg.) and adding 5.0 rpg.
- Has a twin brother, Nathan, who is a sophomore on the men's basketball team at Division III University of Rochester (N.Y.); older sister, Shannon, just completed career at University of Evansville in 2009.

2009-10 Highlights

- Fourth on team in steals (1.71 spg.) ... started first four games (first starts of her career) ... has one "5-5-5" game this year.
- Ignited Notre Dame attack against Providence with season-high-tying 12 points (4-7 FG), game-high five assists and four rebounds in 20 minutes.
- Important contributor in win over #16/11 West Virginia with eight points (3-4 FG), including four in game-changing 16-3 second-half run.
- Made impact at defensive end of court at Louisville, fueling 16-4 run to end first half with three points and a steal
- Matched season high with 12 points (5-7 FG, 1-1 3FG) against South Florida, including seven in 19-3 second-half run.
- Had productive BIG EAST opener vs. Villanova with six points and two steals.
- Added eight points and three steals at UCF.
- Had eight points (career-high 6-6 FT) and four steals against Charlotte.
- Notched season-high 12 points, along with four assists and three steals against Valparaiso.
- Returned to double digits in scoring column vs. IPFW (10 points), while adding six rebounds and four assists.

Novosel Game-by-Game

2000 10		U. U.		٠		•	_	•	
ArkPine Bluff*24	4-8	0-1	2-4	2-4	6	7	0	4	10
at Michigan St.* 12	2-4	0-1	2-2	1-1	3	1	1	2	6
lona*23	2-7	1-1	3-4	1-3	0	1	1	5	8
vs. San Diego St.* 16	1-4	0-1	0-2	2-2	1	0	0	3	2
vs. South Carolina 17	1-4	1-2	0-0	0-3	0	1	0	0	3
vs. Oklahoma14	3-5	0-1	2-2	0-2	1	3	1	0	8
Eastern Michigan32	2-5	0-0	3-4	1-8	5	2	0	1	7
IPFW19	4-7	1-1	1-3	1-6	4	3	0	2	10
Valparaiso25	4-8	1-3	3-4	2-4	2	3	0	3	12
Charlotte 16	1-4	0-1	6-6	2-2	1	5	0	4	8
at Central Florida18	3-6	0-0	2-3	1-3	2	1	1	3	8
Vanderbilt8	0-3	0-1	1-2	0-0	1	0	0	0	1
at Purdue4	0-1	0-0	0-0	1-1	0	0	0	0	0
Villanova20	2-5	0-0	2-2	0-1	1	0	0	2	6
South Florida18	5-7	1-1	1-1	0-2	1	2	0	1	12
at Connecticut10	0-1	0-0	0-0	0-1	1	1	0	0	0
at Louisville18	0-3	0-1	3-4	1-2	0	1	0	1	3
West Virginia11	3-4	0-0	2-2	1-2	1	1	0	0	8
Providence20	4-7	1-1	3-6	3-4	5	3	0	2	12
at Syracuse6	0-2	0-0	0-0	0-0	2	1	0	2	0
at Rutgers11	1-3	0-0	0-0	0-0	1	2	0	1	2
Pittsburgh									
at Cincinnati									

FG 3FG

- Played season-high 32 minutes vs. Eastern Michigan, tying career best with eight rebounds, while adding seven points and five assists (her first career "5-5-5" game).
- Chalked up eight points off the bench in 14 minutes in win over #20/17 Oklahoma at Paradise Jam.
- Tossed in eight points and tied career high with five steals in win over Iona.
- Made first career start in season opener vs. Arkansas-Pine Bluff, tallying 10 points, career-high six assists and four steals.



Career Highs

Points

19 vs. Rutgers (1/27/09)

Rebounds

8, twice (MR: vs. E. Michigan, 12/2/09)

Assists

6 vs. Ark.-Pine Bluff (11/15/09)

Field Goals

7, twice (MR: vs. Louisville, 2/11/09)

Field Goal Attempts

11, twice (MR: vs. Louisville, 2/11/09)

3-Point Field Goals

1, six times (MR: vs. Providence, 1/27/10)

3-Point Field Goal Attempts 3 vs. Valparaiso (12/12/09)

Free Throws

6, twice (MR: vs. Charlotte, 12/20/09)

Free Throw Attempts

8, twice (MR: at DePaul, 1/6/09)

Steals

5, twice (MR: vs. Iona, 11/22/09)

Blocked Shots

1, seven times (MR: at UCF, 12/29/09)

Minutes Played

33 at Eastern Michigan (12/2/08)

<u>Miscellaneous</u>

Double-doubles0
Double-figure scoring games14
20-point games0
Double-figure rebound games0
5-assist games3
5-steal games2

Novosel's Career Statistics — All Games

Season	GP-GS	MinAvg.	FG-FGA	Pct.	3FG-3FGA	Pct.	FT-FTA	Pct.	Off	Def	Reb	Avg.	PF-DQ	Α	Т	В	s	Pts	Avg.
2008-09	31-0	638-20.6	74-150	.493	1-10	.100	65-90	.722	44	45	89	2.9	57-0	47	60	3	45	214	6.9
2009-10	21-4	342-16.3	42-98	.429	6-16	.375	36-51	.706	19	32	51	2.4	39-0	38	38	4	36	126	6.0
TOTALS	52-4	980-18.8	116-248	.468	7-26	.269	101-141	.716	63	77	140	2.7	96-0	85	98	7	81	340	6.5

Novosel's Career Statistics — BIG EAST Games

Season	GP-GS	MinAvg.	FG-FGA	Pct.	3FG-3FGA	Pct.	FT-FTA	Pct.	Off	Def	Reb	Avg.	PF-DQ	Α	Т	В	S	Pts	Avg.
2008-09	16-0	341-12.3	42-85	.494	0-1	.000	34-48	.708	22	22	44	2.8	34-0	28	30	2	29	118	7.4
2009-10	8-0	114-14.3	15-32	.469	2-3	.667	11-15	.733	5	7	12	1.5	9-0	12	11	0	9	43	5.4
TOTALS	24-0	455-19.0	57-117	.487	2-4	.500	45-63	.714	27	29	56	2.3	43-0	40	41	2	38	161	6.7

***22 Brittany Mallory**

Guard • 5-10 • Jr.-1V • Baltimore, Md. (McDonogh School)

Did You Know?

- Nickname is "Chip", which she gained during summer school prior to her freshman year — its origin is a bit fuzzy and depends on which of her teammates you're talking to.
- Earned certificate of merit for participation in Notre Dame's Rosenthal Leadership Institute during the 2007-08 academic year.
- One of two ND players (along with Devereaux Peters) coming off torn ACLs in their left knees suffered in first month of 2008-09 season.
- One of seven Irish basketball players who also competed in another sport in high school — was a two-time honorable mention All-America lacrosse midfielder and was named to the 2006 high school All-Tewaaraton Team; in fact, she was actively recruited by several Division I schools to play lacrosse, but chose to focus solely on basketball at Notre

2009-10 Highlights

- Averaging 7.9 points and 3.0 rebounds per game ... ranks third on team in steals (1.81 spg.), fourth in assists (2.4 apg.) and fifth in three-point percentage (.328) ... also has team-high-tying three "5-5-5" games (first of her career) this season.
- Returned to double figures with 11 points and four assists at Syracuse, including clutch three-pointer (5:59 left) and three free throws (fouled on 3FG attempt with 3:36 to go).
- Tallied five points and four rebounds in win over #16/11 West Virginia, hitting pair of FT with 8:51 left to give Irish lead and cap 13-point second-half comeback.
- Registered seven points, four assists and game-high three steals against South Florida.
- Played first BIG EAST game in 22 months against Villanova, collecting eight points and game highs of three assists (no turnovers) and three steals.
- Had seven points, four rebounds (three offensive) and three assists at Purdue.
- Good all-around effort vs. #18/16 Vanderbilt with eight points, five rebounds and team-high five assists ... hit two 3FG in 10 seconds midway through first half to erase early eight-point deficit
- Led Irish with 16 points, four rebounds and five steals in 18 minutes at UCF.
- Packed stat sheet vs. Charlotte with eight points, career-high seven assists, four rebounds and four steals.
- Erupted for career-high 22 points (7-13 FG, 3-5 3FG) in 20 minutes vs. Valparaiso, also notching her first career "pointa-minute" game.
- Another balanced effort in win over IPFW with nine points, four rebounds and four steals in season-high 28 minutes.
- Could make solid argument for her inclusion on Paradise Jam Island Division All-Tournament Team after averaging 10.7 ppg., 4.0 rpg., with .500 FG% (11-22).

Mallory Game-by-Game

2009-10MP	FG	3FG	FI	O-R	Α	- 1	В	S	Pts
ArkPine Bluff19	4-7	2-4	0-0	2-6	3	2	1	6	10
at Michigan St17	2-6	1-3	0-0	1-2	1	4	0	1	5
lona15	4-6	1-2	0-0	3-4	3	1	0	2	9
vs. San Diego St21	4-5	1-2	6-8	1-2	1	2	0	0	15
vs. South Carolina 20	1-5	0-3	0-0	0-3	0	3	0	1	2
vs. Oklahoma26	6-12	1-3	2-3	3-7	5	1	0	0	15
Eastern Michigan 19	2-9	1-5	0-0	0-3	2	1	0	0	5
IPFW28	4-7	1-3	0-0	0-4	3	4	0	4	9
Valparaiso20	7-13	3-5	5-7	2-3	1	1	0	2	22
Charlotte22	2-6	2-5	2-2	0-4	7	2	0	4	8
at Central Florida18	6-11	0-1	4-7	1-4	0	3	0	5	16
Vanderbilt19	2-8	2-5	2-5	0-5	5	2	1	0	8
at Purdue16	1-5	1-3	2-2	3-4	3	1	0	1	5
Villanova 17	2-4	0-0	4-5	0-0	3	0	0	3	8
South Florida22	3-9	1-4	0-0	1-1	4	1	0	3	7
at Connecticut19	0-6	0-3	3-4	1-1	1	1	0	1	3
at Louisville8	0-1	0-0	0-0	0-0	1	2	0	0	0
West Virginia15	1-3	0-1	3-3	0-4	1	1	0	0	5
Providence17	1-4	1-2	0-0	0-1	1	0	0	2	3
at Syracuse19	2-5	2-5	5-5	2-2	4	5	0	1	11
at Rutgers16	0-5	0-2	0-0	0-4	1	3	0	2	0
Pittsburgh									
-4 0::									

at Cincinnati DePaul

at St. John's at Georgetown

Marquette at Seton Hall

Connecticut
* - game started

- Played 26 minutes off bench vs. #20/17 Oklahoma at Paradise Jam and responded with 15 points, career-high-tying seven rebounds, and season-best five assists.
- Tallied season-high 15 points (4-5 FG, 1-2 3FG, career-high 6-8 FT) vs. #23/24 San Diego State at Paradise Jam ... made 5-6 FT in final 43 seconds to secure victory.
- Piled up nine points, four rebounds (three offensive), three assists and two steals vs. Iona.
- Saw first official action since December 2008 injury (torn ACL - left knee) with 19 minutes off bench in season opener vs. Arkansas-Pine Bluff, stuffing stat sheet with 10 points, six rebounds and career-high six steals.



Career Highs

Points

22 vs. Valparaiso (12/12/09)

Rebounds

7, three times (MR: vs. Oklahoma, 11/28/09)

Assists

7 vs. Charlotte (12/20/09)

Field Goals

7, twice (MR: vs. Valparaiso, 12/12/09)

Field Goal Attempts

13 vs. Valparaiso (12/12/09)

3-Point Field Goals

4 vs. South Florida (2/27/08)

3-Point Field Goal Attempts 8 at St. John's (3/3/08)

Free Throws

6, twice (MR: vs. SDSU, 11/26/09)

Free Throw Attempts

8 vs. San Diego St. (11/26/09)

Steals

6 vs. Ark.-Pine Bluff (11/15/09)

Blocked Shots

1, five times (MR: vs. Vanderbilt, 12/31/09)

Minutes Played

34 at Michigan (12/10/08)

Miscellaneous

Double-doubles0
Double-figure scoring games15
20-point games1
Double-figure rebound games0
5-assist games4
5-steal games2

Mallory's Career Statistics — All Games

Season	GP-GS	MinAvg.	FG-FGA	Pct.	3FG-3FGA	Pct.	FT-FTA	Pct.	Off	Def	Reb	Avg.	PF-DQ	Α	Т	В	S	Pts	Avg.
2007-08	33-0	533-16.2	64-187	.342	34-122	.279	46-57	.807	26	46	72	2.2	52-0	29	36	3	42	208	6.3
2008-09	7-3	154-22.0	21-45	.467	7-20	.350	8-13	.615	5	18	23	3.3	15-0	20	9	1	11	57	8.1
2009-10	21-0	393-18.7	54-137	.394	20-61	.328	38-51	.745	20	44	64	3.0	39-0	50	40	2	38	166	7.9
TOTALS	61-3	1080-17.7	139-369	.377	61-203	.300	92-121	.760	51	108	159	2.6	106-0	99	85	6	91	431	7.1

Mallory's Career Statistics — BIG EAST Games

Season	GP-GS	MinAvg.	FG-FGA	Pct.	3FG-3FGA	Pct.	FT-FTA	Pct.	Off	Def	Reb	Avg.	PF-DQ	Α	Т	В	S	Pts	Avg.
2007-08	16-0	246-15.4	30-73	.411	21-55	.382	24-30	.800	9	15	24	1.5	24-0	14	20	2	16	105	6.6
2008-09		D	id not play	(injured	1)														
2009-10	8-0	133-16.6	9-37	.243	4-17	.235	15-17	.882	4	9	13	1.6	15-0	16	13	0	12	37	4.6
TOTALS	24-0	379-15.8	39-110	.355	25-72	.347	39-47	.830	13	24	37	1.5	39-0	30	33	2	28	142	5.9

*23 Melissa Lechlitner

Guard • 5-7 • Sr.-3V • Mishawaka, Ind. (South Bend St. Joseph's HS)

Awards/Honors

- ◆ Paradise Jam Island Division All-Tournament Team
- ♦ ESPN The Magazine Academic All-District Second Team
- ♦ BIG EAST Weekly Honor Roll (Jan. 11)

Did You Know?

- One of three returning team captains this year with Ashley Barlow and Lindsay Schrader.
- Exceptional student-athlete with 3.377 cumulative GPA as psychology major in Notre Dame's College of Arts and Letters; earned dean's list honors in spring 2007 with 3.75 semester GPA.
- Has designs on becoming a physical therapist, and has started internship in that field this semester (needs 80-150 hours to advance to next level of PT training).
- Has missed just one game in her college career (Jan. 2, 2007 - ankle injury).
- Ranks ninth in school history with 345 career assists.
- Has four career "5-5-5" games with 1.34 career assist/ turnover ratio.

2009-10 Highlights

- Averaging team-high 3.29 assists per game with 1.33 assist/turnover ratio ... also leads team with .444 three-point percentage and .818 free throw percentage.
- Scored 12 points (season-high 6-7 FT) and added four assists (no turnovers) in victory at Rutgers.
- Tallied five assists at Syracuse, including helper on Ashley Barlow's game-winning 3FG with 34.2 seconds left.
- Collected nine points and game-high five assists in win over Providence
- Scored 10 of her 12 points against #16/11 West Virginia in second half, including huge three-pointer with 2:21 left and Irish up two, followed by steal that led to Ashley Barlow's three-point play 30 seconds later.
- Returned to double figures for fifth time in six games with 14 points (6-9 FG) at Louisville; scored nine points in 16-4 run to close first half that erased early 12-point deficit.
- Extended double-digit scoring streak to four games (tying career long) with 11 points and four assists vs. USF.
- Posted third consecutive double-figure scoring day with 11 points (5-10 FG) and game-high three assists vs. Villanova.
- Set the pace at Purdue with career-high 22 points (including personal-best 8-16 FG and 4-7 3FG), and canned trey with 6:23 left that put Irish ahead for good.
- Showed expert leadership in win over #18/16 Vanderbilt with 14 points, three assists and two steals ... also hit threepointer at halftime horn to highlight 12-0 run that crossed over the break and gave Irish lead for good.
- Matched season high with six assists against Valparaiso and at UCF.

Lechlitner Game-by-Game

2009-10MP	FG	3FG	FI	O-R	Α	- 1	В	S	Pts
ArkPine Bluff*23	0-6	0-1	0-0	2-4	6	2	0	3	0
at Michigan St.*34	2-9	1-3	2-2	0-3	2	0	0	2	7
lona*27	3-7	1-3	0-0	0-2	4	2	0	1	7
vs. San Diego St.*35	3-6	0-1	2-4	0-4	6	4	0	1	8
vs. South Carolina*28	6-12	2-4	1-2	0-1	1	1	0	1	15
vs. Oklahoma*33	2-8	1-3	0-0	1-1	4	5	0	1	5
Eastern Michigan* 30	2-9	1-1	3-4	0-0	4	6	0	2	8
IPFW*14	0-1	0-0	2-2	0-2	0	2	0	3	2
Valparaiso*17	1-2	1-1	0-0	0-0	6	2	1	0	3
Charlotte*23	0-4	0-0	2-2	0-3	0	2	0	1	2
at Central Florida*23	1-3	0-1	1-2	0-1	6	2	0	4	3
Vanderbilt*33	6-13	2-4	0-0	0-3	3	3	1	2	14
at Purdue*38	8-16	4-7	2-2	0-3	1	1	0	0	22
Villanova*21	5-10	1-1	0-0	0-0	3	1	0	0	11
South Florida*35	4-13	1-3	2-2	1-1	4	2	0	2	11
at Connecticut*25	0-3	0-0	0-0	0-1	1	4	0	0	0
at Louisville*35	6-9	2-2	0-0	0-0	2	3	1	1	14
West Virginia*31	4-12	2-5	2-2	0-1	2	5	0	1	12
Providence*29	3-8	1-2	2-2	1-3	5	3	0	2	9
at Syracuse*33	1-7	0-2	0-0	2-3	5	2	0	1	2
at Rutgers*30	3-8	0-1	6-7	1-3	4	0	0	1	12
Pittsburgh									
-4 0::									

at Cincinnati DePaul

at St. John's at Georgetown Marquette

at Seton Hall Connecticut

* - game started

- Earned first career all-tournament honor at Paradise Jam with 9.3 ppg. and 3.7 apg. at event.
- Steady hand down stretch in win over #20/17 Oklahoma at Paradise Jam, playing turnover-free ball in second half.
- Chalked up 15 points (6-12 FG, 2-4 3FG) in win over South Carolina at Paradise Jam.
- Played in 100th career game in win over #23/24 San Diego State at Paradise Jam, logging eight points and seasonhigh-tying six assists.
- Scored seven points and added four assists in win over lona
- Turnover-free 34 minutes to go along with seven points at #21 Michigan State.
- Managed game well in season-opening start vs. Arkansas-Pine Bluff, dishing out game-high six assists and adding three steals.



Career Highs

Points

22 at Purdue (1/4/10)

Rebounds

8 vs. Cincinnati (1/31/09)

Assist

9 vs. St. John's (1/16/07)

Field Goals

8 at Purdue (1/4/10)

Field Goal Attempts 19 at Marquette (1/13/09)

3-Point Field Goals

4 at Purdue (1/4/10)

3-Point Field Goal Attempts 7, twice (MR: at Purdue, 1/4/10)

Free Throws

8 at Providence (2/17/07)

Free Throw Attempts 9 at Providence (2/17/07)

Steals

4, three times (MR: at UCF, 12/29/09)

Blocked Shots

2 vs. Marquette (2/13/08)

Minutes Played

40, twice (MR: vs. St. John's, 1/17/09)

Miscellaneous

Double-doubles	0
Double-figure scoring games4	1
20-point games	1
Double-figure rebound games	0
5-assist games2	3
5-steal games	0

Lechlitner's Career Statistics — All Games

Season	GP-GS	MinAvg.	FG-FGA	Pct.	3FG-3FGA	Pct.	FT-FTA	Pct.	Off	Def	Reb	Avg.	PF-DQ	Α	Т	В	S	Pts	Avg.
2006-07	31-0	744-24.0	68-198	.343	12-61	.197	47-62	.758	14	49	63	2.0	41-1	83	61	1	40	195	6.3
2007-08	34-1	753-22.1	71-201	.353	8-37	.216	36-47	.766	14	53	67	2.0	40-0	87	68	3	36	186	5.5
2008-09	31-31	1033-33.3	124-323	.384	22-65	.338	60-73	.822	17	64	81	2.6	55-0	106	77	2	38	330	10.6
2009-10	21-21	597-28.4	60-166	.361	20-45	.444	27-33	.818	8	31	39	1.9	25-0	69	52	3	29	167	8.0
TOTALS	117-53	3127-26.7	323-888	.364	62-208	.298	170-215	.791	53	197	250	2.1	161-1	345	258	9	143	878	7.5

Lechlitner's Career Statistics — BIG EAST Games

Season	GP-GS	MinAvg.	FG-FGA	Pct.	3FG-3FGA	Pct.	FT-FTA	Pct.	Off	Def	Reb	Avg.	PF-DQ	Α	Т	В	S	Pts	Avg.
2006-07	15-0	389-25.9	46-114	.404	5-33	.152	22-30	.733	9	22	31	2.1	15-0	48	31	1	18	119	7.9
2007-08	16-1	361-22.6	37-105	.352	2-13	.154	18-23	.783	9	31	40	2.5	18-0	43	30	3	16	94	5.9
2008-09	16-16	551-34.4	58-168	.345	10-39	.256	38-46	.826	8	43	51	3.2	32-0	66	41	0	21	164	10.3
2009-10	8-8	239-29.9	26-70	.371	7-16	.438	12-13	.923	5	7	12	1.5	8-0	26	20	1	8	71	8.9
TOTALS	55-25	1540-28.0	167-457	.365	24-101	.238	90-112	.804	31	103	134	2.4	73-0	183	122	5	63	448	8.1

*24 Lindsay Schrader

Guard • 6-0 • 5th Yr. Sr.-3V • Bartlett, Ill. (Bartlett HS)

Awards/Honors

- ◆ State Farm Wade Trophy Watch List
- ♦ BIG EAST Preseason All-Conference Team
- ◆ BIG EAST Weekly Honor Roll (Dec. 7, Jan. 4, Jan. 25)

Did You Know?

- One of three returning team captains this year with Ashley Barlow and Melissa Lechlitner.
- Returns for fifth year of eligibility, granted by Notre Dame's Faculty Board on Athletics, after she missed 2006-07 season with torn ACL in right knee (suffered on fourth day of preseason practice).
- Future career plans include either becoming a college athletics director (currently an intern with ND athletics compliance office) or opening a restaurant with her sister. Kristina.
- Only 12th player in program history to start 100 games in her career (has active string of 70 consecutive starts, beginning Jan. 16, 2008 vs. Villanova) ... also has not missed a game in career (116 consecutive appearances and counting).
- Ranks among top 10 in school history for career rebounds (766 - 8th), field goal attempts (1,138 - 10th), minutes played (3,323 - 10th), minutes per game (28.6 - 7th), games started (112 - 8th) and double-doubles by a guard (16 - 1st) ... also 15th at Notre Dame with 1,293 career points.
- ♦ Has posted three career "5-5-5" games.

2009-10 Highlights

- Leads team in rebounding (career-high 7.9 rpg./8.9 rpg. in BIG EAST), and ranks second in field goal percentage (career-high .561/.593 in BIG EAST), and third in scoring (11.2 ppg.) ... also has five double-doubles this season (three vs. ranked opponents).
- Came close to yet another double-double at Rutgers with 10 points and team-high nine rebounds.
- Barely missed another double-double vs. Providence, winding up with team highs of 14 points and nine rebounds.
- Rolled up fifth double-double of year (second in a row and third in four games) with game highs of 16 points (6-8 FG) and 12 rebounds vs. #16/11 West Virginia; 13 of her 16 points (and all eight FG attempts) came in second half.
- Posted fourth double-double of season with 12 points (5-6 FG) and game-high 10 rebounds at Louisville.
- Gathered six points and team-high nine rebounds at #1 Connecticut.
- Made five of first six shots against USF on way to third double-double of season with game highs of 18 points (9-14 FG) and 13 rebounds.
- Shrugged off scoreless first half (due to foul trouble) at Purdue, scoring all 15 of her points (6-8 FG) after break, while adding four assists and season-high three steals ... also came up with clutch offensive rebound from missed

Schrader Game-by-Game

2009-10MP	FG	3FG	FT	O-R	Α	Т	В	s	Pts
ArkPine Bluff*21	5-7	0-0	1-5	1-2	2	2	0	1	11
at Michigan St.*34	6-14	0-0	0-1	4-14	1	4	1	1	12
lona*19	3-6	0-0	0-1	3-9	4	3	0	0	6
vs. San Diego St.*32	7-12	0-1	2-3	4-7	1	3	0	1	16
vs. South Carolina*23	4-7	0-0	0-3	1-5	2	0	0	1	8
vs. Oklahoma*27	3-7	0-0	5-8	3-6	0	0	0	1	11
Eastern Michigan* 33	7-13	0-0	1-2	1-7	1	3	0	0	15
IPFW*23	5-7	0-0	4-5	2-8	3	1	0	0	14
Valparaiso*20	3-5	0-0	3-3	0-8	2	6	0	0	9
Charlotte*17	2-6	0-0	0-0	1-6	0	1	0	3	4
at Central Florida*20	5-6	0-0	1-2	3-7	1	0	1	0	11
Vanderbilt*35	6-16	0-0	6-10	7-14	0	1	0	0	18
at Purdue*27	6-8	0-0	3-4	2-2	4	2	0	3	15
Villanova*19	2-5	0-0	1-2	0-3	2	0	0	0	5
South Florida*28	9-14	0-0	0-1	5-13	2	1	0	1	18
at Connecticut*27	3-9	0-0	0-0	3-9	2	3	0	0	6
at Louisville*32	5-6	0-0	2-3	1-10	2	3	0	0	12
West Virginia*32	6-8	0-0	4-8	4-12	0	0	1	0	16
Providence*24	6-11	0-0	2-3	4-9	3	2	0	0	14
at Syracuse*30	2-2	0-0	1-3	1-6	0	1	0	2	5
at Rutgers*29	2-4	0-0	6-8	4-9	0	6	1	1	10
Pittsburgh									
at Cincinnati									

at Cincinnati DePaul

at St. John's at Georgetown

Marquette at Seton Hall

Connecticut
* - game started

free throw with 10.8 seconds left and Irish up by two (was fouled, made 1-2 FT).

- Led the way in win over #18/16 Vanderbilt with season highs of 18 points and 14 rebounds, as well as two game-clinching free throws with 7.3 seconds remaining.
- Efficient effort in win at UCF with 11 points (5-6 FG) and seven rebounds in 20 minutes.
- Nabbed season-high three steals vs. Charlotte.
- Made 100th career start vs. Valparaiso, tallying game-high eight rebounds.
- Chipped in 14 points and game-high rebounds vs. IPFW.
- Tied for team-high scoring honors vs. Eastern Michigan with 15 points while also adding seven rebounds.
- Slammed the door on comeback try by #20/17 Oklahoma at Paradise Jam with all 11 of her points and five of six rebounds in second half.
- Posted season-high 16 points and team-best seven rebounds in win over #23/24 San Diego State at Paradise Jam.
- Snared team-high nine rebounds and shared game-high honors with four assists vs. Iona.
- Posted first double-double of season at #21 Michigan State with 12 points and 14 rebounds.
- Tossed in 11 points (5-7 FG) in opening night victory over Arkansas-Pine Bluff.

Career Highs

Points

29 vs. Boston College (3/19/06)

Rebounds

15 vs. Cincinnati (1/31/09)

Assist

6 vs. Connecticut (1/27/08)

Field Goals

12 vs. Boston College (3/19/06)

Field Goal Attempts 23 vs. Boston College (3/19/06)

3-Point Field Goals

1, six times (MR: at Charlotte, 12/28/08)

3-Point Field Goal Attempts

2 at Rutgers (1/24/06)

Free Throws

6, five times (MR: at Rutgers, 2/1/10)

Free Throw Attempts

10, twice (MR: vs. Vanderbilt, 12/31/09)

Steals

4 vs. Marquette (2/13/08)

Blocked Shots

3 vs. Connecticut (3/5/06)

Minutes Played

40, twice (MR: at Bowling Green, 12/5/07)

<u>Miscellaneous</u>

6
0
6
0
7
0

Schrader's Career Statistics — All Games

Season	GP-GS	MinAvg.	FG-FGA	Pct.	3FG-3FGA	Pct.	FT-FTA	Pct.	Off	Def	Reb	Avg.	PF-DQ	Α	Т	В	S	Pts	Avg.
2005-06	30-27	858-28.6	127-287	.443	4-7	.571	58-111	.523	36	126	162	5.4	55-1	52	57	11	33	316	10.5
2006-07			oid not play	(injured)														
2007-08	34-33	955-28.1	148-322	.460	1-2	.500	52-80	.650	71	139	210	6.2	44-1	73	63	4	54	349	10.3
2008-09	31-31	958-30.9	165-356	.463	1-3	.333	61-91	.670	63	165	228	7.4	45-1	67	72	14	43	392	12.6
2009-10	21-21	552-26.3	97-173	.561	0-1	.000	42-75	.560	54	112	166	7.9	28-0	32	42	4	15	236	11.2
TOTALS	116-112	3323-28 6	537-1138	472	6-13	.462	213-357	597	224	542	766	6.6	172-3	224	234	33	145	1293	11 1

<u>Schrader's Career Statistics — BIG EAST Games</u>

Season	GP-GS	MinAvg.	FG-FGA	Pct.	3FG-3FGA	Pct.	FI-FIA	Pct.	Off	Det	Reb	Avg.	PF-DQ	Α	T	В	S	Pts	Avg.
2005-06	16-13	442-27.6	63-151	.417	2-5	.400	34-60	.567	19	64	83	5.2	25-0	28	27	5	16	162	10.1
2006-07		D	id not play	(injured)														
2007-08	16-15	458-28.6	70-141	.496	0-0	.000	29-39	.744	29	71	100	6.3	22-1	36	31	3	23	169	10.6
2008-09	16-16	508-31.8	85-193	.440	0-2	.000	34-52	.654	35	93	128	8.0	23-1	31	40	8	20	204	12.8
2009-10	8-8	221-27.6	35-59	.593	0-0	.000	16-28	.571	22	49	71	8.9	10-0	11	16	2	4	86	10.8
TOTALS	56-52	1629-29.1	253-544	.465	2-7	.286	113-179	.631	105	277	382	6.8	80-2	106	114	18	63	621	11.1

*32 Becca Bruszewski

Forward • 6-1 • Jr.-2V • Valparaiso, Ind. (Wheeler HS)

Did You Know?

- Last name is pronounced "broo-SHEFF-skee" ... nickname is "Bruiser", due to her fearless, physical style of play and her penchant for leaving teammates and opponents black and blue after a practice or game.
- One of seven Irish basketball players who also competed in another sport in high school — was a three-time all-state volleyball middle blocker, who still holds school records for career kills (2,042) and blocks (452), as well as singleseason kills (657) and blocks (139).
- First Notre Dame women's basketball player from northwest Indiana, hailing from same area of state as Irish men's basketball All-America power forward Luke Harangody.

2009-10 Highlights

- Fourth on team in scoring (9.2 ppg.) and field goal percentage (.474) ... also has one "5-5-5" game (at Louisville).
- Possibly team's most efficient player despite logging just 19 minutes per game — were she to play a full 40 minutes, she would be averaging 19.3 ppg. and 7.9 rpg.
- Played major role in win at Rutgers with 13 points (6-10 FG) in 20 minutes; also connected on three big baskets midway through second half as Irish protected single-digit lead.
- Hampered by foul trouble at Syracuse, but still posted seven points (3-4 FG) in nine minutes.
- Returned to double figures with 10 points vs. Providence.
- Collected eight points and six rebounds in win over #16/11 West Virginia.
- Notched first "5-5-5" game of career with five points, six rebounds and career-high seven assists (one turnover) at Louisville.
- Piled up eight points, four rebounds and four assists in win over South Florida.
- Returned to starting lineup for BIG EAST opener vs. Villanova, scoring seven points.
- Did not play at Purdue (illness), snapping string of 43 consecutive starts and 48 consecutive games played ... third missed game of her career (out with surgically-repaired broken finger Feb. 27 & March 1, 2008 vs. South Florida and Seton Hall).
- Chalked up 11 points, seven rebounds and three assists in win over Valparaiso.
- Led the way for Irish in win over IPFW with 18 points, career-high five assists and career-high-tying four steals in 23 minutes.
- Played only 22 minutes vs. Eastern Michigan due to foul trouble, but still scored 14 points (6-8 FG) and grabbed six rebounds.
- Snared game-high seven rebounds along with seven points in Paradise Jam victory over #20/17 Oklahoma.
- Posted first career "point-a-minute" game vs. South Carolina with 11 points in 11 minutes.
- Got Irish off and running in win over lona, scoring 11 of her 14 points in first half.

Bruszewski Game-by-Game

2003-10IVIF	FG	3FG		O-N	~	•	ь	3	Fla
ArkPine Bluff*22	8-14	0-1	3-4	6-10	2	1	0	0	19
at Michigan St.*21	2-10	0-3	1-2	2-5	1	3	0	0	5
lona*21	4-6	2-2	4-6	3-3	1	3	0	1	14
vs. San Diego St.* 16	3-5	0-1	1-3	0-0	1	1	0	2	7
vs. South Carolina* 11	5-9	0-1	1-1	3-4	0	3	1	0	11
vs. Oklahoma*20	3-9	1-3	0-0	1-7	1	2	0	1	7
Eastern Michigan* 22	6-8	1-2	1-3	1-6	1	1	2	1	14
IPFW*23	7-12	0-0	4-6	2-2	5	1	1	4	18
Valparaiso*22	5-8	0-1	1-2	2-7	3	2	0	0	11
Charlotte*14	2-3	0-0	0-0	2-3	2	0	1	0	4
at Central Florida*18	2-4	0-0	4-4	0-1	2	0	0	1	8
Vanderbilt*13	1-4	1-1	0-0	2-3	0	5	0	0	3
at PurdueD	id not p	lay (illne	ess)						
Villanova*18	3-5	1-1	0-0	1-1	1	0	0	1	7
South Florida*21	3-10	0-2	2-3	1-4	4	0	0	0	8
at Connecticut*18	1-7	0-3	2-2	1-1	0	0	0	3	4
at Louisville*25	2-6	0-0	1-2	2-6	7	1	0	1	5
West Virginia*26	3-8	0-2	2-2	2-6	0	2	1	1	8
Providence*20	4-12	0-0	2-2	2-3	0	1	0	0	10
at Syracuse*9	3-4	0-0	1-2	0-1	0	1	0	1	7
at Rutgers*20	6-10	1-2	0-0	1-2	0	2	1	0	13
Pittsburgh									
at Cincinnati									

at Cincinnati DePaul

at St. John's at Georgetown

Marquette at Seton Hall Connecticut

* - game started

 Led the way in season opener vs. Arkansas-Pine Bluff, recording second career double-double (19p/10r) in just 22 minutes ... also scored 500th career point in contest.



Career Highs

Points

20, twice (MR: vs. Syracuse, 2/24/09)

Rebounds

12 vs. DePaul (2/8/09)

Assists

7 at Louisville (1/19/10)

Field Goals

9 at Boston College (11/23/08)

Field Goal Attempts 15 vs. Tennessee (3/30/08)

3-Point Field Goals 2, seven times (MR: vs. lona, 11/22/09)

3-Point Field Goal Attempts

6 vs. Minnesota (3/22/09)

Free Throws

8 at South Florida (2/17/09)

Free Throw Attempts

12 vs. Syracuse (2/24/09)

Steals

4, twice (MR: vs. IPFW, 12/8/09)

Blocked Shots

3 at Pittsburgh (2/3/09)

Minutes Played

37 at Providence (2/28/09)

Miscellaneous

Double-doubles2	,
Double-figure scoring games31	
20-point games2	,
Double-figure rebound games2)
5-assist games2)
5-steal games0)

Bruszewski's Career Statistics — All Games

Season	GP-GS	MinAvg.	FG-FGA	Pct.	3FG-3FGA	Pct.	FT-FTA	Pct.	Off	Def	Reb	Avg.	PF-DQ	Α	Т	В	S	Pts	Avg.
2007-08	32-0	423-13.2	58-104	.558	1-2	.500	42-54	.778	37	43	80	2.5	58-0	13	31	10	16	159	5.0
2008-09	31-31	842-27.2	132-271	.487	21-56	.375	48-71	.676	31	125	156	5.0	88-2	52	53	15	33	333	10.7
2009-10	20-20	380-19.0	73-154	.474	7-25	.280	30-44	.682	34	41	75	3.8	51-2	31	29	7	17	183	9.2
TOTALS	83-51	1645-19 8	263-529	497	29-83	349	120-169	710	102	209	311	37	197-4	96	113	32	66	675	8 1

Bruszewski's Career Statistics — BIG EAST Games

Season	GP-GS	MinAvg.	FG-FGA	Pct.	3FG-3FGA	Pct.	FT-FTA	Pct.	Off	Def	Reb	Avg.	PF-DQ	Α	Т	В	S	Pts	Avg.
2007-08	14-0	171-12.2	21-35	.600	1-2	.500	21-24	.875	14	18	32	2.3	26-0	5	12	5	4	64	4.6
2008-09	16-16	458-28.6	73-158	.462	12-34	.353	30-40	.750	17	70	87	5.4	46-0	24	20	9	15	188	11.8
2009-10	8-8	157-19.6	25-62	.403	2-10	.200	10-13	.769	10	14	24	3.0	22-1	12	7	2	7	62	7.8
TOTALS	38-24	786-20.7	119-255	.467	15-46	.326	61-77	.792	41	102	143	3.8	94-1	41	39	16	26	314	8.3

*44 Alena Christiansen

Guard • 5-7 • Sr.-SQ • Fort Lauderdale, Fla. (Cardinal Gibbons HS)

Did You Know?

- Walk-on who was added to roster midway through last season and has become a favorite of teammates and fans alike from the minute she first suited up for the Irish ... latest in tradition of Notre Dame walk-on success stories that also has included Karen Swanson (1999-2003), Anne Weese (2002-04) and Amanda Tsipis (2004-08).
- Outstanding student-athlete with a 3.508 cumulative GPA as a marketing major in Notre Dame's Mendoza College of Business; also named to dean's list in spring 2009 with 3.75 semester GPA
- Spent first two years as member of Irish women's basketball team's Sixth Man Team (practice squad that is mostly comprised of male players).
- ◆ Competed in Notre Dame's world-famous Bookstore Basketball tournament in 2007 and 2008, leading team (nicknamed "Supreme Court") to '07 semifinals and '08 title game (losing in latter year to "Anthony Travel" team that included current Irish assistant coach Angie Potthoff-Barber and associate athletics director/women's basketball administrator Jill Bodensteiner); earned Sportsmanship Award after 2008 tournament.
- Extensive family legacy at Notre Dame and sister school Saint Mary's College, with nine different relatives having graduated from one of the two schools.
- Related to DeBartolo family, which has owned numerous professional sports franchises, including NFL's San Francisco 49ers and NHL's Pittsburgh Penguins ... cousin is Jed York, currently 49ers team president, while godfather is Edward J. DeBartolo, Jr., former 49ers owner.

2009-10 Highlights

- Hit late bucket and grabbed offensive rebound in BIG EAST opener vs. Villanova.
- Matched career best with two steals and six minutes, in addition to scoring two points at UCF.
- Had perfect shooting day vs. Charlotte (1-1 3FG, 2-2 FT), finishing with career highs of five points and two steals.
- Played career-high six minutes against Valparaiso, gathering one rebound.

Christiansen Game-by-Game

2003-10IVIF	ru	3FG		O-N	~	•	ь	3	Flo
ArkPine BluffD	id not p	lay (inju	ıred)						
at Michigan StD	id not p	lay							
lona5	1-1	1-1	0-0	1-1	0	0	0	0	3
vs. San Diego StD	id not p	lay							
vs. South Carolina 3		0-1	0-0	0-0	0	0	0	0	0
vs. OklahomaD									
Eastern MichiganD	id not p	lay							
IPFW5	0-2	0-2	0-0	1-1	0	0	0	1	0
Valparaiso6	0-1	0-1	0-0	0-1	0	0	0	0	0
Charlotte5	1-1	1-1	2-2	0-1	0	0	0	2	5
at Central Florida6	1-3	0-1	0-0	0-1	0	1	0	2	2
VanderbiltD		•							
at PurdueD									
Villanova5	1-1	0-0	0-0	1-1	0	1	0	0	2
South Florida1	0-0	0-0	0-0	0-0	0	0	0	0	0
at ConnecticutD		•							
at Louisville0+	0-1	0-0	0-0	0-0	0	0	0	0	0
West VirginiaD									
Providence2		0-1	0-0	0-1	0	1	0	0	0
at SyracuseD									
at RutgersD	id not p	lay							
Pittsburgh									
at Cincinnati									

- DePaul at St. John's at Georgetown Marquette
- Marquette at Seton Hall Connecticut * - game started
- Tied career bests against IPFW with one rebound and one steal, while setting new personal highs with two field goal/three-point attempts.
- Saw action in final three minutes of win over South Carolina at Paradise Jam.
- Made season debut vs. Iona, connecting on first field goal of her career, a three-pointer from the deep left corner in front of the Irish bench (and over a 6-3 post player) in final seconds.



Career Highs

Points

5 vs. Charlotte (12/20/09)

Rebounds

1, eight times (MR: vs. Providence, 1/27/10)

Assists

None

Field Goals

1, four times (MR: vs. Villanova, 1/9/10)

Field Goal Attempts

3 at UCF (12/29/09)

3-Point Field Goals

1, twice (MR: vs. Charlotte, 12/20/09)

3-Point Field Goal Attempts 2 vs. IPFW (12/8/09)

Free Throws

2, twice (MR: vs. Charlotte, 12/20/09)

Free Throw Attempts

4 vs. Loyola-Chicago (12/20/08)

Steals

2, twice (MR: at UCF, 12/29/09)

Blocked Shots

None

Minutes Played

6, twice (MR: at UCF, 12/29/09)

Miscellaneous

Double-doubles0	
Double-figure scoring games0	
20-point games0	
Double-figure rebound games0	
5-assist games0	
5-steal games0	

Christiansen's Career Statistics — All Games

Season	GP-GS	MinAvg.	FG-FGA	Pct.	3FG-3FGA	Pct.	FT-FTA	Pct.	Off	Def	Reb	Avg.	PF-DQ	Α	Т	В	S	Pts	Avg.
2008-09	6-0	9-1.5	0-2	.000	0-1	.000	3-6	.500	1	0	1	0.2	1-0	0	0	0	2	3	0.5
2009-10	10-0	38-3.8	4-12	.333	2-8	.250	2-2	1.000	3	4	7	0.7	3-0	0	3	0	5	12	1.2
TOTALS	16-0	47-2.9	4-14	286	2-9	222	5-8	625	4	4	8	0.5	4-0	0	3	0	7	15	0.9

Christiansen's Career Statistics — BIG EAST Games

Season	GP-GS	MinAvg.	FG-FGA	Pct.	3FG-3FGA	Pct.	FT-FTA	Pct.	Off	Def	Reb	Avg.	PF-DQ	Α	Т	В	S	Pts	Avg.
2008-09	4-0	3-0.8	0-0	.000	0-0	.000	2-2	1.000	0	0	0	0.0	0-0	0	0	0	0	2	0.5
2009-10	4-0	8-2.0	1-3	.333	0-1	.000	0-0	.000	1	1	2	0.5	0-0	0	2	0	0	2	0.5
TOTALS	8-0	11-1.4	1-3	.333	0-1	.000	2-2	1.000	1	1	2	0.3	0-0	0	2	0	0	4	0.5

***52 Erica Williamson**

Center • 6-4 • Sr.-3V • Charlotte, N.C. (South Mecklenburg HS)

Did You Know?

- Nickname is "E".
- President of Notre Dame's Student-Athlete Advisory Council (SAAC) for 2009-10 after serving as team's SAAC representative last year.
- Aiming for a career in sports broadcasting, and got started in that direction this past summer as intern in sports department at WSBT-TV (CBS affiliate) in South Bend.
- Also one of two "interns" for WBCA's national women's basketball podcast "Shootaround with Beth & Debbie," offering regular insights on 2009-10 season from a player's perspective.
- Academic All-America nominee (3.33 cumulative GPA) who graduated Jan. 3 (one semester early) with bachelor's degree in film, television & theater from Notre Dame's College of Arts and Letters (she posted perfect 4.0 GPAs in the fall and summer 2009 terms, on the heels of a 3.533 GPA in the spring of 2009); starting graduate work in spring.
- Only missed two games in college career (Nov. 19, 2006 vs. Western Michigan - knee injury; Dec. 2, 2009 vs. Eastern Michigan - coaches' decision).
- Ranks ninth in school history with 122 career blocked shots and 10th with 1.05 career blocks average.
- ♦ Has two career "5-5-5" games.

2009-10 Highlights

- Third on team in field goal percentage (.542) and blocks (0.8 bpg.) ... very efficient in her production (would be averaging 14.9 points per game if she played full 40 minutes).
- Made the most of her nine minutes at Rutgers, tallying four points and five rebounds.
- Provided major spark off the bench in win over Providence with eight points (3-4 FG) and three rebounds in season-high 18 minutes.
- Dished out season-high-tying two assists vs. USF.
- Made first start of year at Purdue, collecting season-high six rebounds in 16 minutes.
- Had two blocks and four rebounds against #18/16 Vanderbilt.
- Registered 10 points (3-4 FG, 4-4 FT) and five rebounds vs.
- Chipped in seven points, five rebounds, two blocks and two steals against Valparaiso.
- Scored season-high 11 points, along with four rebounds and season-best three blocks in win over IPFW.
- Had four points and two assists in Paradise Jam win over South Carolina.
- Played in 100th career game in victory over #23/24 San Diego State at Paradise Jam.
- Added four points and a steal vs. Iona.

Williamson Game-by-Game

2009-10IVIP	гu	3FG	ГІ	U-n	A		D	3	FIS
ArkPine Bluff8	4-6	0-0	2-4	2-5	0	0	0	0	10
at Michigan St12	2-3	0-0	0-0	0-1	0	0	2	0	4
lona10	2-3	0-0	0-0	0-1	0	0	0	1	4
vs. San Diego St13	1-2	0-0	0-0	0-2	1	0	0	0	2
vs. South Carolina 15	1-2	0-0	2-4	0-1	2	0	1	0	4
vs. Oklahoma3	0-0	0-0	0-0	0-0	0	2	0	0	0
Eastern MichiganDie	d not p	lay							
IPFW13	4-8	0-0	3-7	2-4	2	1	3	1	11
Valparaiso15	1-2	0-0	5-6	2-5	1	1	2	2	7
Charlotte15	3-4	0-0	4-4	0-5	1	1	1	0	10
at Central Florida 13	1-2	0-0	1-3	0-1	1	1	1	0	3
Vanderbilt8	0-0	0-0	0-0	1-4	0	0	2	0	0
at Purdue*16	0-1	0-0	1-2	1-6	1	0	1	1	1
Villanova5	1-1	0-0	1-2	1-1	0	1	0	0	3
South Florida3	0-0	0-0	0-0	0-1	2	0	0	0	0
at Connecticut14	1-3	0-0	1-2	2-3	0	2	1	0	3
at Louisville4	0-1	0-0	0-0	0-0	0	0	0	1	0
West Virginia3	0-0	0-0	0-0	0-0	0	1	0	0	0
Providence18	3-4	0-0	2-3	1-3	0	1	0	0	8
at Syracuse13	1-4	0-0	2-2	1-3	0	0	2	1	4
at Rutgers9	1-2	0-0	2-2	2-5	0	1	0	0	4
Pittsburgh									
at Cincinnati									

- at Cincinnati DePaul
- at St. John's at Georgetown Marquette
- at Seton Hall
 Connecticut
 * game started
- Contributed 12 quality minutes off bench at #21 Michigan State, recording pair of blocks.
- Played final eight minutes in season opener vs. Arkansas-Pine Bluff, piling up 10 points and five rebounds ... would have been first "point-a-minute" game of career, but minimum 10 minutes needed.



Career Highs

Points

21 vs. Georgetown (1/10/09)

Rebounds

18 at South Florida (1/13/07)

Assist

3 vs. South Florida (2/27/08)

Field Goals

9 at DePaul (1/6/09)

Field Goal Attempts

12 at Rutgers (2/19/08)

3-Point Field Goals

3-Point Field Goal AttemptsNone

Free Throws

8 at Syracuse (2/16/08)

Free Throw Attempts

12 at Syracuse (2/16/08)

Steals

3 at Syracuse (2/16/08)

Blocked Shots

5, twice (MR: vs. Syracuse, 2/24/09)

Minutes Played

36 vs. Oklahoma (3/25/08)

<u>Miscellaneous</u>

Double-doubles	4
Double-figure scoring games .	
20-point games	2
Double-figure rebound games	6
5-block games	2

Williamson's Career Statistics — All Games

Season	GP-GS	MinAvg.	FG-FGA	Pct.	3FG-3FGA	Pct.	FT-FTA	Pct.	Off	Def	Reb	Avg.	PF-DQ	Α	Т	В	S	Pts	Avg.
2006-07	31-0	516-16.6	64-137	.467	0-0	.000	61-95	.642	59	104	163	5.3	79-1	12	40	39	18	189	6.1
2007-08	34-21	569-16.7	74-158	.468	0-0	.000	71-104	.683	75	75	150	4.4	65-0	20	34	38	13	219	6.4
2008-09	31-30	511-16.5	63-137	.460	0-0	.000	50-66	.758	47	87	134	4.3	56-0	21	33	29	14	176	5.7
2009-10	20-1	210-10.5	26-48	.542	0-0	.000	26-41	.634	15	36	51	2.6	29-0	11	12	16	7	78	3.9
TOTALS	116-52	1806-15.6	227-480	.473	0-0	.000	208-306	.680	196	302	498	4.3	229-1	64	119	122	52	662	5.7

Williamson's Career Statistics — BIG EAST Games

Season	GP-GS	MinAvg.	FG-FGA	Pct.	3FG-3FGA	Pct.	FT-FTA	Pct.	Off	Def	Reb	Avg.	PF-DQ	Α	T	В	S	Pts	Avg.
2006-07	16-0	277-17.3	30-71	.423	0-0	.000	33-48	.688	30	59	89	5.6	40-1	8	18	18	10	93	5.8
2007-08	16-13	312-19.5	37-82	.451	0-0	.000	49-70	.700	43	41	84	5.3	30-0	13	18	21	10	123	7.7
2008-09	16-16	289-18.1	45-77	.584	0-0	.000	27-37	.730	24	44	68	4.3	30-0	15	18	17	9	117	7.3
2009-10	8-0	69-8.6	7-15	.467	0-0	.000	8-11	.727	7	9	16	2.0	10-0	2	6	3	2	22	2.8
TOTALS	56-29	947-16.9	119-245	.486	0-0	.000	117-166	.705	104	153	257	4.6	110-1	38	60	59	31	355	6.3