

# 2009-10 NOTRE DAME MEN'S BASKETBALL

### **2009-10 Schedule**

Opponent	Time	
LEWIS COLLEGE#	W, 70-54	
QUINCY#	W, 75-54	
NORTH FLORIDA	W, 86-65	
SAINT FRANCIS (PA)	W, 95-72	
LONG BEACH STATE	W, 82-62	
LIBERTY!	W, 91-72	
(23/-) KENNESAW STATE!	7:30 p.m.	
Northwestern!	8:30 p.m.	
Saint Louis or Iowa State	TBA	
IDAHO STATE	7:30 p.m.	
UCF	Noon	
IUPUI	7:30 p.m.	
LOYOLA MARYMOUNT	7:00 p.m.	
UCLA (CBS)	2:00 p.m.	
BUCKNELL	7:00 p.m.	
PROVIDENCE* (BEN)	9:00 p.m.	
at Connecticut* (ESPNU)	Noon	
at USF* (ESPNU)	7:00 p.m.	
WEST VIRGINIA* (ESPNU)	8:00 p.m.	
at Cincinnati* (ESPNU)	4:00 p.m.	
SYRACUSE* (ESPN)	7:00 p.m.	
DEPAUL* (BEN)	2:00 p.m.	
at Villanova* (ESPN)	7:00 p.m.	
at Rutgers* (ESPN2)	6:00 p.m.	
CINCINNATI* (ESPN/ESPN2)	9:00 p.m.	
USF* (BEN)	Noon	
at Seton Hall* (ESPNU)	7:00 p.m.	
ST. JOHN'S* (BEN)	7:30 p.m.	_
at Louisville* (ESPN2)	7:00 p.m.	
PITTSBURGH* (ESPN2)	7:00 p.m.	,
at Georgetown* (CBS)	Noon	(
CONNECTICUT* (ESPN)	7:00 p.m.	8
at Marquette* (BEN)	2:00 p.m.	8
BIG EAST Championship	.	(
NCAA First & Second Rounds		
NCAA Championship		9
NCAA Final Four - Semifinals		•
NCAA FInal Four - Final		(
	LEWIS COLLEGE# QUINCY# NORTH FLORIDA SAINT FRANCIS (PA) LONG BEACH STATE LIBERTY! (23/-) KENNESAW STATE! Northwestern! Saint Louis or lowa State IDAHO STATE UCF IUPUI LOYOLA MARYMOUNT UCLA (CBS) BUCKNELL PROVIDENCE* (BEN) at Connecticut* (ESPNU) at USF* (ESPNU) WEST VIRGINIA* (ESPNU) at Cincinnati* (ESPNU) SYRACUSE* (ESPN) DEPAUL* (BEN) at Villanova* (ESPN) at Rutgers* (ESPN2) CINCINNATI* (ESPNU) ST. JOHN'S* (BEN) at Louisville* (ESPN2) PITTSBURGH* (ESPN2) at Marquette* (BEN) at Marquette* (BEN) BIG EAST Championship NCAA First & Second Rounds NCAA Championship NCAA Final Four - Semifinals	LÉWIS COLLEGE# QUINCY# W, 75-54 NORTH FLORIDA W, 86-65 SAINT FRANCIS (PA) LONG BEACH STATE LIBERTY! (23/-) KENNESAW STATE! Northwestern! Saint Louis or lowa State IDAHO STATE UCF LOYOLA MARYMOUNT UCLA (CBS) BUCKNELL PROVIDENCE* (BEN) at Connecticut* (ESPNU) At Cincinnati* (ESPNU) SYRACUSE* (ESPNU) TOPAUL* (BEN) at Villanova* (ESPNU) at Rutgers* (ESPNU) ST. JOHN'S* (BEN) at Louisville* (ESPNU) At Georgetown* (CBS) CONNECTICUT* (ESPNU) At Marquette* (BEN) At Marquette* (BEN) At Marquette* (BEN) At Marquette* (BEN) BIG EAST Championship NCAA First & Second Rounds NCAA Championship NCAA First & Second Rounds NCAA Championship NCAA Final Four - Semifinals

# - Exhibition Game

! - Chicago Invitational Challenge

\* - BIG EAST Conference Game

Home events in bold All times are EST

( ) - indicates Associated Press and ESPN/USA Today rankings at time of game

### Game 5



vs.



No. 23/- Notre Dame (4-0) vs. Kennesaw State (2-1) Sunday, Nov. 22, 2009 • 7:00 p.m.
Chicago Invitational Challenge
Purcell Pavilion at the Joyce Center (9,149)
Notre Dame, Ind.

TV: None

Radio: Jack Nolan (play-by-play analyst)

LaPhonso Ellis (color analyst)

Notre Dame Sports Properties originates the Notre Dame Radio Network which includes: WSBT AM 960 (South Bend, Ind.); WLS AM 890 (Chicago, Ill.); WXNT-AM 1420 in Indianapolis, Ind.; WEFM FM 95.9 (Michigan City, Ind.); WLYV AM 1450 (Ft. Wayne, Ind.); ESPN AM 1480 – WRSW (Warsaw, Ind.); WLUV AM 1520 (Rockford, Ill.); WVIL FM 101.3 (Jacksonville, Ill.); KWOC AM 930 (Poplar Bluff, Mo.); WJLS AM 560 (Beckley, W. Va.); WKKX AM 1600 (Wheeling, W. Va.); SIRIUS Satellite (159) and XM Radio (117); and www.und.com

**Real-Time Stats:** Live in-game statistics are available for all home games via the Notre Dame athletic website (www.und.com).

### Notre Dame vs. Kennesaw State

- Notre Dame (4-0) plays its second game in 48 hours and the fifth of a five-game homestand as the Irish entertain Kennesaw State (2-1) in the second game of the Chicago Invitational Challenge. The matchup will be the first-ever meeting between the two schools.
- Notre Dame will be looking to improve its record to 5-0 for the first time since the 2001-02 campaign when that Irish squad began the season 7-0.
- Following tonight's contest against Kennesaw State, the Irish will head to Chicago, Ill., to face Northwestern in the first of two games on Nov. 27 at UIC Pavilion. The following night, Notre Dame will play either Saint Louis or Iowa State.
- Kennesaw State is a member of the Atlantic Sun Conference. Notre Dame is 7-0 all-time versus teams from the conference. The Irish opened up the 2009-10 campaign with an 86-65 victory over another Atlantic Sun member, North Florida.
- Notre Dame improved to 4-0 on the season with 91-72 victory over Liberty on Sunday night. **Luke Harangody** led all scorers with 32 points as he was 10-14 from the field and matched a Notre Dame record with a 10-10 performance from chargity stripe. **Tyrone Nash** chipped in a career-high 12 points, while **Tim Abromaitis** also added 12 points. Abromaitis has scored in double figures in all four games.
- Notre Dame appeared in the polls for the first time this season as the Irish

					PI	ROBABL	E STAR	TING LINEUP
						20	009-10 St	tatistics
No.	Player	Pos	Ht.	Wt.	Yr.	PPG.	RPG	Notes
1	Tyrone Nash	F	6-8	220	Jr.	8.3	2.8	Scored a career-high 12 points in win over Liberty
44	Luke Harangody	F	6-8	246	Sr.	26.8	9.3	Scored a season-high 32 points on Sunday night against Liberty
3	Tory Jackson	G	5-11	195	Sr.	10.0	4.3	24 assists and 7 turnovers (3.42 assist-to-turnover ratio)
20	Jonathan Peoples	G	6-3	207	Sr.	8.3	2.3	Has scored in double figures in two of first four games
23	Ben Hansbrough	G	6-3	206	Sr.	13.5	2.8	Shooting .615 from the field (16-26) and .688 (11-16) from 3-pt. range
						O	FF THE B	BENCH
						20	009-10 St	tatistics
No.	Player	Pos	Ht.	Wt.	Yr.	PPG.	RPG	Notes
5	Tom Kopko	G	6-2	183	Jr.	1.0	0.0	Scored two points against Liberty
14	Scott Martin	G	6-8	219	Jr.			Will miss entire season with a torn ACL
21	Tim Abromaitis	F	6-8	235	Jr.	13.3	3.8	Shooting .704 percent from the field (19-27) and .688 (11-16) from 3-pt. range.
<b>25</b>	Tom Knight	F	6-9	251	Fr.			Missed first four games of season with a sprained ankle
<b>32</b>	Joey Brooks	G	6-5	215	Fr.	2.0	1.0	Career bests of 4 points, 4 rebounds and 2 steals vs. Liberty
33	Mike Broghammer	F	6-9	245	Fr.	1.8	1.3	Scored five points and played nine minutes in season opener
<b>34</b>	Carleton Scott	F	6-7	217	Jr.	3.8	2.8	Four points and six rebounds versus Liberty
41	Tim Andree	F	6-8	210	Sr.	0.0	0.0	Fourth-year walk-on; father Tim played basketball at ND (1979-83)
45	Jack Cooley	F	6-9	244	Fr.	0.5	1.5	Scored two points and grabbed three rebounds against Liberty

are ranked 23rd in this week's Associated Press poll.

• Kennesaw State enters the game with a 2-1 record. After opening the season with wins over North Greenville (89-79) and North Georgia (75-65), the Owls dropped a 76-66 decision to Saint Louis on the road in the opening round of the Chicago Invitational Challenge.

#### **Ironmen**

- Irish seniors **Luke Harangody**, **Tory Jackson** and **Jonathan Peoples** have logged heavy playing time in their Irish careers. The trio has played in a combined 307 contests and been in the starting lineup on 184 occasions.
- Harangody has made 87 consecutive starts in the 103 contests he has played as he earned a spot in the starting lineup in the 16th game of his freshman season. He has averaged 28.2 mintues per game. He missed the only two games of his career last season when he was diagnosed with pneumonia.
- Jackson has never missed a game during his collegiate career (105 contests) and started 91 games while averaging 31.7 minutes per game.
- Peoples will be playing in his 100th career game this evening and will be making his seventh career start.

# A New Era In Notre Dame Basketball — Purcell Pavilion at the Joyce Center

• Notre Dame basketball gets a facelift in 2009-10 as the largest renovation in Joyce Center history signals the opening of Purcell Pavilion. The \$26.3-million project, which began with groundbreaking ceremonies in September 2008, was made possible by lead gifts from Philip J. Purcell III, Vincent J. Naimoli and Mike Leep, Sr. The renovation encompasses construction of a new three-story structure at the south end of the arena that will include a new three-story lobby, the Notre Dame ticket operations (approximately 4,500 square feet) and a varsity shop to sell apparel and souvenirs (approximately 3,000 square feet), in addition to a new club seating and hospitality area. Replacement of the existing Joyce Center arena seating, including the installation of chair-back seating throughout the

arena, took place during the summer of 2009 following Commencement Exercises in May. The entire project is scheduled for completion in January 2010.

• The arena is Purcell Pavilion at the Joyce Center — and the new club/hospitality area (and two outdoor patios) will be named the Naimoli Family Sports Club Room. The new varsity shop will be named the Mike Leep Sr. Varsity Shop, while the three-story atrium is named after former Notre Dame athletic director Dick Rosenthal.

#### **Class of 2010 Aims For History**

• The Irish senior class of **Luke Harangody**, **Tory Jackson**, **Jonathan Peoples** and **Tim Andree** enters its final season looking to become the all-time winningest class in career and BIG EAST Conference victories at Notre Dame. The quartet has a 74-31 record for a .705 winning percentage and is 33-19 (.635) overall in BIG EAST play. They need 19 wins to surpass the 92 wins from the 1975-79 and 1977-81 classes. The most BIG EAST wins are 40 set by Irish teams from 2000-04 and 2004-08.

### Harangody Tops Associated Press Preseason All-America Team

- Luke Harangody was the leading vote-getter on the Associated Press Preseason All-America Team that was announced Nov. 2. Harangody received 57 votes from the 65-member media
- panel. Joining him on the preseason AP All-America team was junior Cole Aldrich of Kansas (49 votes), senior Sherron Collins of Kansas (39 votes), junior Patrick Patterson of Kentucky (35 votes) and junior Kyle Singler of Duke (30 votes).
- Harangody also was one of nine BIG EAST players named to the 50-person 2009-10 Naismith Trophy Preseason Watch List that was announced by the Atlanta Tipoff Club.
- In August, Harangody was named to the John R. Wooden All-America Team Preseason Top 50 List. Among the 50 returnees, he is the only two-time member of that squad having earned a spot on the 10-member team in both 2008 and 2009.
- Harangody also was named as one of 30 candidates in men's basketball for the Lowe's Senior CLASS Award.



#### Same Game, New Number

• Irish fans will not see the familiar No. 2 worn by **Tory Jackson** in his first three seasons as he has switched jersey numbers and is wearing No. 3 in 2009-10.

### **Points a Plenty**

• Through its first four games, Notre Dame is averaging 88.5 points per game and yielding just 67.8 to its opponents. The Irish have opened up the season by topping the 80-point mark in each of their first four games. The last time a Notre Dame team opened up the season by scoring 80-plus points in its first three games was in 1988-89 — St. Bonaventure (92-72), Kentucky (81-65) and INdiana (84-71). The last time Notre Dame topped the 80-point mark in the first four games of a season was in 1978-79. That same Irish team topped the 80-plus point mark in the first five games of the season.

### **Notre Dame Rolls Under Brey in November**

• Notre Dame teams have traditionally played well under had coach Mike Brey during the month of November. During his 10 seasons on the Irish bench, his teams have compiled a 39-6 (.867) record.

### **Busy Start to Season**

• Notre Dame faces a busy opening to the season with seven games in 14 days. Tonight's game is the fourth in eight days for the Irish and is the fifth home tilt in five home contests in the span of eight days before they travel to Chicago, Ill., for two contests at the Chicago Invitational Challenge. Notre Dame plays seven games during the month of December all at Purcell Pavilion.

### Irish Aim For Fourth Straight 20-Win Season

• Notre Dame will be looking for its fourth straight 20-win season in 2009-10. The Irish recorded a 24-8 record in 2006-07, finished 25-8 in 2008-09 and posted a 21-15 mark in 2008-09. Notre Dame last had three consecutive 20-win campaigns in head coach Mike Brey's first three seasons from 2000-03. The last time Irish teams reached the 20-win mark in four straight campaigns was from 1983-89 when those Notre Dame squads under former head coach Digger Phelps had six consecutive 20-win seasons.

### **Postseason Stretch**

- Notre Dame has earned appearances in the postseason in each of the last 10 years it's the longest stretch in school history. The Irish have been in the NCAA Tournament on five occasions and in the National Invitation Tournament five times during this current stretch.
- Under 10th-year head coach Mike Brey, Notre Dame has played in the NCAA five times and NIT four times. The Irish advanced to the NCAA Sweet 16 in 2003.

#### **Non-Conference Home Win Streak**

• With its win on Sunday night against Liberty, Notre Dame extended its home win streak versus non-conference opponents to 41 games. The Irish last lost to a non-conference opponent at home when they suffered a 71-57 setback to Michigan on Dec. 3, 2005.

### The Captains

• Seniors **Luke Harangody**, **Tory Jackson** and **Jonathan Peoples** have been voted captains for the 2009-10 season.

### Harangody Tabbed as BIG EAST Preseason Player of the Year

• For the second straight year, **Luke Harangody** was named the 2009-10 Preseason BIG EAST player of the year by a vote of the league's head coaches. Harangody was chosen for the honor prior to his junior season after earning the conference's player-of-the-year accolade in 2008. Last season, he became the first player in league history to lead the conference in both scoring (25.2) and rebounding (12.8). Harangody is one of only four players in Notre Dame history with 1,800 career points and 900 rebounds, ranking eighth all-time with 1,842 points and standing fifth with 956 rebounds. In his three-year BIG EAST career, he has scored 1,031 points (19.9 ppg.) in 52 league contests. Only three other players in BIG EAST history -- Ray Allen (Connecticut), Richard Hamilton (Connecticut) and Pat Garrity (Notre Dame) -- scored more than 1,000 points in three seasons.

### **Harangody Approaching Unique Milestone**

• Luke Harangody is approaching a milestone never before achieved by an Irish basketball player — 2,000 points and 1,000 rebounds. Heading into Tuesdsay night's contest against Kennesaw State, Harangody is just 170 points and 14 rebounds shy of reaching that mark with 1,930 points and 986 rebounds in 104 career outings.

### **National Polls (Preseason)**

### AP Top 25

- 1. Kansas
- 2. Michigan State
- 3. Texas
- 4. Villanova
- 5. Kentucky
- 6. Purdue
- 7. Duke

### 8. West Virginia

- 9. Tennessee
- 10. Syracuse
- 11. North Carolina
- 12. Butler

### 13. Connecticut

- 14. Washington
- 15. Michigan
- 16. Louisville
- 17. Ohio State

### 18. Georgetown

- 19. Clemson
- 20. Illinois
- 21. Maryland
- 22. Minnesota

# **23. Notre Dame** 24. Vanderbilt

25. Oklahoma

### ESPN/USA Today Coaches Poll

- 1. Kansas
- 2. Michigan State
- 3. Texas
- 4. Villanova
- 5. Kentucky
- 6. Purdue
- 7. Duke
- 8. West Virginia
- 9. Syracuse
- 10. Butler
- 11. Tennessee
- 12. North Carolina
- 13. Connecticut
- 14. Washington
- 15. Ohio State
- 16. Minnesota

### Louisville

- 18. Ohio State
- 19. Georgetown
- 20. Clemson
- 21. Illinois
- 22. Maryland
- 23. California
- 24. Vanderbilt
- 25. Georgia Tech

• Only four players in Notre Dame history have scored 1,000 points and grabbed 1,000 rebounds:

Tom Hawkins (1956-59):1,746 points, 1318 rebounds Bob Whitmore (1966-69): 1,580 points, 1043 rebounds LaPhonso Ellis (1988-92): 1,505 points, 1075 rebounds Walter Sahm (1962-65): 1,077 points, 1146 rebounds

### **Elder Statesman**

• Mike Brey is in his 10th season along the Irish sidelines and is the third-longest tenured coach in the BIG EAST, behind only Jim Boeheim of Syracuse and Jim Calhoun of Connecticut. Brey stands seventh all-time in the BIG EAST win 92 victories (92-69 overall that includes regular-season and tournament contests). He needs just six wins to move ahead of Steve Lappas, who coached at Villanova, on the career wins list and is eight wins shy of becoming just the sixth coach in BIG EAST history to record 100 conference wins.

# BIG EAST All-Time Winningest Coaches By Victories (Includes conference regular-season and championship games)

7. Mike Brey, Notre Dame	92
6. Steve Lappas, Villanova	97
5. Rollie Massimino, Villanova	123
4. Lou Carnesecca, St. John's	139
3. John Thompson, Georgetown	231
2. Jim Calhoun, Connecticut	282
1. Jim Boeheim, Syracuse	356

### Jackson Set to Become 50th 1,000-Point Scorer in Notre Dame History

- **Tory Jackson** is looking to become the 50th player in program history to score 1,000 career points and needs just 66 to reach that mark. He owns a scoring average of 8.9 points and has played in all 105 games of his Irish career.
- With 533 career assists, he would become just the fourth player in school history with 1,000 career points and 500 assists.
- The current three players with 1,000 points and 500 assists include:

Chris Thomas (2001-05): 2,195 points, 833 assists David Rivers (1984-88): 2,011 points, 586 assists Elmer Bennett (1956-59): 1,488 points, 516 assists

#### **An Elite Club**

• With 1,930 points and 986 rebounds in 103 career outings, **Luke Harangody** is one of just four players in the 104-year history of the Notre Dame basketball program to score 1,800 points and grab 800 rebounds. The others to reach this milestone have been:

Adrian Dantley (1973-76): 2,223 points, 843 rebounds Troy Murphy (1998-01): 2,011 points, 924 rebounds Tom Hawkins (1956-59): 1,820 points, 1,318 rebounds

### A BEN-e-ful Debut

- Senior guard **Ben Hansbrough** had a successful debut in an Irish uniform against North Florida in the season opener as he scored 19 points and dished off four assists in 31 minutes. Hansbrough was 5.6 from the field overall in the
- off four assists in 31 minutes. Hansbrough was 5-6 from the field overall in the contest.
- He finished 5-5 from three-point range and in the process tied a Purcell Pavilion record for three-point field goal percentage.
- Hansbrough followed that performance up with 18 points and seven assists against St. Francis.
- Hansbrough scored in double figures in Notre Dame's first three games the second time in his career that he netted 10-plus points in three straight contests. As a freshman at Mississippi State, he scored in double figures in four straight games.

2009-10 BIG EAST	Preseason Coaches' Poll
	Pts.
1. Villanova (10)	218
2.West Virginia (5)	215
3.Connecticut (1)	185
4.Louisville	179
5.Georgetown	161
6.Syracuse	152
7.Cincinnati	135
8.NOTRE DAME	132
9.Pittsburgh	119
10.Seton Hall	110
11.St. John's	82
12.Marquette	78
13.Providence	52
14.USF	44
15.Rutgers	43
16.DePaul	15
*First-place votes in	n parentheses

BIG EAST Preseason Player of the Year Luke Harangody, Notre Dame

BIG EAST Preseason Rookie of the Year Lance Stephenson, Cincinnati

### **Preseason All-BIG EAST First Team**

Luke Harangody, Notre Dame Deonta Vaughan, Cincinnati Greg Monroe, Georgetown Lazar Hayward, Marquette Scott Reynolds, Villanova Da'Sean Butler, West Virginia

### **Preseason All-BIG EAST Second Team**

Jerome Dyson, Connecticut Kemba Walker, Connecticut Samardo Samuels, Louisville Jeremy Hazell, Seton Hall Dominique Jones, USF Devin Ebanks, West Virgnia

#### Preseason All-BIG EAST Honorable Mention

Stanley Robinson, Connecticut Arinze Onuaku, Syracuse



<sup>\*</sup> a tie in the balloting created six positions

### **En Fuego**

• As a team, Notre Dame is shooting 54.1 percent (126-233) from the field and 48.1 percent (38-79) from three-point range. Leading the way from the field and from the perimeter are **Ben Hansbrough** and **Tim Abromaitis**. Hansbrough is shooting 61.5 percent from the field (16-26) and 68.8 percent (11-16) from three-point range, while Abromaitis has connected on 70.4 percent of his shots (19-27) and 68.8 percent from the perimeter (11-6).

### **Making It Count**

- Junior forward **Tim Abromaitis**, who played in just 12 games as a freshman in 2007-08 and did not play at all during the 2008-09 campaign, has had timely contributions in Notre Dame's first three games as he is averaging 13.3 points and 3.8 rebounds.
- In the season opener against North Florida, Abromaitis came off the bench and registered then personal-bests 21 minutes and scored 13 points (first career game in double figures) as he connected on 5-6 shots from the field and was 3-4 from three-point range.
- In Notre Dame's second outing of the season, he eclipsed his career best with a 17-point performance that also included grabbing a personal best five rebounds.
- Abromaitis has scored in double figures in Notre Dame's first four games.

### **Rock Solid**

- Notre Dame's new backcourt tandem of seniors **Tory Jackson** and **Ben Hansbrough** have combined for 44 assists and turned the ball over just 13 times.
- Jackson owns an 3.43 assist-to-turnover ratio (24 assists, 7 turnovers), while Hansbrough stands at 3.33 (20 assists, 6 turnovers)
- Jackson is averaging a turnover every 18.9 minutes, while Hansbrough is averaging a turnover every 20.3 minutes.

### The Peoples' Choice

• Senior guard **Jonathan Peoples** has started the first four games of the 2009-10 campaign and six for his career. In the season-opening win over North Florida, he played a career-high 30 minutes in the contest and notched his third career double-figure outing as he scored 11 points on 4-7 shooting, including a 3-5 performance from three-point range.

### **Statistical Champions**

- Notre Dame finished first nationally in 2008-09 in two statistical categories turnovers (9.5) and assist to turnovers (1.75).
- In 2007-08, the Irish led the nation in assists with 18.4 per game.

### **105 Years Young**

• The 2009-10 campaign marks the 105th season of basketball at Notre Dame and the 15th season as a member of the BIG EAST Conference. Notre Dame teams have posted a 1655-908 record for a .646 winning percentage. In 14 seasons as a member of the BIG EAST, the Irish own a 123-113 (.521) record all-time in conference regular-season play.

#### **Teleconference Schedules**

### **2009-10 Notre Dame**

### Men's Basketball Teleconference

Phone Number: 877-674-0006

Passcode: 517886

Thurs, Dec. 3 10:00 a.m. (ET)
Thurs., Dec. 17 10:00 a.m. (ET)
Thurs., Jan. 7 10:00 a.m. (ET)
Thurs., Jan. 20 10:00 a.m. (ET)
Wed., Jan. 20 10:00 a.m. (ET)
Tues., Feb. 2 10:00 a.m. (ET)
Tues., Feb. 16 10:00 a.m. (ET)
Mon., Mar. 1 10:00 a.m. (ET)

### 2009-10 BIG EAST Teleconferences

(Contact the BIG EAST Conference for teleconference number information) Jan. 7, Jan. 21, Feb. 4 and Feb. 18

Jay Wright, Villanova 11:00 a.m. 11:08 a.m. Keno Davis, Providence Stan Heath, USF 11:16 a.m. 11:24 a.m. Jim Calhoun, Connecticut Norm Roberts, St. John's 11:32 a.m. Jerry Wainwright, DePaul 11:40 a.m. 11:48 a.m. John Thompson, III, Georgetown 11:56 a.m. Bobby Gonzalez, Seton Hall

Jan. 17, Jan. 21, Feb. 4 and Feb. 18

11:00 a.m. Buzz Williams, Marquette 11:08 a.m. Mike Brey, Notre Dame 11:16 a.m. Bob Huggins, West Virginia Fred Hill, Rutgers 11:24 a.m. Jamie Dixon, Pittsburgh 11:32 a.m. Mick Cronin, Cincinnati 11:40 a.m. 11:48 a.m. Jim Boeheim, Syracuse 11:56 a.m. Rick Pitino, Louisville

### **BIG EAST Turnaround**

• During head coach **Mike Brey's** tenure, Notre Dame has had only two losing seasons in BIG EAST play — 6-10 in 2005-06 and 8-10 in 2008-09. Since the '05-'06 campaign when the Irish finished 6-10 after beginning the BIG EAST campaign with a 1-8 record, Notre Dame has gone 38-21 (.644) over the last 59 regular-season league games.

### **BIG EAST Formula For Success**

• Since his arrival at Notre Dame, **Mike Brey** has led the Irish to an 88-60 (.594) record in BIG EAST regular-season games and a 4-9 mark in tournament play for an overall record of 92-69 (.571) against league foes. In Brey's first season, the Irish posted their first-ever winning record in BIG EAST play and won the league's West Division title with an 11-5 mark. Prior to Brey's arrival at Notre Dame, Irish teams had a 35-53 (.398) regular-season record from 1995-2000.



### Notre Dame's Records in 2009-10 when ... Played at the Purcell Pavilion......4-0 Played on the road......0-0 Played at a neutral site......0-0 BIG EAST Conference record (all games) ......0-0 Non-conference record ......0-0 Leading at halftime......4-0 Trailing at halftime......0-0 Tied at halftime......0-0 Playing an overtime game......0-0 Shoots .500 or less......1-0 Opponents shoots .500 or less......4-0 Shoots better than opponent ......4-0 Shoots worse than opponent......0-0 Shoots same as opponent ......0-0 Makes more free throws than opponent......4-0 Makes less free throws than opponent ......0-0 Same number of free throws ......0-0 Outrebounds opponents.....3-0 Outrebounded by opponent ......1-0 Same number of rebounds......0-0 Has more turnovers than opponent......0-0 Has fewer turnovers than opponent ......4-0 Has same number of turnovers ......0-0 Bench outscores opponent's bench......3-0 Outscored by opponent's bench ......1-0 Bench points are the same......0-0 Plays a ranked opponent.....0-0 Makes 10 or more three-pointers.....2-0 No Notre Dame player fouls out......4-0 One Notre Dame player fouls out......0-0 Two or more Notre Dame players foul out......0-0 Wears White Uniforms ......4-0 Wears Blue Uniforms ......0-0 Wears Gold Uniforms......0-0 Wears Black Uniforms ......0-0 Plays in an In-Season Tournament......1-0 Plays on Television ......0-0 Plays in November ......4-0 Plays in December ......0-0 Plays in January ......0-0 Plays in February ......0-0 Plays in March......0-0 Plays in Day Games.....1-0 Plays in Night Games ......3-0 Plays on Sundays ......1-0 Plays on Mondays.....1-0 Plays on Tuesdays ......0-0 Plays on Wednesdays ......0-0 Plays on Thursdays.....1-0 Plays on Fridays......0-0 Plays on Saturdays.....1-0 Final Margin is 5 points or less ......0-0 Final Margin is 6-10 points ......0-0 Final Margin is 11-20 points......1-0 Final Margin is 20-plus points......3-0 Has a player score 20-plus points ......2-0 Has a player score 30-plus points .....0-0 Scores 59 points or less ......0-0 Scores 60-69 points......0-0 Scores 70-79 points......0-0 Scores 80-89 points......2-0 Scores 90-plus points.....2-0

### 343 And Counting

• Entering tonight's contest against Kennesaw State, Notre Dame has hit at least one three-pointer in 343 straight games, a mark that dates back to the 1998-99 campaign. The last time an Irish team failed to hit a three-pointer in a game was in a 101-70 loss to Connecticut at the Hartford Civic Center on Jan. 12, 1999 as Notre Dame finished 0-7 from beyond the arc. In 2008-09, the Irish set a single-season three-point record with 319.

### **Now That's Something To Talk About**

• Notre Dame has won 56 of its last 59 home games that included a school-record 45-game win streak from 2006-09. The Irish also tied a BIG EAST mark by winning 20 straight conference home games during that time period. Notre Dame became the first BIG EAST team in conference history to record back-to-back undefeated seasons at home after finishing 17-0 in '06-'07 and 18-0 in '07-'08. Here's a look at the dominance of the Irish over the course of the last 58 contests at home:

	Notre Dame	Opponents
FG Pct.	1655-3528 (.469)	1452-3605 (.403)
3-FG Pct.	524-1293 (.405)	394-1208 (.326)
Points/Avg.	4,854 (82.3 ppg.)	3,841 (65.1 ppg.)
Margin of Vic	ctory +1013 points (+17	7.2)

Notre Dame has shot .500 or better in 23 of 59 games; opponents have shot .500 or better in 4 of 59 games. There have been 39 wins by 10-plus points; 22 wins by 20-plus points; 14 wins by 30-plus points; 5 wins by 40-plus points; and 1 win by 50-plus points.

### In the Spotlight

• Notre Dame will appear on national television 14 times during the 2009-10 campaign that includes two games on CBS (UCLA and Georgetown), seven contests on either ESPN or ESPN2 and five games on ESPNU. The Irish appeared on national television a school-record 23 times in 2008-09.

### Irish Sign Three Guards In Early Signing Period

• Irish head coach Mike Brey signed a trio of guards during the early signing period in November: Eric Atkins (Columbia, Md./Mount St. Joseph/6-1, 170); Alex Dragicevich (Northbrook, Ill./Glenbrook North/6-6, 210) and Jerian Grant (Bowie, Md./DeMatha/6-5, 180).

DCIVIALITA/0-3, 100).	
Atkins averaged 23.4	
points, 6.0 assists,	
5.1 rebounds and	20
3.2 steals en route	20
to earning Baltimore	20
Catholic League	20
player-of-the-year	20
honors and first	20
team all-Baltimore	20
Metor accolades.	2
Dragicevich led his	2
Glenbrook North	To
squad to a 23-5 re-	
cord in 2008-09	

•				
	Irish On T	he Road	Under I	Brey
,		Away	Neutra	l Overall
	2008-09	3-8	3-4	6-12
,	2007-08	5-4	3-4	8-8
)	2006-07	3-5	3-3	6-8
)	2005-06	4-7	0-2	4-9
-	2004-05	4-6	0-1	4-7
t	2003-04	6-5	2-1	8-6
,	2002-03	4-5	6-3	10-8
	2001-02	8-4	5-3	13-7
;	2000-01	6-4	2-2	8-6
1	Totals	43-48	24-23	67-71
-		(.473)	(.511)	(.486)
1				

while averaging 20.9 points, 6.9 rebounds and 3.5 assists and being selected as the Central Suburban League North Player of the Year. Grant will be one of three members from the current

Notre Dame men's basketball family who attended DeMatha, which also is the alma mater of Brey and assistant Rod Balanis. As a junior, he averaged 7.1 points, 6.2 rebounds and 6.0 assists and led his team to a final 32-4 mark and the Washington Catholic Athletic Conference regular-season and tournament titles.

#### It's Academic

- When the Irish finished with a 3.168 grade point average following the 2009 spring semester, it marked the ninth time in 11 semesters that head coach Mike Brey's squad had finished with a 3.00 grade index or higher.
- Members of the 2008-09 Irish squad earned a 3.151 following the 2008 fall semester, and, for the academic year, produced a 3.165 GPA. With the completion of the '09 spring semester, Notre Dame players had a cumulative 3.105 grade point average, the highest ever. It also marked the 10th consecutive semester that the team has earned a cumulative GPA of above a 3.00.
- Notre Dame won the BIG EAST Academic Sport Excellence Award for men's basketball for the second time in as many years. The BIG EAST began recognizing the highest collective grade-point averages in each conference sport in 2008. The Irish men's basketball team has won it each of the two years it has been presented and joined two other Notre Dame squads (men's swimming and diving and women's tennis) as recipients in 2009.
- Seven players were named to the 2008-09 BIG EAST Academic All-Star Team, while 10 of the 14 members of the squad earned a grade point average of 3.00 or better in the spring semester.

#### **Trends Under Brey**

 Under Irish head coach Mike Brey, Notre Dame always has been a team that has had a high number of assists and very few turnovers. Here's a look a the Irish under Brey: ...

/	<b>FGs</b>	Assts	<b>TOs</b>	Asst/Bskt	Asst/TO
2000-01	814	527	434	.647	1.21
2001-02	934	629	435	.673	1.45
2002-03	917	558	446	.609	1.25
2003-04	766	434	329	.567	1.32
2004-05	671	415	341	.618	1.22
2005-06	772	468	364	.606	1.29
2006-07	869	552	414	.635	1.33
2007-08	914	608	429	.665	1.42
2008-09	988	601	343	.608	1.75
2009-10	126	75	50	.595	1.50

### Watch the Irish on UND.com ...

UND.com, the official web site of the University of Notre Dame athletics department, will feature a free broadcast for all Notre Dame non-conference home games during the 2009-10 season. The live streaming feed will feature the official radio play-by-play call from Jack Nolan and LaPhonso Ellis. Here is the list of games that will be carried by und.com

• • •		
Nov. 24	Kennesaw State	7:30 p.m. (ET)
Dec. 1	Idaho State	7:30 p.m. (ET)
Dec. 6	Central Florida	Noon (ET)
Dec. 9	IUPUI	7:30 p.m. (ET)
Dec. 12	Loyola Marymount	7:00 p.m. (ET)
Dec. 22	Bucknell	7:00 p.m. (ET)

### 2009-10 BIG EAST STANDINGS

(as of games played on Nov. 22)

	Overall	BIG EAST
	Record	Record
Villanova	5-0	0-0
Notre Dame	4-0	0-0
Syracuse	3-0	0-0
Connecticut	3-0	0-0
Georgetown	3-0	0-0
Marquette	3-0	0-0
Louisville	3-0	0-0
Pittsburgh	3-0	0-0
St. John's	3-0	0-0
Seton Hall	3-0	0-0
Cincinnati	3-0	0-0
West Virginia	1-0	0-0
USF	4-1	0-0
Providence	3-1	0-0
DePaul	2-1	0-0
Rutgers	2-1	0-0

### Players of the Week

Nov. 23 - Wes Johnson (SU)

### **Rookies of the Week**

Nov. 23 - Lance Stephenson (UC)

### **Notre Dame Weekly Honor Roll Honorees**

Luke Harangody (Nov. 23)



# Irish Record Watch (Career)

		irish kecord
SCORING		
1. Austin Carr	1968-71	2,560
<ol><li>Adrian Dantley</li></ol>	1973-76	2,223
3. Chris Thomas	2001-05	2,195
4. Pat Garrity	1994-98	2,085
<ol><li>David Rivers</li></ol>	1984-88	2,058
6. Troy Murphy	1998-01	2,011
7. Luke Harangody	2006-09	1,930
8. Matt Carroll	1999-03	1,850
9. Tom Hawkins	1956-59	1,820
10. David Graves	1998-02	1,746
SCORING AVERAGE		
1. Austin Carr	1968-71	34.6
<ol><li>Adrian Dantley</li></ol>	1973-76	25.8
3. Tom Hawkins	1956-59	23.0
4. John Shumate	1972-74	22.6
5. Troy Murphy	1998-01	21.4
6. Bob Arnzen	1966-69	20.3
7. Ron Reed	1962-65	18.9
8. Pat Garrity	1994-98	18.8
Robert Whitmore	1966-69	18.8
10. Larry Sheffield	1962-65	18.7
Luke Harangody	2006-09	18.7
12. David Rivers	1984-88	17.4
FIELD GOALS MADE		
1. Austin Carr	1968-71	1,017
2. Adrian Dantley	1973-76	804
3. Pat Garrity	1994-98	748
4. Luke Harangody	2006-09	728
5. Chris Thomas	2001-05	713
6. Tom Hawkins	1956-59	710
7. David Rivers	1984-88	704
8. Troy Murphy	1998-01	680
9. Bob Arnzen	1966-69	666
10. Kelly Tripucka	1977-81	629
FIELD GOALS ATTEMP	PTED	
1. Austin Carr	1968-71	1,925
2. Chris Thomas	2001-05	1,863
3. Tom Hawkins	1956-59	1,636
4. David Rivers	1984-88	1,593
5. Pat Garrity	1994-98	1,534
6. Luke Harangody	2006-09	1,529
7. Adrian Dantley	1973-76	1,430
8. Matt Carroll	1999-03	1,412
9. Richard Rosenthal	1951-54	1,408
10. Bob Arnzen	1966-69	1,374
FREE THROWS MADE	1072.76	(15
1. Adrian Dantley	1973-76	615
2. Troy Murphy	1998-01	587
3. David Rivers	1984-88	583
4. Austin Carr	1968-71	526
5. Pat Garrity	1994-98	489
6. Chris Thomas	2001-05	467

7. Kelly Tripucka	1977-81	461 <b>452</b>
<ul><li>8. Luke Harangody</li><li>8. Donald Royal</li></ul>	<b>2006-09</b> 1983-87	<b>432</b> 449
10. Jack Stephens	1952-55	426
ro. jack stephens	1932-33	420
FREE THROWS ATTEM	1PTED	
1. Adrian Dantley	1973-76	769
2. Troy Murphy	1998-01	755
3. David Rivers	1984-88	717
4. Jack Stephens	1952-55	686
<ol><li>Pat Garrity</li></ol>	1994-98	655
6. Austin Carr	1968-71	646
7. Tom Hawkins	1956-59	583
8. Kelly Tripucka	1977-81	578
9. Donald Royal	1983-87	576
10. Luke Harangody	2006-09	574
REBOUNDS		
1. Tom Hawkins	1956-59	1,318
2. Walter Sahm	1962-65	1,146
3. LaPhonso Ellis	1988-92	1,075
4. Robert Whitmore	1966-69	1,043
5. Luke Harangody	2006-09	986
6. Bob Arnzen	1966-69	944
7. Troy Murphy	1998-01	924
8. Michael Graney	1957-60	893
9. Collis Jones	1968-71	884
10. Ron Reed	1962-65	872
REBOUNDING AVER	AGE	
REBOUNDING AVERA		16.9
1. Walter Sahm	1962-65	16.9 16.7
<ol> <li>Walter Sahm</li> <li>Tom Hawkins</li> </ol>	1962-65 1956-59	16.7
<ol> <li>Walter Sahm</li> <li>Tom Hawkins</li> <li>Ron Reed</li> </ol>	1962-65 1956-59 1962-65	16.7 14.3
<ol> <li>Walter Sahm</li> <li>Tom Hawkins</li> </ol>	1962-65 1956-59	16.7
<ol> <li>Walter Sahm</li> <li>Tom Hawkins</li> <li>Ron Reed</li> <li>Michael Graney</li> </ol>	1962-65 1956-59 1962-65 1957-60	16.7 14.3 13.3
<ol> <li>Walter Sahm</li> <li>Tom Hawkins</li> <li>Ron Reed</li> <li>Michael Graney</li> <li>Robert Whitmore</li> </ol>	1962-65 1956-59 1962-65 1957-60 1966-69	16.7 14.3 13.3 12.4
<ol> <li>Walter Sahm</li> <li>Tom Hawkins</li> <li>Ron Reed</li> <li>Michael Graney</li> <li>Robert Whitmore</li> <li>John Shumate</li> </ol>	1962-65 1956-59 1962-65 1957-60 1966-69 1972-74	16.7 14.3 13.3 12.4 11.6
<ol> <li>Walter Sahm</li> <li>Tom Hawkins</li> <li>Ron Reed</li> <li>Michael Graney</li> <li>Robert Whitmore</li> <li>John Shumate</li> <li>Bob Arnzen</li> </ol>	1962-65 1956-59 1962-65 1957-60 1966-69 1972-74 1966-69	16.7 14.3 13.3 12.4 11.6 11.5
<ol> <li>Walter Sahm</li> <li>Tom Hawkins</li> <li>Ron Reed</li> <li>Michael Graney</li> <li>Robert Whitmore</li> <li>John Shumate</li> <li>Bob Arnzen</li> <li>LaPhonso Ellis</li> </ol>	1962-65 1956-59 1962-65 1957-60 1966-69 1972-74 1966-69 1988-92	16.7 14.3 13.3 12.4 11.6 11.5
<ol> <li>Walter Sahm</li> <li>Tom Hawkins</li> <li>Ron Reed</li> <li>Michael Graney</li> <li>Robert Whitmore</li> <li>John Shumate</li> <li>Bob Arnzen</li> <li>LaPhonso Ellis</li> <li>Collis Jones</li> </ol>	1962-65 1956-59 1962-65 1957-60 1966-69 1972-74 1966-69 1988-92 1968-71	16.7 14.3 13.3 12.4 11.6 11.5 11.1
<ol> <li>Walter Sahm</li> <li>Tom Hawkins</li> <li>Ron Reed</li> <li>Michael Graney</li> <li>Robert Whitmore</li> <li>John Shumate</li> <li>Bob Arnzen</li> <li>LaPhonso Ellis</li> <li>Collis Jones</li> <li>Ryan Humphrey</li> <li>Troy Murphy Adrian Dantley</li> </ol>	1962-65 1956-59 1962-65 1957-60 1966-69 1972-74 1966-69 1988-92 1968-71 2000-02	16.7 14.3 13.3 12.4 11.6 11.5 11.1 10.4 10.0 9.8 9.8
<ol> <li>Walter Sahm</li> <li>Tom Hawkins</li> <li>Ron Reed</li> <li>Michael Graney</li> <li>Robert Whitmore</li> <li>John Shumate</li> <li>Bob Arnzen</li> <li>LaPhonso Ellis</li> <li>Collis Jones</li> <li>Ryan Humphrey</li> <li>Troy Murphy         <ul> <li>Adrian Dantley</li> </ul> </li> <li>Luke Harangody</li> </ol>	1962-65 1956-59 1962-65 1957-60 1966-69 1972-74 1966-69 1988-92 1968-71 2000-02 1998-01 1973-76 <b>2006-09</b>	16.7 14.3 13.3 12.4 11.6 11.5 11.1 10.4 10.0 9.8 9.8 <b>9.6</b>
<ol> <li>Walter Sahm</li> <li>Tom Hawkins</li> <li>Ron Reed</li> <li>Michael Graney</li> <li>Robert Whitmore</li> <li>John Shumate</li> <li>Bob Arnzen</li> <li>LaPhonso Ellis</li> <li>Collis Jones</li> <li>Ryan Humphrey</li> <li>Troy Murphy Adrian Dantley</li> </ol>	1962-65 1956-59 1962-65 1957-60 1966-69 1972-74 1966-69 1988-92 1968-71 2000-02 1998-01 1973-76	16.7 14.3 13.3 12.4 11.6 11.5 11.1 10.4 10.0 9.8 9.8
<ol> <li>Walter Sahm</li> <li>Tom Hawkins</li> <li>Ron Reed</li> <li>Michael Graney</li> <li>Robert Whitmore</li> <li>John Shumate</li> <li>Bob Arnzen</li> <li>LaPhonso Ellis</li> <li>Collis Jones</li> <li>Ryan Humphrey</li> <li>Troy Murphy         <ul> <li>Adrian Dantley</li> </ul> </li> <li>Luke Harangody</li> <li>Armand Reo</li> </ol>	1962-65 1956-59 1962-65 1957-60 1966-69 1972-74 1966-69 1988-92 1968-71 2000-02 1998-01 1973-76 <b>2006-09</b>	16.7 14.3 13.3 12.4 11.6 11.5 11.1 10.4 10.0 9.8 9.8 <b>9.6</b>
<ol> <li>Walter Sahm</li> <li>Tom Hawkins</li> <li>Ron Reed</li> <li>Michael Graney</li> <li>Robert Whitmore</li> <li>John Shumate</li> <li>Bob Arnzen</li> <li>LaPhonso Ellis</li> <li>Collis Jones</li> <li>Ryan Humphrey</li> <li>Troy Murphy         <ul> <li>Adrian Dantley</li> </ul> </li> <li>Luke Harangody</li> </ol>	1962-65 1956-59 1962-65 1957-60 1966-69 1972-74 1966-69 1988-92 1968-71 2000-02 1998-01 1973-76 <b>2006-09</b>	16.7 14.3 13.3 12.4 11.6 11.5 11.1 10.4 10.0 9.8 9.8 <b>9.6</b>
<ol> <li>Walter Sahm</li> <li>Tom Hawkins</li> <li>Ron Reed</li> <li>Michael Graney</li> <li>Robert Whitmore</li> <li>John Shumate</li> <li>Bob Arnzen</li> <li>LaPhonso Ellis</li> <li>Collis Jones</li> <li>Ryan Humphrey</li> <li>Troy Murphy         <ul> <li>Adrian Dantley</li> </ul> </li> <li>Luke Harangody</li> <li>Armand Reo</li> </ol>	1962-65 1956-59 1962-65 1957-60 1966-69 1972-74 1966-69 1988-92 1968-71 2000-02 1998-01 1973-76 <b>2006-09</b> 1959-62	16.7 14.3 13.3 12.4 11.6 11.5 11.1 10.4 10.0 9.8 9.8 9.6 9.3
<ol> <li>Walter Sahm</li> <li>Tom Hawkins</li> <li>Ron Reed</li> <li>Michael Graney</li> <li>Robert Whitmore</li> <li>John Shumate</li> <li>Bob Arnzen</li> <li>LaPhonso Ellis</li> <li>Collis Jones</li> <li>Ryan Humphrey</li> <li>Troy Murphy         <ul> <li>Adrian Dantley</li> </ul> </li> <li>Luke Harangody</li> <li>Armand Reo</li> </ol> ASSISTS <ol> <li>Chris Thomas</li> </ol>	1962-65 1956-59 1962-65 1957-60 1966-69 1972-74 1966-69 1988-92 1968-71 2000-02 1998-01 1973-76 <b>2006-09</b> 1959-62	16.7 14.3 13.3 12.4 11.6 11.5 11.1 10.4 10.0 9.8 9.8 9.6 9.3
<ol> <li>Walter Sahm</li> <li>Tom Hawkins</li> <li>Ron Reed</li> <li>Michael Graney</li> <li>Robert Whitmore</li> <li>John Shumate</li> <li>Bob Arnzen</li> <li>LaPhonso Ellis</li> <li>Collis Jones</li> <li>Ryan Humphrey</li> <li>Troy Murphy         <ul> <li>Adrian Dantley</li> </ul> </li> <li>Luke Harangody</li> <li>Armand Reo</li>  ASSISTS <ol> <li>Chris Thomas</li> <li>David Rivers</li> </ol></ol>	1962-65 1956-59 1962-65 1957-60 1966-69 1972-74 1966-69 1988-92 1968-71 2000-02 1998-01 1973-76 <b>2006-09</b> 1959-62	16.7 14.3 13.3 12.4 11.6 11.5 11.1 10.4 10.0 9.8 9.8 9.8 9.6 9.3
<ol> <li>Walter Sahm</li> <li>Tom Hawkins</li> <li>Ron Reed</li> <li>Michael Graney</li> <li>Robert Whitmore</li> <li>John Shumate</li> <li>Bob Arnzen</li> <li>LaPhonso Ellis</li> <li>Collis Jones</li> <li>Ryan Humphrey</li> <li>Troy Murphy         Adrian Dantley</li> <li>Luke Harangody</li> <li>Armand Reo</li> </ol> ASSISTS <ol> <li>Chris Thomas</li> <li>David Rivers</li> <li>Tim Singleton</li> </ol>	1962-65 1956-59 1962-65 1957-60 1966-69 1972-74 1966-69 1988-92 1968-71 2000-02 1998-01 1973-76 <b>2006-09</b> 1959-62 2001-05 1984-88 1987-91	16.7 14.3 13.3 12.4 11.6 11.5 11.1 10.4 10.0 9.8 9.8 9.6 9.3
1. Walter Sahm 2. Tom Hawkins 3. Ron Reed 4. Michael Graney 5. Robert Whitmore 6. John Shumate 7. Bob Arnzen 8. LaPhonso Ellis 9. Collis Jones 10. Ryan Humphrey 11. Troy Murphy Adrian Dantley 13. Luke Harangody 14. Armand Reo  ASSISTS 1. Chris Thomas 2. David Rivers 3. Tim Singleton 4. Tory Jackson	1962-65 1956-59 1962-65 1957-60 1966-69 1972-74 1966-69 1988-92 1968-71 2000-02 1998-01 1973-76 <b>2006-09</b> 1959-62 2001-05 1984-88 1987-91 <b>2006-09</b>	16.7 14.3 13.3 12.4 11.6 11.5 11.1 10.4 10.0 9.8 9.8 9.8 9.6 9.3
<ol> <li>Walter Sahm</li> <li>Tom Hawkins</li> <li>Ron Reed</li> <li>Michael Graney</li> <li>Robert Whitmore</li> <li>John Shumate</li> <li>Bob Arnzen</li> <li>LaPhonso Ellis</li> <li>Collis Jones</li> <li>Ryan Humphrey</li> <li>Troy Murphy         Adrian Dantley</li> <li>Luke Harangody</li> <li>Armand Reo</li> </ol> ASSISTS <ol> <li>Chris Thomas</li> <li>David Rivers</li> <li>Tim Singleton</li> <li>Martin Ingelsby</li> </ol>	1962-65 1956-59 1962-65 1957-60 1966-69 1972-74 1966-69 1988-92 1968-71 2000-02 1998-01 1973-76 <b>2006-09</b> 1959-62 2001-05 1984-88 1987-91 <b>2006-09</b> 1997-01	16.7 14.3 13.3 12.4 11.6 11.5 11.1 10.4 10.0 9.8 9.8 9.6 9.3
<ol> <li>Walter Sahm</li> <li>Tom Hawkins</li> <li>Ron Reed</li> <li>Michael Graney</li> <li>Robert Whitmore</li> <li>John Shumate</li> <li>Bob Arnzen</li> <li>LaPhonso Ellis</li> <li>Collis Jones</li> <li>Ryan Humphrey</li> <li>Troy Murphy         Adrian Dantley</li> <li>Luke Harangody</li> <li>Armand Reo</li> <li>ASSISTS</li> <li>Chris Thomas</li> <li>David Rivers</li> <li>Tim Singleton</li> <li>Tory Jackson</li> <li>Martin Ingelsby</li> <li>Elmer Bennett</li> </ol>	1962-65 1956-59 1962-65 1957-60 1966-69 1972-74 1966-69 1988-92 1968-71 2000-02 1998-01 1973-76 <b>2006-09</b> 1959-62 2001-05 1984-88 1987-91 <b>2006-09</b> 1997-01 1988-92	16.7 14.3 13.3 12.4 11.6 11.5 11.1 10.4 10.0 9.8 9.8 9.6 9.3
1. Walter Sahm 2. Tom Hawkins 3. Ron Reed 4. Michael Graney 5. Robert Whitmore 6. John Shumate 7. Bob Arnzen 8. LaPhonso Ellis 9. Collis Jones 10. Ryan Humphrey 11. Troy Murphy Adrian Dantley 13. Luke Harangody 14. Armand Reo  ASSISTS 1. Chris Thomas 2. David Rivers 3. Tim Singleton 4. Tory Jackson 5. Martin Ingelsby 6. Elmer Bennett 7. Rich Branning 8. Chris Quinn 9. John Paxson	1962-65 1956-59 1962-65 1957-60 1966-69 1972-74 1966-69 1988-92 1968-71 2000-02 1998-01 1973-76 2006-09 1959-62  2001-05 1984-88 1987-91 2006-09 1997-01 1988-92 1976-80	16.7 14.3 13.3 12.4 11.6 11.5 11.1 10.4 10.0 9.8 9.8 9.6 9.3  833 586 549 533 526 516 466
<ol> <li>Walter Sahm</li> <li>Tom Hawkins</li> <li>Ron Reed</li> <li>Michael Graney</li> <li>Robert Whitmore</li> <li>John Shumate</li> <li>Bob Arnzen</li> <li>LaPhonso Ellis</li> <li>Collis Jones</li> <li>Ryan Humphrey</li> <li>Troy Murphy         Adrian Dantley</li> <li>Luke Harangody</li> <li>Armand Reo</li> </ol> ASSISTS <ol> <li>Chris Thomas</li> <li>David Rivers</li> <li>Tim Singleton</li> <li>Tory Jackson</li> <li>Martin Ingelsby</li> <li>Elmer Bennett</li> <li>Rich Branning</li> <li>Chris Quinn</li> </ol>	1962-65 1956-59 1962-65 1957-60 1966-69 1972-74 1966-69 1988-92 1968-71 2000-02 1998-01 1973-76 2006-09 1959-62  2001-05 1984-88 1987-91 2006-09 1997-01 1988-92 1976-80 2002-06	16.7 14.3 13.3 12.4 11.6 11.5 11.1 10.4 10.0 9.8 9.8 9.6 9.3  833 586 549 533 526 516 466 428



ASSISTS AVERAGE		
1. Chris Thomas	2001-05	6.5
2. Doug Gottlieb	1995-96	5.7
3. Jackie Meehan	1968-71	5.3
4. Tory Jackson	2006-09	<b>5.1</b>
5. David Rivers	1984-88	5.0
6. Tim Singleton	1987-91	4.9
7. Martin Ingelsby	1997-01	4.3
8. Elmer Bennett	1988-92	4.2
9. Rich Branning	1976-80	4.1
10. John Paxson	1979-83	3.7
10. John Laxson	137 3-03	3.7
BLOCKED SHOTS		
<ol> <li>Jordan Cornette</li> </ol>	2001-05	201
<ol><li>LaPhonso Ellis</li></ol>	1988-92	200
3. Ryan Humphrey	2000-02	166
4. Torin Francis	2002-06	157
5. Troy Murphy	1998-91	126
6. Rob Kurz	2004-08	122
7. Matt Gotsch	1993-97	97
8. Phil Hickey	1995-99	84
9. Luke Harangody	2006-09	79
BLOCKED SHOT AVE		
1. Ryan Humphrey	2000-02	2.8
2. LaPhonso Ellis	1988-92	2.1
3. Jordan Cornette	2001-04	1.6
4. Torin Francis	2002-05	1.4
5. Troy Murphy	1998-01	1.3
6. Rob Kurz	2004-08	1.1
7. Matt Gotsch	1993-97	1.0
8. Phil Hickey	1995-99	0.8
9. Luke Harangody	2006-08	0.8
10. Tracy Jackson	1977-81	0.7
STEALS		
1. Chris Thomas	2001-05	244
2. David Graves	1998-02	202
3. David Rivers	1984-88	201
4. Tory Jackson	2006-09	169
5. Chris Quinn	2002-06	155
6. Elmer Bennett	1988-92	152
7. Ryan Hoover	1992-96	145
,	1987-91	144
8. Tim Singleton		
9. Martin Ingelsby	1997-01	136
10. John Paxson	1979-83	133
STEALS AVERAGE		
1. Chris Thomas	2001-04	1.9
2. David Rivers	1984-88	1.7
3. Tory Jackson	2006-09	1.6
David Graves	1998-02	1.6
5. Doug Gottlieb	1995-96	1.3
Ryan Hoover	1992-96	1.3
Chris Quinn	2002-05	1.3
Tim Singleton	1987-91	1.3
Bill Hanzlik	1976-80	1.3

Misco	llaneous	Irich	State
wiisce	naneous	irisn	Stats

## **Career Games In Double Figures**

Luke Harangody	90
Tory Jackson	41
n il I	20 /

Ben Hansbrough 28 (3 at Notre Dame)

Jonathan Peoples 4
Tim Abromaitis 3
Tyrone Nash 2

### **Career Games With 30-Plus Points**

Luke Harangody 10

### **Career Games With 20-Plus Points**

Luke Harangody 49 Tory Jackson 3

### **Career Games With 20-Plus Rebounds**

Luke Harangody 1

### **Career Games With 10-Plus Rebounds**

Luke Harangody 53 Tory Jackson 1 Tyrone Nash 1

### **Career Games With 10-Plus Assists**

Tory Jackson 6

### **Career Double-Doubles**

Luke Harangody 51 Tory Jackson 3

> 5 79

> 54

3 9

5

6

2

1

Assists

Assists

Steals Rebounds

**Blocks** 

**Blocks** 

Scoring Assists

**Tory Jackson** Scoring

**Tyrone Nash** Steals

Rebounding

Ben Hansbrough

### Number of Career Games ... Led Irish In

Tim Abromai	tis	Jonathan Peoples	
Blocks	1	Steals 9	
		Assists 3	
Luke Harange	ody	Blocks 4	
Scoring	55		
Rebounds	62	Carleton Scott	
Blocks	33	Blocks 2	
Steals	13	[= = = = = = = = = = = = = = = = = = =	

# Free-Throw Shooting in Final Five Minutes and Overtime: Tim Abromaitis 0-0 (.000)

Tim Abromaitis	0-0 (.000)
Tim Andree	0-0 (.000)
Joey Brooks	0-0 (.000)
Mike Broghammer	1-2 (.500)
Jack Cooley	0-0 (.000)
Luke Harangody	4-4 (1.000)
Ben Hansbrough	2-2 (.000)
Tory Jackson	0-0 (.000)
Tom Knight	0-0 (.000)
Tom Kopko	0-0 (.000)
Tyrone Nash	0-1 (.000)
Jonathan Peoples	0-0 (.000)
Carleton Scott	0-0 (.000)
Total	7-9 (.770)
Opponents	5-9 (.556)



### **Notre Dame Highs and Lows Under Mike Brey**

Notre Dame Highs and Lows Under Mike Brey
Notre Dame – Team Game Highs (1st Half)
Points
Field Goals Made24 vs. IPFW (11/10/06)*
2.4 C (1/20/07)
Field Goals Attempted
43 vs. Syracuse (1/30/0/)
Field Goal Percentage72.0% (18-25) vs. Northern Illinois (12/8/07)*
3 PT Field Goals Made 14 vs. South Dakota (12/2/08)*
3 PT Field Goals Attempted23 vs. South Dakota (12/2/08)*
3 PT Field Goals Percentage80.0% (8-10) vs. Eastern Michigan
(12/1/07)*
Free Throws Made 18 vs. Liberty (11/22/09)*
Free Throws Attempted
Free Throw Percentage
Total Rebounds
Offensive Rebounds
Defensive Rebounds24 vs. Northern Illinois (12/8/07)*
Assists
Blocked Shots
Turnovers
Fouls
10uis
Notre Dame – Team Game Highs (2nd Half)
Points
Field Goals Made
Field Goals Attempted
Field Goal Percentage 72.0% vs. Lafavette (11/14/06)
3 PT Field Goals Made11 vs. St. John's (3/6/04)
3 PT Field Goals Attempted
3 PT Field Goals Percentage . 75.0% (6-8) vs. Connecticut (2/21/05)
Free Throws Made
Free Throws Attempted
Free Throw Percentage
Total Rebounds
Offensive Rebounds
Assists
Steals
Blocked Shots
Turnovers
13 vs. Marquette (1/12/08) Fouls
Notes Dama Team Como Highe (Total)
Notre Dame – Team Game Highs (Total)
Points
Field Goals Attempted
Field Goal Percentage 66.7% (34-51) vs. Pittsburgh (1/30/02)*
3 PT Field Goals Made
3 PT Field Goals Attempted
3 PT Field Goals Percentage 72.7% (16-22) vs.Loyola Chicago
(11/22/00)*#
Free Throws Made

Notre Dame – Team Game Lows (1st Half)
Points
Field Goals Attempted
Field Goal Percentage 18.8% (6-32) vs. Connecticut (2/21/04) 3 PT Field Goals Made
3 PT Field Goals Attempted5 on five occasions
3 PT Field Goals Percentage 0.0% (0-7) vs. West Virginia (1/7/04)*
0.0% (0-10) vs. Michigan (12/3/05)* Free Throws Made
Free Throws Attempted 0 on six occasions
Free Throw Percentage
Total Rebounds
Offensive Rebounds
Assists
Steals
Blocked Shots
Turnovers
1 vs. Brown (12/29/07)* Fouls
Notre Dame – Team Game Lows (2nd Half)
Points
Field Goals Made 6 vs. Purdue (3/17/04)*
6 vs. Harvard (11/19/04)*
Field Goals Attempted
Field Goal Percentage
3 PT Field Goals Made 0 vs. Lovola Marymount (11/22/08)
0 vs. Connecticut (1/12/99)
0 vs. Providence (1/31/08)* 3 PT Field Goals Attempted 3 vs. Loyola Marymount (11/22/08)
3 vs. Indiana (12/8/04)
3 PT Field Goals Percentage 0.0% (0-6) vs. Providence (1/31/08)*
Free Throws Made
Free Throw Percentage
Total Rebounds
Offensive Rebounds
Defensive Rebounds
Steals
Blocked Shots0 on 14 occasions
Turnovers
Fouls
Notre Dame – Team Game Lows (Total)
Field Goals Made 13 vs. Rutgers (3/1/03)
Points
Field Goals Attempted
Field Goal Percentage 24.5% (13-53) vs. Washington State (3/22/08) 3 PT Field Goals Made
3 PT Field Goals Made
3 PT Field Goals Attempted
Free Throws Made
Free Throws Attempted 4 vs. Pittsburgh (3/8/01)
4 vs. Connecticut (1/24/09)* Free Throw Percentage 20.0% (1-5) vs. Connecticut (2/28/09)
Total Rebounds
Total Rebounds
Defensive Rebounds
Steals
Blocked Shots
Turnovers
Fouls

<sup>\*</sup> Indicates game played at the Joyce Center, Notre Dame, Ind. # Indicates school record



# Opponent Highs and Lows Under Mike Brey

Opponent – Team Game Highs (1st Half)
Points
Field Goals Made
Field Goals Attempted
Field Goal Percentage
3 PT Field Goals Made
9, Lehigh (11/27/06)*
3 PT Field Goals Attempted19, Syracuse (1/11/06)*
3 PT Field Goal Percentage81.8% (9-11), Lehigh (11/26/06)*
Free Throws Made
Free Throws Attempted 19, Sacred Heart (11/18/00)*
Free Throw Percentage
Total Rebounds
Offensive Rebounds16, Northern Illinois (11/24/03)*
Defensive Rebounds21, on five occasions
Assists
Steals
9, Marquette (1/12/08)
Blocked Shots
Turnovers
Fouls
Opponent – Team Game Highs (2nd Half)
Points
Field Goals Made21, Syracuse (2/24/08)*
Field Goals Attempted49, Syracuse (2/24/08)*
Field Goal Percentage 68.2% (15-22), American (12/21/03)*
3 PT Field Goals Made
3 PT Field Goals Attempted 22, Tennessee Tech (12/17/00)*
3 PT Field Goal Percentage 100.0% (3-3), Seton Hall (2/5/03)
Free Throws Made24, Pittsburgh (2 OT) (1/4/06)
Free Throws Attempted39, Pittsburgh (2 OT) (1/4/06)
Free Throw Percentage
Total Rebounds
Offensive Rebounds16, Syracuse (2/24/08)*
Defensive Rebounds27, Georgetown (4 OT) (2/9/02)
Assists
Steals
Blocked Shots
Turnovers
Fouls
Opponent – Team Game Highs (Total)
Points
Field Goals Made
Field Goals Attempted82, Syracuse (2/24/08)*
Field Goal Percentage 63.0% (29-46), American (12/21/03)*
3 PT Field Goals Made
14, Lehigh (11/27/06)*
3 PT Field Goals Attempted
3 PT Field Goal Percentage73.7% (14-19), Lehigh (11/27/06)*
Free Throws Made
Free Throws Attempted46, Pittsburgh (2 OT) (1/4/06)
Free Throw Percentage (min. 8 att.) 100%, West Virginia (8-8)
Total Rebounds
Offensive Rebounds
Defensive Rebounds
Assists
Steals
Blocked Shots
Turnovers
Fouls

Field Goals Attempted	7% (6-29), Pittsburgh (1/12/02) 0, on 10 occasions 2, Georgetown (2/9/02) 0.0%, on 10 occasions
Free Throws Made	0, on 13 occasions0.0%, on 23 occasions8, Monmouth (11/16/07)0, Lafayette (11/14/06)
Assists	
Opponent – Team Game Lows (2nd	1, DePaul (12/31/08)
Points	8 Monmouth (11/16/07)
Field Goals Made	
Field Goals Attempted	20 on five occasions
Field Goal Percentage 13.0%	(3.23) Manmouth (11/16/07)
3 PT Field Goals Made	0 on eight accessions
3 PT Field Goals Attempted	2 on five occasions
3 PT Field Goal Percentage	
Free Throws Made	
Free Throws Attempted	
Free Throw Percentage 0.0	
Total Rebounds	
Offensive Rebounds	0, Kentucky (3/25/09)*
Defensive Rebounds	
Assists	
Steals	0, on six occasions
Blocked Shots	0, on 15 occasions
Turnovers	0, West Virginia (3/10/04)
	0, Pittsburgh (1/31/09)
Fouls	4, on four occasions
	4, on four occasions
Opponent – Team Game Lows (Total Points	
Opponent – Team Game Lows (Total Points	
Opponent – Team Game Lows (Total Points	
Opponent – Team Game Lows (Total Points	
Pouls	
Fouls	
Opponent – Team Game Lows (Total Points	
Fouls	
Opponent – Team Game Lows (Total Points	
Fouls	
Fouls	

<sup>\*</sup> Indicates game played at the Joyce Center, Notre Dame, Ind.



### Notre Dame Highs and Lows in a BIG EAST Game

Notre Dame – BIG EAST Team Game Highs (1st Half)
<i>g</i> · ( · · · · ,
Points
Field Goals Made24 vs. Syracuse (1/30/07
Field Goals Attempted43 vs. Syracuse (1/30/07
Field Goal Percentage 67.7% (21-31) vs. Pittsburgh (1/30/02)
3 PT Field Goals Made
3 PT Field Goals Attempted
3 PT Field Goals Percentage 70.0% (7-10) vs. West Virginia (2/1/06
Free Throws Made
11 vs. Seton Hall (1/10/09)
Free Throws Attempted
Free Throw Percentage
Total Rebounds
Offensive Rebounds
Defensive Rebounds
Assists
ASSISIS
Steals
Blocked Shots
7 vs. West Virginia (1/19/05
Turnovers
Fouls
N ( D DICEACTE C III I (0 III I)
Notre Dame – BIG EAST Team Game Highs (2nd Half) Points
Field Goals Made
Field Goals Attempted
Field Goal Percentage
3 PT Field Goals Made
3 PT Field Godls Middle
3 PT Field Goals Attempted
3 PT Fleid Goals Percentage / 1.4% (6-8) vs. Connecticut (2/21/05
Free Throws Made
Free Throws Attempted
Free Throw Percentage 100.0% (13-13) vs. Villanova (1/8/05)
100.0% (4-4) vs. Marquette (1/26/09) <sup>2</sup>
Total Rebounds
Offensive Rebounds
Defensive Rebounds27 vs. Georgetown (3/4/04)
Assists
Steals 6 vs. Villanova (1/17/07
Blocked Shots4 on three occasions
Turnovers
Turnovers

*Indicates game played at t	he Joyce	Center,	Notre I	Dame, i	Ind.
#Indicates school record	,				

N. A. D. DIGGISTT C. J. (4.411.10
Notre Dame – BIG EAST Team Game Lows (1st Half)
Points
Field Goals Attempted
Field Goal Percentage 18.8% (6-32) vs. Connecticut (2/21/04)
3 PT Field Goals Made 0 vs West Virginia (1/7/04)
0 vs. Connecticut (1/12/99)
3 PT Field Goals Attempted5 on three occasions
3 PT Field Goals Percentage 8.3% (1-12) vs. Providence (1/21/03)
Free Throws Made
Free Throws Attempted 0 on six occasions
Free Throw Percentage
Total Rebounds
Offensive Rebounds
Defensive Rebounds
Assists
Blocked Shots
Turnovers
Fouls
2 vs. vvest viiginia (2/10/05)
Notre Dame – BIG EAST Team Game Lows (2nd Half)
Points
Field Goals Made7 vs. Syracuse (1/10/05)
Field Goals Attempted19 vs. Georgetown (2/16/05)*
19 vs. West Virgnia (1/9/07)*
Field Goal Percentage28.0% (7-25) vs. Syracuse (1/10/05)
3 PT Field Goals Made
0 vs. Providence (1/31/08)*
3 PT Field Goals Attempted
3 PT Field Goals Percentage 0.0% (0-6) vs. Providence(1/31/08)*
Free Throws Made
Free Throws Attempted
Free Throw Percentage
Total Rebounds
Defensive Rebounds
Assists
Steals
Blocked Shots
Turnovers
Fouls
Notre Dame – BIG EAST Team Game Lows (Total)
Points
Field Goals Made
Field Goals Attempted
3 PT Field Goals Made
3 PT Field Goals Attempted
3 PT Field Goals Percentage
Free Throws Made
Free Throws Attempted
4 vs. Connecticut (1/24/09)*
Free Throw Percentage 20.0% (1-5) vs. Connecticut (2/28/09)
Total Rebounds
Offensive Rebounds4 vs. Pittsburgh (2/9/03)*
Defensive Rebounds
Assists
7 vs. Pittsburgh (3/8/01)
Steals
Blocked Shots 0 vs. Georgetown (1/6/07)
Turnovers
4 vs. Connecticut (OT) (2/21/06)
Fouls 6 vs. West Virginia (1/7/04)*

<sup>\*</sup>Indicates game played at the Joyce Center, Notre Dame, Ind. #Indicates school record



# Opponent Highs and Lows in a BIG EAST Game

Opponent – BIG EAST Team Game High (1st Half)
Points
Field Goals Made22, Syracuse (3/4/03)*
Field Goals Attempted44, Georgetown (3/4/01)*
Field Goal Percentage65.2% (15-23), Providence (2/21/96)*
3 PT Field Goals Made9 on three occasions
3 PT Field Goals Attempted
19, Syracuse (1/11/06)*
3 PT Field Goals Percentage 100.0% (5-5), Connecticut (2/8/97)*
Free Throws Made21, Connecticut (1/12/99)
Free Throws Attempted23, Connecticut (1/12/99)
Free Throw Percentage100.0% on five occasions
Total Rebounds33, Connecticut (2/21/04)
Offensive Rebounds14, Georgetown (3/8/03)
Defensive Rebounds21, on three occasions
Assists
Steals
Blocked Shots
Turnovers
Fouls
Opponent BIC EAST Team Came High (2nd Half)

Opponent – BIG EAST leam Gam	e High (2nd Halt)
Points	68, Georgetown (2/9/02)
Field Goals Made	
Field Goals Attempted	
Field Goal Percentage 66	o.7 % (20-30), Pittsburgh (3/5/05)*
3 PT Field Goals Made	
3 PT Field Goals Attempted	20, Miami (2/23/02)
3 PT Field Goals Percentage 83.	3% (5-6), Boston College (3/1/97)
Free Throws Made	
Free Throws Attempted	39, Pittsburgh (1/4/06)
Free Throw Percentage1	100.0% (14-14), Miami (1/28/00)*
Total Rebounds	31, Syracuse (2/24/08)*
Offensive Rebounds	16, Syracuse (2/24/08)*
Defensive Rebounds	
Assists	19, Pittsburgh (1/4/06)
Steals	
Blocked Shots	
	6, Connecticut (1/5/08)*
Turnovers	
Fouls	20, Seton Hall (2/18/06)

Opponent – BIG EAST Team Ga	me High (Total)
	111, Georgetown (2/9/02)
Field Goals Made	41, Syracuse (3/4/03)*
Field Goals Attempted	87, Georgetown (1/7/97)
Field Goal Percentage	56.5% (34-60), Syracuse (1/17/04)*
3 PT Field Goals Made	14, Syracuse (1/16/00)
3 PT Field Goals Attempted	36, Boston College (1/2/00)*
3 PT Field Goals Percentage	71.4% (5-7), Seton Hall (2/5/03)
Free Throws Made	32, Connecticut (1/12/99)
Free Throws Attempted	
Free Throw Percentage	94.4% (17-18), Miami (1/25/00)*
	59, Connecticut (2/21/04)
Offensive Rebounds	32, Georgetown (1/7/97)
Defensive Rebounds	
Assists	30, Pittsburgh (1/4/06)
Steals	24, Georgetown (2/10/99)*
	19, Connecticut (OT) (2/21/06)
	23, Villanova (1/6/02)*

Opponent – BIG EAST Team Gar	ne Lows (1st Half)
Points	
Field Goals Made	
Field Goals Attempted	
Field Goal Percentage	21.9% (7-32). Syracuse (3/4/03)*
3 PT Field Goals Made	0 on eight occasions
3 PT Field Goals Attempted	
3 PT Field Goals Percentage	0.0% on three occasions
Free Inrows Made	0 on seven occasions
Free Inrows Attempted	
Free Inrow Percentage	
lotal Rebounds	10, West Virginia (2/1/06)
Offensive Rebounds	
Defensive Rebounds	
A:-(-	7, West Virginia (1/3/08)*
ASSISTS	
	0 on four occasions
	0 on six occasions
Turnovers	
FOUIS	1, DePaul (12/31/08)
Opponent BIC EAST Team Con	no Louis (2nd Holf)
Opponent – BIG EAST Team Gar	21, Rutgers (1/14/03)*
Field Coals Made	5, West Virginia (1/9/02)
Field Coals Made	
Field Goal Parameters	
2 DT Field Cools Made	22.7%, West Virginia (1/9/02)
3 PT Field Goals Made	
3 PT Field Goals Attempted	
5 PT Field Goals Percentage	.0.0% (0-3), Connecticut (2/26/01)
Free Inrows Made	
Fuer Thursday Attaurants d	0, St. John's (1/23/07) 0, Pittsburgh (1/29/97)
Free Inrows Attempted	
F Th D	0, St. John's (1/23/07)
Free Inrow Percentage	0.0% (0-0), Pittsburgh (1/29/97)
Total Dalaguada	0.0% (0-0), St. John's (1/23/07) 9, West Virginia (3/10/04)
iotai Rebounds	
Offensive Rehaunde	9, Virginia Tech (2/22/03)* 1, West Virginia (3/10/04)
Defensive Rebounds	3, Virginia Tech (2/22/03)*
ASSISIS	
Placked Chate	
Turnovers	
turnovers	0, West Virginia (3/10/04) 0, Pittsburgh (1/31/09)
Fouls	
rouis	2, Connecticut (2/21/05)
Opponent – BIG EAST Team Ga	mo Louis (Total)
	17, Rutgers (1/20/96) *
rield Goals Made	17, Rutgers (1/20/96)
Field Goals Attempted	
Field Goals Attempted	
Field Goals Attempted	1. Georgetown (2/7/98)
3 PT Field Goals Made	
3 PT Field Goals Made  3 PT Field Goals Attempted	1, Georgetown (2/7/98) 1, South Florida (2/15/06)* 7, Seton Hall (2/5/03)
3 PT Field Goals Made	1, Georgetown (2/7/98) 1, South Florida (2/15/06)* 7, Seton Hall (2/5/03) 9.5% (2-21), Seton Hall (2/6/99)
3 PT Field Goals Made 3 PT Field Goals Attempted 3 PT Field Goals Percentage Free Throws Made	1, Georgetown (2/7/98) 1, South Florida (2/15/06)* 7, Seton Hall (2/5/03) 9.5% (2-21), Seton Hall (2/6/99) 
3 PT Field Goals Made	



<sup>\*</sup> Indicates game played at the Joyce Center, Notre Dame, Ind.

### The Last Time ...

Notre Dame recorded a	me last time
40 Point with	was on 2/12/09 - ND 90, Louisville 57 (33 points)*
40-Point win	
	was on 12/28/06 - ND 101, Rider 51 (50 points)
30-Point loss	
Notre Dame shot	
90% on FTs	was on 1/5/09 – 93.8% (93.8) vs. Georgetown (ND 73 - Georgetown 67)*
Notre Dame	
Won 10 games in a row	
Won 20 games in a row	never
Lost 5 games in a row	was from 1/12/09 thru 2/7/09 (7 straight)
Scored 100 points	
- Scored 100 points on the road	
- Scored 100 points at a neutral site	
- Scored 100 points and lost	was on 3/20/71 (ND 106 - Houston 119) (NCAA Regional Semi-finals at Wichita, KS)
Allowed 100 points	
Scored less than 50 points	was on 3/22/08 vs. Washington State (ND 41 - Washington State 61)
Allowed less than 50 points	
Played an Overtime Game	was on 1/12/09 vs. Louisville (ND 73 - Louisville 87)
- Played in a Multi-Overtime Game	
Won on a "last second" shot	was on 3/19/09 vs. New Mexico (ND 70 - Pittsburgh 68 - Tory Jackson layup at 00:02)*
Had 5 double figure scorers was on 11/19/09 vs	Long Beach State (ND 82 – Long Beach St. 62) Luke Harangody 29, Tory Jackson 13, Ben Hansbrough
riad 5 double figure scorers was off 11/15/05 vs.	11, Tim Abromaitis 11, Jonathan Peoples 10*
Had 6 double figure scorers was on 12/14/03	vs. DePaul (ND 82 - DePaul 69) Jordan Cornette 17, Chris Thomas 13, Colin Falls 12, Torin Francis 12, Chris
Had 7 dauble figure scorers	Quinn 12, Rick Cornett 10never
Had two double figure released due was an 2/22	
Had two double-ligure rebounders was on 3/22	2/08 vs. George Mason (ND 68 - George Mason 50) Zach Hillesland 11, Luke Harangody 14 is on 2/21/08 vs. Pittsburgh (ND 82 - Pittsburgh 70) Luke Harangody (23 pts, 12 rebs), Tory Jackson (16 pts, 13
• •	
	rebs)* never
Had three players with double-doubles	never
Had two 30-point scorers	was on 2/18/06 vs. Seton Hall (ND 102 - Seton Hall 91) Chris Quinn - 34, Colin Falls - 32
Had two 20-point scorerswas	s on 2/21/09 vs. Providence (ND 103 - Providence 84) Ryan Ayers - 28, Kyle McAlarney - 25
Had three 20-point scorerswas on 3/8/	/07 vs. Syracuse (ND 89 - Syracuse 83) Russell Carter 24, Luke Harangody 20, Colin Falls 23
Made 10 three-point field goals	was on 11/16/09 – 12-23 (.522) vs. Saint Francis (PA) (ND 95 – Saint Francis 72)*
Committed 10 turnovers or less	was on 11/22/09 – 10 turnovers vs. Liberty (ND 91 – Liberty 72)*
Committed 5 turnovers or less	
	was on 2/8/00 - 26 turnovers vs. Villanova (ND 69 - Villanova 86)
Forced 25 turnovers	
An Irish player had	
25± points	was on 11/22/09 - Luke Harangody (32) vs.Liberty (ND 91 - Liberty 72)*
	was on 11/22/09 - Luke Harangody (32) vs. Liberty (ND 91 - Liberty 72)*
25 - points	was on 12/2/08 - Ryan Ayers (35) vs. South Dakota (ND 102 - South Dakota 76)*
	was on 3/22/08 - Luke Harangody (22) vs. Washington State (ND 41 - Washington State 61)
a "double-double" was on 11/	/19/09 - Luke Harangody (29 pts., 12 rebs.) vs.Long Beach State (ND 82 - Long Beach St. 62)
	- Chris Thomas (24 pts, 11 ast, 11 steals) vs. New Hampshire (ND 99 - New Hampshire 53)*
20 points and 10 rebounds was on 11/1	9/09 - Luke Harangody (29 pts., 12 rebs.) vs. Long Beach State (ND 82 - Long Beach St. 62)*
20 points and 20 rebounds	was on 1/8/01 - Troy Murphy (25 pts, 20 rebs) vs. Seton Hall (ND 76 - Seton Hall 78)
	was on 12/2/08 - Tory Jackson (10) vs. South Dakota (ND 102 - South Dakota 76)*
10 blocks	was on 11/17/02 - Jordan Cornette (11) vs. Belmont (ND 76 - Belmont 48)*#
10 steals	was on 11/16/01 - Chris Thomas (11) vs. New Hampshire (ND 99, New Hampshire 53)*#
An opposing player had	
25+ points	was on 3/11/09 - Alex Ruoff (25), West Virginia (ND 62 - West Virginia 74)
30± points	was on 2/21/09 -Weyinmi Efejuku (31), Providence (ND 103 - Providence 84)
35± points	was on 2/1/03 - Mike Sweetney (38), Georgetown (ND 93 - Georgetown 92 2OT)
40± points	
15 robounds	was on 11/19/09 - Eugene Phelps (18), Long Beach State (ND 82 - Long Beach St. 62)*
2 "double double"	was on 1/31/09 - DeJuan Blair (22), Pittsburgh (ND 80 - Pittsburgh 93)
a uouble-uouble	
	1/06 - Marcus Williams (18 pts, 10 rebs, 13 asts) Connecticut (ND 74 - Connecticut 75 - OT)
	was on 1/31/09 - Deluan Blair (23 pts., 22 rebs.), Pittsburgh (ND 80 - Pittsburgh 93)
	was on 1/31/09 - DeJuan Blair (23 pts., 22 rebs.), Pittsburgh (ND 80 - Pittsburgh 93)
10 kb - sk-	
	was on 1/5/08 - Hasheem Thabeet (10), Connecticut (ND 73 - Connecticut 67)*
TU Steals	
*indicates Notre Dame home game; #school re	ecora; ⊌joyce Center recora

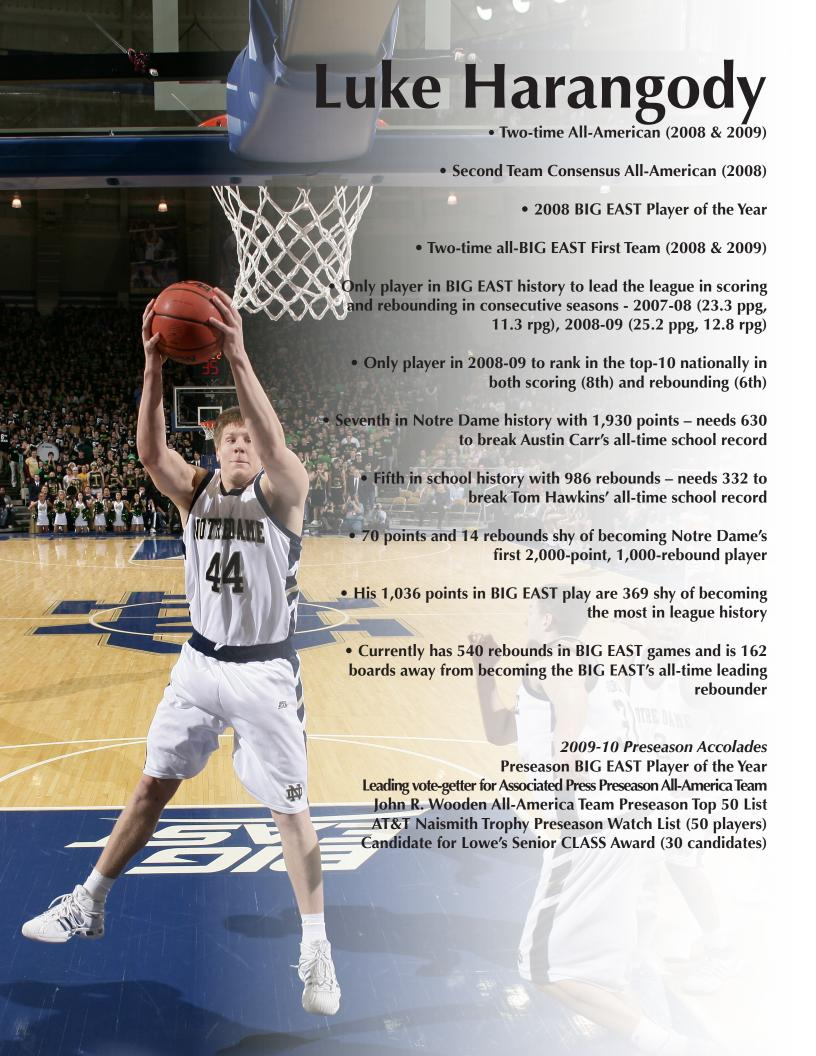


### The Last Time In A BIG EAST Game...

	una an 2/12/00 NID 00 Lauigyilla E7 /22 nainta\
	was on 2/12/09 - ND 90, Louisville 57 (33 points)neve
	neve
	was on 1/7/99 – ND 62, Villanova 93 (31 point
Notre Dame Chat	
Notre Dame Shot	was on 1/6/01 – 60.8% (31-51) vs. Rutgers (ND 87 - Rutgers 80)
50 /6 Off FGs	was off 1/0/01 = 00.0 /0 (31-31) vs. Ruigets (ND 07 - Ruigets 00)
90% on FTs	was on 1/30/02 – 66.7% (34-51) vs. Pittsburgh (ND 89 - Pittsburgh 76) was on 1/5/09 – 93.8% (15-16) vs. Georgetown (ND 73 - Georgetown 67)
70 70 011 13	33.070 (13 10) V3. George com (12 73 George com
Notre Dame	
Non 10 PIC EAST games in a roy	vwas from 1/26/08 thru 2/9/08 (5 straigh owneve
act F DIC FACT games in a rou	
Scored 100 points	was non 1/12/09 tillu 2/4/09 - (0 straight was on 2/21/09 (ND 103 - Providence 8 <sup>2</sup>
- Scored 100 points on the	road
-Scored 100 points on the r	neutral siteneve
-Scored 100 points and lost	neve
Allowed 100 points	was on 1/17/07 vs. Villanova (ND 87 - Villanova 102
Scored less than 50 points	was on 1/6/07 vs. Georgetown (ND 48 - Georgetown 66
Allowed less than 50 points	was on 3/4/04 vs. Georgetown (ND 61 - Georgetown 48)
Played an Overtime Game	was on 1/12/09 vs. Louisville (ND 73 - Louisville 87 - O1
-Played in a Multi-Overtime	e Game
Non on a "last second" shot	was on 2/9/03 vs. Pittsburgh (ND 66 - Pittsburgh 64 - Torin Francis lavup at 00:00.6)
Had 5 double figure scorers	was on 2/4/09 vs.Cincinnati (ND 83 – Cincinnati 93) Luke Harangody 28, Ryan Ayers 14, Kyle McAlarney 13, Zac
	Hillesland 11, Tory Jackson 1
Had 6 double figure scorers	Hillestand 11, fory Jackson 1neve
∃ad / double figure scorers	neve
Had two double figure rebounde	erswas on 2/21/08 vs. Pittsburgh (ND 82 - Pittsburgh 70) Tory Jackson 13, Luke Harangody 12
Had two players with double-dou	ubles was on 2/21/08 vs. Pittsburgh (ND 82 - Pittsburgh 70) Luke Harangody (23 pts, 12 rebs), Tory Jackson (16 pt
	13 rebs; loublesneve
lad three players with double-d	loublesneve
lad two 30-point scorers	
ad two 20-point scorers	was on 2/21/09 vs. Providence (ND 103 - Providence 84) Ryan Ayers - 28, Kyle McAlarney - 2
ad three 20-point scorers	was on 3/8/07 vs. Syracuse (ND 89 - Syracuse 83) - Russell Carter 24, Luké Harangodý 20, Colin Falls 2
Made 10 three-point field goals.	
Committed To turnovers or less	was on 3/11/09 – 8 turnovers vs. West Virginia (ND 62 - West Virginia 74 was on 2/21/06 - 4 turnovers vs. Connecticut (ND 74 - Connecticut 75 - OT
Committed 25 turnovers	was on 2/8/00 - 4 turnovers vs. Connecticut (ND 74 - Connecticut 73 - On
	neve
An Irish player had	
25+ points	was on 3/11/09 - Luke Harangody (27) vs. West Virginia (ND 62 - West Virginia 74
25+ points	
25+ points 30+ points 35+ points 40+ points 40+ points 5 or more rebounds 6 "double-double" 7 "triple-double" 80 points and 10 rebounds 10 assists 10 blocks 10 steals 80+ points 80+ point	

Note: Notre Dame began playing as a member of the BIG EAST Conference in 1995-96.
\* indicates Notre Dame home game; @ indicates Joyce Center record; # indicates school record 2009-10 Notre Dame Men's Basketball





# **Harangody Record Watch**

		0 /		
SCORING			_ 8. Luke Harangody	2006-09
1. Austin Carr	1968-71	2,560	9. Donald Royal	1983-87
2. Adrian Dantley	1973-76	2,223	10. Jack Stephens	1952-55
3. Chris Thomas	2001-05	2,195		
4. Pat Garrity	1994-98	2,085	FREE THROWS ATTEM	
5. David Rivers	1984-88	2,058	1. Adrian Dantley	1973-76
6. Troy Murphy	1998-01	2,011	2. Troy Murphy	1998-01
7. Luke Harangody	2006-09	1,930	3. David Rivers	1984-88
8. Matt Carroll	1999-03	1,850	4. Jack Stephens	1952-55
9. Tom Hawkins	1956-59	1,820	5. Pat Garrity	1994-98
10. David Graves	1998-02	1,746	6. Austin Carr	1968-71
			7. Tom Hawkins	1956-59
SCORING AVERAGE			_ 8. Kelly Tripucka	1977-81
1. Austin Carr	1968-71	34.6	9. Donald Royal	1983-87
2. Adrian Dantley	1973-76	25.8	10. Luke Harangody	2006-09
<ol><li>Tom Hawkins</li></ol>	1956-59	23.0	11. Torin Francis	2002-05
4. John Shumate	1972-74	22.6	12. Robert Whitmore	1966-69
5. Troy Murphy	1998-01	21.4		
6. Bob Arnzen	1966-69	20.3	REBOUNDS	
7. Ron Reed	1962-65	18.9	1. Tom Hawkins	1956-59
8. Pat Garrity	1994-98	18.8	2. Walter Sahm	1962-65
Robert Whitmore	1966-69	18.8	3. LaPhonso Ellis	1988-92
10. Larry Sheffield	1962-65	18.7	4. Robert Whitmore	1966-69
Luke Harangody	2006-09	18.7	5. Luke Harangody	2006-09
12. David Rivers	1984-88	17.4	6. Bob Arnzen	1966-69
			7. Troy Murphy	1998-01
FIELD GOALS MADE			_ 8. Michael Graney	1957-60
1. Austin Carr	1968-71	1,017	9. Collis Jones	1968-71
2. Adrian Dantley	1973-76	804	10. Ron Reed	1962-65
3. Pat Garrity	1994-98	748		
4. Luke Harangody	2006-09	728	REBOUNDING AVERA	
<b>4. Luke Harangody</b> 5. Chris Thomas	<b>2006-09</b> 2001-05	<b>728</b> 713	1. Walter Sahm	1962-65
<ul><li>4. Luke Harangody</li><li>5. Chris Thomas</li><li>6. Tom Hawkins</li></ul>	<b>2006-09</b> 2001-05 1956-59	<b>728</b> 713 710	<ul><li>1. Walter Sahm</li><li>2. Tom Hawkins</li></ul>	1962-65 1956-59
<ul><li>4. Luke Harangody</li><li>5. Chris Thomas</li><li>6. Tom Hawkins</li><li>7. David Rivers</li></ul>	<b>2006-09</b> 2001-05 1956-59 1984-88	<b>728</b> 713 710 704	1. Walter Sahm 2. Tom Hawkins 3. Ron Reed	1962-65 1956-59 1962-65
<ul><li>4. Luke Harangody</li><li>5. Chris Thomas</li><li>6. Tom Hawkins</li><li>7. David Rivers</li><li>8. Troy Murphy</li></ul>	2006-09 2001-05 1956-59 1984-88 1998-01	<b>728</b> 713 710 704 680	<ol> <li>Walter Sahm</li> <li>Tom Hawkins</li> <li>Ron Reed</li> <li>Michael Graney</li> </ol>	1962-65 1956-59 1962-65 1957-60
<ul><li>4. Luke Harangody</li><li>5. Chris Thomas</li><li>6. Tom Hawkins</li><li>7. David Rivers</li><li>8. Troy Murphy</li><li>9. Bob Arnzen</li></ul>	2006-09 2001-05 1956-59 1984-88 1998-01 1966-69	<b>728</b> 713 710 704 680 666	<ol> <li>Walter Sahm</li> <li>Tom Hawkins</li> <li>Ron Reed</li> <li>Michael Graney</li> <li>Robert Whitmore</li> </ol>	1962-65 1956-59 1962-65 1957-60 1966-69
<ul><li>4. Luke Harangody</li><li>5. Chris Thomas</li><li>6. Tom Hawkins</li><li>7. David Rivers</li><li>8. Troy Murphy</li></ul>	2006-09 2001-05 1956-59 1984-88 1998-01	<b>728</b> 713 710 704 680	<ol> <li>Walter Sahm</li> <li>Tom Hawkins</li> <li>Ron Reed</li> <li>Michael Graney</li> <li>Robert Whitmore</li> <li>John Shumate</li> </ol>	1962-65 1956-59 1962-65 1957-60 1966-69 1972-74
<ul><li>4. Luke Harangody</li><li>5. Chris Thomas</li><li>6. Tom Hawkins</li><li>7. David Rivers</li><li>8. Troy Murphy</li><li>9. Bob Arnzen</li><li>10. Kelly Tripucka</li></ul>	2006-09 2001-05 1956-59 1984-88 1998-01 1966-69 1977-81	<b>728</b> 713 710 704 680 666	<ol> <li>Walter Sahm</li> <li>Tom Hawkins</li> <li>Ron Reed</li> <li>Michael Graney</li> <li>Robert Whitmore</li> <li>John Shumate</li> <li>Bob Arnzen</li> </ol>	1962-65 1956-59 1962-65 1957-60 1966-69 1972-74 1966-69
<ul><li>4. Luke Harangody</li><li>5. Chris Thomas</li><li>6. Tom Hawkins</li><li>7. David Rivers</li><li>8. Troy Murphy</li><li>9. Bob Arnzen</li><li>10. Kelly Tripucka</li></ul>	2006-09 2001-05 1956-59 1984-88 1998-01 1966-69 1977-81	728 713 710 704 680 666 629	1. Walter Sahm 2. Tom Hawkins 3. Ron Reed 4. Michael Graney 5. Robert Whitmore 6. John Shumate 7. Bob Arnzen 8. LaPhonso Ellis	1962-65 1956-59 1962-65 1957-60 1966-69 1972-74 1966-69 1988-92
<ul> <li>4. Luke Harangody</li> <li>5. Chris Thomas</li> <li>6. Tom Hawkins</li> <li>7. David Rivers</li> <li>8. Troy Murphy</li> <li>9. Bob Arnzen</li> <li>10. Kelly Tripucka</li> <li>FIELD GOALS ATTEMI</li> <li>1. Austin Carr</li> </ul>	2006-09 2001-05 1956-59 1984-88 1998-01 1966-69 1977-81 PTED	728 713 710 704 680 666 629	1. Walter Sahm 2. Tom Hawkins 3. Ron Reed 4. Michael Graney 5. Robert Whitmore 6. John Shumate 7. Bob Arnzen 8. LaPhonso Ellis 9. Collis Jones	1962-65 1956-59 1962-65 1957-60 1966-69 1972-74 1966-69 1988-92 1968-71
<ul> <li>4. Luke Harangody</li> <li>5. Chris Thomas</li> <li>6. Tom Hawkins</li> <li>7. David Rivers</li> <li>8. Troy Murphy</li> <li>9. Bob Arnzen</li> <li>10. Kelly Tripucka</li> <li>FIELD GOALS ATTEMI</li> <li>1. Austin Carr</li> <li>2. Chris Thomas</li> </ul>	2006-09 2001-05 1956-59 1984-88 1998-01 1966-69 1977-81 PTED 1968-71 2001-05	728 713 710 704 680 666 629	1. Walter Sahm 2. Tom Hawkins 3. Ron Reed 4. Michael Graney 5. Robert Whitmore 6. John Shumate 7. Bob Arnzen 8. LaPhonso Ellis 9. Collis Jones 10. Ryan Humphrey	1962-65 1956-59 1962-65 1957-60 1966-69 1972-74 1966-69 1988-92 1968-71 2000-02
4. Luke Harangody 5. Chris Thomas 6. Tom Hawkins 7. David Rivers 8. Troy Murphy 9. Bob Arnzen 10. Kelly Tripucka  FIELD GOALS ATTEMI 1. Austin Carr 2. Chris Thomas 3. Tom Hawkins	2006-09 2001-05 1956-59 1984-88 1998-01 1966-69 1977-81 PTED 1968-71 2001-05 1956-59	728 713 710 704 680 666 629 1,925 1,863 1,636	1. Walter Sahm 2. Tom Hawkins 3. Ron Reed 4. Michael Graney 5. Robert Whitmore 6. John Shumate 7. Bob Arnzen 8. LaPhonso Ellis 9. Collis Jones 10. Ryan Humphrey 11. Troy Murphy	1962-65 1956-59 1962-65 1957-60 1966-69 1972-74 1966-69 1988-92 1968-71 2000-02 1998-01
4. Luke Harangody 5. Chris Thomas 6. Tom Hawkins 7. David Rivers 8. Troy Murphy 9. Bob Arnzen 10. Kelly Tripucka  FIELD GOALS ATTEMI 1. Austin Carr 2. Chris Thomas 3. Tom Hawkins 4. David Rivers	2006-09 2001-05 1956-59 1984-88 1998-01 1966-69 1977-81 PTED 1968-71 2001-05 1956-59 1984-88	728 713 710 704 680 666 629 1,925 1,863 1,636 1,593	1. Walter Sahm 2. Tom Hawkins 3. Ron Reed 4. Michael Graney 5. Robert Whitmore 6. John Shumate 7. Bob Arnzen 8. LaPhonso Ellis 9. Collis Jones 10. Ryan Humphrey 11. Troy Murphy Adrian Dantley	1962-65 1956-59 1962-65 1957-60 1966-69 1972-74 1966-69 1988-92 1968-71 2000-02 1998-01 1973-76
4. Luke Harangody 5. Chris Thomas 6. Tom Hawkins 7. David Rivers 8. Troy Murphy 9. Bob Arnzen 10. Kelly Tripucka  FIELD GOALS ATTEMI 1. Austin Carr 2. Chris Thomas 3. Tom Hawkins 4. David Rivers 5. Pat Garrity	2006-09 2001-05 1956-59 1984-88 1998-01 1966-69 1977-81 PTED 1968-71 2001-05 1956-59 1984-88 1994-98	728 713 710 704 680 666 629 1,925 1,863 1,636 1,593 1,534	1. Walter Sahm 2. Tom Hawkins 3. Ron Reed 4. Michael Graney 5. Robert Whitmore 6. John Shumate 7. Bob Arnzen 8. LaPhonso Ellis 9. Collis Jones 10. Ryan Humphrey 11. Troy Murphy Adrian Dantley 13. Luke Harangody	1962-65 1956-59 1962-65 1957-60 1966-69 1972-74 1966-69 1988-92 1968-71 2000-02 1998-01 1973-76 2006-09
4. Luke Harangody 5. Chris Thomas 6. Tom Hawkins 7. David Rivers 8. Troy Murphy 9. Bob Arnzen 10. Kelly Tripucka  FIELD GOALS ATTEMI 1. Austin Carr 2. Chris Thomas 3. Tom Hawkins 4. David Rivers 5. Pat Garrity 6. Luke Harangody	2006-09 2001-05 1956-59 1984-88 1998-01 1966-69 1977-81  PTED  1968-71 2001-05 1956-59 1984-88 1994-98 2006-09	728 713 710 704 680 666 629  1,925 1,863 1,636 1,593 1,534 1,529	1. Walter Sahm 2. Tom Hawkins 3. Ron Reed 4. Michael Graney 5. Robert Whitmore 6. John Shumate 7. Bob Arnzen 8. LaPhonso Ellis 9. Collis Jones 10. Ryan Humphrey 11. Troy Murphy Adrian Dantley	1962-65 1956-59 1962-65 1957-60 1966-69 1972-74 1966-69 1988-92 1968-71 2000-02 1998-01 1973-76
4. Luke Harangody 5. Chris Thomas 6. Tom Hawkins 7. David Rivers 8. Troy Murphy 9. Bob Arnzen 10. Kelly Tripucka  FIELD GOALS ATTEMI 1. Austin Carr 2. Chris Thomas 3. Tom Hawkins 4. David Rivers 5. Pat Garrity 6. Luke Harangody 7. Adrian Dantley	2006-09 2001-05 1956-59 1984-88 1998-01 1966-69 1977-81  PTED  1968-71 2001-05 1956-59 1984-88 1994-98 2006-09 1973-76	728 713 710 704 680 666 629  1,925 1,863 1,636 1,593 1,534 1,529 1,430	1. Walter Sahm 2. Tom Hawkins 3. Ron Reed 4. Michael Graney 5. Robert Whitmore 6. John Shumate 7. Bob Arnzen 8. LaPhonso Ellis 9. Collis Jones 10. Ryan Humphrey 11. Troy Murphy Adrian Dantley 13. Luke Harangody 14. Armand Reo	1962-65 1956-59 1962-65 1957-60 1966-69 1972-74 1966-69 1988-92 1968-71 2000-02 1998-01 1973-76 2006-09
4. Luke Harangody 5. Chris Thomas 6. Tom Hawkins 7. David Rivers 8. Troy Murphy 9. Bob Arnzen 10. Kelly Tripucka  FIELD GOALS ATTEMI 1. Austin Carr 2. Chris Thomas 3. Tom Hawkins 4. David Rivers 5. Pat Garrity 6. Luke Harangody 7. Adrian Dantley 8. Matt Carroll	2006-09 2001-05 1956-59 1984-88 1998-01 1966-69 1977-81  PTED  1968-71 2001-05 1956-59 1984-88 1994-98 2006-09 1973-76 1999-03	728 713 710 704 680 666 629  1,925 1,863 1,636 1,593 1,534 1,529 1,430 1,412	1. Walter Sahm 2. Tom Hawkins 3. Ron Reed 4. Michael Graney 5. Robert Whitmore 6. John Shumate 7. Bob Arnzen 8. LaPhonso Ellis 9. Collis Jones 10. Ryan Humphrey 11. Troy Murphy Adrian Dantley 13. Luke Harangody 14. Armand Reo  BLOCKED SHOTS	1962-65 1956-59 1962-65 1957-60 1966-69 1972-74 1966-69 1988-92 1968-71 2000-02 1998-01 1973-76 <b>2006-09</b> 1959-62
4. Luke Harangody 5. Chris Thomas 6. Tom Hawkins 7. David Rivers 8. Troy Murphy 9. Bob Arnzen 10. Kelly Tripucka  FIELD GOALS ATTEMI 1. Austin Carr 2. Chris Thomas 3. Tom Hawkins 4. David Rivers 5. Pat Garrity 6. Luke Harangody 7. Adrian Dantley 8. Matt Carroll 9. Richard Rosenthal	2006-09 2001-05 1956-59 1984-88 1998-01 1966-69 1977-81  PTED  1968-71 2001-05 1956-59 1984-88 1994-98 2006-09 1973-76 1999-03 1951-54	728 713 710 704 680 666 629  1,925 1,863 1,636 1,593 1,534 1,529 1,430 1,412 1,408	1. Walter Sahm 2. Tom Hawkins 3. Ron Reed 4. Michael Graney 5. Robert Whitmore 6. John Shumate 7. Bob Arnzen 8. LaPhonso Ellis 9. Collis Jones 10. Ryan Humphrey 11. Troy Murphy Adrian Dantley 13. Luke Harangody 14. Armand Reo  BLOCKED SHOTS 1. Jordan Cornette	1962-65 1956-59 1962-65 1957-60 1966-69 1972-74 1966-69 1988-92 1968-71 2000-02 1998-01 1973-76 2006-09 1959-62
4. Luke Harangody 5. Chris Thomas 6. Tom Hawkins 7. David Rivers 8. Troy Murphy 9. Bob Arnzen 10. Kelly Tripucka  FIELD GOALS ATTEMI 1. Austin Carr 2. Chris Thomas 3. Tom Hawkins 4. David Rivers 5. Pat Garrity 6. Luke Harangody 7. Adrian Dantley 8. Matt Carroll	2006-09 2001-05 1956-59 1984-88 1998-01 1966-69 1977-81  PTED  1968-71 2001-05 1956-59 1984-88 1994-98 2006-09 1973-76 1999-03	728 713 710 704 680 666 629  1,925 1,863 1,636 1,593 1,534 1,529 1,430 1,412	1. Walter Sahm 2. Tom Hawkins 3. Ron Reed 4. Michael Graney 5. Robert Whitmore 6. John Shumate 7. Bob Arnzen 8. LaPhonso Ellis 9. Collis Jones 10. Ryan Humphrey 11. Troy Murphy Adrian Dantley 13. Luke Harangody 14. Armand Reo  BLOCKED SHOTS 1. Jordan Cornette 2. LaPhonso Ellis	1962-65 1956-59 1962-65 1957-60 1966-69 1972-74 1966-69 1988-92 1968-71 2000-02 1998-01 1973-76 <b>2006-09</b> 1959-62
4. Luke Harangody 5. Chris Thomas 6. Tom Hawkins 7. David Rivers 8. Troy Murphy 9. Bob Arnzen 10. Kelly Tripucka  FIELD GOALS ATTEMI 1. Austin Carr 2. Chris Thomas 3. Tom Hawkins 4. David Rivers 5. Pat Garrity 6. Luke Harangody 7. Adrian Dantley 8. Matt Carroll 9. Richard Rosenthal 10. Bob Arnzen	2006-09 2001-05 1956-59 1984-88 1998-01 1966-69 1977-81  PTED  1968-71 2001-05 1956-59 1984-88 1994-98 2006-09 1973-76 1999-03 1951-54 1966-69	728 713 710 704 680 666 629  1,925 1,863 1,636 1,593 1,534 1,529 1,430 1,412 1,408	1. Walter Sahm 2. Tom Hawkins 3. Ron Reed 4. Michael Graney 5. Robert Whitmore 6. John Shumate 7. Bob Arnzen 8. LaPhonso Ellis 9. Collis Jones 10. Ryan Humphrey 11. Troy Murphy Adrian Dantley 13. Luke Harangody 14. Armand Reo  BLOCKED SHOTS 1. Jordan Cornette 2. LaPhonso Ellis 3. Ryan Humphrey	1962-65 1956-59 1962-65 1957-60 1966-69 1972-74 1966-69 1988-92 1968-71 2000-02 1998-01 1973-76 <b>2006-09</b> 1959-62 2001-05 1988-92 2000-02
4. Luke Harangody 5. Chris Thomas 6. Tom Hawkins 7. David Rivers 8. Troy Murphy 9. Bob Arnzen 10. Kelly Tripucka  FIELD GOALS ATTEMI 1. Austin Carr 2. Chris Thomas 3. Tom Hawkins 4. David Rivers 5. Pat Garrity 6. Luke Harangody 7. Adrian Dantley 8. Matt Carroll 9. Richard Rosenthal 10. Bob Arnzen  FREE THROWS MADE	2006-09 2001-05 1956-59 1984-88 1998-01 1966-69 1977-81  PTED  1968-71 2001-05 1956-59 1984-88 1994-98 2006-09 1973-76 1999-03 1951-54 1966-69	728 713 710 704 680 666 629  1,925 1,863 1,636 1,593 1,534 1,529 1,430 1,412 1,408 1,374	1. Walter Sahm 2. Tom Hawkins 3. Ron Reed 4. Michael Graney 5. Robert Whitmore 6. John Shumate 7. Bob Arnzen 8. LaPhonso Ellis 9. Collis Jones 10. Ryan Humphrey 11. Troy Murphy Adrian Dantley 13. Luke Harangody 14. Armand Reo  BLOCKED SHOTS 1. Jordan Cornette 2. LaPhonso Ellis 3. Ryan Humphrey 4. Torin Francis	1962-65 1956-59 1962-65 1957-60 1966-69 1972-74 1966-69 1988-92 1968-71 2000-02 1998-01 1973-76 <b>2006-09</b> 1959-62 2001-05 1988-92 2000-02 2002-06
4. Luke Harangody 5. Chris Thomas 6. Tom Hawkins 7. David Rivers 8. Troy Murphy 9. Bob Arnzen 10. Kelly Tripucka  FIELD GOALS ATTEMI 1. Austin Carr 2. Chris Thomas 3. Tom Hawkins 4. David Rivers 5. Pat Garrity 6. Luke Harangody 7. Adrian Dantley 8. Matt Carroll 9. Richard Rosenthal 10. Bob Arnzen  FREE THROWS MADE 1. Adrian Dantley	2006-09 2001-05 1956-59 1984-88 1998-01 1966-69 1977-81  PTED  1968-71 2001-05 1956-59 1984-88 1994-98 2006-09 1973-76 1999-03 1951-54 1966-69	728 713 710 704 680 666 629  1,925 1,863 1,636 1,593 1,534 1,529 1,430 1,412 1,408 1,374	1. Walter Sahm 2. Tom Hawkins 3. Ron Reed 4. Michael Graney 5. Robert Whitmore 6. John Shumate 7. Bob Arnzen 8. LaPhonso Ellis 9. Collis Jones 10. Ryan Humphrey 11. Troy Murphy Adrian Dantley 13. Luke Harangody 14. Armand Reo  BLOCKED SHOTS 1. Jordan Cornette 2. LaPhonso Ellis 3. Ryan Humphrey 4. Torin Francis 5. Troy Murphy	1962-65 1956-59 1962-65 1957-60 1966-69 1972-74 1966-69 1988-92 1968-71 2000-02 1998-01 1973-76 <b>2006-09</b> 1959-62 2001-05 1988-92 2000-02 2002-06 1998-91
4. Luke Harangody 5. Chris Thomas 6. Tom Hawkins 7. David Rivers 8. Troy Murphy 9. Bob Arnzen 10. Kelly Tripucka  FIELD GOALS ATTEMI 1. Austin Carr 2. Chris Thomas 3. Tom Hawkins 4. David Rivers 5. Pat Garrity 6. Luke Harangody 7. Adrian Dantley 8. Matt Carroll 9. Richard Rosenthal 10. Bob Arnzen  FREE THROWS MADE 1. Adrian Dantley 2. Troy Murphy	2006-09 2001-05 1956-59 1984-88 1998-01 1966-69 1977-81  PTED  1968-71 2001-05 1956-59 1984-88 1994-98 2006-09 1973-76 1999-03 1951-54 1966-69	728 713 710 704 680 666 629  1,925 1,863 1,636 1,593 1,534 1,529 1,430 1,412 1,408 1,374  615 587	1. Walter Sahm 2. Tom Hawkins 3. Ron Reed 4. Michael Graney 5. Robert Whitmore 6. John Shumate 7. Bob Arnzen 8. LaPhonso Ellis 9. Collis Jones 10. Ryan Humphrey 11. Troy Murphy Adrian Dantley 13. Luke Harangody 14. Armand Reo  BLOCKED SHOTS 1. Jordan Cornette 2. LaPhonso Ellis 3. Ryan Humphrey 4. Torin Francis 5. Troy Murphy 6. Rob Kurz	1962-65 1956-59 1962-65 1957-60 1966-69 1972-74 1966-69 1988-92 1968-71 2000-02 1998-01 1973-76 <b>2006-09</b> 1959-62 2001-05 1988-92 2000-02 2002-06 1998-91 2004-08
4. Luke Harangody 5. Chris Thomas 6. Tom Hawkins 7. David Rivers 8. Troy Murphy 9. Bob Arnzen 10. Kelly Tripucka  FIELD GOALS ATTEMI 1. Austin Carr 2. Chris Thomas 3. Tom Hawkins 4. David Rivers 5. Pat Garrity 6. Luke Harangody 7. Adrian Dantley 8. Matt Carroll 9. Richard Rosenthal 10. Bob Arnzen  FREE THROWS MADE 1. Adrian Dantley 2. Troy Murphy 3. David Rivers	2006-09 2001-05 1956-59 1984-88 1998-01 1966-69 1977-81  PTED  1968-71 2001-05 1956-59 1984-88 1994-98 2006-09 1973-76 1999-03 1951-54 1966-69  1973-76 1998-01 1984-88	728 713 710 704 680 666 629  1,925 1,863 1,636 1,593 1,534 1,529 1,430 1,412 1,408 1,374  615 587 583	1. Walter Sahm 2. Tom Hawkins 3. Ron Reed 4. Michael Graney 5. Robert Whitmore 6. John Shumate 7. Bob Arnzen 8. LaPhonso Ellis 9. Collis Jones 10. Ryan Humphrey 11. Troy Murphy Adrian Dantley 13. Luke Harangody 14. Armand Reo  BLOCKED SHOTS 1. Jordan Cornette 2. LaPhonso Ellis 3. Ryan Humphrey 4. Torin Francis 5. Troy Murphy 6. Rob Kurz 7. Matt Gotsch	1962-65 1956-59 1962-65 1957-60 1966-69 1972-74 1966-69 1988-92 1968-71 2000-02 1998-01 1973-76 <b>2006-09</b> 1959-62 2001-05 1988-92 2000-02 2002-06 1998-91 2004-08 1993-97
4. Luke Harangody 5. Chris Thomas 6. Tom Hawkins 7. David Rivers 8. Troy Murphy 9. Bob Arnzen 10. Kelly Tripucka  FIELD GOALS ATTEMI 1. Austin Carr 2. Chris Thomas 3. Tom Hawkins 4. David Rivers 5. Pat Garrity 6. Luke Harangody 7. Adrian Dantley 8. Matt Carroll 9. Richard Rosenthal 10. Bob Arnzen  FREE THROWS MADE 1. Adrian Dantley 2. Troy Murphy 3. David Rivers 4. Austin Carr	2006-09 2001-05 1956-59 1984-88 1998-01 1966-69 1977-81  PTED  1968-71 2001-05 1956-59 1984-88 1994-98 2006-09 1973-76 1999-03 1951-54 1966-69  1973-76 1998-01 1984-88 1968-71	728 713 710 704 680 666 629  1,925 1,863 1,636 1,593 1,534 1,529 1,430 1,412 1,408 1,374  615 587 583 526	1. Walter Sahm 2. Tom Hawkins 3. Ron Reed 4. Michael Graney 5. Robert Whitmore 6. John Shumate 7. Bob Arnzen 8. LaPhonso Ellis 9. Collis Jones 10. Ryan Humphrey 11. Troy Murphy Adrian Dantley 13. Luke Harangody 14. Armand Reo  BLOCKED SHOTS 1. Jordan Cornette 2. LaPhonso Ellis 3. Ryan Humphrey 4. Torin Francis 5. Troy Murphy 6. Rob Kurz 7. Matt Gotsch 8. Phil Hickey	1962-65 1956-59 1962-65 1957-60 1966-69 1972-74 1966-69 1988-92 1968-71 2000-02 1998-01 1973-76 <b>2006-09</b> 1959-62 2001-05 1988-92 2000-02 2002-06 1998-91 2004-08 1993-97 1995-99
4. Luke Harangody 5. Chris Thomas 6. Tom Hawkins 7. David Rivers 8. Troy Murphy 9. Bob Arnzen 10. Kelly Tripucka  FIELD GOALS ATTEMI 1. Austin Carr 2. Chris Thomas 3. Tom Hawkins 4. David Rivers 5. Pat Garrity 6. Luke Harangody 7. Adrian Dantley 8. Matt Carroll 9. Richard Rosenthal 10. Bob Arnzen  FREE THROWS MADE 1. Adrian Dantley 2. Troy Murphy 3. David Rivers 4. Austin Carr 5. Pat Garrity	2006-09 2001-05 1956-59 1984-88 1998-01 1966-69 1977-81  PTED  1968-71 2001-05 1956-59 1984-88 1994-98 2006-09 1973-76 1999-03 1951-54 1966-69  1973-76 1998-01 1984-88 1968-71 1994-98	728 713 710 704 680 666 629  1,925 1,863 1,636 1,593 1,534 1,529 1,430 1,412 1,408 1,374  615 587 583 526 489	1. Walter Sahm 2. Tom Hawkins 3. Ron Reed 4. Michael Graney 5. Robert Whitmore 6. John Shumate 7. Bob Arnzen 8. LaPhonso Ellis 9. Collis Jones 10. Ryan Humphrey 11. Troy Murphy Adrian Dantley 13. Luke Harangody 14. Armand Reo  BLOCKED SHOTS 1. Jordan Cornette 2. LaPhonso Ellis 3. Ryan Humphrey 4. Torin Francis 5. Troy Murphy 6. Rob Kurz 7. Matt Gotsch 8. Phil Hickey 9. Luke Harangody	1962-65 1956-59 1962-65 1957-60 1966-69 1972-74 1966-69 1988-92 1968-71 2000-02 1998-01 1973-76 <b>2006-09</b> 1959-62 2001-05 1988-92 2000-02 2002-06 1998-91 2004-08 1993-97 1995-99 <b>2006-09</b>
4. Luke Harangody 5. Chris Thomas 6. Tom Hawkins 7. David Rivers 8. Troy Murphy 9. Bob Arnzen 10. Kelly Tripucka  FIELD GOALS ATTEMI 1. Austin Carr 2. Chris Thomas 3. Tom Hawkins 4. David Rivers 5. Pat Garrity 6. Luke Harangody 7. Adrian Dantley 8. Matt Carroll 9. Richard Rosenthal 10. Bob Arnzen  FREE THROWS MADE 1. Adrian Dantley 2. Troy Murphy 3. David Rivers 4. Austin Carr 5. Pat Garrity 6. Chris Thomas	2006-09 2001-05 1956-59 1984-88 1998-01 1966-69 1977-81  PTED  1968-71 2001-05 1956-59 1984-88 1994-98 2006-09 1973-76 1999-03 1951-54 1966-69  1973-76 1998-01 1984-88 1994-98 2001-05	728 713 710 704 680 666 629  1,925 1,863 1,636 1,593 1,534 1,529 1,430 1,412 1,408 1,374  615 587 583 526 489 467	1. Walter Sahm 2. Tom Hawkins 3. Ron Reed 4. Michael Graney 5. Robert Whitmore 6. John Shumate 7. Bob Arnzen 8. LaPhonso Ellis 9. Collis Jones 10. Ryan Humphrey 11. Troy Murphy Adrian Dantley 13. Luke Harangody 14. Armand Reo  BLOCKED SHOTS 1. Jordan Cornette 2. LaPhonso Ellis 3. Ryan Humphrey 4. Torin Francis 5. Troy Murphy 6. Rob Kurz 7. Matt Gotsch 8. Phil Hickey	1962-65 1956-59 1962-65 1957-60 1966-69 1972-74 1966-69 1988-92 1968-71 2000-02 1998-01 1973-76 <b>2006-09</b> 1959-62 2001-05 1988-92 2000-02 2002-06 1998-91 2004-08 1993-97 1995-99
4. Luke Harangody 5. Chris Thomas 6. Tom Hawkins 7. David Rivers 8. Troy Murphy 9. Bob Arnzen 10. Kelly Tripucka  FIELD GOALS ATTEMI 1. Austin Carr 2. Chris Thomas 3. Tom Hawkins 4. David Rivers 5. Pat Garrity 6. Luke Harangody 7. Adrian Dantley 8. Matt Carroll 9. Richard Rosenthal 10. Bob Arnzen  FREE THROWS MADE 1. Adrian Dantley 2. Troy Murphy 3. David Rivers 4. Austin Carr 5. Pat Garrity	2006-09 2001-05 1956-59 1984-88 1998-01 1966-69 1977-81  PTED  1968-71 2001-05 1956-59 1984-88 1994-98 2006-09 1973-76 1999-03 1951-54 1966-69  1973-76 1998-01 1984-88 1968-71 1994-98 2001-05 1977-81	728 713 710 704 680 666 629  1,925 1,863 1,636 1,593 1,534 1,529 1,430 1,412 1,408 1,374  615 587 583 526 489	1. Walter Sahm 2. Tom Hawkins 3. Ron Reed 4. Michael Graney 5. Robert Whitmore 6. John Shumate 7. Bob Arnzen 8. LaPhonso Ellis 9. Collis Jones 10. Ryan Humphrey 11. Troy Murphy Adrian Dantley 13. Luke Harangody 14. Armand Reo  BLOCKED SHOTS 1. Jordan Cornette 2. LaPhonso Ellis 3. Ryan Humphrey 4. Torin Francis 5. Troy Murphy 6. Rob Kurz 7. Matt Gotsch 8. Phil Hickey 9. Luke Harangody	1962-65 1956-59 1962-65 1957-60 1966-69 1972-74 1966-69 1988-92 1968-71 2000-02 1998-01 1973-76 <b>2006-09</b> 1959-62 2001-05 1988-92 2000-02 2002-06 1998-91 2004-08 1993-97 1995-99 <b>2006-09</b>



1,318 1,146 1,075 1,043 

16.9 16.7 14.3 13.3 12.4 11.6 11.5 11.1 10.4 10.0 9.8 9.8 **9.6** 9.3



1. Ryan Humphrey	2000-02	2.8
2. LaPhonso Ellis	1988-92	2.1
3. Jordan Cornette	2001-04	1.6
4. Torin Francis	2002-05	1.4
5. Troy Murphy	1998-01	1.3
6. Rob Kurz	2004-08	1.1
7. Matt Gotsch	1993-97	1.0
8. Luke Harangody	2006-08	0.8
Phil Hickey	1995-99	0.8
10. Tracy Jackson	1977-81	0.7

## Double-Doubles (Career)

Player	Games	Seasons
1. LaPhonso Ellis	56	1988-92
2. Robert Whitmore	53	1966-69
3. Bob Arnzen	52	1966-69
4. Luke Harangody	51	2006-present
5. Troy Murphy	45	1998-2001
Collis Jones	45	1968-71

### Double-Doubles (Season)

Player	Games	Season
1. Luke Harangody	25	2008-09
2. Robert Whitmore	24	1967-68
3. LaPhonso Ellis	23	1991-92
Collis Jones	23	1970-71
5. Ryan Humphrey	22	2001-02
6. Troy Murphy	20	1999-00
7. Luke Harangody	19	2007-08
Bob Arnzen	19	1966-67
Collis Jones	19	1969-70
10. Robert Whitmore	18	1966-67

### 20+ Point Performances (Career)

Player	Games	Seasons
1. Austin Carr	70	1968-71
2. Adrian Dantley	63	1973-76
3. Troy Murphy	53	1998-2001
4. Luke Harangody	49	2006-present
5. Pat Garrity	48	1994-98
6. David Rivers	47	1984-88
Bob Arnzen	47	1966-69
8. Chris Thomas	46	2001-05
9. John Shumate	40	1972-74
10. Robert Whitmore	35	1966-69

### 20+ Point Performances (Season)

Player	Games	Season
1. Austin Carr	29	1969-70
Austin Carr	29	1970-71
3. Adrian Dantley	25	1974-75
Adrian Dantley	25	1975-76
Luke Harangody	25	2008-09
6. Troy Murphy	24	1999-00
7. John Shumate	22	1973-74
Collis Jones	22	1970-71
9. David Rivers	18	1987-88
Pat Garrity	18	1996-97
Pat Garrity	18	1997-98
Luke Harangody	18	2007-08

### **30+ Point Performances (Career)**

301 I dilit i ci idiliances (	cui cci /	
Player	Games	Seasons
1. Austin Carr	48	1968-71
2. Adrian Dantley	33	1973-76
3. Troy Murphy	17	1998-01
4. Bob Arnzen	12	1966-69
5. Luke Harangody	10	2006-present
6. Monty Williams	7	1989-90, 1992-94
Pat Garrity	7	1994-98
8. Collis Jones	6	1968-71
Bob Whitmore	6	1966-68
10. David Rivers	5	1984-88
Chris Thomas	5	2001-05
John Shumate	5	1972-74
Kyle McAlarney	5	2005-2009

### 30+ Point Performances (Season)

Player	Games	Seasons
1. Austin Carr	23	1969-70
Austin Carr	23	1970-71
3. Adrian Dantley	19	1974-75
4. Adrian Dantley	13	1975-76
5. Troy Murphy	8	1999-00
6. Bob Arnzen	7	1966-67
7. Troy Murphy	6	2000-01
Luke Harangody	6	2008-09
9. David Rivers	5	1987-88
Bob Whitmore	5	1967-68



# **Head Coach Mike Brey**


2007 & 2008 BIG EAST Coach of the Year Third Longest Tenured Coach in BIG EAST Record at Notre Dame: 191-101 (.654)

Overall Record: 290-153 (.655)

22-year veteran of the college ranks...
 University of Notre Dame (head coach)
 2000-10 (10th season)
 University of Delaware (head coach)
 1995-2000 (five seasons)
 Duke University (assistant coach)
 1987-95 (eight seasons)

	Overall	<b>BIG EAST</b> (regular season)
2000-01	20-10	11-5 (1st place-West Division)
2001-02	22-11	10-6 (2ndplace-West Division)
2002-03	24-10	10-6 (t3rdplace-West Division)
2003-04	19-13	9-7 (7th place)
2004-05	17-12	9-7 (6th place)
2005-06	16-14	6-10 (t11th place)
2006-07	24-8	11-5 (4th place)
2007-08	25-8	14-4 (t2nd place)
2008-09	21-15	8-10 (t9th place)
2009-10	4-0	
	191-101 (.654)	88-60 (.595)

- Has guided seven of his 14 teams to NCAA tournament play; 10 of those teams have advanced to the postseason (five NIT appearances)
- Has mentored two BIG EAST Player of the Year honorees — Troy Murphy (2001) and Luke Harangody (2008)
   — and nine first-team all-BIG EAST honorees
- Spent eight years as an assistant coach under Mike Krzyzewski at Duke and during that time the Blue Devils advanced to the Final Four six times and won national championships in both 1991 and '92
- Played at DeMatha High School under legendary coach Morgan Wootten and graduated from there in 1977. Also served as an assistant coach for Wootten from 1982-87
- Received DeMatha High School's Distinguished Alumnus Award in October 2003
- Awarded an honorary monogram by the Notre Dame Monogram Club in December of 2006 and inducted in University of Delaware Athletic Hall of Fame in November of 2007
- Recipient of 2003 Coaches vs. Cancer Champion Award in recognition of his fund-raising efforts for the Coaches vs. Cancer Program and a member of the CVC National Council
- Along with wife Tish received the Distinguished Service Award and the 2007 March of Dimes Franklin D. Roosvelt Award. The couple has raised nearly \$2 million for the South Bend/Michiana area



### Mike Brey vs. Ranked Opponents:

**Overall: 26-58** 

at Notre Dame: 26-51

(2008-09: 3-9; 2007-08: 2-6; 2006-07: 4-2; 2005-06: 1-7; 2004-05: 2-5; 2003-04: 2-8; 2002-03: 5-6; 2001-02: 3-6;

2000-01: 4-3) at Delaware: 0-6

### Mike Brey in Overtime Games at Notre Dame:

### Overall: 4-6

116-111 (4 OT)
101-96
93-92 (2OT)
97-100 (2OT)
82-85 (2OT)
86-89
74-75
84-87 (2OT)
81-74
73-87

# Irish Record Under Brey In Games Decided By ....

Irish Record Under Brey In Gar	mes Decided
1 point	10-8
2 points	5-7
3 points	12-15
4 points	3-6
5 points	4-7
6 points	10-5
7 points	15-7
8 points	4-10
9 points	6-4
10 points	10-6
11-15 points	37-17
16-20 points	23-7
21-30 points	21-2
31-40 points	21-0
41-50 points	10-0
50+points	0-0
Total	191-101



### BIG EAST Coaching Percentage Regular Season and BIG EAST Tournament

11084141 2040011 4114 210 2101	04			
	W-L	Pct. Y	rs. Tou	r.
<ol> <li>Jamie Dixon, Pittsburgh</li> </ol>	81-35	.698	6 11-5	.688
2. John Thompson, Georgetown	231-123	.653 2	20 33-13	.717
3. Jim Calhoun, Connecticut	282-151	.651	23 28-17	.622
4. Buzz Williams, Marquette	13-7	.650	1 1-1	.500
5. Jim Boeheim, Syracuse	356-200	.640	30 45-25	.643
6. John Thompson III, Georgetown	61-35	.635	5 8-4	.667
7. Lou Carnesecca, St. John's	139-80	.635	13 12-11	.522
8. Mike Jarvis, St. John's	57-36	.613	5 7-4	.636
9. Rick Pitino, Providence/Louisville	e 70-40	.636	6 5-5	.500
10. Tom Crean, Marquette	34-22	.607	3 3-3	.500
11. Ben Howland, Pittsburgh	43-29	.597	4 8-3	.727
12. Bob Huggins, West Virginia	25-17	.595	2 4-2	.667
13. Jay Wright, Villanova	85-63	.574	8 8-8	.500
14. Rollie Massimino, Villanova	123-92	.572	1213-12.	.520
15. Mike Brey, Notre Dame	92-69	.571	9 4-9	.308

### BIG EAST Coaching Wins Regular Season and BIG EAST Tournament

	W-L	Pct.	Yrs	. Toui	1.
1. Jim Boeheim, Syracuse	356-200	.640	30	45-25	.643
2. Jim Calhoun, Connecticut	282-151	.651	23	28-17	.622
3. John Thompson, Georgetown	231-123	.653	20	33-13	.717
4. Lou Carnesecca, St. John's	139-80	.635	13	12-11	.522
<ol><li>Rollie Massimino, Villanova</li></ol>	123-92	.572	12	13-12	.520
6. Steve Lappas, Villanova	97-79	.551	9	10-8	.556
7. Mike Brey, Notre Dame	92-69	.571	9	4-9	.308
8. P.J. Carlesimo, Seton Hall	90-130	.409	9	13-10	.565
9. Jay Wright, Villanova	85-63	.574	8	8-8	.500
10. Jamie Dixon, Pittsburgh	81-35	.698	6	11-5	.688





# 41 • TIM ANDREE

6-8 • 214 • FORWARD • SR.





### As a Senior (2009-10)

- Played two minutes in season opener against North Florida
- Saw two minutes of action against Liberty

### 2009-10 Game-By-Game Statistics

3FG FT O-D-R PF Pts. A TO B S Min. Opponent FG North Florida 0-0 0-0 0-0 0-0-0 0 0 0 1 0 0 2 Saint Francis DNP Long Beach State DNP

Liberty

0-1 0-0 0-0 0-0-0 0 0 0 0 0 0 2

Kennesaw State Northwestern Idaho State UCF

IUPUI Loyola Marymount

UČLA Bucknell Providence

Connecticut

West Virginia Cincinnati

Syracuse DePaul

Villanova

Rutgers

Cincinnati

USF

Seton Hall

St. John's Louisville

Pittsburgh

Georgetown

Connecticut

Marquette

Career Stats vs. The BIG EAST												
Opponent	GP-GS	Min.	FG-A	3PT-A	FT-A	Reb.	Α	PF	В	S	Pts.	
Cincinnati	0-0	0	0-0	0-0	0-0	0/0.0	0	0	0	0	0	
Connecticut	2-0	2	0-0	0-0	0-0	0/0.0	0	0	0	0	0	
DePaul	0-0	0	0-0	0-0	0-0	0/0.0	0	0	0	0	0	
Georgetown	0-0	0	0-0	0-0	0-0	0/0.0	0	0	0	0	0	
Louisville	1-0	1	0-0	0-0	0-0	0/0.0	0	0	0	0	0	
Marquette	0-0	0	0-0	0-0	0-0	0/0.0	0	0	0	0	0	
Pittsburgh	0-0	0	0-0	0-0	0-0	0/0.0	0	0	0	0	0	
Providence	1-0	0	0-0	0-0	0-0	0/0.0	0	0	0	0	0	
Rutgers	0-0	0	0-0	0-0	0-0	0/0.0	0	0	0	0	0	
St. John's	1-0	1	0-0	0-0	0-0	0/0.0	0	0	0	0	0	
Seton Hall	0-0	0	0-0	0-0	0-0	0/0.0	0	0	0	0	0	
USF	0-0	0	0-0	0-0	0-0	0/0.0	0	0	0	0	0	
Syracuse	0-0	0	0-0	0-0	0-0	0/0.0	0	0	0	0	0	
Villanova	0-0	0	0-0	0-0	0-0	0/0.0	0	0	0	0	0	
West Virginia	a 0-0	0	0-0	0-0	0-0	0/0.0	0	0	0	0	0	

## **Career Highs**

### **Career Statistics**

	IOIAL	23-0	43	0-10	.000	U-U	.000	Z-4	.500	0/0.3	•	1	1	0-0	14/0.6
	TOTAL	23-0	43	6-10	.600	0.0	.000	2.4	FOO	8/0.3	1	1	1	6-0	14/0.6
	2009-10	2-0	4	0-1	.000	0-0	.000	0-0	.000	0/0.0	0	0	0	0-0	0/0.0
	2008-09	11-0	17	3-5	.600	0-0	.000	0-0	.000	3/0.3	0	1	0	3-0	6/0.5
	2007-08	5-0	13	2-2	1.000	0-0	.000	2-2	1.000	4/0.8	1	0	1	2-0	6/1.2
1	2006-07	5-0	9	1-2	.500	0-0	.000	0-2	.000	1/0.2	0	0	0	1-0	2/0.4
.	Season	GP-GS	MP	FG-FGA	PCT.	3PT-A	PCT.	FT-FTA	PCT.	REB./AVG.	Α	S	В	PF-D	PTS/AVG

TOTAL	6-0	5	0-0	000	0-0	000	0-0	000	0/0.0	0	U	0	0-0	0/0.0
2009-10														
2008-09	5-0	4	0-0	.000	0-0	.000	0-0	.000	0/0.0	0	0	0	0-0	0/0.0
2007-08	1-0	1	0-0	.000	0-0	.000	0-0	.000	0/0.0	0	0	0	0-0	0/0.0
2006-07	0-0	0	0-0	.000	0-0	.000	0-0	.000	0/0.0	0	0	0	0-0	0/0.0
Season	GP-GS	MP	FG-FGA	PCT.	3PT-A	PCT.	FT-FTA	PCT.	REB./AVG.	Α	S	В	PF-D	PTS/AVG.
					Carcer	טוט		tatisti	C3					



# 23 • BEN HANSBROUGH

6-3 • 206 • GUARD • SR. POPLAR BLUFF, Mo. (POPLAR BLUFF)



### As a Senior (2009-10)

- Scored 19 points in Irish debut vs. North Florida and tied a Purcell Pavilion record by going 5-5 from three-point range
- Tallied 18 points and seven assists against Saint Francis
- Scored 11 points on 5-6 shooting against Long Beach State
- Totaled six points, two rebounds and two assists against Liberty

### 2009-10 Game-By-Game Statistics

Opponent	FG	3FG	FT	O-D-R	PF	Pts.	Α	TO	В	S	Min.
North Flori	da* 5-6	5-5	4-4	0-2-2	0	19	4	2	0	1	31
Saint Franc	is* 5-10	4-6	4-8	2-2-4	1	18	7	1	0	0	36
Long Beach	State*5-6	1-2	0-0	0-3-3	2	11	7	1	0	2	22
Liberty*	1-4	1-3	3-3	0-2-2	3	6	2	2	0	1	21

Kennesaw State Northwestern

Idaho State

**UCF** 

IUPUI

Loyola Marymount

UCLA

Bucknell

Providence

Connecticut

USF

West Virginia Cincinnati

Syracuse

DePaul

Villanova

Rutgers

Cincinnati

USF

Seton Hall

St. John's

Louisville

Pittsburgh Georgetown

Connecticut

Marquette

<sup>\*</sup> indicates games started

		(	Career S	Stats vs	. The I	BIG EAST					
Opponent	GP-GS	Min.	FG-A	3PT-A	FT-A	Reb.	Α	PF	В	S	Pts.
Cincinnati	0-0	0	0-0	0-0	0-0	0/0.0	0	0	0	0	0
Connecticut	0-0	0	0-0	0-0	0-0	0/0.0	0	0	0	0	0
DePaul	0-0	0	0-0	0-0	0-0	0/0.0	0	0	0	0	0
Georgetown	0-0	0	0-0	0-0	0-0	0/0.0	0	0	0	0	0
Louisville	0-0	0	0-0	0-0	0-0	0/0.0	0	0	0	0	0
Marquette	0-0	0	0-0	0-0	0-0	0/0.0	0	0	0	0	0
Pittsburgh	0-0	0	0-0	0-0	0-0	0/0.0	0	0	0	0	0
Providence	0-0	0	0-0	0-0	0-0	0/0.0	0	0	0	0	0
Rutgers	0-0	0	0-0	0-0	0-0	0/0.0	0	0	0	0	0
St. John's	0-0	0	0-0	0-0	0-0	0/0.0	0	0	0	0	0
Seton Hall	0-0	0	0-0	0-0	0-0	0/0.0	0	0	0	0	0
USF	0-0	0	0-0	0-0	0-0	0/0.0	0	0	0	0	0
Syracuse	0-0	0	0-0	0-0	0-0	0/0.0	0	0	0	0	0
Villanova	0-0	0	0-0	0-0	0-0	0/0.0	0	0	0	0	0
West Virginia	0-0	0	0-0	0-0	0-0	0/0.0	0	0	0	0	0

### **Career Highs**

Points 23 vs. Texas A&M-Corpus Christi,
12/2/06
Field Goals6, four times
FG Att13 vs. South Alabama, 12/15/07
FG Pct
.857 vs. Texas A&M-Corpus Christi,
12/2/06
3-Pt. Field Goals5, three times
3-Pt.FG Att.
10 vs. South Alabama, 12/15/07
3-Pt. FG Pct1.000, twice
Free Throws
7 vs. Mississippi Valley St., 3/13/07
FT Att
FT Pct1.000, 23 times
Reb
Assists
8 vs. Texas A&M-Corpus Christi,12/2/06
Blocks
Steals4, twice
Minutes 44 vs. Vanderbilt, 3.5.08

### **Career Statistics**

	Season	GP-GS	MP	FG-FGA	PCT.	3PT-A	PCT.	FT-FTA	PCT.	REB./AVG.	Α	S	В	PF-D	PTS/AVG.
	2006-07	35-9	827	75-175	.429	47-114	.440	58-74	.784	98/2.8	112	35	0	60-1	255/7.3
	2007-08	30-28	1005	98-236	.415	62-173	.358	56-71	.789	115/3.5	77	31	2	68-2	314/10.5
	2008-09	Did Not	: Play (	NCAA Trar	nsfer Ru	ıles)									
,	2009-10	4-4	122	16-26	.615	11-16	.688	11-15	.733	11/2.8	20	4	0	6-0	54/13.5
)	TOTAL	69-41	1954	189-437	.432	120-308	3.390	125-160	.781	224/3.2	209	70	2	134-3	623/9.0

### **Career SEC Statistics**

Season Gr-GS	IVIE	ru-rua	rci.	JF I-A	rci.	FI-FIA	rci.	KED./AVG	. A	3	D	rr-D	ris/AvG.
2006-07 16-1	337	27-69	.391	21-50	.420	13-18	.722	31/1.9	48	11	0	20-0	88/5.5
2007-08 12-10	421	40-93	.430	27-69	.391	20-26	.769	47/3.9	29	9	0	25-1	127/10.6
TOTAL 28-11	<b>758</b>	67-162	.414	48-119	.403	33-44	.750	78/2.8	77	20	2	45-1	215/7.7

### **Career BIG EAST Statistics**

Season GP-GS MP FG-FGA PCT. 3PT-A PCT. FT-FTA PCT. REB./AVG. A S B PF-D PTS/AVG. 2008-09 Did not play (NCAA Transfer Rules) 2009-10

**TOTAL** 



# 44 • LUKE HARANGODY

6-8 • 246 • FORWARD • SR. SCHERERVILLE, IND. (ANDREAN)



#### As a Senior (2009-10)

- AP Preseason All-American
- Named to Naismith Trophy Preseason Watch List
- Candidate for Lowe's Senior CLASS Award
- Currently ranks seventh all-time in program history with 1,930 points
- Ranks fifth in Notre Dame history with 986 rebounds
- Played in 100th career game vs. North Florida
- Has made 87 consecutive starts
- Registered 47th career 20+-point performance against Saint Francis with 27 points
- Notched 51st career double-double with 29 points and 12 rebounds against Long Beach State
- Earned 10th career 30+-point performance with 32 points against Liberty

#### Career Stats vs. The BIG EAST Opponent GP-GS Min. FG-A 3PT-A FT-A A PF B S 64/21.3 29/9.7 10 9 1 2 Cincinnati 3-3 96 21-43 1-1 21-27 Connecticut 4-4 135 35-88 2-6 12-15 46/11.5 5 13 4 0 DePaul 134 38-80 0-1 21-27 55/11.0 10 7 97/19.4 24/6.0 6 18 18-44 0-0 24-27 60/15.0 Georgetown 4-3 96 1 4 Louisville 4-3 133 50-88 3-5 12-17 48/12.0 8 13 5 4 Marquette 5-5 159 38-83 1-3 34-42 60/12.0 7 17 6 3 111/22.2 Pittsburgh 2-2 70 19-44 0-212-14 23/11.5 5 3 2 3 50/25.0 Providence 3-3 70 19-36 0-0 17-20 24/8.0 4 12 1 $41/10.3 \ 5 \ 13 \ 3 \ 5$ Rutgers 4-4 116 19-71 0-0 9-14 47/11.8 St. lohn's 4-4 34-60 2-4 10-16 35/8.8 5 12 2 4 80/20.0 110 Seton Hall 3-3 23-49 0-0 18-24 34/8.5 7 4 3 4 42/10.5 6 12 4 0 USF 4-4 20-41 13-15 112 1-1 54/13.5 Syracuse 4-4 133 30-74 1-3 19-23 54/13.5 6 11 3 1 80/20.0 Villanova 4-4 122 22-44 0-0 16-24 28/7.0 4 10 4 2 60/15.0 West Virginia 4-3 126 36-65 1-5 20-27 42/10.5 5 3 3 2 93/23.3

### 2009-10 Game-By-Game Statistics

Opponent	FG	3FG	FT	O-D-R	PF	Pts.	Α	TO	В	S	Min.
North Florida*	5-13	0-3	9-9	1-6-7	0	19	4	0	2	0	26
Saint Francis*	8-17	3-6	8-11	3-6-9	3	27	2	4	2	0	36
Long Beach State	*13-23	0-2	3-3	1-11-12	0	29	2	5	0	0	37
Liberty*	10-14	2-2	10-10	0 3-6-9	2	32	1	0	0	2	28
Kennesaw State											

Northwestern

Idaho State

**UCF** 

IUPUI

Loyola Marymount

**UCLA** 

Bucknell

Providence

Connecticut

USF

West Virginia

Cincinnati Syracuse

DePaul Villanova

Rutgers

Cincinnati

USF

Seton Hall

St. John's Louisville

Pittsburgh

Georgetown

Connecticut

Marquette

\* indicates games started

### **Career Highs**

# **Career Statistics**

Season	GP-GS	MP	FG-FGA	PCT.	3PT-A	PCT.	FT-FTA	PCT.	REB./AVG.	Α	S B	PF-D	PTS/AVG.
2006-07	32-16	658	133-290	.459	0-1	.000	93-114	.816	197/6.2	38	28 15	83-3	359/11.2
2007-08	33-33	958	259-518	.500	3-9	.333	39-52	.750	351/10.6	55	26 29	85-2	672/20.4
2008-09	34-34	1164	300-653	.459	14-38	.368	178-229	777.	401/11.8	70	31 31	77-2	792/23.3
2009-10	4-4	127	36-67	.537	5-13	.385	30-33	.909	37/9.3	9	2 4	5-0	107/26.8
TOTAL	103-87	2906	728-1529	.476	22-61	.361	452-574	1.787	968/9.6	172	87 79	250-7	1930/18.7

### Career BIG EAST Statistics

Season GP-GS	MP	FG-FGA	PCT.	3PT-A	PCT.	FT-FTA	PCT.	REB./AVG.	A	S B	PF-D	PTS/AVG.
2006-07 16-13	354	62-149	.416	0-0	.000	39-52	.750	106/6.6	13	13 7	45-1	163/10.2
2007-08 18-18	556	155-311	.498	3-8	.375	106-138	.768	203/11.3	31	14 20	45-1	419/23.3
2008-09 18-18	656	176-377	.467	8-21	.381	94-119	.790	231/12.8	45	12 17	53-2	454/25.2
2009-10												

TOTAL 52-49 1566 393/837 .470 11-29 .379 239-309.773 540/10.4 89 39 44 143-4 1036/19.9



# 3 • Tory Jackson

5-11 • 195 • GUARD • SR.

SAGINAW, MICH. (BUENA VISTA)

Opponent

Liberty\*

North Florida\*

Saint Francis\*

Kennesaw State

Northwestern

FG

3-4

4-8

Long Beach State\*4-11 1-4 4-6 1-3-4

1-3



2009-10 Game-By-Game Statistics

3-4 0-0 1-1-2 0

0-0 3-4-7

3-8 0-1 3-6 0-4-4 1

3FG FT O-D-R PF Pts. A TO B

1

2 13 4 3 1 3 36

9

9 1

2

0 3

37

PTS/AVG.

### As a Senior (2009-10)

- Has played in all 104 games during his career
- Stands fourth on all-time career assists list with 529
- Totaled nine points, nine assists and seven rebounds against Saint Francis
- Scored 13 points and added four assists against Long Beach State
- Recorded nine points, four rebounds, four assists and three steals against Liberty

Northwestern
Idaho State
UCF
IUPUI
Loyola Marymount
UCLA
Bucknell
Providence
Connecticut
USF
West Virginia
Cincinnati
Syracuse
DePaul
Villanova
Rutgers
Cincinnati
USF
Seton Hall

St. John's Louisville Pittsburgh

		(	Career	Stats vs	. The I	BIG EAS	T			
Opponent	GP-GS	Min.	FG-A	3PT-A	FT-A	Reb.	A PF	В	S	Pts.
Cincinnati	3-3	100	8-24	2-6	7-7	3/3.0	20 10	0	1	25/8.3
Connecticut	4-4	142	17-38	6-11	5-6	26/6.5	24 11	1	6	45/11.3
DePaul	5-5	182	23-47	1-4	7-12	29/5.8	27 9	0	8	54/10.8
Georgetown	4-4	143	15-37	2-8	8-11	24/6.0	18 11	1	3	40/10.0
Louisville	4-4	146	15-40	2-8	8-13	19/4.8	19 10	1	9	40/10.0
Marquette	5-5	176	21-58	7-18	12-22	28/5.6	34 17	2	10	61/12.2
Pittsburgh	2-2	68	6-14	1-4	3-4	17/8.5	11 4	1	3	16/8.0
Providence	3-3	82	9-20	1-5	7-10	8/2.7	12 9	1	6	26/8.7
Rutgers	4-4	146	19-36	4-8	12-15	23/5.8	27 12	0	5	53/13.3
St. John's	4-4	140	14-32	2-6	3-6	16/4.0	23 10	1	6	33/8.3
Seton Hall	3-3	110	11-37	0-1	9-10	18/4.5	21 7	0	5	31/7.8
South Florida	a 4-4	145	12-35	2-6	4-12	17/4.3	26 13	1	5	30/7.5
Syracuse	4-4	140	11-29	3-11	19-26	15/3.8	23 11	0	10	44/11.0
Villanova	4-4	135	6-25	1-9	13-17	12/3.0	25 15	0	6	26/6.5
West Virginia	a 4-4	120/	9-26	4-11	2-9	8/2.0	10 12	0	6	24/6.0

Georgetown Connecticut Marquette

### Career Highs

Carcer riigiis
Points21, twice
Field Goals 10 vs. Indiana, 11/24/08
FG Att 17 vs. Indiana, 11/24/08
FG Pct 1.000, three times
3-Pt. Field Goals2, six times
3-Pt.FG Att 6 vs. Marquette, 3/13/08
3-Pt. FG Pct 1.000, seven times
Free Throws 11 vs. Syracuse, 1/30/07
FT Att 14 vs. Syracuse, 1/30/07
FT Pct1.000, 15 times
Reb13 vs. Pittsburgh, 2/2/08
Assists11, twice
Blocks1, eight times
Steals
Minutes

1					C	areer	Statisti	CS			
Seas	on GP-GS	MP	FG-FGA	PCT.	3PT-A	PCT.	FT-FTA	PCT.	REB./AVG. A	S	B PF-D

5	2009-10 4-4	132 1	14-31	.452	5-12	.417	7-12	.583	17/4.3	24	9	1	4-0	40/10.0
5	2008-09 36-34	1220 1	142-340	.418	29-81	.358	67-105	.638	158/4.4	177	43	5	100-1	380/10.6
3	2007-08 33-33	1083 9	97-251	.386	19-63	.302	52-100	.520	168/5.1	193	58	8	79-2	365/8.0
9	2006-07 32-20	891 8	34-202	.416	13-54	.241	68-108	.630	105/3.3	139	59	1	80-1	249/7.8

	Season	GP-GS	MP	FG-FGA	PCT.	3PT-A	PCT.	FT-FTA	PCT.	REB./AVG.	Α.	S	В	PF-D	PTS/AVG.
	2006-07	16-16	560	50-121	.413	7-31	.226	43-61	.705	62/3.9	96	28	1	44-1	150/9.4
	2007-08	3 18-18	616	60-143	.420	12-30	.400	32-59	.542	99/5.5	107	35	4	47-1	164/9.1
	2008-09	18-17	616	65-172	.378	14-41	.241	34-47	.723	83/4.6	88	14	4	55-0	178/8.9
,	2009-10	)													
	TOTAL	52-51	1792	175-436	.401	33-102	.324	109-167	7.653	244/4.7	291	77	9	146-2	492/9.5

<sup>\*</sup> indicates games started



# 20 • JONATHAN PEOPLES

6-3 • 207 • GUARD • SR. BELLWOOD, ILL. (ST. JOSEPH)



### As a Senior (2009-10)

- Registered double figures for third time in his career with 11 points in season opener against North Florida in addition to playing a career-high 30 minutes
- Tied a career high with three steals against Saint Francis
- Scored 10 points in a career-high 34 minutes Long Beach State
- Notched eight points against Liberty

		(	Career	Stats vs	. The I	BIG EAST					
Opponent	GP-GS	Min.	FG-A	3PT-A	FT-A	Reb.	Α	PF	В	S	Pts.
Cincinnati	2-1	29	4-6	1-1	3-4	4/2.0	1	1	0	2	12/6.0
Connecticut	4-0	44	4-10	1-3	2-2	6/1.5	1	3	0	2	11/3.7
DePaul	5-0	34	3-8	0-3	1-1	8/1.6	6	2	0	1	7/1.4
Georgetown	3-0	30	7-11	3-4	0-0	5/1.3	0	0	0	0	17/8.5
Louisville	4-0	35	0-3	0-1	2-4	5/1.3	5	1	0	1	2/0.5
Marquette	5-1	57	4-10	3-4	8-8	11/2.2	4	2	1	0	19/3.8
Pittsburgh	2-1	18	2-3	2-3	0-0	1/0.5	2	1	0	0	6/3.0
Providence	3-0	38	5-8	2-3	2-3	4/1.3	9	3	0	1	14/4.7
Rutgers	4-0	43	2-7	0-2	0-0	8/2.0	3	2	0	0	4/1.0
St. John's	4-0	33	3-7	1-4	0-0	2/0.5	4	3	0	2	7/1.8
Seton Hall	3-0	32	4-6	2-3	3-4	4/1.3	4	2	0	0	13/3.6
South Florida	a 4-0	31	1-4	0-1	0-0	5/1.3	3	2	1	0	2/0.5
Syracuse	3-0	26	5-7	2-2	0-1	5/1.7	3	1	0	0	13/4.0

1-2 1-2

8/2.0

7/1.8

6/1.5

10/2.5

2 3 0 3

3 4 1 1

### 2009-10 Game-By-Game Statistics

Opponent	FG	3FG	FT	O-D-R	PF	Pts.	Α	TO	В	S	Min.
North Florida*	4-7	3-5	0-0	1-2-3	0	11	3	2	0	1	30
Saint Francis*	2-4	0-1	0-0	1-0-1	1	4	0	1	1	3	24
Long Beach State <sup>3</sup>	<sup>*</sup> 4-7	1-3	1-2	2-2-4	0	10	3	2	0	0	34
Liberty*	3-6	1-3	1-2	0-1-1	1	8	3	1	0	2	29
Kennesaw State											
Northwestern											
Idaho State											
LICE											

UČLA Bucknell

IUPUI

Providence

Connecticut

Loyola Marymount

West Virginia Cincinnati

Syracuse

DePaul

Villanova

Rutgers

Cincinnati

USF

Seton Hall

St. John's

Louisville

Pittsburgh

Georgetown Connecticut

Marquette

### **Career Highs**

4-0

Villanova

West Virginia 4-0

2-12

Points14 vs. Providence, 2/21/09
Field Goals5, twice
FG Att
FG Pct1.000, 16 times
3-Pt. Field Goals
3-Pt.FG Att
3-Pt. FG Pct1.000, 15 times
Free Throws 4 vs. Marquette, 2/9/08
FT Att
FT Pct1.000, 10 times
Reb 6 vs. Furman, 11/30/08
Assists
Blocks
Steals
Minutes 34 vs. Long Beach St., 11/19/09

### **Career Statistics**

Season GP-GS	S MP	FG-FGA	PCT.	3PT-A	PCT.	FT-FTA	PCT.	REB./AVG.	Α.	S	В	PF-D	PTS/AVG.
2006-07 26-0	166	16-34	.471	8-17	.471	8-10	.800	20/0.8	19	8	1	10-0	48/1.8
2007-08 33-0	381	34-77	.442	13-36	.361	27-32	.844	52/1.6	37	7	1	24-0	108/3.3
2008-09 36-2	508	45-119	.378	17-50	.340	9-16	.563	82/2.3	44	15	5	28-0	116/3.2
2009-10 4-4	117	13-24	.524	5-12	.417	2-4	.500	9/2.3	9	6	1	6	33/8.3
TOTAL 99-6	1180	108-254	.425	43-115	.374	46-62	.742	163/1.6	108	36	8	64-0	305/3.1

Season GP-GS	MP	FG-FGA	PCT.	3PT-A	PCT.	FT-FTA	PCT.	REB./AVG.	Α	S	В	PF-D	PTS/AVG.
2006-07 16-0	110	9-19	.474	5-10	.500	3-4	.750	13/0.9	15	6	1	8-0	26/1.6
2007-08 18-0	175	18-33	.545	5-11	.455	13-15	.867	31/1.7	15	3	1	11-0	54/3.0
2008-09 18-2	234	23-53	.434	8-21	.381	8-12	.667	37/2.1	20	4	0	130	62/3.4
2009-10													
TOTAL 52-2	519	50-105	.476	18-42	.429	24-31	.774	81/1.6	50	13	3 2	32-0	142/2.7

<sup>\*</sup> indicates games started



# 21 • TIM ABROMAITIS

6-8 • 235 • FORWARD • JR. Unionville, Conn. (Farmington)



### As a Junior (2009-10)

- Posted career highs of 13 points and four rebounds vs. North Florida while playing a career-high 21 minutes
- Set new career highs with 17 points and five rebounds in 27 minutes against Saint Francis
- Tied a career high with three three-pointers and scored 11 points against Long Beach State
- Scored 12 points in 20 minutes against Liberty

Opponent	FG	3FG	FT	O-D-R	PF	Pts.	Α	TO	В	S	Min.
North Florida	5-6	3-4	0-0	2-2-4	1	13	0	0	0	0	21
Saint Francis	6-10	3-6	2-2	2-3-5	2	17	2	1	1	0	27
Long Beach State	4-5	3-3	0-0	1-3-4	2	11	1	1	0	0	22
Liberty	4-6	2-3	2-2	0-2-2	3	12	2	2	0	1	20

Kennesaw State Northwestern

Idaho State UCF

IUPUI

Loyola Marymount

UCLA

Bucknell

Providence

Connecticut

West Virginia Cincinnati

Syracuse

DePaul

Villanova

Rutgers

Cincinnati

USF

Seton Hall

St. John's

Louisville

Pittsburgh

Georgetown Connecticut

Marquette

		(	areer	Stats vs.	The	BIG EAST					
Opponent	GP-GS	Min.	FG-A	3PT-A	FT-A	Reb.	Α	PF	В	S	Pts.
Cincinnati	0-0	0	0-0	0-0	0-0	0/0.0	0	0	0	0	0/0.0
Connecticut	0-0	0	0-0	0-0	0-0	0/0.0	0	0	0	0	0/0.0
DePaul	0-0	0	0-0	0-0	0-0	0/0.0	0	0	0	0	0/0.0
Georgetown	1-0	0	0-0	0-0	2-2	0/0.0	0	0	0	0	2/2.0
Louisville	0-0	0	0-0	0-0	0-0	0/0.0	0	0	0	0	0/0.0
Marquette	1-0	3	1-2	0-1	0-0	0/0.0	1	0	0	0	2/2.0
Pittsburgh	0-0	0	0-0	0-0	0-0	0/0.0	0	0	0	0	0/0.0
Providence	0-0	0	0-0	0-0	0-0	0/0.0	0	0	0	0	0/0.0
Rutgers	0-0	0	0-0	0-0	0-0	0/0.0	0	0	0	0	0/0.0
St. John's	0-0	0	0-0	0-0	0-0	0/0.0	0	0	0	0	0/0.0
Seton Hall	1-0	1	0-0	0-0	0-0	0/0.0	0	1	0	0	0/0.0
South Florida	0-0	0	0-0	0-0	0-0	0/0.0	0	0	0	0	0/0.0
Syracuse	0-0	0	0-0	0-0	0-0	0/0.0	0	0	0	0	0/0.0
Villanova	0-0	0	0-0	0-0	0-0	0/0.0	0	0	0	0	0/0.0
West Virginia	0-0	0	0-0	0-0	0-0	0/0.0	0	0	0	0	0/0.0

### Career Highs

Career riigiis
Points 17 vs. Saint Francis, 11/16/09
Field Goals 6 vs. Saint Francis, 11/16/09
FG Att10 vs. Saint Francis, 11/16/09
FG Pct 1.000 vs. Long Island, 11/12/07
3-Pt. Field Goals
3-Pt.FG Att 6 vs.Saint Francis, 11/16/09
3-Pt. FG Pct1.000 vs. Long Beach State,
11/14/09
Free Throws
FT Att
FT Pct1.000, six times
Reb5 vs. Saint Francis, 11/16/09
Assists2 vs. Saint Francis, 11/16/09
Blocks1, twice
Steals1, twice
Minutes 27 vs. Saint Francis, 11/16/09

### **Career Statistics**

															PTS/AVG.
)	2007-08	3 12-0	40	6-21	.286	1-8	.125	7-7	1.000	12/1.0	3	1	1	5-0	20/1.7
7	2008-09	Did not	play												
	2009-10	4-0	90	19-27	.704	11-16	.688	4-4	1.000	15/3.8	5	1	1	8-0	53/13.3
)	TOTAL	16-0	130	25-48	.521	12-24	.500	11-11	1.000	27/1.7	8	2	2	13-0	73/4.6

Season	GP-GS	MP	FG-FGA	PCT.	3PT-A	PCT.	FT-FTA	PCT. REB./AVC	. A	S	В	PF-D	PTS/AVG.
2007-08	3-0	5/1.7	1-2	.500	0-1	.000	2-2	1.000 0/0.0	1	0	0	0-0	4/1.3
2008-09	Did not	play											
2009-10	)												
TOTAL	3-0	5/1.7	1-2	.500	0-1	.000	2-2	1.000 0/0.0	1	0	0	0-0	4/1.3



# 5 • Том Корко

6-2 • 183 • GUARD • JR. CHICAGO, ILL. (ST. LAURENCE)



0 0 0 0 2

### As a Junior (2009-10)

- Third-year walk-on played in season opener against North Florida
- Scored two points in two minutes against Liberty

### 2009-10 Game-By-Game Statistics

3FG FT O-D-R PF Pts. A TO B Opponent FG Min. North Florida 0-0 0-0 0-0 0-0-0 0 0 0 1 0 0 2 Saint Francis DNP Long Beach State DNP

1-1 0-0 0-0 0-0-0 0 2 Liberty Kennesaw State

Northwestern Idaho State UCF

IUPUI

Loyola Marymount

UČLA Bucknell Providence Connecticut

West Virginia

Cincinnati Syracuse

DePaul Villanova

Rutgers

Cincinnati

USF

Seton Hall St. John's

Louisville

Pittsburgh

Georgetown Connecticut

Marquette

		(	Career	Stats vs	. The	BIG EAST					
Opponent	GP-GS	Min.	FG-A	3PT-A	FT-A	Reb.	Α	PF	В	S	Pts.
Cincinnati	0-0	0	0-0	0-0	0-0	0/0.0	0	0	0	0	0/0.0
Connecticut	0-0	0	0-0	0-0	0-0	0/0.0	0	0	0	0	0/0.0
DePaul	0-0	0	0-0	0-0	0-0	0/0.0	0	0	0	0	0/0.0
Georgetown	0-0	0	0-0	0-0	0-0	0/0.0	0	0	0	0	0/0.0
Louisville	0-0	0	0-0	0-0	0-0	0/0.0	0	0	0	0	0/0.0
Marquette	0-0	0	0-0	0-0	0-0	0/0.0	0	0	0	0	0/0.0
Pittsburgh	0-0	0	0-0	0-0	0-0	0/0.0	0	0	0	0	0/0.0
Providence	0-0	0	0-0	0-0	0-0	0/0.0	0	0	0	0	0/0.0
Rutgers	0-0	0	0-0	0-0	0-0	0/0.0	0	0	0	0	0/0.0
St. John's	0-0	0	0-0	0-0	0-0	0/0.0	0	0	0	0	0/0.0
Seton Hall	0-0	0	0-0	0-0	0-0	0/0.0	0	0	0	0	0/0.0
South Florida	n 0-0	0	0-0	0-0	0-0	0/0.0	0	0	0	0	0/0.0
Syracuse	0-0	0	0-0	0-0	0-0	0/0.0	0	0	0	0	0/0.0
Villanova	0-0	0	0-0	0-0	0-0	0/0.0	0	0	0	0	0/0.0
West Virginia	0-0	0	0-0	0-0	0-0	0/0.0	0	0	0	0	0/0.0

### **Career Highs**

Points ...... 5 vs. No. Illinois, 12/8/07 Field Goals...... 2 vs. No. Illinois, 12/8/07 FG Att.....3 vs. South Dakota, 12/2/08 FG Pct......1.000, twice 3-Pt. Field Goals1 vs. No. Illinois, 12/8/07 3-Pt. FG Pct.....

1.000 vs. No. Illinois, 12/8/07 Free Throws ... 1 vs. Savannah St., 12/22/08 FT Att. .....2 vs. Savannah St., 12/22/08 FT Pct......500 vs. Savannah St., 12/22/08 Reb......2 vs. Monmouth, 11/16/07 Assists......1, twice

Blocks ..... Steals...... 1 vs. USC Upstate, 11/16/08 Minutes ...... 5 vs. No. Illinois, 12/8/07

### **Career Statistics**

7	Season	GP-GS	MP	FG-FGA	PCT.	3PT-A	PCT.	FT-FTA	PCT.	REB./AVG.	Α	S	В	PF-D	PTS/AVG.
7	2007-08	5-0	11	2-4	.500	1-3	.333	0-1	.000	2/0.4	0	0	0	1-0	5/1.0
,	2008-09	6-0	12	3-7	.429	0-3	.000	1-2	.500	0/0.0	3	2	0	0-0	7/1.2
•	2009-10	2-0	4	1-1	1.000	0-0	.000	0-0	.000	0/0.0	0	0	0	0-0	2/1.0
	TOTAL	13-0	27	6-12	.500	1-6	.167	1-3	.333	2/0.2	3	2	0	1-0	14/1.1

Season GP-GS	MP	FG-FGA	PCT.	3PT-A	PCT.	FT-FTA	PCT.	REB./AVG.	Α	S	В	PF-D	PTS/AVG.
2007-08 1-0	1	0-0	.000	0-0	.000	0-0	.000	0/0.0	0	0	0	0-0	0/0.0
2008-09 0-0	0	0-0	.000	0-0	.000	0-0	.000	0/0.0	0	0	0	0-0	0/0.0
2009-10													
TOTAL 1-0	1	0-0	.000	0-0	.000	0-0	.000	0/0.0	0	0	0	0-0	0/0.0



# 1 • TYRONE NASH

6-8 • 232 • Forward • Jr.
Queens, N.Y. (Lawrence Woodmere/
Northfield Mt. Hermon)

Opponent

Liberty\*

North Florida\*

Saint Francis\*

Kennesaw State

Northwestern

Long Beach State 2-3

FG

1-2

5-6

4-7

0-0



1 1 1 3

18

27

2009-10 Game-By-Game Statistics

0-0 2-4 0-3-3 2 4

1-1 2-1-3

0-0 4-8 1-1-2 3

0-0 2-3 0-3-3

3FG FT O-D-R PF Pts. A TO B

4

11 0 3 0

6 2 2 0

12

### As a Junior (2009-10)

- Made second career start in season opener against North Florida and matched career high with three steals
- Scored a career-high 11 points against Saint Francis
- Totaled six points and three rebounds in a career high 27 minutes against Long Beach State
- Set a new career high with 12 points against Liberty

Idaho State	
UCF	
IUPUI	
Loyola Marymount	
UCLA	
Bucknell	
Providence	
Connecticut	
USF	
West Virginia	
Cincinnati	
Syracuse	
DePaul	
Villanova	
Rutgers	
Cincinnati	
USF	
Seton Hall	
St. John's	
Louisville	
Pittsburgh	
Georgetown	
Connecticut	
Marquette	
at the second second	

	Career Stats vs. The BIG EAST														
Opponent	GP-GS	Min.	FG-A	3PT-A	FT-A	Reb.	Α	PF	В	S	Pts.				
Cincinnati	0-0	0	0-0	0-0	0-0	0/0	0	0	0	0	0/0				
Connecticut	2-0	22	6-9	0-0	0-4	11/5.5	1	2	0	1	12/6.0				
DePaul	1-0	0	0-0	0-0	0-0	0/0	0	0	0	0	0/0				
Georgetown	2-0	0	0-0	0-0	0-0	0/0	0	0	0	0	0/0				
Louisville	1-0	14	0-1	0-0	0-2	6/6.0	1	1	0	0	0/0				
Marquette	2-0	11	1-1	0-0	0-0	2/1.0	0	2	0	0	2/1.0				
Pittsburgh	1-0	12	0-1	0-0	0-0	1/1.0	0	3	1	1	0/0.0				
Providence	1-0	12	4-6	0-0	0-0	2/2.0	0	5	0	0	8/8.0				
Rutgers	1-0	8	3-3	0-0	1-4	2/0	0	1	0	0	7/7.0				
St. John's	2-0	27	0-2	0-0	0-0	5/2.5	3	1	1	2	0/0.0				
Seton Hall	1-0	4	0-1	0-1	2-4	2/2.0	0	0	0	0	2/2.0				
South Florida	a 2-0	11	3-3	0-0	2-2	3/1.5	0	3	0	1	8/4.0				
Syracuse	2-0	2	0-0	0-0	0-0	0/0.0	0	0	0	0	0/0.0				
Villanova	1-1	25	1-3	0-0	2-6	11/11.0	1	4	0	1	4/4.0				
West Virginia	a 2-0	29	0-3	0-0	1-2	11/5.5	9	3	0	0	1/0.5				

*	indicates	games	started
---	-----------	-------	---------

Points	2 vs. Liberty, 11/22/09
Field Goals 5 vs.	Saint Francis, 11/16/09
FG Att	7, twice
FG Pct	1.000, seven times

**Career Highs** 

	1					_	u. cc.	Julioti	-						
	Season	GP-GS	MP	FG-FGA	PCT.	3PT-A	PCT.	FT-FTA	PCT.	REB./AVG.	Α	S	В	PF-D	PTS/AVG.
/, 11/22/09	2007-08	15-0	59	6-13	.462	0-1	.000	3-11	.273	20/1.3 121/3.6	5	2	1	6-0	15/1.0
5, 11/16/09	2008-09	34-1	384	37-73	.507	0-0	.000	27-50	.540	121/3.6	23	15	6	52-2	101/3.0
even times	TOTAL	53-5	527	55-104	.529	0-1	.000	39-77	.506	152/2.9	32	22	9	70-2	149/2.8

Career Statistics

	Season	GP-GS	MP	FG-FGA	PCT.	3PT-A	PCT.	FT-FTA	PCT.	REB./AVG	. A	S	В	PF-D	PTS/AVG.
,	2007-08	6-0	9	1-2	.500	0-1	.000	2-4	.500	2/0.4	0	0	0	0-0	4/0.7
	2008-09	16-1	148	17-30	.567	0-0	.000	5-18	.278	47/2.9	7	6	2	25-1	39/2.4
	2009-10														
	TOTAL	22-1	157	18-32	563	0-1	000	7-22	318	29/2 2	7	6	2	25-1	43/2 0



# 34 • CARLETON SCOTT

6-7 • 217 • FORWARD • JR. SAN ANTONIO, TEXAS (JAMES MADISON)



### As a Junior (2009-10)

- Scored four points in season opener vs. North Florida
- Totaled five points on 2-2 shooting against Saint Francis and tied a career high with four rebounds
- Scored two points against Long Beach State
- Notched four points and a career-high six rebounds against Liberty

ics
i

Opponent	FG	3FG	FT	O-D-R	PF	Pts.	Α	TO	В	S	Min.
North Florida	2-6	0-3	0-0	0-1-1	2	4	1	3	0	0	15
Saint Francis	2-2	1-1	0-0	0-4-4	1	5	0	1	0	1	16
Long Beach State	1-2	0-1	0-0	0-0-0	2	2	0	1	0	1	7
Liberty											

Kennesaw State Northwestern Idaho State **UCF** 

IUPUI Loyola Marymount

UČLA Bucknell

Providence

Connecticut

West Virginia Cincinnati

Syracuse

DePaul

Villanova

Rutgers

Cincinnati

USF

Seton Hall St. John's

Louisville

Pittsburgh

Georgetown

Connecticut

Marquette

Opponent	GP-GS	Min.	FG-A	3PT-A	FT-A	Reb.	A PF	В	S	Pts.	
Cincinnati	0-1	6	2-3	0-0	0-0	2/2.0	0 3	0	0	4/4.0	
Connecticut	2-0	2	0-1	0-1	0-0	1/1.0	0 0	0	0	0/0.0	
DePaul	0-0	0	0-0	0-0	0-0	0/0	0 0	0	0	0/0	
Georgetown	0-0	0	0-0	0-0	0-0	0/0	0 0	0	0	0/0	
Louisville	2-0	3	0-0	0-0	0-0	1/0.5	0 0	1	0	0/0.0	
Marquette	0-0	0	0-0	0-0	0-0	0/0	0 0	0	0	0/0	
Pittsburgh	0-0	0	0-0	0-0	0-0	0/0	0 0	0	0	0/0	
Providence	1-0	0	0-0	0-0	0-0	1/1.0	0 0	0	0	0/0.0	
Rutgers	0-0	0	0-0	0-0	0-0	0/0	0 0	0	0	0/0	
St. John's	1-0	1	1-1	0-0	0-0	0/0	0 0	0	0	2/2.0	
Seton Hall	0-0	0	0-0	0-0	0-0	0/0	0 0	0	0	0/0	
South Florida	0-0	0	0-0	0-0	0-0	0/0	0 0	0	0	0/0	
Syracuse	1-0	1	0-0	0-0	0-0	0/0	0 0	0	0	0/0	
Villanova	1-0	2	0-0	0-0	0-0	0/0	0 0	0	0	0/0	
West Virginia	1-0	1	1-1	1-1	0-0	0/0	0 0	0	0	3/3.0	

**Career Stats vs. The BIG EAST** 

### **Career Statistics**

Season	GP-GS	MP	FG-FGA	PCT.	3PT-A	PCT.	FT-FTA	PCT.	REB./AVG.	Α.	S	В	PF-D	PTS/AVG.
2007-08	Did not	play												
2008-09	20-0	90	20-31	.645	3-7	.429	7-9	.778	23/1.2	7	5	3	10-0	50/2.5
2009-10	4-0	55	7-15	.467	1-7	.143	0-0	.000	11/2.8	3	4	0	7-0	15/3.8
TOTAL	24-0	146	27-46	.587	4-14	.286	7-9	.778	34/1.4	10	9	3	17-0	65/2.7

FG Pct	1.000, 6 times
3-Pt. Field Goals	1,three times
3-Pt.FG Att	3 vs. Furman, 11/30/08
3-Pt. FG Pct	1.000, three times
Free Throws	2, three times
FT Att 3 vs. 5	South Dakota, 12/2/08
FT Pct	1.000, three times

**Career Highs** Field Goals......3, twice FG Att.....7 vs. UCLA, 2/7/09

		2007-08	o Dia n
Reb	6 vs. Liberty, 11/22/09	2008 00	11 0
Assists	2, three times	2000 03	, 110
7 15515t5	2, 41 6 1 1 10 10 10 10	2009-10	)
Blocks	2 vs. South Dakota, 12/2/08	TOTAL	11_0
Steals	2 vs. Liberty, 11/22/09	IOIAL	11-0

					Career	BIG	EAST S	tatisti	ics					
Season	GP-GS	MP	FG-FGA	PCT.	3PT-A	PCT.	FT-FTA	PCT.	REB./AVG	Α.	S	В	PF-D	PTS/AVG.
2007-08	B Did not	play												
2008-09	11-0	16	4-6	.667	1-2	.500	0-0	.000	5/0.5	0	0	1	3-0	9/0.8
2009-10	)													
TOTAL	11-0	16	4-6	.667	1-2	.500	0-0	.000	5/0.5	0	0	1	3-0	9/0.8



# 33 • MIKE BROGHAMMER

6-9 • 243 • FORWARD • FR. ORONO, MINN. (HOPKINS)



### As a Freshman (2009-10)

- Played nine minutes in first collegiate outing and finished with five points and two rebounds
- Scored two points against Saint Francis
- Saw one minute of action against Long Beach State
- Grabbed three rebounds in 11 minutes against Liberty

### 2009-10 Game-By-Game Statistics

Opponent	FG	3FG	FT	O-D-R	PF	Pts.	Α	TO	В	S	Min.
• • •	2-3	0-0	1-2	2-0-2	1	5	0	0	0	0	9
Saint Francis	1-1	0-0	0-0	0-0-0	0	2	0	0	0	0	2
Long Beach State	0-0	0-0	0-0	0-0-0	0	0	0	0	0	0	1
Liberty	0-5	0-1	0-0	2-1-3	2	0	0	0	0	1	11
., ,											

Kennesaw State Northwestern Idaho State

**UCF** IUPUI

Loyola Marymount

UCLA

Bucknell

Providence

Connecticut

West Virginia Cincinnati

Syracuse

DePaul

Villanova

Rutgers

Cincinnati

USF

Seton Hall

St. John's

Louisville

Pittsburgh

Georgetown Connecticut

Marquette

	Career Stats vs. The BIG EAST													
Opponent	GP-GS	Min.	FG-A	3PT-A	FT-A	Reb.	A	PF	В	S	Pts.			
Cincinnati	0-0	0	0-0	0-0	0-0	0/0.0	0	0	0	0	0			
Connecticut	0-0	0	0-0	0-0	0-0	0/0.0	0	0	0	0	0			
DePaul	0-0	0	0-0	0-0	0-0	0/0.0	0	0	0	0	0			
Georgetown	0-0	0	0-0	0-0	0-0	0/0.0	0	0	0	0	0			
Louisville	0-0	0	0-0	0-0	0-0	0/0.0	0	0	0	0	0			
Marquette	0-0	0	0-0	0-0	0-0	0/0.0	0	0	0	0	0			
Pittsburgh	0-0	0	0-0	0-0	0-0	0/0.0	0	0	0	0	0			
Providence	0-0	0	0-0	0-0	0-0	0/0.0	0	0	0	0	0			
Rutgers	0-0	0	0-0	0-0	0-0	0/0.0	0	0	0	0	0			
St. John's	0-0	0	0-0	0-0	0-0	0/0.0	0	0	0	0	0			
Seton Hall	0-0	0	0-0	0-0	0-0	0/0.0	0	0	0	0	0			
USF	0-0	0	0-0	0-0	0-0	0/0.0	0	0	0	0	0			
Syracuse	0-0	0	0-0	0-0	0-0	0/0.0	0	0	0	0	0			
Villanova	0-0	0	0-0	0-0	0-0	0/0.0	0	0	0	0	0			
West Virginia	a 0-0	0	0-0	0-0	0-0	0/0.0	0	0	0	0	0			

### **Career Statistics**

Career riigns	Season	GP-GS	MP	FG-FGA	PCT.	3PT-A	PCT.	FT-FTA	PCT.	REB./AVC	G. A	S	B PF-D	PTS/AVG.
Points 5 vs. North Florida, 11/14/09	2009-10	4-0	23	3-9	.333	0-1	.000	1-2	.500	5/1.3	0	1	0 3-0	7/1.8
Field Goals 2 vs. North Florida, 11/14/09	TOTAL	4-0	23	3-9	.333	0-1	.000	1-2	.500	5/1.3	0	1	0 3-0	7/1.8
FG Att 5 vs. Liberty, 11/22/09														

### **Career BIG EAST Statistics**


Season GP-GS MP FG-FGA PCT. 3PT-A PCT. FT-FTA PCT. REB./AVG. A S B PF-D PTS/AVG. 2009-10

**TOTAL** 

### 3-Pt. Field Goals.....-3-Pt.FG Att. ...... 1 vs. Liberty, 11/22/09 Free Throws . 1 vs. North Florida, 11/14/09 FT Att. ....... 2 vs. North Florida, 11/14/09 FT Pct..... .500 vs. North Florida, 11/14/09 Reb...... 3 vs. Liberty, 11/22/09 Assists.....-Blocks .....-Steals...... 1 vs. Liberty, 11/22/09 Minutes ...... 11 vs. Liberty, 11/22/09

**Career Highs** 

FG Pct. ... 1.000 vs. Saint Francis, 11/16/09



# 32 • JOEY BROOKS

6-5 • 215 • GUARD • FR. HOUSTON, TEXAS (STRAKE JESUIT)



### As a Freshman (2009-10)

- Scored two points in first career outing vs. North Florida
- Notched two points against Saint Francis
- Recorded a steal in one minute against Long Beach State
- Set season high with four points and four rebounds in 12 minutes against Liberty

Opponent	FG	3FG	FT	O-D-R	PF	Pts.	Α	TO	В	S	Min.
North Florida	1-2	0-1	0-0	0-0-0	1	2	0	0	0	1	4
Saint Francis	1-1	0-0	0-0	0-0-0	0	2	0	0	0	0	2
Long Beach State	0-0	0-0	0-0	0-0-0	0	0	0	1	0	1	1
Liberty	2-4	0-1	0-2	3-1-4	0	4	0	1	0	2	12
Vannaaa Ctata											

Kennesaw State Northwestern Idaho State

**UCF** 

IUPUI

Loyola Marymount

UČLA

Bucknell

Providence

Connecticut

West Virginia Cincinnati

Syracuse

DePaul

Villanova

Rutgers

Cincinnati

USF

Seton Hall

St. John's

Louisville

Pittsburgh

Georgetown Connecticut

Marquette

<b>GP-GS</b> ()-()	Min.	FG-A	ODT A							
0-0		i G-A	3PT-A	FT-A	Reb.	Α	PF	В	S	Pts.
0 0	0	0-0	0-0	0-0	0/0.0	0	0	0	0	0
0-0	0	0-0	0-0	0-0	0/0.0	0	0	0	0	0
0-0	0	0-0	0-0	0-0	0/0.0	0	0	0	0	0
0-0	0	0-0	0-0	0-0	0/0.0	0	0	0	0	0
0-0	0	0-0	0-0	0-0	0/0.0	0	0	0	0	0
0-0	0	0-0	0-0	0-0	0/0.0	0	0	0	0	0
0-0	0	0-0	0-0	0-0	0/0.0	0	0	0	0	0
0-0	0	0-0	0-0	0-0	0/0.0	0	0	0	0	0
0-0	0	0-0	0-0	0-0	0/0.0	0	0	0	0	0
0-0	0	0-0	0-0	0-0	0/0.0	0	0	0	0	0
0-0	0	0-0	0-0	0-0	0/0.0	0	0	0	0	0
0-0	0	0-0	0-0	0-0	0/0.0	0	0	0	0	0
0-0	0	0-0	0-0	0-0	0/0.0	0	0	0	0	0
0-0	0	0-0	0-0	0-0	0/0.0	0	0	0	0	0
0-0	0	0-0	0-0	0-0	0/0.0	0	0	0	0	0
	0-0 0-0 0-0 0-0 0-0 0-0 0-0 0-0	0-0 0 0-0 0	0-0 0 0-0 0-0 0 0-0 0-0 0 0-0 0-0 0 0-0 0-0 0 0-0 0-0 0 0-0 0-0 0 0-0 0-0 0 0-0 0-0 0 0-0 0-0 0 0-0 0-0 0 0-0 0-0 0 0-0 0-0 0 0-0 0-0 0 0-0 0-0 0 0-0 0-0 0 0-0 0-0 0 0-0	0-0 0 0-0 0-0 0-0 0-0 0-0 0-0 0-0 0-0 0	0-0         0         0-0         0-0         0-0           0-0         0         0-0         0-0         0-0           0-0         0         0-0         0-0         0-0           0-0         0         0-0         0-0         0-0           0-0         0         0-0         0-0         0-0           0-0         0         0-0         0-0         0-0           0-0         0         0-0         0-0         0-0           0-0         0         0-0         0-0         0-0           0-0         0         0-0         0-0         0-0           0-0         0         0-0         0-0         0-0           0-0         0         0-0         0-0         0-0           0-0         0         0-0         0-0         0-0           0-0         0         0-0         0-0         0-0           0-0         0         0-0         0-0         0-0           0-0         0         0-0         0-0         0-0           0-0         0         0-0         0-0         0-0           0-0         0         0-0         0-0	$\begin{array}{cccccccccccccccccccccccccccccccccccc$	$\begin{array}{cccccccccccccccccccccccccccccccccccc$	$\begin{array}{cccccccccccccccccccccccccccccccccccc$	$\begin{array}{cccccccccccccccccccccccccccccccccccc$	$\begin{array}{cccccccccccccccccccccccccccccccccccc$

### **Career Statistics**

	Season         GP-GS         MP         FG-FGA         PCT.         3PT-A         PCT.         FF-FTA         PCT.         REB./AVG. A         S         B         PF-D         PTS/AVG.           2009-10         4-0         19         4-7         .571         0-2         .000         0-2         .000         4/1.0         0         4         0         1-0         8/2.0           TOTAL         4-0         19         4-7         .571         0-2         .000         0-2         .000         4/1.0         0         4         0         1-0         8/2.0														
. 11/22/00	Season	GP-GS	MP	FG-FGA	PCT.	3PT-A	PCT.	FT-FTA	PCT.	REB./AVG.	Α	S	В	PF-D	PTS/AVG.
11/22/09	2009-10	4-0	19	4-7	.571	0-2	.000	0-2	.000	4/1.0	0	4	0	1-0	8/2.0
, 11/22/09 , 11/22/09	TOTAL	4-0	19	4-7	.571	0-2	.000	0-2	.000	4/1.0	0	4	0	1-0	8/2.0

### **Career BIG EAST Statistics**

Season GP-GS MP FG-FGA PCT. 3PT-A PCT. FT-FTA PCT. REB./AVG. A S B PF-D PTS/AVG. 2009-10

**TOTAL** 

#### FG Att...... 4 vs. Liberty, FG Pct. . . 1.000 vs. Saint Francis, 11/16/09 3-Pt. Field Goals.....-Free Throws ..... -FT Att. ...... 2 vs. Liberty, 11/22/09 FT Pct. ....-Reb......4, vs. Liberty, 11/22/09

Assists.....-Blocks ..... -Steals......2 vs. Liberty, 11/22/09 

**Career Highs** 

Points ...... 4 vs. Liberty, Field Goals ......2 vs. Liberty,



# 45 • JACK COOLEY

6-9 • 244 • FORWARD • FR.





### As a Freshman (2009-10)

- Made collegiate debut vs. North Florida and grabbed two re-
- Played two minutes against Saint Francis
- Saw one minute of action against Long Beach State
- Scored the first two points of his Irish career against Liberty

### 2009-10 Game-By-Game Statistics

Opponent	FG	3FG	FT	O-D-R	PF	Pts.	Α	TO	В	S	Min.
North Florida	0-1	0-0	0-0	1-1-2	1	0	1	0	1	1	9
Saint Francis	0-2	0-0	0-0	1-0-1	0	0	0	0	0	0	2
Long Beach State	0-0	0-0	0-0	0-0-0	0	0	0	0	0	0	1
Liberty	1-4	0-0	0-0	2-1-3	2	2	0	0	0	0	9

Kennesaw State Northwestern

Idaho State **UCF** 

IUPUI

Loyola Marymount

UCLA

Bucknell

Providence

Connecticut

West Virginia

Cincinnati Syracuse

DePaul

Villanova

Rutgers

Cincinnati

USF

Seton Hall

St. John's

Louisville

Pittsburgh

Georgetown Connecticut

Marquette

Career Stats vs. The BIG EAST													
Opponent GP-GS Min. FG-A 3PT-A FT-A Reb. A PF B S Pts.													
Cincinnati	0-0	0	0-0	0-0	0-0	0/0.0	0	0	0	0	0		
Connecticut	0-0	0	0-0	0-0	0-0	0/0.0	0	0	0	0	0		
DePaul	0-0	0	0-0	0-0	0-0	0/0.0	0	0	0	0	0		
Georgetown	0-0	0	0-0	0-0	0-0	0/0.0	0	0	0	0	0		
Louisville	0-0	0	0-0	0-0	0-0	0/0.0	0	0	0	0	0		
Marquette	0-0	0	0-0	0-0	0-0	0/0.0	0	0	0	0	0		
Pittsburgh	0-0	0	0-0	0-0	0-0	0/0.0	0	0	0	0	0		
Providence	0-0	0	0-0	0-0	0-0	0/0.0	0	0	0	0	0		
Rutgers	0-0	0	0-0	0-0	0-0	0/0.0	0	0	0	0	0		
St. John's	0-0	0	0-0	0-0	0-0	0/0.0	0	0	0	0	0		
Seton Hall	0-0	0	0-0	0-0	0-0	0/0.0	0	0	0	0	0		
USF	0-0	0	0-0	0-0	0-0	0/0.0	0	0	0	0	0		
Syracuse	0-0	0	0-0	0-0	0-0	0/0.0	0	0	0	0	0		
Villanova	0-0	0	0-0	0-0	0-0	0/0.0	0	0	0	0	0		
West Virginia	a 0-0	0	0-0	0-0	0-0	0/0.0	0	0	0	0	0		

3-Pt. Field Goals....--3-Pt.FG Att. .....-3-Pt. FG Pct....--

Free Throws ..... -

FT Att. ..... -

FT Pct. .... -

Reb.....3 vs. Liberty, 11/22/09 Assists......... 1 vs. North Florida, 11/14/09 Blocks ...... 1 vs. North Florida, 11/14/09 Steals........... 1 vs. North Florida, 11/14/09 Minutes ......9, twice

### **Career Statistics**

C II' I						C	areer	Statisti	ICS						
Career Highs	Season	GP-GS	MP	FG-FGA	PCT.	3PT-A	PCT.	FT-FTA	PCT.	REB./AV	G. A	S	В	PF-D	PTS/AVG.
Points	2009-10	4-0	21	1-7	.143	0-0	.000	0-0	.000	6/1.5	1	1	1	3-0	2/0.5
Field Goals1 vs. Liberty, 11/22/09	TOTAL	4-0	21	1-7	.143	0-0	.000	0-0	.000	6/1.5	1	1	1	3-0	2/0.5
FG Att4 vs. Liberty, 11/22/09															
FG Pct250 vs. Liberty, 11/22/09															

### **Career BIG EAST Statistics**

Season GP-GS MP FG-FGA PCT. 3PT-A PCT. FT-FTA PCT. REB./AVG. A S B PF-D PTS/AVG. 2009-10

TOTAL



# 25 • Tom Knight

6-9 • 251 • FORWARD • FR. DIXFIELD, ME. (DIRIGO)



#### As a Freshman (2009-10)

• Missed first four games of the season with a sprained ankle

### 2009-10 Game-By-Game Statistics

Opponent FG 3FG FT O-D-R PF Pts. A TO B S Min.

North Florida DNP- Inj. Saint Francis DNP-Inj. Long Beach State DNP-Inj. Liberty DNP-Inj.

Kennesaw State Northwestern Idaho State UCF IUPUI

Loyola Marymount UCLA

Bucknell Providence Connecticut

West Virginia

Cincinnati Syracuse DePaul Villanova Rutgers

Cincinnati USF

Seton Hall St. John's

Louisville Pittsburgh

Georgetown

Connecticut Marquette

Career Stats vs. The BIG EAST											
Opponent	GP-GS	Min.	FG-A	3PT-A	FT-A	Reb.	Α	PF	В	S	Pts.
Cincinnati	0-0	0	0-0	0-0	0-0	0/0.0	0	0	0	0	0
Connecticut	0-0	0	0-0	0-0	0-0	0/0.0	0	0	0	0	0
DePaul	0-0	0	0-0	0-0	0-0	0/0.0	0	0	0	0	0
Georgetown	0-0	0	0-0	0-0	0-0	0/0.0	0	0	0	0	0
Louisville	0-0	0	0-0	0-0	0-0	0/0.0	0	0	0	0	0
Marquette	0-0	0	0-0	0-0	0-0	0/0.0	0	0	0	0	0
Pittsburgh	0-0	0	0-0	0-0	0-0	0/0.0	0	0	0	0	0
Providence	0-0	0	0-0	0-0	0-0	0/0.0	0	0	0	0	0
Rutgers	0-0	0	0-0	0-0	0-0	0/0.0	0	0	0	0	0
St. John's	0-0	0	0-0	0-0	0-0	0/0.0	0	0	0	0	0
Seton Hall	0-0	0	0-0	0-0	0-0	0/0.0	0	0	0	0	0
USF	0-0	0	0-0	0-0	0-0	0/0.0	0	0	0	0	0
Syracuse	0-0	0	0-0	0-0	0-0	0/0.0	0	0	0	0	0
Villanova	0-0	0	0-0	0-0	0-0	0/0.0	0	0	0	0	0
West Virginia	a 0-0	0	0-0	0-0	0-0	0/0.0	0	0	0	0	0

FT Att. ..... -

FT Pct.....-

Reb.....-

Assists.....Blocks -Steals...Minutes --

### **Career Statistics**

Career BIG EAST Statistics

Season GP-GS MP FG-FGA PCT. 3PT-A PCT. FT-FTA PCT. REB./AVG. A S B PF-D PTS/AVG. 2009-10

TOTAL

# 2009-10 Game-By-Game Statistics

	Overall		3-Point										
Opponent	FG-A	Pct.	FG-A	Pct.	FT-A	Pct.	O-D-Tot.	PF	Α	TO	В	S	Pts
North Florida	27-55	.491	7-15	.467	4-5	.800	7-15-22	14	16	12	1	6	65
<b>Notre Dame</b>	28-50	.560	14-25	.560	16-19	.842	8-21-29	8	21	11	4	7	86
Saint Francis	26-54	.481	13-19	.684	7-10	.700	6-15-21	24	16	16	1	7	72
Notre Dame	34-61	.557	12-23	.522	15-22	.682	16-24-40	13	20	13	4	8	95
Long Beach State	26-63	.413	4-15	.267	6-11	.545	12-21-33	15	13	17	0	9	62
Notre Dame	33-57	.579	6-15	.400	10-14	.714	5-27-32	11	19	16	1	8	82
Liberty	25-51	.490	7-18	.389	15-20	.750	7-25-32	22	12	19	3	4	72
Notre Dame	31-65	.477	6-16	.375	23-33	.697	15-23-38	19	15	10	1	14	91



### **2009-10 Box Scores**

Game 1

Notre Dame 86, North Florida 65 November 14, 2009

Purcell Pavilion at the Joyce Center - Notre Dame, Ind.

North Florida	FG-A	FG-A	FT-A	REB	PF	TP	Α	TO	BK	ST	MIN
Andy Diaz	5-10	0-0	0-0	2-0-2	4	10	3	1	0	1	21
David Jeune	3-5	0-1	0-0	0-2-2	1	6	1	1	0	0	19
Brad Haugabrook	2-5	0-0	0-0	1-3-4	0	4	0	2	0	0	21
Jeron Granberry	5-9	2-3	1-1	0-0-0	1	13	3	2	0	0	25
Stan Januska	5-6	4-5	0-0	0-2-2	4	14	3	1	0	0	17
William Wilson	3-4	1-1	0-0	1-2-3	0	7	3	0	0	5	26
Matt Sauey	1-3	0-0	3-4	0-1-1	3	5	2	1	1	0	14
Eni Cuka	0-6	0-4	0-0	0-1-1	1	0	0	1	0	0	16
Germaine Sparks	1-3	0-0	0-0	0-1-1	0	2	1	0	0	0	17
Zach Riggins	1-3	0-1	0-0	0-0-0	0	2	0	1	0	0	16
Kyle Groothius	1-1	0-0	0-0	1-2-3	0	2	0	0	0	0	8
Team				2-1-3				2			
TOTALS	27-55	7-15	4-5	7-15-22	14	65	15	12	1	6	200
FG%: 1st Half 7-2	4292:	2nd Ha	alf 20-3	31645: 0	Game	.49	1: 3-	PT%	: 1st	Ha	lf 2-7.

FG%: 1st Half 7-24, .292; 2nd Half 20-31, .645; Game .491; 3-PT%: 1st Half 2-7, .286; 2nd Half 5-8, .625; Game .467; FT%: 1st Half 0-0, .00; 2nd Half 4-5, .800; Game .800; Deadball: 1.

Notre Dame	FG-A	FG-A	FT-A	REB	PF	TP	Α	TO	BK	ST	MIN
Tyrone Nash	1-2	0-0	2-4	0-3-3	2	4	1	1	1	3	24
Luke Harangody	5-13	0-3	9-9	1-6-7	0	19	4	0	2	0	26
Tory Jackson	3-4	3-4	0-0	1-1-2	0	9	7	1	0	0	27
Jonathan Peoples	4-7	3-5	0-0	1-2-3	0	11	3	2	0	1	30
Ben Hansbrough	5-6	5-5	4-4	0-2-2	0	19	4	2	0	1	31
Tom Kopko	0-0	0-0	0-0	0-0-0	0	0	0	1	0	0	2
Tim Abromaitis	5-6	3-4	0-0	2-2-4	1	13	0	0	0	0	21
Joey Brooks	1-2	0-1	0-0	0-0-0	1	2	0	0	0	1	4
Mike Broghammer	2-3	0-0	1-2	2-0-2	1	5	0	0	0	0	9
Carleton Scott	2-6	0-3	0-0	0-1-1	2	4	1	3	0	0	15
Tim Andree	0-0	0-0	0-0	0-0-0	0	0	0	1	0	0	2
Jack Cooley	0-1	0-0	0-0	1-1-2	1	0	1	0	1	1	9
Team				0-3-3							
TOTALS	20 50	14 25	16 10	0 21 20	0	0.0	21	11	4	-	200

**TOTALS**28-50 14-25 16-19 8-21-29 8 86 21 11 4 7 200
FG%: 1st Half 14-23, .609; 2nd Half 14-27, .519; Game .560; 3-PT%: 1st Half 8-13, .615; 2nd Half 6-12, .500; Game .560; FT%: 1st Half 11-13, .846; 2nd Half 5-6, .833; Game .842; Deadball: 2.

SCORE BY PERIODS	1	2	F
North Florida	16	49	65
Notre Dame	47	39	86

OFFICIALS: Mike Stuart, Brent Hampton, Todd Williams

TECHNICALS: North Florida - None. Notre Dame - None

ATTENDANCE: 8,048

Notes: Notre Dame improved to 2-0 versus North Florida and 7-0 versus teams from the Atlantic Sun Conference ... The Irish improved to 87-18 (829) all-time in season openers and 36-6 (.857) at Purcell Pavilion at the Joyce Center ... Notre Dame is 10-0 in season openers under Mike Brey ... Ben Hansbrough tied a Purcell Pavilion record as he went 5-5 from three-point range en route to a 19-point performance in his Notre Dame debut ... Tim Abromaitis scored a career-high 13 points and registered double figures for the first time in his career ... Luke Harangody scored in double figures for the 87th time in his career ... Tory Jackson's seven assists moved him into a tie for fifth-place on the all-time career assist list with 516.

#### Game 2

Notre Dame 95, Saint Francis (PA) 72 November 16, 2009

Purcell Pavilion at the Joyce Center - Notre Dame, Ind.

Saint Francis	FG-A	FG-A	FT-A	REB	PF	TP	Α	TO	BK	ST	MIN
Cedric Latimer	5-7	1-3	1-1	2-0-2	5	12	2	4	0	0	18
Kurt Hoffman	0-1	0-0	2-2	1-3-4	3	2	2	4	0	1	22
Devin Sweeney	6-13	2-2	2-5	0-4-4	4	16	2	4	1	1	30
Chris Johnson	0-4	0-0	0-0	0-1-1	1	0	6	0	0	2	18
Sorena Orandi	2-4	2-3	2-2	0-1-1	0	8	1	0	0	1	18
Chris McFarland	0-0	0-0	0-0	0-0-0	0	0	0	0	0	0	1
Austin Fowler	1-2	1-1	0-0	0-0-0	0	3	1	0	0	2	10
Umar Shannon	7-11	4-6	0-0	0-0-0	1	18	0	0	0	0	25
Anthony Ervin	4-8	2-3	0-0	0-0-0	2	10	1	1	0	0	22
Tony Peters	0-1	0-0	0-0	1-1-2	3	0	0	0	0	0	13
Will Felder	1-3	1-1	0-0	1-3-4	5	3	1	3	0	0	21
Ron Johnson	0-0	0-0	0-0	0-1-1	0	0	0	0	0	0	2
Team				1-1-2				2			
TOTALS	26-54	12_10	7-10	6-15-21	24	72	16	16	1	7	200

**TOTALS** 26-54 13-19 7-10 6-15-21 24 72 16 16 1 7 200 FG%: 1st Half 13-26, .500; 2nd Half 13-28, .464; Game .481; 3-PT%: 1st Half 7-11, .636; 2nd Half 6-8, .750; Game .684; FT%: 1st Half 5-8 .625; 2nd Half 2-2, 1.000; Game .700; Deadball: 1

Notre Dame	FG-A	FG-A	FT-A	REB	PF	TP	Α	то	BK	ST	MIN
Tyrone Nash	5-6	0-0	1-1	2-1-3	4	11	0	3	0	1	18
Luke Harangody	8-17	3-6	8-11	3-6-9	3	27	2	4	2	0	36
Tory Jackson	4-8	1-3	0-0	3-4-7	1	9	9	1	0	3	37
Jonathan Peoples	2-4	0-1	0-0	1-0-1	1	4	0	1	1	3	24
Ben Hansbrough	5-10	4-6	4-8	2-2-4	1	18	7	1	0	0	36
Tim Abromaitis	6-10	3-6	2-2	2-3-5	2	17	2	1	1	0	27
Joey Brooks	1-1	0-0	0-0	0-0-0	0	2	0	0	0	0	2
Mike Broghammer	1-1	0-0	0-0	0-0-0	0	2	0	0	0	0	2
Carleton Scott	2-2	1-1	0-0	0-4-4	1	5	0	1	0	1	16
Jack Cooley	0-2	0-0	0-0	1-0-1	0	0	0	0	0	0	2
Team				2-4-6							
TOTALS	34-61	12-23	15-22	16-24-40	13	95	20	13	4	8	200

FG%: 1st Half 14-26, .538; 2nd Half 20-35, .571; Game .557; 3-PT%: 1st Half 7-13, .538; 2nd Half 5-10, .500; Game .522; FT%: 1st Half 10-13, .769; 2nd Half 5-9, .556; Game .682; Deadball: 3

SCORE BY PERIODS	1	2	F
Saint Francis	38	34	72
Notre Dame	45	50	95
	_		

**OFFICIALS:** Ed Corbett, Chris Beaver, Evon Burroughs **TECHNICALS:** Saint Francis - None. Notre Dame - None

ATTENDANCE: 7,512

**Notes:** With the victory, Notre Dame now leads the all-time series 11-0 ...The Irish improved to 23-0 all-time versus teams from the Northeast Conference ... Notre Dame extended it non-conference win streak to 39 games ... Luke Harangody moved into seventh on the all-time career scoring list with 1,869 career points ... Harangody recorded his 47th career game with 20-plus points ... Tim Abromaitis registered his second consecutive double-figure outing (first time in his career) ... Tyrone Nash's 11 points marked a career high and was the second time in his career in double figures.



### **2009-10 Box Scores**

#### Game 3

Notre Dame 82, Long Beach State 62 November 19, 2009

Purcell Pavilion at the Joyce Center - Notre Dame, Ind.

Long Beach State	FG-A	FG-A	FT-A	REB	PF	TP	Α	TO	BK	ST	MIN
Eugene Phelps	4-9	0-0	1-2	10-8-18	4	9	2	5	0	0	36
T.J. Robinson	7-10	0-0	2-4	0-6-6	2	16	0	2	0	0	32
Larry Anderson	9-15	1-2	1-3	1-3-4	1	20	5	4	0	3	37
Casper Ware	2-10	0-0	2-2	0-2-2	3	6	3	3	0	1	36
Stephan Gilling	0-4	0-3	0-0	0-0-0	4	0	1	0	0	0	15
Greg Plater	4-13	3-10	0-0	0-0-0	1	11	1	2	0	4	30
Arturas Lazdauskas	0-2	0-0	0-0	1-1-2	0	0	1	0	0	0	9
Lin Chang	0-0	0-0	0-0	0-1-1	0	0	0	0	0	0	2
Jerramy King	0-0	0-0	0-0	0-0-0	0	0	0	0	0	1	1
Kyle Richardson	0-0	0-0	0-0	0-0-0	0	0	0	1	0	0	1
Andrew Fleming	0-0	0-0	0-0	0-0-0	0	0	0	0	0	0	1
Team				0-0-0							
TOTALS	26-63	4-15	6-11	12-21-33	15	62	13	17	0	9	200

FG%: 1st Half 15-34, .441; 2nd Half 11-29, .379; Game .413; 3-PT%: 1st Half 3-7, .429; 2nd Half 1-8, .125; Game .267; FT%: 1st Half 2-3, .667; 2nd Half 4-8, .500; Game .545; Deadball: 3.

Notre Dame	FG-A	FG-A	FT-A	REB	PF	TP	Α	то	BK	ST	MIN
Tyrone Nash	2-3	0-0	2-3	0-3-3	3	6	2	2	0	1	27
Luke Harangody	13-23	0-2	3-3	1-11-12	0	29	2	5	0	0	37
Tory Jackson	4-11	1-4	4-6	1-3-4	2	13	4	3	1	3	36
Jonathan Peoples	4-7	1-3	1-2	2-2-4	0	10	3	2	0	0	34
Ben Hansbrough	5-6	1-2	0-0	0-3-3	2	11	7	1	0	2	34
Tim Abromaitis	4-5	3-3	0-0	1-3-4	2	11	1	1	0	0	22
Joey Brooks	0-0	0-0	0-0	0-0-0	0	0	0	1	0	1	1
Mike Broghammer	0-0	0-0	0-0	0-0-0	0	0	0	0	0	0	1
Carleton Scott	1-2	0-1	0-0	0-0-0	2	2	0	1	0	1	7
Jack Cooley	0-0	0-0	0-0	0-0-0	0	0	0	0	0	0	1
Team				0-2-2							
TOTALS	33-57	6-15	10-14	5-27-32	11	82	19	16	1	R	200

G%: 1st Half 15-29, .517; 2nd Half18-28, .643; Game .579; 3-PT%: 1st Half 4-10, ..400; 2nd Half 2-5, .400; Game .400; FT%: 1st Half 3-5, .600; 2nd Half 7-9, .778; Game .714; Deadball: 2.

 SCORE BY PERIODS
 1
 2
 F

 Long Beach State
 35
 27
 62

 Notre Dame
 37
 45
 82

**OFFICIALS**: Jim Burr, J.D. Collins, Mike Roberts

**TECHNICALS:** Long Beach State - None. Notre Dame - None **ATTENDANCE:** 7,876

**Notes**: This was the first-ever meeting between the Irish and Long Beach State ... Notre Dame extended its home streak against non-conference opponents to 40 games ... Notre Dame improved to 4-0 versus teams from the Big West Conference ... Luke Harangody recorded his 51st career double-double and moved into fourth on the all-time career field goals made list with 718 ... Harangody also notched his 48th career game with 20-plus points ... Tory Jackson moved into fourth on the all-time career assist list with 529 ... Tyrone Nash's 27 minutes of playing time marked a personal best.

#### Game 4

Notre Dame 91, Liberty 72 November 22, 2009

Purcell Pavilion at the Joyce Center - Notre Dame, Ind.

Liberty	FG-A	FG-A	FT-A	REB	PF	TP	Α	TO	BK	ST	MIN
Patrick Konan	4-4	0-0	2-4	3-2-5	5	10	0	1	0	1	22
Carter McMasters	2-9	1-3	5-6	2-5-7	4	10	2	0	1	0	30
Kyle Ohman	5-12	3-6	0-0	0-5-5	3	13	0	6	0	1	21
David Minaya	4-6	1-3	2-3	0-0-0	3	11	0	3	0	1	25
Jesse Sanders	2-3	0-0	0-0	0-6-6	1	4	8	4	0	1	36
Chris Perez	1-3	0-0	2-2	1-1-2	0	4	0	2	1	0	12
Johnny Stephene	0-0	0-0	0-0	0-0-0	0	0	0	1	0	0	7
James Spencer	0-0	0-0	0-0	0-1-1	0	0	0	0	0	0	1
Evan Gordan	5-10	2-5	0-0	0-3-3	0	12	2	2	0	0	26
Jeremy Anderson	0-1	0-1	2-3	0-1-1	4	2	0	0	1	0	13
Antwan Burrus	2-3	0-0	2-2	0-1-1	2	6	0	0	0	0	4
Bill Weaver	0-0	0-0	0-0	0-0-0	0	0	0	0	0	0	3
Team				1-0-1							
TOTALS	25-51	7-18	15-20	7-25-32	22	72	12	19	3	4	200

FG%: 1st Half 14-27, .519; 2nd Half 11-24, .458; Game .490; 3-PT%: 1st Half 6-11, .545; 2nd Half 1-7, .143; Game .389; FT%: 1st Half 5-7, .714; 2nd Half 10-13, .769; Game .750; Deadball: 1.

Notre Dame	FG-A	FG-A	FT-A	REB	PF	TP	Α	TO	BK	ST	MIN
Tyrone Nash	4-7	0-0	4-8	1-1-2	3	12	1	2	1	0	17
Luke Harangody	10-14	2-2	10-10	3-6-9	2	32	1	0	0	2	28
Tory Jackson	3-8	0-1	3-6	0-4-4	1	9	4	2	0	3	32
Jonathan Peoples	3-6	1-3	1-2	0-1-1	1	8	3	1	0	2	29
Ben Hansbrough	1-4	1-3	3-3	0-2-2	3	6	2	2	0	1	21
Tom Kopko	1-1	0-0	0-0	0-0-0	0	2	0	0	0	0	2
Tim Abromaitis	4-6	2-3	2-2	0-2-2	3	12	2	2	0	1	20
Joey Brooks	2-4	0-1	0-2	3-1-4	0	4	0	1	0	2	12
Mike Broghammer	0-5	0-1	0-0	2-1-3	2	0	0	0	0	1	11
Carleton Scott	2-5	0-2	0-0	3-3-6	2	4	2	0	0	2	17
Tim Andree	0-1	0-0	0-0	0-0-0	0	0	0	0	0	0	2
Jack Cooley	1-4	0-0	0-0	2-1-3	2	2	0	0	0	0	9
Team				1-1-2							

**TOTALS** 31-65 6-16 23-33 15-23-38 19 91 15 10 1 14 200 FG%: 1st Half 12-23, .522; 2nd Half 19-42, .452; Game .477; 3-PT%: 1st Half 5-10, .500; 2nd Half 1-6, .167; Game .375; FT%: 1st Half 18-24, .750; 2nd Half 5-9, .556; Game .697; Deadball: 4.

SCORE BY PERIODS	1	2	F
Liberty	39	33	72
Notre Dame	47	44	91

OFFICIALS: Tim Kelly, Tim Corner, Jerry Heater

TECHNICALS: Liberty - Konan, Patrick Notre Dame - None

ATTENDANCE: 7,682

**Notes**: Notre Dame is 4-0 for the second consecutive year ... With the win over Liberty, the Irish have now won 41 straight games against non-conference foes ... Luke Harangody topped the 30-point mark in his career for the 10th time ... Notre Dame is now 3-1 versus teams from the Big South Conference ... This is the first time that an Irish team has opened the season scoring 80-plus points since the 1978-79 campaign ... Harangody was the 13th player in Notre Dame history to shoot 1.000 from the free-throw line in a single game (minimum 10 attempts) ... Tyrone Nash's 12 points marked a career high ... Carleton Scott six rebounds were a career best.



### 2009-10 Notre Dame Men's Basketball Notre Dame Combined Team Statistics (as of Nov 22, 2009) All games

RECORD:	OVERALL	HOME	AWAY	NEUTRAL
ALL GAMES	4-0	4-0	0-0	0-0
CONFERENCE	0-0	0-0	0-0	0-0
NON-CONFERENCE	4-0	4-0	0-0	0-0

					Total		3-Poi	nt	F-Thr	OW	ı	Rebou	nds									
##	Player	gp-gs	min	avg	fg-fga	fg%	3fg-fga	3fg%	ft-fta	ft%	off	def	tot	avg	pf	dq	a	to	blk	stl	pts	avg
44	HARANGODY, Luke	4-4	127	31.8	36-67	.537	5-13	.385	30-33	.909	8	29	37	9.3	5	0	9	9	4	2	107	26.8
23	HANSBROUGH, Ben	4-4	122	30.5	16-26	.615	11-16	.688	11-15	.733	2	9	11	2.8	6	0	20	6	0	4	54	13.5
21	ABROMAITIS, Tim	4-0	90	22.5	19-27	.704	11-16	.688	4-4	1.000	5	10	15	3.8	8	0	5	4	1	1	53	13.3
03	JACKSON, Tory	4-4	132	33.0	14-31	.452	5-12	.417	7-12	.583	5	12	17	4.3	4	0	24	7	1	9	40	10.0
20	PEOPLES, Jonathan	4-4	117	29.3	13-24	.542	5-12	.417	2-4	.500	4	5	9	2.3	2	0	9	6	1	6	33	8.3
01	NASH, Tyrone	4-4	86	21.5	12-18	.667	0-0	.000	9-16	.563	3	8	11	2.8	12	0	4	8	2	5	33	8.3
34	SCOTT, Carleton	4-0	55	13.8	7-15	.467	1-7	.143	0-0	.000	3	8	11	2.8	7	0	3	5	0	4	15	3.8
32	BROOKS, Joey	4-0	19	4.8	4-7	.571	0-2	.000	0-2	.000	3	1	4	1.0	1	0	0	2	0	4	8	2.0
33	BROGHAMMER, Mike	4-0	23	5.8	3-9	.333	0-1	.000	1-2	.500	4	1	5	1.3	3	0	0	0	0	1	7	1.8
45	COOLEY, Jack	4-0	21	5.3	1-7	.143	0-0	.000	0-0	.000	4	2	6	1.5	3	0	1	0	1	1	2	0.5
05	KOPKO, Tom	2-0	4	2.0	1-1	1.000	0-0	.000	0-0	.000	0	0	0	0.0	0	0	0	1	0	0	2	1.0
41	ANDREE, Tim	2-0	4	2.0	0-1	.000	0-0	.000	0-0	.000	0	0	0	0.0	0	0	0	1	0	0	0	0.0
_	Team										3	10	13					1				
	Total	4	800		126-233	.541	38-79	.481	64-88	.727	44	95	139	34.8	51	0	75	50	10	37	354	88.5
	Opponents	4	800		104-223	.466	31-67	.463	32-46	.696	32	76	108	27.0	75	3	57	64	5	26	271	67.8

TEAM STATISTICS	ND	OPP
SCORING	354	271
Points per game	88.5	67.8
Scoring margin	+20.8	-
FIELD GOALS-ATT	126-233	104-223
Field goal pct	.541	.466
3 POINT FG-ATT	38-79	31-67
3-point FG pct	.481	.463
3-pt FG made per game	9.5	7.8
FREE THROWS-ATT	64-88	32-46
Free throw pct	.727	.696
F-Throws made per game	16.0	8.0
REBOUNDS	139	108
Rebounds per game	34.8	27.0
Rebounding margin	+7.8	-
ASSISTS	75	57
Assists per game	18.8	14.3
TURNOVERS	50	64
Turnovers per game	12.5	16.0
Turnover margin	+3.5	-
Assist/turnover ratio	1.5	0.9
STEALS	37	26
Steals per game	9.3	6.5
BLOCKS	10	5
Blocks per game	2.5	1.3
ATTENDANCE	31118	0
Home games-Avg/Game	4-7780	0-0
Neutral site-Avg/Game	-	0-0

Score by Periods	1st	2nd	Totals
Notre Dame	176	178	354
Opponents	128	143	271

Date	Opponent		Score	Att.
11-14-09	NORTH FLORIDA	W	86-65	8048
11-16-09	ST. FRANCIS (PA)	W	95-72	7512
11-19-09	LONG BEACH STATE	W	82-62	7876
11-22-09	LIBERTY	W	91-72	7682

<sup>\* -</sup> Conference game