

2001 NGA Champion • 2011 NGA National Finalist 1997 NGAA Final Four • 9 NGAA Sweet 16 Berths

#### 2011-12 ND Women's Basketball: Game 17

#2/3 Notre Dame Fighting Irish (15-1 / 3-0 BIG EAST) vs. #18/16 Georgetown Hoyas (13-3 / 2-1 BIG EAST)

♦DΔTF January 10, 2012 **♦TIME**: 7:00 p.m. ET ♦AT:

◆1ST MTG: ND 78-68 (1/6/83)

**♦LAST MTG**: ND 80-58 (1/18/11)

Washington, D.C.

ND leads 24-3

McDonough Arena (2,400) ◆RADIO:

Bob Nagle, p-b-p **♦LIVE STATS**: UND.com **♦TWITTER**: @ndwbbsid

CBS Sports Network (live) Brent Stover, p-b-p Debbie Antonelli, color Pulse FM (96.9/92.1) (live)



**Storylines** 

♦SERIES:

♦ Notre Dame is 4-1 against ranked opponents this season, with this marking the second time the Fighting Irish have played Top 25 teams in consecutive games.

In the past four series games between Notre Dame and Georgetown in Washington, D.C., three have been decided by 10 points or fewer (two by one possession).

hallenges loom around every corner in the BIG EAST and No. 2/3 Notre Dame will face its next test at 7 p.m. (ET) Tuesday when it travels to Washington, D.C., for a matchup with No. 18/16 Georgetown at Mc-Donough Arena. The game will be televised live to a national cable audience by CBS Sports Network (formerly CBS College Sports).

The Fighting Irish (15-1, 3-0) picked up their 12th consecutive win (and fourth against a ranked opponent) this past Saturday with a come-from-behind 74-67 overtime victory over then-No. 2 Connecticut at Purcell Pavilion.

Junior guard Skylar Diggins scored 16 of her team-high 22 points after halftime, while senior guard/tri-captain Natalie Novosel added 20 points, including 10-of-11 free throws (6-of-6 in overtime) as Notre Dame ended the Huskies' 57-game BIG EAST regular season win streak.

#### **Rankings**

- Notre Dame is No. 2 in the latest Associated Press poll and was No. 3 in last week's ESPN/USA Today poll.
- Georgetown is No. 18 in the latest Associated Press poll and was No. 16 in last week's ESPN/USA Today poll.

#### **Web Sites**

◆ Notre Dame: www.UND.com ◆ Georgetown: www.guhoyas.com ◆ BIG EAST: www.bigeast.org

#### Setting The Standard

Under the guidance of 25th-year head coach Muffet McGraw, Notre Dame has evolved into one of the country's leading women's basketball powers. The Irish have appeared in 18 NCAA Tournaments (including a current streak of 16 in a row) and advanced to the NCAA Sweet 16 nine times in the past 15 seasons. Notre Dame also has reached the NCAA Women's Final Four three times, winning college basketball's ultimate prize with the 2001 national championship.

In its history, Notre Dame has developed 13 All-Americans, 10 WNBA players (including seven draft picks in the past 11 years) and 14 international basketball veterans (24 medals won). Now in their 35th season in 2011-12, the Irish own an all-time record of 735-311 (.703).

#### **Notre Dame Head Coach Muffet McGraw**

Saint Joseph's '77

- ◆ 25th season at Notre Dame
- 571-212 (.729) at Notre Dame
- 659-253 (.723) in 30th season overall ◆ 2011 Women's Basketball Hall of Fame inductee
- ◆ 2001 consensus National Coach of the Year ◆ Four-time Naismith Coach of the Year finalist
- ◆ Four-time conference Coach of the Year
- ◆ 2011-12 NCAA D-I Issues Committee (chair)
- ◆ 2009 WBCA Carol Eckman Award recipient

15-1 / 3-0 BIG EAST

2011-12 Schedule

N2	(2/2) Windsor (exhibition)	W, 83-34
N11	(2/2) Akron <sup>1</sup>	W, 81-61
N13	(2/2) Indiana State1	W, 99-34
N17	(2/2) Hartford <sup>1</sup>	W, 98-43
N20	(2/2) @ Baylor (1/1)1-CBSSN	L, 81-94
N25	(4/3) vs. USC <sup>2</sup>	W, 80-58
N26	(4/3) vs. Duke (7/6) <sup>2</sup>	W, 56-54
D2	(3/3) Penn	W, 69-38
D4	(3/3) @ Creighton	W, 76-48
D7	(3/3) • Marquette	W, 95-42
D10	(3/3) @ Purdue (12/14)BTN	W, 66-38
D18	(3/3) Kentucky (8/7) <sup>ESPNU</sup>	W, 92-83
D20	(3/3) UCF	W, 90-38
D28	(3/3) Longwood	W, 92-26
D30	(3/3) @ Mercer	W, 128-42
J4	(3/3) • @ Seton Hall	W, 74-36
<u>J7</u>	(3/3) • Connecticut (2/2) <sup>CBS</sup>	W, 74-67 <sup>OT</sup>
J10	@ Georgetown <sup>CBSSN</sup>	7:00 ET
J14	@ Cincinnati	3:00 ET
<u>J17</u>	Pittsburgh	7:00 ET
J21	Villanova	1:00 ET
J23	Tennessee <sup>ESPN2-BM</sup>	7:00 ET
J28	• @ St. John's <sup>BETV</sup>	Noon ET
J31	@ Rutgers <sup>CBSSN</sup>	7:00 ET
F5	DePaul <sup>ESPNU</sup>	1:00 ET
F7	@ Syracuse	7:00 ET
F12	West Virginia ESPNU	3:30 ET
F14	Providence	7:00 ET
F20	@ Louisville ESPN-BM	2:00 ET
F25	South Florida	2:00 ET
F27	@ Connecticut <sup>ESPN2-BM</sup>	9:00 ET
M2	BIG EAST 1st Round <sup>3</sup>	TBA
M3	BIG EAST 2nd Round <sup>3-BETV</sup>	TBA
M4	BIG EAST Quarterfinal <sup>3-ESPNU</sup>	TBA
M5	BIG EAST Semifinal <sup>3-ESPNU</sup>	6/8:00 ET
M6	BIG EAST Final <sup>3-ESPN/ESPN2</sup>	7:00 ET
M18	NCAA 1st Round <sup>4-ESPN/ESPN2</sup>	TBA
M20	NCAA 2nd Round <sup>4-ESPN/ESPN2</sup>	TBA
M24- 27	NCAA Regionals <sup>5-ESPN</sup>	TBA
A1	NCAA National Semifinals <sup>6-ESPN</sup>	TBA
A3	NCAA Championship Game <sup>6-ESPN</sup>	TBA

Notre Dame's Possible Starting Lineup (C = captain)

NO	name	POS	Пι	TI	PPG	RPG	Other	Notes
14	Devereaux Peters (C)	F	6-2	5th	10.4	7.6	2.3 spg	<ul> <li>Season-high five assists vs. Connecticut</li> </ul>
4	Skylar Diggins	G	5-9	Jr.	16.6	2.6	5.6 apg	<ul> <li>BIG EAST Player of Week (22p v. UConn)</li> </ul>
21	Natalie Novosel (C)	G	5-11	Sr.	15.9	3.5	1.9 apg	<ul> <li>Made last 10 FT after opening miss vs. UConn</li> </ul>
22	Brittany Mallory (C)	G	5-10	5th	6.0	2.6	2.8 spg	<ul> <li>5th in ND history with 236 career steals</li> </ul>
23	Kayla McBride	G	5-11	So.	11.9	4.6	2.0 apg	<ul> <li>1st career dbl-dbl (10p/12r) vs. UConn</li> </ul>
Off the Bench For the Fighting Irish								
_3	Whitney Holloway	G	5-4	Fr.	1.8	1.5	1.2 apg	<ul> <li>1 of 8 ND players w/ dbl-fig steals this yr</li> </ul>
5	Madison Cable	G	5-11	Fr.	_	_		<ul> <li>Day-to-day (stress fracture in left foot)</li> </ul>
<u>11</u>	Natalie Achonwa	F	6-3	So.	8.5	4.6	1.2 apg	<ul> <li>Earned first career start vs. UConn</li> </ul>
12	Fraderica Miller	G	5-10	Sr.	3.1	3.5	2.2 spg	<ul> <li>Career-high 11 rebounds at Mercer</li> </ul>
15	Kaila Turner	G	5-8	Jr.	4.4	1.7	1.6 apg	<ul> <li>Career-high pts 2 of last 5 (17p at MU)</li> </ul>
34	Markisha Wright	F	6-2	Fr.	5.7	3.3	0.6 apg	<ul> <li>Held UConn's Dolson 1 FG last 9:05 1st half</li> </ul>
44	Ariel Braker	F	6-1	So.	2.9	3.3	0.6 spg	• 6.5 rpg, last 4 gms played (career-high 9r vs. LU)

\* = players listed by academic class (Mallory and Peters are fifth-year seniors who earned their undergraduate degrees and are enrolled in graduate studies) Pronunciations: Achonwa (uh-CHAWN-wuh); Fraderica (fruh-DARE-uh-kuh); Kaila (KAY-luh); Markisha (marr-KEY-shuh); Novosel (KNOW-vuh-sell)

(x) = numbers before opponent name indicate ND rank in Associated Press/ESPN-USA Today polls: numbers after are opponent rank: when only one ranking is shown, it is from the AP poll,

- BIG EAST Conference game
- 1 = Preseason WNIT (campus sites)
- 2 = Junkanoo Jam (St. Georges High School Freeport, Bahamas)
  3 = BIG EAST Championship (XL Center Hartford, Conn.)
  4 = NCAA 1st/2nd rounds (Purcell Pavilion Notre Dame, Ind.)

- 5 = NCAA Regionals (at Des Moines, Fresno, Kingston, Raleigh) 6 = NCAA Women's Final Four (Pepsi Center - Denver, Colo.)

BM = Games to be televised as part of ESPN's Big Monday package CBSSN = Games to be televised on CBS Sports Network BETV = Games to be televised on BIG EAST Network (syndicated)
BTN = Game televised on Big Ten Network NOTE: All home games not scheduled for commercial TV will be webcast live and free of charge on www.UND.com

All games will be broadcast live on South Bend's Pulse FM (96.9/92.1) and worldwide on the Internet at www.UND.com

All times Eastern // Dates and times subject to change



the

# 

#### **Quick Hitters**

- Notre Dame currently appears in the top 16 of nine different NCAA statistical categories. The Fighting Irish are tied with Maryland for first in the nation in scoring offense (84.4 ppg.), rank second in scoring margin (+34.3 ppg.), steals (15.7 spg.) and turnover margin (+9.69), while placing third in assists (19.2 apg.), sixth in field goal percentage (.479), 10th in scoring defense (50.1 ppg.), 11th in assist/turnover ratio (1.14) and 16th in rebounding margin (+9.3 rpg.).
- Notre Dame's current 12-game winning streak is tied for the fifth-longest in school history and is its longest since a 15-game run to open the 2009-10 season.
- Notre Dame is off to a 15-1 start (or better) for the third time in school history (and the second in the past three seasons).
- Notre Dame has four wins in five games against Top 25 opponents this season, defeating No. 7/6 Duke at the Junkanoo Jam in the Bahamas (56-54), going on the road to win at No. 12/14 Purdue (66-38), and downing both No. 8/7 Kentucky (92-83) and No. 2 Connecticut (74-67, ot) at home, while falling in a hard-fought battle at No. 1 Baylor (94-81).
- This was the first time in school history the Fighting Irish have defeated three opponents ranked 12th or higher in the Associated Press poll before Christmas.
- This marks the third time in school history Notre Dame has posted four top-12 wins (AP poll) in one season, having also occurred in 2000-01 (7) and 2004-05 (4).
- Of the 15 Fighting Irish wins, 12 have come by 20+ points, and eight by at least 30

# points. In 13 victories this year, Notre Dame has held its opponent to 61 points or fewer, with 10 when the opponent had 50 points or fewer (a school-record six of 40 or fewer).

- The Fighting Irish have scored at least 90 points seven times this year (including a school-record four in a row from Dec. 18-30) and topped the 80-point mark 10 times.
- Notre Dame is ranked No. 2 in this week's Associated Press poll and was No. 3 in last week's ESPN/USA Today poll, marking the 10th consecutive week the Fighting Irish have appeared in the top five of both major national polls. It's also the second time in three seasons that Notre Dame has spent at least 10 weeks in a row as a consensus top-five team (the Fighting Irish were in the AP and ESPN/USA Today Top 5 for 11 consecutive weeks from Dec. 7, 2009-Feb. 22, 2010).
- With this week's No. 2 ranking in the AP poll, Notre Dame has appeared in the media rankings for 87 consecutive weeks, extending a program record that dates back to the 2007-08 preseason poll. In fact, every current Fighting Irish player has competed for a ranked Notre Dame squad throughout her career, with more than half that time (49 weeks) spent in the AP Top 10.
- With 571 victories in 25 seasons at Notre Dame, head coach Muffet McGraw is third on the Fighting Irish athletics all-time coaching wins list (across all sports), trailing only men's/women's fencing coach Michael DeCicco (774-80 from 1962-95) and men's tennis/wrestling coach Tom Fallon (579-268-4 from 1957-87).
- McGraw also is just the ninth Fighting Irish coach in the 125-year history of Notre Dame athletics to lead her team for 25 seasons, and the first to solely coach a women's sport (Joe Piane is in his 37th year as men's/ women's track & field coach, while Michael DeCicco guided both Fighting Irish fencing teams during his 34-year career). Four of the nine members of this Silver Anniversary coaching club currently are active at Notre Dame Piane (37 years), Tim Welsh (28th year with men's swimming & diving), McGraw and Bob Bayliss (25th year with men's tennis).

#### **LAST IRISH GAME**

#3 Notre Dame 74, #2 Connecticut 67 (OT) January 7, 2012 Purcell Pavilion (Notre Dame, Ind.)

Connecticut (67)

Player	mın	tg-a	3fg-a	tt-a	reb	ast	pt	tp
Dolson	36	4-8	0-0	1-2	10	4	3	9
Hayes	23	2-7	0-1	6-8	5	1	4	10
Doty	29	2-8	1-3	0-0	1	1	2	5
Hartley	45-	10-19	2-4	3-6	9	6	5	25
Faris	43	3-7	2-4	1-2	1	2	4	9
Banks	4	0-1	0-1	0-0	2	0	0	0
Mosqueda-Lewi	s 33	2-7	2-5	1-2	4	3	2	7
Stokes	12	1-2	0-0	0-0	7	0	3	2
Team					4			
Totals	225	24-59	7-18	12-20	43	17	23	67

#### Notre Dame (74)

Player	min	fg-a	3fg-a	ft-a	reb	ast	pf	tp
Achonwa	20	2-2	0-0	0-0	4	3	2	4
Peters	30	3-7	0-0	3-5	7	5	4	9
Diggins	42	7-19	2-5	6-8	2	2	1	22
Novosel	41	5-20	0-1	10-11	5	3	2	20
Mallory	40	3-5	1-2	2-2	3	1	4	9
Turner	8	0-2	0-1	0-0	0	0	0	0
McBride	35	4-12	0-2	2-3	12	4	2	10
Wright	9	0-0	0-0	0-0	3	0	0	0
Team					7			
Totals	225	24-67	3-11	23-29	43	18	15	74

Connecticut 31 32 4 - 67 Notre Dame 31 32 11 - 74

FG Pct: Connecticut 40.7, Notre Dame 35.8. 3-PT FG Pct: Connecticut 38.9, Notre Dame 27.3. FT Pct: Connecticut 60.0, Notre Dame 79.3. Turnovers: Connecticut 27, Notre Dame 20. Blocked Shots: Connecticut 2, Notre Dame 4. Steals: Connecticut 12 (Hayes, Faris 3), Notre Dame 14 (Diggins 4). Attendance: 9,149 (sellout).

#### **Other Notre Dame Notables**

 Notre Dame is among the nation's winningest programs during the past 16 seasons (1996-97 to present), ranking fifth with 389 victories.

with 389 victories.

Notre Dame has ranked among the top 20 in the nation

	ningest Teams 6-97 to present)
521	Connecticut
487	Tennessee
445	Duke
392	Louisiana Tech
♦389	NOTRE DAME
378	Purdue
375	Old Dominion
NOTE: th	rough games of Jan. 8.

in attendance each of the past 11 seasons. The Fighting Irish currently are averaging 8,677 fans per home game after the program finished fifth in the NCAA attendance rankings with a school-record 8,553 fans a night. The Fighting Irish also have drawn 5,000-or-more fans to 167 of their last 169

#### **Notre Dame Athletic Media Relations**

C112 Joyce Center, Second Floor Notre Dame, IN 46556 phone (574) 631-7516 // fax (574) 631-7941

Chris Masters, Associate Media Relations Director (WBB) masters.5@nd.edu // cell (574) 532-4166

#### **Media Services**

The official Notre Dame athletics web site contains schedules, rosters, updated statistics and some historical information from previous seasons. High-resolution color headshots and action photos of Fighting Irish players, coaches and staff are available upon request.

Official Notre Dame athletics web site:

http://www.UND.com

#### In-Season Interview Policy

All requests for Notre Dame player, coach or staff interviews must be made through **Chris Masters** and 24 hours' notice is appreciated. Please be aware that student-athletes' academic obligations always take precedence before any interview requests.

Media members also may speak to Fighting Irish team personnel before or after practice sessions. While most practices are open to the media, some may be closed at the coaching staff's discretion — contact **Chris Masters** for the latest practice schedule and availability.

On game days, no interviews will be granted with any Notre Dame player or coach prior to competition.

#### **Credentials / Parking**

Season credentials will be issued to all media covering the Fighting Irish on a regular basis. Please note — all Notre Dame basketball season credentials offer access to both Fighting Irish women's and men's basketball games.

For single-game credentials, contact **Chris Masters** no later than 24 hours before tipoff. Credential requests may be submitted via phone, fax or e-mail. Passes will be left at the media will call entrance (Gate 8) of Purcell Pavilion.

Parking is free for all Fighting Irish women's basketball games in the large lot south of Purcell Pavilion. Media members may park in the Gold Lot (adjacent to the baseball/soccer stadia southeast of the arena). Broadcast media may temporarily stop at the Gate 6 (loading dock) arena entrance to unload/load their equipment, but then must park in the designated media lot.

Credentials remain the property of the University of Notre Dame and may be revoked at any time.

#### Game Notes

Notre Dame's game notes package is made available on-line through the official Fighting Irish athletics web site during the season, usually at least one day prior to tipoff. Notre Dame's game notes are in Adobe PDF format and will be distributed via electronic means only (e-mail or web).

Please contact **Chris Masters** if you wish to be added to the e-mail distribution list for Notre Dame's regular women's basketball releases.

#### Gameday Services

Gameday packages containing game notes, programs and other information will be available prior to all home contests. A pre-game meal also will be served in the Monogram Room media area (exit through stands above Gate 6 to right of press row, entrance on right after exiting outer concourse doors) beginning one hour before tipoff.

A bank of statistics monitors is located on press row for the media's convenience. Final statistics books include an official NCAA box score and play-by-play. Purcell Pavilion also offers wireless Internet capability — check with **Chris Masters** for access.

#### **Post-Game Interviews**

Following each Notre Dame home game, Fighting Irish head coach **Muffet McGraw** and selected players, as well as the visiting head coach and selected players, will be available to speak with the media. Post-game press conferences are held in the Hammes Auditorium, located between Gates 1 & 2 on the first floor of Purcell Pavilion (exit court via Gate 1 ramp on opposite end of court from press row, go straight and turn right at the Notre Dame women's basketball office; auditorium entrance will be on your left).

Media members should submit player requests for post-game interviews to **Chris Masters** at the final media timeout of the second half.



Around

Ħe

BIG

**EAST** 



#### 2011-12 Standings (thru Jan. 9)

	BIG E	EAST	Ove	erall	
	W	L	w	L	
♦(2/3) NOTRE DAME	3	0	15	1	
(8/10) Rutgers	2	0	13	2	
(3/2) Connecticut	2	1	12	2	
(21/18) DePaul	2	1	14	3	
(18/16) Georgetown	2	1	13	3	
(16/12) Louisville	2	1	13	3	
Villanova	2	1	11	4	
West Virginia	2	1	11	4	
St. John's	2	1	10	6	
USF	1	1	9	7	
Syracuse	1	2	12	5	
Marquette	1	2	10	6	
Providence	1	2	9	7	
Cincinnati	0	3	9	7	
Pittsburgh	0	3	8	8	
Seton Hall	0	3	7	10	
(n) Ranking in Jan. 9 AP/Jan. 3 ESPN-USA Today polls					

BIG EAST Player of t	the \	Week
----------------------	-------	------

Nov. 21	Skylar Diggins, Notre Dame
Nov. 28	Jasmine Crew, Seton Hall
Dec. 5	Laura Sweeney, Villanova
Dec. 12	Sugar Rodgers, Georgetown
Dec. 19	Natalie Novosel, Notre Dame
Dec. 26	Sugar Rodgers, Georgetown
Jan. 2	Sugar Rodgers, Georgetown
Jan. 9	Skylar Diggins, Notre Dame

#### **BIG EAST Freshman of the Week**

Nov. 21	Kaleena Mosqueda-Lewis, Connecticut
Nov. 28	Kaleena Mosqueda-Lewis, Connecticut
Dec. 5	Kaleena Mosqueda-Lewis, Connecticut
Dec. 12	Kaleena Mosqueda-Lewis, Connecticut
Dec. 19	Brittany Hrynko, DePaul
Dec. 26	Brianna Kiesel, Pittsburgh
Jan. 2	Markisha Wright, Notre Dame
Jan. 9	Bria Smith, Louisville

#### **Upcoming BIG EAST Games**

<u>-p</u>	
Tuesday, January 10	
<ul> <li>Notre Dame at Georgetown (CBS SN)</li> </ul>	7:00p
<ul> <li>Providence at Connecticut (@Hartford-CPTV)</li> </ul>	7:00p
<ul> <li>Rutgers at Pittsburgh (Comcast Pittsburgh)</li> </ul>	7:00p
<ul> <li>Seton Hall at West Virginia</li> </ul>	7:00p
<ul> <li>Villanova at Marquette (CBS SN)</li> </ul>	9:00p
Wednesday, January 11	
<ul> <li>USF at Louisville</li> </ul>	7:00p
<ul> <li>St. John's at Syracuse</li> </ul>	7:00p
Saturday, January 14	
<ul> <li>Connecticut at Villanova (CPTV)</li> </ul>	2:00p
<ul> <li>Louisville at Rutgers</li> </ul>	2:00p
<ul> <li>West Virginia at Providence</li> </ul>	2:00p
<ul> <li>Notre Dame at Cincinnati</li> </ul>	3:00p
<ul> <li>USF at Seton Hall (BIG EAST TV)</li> </ul>	4:00p
<ul> <li>Pittsburgh at DePaul</li> </ul>	8:00p
Sunday, January 15	
<ul> <li>Syracuse at Georgetown (ESPNU)</li> </ul>	Noon
• Marquette at St. John's (@Madison Sq. Gdn.)	2:30p
Monday January 16	

Monday, January 16	
North Carolina at Connecticut (@Storrs-ESPN2)	7:00p

uesuay, January 17	
Pittsburgh at Notre Dame	7:00p
<ul> <li>DePaul at USF (Bright House Network)</li> </ul>	7:00p
<ul> <li>Rutgers at St. John's (CBS SN)</li> </ul>	7:00p
Penn at Villanova	7:00p
Chesapeake Energy Capital Classic (@Charleston	n, W.Va.)
West Virginia vs. Marshall (WV PBS)	7:00p
<ul> <li>Georgetown at Marquette (CBS SN)</li> </ul>	9:00p

· - indicates BIG EAST Conference game All times Eastern and subject to change



home games, logging 20 Purcell Pavilion sellouts, including 14 in the past three seasons alone, and three this year (most recently on Jan. 7 vs. Connecticut).

- The Fighting Irish have become a regular fixture in the WNBA Draft in recent years. as seven Notre Dame players have been selected in the past 11 seasons. Charel Allen was the most recent Fighting Irish player to be chosen, going to the Sacramento Monarchs in the third round (43rd overall pick) of the 2008 WNBA Draft. Ruth Riley (San Antonio) was active in the league during the '11 season, helping the Silver Stars return to the playoffs for the fifth consecutive season. Three of Notre Dame's eight WNBA alums have won a total of four league championships - Riley won a pair of crowns with the Detroit Shock (2003 Finals MVP, 2006), Coquese Washington toiled for the 2000 Houston Comets, while Jacqueline Batteast was Riley's teammate on the 2006 title-winning squad in Detroit.
- For the fifth year in a row, the Fighting Irish posted a perfect 100-percent Graduation Success Rate (GSR), according to figures released by the NCAA in October. What's more, since Muffet McGraw became head coach in 1987, every Notre Dame women's basketball player who has completed her athletic and academic eligibility at the University has earned her bachelor's degree (a 64-for-64 success rate). The Fighting Irish also are one of only four schools in the past four years to record a 100-percent GSR and play for a national championship in the same season.

#### A Quick Look At Georgetown

After posting its third consecutive 20-win season and advancing to the NCAA Sweet 16 for the first time since 1993, Georgetown (13-3, 2-1 BIG EAST) is back for more this year, bouncing back from an early-season stumble to resume its rise up the national rankings after starting the year at No. 10/11 and appearing in the top 20 virtually all season long.

Speaking of rebounding, the Hoyas did just that, putting the sting of a midweek home loss to No. 20/18 DePaul behind them on Saturday with a 66-56 victory at USF. Georgetown got double-doubles from its two senior forwards, Tia Magee (12 points, 11 rebounds) and Adria Crawford (12 points, 10 rebounds), while junior guard Sugar Rodgers also dropped in 12 points and added four steals.

Despite her off-shooting night in Tampa, Rodgers still comfortably leads the BIG EAST in scoring (20.1 ppg.) and three-pointers per game (2.9), while ranking third in free throw percentage (.865) and fourth in steals (2.8 spg.), with all four totals also among the nation's best. Magee is second on the GU roster in scoring (11.4 ppg.) and tops in rebounding (7.1 rpg.), while senior guard Rubylee Wright is averaging 4.8 assists per game (including a BIG EAST-best 6.3 apg., in conference games).

Head coach Terri Williams-Flournoy is in her eighth season at Georgetown with a 133-98 (.576) record, and a 1-6 career record against Notre Dame.

#### **LAST IRISH GAME vs. GEORGETOWN**

#11/10 Notre Dame 80, #16/17 Georgetown 58 January 18, 2011 Purcell Pavilion (Notre Dame, Ind.)

#### Georgetown (58)

Player	min	fg-a	3fg-a	ft-a	reb	ast	pf	tp
Magee	23	2-8	1-2	2-5	4	1	4	7
Crawford	16	2-3	0-0	1-2	1	0	4	5
Wright	36	5-10	2-4	1-3	5	6	3	13
Rodgers	32	5-13	3-6	2-2	6	3	4	15
McNutt	37	3-9	1-6	0-0	4	2	2	7
White	11	0-0	0-0	0-1	3	1	2	0
McBride	14	3-4	0-0	0-0	2	0	1	6
Wilson	17	1-2	0-0	1-2	2	0	2	3
Williams	5	0-1	0-0	0-2	1	2	1	0
Powell	3	0-0	0-0	0-0	0	0	0	0
Roche	6	1-1	0-0	0-0	0	1	1	2
Team					2			
Totals	200	22-51	7-18	7-17	30	16	24	58

#### Notre Dame (80)

Player	min	fg-a	3fg-a	ft-a	reb	ast	pf	tp
Peters	33	1-3	0-0	2-4	12	0	1	4
Bruszewski	24	4-10	0-0	2-4	4	3	4	10
Diggins	35	6-12	2-5	8-10	4	6	3	22
Novosel	31	6-8	2-2	5-7	1	1	2	19
Mallory	35	4-7	3-6	3-4	2	4	4	14
Achonwa	20	3-5	0-0	0-0	7	1	2	6
Miller	7	1-1	0-0	0-0	2	1	2	2
Turner	14	1-2	1-1	0-0	1	1	1	3
Braker	1	0-0	0-0	0-0	1	0	1	0
Team					2			
Totals	200	26-48	8-14	20-29	36	17	20	80

Georgetown Notre Dame 35 80

FG Pct: Georgetown 43.1, Notre Dame 54.2. 3-PT FG Pct: Georgetown 38.9, Notre Dame 57.1. FT Pct: Georgetown 41.2, Notre Dame 69.0. Turnovers: Georgetown 21, Notre Dame 19. **Blocked Shots:** Georgetown 3 (Wilson 2), Notre Dame 4 (Peters 2). **Steals:** Georgetown 12 (Wright 3), Notre Dame 10 (Diggins, Novosel, Mallory 2). Technical Foul: Crawford (GU). Attendance: 8,614.

#### **The Notre Dame-Georgetown Series**

Tuesday will mark the 28th time Notre Dame and Georgetown have met on the hardwood, with the Fighting Irish holding a 24-3 edge in the series, including a 9-2 lead at McDonough Arena. However, the Hoyas won, 76-66 the last time the teams played in Washington, D.C., back in 2009-10.

Notre Dame also is 20-2 all-time against Georgetown since joining the BIG EAST Conference in 1995-96, with an 18-2 record in regularseason league play.

#### **The Last Time Notre Dame And Georgetown Met**

Skylar Diggins scored 17 of her 22 points in the first half and added six assists to lead No. 11/10 Notre Dame to an 80-58 win over No. 16/17 Georgetown on Jan. 18, 2011, at Purcell Pavilion.

Natalie Novosel added 19 points, Brittany Mallory had 14, and Devereaux Peters pulled down 12 rebounds for the Fighting Irish.

Sugar Rodgers had 15 points and six rebounds, and Rubylee Wright added 13 points and six assists for the Hoyas.

Notre Dame finished the first half on an 11-2 run and went into the locker room with a 45-33 lead. Georgetown left six points on the board as the Hoyas missed the front end of the bonus on three straight trips to the line in last few minutes

Georgetown's full-court press forced the Fighting Irish into three guick turnovers early in

the second half before Novosel stole the ball for a layup that put the Fighting Irish up 59-42 with 14:44 to play.

#### The Last Time Notre Dame And **Georgetown Met At McDonough Arena**

It was been a season of firsts for the Georgetown Hoyas. A record 16-game winning streak, and at No. 14, their highest ranking ever. Now, there's a new superlative: Biggest win in school history.

On Feb. 20, 2010, the Hoyas knocked off No. 4 Notre Dame 76-66 before a record crowd of 2,417 at McDonough Arena. The win might have been a stunner nationally, but there was no enormous celebration. No rushing the court, no players jumping up and down.

Sugar Rodgers had 24 points, while Adria Crawford added 18 points and Latia Magee had 17 for the Hoyas.

Georgetown took a 45-42 lead with 14:51 remaining on a three-pointer by Rodgers and built a 58-47 lead with 8:17 remaining. They withstood a late rally by the Fighting Irish, who closed to 62-60 on Natalie Novosel's two free throws with 5:21 to play. Georgetown scored the game's last seven points to secure the win.

Ashley Barlow led Notre Dame with 21 points. Leading scorer Skylar Diggins was held

Rodgers didn't start for the first time because it was senior day, and GU head coach Terri Williams-Flournoy started seldom-used senior captain Kenya Kirkland instead. By the time Rodgers reported in, Notre Dame was leading 9-2, and then she got to work, quickly scoring 13 points and giving the Hoyas a 22-17 lead with 9:54 to play in the half.

Georgetown surrendered the lead late in the half, but Magee's layup with 1:26 to go in the half gave them a 31-30 lead, and they were ahead 33-30 at the break.

The Fighting Irish were playing their second straight game without Lindsay Schrader, the team's third-leading scorer and leading rebounder, who was out because of a sprained left ankle. Without Schrader, they lost 76-71 at No. 25 St. John's four days earlier.

#### Other Notre Dame-Georgetown **Series Tidbits**

- · Notre Dame's 24 series wins over Georgetown are tied for the second-most against one opponent in school history; the Fighting Irish have 31 victories over Marquette and 24 wins against Valparaiso and Syracuse. Notre Dame also has at least 20 series wins over Dayton (22), Detroit (22), Loyola-Chicago (21), Butler (20), St. John's (20), Seton Hall (20) and Xavier (20).
- Notre Dame has held Georgetown to fewer than 70 points in 19 of its 22 BIG EAST Conference meetings, going 19-0 in such games. The lone exceptions at came at McDonough Arena in Washington - Jan. 7, 2004 (76-73 GU), Jan. 19, 2008 (104-86 ND) and Feb. 20, 2010 (76-66 GU).
- The past four series games at McDonough Arena have been very tight, with three decided by 10 points or fewer (two by one possession), and each side winning twice.

#### **Notre Dame In the Polls**

Associated Press Poll

SEASON HIGHS

ASSOCIATED PIESS POIL						
			Weeks	Ranked		
Week	Pts	Rank	11-12	All-Time		
Oct. 29, 2011 (Pre)	934 (6)	2	1	217		
Nov. 14, 2011	935 (4)	2	2	218		
Nov. 21, 2011	888	4	3	219		
Nov. 28, 2011	902	3	4	220		
Dec. 5, 2011	895	3	5	221		
Dec. 12, 2011	896	3	6	222		
Dec. 19, 2011	926	3	7	223		
Dec. 26, 2011	927	3	8	224		
Jan. 2, 2012	903	3	9	225		
lan 0 2012	935	2	10	226		

935 (6) 2

10\*

|--|

			Weeks	<u>s Ranked</u>
Week	Pts	Rank	11-12	All-Time
Nov. 1, 2011 (Pre)	728 (5)	2	1	210
Nov. 15, 2011	734 (2)	2	2	211
Nov. 22, 2011	701	3	3	212
Nov. 29, 2011	704	3	4	213
Dec. 6, 2011	711	3	5	214
Dec. 13, 2011	713	3	6	215
Dec. 20, 2011	717	3	7	216
Dec. 27, 2011	715	3	8	217
Jan. 3, 2012	714	3	9	218
Jan. 10, 2012	TBA			
SEASON HIGHS	734 (5)	2	9*	49*
* - auront atmak of pall apr		first sla	aa wataa ii	noronthoooo

- For the third consecutive time, both teams will come into their matchup ranked in the Associated Press poll after that feat had not been occurred in the first 25 games of the series (which dates back to January 1983).
- Georgetown is one of three BIG EAST schools (along with Providence and West Virginia) against whom the Fighting Irish have scored at least 100 points in a single game, reaching the century mark on Jan. 19, 2008 (104-86 win at McDonough Arena).
- Notre Dame junior guard Skylar Diggins and Georgetown junior guard Sugar Rodgers both were 2009 McDonald's High School All-Americans and teammates on the East squad that dropped a narrow 69-68 decision to the West in Coral Gables, Fla. Diggins scored a game-high 18 points, while Rodgers joined her in double figures with 10 points.
- Diggins and Rodgers also met in the finals of the Girls' 3-Point Shootout at the 2009 Powerade Jam Fest (held in conjunction with the McDonald's game); Diggins wound up edging Rodgers, 14-12, to win the title.
- Before matriculating to college, Notre Dame fifth-year senior guard Brittany Mallory and Georgetown senior forward Adria Crawford were AAU teammates with the Fairfax (Va.) Stars. GU assistant coach Keith Brown also worked in the Stars program from 2006-07, piloting its U15 and U16 squads, while Mallory's father, **Bob**, also spent time as an assistant coach in the Stars program.

#### **Diggins Named BIG EAST Player Of The Week**

For the second time this season, and the third time in her career, junior guard Skylar Diggins has been selected as the BIG EAST Conference Player of the Week, it was announced Monday afternoon by the conference office. Diggins **National Polls Associated Press Poll** 

• J	anuary 9, 2012: Poll #10			
	Team (First-Place Votes)	Rec	Pts	LW
1_	◆Baylor (39)	15-0	975	1
2	NOTRE DAME	15-1	935	3
3	<b>◆</b> Connecticut	12-2	879	2
4	Stanford	13-1	863	4
<u>5</u>	Maryland	16-0	825	5
	<b>♦</b> Tennessee	12-3	769	6
7	<b>♦</b> Duke	12-2	744	7
8	♦Rutgers	13-2	673	10
9	♦Kentucky	14-2	631	11
10	Texas Tech	14-0	609	13
11	Ohio State	15-1	572	8
12	Texas A&M	10-3	532	ç
13	Miami (Fla.)	12-3	460	12
14	Wisconsin-Green Bay	13-0	435	17
15	Nebraska	14-1	389	19
16	<b>♦Louisville</b>	13-3	346	14
17	<b>♦Purdue</b>	13-3	344	18
18	◆Georgetown	13-3	332	15
19	Georgia	13-3	300	16
20	Delaware	12-1	285	21
21	◆DePaul	14-3	197	20
22	North Carolina	12-3	180	25
23	Gonzaga	14-2	106	_
24	South Carolina	14-2	93	_
25	Vanderbilt	13-2	60	24
Oth	ners Receiving Votes: Penn St	ate 59, LSU	34, Ge	orgia
_				

Tech 15, Kansas State 13, Michigan State 7, Kansas 4, Michigan 4, ◆St. John's 2, Texas 2, St. Bonaventure 1.

#### **ESPN/USA Today/WBCA Coaches' Poll**

• J	anuary 3, 2012: Poll #9			
	Team (First-Place Votes)	Rec	Pts	LW
1_	◆Baylor (29)	13-0	773	1
2	◆Connecticut (2)	11-1	742	2
3	NOTRE DAME	13-1	714	3
	Stanford	11-1	684	4
4 5 6	Maryland	14-0	650	5
6	♦Duke	10-2	611	7
7	<b>♦</b> Tennessee	9-3	590	8
8	Texas A&M	9-2	543	9
9	<b>♦Kentucky</b>	12-2	509	6
10	♦Rutgers	11-2	482	11
11	Ohio State	15-0	478	12
12	<b>♦Louisville</b>	12-2	411	13
13	Miami (Fla.)	11-3	394	10
<u>14</u>	Wisconsin-Green Bay	12-0	378	14
15	Georgia	12-2	341	15
<u>16</u>	♦Georgetown	12-2	321	16
17	Texas Tech	12-0	261	18
18	<b>♦</b> DePaul	13-2	236	19
<u>19</u>	Penn State	11-3	182	17
20	Delaware	10-1	153	20
21	Vanderbilt	12-1	146	21
22	<b>♦</b> Purdue	12-3	136	21
23	North Carolina	11-2	130	23
24	Gonzaga	12-2	68	24
25	Texas	10-2	64	25
Oth	ners Receiving Votes: Nebrask	a 50, Geor	gia Tec	h 12,

Kansas 10, Michigan 4, South Carolina 2.

LW = last week

♦ = 2011-12 Notre Dame opponent



Georgetown





#### **Notre Dame Leads Series 24-3**

HULL L	aille Leaus	<u>JGI 163 /</u>	LT-J
Date	Site	Result	Score
1/6/83	Washington	W	78-68
12/8/84	Notre Dame	W	72-49
12/2/88	Charlottesville,	Va.1 L	60-70
12/30/92	Notre Dame	W	78-72 (ot)
12/30/93	Washington	W	83-62
1/21/96	Notre Dame	W	92-61
2/10/96	Washington	W	81-63
1/25/97	Notre Dame	W	67-63
3/3/97	Storrs, Conn.2	W	83-43
1/6/98	Washington	W	69-44
2/18/98	Notre Dame	W	80-54
1/2/99	Washington	W	93-61
1/8/00	Washington	W	82-60
1/29/00	Notre Dame	W	87-56
2/24/01	Notre Dame	W	65-53
3/4/01	Storrs, Conn.3	W	89-33
2/23/02	Washington	W	86-66
2/5/03	Notre Dame	W	74-49
1/7/04	Washington	L	73-76
2/4/04	Notre Dame	W	66-52
2/12/05	Notre Dame	W	72-58
1/21/06	Washington	W	54-52
2/21/07	Notre Dame	W	73-48
1/19/08	Washington	W	104-86
1/10/09	Notre Dame	W	84-63
2/20/10	Washington	L	66-76
1/18/11	Notre Dame	W	80-58

1 = Investors Women's Classic (first round)

2 = BIG EAST Championship (semifinal) 3 = BIG EAST Championship (quarterfinal)

Series Scoring	Total	Average
Notre Dame	2,091	77.4
Georgetown	1,596	59.1

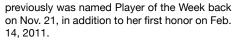
Current Win Streak: Notre Dame - 1 game Muffet McGraw vs. Georgetown: 22-3 Terri Williams-Flournoy vs. Notre Dame: 1-6 McGraw vs. Williams-Flournoy: McGraw leads 6-1 ND Biggest Win: 56 (89-33 on 3/4/01) GU Biggest Win: 10, twice (MR: 76-66 on 2/20/10) ND Longest Win Streak: 15 (1992-2003)

GU Longest Win Streak: 1, three times (MR: 2010)

#### THE TALE OF THE TAPE

	ND	GU
Overall/BIG EAST record	15-1/3-0	13-3/2-1
AP/ESPN-USA Today poll*	2/3	18/16
SCORING		
Points scored per game	84.4	62.8
Points allowed per game	50.1	50.6
Field goal percentage	.479	.360
Three-point percentage	.338	.292
Free throw percentage	.742	.669
REBOUNDING Rebounds per game Opponent rebs. per game Rebounding margin	41.9 32.6 +9.3	41.0 37.8 +3.2
OTHER		
Assists per game	19.2	12.9
Turnovers per game	16.9	15.9
Assist/turnover ratio	1.14	0.81
Blocked shots per game	3.9	3.8
Steals per game	15.7	11.3

<sup>\* -</sup> rankings from Jan. 9 AP poll/Jan. 3 ESPN-USA Today poll



This marks the 73rd time a Fighting Irish women's basketball player has earned a BIG EAST weekly award (42 Players of the Week, 31 Freshmen of the Week), the second-most selections in conference history despite the fact Notre Dame joined the BIG EAST in 1995-96, a full 14 seasons after the league began sponsoring women's basketball (1982-83).

The BIG EAST Preseason Player of the Year and a consensus preseason All-America selection, as well as a candidate for the State Farm Wade Trophy, John R. Wooden Award and Naismith Trophy (each of which go to the nation's top women's college basketball player), Diggins averaged 18.0 points and 2.5 steals per game last week while helping Notre Dame extend its winning streak to 12 games with BIG EAST wins at Seton Hall and at home against then-No. 2 Connecticut (the latter breaking the Huskies' 57game regular season conference winning streak).

On Jan. 4, Diggins scored a team-high 14 points and added a game-high three assists as the Fighting Irish rolled to a 74-36 victory at Seton Hall, posting one of their largest wins ever at SHU's Walsh Gymnasium.

Three days later in a nationally-televised game at Purcell Pavilion, Diggins scored 16 of her teamhigh 22 points after halftime, and fueled a key 12-2 second-half run (eight points, two steals, one rebound in a span of 3:03) as Notre Dame rallied from an eight-point second-half deficit to defeat Connecticut in overtime, 74-67. Diggins also chalked up a game-high four steals as the Fighting Irish defense harassed the Huskies into a season-high 27 turnovers, more than double their season average entering the game and the third-highest total in UConn women's basketball history (most in more than four seasons).

#### Start Me Up

For the second time in three years, and the third time in school history, Notre Dame has opened with a 15-1 record or better.

In their 2000-01 national championship

season, the Fighting Irish opened with a schoolrecord 23-game winning streak, while in 2009-10, Notre Dame won its first 15 games before losing at Connecticut in its 16th outing.

16-0

**♦15-1** 

15-1

14-2

#### Streak Stats

Notre Dame's current 12-game winning streak is tied for the fifth-longest success string in program history (at any time), and it's the longest since a 15-game run to begin the 2009-10 season.

ND Longest				
Winning Streaks				
23	2000-01			
20	1999-2000			
15	2009-10			
15	1990-91			
♦12	2011-present			
12	1989-90			

**Notre Dame** 

**Best 16-Game Starts** 

2000-01

2009-10

2008-09

2011-present

#### **Fighting Irish Scoring Early TKOs**

Part of Notre Dame's success this season can be traced to its penchant for jumping out to huge early leads and then keep its foot on the gas the rest of the way.

In 10 games this year, the Fighting Irish have charged to a 20-point lead inside the opening 13 minutes of the game, going on to win all 10 of those contests by an average of 50.2 points per game.

Overall, Notre Dame is outscoring its

Indiana State .......... 22-2 (13:59 left) (led 39-9 with 9:35 left in 1st half) Hartford ...... 31-10 (9:46) (led 42-12 with 5:41 left in 1st half) .... 28-7 (7:47) Penn ..... (led 32-7 with 6:32 left in 1st half) at Creighton.....23-3 (10:56) (led 30-3 with 5:38 left in 1st half) Marguette ...... 34-14 (8:21) (led 49-21 with 1:29 left in 1st half) at #12/14 Purdue......25-5 (10:14) (led 35-11 with 4:48 left in 1st half) UCF ......26-5 (12:31) (led 39-7 with 6:58 left in 1st half) Longwood ......27-0 (12:33) (led 45-12 with 1:15 left in 1st half) at Mercer ...... 33-6 (12:11) (led 55-15 with 4:55 left in 1st half) at Seton Hall.....29-9 (7:11) (led 49-16 with 0:00 left in 1st half)

ND Game-Opening Runs

opponents in the first half this season by nearly a 2-to-1 margin (712-391), with an average halftime score of 44-24.

#### 'Tis The Season For Taking

Fueled by its aggressive defense, Notre Dame has been in the taking mood this year, forcing its opponents into at least 20 turnovers in 12 games thus far, with Fighting Irish foes averaging 26.6 giveaways per game, and Notre Dame chalking up a +9.69 turnover margin that is second-best in the nation.

The Fighting Irish wasted little time in setting the tone for their opponents this season, forcing a combined 112 turnovers in their first three games, an average of 37.3 per night, and converting those into 142 points (47.3 ppg.). That run was highlighted by an opponent season-high 46 turnovers against Akron on Nov. 11 at Purcell Pavilion, the third-most takeaways in school history, and second-most in the program's Division I era (49 vs. New Hampshire on Nov. 12, 2010).

The Fighting Irish have been especially hard on opponents in their nine home games this season, forcing 30.7 turnovers per game and collecting at least 19 in each Purcell Pavilion contest thus

#### The Five-Finger Discount

Notre Dame comes into Tuesday's game ranked second in nation in steals with 15.7 thefts per game. The Fighting Irish also have recorded double-digit steals in 12 games this season, including three contests with 20-plus steals.

Highlighting this year's takeaway brigade for Notre Dame was a season-high 29-steal performance in the opening night victory against Akron on Nov. 11 at Purcell Pavilion. The Fighting Irish followed that up two days later with 25 thefts in a win over Indiana State, and nabbed 26 steals in a Dec. 28 win over Longwood.

Prior to last season, Notre Dame had posted 23 steals in a game just seven times in the first 33 years (and 991 games) of the Fighting Irish women's basketball program, and only three games with 25-plus steals in that time, none since a then-record tying 29 steals at Saint Louis on Jan. 31, 1991. What's more, Notre Dame had not earned a conference steals title since 1989-90, when it led the Midwestern Collegiate Conference (now the Horizon League) with 10.9 spg.



1-0

3-0

Yet, in the past two years (55 games), the Fighting Irish have had eight 23-steal games, with five outings of at least 25 thefts, and they claimed last year's BIG EAST steals crown with 11.8 steals per game during regular-season league play.

Individually, Notre Dame has eight different players with double-digit steals this season (including four with at least 30 thefts), led by fifth-year senior guard **Brittany Mallory**, who is third in the conference at 2.8 steals per game, and junior guard **Skylar Diggins** who is sixth in the BIG EAST at 2.7 spg.

#### **Helping Hands**

Continuing a trend from last season, Notre Dame has shared the basketball very well during the first 16 games of the year.

The Fighting Irish are second in the BIG EAST (and third in the nation) at 19.2 assists per game, including a season-high 29 assists against Marquette on Dec. 7 (one of nine 20-assist contests this year).

Individually, junior guard **Skylar Diggins** is 15th in the nation in assists (BIG EAST-best 5.6 apg.) and 18th in the country with a 2.28 assist/turnover ratio (second in the conference).

What's more, Notre Dame has assisted on 63.7 percent of its field goals this season (307 of 482), compared to last year when the Fighting Irish registered assists on 60.9 percent of their baskets (669 of 1,099), with 16 games of at least 20 assists

#### **Experience Matters**

Notre Dame has benefited from an experienced lineup this season, using the same starting five (guards **Skylar Diggins**, **Brittany Mallory**, **Kayla McBride** and **Natalie Novosel**, and forward **Devereaux Peters**) for all but two games this year (Dec. 30 at Mercer, when senior guard and Atlanta-area native **Fraderica Miller** earned the nod in her homecoming game; Jan. 7 vs. No. 2 Connecticut).

The foundation of this stable lineup has been the quartet of Diggins, Mallory, Novosel and Peters, who also started 34 of 39 games last year (Mallory missed two games with an ankle injury and came off the bench for two more, while Diggins relinquished her starting spot for Senior Day last year to allow walk-on forward **Mary Forr** to make the start). In the four games Mallory was not in the lineup last year, McBride earned the first starts of her college career.

Collectively, the current Notre Dame lineup has started 275 games in their careers (Diggins-84, Novosel-59, Peters-58, Mallory-56, McBride-18).

#### **Spread The Wealth**

Notre Dame has featured a balanced offense thus far, with at least three players scoring in double figures in 14 games, and at least four double-digit scorers in eight games.

During the past three seasons (2009-10 to present), Notre Dame is 42-4 (.913) when it has at least four players score in double figures, with two of those losses coming in overtime (March 28, 2010 - 77-72 vs. Oklahoma in NCAA Sweet 16 at Kansas City; Nov. 18, 2010 - 86-83 in double overtime vs. UCLA at Purcell Pavilion)

and a third by a single point (Feb. 28, 2011 - 70-69 at DePaul).

The Fighting Irish also have had six different players lead them in scoring this season (including six different top scorers in the past 10 games). Four of the six leading scorers this year also have registered at least one 20-point game to date, while nine different Notre Dame players have scored in double figures at least once this year.

#### **Improvement Continues On The Glass**

After averaging 37.2 rebounds in its first six games (and holding the upper hand in that category only three times, with an aggregate minus-2 rebounding margin), Notre Dame has featured a marked improvement on the boards since its return from the Bahamas after the Thanksgiving weekend.

In their last 10 games, the Fighting Irish are averaging 44.7 rebounds a night, with an average rebounding margin of +15.0 rpg. Furthermore, Notre Dame has grabbed at least 40 rebounds nine times in the past 10 games after not reaching that mark once in its first six contests.

For the season, Notre Dame ranks 16th in the country in rebounding margin at +9.3 rpg.

#### **A Rally To Remember**

Notre Dame tied a school record by digging out of an 18-point second-half hole to defeat No. 7/6

Duke, 56-54 on Nov. 26 in the Junkanoo Jam Freeport Division championship game at St. Georges High School in Freeport.

Bahamas.

# ND Largest Comeback Wins 18 vs. Duke (11/26/11) - W, 56-54 (trailed 38-20 - 19:15 left in 2nd) 18 at Vanderbilt (12/30/08) - W, 59-57 (trailed 46-28 - 15:56 left in 2nd) 16 vs. Connecticut (3/30/01) - W, 90-75 (trailed 47-31 - 2:02 left in 1st) 15 vs. Pittsburgh (2/28/06) - W, 72-65 (trailed 38-23 - 2:26 left in 1st)

Nearly three years earlier on Dec. 30, 2008, the Fighting Irish trailed 46-28 at No. 20/19 Vanderbilt with 15:56 remaining and came back to win, 59-57 at Memorial Gym in Nashville,

This year's comeback victory over Duke marked the fourth time in program history Notre Dame has ralled from a deficit of 15 points or more to post a victory, with all four of these comebacks occurring in the past 11 seasons.

#### **Beat The Clock**

Senior guard **Natalie Novosel** hit a running bank shot at the foul line as the buzzer sounded to give Notre Dame a 56-54 win over No. 7/6 Duke on Nov. 26 in the Junkanoo Jam Freeport Division championship game at St. Georges High School in Freeport, Bahamas.

Novosel's buzzer-beater was the first winning shot at the horn by a Notre Dame player since Jan. 10, 2006, when **Megan Duffy** scored the last of her career-high 32 points with an off-handed layup at the overtime siren to earn a 67-65 win over Marquette at Purcell Pavilion.

Notre Dame also has had several players nail winning shots in the final minute of games during recent seasons. Prior to Novosel, **Ashley Barlow** was the last Fighting Irish player to pull

# Day of the Week Sunday Monday Tuesday Wednesday Thursday Friday Saturday Time of Game Day games (before 6 p.m local time) Night games (6 p.m. or later local time)

Location	
Home games	9-0
Road games	4-1
Neutral site games	2-0
Halftime score	
Leading at the half	13-0
Tied at the half	1-0
Trailing at the half	1-1
Individual scoring	

Two or fewer double-figure scorers	1-0
Three double-figure scorers	6-1
Four double-figure scorers	3-0
Five or more double-figure scorers	5-0
Rebounding margin	
Crah mara rahaunda than annananta	10.0

Grab more rebounds than opp	onents 12-0
Grab same number of rebound	ds 1-0
Grab fewer rebounds than opp	ponents 2-1
Field goal shooting	
Higher pct. than opponent	14-0
Samo not as apparent	0.0

nigher pct. than opponent	14-0
Same pct. as opponent	0-0
Lower pct. than opponent	1-1
Shoot 45% or better	8-0
Shoot less than 45%	7-1
Hold opponent under 40%	12-0
Free throw margin	
Make more free throws	13-0

Make same number of free throws	2-0
Make fewer free throws	0-1
Turnovers	
Commit fewer turnovers	13-0
Commit same number of turnovers	0-1

Commit more turnovers

Miscellaneous	
Vs. Top 25 (AP or ESPN/USA Today polls)	4-1
On commercial television	3-1
In white jerseys	8-0
In alternate white jerseys (green trim)	2-0
In alternate white jerseys (pink trim)	0-0
In blue jerseys	5-1
In green jerseys	0-0

Margin of Victory	
1-5 points	1-0
6-10 points	2-0
11-15 points	0-1
16-20 points	1-0
21+ points	11-0
In overtime games	1-0

1-0
1-0
1-0
1-0
3-0
1-0
0-1
1-0
1-0
1-0
1-0
2-0
1-0
1-0

Southeastern	1-0
Month	
November	5-1
December	8-0
January	2-0
February	0-0
March	0-0
April	0-0





#### **Notre Dame Quick Facts**

Official Name: University of Notre Dame

Location: Notre Dame, Ind.

Enrollment: 8,372 (undergraduate) / 11,985 (overall)

Founded: 1842 Colors: Gold and Blue Nickname: Fighting Irish

School Fight Song: Notre Dame Victory March

Conference: BIG EAST

Arena: Purcell Pavilion at the Joyce Center (cap. 9.149)

President: Rev. John I. Jenkins, C.S.C.

Provost: Thomas G. Burish

Executive Vice President: John Affleck-Graves NCAA Faculty Representative: Patricia Bellia

**Director of Athletics:** Jack Swarbrick

Senior Deputy Athletics Director/SWA: Missy Conboy Associate Athletics Director (WBB): Jill Bodensteiner

Head Coach: Muffet McGraw (Saint Joseph's (Pa.) '77)

Record: 659-253 (.723) - 30th season At Notre Dame: 571-212 (.729) - 25th season

At Purcell Pavilion: 286-54 (.841)

Associate Head Coach:

Jonathan Tsipis (North Carolina '96) - 9th season

Associate Coach:

Carol Owens (Northern Illinois '90) - 12th season

**Assistant Coach:** 

Niele Ivey (Notre Dame '00) - 5th season

**Coordinator of Basketball Operations:** 

Stephanie Menio (Pittsburgh '04) - 7th season

Associate Director of Operations & Technology:

Angie Potthoff (Penn State '97) - 7th season Athletic Trainer: Anne Marquez

Strength & Conditioning Coach: Craig Cheek

Academic Counselor: Chad Grotegut

Equipment Manager: Kathy Speybroeck

Student Managers:

Lucy Eckard (Sr., Orinda, Calif.) Nick Sigmund (Sr., Lakewood, III.)

#### **Women's Basketball History**

35th Season:

1st game, Dec. 3, 1977 vs. Valparaiso (W, 48-41)

All-Time Record: 735-311 (.703)

**Record At Purcell Pavilion:** 35th season, 363-88 (.805)

Record In The BIG EAST (regular season):

17th season, 204-63 (.764)

Conference/Membership Affiliations:

AIAW D-III independent (1977-78 through 1979-80)

AIAW D-I independent (1980-81)

NCAA D-I independent (1981-82 through 1982-83) North Star (1983-84 through 1987-88)

\*Midwestern Collegiate (1988-89 through 1994-95) BIG EAST (1995-96 to present)

Regular-Season Conference Championships (8):

North Star - 1985, 1986

\*Midwestern Collegiate - 1989, 1990, 1991, 1994, 1995 BIG EAST - 2001

Conference Tournament Championships (5):

North Star - N/A

\*Midwestern Collegiate - 1989, 1990, 1991, 1992, 1994 BIG EAST - None

NCAA Championship Appearances (18):

National Champion - 2001

National Finalist - 2011 Final Four - 1997, 2001, 2011

Elite 8 - 1997, 2001, 2011

Sweet 16 - 1997, 1998, 2000, 2001, 2003, 2004, 2008, 2010, 2011

Berths - 1994, 1996-2011

Consecutive NCAA Championship Appearances:

16 (1996-present)

NIT Appearances (4):

1986 (3rd place), 1989 (7th place), 1991 (8th place), 1995 (3rd place)

**Consecutive Postseason Appearances:** 

18 (1994-present); 17 NCAAs, 1 NIT

\* - now known as the Horizon League

off such late-game heroics, canning a threepointer with 34.2 seconds remaining to help Notre Dame take a 74-73 win at Syracuse on Jan. 30, 2010.

Another notable recent "beat-the-clock" moment for Notre Dame occurred on Dec. 5, 2007, when Charel Allen sank a foul-line jumper with 0.8 seconds remaining in overtime, lifting the Fighting Irish to an 86-84 win at Bowling Green.

#### **Captain Clutch**

The game-winning basket by senior guard/ tri-captain Natalie Novosel against No. 7/6 Duke on Nov.

26 was the fourth time in the past two seasons the Lexington, Ky., native had a hand in a go-ahead basket in the final 30 seconds of regu-

#### **Novosel In Crunch Time**

..... vs. #15 UCLA (go-ahead FG at :08.6 of 1st OT) 1/8/11 .....vs. #2 Connecticut (go-ahead FG with :30.8 left) 2/28/11 .....at #12/11 DePaul (assist on go-ahead FG by Devereaux Peters with :30 left) 11/26/11 .....vs. #7/6 Duke (winning FG with :00 left)

lation or overtime. What makes this run by Novosel even more remarkable is the fact that all four of her late-game performances came against top-15 opponents, with the past two coming away from home.

#### **The Model Of Consistency**

Senior guard/tri-captain Natalie Novosel has scored in double figures in 23 consecu-

tive games, dating back to March 7, 2011, when she had eight points in Notre Dame's 71-67 BIG EAST Championship semifinal win over No. 9/13 DePaul at the

#### ND Consecutive Games **Scoring In Double Figures**

76 Katryna Gaither

(Dec. 28, 1994-Jan. 21, 1997) 24 Beth Morgan

(Feb. 10, 1994-Jan, 19, 1995) 23 ♦Natalie Novosel (March 8, 2011-present)

22 Ruth Riley

(Dec. 3, 2000-Feb. 27, 2001)

22 Sandy Botham

(Dec. 4, 1987-Feb. 25, 1988)

XL Center in Hartford, Conn.

Novosel's 23-game double-digit scoring streak is the third-longest in school history, and the longest by a Fighting Irish player in 15

Aside from Novosel, Beth Morgan had a 24game run from 1994-95, while Katryna Gaither has staked an ironclad claim to the school record with a remarkable 76-game double-figure scoring streak from 1994-97.

#### The Diggins Factor

Notre Dame has posted a 75-15 (.833) record in the past three seasons, a mark that can be traced in no small part to the arrival of guard Skylar Diggins. The South Bend native has helped lead the Fighting Irish to a spot in the 2011 NCAA national championship game and a berth in the 2010 NCAA Sweet 16, as well as a 10-9 record against AP Top 25 teams (6-7 vs. the AP Top 10) and an active 57-game winning streak against unranked opponents since the start of the 2009-10 season.

Upon closer examination, Notre Dame's 15

#### 2011-12 Notre Dame Top Bench Scorers

Player	Points	Opponent/Date
Markisha Wright	24	at Mercer, 12/30/11
Natalie Achonwa	20	at Creighton, 12/4/11
Kaila Turner	17	at Mercer, 12/30/11
Natalie Achonwa	15	Kentucky, 12/18/11
Markisha Wright	14	Indiana State, 11/13/11
Natalie Achonwa	13	at Mercer, 12/30/11
Kaila Turner	13	UCF, 12/20/11
Natalie Achonwa	12	UCF, 12/20/11
Markisha Wright	12	Akron, 11/11/11
Kayla McBride	11	at Mercer, 12/30/11
Natalie Achonwa	11	at Purdue, 12/10/11
Kayla McBride	10	Connecticut, 1/7/12
Fraderica Miller	10	Longwood, 12/28/11
Fraderica Miller	10	Indiana State, 11/13/11
Game-high scorers in italic	'S	

losses in Diggins' career primarily have been verdicts that could have gone either way, with nine decided by single digits (five that were in doubt inside the final minute), and two that went to overtime.

PPG

FG%

APG

SPG

90p gms

30p wins

Opp <40p

A/TO ratio

Opp <50p 14

With Diggins in uniform, the Fighting Irish have posted two of the top 10 most prolific offensive seasons in school history, averaging 77.0 ppg. last year after logging 77.1 ppg. in her freshman season (and Notre Dame is on pace to go well beyond those figures this year).

#### In addition, thanks to Diggins' penchant

Opp TO/gm 20.5 23.1 NOTE: ND played 97 games in three years prior to Diggins' arrival for 2009-10 season, has played 90 games since.

**ND Before & Since** 

Skylar Diggins Arrival

72.7

11

15

2

.434

14.8

0.94

10.7

'07-09 '10-12

78.4

19

28

12

29

.469

17.9

1.05

13.3

for steals (she has a 2.31 spg. career mark), the Fighting Irish have recorded the top two singleseason steal marks in program history with 495 thefts last year and 450 steals the season before. Last season also saw Notre Dame post the third-best defensive scoring average in school history, allowing just 56.2 ppg. (the best since the 2000-01 Fighting Irish yielded 55.8 ppg. en route to the national champoionship).

#### A Grand Trio

Notre Dame has had two players score their 1,000th career point this season — senior guard

Natalie Novosel hit the milestone on a free throw with 14:20 remaining on Nov. 13 against Indiana State, while fifthvear senior forward De-

	ND 1,000-Point Scorers
13.	Lindsay Schrader ('05-'10) 1,429
14.	Shari Matvey ('79-'83) 1,373
15.	◆Skylar Diggins ('10-pres.) 1,334
17.	Megan Duffy ('02-'06) 1,290
18.	Mary Beth Schueth ('81-'85) 1,233
19.	♦Natalie Novosel ('09-pres.) 1,232
26.	Carrie Bates ('81-'85) 1,060
27.	Mollie Peirick ('94-'98) 1,034
28.	Devereaux Peters ('07-pres.) 1,026

vereaux Peters reached the landmark on a layup 16:52 left on Dec. 28 vs. Longwood.

Novosel currently ranks 19th in school history with 1,232 points, while Peters became the 30th member of the Fighting Irish 1,000-Point Club and presently stands 28th with 1,026 points.

Together with junior guard Skylar Diggins (15th with 1,334 points), Notre Dame has three

active players in that elite Fighting Irish club for the third time in school history. In both 2000-01 and 2009-10, Notre Dame also had three 1,000-point players on the roster, with the third reaching that total in her final career game (**Kelley Siemon** in 2001 NCAA national championship game vs. Purdue, **Melissa Lechlitner** in 2010 NCAA Sweet 16 game vs. Oklahoma).

The Fighting Irish could have a fourth player reach the scoring millennium later this season — fifth-year senior guard **Brittany Mallory** has 842 career points. Should Mallory hit the 1,000-point mark, it would be the first time in the 35-year history of Notre Dame women's basketball that a quartet of active 1,000-point scorers were on the roster at the same time.

What's more, Peters became the seventh player from Notre Dame's 2009-10 NCAA Sweet 16 team to reach the 1,000-point plateau during her career, along with Diggins, Novosel, Lechlitner, **Ashley Barlow** (ninth at 1,492), **Lindsay Schrader** (13th at 1,429) and **Becca Bruszewski** (24th at 1,148) — and that doesn't even include Mallory, who also was part of that season's 13-player roster.

#### **Game #16 Recap: Connecticut**

**Skylar Diggins** and Notre Dame ended another Connecticut run.

Diggins scored 22 points and **Natalie Novosel** added 20, including six free throws in overtime, to help the third-ranked Fighting Irish rally to beat No. 2 Connecticut, 74-67 on Saturday at Purcell Pavilion, snapping the Huskies 57-game BIG EAST regular season winning streak

"We knew it was going to be a game of runs. We played better in the second half. We knew we had to attack and we knew if we did, it would be worth it," said Diggins, who had 16 of her points in the second half and overtime.

The Fighting Irish, who hadn't beaten Connecticut at home since 2004, also topped the Huskies in the national semifinals last April, marking the first time they've won consecutive games against UConn — a feat not many teams have accomplished.

"We wanted to keep them under pressure," Diggins said. "We wanted to slow the ball down at the guards and we wanted to protect the home court."

The Fighting Irish (15-1, 3-0 BIG EAST) forced UConn into a season-high 27 turnovers (the third-most in that program's history) and held the Huskies without a field goal over the final 3:49 of regulation and all through the five-minute overtime period.

"Our defense late in the game was fantastic," Notre Dame head coach **Muffet McGraw** said. "We did a really good job down the stretch using the clock and getting to free throw line."

Connecticut (12-2, 2-1), which had beaten Notre Dame 12 consecutive times before losing to the Fighting Irish at the NCAA Women's Final Four last April in Indianapolis, got a game-high 25 points from **Bria Hartley**.

The Huskies, who hadn't lost a regular-season conference game since falling to Rutgers in 2008, had a 61-57 lead and the ball with just under four minutes left in regulation but couldn't hold off the Fighting Irish. UConn had several

chances late to ice the game with a lead but couldn't pull it off.

Diggins shot just 7-for-19 but came up with a big steal near the end of regulation that ended in the tying basket by **Kayla McBride** with 20.2 seconds left in the frenzied game that saw 10 ties and 11 lead changes before a green-clad sellout crowd at Purcell Pavilion. Notre Dame won despite shooting just 35.8 percent.

"Frustrating because it happened once at Baylor," Hartley said of the Huskies' only other loss this season. "When you have the ball and are up two, you should be able to win the game."

McBride also had a key basket in overtime and finished with 10 points and a career-high 12 rebounds for her first career double-double.

Hartley had a driving basket, a free throw and a three-pointer to spark a 10-2 UConn spurt as the Huskies opened up a 47-42 lead with 13 minutes remaining. After a timeout, she caught a long pass and hit another layup and Connecticut had built its lead to seven with 11 minutes to go.

Trailing by eight, the Fighting Irish rallied again as Diggins scored five straight points and **Devereaux Peters** got free for a layup after a mad scramble on the floor for a loose ball. The 9-2 run cut UConn's lead to 55-54.

After the eight-minute media timeout, Diggins sank a three-pointer to complete the 12-2 run and give the Fighting Irish a two-point lead. But UConn responded and **Caroline Doty** hit a three-pointer and then made an alert follow of a missed layup, giving the Huskies a 61-57 lead. That turned out to be UConn's final field goal.

"Skylar ignited us. She made a three, got to the rim, hit some free throws, really came on," McGraw said.

**Brittany Mallory** drove for a layup after a steal by Peters to narrow it to two with 1:49 remaining. After a missed shot by Doty, Novosel was fouled and made both free throws to tie the game with 1:10 left

**Tiffany Hayes** gave the lead back to the Huskies by hitting a pair from the line with 56 seconds left and UConn got the ball back after a missed shot by the Fighting Irish. But Diggins made the steal and McBride's ensuing basket tied it at 63.

UConn tried to set up for a final game-winning shot but freshman **Kaleena Mosqueda-Lewis** threw the ball away with 4.1 seconds to go — the Huskies' 24th turnover.

After a Notre Dame timeout, the Fighting Irish got the ball to Novosel, but her driving shot came up short at the buzzer, sending the game to overtime.

"We were plus two with a minute to play and we don't finish the game," Connecticut head coach **Geno Auriemma** said. "It just shows that we are not ready to win those kind of games. We have too many guys who have not been in that position before."

The Huskies also missed two of their first four free throw attempts in overtime, opening the way for the Fighting Irish and Novosel, who was 10-for-11 for the game, making her final 10 foul shots (all eight in the final 1:10 of regulation plus overtime) after missing her first attempt.

"We have to make free throws at the end of the game, too. Notre Dame took advantage of the opportunities we gave them," Auriemma

## Notre Dame Superlatives In The BIG EAST Era (1995-96 to present)

**Longest winning streak:** 23 games (Nov. 17, 2000-Feb. 14, 2001)

**Longest BIG EAST winning streak:** 15 games (Jan. 5-Feb. 22, 2000)

Longest losing streak: 3 games, four times (most recently: Feb. 24-March 3, 2007)

Longest BIG EAST losing streak: 3 games, twice (most recently: Feb. 24-March 3, 2007)

\*Most points scored in a game: 128 at Mercer, Dec. 30, 2011

Most points scored in a BIG EAST game: 111 vs. West Virginia, Jan. 7, 1999

Fewest points scored in a game: 38 vs. Villanova, Jan. 24, 2004

Fewest points scored in a non-BIG EAST game: 39 vs. Villanova, March 9, 2003 (tournament)

Most points allowed in a game: 106 by Connecticut, Dec. 8, 1998

Most points allowed in a non-BIG EAST game: 96 by Connecticut. March 2. 1999 (tournament)

Connecticut, March 2, 1999 (tournament)

Fewest points allowed in a game: 21 by Southeast

Missouri State, Jan. 2, 2011

Fewest points allowed in a BIG EAST game: 31 by St.
John's, Feb. 13, 2002

\*Largest margin of victory: 86 at Mercer (128-42), Dec. 30, 2011

Largest margin of victory in BIG EAST game: 56 vs. Seton Hall (91-35), Jan. 31, 1998

Largest margin of victory in home game: 76 vs. Southeast Missouri State (97-21), Jan. 2, 2011

\*Largest margin of victory in road game: 86 at Mercer (128-42), Dec. 30, 2011

Largest losing margin: 39 at Tennessee (89-50), March 17, 2002

Most points allowed in a win: 93 by Illinois (101-93), Nov. 24, 1998

Most points scored in a loss: 84 vs. Texas A&M (88-84, ot), Dec. 3, 1995

Fewest points scored in a win: 38 vs. Villanova (38-36), Jan. 24, 2004

**Fewest points allowed in a loss:** 48 vs. Villanova (48-45), Feb. 26, 2002

\*Largest deficit overcome to win a game: 18, twice (MR: vs. Duke (56-54), Nov. 26, 2011)

Largest deficit overcome to win a home game: 15 vs.

Pittsburgh (72-65), Feb. 28, 2006

Largest lead given up in a loss: 17 vs. Texas Tech (69-65), March 25, 2000

Most consecutive points scored: 36 vs. Southeast
Missouri State (97-21), Jan. 2, 2011

Most consecutive points scored (start of game): 36

vs. Southeast Missouri State (97-21), Jan. 2, 2011

\*Largest halftime lead: 43 vs. Indiana State (58-15), Nov. 13, 2011

Largest halftime deficit: 26 at Tennessee (53-27), March 17, 2002

\*Highest field goal percentage: .702 (40-57) at Mercer, Dec. 30, 2011

Lowest field goal percentage: .220 (13-59) at Seton Hall, March 1, 2005

**Highest three-point percentage:** 1.000 (5-5) vs. Duke, Nov. 17, 2004

Highest free throw percentage: 1.000 (18-18) at Valparaiso, Nov. 30, 2004

Most three-point field goals made: 13, twice (most recently: at Miami (Fla.), Jan. 2, 2002)

\*Most free throws made: 43 at Mercer, Dec. 30, 2011

Most rebounds: 67 vs. Duke, Nov. 21, 1998 Most assists: 32 vs. Michigan State, Dec. 11, 1999

Most blocked shots: 16 vs. Boston College, Feb. 10, 2002

Most steals: 36 vs. New Hampshire, Nov. 12, 2010

Most turnovers forced: 49 vs. New Hampshire,
Nov. 12, 2010

Fewest turnovers committed: 3 at Maryland, Nov. 16, 2007

<sup>\* -</sup> mark set during 2011-12 season



2011-12



# 

#### **G Skylar Diggins**

BIG EAST Player of the Week (Jan. 9)
BIG EAST Player of the Week (Nov. 21)
BIG EAST Weekly Honor Roll (Jan. 2)
BIG EAST Weekly Honor Roll (Nov. 28)
Junkanoo Jam (Freeport Division) All-Tournament Team
Preseason WNIT All-Tournament Team
Associated Press Preseason All-American
ESPN.com Preseason All-American
Sporting News Preseason First-Team All-American
Athlon Sports Preseason First-Team All-American
WBCA/State Farm Wade Trophy Watch List
John R. Wooden Award Watch List
Naismith Trophy Watch List
BIG EAST Preseason Player of the Year
Preseason All-BIG EAST (unanimous)

#### **G Natalie Novosel**

Junkanoo Jam (Freeport Division) MVP
BIG EAST Player of the Week (Dec. 19)
Preseason WNIT All-Tournament Team
Sporting News Preseason Second-Team All-American
WBCA/State Farm Wade Trophy Watch List
John R. Wooden Award Watch List
Naismith Trophy Watch List
Preseason All-BIG EAST
Lowe's Senior CLASS Award Candidate

#### **F Devereaux Peters**

#### F Markisha Wright

BIG EAST Freshman of the Week (Jan. 2)

#### **Top Purcell Pavilion Crowds**

IUP	iop i diocii i aviiloli diovas									
Rk.	Date	Opponent	Result	Atten.						
T1.	1/15/01	#1 Connecticut	W, 92-76	11,418*						
T1.	2/24/01	Georgetown	W, 65-53	11,418*						
T1.	12/31/05	#1 Tennessee	L, 51-62	11,418*						
T1.	1/5/08	#3 Tennessee	L, 63-87	11,418*						
T1.	1/27/08	#1 Connecticut	L, 64-81	11,418*						
T1.	12/7/08	#17 Purdue	W, 62-51	11,418*						
7.	12/2/07	Michigan	W, 77-46	10,825						
8.	1/27/09	Rutgers	L, 68-78	10,082						
9.	2/8/09	#25 DePaul	W, 62-59	10,011						
10.	2/10/02	#16 Boston College	W, 60-44	9,676						
11.	3/19/01	Michigan (NCAA)	W, 88-54	9,597						
12.	12/3/06	Indiana	L, 51-54	9,494						
13.	1/4/03	#7 Purdue	L, 54-71	9,483						
	12/31/09	#18 Vanderbilt	W, 74-69	9,149*						
T14.	1/24/10	#16 West Virginia	W, 74-66	9,149*						
T14.	2/6/10	Pittsburgh	W, 86-76	9,149*						
T14.	2/14/10	DePaul	W, 90-66	9,149*						
T14.	2/23/10	Marquette	W, 82-67	9,149*						
T14.	3/1/10	#1 Connecticut	L, 51-76	9,149*						
T14.	12/5/10	Purdue	W, 72-51	9,149*						
T14.	1/8/11	#2 Connecticut	L, 76-79	9,149*						
T14.	1/23/11	St. John's	W, 69-36	9,149*						
T14.	2/12/11	Rutgers	W, 71-49	9,149*						
T14.	2/26/11	Cincinnati	W, 66-48	9,149*						
		#8 Kentucky	W, 92-83							
		Longwood	W, 92-26	9,149*						
	1/7/12	#2 Connecticut	W, 74-67 (ot)	9,149*						
* = in	dicates sello	out crowd (11.418 thru '08								

Rankings from AP poll // **Boldface** games played in 2011-12

said. "They're one of the top two or three teams in the country for a reason."

UConn's 6-foot-5 center **Stefanie Dolson** worked inside for a basket and Hartley stole the ball and drove in for a layup, putting the Huskies up 26-18 with just over five minutes to go in the opening half.

Notre Dame's inside players Peters and **Natalie Achonwa** both picked up two fouls and leading scorer Diggins struggled, missing five of her first seven field goal attempts

Reinserted into the game after a breather, Diggins drove for a basket — Notre Dame's first in more than eight minutes — then Novosel also went hard to the hoop for two points, and Mallory followed with a three-pointer from the top of the key. The 11-point surge gave the Fighting Irish a three-point lead.

Hartley stemmed the Notre Dame rally with a three-pointer and a layup just before the buzzer to finish with 12 points and create a 31-31 tie at the half.

#### **Beyond The Box Score — Connecticut**

- The Fighting Irish register their 16th consecutive home win, beginning after last year's 79-76 loss to Connecticut (Jan. 8, 2011).
- Notre Dame improves to 4-1 against ranked opponents this season (all five teams were ranked 12th or higher in the Associated Press poll), including a 3-1 record against the AP Top 10 (all four teams were ranked eighth or higher in the media poll).
- Coupled with the Fighting Irish men's basketball team winning at No. 11/10 Louisville (67-65 in double overtime) on Saturday, this marks the first time in school history both Notre Dame basketball teams defeated teams ranked 11th or higher in the AP poll on the same day.
- Both Notre Dame basketball squads also played overtime games on the same day for the first time in school history.
- Saturday's win was the sixth all-time for the Fighting Irish against an AP top-five opponent, and first since last year's 72-63 win over top-ranked Connecticut in the NCAA national semifinals (April 3, 2011) at Conseco Fieldhouse in Indianapolis.
- Notre Dame posts consecutive wins over Connecticut for the first time in the 34-game series
- Notre Dame is the first opponent to win back-to-back series games against Connecticut since Feb. 5, 2008, when Rutgers logged its second consecutive victory over the Huskies (55-47 on March 6, 2007, in BIG EAST final at Hartford; 73-71 on Feb. 5, 2008, at Piscataway, N.J.).
- Saturday's results snapped Connecticut's 57-game BIG EAST regular-season winning streak, dating back to that 2008 win by Rutgers.
- The Fighting Irish have more wins over Connecticut since 2000-01 (six) than any other team in the nation (Rutgers is next with five).
- Notre Dame head coach Muffet McGraw led her team to its sixth win over Connecticut, giving her more wins over Husky mentor Geno Auriemma since the start of the 2000-01 season than any coach in the country

(Rutgers' C. Vivian Stringer is next with five wins).

McGraw's six career wins vs. Auriemma are tied for sixthmost in his 27-year tenure at Connecticut, and tied for fourth a mongactive

six times).

#### Coaching Wins vs. Geno Auriemma

#### Since 2000-01...

- 6 ♦Muffet McGraw (Notre Dame)
- 5 C. Vivian Stringer (Rutgers)
- 4 Pat Summitt (Tennessee)
- 3 Sylvia Hatchell (North Carolina)3 Tara VanDerveer (Stanford)

#### All-Time...

- 11 Harry Perretta (Villanova)
- 10 Bob Foley (Providence)
- 9 Pat Summitt (Tennessee)
- 8 C. Vivian Stringer (Rutgers/Iowa)
- 7 Joe Mullaney, Jr. (St. John's)
- 6 ◆Muffet McGraw (Notre Dame) 6 Margo Plotzke (Boston College)
- 6 Tara VanDerveer (Stanford)

NOTES: Teams listed are those the coach led when defeating Auriemma (Stringer has six wins with Rutgers, two with lowa) ... retired/inactive coaches are listed in Italics.

coaches (Villanova's Harry Perretta has 11 wins, Tennessee's Pat Summitt has nine wins and Stanford's Tara VanDerveer also has won

- Saturday's game was the first between the Fighting Irish and Huskies to go to overtime.
- Notre Dame earns its first win over Connecticut at Purcell Pavilion since Jan. 13, 2004 (a 66-51 verdict by an unranked Fighting Irish squad against the fourth-ranked Huskies).
- After going 15 consecutive games without scoring 70 points against Connecticut (Jan. 21, 2002-March 8, 2010), Notre Dame has topped that mark in three of its last five matchups with the Huskies.
- Notre Dame registers its first overtime win since March 25, 2008, when it defeated No. 14/13 Oklahoma, 79-75, in the second round of the NCAA Championship (Oklahoma City Region) at West Lafayette, Ind.
- The Fighting Irish collect their first overtime win at Purcell Pavilion since Nov. 13, 2006, when they ousted Bowling Green, 85-81.
- Notre Dame is 8-6 all-time in OT games at home, and evens its all-time overtime record at 17-17.
- The Fighting Irish earn their first win in five appearances on CBS network television.
- Connecticut's 27 turnovers were the most it has committed in a game since Dec. 21, 2007 (28 at San Diego State), and its the third-highest turnover total in the history of the Huskies' women's basketball program.
- The Fighting Irish nabbed at least 40 rebounds for the ninth time in the past 10 games after not reaching that mark once in their first six games.
- Notre Dame is 3-1 against other former NCAA national champions this season (wins over USC, Purdue and Connecticut; loss at Baylor), moving to 33-85 (.280) all-time against the other titlists.
- Senior guard/tri-captain Natalie Novosel extended her streak of consecutive doublefigure scoring games to 23, taking sole possession of third on the all-time Fighting Irish list (Beth Morgan is second with a 24-game run from Feb. 10, 1994-Jan. 19, 1995).
- Novosel moved to 19th place on the Notre Dame all-time scoring chart with 1,232





points, passing Letitia Bowen (1,219 from 1991-95) and sitting one point behind Mary Beth Schueth (1,233 from 1981-85).

- Junior guard Skylar Diggins took over sole possession of 15th place on the Notre Dame career scoring list with 1,334 points, breaking out of a tie with Margaret Nowlin (1,312 from 1988-92).
- Sophomore guard Kayla McBride registered her first career double-double with 10 points and a career-high 12 rebounds (previous high was nine rebounds vs. Penn on Dec. 2).
- McBride is the fourth Fighting Irish player to record a double-double this year, along with fifth-year senior Devereaux Peters (3), Diggins (2) and freshman forward Markisha Wright (1).
- Notre Dame posted its third women's basketball sellout of the season (9,149), as well as its 14th in the past three years and 20th in program history.
- Several members of the 1997 Fighting Irish team that made the program's first-ever NCAA Women's Final Four appearance returned to campus to celebrate the 15th anniversary of that memorable season, with those players and support staff recognized in an on-court ceremony during a first-half timeout.

#### **Polling Station**

Notre Dame is ranked No. 2 in the latest Associated Press poll, its 10th consecutive week in the top five of the media balloting. The Fighting Irish also earned a preseason No. 2 ranking that was their highest since the final 2000-01 poll (taken before the the NCAA Championship). and also was the highest Notre Dame had ever been ranked in the AP preseason poll, topping its No. 4 debut in 2009-10.

Notre Dame received six first-place votes in the 2011-12 AP preseason poll (and four the following week), the first time it received consideration for the top spot since March 11, 2001, when the Fighting Irish earned five first-place votes (they were ranked No. 2 after falling at Connecticut, 79-76 in the BIG EAST tournament final). The previous week, Notre Dame had 33 first-place votes in its sixth week with the No. 1 ranking in the AP poll.

This week's No. 2 ranking marks the 87th consecutive AP poll appearance for the Fighting Irish, extending the program record that started with the AP preseason poll in 2007-08 (the old record was 59 consecutive weeks from 1998-2001). In fact, every current Notre Dame player has competed for a ranked Fighting Irish squad throughout her career, spending more than half (49) of those appearances in the AP Top 10.

This year's No. 2 preseason ranking also represents the 12th time in the past 13 years (starting with the 1999-2000 campaign) that Notre Dame has appeared in the initial AP poll, something only nine schools in the nation have done - Connecticut, Duke and Tennessee have shown up in all 13 during that span, while Georgia, North Carolina, Oklahoma and Stanford join the Fighting Irish with 12 preseason AP poll berths.

Notre Dame has been ranked in the AP poll for 226 weeks during the program's 35-year history, with every one of those appearances coming in the Muffet McGraw era (since 1987-88). McGraw ranks 11th among all active NCAA Division I head coaches for weeks in the AP poll, and also is 21st all-time in that category (breaking out of a tie with her former coach at Saint Joseph's-Pa. from 1974-76, **The**resa Grentz, with this week's poll position).

In addition, the Fighting Irish were No. 3 in last week's ESPN/

USA Today/WBCA coaches' poll, marking their seventh consecutive week at that position (one spot below their season-high No. 2 ranking the first two weeks of the year), and like the AP poll, Notre Dame earned its best-ever preseason ranking, topping its No. 5 placement to begin the 2000-01 campaign. The Fighting Irish also collected five first-place votes in this year's preseason coaches' survey (and two a week later), their first nods for the top spot since the final '00-01 balloting, when they received all 40 first-place votes after winning the national

Notre Dame has been ranked in the coaches' poll for 87 of the past 88 weeks (not counting this week's pending poll), falling just outside the Top 25 in the final poll of the 2008-09 season. Nevertheless, the Fighting Irish have appeared in the coaches' poll for a total of 218 weeks during their history (all coming during McGraw's tenure).

This marks the fourth consecutive season Notre Dame has been ranked in the top 10 of the ESPN/USA Today/WBCA poll, as well as 10 of the past 14 campaigns (1998-99 to present).

#### **More Polling Data**

championship.

Notre Dame head coach Muffet McGraw is one of 31 people in NCAA **AP Poll Appearances** As Player & Coach

Division I women's basketball history who have both played for and coached a team that has appeared in the Associated Press Top 25 poll.

Besides her 226 AP poll appearances while coaching at Notre Dame, McGraw was the starting point guard at Saint Joseph's (Pa.) as a senior in 1977, helping the Hawks to No. 3 in the nation.

Of the 31 people on this list, 16 currently are NCAA Division I head coaches (see accompanying chart), with McGraw and Baylor's Kim Mulkey are the only active skippers to play for and coach a

Cori Close (UCLA) Sylvia Crawley (Boston Coll.) June Daugherty (Wash. St.) Nell Fortner (Auburn) MaChelle Joseph (Ga. Tech) Joanne McCallie (Duke) ♦Muffet McGraw (ND) Katie Meier (Miami-Fla.) Kim Mulkey (Baylor) Kathy Olivier (UNLV) Jennifer Rizzotti (Hartford) Dawn Staley (S. Carolina) Charli Turner Thorne (Ariz. St.) Coquese Washington (Penn St.) Terri Williams-Flournoy (G'town)

(active coaches only)

Amanda Butler (Florida)

NOTES: Current teams listed ... all coaches shown have made AP poll with current teams except Daugh-erty (did so at Boise State and Washington), Olivier (UCLA) and Staley (Temple) ... Butler and Olivier are coaching at their alma maters ...
Turner-Thorne is on sabbatical for the 2011-12 season.

team in the AP poll, and coach that team to a national title (McGraw in 2001, Mulkey in 2005).

#### **AP Poll Appearances Active D-I Coaches**

- Summitt (Tenn) 609 2. Landers (UGa)
- VanDerveer (Stan) 417
- 10. Blair (TAMU) 256
- 11. ♦McGraw (ND) 226

#### All-Time D-I Coaches

- Summitt (Tenn) 470
- Landers (UGa) VanDerveer (Stan) 417
- 19. Blair (TAMU) 256
- 20. Weller (Md)

21. ♦McGraw (ND) 226 NOTE: through Jan. 9 AP poll; most recent team coached is listed

Notre Dame head women's basketball coach Muffet McGraw announced Nov. 9 that three of the country's top high school student-athletes have chosen to continue their aca-2 demic and athletic careers with the Fighting Irish, each signing a Signees National Letter of Intent to attend Notre Dame beginning in the fall of 2012.

Hannah Huffman, a 5-9 guard from Diablo, Calif. (Carondelet High School), Jewell Loyd, a 5-10 guard from Lincolnwood, III. (Niles West High School) and Michaela Mabrey, a 5-10 guard from Belmar, N.J. (Manasquan High School) all made their official commitments to the Fighting Irish during the early signing period.

All three student-athletes are rated among the top 40 players in the country by various national recruiting services. As a group, this trio currently is ranked No. 3 by multiple recruiting outlets and is a consensus top-10 class by all major services, giving Notre Dame a Top 25 class for the 16th consecutive year. a streak only two other schools in the country (Connecticut and Tennessee) can match.

A capsule look at the newest additions to the Notre Dame women's basketball program follows:

#### HANNAH HUFFMAN, 5-9, G (Diablo, Calif./Carondelet)

Statistics/Records: Beginning fourth year at Carondelet (combined record of 85-14, .859) ... career per-game statistical averages of 11.8 points, 4.5 rebounds, 3.5 assists and 2.7 steals . coming off best season to date in 2010-11, helping Carondelet to 29-4 record and No. 20 national ranking by MaxPreps while averaging 16.3 ppg., 6.3 rpg., 3.6 apg., 3.5 apg. and 1.2 bpg. (led team in scoring assists and steals, finished second in rebounds and blocks) ... shot 53-percent from the floor, including 48-percent from three-point line, both of which also were team highs . averaged 31.0 ppg. in final three games of state tournament, including a game-high 30 points in NorCal Division I championship game vs. Berkeley ... also played for high-powered East Bay Xplosion AAU team.

Awards/Honors: Sporting News honorable mention All-American (2011) ... NorCal Preps/Rivals.com Northern California Division I Player of the Year (2011) ... consensus all-state selection in 2011 ... three-time first-team all-state choice in her class ... 2011 first-team all-region pick ... 2011 San Francisco Chronicle Contra Costa/Tri-Valley Player of the Year ... 2011 first-team all-metro selection ... ranked 27th by All-Star Girls Report ... ranked 52nd by ESPN Hoopgurlz ... ranked 63rd by Blue Star Basketball.

#### JEWELL LOYD, 5-10, G (Lincolnwood, Ill./Niles West)

Statistics/Records: Entering fourth year as starter at Niles West (combined record of 71-22, .763) ... career per-game statistical averages of 25.0 points, 11.7 rebounds, 4.7 assists, 4.0 steals and 3.3 steals ...begins senior year with 2,241 career points, and could become just seventh player in Illinois girls' basketball history to score 3,000 points (only the third in 20 years) ... as a junior in 2010-11, averaged 30.1 ppg., 15.0 rpg., 4.5 spg., 4.1 apg. and 3.2 bpg., while registering 24 double-doubles (including one triple-double) and shooting 53-percent from the field ... played AAU ball for Midwest Elite with career per-game statistical averages of 24.0 points, 11.0 rebounds, 5.3 assists, 4.3 steals and 3.0 blocks ... member of 2010 USA Basketball Under-17 World Championship Team that went 8-0 and captured the gold medal in Toulouse, France ... averaged 8.6 points and 4.0 rebounds per game while shooting .460 from the field and .353 from the three-point line.

Awards/Honors: Naismith Player of the Year Watch List (2012) . MaxPreps honorable mention All-American (2011) ... ESPN Rise Underclass All-American (2010) ... three-time all-state, all-area and all-conference selection ... ranked No. 3 in Class of 2012 by Blue Star Basketball, All-Star Girls Report and Collegiate Girls Basketball Report ... ranked No. 4 by ESPN Hoopgurlz.

#### MICHAELA MABREY, 5-10, G (Belmar, N.J./Manasquan)

Statistics/Records: Beginning fourth prep season (third at Manasquan) ... career per-game statistical averages in two seasons at Manasquan of 24.8 points, 7.3 rebounds, 3.2 assists and 1.8 steals ... as a junior in 2010-11, averaged 23.4 ppg., 9.0 rpg., 5.9 apg. and 3.8 spg., while knocking down 42 three-pointers and .883 from the free throw line ... sparkled on AAU circuit, playing for New Jersey Demons.

Awards/Honors: 2011 second-team all-state selection ... 2011 all-metro (tri-state) first-team pick ... 2011 Coast Star Offensive Player of the Year ... 2010 Newark Star-Ledger Sophomore of the Year ... three-time all-region and all-conference choice ranked 20th by Blue Star Basketball ... ranked 32nd by ESPN Hoopgurlz ... ranked 36th by All-Star Girls Report ... ranked 76th by Collegiate Girls Basketball Report.

Notre Dame Incoming Class of 2012

Hannah Huffman	5-9, G, Diablo, Calif. (Carondelet)
Jewell Loyd	5-10, G, Lincolnwood, III. (Niles West)
Michaela Mabrey	5-10, G, Belmar, N.J. (Manasquan)



Record



#### **INDIVIDUAL CAREER RECORDS**

<u>50</u>	oring Average	
1.	Beth Morgan (1993-97)	18.6
2.	Katryna Gaither (1993-97)	
3.	Ruth Riley (1997-2001)	
4.	Jacqueline Batteast (2001-05)	15.0
5.	◆Skylar Diggins (2009-p)	
Э.	Skylar Diggins (2009-p)	14.0
Ca	reer 20-Point Games	
7	reer 20-Point Games Alicia Ratay (1999-2003)	26
8.	♦Skylar Diggins (2009-p)	23
Ο.	Shari Matvey (1979-83)	
	Heidi Bunek (1985-89)	
	Tieldi Bariek (1909-09)	20
Hi	nhost Field Goal Percentage	min 400 att \
2	ghest Field Goal Percentage ( Heidi Bunek (1985-89)	004 (500, 042)
	neidi Buriek (1985-89)	.604 (509-843)
4.	Sandy Botham (1984-88)5	
5.	Krissi Davis (1987-91)	
6.	Carrie Bates (1981-85)	
7.	◆Devereaux Peters (2007-p)5	528 (424-767)
M	ost 3-Point Field Goals Made Niele Ivey (1996-2001)	
	Niele Ivey (1996-2001)	190
5.	Megan Duffy (2002-06)	161
6.	Ashley Barlow (2006-10)	139
7.	♦Brittany Mallory (2007-p)	132
Me	ost Free Throws Made	
2.	Beth Morgan (1993-97)	447
3.	Megan Duffy (2002-06)	403
4.	Alicia Ratay (1999-2003)	
5.	♦Natalie Novosel (2008-p)	
M	ost Rebounds	
8.	Sandy Botham (1984-88)	774
9.	Shari Matvey (1979-83)	
	. Krissi Davis (1987-91)	
	◆Devereaux Peters (2010-11)	
	◆Devereaux Peters (2010-11)	090
R.F.	not Appinto	
	ost Assists  Megan Duffy (2002-06)	
6.	Megan Duffy (2002-06)	500
7.	Melissa Lechlitner (2006-10)	
8.	◆Skylar Diggins (2009-p)	
	Jeannine Augustin (1993-97)	387
Me	ost Blocked Shots	
1.	ost Blocked Shots  Ruth Riley (1997-2001)	370
2.	Amanda Barksdale (1999-2002)	170
3.	Jacqueline Batteast (2001-05)	
4.	◆Devereaux Peters (2007-p)	162
Me	ost Steals	
3.	Ashlev Barlow (2006-10)	281
	Mary Gavin (1984-88)	281
5.	♦Brittany Mallory (2007-p)	236
6.	Karen Robinson (1987-91)	
7.	Krissi Davis (1987-91)	
8.	Megan Duffy (2002-06)	
9.	♦ Skylar Diggins (2009-p)	
Э.	+ Okylai Diggilis (2009-p)	∠00
Ca	nmes Plaved	
_		100
6.	Ashley Barlow (2006-10)	
	Alicia Ratay (1999-2003)	
	Julie Henderson (1996-2000)	
9.	Charel Allen (2004-08)	
	Ericka Haney (1998-2002)	129
	♦Brittany Mallory (2007-p)	
	♦Natalie Novosel (2008-p)	121

#### **Half And Half**

During the past 11 seasons, Notre Dame has been nearly unbeatable when it has the lead at halftime. The Fighting Irish are 229-18 (.927) since the start of the 2000-01 campaign when they go into the dressing room with the lead, including wins in 157 of their last 169 such contests.

What's more, in the past three seasons (2009-10 to present), Notre Dame is 66-1 (.985) when leading at the half, with the only loss coming on April 5, 2011, in the NCAA national championship game at Conseco Fieldhouse in Indianapolis (Notre Dame led Texas A&M, 35-33 at intermission before falling 76-70).

#### The Best Offense Is A Good Defense...

During the past 17 seasons, Notre Dame has discovered that a solid defensive effort can almost certainly guarantee a victory. In fact, since the beginning of the 1995-96 season (Notre Dame's first in the BIG EAST Conference), the Fighting Irish have an amazing 243-15 (.942) record when they hold their opponents below 60 points in a game, including 12 contests this year.

## ...But Sometimes You Have To Score If You Want To Win

Not resting solely on its defensive laurels, Notre Dame also seemingly has found the magic mark when it comes to outscoring its opponents. During the past 17 seasons (since 1995-96), the Fighting Irish are 162-6 (.964) when they score at least 80 points in a game. The only blemishes on that record are three overtime losses to Texas A&M (88-84) and Michigan State (87-83) in 1995 and UCLA (86-83 in double OT) in 2010, as well as a 106-81 loss to Connecticut in 1998, an 81-80 loss to DePaul in 2008, and a 94-81 setback at Baylor in 2011.

In the past three years (2009-10 to present), Notre Dame is 39-2 (.951) when topping the 80-point mark, having reached that level in 10 games this season and winning nine times.

#### **Now That's A Home Court Advantage**

One of the hallmarks of Notre Dame's success has been its stellar play at home. In fact, the Fighting Irish have been virtually untouchable at home in recent years, winning 213 of their last 240 games (.888) at the 9,149-seat Purcell Pavilion, including winning streaks of 51 and 25 games in that span (and an active run of 16 in a row). Notre Dame also has a 115-19 (.858) record in BIG EAST Conference play at the former Joyce Center, sporting a program-record 31-game league winning streak at home before it ended with a 48-45 loss to Villanova in the '02 home finale.

The Fighting Irish have been particularly strong when it comes to non-conference games at home, winning 100 of their last 108 non-BIG EAST contests (.926) at Purcell Pavilion, dating back to the 1994-95 season. Five of the eight losses in that span came at the hands of Big Ten Conference opponents (four by 12 points or less) — Wisconsin in 1996 (81-69), Purdue in 2003 (71-54), Michigan State in 2004

(82-73 OT), Indiana in 2006 (54-51) and Minnesota in 2009 (79-71) — with the other defeats coming to Tennessee in 2005 (62-51) and 2008 (87-63), and to UCLA in 2010 (86-83 in 2OT). The Purdue loss also snapped a 33-game nonconference home winning streak which began after the UW setback.

Since its inaugural season in 1977-78, Notre Dame has played all of its games at the former Joyce Center, posting a 363-88 (.805) record at the venerable facility. Three times (1999-2000, 2000-01 and 2003-04), the Fighting Irish went a perfect 15-0 at home, which was the school record for home victories in a season prior to the 2009-10 campaign, when Notre Dame went 16-1, capped by an 84-66 triumph over Vermont in the second round of the NCAA Championship.

#### Irish Are The Hottest Ticket In Town

The past two seasons have seen an unprecedented surge in fan support for Notre Dame women's basketball, as the Fighting Irish set new program records for the highest year-end NCAA attendance ranking (fourth in 2009-10), highest average attendance (8,553 fans per game in 2010-11) and most sellouts in a single season (six in 2009-10). And, as the old saying goes — "you ain't seen nothin' yet."

For the third consecutive year, Notre Dame fans exhausted the program's season ticket packages (7,500) and have snapped up singlegame ducats at a rate that helped the Fighting Irish already sell out three games (Dec. 18 vs. Kentucky, Dec. 28 vs. Longwood, Jan. 7 vs. Connecticut), and put several others (Jan. 21 vs. Villanova, Jan. 23 vs. Tennessee, Feb. 5 vs. DePaul, Feb. 12 vs. West Virginia and Feb. 25 vs. USF) within striking distance of a sellout.

What's more, through its first nine home games this season, Notre Dame is averaging 8,677 fans per game, including three sellouts (9,149) — vs. Kentucky (Dec. 18), Longwood (Dec. 28) and Connecticut (Jan. 7). The Fighting Irish now have posted 14 sellouts in the past three seasons and 20 in program history.

While some additional tickets may be available on the day or week of the game for individual contests this season (depending on returned inventory by visiting teams and other constituencies), it's entirely possible that Notre Dame will flirt with a sell out for every one of its home games during the 2011-12 regular season.

#### Fighting Irish On Your Radio Dial

Beginning with the 2008-09 athletics year, the Notre Dame athletics department announced it had partnered with the LeSEA Broadcasting Network, making Pulse FM (96.9/92.1) the new radio home of Notre Dame women's basketball in the South Bend market.

LeSEA originates all Notre Dame women's basketball games, with those events carried on Pulse FM (96.9/92.1), marking a return to the FM side of the dial for the first time since the 1998-99 season. Combined, these two stations blanket the nation's No. 91 media market (South Bend-Elkhart), covering a 21-county area in northern Indiana and



southwest Michigan that contains more than 1.4 million listeners (better than 800,000 in the greater South Bend area alone). All told, Notre Dame's women's basketball network stretches from Kalamazoo, Mich., to the north, North Judson, Ind., to the west, Macy, Ind., (home of former Fighting Irish All-America center **Ruth Riley**) to the south, and LaGrange, Ind., to the east.

Women's basketball game broadcasts also continue to be streamed live and free of charge on Notre Dame's official athletics web site (www.UND.com) through the Fighting Irish Digital Media package.

**Bob Nagle**, the voice of Notre Dame women's basketball from 1996-97 through 1998-99 (including the program's first NCAA Final Four berth in 1997), is now in the fourth season of his second stint as the radio play-by-play broadcaster for the Fighting Irish.

#### **Notre Dame On The Small Screen**

Notre Dame will have at least 23 regular season games televised during the 2011-12 season. Highlighting this year's broadcast schedule are 11 nationally- or regionally-televised Fighting Irish women's basketball contests, including the program's fifth-ever appearance on network television, and second in as many years (Jan. 7 vs. Connecticut on CBS) and six showings on the ESPN family of networks, including three appearances on that entity's famed "Big Monday" telecast.

In addition, Notre Dame continues to expand its broadcast reach globally on the Internet. For the sixth consecutive season, all Fighting Irish regular-season home games not selected for commercial TV coverage (as well as the Nov. 2 exhibition vs. Windsor) will be webcast live on the official Notre Dame athletics web site, <a href="https://www.undd.com">www.undd.com</a>, via the site's free Fighting Irish Video Channel.

This year's TV slate continues a trend that has seen the Fighting Irish become a regular fixture on television. Beginning with the NCAA championship season of 2000-01 and continuing through the Jan. 7 game against Connecticut (televised live on CBS), Notre Dame has played in 212 televised games, including 157 that were broadcast nationally.

#### Oh Captain, My Captain

Fifth-year senior guard **Brittany Mallory**, senior guard **Natalie Novosel** and fifth-year senior forward **Devereaux Peters** are serving as Notre Dame's team captains for the 2011-12 season. Mallory is in her second season as team captain, while Novosel and Peters received the captain's honor for the first time in their respective careers following a preseason vote by their teammates.

#### **Irish Fans Crave Another Big Mac Attack**

It's year five of Notre Dame's wildly-successful "Big Mac" promotion, offering fans a coupon for a free Big Mac from South Bend-area McDonald's restaurants if the Fighting Irish score at least 88 points in a home game.

In the five-year history of the promotion (and counting exhibition games), Notre Dame

has hit the 88-point mark 32 times, most recently in the Dec. 28 win over Longwood.

It should come as no surprise that in the short history of the promotion, the Notre Dame player with the most "Big Mac" baskets shares the same initials with the tasty burger - fifth-year senior guard Brittany Mallory, who has sent the crowd home happy (and presumably with full bellies) five times, including four during the promotion's inaugural run in 2007-08.

And for those tracking such things (or perhaps falling under the heading of "the media relations director has way too much time on his hands"), 18 different players have converted the "burger ball", including seven current members of the Fighting Irish roster.

#### ND's "Big Mac Baskets"

2011-12
Indiana State Hartford Wright FG
Marquette Turner 3FG
Kentucky Diggins FT
UCF Braker FT
Longwood Wright FT
2010-11
\*Michigan Tech McBride FG

New Hampshire McBride FG Morehead State Turner FG IUPUI Achonwa FT Wake Forest Creighton SE Missouri St. Seton Hall 2009-10 \*Indianapolis Solomon FT Solom

\*Indianapolis Solomon FT
UAPB Bruszewski FT
IPFW Williamson FG
Valparaiso Novosel 3FG
Charlotte Christiansen 3FG
DePaul Bruszewski FT
2008-09

\*Gannon Novosel FT Evansville Solomon FG Loyola-Chicago Novosel FG Syracuse Lechlitner FG 2007-08

\*So. Indiana Williamson FG \*Hillsdale Mallory FT Miami (Ohio) Barlow FG Boston Coll. Mallory FG Mallory 3FG Canisius Valparaiso Mallory FT Marguette Allen FG Schrader FG USF exhibition game

What's more, of the 32 Big Mac games to date, 14 have been reached on two-point baskets, 13 on free throws, and five on three-pointers.

#### **Next Game: Cincinnati**

The Fighting Irish will play their fourth road game in the past five outings at 3 p.m. (ET) Saturday when they venture to Cincinnati for a BIG EAST matchup with the Bearcats at Fifth Third Arena.

UC (9-7, 0-3 BIG EAST) opened the season with a six-game winning streak, but the Bearcats have had to deal with a series on injuries and other obstacles that have challenged them in recent weeks. Still, Cincinnati has shown marked improvement, with all seven of its losses this year coming by 11 points or fewer (six by single digits).

The Bearcats — who have this week off prior to facing Notre Dame — have lost their last two games, most recently dropping a 58-47 decision at No. 10 Rutgers last Saturday.

For the third consecutive year, the Notre Dame women's basketball team will be front and center in the South Bend and greater Michiana communities with its groundbreaking outreach program (renamed "Heart of the Irish"), which will involve numerous interactive events during the 2011-12 season. The goal of this year's "Heart of the Irish" program is to highlight community leaders who are making a difference, as well as encourage fans to give back to their community and make an impact through a variety of special initiatives.

The first of five cornerstone events for the 2011-12 "Heart of the Irish" drive took place on **Dec. 2**, when Notre Dame played host to Penn at Purcell Pavilion. During that game, the Fighting Irish held their seventh annual **Teddy Bear Toss**, collecting new teddy bears and other stuffed animals for patients at Riley Children's Hospital, which serves many Michiana children, as well as local youth patients. The highlight of the event came at halftime, when fans were invited to toss their stuffed animals onto the court, where they were then collected by volunteers, including member of the U.S. Marine Corps.

Notre Dame's second outreach event, called Food For Friends, was held in conjunction with the Fighting Irish BIG EAST Conference opener against Marquette on Dec. 7 at Purcell Pavilion. Fans were invited to bring to the game a variety of non-perishable food items that were collected and subsequently delivered as part of the Food Drive for the St. Joseph County chapter of the Saint Vincent de Paul Society.

Notre Dame's third special "Heart of the Irish" event is entitled **Reading One on One** and it's scheduled for **Jan. 17**, when the Fighting Irish play host to Pittsburgh at 7 p.m. (ET) at Purcell Pavilion. That evening, the team will collect children's books for the South Bend Community School Corporation in support of the Public Education Foundation.

The Fighting Irish will hold their annual fundraising game in support of breast cancer awareness and research on Feb. 12 (3:30 p.m. ET vs. West Virginia) at Purcell Pavilion. Known locally as the Pink Zone game (and nationally renamed as Play4Kay), it will feature numerous informational booths and donation opportunities for fans to contribute to the fight against breast cancer, with the highlight being the always-memorable halftime ceremony to honor those who have been touched by (and in many cases, conquered) the disease. Last year, Notre Dame raised more than \$130,000 through its Pink Zone game for the Foundation of Saint Joseph Regional Medical Center and the Kay Yow Cancer Fund, lifting its three-year donation total to more than a quarter of a million dollars.

The last event in the "Heart of the Irish" series comes on Valentine's Day (Feb. 14), when Notre Dame welcomes Providence to Purcell Pavilion for a 7 p.m. (ET) tipoff. This will be the inaugural **Splish Splash**, in which fans can bring towels, wash cloths or toiletries such as small bottles of shampoo, soap or toothpaste for the YWCA of St. Joseph County.

Throughout the season, the Fighting Irish also will recognize community leaders who have made exceptional contributions.

In addition to this five-event series, Notre Dame women's basketball will take part in a cooperative effort with the University's Office of Sustainability as the Fighting Irish encourage all fans to recycle in their daily lives, particularly when they attend Notre Dame basketball games at Purcell Pavilion.

Originally called the "Spirit of Giving" program, Notre Dame's community outreach efforts began in earnest during the summer of 2009. Since then, Fighting Irish players, coaches, staff and fans have taken part in hundreds of hours of service projects designed to give back to the South Bend and greater Michiana communities.

The Notre Dame women's basketball team was honored for its community outreach efforts in 2008-09, receiving the Trophy Award (symbolic of the Fighting Irish program with the most service hours in one academic year) from the Notre Dame athletics department.







### **Notre Dame on the BIG EAST Conference and NCAA statistical leaderboards**

Individual Statistics		BIG EAST - All Games		NCAA Division I	DIC EA	ST Conference Comes Only
Category		Rank Leader		Leader		ST - Conference Games Only Leader
Scoring (Top 30 BIG EAST / To			Halik	Leauei	Italik	Leauei
Skylar Diggins	16.6	5 20.1, Sugar Rodgers, GU	83	30.3, Elena Delle Donne, Delaware	1773	22.7, Sugar Rodgers, GU
Natalie Novosel	15.9	7	100		14.7, t-11	ZZ.7, Ougai Hougers, Go
Kavla McBride	11.9	30	-		14.3, t-13	
Rebounding (Top 20 BIG EAST	Γ / Top 10	IO NCAA)			11.0, 110	
Devereaux Peters	7.6	9 10.8, Teya Wright, PC	_	12.4. Jessica Kuster. Rice	9.0. t-4	11.0, Teya Wright, PC
Field Goal Percentage (Top 15				121 1, 0000104 1 140101, 1 1100	0.0,	,
Natalie Achonwa	.575	4 .653, Jasmine Penny, DPU	_	.653, Regina Rogers, Washington	.615	.800, Jasmine Penny, DPU
Devereaux Peters	.548	9	_	,g	.500. t-13	, , , , , , , , , , , , , , , , , , ,
Kavla McBride	.542	10	_		.643. t-4	
Skylar Diggins	.520	14	45		.444, -	
Brittany Mallory	.405	_	_		.643. t-4	
Assists (Top 15 BIG EAST / To	p 100 NC	CAA)				
Skylar Diggins	5.6	1 5.6, Skylar Diggins, ND	23	8.4, Tiffany Bias, Oklahoma State	4.0, t-3	6.3, Rubylee Wright, GU
Free Throw Percentage (Top 1	5 BIG EAS	ST / Top 100 NCAA)				
Skylar Diggins ``	.843	5 .912, Devon Kane, VU	56	.930, Abby Oliver, Richmond	.889, t-12	1.000, six tied
Natalie Novosel	.805	6	_	•	.917, t-8	•
Markisha Wright	.673	_	_		.900, t-10	
Steals (Top 15 BIG EAST / Top	100 NCA					
Brittany Mallory	2.8	3 3.1, Kelly Faris, UCONN	55	5.4, Felicia Barron, Quinnipiac	2.0, t-12	5.0, Sugar Rodgers, GU
Skylar Diggins	2.7	6	68		3.7, t-2	
Devereaux Peters	2.3	12	_		2.3, t-7	
Fraderica Miller		t-13	_		1.5, -	
Three-Point Percentage (Top 1						
Brittany Mallory	.383	8 .500, Emily Suhey, VU	_	.532, Alyssa Shoji, Santa Clara		.800, Marquel Davis, PITT
Skylar Diggins	.406		_		.556, t-10	
Three-Point Field Goals Made						
Brittany Mallory	1.1	<ul> <li>2.9, Sugar Rodgers, GU</li> </ul>	_	3.9, Alyssa Shoji, Santa Clara		2.7, four tied
Skylar Diggins	0.8		_		1.7, t-10	
Blocked Shots (Top 15 BIG EA						
Natalie Achonwa	1.1	<ul> <li>2.5, Kayla Alexander, SU</li> </ul>	_	5.3, Brittney Griner, Baylor	1.0, t-10	3.3, Alexander, SU/Bussie, WVL
Assist/Turnover Ratio (Top 15 I						
Skylar Diggins	2.3	2 2.9, Brooke Hampton, WVU	15	4.13, Monique Smalls, Texas Tech	1.7, 4	3.5, Tiffany Conner, USF
Offensive Rebounds (Top 15 B						0.0 T W: 1: B0
Devereaux Peters	2.9	11 5.1, Teya Wright, PC		not kept	2.3, -	6.0, Teya Wright, PC
Defensive Rebounds (Top 15 E						
Devereaux Peters	4.8	9 6.2, Laura Sweeney, VU		not kept	6.7, t-2	7.5, Tiffany Conner, USF
Conference stats through Jan 8 //	/ NCAA sta	ate through Ian 8	336 Di	vision I teams		

Conference stats through Jan. 8 // NCAA stats through Jan. 8

**bold** = BIG EAST leader OR NCAA Top 25

336 Division I teams

#### **Team Statistics**

		BIG EAST - All Games		NCAA Division I	BIG EA	ST - Conference Games Only
Category		Rank Leader		Leader		Leader
Scoring Offense	84.4	1 84.4, Notre Dame	t-1	84.4, Notre Dame/Maryland	81.0, 1	81.0, Notre Dame
Scoring Defense	50.1	3 45.1, Connecticut	10	45.1, Connecticut	48.3, 2	45.5, Rutgers
Scoring Margin	+34.3	2 +34.5, Connecticut	2	+34.5, Connecticut	+32.7, 1	+32.7, Notre Dame
FT Percentage	.742 (320-431)	3 .762, Syracuse	34	.835, Delaware	.803 (57-71), 3	.877, Syracuse
FG Percentage	.479 (482-1007)	1 .479, Notre Dame	6		.480 (85-177), 1	.480, Notre Dame
FG Pct. Defense	.340 (279-821)	5 .302, Connecticut	27	.289, Oklahoma State	.336 (49-146), 2	.330, DePaul
3-Point FG Pct.	.338 (67-198)	4 .356, DePaul	56	.430, Vanderbilt	.457 (16-35), 1	.457, Notre Dame
3-Point FG Pct. Def.	.290 (63-217)	11 .234, Connecticut	137	.187, Wofford	.256 (11-43), 5	.182, Connecticut
3-Point FG Made	4.2	11 8.4, Villanova	216	12.5, Florida Gulf Coast		11.0, Villanova
Rebounding	41.9	5 49.9, Syracuse		not kept	41.3, 3	41.7, West Virginia/Connecticut
Opponent Rebound		3 31.5, Connecticut		not kept	29.7, 1	29.7, Notre Dame
Rebounding Margin		4 +13.1, Syracuse	16	+18.3, California	+11.6, 1	+11.6, Notre Dame
Offensive Rebounds	15.6	6 22.1, Syracuse		not kept	11.0, 10	17.0, West Virginia
<b>Defensive Rebound</b>	ls 26.3	7 27.8, Syracuse		not kept	30.3, 1	30.3, Notre Dame
Blocked Shots	3.9	12 5.5, West Virginia	123	8.3, Baylor	3.7, 7	5.5, USF
Assists	19.2	2 20.6, Connecticut	3	20.6, Connecticut	21.7, 1	21.7, Notre Dame
Steals	15.7	1 15.7, Notre Dame	2	16.1, Miami (Fla.)	13.7, 1	13.7, Notre Dame
Turnover Margin	+9.7	1 +9.7, Notre Dame	2	+12.88, Kentucky	+6.7, 1	+6.7, Notre Dame
Turnover Average	16.9	not kept	112	11.1, Villanova		not kept
Assist/Turnover Rat		3 1.5, Connecticut	11	1.5, Connecticut	1.0, 3	1.2, Villanova
Personal Fouls	17.9	not kept	256	11.2, Navy		not kept
Won-Loss Percenta	ige .938	not kept	5	1.000, four tied		not kept

Conference stats through Jan. 8 // NCAA stats through Jan. 8

**bold** = BIG EAST leader OR NCAA Top 25

336 Division I teams







## 2011-12 University of Notre Dame Women's Basketball Results

Overall Record: 15-1 (Home: 9-0, Away: 4-1, Neutral: 2-0); BIG EAST Conference Record: 3-0

 Notre	Dame	Highs	
 NOUE	Daille	HIUHS	

Date	ND NR	Opp NR	Opponent	Time/Re	sult/Score	Streak	Record	ecord Conf Sco		Rebounder	bounder Assists	
Nov. 11	2/2		(1) AKRON	W	81-61	W1	1-0		Diggins-21	Peters-8	Diggins-8	8,516
Nov. 13	2/2		(1) INDIANA STATE	W	99-34	W2	2-0		McBride-16	Wright-11	Diggins-7	8,157
Nov. 17	2/2		(1) HARTFORD	W	98-43	W3	3-0		Diggins-22	Peters-8	Diggins-6	8,292
Nov. 20	2/2	1/1	(1) at Baylor <sup>CBSSN</sup>	L	81-94	L1	3-1		Novosel-28	Peters-8	Mallory-4	9,477
Nov. 25	4/3		(2) vs. USC	W	80-58	W1	4-1		Diggins-22	Wright-8	Diggins-3	271
Nov. 26	4/3	7/6	(2) vs. Duke	W	56-54	W2	5-1		Diggins-19	Diggins-8	Diggins-3	435
Dec. 2	3/3		PENN	W	69-38	W3	6-1		Peters-16	McBride-9	Diggins-5	8,463
Dec. 4	3/3		at Creighton	W	76-48	W4	7-1		Achonwa-20	Peters-9	Diggins-8	1,312
Dec. 7	3/3		<ul> <li>MARQUETTE</li> </ul>	W	95-42	W5	8-1	1-0	McBride-19	Peters-10	Diggins-7	8,450
Dec. 10	3/3	12/14	at PurdueBTN	W	66-38	W6	9-1		Novosel-17	Peters-11	Diggins-7	8,992
Dec. 18	3/3	8/7	KENTUCKYESPNU	W	92-83	W7	10-1		Novosel-23	Peters-13	Diggins-11	9,149 (s)
Dec. 20	3/3		UCF	W	90-38	W8	11-1		Diggins-14	Achonwa-8	Turner-4	8,766
Dec. 28	3/3		LONGWOOD	W	92-26	W9	12-1		Peters-19	Peters-10	Diggins-10	9,149 (s)
Dec. 30	3/3		at Mercer	W	128-42	W10	13-1		Wright-24	Miller-11	Diggins-4	2,387
Jan. 4	3/3		<ul> <li>at Seton Hall</li> </ul>	W	74-36	W11	14-1	2-0	two with 14	Peters-10	three with 3	637
Jan. 7	3/3	2/2	<ul> <li>CONNECTICUT<sup>CB</sup></li> </ul>	s W	74-67 (ot)	W12	15-1	3-0	Diggins-22	McBride-12	Peters-5	9,149 (s)
Jan. 10			<ul> <li>at Georgetown<sup>CBSS</sup></li> </ul>	SN	7 p.m.							
Jan. 14			<ul> <li>at Cincinnati</li> </ul>		3 p.m.							
Jan. 17			<ul> <li>PITTSBURGH</li> </ul>		7 p.m.							

2 p.m.

9 p.m.

.lan 21 VILLANOVA 1 p.m. Jan. 23 TENNESSEEESPN2-BM 7 p.m. • at St. John's BETV Jan. 28 Noon • at Rutgers<sup>CBSSN</sup> Jan. 31 7 p.m. • DePAULESPNU Feb. 5 1 p.m. Feb. 7 • at Syracuse 7 p.m. • WEST VIRGINIA ESPNU Feb. 12 3:30 p.m. Feb. 14 PROVIDENCE 7 p.m. • at Louisville ESPN-BM Feb. 20 2 p.m.

Feb. 25 • SOUTH FLORIDA • at Connecticut<sup>ESPN2-BM</sup> Feb. 27

#### BIG EAST Championship (Hartford, Conn. - XL Center)

First Round TBA March 2 March 3 Second RoundBETV TBA QuarterfinalsESPNU TBA March 4 March 5 Semifinals<sup>ESPNU</sup> 6/8 p.m. Final<sup>ESPN/ESPN2</sup> March 6 7 p.m.

#### NCAA Championship - First & Second Rounds (Notre Dame, Ind. - Purcell Pavilion)

First Round ESPN/ESPN2 Second Round ESPN/ESPN2 March 20 TBA

#### NCAA Regionals (Des Moines Iowa; Fresno, Calif.; Kingston, R.I.; Raleigh, N.C.)

Regional Semifinals ESPN/ESPN2 March 24-25 TBA Regional Final ESPN/ESPN2 March 26-27 TBA

#### NCAA Women's Final Four (Denver, Colo. - Pepsi Center)

April 1 National Semifinals ESPN TRA April 3 National Championship ESPN

#### = indicates BIG EAST Conference game

NR = national ranking (listed as Associated Press/ESPN-USA Today)

(s) = indicates sellout crowd

(1) = Preseason WNIT (played at campus sites)

(2) = Junkanoo Jam (Freeport, Bahamas - St. Georges High School)

BM = Games to be televised live as part of ESPN's Big Monday package

CBSSN = Games to be televised live on CBS Sports Network (formerly CBS College Sports) BIG EAST TV = Games to be televised live as part of BIG EAST Network (check local listings)

BTN = Game televised live on Big Ten Network

NOTE: All home games not scheduled for commercial TV will be webcast live at www.UND.com

Home games listed in ALL CAPS and played inside Purcell Pavilion at the Joyce Center (capacity 9,149) All times Eastern // Dates and times subject to change

#### 2011-12 ATTENDANCE **Totals** Avg. All Games: 101,602 6,350 9,477 (11/20-Baylor) Home: 78,091 8,677 9,149 (three times) Away: 22,805 4,561 9,477 (11/20-Baylor) Neutral: 706 353 435 (11/26-Duke)





## **2011-12 Statistics**

Player	GP-GS	MinAvg.	FG-A	Pct.	3FG-A	Pct.	FT-A	Pct.	OR	DR	Tot.	Avg.	PF-DQ	Α	Т	В	S	Pts.	Avg.
Diggins, Skylar	16-16	433-27.1	91-175	.520	13-32	.406	70-83	.843	17	24	41	2.6	26-0	89	39	8	43	265	16.6
Novosel, Natalie	16-16	385-24.1	85-182	.467	14-35	.400	70-87	.805	21	35	56	3.5	24-1	30	37	5	22	254	15.9
McBride, Kayla	16-14	410-25.6	78-144	.542	6-23	.261	29-36	.806	25	49	74	4.6	34-0	32	34	2	25	191	11.9
Peters, Devereaux	16-16	325-20.3	69-126	.548	0-0	.000	28-45	.622	46	76	122	7.6	40-2	29	33	13	37	166	10.4
Achonwa, Natalie	13-1	214-16.5	42-73	.575	0-4	.000	27-39	.692	23	37	60	4.6	25-0	16	19	14	5	111	8.5
Mallory, Brittany	16-16	426-26.6	32-79	.405	18-47	.383	14-21	.667	6	35	41	2.6	29-0	34	27	3	45	96	6.0
Wright, Markisha	16-0	231-14.4	29-67	.433	0-0	.000	33-49	.673	22	31	53	3.3	21-0	9	14	7	4	91	5.7
Turner, Kaila	16-0	278-17.4	24-80	.300	15-50	.300	8-9	.889	4	23	27	1.7	25-0	25	13	1	18	71	4.4
Miller, Fraderica	14-1	221-15.8	16-33	.485	0-0	.000	11-17	.647	22	27	49	3.5	42-2	21	22	2	31	43	3.1
Braker, Ariel	14-0	136-9.7	7-19	.368	0-0	.000	26-35	.743	20	26	46	3.3	11-0	6	14	7	8	40	2.9
Holloway, Whitney	13-0	166-12.8	9-29	.310	1-7	.143	4-10	.400	5	15	20	1.5	10-0	16	15	0	13	23	1.8
Team									39	42	81	5.1			3				
Notre Dame	16	3225	482-1007	.479	67-198	.338	320-431	.742	250	420	670	41.9	287-5	307	270	62	251	1351	84.4
Opponents	16	3225	279-821	.340	63-217	.290	181-297	.609	184	338	522	32.6	345-10	159	425	53	143	802	50.1

#### BIG EAST Games: 3-0 (Home: 2-0, Away: 1-0)

Did LACT da		- 1 -	,		,														
Player	GP-GS	MinAvg.	FG-A	Pct.	3FG-A	Pct.	FT-A	Pct.	OR	DR	Tot.	Avg.	PF-DQ	A	<u>T</u>	В	S	Pts.	Avg.
Diggins, Skylar	3-3	88-29.3	16-36	.444	5-9	.556	16-18	.889	2	5	7	2.3	2-0	12	7	1	11	53	17.7
Novosel, Natalie	3-3	69-23.0	16-39	.410	1-3	.333	11-12	.917	4	7	11	3.7	4-0	8	8	0	3	44	14.7
McBride, Kayla	3-2	81-27.0	18-28	.643	2-4	.500	5-6	.833	3	15	18	6.0	7-0	8	8	1	5	43	14.3
Peters, Devereaux	3-3	77-25.7	9-18	.500	0-0	.000	8-11	.727	7	20	27	9.0	6-0	7	9	1	7	26	8.7
Mallory, Brittany	3-3	88-29.3	9-14	.643	5-9	.556	2-2	1.000	1	9	10	3.3	7-0	7	6	2	6	25	8.3
Achonwa, Natalie	3-1	48-16.0	8-13	.615	0-1	.000	1-1	1.000	3	6	9	3.0	6-0	5	5	3	1	17	5.7
Braker, Ariel	2-0	21-10.5	3-3	1.000	0-0	.000	4-7	.571	1	4	5	2.5	6-0	1	3	1	0	10	5.0
Wright, Markisha	3-0	37-12.3	1-6	.167	0-0	.000	9-10	.900	2	6	8	2.7	1-0	3	4	2	1	11	3.7
Turner, Kaila	3-0	52-17.3	4-15	.267	3-8	.375	0-0	.000	1	5	6	2.0	5-0	4	3	0	2	11	3.7
Miller, Fraderica	2-0	38-19.0	1-2	.500	0-0	.000	0-0	.000	3	2	5	2.5	6-0	5	6	0	3	2	1.0
Holloway, Whitney	2-0	26-13.0	0-3	.000	0-1	.000	1-4	.250	0	5	5	2.5	4-0	5	4	0	2	1	0.5
Team									6	7	13	4.3							
Notre Dame	3	625	85-177	.480	16-35	.457	57-71	.803	33	91	124	41.3	54-0	65	63	11	41	243	81.0
Opponents	3	625	49-146	.336	11-43	.256	36-65	.554	25	64	89	29.7	64-2	27	83	7	37	145	48.3

All Games	ND	Opp
SCORING		
Points per game	84.4	50.1
Scoring margin	+34.3	
FIELD GOALS-ATT	482-1007	279-821
Field goal pct	479	340
3 POINT FG-ATT	67-198	63-217
3-point FG pct	338	290
3-pt FG made per game	4.2	3.9
FREE THROWS-ATT		
Free throw pct	742	609
F-Throws made per game.	20.0	11.3
REBOUNDS	670	522
Rebounds per game	41.9	32.6
Rebounding margin	+9.3	
ASSISTS	307	159
Assists per game	19.2	9.9
TURNOVERS	270	425
Turnovers per game	16.9	26.6
Turnover margin	+9.7	
Assist/turnover ratio	1.1	0.4
STEALS	251	143
Steals per game	15.7	8.9
BLOCKS	62	53
Blocks per game	3.9	3.3

Score by Periods 1st 2nd OT Total

712 628 11 1351 391 407 4 802

LEAD
Overall: 86 (128-42 (0:31 - 2nd) at Mercer, 12/30)
BIG EAST: 53 (95-42 (1:01 - 2nd) vs. Marquette, 12/7)
DEFICIT
Overall: 19 (90-71 (1:48 - 2nd) at Baylor, 11/20)
BIG EAST: 8, twice (MR: 53-45 (9:19 - 2nd) vs. Connecticut, 1/7)
MARGIN OF VICTORY
Overall: 86 (128-42 at Mercer, 12/30) (school record)
BIG EAST: 53 (95-42 vs. Marquette, 12/7)
MARGIN OF DEFEAT
Overall: 13 (94-81 at Baylor, 11/20)
BIG EAST:
HALFTIME LEAD
Overall: 43 (58-15 vs. Indiana State, 11/13) (school record)
BIG EAST: 33 (49-16 at Seton Hall, 1/4)
HALFTIME DEFICIT
Overall: 16 (36-20 vs. Duke, 11/26)
BIG EAST:
HOME CROWD
Overall: 9,149 (sellout), three times (MR: vs. UConn, 1/7)
BIG EAST: 9,149 (sellout) (vs. Connecticut, 1/7)
ROAD CROWD
Overall: 9,477 (at Baylor, 11/20)
BIG EAST: 637 (at Seton Hall, 1/4)
NEUTRAL CROWD
Overall: 435 (vs. Duke, 11/26)

**Notre Dame's Largest ...** 

BIG EAST: N/A

DIC EACT Comes		_
BIG EAST Games	ND	Opp
SCORING		
Points per game		48.3
Scoring margin		
FIELD GOALS-ATT		
Field goal pct	480	336
3 POINT FG-ATT		
3-point FG pct		
3-pt FG made per game		
FREE THROWS-ATT	57-71	36-65
Free throw pct	803	554
F-Throws made per game	19.0	12.0
REBOUNDS	124	89
Rebounds per game	41.3	29.7
Rebounding margin	+11.7	
ASSISTS	65	27
Assists per game	21.7	9.0
TURNOVERS		
Turnovers per game	21.0	27.7
Turnover margin		
Assist/turnover ratio		0.3
STEALS	41	37
Steals per game		
BLOCKS		
Blocks per game		
Score by Periods 1st	2nd OT Tot	al

131 101 11 243 70 71 4 145



Notre Dame

Opponents

Notre Dame

Opponents





## **2011-12 Notre Dame Points-Rebounds-Assists**

Opponent	Holloway	Diggins	Cable	Achonwa	Miller	Peters	Turner	Novosel	Mallory	McBride	Wright	Braker
(1) AKRON	0-0-2	21-2-8	DNP	DNP	4-1-2	10-8-4	2-1-2	13-3-1	2-2-2	15-7-1	12-7-2	2-2-0
(1) INDIANA STATE	5-1-0	14-1-7	DNP	DNP	10-6-3	14-4-3	5-0-2	10-2-6	8-1-0	16-1-2	14-11-2	3-5-0
(1) HARTFORD	6-2-1	22-0-6	DNP	DNP	1-3-2	7-8-2	6-3-4	20-2-0	12-3-1	14-7-3	6-2-0	4-4-2
(1) at #1 Baylor	DNP	27-4-3	DNP	0-4-0	1-6-0	6-8-2	0-0-0	28-5-1	2-4-4	13-4-0	4-0-1	DNP
(2) vs. USC	2-1-0	22-0-3	DNP	8-1-1	2-0-1	8-7-0	5-0-0	17-3-1	7-3-1	6-5-2	1-8-0	2-2-0
(2) vs. #7/6 Duke	DNP	19-8-3	DNP	0-7-0	0-2-0	4-2-0	0-1-0	15-4-0	6-4-1	12-1-1	0-2-0	0-0-0
PENN	2-2-0	8-2-5	DNP	7-7-0	0-2-0	16-6-2	0-5-1	14-0-2	2-4-0	10-9-3	7-2-0	3-2-0
at Creighton	1-1-1	8-0-8	DNP	20-4-1	DNP	10-9-2	0-0-5	17-4-1	3-2-4	9-2-2	4-4-0	4-2-0
MARQUETTE	0-4-4	17-3-7	DNP	6-1-1	2-2-3	9-10-1	8-2-3	11-3-3	11-2-3	19-4-1	6-3-2	6-3-1
at #12/14 Purdue	0-2-0	9-6-7	DNP	11-6-2	3-2-2	16-11-0	2-3-0	17-5-3	2-2-2	6-4-3	0-0-0	0-0-0
#8/7 KENTUCKY	0-0-0	16-2-11	DNP	15-5-2	0-2-0	13-13-2	2-0-1	23-7-1	6-4-2	17-3-3	0-0-0	0-0-0
UCF	4-1-2	14-4-2	DNP	12-8-2	2-4-1	11-7-1	13-2-4	12-2-3	7-1-3	11-6-3	0-1-0	4-7-1
LONGWOOD	2-2-2	11-5-10	DNP	8-5-1	10-5-3	19-10-2	8-3-1	11-3-2	3-0-4	8-6-1	8-4-0	4-9-0
at Mercer	0-3-3	21-0-4	DNP	13-4-2	8-11-2	6-2-2	17-3-1	13-5-1	11-1-3	11-1-0	24-4-1	4-8-2
at Seton Hall	1-1-1	14-2-3	DNP	7-4-1	0-3-2	8-10-1	3-4-1	13-3-2	5-5-3	14-2-3	5-2-1	4-2-0
• #2/2 CONNECTICUT	DNP	22-2-2	DNP	4-4-3	DNP	9-7-5	0-0-0	20-5-3	9-3-1	10-12-4	0-3-0	DNP

- at Georgetown
- at Cincinnati
- PITTSBURGH
- VILLANOVA
- TENNESSEE
- at St. John's
- at Rutgers
- DePAUL
- at Syracuse
- WEST VIRGINIA
- PROVIDENCE
- at Louisville • SOUTH FLORIDA
- at Connecticut

Games started in **boldface** // home games in ALL CAPS // • = BIG EAST game

1 = Preseason WNIT (campus sites) // 2 = Junkanoo Jam (Freeport, Bahamas)

Sta	arting Lineups					
Date	Opponent	F	G	G	G	G
N11	AKRON	Peters	McBride	Diggins	Mallory	Novosel
N13	INDIANA STATE	Peters	McBride	Diggins	Mallory	Novosel
N17	HARTFORD	Peters	McBride	Diggins	Mallory	Novosel
N20	at #1 Baylor	Peters	McBride	Diggins	Mallory	Novosel
N25	vs. USC	Peters	McBride	Diggins	Mallory	Novosel
N26	vs. #7/6 Duke	Peters	McBride	Diggins	Mallory	Novosel
D2	PENN	Peters	McBride	Diggins	Mallory	Novosel
D4	at Creighton	Peters	McBride	Diggins	Mallory	Novosel
D7	MARQUETTE	Peters	McBride	Diggins	Mallory	Novosel
D10	at #12/14 Purdue	Peters	McBride	Diggins	Mallory	Novosel
D18	#8/7 KENTUCKY	Peters	McBride	Diggins	Mallory	Novosel
D20	UCF	Peters	McBride	Diggins	Mallory	Novosel
D28	LONGWOOD	Peters	McBride	Diggins	Mallory	Novosel
D30	at Mercer	Peters	Miller	Diggins	Mallory	Novosel
J4	at Seton Hall	Peters	McBride	Diggins	Mallory	Novosel
J7	#2 CONNECTICUT	Peters	Achonwa (F)	Diggins	Mallory	Novosel

Sp	ecialty Stats	(ND/0	pp)			
Date		Paint	OffTO	2ndCh	FBreak	Bench
N11	AKRON	52/28	50/15	22/14	10/8	20/20
N13	INDIANA STATE	52/8	51/2	18/3	22/0	37/6
N17	HARTFORD	44/12	41/9	12/12	6/2	23/15
N20	at #1 Baylor	40/52	16/14	9/21	4/4	5/32
N25	vs. USC	40/10	24/8	5/6	10/2	20/12
N26	vs. #7/6 Duke	28/26	11/8	14/12	8/0	0/15
D2	PENN	42/22	34/6	25/11	8/0	19/22
D4	at Creighton	46/14	32/8	8/9	10/2	29/16
D7	MARQUETTE	52/16	46/10	4/10	16/0	28/5
D10	at #12/14 Purdue	30/12	26/12	13/6	*	16/17
D18	#8/7 KENTUCKY	52/38	21/27	22/21	10/2	17/14
D20	UCF	44/22	41/18	21/6	10/2	35/6
D28	LONGWOOD	58/10	42/10	25/8	16/2	40/11
D30	at Mercer	60/10	55/4	15/3	18/2	69/15
J4	at Seton Hall	30/14	19/13	10/3	4/7	20/11
J7	#2 CONNECTICUT	36/34	29/16	8/10	8/14	10/9
* - not t	racked by home statistics crow					







## **2011-12 Single Game Highs & Lows**

### **Team Superlatives**

NOTRE DAME HIGH	NOTRE DAME LOW	CATEGORY	OPPONENT HIGH	OPPONENT LOW
128 at Mercer (12/30/11)	56 vs. Duke (11/26/11)	Points/Game	94 by Baylor (11/20/11)	26 by Longwood (12/28/11)
72 (1st) at Mercer (12/30/11)	20 (1st) vs. Duke (11/26/11)	Points/Half	47 (1st/2nd) by Baylor (11/20/11)	11 (1st) by Creighton (12/4/11)
40 at Mercer (12/30/11)	18 vs. Duke (11/26/11)	Field Goals Made	31, twice (MR: by Kentucky, 12/18/11)	11, twice (MR: by Longwood, 12/28/11)
87 vs. Longwood (12/28/11)	46 at Seton Hall (1/4/12)	Field Goal Attempts	70 by Kentucky (12/18/11)	36 by Indiana State (11/13/11)
.702 at Mercer (12/30/11)	.327 vs. Duke (11/26/11)	FG Percentage	.470 by Baylor (11/20/11)	.239 by Longwood (12/28/11)
8, twice (MR: vs. Hartford, 11/17/11)	1, three times (MR: at Purdue, 12/10/11)	3-Point FG Made	8 by Akron (11/11/11)	1, twice (MR: by UCF, 12/20/11)
21 vs. Longwood (12/28/11)	7 at Creighton (12/4/11)	3-Point FG Attempts	23 by Akron (11/11/11)	9 by Baylor (11/20/11)
.571, twice (MR: vs. Hartford, 11/17/11)	.083 vs. Penn (12/2/11)	3-Point FG Percentage	.500, twice (MR: by USC, 11/25/11)	.083 by UCF (12/20/11)
43 at Mercer (12/30/11)	9 vs. Longwood (12/28/11)	Free Throws Made	29 by Baylor (11/20/11)	2 by Longwood (12/28/11)
52 at Mercer (12/30/11)	14 at Purdue (12/10/11)	Free Throw Attempts	38 by Baylor (11/20/11)	6, twice (MR: by Longwood, 12/28/11)
.895 at Creighton (12/4/11)	.593 vs. UCF (12/20/11)	FT Percentage	.833 by Penn (12/2/11)	.222 by Hartford (11/17/11)
58 vs. Longwood (12/28/11)	32 at Creighton (12/4/11)	Rebounds	52 by Baylor (11/20/11)	18, twice (MR: by Seton Hall, 1/4/12)
29 vs. Marquette (12/7/11)	5 vs. Duke (11/26/11)	Assists	18 by Baylor (11/20/11)	4 by Seton Hall (1/4/12)
29 vs. Akron (11/11/11)	6 vs. Kentucky (12/18/11)	Steals	14 by Akron (11/11/11)	4, four times (MR: by Penn, 12/2/11)
9 vs. Longwood (12/28/11)	0 vs. USC (11/25/11)	<b>Blocked Shots</b>	9 by Duke (11/26/11)	0, twice (MR: by UCF, 12/20/11)
27 vs. Akron (11/11/11)	10 vs. Longwood (12/28/11)	Turnovers	46 by Akron (11/11/11)	15 by Duke (11/26/11)
30 at Baylor (11/20/11)	8 vs. Longwood (12/28/11)	Fouls	37 by Mercer (12/30/11)	12 by Longwood (12/28/11)

### **Individual Superlatives**

	NOTRE DAME	OPPONENT
Points Scored	28 by Natalie Novosel at Baylor (11/20/11)	32 by Brittney Griner of Baylor (11/20/11)
Field Goals Made	10 by Markisha Wright at Mercer (12/30/11)	14 by Brittney Griner of Baylor (11/20/11)
Field Goal Attempts	20, three times (MR: by Natalie Novosel vs. Connecticut, 1/7/12)	19 by Bria Hartley of Connecticut (1/7/12)
Highest FG Percentage (min. 5 made)	1.000 (8-8) by Skylar Diggins at Mercer (12/30/11)	.778 (14-18) by Brittney Griner of Baylor (11/20/11)
3-Point Field Goals Made	4 by Brittany Mallory vs. Hartford (11/17/11)	3, three times (MR: by Ally Jensen of Creighton, 12/4/11)
3-Point Field Goal Attempts	9 by Kaila Turner vs. Longwood (12/28/11)	7 by Taylor Ruper of Akron (11/11/11)
3-Point FG Percentage (min. 2 made)	1.000 (4-4) by Brittany Mallory vs. Hartford (11/17/11)	1.000 (2-2), twice (MR: by Ry'van Buchanan of Mercer, 12/30/11)
Free Throws Made	11, twice (MR: by Natalie Novosel vs. USC, 11/25/11)	12 by Odyssey Sims of Baylor (11/20/11)
Free Throw Attempts	15 by Natalie Novosel at Baylor (11/20/11)	14 by Odyssey Sims of Baylor (11/20/11)
Free Throw Percentage (min. 3 made)	1.000 (8-8) by Natalie Novosel vs. Kentucky (12/18/11)	1.000 (4-4), twice (MR: by Courtney Moses of Purdue, 12/10/11)
Rebounds	13 by Devereaux Peters vs. Kentucky (12/18/11)	14 by Brittney Griner of Baylor (11/20/11)
Assists	11 by Skylar Diggins vs. Kentucky (12/18/11)	6, three times (MR: Bria Hartley of Connecticut, 1/7/12)
Steals	7 by Fraderica Miller vs. Akron (11/11/11)	6 by Odyssey Sims of Baylor (11/20/11)
Blocked Shots	3, three times (MR: by Natalie Achonwa at Mercer, 12/30/11)	7 by Elizabeth Williams of Duke (11/26/11)
Turnovers	8 by Natalie Novosel vs. Kentucky (12/18/11)	10 by Crystal Smith of Longwood (12/28/11)
Minutes Played	42 by Skylar Diggins vs. Connecticut (1/7/12)	45 by Bria Hartley of Connecticut (1/7/12)







## 2011-12 Game-By-Game Team Statistics

				Ove	erall	3-P	oint			Rebs.							
Date	Opponent	W/L	Score	FG-A	Pct.	FG-A	Pct.	FT-A	Pct.	Off-Def-Tot	PF-DQ	Α	то	В	S	1-2-OT	To
N11	NOTRE DAME	h1W	81-61	33-74	.446	2-12	.167	13-21	.619	19-19-38	18-0	24	27	3 2	29	44-37	8
	AKRON			23-56	.411	8-23	.348	7-11	.636	17-27-44	20-1	16	46	3 -	14	30-31	6
N13	NOTRE DAME	h1W	99-34	36-62	.581	8-14	.571	19-28	.679	15-19-34	13-0	25	11		25	58-41	9
	INDIANA STATE			11-36	.306	4-13	.308	8-10	.800	6-17-23	22-0	9	36	2	4	15-19	3
<b>N17</b>	NOTRE DAME	h1W	98-43	32-57	.561	8-14	.571	26-35	.743	14-23-37	15-0	21	14		15	50-48	9
	HARTFORD			17-43	.395	5-10	.500	4-18	.222	9-15-24	25-1	10	30	3	9	20-23	4
120	NOTRE DAME	a1L	81-94	28-72	.389	3-18	.167	22-28	.786	17-20-37	30-2	11	17	3	9	36-45	8
	at #1/1 Baylor			31-66	.470	3-9	.333	29-38	.763	20-32-52	19-0	18	17		13	47-47	9
N25	NOTRE DAME	n2W	80-58	25-58	.431	3-15	.200	27-33	.818	10-28-38	22-0	9	11	0 -		42-38	8
100	vs. USC	0147	50.54	17-51	.333	7-14	.500	17-26	.654	9-26-35	23-0	6	21	2	4	30-28	5
N26	NOTRE DAME vs. #7/6 Duke	n2W	56-54	18-55 18-56	.327 .321	3-12 2-10	.250 .200	17-26 16-24	.654 .667	12-27-39 15-32-47	21-1 22-0	5 7	12 15	2 9	8 4	20-36 36-18	5 5
20	NOTRE DAME	hW	60.00	25-66	.379	1-12	.083	18-26	.692			13	12		15		
D2	PENN	TIVV	69-38	25-66 15-52	.288	3-16	.188	16-26 5-6	.833	21-28-49 10-24-34	13-0 22-1	10	23	6	4	40-29 15-23	6
D4	NOTRE DAME	aW	76-48	29-53	.547	1-7	.143	17-19	.895	8-24-32	17-0	24	15		15	41-35	7
J4	at Creighton	avv	70-40	16-43	.372	5-14	.357	11-18	.611	10-18-28	17-0	12	25		7	11-37	4
D7	NOTRE DAME	hW	95-42	37-64	.578	7-13	.538	14-17	.824	11-29-40	22-0	29	22		18	51-44	9
	MARQUETTE		00 12	13-44	.295	2-11	.182	14-25	.560	11-17-28	19-0	6	37	2 -		23-19	4
D10	NOTRE DAME	aW	66-38	27-62	.435	1-9	.111	11-14	.786	15-32-47	19-1	19	21		14	36-30	6
	at #12/14 Purdue	۵.,	00 00	13-54	.241	1-10	.100	11-18	.611	12-20-32	14-0	5	24		10	17-21	3
D18	NOTRE DAME	hW	92-83	32-62	.516	3-8	.375	25-36	.694	21-23-44	23-1	22	22	7	6	46-46	9
	#8/7 KENTUCKY			31-70	.443	4-11	.364	17-23	.739	20-16-36	27-1	13	19	2	13	40-43	8
D20	NOTRE DAME	hW	90-38	34-65	.523	6-12	.500	16-27	.593	22-24-46	14-0	22	17		18	51-39	9
	UCF			14-49	.286	1-12	.083	9-15	.600	13-15-28	21-0	9	25	0 -	11	16-22	3
D28	NOTRE DAME	hW	92-26	38-87	.437	7-21	.333	9-15	.600	30-28-58	8-0	26	10	9 2	26	45-47	9
	LONGWOOD			11-46	.239	2-11	.182	2-6	.333	9-23-32	12-0	8	33	8	6	14-12	2
D30	NOTRE DAME	aW	128-42	40-57	.702	5-9	.556	43-52	.827	13-34-47	20-0	21	18	4 -	19	72-56	12
	at Mercer			13-53	.245	7-21	.333	9-19	.474	9-9-18	37-4	9	28	2	7	30-12	4
J4	<ul> <li>NOTRE DAME</li> </ul>	aW	74-36	24-46	.522	6-11	.545	20-25	.800	10-31-41	17-0	18	21	1	9	49-25	7
	at Seton Hall			12-43	.279	2-14	.143	10-20	.500	5-13-18	22-1	4	19		13	16-20	3
J7	NOTRE DAME	hW	74-67 (OT)	24-67	.358	3-11	.273	23-29	.793	12-31-43	15-0	18	20			31-32-11	7
14.0	#2/2 CONNECTICUT			24-59	.407	7-18	.389	12-20	.600	9-34-43	23-1	17	27	2 -	12	31-32-4	6
J10	NOTRE DAME																
14.4	at Georgetown																
J14	NOTRE DAME at Cincinnati																
J17	NOTRE DAME																
317	PITTSBURGH																
J21	NOTRE DAME																
	VILLANOVA																
J23	NOTRE DAME																
	TENNESSEE																
J28	NOTRE DAME																
	at St. John's																
J31	NOTRE DAME																
	at Rutgers																
-5	NOTRE DAME																
	DePAUL																
<del>-</del> 7	<ul> <li>NOTRE DAME</li> </ul>																
	at Syracuse																
-12	NOTRE DAME																
	WEST VIRGINIA																
-14	NOTRE DAME																
-0.0	PROVIDENCE																
20	NOTRE DAME																
-0-	at Louisville																
-25	NOTRE DAME     OUTH ELOPIDA																
-0-7	SOUTH FLORIDA																
-27	<ul> <li>NOTRE DAME</li> </ul>																
	at Connecticut																





## **Miscellaneous Notre Dame Statistics**

Miscellane	PUIIS
misoonan	JUUJ
LEADING SCORER	
Skylar Diggins	7 (34)
Kayla McBride	3 (6)
Natalie Novosel	3 (18)
Devereaux Peters	2 (15)
Natalie Achonwa	1 (2)
Markisha Wright	1
Brittany Mallory	0 (4)
LEADING BEDOLINGE	_
LEADING REBOUNDE	
Devereaux Peters	
Kayla McBride Markisha Wright	2 (3)
Natalie Achonwa	1 (8)
Skylar Diggins Fraderica Miller	1 (2)
Natalie Novosel	0 (2)
Ariel Braker	0 (2)
7 tioi Branoi	<u> </u>
LEADER IN ASSISTS	
Skylar Diggins	13 (50)
Brittany Mallory	2 (13)
Kayla McBride	1 (2)
Devereaux Peters	1 (3)
Kaila Turner	1 (2)
Natalie Novosel	0 (11)
Natalie Achonwa	0 (1)
GAMES STARTED	
Skylar Diggins	16 (94)
Brittany Mallory	16 (56)
Natalie Novosel	16 (59)
Devereaux Peters	16 (58)
Kayla McBride	14 (18)
Natalie Achonwa	1 (1)
Fraderica Miller	1 (1)

Skylar Diggins	16 (84)
Brittany Mallory	16 (56)
Natalie Novosel	16 (59)
Devereaux Peters	16 (58)
Kayla McBride	14 (18)
Natalie Achonwa	1 (1)
Fraderica Miller	1 (1)
CHARGES TAKEN	
0.0.0.0.0	
Opponents	16
	16 19
Opponents	
Opponents	
Opponents Notre Dame	19
Opponents Notre Dame  Natalie Achonwa	7 (10)
Natalie Achonwa Natalie Novosel	7 (10) 6 (11)
Opponents Notre Dame  Natalie Achonwa Natalie Novosel Brittany Mallory	7 (10) 6 (11) 2 (13)

20-POINT SCORING GAMES						
Opponents	4					
Notre Dame	12					
Skylar Diggins	6 (23)					
Natalie Novosel	4 (11)					
Natalie Achonwa	1 (1)					
Markisha Wright	1					
Devereaux Peters	0 (4)					
Brittany Mallory	0 (2)					
Kayla McBride	0 (1)					

0 (4)

Devereaux Peters

<b>30-POINT SCORING GAMES</b>	
Opponents	1
Notre Dame	0

TECHNICAL FOULS Opponents Notre Dame	2
FOUR-POINT PLAYS	
Opponents	0
Notre Dame	0
THREE-POINT PLAYS Opponents	9
Notre Dame	35
Skylar Diggins Kayla McBride Natalie Novosel	10 6 5
Natalie Achonwa	
Markisha Wright	3 3 2 2
Ariel Braker	2
Brittany Mallory	2
Brittany Mallory Devereaux Peters	2
	2 2 1

ND'S FIRST SUBSTITUTION	
Natalie Achonwa	9
Markisha Wright	5
Kaila Turner	4
Fraderica Miller	3
Kayla McBride	1
BENCH POINTS	

226 (14.1 ppg.)

Opponents

	39 (24.3 ppg.
SHOT CLOCK VIO	LATIONS
FORCED	
Opponents	3
Notre Dame	10
JUMP BALLS CON Opponents	ITROLLED (
	ITROLLED 5 12
Opponents	12

FIRST SCORE	
Opponents	2
Notre Dame	14
Skylar Diggins	6
Natalie Novosel	4
Brittany Mallory	2
Kayla McBride	1
Devereaux Peters	1
<b>RUNS OF 10-0 OR BETTER</b>	

0

LARGEST HALFTIME LEAD
43, 58-15 vs. Indiana State
(11/13/11) (school record)

**Opponents** 

**Notre Dame** 

LARGEST HALFTIME DEFICIT 16, 36-20 vs. Duke (11/26/11)

#### LARGEST LEAD

86, 128-42 (0:31 - 2nd) at Mercer (12/30/11)

#### LARGEST DEFICIT

19, 90-71 (1:48 - 2nd) at Baylor (11/20/11)

#### **LARGEST WIN**

86, 128-42 at Mercer (12/30/11) (school record)

#### LARGEST DEFEAT

13, 94-81 at Baylor (11/20/11)

#### MOST CONSECUTIVE PTS

27 (20:00 - 1st to 12:33 - 1st) vs. Longwood (12/28/11)

## MOST CONSECUTIVE OPP PTS 9 (6:03 - 1st to 4:54 - 1st) by

9 (6:03 - 1st to 4:54 - 1st) by Kentucky (12/18/11)

#### LONGEST WINNING STREAK 12 (11/25-present)

**LONGEST LOSING STREAK** 1 (11/20)

#### LARGEST HOME CROWD

9,149 (sellout), three times (MR: vs. Connecticut, 1/7/12)

#### LARGEST ROAD CROWD

9,477 at Baylor (11/20/11)

#### LARGEST NEUTRAL CROWD

435 vs. Duke (11/26/11)

NOTE: totals may not add up to games played due to ties ... figures in parentheses by player totals are career totals (charges taken first tracked in '08-09)

Double-Figure I	Points	
	2011-12	Career
Natalie Achonwa	5	18
Ariel Braker	0	1
Skylar Diggins	13	69
Brittany Mallory	3	69 28 19 3 63 53
Kayla McBride	12	19
Fraderica Miller	2	3
Natalie Novosel	16	63
Devereaux Peters	8	53
Kaila Turner	2	4
Markisha Wright	3	3

#### **Double-Figure Rebounds/Assists**

	2011-12	Career
Natalie Achonwa	0	2
Skylar Diggins	2*	2/3*
Brittany Mallory	0	1*
Kayla McBride	1	1
Fraderica Miller	1	2
Devereaux Peters	5	18
Markisha Wright	1	1
* - assists		

#### 5-5-5 Games (aka "Stat Sheet Stuffers")

	2011-12	Career	
Skylar Diggins	5	22	
Brittany Mallory	0	5	
Natalie Novosel	0	3	
Devereaux Peters	1	7	
Fraderica Miller	1	1	
Kaila Turner	0	1	
NOTE: At least 5 in three of five statistical categories (points,			
rebounds, assists, steals or	blocks)		

#### **Double-Doubles**

	2011-12 (	Career
Natalie Achonwa	0	1
Skylar Diggins	2	4
	s. Kentucky, 12/18	
11 pts., 10 asst. v	s. Longwood, 12/2	8
Brittany Mallory	0	1
Kayla McBride	1	1
10 pts., 12 rebs. v	s. Connecticut, 1/7	<b>'</b>
Devereaux Peters	3	14
16 pts., 11 rebs. a	at Purdue, 12/10	
13 pts., 13 rebs. v	s. Kentucky, 12/18	
	s. Longwood, 12/2	8
Markisha Wright	1	1
	s. Indiana State, 1	1/13
· ·		

## Clutch Free Throws (final 5 min. + 0T) FT-FTA Pct

	FI"FIA	ru.
Fraderica Miller	7-8	.875
Natalie Novosel	15-18	.833
Ariel Braker	17-24	.708
Skylar Diggins	7-10	.700
Markisha Wright	13-19	.684
Kayla McBride	3-5	.600
Brittany Mallory	1-2	.500
Devereaux Peters	1-2	.500
Kaila Turner	1-2	.500
Natalie Achonwa	0-2	.000
Whitney Holloway	0-2	.000
'11-12 Team Totals	65-94	.691



## fighting irish women's basketball 2011-12



## The Last Time Notre Dame...

#### SCORING

Player scored 25 points: Natalie Novosel (28) and Skylar Diggins (27) at Baylor, 11/20/11

Player scored 30 points: Skylar Diggins (31) vs. Vermont, 3/23/10

Player scored 35 points: Charel Allen (35) vs. Oklahoma, 3/25/08 (@ West Lafayette, Ind.)

Player scored 40 points: Ruth Riley (41) at Providence, 1/30/99

Player came off bench and scored 20 points: Markisha Wright (24) at Mercer, 12/30/11

Two players scored 20 points: Skylar Diggins (22) and Natalie Novosel (20) vs. Connecticut, 1/7/12 Three players scored 20 points: Danielle Green (28), Sheila McMillen (26), Ruth Riley (23) vs. West Virginia, 1/7/99

Two players scored 25 points: Natalie Novosel (28) and Skylar Diggins (27) at Baylor, 11/20/11

Player scored 25 points/3 consecutive games: Charel Allen (25 vs. DePaul, 2/11/07; 25 at Villanova, 2/13/07; 26 at Providence, 2/17/07)

None in double figures: at Seton Hall, 2/8/04

One in double figures: Skylar Diggins (10) at Connecticut, 3/8/10

Six in double figures: see seven in double figures

Seven in double figures: Markisha Wright (24), Skylar Diggins (21), Kaila Turner (17), Natalie Achonwa (13), Natalie Novosel (13), Brittany Mallory (11) and Kayla McBride (11) at Mercer, 12/30/11

Eight in double figures: Becca Bruszewski (19), Ashley Barlow (15), Skylar Diggins (14), Fraderica Miller (11), Lindsay Schrader (11), Brittany Mallory (10) and Natalie Novosel (10) vs. Arkansas-Pine Bluff, 11/15/09

ND scored 50 points/half: see 55 points/half

ND scored 55 points/half: 56 (2nd half) at Mercer, 12/30/11 ND scored 60 points/half: 72 (1st half) at Mercer, 12/30/11 ND scored 100 points/game: 128 at Mercer, 12/30/11

ND scored 100 points/home game: 102 vs. Arkansas-Pine Bluff, 11/15/09 ND scored 100 points/BIG EAST game: 104 at Georgetown, 1/19/08 ND scored fewer than 15 points/half: 11 (1st half) at West Virginia, 1/13/08 ND scored fewer than 20 points/half: 19 (1st half) at Connecticut, 1/16/10 ND scored fewer than 50 points/game: 44 at Connecticut, 3/8/10

#### FIELD GOAL SHOOTING

Player made every shot from the field (min. 7): Skylar Diggins (8-8) at Mercer, 12/30/11

ND shot 55 percent/game: see 70 percent/game

ND shot 55 percent/consecutive games: 58.1 (36-62) vs. Indiana State, 11/13/11; and 56.1 (32-

57) vs. Hartford, 11/17/11

ND shot 60 percent/game: see 70 percent/game ND shot 65 percent/game: see 70 percent/game

ND shot 70 percent/game: 70.2 (40-57) at Mercer, 12/30/11

ND shot below 25 percent/game: 24.5 (13-53) at West Virginia, 1/13/08 ND shot below 30 percent/game: 26.9 (18-67) at Connecticut, 1/16/10

ND shot below 35 percent/game: 32.7 (18-55) vs. Duke, 11/26/11 (@ Freeport, Bahamas) ND shot below 35 percent/game and won: see below 35 percent/game

ND shot 55 percent/half: 55.2 (16-29), 1st half at Seton Hall, 1/4/12

ND shot 60 percent/half: see 70 percent/half ND shot 65 percent/half: see 70 percent/half

ND shot 70 percent/half: 80.0 (24-30), 1st half at Mercer, 12/30/11

ND shot 55 percent/both halves: 80.0 (24-30) and 59.3 (16-27) at Mercer, 12/30/11

ND shot below 25 percent/half: 23.1 (6-26), 1st half vs. Duke, 11/26/11 (@ Freeport, Bahamas)

ND shot below 30 percent/half: see below 25 percent/half

#### THREE-POINT SHOOTING

Player made 4 three-pointers/half: Brittany Mallory (1st half) vs. Hartford, 11/17/11

Player made 5 three-pointers/half: Kellie Watson (1st half) vs. Michigan State, 11/29/08

Player made 5 three-pointers: see made 6 three-pointers

Player made 6 three-pointers: Brittany Mallory vs. Oklahoma, 3/26/11 (@ Dayton, Ohio)

Player made 7 three-pointers: Alicia Ratay at Providence, 2/16/03

Player made 8 three-pointers: Sheila McMillen vs. St. John's, 2/28/98 (@ Piscataway, N.J.) Player attempted 10 three-pointers: Brittany Mallory vs. Oklahoma, 3/26/11 (@ Dayton, Ohio)

ND made 10 three-pointers: 10 at Syracuse, 1/30/10

ND did not make a three-pointer: at Villanova, 1/29/11

ND attempted 20 three-pointers: 21 vs. Longwood, 12/28/11 ND shot 60 percent 3FG (min. 5 att.): 60.0 (3-5) vs. Seton Hall, 2/8/11

#### FREE THROW SHOOTING

Player made 10 for 10 or better: 12-12 by Charel Allen vs. Oklahoma, 3/25/08 (@ West Lafayette, Ind.)

ND shot 90 percent (min. 10 att.): 91.7 (11-12) vs. Evansville, 11/19/08

ND shot below 50 percent (min. 10 att.): 33.3 (4-12) vs. Cincinnati, 1/31/09

ND made 30 free throws: 43 (attempted 52) at Mercer, 12/30/11

ND made fewer than five FTs: 2 (attempted 2) vs. Connecticut, 3/8/10 (@ Hartford, Conn.)

ND attempted 40 free throws: 52 (made 43) at Mercer, 12/30/11

ND attempted fewer than 5 FTs: 2 (made 2) vs. Connecticut, 3/8/10 (@ Hartford, Conn.)

#### REBOUNDS

Player had 15 rebounds: Lindsay Schrader (15) vs. Cincinnati, 1/31/09

Player had 20 rebounds: Heidi Bunek (20) at DePaul, 1/20/88

Two players had double-figure rebounds: Skylar Diggins (11) and Devereaux Peters (10) vs. Gonzaga, 12/29/10 (@ Seattle, Wash.)

Three players had double-figure rebounds: Katryna Gaither (14), Beth Morgan (11) and Carey Poor (10) at Michigan State, 12/21/95

ND had 60 rebounds: 66 vs. Southeast Missouri State, 1/2/11 ND had 20 offensive rebounds: see 30 offensive rebounds

ND had 25 offensive rebounds: see 30 offensive rebounds ND had 30 offensive rebounds: 30 vs. Longwood, 12/28/11

#### DOUBLE-DOUBLES

Points & rebounds: Kayla McBride (10/12) vs. Connecticut, 1/7/12

Points & rebounds/consecutive games: Devereaux Peters (16/11) at Purdue, 12/10/11; (13/13) vs. Kentucky, 12/18/11

Points & rebounds/3 consecutive games: Jacqueline Batteast (17/11) vs. Missouri State, 3/21/04;

(27/12) vs. Middle Tennessee, 3/23/04; (22/12) vs. Penn State, 3/27/04 (@ Hartford, Conn.)

Points & rebounds/4 consecutive games: Jacqueline Batteast (14/11) vs. Virginia Tech, 1/10/04; (23/11) vs. Connecticut, 1/13/04; (22/10) at West Virginia, 1/17/04; (12/10) at Syracuse, 1/21/04

Points & rebounds/5 consecutive games: Jacqueline Batteast (20/10) vs. Western Michigan, 12/12/01; (11/12) vs. Marguette, 12/22/01; (23/10) at Rice, 12/28/01; (25/14) vs. DePaul, 12/31/01; (12/13) at Miami (Fla.), 1/2/02

Points & assists: Skylar Diggins (11/10) vs. Longwood, 12/28/11

Points & assists/consecutive games: Niele Ivey (12/10) at Valparaiso, 11/17/00; (14/11) vs. Arizona, 11/20/00 Two players had double-doubles: Devereaux Peters (19p/10r) and Skylar Diggins (11p/10a) vs.

Three players had double-doubles: Crystal Erwin (14p/10r), Megan Duffy (14p/10a) and Jacqueline Batteast (10p/10r) vs. St. John's, 1/26/05

15 points and 15 rebounds: Lindsay Schrader (19/15) vs. Cincinnati, 1/31/09

20 points and 10 rebounds: Devereaux Peters (21/11) vs. Texas A&M, 4/5/11 (@ Indianapolis, Ind.) 20 points and 20 rebounds: Heidi Bunek (25/20) at DePaul, 1/20/88

TRIPLE-DOUBLES (only two in school history)
Points, rebounds, assists: Sara Liebscher (17p/12r/10a) vs. Detroit, 2/15/90 Points, assists, steals: Mary Gavin (11p/14a/10s) vs. Marquette, 1/31/87

Player had 10 assists: Skylar Diggins (10) vs. Longwood, 12/28/11

Player had 10 assists/consecutive games: Megan Duffy (11 vs. Rutgers, 1/23/05; 10 vs. St. John's, 1/26/05)

Player had 15 assists: Mary Gavin (17) at Marquette, 2/28/87

ND had 30 assists: 31 vs. Arkansas-Pine Bluff, 11/15/09 ND had fewer than 10 assists: 5 vs. Duke, 11/26/11 (@ Freeport, Bahamas) ND had fewer than 5 assists: 3 vs. Villanova, 3/8/09 (@ Hartford, Conn.)

#### BLOCKED SHOTS

Player blocked 5 shots: see blocked 6 shots

Player blocked 6 shots: Devereaux Peters vs. Louisville, 3/6/11 (@ Hartford, Conn.)

Player blocked 10 shots: Amanda Barksdale (11) vs. Boston College, 2/10/02

ND blocked 10 shots: 10 at St. John's, 2/16/10 ND blocked 15 shots: 16 vs. Boston College, 2/10/02 ND blocked 0 shots: vs. USC, 11/25/11 (@ Freeport, Bahamas)

Player had 7 steals: Fraderica Miller vs. Akron, 11/11/11

Player had 8 steals: Ashley Barlow vs. Cincinnati, 1/31/09

ND had 20 steals: 26 vs. Longwood, 12/28/11

ND committed 25 or more: 27 vs. Akron, 11/11/11

ND committed 25 or more and won: see 25 or more

ND committed 30 or more: 30 at West Virginia, 2/22/11

ND committed 10 or fewer: 10 vs. Longwood, 12/28/11

ND committed 10 or fewer/consecutive games: 10 at Providence, 12/8/10; 10 vs. Creighton, 12/11/10

ND committed 5 or fewer: 3 at Maryland, 11/16/07

Led ND in points/rebounds/assists: Skylar Diggins (19p/8r/3a) vs. Duke, 11/26/11 (@ Freeport, Bahamas) Hit "final minute" game-winning shot: Natalie Novosel (FG/0:00) vs. Duke, 11/26/11 (@ Freeport, Bahamas) Four-point play: Ashley Barlow (0:08.4, 1st half) at Syracuse, 1/30/10

Made shot from midcourt or beyond: Breona Gray (48 feet at 0:00, 1st half) at Seton Hall, 1/2/07 Played every minute: Melissa Lechlitner (40) vs. St. John's, 1/17/09

Played more than 40 minutes: Skylar Diggins (47) & Becca Bruszewski (44) vs. UCLA, 11/18/10

ND rallied from 10-point deficit to win: see rallied from 15-point deficit to win ND rallied from 15-point deficit to win: trailed vs. Duke, 20-38 (19:15 - 2nd); won 56-54, 11/26/11 (@ Freeport, Bahamas)

ND scored 20 straight points: 22-0 run at Mercer, 12/30/11

ND scored 25 straight points: 27-0 run vs. Longwood, 12/28/11

ND scored 30 straight points: 36-0 run vs. Southeast Missouri State, 1/2/11

ND played an OT game: vs. Connecticut (W, 74-67), 1/7/12

ND played two overtimes: vs. UCLA (L, 86-83), 11/18/10

ND won an OT game: see played an OT game

ND won an OT game at home: see played an OT game

ND won an OT game on the road: at Bowling Green (86-84), 12/5/07

ND lost an OT game: see played two overtimes

Played the No. 1 team in the AP poll: lost at Baylor (94-81), 11/20/11

Played the No. 1 team in the ESPN/USA Today/WBCA poll: see played No. 1 team in AP poll

Defeated top-10 opponent: vs. #2/2 Connecticut (74-67, ot), 1/7/12

Defeated top-10 opponent at home: see defeated top-10 opponent Defeated top-10 opponent on the road: at #9/10 Connecticut (65-59), 1/30/05

Defeated top-10 opponent by double digits: vs. #4/4 Tennessee (73-59), 3/28/11 (@ Dayton, Ohio)





## The Last Time An Opponent...

#### SCORING

Player scored 25 points: Bria Hartley (25), Connecticut, 1/7/12

Player scored 30 points: Brittney Griner (32) at Baylor, 11/20/11

Player scored 35 points: Maya Moore (36), Connecticut, 4/3/11 (@ Indianapolis, Ind.)

Two players scored 20 points: see two scored 25 points

Three players scored 20 points: Angela Simpson (37), Bridgette Williams (24) and Stephanie Shaw (22), Northwestern State, 3/24/95 (@ Amarillo, Texas)

Two players scored 25 points: Brittney Griner (32) and Odyssey Sims (25) at Baylor, 11/20/11

None in double figures: Longwood, 12/28/11 (Brittanni Billups - 8 pts)

One in double figures: Jasmine Crew (17) at Seton Hall, 1/4/12

Five in double figures: Brittney Griner (21), Brooklyn Pope (20), Kimetria Hayden (14), Odyssey Sims (11) and Melissa Jones (10) at Baylor, 12/1/10

Six in double figures: Jannon Roland (21), Danielle McCulley (14), Jennifer Jacoby (12), Stacey Lovelace (12), Nicole Erickson (11) and Shannon Lindsey (11), Purdue, 11/30/94

Scored 50 points/half: 50 (2nd half), San Diego State, 11/26/09 (@ St. Thomas, U.S. Virgin Islands)

Scored 55 points/half: see 60 points/half

Scored 60 points/half: 63 (2nd half), Northwestern State, 3/24/95 (@ Amarillo, Texas)

Scored 100 points/game: 106, Connecticut, 12/8/98

Scored 100 points/non-conference game: 103, Northwestern State, 3/24/95 (@ Amarillo, Texas)

Scored fewer than 15 points/half: 12 (2nd half) at Mercer, 12/30/11 Scored fewer than 20 points/half: 16 (1st half) at Seton Hall, 1/4/12 Scored fewer than 40 points/game: 36 at Seton Hall, 1/4/12

#### FIELD GOAL SHOOTING

Shot 50 percent/game: 54.7 (29-53), Texas A&M, 4/5/11 (@ Indianapolis, Ind.) Shot 55 percent/game: 55.6 (30-54), Connecticut, 3/1/10 Shot 60 percent/game: 60.0 (30-50), DePaul, 1/22/08 Shot below 25 percent/game: 24.5 (13-53) at Mercer, 12/30/11 Shot below 30 percent/game: 27.9 (12-43) at Seton Hall, 1/4/12 Shot 50 percent/half: 52.0 (13-25), 2nd half, Connecticut, 1/7/12 Shot 55 percent/half: 56.5 (13-23), 2nd half at Creighton, 12/4/11

Shot 60 percent/half: see 65 percent/half

Shot 65 percent/half: 68.2 (15-22), 2nd half by Texas A&M, 4/5/11 (@ Indianapolis, Ind.)

Shot 70 percent/half: 70.0 (14-20), 2nd half by New Hampshire, 11/12/10 Shot 50 percent/both halves: 53.3 (16-30) and 56.5 (13-23) at Connecticut, 2/19/11

Shot below 20 percent/half: 10.7 (3-28), 2nd half at Mercer, 12/30/11

Shot below 25 percent/half: see below 20 percent/half

Shot below 30 percent/half: 28.6 (6-21), 2nd half at Seton Hall, 1/4/12

Shot below 30 percent/both halves: 27.3 (6-22) and 28.6 (6-21) at Seton Hall, 1/4/12

#### THREE-POINT SHOOTING

Player made 5 three-pointers: Maya Moore, Connecticut, 4/3/11 (@ Indianapolis, Ind.)

Player made 6 three-pointers: Anne Boese, IPFW, 12/8/09 Player made 7 three-pointers: Angie Bjorklund, Tennessee, 1/5/08

Player attempted 10 three-pointers: Maya Moore (13), Connecticut, 4/3/11 (@ Indianapolis, Ind.)

Made 10 three-pointers: 11 by IPFW, 12/8/09 Did not make a three-pointer: at LSU, 11/16/08

Shot 50 percent 3FG (min. 5 att.): 50.0 (7-14) by USC, 11/25/11 (@ Freeport, Bahamas) Shot 60 percent 3FG (min. 5 att.): 61.5 (8-13) by Temple, 3/21/11 (@ Salt Lake City, Utah)

#### FREE THROW SHOOTING

Player made 10 free throws: Odyssey Sims (12) at Baylor, 11/20/11

Player made 15 free throws: Nok Duany (15) at Georgetown, 2/23/02

Player attempted 15 free throws: Candace Parker (17), Tennessee, 3/30/08 (@ Oklahoma City,

Player made 10 for 10 or better: Kelly Faris (10-10), Connecticut, 1/8/11 Shot 90 percent (min. 10 att.): 96.3 (26-27), Connecticut, 1/8/11

Shot below 50 percent (min. 10 att.): 47.4 (9-19) at Mercer, 12/30/11 Made 30 free throws: 32 (attempted 37) by Illinois, 11/24/98 Made fewer than five FTs: 2 (attempted 6), Longwood, 12/28/11 Attempted 40 free throws: 45 (made 28) at South Florida, 1/13/07 Attempted fewer than 5 FTs: 2 (made 1), Southeast Missouri State, 1/2/11

Player had 15 rebounds: Michelle Harrison (16) at Utah, 3/19/11 Player had 20 rebounds: Wendy Scholtens (20) at Vanderbilt, 1/8/89

Two players had double-figure rebounds: Brittney Griner (14) and Destiny Williams (13) at Baylor,

Three players had double-figure rebounds: Aurora Adams (16), Brenda McCunn (11) and Paula Langseth (10), Hawaii, 3/22/81 (@ Anchorage, Alaska)

Had 50 rebounds: 52 at Baylor, 11/20/11

Out-rebounded ND by 10 or more: 15 at Baylor, 11/20/11 (BU 52, ND 37)

#### DOUBLE-DOUBLES

Points & rebounds: Elizabeth Williams (16/13), Duke, 11/26/11 (@ Freeport, Bahamas)

Points & assists: Liad Suez-Karni (14/10), Villanova, 2/7/06

Two players had double-doubles: Brittney Griner (32/14) and Destiny Williams (15/13) at Baylor,

Three players had double-doubles: Mary Raese (24p/10r), Mary Westerwelle (11p/10r) and Netra McGrew (10p/10a), Idaho, 3/21/86 (@ Amarillo, Texas)

15 points and 15 rebounds: Tina Charles (16/17), Connecticut, 3/8/10 (@ Hartford, Conn.)

20 points and 10 rebounds: Brittney Griner (32/14) at Baylor, 11/20/11 20 points and 20 rebounds: Wendy Scholtens (29/20) at Vanderbilt, 1/8/89

#### TRIPLE-DOUBLES

Points, rebounds, assists: Liad Suez-Karni (14p/10r/10a), Villanova, 2/7/06 Points, rebounds, steals: Diana Vines (23p/11r/12s) at DePaul, 1/24/89

Player had 10 assists: Ketia Swanier (11), Connecticut, 1/27/08 Player had 15 assists: Veronica Pettry (16) at Loyola-Chicago, 2/18/89 Had 25 assists: 27, Connecticut, 3/2/99 (@ Piscataway, N.J.) Had 30 assists: 30 at Loyola-Chicago, 2/18/89 Had fewer than 10 assists: 4 at Seton Hall, 1/4/12

#### **BLOCKED SHOTS**

Player blocked 5 shots: Elizabeth Williams (7), Duke, 11/26/11 (@ Freeport, Bahamas)

Blocked 10 shots: see blocked 15 shots Blocked 15 shots: 16 at Connecticut, 1/27/07

Had 20 steals: 24, Georgetown, 1/29/00

Blocked 0 shots: UCF, 12/20/11

Player had 5 steals: Odyssey Sims (6) and Terran Condrey (5) at Baylor, 11/20/11

Player had 7 steals: Courtnay Pilypaitis, Vermont, 3/23/10 Player had 10 steals: Katie Smrcka-Duffy, Georgetown, 1/29/00 Had 15 steals: 15, Louisville, 3/6/11 (@ Hartford, Conn.)

#### **TURNOVERS**

Player committed 10 turnovers: Crystal Smith (10), Longwood, 12/28/11 Committed 20 turnovers or more and won: 24 at DePaul, 2/26/11 Committed 25 turnovers or more: 27, Connecticut, 1/7/12 Committed 30 turnovers or more: 33, Longwood, 12/28/11 Committed 35 turnovers or more: 37, Marquette, 12/7/11 Committed 40 turnovers or more: 46, Akron, 11/11/11 Committed 5 turnovers or fewer: 5 at Villanova, 1/25/03

#### **MISCELLANEOUS**

Led team in points/rebounds/assists: Elizabeth Williams (16p/13r/2a), Duke, 11/26/11 (@ Freeport, Bahamas) Hit "final minute" game-winning shot: Felicia Chester (layup/0:05.9) at DePaul, 2/26/11

Played every minute: Bria Hartley (40), Connecticut, 4/3/11 (@ Indianapolis, Ind.) Played more than 40 minutes: Bria Hartley (45-), Connecticut, 1/7/12

Rallied from 10-point deficit to win: Villanova, 3/8/09 (ND led 15-5 with 9:18 left in 1st half, VU won 58-47) (@ Hartford, Conn.)

Led ND by 10 or more at halftime: see led by 15 or more

Committed 10 turnovers or fewer: 10, Georgetown, 2/20/10

Led ND by 15 or more at halftime: 16 by Duke (36-20), 11/26/11 (@ Freeport, Bahamas) Led ND by 25 or more points: 30 by Connecticut (71-41 at 2:58 of 2nd half), 3/1/10

#### SCORING MARGINS — The Last Time...

**ND won by 30-plus points:** 38 — ND 74, at Seton Hall 36, 1/4/12

ND won by 30-plus points at home: 66 - at ND 92, Longwood 26, 12/28/11

ND won by 30-plus points on the road: see 30

ND won by 40-plus points: see 70 ND won by 50-plus points: see 70

ND won by 60-plus points: see 70

**ND won by 70-plus points:** 86 — ND 128, at Mercer 42, 12/30/11

**ND lost by 10-19 points:** 13 — at Baylor 94, ND 81, 11/20/11

**ND lost by 10-19 points at home:** 10 — Rutgers 78, at ND 68, 1/27/09

ND lost by 10-19 points on the road: see 10-19

ND lost by 20-29 points: 21 - at Connecticut 78, ND 57, 2/19/11

ND lost by 20-29 points at home: 25 — Connecticut 76, at ND 51, 3/1/10 ND lost by 20-29 points on the road: see 20-29

ND lost by 30-plus points: 39 — at Tennessee 89, ND 50, 3/17/02







## **2011-12 Box Scores**

#2 Notre Dame 81, Akron 61
Preseason WNIT — First Round November 11, 2011 Purcell Pavilion (Notre Dame, Ind.)

Akron	(61)

Player	min	fg-a	3fg-a	ft-a	reb	ast	pf	tp
Tecca	26	5-10	0-0	3-3	8	2	4	13
Young	25	4-8	2-6	0-1	5	3	3	10
Cassell	18	2-8	2-4	0-0	4	0	1	6
Lubergh	28	2-4	1-2	0-0	4	0	1	5
Ruper	32	2-8	2-7	1-2	6	3	1	7
Williams	22	2-4	1-2	2-2	3	4	2	7
Stubbs	10	1-3	0-0	0-1	2	0	5	2
Mushington	20	2-6	0-1	1-2	2	3	3	5
King	19	3-5	0-1	0-0	3	1	0	6
Team					7			
Totals	200	23-56	8-23	7-11	44	16	20	61

#### Notre Dame (81)

Diama		٠, ٠		04	4 -				
<u>Player</u>	min		ı-a	3fg-a	ft-a	reb	ast	pf	tp
Peters	28	5	-9	0-0	0-2	8	4	3	10
Diggins	33	7.	-14	1-3	6-8	2	8	2	21
Novosel	25	5.	-14	0-3	3-6	3	1	2	13
Mallory	22	1	-4	0-2	0-0	2	2	1	2
McBride	23	6	-11	1-1	2-3	7	1	2	15
Holloway	8	C	)-1	0-1	0-0	0	2	0	0
Miller	16	2	2-3	0-0	0-0	1	2	4	4
Turner	20	1	-5	0-2	0-0	1	2	1	2
Wright	19	5.	-10	0-0	2-2	7	2	2	12
Braker	6	1	-3	0-0	0-0	2	0	1	2
Team						5			
Totals	200	33	-74	2-12	13-21	38	24	18	81
Akron		30	31	_	61				
Notre Dame		44	37	_	81				
Noue Daille	,	77	31	_	U I				

FG Pct: Akron 41.1, Notre Dame 44.6. 3-PT FG Pct: Akron 34.8, Notre Dame 16.7. FT Pct: Akron 63.6, Notre Dame 61.9. Turnovers: Akron 46, Notre Dame 27. Blocked Shots: Akron 3 (Tecca 2), Notre Dame 3 (Diggins 2). Steals: Akron 14 (Tecca, Cassell, Stubbs 3), Notre Dame 29 (Miller 7). Attendance: 8,516.

NOTES: Notre Dame improves to 27-8 (.771) all-time in season openers, including a 22-3 (.880) record in the 25-year Muffet McGraw era ... the Fighting Irish have won 17 consecutive season openers, matching up exactly with their membership in the BIG EAST Conference ... the Fighting Irish move to 74-16 (.822) all-time against schools from the state of Ohio, including a 38-7 (.844) record at Purcell Pavilion and an active 18-game home winning streak against Ohio schools, stretching back to March 1993 ... Notre Dame improves to 36-14 (.720) against March 1993 ... Notre Dame Improves to 36-14 (.720) against the current Mid-American Conference membership and extends its winning streak against MAC opponents to 19 games ... the Fighting Irish have a 22-4 (.846) record against the MAC at Purcel Pavillion, as well as a 21-5 (.808) mark in the McGraw era and 13-1 (.929) home record vs. the MAC since McGraw came to Notre Dame in 1987-88 ... for the third time in four Preseason WNIT appearances, Notre Dame opened at home against a MAC opponent, having won all three times (66-41 vs. Kent State in 1996; 98-50 vs. Miami-Ohio in 2007) ... the Fighting Irish forced 46 Akron turnovers, third-most by a Fighting Irish opponent in school history behind the 49 giveaways by New Hampshire in last year's season opener (Nov. 12, 2010 at Purcell Pavilion), and 48 turnovers by SIU-Edwardsville on Jan. 11, 1980 (in DeKalb, III.) ... the 29 Notre Dame steals set a new Preseason WNIT record (previous: 20 by Northwestern State vs. Arkansas in 1995) and tied for second in school history (record: 36 in last year's win over New Hampshire) ... Fraderica Miller had a career-high seven steals (previous was five on four occasions, the last vs. Southeast Missouri State on Jan. 2, 2011 at Purcell Pavilion), the most by a Notre Dame player in a single game since Natalie Novosel had seven steals in the win over New Hampshire ... Kayla McBride registered a career-high seven rebounds (previous was six on four occasions, the last on Jan. 12, 2011, vs. Louisville at Purcell Pavilion) and a career-best four steals (previous was three on two occasions, the last on Nov. 26, 2010, vs. IUPUI at Purcell two occasions, the last on Nov. 26, 2010, vs. IUPUI at Purcell Pavilion). Skylar Diggins dished out a game-high eight assists, the most by a Notre Dame player in a season opener since Nov. 18, 2005, when Megan Duffy had eight assists in a 55-45 win over Michigan at Purcell Pavilion (a game better known for being McGraw's 500th career victory).

#2 Notre Dame 99, Indiana State 34 Preseason WNIT - Quarterfinal November 13, 2011 Purcell Pavilion (Notre Dame, Ind.)

#### Indiana State (34)

	(-	<b>,</b>						
Player	min	fg-a	3fg-a	ft-a	reb	ast	pf	tp
Thomas	31	2-2	0-0	3-4	5	1	2	7
Oyer	21	0-3	0-1	0-0	0	1	4	0
Zurek	16	0-0	0-0	3-4	4	4	0	3
Schoen	32	1-4	1-4	2-2	1	0	3	5
Munn	27	5-13	3-6	0-0	3	0	4	13
Valley	23	1-7	0-1	0-0	0	2	4	2
Gunning	2	0-0	0-0	0-0	0	0	0	0
Mattox	22	1-4	0-1	0-0	2	1	3	2
Rademacher	14	0-1	0-0	0-0	1	0	2	0
Franklin	12	1-2	0-0	0-0	1	0	0	2
Team					6			
Totale	200	11_36	4-13	8 <sub>-</sub> 10	23	۵	22	24

#### Notre Dame (99)

itotic Dui	,	"						
Player	min	fg-a	3fg-a	ft-a	reb	ast	pf	tp
Peters	16	6-9	0-0	2-2	4	3	2	14
Diggins	20	6-9	1-1	1-1	1	7	1	14
Novosel	21	3-10	1-3	3-4	2	6	0	10
Mallory	14	2-3	2-2	2-2	1	0	1	8
McBride	20	6-7	2-2	2-2	1	2	2	16
Holloway	22	2-6	1-3	0-0	1	0	3	5
Miller	20	4-5	0-0	2-4	6	3	3	10
Turner	21	1-4	1-3	2-2	0	2	0	5
Wright	29	6-9	0-0	2-7	11	2	1	14
Braker	17	0-0	0-0	3-4	5	0	0	3
Team					2			
Totals	200	36-62	8-14	19-28	34	25	13	99

Indiana State 15 19

FG Pct: Indiana State 30.6, Notre Dame 58.1. 3-PT FG Pct Indiana State 30.8, Notre Dame 57.1. FT Pct: Indiana State 80.0, Notre Dame 67.9. Turnovers: Indiana State 36, Notre Dame 11. Blocked Shots: Indiana State 2, Notre Dame 4 (Wright, Braker 2). Steals: Indiana State 4 (Schoen, Munn 2), Notre Dame 25 (Peters, Diggins 6). Attendance: 8,157.

NOTES: Notre Dame's 25 steals are second-most in a Preseason WNIT game, topped only by the 29 Fighting Irish thefts recorded two days earlier vs. Akron ... the Fighting Irish set a school record with their 43-point halftime lead (previous: 53-12 vs. New Hampshire on Nov. 12, 2010) ... Notre Dame has advanced to the semifinals of the Preseason WNIT for the fourth time in as many appearances (also 1996, 2004 and 2007) ... Notre Dame's 65-point marnin of victory is the fourth-largest in school history, and third argin of victory is the fourth-largest in school history, and third 65-point win in less than a calendar year ... the Fighting Irish scored 58 points in the first half, tying for the third-most points in one 58 points in the first half, tying for the third-most points in one half in school history (and matching the second-most in the first half of a game) — Notre Dame last scored that many points in a half on Nov. 15, 2009, with a similar 58-point first half in a 102-54 win over visiting Arkansas-Pine Bluff ... the Fighting Irish had six double-figure scorers for the first time since they also had six in last year's Seton Hall win (Feb. 8, 2011) ... Notre Dame is 27-2 (.931) against the current Missouri Valley Conference alignment (1811 in the 35 year Miffett McGreu erg) including a 14 (.932) (18-1 in the 25-year Muffet McGraw era), including a 14-1 (.933) record at home (11-0 in the McGraw era); Notre Dame also has won nine consecutive games overall and 13 in a row at home against MVC teams ... Indiana State was the 21st different in-state opponent the Fighting Irish have faced, with Notre Dame rising to 122-32 (.792) against other Indiana schools and a 61-11 (.847 record at home and an active 17-game winning streak against the Hoosier State ... ISU is the eighth of the other nine NCAA Division I schools in Indiana that Notre Dame has played, with Division 1 scribots in includar that Notice Dather has played, which the lone exception being Ball State ... Natalie Novosel became the 29th player in school history to score 1,000 points, passing the milestone on a pair of free throws with 14:20 remaining. Markisha Wright registered her first career double-double (14 points/11 rebounds) in her second college game, the earliest a Fighting Irish rookie has posted a double-double in her career since Nov. 13, 2006, when Ashley Barlow chalked up 19 points and 10 rebounds in an 85-81 overtime win over Bowling Green at Purcell Pavilion

#2 Notre Dame 98, Hartford 43 Preseason WNIT - Semifinal November 17, 2011 Purcell Pavilion (Notre Dame, Ind.)

#### Hartford (43)

Player	min	fg-a	3fg-a	ft-a	reb	ast	pf	tp
Doherty	22	4-11	0-1	0-6	2	3	2	8
Smith	21	1-2	0-0	0-0	3	1	3	2
Elliott	31	3-7	2-4	1-2	2	3	4	9
Hall	18	1-3	0-0	2-4	3	0	5	4
Bepko	24	2-3	1-1	0-0	0	0	3	5
Clark	17	0-1	0-0	0-2	3	0	2	0
Gilbert	20	2-4	0-0	0-0	5	1	4	4
Bultron	9	0-3	0-2	1-2	0	0	1	1
Englert	17	2-3	1-1	0-0	1	2	0	5
Moore	21	2-6	1-1	0-2	1	0	1	5
Team					4			
Totale	200	17-43	5-10	4-18	24	10	25	43

#### Notre Dame (98)

HOU DU	,,,,,,,,,,,,,,,,,,,,,,,,,,,,,,,,,,,,,,,	"						
Player	min	fg-a	3fg-a	ft-a	reb	ast	pf	tp
Peters	18	1-6	0-0	5-8	8	2	2	7
Diggins	23	9-14	0-2	4-4	0	6	2	22
Novosel	22	6-7	2-2	6-6	2	0	1	20
Mallory	26	4-4	4-4	0-0	3	1	1	12
McBride	24	6-9	0-1	2-3	7	3	0	14
Holloway	14	2-3	0-1	2-2	2	1	0	6
Miller	19	0-0	0-0	1-2	3	2	4	1
Turner	22	2-6	2-4	0-0	3	4	3	6
Wright	22	1-6	0-0	4-6	2	0	1	6
Braker	10	1-2	0-0	2-4	4	2	1	4
Team					3			
Totals	200	32-57	8-14	26-35	37	21	15	98

Hartford **Notre Dame** 

FG Pct: Hartford 39.5, Notre Dame 56.1. 3-PT FG Pct: Hartford 50.0, Notre Dame 57.1. FT Pct: Hartford 22.2, Notre Dame 74.3. Turnovers: Hartford 30, Notre Dame 14. Blocked Shots: Hartford 3 (Clark 2), Notre Dame 4 (Novosel 2). Steals: Hartford 9 (Doherty 5), Notre Dame 15 (Diggins 4). Attendance: 8,292.

NOTES: Notre Dame advances to the Preseason WNIT championship game for the second time in four tournament appearances, having won the 2004 crown ... this marks the eighth time in the 17-year history of the tournament that a BIG EAST team has reached the Preseason WNIT final, with DePaul the most recent league school to advance that far in 2010 (BIG EAST teams are 4-3 in the Preseason WNIT championship game after the Blue Demons' 67-58 loss at Purdue last year) ... for the first time in the 35-year history of Fighting Irish women's basketball, Notre Dame scored at least 98 points in consecutive games ... the combined 197 points in the past two games are the most scored by the 197 points in the past two games are the most scored by the Fighting Irish in a two-game span since Nov. 19-23, 2008, when they piled up 198 points in a home win over Evansville (96-61) and a road victory at Boston College (102-54). Notre Dame registered consecutive wins by at least 55 points for the first time in school history... Brittany Mallory is the eighth Notre Dame player to go perfect from the three-point line (min. four attempts), and first since Nov. 22, 2000, when current Fighting Irish assistant coach Niele Ivey knocked down all four of her long-distance tries in an 83-56 victory at No. 19/RV Wisconsin in the Coaches vs. Cancer Challenge ... Mallory is fourth Notre Dame player to go 4-for-4 or better on three-pointers at Purcell Pavilion, and the first since Dec. 8, 1998, when Sheila McMillen set an arena record by going 5-for-5 in a 106-81 loss to Connecticut ... the Fighting Irish held their opponent without a double-figure scorer for the first time their opponent without a double-rigure scorer for the first time since Jan. 23, 2011, in a 69-36 win over No. RV/23 St. John's at Purcell Pavilion ... Notre Dame had at least four double-digit scorers for the third time in as many games this year, improving to 37-4 in such outings during the past three seasons (2009-10 to present) ... the Fighting Irish have won 29 of their last 32 regular-season tournament games, and rise to 12-2 all-time in the Preseason WNIT, including a 10-0 record at home... Notre Dame Preseason WINI, including a 10-U record at nome... Notre Dame is 49-7 (.875) against first-time opponents since joining the BIG EAST in 1995-96, including a 29-3 (.906) mark against new foes since the start of the 2000-01 season ... the Fighting Irish have won 26 consecutive home games against first-time opponents dating back to January 1996 ... the victory was No. 559 of head coach Muffet McGraw's career, giving her sole possession of third place on the Notre Dame all-time coaching wins list (for all post of the post of the post of the Notre Dame all-time coaching wins list (for all post of the Notre Dame all-time for the Notre Dame allsports), passing baseball coach Jake Kline (558 from 1934-75) ... prior to the game, a banner was raised at Purcell Pavilion to recognize McGraw's induction into the Women's Basketball Hall of Fame in June 2011.





### **2011-12 Box Scores**

GAME

#1 Baylor 94, #2 Notre Dame 81
Preseason WNIT — Championship
November 20, 2011
Ferrell Center (Waco, Texas)

Notre Dame (81)

Player	min	fg-a	3fg-a	ft-a	reb	ast	pf	tp
Peters	26	3-10	0-0	0-0	8	2	4	6
Diggins	36	9-20	1-3	8-9	4	3	4	27
Novosel	35	8-18	1-5	11-15	5	1	5	28
Mallory	32	1-6	0-5	0-0	4	4	4	2
McBride	27	6-13	1-3	0-0	4	0	3	13
Achonwa	12	0-2	0-1	0-0	4	0	2	0
Miller	16	0-1	0-0	1-2	6	0	5	1
Turner	3	0-1	0-1	0-0	0	0	1	0
Wright	13	1-1	0-0	2-2	0	1	2	4
Team					2			
Totals	200	28-72	3-18	22-28	37	11	30	81

Baylor (94)

Baylor

Daylor (34)								
Player	min	fg-a	3fg-a	ft-a	reb	ast	pf	tp
Williams	29	5-10	0-0	5-9	13	1	2	15
Pope	13	1-7	0-0	2-4	8	1	2	4
Griner	40-	14-18	0-0	4-5	14	0	2	32
Hayden	37	2-10	1-3	4-4	6	1	2	9
Madden	12	1-1	0-0	0-0	0	3	3	2
Sims	38	6-15	1-3	12-14	0	6	4	25
Robertson	0+	0-0	0-0	0-0	0	0	0	0
Condrey	31	2-5	1-3	2-2	6	6	3	7
Agbuke	0+	0-0	0-0	0-0	0	0	0	0
Field	0+	0-0	0-0	0-0	0	0	0	0
Palmer	0+	0-0	0-0	0-0	0	0	1	0
Team					5			
Totals	200	31-66	3-9	29-38	52	18	19	94
Notre Dame		36 45	_	81				

FG Pct: Notre Dame 38.9, Baylor 47.0. 3-PT FG Pct: Notre Dame 16.7, Baylor 33.3. FT Pct: Notre Dame 78.6, Baylor 76.3. Turnovers: Notre Dame 17, Baylor 17. Blocked Shots: Notre Dame 3 (Peters 2), Baylor 5 (Griner 5). Steals: Notre Dame 9 (Mallory, McBride 2), Baylor 13 (Sims 6). Technical Foul: Sims (BU). Attendance: 9,477.

NOTES: Notre Dame finished the Preseason WNIT with a record-setting 78 steals, easily smashing the old mark of 58 steals set by Rutgers in 1998 ... the Fighting Irish lost for only the fourth time in their last 33 regular-season tournament games, with three of those four defeats coming away from home in the Preseason WNIT against opponents ranked in the top three (also 72-59 vs. No. 3/2 Inenessee in 1996 semifinals at Ruston, La; 75-59 at No. 3 Maryland in 2007 semifinals) ... the Fighting Irish are 1-2 all-time in "1-vs-2" matchups, having previously split a pair of contests with Connecticut in 2000-01 (lost to No. 2 UConn, 78-76 in BIG EAST final; won 90-75 vs. No. 1 UConn in NCAA national semifinals at St. Louis) ... Notre Dame falls to 8-9 against the current Big 12 alignment, with it slast five losses to Big 12 teams coming by 13 points or fewer ... the BIG EAST now is 4-4 all-time in Preseason WNIT title games, with Notre Dame going 1-1 in hose contests (the Fighting Irish won the 2004 championship, 66-62 over No. 10/9 Ohio State) ... the home team now has won 10 of the past 11 Preseason WIT championship games ... Notre Dame had two players score at least 25 points in the same game for the first time since Feb. 19, 2000, when Alicia Ratay and Ruth Riley each scored 26 points in a 78-74 overtime win at Rutgers ... Notre Dame's 81 points tied for the 10th-most points scored in a loss in school history, and most by the Fighting Irish in a regulation defeat since Dec. 8, 1998 (a 106-81 loss to Connecticut) ... for only the sixth time in 162 games since joining the BIG EAST Conference 17 seasons ago (1995-96), and only the second time in 35 games during the past three seasons (2009-10 to present), Notre Dame lost when scoring at least 80 points ... the Fighting Irish were whistled for 30 fouls, tying for ninth-most in school history, and most in a regulation game since Dec. 8, 1997, when they were called for 25 fouls at Wisconsin ... Baylor's 52 rebounds were the most by a Notre Dame opponent since Feb. 10, 20



#4/3 Notre Dame 80, USC 58

Junkanoo Jam — Freeport Division

November 25, 2011

St. Georges High School (Freeport, Bahamas)

USC (58) Player	min	fg-a	3fg-a	ft-a	reb	ast	pf	tn
	23	1-3	0-0	0-0	5		PI	<u>tp</u> 2
Marinacci					Э	0	- 1	
Harberts	18	1-5	0-0	1-2	1	0	4	3
Gilbreath, B.	24	2-5	1-1	6-12	2	1	4	11
Gemelos	36	3-11	1-2	6-8	8	1	1	13
Corral	32	6-12	3-6	2-2	1	2	1	17
Bradley	9	3-3	2-2	0-0	2	0	2	8
Cook	10	0-3	0-2	2-2	0	1	2	2
Gilbreath, S.	14	0-2	0-1	0-0	1	1	2	0
Vaioletama	20	1-5	0-0	0-0	4	0	3	2
Southall	14	0-2	0-0	0-0	4	0	3	0
Team					7			
Totals	200	17-51	7-14	17-26	35	6	23	58

A1 - 4	D	100
Notre	Dame	lÖU

itotio Daii	٠٠ ر٠								
Player	min	fg-	·a	3fg-a	ft-a	reb	ast	pf	tp
Peters	13	4-	5	0-0	0-0	7	0	3	8
Diggins	30	7-1	4	1-3	7-7	0	3	2	22
Novosel	23	3-1	0	0-2	11-14	3	1	3	17
Mallory	33	1-:	2	1-2	4-4	3	1	1	7
McBride	32	2-1	0	0-4	2-2	5	2	3	6
Holloway	4	1-	3	0-0	0-0	1	0	0	2
Achonwa	19	4-	6	0-0	0-0	1	1	3	8
Miller	6	1-:	2	0-0	0-0	0	1	2	2
Turner	20	2-	5	1-4	0-0	0	0	2	5
Wright	15	0-	0	0-0	1-4	8	0	2	1
Braker	5	0-	1	0-0	2-2	2	0	1	2
Team						8			
Totals	200	25-	58	3-15	27-33	38	9	22	80
USC		30	28	_	58				
Notre Dame	•	42	38	_	80				

FG Pct: USC 33.3, Notre Dame 43.1. 3-PT FG Pct: USC 50.0, Notre Dame 20.0. FT Pct: USC 65.4, Notre Dame 81.8. Turnovers: USC 21, Notre Dame 11. Blocked Shots: USC 2, Notre Dame 0. Steals: USC 4 (B. Gilbreath 2), Notre Dame 11 (Diggins 5). Attendance: 271.

NOTES: Notre Dame improves to 8-2 all-time against USC, earning its first win over the Trojans since Nov. 27, 2005 (a 73-62 victory in South Bend) ... the 22-point margin was the largest by either side in the 10-game series (previous was 16 by USC in a 69-53 win on Jan. 2, 1985, in Fullerton, Calif.) ... the 80 points scored by the Fighting Irish also were a series best, while the 58 points were the fewest allowed by Notre Dame to USC since Nov. 26, 2004 (a 60-56 Fighting Irish win over the Trojans at the Los Angeles Sports Arena) ... Notre Dame is 22-13 (629) when playing its first game after Thanksgiving, including an 18-7 (.720) record in the 25-year Muffet McGraw era ... the Fighting Irish moveto 23-15 (.605) all-time against California schools, including a 14-11 (.560) record away from home and a 21-7 (.750) mark in the McGraw era ... Notre Dame also improves to 22-20 (.524) against the current Pac-12 Conference alignment, winning for the 19th time in its last 26 games against that league ... Natalie Novosel moved into 25th place on the Fighting Irish career scoring list with 1,066 points, passing Carrie Bates (1,060 points from 1981-85) ... Novosel has gone 22-of-29 at the foul line in her last two games ... as a team, Notre Dame shot a season-best alt8 (27-of-33) from the free throw stripe, with the Fighting Irish averaging 31 trips to the line (and 23.5 free throws made) in their last four games.

GAME

#4/3 Notre Dame 56, #7/6 Duke 54 Junkanoo Jam — Freeport Division Final November 26, 2011 St. Georges High School (Freeport, Bahamas)

Notre Dame (56)

Player	min	fg-a	3fg-a	ft-a	reb	ast	pf	tp
Peters	11	1-2	0-0	2-2	2	0	5	4
Diggins	37	5-12	1-3	8-10	8	3	3	19
Novosel	32	6-20	1-3	2-5	4	0	1	15
Mallory	37	2-7	1-4	1-2	4	1	3	6
McBride	33	4-9	0-2	4-5	1	1	2	12
Achonwa	21	0-3	0-0	0-1	7	0	3	0
Miller	12	0-0	0-0	0-0	2	0	2	0
Turner	4	0-0	0-0	0-0	1	0	0	0
Wright	12	0-2	0-0	0-1	2	0	2	0
Braker	1	0-0	0-0	0-0	0	0	0	0
Team					8			
Totals	200	18-55	3-12	17-26	39	5	21	56

Duke (54)

Duke

<b>-</b> a (0 .)									
Player	min	fg	ı-a	3fg-a	ft-a	reb	ast	pf	tp
Peters	28	3	-6	0-1	2-2	4	0	3	8
Williams	34	5-	11	0-0	6-11	13	2	4	16
Selby	25	1	-5	0-1	2-2	2	0	3	4
Wells	15	0	-6	0-0	0-0	2	0	3	0
Gray	36	4-	14	1-5	2-2	6	2	2	11
Jackson	23	0	-5	0-0	3-4	6	1	2	3
Scheer	1	0	-0	0-0	0-0	1	0	0	0
Liston	23	2	-5	1-3	0-0	3	1	2	5
Vernerey	15	3	-4	0-0	1-3	5	1	3	7
Team						5			
Totals	200	18	-56	2-10	16-24	47	7	22	54
Notre Dame	•	20	36	_	56				

FG Pct: Notre Dame 32.7, Duke 32.1. 3-PT FG Pct: Notre Dame 25.0, Duke 20.0. FT Pct: Notre Dame 65.4, Duke 66.7. Turnovers: Notre Dame 12, Duke 15. Blocked Shots: Notre Dame 2, Duke 9 (Williams 7). Steals: Notre Dame 8 (Mallory 3), Duke 4. Attendance: 435.

NOTES: Notre Dame tied a school record for the largest comeback victory in school history, matching the 18-point rally it posted in a 59-57 win at No. 20/18 Vanderbilt on Dec. 30, 2008, in Nashville, Tenn. (the Fighting Irish trailed 46-28 with 15:56 to play in that game before coming back to earn the victory)... Natalie Novosel's shot was the first buzzer-beating game-winner by a Notre Dame player since Jan. 10, 2006, when Megan Duffy hit an off-handed layup at the buzzer in overtime for a 67-65 win over Marquette at Purcell Pavilion... the Fighting Irish won their ninth regular-season tournament title in the past 11 tries, dating back to the 1996-97 season, and their first since last year's State Farm Holiday Hoops Classic in Seattle ... the Fighting Irish have won 31 of their last 35 regular-season tournament games, including the aforementioned nine tournament titles ... Notre Dame is 5-0 all-time when playing in the Cariobbean (the Fighting Irish won three in a row to claim the 2009 Paradise Jam title in the U.S Virgin Islands), and 10-0 all-time in tournament sponsored by Basketball Travelers, Inc. (adding in three wins at the 2010 WBCA Classic and two at the 2005 Duel in the Desert) ... Notre Dame earns its first win over a top-10 opponent this season ... the Fighting Irish finish with a 5-1 record in the month of November, improving to 71-14 (835) all-time against Duke and has defeated the Blue Devils in their last three series matchups, all when Duke was ranked seventh or higher in the Associated Press poll ... the 54 points are the fewest Notre Dame has allowed to the Blue Devils in the six-game series ... Notre Dame allowed its fewest points against a top-10 opponent since Jan. 23, 2005, when it defeated No. 6/7 Rutgers, 63-47 at Purcell Pavilion ... it's also the fewest points the Fighting Irish have allowed to a top-10 foe away from home (road or neutral sites) since March 27, 2004, when Notre Dame fell to No. 5/7 Penn State, 55-49 in the NCAA East Regional semifinals that XL Center in Hartford, Con





## **2011-12 Box Scores**



#3 Notre Dame 69, Penn 38 December 2, 2011 Purcell Pavilion (Notre Dame, Ind.)

Penn (38)								
Player` ´	min	fg-a	3fg-a	ft-a	reb	ast	pf	tp
Knapp	20	2-5	0-2	0-0	2	1	4	4
Banks	14	1-3	0-0	0-0	2	0	3	2
Baron	35	3-15	1-3	0-1	5	1	3	7
McCullough	16	1-3	1-2	0-0	1	1	5	3
Busch	10	0-3	0-2	0-0	1	1	1	0
Roche	13	0-2	0-2	0-0	3	2	0	0
Bradford	13	1-5	1-2	0-0	1	2	2	3
Kates	21	0-3	0-2	2-2	1	1	0	2
Kody	12	1-2	0-1	0-0	2	0	0	2
Bonenberge	r 22	3-7	0-0	3-3	7	0	4	9
Allen	20	3-4	0-0	0-0	4	1	0	6
Wilson	4	0-0	0-0	0-0	1	0	0	0
Team					4			
Totals	200	15-52	3-16	5-6	34	10	22	38

Notre Dame (69) Player min fg-a 3fg-a ft-a reb ast pf tp								
min	fg-a	3fg-a	ft-a	reb	ast	pf	tp	
18	6-9	0-0	4-4	6	2	0	16	
22	3-8	0-2	2-3	2	5	1	8	
23	5-9	1-3	3-4	0	2	1	14	
22	1-3	0-2	0-3	4	0	1	2	
24	5-11	0-0	0-0	9	3	4	10	
17	1-5	0-1	0-0	2	0	0	2	
13	3-8	0-1	1-2	7	0	1	7	
11	0-1	0-0	0-0	2	0	1	0	
25	0-6	0-3	0-0	5	1	2	0	
15	1-3	0-0	5-6	2	0	2	7	
10	0-3	0-0	3-4	2	0	0	3	
				8				
200	25-66	1-12	18-26	49	13	13	69	
<u> </u>	15 23 40 29	_	38 69					
	min 18 22 23 22 24 17 13 11 25 15	min         fg-a           18         6-9           22         3-8           23         5-9           22         1-3           24         5-11           17         1-5           13         3-8           11         0-1           25         0-6           15         1-3           10         0-3	min         fg-a         3fg-a           18         6-9         0-0           22         3-8         0-2           23         5-9         1-3           22         1-3         0-2           24         5-11         0-0           17         1-5         0-1           13         3-8         0-1           11         0-1         0-0           25         0-6         0-3           15         1-3         0-0           200         25-66         1-12           25         23         -	min         fg-a         3fg-a         ft-a           18         6-9         0-0         4-4           22         3-8         0-2         2-3           23         5-9         1-3         3-4           22         1-3         0-2         0-3           24         5-11         0-0         0-0           17         1-5         0-1         0-0           13         3-8         0-1         1-2           11         0-1         0-0         0-0           25         0-6         0-3         0-0           15         1-3         0-0         5-6           10         0-3         0-0         3-4           20         25-66         1-12         18-26           15         23         -         38	min         fg-a         3fg-a         ft-a         reb           18         6-9         0-0         4-4         6           22         3-8         0-2         2-3         2           23         5-9         1-3         3-4         0           22         1-3         0-2         0-3         4           24         5-11         0-0         0-0         9           17         1-5         0-1         0-0         2           13         3-8         0-1         1-2         7           11         0-1         0-0         0-0         2           25         0-6         0-3         0-0         5           15         1-3         0-0         5-6         2           10         0-3         3-4         0         0           2         0-6         0-3         0-0         5           15         1-3         0-0         5-6         2           2         0-0         3-4         2           2         0-0         3-4         2           2         0-0         3-4         4           2         0-0	min         fg-a         3fg-a         ft-a         reb         ast           18         6-9         0-0         4-4         6         2           22         23         8         0-2         2-3         2         5           23         5-9         1-3         3-4         0         2           22         1-3         0-2         0-3         4         0         2           24         5-11         0-0         0-0         9         3         17         1-5         0-1         0-0         2         0           13         3-8         0-1         1-2         7         0         0         1         1         0         0         0         0         0         1         0         1         1         0         0         0         0         0         0         0         0         0         0         0         0         0         0         0	min         fg-a         3fg-a         ft-a         reb         ast         pf           18         6-9         0-0         4-4         6         2         0           22         3-8         0-2         2-3         2         5         1           23         5-9         1-3         3-4         0         2         1           24         5-11         0-0         0-0         9         3         4           17         1-5         0-1         0-0         2         0         0           13         3-8         0-1         1-2         7         0         1           11         0-1         0-0         0-0         2         0         0           13         3-8         0-1         1-2         7         0         1           15         0-6         0-3         0-0         5         1         2           15         1-3         0-0         5-6         2         0         2           10         0-3         0-0         3-4         2         0         0           15         1-3         0-0         3-6         2         0<	

FG Pct: Penn 28.8, Notre Dame 37.9. <u>3-PT FG Pct</u>: Penn 18.8, Notre Dame 8.3. <u>FT Pct</u>: Penn 83.3, Notre Dame 69.2. <u>Turnovers</u>: Penn 23, Notre Dame 12. <u>Blocked Shots</u>: Penn 6 (Baron, Bonenberger 2), Notre Dame 1. <u>Steals</u>: Penn 4 (Baron 2), Notre Dame 15 (Diggins 5). <u>Attendance</u>: 8,463.

NOTES: Notre Dame posts its third 30-point win of the season, while holding an opponent to fewer than 40 points for the sec-ond time this year ... the Fighting Irish held Penn to 15 first-half points, marking the fifth time in 14 halves this year that Notre Dame has limited an opponent to 20 points or fewer in a single half ... for the second time this season, the Fighting Irish did not allow an opposing player to score in double figures, having also pulled off that feat on Nov. 17 in a 98-43 win over Hartford in the Preseason WNIT semifinals at Purcell Pavilion ... Notre Dame chalked up double-digit steals for the fifth time in seven games this season, nabbing 15 or more thefts for the fourth time ... the Fighting Irish grabbed a season-high 49 rebounds and ended up with a season-best +15 rebounding margin ... Notre Dame also held Penn to an opponent season-low .288 field goal percentage (previous was .306 by Indiana State on Nov. 13) ... the Fighting Irish were charged with only 12 turnovers, the fifth time in seven games this year they have had 14 giveaways or fewer, including each of the past three contests (season-low is 11 turnovers on Nov. 13 vs. Indiana State, as well as Nov. 25 vs. USC) ... Notre Dame is 2-0 all-time against Penn, having faced boso) ... Notice paint is 22 air filled against Petin, rawing lacet the Quakers for the first time since Dec. 18, 1981 (a break of 29 years, 11 months and 14 days — the longest hiatus between series games in the 35-year history of Fighting Irish women's basketball) ... Penn also was the first lvy League school ever to play at Purcell Pavilion, while this game was just the third all-time for Notre Dame against an Ivy League opponent (the Fighting Irish are 3-0) ... Notre Dame improves to 27-18 (.600) all-time against Philadelphia Big Five schools, with a 13-4 (.765) record at home ... Kayla McBride snared a career-high nine rebounds. two more than her previous best set earlier this year against Akron on Nov. 11) ... Kaila Turner added a personal-high five rebounds after grabbing four rebounds on four occasions, the last on Feb. 22, 2011, at West Virginia ... Skylar Diggins chalked up her first "5-5-5" game of the season (and 19th of her career) with eight points and game-highs of five assists and five steals ... Diggins also topped the 1,200-point mark for her career (now at 1,202) and moved into a tie with Heidi Bunek (1985-89) for 19th place on the Fighting Irish all-time scoring list; in the process, Diggins broke out of a tie with Krissi Davis for 20th place (1,194 from 1987-91) ... head coach Muffet McGraw won the 650th game of her coaching career, improving to 650-253 (.720) in 30 seasons, including a 562-212 (.726) record in 25 years at Notre Dame.

# GAME 8

#3 Notre Dame 76, Creighton 48 December 4, 2011 D.J. Sokol Arena (Omaha, Neb.)

Notre Dar	me (76	3)						
Player	min	fg-a	3fg-a	ft-a	reb	ast	pf	tp
Peters	22	5-7	0-0	0-0	9	2	1	10
Diggins	26	4-5	0-1	0-0	0	8	2	8
Novosel	23	6-8	0-1	5-5	4	1	2	17
Mallory	30	1-4	1-1	0-0	2	4	2	3
McBride	27	3-11	0-2	3-3	2	2	1	9
Holloway	12	0-0	0-0	1-2	1	1	1	1
Achonwa	18	8-11	0-0	4-5	4	1	2	20
Turner	18	0-3	0-2	0-0	0	5	2	0
Wright	16	1-2	0-0	2-2	4	0	4	4
Braker	8	1-2	0-0	2-2	2	0	0	4
Team					4			
Totals	200	29-53	1-7	17-19	32	24	17	76

Creighton	(48)							
Player	min	fg-a	3fg-a	ft-a	reb	ast	pf	tp
Moore	26	1-6	0-0	0-0	8	2	1	2
Nelson	27	3-4	0-0	1-2	3	3	4	7
Fujan	13	0-1	0-0	2-2	0	2	3	2
Jensen, A.	24	4-6	3-5	1-2	1	0	1	12
Tritz	13	3-6	0-0	3-6	2	1	0	9
Jensen, S.	17	1-2	1-2	0-0	0	2	2	3
Johnson	23	1-4	1-3	0-0	1	1	3	3
Corbin	15	1-2	0-1	0-0	1	0	0	2
Garrison	14	1-5	0-3	0-0	4	1	1	2
Akin-Otiko	16	0-6	0-0	4-6	3	0	0	4
Kamphaus	12	1-1	0-0	0-0	2	0	2	2
Team					3			
Totals	200	16-43	5-14	11-18	28	12	17	48
Notre Dame Creighton	Э	41 35 11 37	_	76 48				

FG Pct: Notre Dame 54.7, Creighton 37.2. 3-PT FG Pct: Notre Dame 14.3, Creighton 35.7. FT Pct: Notre Dame 89.5, Creighton 61.1. Turnovers: Notre Dame 15, Creighton 25. Blocked Shots: Notre Dame 6 (Diggins, Achonwa 2), Creighton 0. Steals: Notre Dame 15 (Mallory 6), Creighton 7 (Moore 3). Attendance: 1,312.

NOTES: Notre Dame set or tied nine team and individual opponent records at Creighton's D.J. Sokol Arena including: largest margin of victory, fewest points allowed in a half, lowest field goal percentage allowed in a half (CU shot .150 in the first 20 minutes). most turnovers forced, highest field goal percentage, most free throws made, assists, assists by individual and steals by individual ... the 28-point margin was the largest winning spread for Notre Dame on the road since Jan. 15, 2011, when it posted an 82-50 victory at Pittsburgh ... the Fighting Irish held Creighton to an opponent season-low 11 first-half points, the fewest by a Notre Dame foe since Jan. 2, 2011, when Southeast Missouri State scored an opponent record-low six points in the first half of a 97-21 Fighting Irish win at Purcell Pavilion ... dating back to the start of the 2008-09 season, the Fighting Irish are 19-7 (.731) when playing for the second time in a 48-hour span ... Notre Dame improves to 28-2 (.933) all-time against the current Missouri Valley Conference membership, with a 14-1 (.933) mark away from Purcell Pavilion (road/neutral sites combined) ... the Fighting Irish have won 10 consecutive games against MVC schools and are 19-1 (.950) against that conference in the 25-year Muffet McGraw era (1987-present) ... Notre Dame is 3-0 all-time against Creighton, with this marking not only its first visit to Omaha, but its first-ever game in the state of Nebraska ... Notre Dame shot a season-high .895 (17-of-19) from the free throw line, its best performance at the charity stripe (with a minimum of 10 attempts) since Nov. 19, 2008, when the Fighting Irish made 11 of 12 foul shots (.917) in a 96-61 win over Evansville at Purcell Pavilion ... Achonwa easily topped her old career scoring high of 14 points that she set twice as a rookie last season, including the 91-54 Fighting Irish win over Creighton last Dec. 11 at Purcell Pavilion (more recently on Feb. 5, 2011, at South Florida) ... Achonwa (who also set a career high with eight field goals and tied another with 11 field goal attempts) became the fifth different Notre Dame player to lead the team in scoring at least once this season ... she also is the third Fighting Irish player to notch a 20-point game this year ... Achonwa scored her 20 points in only 18 minutes, notching her first career "point-a-minute" game and the first by a Notre Dame player since Nov. 12, 2010, when Devereaux Peters scored a career-high 23 points in 16 minutes against New Hampshire ... Achonwa's 20 points are the most by a Fighting Irish reserve ... Actoriwas 20 points are the most by a righting instruction since Dec. 30, 2010, when Kayla McBride had a career-high 20 points in a 91-47 victory over Loyola Marymount ... Diggins and Turner tied their season high for assists ... Mallory tied her career high with six steals ... Novosel moved into 24th place on the Fighting Irish all-time scoring list with 1,112 points, passing Danielle Green (1,106 from 1995-2000).

# GAME

#3 Notre Dame 95, Marquette 42 December 7, 2011 Purcell Pavilion (Notre Dame, Ind.)

Marquette	(42)							
Player	min	fg-a	3fg-a	ft-a	reb	ast	pf	tp
Plouffe	25	3-7	0-0	3-4	4	0	2	9
Simmons	28	5-12	2-4	2-4	5	0	3	14
Ojulu	34	2-5	0-0	2-4	2	0	1	6
Morse	26	1-6	0-2	2-3	1	2	2	4
Minix	28	1-4	0-0	2-4	3	3	1	4
Young	8	0-4	0-3	0-0	0	0	2	0
Dupuy	10	0-2	0-2	2-2	0	0	2	2
Butler	19	0-3	0-0	1-2	3	0	3	1
Bigica	22	1-1	0-0	0-2	3	1	3	2
Team					7			
Totals	200	13-44	2-11	14-25	28	6	19	42

						-		
Notre Dan	ne (9	5)						
<u>Player</u>	min	fg-a	3fg-a	ft-a	reb	ast	pf	tp
Peters	23	4-8	0-0	1-2	10	1	1	9
Diggins	25	6-11	1-2	4-4	3	7	0	17
Novosel	11	5-9	0-1	1-1	3	3	3	11
Mallory	23	4-4	3-3	0-0	2	3	1	11
McBride	20	8-9	1-1	2-2	4	1	3	19
Holloway	15	0-3	0-1	0-0	4	4	4	0
Achonwa	15	3-5	0-1	0-0	1	1	2	6
Miller	17	1-2	0-0	0-0	2	3	2	2
Turner	22	3-8	2-4	0-0	2	3	2	8
Wright	17	1-3	0-0	4-4	3	2	0	6
Braker	12	2-2	0-0	2-4	3	1	4	6
Team					3			
Totals	200	37-64	7-13	14-17	40	29	22	95
Marquette Notre Dame		23 19 51 44	_	42 95				

FG Pct: Marquette 29.5, Notre Dame 57.8. 3-PT FG Pct: Marquette 18.2, Notre Dame 53.8. FT Pct: Marquette 56.0, Notre Dame 82.4. Turnovers: Marquette 37, Notre Dame 22. Blocked Shots: Marquette 2, Notre Dame 6 (Wright 2). Steals: Marquette 12 (Ojulu 4), Notre Dame 18 (Diggins 6). Attendance: 8,450.

NOTES: Notre Dame is 13-4 (.765) in BIG EAST openers since joining the conference in 1995-96, including wins in 11 of its last 13 league lidlifters ... the 53-point margin of victory was the largest for the Fighting Irish in a BIG EAST regular-season game since Jan. 31, 1998, when Notre Dame defeated Seton Hall, 91-35 at Purcell Pavilion (the program record for largest winning margin in a BIG EAST regular-season game) ... the last time Notre Dame knocked off a conference opponent by 53 points or more came on March 4, 2001, when the Fighting Irish downed Georgetown, 89-33, in the quarterfinals of the BIG EAST Championship at Gampel Pavilion in Storrs, Conn. ... this was the largest margin of victory for Notre Dame in any conference opener (regardless of affilation) since the Fighting Irish first joined a league for women's basketball in 1983-84 with the now-defunct North Star Conference — the previous largest win in a conference opener was an 81-46 victory over Villanova on Jan. 9, 2010, at Purcell Pavilion ... the margin also tied the largest spread in the 37-game series between Notre Dame and Marquette (109-56 ND win on Dec. 21, 1990, at Purcell Pavilion), a rivalry that dates back to the first season of Fighting Irish women's basketball in 1977-78 ... the Fighting Irish lead the all-time series with the Golden Eagles, 31-6, including a 19-1 record at home (and an active 18-game winning streak at Purcell Pavilion, starting with the 1981-82 season ... Notre Dame topped the 50-point mark in the first half for the third time this season ... the Fighting Irish hotch their third 50-point win of the season ... Notre Dame list, and are the most they have logged in a game since Nov. 15, 2009, when they had 31 handouts in a 102-67 win over Arkansa-Pine Bluff at Purcell Pavilion ... Notre Dame forced its opponent into at least 30 turnovers for the fourth time this year ... the Fighting Irish had four double-digit scorers for the fourth time ... the Fighting Irish had four double-digit scorers for the fourth time ... the





### **2011-12 Box Scores**

#3 Notre Dame 66, #12/14 Purdue 38 December 10, 2011 Mackey Arena (West Lafayette, Ind.)

Notre Dame (66)

Player	min	fg-a	3fg-a	ft-a	reb	ast	pf	tp
Peters	27	8-17	0-0	0-0	11	0	3	16
Diggins	31	4-8	0-1	1-2	6	7	1	9
Novosel	26	6-10	1-1	4-5	5	3	0	17
Mallory	32	1-6	0-4	0-0	2	2	2	2
McBride	28	3-6	0-1	0-0	4	3	4	6
Holloway	4	0-1	0-0	0-0	2	0	0	0
Achonwa	21	3-8	0-1	5-6	6	2	2	11
Miller	12	1-3	0-0	1-1	2	2	5	3
Turner	11	1-2	0-1	0-0	3	0	2	2
Wright	4	0-1	0-0	0-0	0	0	0	0
Braker	4	0-0	0-0	0-0	0	0	0	0
Team					6			
Totals	200	27-62	1-9	11-14	47	19	19	66

Purdue (38)

Player	min	fg-a	3fg-a	ft-a	reb	ast	pf	tp
Ostarello	20	0-6	0-0	0-0	3	1	2	Ō
Jones	22	0-2	0-0	0-0	2	0	2	0
Rayburn	24	1-7	0-1	2-2	2	0	2	4
Moses	27	5-13	0-4	4-4	4	0	1	14
Houser	14	1-4	1-2	0-0	0	1	0	3
Howard	21	4-8	0-1	5-7	4	1	1	13
Thornton	7	0-1	0-0	0-0	0	0	1	0
Williams	21	0-1	0-0	0-4	3	1	0	0
Clemons	4	0-0	0-0	0-0	0	0	1	0
Guyton	15	2-4	0-0	0-0	2	1	3	4
Poston	14	0-6	0-1	0-1	5	0	0	0
Woods	11	0-2	0-1	0-0	1	0	1	0
Team					6			
Totals	200	13-54	1-10	11-18	32	5	14	38

**Notre Dame** 

FGPct: Notre Dame 43.5, Purdue 24.1, 3-PT FGPct: Notre Dame 11.1, Purdue 10.0. FT Pct: Notre Dame 78.6, Purdue 61.1. Turnovers: Notre Dame 21, Purdue 24. Blocked Shots: Notre Dame 3 (Achonwa 2), Purdue 4 (Ostarello 2). **Steals:** Notre Dame 14 (Mallory 4), Purdue 10 (Ostarello, Howard 3). **Attendance:** 8,992.

NOTES: Notre Dame registers its largest win over an AP Top 25 opponent since Feb. 25, 2004, when it downed No. 21/19 Miami (Fla.), 93-58, at Purcell Pavilion ... it's the largest win on the home floor of an AP Top 25 opponent for the Fighting Irish in school history, eclipsing the 83-56 victory at No. 19 Wisconsin on Nov. 22, 2000 ... the 38 points are the fewest Notre Dame has allowed to an AP Top 25 opponent since Jan. 24, 2004, when the Fighting Irish edged No. 23/25 Villanova, 38-36 at Purcell Pavilion ... the Irish edged No. 23/25 Villanova, 38-36 at Purcell Pavilion ... the 38 points also are a school record for fewest points allowed on an AP Top 25 opponent's home court, erasing a 54-47 win at No. 25/22 Boston College on Feb. 15, 2005 ... Notre Dame improves to 11-14 all-time against Purdue and earns its sixth consecutive victory over the Boilermakers, matching the longest winning streak by either side in the 25-game series ... the Fighting Irish held the Boilermakers to 38 points, the fewest by either team in the series, and thing for the favrith fewest points Purque here are correct. Bollemakers to 36 points, fire lewest by either team in the series and tying for the fourth-fewest points Purdue has ever scored in a game (matching lowest Boilermaker point total at Mackey Arena in past 35 seasons). ... the 28-point margin of victory is the largest for Notre Dame in the series, topping last year's 72-51 win at Purcell Pavilion, and it's the sixth-largest margin of defeat for Purdue at Mackey Arena in school history (second-largest in apat Purdue at Mackey Arena in school history (second-largest in past 32 seasons) ... the Fighting Irish earn their fifth consecutive victory at Mackey Arena (third in a row over Purdue) after not winning in their first eight visits to West Lafayette ... Notre Dame improves to 43-49 (.467) all-time against Big Ten Conference opponents, to 43-49 (407) all-time against Big let of Conference opponents including a 16-26 (381) record on the road — in the 25-year Muffet McGraw era, the Fighting Irish are 36-34 (.514) vs. the Big Ten, with a 14-15 (.483) road record ... Notre Dame has won 15 of its last 21 games against Big Ten teams, including its last four in a row ... the Fighting Irish rise to 123-32 (.794) all-time against instate opponents (62-21, .747 on the road), extending their current winning streak against Indiana schools to 18 consecutive games.

... Purdue shot opponent season lows of .241 (13-of-54) from the floor — the fifth-lowest in Boilermaker history — and .100 (1-of-10) from the three-point line, while its 13 made field goals tied for third-fewest in Purdue history... Notre Dame matched its season high with a +15 rebound margin (47-32), having also that that mark on Dec. 2 vs. Penn at Purcell Pavilion... Devereaux Peters chalked up her first double-double of the year (and 12th of her career) with 16 points and a season-high/game-best 11 rebounds ... Skylar Diggins moved up to 17th place on the Notre Dame career scoring list with 1,236 points, passing Mary Beth Schueth (1,233 from 1981-85).

#3 Notre Dame 92, #8/7 Kentucky 83 December 18, 2011 Purcell Pavilion (Notre Dame, Ind.)

Kentucky (83)

Player	min	fg-a	3fg-a	ft-a	reb	ast	pf	tp
Drake	22	8-11	0-0	5-7	4	0	4	21
Mathies	21	5-8	2-3	5-6	3	3	5	17
Goss	35	6-17	0-1	2-2	5	2	3	14
Smith	33	5-8	1-2	2-2	4	4	4	13
Evans	32	1-7	0-2	2-2	3	2	3	4
Riley	3	0-1	0-0	0-0	1	0	1	0
Snowden	5	0-0	0-0	0-0	1	0	1	0
Pinkett	17	2-6	1-2	0-2	4	2	1	5
Conwright	9	0-5	0-1	0-0	0	0	0	0
Walker	12	3-5	0-0	1-2	7	0	4	7
Henderson	7	0-0	0-0	0-0	0	0	0	0
Bishop	4	1-2	0-0	0-0	0	0	1	2
Team					4			
Totals	200	31-70	4-11	17-23	36	13	27	83

Notre Dame (92)

	,	<del>-</del> / .					_	
Player	min	fg-a	3fg-a	ft-a	reb	ast	pf	tp
Peters	27	5-8	0-0	3-8	13	2	5	13
Diggins	37	5-12	1-1	5-8	2	11	2	16
Novosel	30	7-13	1-2	8-8	7	1	4	23
Mallory	37	2-10	1-3	1-2	4	2	3	6
McBride	35	7-10	0-1	3-4	3	3	3	17
Holloway	0+	0-0	0-0	0-0	0	0	0	0
Achonwa	19	5-6	0-0	5-6	5	2	3	15
Miller	8	0-1	0-0	0-0	2	0	2	0
Turner	7	1-2	0-1	0-0	0	1	1	2
Wright	0+	0-0	0-0	0-0	0	0	0	0
Braker	0+	0-0	0-0	0-0	0	0	0	0
Team					8			
Totals	200	32-62	3-8	25-36	44	22	23	92

Kentucky Notre Dame

FG Pct: Kentucky 44.3, Notre Dame 51.6. 3-PT FG Pct: Kentucky 36.4, Notre Dame 37.5. FT Pct: Kentucky 73.9, Notre Dame 69.4. Turnovers: Kentucky 19, Notre Dame 22. Blocked Shots: Kentucky 19, Notre Dame 22. Blocked Shots: Kentucky 19, Notre Dame 22. Blocked Shots: Kentucky 19, Notre Dame 24. Blocked Shots: Kentucky 19, Notre Dame 25. Blocked Shots: Kentucky 19, Notre Dame 26. Blocked Shots: Kentucky 19, Notre Dame 26. Blocked Shots: Kentucky 19, Notre Dame 27. Blocked Shots: Kentucky 19, Notre Dame 27. Blocked Shots: Kentucky 19, Notre Dame 31.6. Blocked tucky 2, Notre Dame 7 (Peters 3). <u>Steals</u>: Kentucky 13 (Pinkett 3), Notre Dame 6 (Mallory, Turner 2). <u>Attendance</u>: 9,149 (sellout).

NOTES: Notre Dame earns its third win against a Top 25 opponent NOTe Darie earististing win against a top 25 opponent in four fries this season, while also picking up its second victory over a top-10 foe this year ... this marks the third time in four years the Fighting Irish have collected three wins over ranked opponents prior to Christmas ... Notre Dame registers two top-10 wins before Christmas for the fifth time in school history and first since the 2004-05 season, when it defeated No. 6 Duke (76-65) and No. 10/9 Ohio State (66-62) at Purcell Pavilion in the semifinals and final of the Preseason WNIT ... the Fighting Irish post their first win at home against a top-10 opponent since Jan. 23, 2005, when they defeated No. 6/7 Rutgers, 63-47 ... Notre Dame's 92 points are the most it has scored against a ranked opponent since Feb. 25, 2003 (93-58 vs. No. 21/19 Miami-Fla. at Purcell Pavilion), and the most against a top-10 foe since Jan. 15, 2001 (92-76 vs. No. 1 Connecticut, also at Purcell Pavilion) ... the Fighting Irish have won 24 consecutive games when coming off their mid-December final exam break ... the Fighting Irish have won six of their last seven games against Southeastern Conference teams ... Notre Dame had five double-figure scorers for the third time this season ... Notre Dame had two players post double-doubles in the same game for the first time since Dec. 29, 2010, in a 70-61 win over Gonzaga in Seattle, Wash. (Skylar Diggins - 19 pts/11 rebs; Devereaux Peters - 10 pts/10 rebs) ... Diggins notched her third career double-double with a season-high 11 assists, becoming the first Fighting Irish player to tally a points/assists double-double since Feb. 12, 2011, when Brittany Mallory had 10 points and 10 assists vs. Rutgers ... Diggins posted her second career double-digit assist game, logging a career-high 12 assists on March 26, 2011, against No. 21/20 Oklahoma in a 78-53 victory in the NCAA Dayton Regional semifinals in Dayton, Ohio ... Diggins has dished out at least seven assists in the past four games (33 total), the first time a Notre Dame assists in the past of gains (35 total), the first time and the Jan.

13-24, 2001, when current Fighting Irish assistant coach Niele twey pulled off a similar feat ... Peters collected her 13th career double-double, and second in as many games ... Peters was the last Notre Dame player with double-doubles in consecutive games, doing so against Temple (17 pts/12 rebs) and Oklahoma (17 pts/13 rebs) in the second round and regional semifinals of last year's NCAA Championship ... Notre Dame welcomed its first women's basketball sellout crowd of the season, as well as the 12th in the past three years and 18th in school history (first since Feb. 26, 2011, vs. Cincinnati).

#3 Notre Dame 90, UCF 38 December 20, 2011 Purcell Pavilion (Notre Dame, Ind.)

UCF (38)

Player '	min	fg-a	3fg-a	ft-a	reb	ast	pf	tp
Kelly	24	2-5	1-3	2-2	2	0	4	7
Keough, K.	32	3-8	0-0	0-0	5	2	3	6
Hines	33	1-8	0-2	5-6	2	1	0	7
Carter	7	1-4	0-2	0-0	0	0	2	2
Patrick	23	5-10	0-1	0-1	1	3	3	10
Montalvo	21	1-5	0-4	1-3	1	2	0	3
Blair	10	0-1	0-0	1-2	1	0	1	1
Keough, M.	9	0-1	0-0	0-0	0	0	2	0
Davis	8	1-1	0-0	0-0	1	0	1	2
Green	11	0-3	0-0	0-0	3	0	2	0
Taylor	4	0-1	0-0	0-0	0	1	1	0
Jones	18	0-2	0-0	0-1	2	0	2	0
Team					10			
Totals	200	14-49	1-12	9-15	28	9	21	38

Notre Dame (90)

**Notre Dame** 

Player	min	fg-a	3fg-a	ft-a	reb	ast	pf	tp
Peters	14	5-11	0-0	1-4	7	1	2	11
Diggins	16	4-5	0-0	6-6	4	2	1	14
Novosel	17	4-7	2-2	2-2	2	3	1	12
Mallory	18	3-5	1-2	0-2	1	3	0	7
McBride	18	5-6	0-0	1-1	6	3	0	11
Holloway	21	2-3	0-0	0-0	1	2	2	4
Achonwa	18	5-9	0-0	2-6	8	2	2	12
Miller	16	1-3	0-0	0-0	4	1	2	2
Turner	27	5-12	3-8	0-0	2	4	1	13
Wright	15	0-3	0-0	0-0	1	0	2	0
Braker	20	0-1	0-0	4-6	7	1	1	4
Team					3			
Totals	200	34-65	6-12	16-27	46	22	14	90

FG Pct: UCF 28.6, Notre Dame 52.3. **3-PT FG Pct**: UCF 8.3, Notre Dame 59.0. FT Pct: UCF 60.0, Notre Dame 59.3. Turnovers: UCF 25, Notre Dame 17. Blocked Shots: UCF 0, Notre Dame 5. Steals: UCF 11 (Montalvo 3), Notre Dame 18 (Braker 4). Technical Foul: Blair (UCF). Attendance: 8,766.

16

NOTES: Notre Dame tops the 90-point mark for the fifth time this NOTES: Note Darie tops the 90-point mark for the limit lime in the season, and the third time in four games ... the Fighting Irish hold their opponent to fewer than 40 points for the fourth time this year, and below 50 points for the seventh time ... Notre Dame earns its fourth 50-point win of the season, and seventh by at least 25 points ... the Fighting Irish scored at least 50 points in the first half for the fourth time this season, and held its opponent to 23 points or fewer in a half for the 12th time this year after UCF to 23 points or fewer in a half for the 12th time this year after UCF ailed to reach that total in either half ... UCF shot an opponent season-low .083 from the three-point line and tied an opponent season-low with one made three-pointer, and that triple came courtesy of Ashia Kelly with 1:56 left in the game ... Notre Dame matched its season high with six players in double figures, a feat they first pulled off against Indiana State on Nov. 13 ... Notre Dame forced at least 20 turnovers and logged double-digit steals for the ninth time this season ... the Fighting Irish recorded their seventh game with at least 20 assists ... Notre Dame grabbed a season-bit 22 offensive rehounds and topped the 40-rehound season-high 22 offensive rebounds and topped the 40-rebound mark for the fourth consecutive game, and fifth time in the past six outings ... the Fighting Irish stretch their winning streak in the final game before Christmas to 16 consecutive games and move to 26-9 (.743) all-time in their last contest before the holiday break ... Notre Dame is 4-0 this season when playing its second game in a 48-hour span, and 20-7 (.741) in such outings during the past four years ... the Fighting Irish move to 3-0 all-time against UCF, notching the largest margin of victory, most points scored and fewest points allowed in the abbreviated series with the Knights ... Notre Dame is 9-2 (.818) all-time against the current Conference USA membership, with a 4-0 record at Purcell Pavilion (UCF was USA membership, with a 4-0 record at Purcell Pavilion (UCF was the first C-USA school to visit South Bend since Dec. 31, 2000, when the Fighting Irish defeated Rice, 80-40) ... Notre Dame moves to 25-5 (.833) all-time against Florida schools, including a 12-3 (.800) record at Purcell Pavilion ... Kaila Turner scored a career-high 13 points, besting her previous high of 11 points vs. Charlotte on Dec. 20, 2009 (it was Turner's third career double-figure scoring game) ... Ariel Braker tied her career high with four steals, having first set that standard on Nov. 12, 2010, vs. New Hampshire ... Natalie Novosel extended her streak of consecutive Hampshire ... Natalie Novosel extended her streak of consecutive double-figure scoring games to 19 in a row, the longest such run by a Fighting Irish player since Ruth Riley had 22 consecutive double-digit games from Dec. 3, 2000-Feb. 27, 2001





### **2011-12 Box Scores**

**13** 

#3 Notre Dame 92, Longwood 26 December 28, 2011 Purcell Pavilion (Notre Dame, Ind.)

Longwoo	d (26)							
Player	min	fg-a	3fg-a	ft-a	reb	ast	pf	tp
Billups	29	4-10	0-0	0-0	3	0	1	8
Smith, M.	26	0-3	0-1	0-0	2	0	4	0
Coward	26	2-13	0-5	0-0	5	2	0	4
Smith, C.	28	0-5	0-2	0-0	1	4	1	0
Frazer	22	1-2	1-1	0-0	3	1	1	3
Elkington	20	1-5	0-1	1-3	6	1	1	3
Oliver	2	0-1	0-0	0-0	0	0	0	0
Tobeck	19	1-4	0-0	0-1	3	0	1	2
Sullivan	2	0-0	0-0	0-0	0	0	0	0
Baltzell	22	2-3	1-1	1-2	4	0	3	6
Long	4	0-0	0-0	0-0	0	0	0	0
Team					5			
Totale	200	11-46	2-11	2-6	32	R	12	26

Notre Dan	ne (9	2)						
Player	min	fg-a	3fg-a	ft-a	reb	ast	pf	tp
Peters	18	9-13	0-0	1-2	10	2	1	19
Diggins	18	4-10	1-2	2-3	5	10	1	11
Novosel	20	4-7	3-5	0-0	3	2	0	11
Mallory	17	1-6	1-4	0-0	0	4	1	3
McBride	21	4-8	0-1	0-0	6	1	0	8
Holloway	18	1-2	0-0	0-0	2	2	0	2
Achonwa	13	4-5	0-0	0-2	5	1	0	8
Miller	20	4-8	0-0	2-2	5	3	3	10
Turner	25	3-13	2-9	0-0	3	1	2	8
Wright	14	3-12	0-0	2-4	4	0	0	8
Braker	16	1-3	0-0	2-2	9	0	0	4
Team					6			
Totals	200	38-87	7-21	9-15	58	26	8	92
Longwood Notre Dame	)	14 12 45 47	=	26 92				

FG Pct: Longwood 23.9, Notre Dame 43.7. 3-PT FG Pct: Longwood 18.2, Notre Dame 33.3. FT Pct: Longwood 33.3, Notre Dame 60.0. Turnovers: Longwood 33, Notre Dame 10. Blocked Shots: Longwood 8 (Billups, Tobeck 3), Notre Dame 9 (Braker 3). Steals: Longwood 6 (C. Smith 2), Notre Dame 26 (Miller 5). Attendance: 9,149 (sellout).

NOTES: Notre Dame posted its largest margin of victory (66 points) this season while tyring the third-largest margin in school history... this was the fourth 60-point win for the Fighting Irish in the past 13 months (first since Jan. 2, 2011, when they defeated Southeast Missouri, 97-21 at Purcell Pavilion) after recording three 60-point margins in the program's first 33 seasons of existence... Notre Dame tied a school record with its third consecutive 90-point game, the first time the Fighting Irish have done that since Jan. 23-30, 1999 ... the 26 points allowed were the third-fewest in Notre Dame history, exceeded only by the aforementioned win last year over Southeast Missouri, as well as a 68-25 win over Grace College on Jan. 31, 1978, at Purcell Pavilion... the Fighting Irish held an opponent to 40 points or fewer for the fifth time this year, tying the school record set last season ... Notre Dame's 30 offensive rebounds are believed to be a school record, topping the previous high of 29 set on two occasions (most recently on Dec. 30, 1993, at Georgetown)... Notre Dame attempted 87 field goals, the sixth-highest total in school history and most since Feb. 19, 1991, when the Fighting Irish made 39-0-88 shots in an 87-47 win over Saint Louis at Purcell Pavilion... Notre Dame's 30 opponent turnovers for the fifth time this year committed a season-low 10 turnovers, while forcing at least 30 opponent turnovers for the fifth time this year... Notre Dame committed a season-low 10 turnovers, while forcing at least 30 opponent turnovers for the fifth time this year... the Fighting Irish are 50-7 (.877) against first-time opponents since for the fifth time this year... the Fighting Irish are 24-11 (.686) in their first game after the Christmas break, including an active nine-game winning streak... Peters logged her third double-double of the season while Diggins picked up her second double-double this year... Peters

became the 30th player in school history to score 1,000 career points, reaching the mark on a layup with 16:52 to play in the

game ... Novosel scored in double figures for the 20th consecutive game, good for the sixth-longest run in school history and longest since Ruth Riley's 22-game streak from Dec. 3, 2000-Feb.

27, 2001 ... Notre Dame piled up a season-high nine blocked shots ... the game was the second sellout this year and 13th in

the past three seasons (19th time in school history) Notre Dame

has played before a capacity crowd.

GAME

Mercer

#3 Notre Dame 128, Mercer 42 December 30, 2011 University Center (Macon, Ga.)

Notre Dar	ne (12	28)						
Player	min	fg-a	3fg-a	ft-a	reb	ast	pf	tp
Peters	10	2-2	0-0	2-2	2	2	3	6
Diggins	16	8-8	1-1	4-4	0	4	2	21
Miller	27	2-4	0-0	4-6	11	2	3	8
Novosel	19	6-10	0-0	1-1	5	1	0	13
Mallory	18	3-5	1-3	4-4	1	3	2	11
Holloway	20	0-2	0-0	0-2	3	3	0	0
Achonwa	12	2-2	0-0	9-10	4	2	1	13
Turner	23	4-6	3-4	6-7	3	1	3	17
McBride	17	3-5	0-1	5-7	1	0	3	11
Wright	20	10-12	0-0	4-5	4	1	2	24
Braker	18	0-1	0-0	4-4	8	2	1	4
Team					5			
Totals	200	40-57	5-9	43-52	47	21	20	128

Mercer (42	2)							
Player	min	fg-a	3fg-a	ft-a	reb	ast	pf	tp
Buchanan	18	3-7	2-2	1-2	2	1	5	9
Smith	18	3-3	0-0	0-0	6	0	5	6
Williams, A.	33	2-13	1-4	2-2	3	3	2	7
Bridges	11	0-1	0-0	0-0	1	0	4	0
Bradshaw	25	2-7	1-5	0-2	0	0	3	5
Williams, B.	23	2-12	2-6	4-5	0	3	5	10
Phillips	28	0-3	0-1	1-2	4	0	4	1
Blakemore	13	0-2	0-0	1-2	1	0	5	1
Barnes	28	1-5	1-3	0-2	0	2	4	3
Robinson	3	0-0	0-0	0-2	0	0	0	0
Team					1			
Totals	200	13-53	7-21	9-19	18	9	37	42
Notre Dame	•	72 56	_	128				

FG Pct: Notre Dame 70.2, Mercer 24.5. 3-PT FG Pct: Notre Dame 55.6, Mercer 33.3. FT Pct: Notre Dame 82.7, Mercer 47.4. Turnovers: Notre Dame 18, Mercer 28. Blocked Shots: Notre Dame 4 (Achonwa 3), Mercer 2. Steals: Notre Dame 19 (Mallory 4), Mercer 7 (Bradshaw 2). Attendance: 2,387.

30 12 - 42

**NOTES:** Notre Dame set or tied eight school records — points in a game, points in a road game, margin of victory, points in a single half, points in the first half, field goal percentage, free a single hall, points in the list hall, held doal peterhalge, inches throws made and free throws attempted ... Notre Dame's 128 points also tied for 17th-most in a single game in NCAA Division I history, and most since Nov. 29, 2002 (Tennessee scored 136 points against Puerto Rico-Mayaguez) ... the 72 points in the first half tied for eighth-most in a single half in NCAA Division I history and most since Nov. 30, 1996 (Richmond scored 73 in a half against Delaware State) ... the Fighting Irish shot 80 percent (24-of-30) from the floor in the first half, the fourth-highest single-half field goal percentage in school history and best since Jan. 25, 1990 (second-best in a first half behind record .824 on Dec. 4, 1987, at Wisconsin-Green Bay) ... Notre Dame set a school record with its fourth consecutive 90-point game, topping the old mark of three in a row set from Jan. 23-30, 1999 ... Diggins' 8-for-8 shooting night was the best by a Fighting Irish player (minimum seven attempts) since Dec. 11, 2004, when Crystal Erwin made all nine of her shots in a win over Washington at Purcell Pavilion ... Mercer set a Notre Dame opponent record with 37 fouls, topping the old mark of 35 fouls set by Xavier on Feb. 8, 1986, at Purcell Pavilion ... Novosel extended her streak of consecutive games scoring in double figures to 21 in a row, tying Karen Robinson (Dec. 29, 1990-March 9, 1991) for the fifth-longest run in school history ... Notre Dame's current 10-game winning streak is its longest since a 15-game run to open the 2009-10 season ... the Fighting Irish are off to a 13-1 start or better for the fifth time in school history, and the third time in four years ... the Fighting Irish finished a perfect 8-0 in the month of December, the seventh unblemished December in school history and fourth in the 25-year Muffet McGraw era ... the Fighting Irish are 21-14 (.600) in their final game of the calendar year, including an 18-7 (.720) record in the McGraw era and an active five-game winning streak when closing out the month of December ... Notre Dame had a season-high seven players score in double figures ... Miller earned her first career start and finished with a career-high 11 rebounds ... Wright scored a career-high 24 points, becoming the fourth different Fighting Irish player to tally 20 points in a game this season ... for the second time in three games, Turner posted a career-high point total, finishing with 17 points and tying her career best with three three-pointers ... Achonwa blocked a career-high three shots.

15 game

#3 Notre Dame 74, Seton Hall 36 January 4, 2012 Walsh Gymnasium (South Orange, N.J.)

Notre Dar	ne (74	1)						
Player	min	fg-a	3fg-a	ft-a	reb	ast	pf	tp
Peters	24	2-3	0-0	4-4	10	1	1	8
Diggins	21	3-6	2-2	6-6	2	3	0	14
Novosel	17	6-10	1-1	0-0	3	2	0	13
Mallory	25	2-5	1-4	0-0	5	3	2	5
McBride	26	6-7	1-1	1-1	2	3	2	14
Holloway	11	0-0	0-0	1-4	1	1	0	1
Achonwa	13	3-6	0-0	1-1	4	1	2	7
Miller	21	0-0	0-0	0-0	3	2	4	0
Turner	22	1-5	1-3	0-0	4	1	3	3
Wright	11	0-3	0-0	5-6	2	1	1	5
Braker	9	1-1	0-0	2-3	2	0	2	4
Team					3			
Totals	200	24-46	6-11	20-25	41	18	17	74

Totals	200	24-46	6-11	20-25	41	18	17	74
Seton Hall Player	(36) min	fg-a	3fg-a	ft-a	reb	ast	pf	tp
Henry	22	0-3	0-1	0-0	1	0	2	Ó
Ashmeade	22	0-2	0-0	1-2	7	1	0	1
Morris	25	2-8	1-5	0-4	0	0	1	5
Brown	32	1-6	0-0	0-2	5	0	3	2
Crew	35	5-14	0-3	7-9	3	2	3	17
Ekedigwe	8	0-0	0-0	2-2	0	0	3	2
Maseko	11	3-3	0-0	0-0	1	0	5	6
Johnson	13	0-1	0-0	0-0	0	1	1	0
Green	25	1-6	1-5	0-1	0	0	3	3
Jones	7	0-0	0-0	0-0	1	0	1	0
Team					0			
Totals	200	12-43	2-14	10-20	18	4	22	36
Notre Dame Seton Hall	•	49 25 16 20	Ξ	74 36				

FG Pct: Notre Dame 52.2, Seton Hall 27.9. 3-PT FG Pct: Notre Dame 54.5, Seton Hall 14.3. FT Pct: Notre Dame 80.0, Seton Hall 50.0. Turnovers: Notre Dame 21, Seton Hall 19. Blocked Shots: Notre Dame 1, Seton Hall 3. Steals: Notre Dame 9 (Peters 3), Seton Hall 13 (Brown 4). Attendance: 637.

NOTES: For the 10th time this season, Notre Dame held its opponent to fewer than 50 points, with this marking the sixth time the Fighting Irish have held a team to fewer than 40 points (including three of the past four and four of six) ... Notre Dame also has held its opponent to 23 points or fewer in 15 of its last 19 halves of basketball, dating back to the second half against No. 7/6 Duke on Nov. 26 in Freeport, Bahamas ... the Fighting Irish had at least three double-figure scorers for the 13th time this year ... Notre Dame registered its eighth 30-point win of the season, and fourth in a row ... for the seventh time this year (all in the past nine games), the Fighting Irish held their opponent to a sub-.300 field goal percentage ... Notre Dame grabbed at least 40 rebounds for the seventh consecutive game and eighth time this year after not reaching that total in its first six outings .... conversely, Seton Hall tied a Fighting Irish opponent season low with 18 rebounds, set by Mercer on Dec. 30, and set a new opponent low this year with five offensive boards (previous was six by Indiana State on Nov. 13 at Purcell Pavilion) ... for the 10th time this season, the Fighting Irish jumped out to a 20-point lead in the opening 13 minutes of the game, going on to win those 10 contests by an average of 50.2 points per game ... Notre Dame improves to 15-2 (.882) in its first game of a new calendar year since joining the BIG EAST Conference in 1995-96, including wins in eight of the past nine seasons ... the Fighting Irish rise to 20-4 (.833) all-time against Seton Hall, with an active six-game series win streak ... Notre Dame also moves to 10-2 (.833) all-time at Walsh Gymnasium, where it has won its last four games ... the Fighting Irish have held the Pirates to 61 points or fewer in 20 of the past 21 series games ... Novosel scored in double figures for the 22nd consecutive game, tying Ruth Riley (Dec. 3, 2000-Feb. 27, 2001) and Sandy Botham (Dec. 4, 1987-Feb. 25, 1988) for the third-longest streak in school history ... Novosel jumped up to 20th place on the Notre Dame career scoring list with 1,212 points, passing Heidi Bunek, who had 1,202 points from 1985-89 ... Diggins moved into a tie for 15th place on the Fighting Irish all-time scoring ladder with Margaret Nowlin (1988-92) with 1,312 points ... Peters has recorded double-digit rebounds in five of the past seven games and just missed her fourth double-double in the past six outings.





### **2011-12 Box Scores**

16 T G

#3 Notre Dame 74, #2 Connecticut 67 (OT) January 7, 2012 Purcell Pavilion (Notre Dame, Ind.)

Connecticut (67)

Player	min	fg-a	3fg-a	ft-a	reb	ast	pf	tp
Dolson	36	4-8	0-0	1-2	10	4	3	9
Hayes	23	2-7	0-1	6-8	5	1	4	10
Doty	29	2-8	1-3	0-0	1	1	2	5
Hartley	45-	10-19	2-4	3-6	9	6	5	25
Faris	43	3-7	2-4	1-2	1	2	4	9
Banks	4	0-1	0-1	0-0	2	0	0	0
Mosqueda-Lewis	33	2-7	2-5	1-2	4	3	2	7
Stokes	12	1-2	0-0	0-0	7	0	3	2
Team					4			
Totals	225	24-59	7-18	12-20	43	17	23	67

Notre Dame (74)

Player	min	′fg-a	3fg-a	ft-a	reb	ast	pf	tp
Achonwa	20	2-2	0-0	0-0	4	3	2	4
Peters	30	3-7	0-0	3-5	7	5	4	9
Diggins	42	7-19	2-5	6-8	2	2	1	22
Novosel	41	5-20	0-1	10-11	5	3	2	20
Mallory	40	3-5	1-2	2-2	3	1	4	9
Turner	8	0-2	0-1	0-0	0	0	0	0
McBride	35	4-12	0-2	2-3	12	4	2	10
Wright	9	0-0	0-0	0-0	3	0	0	0
Team					7			
Totals	225	24-67	3-11	23-29	43	18	15	74

Connecticut 31 32 4 - 67 Notre Dame 31 32 11 - 74

FG Pct: Connecticut 40.7, Notre Dame 35.8. 3-PT FG Pct: Connecticut 38.9, Notre Dame 27.3. FT Pct: Connecticut 60.0, Notre Dame 79.3. Turnovers: Connecticut 27, Notre Dame 20. Blocked Shots: Connecticut 2, Notre Dame 4. Steals: Connecticut 12 (Hayes, Faris 3), Notre Dame 14 (Diggins 4). Attendance: 9,149 (sellout).

NOTES: Notre Dame improves to 4-1 against ranked opponents this season (all five teams were ranked 12th or higher in the Associated Press poll), including a 3-1 record against the AP Top 10 (all four teams were ranked eighth or higher in the media poll) ... this win was the sixth all-time for the Fighting Irish against an AP top-five opponent, and first since last year's 72-63 win over top-ranked Connecticut in the NCAA national semifinals at Conseco Fieldhouse in Indianapolis ... Notre Dame posts consecutive wins over Connecticut for the first time in the 34-game series ... Notre Dame is the first opponent to win back-to-back series games against Connecticut since Feb. 5, 2008, when Rutgers logged its second consecutive victory over the Huskies ... the Fighting Irish victory snapped Connecticut's 57-game BIG EAST regular-season winning streak, dating back to that 2008 win by Rutgers ... the Fighting Irish have more wins over Connecticut since 2000-01 (six) than any other team in the nation (Rutgers is next with five) ... this was the first game between the Fighting Irish and Huskies to go to overtime ... Notre Dame earns its first win over Connecticut at Purcell Pavilion since Jan. 13, 2004 ... Notre Dame registers its first overtime win since March 25, 2008, when it defeated No. 14/13 Oklahoma, 79-75, in the second round of the NCAA Championship (Oklahoma City Region) at West Lafayette, Ind. ... the Fighting Irish collect their first overtime win at Purcell Pavilion since Nov. 13, 2006, when they ousted Bowling Green, 85-81 ... Notre Dame is 8-6 all-time in OT games at home, and evens its all-time overtime record at 17-17 ... Notre Dame forced at least 20 opponent turnovers for the 12th time this year, topping the 25-takeaway mark for the ninth time ... Connecticut's 27 turnovers were the most it has committed in a game since Dec. 21, 2007 (28 at San Diego State), and thirdmost in that program's history ... Novosel extended her streak of consecutive double-figure scoring games to 23, taking sole possession of





2011-12

**TOTAL** 

26 13.0

26 13.0

.000

.000

# 3 Whitney Holloway

5-4 • Freshman • Guard Plainfield, III. • Montini Catholic Nicknames: Whit, Shorty Major: First Year of Studies

As a Freshman (2011-12): Scored first career points during 22 minutes of action against Indiana State with a five-point effort and three steals • grabbed a pair of rebounds with two steals and six points in a win over Hartford • season-best four rebounds and four assists with two steals in a home rout of Marquette • four points, two assists and a pair of steals vs. UCF.

Career Highs
Points
Rebounds 4 vs. Marquette (12/7/11)
Assists 4 vs. Marquette (12/7/11)
Field Goals2 (three times) last vs. UCF (12/20/11)
Field Goal Attempts 6 vs. Indiana State (11/13/11)
3-Point Field Goals 1 vs. Indiana State (11/13/11)
3-Point Field Goal Attempts
Free Throws
Free Throw Attempts 4 at Seton Hall (1/4/12)
Steals
Blocked Shots
Minutes Played22 vs. Indiana State (11/13/11)
Tidbits
Double-doubles Double-figure scoring games 20-point games 5-steal games


Holloway	's Car	eer S	Statis	tics (	all ga	ames)																			
Year	GP	GS	Min	Avg	FG	FGA	Pct	FG	FGA	Pct	FT	FTA	Pct	Off	Def	Tot	Avg	PF	FO	Ast	то	Blk	Stl	Pts	Avg
2011-12	13	0	166	12.8	9	29	.310	1	7	.143	4	10	.400	5	15	20	1.5	10	0	16	15	0	13	23	1.8
TOTAL	13	0	166	12.8	9	29	.310	1	7	.143	4	10	.400	5	15	20	1.5	10	0	16	15	0	13	23	1.8
Holloway	'e Car	oor 9	Static	tice /	(RIG	FΔST	names	e)																	
Year	GP	GS	Min	Δνα	FG	FGΔ	Pct	FG	FGΔ	Pct	FT	FΤΔ	Pct	Off	Def	Tot	Δνα	PF	FO	Ast	TΩ	Rlk	Stl	Pts	Ava

.250

.000

.000

Holloway's 201	1-12 Gar	ne-b	y-Ga	me I	Result	s																		
Opponent	Date	GS	Min	FG	FGA	Pct	3FG	FGA	Pct	FT	FTA	Pct	Off	Def	Tot	Avg	PF	FO	Α	то	Blk	Stl	Pts	Avg
AKRON	11/11/11		8	0	1	.000	0	1	.000	0	0	.000	0	0	0	0.0	0	0	2	0	0	1	0	0.0
INDIANA STATE	11/13/11		22	2	6	.333	1	3	.333	0	0	.000	0	1	1	0.5	3	0	0	3	0	3	5	2.5
HARTFORD	11/17/11		14	2	3	.667	0	1	.000	2	2	1.000	1	11	2	1.0	0	0	1	0	0	2	6	3.7
vs USC	11/25/11		4	1_	3	.333	0	0	.000	0	0	.000	1	0	1	1.0	0	0	0	0	0	0	2	3.3
PENN	12/02/11		17	1	5	.200	0	1	.000	0	0	.000	1	1	2	1.2	0	0	0	2	0	1	2	3.0
at Creighton	12/04/11		12	0	0	.000	0	0	.000	1_	2	.500	1	0	1	1.2	1_	0	1_	0	0	0	1_	2.7
MARQUETTE	12/07/11		15	0	3	.000	0	1	.000	0	0	.000	0	4	4	1.6	4	0	4	2	0	2	0	2.3
at Purdue	12/10/11		4	0	1	.000	0	0	.000	0	0	.000	0	2	2	1.6	0	0	0	1	0	0	0	2.0
KENTUCKY	12/18/11		0	0	0	.000	0	0	.000	0	0	.000	0	0	0	1.4	0	0	0	0	0	0	0	1.8
UCF	12/20/11		21	2	3	.667	0	0	.000	0	0	.000	1	0	1	1.4	2	0	2	1	0	2	4	2.0
LONGWOOD	12/28/11		18	1_	2	.500	0	0	.000	0	0	.000	0	2	2	1.5	0	0	2	0	0	0	2	2.0
at Mercer	12/30/11		20	0	2	.000	0	0	.000	0	2	.000	0	3	3	1.6	0	0	3	4	0	2	0	1.8
at Seton Hall	01/04/12		11	0	0	.000	0	0	.000	1	4	.250	0	11	1	1.5	0	0	1	2	0	0	1	1.8
TOTAL		0	166	9	29	.310	1_	7	.143	4	10	.400	5	15	20	1.5	10	0	16	15	0	13	23	1.8



# Skylar Diggins

## 5-9 • Junior • Guard South Bend, Ind. • Washington Nickname: Sky

**Major: Management-Entrepreneurship** 

2011-12 Honors: AP Preseason All-American • ESPN.com Preseason All-American

- BIG EAST Preseason Player of the Year Candidate for State Farm Wade Trophy, John R. Wooden Award and Naismith Trophy • Preseason All-BIG EAST (unanimous)
- Two-time BIG EAST Player of the Week (Nov. 21, Jan. 9) Preseason WNIT All-Tournament Team
  - Junkanoo Jam (Freeport Division) All-Tournament Team
    - BIG EAST Weekly Honor Roll (Nov. 28, Jan. 2)

As a Junior (2011-12): Ranks fifth in BIG EAST in scoring (16.6 ppg.), as well as first in the league in assists (5.6 apg.), sixth in steals (2.7 spg.), second in assist/turnover ratio (2.3) and fifth in free throw percentage (.843) • scored 20+ points in four of the season's first six contests • named BIG EAST Player of the Week (Nov. 21) after averaging 21.0 points, 6.0 assists and 3.3 steals per game with a .544 field goal percentage (31-of-57), .864 free throw percentage (19-of-22) and 1.5 assist-to-turnover ratio in leading Notre Dame to a runner-up finish in the Preseason WNIT • had 21 points and seasonhigh eight assists vs. Akron • tallied 14 points (6-9 FG), seven assists (no turnovers) and six steals against Indiana State • piled up 22 points (9-14 FG), six assists and four steals against Hartford • had season-high 27 points in Preseason WNIT title game at #1 Baylor • scored 22 points with five steals vs. USC • tallied 19 points and eight rebounds vs. #7/6 Duke, including game-tying layup with 13.9 seconds left ● totaled five assists and five steals against Penn • matched season high with eight assists at Creighton • filled the stat sheet against Marquette to open BIG EAST play with 17 points, seven assists and six of Notre Dame's 18 steals • had more assists (7) than Purdue's entire team (5) while scoring nine points with six rebounds against the 12thranked Boilermakers • registered third career double-double with 16 points and 11 assists vs. #8/7 Kentucky, becoming the first Notre Dame player since 2001 to dish out at least seven assists in four straight contests • scored 14 points in 16 minutes vs. UCF good for another double-double with 11 points and 10 assists in only 18 minutes of action against Longwood • had 21 points in 16 minutes at Mercer, becoming the first Fighting Irish player in seven years not to miss a shot from the floor (8-8 FG, 1-1 3FG, 4-4 FT) • perfect from the line (6-6 FT) and scored 14 points in 21 minutes at Seton Hall recorded team-high 22 points - 16 of which came in the second half and overtime - to help hand #2 Connecticut its first BIG EAST defeat since 2008 • also had gamehigh four steals as the Irish forced the Huskies to commit a season-high 27 turnovers.

I	
	Career Highs
ı	Points
ı	Rebounds
4	
ı	Assists
ı	Field Goals
ı	Field Goal Attempts21 (twice) last vs. UCLA (11/18/10)
ı	3-Point Field Goals4 (four times) last vs. Tennessee (3/28/11)
ı	3-Point Field Goal Attempts
I	Free Throws 10 (twice) last at DePaul (2/28/11)
I	Free Throw Attempts13 at DePaul (2/28/11)
I	Steals
ı	Blocked Shots
ı	Minutes Played 47 vs. UCLA (11/18/10)
	Tidbits
	Double-doubles       4         Double-figure scoring games       69         20-point games       22         30-point games       1         Double-figure rebound games       2         5-assist games       37         5-steal games       10

Diggins'	Caree	r Sta	atistic	s (all	gam	es)																			
Year	GP	GS	Min	Avg	FG	FGA	Pct	FG F	FGA	Pct	FT	FTA	Pct	Off	Def	Tot	Avg	PF	FO	Ast	то	Blk	Stl	Pts	Avg
2009-10	35	30	1028	29.4	169	385	.439	35	100	.350	111	142	.782	48	95	143	4.1	80	0	112	97	23	90	484	13.8
2010-11	39	38	1226	31.4	202	468	.432	36	108	.333	145	198	.732	42	114	156	4.0	72	0	186	155	17	75	585	15.0
2011-12	16	16	433	27.1	91	175	.520	13	32	.406	70	83	.843	17	24	41	2.6	26	0	89	39	8	43	265	16.6
TOTAL	90	84	2687	29.9	462	1028	.449	84	240	.350	326	423	.771	107	233	340	3.8	178	0	387	291	48	208	1334	14.8
Diggins'																									
Veer						ECA	Dot	EC 1	-CA	Dot	СТ	ETA	Dat	O#	Def	Tak	A	DE	ГΩ	۸ ۵۰	TΩ	DIL	CH	Dto	A

Year	GP	GS	Min	Avg	FG	FGA	Pct	FG	FGA	Pct	FT	FTA	Pct	Off	Def	Tot	Avg	PF	FO	Ast	TO	Blk	Stl	Pts	Avg
2009-10	16	15	479	29.9	76	172	.442	17	49	.347	53	70	.757	21	38	59	3.7	41	0	50	39	7	36	222	13.9
2010-11	16	15	507	31.7	71	179	.397	12	39	.308	75	98	.765	21	55	76	4.8	34	0	73	63	6	32	229	14.3
2011-12	3	3	88	29.3	16	36	.444	5	9	.556	16	18	.889	2	5	7	2.3	2	0	12	7	1	11	53	17.7
TOTAL	35	33	1074	30.7	163	387	.421	34	97	.351	144	186	.774	44	98	142	4.1	77	0	135	109	14	79	504	14.4

Diggins' 2011-	12 Game	-by-	Game	Res	sults																			
Opponent	Date	GS	Min	FG	FGA	Pct	3FG	FGA	Pct	FT	FTA	Pct	Off	Def	Tot	Avg	PF	FO	Α	то	Blk	Stl	Pts	Avg
AKRON	11/11/11	*	33	7	14	.500	1	3	.333	6	8	.750	2	0	2	2.0	2	0	8	5	2	2	21	21.0
INDIANA STATE	11/13/11	*	20	6	9	.667	1	1	1.000	1	1	1.000	1	0	1	1.5	1	0	7	0	0	6	14	17.5
HARTFORD	11/17/11	*	23	9	14	.643	0	2	.000	4	4	1.000	0	0	0	1.0	2	0	6	4	0	4	22	19.0
at Baylor	11/20/11	*	36	9	20	.450	1	3	.333	8	9	.889	3	1	4	1.8	4	0	3	7	0	1	27	21.0
vs USC	11/25/11	*	30	7	14	.500	1	3	.333	7	7	1.000	0	0	0	1.4	2	0	3	0	0	5	22	21.2
vs Duke	11/26/11	*	37	5	12	.417	1	3	.333	8	10	.800	2	6	8	2.5	3	0	3	4	0	1_	19	20.8
PENN	12/02/11	*	22	3	8	.375	0	2	.000	2	3	.667	0	2	2	2.4	1	0	5	1	0	5	8	19.0
at Creighton	12/04/11	*	26	4	5	.800	0	1	.000	0	0	.000	0	0	0	2.1	2	0	8	3	2	2	8	17.6
MARQUETTE	12/07/11	*	25	6	11	.545	1	2	.500	4	4	1.000	2	1	3	2.2	0	0	7	3	0	6	17	17.6
at Purdue	12/10/11	*	31	4	8	.500	0	1	.000	1	2	.500	1	5	6	2.6	1	0	7	3	1	1	9	16.7
KENTUCKY	12/18/11	*	37	5	12	.417	1	1	1.000	5	8	.625	1	1	2	2.5	2	0	11	3	0	0	16	16.6
UCF	12/20/11	*	16	4	5	.800	0	0	.000	6	6	1.000	1	3	4	2.7	1	0	2	0	1	1	14	16.4
LONGWOOD	12/28/11	*	18	4	10	.400	1	2	.500	2	3	.667	4	1	5	2.8	1	0	10	1	1	3	11	16.0
at Mercer	12/30/11	*	16	8	8	1.000	1	1	1.000	4	4	1.000	0	0	0	2.6	2	0	4	1	0	1	21	16.4
at Seton Hall	01/04/12	*	21	3	6	.500	2	2	1.000	6	6	1.000	0	2	2	2.6	0	0	3	2	0	1	14	16.2
CONNECTICUT	01/07/12	*	42	7	19	.368	2	5	.400	6	8	.750	0	2	2	2.6	2	0	2	2	1_	4	22	16.6
TOTAL		16	433	91	175	.520	13	32	.406	70	83	.843	17	24	41	2.6	26	0	89	39	8	43	265	16.6



# Madison Cable

5-11 • Freshman • Guard
Mt. Lebanon, Pa. • Mt. Lebanon
Nickname: Maddie
Major: First Year of Studies

As a Fre							yet to	se	e ac	tion	this	seas	on w	hile r	ecov	ering	g fror		oints			reer H			
																		R	eboun	ds					
																		А	ssists.						
																		F	ield Go	oals					
																		F	ield Go	oal Att	empts	S			
																		3	-Point	Field	Goals				
																		3	-Point	Field	Goal A	4tt			
																		F	ree Th	rows.					
																		F	ree Th	row A	ttemp	ts			
																		s	teals						
																		В	locked	l Shot	S				
																		M	linutes	Playe	ed				
																				.1. 1.1		Tidbit			
																			ouble-	figure	scori	ng gar	nes		 
																		2 D	0-poin ouble-	t gam figure	es rebou	 und ga	 ımes .		 
																		5	-block	game	es				 
Cable's 20	11-12	2 Gai	me-b	y-Ga	me R	esult	ts																		
Opponent		Date	GS	Min	FG	FGA	Pct	3FG	FGA	Pct	FT	FTA	Pct	Off	Def	Tot	Avg	PF	FO	Α	то	Blk	Stl	Pts	Avg
TOTAL		-	-	-	-	-	-	-	-	-	-	-	-	-	-	-	-	-	-	-	-	-	-	-	
Cable's Ca	areer	Stati	istics	(all o	iames	3)																			
Year					FG		Pct	FG	FGA	Pct	FT	FTA	Pct	Off	Def	Tot	Avg	PF	FO	Ast	то	Blk	Stl	Pts	Avg
2011-12 TOTAL	-	-	-	-	-	-	-	-	-	-	-	-	-	-	-	-	-	-	-	-	-	-	-	-	-
													-			-		•		-		-			
Cable's Ca				•				F^	EC^	D-+		ETA.	Det	04	Def	Te+	A	DE	F0	۸c+	Τ0	DII	Сті	Dto	Ave
<u>Year</u> 2011-12	<u>ur</u> -	<u>uə</u>	Min -	AVG -	FG -	-	<u> </u>	<u>гч</u> -	FGA -	Pct -	FT -	FTA -	Pct -	Off -	Def -	Tot -	Avg -	PF -	F0 -	Ast -	-	Blk -	<u>จน</u> -	- -	Avg
TOTAL	-	-	-	-	-	-	-	-	-	-	-	-	-	-	-	-	-	-	-	-	-	-	-	-	-



# Natalie Achonwa

# NATALIE UH • CHAWN • WUH 6-3 • Sophomore • Forward Guelph, Ontario • St. Mary's Catholic Nickname: Ace Major: Undeclared

As a Sophomore (2011-12): Ranks fourth in BIG EAST with team-high .575 field goal percentage • missed first three games of season while recovering from preseason surgery to correct torn meniscus (suffered in preseason practice) • first action of the season came during a scoreless 12 minutes at Baylor which yielded four rebounds • eight points in 19 minutes against USC • seven points and seven rebounds in 13 minutes against Penn • scorched Creighton for a career-high 20 points (8-11 FG) in 18 minutes off the bench • blocked two shots and scored 11 points at Purdue • scored 15 points with five rebounds vs. #8/7 Kentucky • collected a season-best eight rebounds and scored in double digits (12) for the fourth time in five games vs. UCF • blocked two shots with eight points and five rebounds in a home win over Longwood • connected on nine of 10 free throws while totaling 13 points and three blocks in 12 minutes at Mercer • earned first career start vs. #2 Connecticut and produced four points, four rebounds and three assists in 20 minutes of action.

Career Highs
Points
Rebounds
Assists
Field Goals
Field Goal Attempts11 (three times) last at Creighton (12/4/11)
3-Point Field Goals1 (twice) last vs. Syracuse (2/1/11)
3-Point Field Goal Attempts1 (seven times) last vs. Marquette (12/7/11)
Free Throws
Free Throw Attempts10 (twice) last at Mercer (12/30/11)
Steals
Blocked Shots
Minutes Played28 vs. UCLA (11/18/10)
Tidbits           Double-doubles         1           Double-figure scoring games         18           20-point games         1           Double-figure rebound games         2           5-block games         0           5-assist games         1

Achonwa	's Car	reer \$	Statis	stics	(all ga	ames)																			
Year	GP	GS	Min	Avg	FG	FGA	Pct	FG	FGA	Pct	FT	FTA	Pct	Off	Def	Tot	Avg	PF	FO	Ast	то	Blk	Stl	Pts	Avg
2010-11	39	0	713	18.3	112	198	.566	2	4	.500	44	77	.571	86	122	208	5.3	73	2	44	64	17	32	270	6.9
2011-12	13	1	214	16.5	42	73	.575	0	4	.000	27	39	.692	23	37	60	4.6	25	0	16	19	14	5	111	8.5
TOTAL	52	1	927	17.8	154	271	.568	2	8	.250	71	116	.612	109	159	268	5.2	98	2	60	83	31	37	381	7.3
Achonwa	's Car	reer S	Statis	stics	(BIG	EAST	games	s)																	
Year	GP	GS	Min	Avg	FG	FGA	Pct	FG	FGA	Pct	FT	FTA	Pct	Off	Def	Tot	Avg	PF	FO	Ast	то	Blk	Stl	Pts	Avg
2010-11	16	0	283	17.7	41	80	.513	1	3	.333	23	42	.548	30	49	79	4.9	26	0	15	23	5	6	106	6.6
2011-12	3	1	48	16.0	8	13	.615	0	1	.000	1	1	1.000	3	6	9	3.0	6	0	5	5	3	1	17	5.7
TOTAL	19	1	331	17.4	49	93	.527	1	4	.250	24	43	.558	33	55	88	4.6	32	0	20	28	8	7	123	6.5

Achonwa's 20	11-12 Gar	ne-l	oy-Ga	me l	Result	ts																		
Opponent	Date	GS	Min	FG	FGA	Pct	3FG	FGA	Pct	FT	FTA	Pct	Off	Def	Tot	Avg	PF	FO	Α	то	Blk	Stl	Pts	Avg
at Baylor	11/20/11		12	0	2	.000	0	1	.000	0	0	.000	1	3	4	4.0	2	0	0	1	0	0	0	0.0
vs USC	11/25/11		19	4	6	.667	0	0	.000	0	0	.000	0	1	1	2.5	3	0	1	4	0	0	8	4.0
vs Duke	11/26/11		21	0	3	.000	0	0	.000	0	1	.000	1	6	7	4.0	3	0	0	0	0	1	0	2.7
PENN	12/02/11		13	3	8	.375	0	1	.000	1	2	.500	2	5	7	4.8	1_	0	0	1	0	0	7	3.8
at Creighton	12/04/11		18	8	11	.727	0	0	.000	4	5	.800	0	4	4	4.6	2	0	1	1	2	0	20	7.0
MARQUETTE	12/07/11		15	3	5	.600	0	1	.000	0	0	.000	1	0	1	4.0	2	0	1_	3	1_	1_	6	6.8
at Purdue	12/10/11		21	3	8	.375	0	1	.000	5	6	.833	3	3	6	4.3	2	0	2	4	2	0	11	7.4
KENTUCKY	12/18/11		19	5	6	.833	0	0	.000	5	6	.833	4	1	5	4.4	3	0	2	1	2	0	15	8.4
UCF	12/20/11		18	5	9	.556	0	0	.000	2	6	.333	3	5	8	4.8	2	0	2	0	0	1_	12	8.8
LONGWOOD	12/28/11		13	4	5	.800	0	0	.000	0	2	.000	3	2	5	4.8	0	0	1	1	2	2	8	8.7
at Mercer	12/30/11		12	2	2	1.000	0	0	.000	9	10	.900	3	1	4	4.7	1	0	2	1	3	0	13	9.1
at Seton Hall	01/04/12		13	3	6	.500	0	0	.000	1	1	1.000	2	2	4	4.7	2	0	1	1	1	0	7	8.9
CONNECTICUT	01/07/12	*	20	2	2	1.000	0	0	.000	0	0	.000	0	4	4	4.6	2	0	3	1	1	0	4	8.5
TOTAL		1_	214	42	73	.575	0	4	.000	27	39	.692	23	37	60	4.6	25	0	16	19	14	5	111	8.5



# Fraderica Miller

# FRUH•DARE•UH•KUH MILLER 5-10 • Senior • Guard Atlanta, Ga. • The Marist School Nickname: Fred

Major: Marketing / Film, TV & Theater

As a Senior (2011-12): Had career-high seven steals in season opener vs. Akron • posted second career double-figure scoring game with 10 points (plus six rebounds and four steals) in Preseason WNIT quarterfinal win over Indiana State • sparked school record-tying 18-point second-half rally vs. #7/6 Duke by helping hold three starting Blue Devil guards (Shay Selby, Chloe Wells, Chelsea Gray) to a combined six points on 2-for-14 shooting with four turnovers in final 20 minutes • matched a career high with three assists vs. Marquette • scored 10 of Notre Dame's 40 bench points while chipping in five rebounds, three assists and five steals against Longwood • made first career start in homecoming game at Mercer with a career-high 11 rebounds in 27 minutes of action.

Career Highs
Points
Rebounds 11
at Mercer (12/30/11) Assists
vs. Arkansas-Pine Bluff (11/15/09) Field Goal Attempts
3-Point Field Goals
Free Throw Attempts
Steals
vs. Akron (11/11/11) Blocked Shots1 (four times) last at Mercer (12/30/11)
Minutes Played
Tidbits
Double-doubles     0       Double-figure scoring games     3       20-point games     0       Double-figure rebound games     2       5-steal games     6

Miller's Ca	areer	Stat	istics	(all g	ame	s)																			
Year	GP	GS	Min	Avg	FG	FGA	Pct	FG	FGA	Pct	FT	FTA	Pct	Off	Def	Tot	Avg	PF	FO	Ast	то	Blk	Stl	Pts	Avg
2008-09	23	0	92	4.0	8	11	.727	0	0	.000	1	5	.200	6	7	13	0.6	25	0	8	5	0	15	17	0.7
2009-10	15	0	118	7.9	16	23	.696	0	0	.000	5	10	.500	16	14	30	2.0	13	0	9	17	2	16	37	2.5
2010-11	33	0	318	9.6	22	51	.431	0	0	.000	19	32	.594	27	42	69	2.1	47	0	25	25	2	48	63	1.9
2011-12	14	1	221	15.8	16	33	.485	0	0	.000	11	17	.647	22	27	49	3.5	42	2	21	22	2	31	43	3.1
TOTAL	0.5	4	749	8.8	62	118	.525	0	0	.000	36	64	.563	71	90	161	1.9	127	2	63	69	6	110	160	1.9
TOTAL	85	<u> </u>	149	0.0	02	110	.525			.000			.505	<u> </u>	30	101	1.0	121		- 00	09		110	100	1.0
IOIAL	85		149	0.0	02	110	.020			.000	- 30	04	.505		30	101	1.5	121		-00	03		110	100	
Miller's Ca		Stat								.000		04	.505		30_	101	1.0	121					110	100	1.5
		Stat		(BIG	EAS				FGA	Pct	FT	FTA	Pct	Off	Def	Tot	Avg	PF	FO	Ast	TO	Blk	Stl	Pts	Avg
Miller's Ca	areer		istics	(BIG	EAS	T gan	nes)																		
Miller's Ca	areer GP		istics Min	(BIG Avg	EAS	T gan	nes) Pct			Pct			Pct	Off		Tot	Avg	PF	FO	Ast	то			Pts	Avg
Miller's Ca Year 2008-09	areer GP	<b>GS</b>	istics Min	S (BIG Avg 3.3	EAS	T gan	nes) Pct .667			Pct .000	<b>FT</b> 0	<b>FTA</b> 0	Pct .000	Off 2	Def 4	Tot 6	<b>Avg</b> 0.5	<b>PF</b> 10	<b>FO</b> 0	Ast	то			Pts 4	<b>Avg</b> 0.3
Miller's Ca Year 2008-09 2009-10	areer GP 13	<b>GS</b> 0	istics Min 43 5	3.3 5.0	EAS	T gam FGA 3	nes) Pct .667	<b>FG</b> 0	<b>FGA</b> 0 0	Pct .000	<b>FT</b> 0 2	<b>FTA</b> 0 2	Pct .000 1.000	<b>Off</b> 2 0	<b>Def</b> 4 0	<b>Tot</b> 6 0	<b>Avg</b> 0.5 0.0	<b>PF</b> 10 0	<b>FO</b> 0 0	<b>Ast</b> 5 0	<b>TO</b> 2 0			<b>Pts</b> 4 2	<b>Avg</b> 0.3 2.0

Miller's 2011-1	2 Game-l	oy-G	ame	Resi	ults																			
Opponent	Date	GS	Min	FG	FGA	Pct	3FG	FGA	Pct	FT	FTA	Pct	Off	Def	Tot	Avg	PF	FO	Α	то	Blk	Stl	Pts	Avg
AKRON	11/11/11		16	2	3	.667	0	0	.000	0	0	.000	0	1	1	1.0	4	0	2	3	0	7	4	4.0
INDIANA STATE	11/13/11		20	4	5	.800	0	0	.000	2	4	.500	3	3	6	3.5	3	0	3	0	0	4	10	7.0
HARTFORD	11/17/11		19	0	0	.000	0	0	.000	1	2	.500	0	3	3	3.3	4	0	2	2	0	3	1	5.0
at Baylor	11/20/11		16	0	11	.000	0	0	.000	1	2	.500	1	5	6	4.0	5	1_	0	1	0	1_	1	4.0
vs USC	11/25/11		6	1	2	.500	0	0	.000	0	0	.000	0	0	0	3.2	2	0	1	0	0	1	2	3.6
vs Duke	11/26/11		12	0	0	.000	0	0	.000	0	0	.000	_1_	1	2	3.0	2	0	0	_1_	0	0	0	3.0
PENN	12/02/11		11	0	1	.000	0	0	.000	0	0	.000	1	1	2	2.9	1	0	0	1	0	0	0	2.6
MARQUETTE	12/07/11		17	1	2	.500	0	0	.000	0	0	.000	1	1	2	2.8	2	0	3	2	0	_1_	2	2.5
at Purdue	12/10/11		12	1_	3	.333	0	0	.000	1	1	1.000	2	0	2	2.7	5	1_	2	1	0	3	3	2.6
KENTUCKY	12/18/11		8	0	1	.000	0	0	.000	0	0	.000	1	1	2	2.6	2	0	0	0	0	1	0	2.3
UCF	12/20/11		16	1_	3	.333	0	0	.000	0	0	.000	3	11	4	2.7	2	0	1	3	1_	0	2	2.3
LONGWOOD	12/28/11		20	4	8	.500	0	0	.000	2	2	1.000	4	1	5	2.9	3	0	3	1	0	5	10	2.9
at Mercer	12/30/11	*	27	2	4	.500	0	0	.000	4	6	.667	3	8	11	3.5	3	0	2	3	1	3	8	3.3
at Seton Hall	01/04/12		21	0	0	.000	0	0	.000	0	0	.000	2	1	3	3.5	4	0	2	4	0	2	0	3.1
TOTAL		1	221	16	33	.485	0	0	.000	11	17	.647	22	27	49	3.5	42	2	21	22	2	31	43	3.1



### **Devereaux Peters**

DEV•ER•OH PETERS
6-2• 5th-Year Sr. • Forward
Chicago, III. • Fenwick
Nickname: Dev
Major: Graduate Studies

2011-12 Honors: AP Preseason All-American (honorable mention) • Candidate for State Farm Wade Trophy, John R. Wooden Award and Naismith Trophy
• Preseason All-BIG EAST Team

As a Fifth-Year Senior (2011-12): Ranks ninth in BIG EAST in both field goal percentage (.548) and rebounding (7.6 rpg.) • scored in double figures in each of the season's first two games with Akron (10) and Indiana State (14) • grabbed six of eight rebounds on the offensive glass against Hartford • dodged foul trouble to collect eight points and seven rebounds vs. USC • hit six of nine shots and made each of her four free throws for 16 points in a home win over Penn • nearly notched a double-double at Creighton with 10 points and nine rebounds, reversing those numbers one game later vs. Marquette with nine points and 10 rebounds • chalked up first double-double of the season (and 12th of her career) with 16 points and a game-high 11 rebounds at #12 Purdue • second consecutive double-double came in a home win against #8/7 Kentucky after collecting 13 points, 13 rebounds and season-high three blocks • piled up 11 points, seven rebounds and two steals vs. UCF • joined Notre Dame's 1,000-point club while nabbing a third double-double in four outings after posting 19 points and 10 rebounds vs. Longwood • eight points and 10 rebounds with three steals at Seton Hall • oustanding all-around performance in a home win against #2 Connecticut with nine points, seven rebounds, five assists and two steals.

-	
	Career Highs Points
	Rebounds
	Assists
	Field Goals11 vs. New Hampshire (11/12/10)
	Field Goal Attempts17 at Purdue (12/10/11)
	Three-Point Field GoalsNone
	Three-Point Field Goal Attempts 1 at Syracuse (1/30/10)
	Free Throws 8 at Richmond (1/2/08)
	Free Throw Attempts10 (twice) last vs. Syracuse (2/1/11)
	Steals
	Blocked Shots6 (twice) last vs. Louisville (3/6/11)
	Minutes Played 37 at DePaul (2/28/11)
	Tidbits
	Double-doubles       14         Double-figure scoring games       53         20-point games       4         Double-figure rebound games       18         5-block games       4         5-steal games       3

Peters' C	areer	Stat	istics	i (ali y	<u> </u>																				
Year	GP	GS	Min	Avg	FG	FGA	Pct	FG	FGA	Pct	FT	FTA	Pct	Off	Def	Tot	Avg	PF	FO	Ast	то	Blk	Stl	Pts	Avg
2007-08	23	2	468	20.3	82	157	.522	0	0	.000	42	56	.750	57	72	129	5.6	78	5	23	40	45	39	206	9.0
2008-09	3	1	61	20.3	11	16	.688	0	0	.000	0	3	.000	3	10	13	4.3	6	0	5	4	6	5	22	7.3
2009-10	25	0	455	18.2	67	139	.482	0	1	.000	33	60	.550	48	91	139	5.6	69	0	27	30	30	34	167	6.7
2010-11	39	39	953	24.4	195	329	.593	0	0	.000	75	103	.728	128	165	293	7.5	96	3	63	71	68	66	465	11.9
2011-12	16	16	325	20.3	69	126	.548	0	0	.000	28	45	.622	46	76	122	7.6	40	2	29	33	13	37	166	10.4
2011-12																									
TOTAL	106	58	2262	21.3	424		.553	0	1	.000	178	267	.667	282	414	696	6.6	289	10	147	178	162	181	1026	9.7
TOTAL						767		0	1	.000	178	267	_	282	414	696	6.6	289	10	147	178	162	181		
TOTAL Peters' C	areer	Stat	istics	(BIG	EAS	<b>767</b> T gam	nes)		1				.667											1026	9.7
TOTAL Peters' C Year	areer GP		istics Min	BIG Avg	EAS FG	<b>767</b> T gam <b>FGA</b>	nes) Pct	FG	1 FGA	Pct	FT	FTA	.667 Pct	Off	Def	Tot	Avg	PF	FO	Ast	то	Blk	Stl	1026 Pts	9.7 Avg
TOTAL Peters' C	areer	Stat	istics	(BIG	EAS	<b>767</b> T gam	nes)		<b>1 FGA</b> 0				.667											1026	9.7
TOTAL Peters' C Year	areer GP	Stat	istics Min	BIG Avg	EAS FG	<b>767</b> T gam <b>FGA</b>	nes) Pct	FG	<b>FGA</b> 0 1	Pct	FT	FTA	.667 Pct	Off	Def	Tot	Avg	PF	FO	Ast	то	Blk	Stl	1026 Pts	9.7 Avg
Peters' C Year 2007-08	areer GP	Stat GS	istics Min 161	<i>(BIG</i> <b>Avg</b> 17.9	<i>EAS</i> <b>FG</b> 30	<b>767</b> T gam <b>FGA</b> 58	nes) Pct .517	FG	<b>FGA</b> 0 1 0	Pct .000	<b>FT</b> 22	<b>FTA</b> 29	.667 Pct	<b>Off</b> 18	Def 34	<b>Tot</b> 52	<b>Avg</b> 5.8	<b>PF</b> 37	FO	Ast 8	<b>TO</b> 15	<b>Blk</b> 13	<b>Stl</b> 16	1026 Pts 82	9.7 Avg 9.1
Peters' C Year 2007-08 2009-10	<b>GP</b> 9 16	Stat GS 2 0	istics Min 161 297	8 (BIG Avg 17.9 18.6	EAS FG 30 42	767 T gam FGA 58 84	nes) Pct .517	FG	0	Pct .000	FT 22 25	<b>FTA</b> 29 39	.667 Pct .759 .641	Off 18 30	Def 34	<b>Tot</b> 52 92	<b>Avg</b> 5.8 5.8	<b>PF</b> 37 45	FO	<b>Ast</b> 8 12	<b>TO</b> 15 20	<b>Blk</b> 13 18	<b>Stl</b> 16 19	1026 Pts 82 109	9.7 Avg 9.1 6.8

Peter's 2011-1	2 Game-b	y-G	ame l	Resu	ılts																			
Opponent	Date	GS	Min	FG	FGA	Pct	3FG	FGA	Pct	FT	FTA	Pct	Off	Def	Tot	Avg	PF	FO	Α	то	Blk	Stl	Pts	Avg
AKRON	11/11/11	*	28	5	9	.556	0	0	.000	0	2	.000	3	5	8	8.0	3	0	4	7	1	4	10	10.0
INDIANA STATE	11/13/11	*	16	6	9	.667	0	0	.000	2	2	1.000	1	3	4	6.0	2	0	3	0	0	6	14	12.0
HARTFORD	11/17/11	*	18	1_	6	.167	0	0	.000	5	8	.625	6	2	8	6.7	2	0	2	2	1_	3	7	10.3
at Baylor	11/20/11	*	26	3	10	.300	0	0	.000	0	0	.000	3	5	8	7.0	4	0	2	3	2	1	6	9.3
vs USC	11/25/11	*	13	4	5	.800	0	0	.000	0	0	.000	2	5	7	7.0	3	0	0	2	0	0	8	9.0
vs Duke	11/26/11	*	11	1	2	.500	0	0	.000	2	2	1.000	1	11	2	6.2	5	1	0	1	1	0	4	8.2
PENN	12/02/11	*	18	6	9	.667	0	0	.000	4	4	1.000	3	3	6	6.1	0	0	2	1	0	0	16	9.3
at Creighton	12/04/11	*	22	5	7	.714	0	0	.000	0	0	.000	4	5	9	6.5	1	0	2	0	1	4	10	9.4
MARQUETTE	12/07/11	*	23	4	8	.500	0	0	.000	1	2	.500	2	8	10	6.9	1	0	1	4	1	2	9	9.3
at Purdue	12/10/11	*	27	8	17	.471	0	0	.000	0	0	.000	3	8	11	7.3	3	0	0	2	0	3	16	10.0
KENTUCKY	12/18/11	*	27	5	8	.625	0	0	.000	3	8	.375	5	8	13	7.8	5	1	2	0	3	0	13	10.3
UCF	12/20/11	*	14	5	11	.455	0	0	.000	1	4	.250	4	3	7	7.8	2	0	1	3	1	2	11	10.3
LONGWOOD	12/28/11	*	18	9	13	.692	0	0	.000	1	2	.500	4	6	10	7.9	1	0	2	_1_	2	4	19	11.0
at Mercer	12/30/11	*	10	2	2	1.000	0	0	.000	2	2	1.000	0	2	2	7.5	3	0	2	2	0	3	6	10.6
at Seton Hall	01/04/12	*	24	2	3	.667	0	0	.000	4	4	1.000	1	9	10	7.7	1	0	1	1	0	3	8	10.5
CONNECTICUT	01/07/12	*	30	3	7	.429	0	0	.000	3	5	.600	4	3	7	7.6	4	0	5	4	0	2	9	10.4
TOTAL		16	325	69	126	.548	0	0	.000	28	45	.622	46	76	122	7.6	40	2	29	33	13	37	166	10.4



342 11.4 21

TOTAL

70

.300 12 35

.343

### Kaila Turner

#### 5-8 • Junior • Guard Joilet, III. • Marian Catholic Nickname: K.T. Major: Psychology

As a Junior (2011-12): Logged over 20 minutes of action in five of first seven contests of the campaign • totaled six points and four assists in 20 minutes against Hartford • grabbed a career-high five rebounds against Penn • dished out season-high five assists at Creighton • opened the BIG EAST portion of the schedule vs. Marquette with season-high eight points and three assists • scored 13 points (career-best-tying 3 3FG) with game-high four assists and three steals vs. UCF • eight points and four steals vs. Longwood • had a career day at Mercer with 17 points while connecting on a trio of three-pointers.

Career Highs Points17
at Mercer (12/30/11)
Rebounds
Assists
Field Goals
Field Goal Attempts
3-Point Field Goals3 (three times) last at Mercer (12/30/11)
3-Point Field Goal Attempts
Free Throws
Free Throw Attempts
Steals
Blocked Shots1 (twice) last at Creighton (12/4/11)
Minutes Played28 vs. IUPUI (11/26/10)
Tidbits  Double-doubles
5-assist games

Turner's C	aree	r Sta	tistic	s (all	gamı	es)																			
Year	GP	GS	Min	Avg	FG	FGA	Pct	FG	FGA	Pct	FT	FTA	Pct	Off	Def	Tot	Avg	PF	FO	Ast	то	Blk	Stl	Pts	Avg
2009-10	21	0	128	6.1	15	36	.417	3	16	.188	6	10	.600	1	14	15	0.7	8	0	18	12	0	7	39	1.9
2010-11	39	0	617	15.8	31	103	.301	19	59	.322	24	29	.828	4	39	43	1.1	43	0	65	50	1	31	105	2.7
2011-12	16	0	278	17.4	24	80	.300	15	50	.300	8	9	.889	4	23	27	1.7	25	0	25	13	1	18	71	4.4
TOTAL	76	0	1023	13.5	70	219	.320	37	125	.296	38	48	.792	9	76	85	1.1	76	0	108	75	2	56	215	2.8
Turner's C				_																<b>A</b> - 1		DII.		Di-	
												CT.	Dat	Λ <b>4</b> 4											A
	GP	<u>GS</u>			<u>FG</u>	FGA	Pct	<u>FG</u>	FGA	Pct	<u>FT</u>	FTA	Pct	Off	<u>Def</u>	<u>Tot</u>	Avg	_PF	<u>FO</u>	Ast	<u>TO</u>	Blk	Stl	Pts_	Avg
2009-10	<u>11</u>	0	31	2.8	3	10	.300	<u> </u>	<u>+GA</u>	.000	<u>FT</u> 1	<b>FTA</b> 2	.500	<b>Off</b> 0	Def 5	Tot 5	<b>Avg</b> 0.5	2 2	0	4	2	0 0	<u> 1</u>	7	<b>Avg</b> 0.6
	11 16	0 0			3 14			0 9	4 23		<b>FT</b> 1 8	<b>FTA</b> 2 10		0 2					0	4 20	2 29	0 1	1 1	7 45	

12

.750

28

31

1.0 28

Onnonent	Data	00	N.A.:	FC		Dat	250		Dat	гт	СТА	Dat	<b>∩</b> #	Def	Tak	A	DE	ГΩ		TΩ	DIL	CH	Dto	A
Opponent	Date	GS	Min	FG	FGA	Pct	3FG	FGA	Pct	FT	FTA	Pct	Off	Def	Tot	Avg	PF	FO	Α_	TO	Blk	Stl	Pts	Avg
AKRON	11/11/11		20	_1_	5	.200	0	2	.000	0	0	.000	1	0	_1	1.0	_1_	0	2	0	0	_1_	2	2.0
<u>INDIANA STATE</u>	11/13/11		21	1	4	.250	1	3	.333	2	2	1.000	0	0	0	0.5	0	0	2	0	0	1	5	3.5
HARTFORD	11/17/11		22	2	6	.333	2	4	.500	0	0	.000	_1_	2	3	1.3	3	0	4	0	0	0	6	4.3
at Baylor	11/20/11		3	0	1	.000	0	1	.000	0	0	.000	0	0	0	1.0	1	0	0	0	0	0	0	3.3
vs USC	11/25/11		20	2	5	.400	1	4	.250	0	0	.000	0	0	0	8.0	2	0	0	1	0	0	5	3.6
vs Duke	11/26/11		4	0	0	.000	0	0	.000	0	0	.000	1	0	1	8.0	0	0	0	1	0	0	0	3.0
PENN	12/02/11		25	0	6	.000	0	3	.000	0	0	.000	0	5	5	1.4	2	0	1	0	0	1	0	2.6
at Creighton	12/04/11		18	0	3	.000	0	2	.000	0	0	.000	0	0	0	1.3	2	0	5	1	1	2	0	2.3
MARQUETTE	12/07/11		22	3	8	.375	2	4	.500	0	0	.000	0	2	2	1.3	2	0	3	1	0	2	8	2.9
at Purdue	12/10/11		11	1	2	.500	0	1	.000	0	0	.000	0	3	3	1.5	2	0	0	2	0	2	2	2.8
KENTUCKY	12/18/11		7	1	2	.500	0	1	.000	0	0	.000	0	0	0	1.4	1	0	1	1	0	2	2	2.7
UCF	12/20/11		27	5	12	.417	3	8	.375	0	0	.000	0	2	2	1.4	1	0	4	1	0	3	13	3.6
LONGWOOD	12/28/11		25	3	13	.231	2	9	.222	0	0	.000	0	3	3	1.5	2	0	1	1	0	4	8	3.9
at Mercer	12/30/11		23	4	6	.667	3	4	.750	6	7	.857	0	3	3	1.6	3	0	1	2	0	0	17	4.9
at Seton Hall	01/04/12		22	1	5	.200	1	3	.333	0	0	.000	1	3	4	1.8	3	0	1	1	0	0	3	4.7
CONNECTICUT	01/07/12		8	0	2	.000	0	1	.000	0	0	.000	0	0	0	1.7	0	0	0	1	0	0	0	4.4
TOTAL		0	278	24	80	.300	15	50	.300	8	9	.889	4	23	27	1.7	25	0	25	13	1	18	71	4.4



### Natalie Novosel

# NATALIE KNOW•VUH•SELL 5-11 • Senior • Guard Lexington, Ky. • Lexington Catholic Nickname: Nasty Major: Anthropology

2011-12 Honors: Candidate for State Farm Wade Trophy, John R. Wooden Award and Naismith Trophy • Preseason All-BIG EAST • Junkanoo Jam (Freeport Division)

Most Valuable Player • Preseason WNIT All-Tournament Team

• BIG EAST Player of the Week (Dec. 19)

As a Senior (2011-12): Ranks seventh in BIG EAST in scoring at 15.9 points per game has scored in double figures in all 16 games this season (23 in a row dating back to last year) • tallied 1,000th career point on a free throw in second half of win over Indiana State • scored 20 points against Hartford on near-perfect shooting (6-7 FG, 2-2 3FG, 6-6 FT) • had career-high 28-point outburst (11-15 FT) with five rebounds at #1 Baylor in Preseason WNIT final • good for 17 points (11-14 FT) against USC • added 15 points vs. #7/6 Duke in the Junkanoo Jam title game, while also banking in the game-winner from the foul line at the buzzer • totaled 14 points against Penn • had 17 points (6-8 FG, 5-5 FT) at Creighton • chalked up 11 points in 11 minutes vs. Marquette • posted 17 points with five rebounds at #12 Purdue • scored team-high 23 points (7-13 FG, 8-8 FT) against #8/7 Kentucky • 12 points and three assist came in a home rout of UCF • matched a career-high with three buckets made from long range vs. Longwood • 13 points and five rebounds at Mercer, followed by a 13-point output at Seton Hall • totaled 20 points, three assists, three steals and sank 10 of 11 free throw attempts - including all six in overtime - during a home win over #2 Connecticut.

Career Highs
Points
Rebounds8 (four times) last at South Florida (2/5/11)
Assists
Field Goals
Field Goal Attempts24 at Kentucky (11/21/10)
3-Point Field Goals3 (three times) last vs. Longwood (12/28/11)
3-Point Field Goal Attempts7 at Kentucky (11/21/10)
Free Throws11 (twice) last at Baylor (11/20/11)
Free Throw Attempts15 at Baylor (11/20/11)
Steals
Blocked Shots2 (four times) last at Purdue (12/10/11)
Minutes Played41 vs. Connecticut (1/7/12)
Tidbits
Double-doubles         0           Double-figure scoring games         63           20-point games         11           Double-figure assist games         0           5-assist games         8           5-steal games         3

Career Highs

Novosel's	3 Care	er S	tatist	ics (a	II gar	nes)_																			
Year	GP	GS	Min	Avg	FG	FGA	Pct	FG	FGA	Pct	FT	FTA	Pct	Off	Def	Tot	Avg	PF	FO	Ast	TO	Blk	Stl	Pts	Avg
2008-09	31	0	638	20.6	74	150	.493	1	10	.100	65	90	.722	44	45	89	2.9	57	0	47	60	3	45	214	6.9
2009-10	35	4	527	15.1	59	138	.428	7	20	.350	51	67	.761	26	51	77	2.2	48	0	61	60	7	47	176	5.0
2010-11	39	39	1102	28.3	187	414	.452	31	75	.413	183	232	.789	47	110	157	4.0	64	1	75	102	11	75	588	15.1
2011-12	16	16	385	24.1	85	182	.467	14	35	.400	70	87	.805	21	35	56	3.5	24	1	30	37	5	22	254	15.9
TOTAL	121	59	2652	21.9	405	884	.458	53	140	.379	369	476	.775	138	241	379	3.1	193	2	213	259	26	189	1232	10.2
TOTAL	121	_59_	2652	21.9	405	884	.458	<u>53</u>	140	.379	369	476	.775	138	241	379	3.1	193	2	213	259	26	189	1232	10.2
TOTAL Novosel's								_53_	140	.379	369	476	.775	138	241	379	3.1	193	2	213	259	26	189	1232	10.2
	s Care				BIG E	AST g			140 FGA	.379 Pct	369 FT	476 FTA	.775 Pct	138 Off	241 Def	379 Tot	3.1 Avg	193 PF	2 FO	213 Ast	259 TO	26 Blk	189 Stl	1232 Pts	10.2 Avg
Novosel's	s Care	er S	tatist	tics (B	BIG E	AST g	ames)												<b>FO</b> 0						
Novosel's Year	s Care	er S GS	Statist Min	tics (B	BIG E.	AST g	ames) Pct	FG		Pct	FT	FTA	Pct	Off	Def	Tot	Avg	PF		Ast	то	Blk	Stl	Pts	Avg
Novosel's Year 2008-09	S Care GP	<b>eer S GS</b> 0	Statist Min 341	tics (B Avg 21.3	BIG E. FG 42	AST g FGA 85	names) Pct .494	<b>FG</b> 0	FGA	Pct .000	<b>FT</b> 34	<b>FTA</b> 48	<b>Pct</b> .708	Off 22	Def 22	<b>Tot</b> 44	<b>Avg</b> 2.8	<b>PF</b> 34		<b>Ast</b> 28	<b>TO</b> 30	<b>Blk</b> 2	<b>Stl</b> 29	<b>Pts</b> 118	<b>Avg</b> 7.4
Novosel's Year 2008-09 2009-10	S Care GP 16	<b>eer S GS</b> 0	Statist  Min  341  233	tics (B Avg 21.3 14.6	BIG E. FG 42 28	AST g FGA 85 61	Pct .494 .459	<b>FG</b> 0 2	<b>FGA</b> 1 5	Pct .000	<b>FT</b> 34	<b>FTA</b> 48 21	Pct .708 .762	Off 22 10	<b>Def</b> 22 18	<b>Tot</b> 44 28	Avg 2.8 1.8	<b>PF</b> 34 16	0	<b>Ast</b> 28 23	<b>TO</b> 30 23	<b>Blk</b> 2	<b>Stl</b> 29 13	Pts 118 74	<b>Avg</b> 7.4 4.6

Novosel's 2011	I-12 Gam	e-by	/-Gan	ne R	esults																			
Opponent	Date	GS	Min	FG	FGA	Pct	3FG	FGA	Pct	FT	FTA	Pct	Off	Def	Tot	Avg	PF	FO	Α	то	Blk	Stl	Pts	Avg
AKRON	11/11/11	*	25	5	14	.357	0	3	.000	3	6	.500	1	2	3	3.0	2	0	1	4	0	2	13	13.0
INDIANA STATE	11/13/11	*	21	3	10	.300	1	3	.333	3	4	.750	0	2	2	2.5	0	0	6	1	0	1	10	11.5
HARTFORD	11/17/11	*	22	6	7	.857	2	2	1.000	6	6	1.000	0	2	2	2.3	1_	0	0	3	2	1_	20	14.3
at Baylor	11/20/11	*	35	8	18	.444	1	5	.200	11	15	.733	4	1	5	3.0	5	1	1	3	0	1	28	17.8
vs USC	11/25/11	*	23	3	10	.300	0	2	.000	11	14	.786	1	2	3	3.0	3	0	1	1	0	3	17	17.6
vs Duke	11/26/11	*	32	6	20	.300	1	3	.333	2	5	.400	1	3	4	3.2	11	0	0	1	0	2	15	17.2
PENN	12/02/11	*	23	5	9	.556	1	3	.333	3	4	.750	0	0	0	2.7	1	0	2	1	0	3	14	16.7
at Creighton	12/04/11	*	23	6	8	.750	0	1	.000	5	5	1.000	1	3	4	2.9	2	0	1	1	0	1	17	16.8
MARQUETTE	12/07/11	*	11	5	9	.556	0	1	.000	1	1	1.000	0	3	3	2.9	3	0	3	2	0	0	11	16.1
at Purdue	12/10/11	*	26	6	10	.600	1	1	1.000	4	5	.800	2	3	5	3.1	0	0	3	3	0	0	17	16.2
KENTUCKY	12/18/11	*	30	7	13	.538	1	2	.500	8	8	1.000	5	2	7	3.5	4	0	1	8	2	1	23	16.8
UCF	12/20/11	*	17	4	7	.571	2	2	1.000	2	2	1.000	0	2	2	3.3	1	0	3	1	1	1	12	16.4
LONGWOOD	12/28/11	*	20	4	7	.571	3	5	.600	0	0	.000	1	2	3	3.3	0	0	2	1	0	2	11	16.0
at Mercer	12/30/11	*	19	6	10	.600	0	0	.000	1	1	1.000	1	4	5	3.4	0	0	1	1	0	1	13	15.8
at Seton Hall	01/04/12	*	17	6	10	.600	1	1	1.000	0	0	.000	2	1	3	3.4	0	0	2	1	0	0	13	15.6
CONNECTICUT	01/07/12	*	41	5	20	.250	0	1	.000	10	11	.909	2	3	5	3.5	1	0	3	5	0	3	20	15.9
TOTAL		16	385	85	182	.467	14	35	.400	70	87	.805	21	35	56	3.5	24	1_	30	37	5	22	254	15.9



# **Brittany Mallory**

5-10 • 5th-Year Sr. • Guard Baltimore, Md. • McDonogh School Nicknames: Britt, Chip, Mom Major: Graduate Studies

As a Fifth-Year Senior (2011-12): Ranks third in BIG EAST in steals (2.8 spg.) and eighth in three-point percentage (.383) • had five steals in opener vs. Akron • tied Purcell Pavilion record by going 4-for-4 from the three-point line (12 points) against Hartford • scored six points while adding four rebounds and three steals in Junkanoo Jam final vs. #7/6 Duke • matched her career high with six steals at Creighton • perfect from the field in BIG EAST opener against Marquette (including 3-for-3 from three-point land) for 11 points • recorded four steals at #12/14 Purdue • handed out three assists while scoring seven points against UCF • also had four steals against Longwood • 11 points, four steals and three assists at Mercer • posted nine points against #2 Connecticut with three rebounds and a pair of steals in a career-high 40 minutes played.

Career Highs
Points
Rebounds
Assists
Field Goals7 (three times) last vs. Oklahoma (3/26/11)
Field Goal Attempts
3-Point Field Goals
3-Point Field Goal Attempts 10 vs. Oklahoma (3/26/11)
Free Throws
Free Throw Attempts
Steals
Blocked Shots 1 (nine times) last vs. Longwood (12/28/11)
Minutes Played
Tidbits
Double-doubles1Double-figure scoring games2820-point games2Double-figure rebound games05-block games75-steal games9

Mallory's	Care	er St	atisti	cs (all	l gan	<u>1es)</u>																		
Year	GP	GS	Min	Avg	FG	FGA	Pct	FG FG	Pct	FT	FTA	Pct	Off	Def	Tot	Avg	PF	FO	Ast	TO	Blk	Stl	Pts	Avg
2007-08	33	0	533	16.2	64	187	.342	34 122	.279	46	57	.807	26	46	72	2.2	52	0	29	36	3	42	208	6.3
2008-09	7	3	154	22.0	21	45	.467	7 20	.350	8	13	.615	5	18	23	3.3	15	0	20	9	1	11	57	8.1
2009-10	35	2	676	19.3	76	206	.369	28 91	.308	49	66	.742	32	74	106	3.0	62	0	79	56	5	61	229	6.5
2010-11	37	35	1021	27.6	83	194	.428	45 112	.402	50	68	.735	19	64	83	2.2	76	1	101	64	1	77	261	7.1
2011-12	16	16	426	26.6	32	79	.405	18 47	.383	14	21	.667	6	35	41	2.6	29	0	34	27	3	45	96	6.0
2011-12																								
TOTAL	128	56	2810	22.0	276	711	.388	132 392	.337	167	225	.742	88	237	325	2.5	234	1	263	192	13	236	851	6.6
TOTAL								132 392	.337	167	225	.742	88	237	325	2.5	234	1	263	192	13	236	851	6.6
								132 392	.337	167	225	.742	88	237	325	2.5	234	1	263	192	13	236	851	6.6
TOTAL					IG EA			132 392 FG FG/		167 FT	225 FTA	.742 Pct	88 Off	237 Def	325 Tot	2.5 Avg	234 PF	fO	263 Ast	192 TO	13 Blk	236 Stl		6.6 Avg
TOTAL  Mallory's	Care	er St	tatisti	cs (BI	IG EA	4ST ga	ames)											<b>FO</b> 0	_					
TOTAL  Mallory's  Year	Caree	er St	tatisti Min	cs (Bl	IG EA	AST ga FGA	mes) Pct	FG FG	. Pct	FT	FTA	Pct	Off	Def	Tot	Avg	PF	<b>FO</b> 0	Ast	то	Blk	Stl	Pts	Avg
Mallory's Year 2007-08	Caree GP	er St	tatisti Min 246	<b>cs</b> (BI <b>Avg</b> 15.4	IG EA FG 30	<u>AST ga</u> <b>FGA</b> 73	emes) Pct .411	<b>FG FG</b> /21 55	.382	<b>FT</b> 24	<b>FTA</b> 30	Pct .800	Off 9	<b>Def</b> 15	<b>Tot</b> 24	<b>Avg</b> 1.5	<b>PF</b> 24	0	<b>Ast</b> 14	<b>TO</b> 20	<b>Blk</b> 2	<b>Stl</b> 16	<b>Pts</b> 105	<b>Avg</b> 6.6
Mallory's Year 2007-08 2009-10	GP 16	er St GS 0 2	<b>Min</b> 246 320	<b>CS</b> (BI <b>Avg</b> 15.4 20.0	IG EA FG 30 25	<u>AST ga</u> <b>FGA</b> 73 90	Pct .411 .278	<b>FG FG</b> 21 55 10 40	.382 .250	<b>FT</b> 24 26	<b>FTA</b> 30 32	Pct .800 .813	<b>Off</b> 9 13	<b>Def</b> 15 29	<b>Tot</b> 24 42	<b>Avg</b> 1.5 2.6	<b>PF</b> 24 29	0	<b>Ast</b> 14 36	<b>TO</b> 20 26	<b>Blk</b> 2	<b>Stl</b> 16 30	Pts 105 86	<b>Avg</b> 6.6 5.4

Mallory's 2011	-12 Game	-by-	Gam	e Re	sults																			
Opponent	Date	GS	Min	FG	FGA	Pct	3FG	FGA	Pct	FT	FTA	Pct	Off	Def	Tot	Avg	PF	FO	Α	TO	Blk	Stl	Pts	Avg
AKRON	11/11/11	*	22	1	4	.250	0	2	.000	0	0	.000	0	2	2	2.0	1	0	2	5	0	5	2	2.0
INDIANA STATE	11/13/11	*	14	2	3	.667	2	2	1.000	2	2	1.000	1	0	1	1.5	1	0	0	1	0	2	8	5.0
HARTFORD	11/17/11	*	26	4	4	1.000	4	4	1.000	0	0	.000	0	3	3	2.0	1_	0	1_	_1_	0	2	12	7.3
at Baylor	11/20/11	*	32	1	6	.167	0	5	.000	0	0	.000	1	3	4	2.5	4	0	4	1	0	2	2	6.0
vs USC	11/25/11	*	33	1_	2	.500	1	2	.500	4	4	1.000	0	3	3	2.6	1	0	1_	0	0	2	7	6.2
vs Duke	11/26/11	*	37	2	7	.286	1	4	.250	1	2	.500	1	3	4	2.8	3	0	1	2	0	3	6	6.2
PENN	12/02/11	*	22	1	3	.333	0	2	.000	0	3	.000	0	4	4	3.0	1	0	0	1	0	2	2	5.6
at Creighton	12/04/11	*	30	1_	4	.250	1	1	1.000	0	0	.000	_1_	1	2	2.9	2	0	4	4	0	6	3	5.3
MARQUETTE	12/07/11	*	23	4	4	1.000	3	3	1.000	0	0	.000	0	2	2	2.8	1	0	3	2	1	2	11	5.9
at Purdue	12/10/11	*	32	1_	6	.167	0	4	.000	0	0	.000	0	2	2	2.7	2	0	2	_1_	0	4	2	5.5
KENTUCKY	12/18/11	*	37	2	10	.200	1	3	.333	1	2	.500	0	4	4	2.8	3	0	2	2	0	2	6	5.5
UCF	12/20/11	*	18	3	5	.600	1	2	.500	0	2	.000	1	0	1	2.7	0	0	3	0	0	1	7	5.7
LONGWOOD	12/28/11	*	17	1	6	.167	1	4	.250	0	0	.000	0	0	0	2.5	1	0	4	2	1	4	3	5.5
at Mercer	12/30/11	*	18	3	5	.600	1	3	.333	4	4	1.000	0	1	1	2.4	2	0	3	1	0	4	11	5.9
at Seton Hall	01/04/12	*	25	2	5	.400	1	4	.250	0	0	.000	0	5	5	2.5	2	0	3	1	0	2	5	5.8
CONNECTICUT	01/07/12	*	40	3	5	.600	1	2	.500	2	2	1.000	1	2	3	2.6	4	0	1	3	1	2	9	6.0
TOTAL		16	426	32	79	.405	18	47	.383	14	21	.667	6	35	41	2.6	29	0	34	27	3	45	96	6.0



2011-12

TOTAL

**23** 

#### Kayla McBride

#### 5-11 • Sophomore • Guard Erie, Pa. • Villa Maria Academy Nickname: K-Mac Major: Undeclared

As a Sophomore (2011-12): Ranks third on team (10th in BIG EAST) with .542 field goal percentage and third on team (30th in BIG EAST) in scoring (11.9 ppg.) • piled up 15 points, four steals and seven boards against Akron • had near-perfect shooting day (6-7 FG, 2-2 3FG, 2-2 FT) en route to 16 points against Indiana State • came back from first-half foul trouble to chip in 13 points and two steals in Preseason WNIT final at #1 Baylor • scored 12 points in Junkanoo Jam title game against #7/6 Duke, including key offensive rebound and free throw in final minute as Irish completed school record-tying 18-point comeback win • pulled down a career-high nine rebounds (five offensive) in win over Penn • one point short (19) of matching her career-high mark vs. Marquette (8-9 FG, 1-1 3FG, 2-2 FT) • dropped 17 points in a home win over #8/7 Kentucky • went 5-for-6 from the field for 11 points with three assists and three steals to help the Irish defeat UCF • checked out with 11 points and three steals at Mercer • hit 6-of-7 shots from the field and totaled 14 points at Seton Hall • registered first career double-double with 10 points and career-high 12 rebounds in a home win over #2 Connecticut — also made game-tying layup with 20.2 seconds left in regulation and clinching basket with 1:10 left in overtime.

Career Highs Points20
vs. Loyola Marymount (12/30/10)
Rebounds
Assists
Field Goals9 vs. Loyola Marymount (12/30/10)
Field Goal Attempts14 vs. Loyola Marymount (12/30/10)
3-Point Field Goals2 (twice) last vs. Indiana State (11/13/11)
3-Point Field Goal Attempts 4 vs. USC (11/25/11)
Free Throws5 (twice) last at Mercer (12/30/11)
Free Throw Attempts7 at Mercer (12/30/11)
Steals
Blocked Shots
Minutes Played35 vs. Connecticut (1/7/12)
Tidbits
Double-doubles         0           Double-figure scoring games         18           20-point games         1           Double-figure assist games         0           5-assist games         0           5-steal games         0

14.3

McBride'	s Care	eer S	tatis	ti <b>cs</b> (a	all ga	mes)																			
Year	GP	GS	Min	Avg	FG	FGA	Pct	FG	FGA	Pct	FT	FTA	Pct	Off	Def	Tot	Avg	PF	FO	Ast	то	Blk	Stl	Pts	Avg
2010-11	19	4	452	23.8	68	122	.557	4	17	.235	25	29	.862	20	43	63	3.3	22	0	29	33	3	18	165	8.7
2011-12	16	14	410	25.6	78	144	.542	6	23	.261	29	36	.806	25	49	74	4.6	34	0	32	34	2	25	191	11.9
TOTAL	35	18	862	24.6	146	266	.549	10	40	.250	54	65	.831	45	92	137	3.9	56	0	61	67	5	43	356	10.2
McBride'	s Care	eer S	tatis	tics (E	3IG E	EAST (	games)	)																	
Year	GP	GS	Min	Avg	FG	FGA	Pct	FG	FGA	Pct	FT	FTA	Pct	Off	Def	Tot	Avg	PF	FO	Ast	то	Blk	Stl	Pts	Avg
2010 11	5	0	104	20.0	11	20	550	-1	-1	1 000	5	6	633	5	10	17	2 /	11	0	6	10	0	2	20	5.6

.833

.833

15 18

35

6.0

18

.643

.604

.500


.600 10

81 27.0

185 23.1

18

McBride's 201	1-12 Gam	e-by	/-Gar	ne R	esults	1																		
Opponent	Date	GS	Min	FG	FGA	Pct	3FG	FGA	Pct	FT	FTA	Pct	Off	Def	Tot	Avg	PF	FO	Α	то	Blk	Stl	Pts	Avg
AKRON	11/11/11	*	23	6	11	.545	1	1	1.000	2	3	.667	4	3	7	7.0	2	0	1_	2	0	4	15	15.0
INDIANA STATE	11/13/11	*	20	6	7	.857	2	2	1.000	2	2	1.000	1	0	1	4.0	2	0	2	2	0	2	16	15.5
HARTFORD	11/17/11	*	24	6	9	.667	0	1	.000	2	3	.667	2	5	7	5.0	0	0	3	2	0	0	14	15.0
at Baylor	11/20/11	*	27	6	13	.462	1	3	.333	0	0	.000	3	1	4	4.8	3	0	0	1	0	2	13	14.5
vs USC	11/25/11	*	32	2	10	.200	0	4	.000	2	2	1.000	0	5	5	4.8	3	0	2	0	0	0	6	12.8
vs Duke	11/26/11	*	33	4	9	.444	0	2	.000	4	5	.800	0	1	1	4.2	2	0	1	1	1	1	12	12.7
PENN	12/02/11	*	24	5	11	.455	0	0	.000	0	0	.000	5	4	9	4.9	4	0	3	3	0	2	10	12.3
at Creighton	12/04/11	*	27	3	11	.273	0	2	.000	3	3	1.000	0	2	2	4.5	1	0	2	1	0	0	9	11.9
MARQUETTE	12/07/11	*	20	8	9	.889	1	1	1.000	2	2	1.000	1	3	4	4.4	3	0	1	1	0	1	19	12.7
at Purdue	12/10/11	*	28	3	6	.500	0	1	.000	0	0	.000	1	3	4	4.4	4	0	3	3	0	1	6	12.0
KENTUCKY	12/18/11	*	35	7	10	.700	0	1	.000	3	4	.750	1	2	3	4.3	3	0	3	7	0	0	17	12.5
UCF	12/20/11	*	18	5	6	.833	0	0	.000	1	1	1.000	3	3	6	4.4	0	0	3	3	0	3	11	12.3
LONGWOOD	12/28/11	*	21	4	8	.500	0	1	.000	0	0	.000	2	4	6	4.5	0	0	1	0	0	2	8	12.0
at Mercer	12/30/11		17	3	5	.600	0	1	.000	5	7	.714	0	1	1	4.3	3	0	0	_1_	0	3	11	11.9
at Seton Hall	01/04/12	*	26	6	7	.857	1	1	1.000	1	1	1.000	0	2	2	4.1	2	0	3	4	0	1	14	12.1
CONNECTICUT	01/07/12		35	4	12	.333	0	2	.000	2	3	.667	2	10	12	4.6	2	0	4	3	1	3	10	11.9
TOTAL		14	410	78	144	.542	6	23	.261	29	36	.806	25	49	74	4.6	34	0	32	34	2	25	191	11.9



TOTAL

0 37 12.3 1 6

.167 0 0

.000 9

34

#### Markisha Wright

# MARR•KEE•SHUH WRIGHT 6-2 • Freshman • Forward Des Moines, Iowa • Des Moines East Nickname: Kish Maior: First Year of Studies

**2011-12 Honors:** BIG EAST Freshman of the Week (Jan. 2)

As a Freshman (2011-12): Debuted with 12 points (5-10 FG) and seven rebounds against Akron • first career double-double came against Indiana State with 14 points (6-9 FG) and game-high 11 rebounds while adding two blocks • snared game-high eight rebounds in Junkanoo Jam win over USC • sank 5-6 FT against Penn • blocked two shots during a home rout of Marquette • scored eight points and pulled down four rebounds vs. Longwood • scored a career-high (and game-best) 24 points on 10-of-12 shooting and collected four rebounds in 20 minutes of action at Mercer • named BIG EAST Freshman of the Week (Jan. 2) after averaging 16.0 points and 4.0 rebounds with a .542 FG% in two games that week • went 5-for-6 at the FT line during a road win over Seton Hall.

Career Highs
Points
Rebounds11 vs. Indiana State (11/13/11)
Assists2 (twice) last vs. Indiana State (11/13/11)
Field Goals
Field Goal Attempts
3-Point Field GoalsNone
3-Point Field Goal AttemptsNone
Free Throws5 (twice) last at Seton Hall (1/4/12)
Free Throw Attempts7 vs. Indiana State (11/13/11)
Steals
Blocked Shots2 (twice) vs. Marquette (12/7/11)
Minutes Played29 vs. Indiana State (11/13/11)
Tidbits
Double-doubles

Wright's	Caree	r Sta	tistic	s (all	gam	es)																			
Year	GP	GS	Min	Avg	FG	FGA	Pct	FG	FGA	Pct	FT	FTA	Pct	Off	Def	Tot	Avg	PF	FO	Ast	то	Blk	Stl	Pts	Avg
2011-12	16	0	231	14.4	29	67	.433	0	0	.000	33	49	.673	22	31	53	3.3	21	0	9	14	7	4	91	5.7
TOTAL	16	0	231	14.4	29	67	.433	0	0	.000	33	49	.673	22	31	53	3.3	21	0	9	14	7	4	91	5.7
Wright's	Caree	r Sta	tistic	s (BI	G EA	ST ga	mes)																		
Year	GP	GS	Min	Avg	FG	FGA	Pct	FG	FGA	Pct	FT	FTA	Pct	Off	Def	Tot	Avg	PF	FO	Ast	то	Blk	Stl	Pts	Avg
2011-12	3	0	37	12.3	1	6	.167	0	0	.000	9	10	.900	2	6	8	2.7	1	0	3	4	2	1	11	3.7

10

.900

2.7

Wright's 2011-	12 Game	-by-	Game	Res	sults																			
Opponent	Date	GS	Min	FG	FGA	Pct	3FG	FGA	Pct	FT	FTA	Pct	Off	Def	Tot	Avg	PF	FO	Α	то	Blk	Stl	Pts	Avg
AKRON	11/11/11		19	5	10	.500	0	0	.000	2	2	1.000	5	2	7	7.0	2	0	2	0	0	1	12	12.0
INDIANA STATE	11/13/11		29	6	9	.667	0	0	.000	2	7	.286	4	7	11	9.0	1	0	2	2	2	0	14	13.0
HARTFORD	11/17/11		22	1	6	.167	0	0	.000	4	6	.667	1	1	2	6.7	1	0	0	0	1	0	6	10.7
at Baylor	11/20/11		13	1	11	1.000	0	0	.000	2	2	1.000	0	0	0	5.0	2	0	1	0	1	1	4	9.0
vs USC	11/25/11		15	0	0	.000	0	0	.000	1	4	.250	3	5	8	5.6	2	0	0	3	0	0	_1_	7.4
vs Duke	11/26/11		12	0	2	.000	0	0	.000	0	1	.000	1	11	2	5.0	2	0	0	1	0	0	0	6.2
PENN	12/02/11		15	1	3	.333	0	0	.000	5	6	.833	1	1	2	4.6	2	0	0	0	0	0	7_	6.3
at Creighton	12/04/11		16	1_	2	.500	0	0	.000	2	2	1.000	0	4	4	4.5	4	0	0	2	0	0	4	6.0
MARQUETTE	12/07/11		17	1	3	.333	0	0	.000	4	4	1.000	1	2	3	4.3	0	0	2	0	2	1	6	6.0
at Purdue	12/10/11		4	0	1	.000	0	0	.000	0	0	.000	0	0	0	3.9	0	0	0	1	0	0	0	5.4
KENTUCKY	12/18/11		0	0	0	.000	0	0	.000	0	0	.000	0	0	0	3.5	0	0	0	0	0	0	0	4.9
UCF	12/20/11		15	0	3	.000	0	0	.000	0	0	.000	1	0	1	3.3	2	0	0	1	1	0	0	4.5
LONGWOOD	12/28/11		14	3	12	.250	0	0	.000	2	4	.500	4	0	4	3.4	0	0	0	0	0	0	8	4.8
at Mercer	12/30/11		20	10	12	.833	0	0	.000	4	5	.800	0	4	4	3.4	2	0	1	0	0	1	24	6.1
at Seton Hall	01/04/12		11	0	3	.000	0	0	.000	5	6	.833	1	1	2	3.3	1	0	1	3	0	0	5	6.1
CONNECTICUT	01/07/12		9	0	0	.000	0	0	.000	0	0	.000	0	3	3	3.3	0	0	0	1	0	0	0	5.7
TOTAL		0	231	29	67	.433	0	0	.000	33	49	.673	22	31	53	3.3	21	0	9	14	7	4	91	5.7



#### Ariel Braker

## ARIEL BREAK•ERR 6-1 • Sophomore • Forward Grosse Pointe Woods, Mich. Grosse Pointe North Nickname: Earl

**Major: Undeclared** 

As a Sophomore (2011-12): Finished with three points, five rebounds and two blocks against Indiana State • scored four points with four rebounds vs. Hartford • tossed in season-high six points in BIG EAST opener vs. Marquette • tied career high with four steals and four free throws made while grabbing seven rebounds in win over UCF • matched a career-high with three blocks and set a personal-best with nine rebounds vs. Longwood • had four points and eight rebounds at Mercer.

Career Highs
Points
Rebounds
Assists2 (four times) last at Mercer (12/30/11)
Field Goals4 (twice) last at Valparaiso (12/20/10)
Field Goal Attempts
Three-Point Field GoalsNone
Three-Point Field Goal AttemptsNone
Free Throws4 (twice) last at Mercer (12/30/11)
Free Throw Attempts 8 vs. Southeast Missouri (1/2/11)
Steals
Blocked Shots3 (twice) last vs. Longwood (12/28/11)
Minutes Played17 (twice) last vs. Indiana State (11/13/11)
Tidbits
Double-doubles
o otoai garrico 0

Braker's	Caree	r Sta	tistic	es (all	gam	es)																			
Year	GP	GS	Min		FG		Pct	FG	FGA	Pct	FT	FTA	Pct	Off	Def	Tot	Avg	PF	FO	Ast	то	Blk	Stl	Pts	Avg
2010-11	26	0	149	5.7	12	34	.353	0	0	.000	17	36	.472	25	31	56	2.2	17	0	7	9	14	13	41	1.6
2011-12	14	0	136	9.7	7	19	.368	0	0	.000	26	35	.743	20	26	46	3.3	11	0	6	14	7	8	40	2.9
TOTAL	40	0	285	7.1	19	53	.358	0	0	.000	43	71	.606	45	57	102	2.6	28	0	13	23	21	21	81	2.0
Braker's	Caree	r Sta	tistic	s (Bl	G EA	IST ga	mes)																		
Year	GP	GS	Min	Avg	FG	FGA	Pct	FG	FGA	Pct	FT	FTA	Pct	Off	Def	Tot	Avg	PF	FO	Ast	TO	Blk	Stl	Pts	Avg
2010-11	14	0	63	4.5	0	7	.000	0	0	.000	5	13	.385	8	12	20	1.4	12	0	2	4	3	5	5	0.4
2011-12	2	0	21	10.5	3	3	1.000	0	0	.000	4	7	.571	1	4	5	2.5	6	0	1	3	1	0	10	5.0
TOTAL	16	0	84	5.3	3	10	.300	0	0	.000	9	20	.450	9	16	25	1.6	18	0	3	7	4	5	15	0.9

Braker's 2011-	12 Game	-by-	Game	Re	sults																			
Opponent	Date	GS	Min	FG	FGA	Pct	3FG	FGA	Pct	FT	FTA	Pct	Off	Def	Tot	Avg	PF	FO	Α	то	Blk	Stl	Pts	Avg
AKRON	11/11/11		6	1	3	.333	0	0	.000	0	0	.000	1	1	2	2.0	1	0	0	1	0	2	2	2.0
INDIANA STATE	11/13/11		17	0	0	.000	0	0	.000	3	4	.750	2	3	5	3.5	0	0	0	1	2	0	3	2.5
HARTFORD	11/17/11		10	1_	2	.500	0	0	.000	2	4	.500	1	3	4	3.7	1_	0	2	0	0	0	4	3.0
vs USC	11/25/11		5	0	1	.000	0	0	.000	2	2	1.000	1	1	2	3.3	1	0	0	0	0	0	2	2.8
vs Duke	11/26/11		1	0	0	.000	0	0	.000	0	0	.000	0	0	0	2.6	0	0	0	0	0	0	0	2.2
PENN	12/02/11		10	0	3	.000	0	0	.000	3	4	.750	2	0	2	2.5	0	0	0	0	1	1	3	2.3
at Creighton	12/04/11		8	1	2	.500	0	0	.000	2	2	1.000	1	1	2	2.4	0	0	0	2	0	0	4	2.6
MARQUETTE	12/07/11		12	2	2	1.000	0	0	.000	2	4	.500	1	2	3	2.5	4	0	1_	2	_1_	0	6	3.0
at Purdue	12/10/11		4	0	0	.000	0	0	.000	0	0	.000	0	0	0	2.2	0	0	0	0	0	0	0	2.7
KENTUCKY	12/18/11		0	0	0	.000	0	0	.000	0	0	.000	0	0	0	2.0	0	0	0	0	0	0	0	2.4
UCF	12/20/11		20	0	1	.000	0	0	.000	4	6	.667	4	3	7	2.5	1	0	1	4	0	4	4	2.5
LONGWOOD	12/28/11		16	1	3	.333	0	0	.000	2	2	1.000	4	5	9	3.0	0	0	0	1	3	0	4	2.7
at Mercer	12/30/11		18	0	1	.000	0	0	.000	4	4	1.000	3	5	8	3.4	1	0	2	2	0	1	4	2.8
at Seton Hall	01/04/12		9	1	1	1.000	0	0	.000	2	3	.667	0	2	2	3.3	2	0	0	1	0	0	4	2.9
TOTAL		0	136	7	19	.368	0	0	.000	26	35	.743	20	26	46	3.3	11	0	6	14	7	8	40	2.9



#### Head Coach Muffet McGraw

25th season at Notre Dame 571-212 (.729) 30th season overall 659-253 (.723) Saint Joseph's (Pa.) '77

"If we searched for an entire year, I don't think we would find anyone better suited for our program."

With those words, former Notre Dame athletics director **Gene Corrigan** announced the hiring of **Muffet McGraw** as the third head coach of the Fighting Irish women's basketball program on May 18, 1987. Corrigan may not have realized it at the time, but he also ushered in an era of unparalleled success in women's basketball at Notre Dame, brought to life on the shoulders of a 5-foot-6 dynamo who accepts nothing less than the very best from herself, her players and her program.

Ask anyone familiar with women's basketball about McGraw and her Notre Dame program and inevitably, you'll hear the same two words — consistency and excellence. And it's no wonder, when you consider what McGraw and the Fighting Irish have achieved in the past quarter-century:

- The 2001 NCAA Championship, defeating Purdue in the title game, 68-66.
   McGraw is one of only eight active Division I coaches to guide her team to a national title.
- Two trips in the NCAA Division I national championship game, adding a berth in the 2011 final against Texas A&M. McGraw is one of just seven active Division I coaches (and 11 all-time) with multiple appearances in the NCAA national championship game — and one of only four active Division I coaches with multiple title-game berths AND a national championship to her credit.
- Three trips to the NCAA Women's Final Four (1997, 2001 and 2011). McGraw
  is one of just nine active Division I coaches to lead her team to three Women's
  Final Four appearances.
- Nine NCAA Sweet 16 trips, all in the past 15 seasons (1997-2011). The Fighting Irish are one of only eight programs in the nation that can make that claim.
- Ranks 10th among active NCAA Division I coaches with 659 career wins (reaching the 600-win milestone on Jan. 19, 2010, at Louisville in her 839th game, at the time tying for 10th-fastest to 600 wins in Division I history) and 18th among active Division I coaches with a .723 all-time winning percentage.
- 21 seasons with 20-or-more victories, including 17 in the past 18 years (1993-2011). Notre Dame also has posted eight 25-win seasons and three 30-win campaigns in the past 15 years (1997-2011).
- 18 NCAA tournament appearances, including a current string of 16 consecutive NCAA tournament berths (the sixth-longest active run of consecutive appearances and 10th-longest streak at any time in NCAA tournament history).
   During this current streak (1996-2011), Notre Dame has won at least one NCAA postseason game 14 times.
- 78 wins over ranked opponents, including 67 in the past 14 seasons alone (1998-2012). In addition, 26 of those wins have come against top-10 opponents, including six against top-five teams and three against No. 1-ranked squads.
- 226 appearances in the Associated Press Top 25 poll (including an active school-record streak of 87 consecutive weeks in the AP poll). McGraw is 11th among active Division I coaches and 21st all-time in terms of AP poll appearances (through the Jan. 9, 2012 poll). Notre Dame also has spent 113 weeks ranked among the top 10 teams in the nation, all in the past 14 seasons (1997-2012)
- 13 top-four finishes in the BIG EAST Conference during Notre Dame's first 16 years in that league (1995-96 through 2010-11). The Fighting Irish also won a share of the 2001 BIG EAST regular-season title.
- 15 consecutive top-20 recruiting classes, dating back to the incoming class of 1997 (and including the incoming class of 2011, ranked as high as No. 9 in the nation). Notre Dame is one of just three programs in the nation that owns an active streak of that length.
- Third on the all-time wins list (regardless of sport) in the 125-year history of Fighting Irish athletics, trailing only former men's/women's fencing coach Michael DeCicco (774-80 combined record from 1962-95) and the late men's tennis/wrestling coach Tom Fallon (579-268-4 combined from 1957-87).
- Far and away the winningest basketball coach (men's or women's) in school history, with noted men's skipper Digger Phelps second on that list (393 wins).
- A perfect 100-percent graduation rate for all players entering the program since 1987 who have completed their athletic and academic eligibility at Notre Dame (a spotless 64-for-64 success rate, including two 2011-12 fifth-year players who earned their diplomas in May 2011). The Fighting Irish have posted a perfect 100-percent NCAA Graduation Success Rate (GSR) score in each of the past five years, and they are one of only four programs in the country to record a perfect GSR and play for the national title in the same season.

Add it all up and you have the framework for a Hall of Fame career. And, on June 11, 2011, that's exactly what McGraw became, as she officially was the first Notre Dame representative to be inducted into the Women's Basketball Hall of Fame, an accomplishment now immortalized with a banner hanging in Purcell Pavilion.

Still, with all of those accomplishments in hand, McGraw has shown no signs of slowing down any time soon. In July 2008, the veteran head coach signed a contract extension that will keep her patrolling the Irish sidelines through the 2014-15 campaign.

"For nearly 25 years, Muffet has led our program with integrity and passion, and, of course, to much success," said **Rev. John I. Jenkins, C.S.C.**, Notre Dame's president. "As we look forward to many more years together, I am confident that the excellence she has achieved on and off the court will continue."

Under McGraw's guidance, the past 17 seasons (1995-96 to 2011-12) have been the most successful in Notre Dame's history. Since joining the BIG EAST prior to that '95-96 season, the Fighting Irish have compiled an impressive 412-132 (.757) record, including a sparkling 205-63 (.765) regular-season mark in conference play, the second-best winning percentage in BIG EAST history. Notre Dame also has averaged nearly 25 victories per year during that span, with three 30-win seasons and eight 25-win campaigns to its credit. The Fighting Irish have won at least one NCAA Tournament game 14 times in the past 16 years, advancing to the Sweet 16 nine times (1997, 1998, 2000, 2001, 2003, 2004, 2008, 2010, 2011), the Final Four three times (1997, 2001 and 2011), the NCAA national championship twice (2001 and 2011) and winning the 2001 NCAA title.

Success for McGraw also has meant coaching great players. During her illustrious career, the Notre Dame skipper has coached 13 All-Americans, including 2001 consensus National Player of the Year **Ruth Riley**, and three Fighting Irish players who have returned in 2011-12 — guards **Skylar Diggins** and **Natalie Novosel**, and forward **Devereaux Peters**. McGraw also has worked with seven players who have been selected for USA Basketball National Teams, with those players going on to win a total of 12 medals (highlighted by Riley's gold with the '04 U.S. Olympic Team). In addition, McGraw has coached 24 players who have earned all-conference recognition a total of 51 times, including 18 first-team picks who have been chosen a total of 30 times, and has helped shape several other national award winners, namely two Frances Pomeroy Naismith award recipients (**Niele Ivey** in 2001, **Megan Duffy** in 2006) and 2002 United States Basketball Writers Association (USBWA) National Freshman of the Year **Jacqueline Batteast**.

Another sign of McGraw's success has been her ability to prepare her players for the next level. No less than 22 Notre Dame cagers have gone on to play professionally (domestically or overseas), including nine who either have been drafted or signed as free agents with WNBA teams. The past 11 seasons have seen the greatest influx of Fighting Irish talent into the WNBA, with seven Notre Dame players having been selected in the league's annual draft since 2001. Four of those players — Riley, Ivey, **Kelley Siemon** and **Ericka Haney** — were starters on the '01 NCAA championship team, and five of the recent Fighting Irish WNBA draftees (Riley, Ivey, Batteast, Duffy and **Charel Allen**) earned All-America status during their careers at Notre Dame.

Dedicated to helping grow and further the sport in any way possible, McGraw has groomed 13 of her former players and/or assistant coaches who currently are serving on basketball staffs at either the high school or college level. Of those 13 proteges, five presently are Division I head coaches — 1988 Notre Dame graduate Sandy Botham (Wisconsin-Milwaukee), 1997 Notre Dame graduate and the school's all-time leading scorer Beth (Morgan) Cunningham (Virginia Commonwealth), Bill Fennelly (Iowa State), Kevin McGuff (Washington) and 1991 Notre Dame graduate Coquese Washington (Penn State). McGuff and Washington (along with current Fighting Irish associate coach Carol Owens) comprised McGraw's assistant coaching staff on Notre Dame's 2001 NCAA national championship squad, while McGuff and Owens also were on staff for the Fighting Irish during their run to the 1997 NCAA Women's Final Four.

A native of West Chester, Pa., McGraw earned her bachelor's degree in sociology from Saint Joseph's University (Pa.) in 1977. Following graduation, she coached for two seasons at Archbishop Carroll High School (50-3 record) in the Philadelphia suburb of Radnor, and two more at her alma mater as an assistant coach under **Jim Foster** (now the head coach at Ohio State). In 1982, McGraw was named head coach at Lehigh University, her teams finishing 88-41 (.683) during her five-year tenure.

McGraw and her husband, **Matt**, celebrated their 34th wedding anniversary in 2011 and make their home in Granger, Ind. They are the proud parents of 21-year-old son **Murphy**, who now is in his senior year at Indiana University.