

## 2009-10 NOTRE DAME MEN'S BASKETBALL

#### 2009-10 Schedule

| Date    | Opponent                        | Time      |
|---------|---------------------------------|-----------|
| 11/1    | LEWIS COLLEGE#                  | W, 70-54  |
| 11/6    | QUINCY#                         | W, 75-54  |
| 11/14   | NORTH FLORIDA                   | W, 86-65  |
| 11/16   | SAINT FRANCIS (PA)              | W, 95-72  |
| 11/19   | LONG BEACH STATE                | W, 82-62  |
| 11/22   | LIBERTY!                        | W, 91-72  |
| 11/24   | (23/-) KENNESAW STATE!          | W, 80-62  |
| 11/27   | (23/-) Northwestern!            | L, 58-72  |
| 11/28   | (23/-) Saint Louis!             | W, 64-52  |
| 12/1    | IDAHO STATE                     | W, 80-70  |
| 12/6    | UCF                             | W, 90-72  |
| 12/9    | IUPUI                           | W, 93-70  |
| 12/12   | LOYOLA MARYMOUNT                | L, 85-87  |
| 12/19   | UCLA (CBS)                      | W, 84-73  |
| 12/22   | BUCKNELL                        | W, 101-69 |
| 12/30   | PROVIDENCE* (BEN)               | W, 93-78  |
| 1/2     | at Connecticut* (10/10) (ESPNU) | L, 70-82  |
| 1/5     | at USF* (ESPNU)                 | W, 74-73  |
| 1/9     | WEST VIRGINIA* (8/8) (ESPNU)    | W, 70-68  |
| 1/16    | at Cincinnati* (ESPNU)          | L, 58-60  |
| 1/18    | SYRACUSE* (5/5) (ESPN)          | L, 71-84  |
| 1/23    | DEPAUL* (BEN)                   | W, 87-77  |
| 1/27    | at Villanova* (3/3) (ESPN)      | L, 72-90  |
| 1/30    | at Rutgers* (ESPN2)             | L, 73-74  |
| 2/4     | CINCINNATI* (ESPN)              | W, 83-65  |
| 2/7     | USF* (BEN)                      | W, 65-62  |
| 2/11    | at Seton Hall* (ESPNU)          | L, 87-90  |
| 2/14    | ST. JOHN'S* (BEN)               | L, 68-69  |
| 2/17    | at Louisville* (ESPN2)          | 7:00 p.m. |
| 2/24    | PITTSBURGH* (ESPN2)             | 7:00 p.m. |
| 2/27    | at Georgetown* (CBS)            | Noon      |
| 3/3     | CONNECTICUT* (ESPN)             | 7:00 p.m. |
| 3/6     | at Marquette* (BEN)             | 2:00 p.m. |
| 3/9-13  | BIG EAST Championship           | -         |
| 3/18-21 | NCAA First & Second Rounds      |           |
| 3/25-28 | NCAA Regionals                  |           |
| 4/3     | NCAA Final Four - Semifinals    |           |
| 4/5     | NCAA FInal Four - Final         |           |

- # Exhibition Game
- ! Chicago Invitational Challenge
- \* BIG EAST Conference Game

Home games in **BOLD CAPS** 

All times are EST

( ) - indicates Associated Press and ESPN/USA Today rankings at time of game

#### **Game 27**





Notre Dame (17-9, 6-7) vs. Louisville (16-9, 7-5) Wednesday, Feb. 17, 2010 • 7:00 p.m. Freedom Hall (18,865) Louisville, Ky.

VS.

TV: ESPN2

John Saunders (play-by-play analyst) Fran Fraschilla (color analyst)

Radio: Jack Nolan (play-by-play analyst)

Jordan Cornette (color analyst)

Notre Dame Sports Properties originates the Notre Dame Radio Network which includes: WSBT AM 960 (South Bend, Ind.); WLS AM 890 (Chicago, Ill.); WXNT-AM 1430 in Indianapolis, Ind.; WEFM FM 95.9 (Michigan City, Ind.); WLYV AM 1450 (Ft. Wayne, Ind.); ESPN AM 1480 – WRSW (Warsaw, Ind.); WLUV AM 1520 (Rockford, Ill.); WVIL FM 101.3 (Jacksonville, Ill.); KWOC AM 930 (Poplar Bluff, Mo.); WJLS AM 560 (Beckley, W. Va.); WKKX AM 1600 (Wheeling, W. Va.); SIRIUS Satellite (159) and XM Radio (117); and www.und.com.

**Real-Time Stats:** Live in-game statistics are available for all home games via the Notre Dame athletic website (www.und.com).

#### Notre Dame vs. Louisville

- Notre Dame (17-9, 6-7) looks to end a two-game slide on Wednesday night (Feb. 17) as the Irish travel to Louisville, Ky., to face Louisville (16-9, 7-5) in the only meeting of the season between the two teams.
- Coach Mike Brey's Irish are coming off of a 69-68 setback at home on Sunday night to St. John's. Notre Dame was without the services of senior All-American **Luke Harangody**. Harangody suffered a deep bone bruise on his right knee in a 90-87 loss at Seton Hall on Feb. 11. He suffered the injury with 8:42 remaining in the game and returned with 6:18 to play, but was unable to play for the final 4:40 of the contest. His status heading into the Louisville game is expected to be day-to-day.
- Wednesday night's matchup will be the 25th between the two teams with the Cardinals holding a 15-9 advantage. The Irish are just 2-10 in the last 12 meetings. Notre Dame and Louisville squared off last season twice and split the series. After an 87-73 setback in Louisville on Jan. 12, 2009, the Irish avenged the loss with a 90-57 victory at home on Feb. 12, 2009.
- In BIG EAST regular-season play, Louisville leads 3-2. In addition to last year's win at Purcell Pavilion, Notre Dame was victorious 78-62 on Jan. 3, 2007.

|                    | PROBABLE STARTING LINEUP |     |      |     |     |      |           |   |  |
|--------------------|--------------------------|-----|------|-----|-----|------|-----------|---|--|
| 2009-10 Statistics |                          |     |      |     |     |      |           |   |  |
| No.                | Player                   | Pos | Ht.  | Wt. | Yr. | PPG. | RPG       | Notes   |  |
| 1                  | Tyrone Nash              | F   | 6-8  | 220 | Jr. | 8.0  | 5.3       | Netted a career-high 16 points versus St. John's on Feb. 14       |  |
| 21                 | Tim Abromaitis           | F   | 6-8  | 235 | Jr. | 16.9 | 4.8       | Has scored 20+ points in seven games this season                  |  |
| 3                  | Tory Jackson             | G   | 5-11 | 195 | Sr. | 8.7  | 2.8       | Scored a career-high 25 points against Seton Hall on Feb. 11      |  |
| 20                 | Jonathan Peoples         | G   | 6-3  | 207 | Sr. | 4.2  | 2.1       | Has started nine games this season                                |  |
| 23                 | Ben Hansbrough           | G   | 6-3  | 206 | Sr. | 11.8 | 3.7       | Has scored in double-figures 18 times on the season               |  |
|                    |                          |     |      |     |     |      |           |   |  |
|                    |                          |     |      |     |     |      | FF THE B  |   |  |
|                    |                          |     |      |     |     | 20   | 009-10 St | atistics  |  |
| No.                | Player                   | Pos | Ht.  | Wt. | Yr. | PPG. | RPG       | Notes   |  |
| 5                  | Tom Kopko                | G   | 6-2  | 183 | Jr. | 1.0  | 0.0       | Matched a season-high total with three points vs. Bucknell        |  |
| 14                 | Scott Martin             | G   | 6-8  | 219 | Jr. |      |           | Will miss entire season with a torn ACL                           |  |
| 25                 | Tom Knight               | F   | 6-9  | 251 | Fr. |      |           | Has not played this season  |  |
| 32                 | Joey Brooks              | G   | 6-5  | 215 | Fr. | 2.4  | 0.5       | Scored a season-high 12 points versus Bucknell (Dec. 22)          |  |
| 33                 | Mike Broghammer          | F   | 6-9  | 245 | Fr. | 2.0  | 1.2       | Matched a career-high total with five points versus Bucknell      |  |
| 34                 | Carleton Scott           | F   | 6-7  | 217 | Jr. | 3.2  | 3.5       | Averaging career-high figures in points and rebounds              |  |
| 41                 | Tim Andree               | F   | 6-8  | 210 | Sr. | 0.6  | 0.4       | Fourth-year walk-on; father Tim played basketball at ND (1979-83) |  |
| 44                 | Luke Harangody           | F   | 6-8  | 246 | Sr. | 24.1 | 10.0      | Missed St. John's game after suffering a deep right knee bruise   |  |
| 45                 | Jack Cooley              | F   | 6-9  | 244 | Fr. | 0.7  | 1.4       | Notched career-highs in points (5) and rebounds (8) vs. Bucknell  |  |

- Notre Dame has lost nine straight at Freedom Hall with the last victory coming on Dec. 27, 1980 in a 67-61 win over Kentucky.
- Notre Dame is 11-33 all-time playing at Freedom Hall and is 1-8 versus Louisville in the building. The Irish have dropped six straight to the Cardinals at Freedom Hall. The last time Notre Dame recorded a win at Freedom Hall was on Dec. 20, 1958 (61-53).
- A win tonight would allow the senior class of **Tim Andree**, **Luke Harangody**, **Tory Jackson** and **Jonathan Peoples** to match the most wins by an Irish class in BIG EAST regular-season play, which has been done on two occasions. This year's senior class is 39-26 to date for a 60.0 winning percentage. From 2000-04, the Irish finished 40-24 (.625), while Notre Dame was 40-26 (.606) from 2004-08.
- With its 65-62 win over USF on Feb. 7, Notre Dame is 3-2 versus its repeat opponents (USF, Cincinnati, Connecticut) this season. The victory over USF provided the Irish with a season sweep of the Bulls. Notre Dame finished 1-1 against Cincinnati and lost an 82-70 decision at Connecticut in Hartford on Jan. 2. The Irish and Huskies are scheduled to play each other again in Notre Dame's final regular-season home game on March 3.
- Also with the win over USF on Feb. 7, Mike Brey collected his 98th BIG EAST win (includes conference regular-season and championship contests) and is now sixth for most career wins in the league. With two more conference wins, Brey would become just the sixth coach in BIG EAST history win 100 victories.
- Notre Dame has won 67 of its last 73 (.918) home games and is 29-5 (.853) in its last 34 BIG EAST regular-season home contests.
- Notre Dame is 1-3 versus ranked teams this season. The Irish produced a 70-68 win over then No. 8 West Virginia at Purcell Pavilion on Jan. 8. The losses have come against No. 10 Connecticut (70-62) and No. 3 Villanova (90-72) on the road and to No. 5 Syracuse (84-71) at home.
- In the loss at home to St. John's on Feb. 11, **Tim Abromaitis** led all scorers with 24 points, the seventh time that he has scored 20-plus points in a game. **Tyrone Nash** notched double figures for the fourth time in the last seven games and 10th time this season as he finished with a career-high 16 points and dished off a career-best four assists. **Ben Hansbrough** was

the other Irish player in double figures as he netted 13 points and played 40 minutes. It markred the fifth straight game in double figures for Hansbrough and the 18th time overall this season that he has scored 10-plus points.

• Notre Dame is 3-12 in its last 15 BIG EAST regular-season road games.

|                                | Series vs. Louisville            | •      |       |  |  |  |
|--------------------------------|----------------------------------|--------|-------|--|--|--|
| Louisville lea                 |                                  | е      |       |  |  |  |
|                                | Away: 1-8, Neutral: 3-1          |        |       |  |  |  |
| Date                           | Site                             | Result | Score |  |  |  |
| 1-5-52                         | Louisville, KY                   | L      | 59-65 |  |  |  |
| 2-11-53                        | Notre Dame, IN                   | W      | 73-62 |  |  |  |
| 1-6-54                         | Notre Dame, IN                   | W      | 72-53 |  |  |  |
| 1-3-55                         | Notre Dame, IN                   | L      | 69-73 |  |  |  |
| 1-11-56                        | Notre Dame, IN (ot)              | L      | 75-80 |  |  |  |
| 12-22-56                       | Notre Dame, IN                   | L      | 75-85 |  |  |  |
| 1-18-58                        | Louisville, KY                   | L      | 83-94 |  |  |  |
| 1-29-58                        | Notre Dame, IN                   | W      | 73-53 |  |  |  |
| 12-20-58                       | Louisville, KY                   | W      | 61-53 |  |  |  |
| 2-27-60                        | Chicago, IL*                     | W      | 65-54 |  |  |  |
| 3-20-73                        | New York, NY#                    | W      | 79-71 |  |  |  |
| 12-5-87                        | Indianapolis, IN&                | W      | 69-54 |  |  |  |
| 3-4-89                         | Notre Dame, IN                   | L      | 77-87 |  |  |  |
| 12-2-89                        | Indianapolis, IN&                | L      | 73-84 |  |  |  |
| 3-2-91                         | Louisville, KY                   | L      | 59-65 |  |  |  |
| 12-5-91                        | Notre Dame, IN                   | L      | 81-84 |  |  |  |
| 3-7-93                         | Louisville, KY                   | L      | 68-83 |  |  |  |
| 2-26-94                        | Notre Dame, IN (ot)              | L      | 82-85 |  |  |  |
| 1-7-95                         | Louisville, KY                   | L      | 72-80 |  |  |  |
| 2-4-06                         | Louisville, KY (ot)              | L      | 86-89 |  |  |  |
| 1-3-07                         | Notre Dame, IN                   | W      | 78-62 |  |  |  |
| 2-28-08                        | Louisville, KY                   | L      | 85-90 |  |  |  |
| 1-12-09                        | Louisville, KY (ot)              | L      | 73-87 |  |  |  |
| 2-12-09 Notre Dame, IN W 90-57 |                                  |        |       |  |  |  |
| *-Game play                    | *-Game played at Chicago Stadium |        |       |  |  |  |
| #–Postseasoi                   | n NIT                            |        |       |  |  |  |
| &–Big Four Classic             |                                  |        |       |  |  |  |



#### **Checking The National Statistics**

- Luke Harangody currently is second nationally with a 24.1 scoring average and is tied for 23rd in rebounding (10.0).
- **Ben Hansbrough** is third nationally in assist-to-turnover ratio (3.13), while **Tory Jackson** is ninth nationally in assist-to-turnover ratio (2.86). Jackson also ranks 21st in assists.
- **Tim Abromaitis** is second nationally in three-point field goal percentage (.490) and 19th in free-throw percentage (.878).
- As a team in the national statistics, Notre Dame ranks first in assist-to-turnover ratio (1.73), third in assists (18.0), 26th in field goal percentage (.477), 19th in scoring offense (79.2) and sixth in three-point field goal percentage (.410).

#### Notre Dame Basketball Raises \$250,000 For Haiti

• Fundraising efforts held in conjunction with the Notre Dame men's basketball game against DePaul (Jan. 23) and women's basketball contest versus West Virginia (Jan. 24) raised more than \$250,000 in donations for the relief efforts in Haiti in the aftermath of the devastating earthquake. Notre Dame donated full gate receipts and net concession revenue from both games. In addition, a collection organized by the Notre Dame Student-Athlete Advisory Council raised more than \$25,000 from fans and alumni who contributed during the games. The Notre Dame Monogram Club also added a \$10,000 matching gift to the student total.

#### Brey Gets Wins No. 200, No. 300

- Notre Dame's win over Providence on Dec. 30 gave head coach Mike Brey his 200th win with the Irish. In his 10th season along the Irish sidelines, he owns a 205-110 (.651) record. He is one of only three coaches in school history with 200 career wins. George Keogan (1923-43) won 327 games during his tenure, while Digger Phelps (1971-91) earned 393 victories during his 20-year tenure. Brey's 100th win with the Irish came on Feb. 16, 2005 in a 70-64 victory at home against Georgetown.
- Brey picked up his 300th career win against USF on Jan. 5. He owns a 304-162 (.652) ledger in 15 seasons as head coach.

#### **Another Honor For Harangody**

- Luke Harangody has been named as one of 10 finalists for the Lowe's Senior CLASS Award. To be eligible, a student-athlete must be classified as an NCAA Division I senior and have notable achievements in four areas of excellence classroom, character, community service and competition. An acronym for Celebrating Loyalty and Achievement for Staying in School, the Lowe's Senior CLASS award focuses on the total student-athlete and encourages students to use their platform in athletics to make a positive impact as teachers in their communities.
- Joining Harangody as one of the 10 finalists are Matt Bouldin (Gonzaga), Da'Sean Butler (West Virginia), Marquis Hall (Lehigh), Damion James (Texas), Adam Koch (Northern Iowa), Chris Kramer (Purdue), Raymar Morgan (Michigan State), Jon Scheyer (Duke) and Josh Young (Drake).
- The winner will be announced at the 2010 Men's Final Four in April.

#### **Abromaitis Earns Academic All-District Honors**

• **Tim Abromaitis** was selected to the 2010 *ESPN The Magazine*/CoSIDA (College Sports Information Directors of America Academic All-District V First Team and is now among 40 indi-

viduals whose names will appear on the national ballot. He is a finance major in the Mendoza College of Business and owns a 3.72 grade-point average. A three-time Dean's List honoree, he will graduate in May 2010 (one full year ahead of his class) and will enroll in Notre Dame's one-year intensified MBA program during the 2010-11 school year.

• Also named to the District V team were Gordon Hayward and Matt Howard of Butler, E'Twaun Moore of Purdue and David Nurse of Western Illinois.

#### **Check Out This Stat Line**

- In Notre Dame's win against DePaul on Jan. 23, the Irish dished off 22 assists and turned the ball over just twice. The two turnovers were the fewest ever for Notre Dame during Mike Brey's tenure and the fewest for an Irish team in a BIG EAST game. The Irish did not commit a turnover until the 10:31 mark of the second half.
- Notre Dame did not turn the ball over in the first half. It was the first time that an Irish team under Brey did not commit a turnover in the first half and it was the second non-turnover half for the Irish in the Brey era.
- The Irish have had nine games this season with 20-plus assists and committed 10 or fewer turnovers in nine games.

#### **Double Duty**

- It's been a busy couple of months for first-year assistant men's basketball coach Martin Ingelsby as he and his wife Colleen became first-time parents. The couple welcomed twins (William Thomas and Kate Elizabeth) on Tuesday, Dec. 15 at 9:30 a.m. Ingelsby, who played point guard for the Irish from 1997-2001 and served as Notre Dame's coordinator of basketball operations for six years, was promoted to his current position in July 2009.
- During the week the twins were born, Ingelsby was the assistant responsible for the UCLA scout on Dec. 19.

#### **National Polls (Feb. 15)**

#### **AP Top 25**

- 1. Kansas
- 2. Kentucky
- 3. Villanova
- 4. Purdue
- 5. Syracuse
- 6. Ďuke
- 7. Kansas State
- 8. West Virginia
- 9. Ohio State

#### 10. Georgetown

- 11. Michigan State
- 12. New Mexico
- 13. Gonzaga
- 14. Wisconsin
- 15. Texas
- 16. BYU
- 17. Vanderbilt
- 18. Butler

#### 19. Pittsburgh

- 20. Tennessee
- 20. Termesse
- 21. Temple
- 22. Baylor
- 23. Wake Forest 24. Texas A&M
- 25. Richmond

#### ESPN/USA Today Coaches Poll

- 1. Kansas
- 2. Kentucky
- 3. Villanova
- 4. Purdue
- 5. Syracuse
- 6. Ďuke
- 7. Kansas State
- 8. West Virginia
- 9. Gonzaga

#### 10. Georgetown

- 11. Michigan State
- 12. Ohio State
- 13. Butler
- 14. BYU
- 15. New Mexico
- 16. Wisconsin
- 17. Texas
- 18. Tennessee
- 19. Vanderbilt
- 20. Temple
- 21. Pittsburgh
- 22. Baylor
- ZZ. Bayloi
- 23. Texas A&M
- 24. Northern Iowa
- 25. Wake Forest



#### **Hot Shots**

- Notre Dame shot a season-best 60.7 percent against Bucknell on Dec. 22.
- Notre Dame shot 53.8 percent from the field against West Virginia on Jan. 9 after going 18-24 (.750) in the first half against the Mountaineers. It marked the best-ever shooting percentage by a Notre Dame team in a half under head coach Mike Brey. In that contest, the Irish also finished the game by hitting 53.8 percent (7-13) from beyond the three-point arc.
- Notre Dame has shot better than 50.0 percent from the field in 11 games and from three-point range in eight contests.

#### **Streaking Along**

- Luke Harangody, who has scored in double figures in all 25 games in which he's played this season, has a 30-game double-figure scoring streak dating back to last season. That is the second-longest streak of his career. The longest double-figure scoring streak of his career is 50 games.
- Harangody has scored in double figures in all but 13 of the 124 games he has played in during his college career.

#### **Moving Up The Charts**

• Luke Harangody reached the 2,000-point plateau against Idaho State (Dec. 1) with the game's first basket to become the program's seventh 2,000-point scorer and joined Austin Carr - 2,560 points (1968-71); Adrian Dantley - 2,223

| BIG EAST Conference All-Time Leaders |                   |         |       |  |  |
|--------------------------------------|-------------------|---------|-------|--|--|
| Points (league games on              | ly)               |         |       |  |  |
| 1. Lawrence Moten                    | Syracuse          | 1991-95 | 1,405 |  |  |
| 2. Troy Bell                         | Boston College    | 1999-03 | 1,388 |  |  |
| 3. Luke Harangody                    | <b>Notre Dame</b> | 2006-   | 1,324 |  |  |
| 4. Terry Dehere                      | Seton Hall        | 1989-93 | 1,320 |  |  |
| 5. Chris Mullin                      | St. John's        | 1981-85 | 1,290 |  |  |
| 6. Kerry Kittles                     | Villanova         | 1992-96 | 1,288 |  |  |
| 7. Dana Barros                       | Boston College    | 1985-89 | 1,257 |  |  |
| 8. Felipe Lopez                      | St. John's        | 1994-98 | 1,222 |  |  |
| 9. Bill Curley                       | Boston College    | 1990-94 | 1,177 |  |  |
| 10. Ryan Gomes                       | Providence        | 2001-05 | 1,173 |  |  |
|                                      |                   |         |       |  |  |
| <b>Rebounds</b> (league game         | •                 |         |       |  |  |
| 1. Derrick Coleman                   | Syracuse          | 1986-90 | 701   |  |  |
| 2. Luke Harangody                    | Notre Dame        | 2006-   | 660   |  |  |
| 3. Michael Smith                     | Providence        | 1991-94 | 630   |  |  |
| 4. Danya Abrams                      | Boston College    | 1993-97 | 609   |  |  |
| 5. Geoff McDermott                   | Providence        | 2005-09 | 598   |  |  |
| 6. Patrick Ewing                     | Georgetown        | 1981-85 | 597   |  |  |
| 7. John Wallace                      | Syracuse          | 1992-96 | 582   |  |  |
| 8. Zendon Hamilton                   | St. John's        | 1994-98 | 580   |  |  |
| Jeff Adrien                          | Connecticut       | 2005-09 | 580   |  |  |
| 10. Bill Curley                      | Boston College    | 1990-94 | 561   |  |  |

(1973-76); Chris Thomas - 2,195 points (2001-05); Pat Garrity - 2,085 (1994-98) and Troy Murphy - 2,058 (1998-01) in that illustrious group. He currently is second in program history with 2,425 career points. Harangody also is the first player in school history to score 2,000 points and grab 1,000 rebounds. Harangody reached the 1,000-rebound mark against Kennesaw State on Nov. 24 and now has 1,198 career rebounds, which ranks second in school history. He is just the fifth player in Notre Dame basketball history to grab 1,000 rebounds.

#### **Ironmen**

- Irish seniors **Luke Harangody**, **Tory Jackson** and **Jonathan Peoples** have logged heavy playing time in their Irish careers. The trio has played in a combined 372 contests and been in the starting lineup on 232 occasions.
- Harangody has made 108 consecutive starts in the 124 contests he has played as he earned a spot in the starting lineup in the 16th game of his freshman season. He has averaged 29.5 minutes per game throughout his playing career. He has missed three games during his collegiate career Sunday's matchup with St. John's and two games last season after being diagnosed with pneumonia. His 108 starts rank him seventh all-time in program history.
- Jackson has never missed a game during his collegiate career (127 contests) and has started 113 games (tied for fourth all-time) while averaging 32.5 minutes per game.
- Harangody and Jackson are two of eight players in Notre Dame history with 100 or more career starts.
- Peoples has played in 121 career games. He started the first eight games and nine overall this seaon. Peoples has earned 11 starts overall during his career.

#### **Thirty Something Guys**

- Luke Harangody's season-high 37-point outing against Cincinnati on Feb. 4 marked the fifth time this season that he scored 30-plus points in a game.
- Harangody's 36-point outing against USF on Jan. 5 marked his second straight 30-point performance after finishing with 31 in Notre Dame's loss at Connecticut on Jan. 2. It marked the second time in his career that he has produced back-to-back 30-point outings. Last year against Georgetown, he scored 31 points and followed that up with 30-point outing against Seton Hall
- The last Notre Dame player to score 30-plus points in three consecutive games was Adrian Dantley as he scored 30-plus points in six straight games in 1976 34 vs. Pittsburgh (1-13-76), 33 vs. Ball State (1-14-76), 35 vs. Xavier (1-17-76), 30 vs. St. Joseph's (1-21-76), 30 vs. UCLA (1-24-76) and 31 vs. DePaul (1-28-76).
- Harangody's other two 30-point outings have come against Liberty (32 points) and Syracuse (31 points).
- **Tim Abromaitis** has two 30-point outings of his own this season. He scored 31 points against Central Florida on Dec. 6 and netted 30 points against DePaul on Jan. 23 which marked a career-high in BIG EAST play for the Irish junior.



#### **Terrific Tory**

- Tory Jackson dished off a career-high 15 assists against Syracuse on Jan. 18, including 10 in the first half. It marked the seventh time in his career that he dished off 10 or more assists.
- The 15 assists were the most for an Irish player in a BIG EAST game and the most since Tim Singleton dished off 14 against Dayton on Feb. 21, 1989.
- Jackson has turned the ball over just 40 times this season and has had six games this season in which he hasn't turned the ball
- Jackson keved Notre Dame's win at Purcell Pavilion on Sunday against USF as he scored a then season-high 18 points (14 in the second half) and ended the game by scoring 10 of the Irish's final
- In its loss at Seton Hall on Feb. 11, Jackson netted a career-high 25 points, the fourth time in his career with 20-plus points.

- Notre Dame's 10 blocked shots against IUPUI on Dec. 9 were the most for the Irish since they blocked 10 against Mt. St. Mary's on Nov. 29, 2003.
- Luke Harangody and Carleton Scott both registered careerhigh block totals with five and three, respectively, against the Jaguars. Jonathan Peoples and Tim Abromaitis also added blocks in the contest.
- Harangody currently ranks eighth in Notre Dame history with 94 career blocks.

#### **Double Trouble**

• Luke Harangody has posted 12 double-doubles this season. He has 63 in his career and eclipsed the program mark of 56 set by LaPhonso Ellis from 1988-92. Harangody notched 25 doubledoubles one season ago after registering 19 as a sophomore. He had seven double-doubles during his freshman campaign.

#### **Double The Pleasure Three Times**

- Notre Dame got double-doubles from three players in its win over DePaul on Jan. 23. Luke Harangody netted 24 points and grabbed 11 rebounds. Ben Hansbrough scored 15 points and grabbed a career-best 10 rebounds. Tyrone Nash was the third Irish player to produce a double-double as he matched his career with 13 points along with collecting 10 boards. It marked the first double-double of his career.
- The last time Notre Dame had three players register doubledoubles was on Feb. 9, 2002 when the Irish had four players record double-doubles in a 116-111 victory at Georgetown that was decided in four overtimes.

#### A New Era In Notre Dame Basketball — Purcell Pavilion at the **Joyce Center**

 Notre Dame basketball received a facelift in 2009-10 as the largest renovation in Joyce Center history signaled the opening of Purcell Pavilion. The \$26.3-million project, which began with groundbreaking ceremonies in September 2008, was made possible by lead gifts from Philip J. Purcell III, Vincent J. Naimoli and Mike Leep, Sr. The renovation encompassed construction of a new three-story structure at the south end of the arena that includes a new three-story lobby, the Notre Dame ticket operations (approximately 4,500 square feet) and a varsity shop to sell apparel and souvenirs (approximately 3,000 square feet), in addition to a new club seating and hospitality area. Replacement of the existing Joyce Center arena seating, including the installation of chair-back seating throughout the arena, took place during the summer of 2009 following Commencement Exercises in May.

#### **Teleconference Schedules**

#### **2009-10 Notre Dame**

#### Men's Basketball Teleconference

Phone Number: 877-674-0006

Passcode: 517886

Mon., Mar. 1 10:00 a.m. (ET)

#### 2009-10 BIG EAST Teleconferences

(Contact the BIG EAST Conference for teleconference number information)

Feb. 18

11:00 a.m.

Jay Wright, Villanova Keno Davis, Providence 11:08 a.m. 11:16 a.m. Stan Heath, USF Jim Calhoun, Connecticut 11:24 a.m. 11:32 a.m. Norm Roberts, St. John's Jerry Wainwright, DePaul 11:40 a.m. 11:48 a.m. John Thompson, III, Georgetown Bobby Gonzalez, Seton Hall 11:56 a.m.

Feb. 25

11:00 a.m. Buzz Williams, Marquette 11:08 a.m. Mike Brey, Notre Dame 11:16 a.m. Bob Huggins, West Virginia 11:24 a.m. Fred Hill, Rutgers 11:32 a.m. Jamie Dixon, Pittsburgh 11:40 a.m. Mick Cronin, Cincinnati 11:48 a.m. Jim Boeheim, Syracuse 11:56 a.m. Rick Pitino, Louisville

• The arena is Purcell Pavilion at the Joyce Center — and the new club/hospitality area (and two outdoor patios) is named the Naimoli Family Sports Club Room. The new varsity shop is named the Mike Leep Sr. Varsity Shop, while the three-story atrium is named after former Notre Dame athletic director Dick Rosenthal.

#### Class of 2010 Aims For History

• The Irish senior class of Luke Harangody, Tory Jackson, Jonathan Peoples and Tim Andree is looking to become the all-time winningest class in career and BIG EAST Conference regular-season victories at Notre Dame. The quartet has an 87-40 record for a .685 winning percentage and is 39-26 (.600) overall in BIG EAST play. They need six wins to surpass the 92 wins from the 1975-79 and 1977-81 classes. The most BIG EAST wins are 40 set by Irish teams from 2000-04 and 2004-08.

#### **Andrean Honors Harangody**

- Luke Harangody was honored by his alma mater, Andrean High School, in a special ceremony on Dec. 5 as the school designated the evening *Luke Harangody Night*. Harangody's No. 40 jersey that he wore in high school was honored by the school in a pre-game ceremony and was the first-ever to be recognized in this special ceremony.
- Harangody led Andrean to a 67-29 record, won two Athletic Conference crowns (2005 and 2006) and three sectional titles. A two-time all-state and all-conference honoree, he finished his career with 1,527 points (18.8 ppg.) and 850 rebounds (10.5 rpg.).



#### Notre Dame's Records in 2009-10 when ... Played at the Purcell Pavilion......15-3 Played on the road......1-5 Played at a neutral site......1-1 BIG EAST Conference record (all games) ......6-7 Non-conference record ......11-2 Leading at halftime......14-3 Trailing at halftime......0-6 Tied at halftime......3-0 Playing an overtime game......0-0 Shoots better than opponent......14-2 Shoots worse than opponent......3-7 Shoots same as opponent ......0-0 Makes more free throws than opponent......15-3 Makes less free throws than opponent ......1-6 Same number of free throws ......1-0 Outrebounds opponents......15-3 Outrebounded by opponent ......2-6 Same number of rebounds......0-0 Has more turnovers than opponent.......7-4 Has fewer turnovers than opponent ...... 10-4 Has same number of turnovers ......0-1 Bench outscores opponent's bench......10-0 Outscored by opponent's bench ......7-9 Bench points are the same......0-0 Plays a ranked opponent.....1-3 Makes 10 or more three-pointers.....5-2 One Notre Dame player fouls out......1-5 Two or more Notre Dame players foul out......0-0 Wears Blue Uniforms ......2-4 Wears Gold Uniforms......0-0 Wears Black Uniforms ......0-1 Plays in an In-Season Tournament......3-1 Plays on Television ......7-8 Plays in November ......6-1 Plays in December ......6-1 Plays in January ......3-5 Plays in February ......2-2 Plays in March......0-0 Plays in Day Games......6-2 Plays in Night Games ......11-7 Plays on Sundays......3-1 Plays on Mondays......1-1 Plays on Tuesdays ......4-0 Plays on Wednesdays .....2-1 Plays on Thursdays.....2-1 Plays on Fridays......0-1 Plays on Saturdays.....5-4 Final Margin is 5 points or less ......3-5 Final Margin is 6-10 points ......2-0 Final Margin is 20-plus points.....5-0 Has a player score 20-plus points .......14-7 Has a player score 30-plus points ......5-2 Scores 59 points or less ......0-2 Scores 60-69 points......2-1 Scores 70-79 points......2-4 Scores 90-plus points......6-0

#### Harangody Tabbed As National Player of the Week

• Luke Harangody was honored by the United States Basketball Writers Association (USBWA) as the Oscar Robertson National Player of the Week on Jan. 12 after averaging 30.0 points and 5.5 rebounds and shooting 57.9 percent (22-38) in Notre Dame's wins over USF and West Virginia. He topped the 30-point mark for the third time this season when he scored 36 points and grabbed six rebounds in the 74-73 victory against USF. He followed that up with 24 points and five rebounds in the win over the Mountaineers. Harangody also was named the BIG EAST Player of the Week for the fifth time in his career.

#### Harangody Tops Associated Press Preseason All-America Team

- Luke Harangody was the leading vote-getter on the Associated Press Preseason All-America Team that was announced Nov. 2. Harangody received 57 votes from the 65-member media panel. Joining him on the preseason AP All-America team was junior Cole Aldrich of Kansas (49 votes), senior Sherron Collins of Kansas (39 votes), junior Patrick Patterson of Kentucky (35 votes) and junior Kyle Singler of Duke (30 votes).
- Harangody also was one of nine BIG EAST players named to the 50-person 2009-10 Naismith Trophy Preseason Watch List that was announced by the Atlanta Tipoff Club.
- He was recently named to the Wooden Award Midseason 30 List.

#### Same Game, New Number

• Irish fans and opponents will not see the familiar No. 2 worn by **Tory Jackson** in his first three seasons as he has switched jersey numbers and is wearing No. 3 in 2009-10.

#### **Points a Plenty**

- Notre Dame has scored 80-plus points in 15 of 26 contests this season and scored 90-plus points on seven occasions.
- The Irish topped the 90-point mark for the second time in as many outings in the 93-78 win over Providence on Dec. 30.
- In a 101-69 victory over Bucknell on Dec. 22, the Irish topped the 100-point mark for the first time this season and the 12th time during Mike Brey's tenure.
- Currently, Notre Dame is averaging 79.2 ppg.
- Through its first five games, Notre Dame was averaging 86.8 points per game and yielding just 66.6 to its opponents. The Irish opened up the season scoring 80 or more points in all five games. The last time Notre Dame topped the 80-point mark in the first five games of a season was in 1978-79.
- The Irish averaged just 61.0 ppg. in the final two games of the Chicago Invitational Challenge at the UIC Pavilion. The 58 points in a 72-58 loss to Northwestern were the fewest scored by Notre Dame since a 66-48 loss to Georgetown on Jan. 6, 2007.

#### Irish Aim For Fourth Straight 20-Win Season

• Notre Dame will be looking for its fourth straight 20-win season in 2009-10. The Irish recorded a 24-8 record in 2006-07, finished 25-8 in 2008-09 and posted a 21-15 mark in 2008-09. Notre Dame last had three consecutive 20-win campaigns in head coach Mike Brey's first three seasons from 2000-03. The last time Irish teams reached the 20-win mark in four straight campaigns was from 1983-89 when those Notre Dame squads under former head coach Digger Phelps had six consecutive 20-win seasons.



#### **Postseason Stretch**

- Notre Dame has earned appearances in the postseason in each of the last 10 years it's the longest stretch in school history. The Irish have been in the NCAA Tournament on five occasions and in the National Invitation Tournament five times during this current stretch.
- Under 10th-year head coach Mike Brey, Notre Dame has played in the NCAA five times and NIT four times. The Irish advanced to the NCAA Sweet 16 in 2003.

#### Non-Conference Home Win Streak Snapped

• Notre Dame had its 41-game non-conference home win streak snapped on Dec. 12 in its 87-85 loss to Loyola Marymount. The Irish last lost to a non-conference opponent at home when they suffered a 71-57 setback to Michigan on Dec. 3, 2005.

#### The Captains

• Seniors Luke Harangody, Tory Jackson and Jonathan Peoples have been voted captains for the 2009-10 season.

#### The One And Only

- Luke Harangody reached a milestone never before achieved by an Irish basketball player 2,000 points and 1,000 rebounds on Dec. 1 against Idaho State. He scored his 2,000th career point against the Bengals and reached the 1,000-rebound mark with his 15 boards against Kennesaw State on Nov. 24 to become only the fifth player in the 105-year history of the program to accomplish that feat.
- Harangody currently ranks second all-time in Notre Dame history with 2,425 points along with standing second with 1,198 rebounds.
- While he is the only player in Notre Dame basketball history with 2,000 points and 1,000 rebounds, he is one of only five players to have scored 1,000 points and grabbed 1,000 rebounds, The others are:

Tom Hawkins (1956-59): 1,746 points, 1,318 rebounds Bob Whitmore (1966-69): 1,580 points, 1,043 rebounds LaPhonso Ellis (1988-92): 1,505 points, 1,075 rebounds Walter Sahm (1962-65): 1,077 points, 1,146 rebounds

#### **Jackson Tops 600 Career Assists**

• Tory Jackson became the second player in school history to reach 600 career assists with his three assists against Cincinnati on Jan. 16. He has 655 in 127 career outings to rank second all-time in that category. Chris Thomas (2001-05) is Notre Dame's career assists leader with 833.

#### **Elder Statesman**

• Mike Brey is in his 10th season along the Irish sidelines and is the third-longest tenured coach in the BIG EAST, behind only Jim Boeheim of Syracuse and Jim Calhoun of Connecticut. Brey stands sixth all-time in the BIG EAST with 98 victories (98-75 overall that includes regular-season and tournament contests). He is two wins shy of becoming just the sixth coach in BIG EAST history to record 100 conference wins.

#### 2009-10 BIG EAST STANDINGS

(as of games played on Feb. 15)

|                   | Overall<br>Record | BIG EAST<br>Record |
|-------------------|-------------------|--------------------|
| Syracuse          | 24-2              | 11-2               |
| Villanova         | 22-3              | 11-2               |
| West Virginia     | 19-5              | 8-4                |
| Pittsburgh        | 19-6              | 8-4                |
| Georgetown        | 18-6              | 8-5                |
| Louisville        | 16-9              | 7-5                |
| Marquette         | 16-8              | 7-5                |
| Cincinnati        | 15-9              | 6-6                |
| <b>Notre Dame</b> | 17-9              | 6-7                |
| USF               | 15-9              | 5-7                |
| Seton Hall        | 14-9              | 5-7                |
| Connecticut       | 15-11             | 5-8                |
| St. John's        | 14-10             | 4-8                |
| Providence        | 12-13             | 4-9                |
| Rutgers           | 13-12             | 3-9                |
| DePaul            | 8-16              | 1-11               |
|                   |                   |                    |

#### Players of the Week

- Nov. 23 Wes Johnson (Syracuse)
- Nov. 30 Da'Sean Butler (West Virginia)
- Dec. 7 Scottie Reynolds (Villanova)
- Dec. 14 Greg Monroe (Georgetown)
- Dec. 21 Dominique Jones (USF)
- Dec. 28 Devin Ebanks (West Virginia)
- Jan. 4 Ashton Gibbs (Pittsburgh)

#### Jan. 11 - Luke Harangody (Notre Dame)

- Jan. 18 Scottie Reynolds (Villanova)
- Jan. 25 Dominique Jones (USF)
- Feb. 1 Dominique Jones (USF)
- Feb. 8 Luke Harangody (Notre Dame)
- Feb. 15 Scottie Reynolds (Villanova)

#### **Rookies of the Week**

- Nov. 23 Lance Stephenson (Cincinnati)
- Nov. 30 Hollis Thompson (Georgetown)
- Dec. 7 Brandon Triche (Syracuse)
- Dec. 14 Lance Stephenson (Cincinnati)
- Dec. 21 Maalik Wayns (Villanova)
- Dec. 28 Brandon Triche (Syracuse)
- Jan. 4 Maalik Wayns (Villanova)
- Jan. 11 Alex Oriakhi (Connecticut)
- Jan. 18 Vincent Council (Providence)
- Jan. 25 Maalik Wayns (Villanova)
- Feb. 1 Cashmere Wright (Cincinnati)
- Feb. 8 Dane Miller (Rutgers)
- Feb. 15 Dane Miller (Rutgers)

#### **Notre Dame Weekly Honor Roll Honorees**

Luke Harangody (Nov. 23, Dec. 21, Jan. 4) Tim Abromaitis (Dec. 7, Jan. 25)



## BIG EAST All-Time Winningest Coaches By Victories (Includes conference regular-season and championship games)

| 6. Mike Brey, Notre Dame       | 98  |
|--------------------------------|-----|
| 5. Rollie Massimino, Villanova | 123 |
| 4. Lou Carnesecca, St. John's  | 139 |
| 3. John Thompson, Georgetown   | 231 |
| 2. Jim Calhoun, Connecticut    | 286 |
| 1. Jim Boeheim, Syracuse       | 367 |

## Jackson Becomes 50th 1,000-Point Scorer in Notre Dame History

- Tory Jackson became the 50th player in program history to score 1,000 career points when he reached that mark against Bucknell on Dec. 22. He owns a scoring average of 8.8 points and has played in all 127 games of his Irish career.
- With 655 career assists, he is just the fourth player in school history with 1,000 career points and 500 assists.
- The three other Irish players with 1,000 points and 500 assists are:

Chris Thomas (2001-05): 2,195 points, 833 assists David Rivers (1984-88): 2,011 points, 586 assists Elmer Bennett (1956-59): 1,488 points, 516 assists

#### A BEN-e-ful Debut

- Senior guard **Ben Hansbrough** had a successful debut in an Irish uniform against North Florida in the season opener as he scored 19 points and dished off four assists in 31 minutes. Hansbrough was 5-6 from the field in the contest.
- He finished 5-5 from three-point range and in the process tied a Purcell Pavilion record for three-point field goal percentage.
- Hansbrough followed that performance up with 18 points and seven assists against St. Francis.
- Hansbrough has scored in double figures 16 times this season. He deposited a season-high 22 points against IUPUI on Dec. 9.
- He had a career-best nine-game double-figure scoring streak snapped against USF when he scored just three points against the Bulls on Jan. 5.
- Hansbrough has notched two double-doubles this season. He registered his first career double-double with 10 points and 10 assists against Providence in the BIG EAST opener on Dec. 30. Hansbrough was one of three Irish players to record a double-double against DePaul on Jan. 23. He had 15 points and a career-high 10 rebounds versus the Blue Demons.

#### **BIG EAST Debut**

- Ben Hansbrough didn't display any jitters in his BIG EAST debut as he recorded his first career double-double against Providence on Dec. 30 with 10 points and career-high 10 assists. He also had a then career-high eight rebounds in the contest. Hansbrough followed that up with 14 points against Connecticut on Jan. 2.
- In Notre Dame's win over West Virginia, Hansbrough matched his career high with 10 assists while not committing a turnover in 39 minutes. He also grabbed a then personal best nine rebounds. He also did not commit a turnover in 39 minutes of action against Cincinnati.
- In Notre Dame's last 11 games, spanning 423 minutes, he as turned the ball over just 18 times.

#### **Making It Count**

- Junior forward **Tim Abromaitis**, who played in just 12 games as a freshman in 2007-08 and did not play at all during the 2008-09 campaign, has had more than timely contributions in Notre Dame's 26 games as he is averaging 16.9 points (second leading scorer) and 4.8 rebounds this season.
- Abromaitis has scored in double figures in all but three games and topped the 20-point mark on seven occasions.
- Making his first career start in Notre Dame's win over UCF on Dec. 6, he scored a career-high 31 points as he connected on 10-17 shots from the field, 3-7 from three-point range and was 8-9 from the charity stripe.
- Abromaitis registered the second 30-plus outing of his career on Jan. 23 as he led the Irish with 30 points versus DePaul as he connected on 9-16 shots from the field and was 5-9 from three-point range. It marked the most points ever for Abromaitis in a BIG EAST game and came off a 26-point effort against Syracuse in which he connected on 10 field goals (five from three-point range).
- He recorded his first career double-double against Rutgers when he scored 17 points and grabbed a career-high 10 rebounds.
- He is shooting 52.6 percent from the field (140-266) and 49.0 from three-point range (73-149) and 87.8 percent from the free-throw line (86-98). He leads the Irish in both three-point and free-throw percentage.
- Abromaitis scored in double figures in Notre Dame's first seven games and in 23 games overall.
- Abromaitis stands second nationally in three-point field goal percentage (.490).

#### **Nearly Perfect**

- **Tim Abromaitis** went 8-9 from the charity stripe against UCF on Dec. 6 and missed not only his first free throw of the season, but also the first one of his career.
- Abromaitis was a perfect 12-12 from the line in the loss to Seton Hall on Feb. 11. That marked his most made shots and attempts from the line.
- He hit a career-best 32 consecutive free throws prior to missing the front end of a one-and-one against St. John's on Feb. 14.
- Overall in his career, he has converted on 93 of 105 attempts (.886). Prior to the miss against UCF, he had been good on all 21 of his free throw attempts.

#### **Rock Solid**

- Notre Dame's backcourt tandem of seniors **Tory Jackson** and **Ben Hansbrough** have combined for 271 assists and they have turned the ball over just 91 times.
- Jackson owns a 2.86 assist-to-turnover ratio (146 assists, 51 turnovers), while Hansbrough stands at 3.13 (125 assists, 40 turnovers). Jackson is ninth nationally in that category, while Hansbrough is third. Notre Dame is the only school in the country with two players in the top 10 in assist-to-turnover ratio.
- Jackson is averaging a turnover every 18.4 minutes, while Hansbrough is averaging a turnover every 22.0 minutes.
- Against Providence, they dished off 17 of the team's 21 assists and accounted for 17 of the team's 21 assists against West Virgnia.
- In Notre Dame's 13 conference games, they have combined for 142 of the team's 216 assists (.657) and have turned the ball over just 55 times while playing a combined 911 minutes.



#### The Peoples' Choice

- Senior guard **Jonathan Peoples** scored a career-high 23 points and matched his personal best with six rebounds against Providence on Dec. 30. He was 6-7 from the field and 5-5 from three-point range. He connected on his first five shots (all from three-point range) and had already eclipsed his career high with 17 first-half points.
- Peoples started the first eight games of the 2009-10 campaign and also started Sunday night's game against St. John's. He has made 11 starts during his career. In the season-opening win over North Florida, he played a career-high 30 minutes in the contest and notched his third career double-figure outing as he scored 11 points on 4-7 shooting, including a 3-5 performance from three-point range. Peoples also reached double figures against Long Beach State as he scored 10 points.
- Overall in his career he has scored in double figures in five games.

#### **A Coming Out Party**

- Junior forward **Carleton Scott** had his best outing in an Irish uniform against Kennesaw State on Nov. 24 as he notched seven points and two assists along with grabbing a career-high 11 rebounds in 22 minutes.
- He put together another solid effort against Northwestern as he played a career-high 26 minutes and had seven points and eight rebounds.
- Scott scored a career-high eight points on 4-4 shooting in 21 minutes against Idaho State.
- He had a career-high four blocks against Bucknell on Dec. 22.

#### **Hitting The Boards**

- Tyrone Nash had one of the most complete outings of the season against DePaul on Jan. 23 as he recorded his first career double-double with 13 points and 10 rebounds.
- He is coming off a career-high 16-point outing against St. John's on Feb. 14.
- Nash has scored in double figures in 11 games this season.
- He has hauled in 10 or more rebounds two times this season and he has scored in double-figures on nine occasions, including five times in the past seven games.

#### **Hammer Time**

- Freshman **Mike Broghammer** has become a crowd favorite and has been affectionately dubbed "The Hammer" by the Irish student body.
- Broghammer played a career-high nine minutes against Idaho State on Dec. 1 and finished with three points and three rebounds. He tallied four points in seven minutes of play against IUPUI on Dec. 9.

#### Getting In The Act

• Joey Brooks and Jack Cooley had "coming out parties" of their own on Dec. 22 against Bucknell. Both played careerhigh minutes with Brooks seeing action for 12 minutes off the bench and Cooley playing 11 minutes. Brooks scored 12 points and dished off two assists, while Cooley scored five points, grabbed eight rebounds and blocked two shots.

#### Now That's Something To Talk About

• Notre Dame has won 67 of its last 73 home games that included a school-record 45-game win streak from 2006-09. The Irish also tied a BIG EAST mark by winning 20 straight conference home games during that time period. Notre Dame became the first BIG EAST team in conference history to record back-to-back undefeated seasons at home after finishing 17-0 in '06-'07 and 18-0 in '07-'08. Here's a look at the dominance of the Irish over the course of the last 73 contests at home:

|  | Notre Dame        | Opponents         |  |  |
|--|-------------------|-------------------|--|--|
| FG Pct.  | 2052-4348 (.472)  | 1825-4473 (.408)  |  |  |
| 3-FG Pct.  | 636-1559 (.408)   | 503-1508 (.334)   |  |  |
| Points/Avg.                                      | 6,004 (82.2 ppg.) | 4,839 (66.3 ppg.) |  |  |
| Margin of Victory +1,165 points (+16.0 per game) |                   |                   |  |  |

Notre Dame has shot .500 or better in 29 of 73 games; opponents have shot .500 or better in 7 of 73 games. There have been 48 wins by 10-plus points; 24 wins by 20-plus points; 15 wins by 30-plus points; 5 wins by 40-plus points; and 1 win by 50-plus points.

#### **Statistical Champions**

- Notre Dame finished first nationally in 2008-09 in two statistical categories turnovers (9.5) and assist to turnovers (1.75).
- In 2007-08, the Irish led the nation in assists with 18.4 per game.

#### **105 Years Young**

• The 2009-10 campaign marks the 105th season of basketball at Notre Dame and the 15th season as a member of the BIG EAST Conference. Notre Dame teams have posted a 1668-917 record for a .645 winning percentage. In 15 seasons as a member of the BIG EAST, the Irish own a 129-120 (.519) record all-time in conference regular-season play.

| Free-Throw Shooting in           |               |  |  |  |  |  |
|----------------------------------|---------------|--|--|--|--|--|
| Final Five Minutes and Overtime: |               |  |  |  |  |  |
|                                  |               |  |  |  |  |  |
| Tim Abromaitis                   | 8-11 (.727)   |  |  |  |  |  |
| Tim Andree                       | 0-0 (.000)    |  |  |  |  |  |
| Joey Brooks                      | 2-4 (.500)    |  |  |  |  |  |
| Mike Broghammer                  | 3-7 (.429)    |  |  |  |  |  |
| Jack Cooley                      | 3-8 (.375)    |  |  |  |  |  |
| Luke Harangody                   | 22-28 (.786)  |  |  |  |  |  |
| Ben Hansbrough                   | 12-18 (.667)  |  |  |  |  |  |
| Tory Jackson                     | 12-16 (.750)  |  |  |  |  |  |
| Tom Knight                       | 0-0 (.000)    |  |  |  |  |  |
| Tom Kopko                        | 0-0 (.000)    |  |  |  |  |  |
| Tyrone Nash                      | 11-15 (.733)  |  |  |  |  |  |
| Jonathan Peoples                 | 6-6 (1.000)   |  |  |  |  |  |
| Carleton Scott                   | 0-0 (.000)    |  |  |  |  |  |
| Total                            | 79-113 (.699) |  |  |  |  |  |
| Opponents                        | 83-107 (.776) |  |  |  |  |  |
|                                  |               |  |  |  |  |  |



#### **BIG EAST Turnaround**

• During head coach Mike Brey's tenure, Notre Dame has had only two losing seasons in BIG EAST play — 6-10 in 2005-06 and 8-10 in 2008-09. Since the '05-'06 campaign when the Irish finished 6-10 after beginning the BIG EAST campaign with a 1-8 record, Notre Dame has gone 44-28 (.611) over the last 72 regular-season league games.

#### **BIG EAST Formula For Success**

• Since his arrival at Notre Dame, Mike Brey has led the Irish to a 94-67 (.584) record in BIG EAST regular-season games and a 4-9 mark in tournament play for an overall record of 98-76 (.563) against league foes. In Brey's first season, the Irish posted their first-ever winning record in BIG EAST play and won the league's West Division title with an 11-5 mark. Prior to Brey's arrival at Notre Dame, Irish teams had a 35-53 (.398) regular-season record from 1995-2000.

#### **365 And Counting**

• Entering tonight's contest against Louisville, Notre Dame has hit at least one three-pointer in 365 straight games, a mark that dates back to the 1998-99 campaign. The last time an Irish team failed to hit a three-pointer in a game was in a 101-70 loss to Connecticut at the Hartford Civic Center on Jan. 12, 1999 as Notre Dame finished 0-7 from beyond the arc. In 2008-09, the Irish set a single-season three-point record with 319.

#### **Living Large At The Line**

• Notre Dame is shooting 72.6 percent from the free throw line, led by **Tim Abromaitis**' 88.9 percent accuracy as he has connected on 86-98 from the charity stripe. As a team, the Irish have outscored their opponents 419-302 from the line, while attempting 162 more free throws (6.2 per game). Notre Dame is 419-577 from the free-throw line, while opponents have made 72.8 percent (302-415).

#### **Irish Sign Three Guards In Early Signing Period**

 Irish head coach Mike Brey signed a trio of guards during the early signing period in November: Eric Atkins (Columbia, Md./Mount St. Joseph/6-1, 170); Alex Dragicevich (Northbrook, Ill./Glenbrook North/6-6, 210) and Jerian Grant (Bowie, Md./DeMatha/6-5, 180). Atkins averaged 23.4 points, 6.0 assists, 5.1 rebounds and 3.2 steals en route to earning Baltimore Catholic League player-of-the-year honors and first team all-Baltimore Metro honors. Dragicevich led his Glenbrook North squad to a 23-5 record in 2008-09 while averaging 20.9 points, 6.9 rebounds and 3.5 assists and being selected as the Central Suburban League North Player of the Year. Grant will be one of three members from the current Notre Dame men's basketball family who attended DeMatha, which also is the alma mater of Brey and assistant Rod Balanis. As a junior, he averaged 7.1 points, 6.2 rebounds and 6.0 assists and led his team to a final 32-4 mark and the Washington Catholic Athletic Conference regular-season and tournament titles.

#### It's Academic

- The Irish finished the 2009 fall semester with a 2.966 grade point average. The Irish starting five posted a GPA of 3.150 with four of five starters earning better than a 3.00. **Tim Abromaitis** led the way with 3.834, while **Luke Harangody** had a 3.133.
- Notre Dame has achieved a GPA of 3.00 and above in nine of the last 12 semesters and its cumulative grade index has been above a 3.00 in 11 consecutive semesters spanning five-and-a-half years.
- Members of the 2008-09 Irish squad earned a 3.151 following the 2008 fall semester, and, for the academic year, produced a 3.165 GPA.
- Notre Dame won the BIG EAST Academic Sport Excellence Award for men's basketball for the second time in as many years last season. The BIG EAST began recognizing the highest collective grade-point averages in each conference sport in 2008. The Irish men's basketball team has won it each of the two years it has been presented and joined two other Notre Dame squads (men's swimming and diving and women's tennis) as recipients in 2009.
- Seven players were named to the 2008-09 BIG EAST Academic All-Star Team, while 10 of the 14 members of the squad earned a grade point average of 3.00 or better in the spring semester.

#### **Trends Under Brev**

• Under Irish head coach Mike Brey, Notre Dame always has been a team that has had a high number of assists and very few turnovers. Here's a look a the Irish under Brey:

|         | <u>FGs</u> | Assts | TOs | Asst/Bskt | Asst/TO |
|---------|------------|-------|-----|-----------|---------|
| 2000-01 | 814        | 527   | 434 | .647      | 1.21    |
| 2001-02 | 934        | 629   | 435 | .673      | 1.45    |
| 2002-03 | 917        | 558   | 446 | .609      | 1.25    |
| 2003-04 | 766        | 434   | 329 | .567      | 1.32    |
| 2004-05 | 671        | 415   | 341 | .618      | 1.22    |
| 2005-06 | 772        | 468   | 364 | .606      | 1.29    |
| 2006-07 | 869        | 552   | 414 | .635      | 1.33    |
| 2007-08 | 914        | 608   | 429 | .665      | 1.42    |
| 2008-09 | 988        | 601   | 343 | .608      | 1.75    |
| 2009-10 | 718        | 469   | 271 | .653      | 1.73    |

| Irish On The Road Under Brey |        |         |         |  |  |  |
|------------------------------|--------|---------|---------|--|--|--|
|                              | Away   | Neutral | Overall |  |  |  |
| 2009-10                      | 1-5    | 1-1     | 2-6     |  |  |  |
| 2008-09                      | 3-8    | 3-4     | 6-12    |  |  |  |
| 2007-08                      | 5-4    | 3-4     | 8-8     |  |  |  |
| 2006-07                      | 3-5    | 3-3     | 6-8     |  |  |  |
| 2005-06                      | 4-7    | 0-2     | 4-9     |  |  |  |
| 2004-05                      | 4-6    | 0-1     | 4-7     |  |  |  |
| 2003-04                      | 6-5    | 2-1     | 8-6     |  |  |  |
| 2002-03                      | 4-5    | 6-3     | 10-8    |  |  |  |
| 2001-02                      | 8-4    | 5-3     | 13-7    |  |  |  |
| 2000-01                      | 6-4    | 2-2     | 8-6     |  |  |  |
| Totals                       | 44-53  | 25-24   | 69-77   |  |  |  |
|                              | (.454) | (.510)  | (.473)  |  |  |  |



#### **Irish Record Watch (Career)**

| SCORING         1. Austin Carr       1968-71       2,560       1. Tom Hawkins       1956-59         2. Luke Harangody       2006-present       2,425       2. Luke Harangody       2006-prese         3. Adrian Dantley       1973-76       2,223       3. Walter Sahm       1962-65         4. Chris Thomas       2001-05       2,195       4. LaPhonso Ellis       1988-92         5. Pat Garrity       1994-98       2,085       5. Robert Whitmore       1966-69         SCORING AVERAGE         1. Austin Carr       1968-71       34.6       1. Walter Sahm       1962-65         2. Adrian Dantley       1973-76       25.8       2. Tom Hawkins       1956-59  | 1,146<br>1,075           |
|--|--------------------------|
| 2. Luke Harangody       2006-present       2,425       2. Luke Harangody       2006-prese         3. Adrian Dantley       1973-76       2,223       3. Walter Sahm       1962-65         4. Chris Thomas       2001-05       2,195       4. LaPhonso Ellis       1988-92         5. Pat Garrity       1994-98       2,085       5. Robert Whitmore       1966-69         SCORING AVERAGE         1. Austin Carr       1968-71       34.6       1. Walter Sahm       1962-65  | <b>1,198</b> 1,146 1,075 |
| 3. Adrian Dantley       1973-76       2,223       3. Walter Sahm       1962-65         4. Chris Thomas       2001-05       2,195       4. LaPhonso Ellis       1988-92         5. Pat Garrity       1994-98       2,085       5. Robert Whitmore       1966-69         SCORING AVERAGE         1. Austin Carr       1968-71       34.6       1. Walter Sahm       1962-65  | 1,146<br>1,075           |
| 4. Chris Thomas       2001-05       2,195       4. LaPhonso Ellis       1988-92         5. Pat Garrity       1994-98       2,085       5. Robert Whitmore       1966-69         SCORING AVERAGE         1. Austin Carr       1968-71       34.6       1. Walter Sahm       1962-65   | 1,075                    |
| 5. Pat Garrity       1994-98       2,085       5. Robert Whitmore       1966-69         SCORING AVERAGE         1. Austin Carr       1968-71       34.6       1. Walter Sahm       1962-65   | ,                        |
| SCORING AVERAGE         REBOUNDING AVERAGE           1. Austin Carr         1968-71         34.6           1. Walter Sahm         1962-65  | 1.042                    |
| 1. Austin Carr 1968-71 34.6 1. Walter Sahm 1962-65   | 1,043                    |
| 1. Water Saimi   |                          |
| 2. Adrian Dantley 1973-76 25.8 2 Tom Hawkins 1956-59   | 16.9                     |
|  | 16.7                     |
| 3. Tom Hawkins 1956-59 23.0 3. Ron Reed 1962-65  | 14.3                     |
| 4. John Shumate 1972-74 22.6 4. Michael Graney 1957-60   | 13.3                     |
| 5. Troy Murphy 1998-01 21.4 5. Robert Whitmore 1966-69   | 12.4                     |
| 6. Bob Arnzen 1966-69 20.3 6. John Shumate 1972-74   | 11.6                     |
| 7. Luke Harangody 2006-present 19.6 7. Bob Arnzen 1966-69  | 11.5                     |
| 8. Ron Reed 1962-65 18.9 8. LaPhonso Ellis 1988-92   | 11.1                     |
| 9. Pat Garrity 1994-98 18.8 9. Collis Jones 1968-71  | 10.4                     |
| Robert Whitmore 1966-69 18.8 10. Ryan Humphrey 2000-02   | 10.0                     |
| 11. Troy Murphy 1998-01  | 9.8                      |
| FIELD GOALS MADE Adrian Dantley 1973-76  | 9.8                      |
| 1. Austin Carr 1968-71 1,017 <b>13. Luke Harangody 2006-prese</b>  |                          |
| 2. Luke Harangody 2006-present 917 14. Armand Reo 1959-62  | 9.3                      |
| 3. Adrian Dantley 1973-76 804  | 9.3                      |
|  |                          |
| -1   | 022                      |
| 1. Chilis Montas 2001 03   | 833                      |
| 2. Tory Jackson 2006-prese FIELD GOALS ATTEMPTED 3. David Rivers 1984-88   |                          |
| 3. Bavia lavers  | 586                      |
| in this displacement of the second se | 549                      |
| , J. Martin ingcisby 1997 01   | 526                      |
| 3. Chris Thomas 2001-05 1,863  |                          |
| 4. Tom Hawkins 1956-59 1,636 <b>ASSISTS AVERAGE</b>  |                          |
| 5. David Rivers 1984-88 1,593 1. Chris Thomas 2001-05  | 6.5                      |
| 2. Doug Gottlieb 1995-96   | 5.7                      |
| FREE THROWS MADE 3. Jackie Meehan 1968-71  | 5.3                      |
| 1. Adrian Dantley 1973-76 615 <b>4. Tory Jackson 2006-prese</b>  |                          |
| 2. Troy Murphy 1998-01 587 5. David Rivers 1984-88   | 5.0                      |
| 3. David Rivers 1984-88 583 6. Tim Singleton 1987-91   | 4.9                      |
| <b>4. Luke Harangody 2006-present 551</b> 7. Martin Ingelsby 1997-01   | 4.3                      |
| 5. Austin Carr 1968-71 526 8. Elmer Bennett 1988-92  | 4.2                      |
| 6. Pat Garrity 1994-98 489 9. Rich Branning 1976-80  | 4.1                      |
| 7. Chris Thomas 2001-05 467 10. John Paxson 1979-83  | 3.7                      |
| 8. Kelly Tripucka 1977-81 461  |                          |
| 9. Donald Royal 1983-87 449 THREE-POINT FIELD GOAL PERCEN  | NTAGE (Min. 120 Att      |
| 10. Jack Stephens 1952-55 426 1. Joe Fredrick 1986-90  | .490                     |
| 2. Tim Abromaitis 2007-prese   | nt .471                  |
| FREE THROWS ATTEMPTED 3. Kyle McAlarney 2005-09  | .434                     |
| 1. Adrian Dantley 1973-76 769 4. Ryan Ayers 2005-09  | .424                     |
| 2. Troy Murphy 1998-01 755 Martin Ingelsby 1997-01   | .424                     |
| 3. David Rivers 1984-88 717 6. Chris Quinn 2002-06   | .417                     |
| <b>4. Luke Harangody 2006-present 705</b> 7. David Graves 1998-02  | .411                     |
| 4. Luke Harangouy 2000-present 703   | .409                     |
| 5. Jack Stephens 1992-99 000 0 David Pirars 1004 00  | .406                     |
| 0.1at Gaility 1554-50 055  | .406                     |
| 7.7dstiff Call 1500-71 040   | .100                     |
| 8. Tom Hawkins 1956-59 583   |                          |
|  |                          |
| 9. Kelly Tripucka 1977-81 578<br>10. Donald Royal 1983-87 576  |                          |



| BLOCKED SHOTS                                |                             |                   |     |
|--|-----------------------------|-------------------|-----|
| 1. Jordan Cornette                           | 2001-05                     |                   | 201 |
| 2. LaPhonso Ellis                            | 1988-92                     |                   | 200 |
| 3. Ryan Humphrey                             | 2000-02                     |                   | 166 |
| 4. Torin Francis                             | 2002-06                     |                   | 157 |
| 5. Troy Murphy                               | 1998-91                     |                   | 126 |
| 6. Rob Kurz                                  | 2004-08                     |                   | 122 |
| 7. Matt Gotsch                               | 1993-97                     |                   | 97  |
| 8. Luke Harangody                            | 2006-present                |                   | 94  |
| 9. Phil Hickey                               | 1995-99                     |                   | 84  |
| DLOCKED SHOT AVED                            | ACE                         |                   |     |
| BLOCKED SHOT AVER  1. Ryan Humphrey          | 2000-02                     |                   | 2.8 |
| 2. LaPhonso Ellis                            | 1988-92                     |                   | 2.0 |
| 3. Jordan Cornette                           | 2001-04                     |                   | 1.6 |
| 4. Torin Francis                             | 2001-04                     |                   | 1.4 |
| 5. Troy Murphy                               | 1998-01                     |                   | 1.3 |
| 6. Rob Kurz                                  | 2004-08                     |                   | 1.1 |
| 7. Matt Gotsch                               | 1993-97                     |                   | 1.0 |
| 8. Phil Hickey                               | 1995-99                     |                   | 0.8 |
| Luke Harangody                               | 2006-present                |                   | 0.8 |
| 10. Tracy Jackson                            | 1977-81                     |                   | 0.7 |
| 10. Hacy Jackson                             | 1977 01                     |                   | 0.7 |
| STEALS                                       |                             |                   |     |
| 1. Chris Thomas                              | 2001-05                     |                   | 244 |
| 2. David Graves                              | 1998-02                     |                   | 202 |
| 3. David Rivers                              | 1984-88                     |                   | 201 |
| 4. Tory Jackson                              | 2006-present                |                   | 189 |
| 5. Chris Quinn                               | 2002-06                     |                   | 155 |
|  |                             |                   |     |
| STEALS AVERAGE                               |                             |                   |     |
| 1. Chris Thomas                              | 2001-04                     |                   | 1.9 |
| 2. David Rivers                              | 1984-88                     |                   | 1.7 |
| 3. David Graves                              | 1998-02                     |                   | 1.6 |
| 4. Tory Jackson                              | 2006-present                |                   | 1.5 |
| 5. Doug Gottlieb                             | 1995-96                     |                   | 1.3 |
| Ryan Hoover                                  | 1992-96                     |                   | 1.3 |
| Chris Quinn                                  | 2002-05                     |                   | 1.3 |
| Tim Singleton                                | 1987-91                     |                   | 1.3 |
| Bill Hanzlik                                 | 1976-80                     |                   | 1.3 |
| GAMES STARTED                                |                             |                   |     |
| 1. Chris Thomas                              | 2001-05                     | 128               |     |
| 2. Matt Carroll                              | 1999-03                     | 125               |     |
| 3. David Rivers                              | 1984-88                     | 116               |     |
| 4. Torin Francis                             | 2002-06                     | 113               |     |
| Tory Jackson                                 | 2002-00<br>2006-present     | 113               |     |
| 6. Pat Garrity                               | 1994-98                     | 111               |     |
| 7. Luke Harangody                            | 2006-present                | 108               |     |
| 8. David Graves                              | 1998-02                     | 107               |     |
|  |                             | -                 |     |
| CAMES DI AVED                                |                             |                   |     |
| GAMES PLAYED  1. Matt Carroll                | 1000 02                     | 122               |     |
|  | 1999-03                     | 133               |     |
| 2. David Graves                              | 1998-02                     | 130               |     |
| 3. Chris Thomas                              | 2001-05                     | 128               |     |
| Luke Zeller                                  | 2005-09                     | 128               |     |
| 5. Harold Swanagan                           | 1998-02                     | 127               |     |
| Tory Jackson 7 Jordan Cornette               | <b>2006-present</b> 2001-05 | <b>127</b>        |     |
| 7. Jordan Cornette<br>8. Elmer Bennett       | 1988-92                     | 126<br>124        |     |
|  | 2006-present                | 124<br><b>124</b> |     |
| <b>Luke Harangody</b><br>10. Martin Ingelsby | 1997-01                     | 123               |     |
| Torrian Jones                                |                             |                   |     |
|  | 2000-04                     | 177               |     |
|  | 2000-04                     | 123<br>123        |     |
| Chris Quinn<br>2009-10 Notre Dame Mei        | 2002-06                     | 123               |     |

#### Miscellaneous Irish Stats...

| Career Games In Doubl<br>Luke Harangody<br>Tory Jackson<br>Ben Hansbrough<br>Tim Abromaitis<br>Tyrone Nash<br>Jonathan Peoples<br>Joey Brooks | le Figures 111 50 44 (18 at Notre Dame) 23 12 5 |
|---|---|
| Career Games With 30-<br>Luke Harangody<br>Tim Abromaitis   | Plus Points 14 2                                |

| <b>Career Games With</b> | <b>20-Plus Points</b> |
|--------------------------|-----------------------|
| 1 1 11 1                 | ( )                   |

| Luke Harangody   | 63                  |
|------------------|---------------------|
| Tim Abromaitis'  | 7                   |
| Ben Hansbrough   | 5 (1 at Notre Dame) |
| Tory Jackson     | 4                   |
| Jonathan Peoples | 1                   |

#### **Career Games With 20-Plus Rebounds** Luke Harangody 1

| Career Games With | 10-Plus Rebounds    |
|-------------------|---------------------|
| Luke Harangody    | 64                  |
| Tyrone Nash ´     | 3                   |
| Tory Jackson      | 1                   |
| Carleton Scott    | 1                   |
| Ben Hansbrough    | 1 (1 at Notre Dame) |
| Tim Ahromaitis    | 1                   |

#### **Career Games With 10-Plus Assists**

| lory Jackson   |                     |
|----------------|---------------------|
| Ben Hansbrough | 2 (2 at Notre Dame) |

# Career Double-DoublesLuke Harangody63Tory Jackson3Ben Hansbrough2 (2 at Notre Dame)Tyrone Nash1Tim Abromaitis1

#### Number of Career Games ... Led Irish In

| Tim Abromaitis | 5  | Tory Jackson    |    |
|----------------|----|-----------------|----|
| Scoring        | 4  | Scoring         | 6  |
| Blocks         | 3  | Assists         | 89 |
| Steals         | 4  | Steals          | 63 |
| Assists        | 1  | Rebounds        | 3  |
| Rebounds       | 3  | Blocks          | 10 |
| Joey Brooks    |    | Tyrone Nash     |    |
| Steals         | 2  | Steals          | 8  |
|                |    | Blocks          | 14 |
| Ben Hansbroug  | ξh | Rebounds        | 5  |
| Scoring        | 2  | Assists         | 4  |
| Rebounds       | 1  |                 |    |
| Assists        | 12 | Jonathan People | es |
| Steals         | 10 | Scoring         | 1  |
| Blocks         | 2  | Steals          | 16 |
|                |    | Assists         | 5  |
| Luke Harangod  | ly | Blocks          | 5  |
| Scoring        | 70 |                 |    |
| Rebounds       | 77 | Carleton Scott  |    |
| Blocks         | 41 | Blocks          | 14 |
| Steals         | 17 | Steals          | 2  |
| Assists        | 5  | Rebounds        | 2  |
|                |    |                 |    |



#### Notre Dame Highs and Lows Under Mike Brey

| Notre Dame rights and Lows Under Mike brey   |
|--|
| Notre Dame – Team Game Highs (1st Half) Points   |
| 24 vs. Syracuse (1/30/07)<br>Field Goals Attempted   |
| 43 vs. Syracuse (1/30/07) Field Goal Percentage  |
| Turnovers  |
| Notre Dame – Team Game Highs (2nd Half) Points   |
| 3 PT Field Goals Made  |
| 3 PT Field Goals Percentage . 75.0% (6-8) vs. Connecticut (2/21/05) Free Throws Made   |
| Assists  |
|  |
| Fouls  |
| Notre Dame – Team Game Highs (Total)  Points   |
| Free Throws Made   |
| Total Rebounds       64 vs. Georgetown (2/9/02)         Offensive Rebounds       24 vs. Seton Hall (1/8/01)         Defensive Rebounds       41 vs. Northern Illinois (12/8/07)*         Assists       32 vs. Canisius (12/19/00)*#         Steals       26 vs. New Hampshire (11/16/01)*#         Blocked Shots       19 vs. Belmont (12/17/02)*# |
| Turnovers  |
|  |

| Notre Dame – Team Game Lows (1st Half)   |
|--|
| Points   |
| Field Goals Made   |
| Field Goals Attempted 21 vs. Canisius College (12/22/01)   |
| Field Goal Percentage 18.8% (6-32) vs. Connecticut (2/21/04) 3 PT Field Goals Made                           |
| 3 PT Field Goals Made  |
| 3 PT Field Goals Attempted   |
| 0.0% (0-10) vs. Michigan (12/3/05)*  Free Throws Made  |
| Free Throws Made 0 on eight occasions  |
| Free Throws Attempted  |
| Total Rebounds 9 vs. UCF (12/6/09)*  |
| Offensive Rebounds 0 vs. West Virginia (1/9/10)*   |
| Defensive Rebounds   |
| Assists  |
| Blocked Shots 0 on 29 occasions  |
| Turnovers  |
| Fouls  |
| Notre Dame – Team Game Lows (2nd Half)   |
| Points   |
| Field Goals Made   |
| Field Goal Percentage 21.4% (6-28) vs. Harvard (11/19/04)*   |
| 3 PT Field Goals Made 0 vs. Loyola Marymount (11/22/08)  |
|  |
| 3 PT Field Goals Attempted 3 vs. Lovola Marymount (11/22/08)   |
|  |
| 3 PT Field Goals Percentage 0.0% (0-6) vs. Providence (1/31/08)* Free Throws Made 0 vs. Pittsburgh (1/12/04) |
|  |
| Free Throws Attempted 0 vs. Indiana (11/24/08)   |
| Free Throw Percentage  |
| Total Rebounds   |
| Defensive Rebounds   |
| Assists  |
| Steals   |
| Turnovers  |
| Fouls3 on three occasions  |
| Notre Dame – Team Game Lows (Total)  |
| Points   |
| Field Goals Made   |
|  |
| Field Goal Percentage 24.5% (13-53) vs. Washington State (3/22/08) 3 PT Field Goals Made                     |
| 3 PT Field Goals Made 1 vs. Pittsburgh (2/3/01)  |
| 3 PT Field Goals Attempted   |
| 3 PT Field Goals Attempted   |
| Free Throws Attempted  |
| 4 vs. Connecticut (1/24/09)*<br>Free Throw Percentage 20.0% (1-5) vs. Connecticut (2/28/09)                  |
| Total Rebounds   |
| Offensive Rebounds   |
| Defensive Rebounds   |
| Assists  |
| Blocked Shots  |
| Turnovers 2 vs. DePaul (1/23/10)*  |

<sup>\*</sup> Indicates game played at the Purcell Pavilion, Notre Dame, Ind. # Indicates school record



#### Opponent Highs and Lows Under Mike Brey

| Opponent – Team Game Highs (1st Half)  |
|--|
| Points   |
| Field Goals Made23, Arizona (3/27/03)  |
| Field Goals Attempted 44, Georgetown (3/4/01)*   |
| Field Goal Percentage  |
| 3 PT Field Goals Made  |
| 9, Lehigh (11/27/06)*  |
| 3 PT Field Goals Attempted   |
| 3 PT Field Goal Percentage81.8% (9-11), Lehigh (11/26/06)*   |
| Free Throws Made   |
| Free Throws Attempted  |
| Free Throw Percentage  |
| Total Rebounds   |
| Offensive Rebounds   |
| Assists  |
| Steals 9, Miami (Fla.) (2/23/02)   |
| 9, Marquette (1/12/08)   |
| Blocked Shots  |
| Turnovers  |
| Fouls  |
| TodisTo, twice   |
| Opponent – Team Game Highs (2nd Half)  |
| Points   |
| Field Goals Made21, Syracuse (2/24/08)*  |
| Field Goals Attempted  |
| Field Goal Percentage 68.2% (15-22), American (12/21/03)*  |
| 3 PT Field Goals Made  |
|  |
| 3 PT Field Goals Attempted 22, Tennessee Tech (12/17/00)*  |
| 3 PT Field Goal Percentage 100.0% (3-3), Seton Hall (2/5/03)   |
| Free Throws Made24, Pittsburgh (2 OT) (1/4/06)   |
| Free Throws Attempted39, Pittsburgh (2 OT) (1/4/06)  |
| Free Throw Percentage  |
|  |
| Total Rebounds   |
| Total Rebounds   |
| Total Rebounds   |
| Total Rebounds       38, Georgetown (4 OT) (2/9/02)         Offensive Rebounds       16, Syracuse (2/24/08)*         Defensive Rebounds       27, Georgetown (4 OT) (2/9/02)         Assists       19, Pittsburgh (2 OT) (1/4/06)  |
| Total Rebounds       38, Georgetown (4 OT) (2/9/02)         Offensive Rebounds       16, Syracuse (2/24/08)*         Defensive Rebounds       27, Georgetown (4 OT) (2/9/02)         Assists       19, Pittsburgh (2 OT) (1/4/06)         Steals       9, on two occasions   |
| Total Rebounds       38, Georgetown (4 OT) (2/9/02)         Offensive Rebounds       16, Syracuse (2/24/08)*         Defensive Rebounds       27, Georgetown (4 OT) (2/9/02)         Assists       19, Pittsburgh (2 OT) (1/4/06)         Steals       9, on two occasions         Blocked Shots       11, Georgetown (4 OT) (2/9/02)  |
| Total Rebounds       38, Georgetown (4 OT) (2/9/02)         Offensive Rebounds       16, Syracuse (2/24/08)*         Defensive Rebounds       27, Georgetown (4 OT) (2/9/02)         Assists       19, Pittsburgh (2 OT) (1/4/06)         Steals       9, on two occasions         Blocked Shots       11, Georgetown (4 OT) (2/9/02)         Turnovers       15, New Hampshire (11/16/01)*  |
| Total Rebounds       38, Georgetown (4 OT) (2/9/02)         Offensive Rebounds       16, Syracuse (2/24/08)*         Defensive Rebounds       27, Georgetown (4 OT) (2/9/02)         Assists       19, Pittsburgh (2 OT) (1/4/06)         Steals       9, on two occasions         Blocked Shots       11, Georgetown (4 OT) (2/9/02)  |
| Total Rebounds       38, Georgetown (4 OT) (2/9/02)         Offensive Rebounds       16, Syracuse (2/24/08)*         Defensive Rebounds       27, Georgetown (4 OT) (2/9/02)         Assists       19, Pittsburgh (2 OT) (1/4/06)         Steals       9, on two occasions         Blocked Shots       11, Georgetown (4 OT) (2/9/02)         Turnovers       15, New Hampshire (11/16/01)*         Fouls       20, Seton Hall (2/18/06)   |
| Total Rebounds       38, Georgetown (4 OT) (2/9/02)         Offensive Rebounds       16, Syracuse (2/24/08)*         Defensive Rebounds       27, Georgetown (4 OT) (2/9/02)         Assists       19, Pittsburgh (2 OT) (1/4/06)         Steals       9, on two occasions         Blocked Shots       11, Georgetown (4 OT) (2/9/02)         Turnovers       15, New Hampshire (11/16/01)*         Fouls       20, Seton Hall (2/18/06)    Opponent – Team Game Highs (Total)   |
| Total Rebounds       38, Georgetown (4 OT) (2/9/02)         Offensive Rebounds       16, Syracuse (2/24/08)*         Defensive Rebounds       27, Georgetown (4 OT) (2/9/02)         Assists       19, Pittsburgh (2 OT) (1/4/06)         Steals       9, on two occasions         Blocked Shots       11, Georgetown (4 OT) (2/9/02)         Turnovers       15, New Hampshire (11/16/01)*         Fouls       20, Seton Hall (2/18/06)         Opponent – Team Game Highs (Total)         Points       111, Georgetown (4 OT) (2/9/02) |
| Total Rebounds   |

| Opponent – Team Game Lows (1st Half)  |
|---|
| Points  |
| Field Goals Made  |
| Field Goals Attempted   |
| Field Goal Percentage20.7% (6-29), Pittsburgh (1/12/02)   |
| 3 PT Field Goals Made   |
| 3 PT Field Goals Attempted  |
| 3 PT Field Goal Percentage0.0%, on 10 occasions   |
| Free Throws Made  |
| Free Throws Attempted   |
| Free Throw Percentage   |
| Offensive Rebounds  |
| Defensive Rebounds 5, Fordham, (12/28/05)*  |
| Assists   |
| Steals  |
| Blocked Shots   |
| Turnovers   |
| Fouls   |
|   |
|   |
| Opponent – Team Game Lows (2nd Half)  |
| Points  |
| Field Goals Made  |
| Field Goals Attempted   |
| Field Goal Percentage   |
| 3 PT Field Goals Attempted  |
| 3 PT Field Goal Percentage  |
| Free Throws Made  |
|   |
| Free Throws Attempted   |
|   |
| Free Throw Percentage 0.0% (0-1), Monmouth (1/25/01)  |
|   |
| Total Rebounds  |
| Offensive Rebounds  |
| Defensive Rebounds  |
| Assists   |
| Steals  |
| Blocked Shots   |
|   |
| Fouls   |
| Touis4, on four occasions   |
| Opponent – Team Game Lows (Total)   |
| Points  |
| Field Goals Made12, Bucknell (11/22/02)*  |
| Field Goals Attempted35, Rutgers (3/1/03)   |
| Field Goal Percentage 21.1% (12-57), Bucknell (11/22/02)*   |
| 3 PT Field Goals Made   |
| 3 PT Field Goals Attempted  |
| 3 PT Field Goal Percentage5.9% (1-17), Cincinnati (11/24/00) Free Throws Made0, Charleston Southern (11/26/04)* |
| Free Throws Attempted   |
| Free Throw Percentage 0.0% (0-0), Charleston Southern (11/26/04)*   |
| Total Rebounds  |
| Offensive Rebounds  |
| 3. West Virginia (2/1/06)   |
| Defensive Rebounds  |
| 13, Winston-Salem St. (11/29/06)  |
| Assists   |
| Steals  |
| Blocked Shots   |
| Turnovers   |
| Fouls   |
|   |

<sup>\*</sup> Indicates game played at the Purcell Pavilion, Notre Dame, Indi



#### Notre Dame Highs and Lows in a BIG EAST Game

| Notre Dame – BIG EAST Team G   | ame Highs (1st Half)                             |
|--|--|
| Points   | 61 vs. Syracuse (1/30/07)                        |
| Field Goals Made   | 24 vs. Syracuse (1/30/07)                        |
| Field Goals Attempted  | 43 vs. Syracuse (1/30/07)                        |
| Field Goal Percentage 75.0%  | 5 (18-24) vs. West Virginia (1/9/10)*            |
| 3 PT Field Coals Made  |  |
|  |  |
| 2 DT E' 11 C 1 Au 1 1  |  |
| 3 PT Field Goals Attempted   |  |
| 3 PT Field Goals Percentage . 85   | 7% (6-7) vs. West Virginia (1/9/10)*             |
| Free Throws Made   |  |
|  |  |
| Free Throw Percentage  | 100.0% on 10 occasions                           |
| Total Rebounds   | 29 vs. Connecticut (1/5/08)                      |
| Offensive Rebounds   |  |
| Defensive Rebounds   |  |
| Assists  | 17 vs. West Virginia (1/9/10)*                   |
| Steals   |  |
| Blacked Shots  |  |
| DIOCREU SHOIS  | 7 vs. West Virginia (1/19/05)                    |
| т  | / vs. vvest viiginia (1/19/05)                   |
| lurnovers  | 12 vs. St. John's (1/23/07)                      |
| Fouls  | 11 vs. Villanova (1/8/05)*                       |
| N ( D DICEASTE C   | 11.1 (0.111.10                                   |
| Notre Dame – BIG EAST Team G   | ame Highs (2nd Hair)                             |
| Points   |  |
| Field Goals Made   | 24 vs. Pittsburgh (1/4/06)                       |
| Field Goals Attempted  | 63 vs. Georgetown (2/9/02)                       |
| Field Goal Percentage  | 69.2% vs. Cincinnati (1/25/08)*                  |
| 3 PT Field Goals Made  | 11 vs. St. John's (3/6/04)                       |
| 3 PT Field Goals Attempted   |  |
| 3 PT Field Goals Percentage 71.  | 4% (6-8) vs. Connecticut (2/21/05)               |
| Free Throws Made   |  |
| Free Throws Attempted  |  |
| Free Throw Percentage 100  | 0.0% (13-13) vs. Villanova (1/8/05)*             |
| 100  | 0.0% (4-4) vs. Marquette (1/26/09)*              |
| Total Pohounds   |  |
|  |  |
| Defensive Released   |  |
| Delensive Repounds   | 27 vs. Georgetown (3/4/04)*                      |
| A : - 1 -  |  |
| Assists  |  |
| AssistsSteals  | 6 vs. Villanova (1/17/07)                        |
| Assists  | 6 vs. Villanova (1/17/07)<br>4 on four occasions |
| Assists  |  |
| Assists Steals Blocked Shots Turnovers Fouls  Notre Dame – BIG EAST Team G Points Field Goals Made Field Goals Attempted   |  |
| Assists  |  |
| Assists. Steals. Blocked Shots. Turnovers. Fouls.  Notre Dame – BIG EAST Team G Points. Field Goals Made. Field Goals Attempted. Field Goal Percentage   |  |
| Assists. Steals. Blocked Shots. Turnovers. Fouls.  Notre Dame – BIG EAST Team G Points. Field Goals Made. Field Goals Attempted. Field Goal Percentage   |  |
| Assists. Steals. Blocked Shots. Turnovers. Fouls.  Notre Dame – BIG EAST Team G Points. Field Goals Made. Field Goals Attempted. Field Goal Percentage   |  |
| Assists Steals Blocked Shots Turnovers Fouls  Notre Dame – BIG EAST Team G Points Field Goals Made Field Goals Attempted Field Goal Percentage 66.7 3 PT Field Goals Made 3 PT Field Goals Attempted   |  |
| Assists. Steals. Blocked Shots. Turnovers. Fouls.  Notre Dame – BIG EAST Team G Points. Field Goals Made. Field Goals Attempted. Field Goal Percentage   |  |
| Assists. Steals. Blocked Shots. Turnovers. Fouls.  Notre Dame – BIG EAST Team G Points. Field Goals Made. Field Goals Attempted. Field Goal Percentage   |  |
| Assists. Steals. Blocked Shots. Turnovers. Fouls.  Notre Dame – BIG EAST Team G Points. Field Goals Made. Field Goals Attempted. Field Goal Percentage   |  |
| Assists. Steals. Blocked Shots. Turnovers. Fouls.  Notre Dame – BIG EAST Team G Points Field Goals Made Field Goals Attempted Field Goal Percentage.  3 PT Field Goals Attempted. 3 PT Field Goals Attempted. 3 PT Field Goals Percentage. Free Throws Made Free Throws Attempted. |  |
| Assists. Steals. Blocked Shots. Turnovers. Fouls.  Notre Dame – BIG EAST Team G Points. Field Goals Made. Field Goals Attempted. Field Goals Percentage  |  |
| Assists  |  |
| Assists. Steals. Blocked Shots. Turnovers. Fouls.  Notre Dame – BIG EAST Team G Points Field Goals Made Field Goals Attempted Field Goal Percentage  |  |
| Assists. Steals. Blocked Shots. Turnovers. Fouls.  Notre Dame – BIG EAST Team G Points Field Goals Made Field Goals Attempted Field Goal Percentage  |  |

<sup>\*</sup>Indicates game played at the Joyce Center, Notre Dame, Ind. #Indicates school record

| Notre Dame – BIG EAST Team Game Lows (1st Half)   |
|---|
| D 1   |
| Points  |
| Field Goals Made 6 vs. Connecticut (2/21/04)  |
| 6 vs. Cincinnati (1/15/08)*   |
| Field Goals Attempted   |
| Field Goal Percentage 18.8% (6-32) vs. Connecticut (2/21/04)  |
| 3 PT Field Goals Made   |
| 0 vs. Connecticut (1/12/99) 3 PT Field Goals Attempted  |
| 3 PT Field Goals Attempted  |
| 3 PT Field Goals Percentage 8.3% (1-12) vs. Providence (1/21/03) Free Throws Made 0 on seven occasions  |
|   |
| Free Throws Attempted   |
| Total Dalacurada 10 vs. Dittalacurada (2/0/02)*   |
| Total Rebounds  |
| Defensive Rebounds  |
| Assists   |
| Steals 0 on five occasions  |
| Blocked Shots   |
| Turnovers   |
| Fouls   |
| 10dis   |
| Notre Dame – BIG EAST Team Game Lows (2nd Half)   |
| Points  |
| Field Goals Made  |
| Field Goals Attempted   |
| Field Goal Percentage 26.3% (5-19) vs. West Virginia (1/9/10)*  |
| Field Goal Percentage 26.3% (5-19) vs. West Virginia (1/9/10)* 3 PT Field Goals Made  |
| 0 a Dravidana (1/21/00)*  |
| 3 PT Field Goals Attempted 5 vs. Pittsburgh (1/31/09)   |
| 5 vs. USF (1/5/10)  |
| 3 PT Field Goals Percentage 0.0% (0-6) vs. Providence(1/31/08)*   |
| Free Throws Made 0 vs. Pittsburgh (1/12/04)   |
| Free Throws Attempted   |
| Free Throw Percentage0.0% (0-2) vs. Pittsburgh (1/12/04)  |
| Total Rebounds  |
| Offensive Rebounds3 on nine occasions   |
| Defensive Rebounds  |
| Assists   |
|   |
| Steals  |
|   |
| Blocked Shots0 on 14 occasions  |
| Turnovers   |
|   |
| Turnovers   |
| Turnovers   |
| Turnovers   |
| Turnovers       0 vs. West Virginia (3/10/04)         Fouls       3 vs. West Virginia (1/7/04)*         Notre Dame – BIG EAST Team Game Lows (Total)         Points       48 vs. Georgetown (1/7/06)         Field Goals Made       13 vs. Rutgers (3/1/03) |
| Turnovers   |

<sup>\*</sup>Indicates game played at the Purcell Pavilion, Notre Dame, Ind. #Indicates school record



#### Opponent Highs and Lows in a BIG EAST Game

| 11 6  |  |
|---|--|
| Opponent – BIG EAST Team Game High (1st Half) Points              |  |
| Field Goals Made22, Syracuse (3/4/03)*                            |  |
| Field Goals Attempted44, Georgetown (3/4/01)*                     |  |
| Field Goal Percentage65.2% (15-23), Providence (2/21/96)*         |  |
| 3 PT Field Goals Made   |  |
| 3 PT Field Goals Attempted19, West Virginia (2/2/00)*             |  |
| 19, Syracuse (1/11/06)*   |  |
| 3 PT Field Goals Percentage 100.0% (5-5), Connecticut (2/8/97)*   |  |
| Free Throws Made21, Connecticut (1/12/99)                         |  |
| Free Throws Attempted23, Connecticut (1/12/99)                    |  |
| Free Throw Percentage   |  |
| Total Rebounds33, Connecticut (2/21/04)                           |  |
| Offensive Rebounds14, Georgetown (3/8/03)                         |  |
| Defensive Rebounds21, on three occasions                          |  |
| Assists   |  |
| Steals  |  |
| Blocked Shots   |  |
| Turnovers   |  |
| Fouls   |  |
|   |  |
| Opponent – BIG EAST Team Game High (2nd Half)                     |  |
| Points 68, Georgetown (2/9/02)                                    |  |
| Field Goals Made  |  |
| Field Goals Attempted60, Georgetown (2/9/02)                      |  |
| Field Goal Percentage 66.7 % (20-30), Pittsburgh (3/5/05)*        |  |
| 3 PT Field Goals Made   |  |
|   |  |
| 3 PT Field Goals Attempted20, Miami (2/23/02)                     |  |
| 3 PT Field Goals Percentage 83.3% (5-6), Boston College (3/1/97)  |  |
| Free Throws Made  |  |
| Free Throws Attempted   |  |
| Free Throw Percentage100.0% (14-14), Miami (1/28/00)*             |  |
| Total Rebounds31, Syracuse (2/24/08)*                             |  |
| Offensive Rebounds  |  |
| Defensive Rebounds26, Connecticut (2/21/04)                       |  |
| Assists   |  |
| Steals  |  |
| Blocked Shots   |  |
| Turnovers   |  |
| Fouls   |  |
|   |  |
| Opponent – BIG EAST Team Game High (Total)                        |  |
| Points  |  |
| Field Goals Made41, Syracuse (3/4/03)*                            |  |
| Field Goals Attempted87, Georgetown (1/7/97)                      |  |
| Field Goal Percentage 56.5% (34-60), Syracuse (1/17/04)*          |  |
| 3 PT Field Goals Made   |  |
| 3 PT Field Goals Attempted  |  |
| 3 PT Field Goals Percentage 71.4% (5-7), Seton Hall (2/5/03)      |  |
| Free Throws Made  |  |
| Free Throws Attempted   |  |
| Luca Hauser Daugantaga $0.4.40/(17.10)$ Miamai $(1/2\Gamma/00)$ * |  |

 Free Throw Percentage
 .94.4% (17-18), Miami (1/25/00)\*

 Total Rebounds
 .59, Connecticut (2/21/04)

 Offensive Rebounds
 .32, Georgetown (1/7/97)

 Defensive Rebounds
 .42, Connecticut (1/24/09)\*

 Assists
 .30, Pittsburgh (1/4/06)

 Steals
 .24, Georgetown (2/10/99)\*

 Blocked Shots
 .19, Connecticut (OT) (2/21/06)

 Turnovers
 .23, Villanova (1/6/02)\*

|   | t Half)  |
|---|--|
| Points                                  | Georgetown (3/4/04)*   |
| Field Goals Made 6,                     | Georgetown (2/16/05)*  |
| Field Goals Attempted 19                | Coorgotown (2/16/05)*  |
| Field Goals Attempted                   | 0) Distalourale (1/12/02)  |
| 2 DT 5:-1-1 C1- M1-                     | 9), Pilisburgii (1/12/02)  |
| 3 PT Field Goals Made                   | U on eight occasions   |
| 3 PT Field Goals Attempted2             | . Georgetown (2/1/03)*   |
| 3 PT Field Goals Percentage0.           | 0% on three occasions  |
| Free Throws Made                        | 0 on nine occasions  |
| Free Throws Attempted                   | 0. on four occasions   |
| Free Throw Percentage0                  | 0% on nine occasions   |
| Total Pohounds                          | West Virginia (2/1/06)   |
| Total Rebounds                          | , vvest viigiilia (2/1/00)   |
| Offensive Rebounds                      | Virginia iech (1/20/04)  |
| Defensive Rebounds                      | vvest Virginia (1/9/10)*   |
| Assists                                 |  |
| Steals                                  |  |
| Blocked Shots                           | 0 on nine occasions  |
| Turnovers                               | . 1 on three occasions*  |
| Fouls                                   |  |
|   |  |
| Opponent – BIG EAST Team Game Lows (2r  | d Half)  |
| Points                                  | .21, Rutgers (1/14/03)*  |
| Field Goals Made5                       | , West Virginia (1/9/02)   |
| Field Goals Attempted 17, I             | Boston College (1/9/96)  |
| Field Goal Percentage22.7%              | . West Virginia (1/9/02)   |
| 3 PT Field Goals Made0                  | Connecticut (2/26/01)  |
| 3 PT Field Goals Attempted2             | Connecticut (2/29/01)  |
| 2 DT Field Cools Persontage 0.00/ (0.2) | Connecticut (2/26/03)  |
| 3 PT Field Goals Percentage0.0% (0-3)   | Connecticut (2/26/01)  |
| Free Throws Made                        | U, on three occasions  |
| Free Throws Attempted                   | 0, Pittsburgh (1/29/97)  |
|   | 0, St. John's (1/23/07)  |
| Free Throw Percentage0.                 | 0% on three occasions  |
| Total Rebounds9,                        | West Virginia (3/10/04)  |
| a V                                     | /irginia Tech (2/22/03)*   |
| Offensive Rehounds                      | Most Virginia (2/10/04)  |
| Offensive Rebounds                      | /::-:-:- T!- (2/22/02)*  |
| Delensive Rebounds3, V                  | /irginia iech (2/22/03)**  |
| Assists2                                | Connecticut (3/11/04)  |
| l Ctaala                                | 0 on four occasions  |
| Steals                                  | o, on lour occasions   |
| Blocked Shots                           | 0, on nine occasions   |
| Blocked Shots                           | 0, on nine occasions   |
| Blocked Shots                           | 0, on nine occasions<br>West Virginia (3/10/04)  |
| Blocked Shots                           | 0, on nine occasions<br>West Virginia (3/10/04)<br>0, Pittsburgh (1/31/09)   |
| Blocked Shots                           | 0, on nine occasions<br>West Virginia (3/10/04)<br>0, Pittsburgh (1/31/09)   |
| Blocked Shots                           | 0, on nine occasions<br>West Virginia (3/10/04)<br>0, Pittsburgh (1/31/09)<br>Connecticut (2/21/05)  |
| Blocked Shots                           | 0, on nine occasions<br>West Virginia (3/10/04)<br>0, Pittsburgh (1/31/09)<br>Connecticut (2/21/05)<br>otal)<br>. Georgetown (3/4/04)*   |
| Blocked Shots                           | 0, on nine occasions<br>West Virginia (3/10/04)<br>0, Pittsburgh (1/31/09)<br>Connecticut (2/21/05)<br>otal)<br>. Georgetown (3/4/04)*   |
| Blocked Shots                           | 0, on nine occasions<br>West Virginia (3/10/04)<br>0, Pittsburgh (1/31/09)<br>Connecticut (2/21/05)<br><b>otal)</b><br>Georgetown (3/4/04)*<br>17, Rutgers (1/20/96) *   |
| Blocked Shots                           | 0, on nine occasions<br>West Virginia (3/10/04)<br>0, Pittsburgh (1/31/09)<br>Connecticut (2/21/05)<br><b>otal)</b><br>. Georgetown (3/4/04)*<br>17, Rutgers (1/20/96) *<br>40, Syracuse (2/5/05)  |
| Blocked Shots                           | 0, on nine occasions<br>West Virginia (3/10/04)<br>0, Pittsburgh (1/31/09)<br>Connecticut (2/21/05)<br><b>otal)</b><br>Georgetown (3/4/04)*<br>17, Rutgers (1/20/96) *<br>40, Syracuse (2/5/05)<br>Georgetown (3/4/04)*  |
| Blocked Shots                           | 0, on nine occasions<br>West Virginia (3/10/04)<br>0, Pittsburgh (1/31/09)<br>Connecticut (2/21/05)<br><b>otal)</b><br>Georgetown (3/4/04)*<br>17, Rutgers (1/20/96) *<br>40, Syracuse (2/5/05)<br>Georgetown (3/4/04)*<br>1, Georgetown (2/7/98)  |
| Blocked Shots                           | 0, on nine occasions West Virginia (3/10/04) 0, Pittsburgh (1/31/09) Connecticut (2/21/05)  otal)  Georgetown (3/4/04)* 17, Rutgers (1/20/96) *40, Syracuse (2/5/05) Georgetown (3/4/04)* 1, Georgetown (2/7/98) outh Florida (2/15/06)*   |
| Blocked Shots                           | 0, on nine occasions West Virginia (3/10/04) 0, Pittsburgh (1/31/09) Connecticut (2/21/05)  otal)  Georgetown (3/4/04)*  17, Rutgers (1/20/96)* 40, Syracuse (2/5/05) Georgetown (3/4/04)*  1, Georgetown (2/7/98) outh Florida (2/15/06)* 7, Seton Hall (2/5/03)  |
| Blocked Shots                           | 0, on nine occasions West Virginia (3/10/04) 0, Pittsburgh (1/31/09). Connecticut (2/21/05)  otal)  Georgetown (3/4/04)* 17, Rutgers (1/20/96) *40, Syracuse (2/5/05). Georgetown (3/4/04)* 1, Georgetown (2/7/98) outh Florida (2/15/06)*7, Seton Hall (2/5/03) 1), Seton Hall (2/6/99)   |
| Blocked Shots                           | 0, on nine occasions West Virginia (3/10/04) 0, Pittsburgh (1/31/09). Connecticut (2/21/05)  otal)  Georgetown (3/4/04)* 17, Rutgers (1/20/96) *40, Syracuse (2/5/05). Georgetown (3/4/04)* 1, Georgetown (2/7/98) outh Florida (2/15/06)*7, Seton Hall (2/5/03) 1), Seton Hall (2/6/99)   |
| Blocked Shots                           | 0, on nine occasions West Virginia (3/10/04) 0, Pittsburgh (1/31/09). Connecticut (2/21/05)  otal)  Georgetown (3/4/04)* 17, Rutgers (1/20/96) *40, Syracuse (2/5/05). Georgetown (3/4/04)* 1, Georgetown (2/7/98) outh Florida (2/15/06)*7, Seton Hall (2/5/03) 1), Seton Hall (2/6/99) 1, DePaul (2/2/08)*   |
| Blocked Shots                           | 0, on nine occasions West Virginia (3/10/04) 0, Pittsburgh (1/31/09). Connecticut (2/21/05)  otal)  Georgetown (3/4/04)* 17, Rutgers (1/20/96) * 40, Syracuse (2/5/05). Georgetown (3/4/04)* 1, Georgetown (2/7/98) outh Florida (2/15/06)*7, Seton Hall (2/5/03) 1), Seton Hall (2/6/99) 1, DePaul (2/2/08)* 1, Rutgers (2/25/09)*  |
| Blocked Shots                           | 0, on nine occasions West Virginia (3/10/04) 0, Pittsburgh (1/31/09). Connecticut (2/21/05)  Otal)  Georgetown (3/4/04)* 17, Rutgers (1/20/96) * 40, Syracuse (2/5/05). Georgetown (3/4/04)* 1, Georgetown (2/7/98) outh Florida (2/15/06)*7, Seton Hall (2/5/03) 1), Seton Hall (2/6/99) 1, DePaul (2/2/08)* 1, Rutgers (2/25/09)* Connecticut (2/12/00)*   |
| Blocked Shots                           | 0, on nine occasions West Virginia (3/10/04) 0, Pittsburgh (1/31/09). Connecticut (2/21/05)  otal)  Georgetown (3/4/04)* 17, Rutgers (1/20/96) *40, Syracuse (2/5/05). Georgetown (3/4/04)* 1, Georgetown (2/7/98) outh Florida (2/15/06)*7, Seton Hall (2/5/03) 1), Seton Hall (2/6/99) 1, DePaul (2/2/08)* Connecticut (2/12/00)* 3. DePaul (2/2/08)*  |
| Blocked Shots                           | 0, on nine occasions West Virginia (3/10/04) 0, Pittsburgh (1/31/09). Connecticut (2/21/05)  Otal)  Georgetown (3/4/04)* 17, Rutgers (1/20/96) *40, Syracuse (2/5/05). Georgetown (3/4/04)* 1, Georgetown (2/7/98) outh Florida (2/15/06)*7, Seton Hall (2/5/03) 1), Seton Hall (2/6/99)1, DePaul (2/2/08)*1, Rutgers (2/25/09)* Connecticut (2/12/00)*3, DePaul (2/2/08)* 1-5), Rutgers (2/25/09)*  |
| Blocked Shots                           | 0, on nine occasions West Virginia (3/10/04) 0, Pittsburgh (1/31/09). Connecticut (2/21/05)  otal)  Georgetown (3/4/04)* 17, Rutgers (1/20/96) *40, Syracuse (2/5/05). Georgetown (3/4/04)* 1, Georgetown (2/7/98) outh Florida (2/15/06)*7, Seton Hall (2/5/03) 1), Seton Hall (2/6/99)1, DePaul (2/2/08)*1, Rutgers (2/25/09)* Connecticut (2/12/00)*3, DePaul (2/2/08)* 1-5), Rutgers (2/25/09)* , West Virginia (2/1/06)   |
| Blocked Shots                           | 0, on nine occasions West Virginia (3/10/04) 0, Pittsburgh (1/31/09). Connecticut (2/21/05)  otal)  Georgetown (3/4/04)* 17, Rutgers (1/20/96) *40, Syracuse (2/5/05). Georgetown (3/4/04)* 1, Georgetown (2/7/98) outh Florida (2/15/06)*7, Seton Hall (2/5/03) 1), Seton Hall (2/6/99)   |
| Blocked Shots                           | 0, on nine occasions West Virginia (3/10/04) 0, Pittsburgh (1/31/09). Connecticut (2/21/05)  Otal)  Georgetown (3/4/04)* 17, Rutgers (1/20/96) *40, Syracuse (2/5/05). Georgetown (3/4/04)* 1, Georgetown (2/7/98) outh Florida (2/15/06)*7, Seton Hall (2/5/03) 1), Seton Hall (2/6/99)1, DePaul (2/2/08)*1, Rutgers (2/25/09)* Connecticut (2/12/00)*3, DePaul (2/2/08)* 1-5), Rutgers (2/25/09)* , West Virginia (2/1/06) West Virginia (2/1/06)  |
| Blocked Shots                           | 0, on nine occasions West Virginia (3/10/04) 0, Pittsburgh (1/31/09). Connecticut (2/21/05)  otal)  Georgetown (3/4/04)* 17, Rutgers (1/20/96) * 40, Syracuse (2/5/05). Georgetown (3/4/04)* 1, Georgetown (2/7/98) outh Florida (2/15/06)* 7, Seton Hall (2/5/03) 1), Seton Hall (2/6/99) 1, DePaul (2/2/08)* 1, Rutgers (2/25/09)* Connecticut (2/12/00)* 3, DePaul (2/2/08)* 1-5), Rutgers (2/25/09)* 1-5), Rutgers (2/25/09)* 4, West Virginia (2/1/06) West Virginia (2/1/8/03) 5, Pittsburgh (1/30/02)* 6, Syracuse (2/5/05) |
| Blocked Shots                           | 0, on nine occasions West Virginia (3/10/04) 0, Pittsburgh (1/31/09). Connecticut (2/21/05)  otal)  Georgetown (3/4/04)* 17, Rutgers (1/20/96) * 40, Syracuse (2/5/05). Georgetown (3/4/04)* 1, Georgetown (2/7/98) outh Florida (2/15/06)* 7, Seton Hall (2/5/03) 1), Seton Hall (2/6/99) 1, DePaul (2/2/08)* 1, Rutgers (2/25/09)* Connecticut (2/12/00)* 3, DePaul (2/2/08)* 1-5), Rutgers (2/25/09)* 1-5), Rutgers (2/25/09)* 4, West Virginia (2/1/06) West Virginia (2/1/8/03) 5, Pittsburgh (1/30/02)* 6, Syracuse (2/5/05) |
| Blocked Shots                           | 0, on nine occasions West Virginia (3/10/04) 0, Pittsburgh (1/31/09). Connecticut (2/21/05)  otal)  Georgetown (3/4/04)* 17, Rutgers (1/20/96) *40, Syracuse (2/5/05). Georgetown (3/4/04)* 1, Georgetown (2/7/98) outh Florida (2/15/06)*7, Seton Hall (2/5/03) 1), Seton Hall (2/6/99) 1, DePaul (2/2/08)* 1, DePaul (2/2/08)* 3, DePaul (2/2/08)* 1-5), Rutgers (2/25/09)* Connecticut (2/12/00)* 3, DePaul (2/2/08)* 4, West Virginia (2/1/06) West Virginia (2/18/03) 5, Pittsburgh (1/30/02)* 6, Syracuse (2/5/05)           |

<sup>\*</sup> Indicates game played at the Purcell Pavilion, Notre Dame, Ind.



#### The Last Time ...

| Notre Dame recorded a   | ast time   |
|---|--|
| 30-Point win.   | was on 12/22/09 - ND 101, Bucknell 69 (32 points)*   |
| 40-Point win  |  |
| 50-Point win  | was on 12/28/06 - ND 101, Rider 51 (50 points)   |
| 30-Point loss   | was on 1/7/99 - ND 62, Villanova 93 (31 points)*   |
|   |  |
| Notre Dame shot   |  |
| 60% on FGs  | was on 12/22/09 - 60.7% (37-61) vs. Bucknell (ND 101 - Bucknell 69)*   |
| 65% on FGs  | was on 1/30/02 - 66.7% (34-51) vs. Pittsburgh (ND 89 - Pittsburgh 76)*   |
| 90% on F1s  | was on 1/30/10 – 90.0% (9-10) vs. Rutgers (ND 73 - Rutgers 74)   |
| Notre Dame  |  |
| Won 10 games in a row   | was from 11/24/07 thru 1/5/08 (10 straight)  |
| Won 15 games in a row   |  |
| Won 20 games in a row   | never  |
| Lost 5 games in a row   | was from 1/12/09 thru 2/7/09 (7 straight)  |
| Scored 100 points   | was on 12/22/09 (ND 101 - Bucknell 69)*  |
| - Scored 100 points on the road                                   |  |
| - Scored 100 points at a neutral site                             | was on 3/12/78 (ND 100 - Houston 77) (NCAA First Round, Tulsa, OK)   |
| - Scored 100 points and lost was on 3/20                          | 0/71 (ND 106 - Houston 119) (NCAA Regional Semi-finals at Wichita, KS)   |
| Allowed 100 points  | was on 11/26/08 vs. North Carolina (ND 87 – North Carolina 102)  |
| Scored less than 50 points  | was on 3/22/08 vs. Washington State (ND 41 - Washington State 61)  |
| Allowed less than 50 points                                       | was on 12/22/08 vs. Savannah State (ND 81 - Savannah State 49)*  |
| Played an Overtime Game   | was on 1/12/09 vs. Louisville (ND 73 - Louisville 87)  |
| - Played in a Multi-Overtime Game                                 | was on 3/20/06 vs. Michigan (ND 87 - Michigan 84 - 2OT)  |
| Won on a "last second" shotwas on 3/19/0                          | 9 vs. New Mexico (ND 70 - Pittsburgh 68 - Tory Jackson layup at 00:02)*  |
| Had 5 double figure scorers was on 2/11/10 vs. Seton Hall (ND 87  | – Seton Hall 90) Tory Jackson 25, Tim Abromaitis 18, Luke Harangody 13, Tyrone   |
| 11 16 1 11 () 10 10 10 10 10 10 10 10 10 10 10 10 10              | Nash 13, Ben Hansbrough 10   |
| Had 6 double figure scorers was on 12/14/03 vs. DePaul (ND 82 - L | DePaul 69) Jordan Cornette 17, Chris Thomas 13, Colin Falls 12, Torin Francis 12, Chris  |
| Had 7 dauble figure scores  | Quinn 12, Rick Cornett 10never   |
| Had two double figure rehounders, was an 1/22/10 vs. DePaul (ND.  | 87 - DePaul 77) Luke Harangody 11, Tyrone Nash 10, Ben Hansbrough 10*  |
| Had two players with double doubles was on 1/23/10 vs. Deraul (ND | Paul (ND 87 - DePaul 77) Luke Harangody (24 pts, 11 rebs), Ben Hansbrough  |
| Tiad two players with double-doubles was on 1/25/10 vs. Der       | (15 pts, 10 rebs), Tyrone Nash (13 pts, 10 rebs)*  |
| Had three players with double-doubles, was on 1/23/10 vs. DePaul  | (ND 87 - DePaul 77) Luke Harangody (24 pts, 11 rebs), Ben Hansbrough (15   |
| That three players with aduble adubles, was on 1/25/10 vs. Beraal | pts, 10 rebs), Tyrone Nash (13 pts, 10 rebs)*  |
| Had two 30-point scorers was on 2/18/06 y                         | s. Seton Hall (ND 102 - Seton Hall 91) Chris Quinn - 34, Colin Falls - 32  |
| Had two 20-point scorers was on 2/4/10 vs. Cir                    | ncinnati (ND 83 - Cincinnati 65) Luke Harangody 37, Tim Abromaitis 22*   |
| Had three 20-point scorerswas on 3/8/07 vs. Syracuse (N           | D 89 - Syracuse 83) Russell Carter 24, Luke Harangody 20, Colin Falls 23   |
| Made 10 three-point field goals                                   | D 89 - Syracuse 83) Russell Carter 24, Luke Harangody 20, Colin Falls 23 was on 2/11/10 – 10-19 (.526) vs. Seton Hall (ND 87 – Seton Hall 90)  |
| Committed 10 turnovers or less                                    | was on 2/7/10 – 8 turnovers vs. USF (ND 65 – USF 62)*  |
| Committed 5 turnovers or less                                     | was on 1/23/10 – 2 turnovers vs. DePaul (ND 87 – DePaul 77)*   |
| Committed 25 turnovers  | was on 2/8/00 - 26 turnovers vs. Villanova (ND 69 - Villanova 86)  |
| Forced 25 turnoverswas on 1                                       | 1/16/01 - 30 turnovers vs. New Hampshire (ND 95 - New Hampshire 53)  |
| An Irish player had   |  |
| 25± points  | was on 2/11/10 - Tory Jackson (25) vs. Seton Hall (ND 87 - Seton Hall 90)  |
| 30+ points was  | on 2/4/10 - Luke Harangody (37) vs. Cincinnati (ND 83 - Cincinnati 65)*  |
| 35+ points was  | on 2/4/10 - Luke Harangody (37) vs. Cincinnati (ND 83 - Cincinnati 65)*  |
| 40+ points wa   | s on 2/28/08 - Luke Harangody (40) vs. Louisville (ND 85 - Louisville 90)  |
| 15 or more rebounds   | s on 2/28/08 - Luke Harangody (40) vs. Louisville (ND 85 - Louisville 90)was on 2/7/10 - Luke Harangody (15) vs. USF (ND 65 - USF 62)*   |
| 20 rebounds was on 3/22/08 - I                                    | uke Harangody (22) vs. Washington State (ND 41 - Washington State 61)  |
| a "double-double" w   | ras on 2/7/10 - Luke Harangody (19 pts., 15 rebs.) vs. USF (ND 65 - USF 62)*   |
| a "triple-double" was on 11/16/01 - Chris Thomas (24              | ras on 2/7/10 - Luke Harangody (19 pts., 15 rebs.) vs. USF (ND 65 - USF 62)* pts, 11 ast, 11 steals) vs. New Hampshire (ND 99 - New Hampshire 53)*   |
| 20 points and 10 reboundswas on 2/4/10                            | - Luke Harangody (37 pts., 14 rebs.) vs. Cincinnati (ND 83 - Cincinnati 65)*   |
| 20 points and 20 reboundswas on 1/8/                              | 01 - Troy Murphy (25 pts, 20 rebs) vs. Seton Hall (ND 76 - Seton Hall 78)  |
| 10 assists  | was on 1/18/10 - Tory Jackson (15) vs. Syracuse (ND 71 - Syracuse 84)*   |
| 10 blockswas  | s on 11/17/02 - Jordan Cornette (11) vs. Bélmont (ND 76 - Bélmont 48)*#<br>  - Chris Thomas (11) vs. New Hampshire (ND 99, New Hampshire 53)*#   |
| TO Steats was on T1/T6/OT   | - Chris Thomas (11) vs. New Hampshire (ND 99, New Hampshire 53)*#  |
| An opposing player had  |  |
| 25+ points  | was on 2/11/10 - Jeremy Hazell (35), Seton Hall (ND 87 - Seton Hall 90)  |
| 30+ points  | was on 2/11/10 - Jeremy Hazell (35), Seton Hall (ND 87 - Seton Hall 90)  |
| 35+ points  | was on 2/11/10 - Jeremy Hazell (35), Seton Hall (ND 87 - Seton Hall 90)  |
| 40+ points  | was on 2/11/10 - Jeremy Hazell (35), Seton Hall (ND 87 - Seton Hall 90) was on 2/11/10 - Jeremy Hazell (35), Seton Hall (ND 87 - Seton Hall 90) was on 2/8/87 - Danny Manning (40), Kansas (ND 60 - Kansas 70) |
| 15 reboundswas o  | on 1/2/10 - Stanley Robinson (16), Connecticut (ND 70 - Connecticut 82)  |
| 20 rebounds   | was on 1/31/09 - DeJuan Blair (22), Pittsburgh (ND 80 - Pittsburgh 93)   |
| a "double-double"was  | on 1/30/10 - Dane Miller (12 pts., 10 rebs.), Rutgers (ND 73 - Rutgers 74) ams (18 pts, 10 rebs, 13 asts) Connecticut (ND 74 - Connecticut 75 - OT)  |
| a "triple-double" was on 2/21/06 - Marcus Willi                   | ams (18 pts, 10 rebs, 13 asts) Connecticut (ND /4 - Connecticut /5 - OI)   |
| 20 points and 10 rebounds   | anley Robinson (22 pts., 16 rebs.), Connecticut (ND 70 - Connecticut 82)   |
| 20 points and 20 rebounds   | 81/09 - DeJuan Blair (23 pts., 22 rebs.), Pittsburgh (ND 80 - Pittsburgh 93)   |
| 10 blocks   | was on 2/11/10 - Eugene Harvey (10), Seton Hall (ND 87 - Seton Hall 90) n 1/5/08 - Hasheem Thabeet (10), Connecticut (ND 73 - Connecticut 67)*   |
| 10 steals was or  | was on 1/29/89 - Mark Macon (11), Temple (ND 64 - Temple 60)*  |
| *indicates Notre Dame home game; #school record; @Purcell Pavi    | ilion record   |
|   |  |

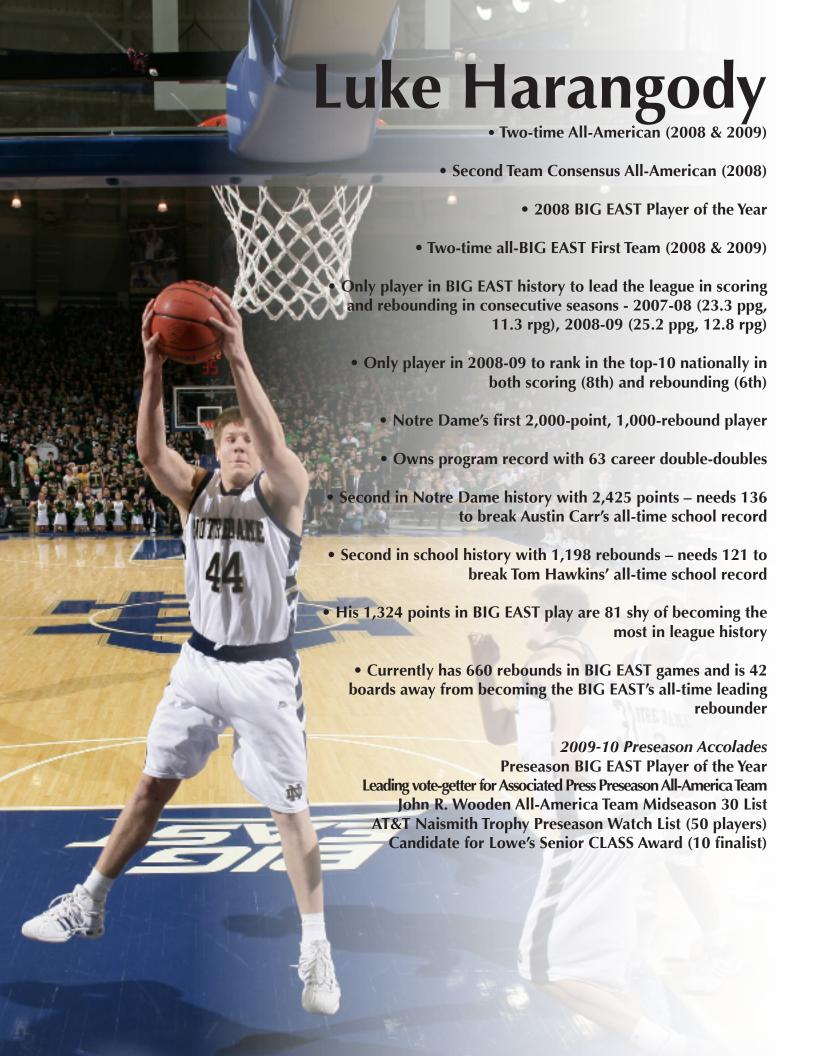


#### The Last Time In A BIG EAST Game...

| 0-Point wim  | N. C. D. D. L.I.                         | The Last Time In A BIG EAST Game   |
|--|--|--|
| O-Point vini ———————————————————————————————————   | Notre Dame Recorded a                    | was on 2/12/09 - ND 90 Louisville 57 (33 points)   |
| O-Point vision   | 10-Point win                             | neve   |
| O-Point Jose  Was on 17/801 - 60.8% (21.51) vs. Rutgers (ND 87 - Rutgers)  Was on 17/801 - 60.8% (21.51) vs. Rutgers (ND 87 - Rutgers)  Was on 17/801 - 60.8% (21.51) vs. Rutgers (ND 87 - Rutgers)  Was on 17/801 - 60.8% (21.51) vs. Rutgers (ND 87 - Rutgers)  Was on 17/801 - 60.8% (21.51) vs. Rutgers (ND 73 - Rutgers)  Was on 17/801 - 60.8% (21.51) vs. Rutgers (ND 73 - Rutgers)  Was from 17/801 - 60.8% (21.51) vs. Rutgers (ND 73 - Rutgers)  Was from 17/801 - 60.8% (21.51) vs. Rutgers (ND 73 - Rutgers)  Was from 17/801 - 60.8% (21.51) vs. Rutgers (ND 73 - Rutgers)  Was from 17/801 - 60.8% (21.51) vs. Rutgers (ND 73 - Rutgers)  Was from 17/801 - 60.8% (21.51) vs. Rutgers (ND 73 - Rutgers)  Was from 17/801 - 60.8% (21.51) vs. Rutgers (ND 73 - Rutgers)  Was from 17/801 - 60.8% (21.51) vs. Rutgers (ND 73 - Rutgers)  Was from 17/801 - 60.8% (21.51) vs. Rutgers (ND 73 - Rutgers)  Was from 17/801 - 60.8% (21.51) vs. Rutgers (ND 73 - Rutgers)  Was from 17/801 - 60.8% (21.51) vs. Rutgers (ND 73 - Rutgers)  Was from 17/801 - 60.8% (21.51) vs. Rutgers (ND 73 - Rutgers)  Was from 17/801 - 60.8% (21.51) vs. Rutgers (ND 73 - Rutgers)  Was from 17/801 - 60.8% (21.51) vs. Rutgers (ND 73 - Rutgers)  Was from 17/801 - 60.8% (21.51) vs. Rutgers (ND 73 - Rutgers)  Was from 17/801 - 60.8% (21.51) vs. Rutgers (ND 73 - Rutgers)  Was from 17/801 - 70.8% (21.51) vs. Rutgers (ND 73 - Rutgers)  Was from 17/801 - 70.8% (21.51) vs. Rutgers (ND 73 - Rutgers)  Was from 17/801 - 70.8% (21.51) vs. Rutgers (ND 73 - Rutgers)  Was from 17/801 - 70.8% (21.51) vs. Rutgers (ND 73 - Rutgers)  Was from 17/801 - 70.8% (21.51) vs. Rutgers (ND 73 - Rutgers)  Was from 17/801 - 70.8% (21.51) vs. Rutgers (ND 73 - Rutgers)  Was from 17/801 - 70.8% (21.51) vs. Rutgers (ND 73 - Rutgers)  Was from 17/801 - 70.8% (21.51) vs. Rutgers (ND 73 - Rutgers)  Was from 17/801 - 70.8% (21.51) vs. Rutgers (ND 73 - Rutgers)  Was from 17/801 - 70.8% (21.51) vs. Rutgers (ND 73 - Rutgers)  Was from 17/801 - 70.8% (21.51) vs. Rutgers (ND 74 - Rutgers)  Was from 17/801 - 70.8% (21. | 50-Point win                             | neve   |
| 0% on FGs  | 30-Point loss                            | was on 1/7/99 – ND 62, Villanova 93 (31 points   |
| 0% on FGs  | Notre Dame Shot                          |  |
| 5% on FCs  | 50% on FGs                               |  |
| Description      | 5% on FGs                                | was on 1/30/02 – 66.7% (34-51) vs. Pittsburgh (ND 89 - Pittsburgh 76)  |
| Von 5 BIG EAST games in a row.   | 90% on FTs                               |  |
| Von 5 BIG EAST games in a row.   | Notre Dame                               |  |
| \text{Von 10 BIG FAST games in a row.} \text{was from 1712/09 lhru 274/09 - (6 straig cored 100 points.} \text{vas from 1712/09 lhru 274/09 - (6 straig cored 100 points.} \text{vas from 1712/09 lhru 274/09 - (6 straig cored 100 points.} vas on 27190 klp 110 3 - Providence - Scored 100 points on the neutral site. \text{was on 1717/07 vs. Villanova IND 87 - Villanova IND 88 - Villanova        | Von 5 BIG EAST games in a row            | was from 1/26/08 thru 2/9/08 (5 straight   |
| Associated 100 points on the road  | Von 10 BIG EAST games in a row           | neve   |
| Associated 100 points on the road  | ost 5 BIG EAST games in a row            | was from 1/12/09 thru 2/4/09 - (6 straight   |
| S-cored 100 points on the neutral site   | cored 100 points                         | was on 2/21/09 (ND 103 - Providence 84   |
| Scored 100 points and lost.  Illowed 100 points  | - Scored 100 points on the road          | was on 2/21/09 (ND 103 - Providence 84   |
|  | -Scored 100 points on the neutral site   | eneve  |
| cored less than 50 points  | -Scored 100 points and lost              | 1/17/07  |
| llowed less than 50 points.  was on 174/104 ys. Louisville (R) C- Georgetown 4 ayed an Overtime Game.  was on 172/90 ys. Louisville (R) C- Played in a Multi-Overtime Game.  was on 172/90 ys. Louisville (R) C- Played in a Multi-Overtime Game.  was on 172/90 ys. Pritsburgh (ND 64 - Pitsburgh (R) C- Played (R) C | nowed loss than 50 points                | was on 1/1/07 vs. Villanova (ND 87 - Villanova 102   |
| Aged an Overtime Game  | Jorea less than 50 points                |  |
|  | layed an Overtime Came                   | was off 3/4/04 vs. deolgetowit (ND 61 - deolgetowit 40)  |
| ad 5 double figure scorers   | -Played in a Multi-Overtime Game         | was on 1/24/06 vs. Georgetown (ND 82 - Georgetown 85 - 20T)  |
| ad 5 double figure scorers   | Von on a "last second" shot              | was on 2/9/03 vs. Pittsburgh (ND 66 - Pittsburgh 64 - Torin Francis Javun at 00:00 6)  |
| Ash 13, Ben Harsbrough and 6 double figure scorers.  ad 7 double figure scorers.  ad 10 double figure scorers.  ad 10 double figure resourcers.  and ad two double-figure rebounders was on 1/23/10 vs. DePaul (ND 87 - DePaul 77) Luke Harangody (24 pts, 11 rebs), Ben Hansbrough and two players with double-doubles was on 1/23/10 vs. DePaul (ND 87 - DePaul 77) Luke Harangody (24 pts, 11 rebs), Ben Hansbrough and three players with double-doubles was on 1/23/10 vs. DePaul (ND 87 - DePaul 77) Luke Harangody (24 pts, 11 rebs), Ben Hansbrough pass of the property of the pass o         | ad 5 double figure scorers was on 2/1    | 1/10 vs. Seton Hall (ND 87 – Seton Hall 90) Tory Jackson 25. Tim Abromaitis 18. Luke Harangody 13. Tyron   |
| Mad 6 double figure scorers.   |  |  |
| and vo double figure rebounders was on 1/23/10 vs. DePaul (ND 87 - DePaul 77) Luke Harangody 11, Tyrone Nash 10, Ben Hansbrough lad two players with double-doubles  | lad 6 double figure scorers              | neve   |
| lad three players with double-doubles .was on 1/23/10 vs. DePaul (ND 87 - DePaul 77) Luke Harangody (24 pts, 11 rebs), Ben Hansbrough lad four players with double-doubles .was on 2/9/02 vs. Georgetown (Notre Dame 116, Georgetown 111 - 407) - Matt Carroll (30 pts, 10 rebs). Tyrone Nash (13 pts, 10 rebs) and four players with double-doubles .was on 2/9/02 vs. Georgetown (Notre Dame 116, Georgetown 111 - 407) - Matt Carroll (30 pts, 12 rebs). Ryth of the 12 pts, 12 rebs). By 10 rebs. Ryan Humphrey ((23 pts, 14 rebs), Chris Thomas (22 pts, 12 asts), Harold Swanagan (11 pts, 10 rebs. Ryan Humphrey ((23 pts, 14 rebs), Chris Thomas (22 pts, 12 asts), Harold Swanagan (11 pts, 10 rebs. Ryan Humphrey ((23 pts, 14 rebs), Chris Thomas (22 pts, 12 asts), Harold Swanagan (11 pts, 10 rebs. Ryan Humphrey ((23 pts, 14 rebs), Chris Thomas (22 pts, 12 asts), Harold Swanagan (11 pts, 10 rebs. Ryan Humphrey ((23 pts, 14 rebs), Chris Thomas (22 pts, 12 asts), Harold Swanagan (11 pts, 10 rebs. Ryan Humphrey (20 pts, 14 rebs), Chris Thomas (22 pts, 12 asts), Harold Swanagan (11 pts, 10 rebs. Ryan Humphrey (14 pts, 14 rebs), Chris Thomas (22 pts, 12 asts), Harold Swanagan (11 pts, 10 rebs. Ryan Humphrey (20 pts, 14 rebs)), Harold Swanagan (11 pts, 10 rebs. Ryan Humphrey (20 pts, 15 rebs) (11 pts, 14 rebs), Chris Thomas (22 pts, 12 asts), Harold Swanagan (11 pts, 10 rebs), Ryanagan (11 pts, 15 rebs), Ryanagan (11 pts, 10 rebs), Ryanagan (11 pts, 12 rebs), Ryanagan (12 pts, 12 rebs), Ryan | lad 7 double figure scorers              | neve   |
| lad three players with double-doubles .was on 1/23/10 vs. DePaul (ND 87 - DePaul 77) Luke Harangody (24 pts, 11 rebs), Ben Hansbrough lad four players with double-doubles .was on 2/9/02 vs. Georgetown (Notre Dame 116, Georgetown 111 - 407) - Matt Carroll (30 pts, 10 rebs). Tyrone Nash (13 pts, 10 rebs) and four players with double-doubles .was on 2/9/02 vs. Georgetown (Notre Dame 116, Georgetown 111 - 407) - Matt Carroll (30 pts, 12 rebs). Ryth of the 12 pts, 12 rebs). By 10 rebs. Ryan Humphrey ((23 pts, 14 rebs), Chris Thomas (22 pts, 12 asts), Harold Swanagan (11 pts, 10 rebs. Ryan Humphrey ((23 pts, 14 rebs), Chris Thomas (22 pts, 12 asts), Harold Swanagan (11 pts, 10 rebs. Ryan Humphrey ((23 pts, 14 rebs), Chris Thomas (22 pts, 12 asts), Harold Swanagan (11 pts, 10 rebs. Ryan Humphrey ((23 pts, 14 rebs), Chris Thomas (22 pts, 12 asts), Harold Swanagan (11 pts, 10 rebs. Ryan Humphrey ((23 pts, 14 rebs), Chris Thomas (22 pts, 12 asts), Harold Swanagan (11 pts, 10 rebs. Ryan Humphrey (20 pts, 14 rebs), Chris Thomas (22 pts, 12 asts), Harold Swanagan (11 pts, 10 rebs. Ryan Humphrey (14 pts, 14 rebs), Chris Thomas (22 pts, 12 asts), Harold Swanagan (11 pts, 10 rebs. Ryan Humphrey (20 pts, 14 rebs)), Harold Swanagan (11 pts, 10 rebs. Ryan Humphrey (20 pts, 15 rebs) (11 pts, 14 rebs), Chris Thomas (22 pts, 12 asts), Harold Swanagan (11 pts, 10 rebs), Ryanagan (11 pts, 15 rebs), Ryanagan (11 pts, 10 rebs), Ryanagan (11 pts, 12 rebs), Ryanagan (12 pts, 12 rebs), Ryan | lad two double-figure rebounders was or  | n 1/23/10 vs. DePaul (ND 87 - DePaul 77) Luke Harangody 11, Tyrone Nash 10, Ben Hansbrough 10  |
| ad three players with double-doubles .was on 1/23/10 vs. DePaul (ND 87 - DePaul 77) Luke Harangody (24 pts, 11 rebs), Ben Hansbrough ad four players with double-doubles .was on 2/9/02 vs. Georgetown (Notre Dame 116, Georgetown 111 - 407) - Matt Carroll (30 pts, 10 rebs). Tyrone Nash (13 pts, 10 rebs) ad four players with double-doubleswas on 2/9/02 vs. Georgetown (Notre Dame 116, Georgetown 111 - 407) - Matt Carroll (30 pts, 10 rebs). Pyrone Nash (13 pts, 10 rebs). Pyrone Nash (14 pts, 10 rebs). Pyrone Nash (15 pts, 10    | ad two players with double-doubles       | was on 1/23/10 vs. DePaul (ND 87 - DePaul 77) Luke Harangody (24 pts, 11 rebs), Ben Hansbrougi   |
| lad four players with double-doubleswas on 2/9/02 vs. Georgetown (Notre Dame 116, Georgetown 111 - 4/07) - Matt Carroll (30 pts, rebs. Ryan Humphrey ((22 pts, 14 rebs.), Chris Thomas (22 pts, 12 ats), Harold Swanagan (11 pts, 10 rebs. Ryan Humphrey ((22 pts, 14 rebs.), Chris Thomas (22 pts, 12 ats), Harold Swanagan (11 pts, 10 related two 30-point scorers  |  | (15 pts, 10 rebs), Tyrone Nash (13 pts, 10 rebs)   |
| ad four players with double-doubleswas on 2/9/02 vs. Georgetown (Notre Dame 116, Georgetown 111 - 4/07) - Matt Carroll (30 pts, rebs. Ryan Humphrey (23 pts, 14 rebs.) Chris Thomas (22 pts, 12 asts.), Harold Swanagan (11 pts, 10 re ad two 30-point scorers   | ad three players with double-doubles . w | vas on 1/23/10 vs. DePaul (ND 87 - DePaul 77) Luke Harangody (24 pts, 11 rebs), Ben Hansbrough (1  |
| ad two 30-point scorers  | ad farmalar and the dault and all and a  | pts, 10 rebs), lyrone Nash (13 pts, 10 rebs)   |
| ad two 30-point scorers  | ad four players with double-doublesw     | ras on 2/9/02 vs. Georgetown (Notre Dame 116, Georgetown 111 - 4O1) - Matt Carroll (30 pts, 10 |
| ad two 20-point scorers  | ad two 20 point scorers                  | in Funipriney ((25 pts, 14 reps), Cliffs Thornds (22 pts, 12 dsts,), Flatous Swandgari (11 pts, 10 reps.   |
| ad three 20-point scorers  | ad two 30-point scorers                  | was on 2/4/10 vs. Gincinnati (ND 102 – Setoli Fidi) = 91 - Clillis Quillii - 94, Collif adis - 9. was on 2/4/10 vs. Gincinnati (ND 83 - Cincinnati 65) Luke Harangody 37. Tim Abromaitis 22  |
| ommitted 10 turnovers or less         was on 1/23/10 – 2 turnovers vs. USF (ND 65 – USF 6 ommitted 5 turnovers or less        was on 1/23/10 – 2 turnovers vs. DePaul (ND 87 – DePaul 7 ommited 25 turnovers vs. Villanova (ND 69 - Villanova preed 25 turnovers           or prints        was on 2/8/00 - 26 turnovers vs. Villanova (ND 69 - Villanova preed 25 turnovers           or points        was on 2/11/10 - Tory Jackson (25) vs. Seton Hall (ND 87 - Seton Hall 0+ points           0+ points        was on 2/4/10 - Luke Harangody (37) vs. Cincinnati (ND 83 - Cincinnati 6 or points           0+ points        was on 2/4/10 - Luke Harangody (37) vs. Cincinnati (ND 83 - Cincinnati 6 or points           0+ points        was on 2/8/08 - Luke Harangody (40) vs. Louisville (ND 85 - Louisville 5 or more rebounds           0+ points        was on 2/28/08 - Luke Harangody (40) vs. Louisville (ND 85 - Louisville 5 or more rebounds           0- points        was on 2/8/10 - Luke Harangody (15) vs. USF (ND 65 - USF 6 or more rebounds           0- points        was on 2/7/10 - Luke Harangody (19 pts., 15 rebs.) vs. USF (ND 65 - USF 6 or more rebounds           0- points and 10 rebounds        was on 2/4/10 - Luke Harangody (37 pts., 14 rebs.) vs. Cincinnati (ND 83 - Cincinnati 6 or points and 20 rebounds           0- points and 10 rebounds        was on 1/8/11 - Troy Murphy (25 pts, 20 rebs) vs. Seton Hall (ND 87 - Seton Hall 0 assists           0- points        was on 1/8/10 - Troy Murphy (25 pts, 20 rebs) vs. Seton Hall (ND 87 - Seton Hall 0 assists   | lad three 20-point scorers was on        | was officer vs. Circlination (ND 89 - Syracuse 83) - Russell Carter 24 Tuke Harangody 20 Colin Falls 2   |
| ommitted 10 turnovers or less         was on 2/7/10 – 8 turnovers vs. USF (ND 65 – USF 6 ommitted 25 turnovers vs. DePaul (ND 87 – DePaul 7 ommitted 25 turnovers vs. Villanova (ND 69 - Villanova proced 25 turnovers.           orneited 25 turnovers.         was on 2/8/00 - 26 turnovers vs. Villanova (ND 69 - Villanova proced 25 turnovers.           orneited 25 turnovers.         was on 2/8/00 - 26 turnovers vs. Villanova (ND 69 - Villanova proced 25 turnovers.           orneited 10 turnovers.         was on 2/8/00 - 26 turnovers vs. Villanova (ND 69 - Villanova proced 25 turnovers vs. Villanova (ND 69 - Villanova proced 25 turnovers vs. Villanova (ND 69 - Villanova proced 25 turnovers vs. Villanova (ND 69 - Villanova proced 25 turnovers vs. Villanova (ND 69 - Villanova proced 25 turnovers vs. Villanova (ND 69 - Villanova proced 25 turnovers vs. Villanova (ND 69 - Villanova proced 25 turnovers vs. Villanova (ND 69 - Villanova proced 25 turnovers vs. Villanova (ND 69 - Villanova proced 25 turnovers vs. Villanova (ND 69 - Villanova proced 25 turnovers vs. Villanova (ND 69 - Villanova proced 25 turnovers vs. Villanova (ND 69 - Villanova proced 25 turnovers vs. Villanova (ND 69 - Villanova proced 25 turnovers vs. Villanova (ND 69 - Villanova proced 25 turnovers vs. Villanova (ND 69 - Villanova proced 25 turnovers vs. Villanova (ND 69 - Villanova proced 25 turnovers vs. Villanova (ND 69 - Villanova proced 25 turnovers vs. Villanova (ND 69 - Villanova proced 25 turnovers vs. Villanova (ND 69 - Villanova proced 25 turnovers vs. Villanova (ND 60 - Villanova proced 25 turnovers vs. Villanova (ND 70 - Stanley Robinson (ND 60 - Villanova proced 26 turnovers vs. Villanova (ND 70 - Villanova proced 27 turnova vs. Villanova (ND 70 - Villanova proced 27 turnova vs. Villanova (ND 70 - Villanova proced 27 turnova vs. Villanova (ND 70 - Villanova proced 27 turnova vs. Villanova (ND 70 - Villanova  | Nade 10 three-point field goals          | was on 2/11/10 – 10-19 (526) vs. Seton Hall (ND 87 – Seton Hall 90   |
| ommitted 5 turnovers or less   | committed 10 turnovers or less           | was on 2/7/10 – 8 turnovers vs. USF (ND 65 – USF 62)   |
| Sommited 25 turnovers   was on 2/8/00 - 26 turnovers vs. Villanova (ND 69 - Villanova is proced 25 turnovers   was on 2/8/00 - 26 turnovers vs. Villanova (ND 69 - Villanova is proced 25 turnovers   was on 2/4/10 - Luke Harangody (37) vs. Seton Hall (ND 87 - Seton Hall 04 points   was on 2/4/10 - Luke Harangody (37) vs. Cincinnati (ND 83 - Cincinnati 65 points   was on 2/28/08 - Luke Harangody (40) vs. Cunicinnati (ND 83 - Cincinnati 6 or ebounds   was on 2/28/08 - Luke Harangody (40) vs. Cunicinnati (ND 85 - Cunicinity)   vs. or was on 2/28/08 - Luke Harangody (15) vs. USF (ND 65 - USF 6 or ebounds   was on 1/8/01 - Troy Murphy (20) vs. Seton Hall (ND 76 - Seton Hall "double-double"   was on 2/7/10 - Luke Harangody (19 pts., 15 rebs.) vs. USF (ND 65 - USF 6 or points and 10 rebounds   was on 2/4/10 - Luke Harangody (37 pts., 14 rebs.) vs. Cincinnati (ND 83 - Cincinnati 6 or points and 20 rebounds   was on 2/4/10 - Luke Harangody (37 pts., 14 rebs.) vs. Cincinnati (ND 83 - Cincinnati 6 or points and 20 rebounds   was on 1/8/01 - Troy Murphy (25 pts, 20 rebs) vs. Seton Hall (ND 76 - Seton Hall 0 assists   was on 1/8/01 - Troy Murphy (25 pts, 20 rebs) vs. Seton Hall (ND 76 - Seton Hall 0 assists   was on 1/8/10 - Jeremy Hazell (35), Seton Hall (ND 87 - Seton Hall 0 assists   was on 2/11/10 - Jeremy Hazell (35), Seton Hall (ND 87 - Seton Hall 0 points   was on 2/11/10 - Jeremy Hazell (35), Seton Hall (ND 87 - Seton Hall 0 points   was on 2/11/10 - Jeremy Hazell (35), Seton Hall (ND 87 - Seton Hall 0 points   was on 1/31/09 - DeJuan Blair (22), Pittsburgh (ND 80 - Pittsburgh "double-double"   was on 1/2/10 - Stanley Robinson (16), Connecticut (ND 70 - Connecticut 75 - Connecticut 0 points and 20 rebounds   was on 1/2/10 - Stanley Robinson (22 pts., 10 rebs.), Pittsburgh (ND 80 - Pittsburgh "double-double"   was on 1/31/09 - DeJuan Blair (23 pts., 22 rebs.), Pittsburgh (ND 80 - Pittsburgh "double-double"   was on 1/31/09 - DeJuan Blair (23 pts., 22 rebs.), Pittsburgh (ND 80 - Pittsburgh 1 was on 1/31/09 - DeJuan Bl   | Committed 5 turnovers or less            | was on 1/23/10 – 2 turnovers vs. DePaul (ND 87 – DePaul 77)  |
| ## Irish player had    1   | Commited 25 turnovers                    | was on 2/8/00 - 26 turnovers vs. Villanova (ND 69 - Villanova 86   |
| S+ points  | orced 25 turnovers                       | neve   |
| S+ points  | n Irish player had                       |  |
| 0+ points  | 5+ points                                | was on 2/11/10 - Tory Jackson (25) vs. Seton Hall (ND 87 - Seton Hall 90   |
| 5+ points  | 0+ points                                |  |
| 5 or more rebounds   | 5+ points                                |  |
| 0 rebounds       was on 1/8/01 - Troy Murphy (20) vs. Seton Hall (ND 76 - Seton Hall "double-double"         "double-double"       was on 2/7/10 - Luke Harangody (19 pts., 15 rebs.) vs. USF (ND 65 - USF 6" viriple-double"         0 points and 10 rebounds       was on 2/4/10 - Luke Harangody (37 pts., 14 rebs.) vs. Cincinnati (ND 83 - Cincinnati 6" opoints and 20 rebounds         0 points and 20 rebounds       was on 1/8/01 - Troy Murphy (25 pts, 20 rebs) vs. Seton Hall (ND 76 - Seton Hall 0" opoints sets sets sets sets sets sets sets s  |  |  |
| "double-double"  | 5 or more rebounds                       |  |
| "triple-double"  | U rebounds                               | was on 1/8/01 - Iroy Murphy (20) vs. Seton Hall (ND /6 - Seton Hall /8   |
| 0 points and 10 rebounds   | "double-double"                          | was on 2//10 - Luke Harangody (19 pts., 15 rebs.) vs. USF (ND 65 - USF 62)   |
| points and 20 rebounds was on 1/8/01 - Troy Murphy (25 pts, 20 rebs) vs. Seton Hall (ND 76 - Seton Hall 20 assists was on 1/18/10 - Tory Jackson (15) vs. Syracuse (ND 71 - Syracuse 8   | Triple-double                            | neve   |
| 0 assists  | Dipoints and 10 rebounds                 |  |
| oblocks  |  |  |
| n opposing player had 5+ points  | ) hlacks                                 | was on 1/10/10 - 10ly Jackson (13) vs. Sylacuse (ND / 1 - Sylacuse 04)   |
| was on 2/11/10 - Jeremy Hazell (35), Seton Hall (ND 87 - Seton Hall of points was on 2/11/10 - Jeremy Hazell (35), Seton Hall (ND 87 - Seton Hall of points was on 2/11/10 - Jeremy Hazell (35), Seton Hall (ND 87 - Seton Hall of points was on 2/11/10 - Jeremy Hazell (35), Seton Hall of ND 87 - Seton Hall of Points was on 2/11/10 - Stanley Robinson (16), Connecticut (ND 70 - Connecticut of Points was on 1/2/10 - Stanley Robinson (16), Connecticut (ND 70 - Connecticut of Points was on 1/31/09 - DeJuan Blair (22), Pittsburgh (ND 80 - Pittsburgh of Was on 1/30/10 - Dane Miller (12 pts., 10 rebs.), Rutgers (ND 73 - Rutgers of Was on 1/30/10 - Dane Miller (12 pts., 10 rebs.), Connecticut (ND 74 - Connecticut of Points and 10 rebounds was on 1/2/10 - Stanley Robinson (22 pts., 16 rebs.), Connecticut (ND 70 - Connecticut of Points and 20 rebounds was on 1/31/09 - DeJuan Blair (23 pts., 22 rebs.), Pittsburgh (ND 80 - Pittsburgh of Points and 20 rebounds was on 1/31/09 - DeJuan Blair (23 pts., 22 rebs.), Pittsburgh (ND 87 - Seton Hall of Points and 20 rebounds was on 1/31/09 - DeJuan Blair (23 pts., 22 rebs.), Pittsburgh (ND 87 - Seton Hall of Points and 20 rebounds was on 1/31/09 - DeJuan Blair (23 pts., 22 rebs.), Pittsburgh (ND 87 - Seton Hall of Points and 20 rebounds was on 1/31/09 - DeJuan Blair (23 pts., 22 rebs.), Pittsburgh (ND 87 - Seton Hall of Points and 20 rebounds was on 1/31/09 - DeJuan Blair (23 pts., 22 rebs.), Pittsburgh (ND 87 - Seton Hall of Points and 20 rebounds was on 1/31/09 - DeJuan Blair (23 pts., 22 rebs.), Pittsburgh (ND 87 - Seton Hall of Points and 20 rebounds was on 1/31/09 - DeJuan Blair (23 pts., 22 rebs.), Pittsburgh (ND 87 - Seton Hall of Points and 20 rebounds was on 1/31/09 - DeJuan Blair (23 pts., 22 rebs.), Pittsburgh (ND 87 - Seton Hall of Points and 20 rebounds was on 1/31/09 - DeJuan Blair (23 pts., 22 rebs.)   |  |  |
| was on 2/11/10 - Jeremy Hazell (35), Seton Hall (ND 87 - Seton Hall (PD 87 - Seton Hal | n appasing player had                    |  |
| 0+ points  | n opposing player had<br>5+ noints       | was on 2/11/10 - Jeremy Hazell (35) Seton Hall (ND 87 - Seton Hall 90  |
| 5+ points  | 0+ points                                | was on 2/11/10 - Jeremy Hazell (35), Seton Hall (ND 87 - Seton Hall 98   |
| 0+ points  | 5+ points                                | was on 2/11/10 - Jeremy Hazell (35), Seton Hall (ND 87 - Seton Hall 90   |
| 5 rebounds   | 0+ points                                | neve   |
| 0 rebounds   | 5 rebounds                               | was on 1/2/10 - Stanley Robinson (16), Connecticut (ND 70 - Connecticut 82   |
| "triple-double"was on 2/21/06 - Marcus Williams (18 pts, 10 rebs, 13 asts), Connecticut (ND 74 - Connecticut 75 - C<br>0 points and 10 reboundswas on 1/2/10 - Stanley Robinson (22 pts., 16 rebs.), Connecticut (ND 70 - Connecticut 75 - C<br>0 points and 20 reboundswas on 1/31/09 - DeJuan Blair (23 pts., 22 rebs.), Pittsburgh (ND 80 - Pittsburgh<br>0 assistswas on 2/11/10 - Eugene Harvey (10), Seton Hall (ND 87 - Seton Hall  | 0 rebounds                               | was on 1/31/09 - DeJuan Blair (22), Pittsburgh (ND 80 - Pittsburgh 93  |
| 0 points and 10 rebounds   | "double-double"                          | was on 1/30/10 - Dane Miller (12 pts., 10 rebs.), Rutgers (ND 73 - Rutgers 74  |
| Dipoints and 20 rebounds   |  |  |
| 0 assistswas on 2/11/10 - Eugene Harvey (10), Seton Hall (ND 87 - Seton Hall   | 0 points and 10 rebounds                 | was on 1/2/10 - Stanley Robinson (22 pts., 16 rebs.), Connecticut (ND 70 - Connecticut 82  |
| U assistswas on 2/11/10 - Eugene Harvey (10), Seton Hall (ND 87 - Seton Hall   | U points and 20 rebounds                 |  |
|  | U assists                                | was on 2/11/10 - Eugene Harvey (10), Seton Hall (ND 87 - Seton Hall 90   |
| 0 blockswas on 1/5/08 - Hasheem Thabeet (10), Connecticut (ND 73 - Connecticut 6   |  |  |
| 0 stealsne<br>lote: Notre Dame began playing as a member of the BIG EAST Conference in 1995-96.  |  |  |

Note: Notre Dame began playing as a member of the BIG EAST Conference in 1995-96.
\* indicates Notre Dame home game; @ indicates Purcell Pavilion record; # indicates school record





### **Harangody Record Watch**

| SCORING  |                               |            | REBOUNDS           |                     |            |            |
|--|-------------------------------|------------|--------------------|---------------------|------------|------------|
| 1. Austin Carr   | 1968-71                       | 2,560      | 1. Tom Hawkins     | 1956-59             |            | 1,318      |
| 2. Luke Harangody  | 2006-present                  | 2,425      | 2. Luke Harangody  | 2006-present        |            | 1,198      |
| 3. Adrian Dantley  | 1973-76                       | 2,223      | 3. Walter Sahm     | 1962-65             |            | 1,146      |
| 4. Chris Thomas <sup>'</sup>   | 2001-05                       | 2,195      | 4. LaPhonso Ellis  | 1988-92             |            | 1,075      |
| 5. Pat Garrity   | 1994-98                       | 2,085      | 5. Robert Whitmore | 1966-69             |            | 1,043      |
| SCORING AVERAGE  |                               |            | REBOUNDING AVERA   | AGE                 |            |            |
| 1. Austin Carr   | 1968-71                       | 34.6       | 1. Walter Sahm     | 1962-65             |            | 16.9       |
| 2. Adrian Dantley  | 1973-76                       | 25.8       | 2. Tom Hawkins     | 1956-59             |            | 16.7       |
| B. Tom Hawkins   | 1956-59                       | 23.0       | 3. Ron Reed        | 1962-65             |            | 14.3       |
| 1. John Shumate  | 1972-74                       | 22.6       | 4. Michael Graney  | 1957-60             |            | 13.3       |
| 5. Troy Murphy   | 1998-01                       | 21.4       | 5. Robert Whitmore | 1966-69             |            | 12.4       |
| 6. Bob Arnzen  | 1966-69                       | 20.3       | 6. John Shumate    | 1972-74             |            | 11.6       |
| 7. Luke Harangody  | 2006-present                  | 19.6       | 7. Bob Arnzen      | 1966-69             |            | 11.5       |
| 8. Ron Reed  | 1962-65                       | 18.9       | 8. LaPhonso Ellis  | 1988-92             |            | 11.1       |
| 9. Pat Garrity   | 1994-98                       | 18.8       | 9. Collis Jones    | 1968-71             |            | 10.4       |
| Robert Whitmore  | 1966-69                       | 18.8       | 10. Ryan Humphrey  | 2000-02             |            | 10.4       |
| 11. Larry Sheffield  | 1962-65                       | 18.7       | 11. Troy Murphy    | 1998-01             |            | 9.8        |
| 12. David Rivers   | 1984-88                       | 17.4       | Adrian Dantley     | 1973-76             |            | 9.8<br>9.8 |
| 12. David Rivers   | 1904-00                       | 17.4       | 13. Luke Harangody |                     |            |            |
| CICID COALS MADE   |                               |            | ,                  | <b>2006-present</b> |            | 9.7        |
| Austin Corr  | 1069 71                       | 1 017      | _ 14. Armand Reo   | 1959-62             |            | 9.3        |
| . Austin Carr  | 1968-71                       | 1,017      | DI OCKED CHOTC     |                     |            |            |
| 2. Luke Harangody  | <b>2006-present</b>           | 917        | BLOCKED SHOTS      | 2001.05             |            | 201        |
| 3. Adrian Dantley  | 1973-76                       | 804        | 1. Jordan Cornette | 2001-05             |            | 201        |
| 4. Pat Garrity   | 1994-98                       | 748        | 2. LaPhonso Ellis  | 1988-92             |            | 200        |
| 5. Chris Thomas  | 2001-05                       | 713        | 3. Ryan Humphrey   | 2000-02             |            | 166        |
|  |                               |            | 4. Torin Francis   | 2002-06             |            | 157        |
| FIELD GOALS ATTEM  |                               |            | _ 5. Troy Murphy   | 1998-91             |            | 126        |
| 1. Luke Harangody  | 2006-present                  | 1,926      | 6. Rob Kurz        | 2004-08             |            | 122        |
| 2. Austin Carr   | 1968-71                       | 1,925      | 7. Matt Gotsch     | 1993-97             |            | 97         |
| 3. Chris Thomas  | 2001-05                       | 1,863      | 8. Luke Harangody  | 2006-present        |            | 94         |
| 4. Tom Hawkins   | 1956-59                       | 1,636      | 9. Phil Hickey     | 1995-99             |            | 84         |
| 5. David Rivers  | 1984-88                       | 1,593      | 10. Tracy Jackson  | 1977-81             |            | 75         |
| FREE THROWS MADE   |                               |            | BLOCKED SHOT AVE   |                     |            |            |
| L. Adrian Dantley  | 1973-76                       | 615        | 1. Ryan Humphrey   | 2000-02             |            | 2.8        |
| 2. Troy Murphy   | 1998-01                       | 587        | 2. LaPhonso Ellis  | 1988-92             |            | 2.1        |
| 3. David Rivers  | 1984-88                       | 583        | 3. Jordan Cornette | 2001-04             |            | 1.6        |
| 1. Luke Harangody  | 2006-present                  | 551        | 4. Torin Francis   | 2002-05             |            | 1.4        |
| 5. Austin Carr   | 1968-71                       | 526        | 5. Troy Murphy     | 1998-01             |            | 1.3        |
| 6. Pat Garrity   | 1994-98                       | 489        | 6. Rob Kurz        | 2004-08             |            | 1.1        |
| 7. Chris Thomas  | 2001-05                       | 467        | 7. Matt Gotsch     | 1993-97             |            | 1.0        |
| 3. Kelly Tripucka  | 1977-81                       | 461        | 8. Luke Harangody  | 2006-present        |            | 8.0        |
| 9. Donald Royal  | 1983-87                       | 449        | Phil Hickey        | 1995-99             |            | 0.8        |
| 10. Jack Stephens  | 1952-55                       | 426        | 10. Tracy Jackson  | 1977-81             |            | 0.7        |
| FREE THROWS ATTEM  | PTFD                          |            | GAMES STARTED      |                     |            |            |
| I. Adrian Dantley  | 1973-76                       | 769        | 1. Chris Thomas    | 2001-05             | 128        |            |
| 2. Troy Murphy   | 1998-01                       | 755        | 2. Matt Carroll    | 1999-03             | 125        |            |
| 3. David Rivers  | 1984-88                       | 733<br>717 | 3. David Rivers    | 1984-88             | 116        |            |
|  |                               | <b>705</b> | 4. Torin Francis   | 2002-06             | 113        |            |
|  | 2006-present                  | 686        |                    |                     | 113<br>113 |            |
| 4. Luke Harangody  | 1057.55                       | 000        | Tory Jackson       | 2006-present        | 113        |            |
| <b>1. Luke Harangody</b><br>5. Jack Stephens   | 1952-55                       | 655        | 6 Dat Carrity      |                     |            |            |
| <b>1. Luke Harangody</b><br>5. Jack Stephens<br>5. Pat Garrity   | 1994-98                       | 655        | 6. Pat Garrity     | 1994-98             |            |            |
| <b>4. Luke Harangody</b><br>5. Jack Stephens<br>6. Pat Garrity<br>7. Austin Carr                                   | 1994-98<br>1968-71            | 646        | 7. Luke Harangody  | 2006-present        | 108        |            |
| 4. Luke Harangody<br>5. Jack Stephens<br>6. Pat Garrity<br>7. Austin Carr<br>8. Tom Hawkins                        | 1994-98<br>1968-71<br>1956-59 | 646<br>583 |                    |                     |            |            |
| 4. Luke Harangody 5. Jack Stephens 6. Pat Garrity 7. Austin Carr 8. Tom Hawkins 9. Kelly Tripucka 10. Donald Royal | 1994-98<br>1968-71            | 646        | 7. Luke Harangody  | 2006-present        | 108        |            |





| GAMES PLAYED        |              |     |
|---------------------|--------------|-----|
| 1. Matt Carroll     | 1999-03      | 133 |
| 2. David Graves     | 1998-02      | 130 |
| 3. Chris Thomas     | 2001-05      | 128 |
| Luke Zeller         | 2005-09      | 128 |
| 5. Harold Swanagan  | 1998-02      | 127 |
| Tory Jackson        | 2006-present | 127 |
| 7. Jordan Cornette  | 2001-05      | 126 |
| 8. Elmer Bennett    | 1988-92      | 124 |
| Luke Harangody      | 2006-present | 124 |
| 10. Martin Ingelsby | 1997-01      | 123 |
| Torrian Jones       | 2000-04      | 123 |
| Chris Quinn         | 2002-06      | 123 |

| Double-Doubles (Career) |       |              |
|-------------------------|-------|--------------|
| Player                  | Games | Seasons      |
| 1. Luke Harangody       | 63    | 2006-present |
| 2. LaPhonso Ellis       | 56    | 1988-92      |
| 3. Robert Whitmore      | 53    | 1966-69      |
| 4. Bob Arnzen           | 52    | 1966-69      |
| 5. Troy Murphy          | 45    | 1998-2001    |
| Collis Jones            | 45    | 1968-71      |
|                         |       |              |

| Double-Doubles (Season) |       |         |
|-------------------------|-------|---------|
| Player                  | Games | Season  |
| 1. Luke Harangody       | 25    | 2008-09 |
| 2. Robert Whitmore      | 24    | 1967-68 |
| 3. LaPhonso Ellis       | 23    | 1991-92 |
| Collis Jones            | 23    | 1970-71 |
| 5. Ryan Humphrey        | 22    | 2001-02 |
| 6. Troy Murphy          | 20    | 1999-00 |
| 7. Luke Harangody       | 19    | 2007-08 |
| Bob Arnzen              | 19    | 1966-67 |
| Collis Jones            | 19    | 1969-70 |
| 10. Robert Whitmore     | 18    | 1966-67 |

| 20+ Point Performances (Car                         | eer)          |                        |
|---|---------------|------------------------|
| Player  | Games         | Seasons                |
| 1. Austin Carr                                      | 70            | 1968-71                |
| 2. Adrian Dantley                                   | 63            | 1973-76                |
| Luke Harangody                                      | 63            | 2006-present           |
| 4. Troy Murphy                                      | 53            | 1998-2001              |
| 5. Pat Garrity                                      | 48            | 1994-98                |
| 6. David Rivers                                     | 47            | 1984-88                |
| Bob Arnzen  | 47            | 1966-69                |
| 8. Chris Thomas                                     | 46            | 2001-05                |
| 9. John Shumate                                     | 40            | 1972-74                |
| 10. Robert Whitmore                                 | 35            | 1966-69                |
| 20+ Point Performances (Seas                        | son)          |                        |
| Player  | Games         | Season                 |
| 1. Austin Carr                                      | 29            | 1969-70                |
| Austin Carr   | 29            | 1970-71                |
| 3. Adrian Dantley                                   | 25            | 1974-75                |
| Adrian Dantley                                      | 25            | 1975-76                |
| Luke Harangody                                      | <b>25</b>     | 2008-09                |
| 6. Troy Murphy                                      | 24            | 1999-00                |
| 7. John Shumate                                     | 22            | 1973-74                |
| -   | 22            |                        |
| Collis Jones  |               | 1970-71                |
| 9. David Rivers                                     | 18            | 1987-88                |
| Pat Garrity   | 18            | 1996-97                |
| Pat Garrity   | 18            | 1997-98                |
| Luke Harangody                                      | 18            | 2007-08                |
| 30+ Point Performances (Car                         |               |                        |
| Player  | Games         | Seasons                |
| 1. Austin Carr                                      | 48            | 1968-71                |
| 2. Adrian Dantley                                   | 33            | 1973-76                |
| 3. Troy Murphy                                      | 17            | 1998-01                |
| 4. Luke Harangody                                   | 14            | 2006-present           |
| 5. Bob Arnzen                                       | 12            | 1966-69                |
| 6. Monty Williams                                   | 7             | 1989-90, 1992-94       |
| Pat Garrity   | 7             | 1994-98                |
| 8. Collis Jones                                     | 6             | 1968-71                |
| Bob Whitmore  | 6             | 1966-68                |
| 10. David Rivers                                    | 5             | 1984-88                |
| Chris Thomas  | 5             | 2001-05                |
| John Shumate  | 5             | 1972-74                |
| Kyle McAlarney                                      | 5             | 2005-2009              |
| 30+ Point Performances (Seas                        | son)          |                        |
| Player  | Games         | Seasons                |
| 1. Austin Carr                                      | 23            | 1969-70                |
| Austin Carr   | 23            | 1970-71                |
| 3. Adrian Dantley                                   | 19            | 1974-75                |
| 4. Adrian Dantley                                   | 13            | 1975-76                |
| 5. Troy Murphy                                      | 8             | 1999-00                |
| 6. Bob Arnzen                                       | 7             | 1966-67                |
| 7. Troy Murphy                                      | 6             | 2000-01                |
| Luke Harangody                                      |               |                        |
|   | 6             | 2008-09                |
| 9. David Rivers                                     | <b>6</b><br>5 | <b>2008-09</b> 1987-88 |
| <ol><li>David Rivers</li><li>Bob Whitmore</li></ol> |               |                        |



## **Head Coach Mike Brey**


2007 & 2008 BIG EAST Coach of the Year Third Longest Tenured Coach in BIG EAST Record at Notre Dame: 205-110 (.651)

Overall Record: 304-162 (.652)

22-year veteran of the college ranks...
 University of Notre Dame (head coach)
 2000-10 (10th season)
 University of Delaware (head coach)
 1995-2000 (five seasons)
 Duke University (assistant coach)
 1987-95 (nine seasons)

|         | Overall        | BIG EAST (regular season)       |
|---------|----------------|---------------------------------|
| 2000-01 | 20-10          | 11-5 (1st place-West Division)  |
| 2001-02 | 22-11          | 10-6 (2nd place-West Division)  |
| 2002-03 | 24-10          | 10-6 (t3rd place-West Division) |
| 2003-04 | 19-13          | 9-7 (7th place)                 |
| 2004-05 | 17-12          | 9-7 (6th place)                 |
| 2005-06 | 16-14          | 6-10 (t11th place)              |
| 2006-07 | 24-8           | 11-5 (4th place)                |
| 2007-08 | 25-8           | 14-4 (t2nd place)               |
| 2008-09 | 21-15          | 8-10 (t9th place)               |
| 2009-10 | 17-9           | 6-7                             |
|         | 205-110 (.651) | 94-67 (.584)                    |

- Has guided seven of his 14 teams to NCAA tournament play; 10 of those teams have advanced to the postseason (five NIT appearances)
- Has mentored two BIG EAST Player of the Year honorees Troy Murphy (2001) and Luke Harangody (2008) and nine first-team all-BIG EAST honorees
- Spent eight years as an assistant coach under Mike Krzyzewski at Duke and during that time the Blue Devils advanced to the Final Four six times and won national championships in both 1991 and '92
- Played at DeMatha High School under legendary coach Morgan Wootten and graduated from there in 1977. Also served as an assistant coach for Wootten from 1982-87
- Received DeMatha High School's Distinguished Alumnus Award in October 2003
- Awarded an honorary monogram by the Notre Dame Monogram Club in December of 2006 and inducted in University of Delaware Athletic Hall of Fame in November of 2007
- Recipient of 2003 Coaches vs. Cancer Champion Award in recognition of his fund-raising efforts for the Coaches vs. Cancer Program and a member of the CVC National Council
- Along with wife Tish received the Distinguished Service Award and the 2007 March of Dimes Franklin D. Roosvelt Award. The couple has raised nearly \$2 million for the South Bend/Michiana area



#### Mike Brey vs. Ranked Opponents:

**Overall: 27-61** 

at Notre Dame: 27-54

(2009-10: 1-3; 2008-09: 3-9; 2007-08: 2-6; 2006-07: 4-2; 2005-06: 1-7; 2004-05: 2-5; 2003-04: 2-8; 2002-03: 5-6;

2001-02: 3-6; 2000-01: 4-3)

at Delaware: 0-6

#### Mike Brey in Overtime Games at Notre Dame:

#### Overall: 4-6

| at Georgetown (2/9/02)      | 116-111 (4 OT) |
|-----------------------------|----------------|
| at Boston College (1/25/03) | 101-96         |
| vs. Georgetown (2/1/03)     | 93-92 (2OT)    |
| at Pittsburgh (1/4/06)      | 97-100 (2OT)   |
| vs. Georgetown (1/24/06)    | 82-85 (2OT)    |
| at Louisville (2/4/06)      | 86-89          |
| at Connecticut (2/21/06)    | 74-75          |
| at Michigan (3/20/06)       | 84-87 (2OT)    |
| vs. Providence (1/31/08)    | 81-74          |
| vs. Louisville (1/12/09)    | 73-87          |

### Irish Record Under Brey In Games Decided By ....

| Irish Record Under Brey In Gam | nes Decided |
|--------------------------------|-------------|
| 1 point                        | 11-10       |
| 2 points                       | 6-9         |
| 3 points                       | 13-16       |
| 4 points                       | 3-6         |
| 5 points                       | 4-7         |
| 6 points                       | 10-5        |
| 7 points                       | 15-7        |
| 8 points                       | 4-10        |
| 9 points                       | 6-4         |
| 10 points                      | 12-6        |
| 11-15 points                   | 40-20       |
| 16-20 points                   | 27-8        |
| 21-30 points                   | 22-2        |
| 31-40 points                   | 22-0        |
| 41-50 points                   | 10-0        |
| 50+points                      | 0-0         |
| Total                          | 205-110     |
|                                |             |



#### BIG EAST Coaching Percentage Regular Season and BIG EAST Tournament

| 11084141 2042011 4114 210 2131 1      | negular season and sie sie is is in an in |      |      |        |      |  |  |  |  |  |  |  |
|---------------------------------------|---|------|------|--------|------|--|--|--|--|--|--|--|
|                                       | W-L   | Pct. | Yrs. | Tour   |      |  |  |  |  |  |  |  |
| 1. Jamie Dixon, Pittsburgh            | 89-39   | .695 | 7    | 11-5   | .688 |  |  |  |  |  |  |  |
| 2. John Thompson, Georgetown          | 231-123   | .653 | 20   | 33-13  | .717 |  |  |  |  |  |  |  |
| 3. Jim Boeheim, Syracuse              | 367-201   | .646 | 31   | 45-25  | .643 |  |  |  |  |  |  |  |
| 4. Jim Calhoun, Connecticut           | 287-159   | .643 | 24   | 28-17  | .622 |  |  |  |  |  |  |  |
| 5. Lou Carnesecca, St. John's         | 139-80  | .635 | 13   | 12-11  | .522 |  |  |  |  |  |  |  |
| 6. John Thompson III, Georgetown      | 69-40   | .633 | 6    | 8-4    | .667 |  |  |  |  |  |  |  |
| 7. Rick Pitino, Providence/Louisville | 77-45   | .631 | 7    | 5-5    | .500 |  |  |  |  |  |  |  |
| 8. Buzz Williams, Marquette           | 20-12   | .625 | 2    | 1-1    | .500 |  |  |  |  |  |  |  |
| 9. Mike Jarvis, St. John's            | 57-36   | .613 | 5    | 7-4    | .636 |  |  |  |  |  |  |  |
| 10. Tom Crean, Marquette              | 34-22   | .607 | 3    | 3-3    | .500 |  |  |  |  |  |  |  |
| 10. Bob Huggins, West Virginia        | 33-22   | .600 | 3    | 4-2    | .667 |  |  |  |  |  |  |  |
| Jay Wright, Villanova                 | 96-64   | .600 | 9    | 8-8    | .500 |  |  |  |  |  |  |  |
| 12. Ben Howland, Pittsburgh           | 43-29   | .597 | 4    | 8-3    | .727 |  |  |  |  |  |  |  |
| 13. Rollie Massimino, Villanova       | 123-92  | .572 | 12   | 13-12. | .520 |  |  |  |  |  |  |  |
| 14. Mike Brey, Notre Dame             | 98-76   | .563 | 10   | 4-9    | .308 |  |  |  |  |  |  |  |

#### BIG EAST Coaching Wins Regular Season and BIG EAST Tournament

|   | VV-L    | Pct. | Yrs. | . Ioui | ſ.   |
|---|---------|------|------|--------|------|
| 1. Jim Boeheim, Syracuse                      | 367-201 | .646 | 31   | 45-25  | .643 |
| 2. Jim Calhoun, Connecticut                   | 287-159 | .643 | 24   | 28-17  | .622 |
| 3. John Thompson, Georgetown                  | 231-123 | .653 | 20   | 33-13  | .717 |
| 4. Lou Carnesecca, St. John's                 | 139-80  | .635 | 13   | 12-11  | .522 |
| <ol><li>Rollie Massimino, Villanova</li></ol> | 123-92  | .572 | 12   | 13-12  | .520 |
| 6. Mike Brey, Notre Dame                      | 98-76   | .563 | 10   | 4-9    | .308 |
| 7. Steve Lappas, Villanova                    | 97-79   | .551 | 9    | 10-8   | .556 |
| 8. Jay Wright, Villanova                      | 96-64   | .600 | 9    | 8-8    | .500 |
| 9. P.J. Carlesimo, Seton Hall                 | 90-130  | .409 | 9    | 13-10  | .565 |
| 10. Jamie Dixon, Pittsburgh                   | 89-39   | .695 | 7    | 11-5   | .688 |





## 41 • TIM ANDREE 6-8 • 214 • FORWARD • SR.





#### As a Senior (2009-10)

- Played two minutes in season opener against North Florida
- Saw two minutes of action against Liberty
- Added two points against Kennesaw State
- Notched one rebound and one steal against IUPUI
- Matched career-high totals in points (2) and assists (1) versus Bucknell

|               |       | (    | Career S | Stats vs | . The | BIG EAST |   |    |   |   |       |
|---------------|-------|------|----------|----------|-------|----------|---|----|---|---|-------|
| Opponent      | GP-GS | Min. | FG-A     | 3PT-A    | FT-A  | Reb.     | Α | PF | В | S | Pts.  |
| Cincinnati    | 0-0   | 0    | 0-0      | 0-0      | 0-0   | 0/0.0    | 0 | 0  | 0 | 0 | 0/0.0 |
| Connecticut   | 2-0   | 2    | 0-0      | 0-0      | 0-0   | 0/0.0    | 0 | 0  | 0 | 0 | 0/0.0 |
| DePaul        | 0-0   | 0    | 0-0      | 0-0      | 0-0   | 0/0.0    | 0 | 0  | 0 | 0 | 0/0.0 |
| Georgetown    | 0-0   | 0    | 0-0      | 0-0      | 0-0   | 0/0.0    | 0 | 0  | 0 | 0 | 0/0.0 |
| Louisville    | 1-0   | 1    | 0-0      | 0-0      | 0-0   | 0/0.0    | 0 | 0  | 0 | 0 | 0/0.0 |
| Marquette     | 0-0   | 0    | 0-0      | 0-0      | 0-0   | 0/0.0    | 0 | 0  | 0 | 0 | 0/0.0 |
| Pittsburgh .  | 0-0   | 0    | 0-0      | 0-0      | 0-0   | 0/0.0    | 0 | 0  | 0 | 0 | 0/0.0 |
| Providence    | 1-0   | 0    | 0-0      | 0-0      | 0-0   | 0/0.0    | 0 | 0  | 0 | 0 | 0/0.0 |
| Rutgers       | 0-0   | 0    | 0-0      | 0-0      | 0-0   | 0/0.0    | 0 | 0  | 0 | 0 | 0/0.0 |
| St. John's    | 1-0   | 1    | 0-0      | 0-0      | 0-0   | 0/0.0    | 0 | 0  | 0 | 0 | 0/0.0 |
| Seton Hall    | 1-0   | 1    | 0-0      | 0-0      | 0-0   | 0/0.0    | 0 | 0  | 0 | 0 | 0/0.0 |
| USF           | 0-0   | 0    | 0-0      | 0-0      | 0-0   | 0/0.0    | 0 | 0  | 0 | 0 | 0/0.0 |
| Syracuse      | 0-0   | 0    | 0-0      | 0-0      | 0-0   | 0/0.0    | 0 | 0  | 0 | 0 | 0/0.0 |
| Villanova     | 0-0   | 0    | 0-0      | 0-0      | 0-0   | 0/0.0    | 0 | 0  | 0 | 0 | 0/0.0 |
| West Virginia | a 0-0 | 0    | 0-0      | 0-0      | 0-0   | 0/0.0    | 0 | 0  | 0 | 0 | 0/0.0 |

| 2009-10 Game-By-Game Statistics |                  |     |     |     |       |    |      |   |    |   |   |     |
|---------------------------------|------------------|-----|-----|-----|-------|----|------|---|----|---|---|-----|
|                                 | Opponent         | FG  | 3FG | FT  | O-D-R | PF | Pts. | Α | TO | В | S | Min |
|                                 | North Florida    | 0-0 | 0-0 | 0-0 | 0-0-0 | 0  | 0    | 0 | 1  | 0 | 0 | 2   |
|                                 | Saint Francis    | DNP |     |     |       |    |      |   |    |   |   |     |
|                                 | Long Beach State | DNP |     |     |       |    |      |   |    |   |   |     |
|                                 | Liberty          | 0-1 | 0-0 | 0-0 | 0-0-0 | 0  | 0    | 0 | 0  | 0 | 0 | 2   |
|                                 | Kennesaw State   | 1-1 | 0-0 | 0-0 | 1-1-2 | 0  | 2    | 0 | 0  | 0 | 0 | 2   |
|                                 | Northwestern     | DNP |     |     |       |    |      |   |    |   |   |     |
|                                 | Saint Louis      | DNP |     |     |       |    |      |   |    |   |   |     |
|                                 | Idaho State      | 0-0 | 0-0 | 0-0 | 0-0-0 | 0  | 0    | 0 | 0  | 0 | 0 | 1   |
|                                 | UCF              | 0-0 | 0-0 | 0-0 | 0-0-0 | 0  | 0    | 0 | 0  | 0 | 0 | 1   |
|                                 | IUPUI            | 0-1 | 0-0 | 0-0 | 1-0-1 | 0  | 0    | 0 | 1  | 0 | 1 | 3   |
|                                 | Loyola Marymount | DNP |     |     |       |    |      |   |    |   |   |     |
|                                 | UCLA             | DNP |     |     |       |    |      |   |    |   |   |     |
|                                 | Bucknell         | 1-2 | 0-0 | 0-0 | 0-0-0 | 0  | 2    | 1 | 1  | 0 | 0 | 3   |
|                                 | Providence       | DNP |     |     |       |    |      |   |    |   |   |     |
|                                 | Connecticut      | DNP |     |     |       |    |      |   |    |   |   |     |
|                                 | USF              | DNP |     |     |       |    |      |   |    |   |   |     |
|                                 | West Virginia    | DNP |     |     |       |    |      |   |    |   |   |     |
|                                 | Cincinnati       | DNP |     |     |       |    |      |   |    |   |   |     |
|                                 | Syracuse         | DNP |     |     |       |    |      |   |    |   |   |     |
|                                 | DePaul           | DNP |     |     |       |    |      |   |    |   |   |     |
|                                 | Villanova        | DNP |     |     |       |    |      |   |    |   |   |     |
|                                 | Rutgers          | DNP |     |     |       |    |      |   |    |   |   |     |
|                                 | Cincinnati       | DNP |     |     |       |    |      |   |    |   |   |     |
|                                 | USF              | DNP |     |     |       |    |      |   |    |   |   |     |
|                                 | Seton Hall       | DNP |     |     |       |    |      |   |    |   |   |     |
|                                 | St. John's       | DNP |     |     |       |    |      |   |    |   |   |     |
|                                 | Louisville       |     |     |     |       |    |      |   |    |   |   |     |
|                                 | Pittsburgh       |     |     |     |       |    |      |   |    |   |   |     |
|                                 | Georgetown       |     |     |     |       |    |      |   |    |   |   |     |
|                                 | Connecticut      |     |     |     |       |    |      |   |    |   |   |     |

#### **Career Highs**

| Points                                      |
|---|
| Field Goals                                 |
| FG Att2, twice                              |
| FG Pct1.000, five times                     |
| 3-Pt. Field Goals                           |
| 3-Pt.FG Att                                 |
| 3-Pt. FG Pct                                |
| Free Throws                                 |
| FT Att2, twice                              |
| FT Pct1.000 vs. Brown, 12/29/07             |
| Rebounds . 3 vs. Northern Illinois, 12/8/07 |
| Assists1, twice                             |
| Blocks 1 vs. Northern Illinois, 12/8/07     |
| Steals1, twice                              |
| Minutes 6 vs. Northern Illinois, 12/8/07    |

#### **Career Statistics**

Marquette

| T | OTAL   | 28-0  | 53 | 8-14   | .571  | 0-0   | .000 | 2-4    | .500  | 11/0.4    | 2 | 2 | 1 | 6-0  | 18/0.6   |
|---|--------|-------|----|--------|-------|-------|------|--------|-------|-----------|---|---|---|------|----------|
| 2 | 009-10 | 7-0   | 14 | 2-5    | .400  | 0-0   | .000 | 0-0    | .000  | 3/0.4     | 1 | 1 | 0 | 0-0  | 4/0.6    |
| 2 | 008-09 | 11-0  | 17 | 3-5    | .600  | 0-0   | .000 | 0-0    | .000  | 3/0.3     | 0 | 1 | 0 | 3-0  | 6/0.5    |
| 2 | 007-08 | 5-0   | 13 | 2-2    | 1.000 | 0-0   | .000 | 2-2    | 1.000 | 4/0.8     | 1 | 0 | 1 | 2-0  | 6/1.2    |
| 2 | 006-07 | 5-0   | 9  | 1-2    | .500  | 0-0   | .000 | 0-2    | .000  | 1/0.2     | 0 | 0 | 0 | 1-0  | 2/0.4    |
| 5 | eason  | GP-GS | MP | FG-FGA | PCT.  | 3PI-A | PC1. | FI-FIA | PCT.  | REB./AVG. | Α | 5 | В | PF-D | PTS/AVG. |

| Season  | GP-GS | MP | FG-FGA | PCT. | 3PT-A | PCT. | FT-FTA | PCT. | REB./AVG. | Α | S | В | PF-D | PTS/AVG. |
|---------|-------|----|--------|------|-------|------|--------|------|-----------|---|---|---|------|----------|
| 2006-07 | 0-0   | 0  | 0-0    | .000 | 0-0   | .000 | 0-0    | .000 | 0/0.0     | 0 | 0 | 0 | 0-0  | 0/0.0    |
| 2007-08 | 1-0   | 1  | 0-0    | .000 | 0-0   | .000 | 0-0    | .000 | 0/0.0     | 0 | 0 | 0 | 0-0  | 0/0.0    |
| 2008-09 | 5-0   | 4  | 0-0    | .000 | 0-0   | .000 | 0-0    | .000 | 0/0.0     | 0 | 0 | 0 | 0-0  | 0/0.0    |
| 2009-10 | )     |    |        |      |       |      |        |      |           |   |   |   |      |          |
| TOTAL   | 6-0   | 5  | 0-0    | .000 | 0-0   | .000 | 0-0    | .000 | 0/0.0     | 0 | 0 | 0 | 0-0  | 0/0.0    |
|         |       |    |        |      |       |      |        |      |           |   |   |   |      |          |



## 23 • BEN HANSBROUGH

6-3 • 206 • GUARD • SR.

POPLAR BLUFF, Mo. (POPLAR BLUFF)



#### As a Senior (2009-10)

- Scored 19 points in Irish debut vs. North Florida and tied a Purcell Pavilion record by going 5-5 from three-point range
- Scored 11 points on 5-6 shooting against Long Beach State
- Totaled six points, two rebounds and two assists against Liberty
- Added five points and four assists agaisnt Kennesaw State
- Notched 14 points against Saint Louis and Idaho State
- Has scored in double figures 18 times this season
- Totaled 11 points and four assists against UCF
- Led the Irish with 22 points and five assists against IUPUI
- Added 14 points and a career-high nine assists against Loyola Marymount
- Tallied 14 points and had three steals vs. UCLA
- Reached double figures for the seventh straight game with 16 points against Bucknell ... also had five assists
- Notched first career double-double with 10 points and 10 assists versus Providence ... also had a then career-high eight rebounds
- Scored in double figures for the ninth straight game with 14 points against Con-
- Set a then-career-high with nine rebounds, tied a career-high with 10 assists and added six points against West Virginia
- · Added eight points and five assists against Cincinnati
- Scored nine points against Syracuse
- Set new career high with 10 rebounds, en route to second double-double against DePaul (15 points, 10 rebs.)
- Notched 18 points, five rebounds, five assists and four steals against Rutgers
- Was a triple-double threat again in second game vs. Cincinnati with 12 points, eight rebounds and nine assists
- Tallied 13 points and six rebounds against USF (Feb. 7)
- Added 10 points against Seton Hall
- Notched 13 points and four rebounds against St. John's

|               |       | (     | Career S | . The B | IG EAST |         |    |    |   |   |         |
|---------------|-------|-------|----------|---------|---------|---------|----|----|---|---|---------|
| Opponent      | GP-GS | Min.  | FG-A     | 3PT-A   | FT-A    | Reb.    | Α  | PF | В | S | Pts.    |
| Cincinnati    | 2-2   | 78    | 7-17     | 3-12    | 3-6     | 9/4.5   | 14 | 6  | 0 | 2 | 20/10.0 |
| Connecticut   | 1-1   | 38    | 4-11     | 3-5     | 3-4     | 3/3.0   | 2  | 5  | 0 | 2 | 14/14.0 |
| DePaul        | 1-1   | 34    | 4-9      | 2-4     | 5-7     | 10/10.0 | 7  | 1  | 0 | 0 | 15/15.0 |
| Georgetown    | 0-0   | 0     | 0-0      | 0-0     | 0-0     | 0/0.0   | 0  | 0  | 0 | 0 | 0/0.0   |
| Louisville    | 0-0   | 0     | 0-0      | 0-0     | 0-0     | 0/0.0   | 0  | 0  | 0 | 0 | 0/0.0   |
| Marquette     | 0-0   | 0     | 0-0      | 0-0     | 0-0     | 0/0.0   | 0  | 0  | 0 | 0 | 0/0.0   |
| Pittsburgh    | 0-0   | 0     | 0-0      | 0-0     | 0-0     | 0/0.0   | 0  | 0  | 0 | 0 | 0/0.0   |
| Providence    | 1-1   | 39    | 3-8      | 1-5     | 3-5     | 8/8.0   | 10 | 2  | 1 | 0 | 10/10.0 |
| Rutgers       | 1-1   | 37    | 6-12     | 3-4     | 3-3     | 5/5.0   | 5  | 3  | 0 | 4 | 18/18.0 |
| St. John's    | 1-1   | 40    | 5-8      | 3-4     | 0-0     | 4/4.0   | 3  | 3  | 0 | 0 | 13/13.0 |
| Seton Hall    | 1-1   | 32    | 4-7      | 2-4     | 0-0     | 3/3.0   | 1  | 4  | 0 | 1 | 10/10.0 |
| USF           | 2-2   | 75    | 5-15     | 3-8     | 3-6     | 8/4.0   | 5  | 5  | 0 | 0 | 16/8.0  |
| Syracuse      | 1-1   | 31    | 2-7      | 2-7     | 3-3     | 1/1.0   | 2  | 4  | 0 | 0 | 9/9.0   |
| Villanova     | 1-1   | 19    | 2-3      | 1-2     | 2-2     | 1/1.0   | 2  | 5  | 0 | 1 | 7/7.0   |
| West Virginia | 1-1   | 39    | 2-4      | 1-2     | 1-4     | 9/9.0   | 10 | 1  | 0 | 1 | 6/6.0   |
|               | C     | or Hi | -laa     |         |         |         |    |    |   |   |         |

#### 2009-10 Game-By-Game Statistics

| Opponent         | FG    | 3FG | FT  | O-D-R  | PF | Pts. | Α  | TO | В | S | Min. |
|------------------|-------|-----|-----|--------|----|------|----|----|---|---|------|
| North Florida*   | 5-6   | 5-5 | 4-4 | 0-2-2  | 0  | 19   | 4  | 2  | 0 | 1 | 31   |
| Saint Francis*   | 5-10  | 4-6 | 4-8 | 2-2-4  | 1  | 18   | 7  | 1  | 0 | 0 | 36   |
| Long Beach State | *5-6  | 1-2 | 0-0 | 0-3-3  | 2  | 11   | 7  | 1  | 0 | 2 | 22   |
| Liberty*         | 1-4   | 1-3 | 3-3 | 0-2-2  | 3  | 6    | 2  | 2  | 0 | 1 | 21   |
| Kennesaw State*  | 1-3   | 1-2 | 2-4 | 0-2-2  | 2  | 5    | 4  | 0  | 0 | 0 | 30   |
| Northwestern*    | 1-10  | 0-7 | 2-2 | 0-4-4  | 4  | 4    | 5  | 1  | 0 | 0 | 38   |
| Saint Louis*     | 6-9   | 0-0 | 2-2 | 2-1-3  | 1  | 14   | 5  | 4  | 0 | 2 | 36   |
| Idaho State*     | 4-10  | 1-4 | 5-7 | 1-2-3  | 1  | 14   | 3  | 0  | 0 | 0 | 30   |
| UCF*             | 2-6   | 2-6 | 5-7 | 0-1-1  | 1  | 11   | 4  | 3  | 1 | 3 | 35   |
| IUPUI*           | 6-8   | 3-5 | 7-9 | 1-2-3  | 2  | 22   | 5  | 1  | 0 | 0 | 32   |
| Loyola Marymount | * 5-8 | 4-6 | 0-1 | 1-2-3  | 1  | 14   | 9  | 1  | 0 | 1 | 37   |
| UCLA*            | 5-7   | 3-4 | 1-1 | 0-3-3  | 2  | 14   | 4  | 0  | 0 | 3 | 39   |
| Bucknell*        | 5-8   | 2-3 | 4-4 | 2-0-2  | 2  | 16   | 5  | 2  | 0 | 1 | 17   |
| Providence*      | 3-8   | 1-5 | 3-5 | 1-7-8  | 2  | 10   | 10 | 4  | 1 | 0 | 39   |
| Connecticut*     | 4-11  | 3-5 | 3-4 | 1-2-3  | 5  | 14   | 2  | 0  | 0 | 2 | 38   |
| USF*             | 1-6   | 0-2 | 1-2 | 0-2-2  | 3  | 3    | 3  | 2  | 0 | 0 | 36   |
| West Virginia*   | 2-4   | 1-2 | 1-4 | 0-9-9  | 1  | 6    | 10 | 0  | 0 | 1 | 39   |
| Cincinnati*      | 3-7   | 0-3 | 2-4 | 1-0-1  | 3  | 8    | 5  | 0  | 0 | 0 | 39   |
| Syracuse*        | 2-7   | 2-7 | 3-3 | 0-1-1  | 4  | 9    | 2  | 2  | 0 | 0 | 31   |
| DePaul*          | 4-9   | 2-4 | 5-7 | 3-7-10 | 1  | 15   | 7  | 1  | 0 | 0 | 34   |
| Villanova*       | 2-3   | 1-2 | 2-2 | 0-1-1  | 5  | 7    | 2  | 3  | 0 | 1 | 19   |
| Rutgers*         | 6-12  | 3-4 | 3-3 | 1-4-5  | 3  | 18   | 5  | 2  | 0 | 4 | 37   |
| Cincinnati*      | 4-10  | 3-9 | 1-2 | 2-6-8  | 3  | 12   | 9  | 2  | 0 | 2 | 39   |
| USF*             | 4-9   | 3-6 | 2-4 | 3-3-6  | 2  | 13   | 2  | 2  | 0 | 0 | 39   |
| Seton Hall*      | 4-7   | 2-4 | 0-0 | 0-3-3  | 4  | 10   | 1  | 2  | 0 | 1 | 32   |
| St. John's*      | 5-8   | 3-4 | 0-0 | 0-4-4  | 3  | 13   | 3  | 2  | 0 | 0 | 40   |
| Louisville       |       |     |     |        |    |      |    |    |   |   |      |
| Disc. I. I.      |       |     |     |        |    |      |    |    |   |   |      |

Pittsburgh Georgetown Connecticut Marquette

| Career Highs                            | ١. |
|---|----|
| Points 23 vs. Texas A&M-Corpus Christi, | ľ  |
| 12/2/06                                 | -  |
| Field Goals6, seven times               | .  |
| FG Att 13 vs. South Alabama, 12/15/07   |    |
| FG Pct.                                 | :  |
| .857 vs. Texas A&M-Corpus Christi,      | ١. |
| 12/2/06                                 |    |
| 3-Pt. Field Goals5, three times         |    |
| 3-Pt.FG Att                             | ١, |
| 10 vs. South Alabama, 12/15/07          | ľ  |
| 3-Pt. FG Pct1.000, twice                | 1  |
| Free Throws                             | 1  |
| FT Att 9 vs. IUPUI, 12/9/09             |    |
| FT Pct1.000, 29 times                   |    |
| Reb 10 vs. DePaul, 1/23/10              |    |
| Assists                                 | :  |
| Blocks 1, four times                    |    |
| Steals4, three times                    |    |
|   |    |

#### **Career Statistics**

| Season  | GP-GS   | MP       | FG-FGA    | PC I.    | 3PI-A  | PCI.  | FI-FIA  | PC I. | KEB./AVG. | А   | 5 В    | Pr-D  | PIS/AVG. |
|---------|---------|----------|-----------|----------|--------|-------|---------|-------|-----------|-----|--------|-------|----------|
| 2006-07 | 35-9    | 827      | 75-175    | .429     | 47-114 | .440  | 58-74   | .784  | 98/2.8    | 112 | 2 35 0 | 60-1  | 255/7.3  |
| 2007-08 | 30-28   | 1005     | 98-236    | .415     | 62-173 | .358  | 56-71   | .789  | 115/3.5   | 77  | 31 2   | 68-2  | 314/10.5 |
| 2008-09 | Did Not | t Play ( | NCAA Trar | nsfer Ru | ıles)  |       |         |       |           |     |        |       |          |
| 2009-10 | 26-26   | 878      | 95-196    | .485     | 51-110 | .464  | 65-92   | .707  | 96/3.7    | 125 | 5 25 2 | 61-2  | 306/11.8 |
| TOTAL   | 90-32   | 2664     | 266-604   | .440     | 159-39 | 5.402 | 177-235 | 5.753 | 308/3.4   | 312 | 2 90 4 | 184-3 | 868/9.6  |

#### **Career SEC Statistics**

| Season Gr-Gs  | ) /VIF | ru-rua | rci. | JF I-A | rci. | I I-I IA | rci. | KED./AVG | . A | <b>3 D</b> F | וי-ט | r 13/AVG. |
|---------------|--------|--------|------|--------|------|----------|------|----------|-----|--------------|------|-----------|
| 2006-07 16-1  | 337    | 27-69  | .391 | 21-50  | .420 | 13-18    | .722 | 31/1.9   | 48  | 11 0 20      | 0-0  | 88/5.5    |
| 2007-08 12-10 | 421    | 40-93  | .430 | 27-69  | .391 | 20-26    | .769 | 47/3.9   | 29  | 9 0 25       | 5-1  | 127/10.6  |
| TOTAL 28-11   | 758    | 67-162 | .414 | 48-119 | .403 | 33-44    | .750 | 78/2.8   | 77  | 20 2 45      | 5-1  | 215/7.7   |

| Assists                           | Season  | GP-GS   | MP     | FG-FGA    | PCI.     | 3PI-A | PC I. | FI-FIA | PC I. | KEB./AV | G. A | 8 B  | PF-D | PIS/AVG. |
|-----------------------------------|---------|---------|--------|-----------|----------|-------|-------|--------|-------|---------|------|------|------|----------|
| Blocks 1, four times              | 2008-09 | Did not | play ( | NCAA Trar | ısfer Ru | ıles) |       |        |       |         |      |      |      |          |
| Steals                            | 2009-10 | 13-13   | 462    | 44-101    | .436     | 24-57 | .421  | 26-40  | .650  | 61/4.7  | 61   | 11 1 | 39-2 | 138/10.6 |
| Minutes 44 vs. Vanderbilt, 3/5/08 | TOTAL   | 13-13   | 462    | 44-101    | .436     | 24-57 | .421  | 26-40  | .650  | 61/4.7  | 61   | 11 1 | 39-2 | 138/10.6 |

<sup>\*</sup> indicates games started



## **44** • LUKE HARANGODY

6-8 • 246 • Forward • Sr. Schererville, Ind. (Andrean)



#### As a Senior (2009-10)

- BIG EAST Player of the Week (1/11 & 2/8))
- BIG EAST Weekly Honor Roll (11/23, 12/21 & 1/4)
- Oscar Robertson National Player of the Week (week of 1/11)
- AP Preseason All-American
- Named to Naismith Trophy Midseason List
- Candidate for Lowe's Senior CLASS Award
- Currently ranks second all-time in program history with 2,425 points
- Ranks second in Notre Dame history with 1,198 rebounds
- Has made 108 consecutive starts
- Earned 10th career 30+-point performance with 32 points against Liberty
- Became Notre Dame's fifth player to record 1,000 rebounds against Kennesaw State
- Became Notre Dame's first player to score 2,000 points and grab 1,000 rebounds against Idaho State
- Tallied 16 points and 11 rebounds against IUPUI; also added a career-high tying five blocks
- 23 points against UCLA
- Notched program-record 58th career double-double with 19 points and 13 rebounds against Providence
- Tallied 31 points against Connecticut
- Reached the 30-point plateau for the second straight game and third time this season with a season-high 36 points against USF
- Notched his eighth double-double of the season with 14 points and 11 rebounds against Cincinnati
- Recorded 60th double-double and 13th 30+-point performance of his career against Syracuse
- Registered 24 points and 11 rebounds against DePaul, his 10th double-double of the season
- Tallied 21 points and nine rebounds against Villanova
- Eclipsed the 30-point mark for the fifth time on the campaign against Cincinnati, finishing with 37 points and 14 rebounds
- Added 19 points and a season-high 15 rebounds against USF
- Totaled 13 points and six rebounds against Seton Hall
- Missed his first game (St. John's) of the season with a deep knee bone bruise

|               |       | (    | Career S | tats vs | . The B | IG EAST |    |    |   |   |          |
|---------------|-------|------|----------|---------|---------|---------|----|----|---|---|----------|
| Opponent      | GP-GS | Min. | FG-A     | 3PT-A   | FT-A    | Reb.    | Α  | PF | В | S | Pts.     |
| Cincinnati    | 5-5   | 172  | 41-88    | 3-8     | 30-41   | 54/10.8 | 13 | 14 | 1 | 2 | 115/23.0 |
| Connecticut   | 5-5   | 174  | 49-115   | 3-10    | 14-17   | 55/11.0 | 5  | 15 | 4 | 1 | 115/23.0 |
| DePaul        | 6-6   | 172  | 46-100   | 0-3     | 29-38   | 66/11.0 | 12 | 10 | 5 | 4 | 121/20.2 |
| Georgetown    | 4-3   | 96   | 18-44    | 0-0     | 24-27   | 24/6.0  | 6  | 18 | 1 | 4 | 60/15.0  |
| Louisville    | 4-3   | 133  | 50-88    | 3-5     | 12-17   | 48/12.0 | 8  | 13 | 5 | 4 | 115/28.8 |
| Marquette     | 5-5   | 159  | 38-83    | 1-3     | 34-42   | 60/12.0 | 7  | 17 | 6 | 3 | 111/22.2 |
| Pittsburgh    | 2-2   | 70   | 19-44    | 0-2     | 12-14   | 23/11.5 | 5  | 3  | 2 | 3 | 50/25.0  |
| Providence    | 4-4   | 106  | 25-57    | 0-2     | 24-34   | 37/9.3  | 5  | 15 | 2 | 3 | 74/18.5  |
| Rutgers       | 5-5   | 155  | 27-97    | 1-5     | 11-16   | 48/9.6  | 7  | 13 | 4 | 5 | 66/13.2  |
| St. John's    | 4-4   | 110  | 34-60    | 2-4     | 10-16   | 35/8.8  | 5  | 12 | 2 | 4 | 80/20.0  |
| Seton Hall    | 4-4   | 123  | 27-59    | 1-1     | 22-28   | 40/10.0 | 9  | 6  | 4 | 4 | 77/19.3  |
| USF           | 6-6   | 192  | 38-81    | 6-8     | 27-30   | 63/10.5 | 9  | 19 | 4 | 1 | 109/18.2 |
| Syracuse      | 5-5   | 173  | 43-100   | 2-8     | 23-27   | 68/13.6 | 6  | 15 | 3 | 2 | 111/22.2 |
| Villanova     | 5-5   | 159  | 30-58    | 0-2     | 21-33   | 37/7.4  | 5  | 12 | 5 | 3 | 81/16.2  |
| West Virginia | a 5-4 | 163  | 45-80    | 3-8     | 24-31   | 47/9.4  | 5  | 5  | 4 | 2 | 117/23.4 |

#### 2009-10 Game-By-Game Statistics

| Opponent         | FG      | 3FG  | FT   | O-D-R    | PF | Pts. | Α | TO | В | S | Min. |
|------------------|---------|------|------|----------|----|------|---|----|---|---|------|
| North Florida*   | 5-13    | 0-3  | 9-9  | 1-6-7    | 0  | 19   | 4 | 0  | 2 | 0 | 26   |
| Saint Francis*   | 8-17    | 3-6  | 8-11 | 3-6-9    | 3  | 27   | 2 | 4  | 2 | 0 | 36   |
| Long Beach State | *13-23  | 0-2  | 3-3  | 1-11-12  | 0  | 29   | 2 | 5  | 0 | 0 | 37   |
| Liberty*         | 10-14   | 2-2  | 10-1 | 10 3-6-9 | 2  | 32   | 1 | 0  | 0 | 2 | 28   |
| Kennesaw State*  | 11-22   | 0-3  | 7-8  | 5-10-15  | 3  | 29   | 4 | 3  | 0 | 0 | 35   |
| Northwestern*    | 7-19    | 0-6  | 7-9  | 1-8-9    | 4  | 21   | 0 | 0  | 1 | 1 | 39   |
| Saint Louis*     | 8-16    | 1-2  | 1-3  | 4-5-9    | 4  | 18   | 3 | 4  | 0 | 2 | 35   |
| Idaho State*     | 12-17   | 2-2  | 1-2  | 1-11-12  | 1  | 27   | 1 | 2  | 1 | 2 | 31   |
| UCF*             | 11-16   | 0-2  | 7-7  | 1-6-7    | 3  | 29   | 1 | 1  | 0 | 1 | 29   |
| IUPUI*           | 7-12    | 1-1  | 1-2  | 3-8-11   | 2  | 16   | 4 | 1  | 5 | 0 | 32   |
| Loyola Marymoun  | t* 8-20 | 1-4  | 7-10 | 3-8-11   | 1  | 24   | 2 | 1  | 0 | 0 | 40   |
| UCLA*            | 9-19    | 0-3  | 5-7  | 1-6-7    | 3  | 23   | 1 | 3  | 0 | 0 | 39   |
| Bucknell*        | 8-12    | 0-2  | 4-4  | 0-11-11  | 2  | 20   | 5 | 3  | 1 | 0 | 25   |
| Providence*      | 6-21    | 0-2  | 7-14 | 15-8-13  | 3  | 19   | 1 | 2  | 1 | 1 | 36   |
| Connecticut*     | 14-27   | 1-4  | 2-2  | 3-6-9    | 2  | 31   | 0 | 3  | 0 | 1 | 39   |
| USF*             | 13-23   | 1-3  | 4-4  | 3-3-6    | 3  | 36   | 1 | 2  | 0 | 1 | 40   |
| West Virginia*   | 9-15    | 2-3  | 4-4  | 1-4-5    | 2  | 24   | 0 | 1  | 1 | 0 | 37   |
| Cincinnati*      | 5-20    | 2-5  | 2-6  | 0-11-11  | 4  | 14   | 1 | 4  | 0 | 0 | 38   |
| Syracuse*        | 13-26   | 1-5  | 4-4  | 5-9-14   | 4  | 31   | 0 | 2  | 0 | 1 | 40   |
| DePaul*          | 8-20    | 0-2  | 8-11 | 3-8-11   | 3  | 24   | 2 | 1  | 2 | 0 | 38   |
| Villanova*       | 8-14    | 0-2  | 5-9  | 3-6-9    | 2  | 21   | 1 | 4  | 1 | 1 | 37   |
| Rutgers*         | 8-26    | 1-5  | 2-2  | 1-6-7    | 0  | 19   | 2 | 1  | 1 | 0 | 39   |
| Cincinnati*      | 15-25   | 0-2  | 7-8  | 6-8-14   | 1  | 37   | 2 | 0  | 0 | 0 | 38   |
| USF*             | 5-17    | 1-2  | 8-8  | 2-13-15  | 4  | 19   | 2 | 1  | 0 | 0 | 40   |
| Seton Hall*      | 4-10    | 1-1  | 4-4  | 1-5-6    | 2  | 13   | 2 | 2  | 1 | 0 | 29   |
| St. John's       | DNP -   | Inj. |      |          |    |      |   |    |   |   |      |
| Louisville       |         |      |      |          |    |      |   |    |   |   |      |

\* indicates games started

Pittsburgh Georgetown

Connecticut Marquette

#### Career Highs

#### **Career Statistics**

| Season  | GP-GS   | MP   | FG-FGA   | PCT. | 3PT-A  | PCT. | FT-FTA  | PCT. | REB./AVG. | Α   | S  | В  | PF-D  | PTS/AVG.  |
|---------|---------|------|----------|------|--------|------|---------|------|-----------|-----|----|----|-------|-----------|
| 2006-07 | 32-16   | 658  | 133-290  | .459 | 0-1    | .000 | 93-114  | .816 | 197/6.2   | 38  | 28 | 15 | 83-3  | 359/11.2  |
| 2007-08 | 33-33   | 958  | 259-518  | .500 | 3-9    | .333 | 39-52   | .750 | 351/10.6  | 55  | 26 | 29 | 85-2  | 672/20.4  |
| 2008-09 | 34-34   | 1164 | 300-653  | .459 | 14-38  | .368 | 178-229 | .777 | 401/11.8  | 70  | 31 | 31 | 77-2  | 792/23.3  |
| 2009-10 | 25-25   | 883  | 225-464  | .485 | 23-76  | .303 | 129-164 | .787 | 249/10.0  | 44  | 13 | 19 | 58-0  | 602/24.1  |
| TOTAL   | 124-108 | 3662 | 917-1926 | .476 | 40-124 | .323 | 551-705 | .782 | 1198/9.7  | 207 | 98 | 94 | 303-7 | 2425/19.6 |

| Season ( | GP-GS | MP   | FG-FGA   | PCT. | 3PT-A | PCT. | FT-FTA  | PCT. | REB./AVG. | Α   | S B   | PF-D  | PTS/AVG.  |
|----------|-------|------|----------|------|-------|------|---------|------|-----------|-----|-------|-------|-----------|
| 2006-07  | 16-13 | 354  | 62-149   | .416 | 0-0   | .000 | 39-52   | .750 | 106/6.6   | 13  | 13 7  | 45-1  | 163/10.2  |
| 2007-08  | 18-18 | 556  | 155-311  | .498 | 3-8   | .375 | 106-138 | .768 | 203/11.3  | 31  | 14 20 | 45-1  | 419/23.3  |
| 2008-09  | 18-18 | 656  | 176-377  | .467 | 8-21  | .381 | 94-119  | .790 | 231/12.8  | 45  | 12 17 | 53-2  | 454/25.2  |
| 2009-10  | 12-12 | 451  | 108-244  | .443 | 13-38 | .342 | 59-79   | .747 | 120/10.0  | 14  | 5 7   | 30-0  | 288/24.0  |
| TOTAL    | 64-61 | 2016 | 501-1082 | .463 | 24-67 | .358 | 298-388 | .768 | 660/10.3  | 103 | 44 51 | 173-4 | 1324/20.7 |



## 3 • Tory Jackson

5-11 • 195 • GUARD • SR.

SAGINAW, MICH. (BUENA VISTA)



PTS/AVG.

#### As a Senior (2009-10)

- Has played in all 127 games during his career
- One of only eight players in Notre Dame history with 100-plus career starts
- Stands second on all-time career assists list with 655
- Totaled nine points, nine assists and seven rebounds against Saint Francis
- Scored 13 points and added four assists against Long Beach State
- Recorded nine points, four rebounds, four assists and three steals against Liberty
- Scored 11 points and added four assists against Northwestern
- Added seven points against Saint Louis
- Recorded eight points and three assists against Idaho State
- Totaled four points and nine rebounds against UCF
- Added five points and four assists against IUPUI
- Reached double figures for the third time this season with 10 points vs. UCLA ... also had seven assists and six boards in the game
- Became 50th player in Notre Dame history to score 1,000 points as he did so against Bucknell ... is just the fourth Irish player to notch 1,000 points and 500 assists
- Played a season-high 40 minutes and scored 11 points and dished out seven assists against Providence
- Played all 40 minutes and had eight assists versus Connecticut ... made his 102nd career start against the Huskies
- Notched 11 points and three assists against USF
- Totaled five points and seven assists against the Mountaineers
- Added 12 points and three assists against Cincinnati ... dished out his 600th career assist in the contest
- Notched a career-high 15 assists against Syracuse
- Put up five points along with dishing out seven assists against DePaul
- Recorded third straight game with 5+ assists, notching seven against Villanova
- Added 11 points, six rebounds and three assists against Rutgers
- Dished out eight assists against Cincinnati (Feb. 4)
- Scored a 18 points against USF
- Notched a career-high 25 points against Seton Hall
- Tallied eight points and five rebounds against St. John's

|              |       | (    | Career | Stats vs | . The I | BIG EAS | T     |   |    |         |
|--------------|-------|------|--------|----------|---------|---------|-------|---|----|---------|
| Opponent     | GP-GS | Min. | FG-A   | 3PT-A    | FT-A    | Reb.    | A PF  | В | S  | Pts.    |
| Cincinnati   | 5-5   | 175  | 14-38  | 2-9      | 8-9     | 9/1.8   | 31 13 | 0 | 3  | 38/7.6  |
| Connecticut  | 5-5   | 182  | 19-45  | 8-16     | 5-7     | 29/5.8  | 32 15 | 1 | 7  | 51/10.2 |
| DePaul       | 5-5   | 182  | 23-47  | 1-4      | 7-12    | 29/5.8  | 27 9  | 0 | 8  | 54/10.8 |
| Georgetown   | 4-4   | 143  | 15-37  | 2-8      | 8-11    | 24/6.0  | 18 11 | 1 | 3  | 40/10.0 |
| Louisville   | 4-4   | 146  | 15-40  | 2-8      | 8-13    | 19/4.8  | 19 10 | 1 | 9  | 40/10.0 |
| Marquette    | 5-5   | 176  | 21-58  | 7-18     | 12-22   | 28/5.6  | 34 17 | 2 | 10 | 61/12.2 |
| Pittsburgh   | 2-2   | 68   | 6-14   | 1-4      | 3-4     | 17/8.5  | 11 4  | 1 | 3  | 16/8.0  |
| Providence   | 4-4   | 122  | 13-27  | 1-7      | 10-14   | 10/2.5  | 19 11 | 1 | 7  | 37/9.3  |
| Rutgers      | 5-5   | 186  | 24-44  | 5-10     | 12-16   | 29/5.8  | 30 17 | 0 | 6  | 64/12.8 |
| St. John's   | 5-5   | 178  | 15-42  | 3-10     | 8-12    | 21/4.2  | 26 13 | 1 | 8  | 41/8.2  |
| Seton Hall   | 4-4   | 150  | 20-49  | 4-7      | 12-15   | 18/4.5  | 27 9  | 0 | 6  | 56/14.0 |
| USF          | 6-6   | 224  | 22-60  | 3-12     | 12-21   | 23/3.8  | 33 16 | 2 | 7  | 59/9.8  |
| Syracuse     | 5-5   | 180  | 11-36  | 3-14     | 21-28   | 16/3.2  | 38 12 | 0 | 12 | 46/9.2  |
| Villanova    | 5-5   | 173  | 8-31   | 3-11     | 13-19   | 12/2.5  | 32 18 | 0 | 8  | 32/6.4  |
| West Virgini | a 5-5 | 158  | 10-33  | 4-14     | 5-13    | 10/2.0  | 17 14 | 0 | 6  | 29/5.8  |

Sea

<sup>2009-10</sup> Game-By-Game Statistics

| Opponent         | FG     | 3FG | FT  | O-D-R | PF | Pts. | Α  | ТО | В | S | Min. |
|------------------|--------|-----|-----|-------|----|------|----|----|---|---|------|
| North Florida*   | 3-4    | 3-4 | 0-0 | 1-1-2 | 0  | 9    | 7  | 1  | 0 | 0 | 27   |
| Saint Francis*   | 4-8    | 1-3 | 0-0 | 3-4-7 | 1  | 9    | 9  | 1  | 0 | 3 | 37   |
| Long Beach State | *4-11  | 1-4 | 4-6 | 1-3-4 | 2  | 13   | 4  | 3  | 1 | 3 | 36   |
| Liberty*         | 3-8    | 0-1 | 3-6 | 0-4-4 | 1  | 9    | 4  | 2  | 0 | 3 | 32   |
| Kennesaw State*  | 3-7    | 1-3 | 1-3 | 1-4-5 | 1  | 8    | 5  | 0  | 1 | O | 37   |
| Northwestern*    | 4-9    | 3-5 | 0-0 | 1-1-2 | 2  | 11   | 4  | 0  | 0 | 1 | 40-  |
| Saint Louis*     | 1-5    | 0-1 | 5-7 | 0-2-2 | 0  | 7    | 2  | 3  | 1 | 1 | 35   |
| Idaho State*     | 3-7    | 1-3 | 1-1 | 0-1-1 | 1  | 8    | 3  | 0  | 0 | 2 | 31   |
| UCF*             | 2-4    | 0-1 | 0-0 | 1-1-2 | 1  | 4    | 9  | 0  | 0 | 0 | 27   |
| IUPUI*           | 1-6    | 0-2 | 3-6 | 0-2-2 | 1  | 5    | 4  | 1  | 0 | 1 | 30   |
| Loyola Marymoun  | t* 2-9 | 1-4 | 2-4 | 0-1-1 | 3  | 7    | 5  | 1  | 0 | 0 | 38   |
| UCLA*            | 4-12   | 2-5 | 0-0 | 2-4-6 | 0  | 10   | 7  | 5  | 0 | 1 | 39   |
| Bucknell*        | 2-3    | 2-3 | 0-0 | 0-2-2 | 2  | 6    | 2  | 1  | 0 | 0 | 26   |
| Providence*      | 4-7    | 0-2 | 3-4 | 0-2-2 | 2  | 11   | 7  | 0  | 0 | 1 | 40   |
| Connecticut*     | 2-7    | 2-5 | 0-1 | 0-3-3 | 4  | 6    | 8  | 2  | 0 | 1 | 40   |
| USF*             | 3-12   | 1-3 | 4-4 | 0-3-3 | 3  | 11   | 3  | 1  | 0 | 1 | 40   |
| West Virginia*   | 1-7    | 0-3 | 3-4 | 0-2-2 | 2  | 5    | 7  | 4  | 0 | 0 | 38   |
| Cincinnati*      | 6-8    | 0-0 | 0-0 | 0-3-3 | 1  | 12   | 3  | 1  | 0 | 2 | 37   |
| Syracuse*        | 0-7    | 0-3 | 2-2 | 0-1-1 | 1  | 2    | 15 | 3  | 0 | 2 | 40   |
| DePaul*          | 1-4    | 0-1 | 3-4 | 1-1-2 | 3  | 5    | 7  | 0  | 0 | 0 | 37   |
| Villanova*       | 2-6    | 2-4 | 0-2 | 0-0-0 | 3  | 6    | 7  | 3  | 0 | 2 | 38   |
| Rutgers*         | 5-8    | 1-2 | 0-1 | 1-5-6 | 5  | 11   | 3  | 2  | 0 | 1 | 40   |
| Cincinnati*      | 0-6    | 0-3 | 1-2 | 0-3-3 | 2  | 1    | 8  | 3  | 0 | 0 | 38   |
| USF*             | 7-13   | 0-3 | 4-5 | 1-1-2 | 0  | 18   | 4  | 3  | 1 | 1 | 39   |
| Seton Hall*      | 9-12   | 4-6 | 3-5 | 0-0-0 | 2  | 25   | 6  | 6  | 0 | 1 | 40   |
| St. John's*      | 1-10   | 1-4 | 5-6 | 3-2-5 | 3  | 8    | 3  | 5  | 0 | 2 | 38   |
| Louisville       |        |     |     |       |    |      |    |    |   |   |      |
| Dr. I I          |        |     |     |       |    |      |    |    |   |   |      |

\* indicates games started

Pittsburgh Georgetown Connecticut Marquette

#### **Career Highs**

| Cal               | reer Higns                  |
|-------------------|-----------------------------|
| Points            | 25 vs. Seton Hall, 2/11/10  |
| Field Goals       | . 10 vs. Indiana, 11/24/08  |
| FG Att            | . 17 vs. Indiana, 11/24/08  |
| FG Pct            | 1.000, three times          |
| 3-Pt. Field Goals | 4 vs. Seton Hall,           |
|                   | 2/11/10                     |
| 3-Pt.FG Att       | 6, twice                    |
| 3-Pt. FG Pct      | 1.000, seven times          |
| Free Throws       | . 11 vs. Syracuse, 1/30/07  |
| FT Att            | . 14 vs. Syracuse, 1/30/07  |
| FT Pct            | 1.000, 16 times             |
| Reb               | . 13 vs. Pittsburgh, 2/2/08 |
| Assists           | . 15 vs. Syracuse, 1/18/10  |
| Blocks            | 1, 10 times                 |
| Steals            | 5, three times              |
|                   |                             |

|       |       |     |        |      | C     | areer | Statisti | CS   |           |     |    |   |      |  |
|-------|-------|-----|--------|------|-------|-------|----------|------|-----------|-----|----|---|------|--|
| ason  | GP-GS | MP  | FG-FGA | PCT. | 3PT-A | PCT.  | FT-FTA   | PCT. | REB./AVG. | Α   | S  | В | PF-D |  |
| 06-07 | 32-20 | 891 | 84-202 | .416 | 13-54 | .241  | 68-108   | .630 | 105/3.3   | 139 | 59 | 1 | 80-1 |  |

200 139 59 1 80-1 249/7.8 2007-08 33-33 1083 97-251 .386 19-63 .302 52-100 168/5.1 193 58 8 365/8.0 2008-09 36-34 1220 142-340 29-81 67-105 177 43 5 100-1 158/4.4 .418 .358 .638 380/10.6 2009-10 26-26 939 77-200 .385 26-78 .333 47-73 .644 72/2.8 146 29 4 46-1 227/8.7 TOTAL 127-113 4133 400-995 .402 87-277 .314 234-386 .606 503/4.0 655 189 18 305-5 1121/8.8

| Season GP-GS  | MP   | FG-FGA  | PCT. | 3PT-A  | PCT. | FT-FTA | PCT.  | REB./AVG | . A | S  | В  | PF-D  | PTS/AVG. |
|---------------|------|---------|------|--------|------|--------|-------|----------|-----|----|----|-------|----------|
| 2006-07 16-16 | 560  | 50-121  | .413 | 7-31   | .226 | 43-61  | .705  | 62/3.9   | 96  | 28 | 1  | 44-1  | 150/9.4  |
| 2007-08 18-18 | 616  | 60-143  | .420 | 12-30  | .400 | 32-59  | .542  | 99/5.5   | 107 | 35 | 4  | 47-1  | 164/9.1  |
| 2008-09 18-17 | 616  | 65-172  | .378 | 14-41  | .241 | 34-47  | .723  | 83/4.6   | 88  | 14 | 4  | 55-0  | 178/8.9  |
| 2009-10 13-13 | 505  | 41-107  | .383 | 11-39  | .282 | 28-40  | .700  | 32/2.5   | 81  | 14 | 1  | 31-1  | 121/9.3  |
| TOTAL 65-64   | 2297 | 216-544 | .397 | 44-141 | .312 | 137-20 | 7.662 | 276/4.2  | 372 | 91 | 10 | 177-3 | 613/9.4  |



## 20 • Jonathan Peoples

6-3 • 207 • GUARD • SR. BELLWOOD, ILL. (ST. JOSEPH)



#### As a Senior (2009-10)

- Registered double figures for third time in his career with 11 points in season opener against North Florida
- Tied a career high with three steals against Saint Francis
- Scored 10 points in a career-high 34 minutes Long Beach State
- Notched eight points against Liberty
- Added eight points and three rebounds against Kennesaw State
- Grabbed two rebounds and added three assists against Northwestern
- Posted five points and six rebounds against Saint Louis
- Added four assists against Idaho State
- Notched one assist against UCF
- Recorded six points and a career-high tying six rebounds against IUPUI
- Registered nine points and three rebounds vs. UCLA
- Tallied seven points, six assists and three rebounds vs. Bucknell ... was 3-3 from the field against the Bison
- Scored a career-high 23 points and matched a career-high with six rebounds against Providence ... was 5-5 from three-point range
- Notched three points against Cincinnati
- Recorded eight points and three rebounds against Villanova
- Earned his ninth start of the season against St. John's

|               |       | (    | Career | Stats vs | . The I | BIG EAST |    |    |   |   |        |
|---------------|-------|------|--------|----------|---------|----------|----|----|---|---|--------|
| Opponent      | GP-GS | Min. | FG-A   | 3PT-A    | FT-A    | Reb.     | Α  | PF | В | S | Pts.   |
| Cincinnati    | 4-1   | 62   | 6-15   | 2-3      | 3-4     | 6/1.5    | 2  | 1  | 0 | 2 | 17/4.3 |
| Connecticut   | 5-0   | 56   | 4-12   | 1-4      | 2-2     | 7/1.4    | 2  | 4  | 0 | 3 | 11/2.2 |
| DePaul        | 6-0   | 48   | 3-10   | 0-4      | 1-1     | 8/1.3    | 7  | 2  | 0 | 2 | 7/1.2  |
| Georgetown    | 3-0   | 30   | 7-11   | 3-4      | 0-0     | 5/1.3    | 0  | 0  | 0 | 0 | 17/8.5 |
| Louisville    | 4-0   | 35   | 0-3    | 0-1      | 2-4     | 5/1.3    | 5  | 1  | 0 | 1 | 2/0.5  |
| Marquette     | 5-1   | 57   | 4-10   | 3-4      | 8-8     | 11/2.2   | 4  | 2  | 1 | 0 | 19/3.8 |
| Pittsburgh    | 2-1   | 18   | 2-3    | 2-3      | 0-0     | 1/0.5    | 2  | 1  | 0 | 0 | 6/3.0  |
| Providence    | 4-0   | 64   | 11-15  | 7-8      | 8-11    | 10/2.5   | 11 | 4  | 1 | 3 | 37/9.3 |
| Rutgers       | 5-0   | 61   | 2-10   | 0-3      | 2-2     | 9/1.8    | 4  | 2  | 0 | 0 | 6/1.2  |
| St. John's    | 5-1   | 45   | 3-8    | 1-5      | 0-0     | 3/0.6    | 5  | 3  | 0 | 2 | 7/1.4  |
| Seton Hall    | 4-0   | 47   | 4-7    | 2-4      | 3-4     | 61.5     | 5  | 4  | 0 | 0 | 13/3.3 |
| USF           | 6-0   | 61   | 2-6    | 0-2      | 0-0     | 7/1.2    | 5  | 4  | 1 | 0 | 4/0.7  |
| Syracuse      | 4-0   | 39   | 5-9    | 2-4      | 0-1     | 7/1.8    | 3  | 4  | 0 | 0 | 13/3.3 |
| Villanova     | 5-0   | 76   | 5-19   | 2-13     | 2-4     | 11/2.2   | 4  | 5  | 2 | 3 | 14/2.8 |
| West Virginia | a 5-0 | 57   | 4-10   | 1-2      | 1-2     | 8/1.6    | 4  | 5  | 1 | 2 | 10/2.0 |

#### 2009-10 Game-By-Game Statistics

| -                | -003  | 10 00 | 41110 | Dy Gu |    | Jul  | . J. L. | C3 |   |   |      |
|------------------|-------|-------|-------|-------|----|------|---------|----|---|---|------|
| Opponent         | FG    | 3FG   | FT    | O-D-R | PF | Pts. | Α       | TO | В | S | Min. |
| North Florida*   | 4-7   | 3-5   | 0-0   | 1-2-3 | 0  | 11   | 3       | 2  | 0 | 1 | 30   |
| Saint Francis*   | 2-4   | 0-1   | 0-0   | 1-0-1 | 1  | 4    | 0       | 1  | 1 | 3 | 24   |
| Long Beach State | *4-7  | 1-3   | 1-2   | 2-2-4 | 0  | 10   | 3       | 2  | 0 | 0 | 34   |
| Liberty*         | 3-6   | 1-3   | 1-2   | 0-1-1 | 1  | 8    | 3       | 1  | 0 | 2 | 29   |
| Kennesaw State*  | 3-5   | 2-3   | 0-2   | 0-3-3 | 3  | 8    | 1       | 5  | 0 | 1 | 25   |
| Northwestern*    | 0-4   | 0-2   | 0-0   | 1-1-2 | 1  | 0    | 3       | 2  | 0 | 0 | 15   |
| Saint Louis*     | 2-3   | 1-2   | 0-0   | 0-6-6 | 2  | 5    | 2       | 0  | 0 | 0 | 29   |
| Idaho State*     | 0-2   | 0-0   | 0-0   | 0-0-0 | 3  | 0    | 4       | 1  | 0 | 0 | 25   |
| UCF              | 0-2   | 0-1   | 0-0   | 1-0-1 | 0  | 0    | 1       | 1  | 0 | 1 | 20   |
| IUPUI            | 3-6   | 0-3   | 0-0   | 2-4-6 | 1  | 6    | 3       | 1  | 1 | 2 | 21   |
| Loyola Marymoun  | t 0-2 | 0-0   | 0-0   | 0-0-0 | 0  | 0    | 0       | 1  | 0 | 1 | 10   |
| UČLA             | 3-5   | 1-1   | 2-2   | 3-0-3 | 1  | 9    | 1       | 2  | 0 | 0 | 16   |
| Bucknell         | 3-3   | 1-1   | 0-0   | 0-3-3 | 0  | 7    | 6       | 0  | 0 | 1 | 22   |
| Providence       | 6-7   | 5-5   | 6-8   | 2-4-6 | 1  | 23   | 2       | 0  | 1 | 2 | 26   |
| Connecticut      | 0-2   | 0-1   | 0-0   | 0-1-1 | 1  | 0    | 1       | 3  | 0 | 1 | 12   |
| USF              | 0-1   | 0-1   | 0-0   | 1-0-1 | 2  | 0    | 1       | 0  | 0 | 0 | 10   |
| West Virginia    | 0-2   | 0-0   | 0-0   | 1-0-1 | 1  | 0    | 1       | 1  | 0 | 1 | 12   |
| Cincinnati       | 1-5   | 1-2   | 0-0   | 1-0-1 | 0  | 3    | 0       | 0  | 0 | 0 | 20   |
| Syracuse         | 0-2   | 0-2   | 0-0   | 0-2-2 | 3  | 0    | 0       | 1  | 0 | 0 | 13   |
| DePaul           | 0-2   | 0-1   | 0-0   | 0-0-0 | 2  | 0    | 1       | 0  | 0 | 1 | 14   |
| Villanova        | 3-7   | 2-5   | 0-0   | 1-2-3 | 2  | 8    | 2       | 3  | 2 | 0 | 25   |
| Rutgers          | 0-3   | 0-1   | 2-2   | 1-0-1 | 4  | 2    | 1       | 0  | 0 | 0 | 18   |
| Cincinnati       | 1-4   | 0-0   | 0-0   | 0-1-1 | 0  | 2    | 1       | 1  | 0 | 0 | 13   |
| USF              | 1-1   | 0-0   | 0-0   | 0-1-1 | 0  | 2    | 1       | 1  | 0 | 0 | 20   |
| Seton Hall       | 0-1   | 0-1   | 0-0   | 1-1-2 | 2  | 0    | 1       | 0  | 0 | 0 | 15   |
| St. John's*      | 0-1   | 0-1   | 0-0   | 0-1-1 | 0  | 0    | 0       | 1  | 0 | 0 | 12   |
| Louisville       |       |       |       |       |    |      |         |    |   |   |      |
| Pittsburgh       |       |       |       |       |    |      |         |    |   |   |      |
| ~                |       |       |       |       |    |      |         |    |   |   |      |

\* indicates games started

Georgetown Connecticut Marquette

#### Career Highs

| Points 23, vs. Providence, 12/30/09          |
|--|
| Field Goals6, vs. Providence, 12/30/09       |
| FG Att                                       |
| FG Pct1.000, 17 times                        |
| 3-Pt. Field Goals5, vs. Providence, 12/30/09 |
| 3-Pt.FG Att5, vs. Providence, 12/30/09       |
| 3-Pt. FG Pct1.000, 18 times                  |
| Free Throws 6, vs. Providence, 12/30/09      |
| FT Att 8, vs. Providence, 12/30/09           |
| FT Pct1.000, 11 times                        |
| Reb6, four times                             |
| Assists9 vs. Providence, 2/21/09             |
| Blocks 2, vs. Villanova 1/27/10              |
| Steals                                       |
| Minutes 34 vs. Long Beach St., 11/19/09      |

|      |       |    |        |      | C     | areer | Statist | ICS |
|------|-------|----|--------|------|-------|-------|---------|-----|
| ason | GP-GS | MP | FG-FGA | PCT. | 3PT-A | PCT.  | FT-FTA  | F   |

| season  | GP-G5  | MP   | ru-rua  | PCI. | 3P I-A | PCI. | FI-FIA | PCI. | KEB./AVG. | А   | 3  | В  | PF-D | PIS/AVG. |
|---------|--------|------|---------|------|--------|------|--------|------|-----------|-----|----|----|------|----------|
| 2006-07 | 26-0   | 166  | 16-34   | .471 | 8-17   | .471 | 8-10   | .800 | 20/0.8    | 19  | 8  | 1  | 10-0 | 48/1.8   |
| 2007-08 | 33-0   | 381  | 34-77   | .442 | 13-36  | .361 | 27-32  | .844 | 52/1.6    | 37  | 7  | 1  | 24-0 | 108/3.3  |
| 2008-09 | 36-2   | 508  | 45-119  | .378 | 17-50  | .340 | 9-16   | .563 | 82/2.3    | 43  | 15 | 5  | 28-0 | 116/3.2  |
| 2009-10 | 26-9   | 508  | 39-94   | .415 | 18-45  | .400 | 12-18  | .667 | 54/2.1    | 42  | 17 | 5  | 31-0 | 108/4.2  |
| TOTAL   | 121-11 | 1571 | 134-324 | .414 | 56-148 | .378 | 56-76  | .737 | 208/1.7   | 141 | 47 | 12 | 93-0 | 380/3.1  |

| Season  | GP-GS  | MP  | FG-FGA | PCT. | 3PT-A | PCT. | FT-FTA | PCT. | REB./AVG | . A | S  | В   | PF-D | PTS/AVG. |
|---------|--------|-----|--------|------|-------|------|--------|------|----------|-----|----|-----|------|----------|
| 2006-07 | 16-0   | 110 | 9-19   | .474 | 5-10  | .500 | 3-4    | .750 | 13/0.9   | 15  | 6  | 1   | 8-0  | 26/1.6   |
| 2007-08 | 3 18-0 | 175 | 18-33  | .545 | 5-11  | .455 | 13-15  | .867 | 31/1.7   | 15  | 3  | 1   | 11-0 | 54/3.0   |
| 2008-09 | 18-2   | 234 | 23-53  | .434 | 8-21  | .381 | 8-12   | .667 | 37/2.1   | 20  | 4  | 0   | 13-0 | 62/3.4   |
| 2009-10 | 13-1   | 208 | 12-38  | .316 | 8-20  | .400 | 8-10   | .800 | 21/1.6   | 12  | 5  | 3   | 18-0 | 40/3.1   |
| TOTAL   | 65-3   | 736 | 62-143 | .434 | 26-62 | .419 | 32-41  | .780 | 102/1.6  | 61  | 18 | 3 5 | 50-0 | 182/2.8  |



## 21 • TIM ABROMAITIS

6-8 • 235 • FORWARD • JR. Unionville, Conn. (Farmington)



#### As a Junior (2009-10)

- BIG EAST Weekly Honor Roll (12/7, 1/25)
- Has reached double figures in 23 of 26 games ... has notched 20+ pts. seven times
- Had 17 points and five rebounds against Saint Francis
- Notched 13 points and five rebounds against Northwestern
- Totaled 12 points and four rebounds against Saint Louis
- Along with Luke Harangody, was the only Irish player who scored in double figures in first seven games
- Earned his first career start against UCF, scoring a career-high 31 points
- Added 18 points and three assists against IUPUI
- Hit four treys and totaled 23 points and five rebounds against Loyola Marymount
- Had 17 points and five boards vs. UCLA
- Deposited 15 points against Bucknell
- Reached the 20-point plateau for the third time this season with 22 points against Providence
- Totaled 10 points and three assists against USF
- Added 17 points and a career-high eight rebounds against West Virginia
- Notched 16 points and matched a career-high with eight rebounds versus Cincinnati
- Netted 26 points against Syracuse in a career-high 38 minutes
- Recorded 30 points along with six rebounds in the victory over DePaul
  Registered sixth straight game with 10+ points, scoring 16 against Villanova
- Notched a career-high 10 rebounds with 17 points in a career-high 39 minutes against Rutgers ... that was his first career double-double
- Eclipsed 20 points for the third time in five games against Cincinnati (Feb. 4), scoring 22 points, shooting 6-10 from the field and 7-7 from the foul line
- Added eight points and four rebounds against USF
- Hit a career-high 12 free throws on 12 attempts, while finishing with 18 points and eight rebounds against Seton Hall
- Totaled 24 points and six rebounds in 39 minutes against St. John's ... had his personal-best string of 32 consecutive made free throws snapped

|               |       | (    | Career | Stats vs | . The I | BIG EAST | • |    |   |   |         |
|---------------|-------|------|--------|----------|---------|----------|---|----|---|---|---------|
| Opponent      | GP-GS | Min. | FG-A   | 3PT-A    | FT-A    | Reb.     | Α | PF | В | S | Pts.    |
| Cincinnati    | 2-2   | 66   | 11-20  | 4-5      | 12-15   | 11/5.5   | 4 | 6  | 1 | 3 | 38/19.0 |
| Connecticut   | 1-1   | 32   | 3-9    | 2-6      | 0-0     | 4/4.0    | 1 | 4  | 0 | 1 | 8/8.0   |
| DePaul        | 1-1   | 33   | 9-16   | 5-9      | 7-8     | 6/6.0    | 3 | 0  | 0 | 1 | 30/30.0 |
| Georgetown    | 1-0   | 0    | 0-0    | 0-0      | 2-2     | 0/0.0    | 0 | 0  | 0 | 0 | 2/2.0   |
| Louisville    | 0-0   | 0    | 0-0    | 0-0      | 0-0     | 0/0.0    | 0 | 0  | 0 | 0 | 0/0.0   |
| Marquette     | 1-0   | 3    | 1-2    | 0-1      | 0-0     | 0/0.0    | 1 | 0  | 0 | 0 | 2/2.0   |
| Pittsburgh    | 0-0   | 0    | 0-0    | 0-0      | 0-0     | 0/0.0    | 0 | 0  | 0 | 0 | 0/0.0   |
| Providence    | 1-1   | 30   | 8-14   | 5-8      | 1-2     | 7/7.0    | 1 | 2  | 0 | 0 | 22/22.0 |
| Rutgers       | 1-1   | 39   | 6-13   | 3-7      | 2-2     | 10/10.0  | 2 | 4  | 0 | 0 | 17/17.0 |
| St. John's    | 1-1   | 39   | 7-11   | 4-6      | 6-8     | 6/6.0    | 1 | 1  | 0 | 1 | 24/24.0 |
| Seton Hall    | 2-1   | 39   | 2-7    | 2-5      | 12-12   | 8/4.0    | 2 | 2  | 0 | 0 | 18/9.0  |
| USF           | 2-2   | 63   | 7-16   | 3-8      | 1-1     | 8/4.0    | 5 | 3  | 0 | 1 | 18/9.0  |
| Syracuse      | 1-1   | 38   | 10-17  | 5-11     | 1-2     | 2/2.0    | 3 | 4  | 1 | 0 | 26/26.0 |
| Villanova     | 1-1   | 37   | 3-13   | 2-8      | 8-10    | 5/5.0    | 2 | 3  | 0 | 0 | 16/16.0 |
| West Virginia | 1-1   | 34   | 4-7    | 3-4      | 6-6     | 8/8.0    | 2 | 2  | 0 | 0 | 17/17.0 |

<sup>2009-10</sup> Game-By-Game Statistics

|                  |   |   | uc   | D, 04   | _  |  |   |  |   |   |  |
|------------------|---|---|--|---|--|--|---|--|---|---|--|
| Opponent         | FG  | 3FG   | FT   | O-D-R   | PF   | Pts.   | Α   | TO   | В   | S   | Min.   |
| North Florida    | 5-6   | 3-4   | 0-0  | 2-2-4   | 1  | 13   | 0   | 0  | 0   | 0   | 21   |
| Saint Francis    | 6-10  | 3-6   | 2-2  | 2-3-5   | 2  | 17   | 2   | 1  | 1   | 0   | 27   |
| Long Beach State | 4-5   | 3-3   | 0-0  | 1-3-4   | 2  | 11   | 1   | 1  | 0   | 0   | 22   |
| Liberty          | 4-6   | 2-3   | 2-2  | 0-2-2   | 3  | 12   | 2   | 2  | 0   | 1   | 20   |
| Kennesaw State   | 5-9   | 2-5   | 2-2  | 1-1-2   | 2  | 14   | 0   | 1  | 0   | 0   | 19   |
| Northwestern     | 5-13  | 3-9   | 0-0  | 4-1-5   | 4  | 13   | 1   | 1  | 0   | 0   | 27   |
| Saint Louis      | 3-6   | 1-3   | 5-5  | 0-4-4   | 0  | 12   | 0   | 0  | 1   | 0   | 25   |
| Idaho State      | 4-8   | 1-3   | 0-0  | 0-4-4   | 0  | 9  | 0   | 1  | 0   | 0   | 23   |
| UCF*             | 10-17   | 3-7   | 8-9  | 0-4-4   | 2  | 31   | 2   | 2  | 0   | 2   | 35   |
| IUPUI*           | 6-11  | 4-8   | 2-2  | 0-2-2   | 3  | 18   | 3   | 2  | 1   | 1   | 22   |
| Loyola Marymount | * 7-13  | 4-8   | 5-6  | 0-5-5   | 3  | 23   | 1   | 1  | 0   | 1   | 36   |
| UCLA*            | 5-8   | 3-4   | 4-4  | 1-4-5   | 3  | 17   | 2   | 1  | 0   | 1   | 26   |
| Bucknell*        | 6-11  | 3-6   | 0-0  | 0-4-4   | 3  | 15   | 2   | 2  | 1   | 0   | 27   |
| Providence*      | 8-14  | 5-8   | 1-2  | 4-3-7   | 2  | 22   | 1   | 5  | 0   | 0   | 30   |
| Connecticut*     | 3-9   | 2-6   | 0-0  | 1-3-4   | 4  | 8  | 1   | 2  | 0   | 1   | 32   |
| USF*             | 4-10  | 1-4   | 1-1  | 1-3-4   | 0  | 10   | 3   | 2  | 0   | 1   | 35   |
| West Virginia*   | 4-7   | 3-4   | 6-6  | 0-8-8   | 2  | 17   | 2   | 3  | 0   | 0   | 34   |
| Cincinnati*      | 5-10  | 1-4   | 5-8  | 0-8-8   | 1  | 16   | 0   | 0  | 1   | 2   | 36   |
| Syracuse*        | 10-17   | 5-11  | 1-2  | 2-0-2   | 4  | 26   | 3   | 1  | 1   | 0   | 38   |
| DePaul*          | 9-16  | 5-9   | 7-8  | 0-6-6   | 0  | 30   | 3   | 0  | 0   | 1   | 33   |
| Villanova*       | 3-13  | 2-8   | 8-10   | 2-3-5   | 3  | 16   | 2   | 0  | 0   | 0   | 37   |
| Rutgers*         | 6-13  | 3-7   | 2-2  | 3-7-10  | 4  | 17   | 2   | 1  | 0   | 0   | 39   |
| Cincinnati*      | 6-10  | 3-4   | 7-7  | 0-3-3   | 5  | 22   | 4   | 0  | 0   | 1   | 30   |
| USF*             | 3-6   | 2-4   | 0-0  | 0-4-4   | 3  | 8  | 2   | 1  | 0   | 0   | 28   |
| Seton Hall*      | 2-7   | 2-5   | 12-12  | 21-7-8  | 1  | 18   | 2   | 2  | 0   | 0   | 38   |
| St. John's*      | 7-11  | 4-6   | 6-8  | 2-4-6   | 1  | 24   | 1   | 1  | 0   | 1   | 39   |
| Louisville       |   |   |  |   |  |  |   |  |   |   |  |
|                  | Providence* Connecticut* USF* West Virginia* Cincinnati* Syracuse* DePaul* Villanova* Rutgers* Cincinnati* USF* Seton Hall* St. John's* | Providence*       8-14         Connecticut*       3-9         USF*       4-10         West Virginia*       4-7         Cincinnati*       5-10         Syracuse*       10-17         DePaul*       9-16         Villanova*       3-13         Rutgers*       6-13         Cincinnati*       6-10         USF*       3-6         Seton Hall*       2-7         St. John's*       7-11 | Providence*       8-14       5-8         Connecticut*       3-9       2-6         USF*       4-10       1-4         West Virginia*       4-7       3-4         Cincinnati*       5-10       1-4         Syracuse*       10-17       5-11         DePaul*       9-16       5-9         Villanova*       3-13       2-8         Rutgers*       6-13       3-7         Cincinnati*       6-10       3-4         USF*       3-6       2-4         Seton Hall*       2-7       2-5         St. John's*       7-11       4-6 | Providence*       8-14       5-8       1-2         Connecticut*       3-9       2-6       0-0         USF*       4-10       1-4       1-1         West Virginia*       4-7       3-4       6-6         Cincinnati*       5-10       1-4       5-8         Syracuse*       10-17       5-11       1-2         DePaul*       9-16       5-9       7-8         Villanova*       3-13       2-8       8-10         Rutgers*       6-13       3-7       2-2         Cincinnati*       6-10       3-4       7-7         USF*       3-6       2-4       0-0         Seton Hall*       2-7       2-5       12-12         St. John's*       7-11       4-6       6-8 | Providence*       8-14       5-8       1-2       4-3-7         Connecticut*       3-9       2-6       0-0       1-3-4         USF*       4-10       1-4       1-1       1-3-4         West Virginia*       4-7       3-4       6-6       0-8-8         Cincinnati*       5-10       1-4       5-8       0-8-8         Syracuse*       10-17       5-11       1-2       2-0-2         DePaul*       9-16       5-9       7-8       0-6-6         Villanova*       3-13       2-8       8-10       2-3-5         Rutgers*       6-13       3-7       2-2       3-7-10         Cincinnati*       6-10       3-4       7-7       0-3-3         USF*       3-6       2-4       0-0       0-4-4         Seton Hall*       2-7       2-5       12-12       1-7-8         St. John's*       7-11       4-6       6-8       2-4-6 | Providence*         8-14         5-8         1-2         4-3-7         2           Connecticut*         3-9         2-6         0-0         1-3-4         4           USF*         4-10         1-4         1-1         1-3-4         0           West Virginia*         4-7         3-4         6-6         0-8-8         2           Cincinnati*         5-10         1-4         5-8         0-8-8         1           Syracuse*         10-17         5-11         1-2         2-0-2         4           DePaul*         9-16         5-9         7-8         0-6-6         0           Villanova*         3-13         2-8         8-10         2-3-5         3           Rutgers*         6-13         3-7         2-2         3-7-10         4           Cincinnati*         6-10         3-4         7-7         0-3-3         5           USF*         3-6         2-4         0-0         0-4-4         3           Seton Hall*         2-7         2-5         12-12         1-7-8         1           St. John's*         7-11         4-6         6-8         2-4-6         1 | Providence*         8-14         5-8         1-2         4-3-7         2         22           Connecticut*         3-9         2-6         0-0         1-3-4         4         8           USF*         4-10         1-4         1-1         1-3-4         0         10           West Virginia*         4-7         3-4         6-6         0-8-8         2         17           Cincinnati*         5-10         1-4         5-8         0-8-8         1         16           Syracuse*         10-17         5-11         1-2         2-0-2         4         26           DePaul*         9-16         5-9         7-8         0-6-6         0         30           Villanova*         3-13         2-8         8-10 2-3-5         3         16           Rutgers*         6-13         3-7         2-2         3-7-10         4         17           Cincinnati*         6-10         3-4         7-7         0-3-3         5         22           USF*         3-6         2-4         0-0         0-4-4         3         8           Seton Hall*         2-7         2-5         12-12 1-7-8         1         18 | Providence*         8-14         5-8         1-2         4-3-7         2         22         1           Connecticut*         3-9         2-6         0-0         1-3-4         4         8         1           USF*         4-10         1-4         1-1         1-3-4         0         10         3           West Virginia*         4-7         3-4         6-6         0-8-8         2         17         2           Cincinnati*         5-10         1-4         5-8         0-8-8         1         16         0           Syracuse*         10-17         5-11         1-2         2-0-2         4         26         3           DePaul*         9-16         5-9         7-8         0-6-6         0         30         3           Villanova*         3-13         2-8         8-10         2-3-5         3         16         2           Rutgers*         6-13         3-7         2-2         3-7-10         4         17         2           Cincinnati*         6-10         3-4         7-7         0-3-3         5         22         4           USF*         3-6         2-4         0-0         0-4-4         < | Providence*         8-14         5-8         1-2         4-3-7         2         22         1         5           Connecticut*         3-9         2-6         0-0         1-3-4         4         8         1         2           USF*         4-10         1-4         1-1         1-3-4         0         10         3         2           West Virginia*         4-7         3-4         6-6         0-8-8         2         17         2         3           Cincinnati*         5-10         1-4         5-8         0-8-8         1         16         0         0           Syracuse*         10-17         5-11         1-2         2-0-2         4         26         3         1           DePaul*         9-16         5-9         7-8         0-6-6         0         30         3         0           Villanova*         3-13         2-8         8-10 2-3-5         3         16         2         0           Rutgers*         6-13         3-7         2-2         3-7-10         4         17         2         1           Cincinnati*         6-10         3-4         7-7         0-3-3         5         22 | Providence*         8-14         5-8         1-2         4-3-7         2         22         1         5         0           Connecticut*         3-9         2-6         0-0         1-3-4         4         8         1         2         0           USF*         4-10         1-4         1-1         1-3-4         0         10         3         2         0           West Virginia*         4-7         3-4         6-6         0-8-8         2         17         2         3         0           Cincinnati*         5-10         1-4         5-8         0-8-8         1         16         0         0         1           Syracuse*         10-17         5-11         1-2         2-0-2         4         26         3         1         1           DePaul*         9-16         5-9         7-8         0-6-6         0         30         3         0         0           Villanova*         3-13         2-8         8-10 2-3-5         3         16         2         0         0           Rutgers*         6-13         3-7         2-2         3-7-10         4         17         2         1         0 | Providence*         8-14         5-8         1-2         4-3-7         2         22         1         5         0         0           Connecticut*         3-9         2-6         0-0         1-3-4         4         8         1         2         0         1           USF*         4-10         1-4         1-1         1-3-4         0         10         3         2         0         1           West Virginia*         4-7         3-4         6-6         0-8-8         2         17         2         3         0         0           Cincinnati*         5-10         1-4         5-8         0-8-8         1         16         0         0         1         2           Syracuse*         10-17         5-11         1-2         2-0-2         4         26         3         1         1         0           DePaul*         9-16         5-9         7-8         0-6-6         0         30         3         0         0         1           Villanova*         3-13         2-8         8-10 2-3-5         3         16         2         0         0         0           Rutgers*         6-13         3- |

\* indicates games started

Pittsburgh Georgetown Connecticut Marquette

#### Career Highs

| Career riigiis                          |
|---|
| Points31 vs. UCF, 12/6/09               |
| Field Goals 10, twice                   |
| FG Att 17, twice                        |
| FG Pct 1.000 vs. Long Island, 11/12/07  |
| 3-Pt. Field Goals5, three times         |
| 3-Pt.FG Att                             |
| 3-Pt. FG Pct1.000 vs. Long Beach State, |
| 11/14/09                                |
| Free Throws12 vs. Seton Hall, 2/11/10   |
| FT Att 12 vs. Seton Hall, 2/11/10       |
| FT Pct1.000, 15 times                   |
| Reb 10 vs. Rutgers, 1/30/10             |
| Assists3, twice                         |
| Blocks1, five times                     |
| Steals 2 vs. UCF, 12/6/09               |
| Minutes39, twice                        |

#### **Career Statistics**

|   | Season  | GP-GS   | MP   | FG-FGA  | PCT. | 3PT-A  | PCT. | FT-FTA | PCT.  | REB./AVG. | Α  | S  | В | PF-D | PTS/AVG. |
|---|---------|---------|------|---------|------|--------|------|--------|-------|-----------|----|----|---|------|----------|
|   | 2007-08 | 3 12-0  | 40   | 6-21    | .286 | 1-8    | .125 | 7-7    | 1.000 | 12/1.0    | 3  | 1  | 1 | 5-0  | 20/1.7   |
| 7 | 2008-09 | Did not | play |         |      |        |      |        |       |           |    |    |   |      |          |
|   | 2009-10 | 26-18   | 779  | 140-266 | .526 | 73-149 | .490 | 86-98  | .878  | 125/4.8   | 42 | 13 | 6 | 58-1 | 439/16.9 |
| ) | TOTAL   | 38-18   | 819  | 146-287 | .509 | 74-157 | .471 | 93-105 | .886  | 137/3.6   | 45 | 14 | 7 | 63-1 | 459/12.1 |

| Season  | GP-GS   | MP   | FG-FGA | PCT. | 3PT-A | PCT. | FT-FTA | PCT.  | REB./AVG. | Α  | S | В | PF-D | PTS/AVG. |
|---------|---------|------|--------|------|-------|------|--------|-------|-----------|----|---|---|------|----------|
| 2007-08 | 3-0     | 5    | 1-2    | .500 | 0-1   | .000 | 2-2    | 1.000 | 0/0.0     | 1  | 0 | 0 | 1-0  | 4/1.3    |
| 2008-09 | Did not | play |        |      |       |      |        |       |           |    |   |   |      |          |
| 2009-10 | 13-13   | 449  | 70-143 | .490 | 38-80 | .475 | 55-66  | .848  | 75/5.8    | 26 | 7 | 2 | 30-1 | 234/18.0 |
| TOTAL   | 16-13   | 454  | 71-145 | .490 | 38-81 | .469 | 58-68  | .853  | 75/4.7    | 27 | 7 | 2 | 31-1 | 238/14.9 |



## 5 • Том Корко

6-2 • 183 • Guard • Jr. Chicago, Ill. (St. Laurence)



#### As a Junior (2009-10)

- Third-year walk-on played in season opener against North Florida
- Scored two points in two minutes against Liberty
- Saw one minute of action against Kennesaw State
- Saw playing time against Idaho State and UCF
- Added three points against IUPUI
- Matched season-high with three points versus Bucknell

|               |       | (    | Career | Stats vs | . The E | BIG EAST |   |    |   |   |       |
|---------------|-------|------|--------|----------|---------|----------|---|----|---|---|-------|
| Opponent      | GP-GS | Min. | FG-A   | 3PT-A    | FT-A    | Reb.     | Α | PF | В | S | Pts.  |
| Cincinnati    | 0-0   | 0    | 0-0    | 0-0      | 0-0     | 0/0.0    | 0 | 0  | 0 | 0 | 0/0.0 |
| Connecticut   | 0-0   | 0    | 0-0    | 0-0      | 0-0     | 0/0.0    | 0 | 0  | 0 | 0 | 0/0.0 |
| DePaul        | 0-0   | 0    | 0-0    | 0-0      | 0-0     | 0/0.0    | 0 | 0  | 0 | 0 | 0/0.0 |
| Georgetown    | 0-0   | 0    | 0-0    | 0-0      | 0-0     | 0/0.0    | 0 | 0  | 0 | 0 | 0/0.0 |
| Louisville    | 0-0   | 0    | 0-0    | 0-0      | 0-0     | 0/0.0    | 0 | 0  | 0 | 0 | 0/0.0 |
| Marquette     | 0-0   | 0    | 0-0    | 0-0      | 0-0     | 0/0.0    | 0 | 0  | 0 | 0 | 0/0.0 |
| Pittsburgh    | 0-0   | 0    | 0-0    | 0-0      | 0-0     | 0/0.0    | 0 | 0  | 0 | 0 | 0/0.0 |
| Providence    | 0-0   | 0    | 0-0    | 0-0      | 0-0     | 0/0.0    | 0 | 0  | 0 | 0 | 0/0.0 |
| Rutgers       | 0-0   | 0    | 0-0    | 0-0      | 0-0     | 0/0.0    | 0 | 0  | 0 | 0 | 0/0.0 |
| St. John's    | 0-0   | 0    | 0-0    | 0-0      | 0-0     | 0/0.0    | 0 | 0  | 0 | 0 | 0/0.0 |
| Seton Hall    | 1-0   | 1    | 0-0    | 0-0      | 0-0     | 0/0.0    | 0 | 0  | 0 | 0 | 0/0.0 |
| South Florida | a 0-0 | 0    | 0-0    | 0-0      | 0-0     | 0/0.0    | 0 | 0  | 0 | 0 | 0/0.0 |
| Syracuse      | 0-0   | 0    | 0-0    | 0-0      | 0-0     | 0/0.0    | 0 | 0  | 0 | 0 | 0/0.0 |
| Villanova     | 0-0   | 0    | 0-0    | 0-0      | 0-0     | 0/0.0    | 0 | 0  | 0 | 0 | 0/0.0 |
| West Virginia | 0-0   | 0    | 0-0    | 0-0      | 0-0     | 0/0.0    | 0 | 0  | 0 | 0 | 0/0.0 |

| North Florida 0-0 0-0 0-0 0-0-0 0 0 0 1 0 0 2 Saint Francis DNP Long Beach State DNP Liberty 1-1 0-0 0-0 0-0-0 0 2 0 0 0 0 0 2 Kennesaw State 0-1 0-1 0-0 0-0-0 0 0 0 0 0 0 0 0 1 Northwestern 0-0 0-0 0-0 0-0-0 0 0 0 0 0 0 0 0 0 0 Saint Louis DNP Idaho State 0-0 0-0 0-0 0-0-0 0 0 0 0 0 0 0 0 0 0 UCF 0-0 0-0 0-0 0-0-0 0 0 0 0 0 0 0 0 0 1 IUPUI 1-2 1-2 0-0 0-0-0 2 3 0 0 0 0 2 Loyola Marymount DNP UCLA DNP Bucknell 1-2 1-1 0-0 0-0-0 0 3 0 0 0 3 3 Providence DNP Connecticut DNP USF DNP   | 2                | 2009-1 | 0 Ga | ame | -By-Ga | me | Stati | sti | cs |   |   |     |
|--|------------------|--------|------|-----|--------|----|-------|-----|----|---|---|-----|
| Saint Francis         DNP           Long Beach State         DNP           Liberty         1-1         0-0         0-0-0-0         0         2         0         0         0         0         2           Kennesaw State         0-1         0-1         0-0         0-0-0            | Opponent         | FG     | 3FG  | FT  | O-D-R  | PF | Pts.  | Α   | TO | В | S | Min |
| Long Beach State         DNP           Liberty         1-1         0-0         0-0 0-0-0         0         2         0         0         0         0         2           Kennesaw State         0-1         0-1         0-0 0-0-0            | North Florida    | 0-0    | 0-0  | 0-0 | 0-0-0  | 0  | 0     | 0   | 1  | 0 | 0 | 2   |
| Liberty         1-1         0-0         0-0 0-0 0-0-0         0         2         0         0         0         2           Kennesaw State         0-1         0-1         0-0 0-0-0           | Saint Francis    | DNP    |      |     |        |    |       |     |    |   |   |     |
| Kennesaw State         0-1         0-1         0-0 0-0-0         0 </td <td>Long Beach State</td> <td>DNP</td> <td></td> | Long Beach State | DNP    |      |     |        |    |       |     |    |   |   |     |
| Northwestern 0-0 0-0 0-0 0-0-0 0 0 0 0 0 0 0 0 0 0   | Liberty          | 1-1    | 0-0  | 0-0 | 0-0-0  | 0  | 2     | 0   | 0  | 0 | 0 | 2   |
| Saint Louis         DNP           Idaho State         0-0         0-0         0-0-0-0            | Kennesaw State   | 0-1    | 0-1  | 0-0 | 0-0-0  | 0  | 0     | 0   | 0  | 0 | 0 | 1   |
| Idaho State       0-0       0-0       0-0-0-0-0       0 <td>Northwestern</td> <td>0-0</td> <td>0-0</td> <td>0-0</td> <td>0-0-0</td> <td>0</td> <td>0</td> <td>0</td> <td>0</td> <td>0</td> <td>0</td> <td>0 +</td>   | Northwestern     | 0-0    | 0-0  | 0-0 | 0-0-0  | 0  | 0     | 0   | 0  | 0 | 0 | 0 + |
| UCF 0-0 0-0 0-0 0-0-0 0 0 0 0 0 0 0 0 1  IUPUI 1-2 1-2 0-0 0-0-0 2 3 0 0 0 0 2  Loyola Marymount DNP  UCLA DNP  Bucknell 1-2 1-1 0-0 0-0-0 0 3 0 0 0 0 3  Providence DNP  Connecticut DNP  USF DNP   | Saint Louis      | DNP    |      |     |        |    |       |     |    |   |   |     |
| IUPUI       1-2       1-2       0-0 0-0-0       2       3       0       0       0       0       2         Loyola Marymount DNP<br>UCLA       DNP         Bucknell       1-2       1-1       0-0 0-0-0       0       3       0       0       0       0       3         Providence       DNP         Connecticut       DNP         USF       DNP   | Idaho State      | 0-0    | 0-0  | 0-0 | 0-0-0  | 0  | 0     | 0   | 0  | 0 | 0 | 2   |
| Loyola Marymount DNP UCLA DNP Bucknell 1-2 1-1 0-0 0-0-0 0 3 0 0 0 0 3 Providence DNP Connecticut DNP USF DNP  | UCF              | 0-0    | 0-0  | 0-0 | 0-0-0  | 0  | 0     | 0   | 0  | 0 | 0 | 1   |
| UĆLA         DNP           Bucknell         1-2         1-1         0-0         0-0-0         0         3         0         0         0         0         3           Providence         DNP           Connecticut         DNP           USF         DNP   | IUPUI            | 1-2    | 1-2  | 0-0 | 0-0-0  | 2  | 3     | 0   | 0  | 0 | 0 | 2   |
| Bucknell         1-2         1-1         0-0         0-0-0         0         3         0         0         0         0         3           Providence         DNP           Connecticut         DNP           USF         DNP  | Loyola Marymount | : DNP  |      |     |        |    |       |     |    |   |   |     |
| Providence DNP Connecticut DNP USF DNP   | UCLA             | DNP    |      |     |        |    |       |     |    |   |   |     |
| Connecticut DNP<br>USF DNP   | Bucknell         | 1-2    | 1-1  | 0-0 | 0-0-0  | 0  | 3     | 0   | 0  | 0 | 0 | 3   |
| USF DNP  | Providence       | DNP    |      |     |        |    |       |     |    |   |   |     |
|  | Connecticut      | DNP    |      |     |        |    |       |     |    |   |   |     |
|  |                  | DNP    |      |     |        |    |       |     |    |   |   |     |
| West Virginia DNP  | West Virginia    | DNP    |      |     |        |    |       |     |    |   |   |     |
| Cincinnati DNP   | Cincinnati       | DNP    |      |     |        |    |       |     |    |   |   |     |
| Syracuse DNP   | Syracuse         | DNP    |      |     |        |    |       |     |    |   |   |     |
| DePaul DNP   | DePaul           | DNP    |      |     |        |    |       |     |    |   |   |     |
| Villanova DNP  | Villanova        | DNP    |      |     |        |    |       |     |    |   |   |     |
| Rutgers DNP  | Rutgers          | DNP    |      |     |        |    |       |     |    |   |   |     |
| Cincinnati DNP   | Cincinnati       | DNP    |      |     |        |    |       |     |    |   |   |     |
| USF DNP  | USF              | DNP    |      |     |        |    |       |     |    |   |   |     |
| Seton Hall DNP   | Seton Hall       | DNP    |      |     |        |    |       |     |    |   |   |     |
| St. John's DNP   | St. John's       | DNP    |      |     |        |    |       |     |    |   |   |     |
| Louisville   | Louisville       |        |      |     |        |    |       |     |    |   |   |     |
| Pittsburgh   | Pittsburgh       |        |      |     |        |    |       |     |    |   |   |     |
| Georgetown   | Georgetown       |        |      |     |        |    |       |     |    |   |   |     |
| Connecticut  | Connecticut      |        |      |     |        |    |       |     |    |   |   |     |

| Points 5 vs. No. Illinois, 12/8/07       |
|--|
| Field Goals2 vs. No. Illinois, 12/8/07   |
| FG Att 3 vs. South Dakota, 12/2/08       |
| FG Pct 1.000, twice                      |
| 3-Pt. Field Goals1, twice                |
| 3-Pt.FG Att                              |
| 3-Pt. FG Pct1.000, twice                 |
| Free Throws 1 vs. Savannah St., 12/22/08 |
| FT Att2 vs. Savannah St., 12/22/08       |
| FT Pct500 vs. Savannah St., 12/22/08     |
| Reb2 vs. Monmouth, 11/16/07              |
| Assists1, twice                          |
| Blocks                                   |
| Steals 1 vs. USC Upstate, 11/16/08       |
|  |

Minutes ......5 vs. No. Illinois, 12/8/07

Career Highs

|   | ı       |       |    |        |      | C     | areer | Statisti | cs   |           |   |   |   |      |          |
|---|---------|-------|----|--------|------|-------|-------|----------|------|-----------|---|---|---|------|----------|
| 7 | Season  | GP-GS | MP | FG-FGA | PCT. | 3PT-A | PCT.  | FT-FTA   | PCT. | REB./AVG. | Α | S | В | PF-D | PTS/AVG. |
| 7 | 2007-08 | 5-0   | 11 | 2-4    | .500 | 1-3   | .333  | 0-1      | .000 | 2/0.4     | 0 | 0 | 0 | 1-0  | 5/1.0    |
|   | 2008-09 | 6-0   | 12 | 3-7    | .429 | 0-3   | .000  | 1-2      | .500 | 0/0.0     | 3 | 2 | 0 | 0-0  | 7/1.2    |
| • | 2009-10 | 8-0   | 13 | 3-6    | .500 | 2-4   | .500  | 0-0      | .000 | 0/0.0     | 0 | 0 | 0 | 2-0  | 8/1.0    |
| , | TOTAL   | 19-0  | 36 | 8-17   | .471 | 3-10  | .300  | 1-3      | .333 | 2/0.1     | 3 | 2 | 0 | 3-0  | 20/1.1   |

Marquette

|             |      |        | (    | Career | BIG  | EAST S | tatisti | ics      |     |   |   |      |          |
|-------------|------|--------|------|--------|------|--------|---------|----------|-----|---|---|------|----------|
| Season GP-G | S MP | FG-FGA | PCT. | 3PT-A  | PCT. | FT-FTA | PCT.    | REB./AVG | . A | S | В | PF-D | PTS/AVG. |
| 2007-08 1-0 | 1    | 0-0    | .000 | 0-0    | .000 | 0-0    | .000    | 0/0.0    | 0   | 0 | 0 | 0-0  | 0/0.0    |
| 2008-09 0-0 | 0    | 0-0    | .000 | 0-0    | .000 | 0-0    | .000    | 0/0.0    | 0   | 0 | 0 | 0-0  | 0/0.0    |
| 2009-10     |      |        |      |        |      |        |         |          |     |   |   |      |          |
| TOTAL 1-0   | 1    | 0-0    | .000 | 0-0    | .000 | 0-0    | .000    | 0/0.0    | 0   | 0 | 0 | 0-0  | 0/0.0    |



## • TYRONE NASH

6-8 • 232 • FORWARD • JR. QUEENS, N.Y. (LAWRENCE WOODMERE/ NORTHFIELD MT. HERMON)

Opponent



#### As a Junior (2009-10)

- Made second career start in season opener against North Florida and matched career high with three steals
- Scored 11 points against Saint Francis
- Tallied 12 points against Liberty
- Grabbed 10 rebounds against Saint Louis.
- Scored seven points against Idaho State
- Added seven points and five rebounds against UCF
- Totaled eight points and five rebounds against IUPUI
- Notched a career-high 13 points and nine rebounds against Loyola Mary-
- Scored 11 points and grabbed eight rebounds in a career-high 33 minutes vs.
- Tallied eight points and eight rebounds versus Providence
- Reached double figures for the fifth time on the season with 11 points versus Connecticut ... also had eight rebounds
- Totaled 11 points and seven rebounds against USF
- Matched career high with 13 points and added six rebounds against West Virginia ... the three-game double-figure scoring streak was the longest of his
- Recorded first double-double of career against DePaul, scoring 13 points along with grabbing 10 rebounds
- Scored 12 points along with getting six rebounds against Villanova
- Added six points and three steals against Rutgers
- Picked up four points and six rebounds against Cincinnati (Feb. 4)
- Totaled eight rebounds, five points and a career-high three blocks against
- Scored 13 points and added six rebounds against Seton Hall
- Set career highs with 16 points and four assists against St. John's

|               |       | (    | Career S | tats vs | . The BI | IG EAST |   |    |   |   |        |
|---------------|-------|------|----------|---------|----------|---------|---|----|---|---|--------|
| Opponent      | GP-GS | Min. | FG-A     | 3PT-A   | FT-A     | Reb.    | Α | PF | В | S | Pts.   |
| Cincinnati    | 2-2   | 39   | 1-2      | 0-0     | 2-5      | 6/3.0   | 2 | 9  | 0 | 1 | 4/2.0  |
| Connecticut   | 3-1   | 43   | 11-20    | 0-0     | 1-5      | 19/6.3  | 3 | 4  | 0 | 3 | 23/7.7 |
| DePaul        | 2-1   | 34   | 4-6      | 0-0     | 5-7      | 10/5.0  | 2 | 2  | 0 | 0 | 13/6.5 |
| Georgetown    | 2-0   | 0    | 0-0      | 0-0     | 0-0      | 0/0     | 0 | 0  | 0 | 0 | 0/0.0  |
| Louisville    | 1-0   | 14   | 0-1      | 0-0     | 0-2      | 6/6.0   | 1 | 1  | 0 | 0 | 0/0.0  |
| Marquette     | 2-0   | 11   | 1-1      | 0-0     | 0-0      | 2/1.0   | 0 | 2  | 0 | 0 | 2/1.0  |
| Pittsburgh    | 1-0   | 12   | 0-1      | 0-0     | 0-0      | 1/1.0   | 0 | 3  | 1 | 1 | 0/0.0  |
| Providence    | 2-1   | 38   | 8-13     | 0-0     | 0-0      | 10/5.0  | 0 | 6  | 1 | 1 | 16/8.0 |
| Rutgers       | 2-1   | 34   | 6-8      | 0-0     | 1-4      | 3/1.5   | 2 | 5  | 0 | 3 | 13/4.3 |
| St. John's    | 3-1   | 65   | 5-10     | 0-0     | 6-9      | 8/27    | 7 | 5  | 2 | 3 | 16/5.3 |
| Seton Hall    | 2-1   | 32   | 5-8      | 0-1     | 5-8      | 8/4.0   | 1 | 5  | 0 | 1 | 15/7.5 |
| USF           | 4-2   | 66   | 7-16     | 0-0     | 10-12    | 18/4.5  | 3 | 9  | 3 | 2 | 24/6.0 |
| Syracuse      | 3-1   | 21   | 0-3      | 0-0     | 1-2      | 2/0.7   | 0 | 4  | 0 | 1 | 1/0.3  |
| Villanova     | 2-2   | 48   | 5-8      | 0-0     | 6-13     | 17/8.5  | 3 | 8  | 0 | 1 | 16/8.0 |
| West Virginia | 3-1   | 60   | 5-8      | 0-0     | 4-8      | 17/5.7  | 4 | 7  | 1 | 0 | 14/4.7 |

|    | 2009- | 10 G | ame | -By-Ga | me | Stati | istic | CS |
|----|-------|------|-----|--------|----|-------|-------|----|
|    | FG    | 3FG  | FT  | O-D-R  | PF | Pts.  | Α     | TC |
| a* | 1-2   | 0-0  | 2-4 | 0-3-3  | 2  | 4     | 1     | 1  |

| Орронен           |       | Ji G |     | O-D-K  | • • | 1 13. | / • |   | D | 3 | / * * * * * * * * * * * * * * * * * * * |
|-------------------|-------|------|-----|--------|-----|-------|-----|---|---|---|---|
| North Florida*    | 1-2   | 0-0  | 2-4 | 0-3-3  | 2   | 4     | 1   | 1 | 1 | 3 | 24                                      |
| Saint Francis*    | 5-6   | 0-0  | 1-1 | 2-1-3  | 4   | 11    | 0   | 3 | 0 | 1 | 18                                      |
| Long Beach State' | *2-3  | 0-0  | 2-3 | 0-3-3  | 3   | 6     | 2   | 2 | 0 | 1 | 27                                      |
| Liberty*          | 4-7   | 0-0  | 4-8 | 1-1-2  | 3   | 12    | 1   | 2 | 1 | 0 | 17                                      |
| Kennesaw State*   | 0-3   | 0-0  | 3-4 | 1-3-4  | 1   | 3     | 3   | 0 | 1 | 0 | 18                                      |
| Northwestern*     | 1-2   | 0-0  | 0-2 | 1-4-5  | 3   | 2     | 1   | 2 | 1 | 0 | 15                                      |
| Saint Louis*      | 1-2   | 0-0  | 4-8 | 3-7-10 | 4   | 6     | 1   | 2 | 2 | 0 | 26                                      |
| Idaho State*      | 3-5   | 0-0  | 1-2 | 2-2-4  | 2   | 7     | 1   | 1 | 0 | 0 | 21                                      |
| UCF*              | 3-6   | 0-0  | 1-2 | 3-2-5  | 3   | 7     | 1   | 1 | 1 | 0 | 23                                      |
| IUPUI*            | 4-6   | 0-0  | 0-0 | 1-4-5  | 1   | 8     | 1   | 1 | 0 | 0 | 26                                      |
| Loyola Marymount  | *6-10 | 0-0  | 1-1 | 5-4-9  | 4   | 13    | 3   | 0 | 0 | 0 | 32                                      |
| UCLA*             | 4-8   | 0-0  | 3-5 | 5-3-8  | 2   | 11    | 2   | 1 | 0 | 2 | 33                                      |
| Bucknell*         | 2-3   | 0-0  | 1-1 | 3-4-7  | 1   | 5     | 2   | 4 | 0 | 0 | 24                                      |
| Providence*       | 4-7   | 0-0  | 0-0 | 5-3-8  | 1   | 8     | 0   | 2 | 1 | 1 | 26                                      |
| Connecticut*      | 5-11  | 0-0  | 1-1 | 6-2-8  | 2   | 11    | 2   | 1 | 0 | 2 | 21                                      |
| USF*              | 3-8   | 0-0  | 5-6 | 6-1-7  | 2   | 11    | 2   | 1 | 0 | 0 | 31                                      |
| West Virginia*    | 5-5   | 0-0  | 3-6 | 2-4-6  | 4   | 13    | 1   | 0 | 1 | 0 | 31                                      |
| Cincinnati*       | 0-0   | 0-0  | 0-0 | 0-0-0  | 5   | 0     | 1   | 0 | 0 | 1 | 13                                      |
| Syracuse*         | 0-3   | 0-0  | 1-2 | 1-1-2  | 4   | 1     | 0   | 1 | 0 | 1 | 19                                      |
| DePaul*           | 4-6   | 0-0  | 5-7 | 4-6-10 | 2   | 13    | 2   | 0 | 0 | 0 | 34                                      |
| Villanova*        | 4-5   | 0-0  | 4-7 | 2-4-6  | 4   | 12    | 2   | 1 | 0 | 0 | 23                                      |
| Rutgers*          | 3-5   | 0-0  | 0-0 | 0-1-1  | 4   | 6     | 2   | 1 | 0 | 3 | 26                                      |
| Cincinnati*       | 1-2   | 0-0  | 2-5 | 2-4-6  | 4   | 4     | 1   | 2 | 0 | 0 | 26                                      |
| USF*              | 1-5   | 0-0  | 3-4 | 4-4-8  | 4   | 5     | 1   | 0 | 3 | 1 | 24                                      |
| Seton Hall*       | 5-7   | 0-0  | 3-4 | 1-5-6  | 5   | 13    | 1   | 2 | 0 | 1 | 28                                      |
| St. John's*       | 5-8   | 0-0  | 6-9 | 0-3-3  | 4   | 16    | 4   | 2 | 1 | 1 | 38                                      |
| Louisville        |       |      |     |        |     |       |     |   |   |   |   |

\* indicates games started

Pittsburgh

Georgetown Connecticut Marquette

| Care              | er Highs                    |
|-------------------|-----------------------------|
| Points            | 16 vs. St. John's, 2/14/10  |
| Field Goals6      | 5 vs. Loyola Marymount,     |
|                   | 12/12/09                    |
| FG Att            | 11 vs. Connecticut,         |
|                   | 1/2/10                      |
| FG Pct            | 1.000, eight times          |
| 3-Pt. Field Goals |                             |
| 3-Pt.FG Att       | .1 vs. Seton Hall, 2/6/08   |
| 3-Pt. FG Pct      |                             |
| Free Throws       | 6, twice                    |
| FT Att            | . 9 vs. St. John's, 2/14/10 |
|                   | 1.000, six times            |
| Reb               | .11 vs. Villanova, 3/2/09   |
| Assists           | . 4 vs. St. John's, 2/14/10 |
| Blocks            | 3 vs. USF, 2/7/10           |
| Steals            | 3, three times              |
| Minutes           | 38 vs. St. John's, 2/14/10  |

**Career Statistics** 

|           | Season  | GP-GS | MP   | FG-FGA  | PCT. | 3PT-A | PCT. | FT-FTA | PCT. | REB./AVG. | Α  | S  | В  | PF-D  | PTS/AVG.  |
|-----------|---------|-------|------|---------|------|-------|------|--------|------|-----------|----|----|----|-------|---|
| ιι,<br>ια | 2007-08 | 15-0  | 59   | 6-13    | .462 | 0-1   | .000 | 3-11   | .273 | 20/1.3    | 5  | 2  | 1  | 6-0   | 15/1.0  |
| 17<br>1+  | 2008-09 | 34-1  | 384  | 37-73   | .507 | 0-0   | .000 | 27-50  | .540 | 121/3.6   | 23 | 15 | 6  | 52-2  | 101/3.0   |
| ιι,<br>Λ  | 2009-10 | 26-26 | 644  | 76-135  | .563 | 0-0   | .000 | 56-92  | .609 | 139/5.3   | 38 | 17 | 13 | 78-2  | 208/8.0   |
| s         | TOTAL   | 75-27 | 1085 | 119-221 | .538 | 0-1   | .000 | 86-153 | .562 | 280/3.7   | 66 | 34 | 20 | 136-4 | PTS/AVG.<br>15/1.0<br>101/3.0<br>208/8.0<br>324/4.3 |

| Season  | GP-GS | MP  | FG-FGA | PCT. | 3PT-A | PCT. | FT-FTA | PCT. | REB./AVG | . A | S  | В | PF-D | PTS/AVG. |
|---------|-------|-----|--------|------|-------|------|--------|------|----------|-----|----|---|------|----------|
| 2007-08 | 6-0   | 9   | 1-2    | .500 | 0-1   | .000 | 2-4    | .500 | 2/0.4    | 0   | 0  | 0 | 0-0  | 4/0.7    |
| 2008-09 | 16-1  | 148 | 17-30  | .567 | 0-0   | .000 | 5-18   | .278 | 47/2.9   | 7   | 6  | 2 | 25-1 | 39/2.4   |
| 2009-10 | 13-13 | 340 | 40-72  | .556 | 0-0   | .000 | 33-51  | .647 | 71/5.5   | 19  | 10 | 6 | 45-2 | 113/8.7  |
| TOTAL   | 35-14 | 494 | 58-104 | .558 | 0-1   | .000 | 40-73  | .548 | 120/3.4  | 26  | 16 | 8 | 70-3 | 156/4.5  |



## 34 • CARLETON SCOTT

6-7 • 217 • FORWARD • JR.
SAN ANTONIO, TEXAS (JAMES MADISON)



#### As a Junior (2009-10)

- Scored four points in season opener vs. North Florida
- Totaled five points on 2-2 shooting against Saint Francis and had four rebounds
- Scored two points against Long Beach State
- Notched four points and six rebounds against Liberty
- Set career-highs with 11 rebounds against Kennesaw State
- Tied a career-high with seven points in a career-high 26 minutes against Northwestern
- Scored two points and grabbed two rebounds against Saint Louis
- Scored eight points on 4-4 shooting against Idaho State
- Added six points and seven rebounds against UCF
- Recorded four points, four rebounds and a career-high three blocks against IUPUI
- Added four points against Loyola Marymount
- Hauled in three rebounds versus UCLA
- $\bullet$  Notched career-highs in blocks (4) and assists (3) against Bucknell ... also added five points and five rebounds vs. the Bison
- Totaled three points and five rebounds against USF
- Was not in attendance for West Virginia game after taking personal leave of absense
- Added five points and three rebounds against Cincinnati
- Recorded nine rebounds and two points against Syracuse
- Blocked three shots versus Villanova
- Picked up five points and four rebounds against Seton Hall
- Tallied five points, six rebounds and three assists in a career-high 27 minutes against St. John's

| Career Stats vs. The BIG EAST |       |      |      |       |      |       |   |    |   |   |        |
|-------------------------------|-------|------|------|-------|------|-------|---|----|---|---|--------|
| Opponent                      | GP-GS | Min. | FG-A | 3PT-A | FT-A | Reb.  | Α | PF | В | S | Pts.   |
| Cincinnati                    | 3-0   | 35   | 5-10 | 1-4   | 0-1  | 7/2.3 | 0 | 6  | 2 | 1 | 11/3.7 |
| Connecticut                   | 3-0   | 17   | 0-4  | 0-2   | 0-0  | 2/0.7 | 2 | 1  | 1 | 0 | 0/0.0  |
| DePaul                        | 1-0   | 8    | 0-2  | 0-1   | 0-0  | 1/1.0 | 0 | 0  | 0 | 0 | 0/0.0  |
| Georgetown                    | 0-0   | 0    | 0-0  | 0-0   | 0-0  | 0/0   | 0 | 0  | 0 | 0 | 0/0.0  |
| Louisville                    | 2-0   | 3    | 0-0  | 0-0   | 0-0  | 1/0.5 | 0 | 0  | 1 | 0 | 0/0.0  |
| Marquette                     | 0-0   | 0    | 0-0  | 0-0   | 0-0  | 0/0   | 0 | 0  | 0 | 0 | 0/0.0  |
| Pittsburgh                    | 0-0   | 0    | 0-0  | 0-0   | 0-0  | 0/0   | 0 | 0  | 0 | 0 | 0/0.0  |
| Providence                    | 2-0   | 3    | 0-0  | 0-0   | 0-0  | 1/0.5 | 0 | 2  | 0 | 0 | 0/0.0  |
| Rutgers                       | 1-0   | 0    | 0-0  | 0-0   | 0-0  | 0/0   | 0 | 0  | 0 | 0 | 0/0.0  |
| St. John's                    | 2-0   | 28   | 3-6  | 1-2   | 0-0  | 6/3.0 | 3 | 4  | 1 | 0 | 7/3.5  |
| Seton Hall                    | 1-0   | 11   | 2-5  | 1-2   | 0-0  | 4/4.0 | 1 | 0  | 0 | 0 | 5/5.0  |
| USF                           | 2-0   | 17   | 1-1  | 1-1   | 0-0  | 6/3.0 | 1 | 2  | 2 | 0 | 3/1.5  |
| Syracuse                      | 2-0   | 20   | 1-5  | 0-2   | 0-0  | 9/4.5 | 2 | 3  | 0 | 0 | 2/1.0  |
| Villanova                     | 2-0   | 13   | 0-1  | 0-1   | 0-0  | 2/1.0 | 1 | 3  | 3 | 1 | 0/0.0  |
| West Virginia                 | 1-0   | 1    | 1-1  | 1-1   | 0-0  | 0/0   | 0 | 0  | 0 | 0 | 3/3.0  |

| 2                | 2009- | 10 G    | ame    | -By-Ga | me | Stati | istic | cs |   |   |      |
|------------------|-------|---------|--------|--------|----|-------|-------|----|---|---|------|
| Opponent         | FG    | 3FG     | FT     | O-D-R  | PF | Pts.  | Α     |    | B | S | Min. |
| North Florida    | 2-6   | 0-3     | 0-0    | 0-1-1  | 2  | 4     | 1     | 3  | 0 | 0 | 15   |
| Saint Francis    | 2-2   | 1-1     | 0-0    | 0-4-4  | 1  | 5     | 0     | 1  | 0 | 1 | 16   |
| Long Beach State | 1-2   | 0-1     | 0-0    | 0-0-0  | 2  | 2     | 0     | 1  | 0 | 1 | 7    |
| Liberty          | 2-5   | 0-2     | 0-0    | 3-3-6  | 2  | 4     | 2     | 0  | O | 2 | 17   |
| Kennesaw State   | 2-3   | 0-0     | 3-4    | 6-5-11 | 0  | 7     | 2     | 2  | 1 | 1 | 22   |
| Northwestern     | 2-5   | 1-2     | 2-2    | 4-4-8  | 0  | 7     | 1     | 0  | 1 | 1 | 26   |
| Saint Louis      | 1-3   | 0-1     | 0-0    | 0-2-2  | 1  | 2     | 1     | 2  | 2 | 0 | 14   |
| Idaho State      | 4-4   | 0-0     | 0-0    | 1-1-2  | 2  | 8     | 1     | 1  | 0 | 0 | 21   |
| UCF              | 3-5   | 0-0     | 0-0    | 3-4-7  | 3  | 6     | 1     | 0  | 1 | 0 | 21   |
| IUPUI            | 2-3   | 0-1     | 0-0    | 2-2-4  | 1  | 4     | 1     | 0  | 3 | 0 | 15   |
| Loyola Marymount | 1-2   | 0-0     | 2-2    | 0-1-1  | 2  | 4     | 0     | 0  | 1 | 0 | 7    |
| UČLA             | 0-0   | 0-0     | 0-0    | 0-3-3  | 0  | 0     | 1     | 0  | 0 | 0 | 8    |
| Bucknell         | 2-5   | 1-2     | 0-0    | 0-5-5  | 0  | 5     | 3     | 2  | 4 | 0 | 21   |
| Providence       | 0-1   | 0-0     | 0-0    | 0-0-0  | 2  | 0     | 0     | 0  | O | 0 | 3    |
| Connecticut      | 0-3   | 0-1     | 0-0    | 0-1-1  | 1  | 0     | 2     | 0  | 1 | 0 | 15   |
| USF              | 1-1   | 1-1     | 0-0    | 2-3-5  | 1  | 3     | 1     | 1  | 2 | 0 | 8    |
| West Virginia    | DNP   | (Persor | nal Le | eave)  |    |       |       |    |   |   |      |
| Cincinnati       | 2-4   | 1-3     | 0-1    | 0-3-3  | 1  | 5     | 0     | 0  | 1 | 1 | 15   |
| Syracuse         | 1-5   | 0-2     | 0-0    | 6-3-9  | 3  | 2     | 2     | 1  | 0 | 0 | 19   |
| DePaul           | 0-2   | 0-1     | 0-0    | 1-0-1  | 0  | 0     | 0     | 0  | 0 | 0 | 8    |
| Villanova        | 0-1   | 0-1     | 0-0    | 1-1-2  | 3  | 0     | 1     | 0  | 3 | 1 | 11   |
| Rutgers          | 0-0   | 0-0     | 0-0    | 0-0-0  | 0  | 0     | 0     | 0  | 0 | 0 | 0+   |
| Cincinnati       | 1-3   | 0-1     | 0-0    | 1-1-2  | 2  | 2     | 0     | 0  | 1 | 0 | 14   |
| USF              | 0-0   | 0-0     | 0-0    | 0-1-1  | 1  | 0     | 0     | 0  | 0 | 0 | 9    |
| Seton Hall       | 2-5   | 1-2     | 0-0    | 0-4-4  | 0  | 5     | 1     | 0  | 0 | 0 | 11   |
| St. John's       | 2-5   | 1-2     | 0-0    | 1-5-6  | 4  | 5     | 3     | 1  | 1 | 0 | 27   |
| Louisville       |       |         |        |        |    |       |       |    |   |   |      |

#### Career Highs

| Points8 vs. Idaho State, 12/1/09      |
|---------------------------------------|
| Field Goals4 vs. Idaho State, 12/1/09 |
| FG Att7 vs. UCLA, 2/7/09              |
| FG Pct 1.000, seven times             |
| 3-Pt. Field Goals1,eight times        |
| 3-Pt.FG Att 3 vs. Furman, 11/30/08    |
| 3-Pt. FG Pct 1.000, three times       |
| Free Throws 3 vs. Kennesaw State,     |
| 11/24/09                              |
| FT Att 4 vs. Kennesaw State, 11/24/09 |
| FT Pct 1.000, three times             |
| Reb11 vs. Kennesaw State, 11/24/09    |
| Assists3, twice                       |
| Blocks4, vs. Bucknell, 12/22/09       |

| Career | 5 | ta | is | tics | , |
|--------|---|----|----|------|---|
|        |   |    |    |      |   |

Pittsburgh Georgetown Connecticut Marquette

| Season  | GP-GS   | MP   | FG-FGA | PCT. | 3PT-A | PCT. | FT-FTA | PCT. | REB./AVG. | Α  | S  | В  | PF-D | PTS/AVG. |
|---------|---------|------|--------|------|-------|------|--------|------|-----------|----|----|----|------|----------|
| 2007-08 | Did not | play |        |      |       |      |        |      |           |    |    |    |      |          |
| 2008-09 | 20-0    | 91   | 20-31  | .645 | 3-7   | .429 | 7-9    | .778 | 23/1.2    | 7  | 5  | 3  | 10-0 | 50/2.5   |
| 2009-10 | 25-0    | 350  | 33-75  | .440 | 7-27  | .259 | 7-9    | .778 | 88/3.5    | 24 | 8  | 22 | 34-0 | 80/3.2   |
| TOTAL   | 45-0    | 441  | 53-106 | .500 | 10-34 | .294 | 14-18  | .778 | 111/2.5   | 31 | 13 | 25 | 44-0 | 130/2.9  |

| Season  | GP-GS   | MP   | FG-FGA | PCT. | 3PT-A | PCT. | FT-FTA | PCT. | REB./AVG. | Α  | S | В  | PF-D | PTS/AVG |
|---------|---------|------|--------|------|-------|------|--------|------|-----------|----|---|----|------|---------|
| 2007-08 | Did not | play |        |      |       |      |        |      |           |    |   |    |      |         |
| 2008-09 | 11-0    | 16   | 4-6    | .667 | 1-2   | .500 | 0-0    | .000 | 5/0.5     | 0  | 0 | 1  | 3-0  | 9/0.8   |
| 2009-10 | 12-0    | 140  | 9-30   | .300 | 4-14  | .286 | 0-1    | .000 | 34/2.8    | 10 | 2 | 9  | 18-0 | 22/1.8  |
| TOTAL   | 23-0    | 157  | 13-36  | .361 | 5-16  | .313 | 0-1    | .000 | 39/1.7    | 10 | 2 | 10 | 21-0 | 31/1.3  |



## 33 • MIKE BROGHAMMER

6-9 • 243 • FORWARD • FR. ORONO, MINN. (HOPKINS)



#### As a Freshman (2009-10)

- Played nine minutes in first collegiate outing and finished with five points and two rebounds versus North Florida
- Scored two points against Saint Francis
- Saw one minute of action against Long Beach State
- Grabbed three rebounds in 11 minutes against Liberty
- Scored one point against Kennesaw State
- Added three points and three rebounds against Idaho State
- Totaled two points and one rebound against UCF
- Tallied four points against IUPUI
- Matched career-high totals in points (5) and rebounds (3) against Bucknell ... also had first career blocked shot

| Opponent         | FG    | 3FG | FT  | O-D-R | PF | Pts. | Α | TO | В | S | Min. |
|------------------|-------|-----|-----|-------|----|------|---|----|---|---|------|
| North Florida    | 2-3   | 0-0 | 1-2 | 2-0-2 | 1  | 5    | 0 | 0  | 0 | 0 | 9    |
| Saint Francis    | 1-1   | 0-0 | 0-0 | 0-0-0 | 0  | 2    | 0 | 0  | 0 | 0 | 2    |
| Long Beach State | 0-0   | 0-0 | 0-0 | 0-0-0 | 0  | 0    | 0 | 0  | 0 | 0 | 1    |
| Liberty          | 0-5   | 0-1 | 0-0 | 2-1-3 | 2  | 0    | 0 | 0  | 0 | 1 | 11   |
| Kennesaw State   | 0-1   | 0-0 | 1-2 | 1-0-1 | 0  | 1    | 0 | 0  | 0 | 0 | 5    |
| Northwestern     | 0-0   | 0-0 | 0-0 | 0-0-0 | 0  | 0    | 0 | 1  | 0 | 0 | 0+   |
| Saint Louis      | DNP   |     |     |       |    |      |   |    |   |   |      |
| Idaho State      | 1-2   | 0-1 | 1-2 | 2-1-3 | 3  | 3    | 1 | 0  | 0 | 1 | 9    |
| UCF              | 1-1   | 0-0 | 0-0 | 0-1-1 | 0  | 2    | 0 | 1  | 0 | 0 | 4    |
| IUPUI            | 2-3   | 0-0 | 0-0 | 0-0-0 | 1  | 4    | 1 | 0  | 0 | 0 | 7    |
| Loyola Marymount | t DNP |     |     |       |    |      |   |    |   |   |      |
| UCLA             | DNP   |     |     |       |    |      |   |    |   |   |      |
| Bucknell         | 2-3   | 1-2 | 0-1 | 0-3-3 | 1  | 5    | 0 | 1  | 1 | 0 | 9    |
| Providence       | DNP   |     |     |       |    |      |   |    |   |   |      |
| Connecticut      | 0-0   | 0-0 | 0-0 | 0-0-0 | 0  | 0    | 0 | 0  | 0 | 0 | 1    |
| USF              | DNP   |     |     |       |    |      |   |    |   |   |      |
| West Virginia    | DNP   |     |     |       |    |      |   |    |   |   |      |
| Cincinnati       | DNP   |     |     |       |    |      |   |    |   |   |      |
| Syracuse         | DNP   |     |     |       |    |      |   |    |   |   |      |
| DePaul           | DNP   |     |     |       |    |      |   |    |   |   |      |
| Villanova        | DNP   |     |     |       |    |      |   |    |   |   |      |
| Rutgers          | DNP   |     |     |       |    |      |   |    |   |   |      |
| Cincinnati       | DNP   |     |     |       |    |      |   |    |   |   |      |
| USF              | DNP   |     |     |       |    |      |   |    |   |   |      |
| Seton Hall       | DNP   |     |     |       |    |      |   |    |   |   |      |
| St. John's       | DNP   |     |     |       |    |      |   |    |   |   |      |
| Louisville       |       |     |     |       |    |      |   |    |   |   |      |
| Pittsburgh       |       |     |     |       |    |      |   |    |   |   |      |
| Georgetown       |       |     |     |       |    |      |   |    |   |   |      |
| Connecticut      |       |     |     |       |    |      |   |    |   |   |      |

2009-10 Game-By-Game Statistics

| Career Stats vs. The BIG EAST |       |      |      |       |      |       |   |    |   |   |       |  |
|-------------------------------|-------|------|------|-------|------|-------|---|----|---|---|-------|--|
| Opponent                      | GP-GS | Min. | FG-A | 3PT-A | FT-A | Reb.  | A | PF | В | S | Pts.  |  |
| Cincinnati                    | 0-0   | 0    | 0-0  | 0-0   | 0-0  | 0/0.0 | 0 | 0  | 0 | 0 | 0/0.0 |  |
| Connecticut                   | 1-0   | 1    | 0-0  | 0-0   | 0-0  | 0/0.0 | 0 | 0  | 0 | 0 | 0/0.0 |  |
| DePaul                        | 0-0   | 0    | 0-0  | 0-0   | 0-0  | 0/0.0 | 0 | 0  | 0 | 0 | 0/0.0 |  |
| Georgetown                    | 0-0   | 0    | 0-0  | 0-0   | 0-0  | 0/0.0 | 0 | 0  | 0 | 0 | 0/0.0 |  |
| Louisville                    | 0-0   | 0    | 0-0  | 0-0   | 0-0  | 0/0.0 | 0 | 0  | 0 | 0 | 0/0.0 |  |
| Marquette                     | 0-0   | 0    | 0-0  | 0-0   | 0-0  | 0/0.0 | 0 | 0  | 0 | 0 | 0/0.0 |  |
| Pittsburgh                    | 0-0   | 0    | 0-0  | 0-0   | 0-0  | 0/0.0 | 0 | 0  | 0 | 0 | 0/0.0 |  |
| Providence                    | 0-0   | 0    | 0-0  | 0-0   | 0-0  | 0/0.0 | 0 | 0  | 0 | 0 | 0/0.0 |  |
| Rutgers                       | 0-0   | 0    | 0-0  | 0-0   | 0-0  | 0/0.0 | 0 | 0  | 0 | 0 | 0/0.0 |  |
| St. John's                    | 0-0   | 0    | 0-0  | 0-0   | 0-0  | 0/0.0 | 0 | 0  | 0 | 0 | 0/0.0 |  |
| Seton Hall                    | 0-0   | 0    | 0-0  | 0-0   | 0-0  | 0/0.0 | 0 | 0  | 0 | 0 | 0/0.0 |  |
| USF                           | 0-0   | 0    | 0-0  | 0-0   | 0-0  | 0/0.0 | 0 | 0  | 0 | 0 | 0/0.0 |  |
| Syracuse                      | 0-0   | 0    | 0-0  | 0-0   | 0-0  | 0/0.0 | 0 | 0  | 0 | 0 | 0/0.0 |  |
| Villanova                     | 0-0   | 0    | 0-0  | 0-0   | 0-0  | 0/0.0 | 0 | 0  | 0 | 0 | 0/0.0 |  |
| West Virginia                 | n 0-0 | 0    | 0-0  | 0-0   | 0-0  | 0/0.0 | 0 | 0  | 0 | 0 | 0/0.0 |  |

#### **Career Statistics**


| 1       |       |    |        |      | _     |      |        |      |           |   |   |   |      |          |
|---------|-------|----|--------|------|-------|------|--------|------|-----------|---|---|---|------|----------|
| Season  | GP-GS | MP | FG-FGA | PCT. | 3PT-A | PCT. | FT-FTA | PCT. | REB./AVG. | Α | S | В | PF-D | PTS/AVG. |
| 2009-10 | 11-0  | 58 | 9-19   | .474 | 1-4   | .250 | 3-7    | .429 | 13/1.2    | 2 | 2 | 1 | 8-0  | 22/2.2   |
| TOTAL   | 11-0  | 58 | 9-19   | .474 | 1-4   | .250 | 3-7    | .429 | 13/1.2    | 2 | 2 | 1 | 8-0  | 22/2.2   |

Marquette

| Field Goals         |                           |
|---------------------|---------------------------|
| FG Att              | 5 vs. Liberty, 11/22/09   |
| FG Pct1.000 vs      | . Saint Francis, 11/16/09 |
| 3-Pt. Field Goals.1 | , vs. Bucknell,12/22/09   |
| 3-Pt.FG Att         | 2 vs. Bucknell, 12/22/09  |
| 3-Pt. FG Pct500     | vs. Bucknell, 12/22/09    |
| Free Throws         | 1, twice                  |
| FT Att              | 2, twice                  |
| FT Pct              | 500, twice                |
| Reb                 | 3, three times            |

Career Highs
Points ......5, twice

| Season  | GP-GS | MP | FG-FGA | PCT. | 3PT-A | PCT. | FT-FTA | PCT. | REB./AVG. | Α | S | В | PF-D | PTS/AVG. |
|---------|-------|----|--------|------|-------|------|--------|------|-----------|---|---|---|------|----------|
| 2009-10 | 1-0   | 1  | 0-0    | .000 | 0-0   | .000 | 0-0    | .000 | 0/0.0     | 0 | 0 | 0 | 0-0  | 0/0.0    |
| TOTAL   | 1-0   | 1  | 0-0    | .000 | 0-0   | .000 | 0-0    | .000 | 0/0.0     | 0 | 0 | 0 | 0-0  | 0/0.0    |
|         |       |    |        |      |       |      |        |      |           |   |   |   |      |          |



## 32 • JOEY BROOKS

6-5 • 215 • Guard • Fr. Houston, Texas (Strake Jesuit)

Opponent



#### As a Freshman (2009-10)

- Scored two points in first career outing vs. North Florida
- Notched two points against Saint Francis
- Recorded a steal in one minute against Long Beach State
- Had four points and four rebounds in 12 minutes against Liberty
- Scored one point in three minutes against Kennesaw State
- Added four points against Idaho State
- Notched five points against IUPUI
- Scored a career-high 12 points versus Bucknell ... matched a career-high in playing time with 12 minutes off the bench
- Tallied five points against West Virginia
- Scored two points against Villanova
- Picked up three points against Cincinnati (Feb. 4)
- Added three points and a steal against Seton Hall
- Scored two points against St. John's

**Career Highs** Points ... ...........12 vs. Bucknell, 12/22/09 Field Goals ....... 3 vs. Bucknell, 12/22/09 FG Pct. . .1.000 vs. Saint Francis, 11/16/09 3-Pt. FG Pct......1.000, three times Free Throws ...... 6 vs. Bucknell, 12/22/09 FT Att. ..... 6 vs. Bucknell, 12/22/09 FT Pct......1.000, twice Reb......4, vs. Liberty, 11/22/09 Assists......2 vs. Bucknell, 12/22/09 Blocks .....-Steals......2 vs. Liberty, 11/22/09 Minutes ......12, twice

| Орронені         | ru  | 3FG | П   | O-D-K | FF | rts. | А | 10 | D | 3 | /٧111 |
|------------------|-----|-----|-----|-------|----|------|---|----|---|---|-------|
| North Florida    | 1-2 | 0-1 | 0-0 | 0-0-0 | 1  | 2    | 0 | 0  | 0 | 1 | 4     |
| Saint Francis    | 1-1 | 0-0 | 0-0 | 0-0-0 | 0  | 2    | 0 | 0  | 0 | 0 | 2     |
| Long Beach State | 0-0 | 0-0 | 0-0 | 0-0-0 | 0  | 0    | 0 | 1  | 0 | 1 | 1     |
| Liberty          | 2-4 | 0-1 | 0-2 | 3-1-4 | 0  | 4    | 0 | 1  | 0 | 2 | 12    |
| Kennesaw State   | 0-2 | 0-0 | 1-2 | 1-0-1 | 0  | 1    | 0 | 0  | 0 | 0 | 3     |
| Northwestern     | 0-1 | 0-0 | 0-0 | 0-0-0 | 1  | 0    | 0 | 0  | 0 | 0 | 0+    |
| Saint Louis      | DNP |     |     |       |    |      |   |    |   |   |       |
| Idaho State      | 1-2 | 1-1 | 1-2 | 0-0-0 | 1  | 4    | 0 | 1  | 0 | 0 | 4     |
| UCF              | 0-1 | 0-0 | 0-0 | 0-0-0 | 1  | 0    | 0 | 0  | 0 | 0 | 2     |
| IUPUI            | 2-5 | 1-1 | 0-0 | 1-0-1 | 0  | 5    | 0 | 1  | 0 | 1 | 6     |
| Loyola Marymount | DNP |     |     |       |    |      |   |    |   |   |       |
| UCLA             | DNP |     |     |       |    |      |   |    |   |   |       |
| Bucknell         | 3-5 | 0-1 | 6-6 | 0-0-0 | 3  | 12   | 2 | 0  | 0 | 1 | 12    |
| Providence       | DNP |     |     |       |    |      |   |    |   |   |       |
| Connecticut      | 0-0 | 0-0 | 0-0 | 0-1-1 | 1  | 0    | 1 | 0  | 0 | 0 | 1     |
| USF              | DNP |     |     |       |    |      |   |    |   |   |       |
| West Virginia    | 2-3 | 1-1 | 0-0 | 0-0-0 | 1  | 5    | 0 | 0  | 0 | 0 | 9     |
| Cincinnati       | 0-0 | 0-0 | 0-0 | 0-1-1 | 0  | 0    | 0 | 0  | 0 | 0 | 2     |
| Syracuse         | DNP |     |     |       |    |      |   |    |   |   |       |
| DePaul           | 0-0 | 0-0 | 0-0 | 0-1-1 | 0  | 0    | 0 | 0  | 0 | 0 | 2     |
| Villanova        | 1-2 | 0-0 | 0-0 | 0-0-0 | 0  | 2    | 1 | 0  | 0 | 1 | 7     |
| Rutgers          | 0-1 | 0-0 | 0-0 | 0-0-0 | 0  | 0    | 0 | 0  | 0 | 1 | 3     |
| Cincinnati       | 1-1 | 1-1 | 0-0 | 0-0-0 | 0  | 3    | 0 | 0  | 0 | 0 | 1     |
| USF              | DNP |     |     |       |    |      |   |    |   |   |       |
| Seton Hall       | 1-1 | 0-0 | 1-2 | 0-0-0 | 2  | 3    | 0 | 0  | 0 | 1 | 7     |
| St. John's       | 0-0 | 0-0 | 2-2 | 0-0-0 | 0  | 2    | 0 | 1  | 0 | 0 | 5     |
| Louisville       |     |     |     |       |    |      |   |    |   |   |       |
| Pittsburgh       |     |     |     |       |    |      |   |    |   |   |       |
| Georgetown       |     |     |     |       |    |      |   |    |   |   |       |
|                  |     |     |     |       |    |      |   |    |   |   |       |

2009-10 Game-By-Game Statistics

3FG FT O-D-R PF Pts. A TO B

| Career Stats vs. The BIG EAST |       |      |      |       |      |       |   |    |   |   |       |  |
|-------------------------------|-------|------|------|-------|------|-------|---|----|---|---|-------|--|
| Opponent                      | GP-GS | Min. | FG-A | 3PT-A | FT-A | Reb.  | Α | PF | В | S | Pts.  |  |
| Cincinnati                    | 2-0   | 3    | 1-1  | 1-1   | 0-0  | 1/0.5 | 0 | 0  | 0 | 0 | 3/1.5 |  |
| Connecticut                   | 1-0   | 1    | 0-0  | 0-0   | 0-0  | 1/1.0 | 1 | 1  | 0 | 0 | 0/0.0 |  |
| DePaul                        | 1-0   | 2    | 0-0  | 0-0   | 0-0  | 1/1.0 | 0 | 0  | 0 | 0 | 0/0.0 |  |
| Georgetown                    | 0-0   | 0    | 0-0  | 0-0   | 0-0  | 0/0.0 | 0 | 0  | 0 | 0 | 0/0.0 |  |
| Louisville                    | 0-0   | 0    | 0-0  | 0-0   | 0-0  | 0/0.0 | 0 | 0  | 0 | 0 | 0/0.0 |  |
| Marquette                     | 0-0   | 0    | 0-0  | 0-0   | 0-0  | 0/0.0 | 0 | 0  | 0 | 0 | 0/0.0 |  |
| Pittsburgh                    | 0-0   | 0    | 0-0  | 0-0   | 0-0  | 0/0.0 | 0 | 0  | 0 | 0 | 0/0.0 |  |
| Providence                    | 0-0   | 0    | 0-0  | 0-0   | 0-0  | 0/0.0 | 0 | 0  | 0 | 0 | 0/0.0 |  |
| Rutgers                       | 1-0   | 3    | 0-1  | 0-0   | 0-0  | 0/0.0 | 0 | 0  | 0 | 1 | 0/0.0 |  |
| St. John's                    | 1-0   | 5    | 0-0  | 0-0   | 2-2  | 0/0.0 | 0 | 0  | 0 | 0 | 2/2.0 |  |
| Seton Hall                    | 1-0   | 7    | 1-1  | 0-0   | 1-2  | 00/0  | 0 | 2  | 0 | 1 | 3/3.0 |  |
| USF                           | 0-0   | 0    | 0-0  | 0-0   | 0-0  | 0/0.0 | 0 | 0  | 0 | 0 | 0/0.0 |  |
| Syracuse                      | 0-0   | 0    | 0-0  | 0-0   | 0-0  | 0/0.0 | 0 | 0  | 0 | 0 | 0/0.0 |  |
| Villanova                     | 1-0   | 7    | 1-2  | 0-0   | 0-0  | 0/0.0 | 1 | 0  | 0 | 1 | 2/2.0 |  |
| West Virginia                 | a 1-0 | 9    | 2-3  | 1-1   | 0-0  | 0/0.0 | 0 | 1  | 0 | 0 | 5/5.0 |  |

#### **Career Statistics**

| Season  | GP-GS | MP | FG-FGA | PCT. | 3PT-A | PCT. | FT-FTA | PCT. | REB./AVG | . A | S | В | PF-D | PTS/AVG. |
|---------|-------|----|--------|------|-------|------|--------|------|----------|-----|---|---|------|----------|
| 2009-10 | 19-0  | 83 | 15-31  | .484 | 4-7   | .571 | 11-16  | .688 | 9/0.5    | 4   | 9 | 0 | 11-0 | 45/2.4   |
| TOTAL   | 19-0  | 83 | 15-31  | .484 | 4-7   | .571 | 11-16  | .688 | 9/0.5    | 4   | 9 | 0 | 11-0 | 45/2.4   |

| Career | BIG | <b>FAST</b> | <b>Statistics</b> |
|--------|-----|-------------|-------------------|
|        |     |             |                   |

Connecticut Marquette

| Season  | GP-GS | MP | FG-FGA | PCT. | 3PT-A | PCT. FT-FTA | PCT. | REB./AVG. | Α | S | В | PF-D | PTS/AVG. |
|---------|-------|----|--------|------|-------|-------------|------|-----------|---|---|---|------|----------|
| 2009-10 | 9-0   | 37 | 5-8    | .625 | 2-2   | 1.000 3-4   | .750 | 3/0.3     | 2 | 3 | 0 | 4-0  | 15/1.7   |
| TOTAL   | 9-0   | 37 | 5-8    | .625 | 2-2   | 1.000 3-4   | .750 | 3/0.3     | 2 | 3 | 0 | 4-0  | 15/1.7   |



## 45 • JACK COOLEY

6-9 • 244 • FORWARD • FR.
GLENVIEW, ILL. (GLENBROOK SOUTH)



#### As a Freshman (2009-10)

- Made collegiate debut vs. North Florida and grabbed two rebounds
- Scored the first two points of his Irish career against Liberty
- Added two points and four rebounds against Kennesaw State
- Totaled two points and two rebounds against IUPUI
- Tallied career-high totals in points (5), rebounds (8), blocks (2) and minutes (11) versus Bucknell
- Saw one minute of action against Cincinnati, South Florida and St. John's

| 2                | <b>2009-</b> 1 | 10 Ga | ame | -By-Ga | ıme | Stati | isti | CS |   |   |      |
|------------------|----------------|-------|-----|--------|-----|-------|------|----|---|---|------|
| Opponent         | FG             | 3FG   | FT  | O-D-R  | PF  | Pts.  | Α    | TO | В | S | Min. |
| North Florida    | 0-1            | 0-0   | 0-0 | 1-1-2  | 1   | 0     | 1    | 0  | 1 | 1 | 9    |
| Saint Francis    | 0-2            | 0-0   | 0-0 | 1-0-1  | 0   | 0     | 0    | 0  | 0 | 0 | 2    |
| Long Beach State | 0-0            | 0-0   | 0-0 | 0-0-0  | 0   | 0     | 0    | 0  | 0 | 0 | 1    |
| Liberty          | 1-4            | 0-0   | 0-0 | 2-1-3  | 2   | 2     | 0    | 0  | 0 | 0 | 9    |
| Kennesaw State   | 1-2            | 0-0   | 0-2 | 3-1-4  | 0   | 2     | 0    | 1  | 0 | 0 | 3    |
| Northwestern     | 0-0            | 0-0   | 0-0 | 1-0-1  | 0   | 0     | 0    | 0  | 0 | 0 | 0+   |
| Saint Louis      | DNP            |       |     |        |     |       |      |    |   |   |      |
| Idaho State      | 0-1            | 0-0   | 0-0 | 0-0-0  | 0   | 0     | 0    | 0  | 0 | 0 | 3    |
| UCF              | 0-0            | 0-0   | 0-0 | 0-0-0  | 0   | 0     | 0    | 0  | 0 | 0 | 2    |
| IUPUI            | 0-0            | 0-0   | 2-4 | 2-0-2  | 0   | 2     | 0    | 1  | 0 | 0 | 4    |
| Loyola Marymount | DNP            |       |     |        |     |       |      |    |   |   |      |
| UCLA             | DNP            |       |     |        |     |       |      |    |   |   |      |
| Bucknell         | 2-4            | 0-0   | 1-2 | 4-4-8  | 2   | 5     | 0    | 1  | 2 | 0 | 11   |
| Providence       | DNP            |       |     |        |     |       |      |    |   |   |      |
| Connecticut      | 0-0            | 0-0   | 0-0 | 0-0-0  | 0   | 0     | 0    | 0  | 0 | 0 | 1    |
| USF              | DNP            |       |     |        |     |       |      |    |   |   |      |
| West Virginia    | DNP            |       |     |        |     |       |      |    |   |   |      |
| Cincinnati       | DNP            |       |     |        |     |       |      |    |   |   |      |
| Syracuse         | DNP            |       |     |        |     |       |      |    |   |   |      |
| DePaul           | DNP            |       |     |        |     |       |      |    |   |   |      |
| Villanova        | 0-0            | 0-0   | 0-0 | 0-0-0  | 0   | 0     | 0    | 0  | 0 | 0 | 3    |
| Rutgers          | DNP            |       |     |        |     |       |      |    |   |   |      |
| Cincinnati       | 0-0            | 0-0   |     | 0-0-0  | 0   | 0     | 0    | 0  | 0 | 0 | 1    |
| USF              | 0-0            | 0-0   | 0-0 | 0-0-0  | 1   | 0     | 0    | 0  | 0 | 0 | 1    |
| Seton Hall       | DNP            |       |     |        |     |       |      |    |   |   |      |
| St. John's       | 0-0            | 0-0   | 0-0 | 0-0-0  | 0   | 0     | 0    | 0  | 0 | 0 | 1    |
| Louisville       |                |       |     |        |     |       |      |    |   |   |      |
| Pittsburgh       |                |       |     |        |     |       |      |    |   |   |      |
| Georgetown       |                |       |     |        |     |       |      |    |   |   |      |
|                  |                |       |     |        |     |       |      |    |   |   |      |

| Career Stats vs. The BIG EAST |       |      |      |       |      |       |   |    |   |   |       |  |  |
|-------------------------------|-------|------|------|-------|------|-------|---|----|---|---|-------|--|--|
| Opponent                      | GP-GS | Min. | FG-A | 3PT-A | FT-A | Reb.  | Α | PF | В | S | Pts.  |  |  |
| Cincinnati                    | 1-0   | 1    | 0-0  | 0-0   | 0-0  | 0/0.0 | 0 | 0  | 0 | 0 | 0/0.0 |  |  |
| Connecticut                   | 1-0   | 1    | 0-0  | 0-0   | 0-0  | 0/0.0 | 0 | 0  | 0 | 0 | 0/0.0 |  |  |
| DePaul                        | 0-0   | 0    | 0-0  | 0-0   | 0-0  | 0/0.0 | 0 | 0  | 0 | 0 | 0/0.0 |  |  |
| Georgetown                    | 0-0   | 0    | 0-0  | 0-0   | 0-0  | 0/0.0 | 0 | 0  | 0 | 0 | 0/0.0 |  |  |
| Louisville                    | 0-0   | 0    | 0-0  | 0-0   | 0-0  | 0/0.0 | 0 | 0  | 0 | 0 | 0/0.0 |  |  |
| Marquette                     | 0-0   | 0    | 0-0  | 0-0   | 0-0  | 0/0.0 | 0 | 0  | 0 | 0 | 0/0.0 |  |  |
| Pittsburgh                    | 0-0   | 0    | 0-0  | 0-0   | 0-0  | 0/0.0 | 0 | 0  | 0 | 0 | 0/0.0 |  |  |
| Providence                    | 0-0   | 0    | 0-0  | 0-0   | 0-0  | 0/0.0 | 0 | 0  | 0 | 0 | 0/0.0 |  |  |
| Rutgers                       | 0-0   | 0    | 0-0  | 0-0   | 0-0  | 0/0.0 | 0 | 0  | 0 | 0 | 0/0.0 |  |  |
| St. John's                    | 1-0   | 1    | 0-0  | 0-0   | 0-0  | 0/0.0 | 0 | 0  | 0 | 0 | 0/0.0 |  |  |
| Seton Hall                    | 0-0   | 0    | 0-0  | 0-0   | 0-0  | 0/0.0 | 0 | 0  | 0 | 0 | 0/0.0 |  |  |
| USF                           | 1-0   | 0    | 0-0  | 0-0   | 0-0  | 0/0.0 | 0 | 1  | 0 | 0 | 0/0.0 |  |  |
| Syracuse                      | 0-0   | 0    | 0-0  | 0-0   | 0-0  | 0/0.0 | 0 | 0  | 0 | 0 | 0/0.0 |  |  |
| Villanova                     | 1-0   | 3    | 0-0  | 0-0   | 0-0  | 0/0.0 | 0 | 0  | 0 | 0 | 0/0.0 |  |  |
| West Virginia                 | a 0-0 | 0    | 0-0  | 0-0   | 0-0  | 0/0.0 | 0 | 0  | 0 | 0 | 0/0.0 |  |  |

#### **Career Statistics**

| C II'I                              | Career statistics |       |    |        |      |       |      |        |      |         |      |   |   |      |          |
|-------------------------------------|-------------------|-------|----|--------|------|-------|------|--------|------|---------|------|---|---|------|----------|
| Career Highs                        | Season            | GP-GS | MP | FG-FGA | PCT. | 3PT-A | PCT. | FT-FTA | PCT. | REB./AV | G. A | S | В | PF-D | PTS/AVG. |
| Points                              | 2009-10           | 15-0  | 51 | 4-14   | .286 | 0-0   | .000 | 3-8    | .375 | 21/1.4  | 1    | 1 | 3 | 6-0  | 11/0.7   |
| Field Goals2 vs. Bucknell, 12/22/09 | TOTAL             | 15-0  | 51 | 4-14   | .286 |       | .000 |        |      | 21/1.4  |      |   |   |      |          |
| FG Att4, twice                      |                   |       |    |        |      |       |      |        |      |         |      |   |   |      |          |
| EG Pct 500 twice                    |                   |       |    |        |      |       |      |        |      |         |      |   |   |      |          |

Connecticut Marquette

| FG Pct500, twice                      |    |
|---------------------------------------|----|
| 3-Pt. Field Goals                     |    |
| 3-Pt.FG Att                           |    |
| 3-Pt. FG Pct                          |    |
| Free Throws 2 vs. IUPUI, 12/9/09      | 15 |
| FT Att 4 vs. IUPUI, 12/9/09           | 15 |
| FT Pct500, twice                      | ١ī |
| Reb8 vs. Bucknell, 12/22/09           | '  |
| Assists 1 vs. North Florida, 11/14/09 |    |
|                                       |    |

|         | Career BIG EAST Statistics |    |        |      |       |      |        |      |           |   |   |   |      |          |
|---------|----------------------------|----|--------|------|-------|------|--------|------|-----------|---|---|---|------|----------|
| Season  | GP-GS                      | MP | FG-FGA | PCT. | 3PT-A | PCT. | FT-FTA | PCT. | REB./AVG. | Α | S | В | PF-D | PTS/AVG. |
| 2009-10 | 5-0                        | 7  | 0-0    | .000 | 0-0   | .000 | 0-0    | .000 | 0/0.0     | 0 | 0 | 0 | 1-0  | 0/0.0    |
| TOTAL   | 5-0                        | 7  | 0-0    | .000 | 0-0   | .000 | 0-0    | .000 | 0/0.0     | 0 | 0 | 0 | 1-0  | 0/0.0    |



## 25 • Tom Knight

6-9 • 251 • FORWARD • FR. DIXFIELD, ME. (DIRIGO)



#### As a Freshman (2009-10)

- Has not played in a game this season
- Missed first four games with a sprained ankle

#### 2009-10 Game-By-Game Statistics FG 3FG FT O-D-R PF Pts. A TO B S Min.

|                  | 000   |     |    | , 2, 0 |    | o tett. |   |      |   |     |
|------------------|-------|-----|----|--------|----|---------|---|------|---|-----|
| Opponent         | FG    | 3FG | FT | O-D-R  | PF | Pts.    | Α | TO B | S | Min |
| North Florida    | DNP-I | nj. |    |        |    |         |   |      |   |     |
| Saint Francis    | DNP-I | nj. |    |        |    |         |   |      |   |     |
| Long Beach State | DNP-I | nj. |    |        |    |         |   |      |   |     |
| Liberty          | DNP-I | nj. |    |        |    |         |   |      |   |     |
| Kennesaw State   | DNP   |     |    |        |    |         |   |      |   |     |
| Northwestern     | DNP   |     |    |        |    |         |   |      |   |     |
| Saint Louis      | DNP   |     |    |        |    |         |   |      |   |     |
| Idaho State      | DNP   |     |    |        |    |         |   |      |   |     |
| UCF              | DNP   |     |    |        |    |         |   |      |   |     |
| IUPUI            | DNP   |     |    |        |    |         |   |      |   |     |
| Loyola Marymount | DNP   |     |    |        |    |         |   |      |   |     |
| UCLA             | DNP   |     |    |        |    |         |   |      |   |     |
| Bucknell         | DNP   |     |    |        |    |         |   |      |   |     |
| Providence       | DNP   |     |    |        |    |         |   |      |   |     |
| Connecticut      | DNP   |     |    |        |    |         |   |      |   |     |
| USF              | DNP   |     |    |        |    |         |   |      |   |     |
| West Virginia    | DNP   |     |    |        |    |         |   |      |   |     |
| Cincinnati       | DNP   |     |    |        |    |         |   |      |   |     |
| Syracuse         | DNP   |     |    |        |    |         |   |      |   |     |
| DePaul           | DNP   |     |    |        |    |         |   |      |   |     |
| Villanova        | DNP   |     |    |        |    |         |   |      |   |     |
| Rutgers          | DNP   |     |    |        |    |         |   |      |   |     |
| Cincinnati       | DNP   |     |    |        |    |         |   |      |   |     |
| USF              | DNP   |     |    |        |    |         |   |      |   |     |
| Seton Hall       | DNP   |     |    |        |    |         |   |      |   |     |
| St. John's       | DNP   |     |    |        |    |         |   |      |   |     |
| Louisville       |       |     |    |        |    |         |   |      |   |     |
| Pittsburgh       |       |     |    |        |    |         |   |      |   |     |
| Georgetown       |       |     |    |        |    |         |   |      |   |     |
|                  |       |     |    |        |    |         |   |      |   |     |

| Career Stats vs. The BIG EAST |       |      |      |       |      |       |   |    |   |   |       |  |  |
|-------------------------------|-------|------|------|-------|------|-------|---|----|---|---|-------|--|--|
| Opponent                      | GP-GS | Min. | FG-A | 3PT-A | FT-A | Reb.  | Α | PF | В | S | Pts.  |  |  |
| Cincinnati                    | 0-0   | 0    | 0-0  | 0-0   | 0-0  | 0/0.0 | 0 | 0  | 0 | 0 | 0/0.0 |  |  |
| Connecticut                   | 0-0   | 0    | 0-0  | 0-0   | 0-0  | 0/0.0 | 0 | 0  | 0 | 0 | 0/0.0 |  |  |
| DePaul                        | 0-0   | 0    | 0-0  | 0-0   | 0-0  | 0/0.0 | 0 | 0  | 0 | 0 | 0/0.0 |  |  |
| Georgetown                    | 0-0   | 0    | 0-0  | 0-0   | 0-0  | 0/0.0 | 0 | 0  | 0 | 0 | 0/0.0 |  |  |
| Louisville                    | 0-0   | 0    | 0-0  | 0-0   | 0-0  | 0/0.0 | 0 | 0  | 0 | 0 | 0/0.0 |  |  |
| Marquette                     | 0-0   | 0    | 0-0  | 0-0   | 0-0  | 0/0.0 | 0 | 0  | 0 | 0 | 0/0.0 |  |  |
| Pittsburgh                    | 0-0   | 0    | 0-0  | 0-0   | 0-0  | 0/0.0 | 0 | 0  | 0 | 0 | 0/0.0 |  |  |
| Providence                    | 0-0   | 0    | 0-0  | 0-0   | 0-0  | 0/0.0 | 0 | 0  | 0 | 0 | 0/0.0 |  |  |
| Rutgers                       | 0-0   | 0    | 0-0  | 0-0   | 0-0  | 0/0.0 | 0 | 0  | 0 | 0 | 0/0.0 |  |  |
| St. John's                    | 0-0   | 0    | 0-0  | 0-0   | 0-0  | 0/0.0 | 0 | 0  | 0 | 0 | 0/0.0 |  |  |
| Seton Hall                    | 0-0   | 0    | 0-0  | 0-0   | 0-0  | 0/0.0 | 0 | 0  | 0 | 0 | 0/0.0 |  |  |
| USF                           | 0-0   | 0    | 0-0  | 0-0   | 0-0  | 0/0.0 | 0 | 0  | 0 | 0 | 0/0.0 |  |  |
| Syracuse                      | 0-0   | 0    | 0-0  | 0-0   | 0-0  | 0/0.0 | 0 | 0  | 0 | 0 | 0/0.0 |  |  |
| Villanova                     | 0-0   | 0    | 0-0  | 0-0   | 0-0  | 0/0.0 | 0 | 0  | 0 | 0 | 0/0.0 |  |  |
| West Virginia                 | a 0-0 | 0    | 0-0  | 0-0   | 0-0  | 0/0.0 | 0 | 0  | 0 | 0 | 0/0.0 |  |  |

#### **Career Statistics**

| Carcer riigiis | Season  | GP-GS | MP | FG-FGA | PCT | 3PT-A | PCT | FT-FTA | PCT | REB./AVG. A    | SI | R PF-D | PTS/AVG    |
|----------------|---------|-------|----|--------|-----|-------|-----|--------|-----|----------------|----|--------|------------|
| Points         | 1       |       |    | 1010/1 |     | 3     |     |        |     | REDITATI GI AL | υ. | ,      | 115//11 0. |
| Field Goals    | 2009-10 | )     |    |        |     |       |     |        |     |                |    |        |            |
|                | TOTAL   |       |    |        |     |       |     |        |     |                |    |        |            |
| FG Att         |         |       |    |        |     |       |     |        |     |                |    |        |            |
| FG Pct         |         |       |    |        |     |       |     |        |     |                |    |        |            |

Connecticut Marquette

#### 

Season GP-GS MP FG-FGA PCT. 3PT-A PCT. FT-FTA PCT. REB./AVG. A S B PF-D PTS/AVG. 2009-10

FT Pct. - - 2009-1

Assists.....-

Carper Highs

 2009-10 Game-By-Game Statistics

| 2009-10 Game-By-Game Statistics       |                       |                     |                      |                     |                       |                     |                             |                 |                 |                 |                |                |                  |
|---------------------------------------|-----------------------|---------------------|----------------------|---------------------|-----------------------|---------------------|-----------------------------|-----------------|-----------------|-----------------|----------------|----------------|------------------|
|                                       | Overall<br>FG-A       | Pct.                | 3-Point<br>FG-A      | Pct.                | FT-A                  | Pct.                | O-D-Tot.                    | PF              | A               | ТО              | В              | S              | Pts              |
| North Florida<br><b>Notre Dame</b>    | 27-55<br><b>28-50</b> | .491<br><b>.560</b> | 7-15<br><b>14-25</b> | .467<br><b>.560</b> | 4-5<br><b>16-19</b>   | .800<br><b>.842</b> | 7-15-22<br><b>8-21-29</b>   | 14<br><b>8</b>  | 16<br><b>21</b> | 12<br><b>11</b> | 1<br><b>4</b>  | 6<br><b>7</b>  | 65<br><b>86</b>  |
| Saint Francis                         | 26-54                 | .481                | 13-19                | .684                | 7-10                  | .700                | 6-15-21                     | 24              | 16              | 16              | 1              | 7              | 72               |
| Notre Dame                            | 34-61                 | <b>.</b> 557        | 12-23                | .522                | 15-22                 | .682                | 16-24-40                    | 13              | 20              | 13              | 4              | 8              | 95               |
| Long Beach State<br><b>Notre Dame</b> | 26-63<br><b>33-57</b> | .413<br><b>.579</b> | 4-15<br><b>6-15</b>  | .267<br><b>.400</b> | 6-11<br><b>10-14</b>  | .545<br><b>.714</b> | 12-21-33<br><b>5-27-32</b>  | 15<br><b>11</b> | 13<br><b>19</b> | 17<br><b>16</b> | 0<br><b>1</b>  | 9<br><b>8</b>  | 62<br><b>82</b>  |
| Liberty<br><b>Notre Dame</b>          | 25-51<br><b>31-65</b> | .490<br><b>.477</b> | 7-18<br><b>6-16</b>  | .389<br><b>.375</b> | 15-20<br><b>23-33</b> | .750<br><b>.697</b> | 7-25-32<br><b>15-23-38</b>  | 22<br><b>19</b> | 12<br><b>15</b> | 19<br><b>10</b> | 3<br><b>1</b>  | 4<br><b>14</b> | 72<br><b>91</b>  |
| Kennesaw State <b>Notre Dame</b>      | 24-67<br><b>27-59</b> | .358<br><b>.458</b> | 9-28<br><b>6-17</b>  | .321<br><b>.353</b> | 5-8<br><b>20-33</b>   | .625<br><b>.606</b> | 11-20-31 <b>20-33-53</b>    | 22<br><b>12</b> | 13<br><b>19</b> | 7<br><b>12</b>  | 1<br><b>3</b>  | 6<br><b>2</b>  | 62<br><b>80</b>  |
|                                       |                       |                     |                      |                     |                       |                     |                             |                 |                 |                 |                |                |                  |
| Northwestern<br><b>Notre Dame</b>     | 24-56<br><b>20-63</b> | .429<br><b>.317</b> | 10-25<br><b>7-31</b> | .400<br><b>.226</b> | 14-16<br><b>11-15</b> | .875<br><b>.733</b> | 7-29-36<br><b>17-26-43</b>  | 16<br><b>19</b> | 17<br><b>15</b> | 5<br><b>7</b>   | 6<br><b>3</b>  | 6<br><b>3</b>  | 72<br><b>58</b>  |
| Saint Louis<br><b>Notre Dame</b>      | 21-62<br><b>22-44</b> | .339<br><b>.500</b> | 3-17<br><b>3-9</b>   | .176<br><b>.333</b> | 7-9<br><b>17-25</b>   | .778<br><b>.680</b> | 15-18-33<br><b>10-27-37</b> | 18<br><b>12</b> | 8<br><b>14</b>  | 10<br><b>15</b> | 1<br><b>6</b>  | 8<br><b>5</b>  | 52<br><b>64</b>  |
| Notice Daine                          | 22-44                 |                     | 3-9                  | .333                | 17-23                 |                     | 10-27-37                    | 12              | 14              |                 |                |                | 04               |
| ldaho State<br><b>Notre Dame</b>      | 26-51<br><b>32-58</b> | .510<br><b>.552</b> | 6-13<br><b>6-14</b>  | .462<br><b>.429</b> | 12-15<br><b>10-16</b> | .800<br><b>.625</b> | 4-19-23<br><b>8-23-31</b>   | 13<br><b>14</b> | 16<br><b>14</b> | 11<br><i>7</i>  | 2<br><b>1</b>  | 3<br><b>5</b>  | 70<br><b>80</b>  |
|                                       |                       |                     |                      |                     |                       |                     |                             |                 |                 |                 | •              |                |                  |
| UCF<br><b>Notre Dame</b>              | 29-57<br><b>32-58</b> | .509<br><b>.552</b> | 5-13<br><b>5-17</b>  | .385<br><b>.294</b> | 9-14<br><b>21-25</b>  | .643<br><b>.840</b> | 8-20-28<br><b>9-23-32</b>   | 22<br><b>14</b> | 13<br><b>19</b> | 13<br><b>9</b>  | 1<br><b>3</b>  | 7<br><b>7</b>  | 72<br><b>90</b>  |
|                                       | 32-30                 |                     |                      |                     | 21-23                 |                     |                             |                 |                 |                 | 3              | ,              |                  |
| IUPUI<br><b>Notre Dame</b>            | 24-61<br><b>34-63</b> | .393<br><b>.540</b> | 7-18<br><b>10-23</b> | .389<br><b>.435</b> | 15-17<br><b>15-23</b> | .882<br><b>.652</b> | 13-19-32<br><b>16-25-41</b> | 20<br><b>14</b> | 10<br><b>22</b> | 12<br><b>10</b> | 1<br><b>10</b> | 7<br><b>6</b>  | 70<br><b>93</b>  |
| Loyola Marymount<br><b>Notre Dame</b> | 33-64<br><b>29-64</b> | .516<br><b>.453</b> | 6-16<br><b>10-22</b> | .375<br><b>.455</b> | 15-20<br><b>17-24</b> | .750<br><b>.708</b> | 12-28-40<br><b>11-22-33</b> | 19<br><b>14</b> | 17<br><b>20</b> | 8<br><b>6</b>   | 5<br><b>1</b>  | 1<br><b>3</b>  | 87<br><b>85</b>  |
| UCLA                                  | 28-57                 | .491                | 9-18                 | .500                | 8-12                  | .667                | 9-18-27                     | 17              | 16              | 11              | 3              | 11             | 73               |
| Notre Dame                            | <b>30-59</b>          | .508                | 9-10<br>9-17         | .529                | 15-19                 | .789                | 13-23-36                    | 11              | 18              | 12              | 0              | 7              | 84               |
| Bucknell<br><b>Notre Dame</b>         | 25-73<br><b>37-61</b> | .342<br><b>.607</b> | 9-26<br><b>11-21</b> | .346<br><b>.524</b> | 10-16<br><b>16-18</b> | .625<br><b>.889</b> | 14-16-30<br><b>9-37-46</b>  | 16<br><b>16</b> | 12<br><b>28</b> | 9<br><b>17</b>  | 2<br><b>9</b>  | 10<br><b>3</b> | 69<br><b>101</b> |
| Providence                            | 31-76                 | .408                | 7-26                 | .269                | 9-13                  | .692                | 19-22-41                    | 23              | 9               | 11              | 6              | 5              | 78               |
| Notre Dame                            | 31-65                 | .477                | 11-22                | .500                | <b>20-33</b>          | .606                | 20-28-48                    | 13              | 21              | 13              | 4              | 5              | <b>93</b>        |
| Connecticut                           | 30-60                 | .500                | 3-12                 | .250                | 19-23                 | .826                | 12-30-42                    | 13              | 22              | 13              | 11             | 6              | 82               |
| Notre Dame                            | <b>28-70</b>          | .400                | 8-22                 | .364                | 6-8                   | .750                | 14-21-35                    | 20              | 17              | 12              | 1              | 8              | 70               |
| USF                                   | 27-51                 | .529                | 5-13                 | .385                | 14-17                 | .824                | 8-22-30                     | 14              | 9               | 11              | 8              | 6              | 73               |
| Notre Dame                            | 25-61                 | .410                | 7-16                 | .438                | 17-20                 | .850                | 16-18-34                    | 14              | 14              | 9               | 2              | 3              | 74               |
| West Virginia                         | 27-72                 | .375                | 12-37                | .324                | 2-4                   | .500                | 19-20-39                    | 19              | 19              | 5               | 1              | 5              | 68               |
| Notre Dame                            | 23-43                 | .535                | 7-13                 | .538                | 17-24                 | .708                | 4-28-32                     | 13              | 21              | 9               | 2              | 2              | 70               |
| Cincinnati<br><b>Notre Dame</b>       | 21-65<br><b>22-54</b> | .323<br><b>.407</b> | 5-21<br><b>5-17</b>  | .238<br><b>.294</b> | 13-18<br><b>9-19</b>  | .722<br><b>.474</b> | 18-32-50<br><b>4-27-31</b>  | 17<br><b>15</b> | 7<br><b>10</b>  | 8<br><b>5</b>   | 0<br><b>2</b>  | 2<br><b>5</b>  | 60<br><b>58</b>  |
| Syracuse                              | 26-53                 | .491                | 8-17                 | .471                | 24-31                 | .774                | 13-25-38                    | 14              | 19              | 11              | 5              | 5              | 84               |
| Notre Dame                            | 26-67                 | .388                | 8-30                 | .267                | 11-13                 | .846                | 16-19-35                    | 23              | 22              | 11              | 1              | 4              | 71               |
| DePaul<br><b>Notre Dame</b>           | 31-68<br><b>26-59</b> | .456<br><b>.441</b> | 10-26<br><b>7-18</b> | .385<br><b>.389</b> | 5-8<br><b>28-37</b>   | .625<br><b>.757</b> | 10-25-35<br><b>13-29-42</b> | 25<br><b>11</b> | 14<br><b>22</b> | 5<br><b>2</b>   | 5<br><b>2</b>  | 2<br><b>2</b>  | 77<br><b>87</b>  |
| Villanova<br><b>Notre Dame</b>        | 29-60<br><b>23-51</b> | .483<br><b>.451</b> | 10-24<br><b>7-22</b> | .417<br><b>.318</b> | 22-28<br><b>19-30</b> | .786<br><b>.633</b> | 16-21-37<br><b>14-19-33</b> | 23<br><b>22</b> | 20<br><b>18</b> | 11<br><b>14</b> | 2<br><b>6</b>  | 7<br><b>6</b>  | 90<br><b>72</b>  |
| 2009-10 Notre Dam                     |                       |                     |                      |                     |                       |                     |                             |                 |                 |                 |                |                |                  |

2009-10 Notre Dame Men's Basketball



# 2009-10 Game-By-Game Statistics

| Rutgers<br>Notre Dame | Overall FG-A 24-60 28-68 | Pct400 .412 | 3-Point<br>FG-A<br>8-22<br>8-19 | Pct.<br>.364<br>.421 | <b>FT-A</b><br>18-26<br><b>9-10</b> | Pct692 .900 | O-D-Tot.<br>15-31-46<br>10-27-37 | <b>PF</b><br>11<br><b>20</b> | <b>A</b><br>10<br><b>15</b> | <b>TO</b> 12 <b>7</b> | <b>B</b><br>8 | <b>S</b> 5 <b>9</b> | Pts 74 73 |
|-----------------------|--------------------------|-------------|---------------------------------|----------------------|-------------------------------------|-------------|----------------------------------|------------------------------|-----------------------------|-----------------------|---------------|---------------------|-----------|
| Cincinnati            | 21-55                    | .382        | 7-28                            | .250                 | 16-20                               | .800        | 8-24-32                          | 21                           | 14                          | 10                    | 3             | 5                   | 65        |
| <b>Notre Dame</b>     | <b>29-61</b>             | <b>.475</b> | <b>7-20</b>                     | .350                 | <b>18-24</b>                        | <b>.750</b> | <b>14-27-41</b>                  | <b>17</b>                    | <b>25</b>                   | <b>9</b>              | <b>1</b>      | <b>3</b>            | <b>83</b> |
| USF                   | 24-58                    | .414        | 4-14                            | .286                 | 10-20                               | .500        | 12-20-32                         | 18                           | 17                          | 5                     | 4             | 7                   | 62        |
| <b>Notre Dame</b>     | <b>21-51</b>             | <b>.412</b> | <b>6-15</b>                     | <b>.400</b>          | <b>17-21</b>                        | <b>.810</b> | <b>11-28-39</b>                  | <b>15</b>                    | <b>12</b>                   | <b>8</b>              | <b>4</b>      | <b>2</b>            | <b>65</b> |
| Seton Hall            | 33-60                    | .550        | 12-19                           | .632                 | 12-19                               | .632        | 6-19-25                          | 19                           | 23                          | 8                     | 5             | 9                   | 90        |
| <b>Notre Dame</b>     | <b>27-50</b>             | <b>.540</b> | <b>10-19</b>                    | <b>.526</b>          | <b>23-27</b>                        | <b>.852</b> | <b>6-26-32</b>                   | <b>18</b>                    | <b>14</b>                   | <b>14</b>             | <b>1</b>      | <b>4</b>            | <b>87</b> |
| St. John's            | 24-50                    | .480        | 10-20                           | .500                 | 11-15                               | .733        | 6-21-27                          | 22                           | 20                          | 11                    | 2             | 6                   | 69        |
| <b>Notre Dame</b>     | <b>20-43</b>             | <b>.465</b> | <b>9-17</b>                     | <b>.529</b>          | <b>19-25</b>                        | <b>.760</b> | <b>6-22-28</b>                   | <b>15</b>                    | <b>14</b>                   | <b>13</b>             | <b>2</b>      | <b>4</b>            | <b>68</b> |



Notre Dame 86, North Florida 65 November 14, 2009 Purcell Pavilion at the Joyce Center - Notre Dame, Ind.

| North Florida      | FG-A  | 3-FG-A | FT-A    | REB       | PF   | TP | Α       | TO  | BK    | ST   | MIN    |
|--------------------|-------|--------|---------|-----------|------|----|---------|-----|-------|------|--------|
| Andy Diaz          | 5-10  | 0-0    | 0-0     | 2-0-2     | 4    | 10 | 3       | 1   | 0     | 1    | 21     |
| Davíd Jeune        | 3-5   | 0-1    | 0-0     | 0-2-2     | 1    | 6  | 1       | 1   | 0     | 0    | 19     |
| Brad Haugabrook    | 2-5   | 0-0    | 0-0     | 1-3-4     | 0    | 4  | 0       | 2   | 0     | 0    | 21     |
| Jeron Granberry    | 5-9   | 2-3    | 1-1     | 0-0-0     | 1    | 13 | 3       | 2   | 0     | 0    | 25     |
| Stan Januska '     | 5-6   | 4-5    | 0-0     | 0-2-2     | 4    | 14 | 3       | 1   | 0     | 0    | 17     |
| William Wilson     | 3-4   | 1-1    | 0-0     | 1-2-3     | 0    | 7  | 3       | 0   | 0     | 5    | 26     |
| Matt Sauev         | 1-3   | 0-0    | 3-4     | 0-1-1     | 3    | 5  | 2       | 1   | 1     | 0    | 14     |
| Eni Cuka '         | 0-6   | 0-4    | 0-0     | 0-1-1     | 1    | 0  | 0       | 1   | 0     | 0    | 16     |
| Germaine Sparks    | 1-3   | 0-0    | 0-0     | 0-1-1     | 0    | 2  | 1       | 0   | 0     | 0    | 17     |
| Zach Riggins       | 1-3   | 0-1    | 0-0     | 0-0-0     | 0    | 2  | 0       | 1   | 0     | 0    | 16     |
| Kyle Groothius     | 1-1   | 0-0    | 0-0     | 1-2-3     | 0    | 2  | 0       | 0   | 0     | 0    | 8      |
| Téam               |       |        |         | 2-1-3     |      |    |         | 2   |       |      |        |
| TOTALS             | 27-55 | 7-15   | 4-5     | 7-15-22   | 14   | 65 | 15      | 12  | 1     | 6    | 200    |
| FG%: 1st Half 7-24 | 4 292 | 2nd Ha | df 20-1 | 31 645: ( | lame | 49 | 1 · 3 - | PT% | · 1st | t Ĥa | If 2-7 |

20/0. 15L Fig. 17.44, .292; 2nd Half 20-31, .645; Game .491; 3-PT%: 1st Half 2-7, .286; 2nd Half 5-8, .625; Game .467; FT%: 1st Half 0-0, .00; 2nd Half 4-5, .800; Game .800; Deadball: 1.

| Notre Dame             | FG-A  | 3-FG-A | FT-A  | REB     | PF | TP | Α  | TO | BK | ST | MIN |
|------------------------|-------|--------|-------|---------|----|----|----|----|----|----|-----|
| Tyrone Nash            | 1-2   | 0-0    | 2-4   | 0-3-3   | 2  | 4  | 1  | 1  | 1  | 3  | 24  |
| <u>L</u> uke Harangody | 5-13  | 0-3    | 9-9   | 1-6-7   | 0  | 19 | 4  | 0  | 2  | 0  | 26  |
| lory Jackson           | 3-4   | 3-4    | 0-0   | 1-1-2   | 0  | 9  | 7  | 1  | 0  | 0  | 27  |
| Jonathan Peoples       | 4-7   | 3-5    | 0-0   | 1-2-3   | 0  | 11 | 3  | 2  | 0  | 1  | 30  |
| Ben Hansbrough         | 5-6   | 5-5    | 4-4   | 0-2-2   | 0  | 19 | 4  | 2  | 0  | 1  | 31  |
| Tom Kopko              | 0-0   | 0-0    | 0-0   | 0-0-0   | 0  | 0  | 0  | 1  | 0  | 0  | 2   |
| Tim Abromaitis         | 5-6   | 3-4    | 0-0   | 2-2-4   | 1  | 13 | 0  | 0  | 0  | 0  | 21  |
| Joey Brooks            | 1-2   | 0-1    | 0-0   | 0-0-0   | 1  | 2  | 0  | 0  | 0  | 1  | 4   |
| Mike Broghammer        | 2-3   | 0-0    | 1-2   | 2-0-2   | 1  | 5  | 0  | 0  | 0  | 0  | 9   |
| Carleton Scott         | 2-6   | 0-3    | 0-0   | 0-1-1   | 2  | 4  | 1  | 3  | 0  | 0  | 15  |
| Tim Andree             | 0-0   | 0-0    | 0-0   | 0-0-0   | 0  | 0  | 0  | 1  | 0  | 0  | 2   |
| Jack Cooley            | 0-1   | 0-0    | 0-0   | 1-1-2   | 1  | 0  | 1  | 0  | 1  | 1  | 9   |
| Team '                 |       |        |       | 0-3-3   |    |    |    |    |    |    |     |
| TOTALS                 | 28-50 | 14-25  | 16-10 | 8_21_20 | Ω  | 26 | 21 | 11 | 4  | 7  | 200 |

North Florida Notre Dame 16 47

Notre Dame
OFFICIALS: Mike Stuart, Brent Hampton, Todd Williams
FECHNICALS: North Florida - None. Notre Dame - None
ATTENDANCE: 8,048
Notes: Notre Dame improved to 2-0 versus North Florida and 7-0 versus teams from the Atlantic Sun Conference ... The Irish improved to 87-18 (829) all-time in season openers and 36-6 (.857) at Purcell Pavilion at the Joyce Center ... Notre Dame is 10-0 in season openers under Mike Brey ... Ben Hansbrough tied a Purcell Pavilion record as he went 5-5 from three-point range en route to a 19-point performance in his Notre Dame debut ... Tim Abromaitis scored a career-high 13 points and registered double figures for the first time in his career ... Luke Harangody scored in double figures for the 87th time in his career ... Tory Jackson's seven assists moved him into a tie for fifth-place on the all-time career assist list with 516.

Game 2
Notre Dame 95, Saint Francis (PA) 72
November 16, 2009
Purcell Pavilion at the Joyce Center - Notre Dame, Ind.

| Saint Francis      | FG-A     | 3-FG-A    | FT-A    | REB        | PF     | TP     | Α     | TO   | BK     | ST   | MIN        |
|--------------------|----------|-----------|---------|------------|--------|--------|-------|------|--------|------|------------|
| Cedric Latimer     | 5-7      | 1-3       | 1-1     | 2-0-2      | 5      | 12     | 2     | 4    | 0      | 0    | 18         |
| Kurt Hoffman       | 0-1      | 0-0       | 2-2     | 1-3-4      | 3      | 2      | 2     | 4    | 0      | 1    | 22         |
| Devin Sweeney      | 6-13     | 2-2       | 2-5     | 0-4-4      | 4      | 16     | 2     | 4    | 1      | 1    | 30         |
| Chris Johnson '    | 0-4      | 0-0       | 0-0     | 0-1-1      | 1      | 0      | 6     | 0    | 0      | 2    | 18         |
| Sorena Orandi      | 2-4      | 2-3       | 2-2     | 0-1-1      | 0      | 8      | 1     | 0    | 0      | 1    | 18         |
| Chris McFarland    | 0-0      | 0-0       | 0-0     | 0-0-0      | 0      | 0      | 0     | 0    | 0      | 0    | 1          |
| Austin Fowler      | 1-2      | 1-1       | 0-0     | 0-0-0      | 0      | 3      | 1     | 0    | 0      | 2    | 10         |
| Umar Shannon       | 7-11     | 4-6       | 0-0     | 0-0-0      | 1      | 18     | 0     | 0    | 0      | 0    | 25         |
| Anthony Ervin      | 4-8      | 2-3       | 0-0     | 0-0-0      | 2      | 10     | 1     | 1    | 0      | 0    | 22         |
| Tony Peters        | 0-1      | 0-0       | 0-0     | 1-1-2      | 3      | 0      | 0     | 0    | 0      | 0    | 13         |
| Will Felder        | 1-3      | 1-1       | 0-0     | 1-3-4      | 5      | 3      | 1     | 3    | 0      | 0    | 21         |
| Ron Johnson        | 0-0      | 0-0       | 0-0     | 0-1-1      | 0      | 0      | 0     | 0    | 0      | 0    | 2          |
| Team               |          |           |         | 1-1-2      |        |        |       | 2    |        |      |            |
| TOTALS             |          | 13-19     |         |            |        |        | 16    |      | 1      | 7    |            |
| FG%: 1st Half 13-  | 26, .500 | ິງ; 2nd ⊢ | lalf 13 | -28, .464; | Gan    | ne .48 | 81; 3 | -PT  | %: 1   | st ⊦ | łalf 7-11, |
| .636; 2nd Half 6-8 | , .750;  | Game .6   | 584; F  | Г%: 1st Ha | alf 5- | 8 .62  | 5; 2  | nd H | lalf 2 | 2-2, | 1.000;     |
| Game .700; Deadl   | oall: 1  |           |         |            |        |        |       |      |        |      |            |

| Notre Dame       | FG-A | 3-FG-A | FT-A | REB   | PF | TP | Α | TO | BK | ST | MIN |
|------------------|------|--------|------|-------|----|----|---|----|----|----|-----|
| Tyrone Nash      | 5-6  | 0-0    | 1-1  | 2-1-3 | 4  | 11 | 0 | 3  | 0  | 1  | 18  |
| Luke Harangody   | 8-17 | 3-6    | 8-11 | 3-6-9 | 3  | 27 | 2 | 4  | 2  | 0  | 36  |
| Tory Jackson     | 4-8  | 1-3    | 0-0  | 3-4-7 | 1  | 9  | 9 | 1  | 0  | 3  | 37  |
| Jonathan Peoples | 2-4  | 0-1    | 0-0  | 1-0-1 | 1  | 4  | 0 | 1  | 1  | 3  | 24  |
| Ben Hansbrough   | 5-10 | 4-6    | 4-8  | 2-2-4 | 1  | 18 | 7 | 1  | 0  | 0  | 36  |
| Tim Abromaitis   | 6-10 | 3-6    | 2-2  | 2-3-5 | 2  | 17 | 2 | 1  | 1  | 0  | 27  |
| Joey Brooks      | 1-1  | 0-0    | 0-0  | 0-0-0 | 0  | 2  | 0 | 0  | 0  | 0  | 2   |
| Mike Broghammer  | 1-1  | 0-0    | 0-0  | 0-0-0 | 0  | 2  | 0 | 0  | 0  | 0  | 2   |
| Carleton Scott   | 2-2  | 1-1    | 0-0  | 0-4-4 | 1  | 5  | 0 | 1  | 0  | 1  | 16  |
| Jack Cooley      | 0-2  | 0-0    | 0-0  | 1-0-1 | 0  | 0  | 0 | 0  | 0  | 0  | 2   |
| Team '           |      |        |      | 2-4-6 |    |    |   |    |    |    |     |

TOTALS

34-61 12-23 15-22 16-24-40 13 95 20 13 4 8 200 FG%: 1st Half 14-26, 538; 2nd Half 20-35, 571; Game .557; 3-PT%: 1st Half 7-13, .538; 2nd Half 5-10, .500; Game .522; FT%: 1st Half 10-13, .769; 2nd Half 5-9, .556; Game .682; Deadball: 3

38 Saint Francis 34

Saint Francis 38 34 72
Notre Dame 45 50 95
OFFICIALS: Ed Corbett, Chris Beaver, Evon Burroughs
TECHNICALS: Saint Francis - None. Notre Dame - None
ATTENDANCE: 7,512
Notes: With the victory, Notre Dame now leads the all-time series 11-0 ...The Irish improved to 23-0 all-time versus teams from the Northeast Conference ... Notre Dame extended it non-conference win streak to 39 games ... Luke Harangody moved into seventh on the all-time career scoring list with 1,869 career points ... Tim Abromaitis registered his second consecutive double-figure outing (first time in his career) ... Tyrone Nash's 11 points marked a career high and was the second time in his career in double figures.

#### Game 3

Notre Dame 82, Long Beach State 62 November 19, 2009

Purcell Pavilion at the Joyce Center - Notre Dame, Ind.

| FG-A | 3-FG-A   | FT-A   | REB  | PF   | TP   | Α   | TO   | BK   | ST  | MIN  |
|------|--|--|--|--|--|---|--|--|---|--|
| 4-9  | 0-0  | 1-2  | 10-8-18  | 4  | 9  | 2   | 5  | 0  | 0   | 36   |
| 7-10 | 0-0  | 2-4  | 0-6-6  | 2  | 16   | 0   | 2  | 0  | 0   | 32   |
| 9-15 | 1-2  | 1-3  | 1-3-4  | 1  | 20   | 5   | 4  | 0  | 3   | 37   |
| 2-10 | 0-0  | 2-2  | 0-2-2  | 3  | 6  | 3   | 3  | 0  | 1   | 36   |
| 0-4  | 0-3  | 0-0  | 0-0-0  | 4  | 0  | 1   | 0  | 0  | 0   | 15   |
| 4-13 | 3-10   | 0-0  | 0-0-0  | 1  | 11   | 1   | 2  | 0  | 4   | 30   |
| 0-2  | 0-0  | 0-0  | 1-1-2  | 0  | 0  | 1   | 0  | 0  | 0   | 9  |
| 0-0  | 0-0  | 0-0  | 0-1-1  | 0  | 0  | 0   | 0  | 0  | 0   | 2  |
| 0-0  | 0-0  | 0-0  | 0-0-0  | 0  | 0  | 0   | 0  | 0  | 1   | 1  |
| 0-0  | 0-0  | 0-0  | 0-0-0  | 0  | 0  | 0   | 1  | 0  | 0   | 1  |
| 0-0  | 0-0  | 0-0  | 0-0-0  | 0  | 0  | 0   | 0  | 0  | 0   | 1  |
|      |  |  | 0-0-0  |  |  |   |  |  |   |  |
|      | 4-9<br>7-10<br>9-15<br>2-10<br>0-4<br>4-13<br>6 0-2<br>0-0<br>0-0<br>0-0 | 4-9 0-0<br>7-10 0-0<br>9-15 1-2<br>2-10 0-0<br>0-4 0-3<br>4-13 3-10<br>0-2 0-0<br>0-0 0-0<br>0-0 0-0 | 4-9         0-0         1-2           7-10         0-0         2-4           9-15         1-2         1-3           2-10         0-0         2-2           0-4         0-3         0-0           4-13         3-10         0-0           0-0         0-0         0-0           0-0         0-0         0-0           0-0         0-0         0-0           0-0         0-0         0-0 | 4-9         0-0         1-2         10-8-18           7-10         0-0         2-4         0-6-6           9-15         1-2         1-3         1-3-4           2-10         0-0         2-2         0-2-2           0-4         0-3         0-0         0-0-0           0-2         0-0         0-0         0-0           0-2         0-0         0-0         1-1-2           0-0         0-0         0-0         0-1           0-0         0-0         0-0         0-0           0-0         0-0         0-0         0-0           0-0         0-0         0-0         0-0           0-0         0-0         0-0         0-0           0-0         0-0         0-0         0-0           0-0         0-0         0-0         0-0           0-0         0-0         0-0         0-0           0-0         0-0         0-0         0-0           0-0         0-0         0-0         0-0           0-0         0-0         0-0         0-0 | $\begin{array}{cccccccccccccccccccccccccccccccccccc$ | 4-9         0-0         1-2         10-8-18         4         9           7-10         0-0         2-4         0-6-6         2         16           9-15         1-2         1-3         1-3-4         1         20           2-10         0-0         2-2         0-2-2         3         6           0-4         0-3         0-0         0-0-0         4         0           4-13         3-10         0-0         0-0-0         1         1         1           1         0-2         0-0         0-0         1-1-2         0         0           0-0         0-0         0-0         0-1-1         0         0           0-0         0-0         0-0         0-1-1         0         0           0-0         0-0         0-0         0-1-1         0         0           0-0         0-0         0-0         0-0         0         0           0-0         0-0         0-0         0-0         0         0           0-0         0-0         0-0         0-0         0         0           0-0         0-0         0-0         0         0         0      < | 4-9         0-0         1-2         10-8-18         4         9         2           7-10         0-0         2-4         0-6-6         2         16         0           9-15         1-2         1-3         1-34         1         20         5           2-10         0-0         2-2         0-2-2         3         6         3           0-4         0-3         0-0         0-0-0         4         0         1         11         1           1         0-2         0-0         0-0         1         11         1         1         1         1         1         0< | 4-9         0-0         1-2         10-8-18         4         9         2         5           7-10         0-0         2-4         0-6-6         2         16         0         2           9-15         1-2         1-3         1-3-4         1         20         5         4           2-10         0-0         2-2         0-2-2         3         6         3         3           0-4         0-3         0-0         0-0-0         4         0         1         0           1-3         3-10         0-0         0-0-0         1         11         1         2           2-0-2         0-0         0-0         1-1-2         0         0         1         0           2-0-2         0-0         0-0         0-1-1         0         0         0         0           3-0-4         1-1         2         0         0         0         1         1         1         1         2           3-0-2         0-0         0-0         0         0         0         1         0         0         0         0         0         0         0         0         0         0         < | $ \begin{array}{cccccccccccccccccccccccccccccccccccc$ | $\begin{array}{cccccccccccccccccccccccccccccccccccc$ |

TOTALS 26-63 4-15 6-11 12-21-33 15 62 13 17 0 9 200 FG%: 1st Half 15-34, .441; 2nd Half 11-29, .379; Game .413; 3-PT%: 1st Half 3-7, .429; 2nd Half 1-8, .125; Game .267; FT%: 1st Half 2-3, .667; 2nd Half 4-8, .500; Game .545; Deadball: 3.

| Notre Dame       | FG-A  | 3-FG-A | FT-A  | REB     | PF | TP | Α  | TO | BK | ST | MIN |
|------------------|-------|--------|-------|---------|----|----|----|----|----|----|-----|
| Tyrone Nash      | 2-3   | 0-0    | 2-3   | 0-3-3   | 3  | 6  | 2  | 2  | 0  | 1  | 27  |
| Luke Harangody   | 13-23 | 0-2    | 3-3   | 1-11-12 | 0  | 29 | 2  | 5  | 0  | 0  | 37  |
| Tory Jackson     | 4-11  | 1-4    | 4-6   | 1-3-4   | 2  | 13 | 4  | 3  | 1  | 3  | 36  |
| Jonathan Peoples | 4-7   | 1-3    | 1-2   | 2-2-4   | 0  | 10 | 3  | 2  | 0  | 0  | 34  |
| Ben Hansbrough   | 5-6   | 1-2    | 0-0   | 0-3-3   | 2  | 11 | 7  | 1  | 0  | 2  | 34  |
| Tim Abromaitis   | 4-5   | 3-3    | 0-0   | 1-3-4   | 2  | 11 | 1  | 1  | 0  | 0  | 22  |
| Joey Brooks      | 0-0   | 0-0    | 0-0   | 0-0-0   | 0  | 0  | 0  | 1  | 0  | 1  | 1   |
| Mike Broghammer  | 0-0   | 0-0    | 0-0   | 0-0-0   | 0  | 0  | 0  | 0  | 0  | 0  | 1   |
| Carleton Scott   | 1-2   | 0-1    | 0-0   | 0-0-0   | 2  | 2  | 0  | 1  | 0  | 1  | 7   |
| Jack Cooley      | 0-0   | 0-0    | 0-0   | 0-0-0   | 0  | 0  | 0  | 0  | 0  | 0  | 1   |
| Team             |       |        |       | 0-2-2   |    |    |    |    |    |    |     |
| TOTALS           | 22 57 | 6 15   | 10 14 | E 27 22 | 11 | 02 | 10 | 16 | 1  | 0  | 200 |

**TOTALS** 33-57 6-15 10-14 5-27-32 11 82 19 16 1 8 200 FG%: 1st Half 15-29, .517; 2nd Half18-28, .643; Game .579; 3-PT%: 1st Half 4-10, .400; 2nd Half 2-5, .400; Game .400; FT%: 1st Half 3-5, .600; 2nd Half 7-9, .778; Game .714; Deadball: 2.

Game .714; Deadball: 2.

SCORE BY PERIODS 1 2 F
Long Beach State 35 27 62
Notre Dame 37 45 82

OFFICIALS: Jim Burr, J.D. Collins, Mike Roberts
TECHNICALS: Long Beach State - None. Notre Dame - None
ATTENDANCE: 7,876
Notes: This was the first-ever meeting between the Irish and Long Beach State ... Notre Dame extended its home streak against non-conference opponents to 40 games ...
Notre Dame improved to 4-0 versus teams from the Big West Conference ... Luke
Harangody moved into fourth on the all-time career field goals made list with 718 ...
Harangody also notched his 48th career game with 20-plus points ... Tory Jackson
moved into fourth on the all-time career assist list with 529 ... Tyrone Nash's 27 minutes
of playing time marked a personal best.

#### Game 4

Notre Dame 91, Liberty 72 November 22, 2009 Purcell Pavilion at the Joyce Center - Notre Dame, Ind.

|   | Liberty          | FG-A  | 3-FG-A | FT-A | REB     | PF | TP | Α  | TO | BK | ST | MIN    |  |
|---|------------------|-------|--------|------|---------|----|----|----|----|----|----|--------|--|
|   | Patrick Konan    | 4-4   | 0-0    | 2-4  | 3-2-5   | 5  | 10 | 0  | 1  | 0  | 1  | 22     |  |
|   | Carter McMasters | 2-9   | 1-3    | 5-6  | 2-5-7   | 4  | 10 | 2  | 0  | 1  | 0  | 30     |  |
|   | Kyle Ohman       | 5-12  | 3-6    | 0-0  | 0-5-5   | 3  | 13 | 0  | 6  | 0  | 1  | 21     |  |
|   | David Minaya     | 4-6   | 1-3    | 2-3  | 0-0-0   | 3  | 11 | 0  | 3  | 0  | 1  | 25     |  |
|   | lesse Sanders    | 2-3   | 0-0    | 0-0  | 0-6-6   | 1  | 4  | 8  | 4  | 0  | 1  | 36     |  |
| - | Chris Perez      | 1-3   | 0-0    | 2-2  | 1-1-2   | 0  | 4  | 0  | 2  | 1  | 0  | 12     |  |
|   | Johnny Stephene  | 0-0   | 0-0    | 0-0  | 0-0-0   | 0  | 0  | 0  | 1  | 0  | 0  | 7      |  |
|   | James Spencer    | 0-0   | 0-0    | 0-0  | 0-1-1   | 0  | 0  | 0  | 0  | 0  | 0  | 1      |  |
|   | Evan Gordan      | 5-10  | 2-5    | 0-0  | 0-3-3   | 0  | 12 | 2  | 2  | 0  | 0  | 26     |  |
|   | Jeremy Anderson  | 0-1   | 0-1    | 2-3  | 0-1-1   | 4  | 2  | 0  | 0  | 1  | 0  | 13     |  |
|   | Antwán Burrus    | 2-3   | 0-0    | 2-2  | 0-1-1   | 2  | 6  | 0  | 0  | 0  | 0  | 4      |  |
|   | Bill Weaver      | 0-0   | 0-0    | 0-0  | 0-0-0   | 0  | 0  | 0  | 0  | 0  | 0  | 3      |  |
|   | Team             |       |        |      | 1-0-1   |    |    |    |    |    |    |        |  |
|   | TOTALS           | 25-51 |        |      | 7-25-32 | 22 | 72 | 12 | 19 | 3  | 4  | 200    |  |
|   | ECOV A . LL ICAA |       |        |      |         |    |    |    |    |    |    | 1 10 0 |  |

FG%: 1st Half 14-27, .519; 2nd Half 11-24, .458; Game .490; 3-PT%: 1st Half 6-11, .545; 2nd Half 1-7, .143; Game .389; FT%: 1st Half 5-7, .714; 2nd Half 10-13, .769; Game .750; Deadball: 1.

| Notre Dame       | FG-A  | 3-FG-A | FT-A  | REB      | PF | TP  | Α   | TO | BK | ST  | MIN |
|------------------|-------|--------|-------|----------|----|-----|-----|----|----|-----|-----|
| Tyrone Nash      | 4-7   | 0-0    | 4-8   | 1-1-2    | 3  | 12  | 1   | 2  | 1  | 0   | 17  |
| Luke Harangody   | 10-14 | 2-2    | 10-10 | 3-6-9    | 2  | 32  | 1   | 0  | 0  | 2   | 28  |
| l lory lackson   | 3-8   | 0-1    | 3-6   | 0-4-4    | 1  | 9   | 4   | 2  | 0  | 3   | 32  |
| Jonathan Peoples | 3-6   | 1-3    | 1-2   | 0-1-1    | 1  | 8   | 3   | 1  | 0  | 2   | 29  |
| Ben Hansbrough   | 1-4   | 1-3    | 3-3   | 0-2-2    | 3  | 6   | 2   | 2  | 0  | 1   | 21  |
| Tom Kopko        | 1-1   | 0-0    | 0-0   | 0-0-0    | 0  | 2   | 0   | 0  | 0  | 0   | 2   |
| Tim Abromaitis   | 4-6   | 2-3    | 2-2   | 0-2-2    | 3  | 12  | 2   | 2  | 0  | 1   | 20  |
| Joev Brooks      | 2-4   | 0-1    | 0-2   | 3-1-4    | 0  | 4   | 0   | 1  | 0  | 2   | 12  |
| Mike Broghammer  | 0-5   | 0-1    | 0-0   | 2-1-3    | 2  | 0   | 0   | 0  | 0  | 1   | 11  |
| Carleton Scott   | 2-5   | 0-2    | 0-0   | 3-3-6    | 2  | 4   | 2   | 0  | 0  | 2   | 17  |
| Tim Andree       | 0-1   | 0-0    | 0-0   | 0-0-0    | 0  | 0   | 0   | 0  | 0  | 0   | 2   |
| Jack Cooley      | 1-4   | 0-0    | 0-0   | 2-1-3    | 2  | 2   | 0   | 0  | 0  | 0   | 9   |
| Team '           |       |        |       | 1-1-2    |    |     |     |    |    |     |     |
| TOTALC           | 21 65 | 6 16   | 22 22 | 15 22 20 | 10 | 0.1 | 1 5 | 10 | 1  | 1 1 | 200 |

**TOTALS** 31-65 6-16 23-33 15-23-38 19 91 15 10 1 14 200 FG%: 1st Half 12-23, .522; 2nd Half 19-42, .452; Game .477; 3-PT%: 1st Half 5-10, 500; 2nd Half 1-6, .167; Game .375; FT%: 1st Half 18-24, .750; 2nd Half 5-9, .556; Game .697; Deadball: 4.

F 72 91 SCORE BY PERIODS

SCORE BY PERIODS
Liberty
39
33
72
Notre Dame
47
44
91
OFFICIALS: Tim Kelly, Tim Corner, Jerry Heater
TECHNICALS: Liberty - Konan, Patrick Notre Dame - None
ATTENDANCE: 7,682
Notes: Notre Dame is 4-0 for the second consecutive year ... With the win over
Liberty, the Irish have now won 41 straight games against non-conference foes ... Luke
Harangody topped the 30-point mark in his career for the 10th time ... Notre Dame
is now 3-1 versus teams from the Big South Conference ... This is the first time that an
Irish team has opened the season scoring 80-plus points since the 1978-79 campaign
... Harangody was the 13th player in Notre Dame history to shoot 1.000 from the freethrow line in a single game (minimum 10 attempts) ... Tyrone Nash's 12 points marked
a career high ... Carleton Scott six rebounds were a career best.

Purcell Pavilion at the Joyce Center - Notre Dame, Ind.

| Kennesaw State       | FG-A   | 3-FG-A | FT-A | REB      | PF | TP | Α  | то | BK | ST | MIN |
|----------------------|--------|--------|------|----------|----|----|----|----|----|----|-----|
| Markeith Cummin      | gs5-16 | 0-4    | 2-3  | 1-0-1    | 4  | 12 | 3  | 1  | 0  | 2  | 30  |
| Matt Heramb          | 4-8    | 2-4    | 0-0  | 2-1-3    | 4  | 10 | 0  | 1  | 1  | 0  | 24  |
| Jon-Michael Nickerso | n 3-10 | 0-1    | 1-3  | 2-7-9    | 2  | 7  | 3  | 2  | 0  | 1  | 31  |
| Kurtis Woods         | 6-15   | 4-9    | 2-2  | 1-3-4    | 0  | 18 | 1  | 1  | 0  | 0  | 36  |
| Kelvin McConnell     | 1-4    | 1-3    | 0-0  | 0-0-0    | 3  | 3  | 4  | 0  | 0  | 2  | 28  |
| Spencer Dixon        | 2-5    | 1-3    | 0-0  | 0-0-0    | 0  | 5  | 0  | 0  | 0  | 0  | 12  |
| LaDaris Dreen        | 1-3    | 0-0    | 0-0  | 1-6-7    | 5  | 2  | 0  | 1  | 0  | 0  | 15  |
| Cortez Irby          | 0-2    | 0-2    | 0-0  | 1-1-2    | 1  | 0  | 0  | 0  | 0  | 0  | 5   |
| Artie Marine         | 0-0    | 0-0    | 0-0  | 0-0-0    | 0  | 0  | 0  | 0  | 0  | 0  | 0+  |
| Jonathan Whipple     | 2-4    | 1-2    | 0-0  | 1-1-2    | 2  | 5  | 2  | 1  | 0  | 1  | 19  |
| Team                 |        |        |      | 2-1-3    |    |    |    |    |    |    |     |
| TOTALS               | 24-67  | 9-28   | 5-8  | 11-20-31 | 22 | 62 | 13 | 7  | 1  | 6  | 200 |

FG%: 1st Half 10-32, .313; 2nd Half 14-35, .400; Game .358; 3-PT%: 1st Half 4-14, .286; 2nd Half 5-14, .357; Game .321; FT%: 1st Half 0-1, .000; 2nd Half 5-7, .714; Game .625; Deadball: 2.

| Notre Dame       | FG-A  | 3-FG-A | FT-A  | REB      | PF | TP | Α  | TO | BK | ST | MIN |  |
|------------------|-------|--------|-------|----------|----|----|----|----|----|----|-----|--|
| Tyrone Nash      | 0-3   | 0-0    | 3-4   | 1-3-4    | 1  | 3  | 3  | 0  | 1  | 0  | 18  |  |
| Luke Harangody   | 11-22 | 0-3    | 7-8   | 5-10-15  | 3  | 29 | 4  | 3  | 0  | 0  | 35  |  |
| Tory Jackson     | 3-7   | 1-3    | 1-3   | 1-4-5    | 1  | 8  | 5  | 0  | 1  | 0  | 37  |  |
| Jonathan Peoples | 3-5   | 2-3    | 0-2   | 0-3-3    | 3  | 8  | 1  | 5  | 0  | 1  | 25  |  |
| Ben Hansbrough   | 1-3   | 1-2    | 2-4   | 0-2-2    | 2  | 5  | 4  | 0  | 0  | 0  | 30  |  |
| Tom Kopko        | 0-1   | 0-1    | 0-0   | 0-0-0    | 0  | 0  | 0  | 0  | 0  | 0  | 1   |  |
| Tim Abromaitis   | 5-9   | 2-5    | 2-2   | 1-1-2    | 2  | 14 | 0  | 1  | 0  | 0  | 19  |  |
| Joey Brooks      | 0-2   | 0-0    | 1-2   | 1-0-1    | 0  | 1  | 0  | 0  | 0  | 0  | 3   |  |
| Mike Broghammer  | 0-1   | 0-0    | 1-2   | 1-0-1    | 0  | 1  | 0  | 0  | 0  | 0  | 5   |  |
| Carleton Scott   | 2-3   | 0-0    | 3-4   | 6-5-11   | 0  | 7  | 2  | 2  | 1  | 1  | 22  |  |
| Tim Andree       | 1-1   | 0-0    | 0-0   | 1-1-2    | 0  | 2  | 0  | 0  | 0  | 0  | 2   |  |
| Jack Cooley      | 1-2   | 0-0    | 0-2   | 3-1-4    | 0  | 2  | 0  | 1  | 0  | 0  | 3   |  |
| Team '           |       |        |       | 0-2-2    |    |    |    |    |    |    |     |  |
| TOTALS           | 27 50 | 6 17   | 20.22 | 20 22 52 | 12 | 90 | 10 | 12 | 2  | 2  | 200 |  |

TOTALS 27-59 6-17 20-33 20-33-53 12 80 19 12 3 2 200 FG%: 1st Half 11-27, .407; 2nd Half 16-32, .500; Game .458; 3-PT%: 1st Half 3-10, .300; 2nd Half 3-7, .429; Game .353; FT%: 1st Half 8-15, .533; 2nd Half 12-18, .667; Game .606; Deadball: 5. SCORE BY PERIODS 1 2 F

Kennesaw State Notre Dame 33 47 80

OFFICIALS: J.D. Collins, Bob Testa, Michael Berry
TECHNICALS: Kennesaw State - TEAM. Notre Dame - None
ATTENDANCE: 7,015

ATTENDANCE: 7,015
Notes: Luke Harangody became the fifth player in school history to reach 1,000
rebounds ... Harangody recorded his 50th career outing with 20-plus points ... Notre
Dame played its second Atlantic Sun Conference opponent and improved to 8-0 alltime versus those teams ... The Irish have scored 80-plus points in the first five games of
the season for the first time since 1978-79 ... Notre Dame has made at least five threepointers in 20 consecutive games ... Carleton Scott matched his career-high with seven
points and established a personal best with 11 rebounds.

#### Game 6

Northwestern 72, Notre Dame 58 November 27, 2009 Purcell Pavilion at the Joyce Center - Notre Dame, Ind.

| Northwestern      | FG-A   | 3-FG-A | FT-A  | REB     | PF | TP | Α    | TO | BK   | ST | MIN      |
|-------------------|--------|--------|-------|---------|----|----|------|----|------|----|----------|
| Drew Crawford     | 0-1    | 0-1    | 0-0   | 1-1-2   | 3  | 0  | 2    | 1  | 0    | 1  | 20       |
| John Shurna       | 9-18   | 3-5    | 4-4   | 3-6-8   | 2  | 25 | 4    | 2  | 2    | 1  | 38       |
| Kyle Rowley       | 0-3    | 0-0    | 0-0   | 0-1-1   | 2  | 0  | 0    | 0  | 0    | 0  | 12       |
| Michael Thómpson  | n 6-14 | 2-6    | 6-6   | 0-3-3   | 1  | 20 | 1    | 0  | 0    | 0  | 40       |
| Jeremy Nash '     | 2-7    | 2-6    | 0-0   | 1-5-6   | 5  | 6  | 5    | 0  | 1    | 2  | 39       |
| Luka Mirkovic     | 3-5    | 0-0    | 2-4   | 1-4-5   | 0  | 8  | 3    | 1  | 3    | 0  | 28       |
| Ivan Peljusic     | 0-0    | 0-0    | 0-0   | 0-1-1   | 0  | 0  | 0    | 0  | 0    | 0  | 3        |
| Alex Marcotullio  | 4-8    | 3-7    | 2-2   | 0-3-3   | 3  | 13 | 2    | 0  | 0    | 2  | 20       |
| Team              |        |        |       | 2-5-7   |    |    |      |    |      |    |          |
| TOTALS            | 24-56  | 10-25  | 14-16 | 7-29-36 | 16 | 72 | 17   | 5  | 6    | 6  | 200      |
| ECO/ 4 . 11 1/ 40 |        |        |       | 25 400  |    |    | ۰.'· | DT | ., • |    | 1 16 4 4 |

FG%: 1st Half 12-31, .387; 2nd Half 12-25, .480; Game .429; 3-PT%: 1st Half 4-13, .308; 2nd Half 6-12, .500; Game .400; FT%: 1st Half 2-2, 1.000; 2nd Half 12-14, .857; Game .875; Deadball: 1.

| Notre Dame       | FG-A | 3-FG-A | FT-A | REB   | PF | TP | Α | TO | BK | ST | MIN |
|------------------|------|--------|------|-------|----|----|---|----|----|----|-----|
| Tyrone Nash      | 1-2  | 0-0    | 0-2  | 1-4-5 | 3  | 2  | 1 | 2  | 1  | 0  | 15  |
| Luke Harangody   | 7-19 | 0-6    | 7-9  | 1-8-9 | 4  | 21 | 0 | 0  | 1  | 1  | 39  |
| Jonathan Peoples | 0-4  | 0-2    | 0-0  | 1-1-2 | 1  | 0  | 3 | 2  | 0  | 0  | 15  |
| Ben Hansbrough   | 1-10 | 0-7    | 2-2  | 0-4-4 | 4  | 4  | 5 | 1  | 0  | 0  | 38  |
| Tory Jackson     | 4-9  | 3-5    | 0-0  | 1-1-2 | 2  | 11 | 4 | 0  | 0  | 1  | 40- |
| Tim Abromaitis   | 5-13 | 3-9    | 0-0  | 4-1-5 | 4  | 13 | 1 | 1  | 0  | 0  | 27  |
| Joey Brooks      | 0-1  | 0-0    | 0-0  | 0-0-0 | 1  | 0  | 0 | 0  | 0  | 0  | 0+  |
| Mike Broghammer  | 0-0  | 0-0    | 0-0  | 0-0-0 | 0  | 0  | 0 | 1  | 0  | 0  | 0+  |
| Carleton Scott   | 2-5  | 1-2    | 2-2  | 4-4-8 | 0  | 7  | 1 | 0  | 1  | 1  | 26  |
| Jack Cooley      | 0-0  | 0-0    | 0-0  | 1-0-1 | 0  | 0  | 0 | 0  | 0  | 0  | 0+  |
| Tom Kopkó        | 0-0  | 0-0    | 0-0  | 0-0-0 | 0  | 0  | 0 | 0  | 0  | 0  | 0+  |
| Team             |      |        |      | 4-3-7 |    |    |   |    |    |    |     |

TOTALS 20-63 7-31 11-15 17-26-43 19 58 15 7 3 3 200 FG%: 1st Half 10-28, .357; 2nd Half 10-35, .286; Game .317; 3-PT%: 1st Half 4-11, .364; 2nd Half 3-20, .150; Game .226; FT%: 1st Half 3-6, .500; 2nd Half 8-9, .889; Game .733; Deadball: 1.

SCORE BY PERIODS 30 27 Northwestern

OFFICIALS: Ray Natili, Alan Spainhour, Ron Tyburski
TECHNICALS: Northwestern - None. Notre Dame - None

ATTENDANCE: 3,308

Notes: Notre Dame won its fifth straight over the Billikins in the first meeting between the two schools since 2004 ... Tyrone Nash grabbed a season-high 10 rebounds (second time in his career with 10-plus boards) ... Notre Dame had more turnovers than assists fro the first time his season ... The Irish outrebounded an opponent for the sixth time in seven games ... Ben Hansbrough netted double figures for the fourth time in seven contests ... Jonathan Peoples matched his career-high with six rebounds ... Tim Abromaitis second in double figures for the seventh targible rame. scored in double figures for the seventh straight game.

#### Game 7

Notre Dame 64, Saint Louis 52 November 28, 2009 UIC Pavilion - Chicago, III.

| Notre Dame       | FG-A  | 3-FG-A | FT-A  | REB      | PF | TP | Α  | TO | BK | ST | MIN |
|------------------|-------|--------|-------|----------|----|----|----|----|----|----|-----|
| Tyrone Nash      | 1-2   | 0-0    | 4-8   | 3-7-10   | 4  | 6  | 1  | 2  | 2  | 0  | 26  |
| Luke Harangody   | 8-16  | 1-2    | 1-3   | 4-5-9    | 4  | 18 | 3  | 4  | 0  | 2  | 35  |
| Jonathan Peoples | 2-3   | 1-2    | 0-0   | 0-6-6    | 2  | 5  | 2  | 0  | 0  | 0  | 29  |
| Ben Hansbrough   | 6-9   | 0-0    | 2-2   | 2-1-3    | 1  | 14 | 5  | 4  | 0  | 2  | 36  |
| Tory Jackson     | 1-5   | 0-1    | 5-7   | 0-2-2    | 0  | 7  | 2  | 3  | 1  | 1  | 35  |
| Tim Abromaitis   | 3-6   | 1-3    | 5-5   | 0-4-4    | 0  | 12 | 0  | 0  | 1  | 0  | 25  |
| Carleton Scott   | 1-3   | 0-1    | 0-0   | 0-2-2    | 1  | 2  | 1  | 2  | 2  | 0  | 14  |
| Team             |       |        |       | 1-0-1    |    |    |    |    |    |    |     |
| TOTALS           | 22-44 | 3-9    | 17-25 | 10-27-37 | 12 | 64 | 14 | 15 | 6  | 5  | 200 |

FG%: 1st Half 10-23, .435; 2nd Half 12-21, .571; Game .500; 3-PT%: 1st Half 1-4, .250; 2nd Half 2-5, .400; Game .333; FT%: 1st Half 6-8, .750; 2nd Half 11-17, .647; Game .680; Deadball: 2.

| l | Saint Louis        | FG-A  | 3-FG-A | FT-A | REB      | PF | TP | Α | TO | BK | ST | MIN |
|---|--------------------|-------|--------|------|----------|----|----|---|----|----|----|-----|
| l | Brian Conklin      | 5-11  | 0-0    | 0-0  | 2-3-5    | 2  | 10 | 1 | 1  | 0  | 0  | 32  |
| l | Willie Reed        | 7-19  | 0-0    | 6-8  | 9-6-15   | 2  | 20 | 0 | 1  | 0  | 3  | 32  |
| l | Christian Salecich | 0-6   | 0-4    | 0-0  | 0-0-0    | 3  | 0  | 0 | 0  | 1  | 1  | 28  |
| l | Kyle Cassity       | 0-5   | 0-4    | 0-0  | 0-0-0    | 0  | 0  | 2 | 1  | 0  | 0  | 22  |
| l | Kwamain Mitchell   | 6-14  | 1-6    | 1-1  | 0-1-1    | 3  | 14 | 3 | 4  | 0  | 1  | 33  |
| l | Justin Jordan      | 1-2   | 1-2    | 0-0  | 0-1-1    | 1  | 3  | 1 | 1  | 0  | 2  | 13  |
| l | Femi John          | 1-2   | 1-1    | 0-0  | 0-1-1    | 5  | 3  | 0 | 1  | 0  | 1  | 19  |
| l | Jon Smith          | 1-1   | 0-0    | 0-0  | 1-1-2    | 0  | 2  | 1 | 0  | 0  | 0  | 5   |
| l | Jeff Reid          | 0-0   | 0-0    | 0-0  | 0-0-0    | 1  | 0  | 0 | 0  | 0  | 0  | 4   |
|   | Cory Remekun       | 0-2   | 0-0    | 0-0  | 0-1-1    | 1  | 0  | 0 | 1  | 0  | 0  | 12  |
|   | Team               |       |        |      | 3-4-7    |    |    |   |    |    |    |     |
| П | TOTALS             | 21 (2 | 2 17   | 7.0  | 15 10 22 | 10 | 25 | 0 | 10 | 1  | 0  | 200 |

**TOTALS**21-62
3-17
7-9
15-18-33
18
25
8
10
1
8
200
FG%: 1st Half 10-33, .303; 2nd Half 11-29, .379; Game .339; 3-PT%: 1st Half 1-8, .125; 2nd Half 2-9, .222; Game .176; FT%: 1st Half 3-3, 1.000; 2nd Half 4-6, .667; Game .778; Deadball: 1.

SCORE BY PERIODS

Saint Louis 24 28

OFFICIALS: Bernard Clinton, Tony Dawkins, Freddie Williams
TECHNICALS: Notre Dame - None. Saint Louis - Kwamain Mitchell
ATTENDANCE: 3,308

ATTENDANCE: 3,308
Notes: Notre Dame won its fifth straight over the Billikins in the first meeting between the two schools since 2004 ... Tyrone Nash grabbed a season-high 10 rebounds (second time in his career with 10-plus boards) ... Notre Dame had more turnovers than assists for the first time his season ... The Irish outrebounded an opponent for the sixth time in seven games ... Ben Hansbrough netted double figures for the fourth time in seven contests ... Jonathan Peoples matched his career-high with six rebounds ... Tim Abromaitis scored in double figures for the seventh straight game.

#### Game 8

Notre Dame 80, Idaho State 70 December 1, 2009 Purcell Pavilion at the Joyce Center - Notre Dame, Ind.

| Idaho State         | FG-A  | 3-FG-A | FT-A   | REB                       | PF    | TP  | Α     | TO  | BK  | ST   | MIN   |     |
|---------------------|-------|--------|--------|---------------------------|-------|-----|-------|-----|-----|------|-------|-----|
| Demetrius Monroe    | 8-9   | 0-0    | 2-2    | 1-3-4                     | 2     | 18  | 1     | 1   | 2   | 1    | 34    |     |
| Deividas Busma      | 0-1   | 0-0    | 0-0    | 0-1-1                     | 0     | 0   | 0     | 2   | 0   | 0    | 12    |     |
| Amorrow Morgan      | 2-9   | 0-2    | 3-4    | 0-3-3                     | 2     | 7   | 2     | 1   | 0   | 0    | 27    |     |
| Broderick Gilchrest | 5-8   | 1-3    | 1-1    | 0-3-3                     | 3     | 12  | 5     | 5   | 0   | 0    | 37    |     |
| Donnie Carson       | 1-6   | 0-1    | 0-0    | 1-4-5                     | 1     | 2   | 2     | 1   | 0   | 0    | 21    |     |
| Rolando Little      | 3-6   | 0-0    | 3-4    | 2-1-3                     | 1     | 9   | 1     | 1   | 0   | 0    | 24    |     |
| Mike Lacey          | 0-0   | 0-0    | 2-2    | 0-0-0                     | 0     | 2   | 0     | 0   | 0   | 0    | 4     |     |
| Todd Stark's        | 1-1   | 1-1    | 0-0    | 0-1-1                     | 0     | 3   | 1     | 0   | 0   | 0    | 1     |     |
| Sherrod Baldwin     | 0-1   | 0-0    | 1-2    | 0-0-0                     | 0     | 1   | 1     | 0   | 0   | 1    | 7     |     |
| Austin Kilpatrick   | 4-7   | 4-6    | 0-0    | 0-2-2                     | 2     | 12  | 3     | 0   | 0   | 0    | 24    |     |
| Chron Tatum         | 2-3   | 0-0    | 0-0    | 0-0-0                     | 2     | 4   | 0     | 0   | 0   | 1    | 9     |     |
| Team                |       |        |        | 0-1-1                     |       |     |       |     |     |      |       |     |
| TOTALS              | 26-51 | 6-13   | 12-15  | 4-19-23                   | 13    | 70  | 16    | 11  | 2   | 3    | 200   |     |
| FG%: 1st Half 16-2  |       |        |        |                           |       |     |       |     |     |      |       | 3,  |
| 275, 2nd Half 2 5   | 600.  | Came   | 462. E | $\Gamma 0/$ , $1 c + 1 L$ | olf o | 2 1 | വവ്വം | 200 | LLa | f 10 | 112 ' | 760 |

.375; 2nd Half 3-5, .600; Game .462; FT%: 1st Half 2-2, 1.000; 2nd Half 10-13, .769; Game .800; Deadball: 1.

| Notre Dame       | FG-A  | 3-FG-A | FT-A  | REB     | PF | TP | Α  | TO | BK | ST | MIN |
|------------------|-------|--------|-------|---------|----|----|----|----|----|----|-----|
| Tyrone Nash      | 3-5   | 0-0    | 1-2   | 2-2-4   | 2  | 7  | 1  | 1  | 0  | 0  | 21  |
| Luke Harangody   | 12-17 | 2-2    | 1-2   | 1-11-12 | 1  | 27 | 1  | 2  | 1  | 2  | 31  |
| lory Jackson     | 3-7   | 1-3    | 1-1   | 0-1-1   | 1  | 8  | 3  | 0  | 0  | 2  | 30  |
| Jonathan Peoples | 0-2   | 0-0    | 0-0   | 0-0-0   | 3  | 0  | 4  | 1  | 0  | 0  | 25  |
| Ben Hansbrough   | 4-10  | 1-4    | 5-7   | 1-2-3   | 1  | 14 | 3  | 0  | 0  | 0  | 30  |
| Tom Kopko        | 0-0   | 0-0    | 0-0   | 0-0-0   | 0  | 0  | 0  | 0  | 0  | 0  | 2   |
| Tim Abromaitis   | 4-8   | 1-3    | 0-0   | 0-4-4   | 0  | 9  | 0  | 1  | 0  | 0  | 23  |
| Joey Brooks      | 1-2   | 1-1    | 1-2   | 0-0-0   | 1  | 4  | 0  | 1  | 0  | 0  | 4   |
| Mike Broghammer  | 1-2   | 0-1    | 1-2   | 2-1-3   | 3  | 3  | 1  | 0  | 0  | 1  | 9   |
| Carleton Scott   | 4-4   | 0-0    | 0-0   | 1-1-2   | 2  | 8  | 1  | 1  | 0  | 0  | 21  |
| Tim Andree       | 0-0   | 0-0    | 0-0   | 0-0-0   | 0  | 0  | 0  | 0  | 0  | 0  | 1   |
| Jack Cooley      | 0-1   | 0-0    | 0-0   | 0-0-0   | 0  | 0  | 0  | 0  | 0  | 0  | 3   |
| Team             |       |        |       | 1-1-2   |    |    |    |    |    |    |     |
| TOTALS           | 32-58 | 6-14   | 10-16 | 8-23-31 | 14 | 80 | 14 | 7  | 1  | 5  | 200 |

52-30 0-14 10-16 0-23-31 14 00 14 / 1 5 200 FG%: 1st Half 16-30, 533; 2nd Half 16-28, 571; Game .552; 3-PT%: 1st Half 3-6, .500; 2nd Half 3-8, .375; Game .429; FT%: 1st Half 5-9, .556; 2nd Half 5-7, .714; Game .625; Deadball: 5.

SCORE BY PERIODS

SCORE BY PERIODS

1 2 F

Idaho State
37 33 70

Notre Dame
40 40 80

OFFICIALS: John Cahill, Jamie Luckie, Gene Steratore
TECHNICALS: Idaho State - None. Notre Dame - None
ATTENDANCE: 8,300

Notes: Luke Harangody scored the first basket of the game to become the seventh player in Notre Dame history to score 2,000 points and the first player in school history to record 2,000 points and 1,000 rebounds ... Carleton Scott's eight points on 4-4 shooting marked personal bests in both categories ... Harangody moved into sixth and past Troy Murphy on the all-time career scoring list with 2,025 points ... Harangody's 27 points and 12 rebounds marked his 53rd career double-double and the 52nd time in his career with 20-plus points ... Notre Dame surpassed the 80-point mark for the sixth time in eight games.

Notre Dame 90, UCF 72 December 6, 2009

Purcell Pavilion at the Joyce Center - Notre Dame, Ind.

| UCF                | FG-A    | 3-FG-A   | FT-A    | REB        | PF  | TP    | Α     | TO  | BK   | ST   | MIN      |
|--------------------|---------|----------|---------|------------|-----|-------|-------|-----|------|------|----------|
| Dave Diakite       | 2-3     | 0-0      | 0-0     | 2-1-3      | 4   | 4     | 1     | 0   | 0    | 0    | 17       |
| P.J. Gaynor        | 0-2     | 0-0      | 0-0     | 0-1-1      | 5   | 0     | 1     | 1   | 0    | 0    | 14       |
| A.J. Tyler         | 6-12    | 0-0      | 1-2     | 2-3-5      | 2   | 13    | 0     | 1   | 0    | 1    | 31       |
| A.J. Kompza        | 5-9     | 2-3      | 1-2     | 0-1-1      | 4   | 13    | 2     | 1   | 0    | 5    | 27       |
| Isáac Sosa         | 3-9     | 1-4      | 1-2     | 0-2-2      | 2   | 8     | 2     | 1   | 0    | 1    | 26       |
| R.J. Scott         | 1-2     | 1-2      | 0-0     | 0-0-0      | 0   | 3     | 0     | 0   | 0    | 0    | 2        |
| Bén O'Donnell      | 0-0     | 0-0      | 0-0     | 0-1-1      | 0   | 0     | 0     | 0   | 0    | 0    | 1        |
| Marcus Jordan      | 4-4     | 1-1      | 0-0     | 2-4-6      | 1   | 9     | 2     | 2   | 0    | 0    | 20       |
| Drew Speraw        | 0-0     | 0-0      | 0-0     | 0-0-0      | 0   | 0     | 1     | 0   | 0    | 0    | 3        |
| Taylor Young       | 2-7     | 0-3      | 2-3     | 0-1-1      | 1   | 6     | 4     | 1   | 0    | 0    | 25       |
| lakub Kusmieruk    | 1-1     | 0-0      | 0-0     | 0-0-0      | 1   | 2     | 0     | 2   | 0    | 0    | 6        |
| Keith Clanton      | 5-8     | 0-0      | 4-5     | 2-5-7      | 2   | 14    | 0     | 4   | 1    | 0    | 28       |
| Team               |         |          |         | 0-1-1      |     |       |       |     |      |      |          |
| TOTALS             | 29-57   | 5-13     | 9-14    | 8-20-28    | 22  | 72    | 13    | 13  | 1    | 7    | 200      |
| FG%: 1st Half 16-2 | 26, .61 | 5; 2nd F | Half 13 | -31, .419; | Gan | ne .5 | 09; 3 | -PT | %: 1 | st F | lalf 1-4 |
| 250. 2-111-164.0   |         |          |         |            |     |       |       |     |      |      |          |

.250; 2nd Half 4-9, .444; Game .385; FT%: 1st Half 8-12, .667; 2nd Half 1-2, .500; Game .643; Deadball: 2.

| Notre Dame       | FG-A  | 3-FG-A | FT-A  | REB     | PF | TP | Α  | TO | BK | ST | MIN |
|------------------|-------|--------|-------|---------|----|----|----|----|----|----|-----|
| Tyrone Nash      | 3-6   | 0-0    | 1-2   | 3-2-5   | 3  | 7  | 1  | 1  | 1  | 0  | 23  |
| Tim Abromaitis   | 10-17 | 3-7    | 8-9   | 0-4-4   | 2  | 31 | 2  | 2  | 0  | 2  | 35  |
| Luke Harangody   | 11-16 | 0-2    | 7-7   | 1-6-7   | 3  | 29 | 1  | 1  | 0  | 1  | 29  |
| lory Jackson     | 2-4   | 0-1    | 0-0   | 1-1-2   | 1  | 4  | 9  | 0  | 0  | 0  | 27  |
| Ben Hansbrough   | 2-6   | 2-6    | 5-7   | 0-1-1   | 1  | 11 | 4  | 3  | 1  | 3  | 35  |
| Tom Kopko        | 0-0   | 0-0    | 0-0   | 0-0-0   | 0  | 0  | 0  | 0  | 0  | 0  | 1   |
| Jonathan Peoples | 0-2   | 0-1    | 0-0   | 1-0-1   | 0  | 0  | 1  | 1  | 0  | 1  | 20  |
| Joey Brooks      | 0-1   | 0-0    | 0-0   | 0-0-0   | 1  | 0  | 0  | 0  | 0  | 0  | 2   |
| Mike Broghammer  | 1-1   | 0-0    | 0-0   | 0-1-1   | 0  | 2  | 0  | 1  | 0  | 0  | 4   |
| Carleton Scott   | 3-5   | 0-0    | 0-0   | 3-4-7   | 3  | 6  | 1  | 0  | 1  | 0  | 21  |
| Tim Andree       | 0-0   | 0-0    | 0-0   | 0-0-0   | 0  | 0  | 0  | 0  | 0  | 0  | 1   |
| Jack Cooley      | 0-0   | 0-0    | 0-0   | 0-0-0   | 0  | 0  | 0  | 0  | 0  | 0  | 2   |
| Team '           |       |        |       | 0-4-4   |    |    |    |    |    |    |     |
| TOTALS           | 32-58 | 5-17   | 21-25 | 9-23-32 | 14 | 90 | 19 | 9  | 3  | 7  | 200 |

52.50 51.7 21-23 3-25 14 90 19 3 7 200 FG%: 1st Half 15-25, 600; 2nd Half 17-33, 515; Game .552; 3-PT%: 1st Half 3-9, .333; 2nd Half 2-8, .250; Game .294; FT%: 1st Half 8-10, .800; 2nd Half 13-15, .867; Game .840; Deadball: 1.

SCORE BY PERIODS UCF 41 41 Notre Dame 49

OFFICIALS: J.D. Collins, Todd Williams, Brent Hampton TECHNICALS: UCF - None. Notre Dame - None ATTENDANCE: 8,004

**ATIENDANCE:** 8,004 **Notes:** Tim Abromaitis scored a career-high 31 points in his first career start as he connected on 10 of his 17 field goal attempts (both field goals made and attempts were a career-high)... Abromaitis missed the first free throw of his career as he went 8-9 in the game from the charity stripe ... He made the first 21 free throws of his career ... The contest marked the first-ever meeting between the Irish and UCF ... Notre Dame surpassed the 80-point mark for the seventh time this season ... Notre Dame has shot better than 50.0 percent in six games ... Luke Harangody recorded scored 20-plus points for the 53rd time in his career.

#### Game 10

Notre Dame 93, IUPUI 70 December 9, 2009 Purcell Pavilion at the Joyce Center - Notre Dame, Ind.

| IUPUI            | FG-A  | 3-FG-A | FT-A  | REB      | PF | TP | Α  | TO | BK | ST | MIN |
|------------------|-------|--------|-------|----------|----|----|----|----|----|----|-----|
| Alex Young       | 6-17  | 3-7    | 3-4   | 1-1-2    | 2  | 18 | 2  | 1  | 0  | 2  | 34  |
| Robert Glenn     | 8-18  | 0-0    | 3-3   | 5-3-8    | 4  | 19 | 1  | 2  | 0  | 1  | 27  |
| Billy Pettiford  | 3-5   | 0-0    | 7-7   | 2-5-7    | 5  | 13 | 2  | 3  | 0  | 2  | 34  |
| Leróv Nobles     | 6-12  | 3-6    | 1-1   | 0-4-4    | 2  | 16 | 2  | 3  | 0  | 0  | 36  |
| John'Ashworth    | 1-6   | 1-4    | 0-0   | 0-2-2    | 1  | 3  | 2  | 2  | 0  | 1  | 30  |
| Sean Esposito    | 0-1   | 0-1    | 0-0   | 1-1-2    | 1  | 0  | 0  | 0  | 0  | 1  | 10  |
| Jon Avery        | 0-2   | 0-0    | 1-2   | 2-2-4    | 2  | 1  | 1  | 1  | 1  | 0  | 25  |
| Christian Siakam | 0-0   | 0-0    | 0-0   | 0-0-0    | 3  | 0  | 0  | 0  | 0  | 0  | 4   |
| Team             |       |        |       | 2-1-3    |    |    |    |    |    |    |     |
| TOTALS           | 24-61 | 7-18   | 15-17 | 13-19-32 | 20 | 70 | 10 | 12 | 1  | 7  | 200 |

FG%: 1st Half 7-27, .259; 2nd Half 17-34, .500; Game .393; 3-PT%: 1st Half 3-9, .333; 2nd Half 4-9, .444; Game .389; FT%: 1st Half 5-6, .833; 2nd Half 10-11, .909; Game .882; Deadball: 1.

| Notre Dame       | FG-A  | 3-FG-A | FT-A  | REB      | PF  | TP  | Α  | TO | BK | ST | MIN |
|------------------|-------|--------|-------|----------|-----|-----|----|----|----|----|-----|
| Tyrone Nash      | 4-6   | 0-0    | 0-0   | 1-4-5    | 1   | 8   | 1  | 1  | 0  | 0  | 26  |
| Tím Abromaitis   | 6-11  | 4-8    | 2-2   | 0-2-2    | 3   | 18  | 3  | 2  | 1  | 1  | 22  |
| Luke Harangody   | 7-12  | 1-1    | 1-2   | 3-8-11   | 2   | 16  | 4  | 1  | 5  | 0  | 32  |
| Tory Jackson '   | 1-6   | 0-2    | 3-6   | 0-2-2    | 1   | 5   | 4  | 1  | 0  | 1  | 30  |
| Beń Hansbrough   | 6-8   | 3-5    | 7-9   | 1-2-3    | 2   | 22  | 5  | 1  | 0  | 0  | 32  |
| Tom Kopko        | 1-2   | 1-2    | 0-0   | 0-0-0    | 2   | 3   | 0  | 0  | 0  | 0  | 2   |
| Jonathan Peoples | 3-6   | 0-3    | 0-0   | 2-4-6    | 1   | 6   | 3  | 1  | 1  | 2  | 21  |
| Joev Brooks      | 2-5   | 1-1    | 0-0   | 1-0-1    | 0   | 5   | 0  | 1  | 0  | 1  | 6   |
| Mike Broghammer  | 2-3   | 0-0    | 0-0   | 0-0-0    | 1   | 4   | 1  | 0  | 0  | 0  | 7   |
| Carleton Scott   | 2-3   | 0-1    | 0-0   | 2-2-4    | 1   | 4   | 1  | 0  | 3  | 0  | 15  |
| Tim Andree       | 0-1   | 0-0    | 0-0   | 1-0-1    | 0   | 0   | 0  | 1  | 0  | 1  | 3   |
| Jack Cooley      | 0-0   | 0-0    | 2-4   | 2-0-2    | 0   | 2   | 0  | 1  | 0  | 0  | 4   |
| Team '           |       |        |       | 3-1-4    |     |     |    |    |    |    |     |
| TOTALS           | 24 62 | 10 22  | 15 22 | 16 25 41 | 1.4 | 0.2 | 22 | 10 | 10 | c  | 200 |

**TOTALS**34-63 10-23 15-23 16-25-41 14 93 22 10 10 6 200 FG%: 1st Half 17-32, .531; 2nd Half 17-31, .548; Game .540; 3-PT%: 1st Half 6-15, 400; 2nd Half 4-8, .500; Game .435; FT%: 1st Half 5-7, .714; 2nd Half 10-16, .625; Game .652; Deadball: 2.

48

Notre Dame 45 48
OFFICIALS: Ed Hightower, Chris Beaver, Doug Shows
TECHNICALS: IUPUI - None. Notre Dame - None
ATTENDANCE: 7,605

ATTENDANCE: 7,605
Notes: Notre Dame's 10 blocks were the most since Nov. 23, 2003 when that Irish team had 10 blocks versus Mt. St. Mary's ... Notre Dame improved to 12-0 all-time versus teams from the Summit League ... The Irish scored 90-plus points for the fourth time this eason and hit the 80-point mark for the eighth time ... The 22 assists marked a season-high ... Luke Harangody moved into fifth place on the all-time career scoring list and stands fourtht in career rebounds ... Jonathan Peoples tied a career-high with six rebounds ... Harangody recorded his 54th career double-double.

70 93

#### Game 11

Loyola Marymount 87, Notre Dame 85 December 12, 2009

Purcell Pavilion at the Joyce Center - Notre Dame, Ind.

| Loyola Marymount  | FG-A   | 3-FG-A   | FT-A    | REB      | PF  | TP   | Α     | то  | BK   | ST   | MIN      |
|-------------------|--------|----------|---------|----------|-----|------|-------|-----|------|------|----------|
| Tim Diederichs    | 0-0    | 0-0      | 0-0     | 0-0-0    | 1   | 0    | 0     | 0   | 0    | 0    | 2        |
| Drew Viney        | 5-15   | 1-5      | 7-8     | 3-6-9    | 0   | 18   | 4     | 2   | 2    | 0    | 35       |
| Kevin Young       | 6-8    | 0-1      | 0-0     | 1-4-5    | 3   | 12   | 0     | 0   | 3    | 0    | 34       |
| Jarred DuBois     | 4-10   | 4-7      | 0-0     | 0-3-3    | 0   | 12   | 4     | 2   | 0    | 0    | 40-      |
| Vernon Teel       | 10-17  | 0-1      | 4-8     | 3-8-11   | 3   | 24   | 6     | 2   | 0    | 1    | 39       |
| Ashley Hamilton   | 3-5    | 0-0      | 4-4     | 2-2-4    | 4   | 10   | 0     | 0   | 0    | 0    | 16       |
| Brad Śweezy       | 0-0    | 0-0      | 0-0     | 1-0-1    | 1   | 0    | 0     | 0   | 0    | 0    | 1        |
| Alex Osborne      | 1-2    | 0-0      | 0-0     | 0-2-2    | 5   | 2    | 1     | 1   | 0    | 0    | 14       |
| Larry Davis       | 4-7    | 1-2      | 0-0     | 1-2-3    | 2   | 9    | 2     | 0   | 0    | 0    | 19       |
| Team              |        |          |         | 1-1-2    |     |      |       | 1   |      |      |          |
| TOTALS            | 33-64  | 6-16     | 15-20   | 12-28-40 | 19  | 87   | 17    | 8   | 5    | 1    | 200      |
| FG%: 1st Half 16- | 31 516 | 5: 2nd F | lalf 17 | -33 515: | Gan | ne 5 | 16: 3 | -PT | %· 1 | st L | lalf 4-8 |

. 578. 136 Hali 10-51, 1516, 2110 Hali 17-33, 1515; Game .516; 3-PT%: 1st Half 4-8, 1500; 2nd Half 2-8, 1250; Game .375; FT%: 1st Half 8-12, 1667; 2nd Half 7-8, 1875; Game .750; Deadball: 2.

| Notre Dame       | FG-A  | 3-FG-A | FT-A  | REB      | PF  | TP  | Α  | TO | BK | ST | MIN |
|------------------|-------|--------|-------|----------|-----|-----|----|----|----|----|-----|
| Tyrone Nash      | 6-10  | 0-0    | 1-1   | 5-4-9    | 4   | 13  | 3  | 0  | 0  | 0  | 32  |
| Tim Abromaitis   | 7-13  | 4-8    | 5-6   | 0-5-5    | 3   | 23  | 1  | 1  | 0  | 1  | 36  |
| Luke Harangody   | 8-20  | 1-4    | 7-10  | 3-8-11   | 1   | 24  | 2  | 1  | 0  | 0  | 40  |
| Tory Jackson '   | 2-9   | 1-4    | 2-4   | 0-1-1    | 3   | 7   | 5  | 1  | 0  | 0  | 38  |
| Ben Hansbrough   | 5-8   | 4-6    | 0-1   | 1-2-3    | 1   | 14  | 9  | 1  | 0  | 1  | 37  |
| Jonathan Peoples | 0-2   | 0-0    | 0-0   | 0-0-0    | 0   | 0   | 0  | 1  | 0  | 1  | 10  |
| Carleton Scott   | 1-2   | 0-0    | 2-2   | 0-1-1    | 2   | 4   | 0  | 0  | 1  | 0  | 7   |
| Team             |       |        |       | 2-1-3    |     |     |    | 1  |    |    |     |
| TOTALC           | 20.64 | 10.22  | 17 24 | 11 22 22 | 1.4 | 0.5 | 20 | •  | 4  | 3  | 200 |

**TOTALS** 29-64 10-22 17-24 11-22-33 14 85 20 6 1 3 200 FG%: 1st Half 16-32, .500; 2nd Half 13-32, .406; Game .453; 3-PT%: 1st Half 3-6, .500; 2nd Half 7-16, .438; Game .455; FT%: 1st Half 10-12, .833; 2nd Half 7-12, .583; Game .708; Deadball: 3.

| SCORE BY PERIODS | 1  | 2  | F  |
|------------------|----|----|----|
| Loyola Marymount | 44 | 43 | 87 |
| Notre Dame       | 45 | 40 | 85 |

OFFICIALS: Tom Wood, Mike Greenstein, Tony Padilla

**TECHNICALS:** Loyola Marymount - None. Notre Dame - None **ATTENDANCE:** 8,574

Notes: Notre Dame had its 41-game non-conference home win streak snapped ... Prior to the loss, the Irish had not been beaten by a non-conference team at home since a 71-67 setback to Michigan on Dec. 3, 2005 ... Notre Dame topped the 80-point mark for the ninth time in 11 games ... Tyrone Nash set a career-high with his 13-point performance ... Notre Dame's six turnovers were the fewest in a game this season ... Luke Harangody moved into fourth on the all-time career scoring list ... Ben Hansbrough's nine assists were a career best.

#### Game 12

Notre Dame 84, UCLA 73 December 19, 2009

Purcell Pavilion at the Joyce Center - Notre Dame, Ind.

| UCLA              | FG-A   | 3-FG-A   | FT-A    | REB     | PF  | TP    | Α    | TO  | BK   | ST   | MIN      |
|-------------------|--------|----------|---------|---------|-----|-------|------|-----|------|------|----------|
| Reeves Nelson     | 5-8    | 0-0      | 1-2     | 2-6-8   | 4   | 11    | 0    | 2   | 0    | 2    | 30       |
| Nikola Dragovic   | 4-12   | 0-2      | 1-1     | 1-7-8   | 2   | 9     | 1    | 2   | 0    | 1    | 35       |
| Malcolm Lee       | 11-17  | 4-6      | 3-4     | 0-1-1   | 0   | 29    | 4    | 1   | 1    | 2    | 37       |
| Jerime Anderson   | 0-2    | 0-0      | 1-2     | 1-0-1   | 4   | 1     | 5    | 2   | 0    | 2    | 28       |
| Michael Roll      | 7-10   | 5-8      | 0-0     | 0-1-1   | 2   | 19    | 5    | 3   | 0    | 3    | 37       |
| Brendan Lane      | 0-1    | 0-1      | 0-0     | 0-1-1   | 1   | 0     | 0    | 0   | 0    | 0    | 5        |
| J'mison Morgan    | 1-4    | 0-0      | 0-0     | 0-0-0   | 3   | 2     | 0    | 0   | 1    | 0    | 10       |
| Tyler Honeycutt   | 0-3    | 0-1      | 2-3     | 3-1-4   | 1   | 2     | 1    | 0   | 1    | 1    | 18       |
| Team              |        |          |         | 2-1-3   |     |       |      | 1   |      |      |          |
| TOTALS            | 28-57  | 9-18     | 8-12    | 9-18-27 | 17  | 73    | 16   | 11  | 3    | 11   | 200      |
| FG%: 1st Half 15- | 26 577 | 7: 2nd F | falf 13 | -31 419 | Gan | ne 49 | 91:3 | -PT | %· 1 | st I | lalf 4-9 |

13/6. 1st Edui 15-26, .57/; 2nd Half 13-31, .419; Game .491; 3-PT%: 1st Half 4-9 .444; 2nd Half 5-9, .556; Game .500; FT%: 1st Half 2-4, .500; 2nd Half 6-8, .750; Game .667; Deadball: 1.

| Notre Dame       | FG-A  | 3-FG-A | FT-A  | REB      | PF | TP | Α  | TO | BK | ST | MIN |  |
|------------------|-------|--------|-------|----------|----|----|----|----|----|----|-----|--|
| Tyrone Nash      | 4-8   | 0-0    | 3-5   | 5-3-8    | 2  | 11 | 2  | 1  | 0  | 2  | 33  |  |
| Tim Abromaitis   | 5-8   | 3-4    | 4-4   | 1-4-5    | 3  | 17 | 2  | 1  | 0  | 1  | 26  |  |
| Luke Harangody   | 9-19  | 0-3    | 5-7   | 1-6-7    | 3  | 23 | 1  | 3  | 0  | 0  | 39  |  |
| Tory Jackson     | 4-12  | 2-5    | 0-0   | 2-4-6    | 0  | 10 | 7  | 5  | 0  | 1  | 39  |  |
| Ben Hansbrough   | 5-7   | 3-4    | 1-1   | 0-3-3    | 2  | 14 | 4  | 0  | 0  | 3  | 39  |  |
| Jonathan Peoples | 3-5   | 1-1    | 2-2   | 3-0-3    | 1  | 9  | 1  | 2  | 0  | 0  | 16  |  |
| Carleton Scott   | 0-0   | 0-0    | 0-0   | 0-3-3    | 0  | 0  | 1  | 0  | 0  | 0  | 8   |  |
| Team             |       |        |       | 1-0-1    |    |    |    |    |    |    |     |  |
| TOTALS           | 30-59 | 9-17   | 15-19 | 13-23-36 | 11 | 84 | 18 | 12 | 0  | 7  | 200 |  |

50-57 5-17 15-19 15-25-36 11 84 18 12 0 7 200 FG%: 1st Half 15-34, .441; 2nd Half 15-25, .600; Game .508; 3-PT%: 1st Half 5-11, .455; 2nd Half 4-6, .667; Game .529; FT%: 1st Half 5-8, .625; 2nd Half 10-11, .909; Game .789; Deadball: 2.

SCORE BY PERIODS 36 40 37 44 73 84 Notre Dame

OFFICIALS: Jim Burr, John Cahill, Michael Stephens TECHNICALS: UCLA - None. Notre Dame - None

ATTENDANCE: 9.149

**ATTENDANCE:** 9,149 **Notes:** Luke Harangody topped the 20-plus point mark for the 55th time in his career ... Notre Dame improved to 20-28 all-time against UCLA and 12-11 against the Bruins at Purcell Pavilion ... The victory marked Notre Dame's first over UCLA at home since a 79-63 victory on Feb . 5, 1994 ... The Irish shot 50.0 percent or better for the eighth time in 12 games ... Five players scored in double figures for the second time this season ... Ben Hansbrough scored Notre Dame's first nine points of the game ... Tim Abromaitis notched his 11th double-figure scoring effort of the season ... Tyrone Nash scored in double figures for the fourth time this season ... Notre Dame scored 80-plus points for the 10th time ... Abromaitis tied a career-high with five rebounds.

Notre Dame 101, Bucknell 69 December 22, 2009

Purcell Pavilion at the Joyce Center - Notre Dame, Ind.

| Bucknell       | FG-A | 3-FG-A | FT-A | REB   | PF | TP | Α | TO | BK | ST | MIN |
|----------------|------|--------|------|-------|----|----|---|----|----|----|-----|
| Joe Willman    | 3-4  | 0-0    | 0-0  | 1-0-1 | 5  | 6  | 0 | 0  | 0  | 2  | 17  |
| Patrick Behan  | 2-10 | 0-0    | 0-0  | 1-1-2 | 2  | 4  | 1 | 2  | 0  | 0  | 20  |
| Darryl Shazier | 3-11 | 1-5    | 1-2  | 0-3-3 | 1  | 8  | 3 | 1  | 0  | 1  | 29  |
| Stephen Tyree  | 6-9  | 2-3    | 1-1  | 4-2-6 | 2  | 15 | 1 | 3  | 0  | 1  | 24  |
| Bryan Cohen    | 3-8  | 1-5    | 0-2  | 0-1-1 | 3  | 7  | 3 | 2  | 0  | 1  | 27  |
| Probese Leo    | 0-1  | 0-0    | 0-0  | 0-0-0 | 0  | 0  | 0 | 0  | 0  | 0  | 1   |
| Colin Klebon   | 0-9  | 0-0    | 1-2  | 3-1-4 | 1  | 1  | 1 | 0  | 1  | 1  | 13  |
| Matt Fiery     | 1-1  | 1-1    | 0-0  | 0-0-0 | 0  | 3  | 0 | 0  | 0  | 0  | 1   |
| D.J. Rowe      | 0-0  | 0-0    | 0-0  | 0-0-0 | 0  | 0  | 0 | 0  | 0  | 0  | 3   |
| Bryson Johnson | 4-9  | 3-8    | 6-6  | 0-5-5 | 1  | 17 | 1 | 0  | 0  | 2  | 22  |
| G.W. Boon      | 1-4  | 1-4    | 1-3  | 2-1-3 | 1  | 4  | 0 | 1  | 0  | 1  | 16  |
| Mike Muscala   | 2-6  | 0-0    | 0-0  | 2-0-2 | 0  | 4  | 1 | 0  | 1  | 0  | 21  |
| Enoch Andoh    | 0-0  | 0-0    | 0-0  | 0-1-1 | 0  | 0  | 0 | 0  | 0  | 1  | 3   |
| Zach Evans     | 0-1  | 0-0    | 0-0  | 0-0-0 | 0  | 0  | 1 | 0  | 0  | 0  | 3   |
| Team           |      |        |      | 1-1-2 |    |    |   |    |    |    |     |
| TOTAL          | ~    |        |      |       |    |    |   | _  | -  |    |     |

**TOTALS** 25-73 9-26 10-16 14-16-30 16 69 12 9 2 10 200 FG%: 1st Half 8-33, .242; 2nd Half 17-40, .425; Game .342; 3-PT%: 1st Half 3-12, .250; 2nd Half 6-14, .429; Game .346; FT%: 1st Half 3-4, .750; 2nd Half 7-12, .583; Game .625; Deadball: 3.

| Notre Dame       | FG-A | 3-FG-A | FT-A | REB     | PF | TP | Α | TO | BK | ST | MIN |
|------------------|------|--------|------|---------|----|----|---|----|----|----|-----|
| Tyrone Nash      | 2-3  | 0-0    | 1-1  | 3-4-7   | 1  | 5  | 2 | 4  | 0  | 0  | 24  |
| Tim Abromaitis   | 6-11 | 3-6    | 0-0  | 0-4-4   | 3  | 15 | 2 | 2  | 1  | 0  | 27  |
| Luke Harangody   | 8-12 | 0-2    | 4-4  | 0-11-11 | 2  | 20 | 5 | 3  | 1  | 0  | 25  |
| Tory Jackson '   | 2-3  | 2-3    | 0-0  | 0-2-2   | 2  | 6  | 2 | 1  | 0  | 0  | 26  |
| Ben Hansbrough   | 5-8  | 2-3    | 4-4  | 2-0-2   | 2  | 16 | 5 | 2  | 0  | 1  | 17  |
| Tom Kopko        | 1-2  | 1-1    | 0-0  | 0-0-0   | 0  | 3  | 0 | 0  | 0  | 0  | 3   |
| Jonathan Peoples | 3-3  | 1-1    | 0-0  | 0-3-3   | 0  | 7  | 6 | 0  | 0  | 1  | 22  |
| Joey Brooks      | 3-5  | 0-1    | 6-6  | 0-0-0   | 3  | 12 | 2 | 0  | 0  | 1  | 12  |
| Mike Broghammer  | 2-3  | 1-2    | 0-1  | 0-3-3   | 1  | 5  | 0 | 1  | 1  | 0  | 9   |
| Carleton Scott   | 2-5  | 1-2    | 0-0  | 0-5-5   | 0  | 5  | 3 | 2  | 4  | 0  | 21  |
| Tim Andree       | 1-2  | 0-0    | 0-0  | 0-0-0   | 0  | 2  | 1 | 1  | 0  | 0  | 3   |
| Jack Cooley      | 2-4  | 0-0    | 1-2  | 4-4-8   | 2  | 5  | 0 | 1  | 2  | 0  | 11  |
| Team             |      |        |      | 0-1-1   |    |    |   |    |    |    |     |

O-1-1
TOTALS 37-61 11-21 16-18 9-37-46 16 101 28 17 9 3 200
FG%: 1st Half 17-27, .630; 2nd Half 20-34, .588; Game .607; 3-PT%: 1st Half 9-15, .600; 2nd Half 2-6, .333; Game .524; FT%: 1st Half 6-6, 1.000; 2nd Half 10-12, .833; Game .889; Deadball: 1.

SCORE BY PERIODS Bucknell 49 101 Notre Dame

OFFICIALS: Bob Donato, James Breeding, Earl Walton TECHNICALS: Bucknell - None. Notre Dame - None ATTENDANCE: 8,612

**ATTENDANCE:** 8,612 **Notes:** Tory Jackson became the 50th player in Notre Dame history to score 1,000 career points ... Jackson also made the 100th start of his career ... Harangody moved into third on the Notre Dame career rebounding list with 1,078 rebounds ... Notre Dame topped the 100-point mark for the 12th time during the Mike Brey era ... Harangody has scored 20-plus ponts 56 times during his career ... Notre Dame's 28 assists marked a season-high ... Joey Brooks netted double figures for the first time in his career ... Jack Cooley's five points and eight rebounds were both career bests ... The 46-30 rebounding advantage was the second-largest of the season ... Notre Dame's 60.7 percent field goal shooting was the highest of the season and the ninth time this season that they Irish have shot 50.0 percent or better in a game percent or better in a game.

#### Game 14

Notre Dame 93, Providence 78 December 30, 2009

Purcell Pavilion at the Joyce Center - Notre Dame, Ind.

| Providence            | FG-A   | 3-FG-A   | FT-A    | REB      | PF  | TP        | Α     | то  | BK     | ST   | MIN      |
|-----------------------|--------|----------|---------|----------|-----|-----------|-------|-----|--------|------|----------|
| Marshon Brooks        | 6-16   | 0-5      | 0-1     | 4-2-6    | 4   | 12        | 3     | 0   | 0      | 1    | 26       |
| Jamine Peterson       | 8-17   | 1-4      | 7-10    | 2-7-9    | 1   | 24        | 1     | 1   | 1      | 1    | 30       |
| Bilal Dixon           | 3-6    | 0-0      | 2-2     | 2-6-8    | 3   | 8         | 0     | 2   | 3      | 0    | 25       |
| Sharaud Curry         | 10-21  | 3-7      | 0-0     | 3-4-7    | 4   | 23        | 2     | 2   | 0      | 1    | 34       |
| Brian McKenźie        | 1-4    | 1-3      | 0-0     | 1-2-3    | 3   | 3         | 1     | 2   | 0      | 0    | 23       |
| Duke Mondy            | 2-4    | 1-3      | 0-0     | 1-0-1    | 2   | 5         | 0     | 0   | 0      | 0    | 13       |
| Johnnie Lacý          | 0-0    | 0-0      | 0-0     | 0-0-0    | 1   | 0         | 0     | 0   | 0      | 0    | 3        |
| Kyle Wright           | 1-2    | 1-2      | 0-0     | 0-0-0    | 2   | 3         | 0     | 1   | 0      | 0    | 7        |
| Vincent Čouncil       | 0-5    | 0-2      | 0-0     | 2-0-2    | 2   | 0         | 2     | 1   | 1      | 2    | 24       |
| Russ Permenter        | 0-1    | 0-0      | 0-0     | 1-0-1    | 0   | 0         | 0     | 1   | 1      | 0    | 3        |
| James Still           | 0-0    | 0-0      | 0-0     | 1-1-2    | 0   | 0         | 0     | 1   | 0      | 0    | 3        |
| Ray Hall              | 0-0    | 0-0      | 0-0     | 0-0-0    | 1   | 0         | 0     | 0   | 0      | 0    | 9        |
| Team                  |        |          |         | 2-0-2    |     |           |       |     |        |      |          |
| TOTALS                | 31-76  | 7-26     | 9-13    | 19-22-41 | 23  | <b>78</b> | 9     | 11  | 6      | 5    | 200      |
| EC0/ . 1 at 11 alf 12 | 20 21/ | C. and I | Talf 10 | 20 500.  | Can | 00 11     | no. 1 | DTO | )/ . 1 | ct I | Lalf E 1 |

FG%: 1st Half 12-38, .316; 2nd Half 13-38, .500; Game .408; 3-PT%: 1st Half 5-17, .294; 2nd Half 2-9, .222; Game .269; FT%: 1st Half 3-4, .750; 2nd Half 6-9, .667; Game .692; Deadball: 2.

| Notre Dame       | FG-A | 3-FG-A | FT-A | REB    | PF | TP | A  | TO | BK | ST | MIN |  |
|------------------|------|--------|------|--------|----|----|----|----|----|----|-----|--|
| Tyrone Nash      | 4-7  | 0-0    | 0-0  | 5-3-8  | 1  | 8  | 0  | 2  | 1  | 1  | 26  |  |
| Tim Abromaitis   | 8-14 | 5-8    | 1-2  | 4-3-7  | 2  | 22 | 1  | 5  | 0  | 0  | 30  |  |
| Luke Harangody   | 6-21 | 0-2    | 7-14 | 5-8-13 | 3  | 19 | 1  | 2  | 1  | 1  | 36  |  |
| Tory Jackson '   | 4-7  | 0-2    | 3-4  | 0-2-2  | 2  | 11 | 7  | 0  | 0  | 1  | 40  |  |
| Ben Hansbrough   | 3-8  | 1-5    | 3-5  | 1-7-8  | 2  | 10 | 10 | 4  | 1  | 0  | 39  |  |
| Jonathan Peoples | 6-7  | 5-5    | 6-8  | 2-4-6  | 1  | 23 | 2  | 0  | 1  | 2  | 26  |  |
| Carleton Scott   | 0-1  | 0-0    | 0-0  | 0-0-0  | 2  | 0  | 0  | 0  | 0  | 0  | 3   |  |
| Team             |      |        |      | 3-1-4  |    |    |    |    |    |    |     |  |
|                  |      |        |      |        |    |    |    |    |    |    |     |  |

TOTALS 31-65 11-22 20-33 20-24-84 13 93 21 13 4 5 200 FG%: 1st Half 20-36, .556; 2nd Half 11-29, .379; Game .477; 3-PT%: 1st Half 9-16, .563; 2nd Half 2-6, .333; Game .500; FT%: 1st Half 4-10, .400; 2nd Half 16-23, .696; Game .606; Deadball: 5.

93

SCORE BY PERIODS Providence 32 78 Notre Dame 53 40

OFFICIALS: Mike Kitts, Chris Beaver, Brian O'Connell TECHNICALS: Providence - None. Notre Dame - None

ATTENDANCE: 9,149

ATTENDANCE: 9,149
Notes: Mike Brey won his 200th game at Notre Dame and became just the third coach in Notre Dame history to win 200 games ... Notre Dame improved to 14-9 against the Friars in winning their seventh straight versus Providence ... Notre Dame's 53 first-half points were the highest point total of any half this season ... The Irish's 15 first-half assists were the most ever by a Notre Dame team in a BIG EAST games ... Jonathan Peoples scored a career-high 23 points on a personal best five three-pointers ... Tim Abromaitis scored 20-plus points for the third time this season while making a personal-best five three-pointers ... Ben Hansbrough recorded his first career double-double in his BIG EAST debut ... He also grabbed a career-high seven rebounds ... Notre Dame had five players in double figures for the third time this season ... The Irish improved to 9-6 all-time in BIG EAST openers ... Notre Dame scored 90-plus points for the sixth time this season.



Connecticut 82, Notre Dame 70 January 2, 2010 XL Center - Hartford, Conn.

| Notre Dame       | FG-A  | 3-FG-A | FT-A | REB      | PF | TP | Α | то | BK | ST | MIN |
|------------------|-------|--------|------|----------|----|----|---|----|----|----|-----|
| Tyrone Nash      | 5-11  | 0-0    | 1-1  | 6-2-8    | 2  | 11 | 2 | 1  | 0  | 2  | 21  |
| Tim Abromaitis   | 3-9   | 2-6    | 0-0  | 1-3-4    | 4  | 8  | 1 | 2  | 0  | 1  | 32  |
| Luke Harangody   | 14-27 | 1-4    | 2-2  | 3-6-9    | 2  | 31 | 0 | 3  | 0  | 1  | 39  |
| Tory Jackson '   | 2-7   | 2-5    | 0-1  | 0-3-3    | 4  | 6  | 8 | 2  | 0  | 1  | 40  |
| Ben Hansbrough   | 4-11  | 3-5    | 3-4  | 1-2-3    | 5  | 14 | 2 | 0  | 0  | 2  | 38  |
| Jonathan Peoples | 0-2   | 0-1    | 0-0  | 0-1-1    | 1  | 0  | 1 | 3  | 0  | 1  | 12  |
| Joev Brooks      | 0-0   | 0-0    | 0-0  | 0-1-1    | 1  | 0  | 1 | 0  | 0  | 0  | 1   |
| Mike Broghammer  | 0-0   | 0-0    | 0-0  | 0-0-0    | 0  | 0  | 0 | 0  | 0  | 0  | 1   |
| Carleton Scott   | 0-3   | 0-1    | 0-0  | 0-1-1    | 1  | 0  | 2 | 0  | 1  | 0  | 15  |
| Jack Cooley      | 0-0   | 0-0    | 0-0  | 0-0-0    | 0  | 0  | 0 | 0  | 0  | 0  | 1   |
| Team             |       |        |      | 3-2-5    |    |    |   | 1  |    |    |     |
| TOTALC           | 20.70 | 0.00   |      | 44.04.05 | 20 | 70 |   | 40 | -  | _  | 000 |

**TOTALS**28-70 8-22 6-8 14-21-35 20 70 17 12 1 8 200 FG%: 1st Half 12-31, .387; 2nd Half 16-39, .410; Game .400; 3-PT%: 1st Half 3-7, .429; 2nd Half 5-15, .333; Game .364; FT%: 1st Half 5-5, 1.000; 2nd Half 1-3, .333; Game .750: Deadball: 0.

| Connecticut       | FG-A   | 3-FG-A | FT-A | REB     | PF | TP | Α  | TO | BK | ST | MIN |
|-------------------|--------|--------|------|---------|----|----|----|----|----|----|-----|
| Ater Majok        | 0-0    | 0-0    | 0-0  | 0-1-1   | 2  | 0  | 0  | 1  | 1  | 0  | 4   |
| Stanley Robinson  | 9-19   | 3-6    | 1-2  | 4-12-16 | 1  | 22 | 1  | 2  | 2  | 2  | 36  |
| Alex Óriakhi      | 1-6    | 0-0    | 2-2  | 4-5-9   | 1  | 4  | 0  | 1  | 4  | 0  | 24  |
| Jerome Dyson      | 6-13   | 0-3    | 8-10 | 0-2-2   | 4  | 20 | 10 | 0  | 2  | 2  | 39  |
| Kemba Walker      | 3-5    | 0-1    | 5-6  | 0-4-4   | 0  | 11 | 10 | 6  | 1  | 1  | 37  |
| Donnell Beverly   | 0-0    | 0-0    | 0-0  | 0-1-1   | 0  | 0  | 0  | 0  | 0  | 0  | 3   |
| J. Coombs-McDanie | el 0-2 | 0-2    | 2-2  | 0-0-0   | 1  | 2  | 0  | 1  | 0  | 0  | 16  |
| Gavin Edwards     | 6-10   | 0-0    | 1-1  | 1-1-2   | 2  | 13 | 1  | 1  | 0  | 1  | 27  |
| Charles Okwandu   | 5-5    | 0-0    | 0-0  | 3-2-5   | 2  | 10 | 0  | 1  | 1  | 0  | 14  |
| Team              |        |        |      | 0-2-2   |    |    |    |    |    |    |     |
|                   |        |        |      |         |    |    |    |    |    |    |     |

TOTALS 30-60 3-12 19-23 12-30-42 13 82 22 13 11 6 200 FG%: 1st Half 16-32, .500; 2nd Half 14-28, .500; Game .500; 3-PT%: 1st Half 1-6, .167; 2nd Half 2-6, .333; Game .250; FT%: 1st Half 1-1, 1.000; 2nd Half 18-22, .818;

Game .826; Deadball: 1. SCORE BY PERIODS Notre Dame Connecticut 34 48
OFFICIALS: Jim Burr, James Breeding, John Gaffney
TECHNICALS: Notre Dame - None. Connecticut - None 82

ATTENDANCE: 16,294

Notes: Connecticut improved to 16-6 all-time against the Irish and have won four straight Notes: Connecticut improved to 16-6 all-time against the Irish and have won four straight in the series and six of the last seven meetings ... Luke Harangody recorded the 11th 30-plus performance of his career with his 31-point performance ... The Huskies' 11 blocked shots were a season-high against the Irish ... Tyrone Nash reached double figures for the fifth time this season with an 11-point effort ... With his eight rebounds, Nash also grabbed seven-plus rebounds for the sixth time this season ... Tim Abromaitis failed to score in double figures for just the second time this season ... Ben Hansbrough netted double digits for the ninth straight game.

#### Game 16

Notre Dame 74, USF 73 January 5, 2010 Sun Dome - Tampa, Fla.

| Notre Dame       | FG-A  | 3-FG-A | FT-A  | REB      | PF | TP | Α  | TO | BK | ST | MIN |
|------------------|-------|--------|-------|----------|----|----|----|----|----|----|-----|
| Tyrone Nash      | 3-8   | 0-0    | 5-6   | 6-1-7    | 2  | 11 | 2  | 1  | 0  | 0  | 31  |
| Tim Abromaitis   | 4-10  | 1-4    | 1-1   | 1-3-4    | 0  | 10 | 3  | 2  | 0  | 1  | 35  |
| Luke Harangody   | 13-23 | 4-5    | 6-7   | 3-3-6    | 3  | 36 | 1  | 2  | 0  | 1  | 40  |
| Tory Jackson '   | 3-12  | 1-3    | 4-4   | 0-3-3    | 3  | 11 | 3  | 1  | 0  | 1  | 40  |
| Beń Hansbrough   | 1-6   | 0-2    | 1-2   | 0-2-2    | 3  | 3  | 3  | 2  | 0  | 0  | 36  |
| Jonathan Peoples | 0-1   | 0-1    | 0-0   | 1-0-1    | 2  | 0  | 1  | 0  | 0  | 0  | 10  |
| Carleton Scott   | 1-1   | 1-1    | 0-0   | 2-3-5    | 1  | 3  | 1  | 1  | 2  | 0  | 8   |
| Team             |       |        |       | 3-3-6    |    |    |    |    |    |    |     |
| TOTALS           | 25-61 | 7-16   | 17-20 | 16-18-34 | 14 | 74 | 14 | 9  | 2  | 3  | 200 |

FG%: 1st Half 12-32, .375; 2nd Half 13-29, .448; Game .410; 3-PT%: 1st Half 4-11, .364; 2nd Half 3-5, .600; Game .438; FT%: 1st Half 5-6, .833; 2nd Half 12-14, .857; Game .850; Deadball: 1.

| USF                 | FG-A  | 3-FG-A | FT-A  | REB     | PF | TP | A | TO | BK | ST | MIN |
|---------------------|-------|--------|-------|---------|----|----|---|----|----|----|-----|
| Jarrid Famous       | 7-10  | 0-0    | 0-0   | 3-3-6   | 4  | 14 | 0 | 4  | 4  | 0  | 36  |
| Toarlyn Fitzpatrick | 4-5   | 0-0    | 5-7   | 2-4-6   | 3  | 13 | 0 | 2  | 3  | 0  | 36  |
| Chris Howard        | 2-6   | 2-4    | 2-2   | 1-2-3   | 2  | 8  | 4 | 1  | 0  | 1  | 40- |
| Dominique Jones     | 9-20  | 3-7    | 5-6   | 1-3-4   | 1  | 26 | 5 | 3  | 0  | 1  | 40  |
| Mike Mercer         | 4-9   | 0-2    | 2-2   | 1-9-10  | 3  | 10 | 0 | 1  | 1  | 4  | 36  |
| Ryan Kardok         | 0-0   | 0-0    | 0-0   | 0-0-0   | 0  | 0  | 0 | 0  | 0  | 0  | 1   |
| Mike Burwell        | 1-1   | 0-0    | 0-0   | 0-0-0   | 1  | 2  | 0 | 0  | 0  | 0  | 11  |
| Team                |       |        |       | 0-1-1   |    |    |   |    |    |    |     |
| TOTALS              | 27-51 | 5-13   | 14-17 | 8-22-30 | 14 | 73 | 9 | 11 | 8  | 6  | 200 |

27-31 3-13 14-17 8-22-30 14 73 9 11 8 6 200 FG%: 1st Half 13-27, 481; 2nd Half 14-24, .583; Game .529; 3-PT%: 1st Half 3-8, .375; 2nd Half 2-5, .400; Game .385; FT%: 1st Half 4-5, .800; 2nd Half 10-12, .833; Game .824; Deadball: 1.

SCORE BY PERIODS 1 2 F

Notre Dame 33

OFFICIALS: Mike Kitts, Tim Clougherty, Joe Lindsay TECHNICALS: Notre Dame - None. USF - None

ATTENDANCE: 5,107

Notes: Mike Brey won his 300th career game ... Luke Harangody recorded the 12th 30-point performance of his career with a season-high 36 points ... Ben Hansbrough had his career-best nine game double-figure scoring streak snapped ... Harangody moved into a tie for second (with Adrian Dantley) on the all-time career scoring list with 2,223 career points ... The Irish improved to 5-1 all-time against USF.

#### **Game 17**

Notre Dame 70, West Virginia 68 January 9, 2010 Purcell Pavilion at the Joyce Center - Notre Dame, Ind.

| FG-A  | 3-FG-A  | FT-A  | REB  | PF  | TP  | Α  | TO  | BK  | ST  | MIN   |
|-------|---|---|--|---|---|--|---|---|---|---|
| 4-20  | 3-12  | 2-2   | 4-5-9  | 2   | 13  | 3  | 1   | 0   | 2   | 36  |
| 0-4   | 0-1   | 0-0   | 1-2-3  | 1   | 0   | 2  | 1   | 0   | 0   | 19  |
| 8-11  | 1-3   | 0-0   | 8-2-10   | 2   | 17  | 2  | 0   | 0   | 0   | 34  |
| 3-10  | 2-5   | 0-1   | 5-2-7  | 2   | 8   | 3  | 0   | 0   | 1   | 30  |
| 4-11  | 3-6   | 0-0   | 0-2-2  | 4   | 11  | 1  | 1   | 0   | 0   | 27  |
| n 0-0 | 0-0   | 0-0   | 0-0-0  | 1   | 0   | 0  | 0   | 0   | 0   | 4   |
| 3-3   | 0-0   | 0-1   | 0-3-3  | 4   | 6   | 1  | 0   | 0   | 2   | 14  |
|       |   |   |  | 2   | 4   | 0  | 0   | 1   | 0   | 6   |
| 2-6   | 2-5   | 0-0   | 0-1-1  | 0   | 6   | 3  | 1   | 0   | 0   | 12  |
| 1-4   | 1-4   | 0-0   | 0-0-0  | 0   | 3   | 0  | 0   | 0   | 0   | 9   |
| 0-1   | 0-1   | 0-0   |  | 1   | 0   | 4  | 0   | 0   | 0   | 9   |
|       |   |   | 1-0-1  |   |   |  |   |   |   |   |
|       | 4-20<br>0-4<br>8-11<br>3-10<br>4-11<br>0-0<br>3-3<br>2-2<br>2-6 | 4-20 3-12<br>0-4 0-1<br>8-11 1-3<br>3-10 2-5<br>4-11 3-6<br>0-0 0-0<br>3-3 0-0<br>2-2 0-0<br>2-6 2-5<br>1-4 1-4 | 4-20         3-12         2-2           0-4         0-1         0-0           8-11         1-3         0-0           3-10         2-5         0-1           4-11         3-6         0-0           0-0         0-0         0-0           3-3         0-0         0-1           2-2         0-0         0-0           2-6         2-5         0-0           1-4         1-4         0-0 | 4-20         3-12         2-2         4-5-9           0-4         0-1         0-0         1-2-3           8-11         1-3         0-0         8-2-10           3-10         2-5         0-1         5-2-7           4-11         3-6         0-0         0-2-2           0-0         0-0         0-0         0-0           3-3         0-0         0-1         0-3-3           2-2         0-0         0-0         0-1-1           2-6         2-5         0-0         0-1-1           1-4         1-4         0-0         0-0-0 | 4-20         3-12         2-2         4-5-9         2           0-4         0-1         0-0         1-2-3         1           8-11         1-3         0-0         8-2-10         2           3-10         2-5         0-1         5-2-7         2           4-11         3-6         0-0         0-2-2         4           4-0-0         0-0         0-0-0         1         3-3         0-0         0-1         0-3-3         4           2-2         0-0         0-0         0-1-1         2         2-6         2-5         0-0         0-1-1         0           1-4         1-4         0-0         0-0-0         0         0-1         0-0-0         0           0-1         0-1         0-0         0-2-2         1         0         0-2-2         1 | 4-20         3-12         2-2         4-5-9         2         13           0-4         0-1         0-0         1-2-3         1         0           8-11         1-3         0-0         8-2-10         2         1         7           3-10         2-5         0-1         5-2-7         2         8           4-11         3-6         0-0         0-2-2         4         11         0           10-0         0-0         0-0         0-0-0         1         0         3-3         4         6           2-2         0-0         0-0         0-1-1         2         4         4         2-6         2-5         0-0         0-1-1         0         6           1-4         1-4         0-0         0-0-0         0-1         0         3         0 | $ \begin{array}{cccccccccccccccccccccccccccccccccccc$ | $ \begin{array}{cccccccccccccccccccccccccccccccccccc$ | $ \begin{array}{cccccccccccccccccccccccccccccccccccc$ | $ \begin{array}{cccccccccccccccccccccccccccccccccccc$ |

TOTALS 27-72 12-37 2-4 19-20-39 19 68 19 5 1 5 200 FG%: 1st Half 10-40, .250; 2nd Half 17-32, .531; Game .375; 3-PT%: 1st Half 3-18, 167; 2nd Half 9-19, .474; Game .324; FT%: 1st Half 2-3, .667; 2nd Half 0-1, .000; Game .500; Deadball: 0.

| Notre Dame  | FG-A                             | 3-FG-A                          | FT-A                            | REB  | PF                         | TP | Α                           | TO                         | BK          | ST          | MIN    |
|---|----------------------------------|---------------------------------|---------------------------------|--|----------------------------|----|-----------------------------|----------------------------|-------------|-------------|--------|
| Tyrone Nash   | 5-5                              | 0-0                             | 3-6                             | 2-4-6  | 4                          | 13 | 1                           | 0                          | 1           | 0           | 31     |
| Tím Abromaitis  | 4-7                              | 3-4                             | 6-6                             | 0-8-8  | 2                          | 17 | 2                           | 3                          | 0           | 0           | 34     |
| Luke Harangody  | 9-15                             | 2-3                             | 4-4                             | 1-4-5  | 2                          | 24 | 0                           | 1                          | 1           | 0           | 37     |
| Tory Jackson '  | 1-7                              | 0-3                             | 3-4                             | 0-2-2  | 2                          | 5  | 7                           | 4                          | 0           | 0           | 38     |
| Beń Hansbrough  | 2-4                              | 1-2                             | 1-4                             | 0-9-9  | 1                          | 6  | 10                          | 0                          | 0           | 1           | 39     |
| Jonathan Peoples  | 0-2                              | 0-0                             | 0-0                             | 1-0-1  | 1                          | 0  | 1                           | 1                          | 0           | 1           | 12     |
| Íoev Brooks   | 2-3                              | 1-1                             | 0-0                             | 0-0-0  | 1                          | 5  | 0                           | 0                          | 0           | 0           | 9      |
| Team  |                                  |                                 |                                 | 0-1-1  |                            |    |                             |                            |             |             |        |
| Tim Abromaitis<br>Luke Harangody<br>Tory Jackson<br>Ben Hansbrough<br>Jonathan Peoples<br>Joey Brooks | 4-7<br>9-15<br>1-7<br>2-4<br>0-2 | 3-4<br>2-3<br>0-3<br>1-2<br>0-0 | 6-6<br>4-4<br>3-4<br>1-4<br>0-0 | 0-8-8<br>1-4-5<br>0-2-2<br>0-9-9<br>1-0-1<br>0-0-0 | 2<br>2<br>2<br>1<br>1<br>1 | 17 | 2<br>0<br>7<br>10<br>1<br>0 | 3<br>1<br>4<br>0<br>1<br>0 | 0 1 0 0 0 0 | 0 0 0 1 1 0 | 333331 |

TOTALS

23-43

7-13

17-24

4-28-32

13

70

21

9

2

2

200

FG%: 1st Half 18-24, .750; 2nd Half 5-19, .263; Game .535; 3-PT%: 1st Half 6-7, .857; 2nd Half 1-6, .167; Game .538; FT%: 1st Half 3-4, .750; 2nd Half 14-20, .700; Game .708; Deadball: 3.

SCORE BY PERIODS 25 45 Notre Dame

OFFICIALS: John Cahill, Gary Prager, Michael Stephens TECHNICALS: West Virginia - None. Notre Dame - None

TECHNICALS: West Virginia - None. Notre Dame - None
ATTENDANCE: 9,149
Notes: Notre Dame posted its first win over a top-10 team since defeating Louisville 9057 on Feb. 12, 2009 ... The Irish's 75.0 percent field goal shooting percentage (18-24) was
the best in a half under Mike Brey ... Notre Dame's 85.7 percent three-point field goal
percentage (6-7) in the first half was best in a half ever under Brey ... Notre Dame's 17
assists in the first half were the most ever by an Irish team in a half in a BIG EAST game ..
Notre Dame led the game for the final 39:21 of the contest ... Luke Harangody took over
sole possession of second place on the all-time career scoring list with 2,247 points ...
Harangody recorded 20-plus points for the 59th time in his career ... Harangody made his
100th career start ... Ben Hansbrough set a career high with nine rebounds and matched
his career best with 10 assists ... Tim Abromaitis scored in double figures for the fifth time
... Tyrone Nash matched his career high and scored in double figures for a personal best
third consecutive contest. third consecutive contest.

#### Game 18

Cincinnati 60, Notre Dame 58 January 16, 2010 Fifth Third Arena - Cincinnati, Ohio

| Notre Dame        | FG-A   | 3-FG-A                    | FT-A    | REB      | PF  | TP   | Α    | TO  | BK   | ST    | MIN     |   |
|-------------------|--------|---------------------------|---------|----------|-----|------|------|-----|------|-------|---------|---|
| Tyrone Nash       | 0-0    | 0-0                       | 0-0     | 0-0-0    | 5   | 0    | 1    | 0   | 0    | 1     | 13      |   |
| Tim Abromaitis    | 5-10   | 1-4                       | 5-8     | 0-8-8    | 1   | 16   | 0    | 0   | 1    | 2     | 36      |   |
| Luke Harangody    | 5-20   | 2-5                       | 2-6     | 0-11-11  | 4   | 14   | 1    | 4   | 0    | 0     | 38      |   |
| Tory Jackson '    | 6-8    | 0-0                       | 0-0     | 0-3-3    | 1   | 13   | 3    | 1   | 0    | 2     | 37      |   |
| Ben Hansbrough    | 3-7    | 0-3                       | 2-4     | 1-0-1    | 3   | 8    | 5    | 0   | 0    | 0     | 39      |   |
| Jonathan Peoples  | 1-5    | 1-2                       | 0-0     | 1-0-1    | 0   | 3    | 0    | 0   | 0    | 0     | 20      |   |
| Joey Brooks       | 0-0    | 0-0                       | 0-0     | 0-1-1    | 0   | 0    | 0    | 0   | 0    | 0     | 2       |   |
| Carleton Scott    | 2-4    | 1-3                       | 0-1     | 0-3-3    | 1   | 5    | 0    | 0   | 1    | 1     | 15      |   |
| Team              |        |                           |         | 2-1-3    |     |      |      |     |      |       |         |   |
| TOTALS            | 22-54  | 5-17                      | 9-19    | 4-27-31  | 15  | 58   | 10   | 5   | 2    | 5     | 200     |   |
| FG%: 1st Half 12- | 30 400 | <ol> <li>2nd H</li> </ol> | lalf 10 | -24 417. | Gan | ne 4 | ∩7·3 | -PT | %· 1 | st I- | lalf 2- | 1 |

ru%: 1st Half 12-30, .400; 2nd Half 10-24, .417; Game .407; 3-PT%: 1st Half 2-10 .200; 2nd Half 3-7, .429; Game .294; FT%: 1st Half 6-9, .667; 2nd Half 3-10, .300; Game .474; Deadball: 6, 2.

| Cincinnati       | FG-A  | 3-FG-A | FT-A  | REB      | PF  | TP | Α | TO | BK | ST | MIN |
|------------------|-------|--------|-------|----------|-----|----|---|----|----|----|-----|
| Yancy Gates      | 5-11  | 0-0    | 1-2   | 6-7-13   | 2   | 11 | 0 | 0  | 0  | 0  | 32  |
| Stevé Toyloy     | 0-2   | 0-0    | 0-0   | 0-2-2    | 1   | 0  | 0 | 0  | 0  | 0  | 13  |
| Deonta Vaughn    | 5-13  | 3-9    | 2-2   | 0-7-7    | 3   | 15 | 0 | 1  | 0  | 0  | 36  |
| Larry Davis -    | 0-5   | 0-4    | 0-0   | 1-1-2    | 2   | 0  | 1 | 3  | 0  | 0  | 19  |
| Lance Stephenson | 3-9   | 0-1    | 3-5   | 2-3-5    | 1   | 9  | 2 | 3  | 0  | 1  | 25  |
| Dion Dixon       | 2-9   | 0-2    | 3-3   | 2-3-5    | 0   | 7  | 2 | 0  | 0  | 0  | 24  |
| Darnell Wilks    | 1-4   | 0-0    | 0-0   | 2-6-8    | 3   | 2  | 0 | 0  | 0  | 0  | 12  |
| Rashad Bishop    | 3-7   | 1-2    | 3-4   | 3-2-5    | 2   | 10 | 1 | 1  | 0  | 1  | 24  |
| Ibrahima Thomas  | 0-1   | 0-0    | 1-2   | 0-1-1    | 0   | 1  | 0 | 0  | 0  | 0  | 3   |
| Jaquon Parker    | 2-4   | 1-3    | 0-0   | 0-0-0    | 2   | 5  | 1 | 0  | 0  | 0  | 12  |
| Team             |       |        |       | 0-1-1    |     |    |   |    |    |    |     |
| TOTALC           | 04 (5 | F 04   | 13 10 | 10 22 50 | 4 = | -  | _ | •  | •  | •  | 200 |

TOTALS 21-65 5-21 13-18 18-32-50 17 60 7 8 0 2 200 FG%: 1st Half 10-34, .294; 2nd Half 11-31, .355; Game .323; 3-PT%: 1st Half 3-13, .31; 2nd Half 2-8, .250; Game .238; FT%: 1st Half 2-5, .400; 2nd Half 11-13, .846; Game .722; Deadball: 2.

SCORE BY PERIODS 58 60 Notre Dame Cincinnati

Cincinnati
OFFICIALS: Karl Hess, Pat Driscoll, Brian O'Connell
TECHNICALS: Notre Dame - None, Cincinnati - TEAM
ATTENDANCE: 11,589
Notes: Notre Dame lost at Cincinnati for the second straight year ... Tory Jackson dished
off his 600th career assist in the game to become just the second player in school history to reach that milestone ... The Irish committed a season-low live turnovers in the
game and has nine or fewer turnovers in three consecutive contests ... Ben Hansbrough
did not commit a turnover for the second straight game spanning 78 minutes ... It was
the sixth contest this season that he did not commit a turnover in a game ... Luke Harangody recorded his 59th career double-double ... Tim Abromaitis matched his career
high with eight rebounds ... Cincinnati's 32.3 shooting percentage was the lowest by
an Irish opponent this season ... The rebounding margin (+19) for the Bearcats was the
largest against Notre Dame this season.

Syracuse 84, Notre Dame 71 January 18, 2010 Purcell Pavilion at the Joyce Center - Notre Dame, Ind.

| FG-A     | 3-FG-A   | FT-A   | REB   | PF  | TP   | Α  | TO   | BK  | ST  | MIN   |
|----------|--|--|---|---|--|--|--|---|---|---|
| 2-4      | 0-0  | 2-2  | 2-2-4   | 0   | 6  | 2  | 3  | 3   | 0   | 25  |
| 8-15     | 2-4  | 4-6  | 1-7-8   | 4   | 22   | 3  | 0  | 0   | 1   | 40  |
| 4-7      | 0-0  | 5-9  | 3-4-7   | 3   | 13   | 1  | 2  | 1   | 1   | 33  |
| 5-9      | 5-9  | 6-6  | 1-3-4   | 3   | 21   | 2  | 5  | 0   | 1   | 38  |
| 2-8      | 1-4  | 3-3  | 0-1-1   | 2   | 8  | 4  | 1  | 1   | 1   | 27  |
| 2-4      | 0-0  | 2-2  | 1-2-3   | 0   | 6  | 6  | 1  | 0   | 0   | 15  |
| 3-6      | 0-0  | 2-3  | 3-2-5   | 2   | 8  | 1  | 0  | 0   | 1   | 22  |
|          |  |  | 2-4-6   |   |  |  |  |   |   |   |
| 26-53    | 8-17   | 24-31  | 13-25-38  | 14  | 84   | 19   | 11   | 5   | 5   | 200   |
| 26, .538 | 3; 2nd F   | lalf 12  | -27, .444;  | Gan   | ne .49   | 1; 3   | -PT  | %: 1  | st ⊢  | lalf 7-11,  |
| , .167;  | Ćame .₄  | 471; F   | T%: 1st Ha  | alf 4-  | 6, .66   | 57; 2  | 2nd I  | Half  | 20-   | 25, .800;   |
| ball: 2. |  |  |   |   |  |  |  |   |   |   |
|          | 2-4<br>8-15<br>4-7<br>5-9<br>2-8<br>2-4<br>3-6<br><b>26-53</b><br>26, .538 | 2-4 0-0<br>8-15 2-4<br>4-7 0-0<br>5-9 5-9<br>2-8 1-4<br>2-4 0-0<br>3-6 0-0<br><b>26-53 8-17</b><br>26, .538; 2nd F., .167; Game .4 | 8-15 2-4 4-6<br>4-7 0-0 5-9<br>5-9 5-9 6-6<br>2-8 1-4 3-3<br>2-4 0-0 2-2<br>3-6 0-0 2-3<br><b>26-53 8-17 24-31</b><br><b>26-538</b> ; 2nd Half 12<br>, ,167; Game .471; F | 2-4 0-0 2-2 2-2-4<br>8-15 2-4 4-6 1-7-8<br>4-7 0-0 5-9 3-4-7<br>5-9 5-9 6-6 1-3-4<br>2-8 1-4 3-3 0-1-1<br>2-4 0-0 2-2 1-2-3<br>3-6 0-0 2-3 3-2-5<br>2-4-6<br>26-53 8-17 24-3113-25-38<br>26, 538; 2nd Half 12-27, .444;<br>,167; Game .471; FT%: 1st Hä | 2-4 0-0 2-2 2-2-4 0<br>8-15 2-4 4-6 1-7-8 4<br>4-7 0-0 5-9 3-4-7 3<br>5-9 5-9 6-6 1-3-4 3<br>2-8 1-4 3-3 0-1-1 2<br>2-4 0-0 2-2 1-2-3 0<br>3-6 0-0 2-3 3-2-5 2<br>2-4-6<br>26-53 8-17 24-31 13-25-38 14<br>26, 538; 2nd Half 12-27, 444; Gan<br>2, 167; Game 471; FT%: 1st Half 4- | 2-4 0-0 2-2 2-2-4 0 6<br>8-15 2-4 4-6 1-7-8 4 22<br>4-7 0-0 5-9 3-4-7 3 13<br>5-9 5-9 6-6 1-3-4 3 21<br>2-8 1-4 3-3 0-1-1 2 8<br>2-4 0-0 2-2 1-2-3 0 6<br>3-6 0-0 2-3 3-2-5 2 8<br>2-4-6 2-4-6 2-4-6 4 84<br>26-53 8-17 24-31 13-25-38 14 84<br>26,538; 2nd Half 12-27, .444; Game .49;<br>, ,167; Game .471; FT%: 1st Half 4-6, .66 | 2-4 0-0 2-2 2-2-4 0 6 2<br>8-15 2-4 4-6 1-7-8 4 22 3<br>4-7 0-0 5-9 3-4-7 3 13 1<br>5-9 5-9 6-6 1-3-4 3 21 2<br>2-8 1-4 3-3 0-1-1 2 8 4<br>2-4 0-0 2-2 1-2-3 0 6 6<br>3-6 0-0 2-3 3-2-5 2 8 1<br>2-4-6 2-5 8-17 24-31 13-25-38 14 84 19<br>26-53 8-17 24-31 13-25-38 14 84 19<br>3, 167; Game 471; FT%: 1st Half 4-6, 667; 2 | 2-4 0-0 2-2 2-2-4 0 6 2 3 8-15 2-4 4-6 1-7-8 4 22 3 0 4-7 0-0 5-9 3-4-7 3 13 1 2 5-9 5-9 5-9 6-6 1-3-4 3 21 2 5 2-8 1-4 3-3 0-1-1 2 8 4 1 2-4 0-0 2-2 1-2-3 0 6 6 1 3-6 0-0 2-3 3-2-5 2 8 1 0 2-4-6 26-53 8-17 24-31 13-25-38 14 84 19 11 26, 538; 2nd Halfi 12-27, .444; Game .491; 3-PTC 1, .167; Game .471; FT%: 1st Half 4-6, .667; 2nd 1-4 1-7 2 1 1 1 1 1 1 1 1 1 1 1 1 1 1 1 1 1 1 | 2-4 0-0 2-2 2-2-4 0 6 2 3 3 3 8-15 2-4 4-6 1-7-8 4 22 3 0 0 0 4-7 0-0 5-9 3-4-7 3 13 1 2 1 5-9 5-9 6-6 1-3-4 3 21 2 5 0 2-8 1-4 3-3 0-1-1 2 8 4 1 1 2-4 0-0 2-2 1-2-3 0 6 6 1 0 3-6 0-0 2-3 3-2-5 2 8 1 0 0 0 2-4 0-5 3 8-17 24-31 13-25-38 14 84 19 11 5 6-53 8-17 24-31 13-25-38 14 84 19 11 5 6-53 8-17 24-31 13-25-38 14 84 19 11 5 6-53 8-17 24-31 13-25-38 14 84 19 11 5 6-53 8-17 24-31 13-25-38 14 84 19 11 5 6-53 8-75 3-75 13 13 13-75 13 13 13-75 13 13 13 13 13 13 13 13 13 13 13 13 13 | 2-4 0-0 2-2 2-2-4 0 6 2 3 3 0 0 1 8-15 2-4 4-6 1-7-8 4 22 3 0 0 1 5 9 3-4-7 3 13 1 2 1 1 5 9 5 9 5-9 6-6 1-3-4 3 21 2 5 0 1 2-8 1-4 3-3 0-1-1 2 8 4 1 1 1 2-4 0-0 2-2 1-2-3 0 6 6 1 0 0 3-6 0-0 2-3 3-2-5 2 8 1 0 0 1 2-4 0-5 3 8-17 24-31 13-25-38 14 84 19 11 5 5 6 6 5 3 8-17 24-31 13-25-38 14 84 19 11 5 5 5 1 5 5 5 5 5 5 5 5 5 5 5 5 5 |

| Notre Dame       | FG-A  | 3-FG-A | FT-A | REB    | PF | TP | Α  | TO | BK | ST | MIN |
|------------------|-------|--------|------|--------|----|----|----|----|----|----|-----|
| Tyrone Nash      | 0-3   | 0-0    | 1-2  | 1-1-2  | 4  | 1  | 0  | 1  | 0  | 1  | 19  |
| Tim Abromaitis   | 10-17 | 5-11   | 1-2  | 2-0-2  | 4  | 26 | 3  | 1  | 1  | 0  | 38  |
| Luke Harangody   | 13-26 | 1-5    | 4-4  | 5-9-14 | 4  | 31 | 0  | 2  | 0  | 1  | 40  |
| Tory Jackson '   | 0-7   | 0-3    | 2-2  | 0-1-1  | 1  | 2  | 15 | 3  | 0  | 2  | 40  |
| Ben Hansbrough   | 2-7   | 2-7    | 3-3  | 0-1-1  | 4  | 9  | 2  | 2  | 0  | 0  | 31  |
| Jonathan Peoples | 0-2   | 0-2    | 0-0  | 0-2-2  | 3  | 0  | 0  | 1  | 0  | 0  | 13  |
| Carleton Scott   | 1-5   | 0-2    | 0-0  | 6-3-9  | 3  | 2  | 2  | 1  | 0  | 0  | 19  |
| T                |       |        |      | 2 2 4  |    |    |    |    |    |    |     |

TOTALS 26-67 8-30 11-13 16-19-35 23 71 22 11 1 4 200 FG%: 1st Half 13-34, .382; 2nd Half 13-33, .394; Game .388; 3-PT%: 1st Half 5-15, .333; 2nd Half 3-15, .200; Game .267; FT%: 1st Half 1-2, .500; 2nd Half 10-11, .909; Game .846; Deadball: 2.

SCORE BY PERIODS Styracuse 39 45
Notre Dame 32 39
OFFICIALS: Tim Higgins, Ed Hightower, Tim Clougherty
TECHNICALS: Syracuse - None. Notre Dame - None
ATTENDANCE: 9,149

ATTENDANCE: 9,149
Notes: Luke Hariangody notched his fourth 30-plus point performance and 13th of his career his with his 31-point performance ... He also registered his 60th career double-double and ninth of the season ... Tim Abromaitis topped the 20-point mark for the fourth time with his 26 points (personal best in a BIG EAST game) ... Syracuse improved to 23-18 in the 41 meetings between the two teams ... Tory Jackson's 15 assists were a career high and marked the most-ever by an Irish player in a BIG EAST game ... Jackson has dished off 10-plus career assists in seven career outings ... Notre Dame has dished off 20-plus assists in eight contests this season.

#### Game 20

Notre Dame 87, DePaul 77 January 23, 2010 Purcell Pavilion at the Joyce Center - Notre Dame, Ind.

| DePaul         | FG-A  | 3-FG-A | FT-A | REB      | PF | TP | Α  | TO | BK | ST | MIN |
|----------------|-------|--------|------|----------|----|----|----|----|----|----|-----|
| Devin Hill     | 6-11  | 1-3    | 2-4  | 3-5-8    | 5  | 15 | 1  | 0  | 4  | 0  | 38  |
| Krys Faber     | 1-5   | 0-0    | 2-2  | 2-2-4    | 4  | 4  | 1  | 1  | 0  | 0  | 18  |
| Jeremiah Kelly | 0-6   | 0-4    | 0-0  | 2-0-2    | 0  | 0  | 4  | 1  | 0  | 1  | 40  |
| Éric Wallace ' | 3-6   | 0-1    | 0-1  | 1-2-3    | 3  | 6  | 0  | 0  | 1  | 0  | 19  |
| Will Walker    | 15-30 | 4-13   | 1-1  | 0-5-5    | 1  | 35 | 4  | 1  | 0  | 1  | 40  |
| Mike Stovall   | 5-9   | 4-4    | 0-0  | 0-3-3    | 4  | 14 | 4  | 0  | 0  | 0  | 25  |
| Nate Rogers    | 1-1   | 1-1    | 0-0  | 1-3-4    | 3  | 3  | 0  | 1  | 0  | 0  | 12  |
| Tony Freeland  | 0-0   | 0-0    | 0-0  | 0-1-1    | 2  | 0  | 0  | 0  | 0  | 0  | 3   |
| Jimmy Drew     | 0-0   | 0-0    | 0-0  | 0-0-0    | 1  | 0  | 0  | 0  | 0  | 0  | 1   |
| Kene Obi       | 0-0   | 0-0    | 0-0  | 0-2-2    | 2  | 0  | 0  | 1  | 0  | 0  | 4   |
| Team           |       |        |      | 1-2-3    |    |    |    |    |    |    |     |
| TOTALS         | 31-68 | 10-26  | 5-8  | 10-25-35 | 25 | 77 | 14 | 5  | 5  | 2  | 200 |

51-00 10-20 3-0 10-2-33 25 // 14 5 5 2 200 FG%: 1st Half 12-33, 364; 2nd Half 19-35, .543; Game .456; 3-PT%: 1st Half 3-11, .273; 2nd Half 7-15, .467; Game .385; FT%: 1st Half 0-1, .000; 2nd Half 5-7, .714; Game .625; Deadball: 1.

| Notre Dame         | FG-A   | 3-FG-A   | FT-A    | REB      | PF  | TP   | Α    | TO  | BK     | ST   | MIN    |    |
|--------------------|--------|----------|---------|----------|-----|------|------|-----|--------|------|--------|----|
| Tyrone Nash        | 4-6    | 0-0      | 5-7     | 4-6-10   | 2   | 13   | 2    | 0   | 0      | 0    | 34     |    |
| Tim Abromaitis     | 9-16   | 5-9      | 7-8     | 0-6-6    | 0   | 30   | 3    | 0   | 0      | 1    | 33     |    |
| Luke Harangody     | 8-20   | 0-2      | 8-11    | 3-8-11   | 3   | 24   | 2    | 1   | 2      | 0    | 38     |    |
| Tory Jackson '     | 1-4    | 0-1      | 3-4     | 1-1-2    | 3   | 5    | 7    | 0   | 0      | 0    | 37     |    |
| Beń Hansbrough     | 4-9    | 2-4      | 5-7     | 3-7-10   | 1   | 15   | 7    | 1   | 0      | 0    | 34     |    |
| Jonathan Peoples   | 0-2    | 0-1      | 0-0     | 0-0-0    | 2   | 0    | 1    | 0   | 0      | 1    | 14     |    |
| loev Brooks        | 0-0    | 0-0      | 0-0     | 0-1-1    | 0   | 0    | 0    | 0   | 0      | 0    | 2      |    |
| Carleton Scott     | 0-2    | 0-1      | 0-0     | 1-0-1    | 0   | 0    | 0    | 0   | 0      | 0    | 8      |    |
| Team               |        |          |         | 1-0-1    |     |      |      |     |        |      |        |    |
| TOTALS             | 26-59  | 7-18     | 28-37   | 13-29-42 | 11  | 87   | 22   | 2   | 2      | 2    | 200    |    |
| EC0/ + 1ct Half 14 | 21 451 | ). 2nd L | Jalf 10 | 28 420.  | Can | 20 1 | 41.0 | DTC | )/ • 1 | ct L | Jalf 4 | 11 |

FG%: 1st Half 14-31, .452; 2nd Half 12-28, .429; Game .441; 3-PT%: 1st Half 4-11, .364; 2nd Half 3-7, .429; Game .389; FT%: 1st Half 5-10, .500; 2nd Half 23-27, .852; Game .757; Deadball: 4.

SCORE BY PERIODS

1
2
F

DePaul 27 50
Notre Dame 37 50
OFFICIALS: Mike Kitts, Wally Rutecki, Bill McCarthy
TECHNICALS: DePaul - None. Notre Dame - None

TECHNICALS: DePaul - None. Notre Dame - None
ATTENDANCE: 9,149
Notes: Notre Dame and DePaul met for the 100th time ... Notre Dame now leads the
all-time series 56-44 and has won five straight over the Blue Demons ... Luke Harangody
registered his 61st career double-double and 10th of the season ... It also marked the 61st
time in his career with 20-plus points ... Harangody moved into second on Notre Dame's
all-time career rebounding list with 1,147 ... Ben Hansbrough's 10 rebounds was a new
career high and the double-double was the second of his career ... Tyrone Nash notched
his first career double-double .. Tim Abromaitis topped the 30-point mark for the second
time this season and his 30 points marked a BIG EAST career-high ... Abromaitis won the
Wendell Smith Award which is given annually to the game's most outstanding player ...
Notre Dame finished the first half with no turnovers, the first time in the Mike Brey era
that the Irish did not have a turnover in the first half ... The two turnovers were the fewest
ever under Brey ... Notre Dame's three players with double-doubles were the most since
the Irish had four with double-doubles on Feb. 9, 2002 in a 116-111 quadruple overtime
win against at Georgetown.

#### Game 21

Villanova 90, Notre Dame 72 January 27, 2010 Wachovia Center - Philadelphia, Pa.

| Notre Dame       | FG-A  | 3-FG-A | FT-A  | REB      | PF | TP | Α  | TO | BK | ST | MIN |
|------------------|-------|--------|-------|----------|----|----|----|----|----|----|-----|
| Tyrone Nash      | 4-5   | 0-0    | 4-7   | 2-4-6    | 4  | 12 | 2  | 1  | 0  | 0  | 23  |
| Tim Abromaitis   | 3-13  | 2-8    | 8-10  | 2-3-5    | 3  | 16 | 2  | 0  | 0  | 0  | 37  |
| Luke Harangody   | 8-14  | 0-2    | 5-9   | 3-6-9    | 2  | 21 | 1  | 4  | 1  | 1  | 37  |
| Tory Jackson '   | 2-6   | 2-4    | 0-2   | 0-0-0    | 3  | 6  | 7  | 3  | 0  | 2  | 38  |
| Ben Hansbrough   | 2-3   | 1-2    | 2-2   | 0-1-1    | 5  | 7  | 2  | 3  | 0  | 1  | 19  |
| Jonathan Peoples | 3-7   | 2-5    | 0-0   | 1-2-3    | 2  | 8  | 2  | 3  | 2  | 0  | 25  |
| Joey Brooks      | 1-2   | 0-0    | 0-0   | 0-0-0    | 0  | 2  | 1  | 0  | 0  | 1  | 7   |
| Carleton Scott   | 0-1   | 0-1    | 0-0   | 1-1-2    | 3  | 0  | 1  | 0  | 3  | 1  | 11  |
| Jack Cooley      | 0-0   | 0-0    | 0-0   | 0-0-0    | 0  | 0  | 0  | 0  | 0  | 0  | 3   |
| Team             |       |        |       | 5-2-7    |    |    |    |    |    |    |     |
| TOTALS           | 22-51 | 7-22   | 10_30 | 1/-10-33 | 22 | 72 | 12 | 1/ | 6  | 6  | 200 |

IUIALS 23-51 7-22 19-30 14-19-33 22 72 18 14 6 6 200 FG%: 1st Half 13-30, 433; 2nd Half 10-21, 476; Game .451; 3-PT%: 1st Half 2-11, .182; 2nd Half 5-11, .455; Game .318; FT%: 1st Half 12-19, .632; 2nd Half 7-11, .636; Game .633; Deadball: 4.

| I | Villanova        | FG-A | 3-FG-A | FT-A | REB    | PF | TP | Α | TO | BK | ST | MIN |
|---|------------------|------|--------|------|--------|----|----|---|----|----|----|-----|
| I | Antonio Pena     | 5-8  | 0-0    | 4-6  | 2-8-10 | 2  | 14 | 3 | 1  | 0  | 0  | 32  |
| I | Scottie Reynolds | 6-13 | 1-4    | 4-4  | 1-0-1  | 3  | 17 | 1 | 1  | 0  | 3  | 23  |
| I | Corey Fisher     | 5-7  | 2-3    | 5-5  | 1-1-2  | 2  | 17 | 6 | 3  | 0  | 1  | 27  |
| I | Reggie Redding   | 3-4  | 1-2    | 2-3  | 2-2-4  | 3  | 9  | 3 | 0  | 0  | 3  | 20  |
| I | Corey Stokes     | 3-8  | 2-6    | 1-2  | 1-3-4  | 2  | 9  | 2 | 1  | 1  | 0  | 27  |
| I | Maalik Wayns     | 2-6  | 1-1    | 5-6  | 0-1-1  | 3  | 10 | 4 | 3  | 0  | 0  | 21  |
| I | Mouphtaoú Yarou  | 1-1  | 0-0    | 0-0  | 0-1-1  | 1  | 2  | 1 | 1  | 0  | 0  | 9   |
| ı | Domic Cheek      | 1-3  | 1-2    | 1-2  | 2-1-3  | 0  | 4  | 0 | 0  | 0  | 0  | 10  |
| ı | Maurice Sutton   | 0-1  | 0-0    | 0-0  | 0-0-0  | 0  | 0  | 0 | 0  | 0  | 0  | 3   |
| ı | Taylor King      | 3-9  | 2-6    | 0-0  | 2-2-4  | 3  | 8  | 0 | 1  | 1  | 0  | 22  |
| ı | Isáiah Armwwod   | 0-0  | 0-0    | 0-0  | 0-0-0  | 4  | 0  | 0 | 0  | 0  | 0  | 6   |
| ı | Team             |      |        |      | 5-2-7  |    |    |   |    |    |    |     |
|   |                  |      |        |      |        |    |    |   |    |    |    |     |

TOTALS 29-60 10-24 22-28 16-21-37 23 90 20 11 2 7 200 FG%: 1st Half 14-31, .452; 2nd Half 15-29, .517; Game .483; 3-PT%: 1st Half 6-15, .400; 2nd Half 4-9, .444; Game .417; FT%: 1st Half 7-11, .636; 2nd Half 15-17, .882; Game .786; Deadball: 2.

SCORE BY PERIODS Notre Dame 40 32
Villanova 41 49
OFFICIALS: John Cahill, Earl Walton, Brian O'Connell
TECHNICALS: Notre Dame - None. Villanova - None
ATTENDANCE: 17,619

Notes: Note Dame fell to 1-3 against ranked opponents as the Irish faced their fourth top-10 team of the season ... The Irish are now 2-11 in their last 13 BIG EAST regular-season road games ... Notre Dame is 14-18 all-time against Villanova ... Luke Harangody topped the 20-point mark for the 62nd time in his career ... Tyrone Nash reached double figures for the ninth time this season ... Tim Abromaitis extended his double-figure scoring streak to six games.

#### Game 22

Rutgers 74, Notre Dame 73 January 30, 2010 Louis Brown Athletic Center - Piscataway, N.J.

| Notre Dame       | FG-A | 3-FG-A | FT-A | REB    | PF | TP | Α | TO | BK | ST | MIN |
|------------------|------|--------|------|--------|----|----|---|----|----|----|-----|
| Tyrone Nash      | 3-5  | 0-0    | 0-0  | 0-1-1  | 4  | 6  | 2 | 1  | 0  | 3  | 26  |
| Tim Abromaitis   | 6-13 | 3-7    | 2-2  | 3-7-10 | 4  | 17 | 2 | 1  | 0  | 0  | 39  |
| Luke Harangody   | 8-26 | 1-5    | 2-2  | 1-6-7  | 0  | 19 | 2 | 1  | 1  | 0  | 39  |
| Tory Jackson '   | 5-8  | 1-2    | 0-1  | 1-5-6  | 5  | 11 | 3 | 2  | 0  | 1  | 39  |
| Beń Hansbrough   | 6-12 | 3-4    | 3-3  | 1-4-5  | 3  | 18 | 5 | 2  | 0  | 4  | 37  |
| Jonathan Peoples | 0-3  | 0-1    | 2-2  | 1-0-1  | 4  | 2  | 1 | 0  | 0  | 0  | 16  |
| Joey Brooks      | 0-1  | 0-0    | 0-0  | 0-0-0  | 0  | 0  | 0 | 0  | 0  | 1  | 3   |
| Carleton Scott   | 0-0  | 0-0    | 0-0  | 0-0-0  | 0  | 0  | 0 | 0  | 0  | 0  | 1   |
| Team             |      |        |      | 3-4-7  |    |    |   |    |    |    |     |

TOTALS

26-68

8-19

9-10

10-27-37

20

73

15

7

1

9

200

FG%: 1st Half 14-32, .438; 2nd Half 14-36, .389; Game .412; 3-PT%: 1st Half 2-7, .286; 2nd Half 6-12, .500; Game .421; FT%: 1st Half 5-5, 1.000; 2nd Half 4-5, .800; Game .900; Deadball: 0.

| Rutgers           | FG-A | 3-FG-A | FT-A | REB    | PF | TP | Α | TO | BK | ST | MIN |
|-------------------|------|--------|------|--------|----|----|---|----|----|----|-----|
| Dane Miller       | 4-15 | 1-5    | 3-5  | 5-5-10 | 1  | 12 | 2 | 5  | 0  | 1  | 35  |
| Jonathan Mitchell | 5-14 | 2-5    | 0-0  | 4-3-7  | 1  | 12 | 0 | 0  | 0  | 1  | 34  |
| Hamady Ndiaye     | 3-6  | 0-0    | 4-5  | 1-4-5  | 3  | 10 | 0 | 1  | 6  | 0  | 38  |
| Mike Rósario ´    | 8-15 | 4-8    | 4-4  | 2-5-7  | 2  | 24 | 1 | 2  | 0  | 0  | 33  |
| James Beatty      | 3-6  | 1-2    | 3-6  | 1-8-9  | 1  | 10 | 5 | 2  | 0  | 3  | 33  |
| Austin Johnson    | 0-0  | 0-0    | 0-0  | 0-2-2  | 3  | 0  | 0 | 1  | 1  | 0  | 8   |
| Patrick Jackson   | 0-1  | 0-1    | 0-0  | 0-2-2  | 0  | 0  | 0 | 1  | 1  | 0  | 5   |
| Mike Coburn       | 1-3  | 0-1    | 4-6  | 0-1-1  | 0  | 6  | 2 | 0  | 0  | 0  | 14  |
| Team              |      |        |      | 2-1-3  |    |    |   |    |    |    |     |

TOTALS 24-60 8-22 18-26 15-31-46 11 74 10 12 8 5 200 FG%: 1st Half 12-33, 364; 2nd Half 12-27, .444; Game .400; 3-PT%: 1st Half 6-16, .375; 2nd Half 2-6, .333; Game .364; FT%: 1st Half 3-5, .600; 2nd Half 15-21, .714; Game .692; Deadball 2. SCORE BY PERIODS 1 2 F

Notre Dame 38 Rutgers 33 41
OFFICIALS: Bob Donato, John Gaffney, Gary Prager
TECHNICALS: Notre Dame - None. Rutgers - None

Notes: Tim Abromaitis recorded his first career double-double with 17 points and a career-high 10 rebounds ... Luke Harangody extended his double-figure scoring streak to 27 straight games ... Notre Dame's nine steals were the second most this season and most in a BIG EAST game ... Notre Dame has dished off 10-plus assists in all 22 games ... The loss snapped a five-game win streak for the Irish against Rutgers.



Notre Dame 83, Cincinnati 65

February 4, 2010 Purcell Pavilion at the Joyce Center - Notre Dame, Ind.

| Cincinnati       | FG-A  | 3-FG-A | FT-A  | REB     | PF | TP | Α   | TO | BK | ST | MIN |
|------------------|-------|--------|-------|---------|----|----|-----|----|----|----|-----|
| Rashad Bishop    | 4-9   | 0-2    | 0-0   | 3-3-6   | 3  | 8  | 2   | 1  | 1  | 0  | 28  |
| Ibrahima Thomas  | 1-4   | 1-2    | 2-4   | 1-3-4   | 4  | 5  | 0   | 0  | 0  | 0  | 19  |
| Yancy Gates      | 4-8   | 0-0    | 2-3   | 1-5-6   | 4  | 10 | 2   | 4  | 0  | 0  | 26  |
| Cashmere Wright  | 1-9   | 0-6    | 2-2   | 0-1-1   | 3  | 4  | 1   | 0  | 0  | 3  | 24  |
| Deonta Vaughn    | 2-8   | 2-8    | 5-5   | 0-2-2   | 2  | 11 | 6   | 2  | 1  | 1  | 29  |
| Dion Dixon       | 0-1   | 0-1    | 0-0   | 0-2-2   | 0  | 0  | 0   | 0  | 0  | 0  | 1   |
| Larry Davis      | 4-8   | 4-8    | 0-0   | 0-1-1   | 0  | 12 | 0   | 0  | 0  | 0  | 20  |
| Darnell Wilks    | 1-2   | 0-1    | 0-0   | 0-0-0   | 1  | 2  | 0   | 2  | 0  | 0  | 10  |
| Lance Stephenson | 2-4   | 0-0    | 4-4   | 1-5-6   | 2  | 8  | 1   | 0  | 1  | 0  | 21  |
| Steve Toyloy     | 2-2   | 0-0    | 0-0   | 1-1-2   | 0  | 4  | 1   | 0  | 0  | 1  | 12  |
| Jaguon Parker    | 0-0   | 0-0    | 1-2   | 1-0-1   | 2  | 1  | 1   | 1  | 0  | 0  | 10  |
| Team             |       |        |       | 0-1-1   |    |    |     |    |    |    |     |
| TOTALS           | 21 55 | 7 20   | 16 20 | 0 24 22 | 21 | 65 | 1/1 | 10 | 2  | _  | 200 |

**TOTALS**21-55
7-28
16-20
8-24-32
21
65
14
10
3
5
200
FG%: 1st Half 9-28, .321; 2nd Half 12-27, .444; Game .382; 3-PT%: 1st Half 3-11, .273; 2nd Half 4-17, .235; Game .250; FT%: 1st Half 6-9, .667; 2nd Half 10-11, .909; Game .800; Deadball: 3.

| Notre Dame       | FG-A  | 3-FG-A | FT-A  | REB      | PF | TP | Α  | TO | BK | ST | MIN |
|------------------|-------|--------|-------|----------|----|----|----|----|----|----|-----|
| Tyrone Nash      | 1-2   | 0-0    | 2-5   | 2-4-6    | 4  | 4  | 1  | 2  | 0  | 0  | 26  |
| Tim Abromaitis   | 6-10  | 3-4    | 7-7   | 0-3-3    | 5  | 22 | 4  | 0  | 0  | 1  | 30  |
| Luke Harangody   | 15-25 | 0-2    | 7-8   | 6-8-14   | 1  | 37 | 2  | 0  | 0  | 0  | 38  |
| Tory Jackson '   | 0-6   | 0-3    | 1-2   | 0-3-3    | 2  | 1  | 8  | 3  | 0  | 0  | 38  |
| Ben Hansbrough   | 4-10  | 3-9    | 1-2   | 2-6-8    | 3  | 12 | 9  | 2  | 0  | 2  | 39  |
| Jonathan Peoples | 1-4   | 0-0    | 0-0   | 0-1-1    | 0  | 2  | 1  | 1  | 0  | 0  | 13  |
| Joey Brooks      | 1-1   | 1-1    | 0-0   | 0-0-0    | 0  | 3  | 0  | 0  | 0  | 0  | 1   |
| Carleton Scott   | 1-3   | 0-1    | 0-0   | 1-1-2    | 2  | 2  | 0  | 0  | 1  | 0  | 14  |
| Jack Cooley      | 0-0   | 0-0    | 0-0   | 0-0-0    | 0  | 0  | 0  | 0  | 0  | 0  | 1   |
| Team '           |       |        |       | 3-1-4    |    |    |    | 1  |    |    |     |
| TOTALS           | 20 61 | 7 20   | 10 24 | 14 27 41 | 17 | 02 | 25 | 0  | 1  | 2  | 200 |

 TOTALS
 29-61
 7-20
 18-24 14-27-41
 17
 83
 25
 9
 1
 3 200

 FG%: 1st Half 14-33, .424; 2nd Half 15-28, .536; Game .475; 3-PT%: 1st Half 3-10, .300; 2nd Half 4-10, .400; Game .350; FT%: 1st Half 9-11, .818; 2nd Half 9-13, .692; Game .750; Deadball: 0.

 SCORE BY PERIODS
 1
 2
 F

Cincinnati 27 38
Notre Dame 40 43
OFFICIALS: Ed Corbett, Tim Clougherty, Wally Rutecki
TECHNICALS: Notre Dame - None. Cincinnati - None

TECHNICALS: Notre Dame - None. Cincinnati - None
ATTENDANCE: 8,530
Notes: Notre Dame improved to 6-3 all-time against Cincinnati and 3-0 against the
Bearcats at Purcell Pavilion ... The Irish's 25 assists were the most ever in a BIG EAST
game by a Notre Dame squad ... It also marked the 11th time this season with 20-plus
points for the Irish ... Luke Harangody moved into second place all-time on the BIG EAST
career rebounding list with 639 and stands fourth with 1,292 points ... His 37 points
marked a season high ... Harangody recorded 30-plus points for the 14th time during his
career and recorded his 62nd career double-double ... He also topped the 20-point mark
for the 63rd time ... Harangody extended his double-figure scoring streak to 28 games ...
Ben Hansbrough scored in double figures for the 15th time ... Tim Abromaitis hit the 20point mark for the sixth time and registered double figures for the 21st time ... Abromaitis
registered a career-high four assists. registered a career-high four assists

#### Game 24

Notre Dame 65, USF 62 February 7, 2010 Purcell Pavilion at the Joyce Center - Notre Dame, Ind.

| USF                 | FG-A  | 3-FG-A | FT-A  | REB      | PF | TP | Α  | то | BK | ST | MIN |
|---------------------|-------|--------|-------|----------|----|----|----|----|----|----|-----|
| Jarrid Famous       | 8-9   | 0-0    | 2-7   | 6-2-8    | 2  | 18 | 0  | 1  | 0  | 0  | 28  |
| Toarlyn Fitzpatrick | 1-5   | 0-0    | 0-0   | 2-1-3    | 0  | 2  | 0  | 1  | 2  | 2  | 25  |
| Chris' Howard       | 9-15  | 2-5    | 3-5   | 1-4-5    | 3  | 23 | 2  | 1  | 0  | 1  | 37  |
| Anthony Crater      | 1-4   | 0-3    | 1-2   | 0-2-2    | 4  | 3  | 5  | 0  | 1  | 2  | 30  |
| Dominique Jones     | 3-17  | 2-6    | 2-4   | 2-3-5    | 3  | 10 | 8  | 0  | 1  | 0  | 39  |
| Alex Rivas          | 0-0   | 0-0    | 2-2   | 1-5-6    | 5  | 2  | 0  | 1  | 0  | 1  | 14  |
| Shaun Noriega       | 0-0   | 0-0    | 0-0   | 0-0-0    | 0  | 0  | 0  | 0  | 0  | 0  | 0+  |
| Mike Mercer         | 2-8   | 0-0    | 0-0   | 0-3-3    | 1  | 4  | 2  | 1  | 0  | 1  | 27  |
| Team                |       |        |       | 0-0-0    |    |    |    |    |    |    |     |
| TOTALS              | 24 50 | 1 11   | 10.20 | 12 20 22 | 10 | 62 | 17 | =  | 4  | 7  | 200 |

**101ALS** 24-58 4-14 10-20 12-20-32 18 62 17 5 4 7 200 FG%: 1st Half 13-31, .419; 2nd Half 11-27, .407; Game .414; 3-PT%: 1st Half 2-7, .286; 2nd Half 2-7, .286; Game .286; FT%: 1st Half 6-11, .545; 2nd Half 4-9, .444; Game .500; Deadball: 4.

| Notre Dame       | FG-A  | 3-FG-A | FT-A  | REB      | PF | TP | Α  | TO | BK | ST | MIN |
|------------------|-------|--------|-------|----------|----|----|----|----|----|----|-----|
| Tyrone Nash      | 1-5   | 0-0    | 3-4   | 4-4-8    | 4  | 5  | 1  | 0  | 3  | 1  | 24  |
| Tim Abromaitis   | 3-6   | 2-4    | 0-0   | 0-4-4    | 3  | 8  | 2  | 1  | 0  | 0  | 28  |
| Luke Harangody   | 5-17  | 1-2    | 8-8   | 2-13-15  | 4  | 19 | 2  | 1  | 0  | 0  | 40  |
| Tory Jackson '   | 7-13  | 0-3    | 4-5   | 1-1-2    | 0  | 18 | 4  | 3  | 1  | 1  | 39  |
| Beń Hansbrough   | 4-9   | 3-6    | 2-4   | 3-3-6    | 2  | 13 | 2  | 2  | 0  | 0  | 39  |
| Jonathan Peoples | 1-1   | 0-0    | 0-0   | 0-1-1    | 0  | 2  | 1  | 1  | 0  | 0  | 20  |
| Carleton Scott   | 0-0   | 0-0    | 0-0   | 0-1-1    | 1  | 0  | 0  | 0  | 0  | 0  | 9   |
| Jack Cooley      | 0-0   | 0-0    | 0-0   | 0-0-0    | 1  | 0  | 0  | 0  | 0  | 0  | 1   |
| Team '           |       |        |       | 1-1-2    |    |    |    | 1  |    |    |     |
| TOTALS           | 21 51 | 6 15   | 17 21 | 11 20 20 | 15 | 65 | 12 | 0  | 4  | 2  | 200 |

IOIALS 21-51 6-15 17-21 11-28-39 15 65 12 8 4 2 200 FG%: 1st Half 13-23, .565; 2nd Half 8-28, .286; Game .412; 3-PT%: 1st Half 4-8, .500; 2nd Half 2-7, .286; Game .400; FT%: 1st Half 4-6, .667; 2nd Half 13-15, .867; Game .810; Deadball: 3. SCORE BY PERIODS 1 2 F

34 34 28

OFFICIALS: John Cahill, Bob Donato, Les Jones TECHNICALS: Notre Dame - None. USF - None

TECHNICALS: Notre Dame - None. USF - None
ATTENDANCE: 8,520
Notes: Notre Dame completed a season-sweep of USF with the win and improved to 6-1
all-time against the Bulls ... Tory Jackson made his 111th career start in the game (tied
for fifth all-time) and Luke Harangody earned his 107th start (seventh all-time) ... Tyrone
Nash's three blocked shots were a career high ... Luke Harangody netted double-figures
for the 24th time and extended his streak to 29 games (second longest of his career) ...
Harangody recorded his 12th double-double of the season and 63rd of his career ...
Jackson's 18 points marked a season-high and eighth double-figure scoring effort of the
season ... Tim Abromaitis failed to score in double figures for just the third time ... Mike
Brey picked up his 98th career BIG EAST win (including both regular-season and tournament games) and moved into sixth on the all-time career BIG EAST wins list.

#### Game 25

Seton Hall 90, Notre Dame 87 February 11, 2010 Prudential Center - Newark, N.J.

| Notre Dame       | FG-A  | 3-FG-A | FT-A  | REB   | PF | TP | Α | TO | BK | ST | MIN |
|------------------|-------|--------|-------|-------|----|----|---|----|----|----|-----|
| Tyrone Nash      | 5-7   | 0-0    | 3-4   | 1-5-6 | 5  | 13 | 1 | 2  | 0  | 1  | 28  |
| Tím Abromaitis   | 2-7   | 2-5    | 12-12 | 1-7-8 | 1  | 18 | 2 | 2  | 0  | 0  | 38  |
| Luke Harangody   | 4-10  | 1-1    | 4-4   | 1-5-6 | 2  | 13 | 2 | 2  | 1  | 0  | 29  |
| Tory Jackson '   | 9-12  | 4-6    | 3-5   | 0-0-0 | 2  | 25 | 6 | 6  | 0  | 1  | 40  |
| Ben Hansbrough   | 4-7   | 2-4    | 0-0   | 0-3-3 | 4  | 10 | 1 | 2  | 0  | 1  | 32  |
| Jonathan Peoples | 0-1   | 0-1    | 0-0   | 1-1-2 | 2  | 0  | 1 | 0  | 0  | 0  | 15  |
| Joey Brooks      | 1-1   | 0-0    | 1-2   | 0-0-0 | 2  | 3  | 0 | 0  | 0  | 1  | 7   |
| Carleton Scott   | 2-5   | 1-2    | 0-0   | 0-4-4 | 0  | 5  | 1 | 0  | 0  | 0  | 11  |
| Team             |       |        |       | 2-1-3 |    |    |   |    |    |    |     |
| TOTALC           | O = 0 | 40 40  |       |       | 40 | ~= |   |    | -  |    | 000 |

TOTALS 27-50 10-19 23-27 6-26-32 18 87 14 14 1 4 200 FG%: 1st Half 11-22, 500; 2nd Half 16-28, 571; Game .540; 3-PT%: 1st Half 4-7, 571; 2nd Half 6-12, .500; Game .526; FT%: 1st Half 13-14, .929; 2nd Half 10-13, .769; Game .852; Deadball: 1,1.

|   | Seton Hall      | FG-A  | 3-FG-A | FT-A  | REB     | PF | TP | Α  | то | BK | ST | MIN |
|---|-----------------|-------|--------|-------|---------|----|----|----|----|----|----|-----|
|   | Herb Pope       | 3-7   | 0-0    | 0-1   | 1-8-9   | 3  | 6  | 1  | 2  | 2  | 2  | 36  |
|   | Jeff Robinson   | 7-10  | 0-0    | 0-0   | 1-3-4   | 5  | 14 | 1  | 0  | 1  | 0  | 22  |
|   | Keon Lawrence   | 3-10  | 0-2    | 0-1   | 1-3-4   | 0  | 6  | 5  | 1  | 1  | 1  | 30  |
| ı | Eugene Harvey   | 1-3   | 1-1    | 6-6   | 0-1-1   | 3  | 9  | 10 | 1  | 0  | 1  | 28  |
| ı | Jeremy Hazell   | 12-16 | 8-11   | 3-5   | 1-2-3   | 1  | 35 | 1  | 2  | 0  | 4  | 36  |
| ı | Jordań Theodore | 3-4   | 1-2    | 2-2   | 0-0-0   | 1  | 9  | 5  | 2  | 0  | 1  | 17  |
| ı | Jamel Jackson   | 0-0   | 0-0    | 0-0   | 0-0-0   | 1  | 0  | 0  | 0  | 0  | 0  | 2   |
| ı | Robert Mitchell | 3-9   | 2-3    | 0-0   | 0-0-0   | 3  | 8  | 0  | 0  | 0  | 0  | 18  |
| ı | Ferrakohn Hall  | 1-1   | 0-0    | 0-0   | 1-0-1   | 1  | 2  | 0  | 0  | 0  | 0  | 5   |
| ١ | John Garcia     | 0-0   | 0-0    | 1-4   | 0-0-0   | 1  | 1  | 0  | 0  | 1  | 0  | 6   |
| 1 | Team            |       |        |       | 1-2-3   |    |    |    |    |    |    |     |
| 1 | TOTALS          | 22 60 | 12 10  | 12 10 | 6 10 25 | 10 | OΩ | 22 | O  | =  | Ω  | 200 |

**TOTALS** 33-60 12-19 12-19 6-19-25 19 90 23 8 5 9 200 FG%: 1st Half 17-28, 607; 2nd Half 16-32, .500; Game .550; 3-PT%: 1st Half 7-9, .778; 2nd Half 5-10, .500; Game .632; PT%: 1st Half 8-13, .615; 2nd Half 4-6, .667; Game .632; Deadball: 1,1.

SCORE BY PERIODS 2 48 87 Notre Dame

OFFICIALS: Tim Higgins, Ed Hightower, Gary Prager TECHNICALS: Notre Dame - None. Seton Hall - None ATTENDANCE: 8,403

**ATTENDANCE:** 8,403 **Notes:** fory Jackson's 25 points marked a career high and was the fourth time in his career that he scored 20-plus points in a game ... Tyrone Nash matched his career high of 13 points for the fourth time this season ... Tim Abromaitis' 12-12 shooting from the free throw line was the best of his career (most made and most attempts)... Notre Dame shot better than 50.0 percent from the field for the 11th time this season and from three-point range for the seventh time ... Abromaitis grabbed eight rebounds for the third time and netted double figures for the 22nd time ... Tory Jackson played the entire game for the seventh time this season.

#### Game 26

St. John's 69, Notre Dame 68 February 14, 2010 Purcell Pavilion at the Joyce Center - Notre Dame, Ind.

|   | St. John's        | FG-A  | 3-FG-A | FT-A | REB   | PF | TP | Α | TO | BK | ST | MIN |
|---|-------------------|-------|--------|------|-------|----|----|---|----|----|----|-----|
| ı | Anthony Mason, Jr | : 3-6 | 2-4    | 4-4  | 0-5-5 | 3  | 12 | 4 | 2  | 1  | 1  | 26  |
|   | Sean Evans        | 0-0   | 0-0    | 0-0  | 1-0-1 | 3  | 0  | 0 | 2  | 0  | 0  | 7   |
|   | D.J. Kennedy      | 4-12  | 2-6    | 2-2  | 2-5-7 | 2  | 12 | 4 | 2  | 0  | 2  | 35  |
|   | Malik Boothe      | 3-6   | 1-1    | 0-0  | 0-0-0 | 1  | 7  | 5 | 1  | 0  | 1  | 31  |
|   | Paris Horne       | 3-6   | 0-2    | 0-0  | 1-0-1 | 1  | 6  | 2 | 1  | 0  | 0  | 29  |
|   | Dwight Hardy      | 5-9   | 5-7    | 1-2  | 0-0-0 | 1  | 16 | 2 | 2  | 1  | 0  | 20  |
|   | Dele Coker        | 1-1   | 0-0    | 0-0  | 0-2-2 | 1  | 2  | 0 | 0  | 0  | 0  | 6   |
|   | Justin Burrell    | 4-7   | 0-0    | 4-5  | 1-3-4 | 5  | 12 | 3 | 0  | 0  | 0  | 20  |
|   | Malik Stith       | 0-1   | 0-0    | 0-2  | 0-0-0 | 1  | 0  | 0 | 0  | 0  | 0  | 8   |
|   | Justin Brownlee   | 0-1   | 0-0    | 0-0  | 0-2-2 | 2  | 0  | 0 | 1  | 0  | 1  | 10  |
|   | Rob Thomas        | 1-1   | 0-0    | 0-0  | 0-1-1 | 2  | 2  | 0 | 0  | 0  | 1  | 8   |
|   | Team              |       |        |      | 1-3-4 |    |    |   |    |    |    |     |
|   |                   |       |        |      |       |    |    |   |    |    |    |     |

**TOTALS** 24-50 10-20 11-15 6-21-27 22 69 20 11 2 6 200 FG%: 1st Half 15-28, .536; 2nd Half 9-22, .409; Game .480; 3-PT%: 1st Half 7-11, .636; 2nd Half 3-9, .333; Game .500; FT%: 1st Half 0-2, .000; 2nd Half 11-13, .846; Game .733; Deadball: 2.

| Notre Dame       | FG-A | 3-FG-A | FT-A | REB   | PF | TP | Α | TO | BK | ST | MIN |
|------------------|------|--------|------|-------|----|----|---|----|----|----|-----|
| Tyrone Nash      | 5-8  | 0-0    | 6-9  | 0-3-3 | 4  | 16 | 4 | 2  | 1  | 1  | 38  |
| Tim Abromaitis   | 7-11 | 4-6    | 6-8  | 2-4-6 | 1  | 24 | 1 | 1  | 0  | 1  | 39  |
| Tory Jackson     | 1-10 | 1-4    | 5-6  | 3-2-5 | 3  | 8  | 3 | 5  | 0  | 2  | 38  |
| Jonathan Peoples | 0-1  | 0-1    | 0-0  | 0-1-1 | 0  | 0  | 0 | 1  | 0  | 0  | 12  |
| Ben Hansbrough   | 5-8  | 3-4    | 0-0  | 0-4-4 | 3  | 13 | 3 | 2  | 0  | 0  | 40  |
| Joey Brooks      | 0-0  | 0-0    | 2-2  | 0-0-0 | 0  | 2  | 0 | 1  | 0  | 0  | 5   |
| Carleton Scott   | 2-5  | 1-2    | 0-0  | 1-5-6 | 4  | 5  | 3 | 1  | 1  | 0  | 27  |
| Jack Cooley      | 0-0  | 0-0    | 0-0  | 0-0-0 | 0  | 0  | 0 | 0  | 0  | 0  | 1   |
| Team             |      |        |      | 0-3-3 |    |    |   |    |    |    |     |
|                  |      |        |      |       |    |    |   |    |    |    |     |

TOTALS

20-43

9-17

19-25

6-22-28

15

68

14

13

2

4

200

FG%: 1st Half 11-22, .500; 2nd Half 9-21, .429; Game .465; 3-PT%: 1st Half 4-6, .667; 2nd Half 5-11, .455; Game .529; FT%: 1st Half 8-10, .800; 2nd Half 11-15, .733; Game .760; Deadball: 2, ...

5CORE BY PERIODS

1

2

F

St. John's 69 Notre Dame 34 34 OFFICIALS: Jim Burr, Ray Perone, Paul Janssen TECHNICALS: St. John's - None. Notre Dame - None 68

**TECHNICALS:** St. John's - None. Notre Dame - None **ATTENDANCE:** 8,547 **Notes:** Luke Harangody missed just the third game of his career after suffering a deep knee bruise in the game against Seton Hall ... Tim Abromaitis topped the 20-point mark for the seventh time ... Notre Dame fell to 26-12 all-time on Valentine's Day ... Notre Dame's loss snapped a five-game win at Purcell Pavilion for the Irish over the Red Storm ... prior to tonight, St. John's last win at Notre Dame was on Feb. 24, 1999 ... Tyrone Nash's 16 points and four assists marked career bests ... Ben Hansbrough scored in double figures for the fifth straight game and 18th time overall ... Prior to miss the front end of one-and-one in the first half, Abromaitis had made 32 consecutive free throws (longest streak of his career). streak of his career).



### 2009-10 Notre Dame Men's Basketball Notre Dame Combined Team Statistics (as of Feb 14, 2010) All games

| RECORD:        | OVERALL | HOME | AWAY | NEUTRAL |
|----------------|---------|------|------|---------|
| ALL GAMES      | 17-9    | 15-3 | 1-5  | 1-1     |
| CONFERENCE     | 6-7     | 5-2  | 1-5  | 0-0     |
| NON-CONFERENCE | 11-2    | 10-1 | 0-0  | 1-1     |

|    |                   |       |      |      | Total    |      | 3-Poir  | nt   | F-Thro  | W    |     | Rebou | ınds |      |     |    |     |     |     |     |      |      |
|----|-------------------|-------|------|------|----------|------|---------|------|---------|------|-----|-------|------|------|-----|----|-----|-----|-----|-----|------|------|
| ## | Player            | gp-gs | min  | avg  | fg-fga   | fg%  | 3fg-fga | 3fg% | ft-fta  | ft%  | off | def   | tot  | avg  | pf  | dq | a   | to  | blk | stl | pts  | avg  |
| 44 | HARANGODY, Luke   | 25-25 | 883  | 35.3 | 225-464  | .485 | 23-76   | .303 | 129-164 | .787 | 60  | 189   | 249  | 10.0 | 58  | 0  | 44  | 50  | 19  | 13  | 602  | 24.1 |
| 21 | ABROMAITIS, Tim   | 26-18 | 779  | 30.0 | 140-266  | .526 | 73-149  | .490 | 86-98   | .878 | 27  | 98    | 125  | 4.8  | 58  | 1  | 42  | 33  | 6   | 13  | 439  | 16.9 |
| 23 | HANSBROUGH, Ben   | 26-26 | 878  | 33.8 | 95-196   | .485 | 51-110  | .464 | 65-92   | .707 | 21  | 75    | 96   | 3.7  | 61  | 2  | 125 | 40  | 2   | 25  | 306  | 11.8 |
| 03 | JACKSON, Tory     | 26-26 | 939  | 36.1 | 77-200   | .385 | 26-78   | .333 | 47-73   | .644 | 16  | 56    | 72   | 2.8  | 46  | 1  | 146 | 51  | 4   | 29  | 227  | 8.7  |
| 01 | NASH, Tyrone      | 26-26 | 644  | 24.8 | 76-135   | .563 | 0-0     | .000 | 56-92   | .609 | 60  | 79    | 139  | 5.3  | 78  | 2  | 38  | 33  | 13  | 17  | 208  | 8.0  |
| 20 | PEOPLES, Jonathan | 26-9  | 508  | 19.5 | 39-94    | .415 | 18-45   | .400 | 12-18   | .667 | 19  | 35    | 54   | 2.1  | 31  | 0  | 42  | 30  | 5   | 17  | 108  | 4.2  |
| 34 | SCOTT, Carleton   | 25-0  | 350  | 14.0 | 33-75    | .440 | 7-27    | .259 | 7-9     | .778 | 31  | 57    | 88   | 3.5  | 34  | 0  | 24  | 15  | 22  | 8   | 80   | 3.2  |
| 32 | BROOKS, Joey      | 19-0  | 83   | 4.4  | 15-31    | .484 | 4-7     | .571 | 11-16   | .688 | 5   | 4     | 9    | 0.5  | 11  | 0  | 4   | 5   | 0   | 9   | 45   | 2.4  |
| 33 | BROGHAMMER, Mike  | 11-0  | 58   | 5.3  | 9-19     | .474 | 1-4     | .250 | 3-7     | .429 | 7   | 6     | 13   | 1.2  | 8   | 0  | 2   | 3   | 1   | 2   | 22   | 2.0  |
| 45 | COOLEY, Jack      | 15-0  | 51   | 3.4  | 4-14     | .286 | 0-0     | .000 | 3-8     | .375 | 14  | 7     | 21   | 1.4  | 6   | 0  | 1   | 3   | 3   | 1   | 11   | 0.7  |
| 05 | KOPKO, Tom        | 8-0   | 13   | 1.6  | 3-6      | .500 | 2-4     | .500 | 0-0     | .000 | 0   | 0     | 0    | 0.0  | 2   | 0  | 0   | 1   | 0   | 0   | 8    | 1.0  |
| 41 | ANDREE, Tim       | 7-0   | 14   | 2.0  | 2-5      | .400 | 0-0     | .000 | 0-0     | .000 | 2   | 1     | 3    | 0.4  | 0   | 0  | 1   | 3   | 0   | 1   | 4    | 0.6  |
|    | Team              |       |      |      |          |      |         |      |         |      | 43  | 46    | 89   |      |     |    |     | 4   |     |     |      |      |
|    | Total             | 26    | 5200 |      | 718-1505 | .477 | 205-500 | .410 | 419-577 | .726 | 305 | 653   | 958  | 36.8 | 393 | 6  | 469 | 271 | 75  | 135 | 2060 | 79.2 |
|    | Opponents         | 26    | 5200 |      | 686-1559 | .440 | 196-520 | .377 | 302-415 | .728 | 287 | 575   | 862  | 33.2 | 477 | 14 | 382 | 271 | 87  | 155 | 1870 | 71.9 |

| TEAM STATISTICS                              | ND           | OPP               |   | Date     | Opponent         |   | Score  | Att.  |
|--|--------------|-------------------|---|----------|------------------|---|--------|-------|
| SCORING                                      | 2060         | 1870              | _ | 11-14-09 | NORTH FLORIDA    | W | 86-65  | 8048  |
| Points per game                              | 79.2         | 71.9              |   | 11-16-09 | ST. FRANCIS (PA) | W | 95-72  | 7512  |
| Scoring margin                               | +7.3         | -                 |   | 11-19-09 | LONG BEACH STATE | W | 82-62  | 7876  |
| FIELD GOALS-ATT                              | 718-1505     | 686-1559          | ۸ | 11-22-09 | LIBERTY          | W | 91-72  | 7682  |
| Field goal pct                               | .477         | .440              | ٨ | 11-24-09 | KENNESAW STATE   | W | 80-62  | 7015  |
| 3 POINT FG-ATT                               | 205-500      | 196-520           | ۸ | 11-27-09 | vs Northwestern  | L | 58-72  | 3308  |
| 3-point FG pct                               | .410         | .377              | ٨ | 11-28-09 | vs St. Louis     | W | 64-52  | 3308  |
| 3-pt FG made per game                        | 7.9          | 7.5               |   | 12-1-09  | IDAHO STATE      | W | 80-70  | 8033  |
| FREE THROWS-ATT                              | 419-577      | 302-415           |   | 12-6-09  | UCF              | W | 90-72  | 8004  |
| Free throw pct                               | .726         | .728              |   | 12-9-09  | IUPUI            | W | 93-70  | 7605  |
| F-Throws made per game                       | 16.1         | 11.6              |   | 12-12-09 | LOYOLA MARYMOUNT | L | 85-87  | 8574  |
| REBOUNDS                                     | 958          | 862               |   | 12-19-09 | UCLA             | W | 84-73  | 9149  |
| Rebounds per game                            | 36.8         | 33.2              |   | 12-22-09 | BUCKNELL         | W | 101-69 | 8612  |
| Rebounding margin                            | +3.7         | -                 | * | 12-30-09 | PROVIDENCE       | W | 93-78  | 9149  |
| ASSISTS                                      | 469          | 382               | * | 1-2-10   | at Connecticut   | L | 70-82  | 16294 |
| Assists per game                             | 18.0         | 14.7              | * | 1-5-10   | at USF           | W | 74-73  | 5107  |
| TURNOVERS                                    | 271          | 271               | * | 1-9-10   | WEST VIRGINIA    | W | 70-68  | 9149  |
| Turnovers per game                           | 10.4         | 10.4              | * | 1-16-10  | at Cincinnati    | L | 58-60  | 11589 |
| Turnover margin                              | +0.0         | -                 | * | 1-18-10  | SYRACUSE         | L | 71-84  | 9149  |
| Assist/turnover ratio                        | 1.7          | 1.4               | * | 1-23-10  | DEPAUL           | W | 87-77  | 9149  |
| STEALS                                       | 135          | 155               | * | 1-27-10  | at Villanova     | L | 72-90  | 17619 |
| Steals per game                              | 5.2          | 6.0               | * | 1-30-10  | at Rutgers       | L | 73-74  | 7049  |
| BLOCKS                                       | 75           | 87                | * | 2-4-10   | CINCINNATI       | W | 83-65  | 8530  |
| Blocks per game                              | 2.9          | 3.3               | * | 2-7-10   | USF              | W | 65-62  | 8520  |
| ATTENDANCE                                   | 150303       | 72677             | * | 2-11-10  | at Seton Hall    | L | 87-90  | 8403  |
| Home games-Avg/Game<br>Neutral site-Avg/Game | 18-8350<br>- | 6-11010<br>2-3308 | * | 2-14-10  | ST. JOHN'S       | L | 68-69  | 8547  |

Score by Periods
Notre Dame 1st 2nd Totals 1009 1051 2060 844 1026 Opponents 1870

<sup>\* =</sup> Conference game ^ = Chicago Invitational Challenge

# 2009-10 Notre Dame Men's Basketball Notre Dame Season Box Score (as of Feb 14, 2010) All games

| RE  | ECORD:            |       |      | ٥٧   | ERALL    |      |         | HOM  | E       |      | A   | WA    | Υ    |      |     | NE | UTR | AL  |     | _   |      |      |
|-----|-------------------|-------|------|------|----------|------|---------|------|---------|------|-----|-------|------|------|-----|----|-----|-----|-----|-----|------|------|
|     | L GAMES           |       |      |      | 17-9     |      |         | 15-3 |         |      |     | 1-5   |      |      |     |    | 1-1 |     |     |     |      |      |
|     | ONFERENCE         |       |      |      | 6-7      |      |         | 5-2  |         |      |     | 1-5   |      |      |     |    | 0-0 |     |     |     |      |      |
| N   | ON-CONFERENC      | E     |      |      | 11-2     |      |         | 10-1 |         |      |     | 0-0   |      |      |     |    | 1-1 |     |     |     |      |      |
|     |                   |       |      |      |          |      |         |      |         |      |     |       |      |      |     |    |     |     |     |     |      |      |
|     |                   |       |      |      | Total    |      | 3-Poir  | nt   | F-Thro  | W    |     | Rebou | ınds |      |     |    |     |     |     |     |      |      |
| ##_ | Player            | gp-gs | min  | avg  | fg-fga   | fg%  | 3fg-fga | 3fg% | ft-fta  | ft%  | off | def   | tot  | avg  | pf  | dq | a   | to  | blk | stl | pts  | avg  |
| 44  | HARANGODY, Luke   | 25-25 | 883  | 35.3 | 225-464  | .485 | 23-76   | .303 | 129-164 | .787 | 60  | 189   | 249  | 10.0 | 58  | 0  | 44  | 50  | 19  | 13  | 602  | 24.1 |
| 21  | ABROMAITIS, Tim   | 26-18 | 779  | 30.0 | 140-266  | .526 | 73-149  | .490 | 86-98   | .878 | 27  | 98    | 125  | 4.8  | 58  | 1  | 42  | 33  | 6   | 13  | 439  | 16.9 |
| 23  | HANSBROUGH, Ben   | 26-26 | 878  | 33.8 | 95-196   | .485 | 51-110  | .464 | 65-92   | .707 | 21  | 75    | 96   | 3.7  | 61  | 2  | 125 | 40  | 2   | 25  | 306  | 11.8 |
| 03  | JACKSON, Tory     | 26-26 | 939  | 36.1 | 77-200   | .385 | 26-78   | .333 | 47-73   | .644 | 16  | 56    | 72   | 2.8  | 46  | 1  | 146 | 51  | 4   | 29  | 227  | 8.7  |
| 01  | NASH, Tyrone      | 26-26 | 644  | 24.8 | 76-135   | .563 | 0-0     | .000 | 56-92   | .609 | 60  | 79    | 139  | 5.3  | 78  | 2  | 38  | 33  | 13  | 17  | 208  | 8.0  |
| 20  | PEOPLES, Jonathan | 26-9  | 508  | 19.5 | 39-94    | .415 | 18-45   | .400 | 12-18   | .667 | 19  | 35    | 54   | 2.1  | 31  | 0  | 42  | 30  | 5   | 17  | 108  | 4.2  |
| 34  | SCOTT, Carleton   | 25-0  | 350  | 14.0 | 33-75    | .440 | 7-27    | .259 | 7-9     | .778 | 31  | 57    | 88   | 3.5  | 34  | 0  | 24  | 15  | 22  | 8   | 80   | 3.2  |
| 32  | BROOKS, Joey      | 19-0  | 83   | 4.4  | 15-31    | .484 | 4-7     | .571 | 11-16   | .688 | 5   | 4     | 9    | 0.5  | 11  | 0  | 4   | 5   | 0   | 9   | 45   | 2.4  |
| 33  | BROGHAMMER, Mike  | 11-0  | 58   | 5.3  | 9-19     | .474 | 1-4     | .250 | 3-7     | .429 | 7   | 6     | 13   | 1.2  | 8   | 0  | 2   | 3   | 1   | 2   | 22   | 2.0  |
| 45  | COOLEY, Jack      | 15-0  | 51   | 3.4  | 4-14     | .286 | 0-0     | .000 | 3-8     | .375 | 14  | 7     | 21   | 1.4  | 6   | 0  | 1   | 3   | 3   | 1   | 11   | 0.7  |
| 05  | KOPKO, Tom        | 8-0   | 13   | 1.6  | 3-6      | .500 | 2-4     | .500 | 0-0     | .000 | 0   | 0     | 0    | 0.0  | 2   | 0  | 0   | 1   | 0   | 0   | 8    | 1.0  |
| 41  | ANDREE, Tim       | 7-0   | 14   | 2.0  | 2-5      | .400 | 0-0     | .000 | 0-0     | .000 | 2   | 1     | 3    | 0.4  | 0   | 0  | 1   | 3   | 0   | 1   | 4    | 0.6  |
|     | Team              |       |      |      |          |      |         |      |         |      | 43  | 46    | 89   |      |     |    |     | 4   |     |     |      |      |
|     | Total             | 26    | 5200 |      | 718-1505 | .477 | 205-500 | .410 | 419-577 | .726 | 305 | 653   | 958  | 36.8 | 393 | 6  | 469 | 271 | 75  | 135 | 2060 | 79.2 |
|     | Opponents         | 26    | 5200 |      | 686-1559 | .440 | 196-520 | .377 | 302-415 | .728 | 287 | 575   | 862  | 33.2 | 477 | 14 | 382 | 271 | 87  | 155 | 1870 | 71.9 |

| Score by Periods | 1st  | 2nd  | Totals |
|------------------|------|------|--------|
| Notre Dame       | 1009 | 1051 | 2060   |
| Opponents        | 844  | 1026 | 1870   |

# 2009-10 Notre Dame Men's Basketball Notre Dame Season Box Score (as of Feb 14, 2010) Conference games

| RI | ECORD:            |       |      | O۷   | ERALL   |      |         | HOM   | IE .    |      | P   | <b>WA</b> | Υ    |      | NEUTRAL |    |     | _   |     |     |     |      |
|----|-------------------|-------|------|------|---------|------|---------|-------|---------|------|-----|-----------|------|------|---------|----|-----|-----|-----|-----|-----|------|
| ΑL | L GAMES           |       |      |      | 6-7     |      |         | 5-2   |         |      |     | 1-5       |      |      |         |    | 0-0 |     |     |     |     |      |
| C  | ONFERENCE         |       |      |      | 6-7     |      |         | 5-2   |         |      |     | 1-5       |      |      |         |    | 0-0 |     |     |     |     |      |
| N  | ON-CONFERENC      | E     |      |      | 0-0     |      |         | 0-0   |         |      |     | 0-0       |      |      |         |    | 0-0 |     |     |     |     |      |
|    |                   |       |      |      |         |      |         |       |         |      |     |           |      |      |         |    |     |     |     |     |     |      |
|    |                   |       |      |      | Total   |      | 3-Poir  | nt    | F-Thro  | W    |     | Rebou     | ınds |      |         |    |     |     |     |     |     |      |
| ## | Player            | gp-gs | min  | avg  | fg-fga  | fg%  | 3fg-fga | 3fg%  | ft-fta  | ft%  | off | def       | tot  | avg  | pf      | dq | a   | to  | blk | stl | pts | avg  |
| 44 | HARANGODY, Luke   | 12-12 | 451  | 37.6 | 108-244 | .443 | 13-38   | .342  | 59-79   | .747 | 33  | 87        | 120  | 10.0 | 30      | 0  | 14  | 23  | 7   | 5   | 288 | 24.0 |
| 21 | ABROMAITIS, Tim   | 13-13 | 449  | 34.5 | 70-143  | .490 | 38-80   | .475  | 56-66   | .848 | 16  | 59        | 75   | 5.8  | 30      | 1  | 26  | 18  | 2   | 7   | 234 | 18.0 |
| 23 | HANSBROUGH, Ben   | 13-13 | 462  | 35.5 | 44-101  | .436 | 24-57   | .421  | 26-40   | .650 | 12  | 49        | 61   | 4.7  | 39      | 2  | 61  | 22  | 1   | 11  | 138 | 10.6 |
| 03 | JACKSON, Tory     | 13-13 | 505  | 38.8 | 41-107  | .383 | 11-39   | .282  | 28-40   | .700 | 6   | 26        | 32   | 2.5  | 31      | 1  | 81  | 33  | 1   | 14  | 121 | 9.3  |
| 01 | NASH, Tyrone      | 13-13 | 340  | 26.2 | 40-72   | .556 | 0-0     | .000  | 33-51   | .647 | 33  | 38        | 71   | 5.5  | 45      | 2  | 19  | 13  | 6   | 10  | 113 | 8.7  |
| 20 | PEOPLES, Jonathan | 13-1  | 208  | 16.0 | 12-38   | .316 | 8-20    | .400  | 8-10    | .800 | 8   | 13        | 21   | 1.6  | 18      | 0  | 12  | 11  | 3   | 5   | 40  | 3.1  |
| 34 | SCOTT, Carleton   | 12-0  | 140  | 11.7 | 9-30    | .300 | 4-14    | .286  | 0-1     | .000 | 12  | 22        | 34   | 2.8  | 18      | 0  | 10  | 3   | 9   | 2   | 22  | 1.8  |
| 32 | BROOKS, Joey      | 9-0   | 37   | 4.1  | 5-8     | .625 | 2-2     | 1.000 | 3-4     | .750 | 0   | 3         | 3    | 0.3  | 4       | 0  | 2   | 1   | 0   | 3   | 15  | 1.7  |
| 45 | COOLEY, Jack      | 5-0   | 7    | 1.4  | 0-0     | .000 | 0-0     | .000  | 0-0     | .000 | 0   | 0         | 0    | 0.0  | 1       | 0  | 0   | 0   | 0   | 0   | 0   | 0.0  |
| 33 | BROGHAMMER, Mike  | 1-0   | 1    | 1.0  | 0-0     | .000 | 0-0     | .000  | 0-0     | .000 | 0   | 0         | 0    | 0.0  | 0       | 0  | 0   | 0   | 0   | 0   | 0   | 0.0  |
| _  | Team              |       |      |      |         |      |         |       |         |      | 28  | 22        | 50   |      |         |    |     | 2   |     |     |     |      |
|    | Total             | 13    | 2600 |      | 329-743 | .443 | 100-250 | .400  | 213-291 | .732 | 148 | 319       | 467  | 35.9 | 216     | 6  | 225 | 126 | 29  | 57  | 971 | 74.7 |
|    | Opponents         | 13    | 2600 |      | 348-788 | .442 | 101-279 | .362  | 175-242 | .723 | 162 | 312       | 474  | 36.5 | 239     | 4  | 203 | 121 | 60  | 70  | 972 | 74.8 |

| Score by Periods | 1st | 2nd | Totals |
|------------------|-----|-----|--------|
| Notre Dame       | 486 | 485 | 971    |
| Opponents        | 436 | 536 | 972    |

### 2009-10 Notre Dame Men's Basketball Notre Dame Season Schedule/Results & Leaders (as of Feb 14, 2010) All games

| RECORD:        | OVERALL | HOME | AWAY | NEUTRAL |
|----------------|---------|------|------|---------|
| ALL GAMES      | 17-9    | 15-3 | 1-5  | 1-1     |
| CONFERENCE     | 6-7     | 5-2  | 1-5  | 0-0     |
| NON-CONFERENCE | 11-2    | 10-1 | 0-0  | 1-1     |

| Date     | Opponent         |   | Score  |   | Att.  | High Points           | High Rebounds       |
|----------|------------------|---|--------|---|-------|-----------------------|---------------------|
| 11-14-09 | NORTH FLORIDA    | W | 86-65  |   | 8048  | (19)HANSBROUGH, Ben   | (7)HARANGODY, Luke  |
|          |                  |   |        |   |       | (19)HARANGODY, Luke   |                     |
| 11-16-09 | ST. FRANCIS (PA) | W | 95-72  |   | 7512  | (27)HARANGODY, Luke   | (9)HARANGODY, Luke  |
| 11-19-09 | LONG BEACH STATE | W | 82-62  |   | 7876  | (29)HARANGODY, Luke   | (12)HARANGODY, Luke |
| 11-22-09 | ^LIBERTY         | W | 91-72  |   | 7682  | (32)HARANGODY, Luke   | (9)HARANGODY, Luke  |
| 11-24-09 | ^KENNESAW STATE  | W | 80-62  |   | 7015  | (29)HARANGODY, Luke   | (15)HARANGODY, Luke |
| 11-27-09 | ^vs Northwestern |   | 58-72  | L | 3308  | (21)HARANGODY, Luke   | (9)HARANGODY, Luke  |
| 11-28-09 | ^vs St. Louis    | W | 64-52  |   | 3308  | (18)HARANGODY, Luke   | (10)Nash, Tyrone    |
| 12-1-09  | IDAHO STATE      | W | 80-70  |   | 8033  | (27)HARANGODY, Luke   | (12)HARANGODY, Luke |
| 12-6-09  | UCF              | W | 90-72  |   | 8004  | (31)ABROMAITIS, Tim   | (7)SCOTT, Carleton  |
|          |                  |   |        |   |       |                       | (7)HARANGODY, Luke  |
| 12-9-09  | IUPUI            | W | 93-70  |   | 7605  | (22)HANSBROUGH, Ben   | (11)HARANGODY, Luke |
| 12-12-09 | LOYOLA MARYMOUNT |   | 85-87  | L | 8574  | (24)HARANGODY, Luke   | (11)HARANGODY, Luke |
| 12-19-09 | UCLA             | W | 84-73  |   | 9149  | (23)HARANGODY, Luke   | (8)NASH, Tyrone     |
| 12-22-09 | BUCKNELL         | W | 101-69 |   | 8612  | (20)HARANGODY, Luke   | (11)HARANGODY, Luke |
| 12-30-09 | *PROVIDENCE      | W | 93-78  |   | 9149  | (23)PEOPLES, Jonathan | (13)HARANGODY, Luke |
| 1-2-10   | *at Connecticut  |   | 70-82  | L | 16294 | (31)HARANGODY, Luke   | (9)HARANGODY, Luke  |
| 1-5-10   | *at USF          | W | 74-73  |   | 5107  | (36)HARANGODY, Luke   | (7)NASH, Tyrone     |
| 1-9-10   | *WEST VIRGINIA   | W | 70-68  |   | 9149  | (24)HARANGODY, Luke   | (9)HANSBROUGH, Ben  |
| 1-16-10  | *at Cincinnati   |   | 58-60  | L | 11589 | (16)ABROMAITIS, Tim   | (11)HARANGODY, Luke |
| 1-18-10  | *SYRACUSE        |   | 71-84  | L | 9149  | (31)HARANGODY, Luke   | (14)HARANGODY, Luke |
| 1-23-10  | *DEPAUL          | W | 87-77  |   | 9149  | (30)ABROMAITIS, Tim   | (11)HARANGODY, Luke |
| 1-27-10  | *at Villanova    |   | 72-90  | L | 17619 | (21)HARANGODY, Luke   | (9)HARANGODY, Luke  |
| 1-30-10  | *at Rutgers      |   | 73-74  | L | 7049  | (19)HARANGODY, Luke   | (10)ABROMAITIS, Tim |
| 2-4-10   | *CINCINNATI      | W | 83-65  |   | 8530  | (37)HARANGODY, Luke   | (14)HARANGODY, Luke |
| 2-7-10   | *USF             | W | 65-62  |   | 8520  | (19)HARANGODY, Luke   | (15)HARANGODY, Luke |
| 2-11-10  | *at Seton Hall   |   | 87-90  | L | 8403  | (25)JACKSON, Tory     | (8)ABROMAITIS, Tim  |
| 2-14-10  | *ST. JOHN'S      |   | 68-69  | L | 8547  | (24)ABROMAITIS, Tim   | (6)ABROMAITIS, Tim  |
|          |                  |   |        |   |       |                       | (6)SCOTT, Carleton  |
|          |                  |   |        |   |       |                       |                     |

| Attendance Summary | Games | Attend | Avg/Game |
|--------------------|-------|--------|----------|
| Home               | 18    | 150303 | 8350     |
| Away               | 6     | 66061  | 11010    |
| Neutral            | 2     | 6616   | 3308     |
| Total              | 26    | 222980 | 8576     |
|                    |       |        |          |

<sup>\* =</sup> Conference game
^ = Chicago Invitational Challenge

### 2009-10 Notre Dame Men's Basketball Notre Dame Extended Season Box Score (as of Feb 14, 2010) All games

| RECORD: ALL GAMES CONFERENCE NON-CONFERENCE |       | 0\   | /ERA<br>17-9<br>6-7<br>11-2 |          |      | 15-3<br>5-2<br>10-1 | <u> </u> |         | 1-5<br>1-5<br>0-0 | ;<br>; |      |      | (    | ITRA<br> -1<br> -0<br> -1 | <u>L</u> | _   |       |     |       |      |     |       |           |      |      |
|---|-------|------|-----------------------------|----------|------|---------------------|----------|---------|-------------------|--------|------|------|------|---------------------------|----------|-----|-------|-----|-------|------|-----|-------|-----------|------|------|
| NON COM ENLINCE                             |       |      | 112                         |          |      | 10 1                |          |         |                   | ,      |      |      | ,    |                           |          |     |       |     |       |      |     |       |           |      |      |
|   |       |      |                             | Total    |      | 3-Poin              | t        | F-Thro  | N                 |        | Rebo | unds |      |                           |          |     |       |     |       |      |     |       |           |      |      |
| ## Player                                   | gp-gs | min  | avg                         | fg-fga   | fg%  | 3fg-fga             | 3fg%     | ft-fta  | ft%               | off    | def  | tot  | avg  | pf                        | dq       | a   | a/g   | to  | to/g  | a/to | blk | blk/g | stl stl/g | pts  | avg  |
| 44 HARANGODY, Luke                          | 25-25 | 883  | 35.3                        | 225-464  | .485 | 23-76               | .303     | 129-164 | .787              | 60     | 189  | 249  | 10.0 | 58                        | 0        | 44  | 1.76  | 50  | 2.00  | 0.88 | 19  | 0.76  | 13 0.52   | 602  | 24.1 |
| 21 ABROMAITIS, Tim                          | 26-18 | 779  | 30.0                        | 140-266  | .526 | 73-149              | .490     | 86-98   | .878              | 27     | 98   | 125  | 4.8  | 58                        | 1        | 42  | 1.62  | 33  | 1.27  | 1.27 | 6   | 0.23  | 13 0.50   | 439  | 16.9 |
| 23 HANSBROUGH, Ben                          | 26-26 | 878  | 33.8                        | 95-196   | .485 | 51-110              | .464     | 65-92   | .707              | 21     | 75   | 96   | 3.7  | 61                        | 2        | 125 | 4.81  | 40  | 1.54  | 3.13 | 2   | 0.08  | 25 0.96   | 306  | 11.8 |
| 03 JACKSON, Tory                            | 26-26 | 939  | 36.1                        | 77-200   | .385 | 26-78               | .333     | 47-73   | .644              | 16     | 56   | 72   | 2.8  | 46                        | 1        | 146 | 5.62  | 51  | 1.96  | 2.86 | 4   | 0.15  | 29 1.12   | 227  | 8.7  |
| 01 NASH, Tyrone                             | 26-26 | 644  | 24.8                        | 76-135   | .563 | 0-0                 | .000     | 56-92   | .609              | 60     | 79   | 139  | 5.3  | 78                        | 2        | 38  | 1.46  | 33  | 1.27  | 1.15 | 13  | 0.50  | 17 0.65   | 208  | 8.0  |
| 20 PEOPLES, Jonathan                        | 26-9  | 508  | 19.5                        | 39-94    | .415 | 18-45               | .400     | 12-18   | .667              | 19     | 35   | 54   | 2.1  | 31                        | 0        | 42  | 1.62  | 30  | 1.15  | 1.40 | 5   | 0.19  | 17 0.65   | 108  | 4.2  |
| 34 SCOTT, Carleton                          | 25-0  | 350  | 14.0                        | 33-75    | .440 | 7-27                | .259     | 7-9     | .778              | 31     | 57   | 88   | 3.5  | 34                        | 0        | 24  | 0.96  | 15  | 0.60  | 1.60 | 22  | 0.88  | 8 0.32    | 80   | 3.2  |
| 32 BROOKS, Joey                             | 19-0  | 83   | 4.4                         | 15-31    | .484 | 4-7                 | .571     | 11-16   | .688              | 5      | 4    | 9    | 0.5  | 11                        | 0        | 4   | 0.21  | 5   | 0.26  | 0.80 | 0   | 0.00  | 9 0.47    | 45   | 2.4  |
| 33 BROGHAMMER, Mike                         | 11-0  | 58   | 5.3                         | 9-19     | .474 | 1-4                 | .250     | 3-7     | .429              | 7      | 6    | 13   | 1.2  | 8                         | 0        | 2   | 0.18  | 3   | 0.27  | 0.67 | 1   | 0.09  | 2 0.18    | 22   | 2.0  |
| 45 COOLEY, Jack                             | 15-0  | 51   | 3.4                         | 4-14     | .286 | 0-0                 | .000     | 3-8     | .375              | 14     | 7    | 21   | 1.4  | 6                         | 0        | 1   | 0.07  | 3   | 0.20  | 0.33 | 3   | 0.20  | 1 0.07    | 11   | 0.7  |
| 05 KOPKO, Tom                               | 8-0   | 13   | 1.6                         | 3-6      | .500 | 2-4                 | .500     | 0-0     | .000              | 0      | 0    | 0    | 0.0  | 2                         | 0        | 0   | 0.00  | 1   | 0.13  | 0.00 | 0   | 0.00  | 0 0.00    | 8    | 1.0  |
| 41 ANDREE, Tim                              | 7-0   | 14   | 2.0                         | 2-5      | .400 | 0-0                 | .000     | 0-0     | .000              | 2      | 1    | 3    | 0.4  | 0                         | 0        | 1   | 0.14  | 3   | 0.43  | 0.33 | 0   | 0.00  | 1 0.14    | 4    | 0.6  |
| Total                                       | 26    | 5200 |                             | 718-1505 | .477 | 205-500             | .410     | 419-577 | .726              | 305    | 653  | 958  | 36.8 | 393                       | 6        | 469 | 18.04 | 271 | 10.42 | 1.73 | 75  | 2.88  | 135 5.19  | 2060 | 79.2 |
| Opponents                                   | 26    | 5200 |                             | 686-1559 | .440 | 196-520             | .377     | 302-415 | .728              | 287    | 575  | 862  | 33.2 | 477                       | 14       | 382 | 14.69 | 271 | 10.42 | 1.41 | 87  | 3.35  | 155 5.96  | 1870 | 71.9 |

| Score by Periods | 1st  | 2nd  | Totals |
|------------------|------|------|--------|
| Notre Dame       | 1009 | 1051 | 2060   |
| Opponents        | 844  | 1026 | 1870   |

# 2009-10 Notre Dame Men's Basketball Notre Dame Overall Team Statistics (as of Feb 14, 2010) All games

| TEAM STATISTICS        | ND       | OPP      |
|------------------------|----------|----------|
| SCORING                | 2060     | 1870     |
| Points per game        | 79.2     | 71.9     |
| Scoring margin         | +7.3     | -        |
| FIELD GOALS-ATT        | 718-1505 | 686-1559 |
| Field goal pct         | .477     | .440     |
| 3 POINT FG-ATT         | 205-500  | 196-520  |
| 3-point FG pct         | .410     | .377     |
| 3-pt FG made per game  | 7.9      | 7.5      |
| FREE THROWS-ATT        | 419-577  | 302-415  |
| Free throw pct         | .726     | .728     |
| F-Throws made per game | 16.1     | 11.6     |
| REBOUNDS               | 958      | 862      |
| Rebounds per game      | 36.8     | 33.2     |
| Rebounding margin      | +3.7     | -        |
| ASSISTS                | 469      | 382      |
| Assists per game       | 18.0     | 14.7     |
| TURNOVERS              | 271      | 271      |
| Turnovers per game     | 10.4     | 10.4     |
| Turnover margin        | +0.0     | -        |
| Assist/turnover ratio  | 1.7      | 1.4      |
| STEALS                 | 135      | 155      |
| Steals per game        | 5.2      | 6.0      |
| BLOCKS                 | 75       | 87       |
| Blocks per game        | 2.9      | 3.3      |
| WINNING STREAK         | 0        | -        |
| Home win streak        | 0        | -        |
| ATTENDANCE             | 150303   | 72677    |
| Home games-Avg/Game    | 18-8350  | 6-11010  |
| Neutral site-Avg/Game  | -        | 2-3308   |

| Score by Periods | 1st  | 2nd  | Totals |
|------------------|------|------|--------|
| Notre Dame       | 1009 | 1051 | 2060   |
| Opponents        | 844  | 1026 | 1870   |

### 2009-10 Notre Dame Men's Basketball Notre Dame Team Game-by-Game Comparison (as of Feb 14, 2010) All games

| Opponent         | 1st   | 2nd   | Score  | Mar  | Total FG    | FG Pct    | 3-Pointers  | 3FG Pct   | Free Throws | FT Pct    | Rebo  | unds | Assist | T/Over | Block | Steal | Fouls |
|------------------|-------|-------|--------|------|-------------|-----------|-------------|-----------|-------------|-----------|-------|------|--------|--------|-------|-------|-------|
| NORTH FLORIDA    | 47/16 | 39/49 | 86-65  | +21  | 28-50/27-55 | .560/.491 | 14-25/7-15  | .560/.467 | 16-19/4-5   | .842/.800 | 29/22 | +7   | 21/16  | 11/12  | 4/1   | 7/6   | 8/14  |
| ST. FRANCIS (PA) | 45/38 | 50/34 | 95-72  | +23  | 34-61/26-54 | .557/.481 | 12-23/13-19 | .522/.684 | 15-22/7-10  | .682/.700 | 40/21 | +19  | 20/16  | 13/16  | 4/1   | 8/7   | 13/24 |
| LONG BEACH STATE | 37/35 | 45/27 | 82-62  | +20  | 33-57/26-63 | .579/.413 | 6-15/4-15   | .400/.267 | 10-14/6-11  | .714/.545 | 32/33 | (1)  | 19/13  | 16/17  | 1/0   | 8/9   | 11/15 |
| LIBERTY          | 47/39 | 44/33 | 91-72  | +19  | 31-65/25-51 | .477/.490 | 6-16/7-18   | .375/.389 | 23-33/15-20 | .697/.750 | 38/32 | +6   | 15/12  | 10/19  | 1/3   | 14/4  | 19/22 |
| KENNESAW STATE   | 33/24 | 47/38 | 80-62  | +18  | 27-59/24-67 | .458/.358 | 6-17/9-28   | .353/.321 | 20-33/5-8   | .606/.625 | 53/31 | +22  | 19/13  | 12/7   | 3/1   | 2/6   | 12/22 |
| Northwestern     | 27/30 | 31/42 | 58-72  | (14) | 20-63/24-56 | .317/.429 | 7-31/10-25  | .226/.400 | 11-15/14-16 | .733/.875 | 43/36 | +7   | 15/17  | 7/5    | 3/6   | 3/6   | 19/16 |
| St. Louis        | 27/24 | 37/28 | 64-52  | +12  | 22-44/21-62 | .500/.339 | 3-9/3-17    | .333/.176 | 17-25/7-9   | .680/.778 | 37/33 | +4   | 14/8   | 15/10  | 6/1   | 5/8   | 12/18 |
| IDAHO STATE      | 40/37 | 40/33 | 80-70  | +10  | 32-58/26-51 | .552/.510 | 6-14/6-13   | .429/.462 | 10-16/12-15 | .625/.800 | 31/23 | +8   | 14/16  | 7/11   | 1/2   | 5/3   | 14/13 |
| UCF              | 41/41 | 49/31 | 90-72  | +18  | 32-58/29-57 | .552/.509 | 5-17/5-13   | .294/.385 | 21-25/9-14  | .840/.643 | 32/28 | +4   | 19/13  | 9/13   | 3/1   | 7/7   | 14/22 |
| IUPUI            | 45/22 | 48/48 | 93-70  | +23  | 34-63/24-61 | .540/.393 | 10-23/7-18  | .435/.389 | 15-23/15-17 | .652/.882 | 41/32 | +9   | 22/10  | 10/12  | 10/1  | 6/7   | 14/20 |
| LOYOLA MARYMOUNT | 45/44 | 40/43 | 85-87  | (2)  | 29-64/33-64 | .453/.516 | 10-22/6-16  | .455/.375 | 17-24/15-20 | .708/.750 | 33/40 | (7)  | 20/17  | 6/8    | 1/5   | 3/1   | 14/19 |
| UCLA             | 40/36 | 44/37 | 84-73  | +11  | 30-59/28-57 | .508/.491 | 9-17/9-18   | .529/.500 | 15-19/8-12  | .789/.667 | 36/27 | +9   | 18/16  | 12/11  | 0/3   | 7/11  | 11/17 |
| BUCKNELL         | 49/22 | 52/47 | 101-69 | +32  | 37-61/25-73 | .607/.342 | 11-21/9-26  | .524/.346 | 16-18/10-16 | .889/.625 | 46/30 | +16  | 28/12  | 17/9   | 9/2   | 3/10  | 16/16 |
| PROVIDENCE       | 53/32 | 40/46 | 93-78  | +15  | 31-65/31-76 | .477/.408 | 11-22/7-26  | .500/.269 | 20-33/9-13  | .606/.692 | 48/41 | +7   | 21/9   | 13/11  | 4/6   | 5/5   | 13/23 |
| Connecticut      | 32/34 | 38/48 | 70-82  | (12) | 28-70/30-60 | .400/.500 | 8-22/3-12   | .364/.250 | 6-8/19-23   | .750/.826 | 35/42 | (7)  | 17/22  | 12/13  | 1/11  | 8/6   | 20/13 |
| USF              | 33/33 | 41/40 | 74-73  | +1   | 25-61/27-51 | .410/.529 | 7-16/5-13   | .438/.385 | 17-20/14-17 | .850/.824 | 34/30 | +4   | 14/9   | 9/11   | 2/8   | 3/6   | 14/14 |
| WEST VIRGINIA    | 45/25 | 25/43 | 70-68  | +2   | 23-43/27-72 | .535/.375 | 7-13/12-37  | .538/.324 | 17-24/2-4   | .708/.500 | 32/39 | (7)  | 21/19  | 9/5    | 2/1   | 2/5   | 13/19 |
| Cincinnati       | 32/25 | 26/35 | 58-60  | (2)  | 22-54/21-65 | .407/.323 | 5-17/5-21   | .294/.238 | 9-19/13-18  | .474/.722 | 31/50 | (19) | 10/7   | 5/8    | 2/0   | 5/2   | 15/17 |
| SYRACUSE         | 32/39 | 39/45 | 71-84  | (13) | 26-67/26-53 | .388/.491 | 8-30/8-17   | .267/.471 | 11-13/24-31 | .846/.774 | 35/38 | (3)  | 22/19  | 11/11  | 1/5   | 4/5   | 23/14 |
| DEPAUL           | 37/27 | 50/50 | 87-77  | +10  | 26-59/31-68 | .441/.456 | 7-18/10-26  | .389/.385 | 28-37/5-8   | .757/.625 | 42/35 | +7   | 22/14  | 2/5    | 2/5   | 2/2   | 11/25 |
| Villanova        | 40/41 | 32/49 | 72-90  | (18) | 23-51/29-60 | .451/.483 | 7-22/10-24  | .318/.417 | 19-30/22-28 | .633/.786 | 33/37 | (4)  | 18/20  | 14/11  | 6/2   | 6/7   | 22/23 |
| Rutgers          | 35/33 | 38/41 | 73-74  | (1)  | 28-68/24-60 | .412/.400 | 8-19/8-22   | .421/.364 | 9-10/18-26  | .900/.692 | 37/46 | (9)  | 15/10  | 7/12   | 1/8   | 9/5   | 20/11 |
| CINCINNATI       | 40/27 | 43/38 | 83-65  | +18  | 29-61/21-55 | .475/.382 | 7-20/7-28   | .350/.250 | 18-24/16-20 | .750/.800 | 41/32 | +9   | 25/14  | 9/10   | 1/3   | 3/5   | 17/21 |
| USF              | 34/34 | 31/28 | 65-62  | +3   | 21-51/24-58 | .412/.414 | 6-15/4-14   | .400/.286 | 17-21/10-20 | .810/.500 | 39/32 | +7   | 12/17  | 8/5    | 4/4   | 2/7   | 15/18 |
| Seton Hall       | 39/49 | 48/41 | 87-90  | (3)  | 27-50/33-60 | .540/.550 | 10-19/12-19 | .526/.632 | 23-27/12-19 | .852/.632 | 32/25 | +7   | 14/23  | 14/8   | 1/5   | 4/9   | 18/19 |
| ST. JOHN'S       | 34/37 | 34/32 | 68-69  | (1)  | 20-43/24-50 | .465/.480 | 9-17/10-20  | .529/.500 | 19-25/11-15 | .760/.733 | 28/27 | +1   | 14/20  | 13/11  | 2/2   | 4/6   | 15/22 |

Note: Game totals are displayed in the format TEAM/OPPONENT for each category

# 2009-10 Notre Dame Men's Basketball Notre Dame Points-Rebounds-Assists (as of Feb 14, 2010) All games

|                  |          |        |   | 01         | 03         | 05         | 20         | 21         | 23         | 32         |
|------------------|----------|--------|---|------------|------------|------------|------------|------------|------------|------------|
| Opponent         | Date     | Score  |   | NASH,TYRON | JACKSON,TO | KOPKO,TOM  | PEOPLES,JO | ABROMAITIS | HANSBROUGH | BROOKS,JOE |
| NORTH FLORIDA    | 11-14-09 | 86-65  | W | 4-3-1      | 9-2-7      | 0-0-0      | 11-3-3     | 13-4-0     | 19-2-4     | 2-0-0      |
| ST. FRANCIS (PA) | 11-16-09 | 95-72  | W | 11-3-0     | 9-7-9      | DNP        | 4-1-0      | 17-5-2     | 18-4-7     | 2-0-0      |
| LONG BEACH STATE | 11-19-09 | 82-62  | W | 6-3-2      | 13-4-4     | DNP        | 10-4-3     | 11-4-1     | 11-3-7     | 0-0-0      |
| LIBERTY          | 11-22-09 | 91-72  | W | 12-2-1     | 9-4-4      | 2-0-0      | 8-1-3      | 12-2-2     | 6-2-2      | 4-4-0      |
| KENNESAW STATE   | 11-24-09 | 80-62  | W | 3-4-3      | 8-5-5      | 0-0-0      | 8-3-1      | 14-2-0     | 5-2-4      | 1-1-0      |
| vs Northwestern  | 11-27-09 | 58-72  | L | 2-5-1      | 11-2-4     | 0-0-0      | 0-2-3      | 13-5-1     | 4-4-5      | 0-0-0      |
| vs St. Louis     | 11-28-09 | 64-52  | W | 6-10-1     | 7-2-2      | DNP        | 5-6-2      | 12-4-0     | 14-3-5     | DNP        |
| IDAHO STATE      | 12-1-09  | 80-70  | W | 7-4-1      | 8-1-3      | 0-0-0      | 0-0-4      | 9-4-0      | 14-3-3     | 4-0-0      |
| UCF              | 12-6-09  | 90-72  | W | 7-5-1      | 4-2-9      | 0-0-0      | 0-1-1      | 31-4-2     | 11-1-4     | 0-0-0      |
| IUPUI            | 12-9-09  | 93-70  | W | 8-5-1      | 5-2-4      | 3-0-0      | 6-6-3      | 18-2-3     | 22-3-5     | 5-1-0      |
| LOYOLA MARYMOUNT | 12-12-09 | 85-87  | L | 13-9-3     | 7-1-5      | DNP        | 0-0-0      | 23-5-1     | 14-3-9     | DNP        |
| UCLA             | 12-19-09 | 84-73  | W | 11-8-2     | 10-6-7     | DNP        | 9-3-1      | 17-5-2     | 14-3-4     | DNP        |
| BUCKNELL         | 12-22-09 | 101-69 | W | 5-7-2      | 6-2-2      | 3-0-0      | 7-3-6      | 15-4-2     | 16-2-5     | 12-0-2     |
| PROVIDENCE       | 12-30-09 | 93-78  | W | 8-8-0      | 11-2-7     | DNP        | 23-6-2     | 22-7-1     | 10-8-10    | DNP        |
| at Connecticut   | 1-2-10   | 70-82  | L | 11-8-2     | 6-3-8      | DNP        | 0-1-1      | 8-4-1      | 14-3-2     | 0-1-1      |
| at USF           | 1-5-10   | 74-73  | W | 11-7-2     | 11-3-3     | DNP        | 0-1-1      | 10-4-3     | 3-2-3      | DNP        |
| WEST VIRGINIA    | 1-9-10   | 70-68  | W | 13-6-1     | 5-2-7      | DNP        | 0-1-1      | 17-8-2     | 6-9-10     | 5-0-0      |
| at Cincinnati    | 1-16-10  | 58-60  | L | 0-0-1      | 12-3-3     | DNP        | 3-1-0      | 16-8-0     | 8-1-5      | 0-1-0      |
| SYRACUSE         | 1-18-10  | 71-84  | L | 1-2-0      | 2-1-15     | DNP        | 0-2-0      | 26-2-3     | 9-1-2      | DNP        |
| DEPAUL           | 1-23-10  | 87-77  | W | 13-10-2    | 5-2-7      | DNP        | 0-0-1      | 30-6-3     | 15-10-7    | 0-1-0      |
| at Villanova     | 1-27-10  | 72-90  | L | 12-6-2     | 6-0-7      | DNP        | 8-3-2      | 16-5-2     | 7-1-2      | 2-0-1      |
| at Rutgers       | 1-30-10  | 73-74  | L | 6-1-2      | 11-6-3     | DNP        | 2-1-1      | 17-10-2    | 18-5-5     | 0-0-0      |
| CINCIŇNATI       | 2-4-10   | 83-65  | W | 4-6-1      | 1-3-8      | DNP        | 2-1-1      | 22-3-4     | 12-8-9     | 3-0-0      |
| USF              | 2-7-10   | 65-62  | W | 5-8-1      | 18-2-4     | DNP        | 2-1-1      | 8-4-2      | 13-6-2     | DNP        |
| at Seton Hall    | 2-11-10  | 87-90  | L | 13-6-1     | 25-0-6     | DNP        | 0-2-1      | 18-8-2     | 10-3-1     | 3-0-0      |
| ST. JOHN'S       | 2-14-10  | 68-69  | L | 16-3-4     | 8-5-3      | DNP        | 0-1-0      | 24-6-1     | 13-4-3     | 2-0-0      |
|                  |          |        |   |            |            |            |            |            |            |            |
|                  |          |        |   | 33         | 34         | 41         | 44         | 45         |            |            |
| Opponent         | Date     | Score  |   | BROGHAMME  | SCOTT,CARL | ANDREE,TIM | HARANGODY, | COOLEY,JAC | _          |            |
| NORTH FLORIDA    | 11-14-09 | 86-65  | W | 5-2-0      | 4-1-1      | 0-0-0      | 19-7-4     | 0-2-1      |            |            |
| ST. FRANCIS (PA) | 11-16-09 | 95-72  | W | 2-0-0      | 5-4-0      | DNP        | 27-9-2     | 0-1-0      |            |            |
| LONG BEACH STATE | 11-19-09 | 82-62  | W | 0-0-0      | 2-0-0      | DNP        | 29-12-2    | 0-0-0      |            |            |
| LIBERTY          | 11-22-09 | 91-72  | W | 0-3-0      | 4-6-2      | 0-0-0      | 32-9-1     | 2-3-0      |            |            |
| KENNESAW STATE   | 11-24-09 | 80-62  | W | 1-1-0      | 7-11-2     | 2-2-0      | 29-15-4    | 2-4-0      |            |            |

| Opponent         | Date     | Score  |   | BROGHAMME | SCOTT,CARL | ANDREE,TIM | HARANGODY, | COOLEY,JAC |
|------------------|----------|--------|---|-----------|------------|------------|------------|------------|
| NORTH FLORIDA    | 11-14-09 | 86-65  | W | 5-2-0     | 4-1-1      | 0-0-0      | 19-7-4     | 0-2-1      |
| ST. FRANCIS (PA) | 11-16-09 | 95-72  | W | 2-0-0     | 5-4-0      | DNP        | 27-9-2     | 0-1-0      |
| LONG BEACH STATE | 11-19-09 | 82-62  | W | 0-0-0     | 2-0-0      | DNP        | 29-12-2    | 0-0-0      |
| LIBERTY          | 11-22-09 | 91-72  | W | 0-3-0     | 4-6-2      | 0-0-0      | 32-9-1     | 2-3-0      |
| KENNESAW STATE   | 11-24-09 | 80-62  | W | 1-1-0     | 7-11-2     | 2-2-0      | 29-15-4    | 2-4-0      |
| vs Northwestern  | 11-27-09 | 58-72  | L | 0-0-0     | 7-8-1      | DNP        | 21-9-0     | 0-1-0      |
| vs St. Louis     | 11-28-09 | 64-52  | W | DNP       | 2-2-1      | DNP        | 18-9-3     | DNP        |
| IDAHO STATE      | 12-1-09  | 80-70  | W | 3-3-1     | 8-2-1      | 0-0-0      | 27-12-1    | 0-0-0      |
| UCF              | 12-6-09  | 90-72  | W | 2-1-0     | 6-7-1      | 0-0-0      | 29-7-1     | 0-0-0      |
| IUPUI            | 12-9-09  | 93-70  | W | 4-0-1     | 4-4-1      | 0-1-0      | 16-11-4    | 2-2-0      |
| LOYOLA MARYMOUNT | 12-12-09 | 85-87  | L | DNP       | 4-1-0      | DNP        | 24-11-2    | DNP        |
| UCLA             | 12-19-09 | 84-73  | W | DNP       | 0-3-1      | DNP        | 23-7-1     | DNP        |
| BUCKNELL         | 12-22-09 | 101-69 | W | 5-3-0     | 5-5-3      | 2-0-1      | 20-11-5    | 5-8-0      |
| PROVIDENCE       | 12-30-09 | 93-78  | W | DNP       | 0-0-0      | DNP        | 19-13-1    | DNP        |
| at Connecticut   | 1-2-10   | 70-82  | L | 0-0-0     | 0-1-2      | DNP        | 31-9-0     | 0-0-0      |
| at USF           | 1-5-10   | 74-73  | W | DNP       | 3-5-1      | DNP        | 36-6-1     | DNP        |
| WEST VIRGINIA    | 1-9-10   | 70-68  | W | DNP       | DNP        | DNP        | 24-5-0     | DNP        |
| at Cincinnati    | 1-16-10  | 58-60  | L | DNP       | 5-3-0      | DNP        | 14-11-1    | DNP        |
| SYRACUSE         | 1-18-10  | 71-84  | L | DNP       | 2-9-2      | DNP        | 31-14-0    | DNP        |
| DEPAUL           | 1-23-10  | 87-77  | W | DNP       | 0-1-0      | DNP        | 24-11-2    | DNP        |
| at Villanova     | 1-27-10  | 72-90  | L | DNP       | 0-2-1      | DNP        | 21-9-1     | 0-0-0      |
| at Rutgers       | 1-30-10  | 73-74  | L | DNP       | 0-0-0      | DNP        | 19-7-2     | DNP        |
| CINCINNATI       | 2-4-10   | 83-65  | W | DNP       | 2-2-0      | DNP        | 37-14-2    | 0-0-0      |
| USF              | 2-7-10   | 65-62  | W | DNP       | 0-1-0      | DNP        | 19-15-2    | 0-0-0      |
| at Seton Hall    | 2-11-10  | 87-90  | L | DNP       | 5-4-1      | DNP        | 13-6-2     | DNP        |
| ST. JOHN'S       | 2-14-10  | 68-69  | L | DNP       | 5-6-3      | DNP        | DNP        | 0-0-0      |

# 2009-10 Notre Dame Men's Basketball Notre Dame Team High/Low Analysis (as of Feb 14, 2010) All games

### **Notre Dame - TEAM GAME HIGHS**

| POINTS                | 101  |         | BUCKNELL (12-22-09)         |
|-----------------------|------|---------|-----------------------------|
|                       | 95   |         | ST. FRANCIS (PA) (11-16-09) |
|                       | 93   |         | PROVIDENCE (12-30-09)       |
|                       | 93   |         | IUPUI (12-9-09)             |
|                       | 91   |         | LIBERTY (11-22-09)          |
| FIELD GOALS MADE      | 37   |         | BUCKNELL (12-22-09)         |
|                       | 34   |         | IUPUI (12-9-09)             |
|                       | 34   |         | ST. FRANCIS (PA) (11-16-09) |
| FIELD GOAL ATTEMPTS   | 70   |         | at Connecticut (1-2-10)     |
|                       | 68   |         | at Rutgers (1-30-10)        |
| FIELD GOAL PERCENTAGE | .607 | (37-61) | BUCKNELL (12-22-09)         |
|                       | .579 | (33-57) | LONG BEACH STATE (11-19-09) |
| 3 PT FIELD GOALS MADE | 14   | ,       | NORTH FLORIDA (11-14-09)    |
|                       | 12   |         | ST. FRANCIS (PA) (11-16-09) |
| 3 PT FG ATTEMPTS      | 31   |         | vs Northwestern (11-27-09)  |
|                       | 30   |         | SYRACUSE (1-18-10)          |
| 3 PT FG PERCENTAGE    | .560 | (14-25) | NORTH FLORIDA (11-14-09)    |
|                       | .538 | (7-13)  | WEST VIRGINIA (1-9-10)      |
| FREE THROWS MADE      | 28   | ,       | DEPAUL (1-23-10)            |
|                       | 23   |         | at Seton Hall (2-11-10)     |
|                       | 23   |         | LIBERTY (11-22-09)          |
| FREE THROW ATTEMPTS   | 37   |         | DEPAUL (1-23-10)            |
|                       | 33   |         | PROVIDENCE (12-30-09)       |
|                       | 33   |         | KENNESAW STATE (11-24-09)   |
|                       | 33   |         | LIBERTY (11-22-09)          |
| FREE THROW PERCENTAGE | .900 | (9-10)  | at Rutgers (1-30-10)        |
|                       | .889 | (16-18) | BUCKNELL (12-22-09)         |
| REBOUNDS              | 53   |         | KENNESAW STATE (11-24-09)   |
|                       | 48   |         | PROVIDENCE (12-30-09)       |
| ASSISTS               | 28   |         | BUCKNELL (12-22-09)         |
|                       | 25   |         | CINCINNATI (2-4-10)         |
| STEALS                | 14   |         | LIBERTY (11-22-09)          |
|                       | 9    |         | at Rutgers (1-30-10)        |
| BLOCKED SHOTS         | 10   |         | IUPUI (12-9-09)             |
|                       | 9    |         | BUCKNELL (12-22-09)         |
| TURNOVERS             | 17   |         | BUCKNELL (12-22-09)         |
|                       | 16   |         | LONG BEACH STATE (11-19-09) |
| FOULS                 | 23   |         | SYRACUSE (1-18-10)          |
|                       | 22   |         | at Villanova (1-27-10)      |

# 2009-10 Notre Dame Men's Basketball Notre Dame High/Low Analysis (as of Feb 14, 2010) All games

# Opponent - GAME HIGHS

| POINTS                | 90   |         | at Seton Hall (2-11-10)     |
|-----------------------|------|---------|-----------------------------|
|                       | 90   |         | at Villanova (1-27-10)      |
|                       | 87   |         | LOYOLA MARYMOUNT (12-12-09) |
|                       | 84   |         | SYRACUSE (1-18-10)          |
|                       | 82   |         | at Connecticut (1-2-10)     |
| FIELD GOALS MADE      | 33   |         | at Seton Hall (2-11-10)     |
|                       | 33   |         | LOYOLA MARYMOUNT (12-12-09) |
| FIELD GOAL ATTEMPTS   | 76   |         | PROVIDENCE (12-30-09)       |
|                       | 73   |         | BUCKNELL (12-22-09)         |
| FIELD GOAL PERCENTAGE | .550 | (33-60) | at Seton Hall (2-11-10)     |
|                       | .529 | (27-51) | at USF (1-5-10)             |
| 3 PT FIELD GOALS MADE | 13   |         | ST. FRANCIS (PA) (11-16-09) |
|                       | 12   |         | at Seton Hall (2-11-10)     |
|                       | 12   |         | WEST VIRGINIA (1-9-10)      |
| 3 PT FG ATTEMPTS      | 37   |         | WEST VIRGINIA (1-9-10)      |
|                       | 28   |         | CINCINNATI (2-4-10)         |
|                       | 28   |         | KENNESAW STATE (11-24-09)   |
| 3 PT FG PERCENTAGE    | .684 | (13-19) | ST. FRANCIS (PA) (11-16-09) |
|                       | .632 | (12-19) | at Seton Hall (2-11-10)     |
| FREE THROWS MADE      | 24   |         | SYRACUSE (1-18-10)          |
|                       | 22   |         | at Villanova (1-27-10)      |
| FREE THROW ATTEMPTS   | 31   |         | SYRACUSE (1-18-10)          |
|                       | 28   |         | at Villanova (1-27-10)      |
| FREE THROW PERCENTAGE | .882 | (15-17) | IUPUI (12-9-09)             |
|                       | .875 | (14-16) | vs Northwestern (11-27-09)  |
| REBOUNDS              | 50   |         | at Cincinnati (1-16-10)     |
|                       | 46   |         | at Rutgers (1-30-10)        |
| ASSISTS               | 23   |         | at Seton Hall (2-11-10)     |
|                       | 22   |         | at Connecticut (1-2-10)     |
| STEALS                | 11   |         | UCLA (12-19-09)             |
|                       | 10   |         | BUCKNELL (12-22-09)         |
| BLOCKED SHOTS         | 11   |         | at Connecticut (1-2-10)     |
|                       | 8    |         | at Rutgers (1-30-10)        |
|                       | 8    |         | at USF (1-5-10)             |
| TURNOVERS             | 19   |         | LIBERTY (11-22-09)          |
|                       | 17   |         | LONG BEACH STATE (11-19-09) |
| FOULS                 | 25   |         | DEPAUL (1-23-10)            |
|                       | 24   |         | ST. FRANCIS (PA) (11-16-09) |
|                       |      |         |                             |

# 2009-10 Notre Dame Men's Basketball Notre Dame High/Low Analysis (as of Feb 14, 2010) All games

### **Notre Dame - GAME LOWS**

| POINTS                | 58   |         | vs Northwestern (11-27-09)                  |
|-----------------------|------|---------|---|
|                       | 58   |         | at Cincinnati (1-16-10)                     |
|                       | 64   |         | vs St. Louis (11-28-09)                     |
|                       | 65   |         | USF (2-7-10)                                |
|                       | 68   |         | ST. JOHN'S (2-14-10)                        |
| FIELD GOALS MADE      | 20   |         | vs Northwestern (11-27-09)                  |
|                       | 20   |         | ST. JOHN'S (2-14-10)                        |
| FIELD GOAL ATTEMPTS   | 43   |         | WEST VIRGINIA (1-9-10)                      |
|                       | 43   |         | ST. JOHN'S (2-14-10)                        |
| FIELD GOAL PERCENTAGE | .317 | (20-63) | vs Northwestern (11-27-09)                  |
|                       | .388 | (26-67) | SYRACUSE (1-18-10)                          |
| 3 PT FIELD GOALS MADE | 3    |         | vs St. Louis (11-28-09)                     |
|                       | 5    |         | UCF (12-6-09)                               |
|                       | 5    |         | at Cincinnati (1-16-10)                     |
| 3 PT FG ATTEMPTS      | 9    |         | vs St. Louis (11-28-09)                     |
|                       | 13   |         | WEST VIRGINIA (1-9-10)                      |
| 3 PT FG PERCENTAGE    | .226 | (7-31)  | vs Northwestern (11-27-09)                  |
|                       | .267 | (8-30)  | SYRACUSE (1-18-10)                          |
| FREE THROWS MADE      | 6    |         | at Connecticut (1-2-10)                     |
|                       | 9    |         | at Cincinnati (1-16-10)                     |
|                       | 9    |         | at Rutgers (1-30-10)                        |
| FREE THROW ATTEMPTS   | 8    |         | at Connecticut (1-2-10)                     |
|                       | 10   |         | at Rutgers (1-30-10)                        |
| FREE THROW PERCENTAGE | .474 | (9-19)  | at Cincinnati (1-16-10)                     |
|                       | .606 | (20-33) | KENNESAW STATE (11-24-09)                   |
|                       | .606 | (20-33) | PROVIDENCE (12-30-09)                       |
| REBOUNDS              | 28   |         | ST. JOHN'S (2-14-10)                        |
|                       | 29   |         | NORTH FLORIDA (11-14-09)                    |
| ASSISTS               | 10   |         | at Cincinnati (1-16-10)                     |
|                       | 12   |         | USF (2-7-10)                                |
| STEALS                | 2    |         | KENNESAW STATE (11-24-09)                   |
|                       | 2    |         | WEST VIRGINIA (1-9-10)                      |
|                       | 2    |         | DEPAUL (1-23-10)                            |
| DI GOLIET GLIGTO      | 2    |         | USF (2-7-10)                                |
| BLOCKED SHOTS         | 0    |         | UCLA (12-19-09)                             |
|                       | 1    |         | LONG BEACH STATE (11-19-09)                 |
|                       | 1    |         | LIBERTY (11-22-09)                          |
|                       | 1    |         | IDAHO STATE (12-1-09)                       |
|                       | 1    |         | LOYOLA MARYMOUNT (12-12-09)                 |
|                       | 1    |         | at Connecticut (1-2-10)                     |
|                       | 1    |         | SYRACUSE (1-18-10)                          |
|                       | 1    |         | at Rutgers (1-30-10)                        |
|                       | 1    |         | CINCINNATI (2-4-10)                         |
| TURNOVERS             | 1    |         | at Seton Hall (2-11-10)                     |
| IUNINUVERS            | 5    |         | DEPAUL (1-23-10)<br>at Cincinnati (1-16-10) |
| FOULS                 | 8    |         | NORTH FLORIDA (11-14-09)                    |
| I OULS                | 11   |         | LONG BEACH STATE (11-19-09)                 |
|                       | 11   |         | UCLA (12-19-09)                             |
|                       | 11   |         | DEPAUL (1-23-10)                            |
|                       | 11   |         | DLI AUL (1-20-10)                           |

# 2009-10 Notre Dame Men's Basketball Notre Dame High/Low Analysis (as of Feb 14, 2010) All games

# Opponent - GAME LOWS

| POINTS                | 52   |         | vs St. Louis (11-28-09)     |
|-----------------------|------|---------|-----------------------------|
|                       | 60   |         | at Cincinnati (1-16-10)     |
|                       | 62   |         | LONG BEACH STATE (11-19-09) |
|                       | 62   |         | KENNESAW STATE (11-24-09)   |
|                       | 62   |         | USF (2-7-10)                |
| FIELD GOALS MADE      | 21   |         | vs St. Louis (11-28-09)     |
|                       | 21   |         | at Cincinnati (1-16-10)     |
|                       | 21   |         | CINCINNATI (2-4-10)         |
| FIELD GOAL ATTEMPTS   | 50   |         | ST. JOHN'S (2-14-10)        |
|                       | 51   |         | LIBERTY (11-22-09)          |
|                       | 51   |         | IDAHO STATE (12-1-09)       |
|                       | 51   |         | at USF (1-5-10)             |
| FIELD GOAL PERCENTAGE | .323 | (21-65) | at Cincinnati (1-16-10)     |
|                       | .339 | (21-62) | vs St. Louis (11-28-09)     |
| 3 PT FIELD GOALS MADE | 3    |         | vs St. Louis (11-28-09)     |
|                       | 3    |         | at Connecticut (1-2-10)     |
| 3 PT FG ATTEMPTS      | 12   |         | at Connecticut (1-2-10)     |
|                       | 13   |         | IDAHO STATE (12-1-09)       |
|                       | 13   |         | UCF (12-6-09)               |
|                       | 13   |         | at USF (1-5-10)             |
| 3 PT FG PERCENTAGE    | .176 | (3-17)  | vs St. Louis (11-28-09)     |
|                       | .238 | (5-21)  | at Cincinnati (1-16-10)     |
| FREE THROWS MADE      | 2    | ,       | WEST VIRGINIA (1-9-10)      |
|                       | 4    |         | NORTH FLORIDA (11-14-09)    |
| FREE THROW ATTEMPTS   | 4    |         | WEST VIRGINIA (1-9-10)      |
|                       | 5    |         | NORTH FLORIDA (11-14-09)    |
| FREE THROW PERCENTAGE | .500 | (2-4)   | WEST VIRGINIA (1-9-10)      |
|                       | .500 | (10-20) | USF (2-7-10)                |
| REBOUNDS              | 21   | ,       | ST. FRANCIS (PA) (11-16-09) |
|                       | 22   |         | NORTH FLORIDA (11-14-09)    |
| ASSISTS               | 7    |         | at Cincinnati (1-16-10)     |
|                       | 8    |         | vs St. Louis (11-28-09)     |
| STEALS                | 1    |         | LOYOLA MARYMOUNT (12-12-09) |
|                       | 2    |         | at Cincinnati (1-16-10)     |
|                       | 2    |         | DEPAUL (1-23-10)            |
| BLOCKED SHOTS         | 0    |         | LONG BEACH STATE (11-19-09) |
|                       | 0    |         | at Cincinnati (1-16-10)     |
| TURNOVERS             | 5    |         | vs Northwestern (11-27-09)  |
|                       | 5    |         | WEST VIRGINIA (1-9-10)      |
|                       | 5    |         | DEPAUL (1-23-10)            |
|                       | 5    |         | USF (2-7-10)                |
| FOULS                 | 11   |         | at Rutgers (1-30-10)        |
|                       | 13   |         | IDAHO STATE (12-1-09)       |
|                       | 13   |         | at Connecticut (1-2-10)     |
|                       |      |         |                             |

# 2009-10 Notre Dame Men's Basketball Notre Dame Player High/Low Analysis (as of Feb 14, 2010) All games

### **Notre Dame - INDIVIDUAL GAME HIGHS**

| Points                   | 37    |         | HARANGODY, Luke vs Cincinnati (2-4-10)         |
|--------------------------|-------|---------|--|
| 1 Onto                   | 36    |         | HARANGODY, Luke at USF (1-5-10)                |
|                          | 32    |         | HARANGODY, Luke vs Liberty (11-22-09)          |
|                          | 31    |         | HARANGODY, Luke vs Syracuse (1-18-10)          |
|                          | 31    |         | HARANGODY, Luke at Connecticut (1-2-10)        |
|                          | 31    |         | ABROMAITIS, Tim vs UCF (12-6-09)               |
| Field Goals Made         | 15    |         | HARANGODY, Luke vs Cincinnati (2-4-10)         |
| Tiola Coale Made         | 14    |         | HARANGODY, Luke at Connecticut (1-2-10)        |
| Field Goal Att.          | 27    |         | HARANGODY, Luke at Connecticut (1-2-10)        |
| riola Coarria.           | 26    |         | HARANGODY, Luke at Rutgers (1-30-10)           |
|                          | 26    |         | HARANGODY, Luke vs Syracuse (1-18-10)          |
| FG Pct (min 5 made)      | 1.000 | (5-5)   | NASH, Tyrone vs West Virginia (1-9-10)         |
| r or or (minro mado)     | .857  | (6-7)   | PEOPLES, Jonathan vs Providence (12-30-09)     |
| 3-Point FG Made          | 5     | (0.)    | ABROMAITIS, Tim vs DePaul (1-23-10)            |
| o i omi i o mado         | 5     |         | ABROMAITIS, Tim vs Syracuse (1-18-10)          |
|                          | 5     |         | ABROMAITIS, Tim vs Providence (12-30-09)       |
|                          | 5     |         | PEOPLES, Jonathan vs Providence (12-30-09)     |
|                          | 5     |         | HANSBROUGH, Ben vs North Florida (11-14-09)    |
| 3-Point FG Att.          | 11    |         | ABROMAITIS, Tim vs Syracuse (1-18-10)          |
| o i omi i o i ii.        | 9     |         | HANSBROUGH, Ben vs Cincinnati (2-4-10)         |
|                          | 9     |         | ABROMAITIS, Tim vs DePaul (1-23-10)            |
|                          | 9     |         | ABROMAITIS, Tim vs Northwestern (11-27-09)     |
| 3-Pt FG Pct (min 2 made) | 1.000 | (5-5)   | PEOPLES, Jonathan vs Providence (12-30-09)     |
| or tror of (min 2 made)  | 1.000 | (5-5)   | HANSBROUGH, Ben vs North Florida (11-14-09)    |
|                          | 1.000 | (3-3)   | ABROMAITIS, Tim vs Long Beach State (11-19-09) |
|                          | 1.000 | (2-2)   | HARANGODY, Luke vs Idaho State (12-1-09)       |
|                          | 1.000 | (2-2)   | HARANGODY, Luke vs Liberty (11-22-09)          |
| Free Throws Made         | 1.000 | (2 2)   | ABROMAITIS, Tim at Seton Hall (2-11-10)        |
| 1100 Tillowo Mado        | 10    |         | HARANGODY, Luke vs Liberty (11-22-09)          |
| Free Throw Att.          | 14    |         | HARANGODY, Luke vs Providence (12-30-09)       |
|                          | 12    |         | ABROMAITIS, Tim at Seton Hall (2-11-10)        |
| FT Pct (min 3 made)      | 1.000 | (12-12) | ABROMAITIS, Tim at Seton Hall (2-11-10)        |
| or ( oaao)               | 1.000 | (10-10) | HARANGODY, Luke vs Liberty (11-22-09)          |
|                          | 1.000 | (9-9)   | HARANGODY, Luke vs North Florida (11-14-09)    |
|                          | 1.000 | (8-8)   | HARANGODY, Luke vs USF (2-7-10)                |
|                          | 1.000 | (7-7)   | ABROMAITIS, Tim vs Cincinnati (2-4-10)         |
|                          | 1.000 | (7-7)   | HARANGODY, Luke vs UCF (12-6-09)               |
|                          | 1.000 | (6-6)   | ABROMAITIS, Tim vs West Virginia (1-9-10)      |
|                          | 1.000 | (6-6)   | BROOKS, Joey vs Bucknell (12-22-09)            |
|                          | 1.000 | (5-5)   | ABROMAITIS, Tim vs St. Louis (11-28-09)        |
|                          | 1.000 | (4-4)   | HARANGODY, Luke at Seton Hall (2-11-10)        |
|                          | 1.000 | (4-4)   | HARANGODY, Luke vs Syracuse (1-18-10)          |
|                          | 1.000 | (4-4)   | HARANGODY, Luke vs West Virginia (1-9-10)      |
|                          | 1.000 | (4-4)   | JACKSON, Tory at USF (1-5-10)                  |
|                          | 1.000 | (4-4)   | HARANGODY, Luke vs Bucknell (12-22-09)         |
|                          | 1.000 | (4-4)   | HANSBROUGH, Ben vs Bucknell (12-22-09)         |
|                          | 1.000 | (4-4)   | ABROMAITIS, Tim vs UCLA (12-19-09)             |
|                          | 1.000 | (4-4)   | HANSBROUGH, Ben vs North Florida (11-14-09)    |
|                          | 1.000 | (3-3)   | HANSBROUGH, Ben at Rutgers (1-30-10)           |
|                          | 1.000 | (3-3)   | HANSBROUGH, Ben vs Syracuse (1-18-10)          |
|                          | 1.000 | (3-3)   | HANSBROUGH, Ben vs Liberty (11-22-09)          |
|                          | 1.000 | (3-3)   | HARANGODY, Luke vs Long Beach State (11-19-09) |
| Rebounds                 | 15    | ()      | HARANGODY, Luke vs USF (2-7-10)                |
|                          | . •   |         | , ( /- /- /- /- /- /- /- /- /- /- /- /         |

|               | 15 | HARANGODY, Luke vs Kennesaw State (11-24-09)     |
|---------------|----|--|
| Assists       | 15 | JACKSON, Tory vs Syracuse (1-18-10)              |
|               | 10 | HANSBROUGH, Ben vs West Virginia (1-9-10)        |
|               | 10 | HANSBROUGH, Ben vs Providence (12-30-09)         |
| Steals        | 4  | HANSBROUGH, Ben at Rutgers (1-30-10)             |
|               | 3  | NASH, Tyrone at Rutgers (1-30-10)                |
|               | 3  | HANSBROUGH, Ben vs UCLA (12-19-09)               |
|               | 3  | HANSBROUGH, Ben vs UCF (12-6-09)                 |
|               | 3  | JACKSON, Tory vs Liberty (11-22-09)              |
|               | 3  | JACKSON, Tory vs Long Beach State (11-19-09)     |
|               | 3  | PEOPLES, Jonathan vs St. Francis (PA) (11-16-09) |
|               | 3  | JACKSON, Tory vs St. Francis (PA) (11-16-09)     |
|               | 3  | NASH, Tyrone vs North Florida (11-14-09)         |
| Blocked Shots | 5  | HARANGODY, Luke vs IUPUI (12-9-09)               |
|               | 4  | SCOTT, Carleton vs Bucknell (12-22-09)           |
| Turnovers     | 6  | JACKSON, Tory at Seton Hall (2-11-10)            |
|               | 5  | JACKSON, Tory vs St. John's (2-14-10)            |
|               | 5  | ABROMAITIS, Tim vs Providence (12-30-09)         |
|               | 5  | JACKSON, Tory vs UCLA (12-19-09)                 |
|               | 5  | PEOPLES, Jonathan vs Kennesaw State (11-24-09)   |
|               | 5  | HARANGODY, Luke vs Long Beach State (11-19-09)   |
| Fouls         | 5  | NASH, Tyrone at Seton Hall (2-11-10)             |
|               | 5  | ABROMAITIS, Tim vs Cincinnati (2-4-10)           |
|               | 5  | JACKSON, Tory at Rutgers (1-30-10)               |
|               | 5  | HANSBROUGH, Ben at Villanova (1-27-10)           |
|               | 5  | NASH, Tyrone at Cincinnati (1-16-10)             |
|               | 5  | HANSBROUGH, Ben at Connecticut (1-2-10)          |
|               |    |  |

# 2009-10 Notre Dame Men's Basketball Notre Dame Opponent High/Low Analysis (as of Feb 14, 2010) All games

# **OPPONENT INDIVIDUAL GAME HIGHS**

| Points                         | 35     |       | HAZELL, Jeremy at Seton Hall (2-11-10)  |
|--------------------------------|--------|-------|---|
|                                | 35     |       | WALKER, Will vs DePaul (1-23-10)  |
|                                | 29     |       | LEE, Malcolm vs UCLA (12-19-09)   |
|                                | 26     |       | JONES, Dominique at USF (1-5-10)  |
|                                | 25     |       | Shurna, John vs Northwestern (11-27-09)   |
| Field Goals Made               | 15     |       | WALKER, Will vs DePaul (1-23-10)  |
|                                | 12     |       | HAZELL, Jeremy at Seton Hall (2-11-10)  |
| Field Goal Att.                | 30     |       | WALKER, Will vs DePaul (1-23-10)  |
|                                | 21     |       | CURRY, Sharaud vs Providence (12-30-09)   |
| FG Pct (min 5 made)            | 1.000  | (5-5) | OKWANDU, Charles at Connecticut (1-2-10)  |
| . C i et (iiiii e iiiaae)      | .889   | (8-9) | FAMOUS, Jarrid vs USF (2-7-10)  |
|                                | .889   | (8-9) | MONROE, Demetrius vs Idaho State (12-1-09)                                      |
| 3-Point FG Made                | 8      | (0 0) | HAZELL, Jeremy at Seton Hall (2-11-10)  |
| o i emit o made                | 5      |       | HARDY, Dwight vs St. John's (2-14-10)   |
|                                | 5      |       | RAUTINS, Andy vs Syracuse (1-18-10)   |
|                                | 5      |       | ROLL, Michael vs UCLA (12-19-09)  |
| 3-Point FG Att.                | 13     |       | WALKER, Will vs DePaul (1-23-10)  |
| or one room.                   | 12     |       | BUTLER, Da'Sean vs West Virginia (1-9-10)                                       |
| 3-Pt FG Pct (min 2 made)       | 1.000  | (4-4) | STOVALL, Mike vs DePaul (1-23-10)   |
| 3-1 (1 G 1 ct (IIIII 2 IIIade) | 1.000  | (2-2) | SWEETNEY, Devin vs St. Francis (PA) (11-16-09)                                  |
| Free Throws Made               |        | (2-2) | ,   |
| Free Tillows Made              | 8<br>7 |       | DYSON, Jerome at Connecticut (1-2-10) PETERSON, Jamine vs Providence (12-30-09) |
|                                |        |       | •   |
|                                | 7      |       | VINEY, Drew vs Loyola Marymount (12-12-09)                                      |
| Free Throw Att                 | 7      |       | PETTIFORD, Billy vs IUPUI (12-9-09)   |
| Free Throw Att.                | 10     |       | DYSON, Jerome at Connecticut (1-2-10)   |
|                                | 10     | (7.7) | PETERSON, Jamine vs Providence (12-30-09)                                       |
| FT Pct (min 3 made)            | 1.000  | (7-7) | PETTIFORD, Billy vs IUPUI (12-9-09)   |
|                                | 1.000  | (6-6) | HARVEY, Eugene at Seton Hall (2-11-10)  |
|                                | 1.000  | (6-6) | RAUTINS, Andy vs Syracuse (1-18-10)   |
|                                | 1.000  | (6-6) | Johnson, Bryson vs Bucknell (12-22-09)  |
|                                | 1.000  | (6-6) | Thompson, Michael vs Northwestern (11-27-09)                                    |
|                                | 1.000  | (5-5) | VAUGHN, Deonta vs Cincinnati (2-4-10)   |
|                                | 1.000  | (5-5) | FISHER, Corey at Villanova (1-27-10)  |
|                                | 1.000  | (4-4) | MASON JR., Anthony vs St. John's (2-14-10)                                      |
|                                | 1.000  | (4-4) | STEPHENSON, Lance vs Cincinnati (2-4-10)  |
|                                | 1.000  | (4-4) | ROSARIO, Mike at Rutgers (1-30-10)  |
|                                | 1.000  | (4-4) | REYNOLDS, Scottie at Villanova (1-27-10)  |
|                                | 1.000  | (4-4) | HAMILTON, Ashley vs Loyola Marymount (12-12-09)                                 |
|                                | 1.000  | (4-4) | Shurna, John vs Northwestern (11-27-09)   |
|                                | 1.000  | (3-3) | TRICHE, Brandon vs Syracuse (1-18-10)   |
|                                | 1.000  | (3-3) | DIXON, Dion at Cincinnati (1-16-10)   |
|                                | 1.000  | (3-3) | GLENN, Robert vs IUPUI (12-9-09)  |
| Rebounds                       | 18     |       | Phelps, Eugene vs Long Beach State (11-19-09)                                   |
|                                | 16     |       | ROBINSON, Stanley at Connecticut (1-2-10)                                       |
| Assists                        | 10     |       | HARVEY, Eugene at Seton Hall (2-11-10)  |
|                                | 10     |       | DYSON, Jerome at Connecticut (1-2-10)   |
|                                | 10     |       | WALKER, Kemba at Connecticut (1-2-10)   |
| Steals                         | 5      |       | ROMPZA, A.J. vs UCF (12-6-09)   |
|                                | 5      |       | WILSON, William vs North Florida (11-14-09)                                     |
| Blocked Shots                  | 6      |       | NDIAYE, Hamady at Rutgers (1-30-10)   |
|                                | 4      |       | HILL, Devin vs DePaul (1-23-10)   |
|                                | 4      |       | FAMOUS, Jarrid at USF (1-5-10)  |
|                                | 4      |       | ORIAKHI, Alex at Connecticut (1-2-10)   |

| Turnovers | 6 | WALKER, Kemba at Connecticut (1-2-10)          |
|-----------|---|--|
|           | 6 | OHMAN, Kyle vs Liberty (11-22-09)              |
| Fouls     | 5 | BURRELL, Justin vs St. John's (2-14-10)        |
|           | 5 | ROBINSON, Jeff at Seton Hall (2-11-10)         |
|           | 5 | RIVAS, Alex vs USF (2-7-10)                    |
|           | 5 | HILL, Devin vs DePaul (1-23-10)                |
|           | 5 | Willman, Joe vs Bucknell (12-22-09)            |
|           | 5 | OSBORNE, Alex vs Loyola Marymount (12-12-09)   |
|           | 5 | PETTIFORD, Billy vs IUPUI (12-9-09)            |
|           | 5 | GAYNOR, P.J. vs UCF (12-6-09)                  |
|           | 5 | John, Femi vs St. Louis (11-28-09)             |
|           | 5 | Nash, Jeremy vs Northwestern (11-27-09)        |
|           | 5 | DREEN, LaDaris vs Kennesaw State (11-24-09)    |
|           | 5 | KONAN, Patrick vs Liberty (11-22-09)           |
|           | 5 | FELDER, Will vs St. Francis (PA) (11-16-09)    |
|           | 5 | LATIMER, Cedric vs St. Francis (PA) (11-16-09) |