2009-10 NOTRE DAME MEN'S BASKETBALL

2009-10 Schedule

Date	Opponent	Time
11/1	LEWIS COLLEGE#	W, 70-54
11/6	QUINCY#	W, 75-54
11/14	NORTH FLORIDA	W, 86-65
11/16	SAINT FRANCIS (PA)	W, 95-72
11/19	LONG BEACH STATE	W, 82-62
11/22	LIBERTY!	W, 91-72
11/24	(23/-) KENNESAW STATE!	W, 80-62
11/27	(23/-) Northwestern!	L, 58-72
11/28	(23/-) Saint Louis!	W, 64-52
12/1	IDAHO STATE	W, 80-70
12/6	UCF	W, 90-72
12/9	IUPUI	W, 93-70
12/12	LOYOLA MARYMOUNT	L, 85-87
12/19	UCLA (CBS)	W, 84-73
12/22	BUCKNELL	W, 101-69
12/30	PROVIDENCE* (BEN)	W, 93-78
1/2	at Connecticut* (10/10) (ESPNU)	L, 70-82
1/5	at USF* (ESPNU)	W, 74-73
1/9	WEST VIRGINIA* (8/8) (ESPNU)	W, 70-68
1/16	at Cincinnati* (ESPNU)	L, 58-60
1/18	SYRACUSE* (5/5) (ESPN)	L, 71-84
1/23	DEPAUL* (BEN)	W, 87-77
1/27	at Villanova* (3/3) (ESPN)	L, 72-90
1/30	at Rutgers* (ESPN2)	L, 73-74
2/4	CINCINNATI* (ESPN)	W, 83-65
2/7	USF* (BEN)	W, 65-62
2/11	at Seton Hall* (ESPNU)	L, 87-90
2/14	ST. JOHN'S* (BEN)	L, 68-69
2/17		39-91 (2OT)
2/24	PITTSBURGH* (12/16) (ESPN2)	W, 68-53
2/27	at Georgetown* (11/13) (CBS)	W, 78-64
3/3	CONNECTICUT* (ESPN)	W, 58-50
3/6	at Marquette* (BEN)	2:00 p.m.
3/9-13	BIG EAST Championship	
3/18-21	NCAA First & Second Rounds	
3/25-28	NCAA Regionals	
4/3	NCAA Final Four - Semifinals	
4/5	NCAA FInal Four - Final	
	bition Game	
! - Chica	go Invitational Challenge	

* - BIG EAST Conference Game

Home games in **BOLD CAPS** All times are EST

() - indicates Associated Press and ESPN/USA Today rankings at time of game Game 31

VS.

Notre Dame (20-10, 9-8) vs. Marquette (20-9, 11-6) Saturday, March 6, 2010 • 1:00 p.m. Bradley Center (18,600) Milwaukee, Wis.

TV: BIG EAST Network Lou Cannellis (play-by-play analyst) Dickey Simpkins (color analyst)

Radio: Jack Nolan (play-by-play analyst)

Notre Dame Sports Properties originates the Notre Dame Radio Network which includes: WSBT AM 960 (South Bend, Ind.); WLS AM 890 (Chicago, III.); WXNT-AM 1430 in Indianapolis, Ind.; WEFM FM 95.9 (Michigan City, Ind.); WLYV AM 1450 (Ft. Wayne, Ind.); ESPN AM 1480 – WRSW (Warsaw, Ind.); WLUV AM 1520 (Rockford, III.); WVIL FM 101.3 (Jacksonville, III.); KWOC AM 930 (Poplar Bluff, Mo.); WJLS AM 560 (Beckley, W. Va.); WKKX AM 1600 (Wheeling, W. Va.); SIRIUS Satellite (159) and XM Radio (117); and www.und.com.

Real-Time Stats: Live in-game statistics are available for all home games via the Notre Dame athletic website (www.und.com).

Notre Dame vs. Marquette

• Looking to ride the momentum of its three-game win streak, Notre Dame (20-10, 9-8) will close out the regular season with a trip to Milwaukee, Wis., to face Marquette (20-9, 11-6) in the only meeting of the season between the two schools.

• Notre Dame's three-game BIG EAST win streak is its longest since the 2007-08 campaign when the Irish rattled off four consecutive wins.

• Saturday's matchup will be the 113th of the series as the Irish hold a 77-35 advantage. Notre Dame has dropped back-to-back games to the Golden Eagles, suffering a 71-64 setback last season at Purcell Pavilion at the Joyce Center and an 89-79 decision in the quarterfinals of the 2008 BIG EAST Tournament. The Irish's last win in the series was an 86-83 victory on Feb. 8, 2008.

• In BIG EAST regular-season and tournament play, Marquette has won four of the six meetings.

• Notre Dame is 32-22 when playing Marquette in Milwaukee. This will be the 11th time the Irish have played the Golden Eagles at the Bradley Center. Notre Dame is 5-5 in those contests. In the last meeting at the Bradley Center, Marquette notched a 92-66 victory over the Irish on Jan.12, 2008.

• Mike Brey is 3-6 all-time versus Marquette.

	PROBABLE STARTING LINEUP									
	2009-10 Statistics									
No.	Player	Pos	Ht.	Wt.	Yr.	PPG.	RPG	Notes		
1	Tyrone Nash	F	6-8	220	Jr.	7.9	5.3	Averaging career-high figures in points and rebounds		
21	Tim Abromaitis	F	6-8	235	Jr.	17.1	4.8	Has netted 20+ points in eight games this season		
34	Carleton Scott	F	6-7	217	Jr.	4.3	4.2	First career double-double with 12 pts./14 rebs. vs. UConn (3/3)		
3	Tory Jackson	G	5-11	195	Sr.	9.7	2.7	Tallied 22 pts. (20 in second half) against UConn (3/3)		
23	Ben Hansbrough	G	6-3	206	Sr.	12.3	4.0	Has reached double figures in points in eight of last nine games		
	OFF THE BENCH									
						20	09-10 St	atistics		
No.	Player	Pos	Ht.	Wt.	Yr.	PPG.	RPG	Notes		
5	Tom Kopko	G	6-2	183	Jr.	1.0	0.0	Matched a season-high total with three points vs. Bucknell		
14	Scott Martin	G	6-8	219	Jr.			Will miss entire season with a torn ACL		
20	Jonathan Peoples	G	6-3	207	Sr.	3.8	1.8	Has started 12 games this season		
25	Tom Knight	F	6-9	251	Fr.			Has not played this season		
32	Joey Brooks	G	6-5	215	Fr.	2.1	0.4	Scored a season-high 12 points versus Bucknell (Dec. 22)		
33	Mike Broghammer	F	6-9	245	Fr.	1.8	1.1	Played 10 minutes and scored two points against Louisville		
41	Tim Andree	F	6-8	210	Sr.	0.5	0.4	Fourth-year walk-on; father Tim played basketball at ND (1979-83)		
44	Luke Harangody	F	6-8	246	Sr.	24.1	10.0	Has missed past five games after suffering a deep right knee bruise		
45	Jack Cooley	F	6-9	244	Fr.	1.1	1.9	Notched three points and three rebounds vs. UConn (3/3)		

• Notre Dame is coming off its most impressive 10 days of the season after beating two ranked opponents and earning a win over Connecticut. The Irish beat then No. 12/16 Pittsburgh at home, 68-53, on Feb. 24, and then defeated then No. 11/13 Georgetown 78-64 on the road on Feb. 27. It marked the first time since December of 2002 that a Notre Dame team defeated ranked opponents in back-to-back outings. During that stretch, the Irish beat three ranked foes, No. 13/10 Marquette, No. 9/8 Maryland and No. 2/2 Texas in a six-day span.

• Notre Dame will be looking for its third BIG EAST road win of the season and second straight. The last time the Irish won back-to-back league road games was during the 2007-08 season when they defeated DePaul (98-91 on March 2) and USF (67-60 on March 8).

• With its win on Wednesday night over the Huskies, Notre Dame reached the 20-win plateau for the fourth consecutive year. It marked the seventh time in 10 seasons under head coach Mike Brey that the Irish have won 20 or more games. It also was the first time in his head-coaching career both at Notre Dame and Delaware that Brey has had four consecutive 20-win seasons.

• The last time Irish teams reached the 20-win mark four straight seasons was from 1983-89 when those Notre Dame squads under former head coach Digger Phelps had six consecutive 20-win seasons.

• After being held to just 17 points in the first half (fewest ever scored by an Irish team under head coach Mike Brey and fewest ever in a half in a BIG EAST game) and trailing 20-17 at the intermission, Notre Dame exploded for 41 second-half points en route to its 58-50 win over Connecticut. The Irish shot a blistering 61.1 percent from the field in the second half (11-18) after shooting a season-low 23.5 percent (8-34) in the first half. **Tory Jackson** led all scorers with 22 points in his final regular-season home game at Purcell Pavilion at the Joyce Center. **Carleton Scott** recorded his first career double-double as he netted 12 points and grabbed a career-high 14 rebounds, while **Tim Abromaitis** finished with 10 points. Notre Dame made 10 steals in the contest.

• Notre Dame was without the services of All-American **Luke Harangody** for the fifth straight game in the win over Connecticut. Harangody suffered a deep bone bruise in his right knee in the second half of the Feb. 11 contest at Seton Hall, a 90-87 loss. The injury occurred with 8:42 remaining in the game and he returned with 6:18 to play, but was unable to play for the final 4:40 of the contest. Harangody is not expected to play against the Golden Eagles this afternoon.

• Notre Dame's win over Georgetown was the first for an Irish team over a ranked opponent on the road since the 2007-08 campaign when they beat then No. 18 Villanova (90-80) at the Wachovia Center on Jan. 26, 2008.

• Notre Dame's win over Connecticut gave Notre Dame its 17th home win of the season (second most in school history) and matched the win total of the 2007-08 squad when that team finished 17-0 at Purcell Pavilion.

• The win over Georgetown on Feb. 27 marked the third time this season that Notre Dame has defeated a ranked opponent. The Irish topped No. 8/8 West Virginia 70-68 on Jan. 9 at Purcell Pavilion and No. 12/16 Pittsburgh 68-53 on Feb. 24. Notre Dame is 3-3 this season against ranked foes. The losses have come on the road against No. 10 Connecticut (82-70) and No. 3 Villanova (90-72) and at home to No. 5 Syracuse (84-71).

• With the win over the Hoyas, Notre Dame's senior class of **Tim Andree**, **Luke Harangody**, **Tory Jackson** and **Jonathan Peoples** became the all-time winningest Irish class in BIG EAST regular-season play. This year's senior class is 42-27 (.609) to date in BIG EAST regular-season play.

• Notre Dame finished 4-2 versus its BIG ÉAST repeat opponents (USF, Cincinnati, Connecticut) this season. The Irish posted a season sweep of USF. Notre Dame finished 1-1 against the Bearcats and Huskies.

• With the win over Georgetown (2/27), Mike Brey collected his 100th BIG EAST win (includes conference regular-season and championship contests). He ranks sixth for most career wins (101) in the league and is just the sixth coach in BIG EAST history win 100 victories.

• Notre Dame has won 69 of its last 75 (.920) home games and is 31-5 (.861) in its last 36 BIG EAST regular-season home contests.

• Notre Dame is 4-13 in its last 17 BIG EAST regular-season road games.



Checking The National Statistics

• Luke Harangody currently is second nationally with a 24.1 scoring average and is 22nd in rebounding (10.0).

• **Ben Hansbrough** is ninth nationally in assist-to-turnover ratio (2.74), while **Tory Jackson** is 13th nationally in assist-toturnover ratio (2.62). Jackson also is 23rd in assists (5.5).

• **Tim Abromaitis** is third nationally in three-point field goal percentage (.465) and tied for 19th in free-throw percentage (.886).

• As a team in the national statistics, Notre Dame ranks first in assist-to-turnover ratio (1.67), third in assists (17.4), 19th in field goal percentage (.477), 20th in scoring offense (78.4) and fourth in three-point field goal percentage (.408).

Ring Of Honor

• Prior to the Pittsburgh contest on Feb. 24, Notre Dame senior forward **Luke Harangody** was inducted into Notre Dame's Ring of Honor, beginning a new tradition at Purcell Pavilion at the Joyce Center. A banner honoring Harangody's number 44 was unveiled and now will permanently hang in the rafters of Purcell Pavilion. Beginning in 2010-11, the Notre Dame Athletics Department plans to honor annually additional former and present men's and women's basketball and volleyball players who have made distinguished and noteworthy contributions throughout their careers while student-athletes at the University.

Stealing The Show On Senior Night

• **Tory Jackson's** final regular-season appearance at Purcell Pavilion in Wednesday night's win over Pittsburgh proved to be one of the best performances on Senior Night in recent memory. Jackson scored a game-high 22 points, 20 in the second half, grabbed three rebounds, dished off two assists and made four steals. The 22 points marked his second 20-plus point outing of the season and fifth of his career.

Notre Dame Basketball Raises \$250,000 For Haiti

• Fundraising efforts held in conjunction with the Notre Dame men's basketball game against DePaul (Jan. 23) and women's basketball contest versus West Virginia (Jan. 24) raised more than \$250,000 in donations for the relief efforts in Haiti in the aftermath of the devastating earthquake. Notre Dame donated full gate receipts and net concession revenue from both games. In addition, a collection organized by the Notre Dame Student-Athlete Advisory Council raised more than \$25,000 from fans and alumni who contributed during the games. The Notre Dame Monogram Club also added a \$10,000 matching gift to the student total.

The Trifecta - Brey Gets Wins No. 100, No. 200, No. 300

• Notre Dame's win over Providence on Dec. 30 gave head coach Mike Brey his 200th win with the Irish. In his 10th season along the Irish sidelines, he owns a 208-111 (.652) record. He is one of only three coaches in school history with 200 career wins. George Keogan (1923-43) won 327 games during his tenure, while Digger Phelps (1971-91) earned 393 victories during his 20-year tenure. Brey's 100th win with the Irish came on Feb. 16, 2005 in a 70-64 victory at home against Georgetown.

• Brey picked up his 300th career win against USF on Jan. 5. He owns a 307-163 (.653) ledger in 15 seasons as head coach.

• On Feb. 27, Brey became the sixth coach in BIG EAST his-

tory to reach 100 career wins (regular-season and tournament games). In 10 seasons, he owns a 101-77 (.574) record.

Another Honor For Harangody

• Luke Harangody has been named as one of 10 finalists for the Lowe's Senior CLASS Award. To be eligible, a studentathlete must be classified as an NCAA Division I senior and have notable achievements in four areas of excellence classroom, character, community service and competition. An acronym for Celebrating Loyalty and Achievement for Staying in School, the Lowe's Senior CLASS award focuses on the total student-athlete and encourages students to use their platform in athletics to make a positive impact as teachers in their communities.

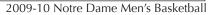
• Joining Harangody as one of the 10 finalists are Matt Bouldin (Gonzaga), Da'Sean Butler (West Virginia), Marquis Hall (Lehigh), Damion James (Texas), Adam Koch (Northern Iowa), Chris Kramer (Purdue), Raymar Morgan (Michigan State), Jon Scheyer (Duke) and Josh Young (Drake).

• The winner will be announced at the 2010 Men's Final Four in April.

Abromaitis Earns First Team Academic All-America Honors

• Tim Abromaitis became the eighth Irish men's basketball player to earn Academic All-America honors when he was selected to the 2009-10 *ESPN The Magazine* Academic All-America First Team for men's basketball as selected by the College Sports Information Directors of America (CoSIDA). He is a finance major in the Mendoza College of Business and owns a 3.72 grade-point average. A three-time Dean's List honoree, he will graduate in May 2010 (one full year ahead of his class) and will enroll in Notre Dame's one-year intensified MBA program during the 2010-11 school year.

National Polls (March 1)				
АР Тор 25	ESPN/USA Today Coaches Poll			
1. Syracuse	1. Syracuse			
2. Kansas	2. Kansas			
3. Kentucky	3. Kentucky			
4. Duke	4. Duke			
5. Kansas State	5. Kansas State			
6. Ohio State	6. Purdue			
7. Purdue	7. Ohio State			
8. New Mexico	8. West Virginia			
9. Villanova	9. Villanova			
10. West Virginia	10. New Mexico			
11. Michigan State	11. Butler			
12. Butler	12. Michigan State			
13. Vanderbilt	13. Tennessee			
14. BYU	14. Gonzaga			
15. Wisconsin	15. BYU			
16. Tennessee	16. Temple			
17. Pittsburgh	17. Wisconsin			
18. Gonzaga	18. Pittsburgh			
19. Georgetown	19. Vanderbilt			
20. Temple	20. Georgetown			
21. Baylor	21. UTEP			
22. Maryland	22. Baylor			
23. Texas A&M	23. Maryland			
24. UTEP	24. Texas A&M			
25. Xavier	25. Texas			





• This is the 13th time that an Irish men's basketball player has earned Academic All-America honors. Abromaitis also is the seventh different player to earn first-team honors.

• Also named to the first team were Cole Aldrich of Kansas (he also was selected as the program's Academic All-America of the Year), Patrick Foley of Columbia, Matt Howard of Butler and Yves Mekongo of La Salle. The second team consisted of Luke Babbitt of Nevada, Marc Larson of Bowling Green, Roman Martinez of New Mexico, E'Twaun Moore of Purdue and Nick Schneiders of USC Upstate. The five-man third team was made up of Devon Beitzel of Northern Colorado, Graham Hatch of Wichita State, Gordon Hayward of Butler, Matthew Mullery of Brown and Jake Robinson of Western Carolina.

Hansbrough Named To BIG EAST Weekly Honor Roll

• **Ben Hansbrough** was named to the BIG EAST Weekly Honor Roll for the first time in his career this week after averaging 18.0 points, 6.0 rebounds and 4.0 assists in leading the Irish to wins over No. 12 Pittsburgh and No. 11 Georgetown. He played 39 minutes in both contests and shot 65.0 percent (13-20) from the field and 44.4 percent (4-9) from three-point range.

Check Out This Stat Line

• In Notre Dame's win against DePaul on Jan. 23, the Irish dished out 22 assists and turned the ball over just twice. The two turnovers were the fewest ever for Notre Dame during Mike Brey's tenure and the fewest for an Irish team in a BIG EAST game. The Irish did not commit a turnover until the 10:31 mark of the second half.

• Notre Dame did not turn the ball over in the first half. It was the first time that an Irish team under Brey did not commit a turnover in the first half and it was the second non-turnover half for the Irish in the Brey era.

• The Irish have had nine games this season with 20-plus assists and committed 10 or fewer turnovers in 13 games.

Double Duty

• It's been a busy couple of months for first-year assistant men's basketball coach Martin Ingelsby as he and his wife Colleen became first-time parents. The couple welcomed twins (William Thomas and Kate Elizabeth) on Tuesday, Dec. 15 at 9:30 a.m. Ingelsby, who played point guard for the Irish from 1997-2001 and served as Notre Dame's coordinator of basketball operations for six years, was promoted to his current position in July 2009.

• During the week the twins were born, Ingelsby was the assistant responsible for the UCLA scout on Dec. 19.

Hot Shots

• Notre Dame shot a season-best 60.7 percent against Bucknell on Dec. 22.

• Notre Dame shot 53.8 percent from the field against West Virginia on Jan. 9 after going 18-24 (.750) in the first half against the Mountaineers. It marked the best-ever shooting percentage by a Notre Dame team in a half under head coach Mike Brey.

• En route to a 57.1 shooting performance (28-49) from the field against Georgetown, Notre Dame was 15-21 (.714) in the second half for the best-ever percentage by an Irish team in the second half of a BIG EAST game.

• Notre Dame has shot better than 50.0 percent from the field in 13 games and from three-point range in nine contests.

Streaking Along

• Luke Harangody, who has scored in double figures in all 25 games in which he's played this season, has a 30-game double-figure scoring streak dating back to last season. That is the second-longest streak of his career. The longest double-figure scoring streak of his career is 50 games.

• Harangody has scored in double figures in all but 13 of the 124 games he has played in during his college career.

asketball player	BIG EAST Conference All-Time Leaders					
rs. Abromaitis	Points (league games on	ly)				
first-team hon-	1. Lawrence Moten	Syracuse	1991-95			
	2. Troy Bell	Boston College	1999-03			
Aldrich of Kan-	3. Luke Harangody	Notre Dame	2006-			
Academic All- Columbia, Matt	4. Terry Dehere	Seton Hall	1989-93			
Salle. The sec-	5. Chris Mullin	St. John's	1981-85			
ada, Marc Lar-	6. Kerry Kittles	Villanova	1992-96			
f New Mexico,	7. Dana Barros	Boston College	1985-89			
neiders of USC	8. Felipe Lopez	St. John's	1994-98			
le up of Devon	9. Bill Curley	Boston College	1990-94			
atch of Wichita	10. Ryan Gomes	Providence	2001-05			
ew Mullery of						
lina.	Rebounds (league game.	s only)				
	1. Derrick Coleman	Syracuse	1986-90			
Honor Roll	2. Luke Harangody	Notre Dame	2006-			
GEAST Weekly r this week af-	3. Michael Smith	Providence	1991-94			
id 4.0 assists in	4. Danya Abrams	Boston College	1993-97			
burgh and No.	5. Geoff McDermott	Providence	2005-09			
n both contests	6. Patrick Ewing	Georgetown	1981-85			
d and 44.4 per-	7. John Wallace	Syracuse	1992-96			

incode and a survey of the second	<i>c c m y y</i>		
1. Derrick Coleman	Syracuse	1986-90	701
2. Luke Harangody	Notre Dame	2006-	660
3. Michael Smith	Providence	1991-94	630
4. Danya Abrams	Boston College	1993-97	609
5. Geoff McDermott	Providence	2005-09	598
6. Patrick Ewing	Georgetown	1981-85	597
7. John Wallace	Syracuse	1992-96	582
8. Zendon Hamilton	St. John's	1994-98	580
Jeff Adrien	Connecticut	2005-09	580
10. Bill Curley	Boston College	1990-94	561
Assists (league games or	nly)		
1. Sherman Douglas (Sy	racuse)	1985-89	426
2. Chris Thomas (Notre I	2001-05	413	
3. Sean Miller (Pittsburg	1987-92	401	
4. Shaheen Holloway (Se	1996-00	398	
5. Tory Jackson (Notre E	2006-	391	
6. Jason Hart (Syracuse)		1996-00	389



1,405

1,388

1.324

1,320

1,290

1,288

1,257

1.222

1,177

1,173

Moving Up The Charts

• Luke Harangody reached the 2,000-point plateau against Idaho State (Dec. 1) with the game's first basket to become the program's seventh 2,000-point scorer and joined Austin Carr - 2,560 points (1968-71); Adrian Dantley - 2,223 (1973-76); Chris Thomas - 2,195 points (2001-05); Pat Garrity - 2,085 (1994-98) and Troy Murphy - 2,058 (1998-01) in that illustrious group. He currently is second in program history with 2,425 career points. Harangody also is the first player in school history to score 2,000 points and grab 1,000 rebounds. Harangody reached the 1,000-rebound mark against Kennesaw State on Nov. 24 and now has 1,198 career rebounds, which ranks second in school history. He is just the fifth player in Notre Dame basketball history to grab 1,000 rebounds.

Ironmen

• Irish seniors **Luke Harangody**, **Tory Jackson** and **Jonathan Peoples** have logged heavy playing time in their Irish careers. The trio has played in a combined 380 contests and been in the starting lineup on 237 occasions.

• Harangody has made 108 consecutive starts in the 124 contests he has played as he earned a spot in the starting lineup in the 16th game of his freshman season. He has averaged 29.5 minutes per game throughout his playing career. He has missed six games during his collegiate career — St. John's, Louisville, Pittsburgh and Georgetown this season and two games last season after being diagnosed with pneumonia. His 108 starts rank him seventh all-time in program history.

• Jackson has never missed a game during his collegiate career (131 contests) and second in career games played. He has started 117 games (third all-time) while averaging 32.8 minutes per game.

• Harangody and Jackson are two of eight players in Notre Dame history with 100 or more career starts.

• Peoples has played in 125 career games. He started the first eight games and 10 overall this season. Peoples has earned 12 starts overall during his career.

Thirty Something Guys

• Luke Harangody's season-high 37-point outing against Cincinnati on Feb. 4 marked the fifth time this season that he scored 30-plus points in a game.

• Harangody's 36-point outing against USF on Jan. 5 marked his second straight 30-point performance after finishing with 31 in Notre Dame's loss at Connecticut on Jan. 2. It marked the second time in his career that he has produced back-to-back 30-point outings. Last year against Georgetown, he scored 31 points and followed that up with a 30-point outing against Seton Hall.

• The last Notre Dame player to score 30-plus points in three consecutive games was Adrian Dantley as he scored 30-plus points in six straight games in 1976 — 34 vs. Pittsburgh (1-13-76), 33 vs. Ball State (1-14-76), 35 vs. Xavier (1-17-76), 30 vs. St. Joseph's (1-21-76), 30 vs. UCLA (1-24-76) and 31 vs. DePaul (1-28-76).

• Harangody's other two 30-point outings this season have come against Liberty (32 points) and Syracuse (31 points).

• **Tim Abromaitis** has two 30-point outings of his own this season. He scored 31 points against Central Florida on Dec. 6 and his 30 points against DePaul on Jan. 23 marked a career-high in BIG EAST play for the Irish junior.

Terrific Tory

• **Tory Jackson** dished off a career-high 15 assists, including 10 in the first half, against Syracuse on Jan. 18. It marked the seventh time in his career that he had 10 or more assists in a game.

• The 15 assists were the most for an Irish player in a BIG EAST game and the most since Tim Singleton dished off 14 against Dayton on Feb. 21, 1989.

• Jackson has turned the ball over just 63 times this season and has had six games this season in which he hasn't turned the ball over.

• In the loss at Seton Hall on Feb. 11, Jackson netted a career-high 25 points. That was the fourth game of his career with 20-plus points. He tallied 19 points and seven assists in a career-high 50 minutes in a 91-89 double-overtime setback at Louisville on Feb. 17.

• He needs just nine assists in today conference regularseason game to become one of just four players in BIG EAST history with 400 career assists.

Block Party

• Notre Dame's 10 blocked shots against IUPUI on Dec. 9 were the most for the Irish since they blocked 10 against Mt. St. Mary's on Nov. 29, 2003.

• Luke Harangody and Carleton Scott both registered career-high block totals with five and three, respectively, against the Jaguars. Jonathan Peoples and Tim Abromaitis also added blocks in the contest.

• Scott established a new career-high with four blocked shots against Bucknell and finished with three against Villanova, Louisville, Georgetown and Connecticut.

• Harangody currently ranks eighth in Notre Dame history with 94 career blocks.

Double Trouble

• Luke Harangody has posted 12 double-doubles this season. He has 63 in his career and eclipsed the program mark of 56 set by LaPhonso Ellis from 1988-92. Harangody notched 25 double-doubles one season ago after registering 19 as a sophomore. He had seven double-doubles during his freshman campaign.

Double The Pleasure Three Times

• Notre Dame got double-doubles from three players in its win over DePaul on Jan. 23. Luke Harangody netted 24 points and grabbed 11 rebounds. Ben Hansbrough scored 15 points and grabbed a career-best 10 rebounds. Tyrone Nash was the third Irish player to produce a double-double as he matched his career-high with 13 points along with collecting 10 boards. It marked the first double-double of his career.

• The last time Notre Dame had three players register double-doubles was on Feb. 9, 2002 when the Irish had four players record double-doubles in a 116-111 victory at Georgetown that was decided in four overtimes.

A New Era In Notre Dame Basketball — Purcell Pavilion at the Joyce Center

• Notre Dame basketball received a facelift in 2009-10 as the largest renovation in Joyce Center history signaled the opening of Purcell Pavilion. The \$26.3-million project, which began with groundbreaking ceremonies in September 2008, was made possible by lead gifts from Philip J. Purcell III, Vincent J. Naimoli and Mike Leep, Sr. The renovation encompassed construction of a new three-story structure at the south end of the arena that includes a new three-story lobby, the Notre Dame ticket operations (approximately 4,500 square feet) and a varsity shop to sell apparel and souvenirs (approximately 3,000 square feet), in addition to



Notre Dame's Records in 2009-10 when ...

Played at the Purcell Pavilion	
Played on the road	
Played at a neutral site	
BIG EAST Conference record (all games)	
Non-conference record	
Leading at halftime	
Trailing at halftime	
Tied at halftime	
Playing an overtime game	0-1
Shoots .500 or better	12-1
Shoots .500 or less	
Opponents shoots .500 or less	16-8
Shoots better than opponent	17-3
Shoots worse than opponent	3-7
Shoots same as opponent	
Makes more free throws than opponent	18-3
Makes less free throws than opponent	1-7
Same number of free throws	1-0
Outrebounds opponents	17-3
Outrebounded by opponent	3-6
Same number of rebounds	0-1
Has more turnovers than opponent	8-4
Has fewer turnovers than opponent	11-5
Has same number of turnovers	
Bench outscores opponent's bench	10-0
Outscored by opponent's bench	10-10
Bench points are the same	0-0
Plays a ranked opponent	
Makes 10 or more three-pointers	
No Notre Dame player fouls out	
One Notre Dame player fouls out	
Two or more Notre Dame players foul out	0-1
Wears White Uniforms	17-4
Wears Blue Uniforms	
Wears Gold Uniforms	0-0
Wears Black Uniforms	0-1
Plays in an In-Season Tournament	
Plays on Television	
Plays in November	
Plays in December	
Plays in January	
Plays in February	
Plays in March	
Plays in Day Games	
Plays in Night Games	
Plays on Sundays	
Plays on Mondays	
Plays on Tuesdays	
Plays on Wednesdays	
Plays on Thursdays	
Plays on Fridays	
Plays on Saturdays	
Final Margin is 5 points or less	
Final Margin is 6-10 points	
Final Margin is 11-20 points	
Final Margin is 20-plus points	
Has a player score 20-plus points	
Has a player score 30-plus points	5_2
Scores 59 points or less	
Scores 60-69 points	
Scores 70-79 points	
Scores 80-89 points	
Scores 90-plus points	
scores so-plus points	0-0

a new club seating and hospitality area. Replacement of the existing Joyce Center arena seating, including the installation of chairback seating throughout the arena, took place during the summer of 2009 following Commencement Exercises in May.

• The arena is Purcell Pavilion at the Joyce Center — and the new club/hospitality area (and two outdoor patios) is named the Naimoli Family Sports Club Room. The new varsity shop is named the Mike Leep Sr. Varsity Shop, while the three-story atrium is named after former Notre Dame athletic director Dick Rosenthal.

Class of 2010 Aims For History

• The Irish senior class of **Luke Harangody**, **Tory Jackson**, **Jona-than Peoples** and **Tim Andree** is looking to become the all-time winningest class in career victories at Notre Dame. The quartet has an 90-41 record for a .687 winning percentage. They need three wins to surpass the 92 wins from the 1975-79 and 1977-81 classes. They are already the all-time winningest class in program history in BIG EAST regular-season play with a 42-27 (.609) mark.

Andrean Honors Harangody

• Luke Harangody was honored by his alma mater, Andrean High School, in a special ceremony on Dec. 5 as the school designated the evening *Luke Harangody Night*. Harangody's No. 40 jersey that he wore in high school was honored by the school in a pregame ceremony and was the first-ever to be recognized in this special ceremony.

• Harangody led Andrean to a 67-29 record, won two Athletic Conference crowns (2005 and 2006) and three sectional titles. A two-time all-state and all-conference honoree, he finished his career with 1,527 points (18.8 ppg.) and 850 rebounds (10.5 rpg.).

Harangody Tabbed As National Player of the Week

• Luke Harangody was honored by the United States Basketball Writers Association (USBWA) as the Oscar Robertson National Player of the Week on Jan. 12 after averaging 30.0 points and 5.5 rebounds and shooting 57.9 percent (22-38) in Notre Dame's wins over USF and West Virginia. He topped the 30-point mark for the third time this season when he scored 36 points and grabbed six rebounds in the 74-73 victory against USF. He followed that up with 24 points and five rebounds in the win over the Mountaineers. Harangody also was named the BIG EAST Player of the Week for the fifth time in his career.

Harangody Tops Associated Press Preseason All-America Team

• **Luke Harangody** was the leading vote-getter on the Associated Press Preseason All-America Team that was announced Nov. 2. Harangody received 57 votes from the 65-member media panel. Joining him on the preseason AP All-America team was junior Cole Aldrich of Kansas (49 votes), senior Sherron Collins of Kansas (39 votes), junior Patrick Patterson of Kentucky (35 votes) and junior Kyle Singler of Duke (30 votes).

• Harangody also was one of nine BIG EAST players named to the 50-person 2009-10 Naismith Trophy Preseason Watch List that was announced by the Atlanta Tipoff Club.

• He was recently named to the Wooden Award and Naismith Midseason Top 30 lists.

Same Game, New Number

• Irish fans and opponents did not see the familiar No. 2 worn by **Tory Jackson** in his first three seasons as he has switched jersey numbers and wore No. 3 in 2009-10.

Points a Plenty

• Notre Dame has scored 80-plus points in 16 of 30 contests this season and scored 90-plus points on seven occasions.

• The Irish topped the 90-point mark for the second time in as many outings in the 93-78 win over Providence on Dec. 30.

• In a 101-69 victory over Bucknell on Dec. 22, the Irish topped the 100-point mark for the first time this season and the 12th time during Mike Brey's tenure.

• Currently, Notre Dame is averaging 78.4 ppg.

• Through its first five games, Notre Dame was averaging 86.8 points per game and yielding just 66.6 to its opponents. The Irish opened up the season scoring 80 or more points in all five games. The last time Notre Dame topped the 80-point mark in the first five games of a season was in 1978-79.

Lights Out In The Second

• In each of Notre Dame's last two wins over Georgetown and Connecticut, second-half shooting has been the name of the game for the Irish. In the win over the Hoyas one week ago, Notre Dame was 15-21 from the field (.714) and in the victory over Connecticut, after shooting just 23.5 percent (8-34) in the first half, went 11-18 (.611) in the second half. In the two games combined, the Irish are 26-39 (.667) in the second half.

Postseason Stretch

• Notre Dame has earned appearances in the postseason in each of the last 10 years — it's the longest stretch in school history. The Irish have been in the NCAA Tournament on five occasions and in the National Invitation Tournament five times during this current stretch.

• Under 10th-year head coach Mike Brey, Notre Dame has played in the NCAA five times and NIT four times. The Irish advanced to the NCAA Sweet 16 in 2003.

Non-Conference Home Win Streak Snapped

• Notre Dame had its 41-game non-conference home win streak snapped on Dec. 12 in its 87-85 loss to Loyola Marymount. The Irish last lost to a non-conference opponent at home when they suffered a 71-57 setback to Michigan on Dec. 3, 2005.

The Captains

• Seniors Luke Harangody, Tory Jackson and Jonathan Peoples have been voted captains for the 2009-10 season.

The One And Only

• Luke Harangody reached a milestone never before achieved by an Irish basketball player — 2,000 points and 1,000 rebounds — on Dec. 1 against Idaho State. He scored his 2,000th career point against the Bengals and reached the 1,000-rebound mark with his 15 boards against Kennesaw State on Nov. 24 to become only the fifth player in the 105year history of the program to accomplish that feat.

• Harangody currently ranks second all-time in Notre Dame history with 2,425 points along with standing second with 1,198 rebounds.

• While he is the only player in Notre Dame basketball history with 2,000 points and 1,000 rebounds, he is one of only five players to have scored 1,000 points and grabbed 1,000 rebounds, The others are:

Tom Hawkins (1956-59): 1,746 points, 1,318 rebounds Bob Whitmore (1966-69): 1,580 points, 1,043 rebounds LaPhonso Ellis (1988-92): 1,505 points, 1,075 rebounds Walter Sahm (1962-65): 1,077 points, 1,146 rebounds 2009-10 Notre Dame Men's Basketball

2009-10 BIG EAST STANDINGS

(as of games played on March 3)

	Overall	
	Record	BIG EAST Record
#\$Syracuse	28-2	15-2
\$Villanova	24-5	13-4
\$Pittsburgh	23-7	12-5
\$West Virginia	23-6	12-5
^Marquette	20-9	11-6
^Louisville	19-11	10-7
Notre Dame	20-10	9-8
Georgetown	19-9	9-8
USF	18-11	8-9
Seton Hall	17-11	8-9
Cincinnati	16-13	7-10
Connecticut	17-13	7-10
Rutgers	15-15	5-12
St. John's	15-14	5-12
Providence	12-17	4-13
DePaul	8-21	1-16

- clinched regular season title

\$ - clinched BIG EAST Championship first-round bye

^ - clinched bye to BIG EAST Championship guarterfinal

Players of the Week

Nov. 23 - Wes Johnson (Syracuse) Nov. 30 - Da'Sean Butler (West Virginia) Dec. 7 - Scottie Reynolds (Villanova) Dec. 14 - Greg Monroe (Georgetown) Dec. 21 - Dominique Jones (USF) Dec. 28 - Devin Ebanks (West Virginia) Jan. 4 - Ashton Gibbs (Pittsburgh) Jan. 11 - Luke Harangody (Notre Dame) Jan. 18 - Scottie Reynolds (Villanova) Jan. 25 - Dominique Jones (USF) Feb. 1 - Dominique Jones (USF) Feb. 3 - Luke Harangody (Notre Dame) Feb. 15 - Scottie Reynolds (Villanova) Feb. 22 - Kemba Walker (Connecticut) March 1 - Rick Jackson (Syracuse)

Rookies of the Week

Nov. 23 - Lance Stephenson (Cincinnati) Nov. 30 - Hollis Thompson (Georgetown) Dec. 7 - Brandon Triche (Syracuse) Dec. 14 - Lance Stephenson (Cincinnati) Dec. 21 - Maalik Wayns (Villanova) Dec. 28 - Brandon Triche (Syracuse) Jan. 4 - Maalik Wayns (Villanova) Jan. 11 - Alex Oriakhi (Connecticut) Jan. 18 - Vincent Council (Providence) Jan. 25 - Maalik Wayns (Villanova) Feb. 1 - Cashmere Wright (Cincinnati) Feb. 8 - Dane Miller (Rutgers) Feb. 15 - Dane Miller (Rutgers) Feb. 22 - Dane Miller (Rutgers) March 1 - Lance Stephenson (Cincinnati)

Notre Dame Weekly Honor Roll Honorees

Luke Harangody (Nov. 23, Dec. 21, Jan. 4) Tim Abromaitis (Dec. 7, Jan. 25) Ben Hansbrough (March 1)

Jackson Tops 600 Career Assists

• Tory Jackson became the second player in school history to reach 600 career assists with his three assists against Cincinnati on Jan. 16. He has 674 in 131 career outings to rank second all-time in that category. Chris Thomas (2001-05) is Notre Dame's career assists leader with 833.

Elder Statesman

 Mike Brey is in his 10th season along the Irish sidelines and is the third-longest tenured coach in the BIG EAST, behind only Jim Boeheim of Syracuse and Jim Calhoun of Connecticut. Brey stands sixth all-time in the BIG EAST with 100 victories (101-77 overall that includes regular-season and tournament contests). He is the sixth coach in BIG EAST history to record 100 conference wins.

BIG EAST All-Time Winningest Coaches By Victories (Includes conference regular-season and championship games)

1. Jim Boeheim, Syracuse	370
2. Jim Calhoun, Connecticut	288
3. John Thompson, Georgetown	231
4. Lou Carnesecca, St. John's	139
5. Rollie Massimino, Villanova	123
6. Mike Brey, Notre Dame	101

Jackson Becomes 50th 1,000-Point Scorer in Notre Dame History

 Tory Jackson became the 50th player in program history to score 1,000 career points when he reached that mark against Bucknell on Dec. 22. He owns a scoring average of 9.0 points and has played in all 131 games of his Irish career.

• With 674 career assists, he is just the fourth player in school history with 1,000 career points and 500 assists.

• The three other Irish players with 1,000 points and 500 assists are:

Chris Thomas (2001-05): 2,195 points, 833 assists David Rivers (1984-88): 2,011 points, 586 assists Elmer Bennett (1956-59): 1,488 points, 516 assists

A BEN-e-ful Debut

• Senior guard Ben Hansbrough had a successful debut in an Irish uniform against North Florida in the season opener as he scored 19 points and dished off four assists in 31 minutes. Hansbrough was 5-6 from the field in the contest.

• He finished 5-5 from three-point range and in the process tied a Purcell Pavilion record for three-point field goal percentage.

• Hansbrough has scored in double figures 21 times this season. He deposited a season-high 22 points against IUPUI on Dec. 9 and netted his second 20-plus point outing of the season against Louisville as he tossed in 21 and also finished with 21 in the win at Georgetown.

• He had a career-best nine-game double-figure scoring streak snapped against USF on Jan. 5.

• Hansbrough has notched two double-doubles this season. He registered his first career double-double with 10 points and 10 assists against Providence in the BIG EAST opener on Dec. 30. Hansbrough was one of three Irish players to record a double-double against DePaul on Jan. 23. He had 15 points and a career-high 10 rebounds versus the Blue Demons.

BIG EAST Debut

 Ben Hansbrough didn't display any jitters in his BIG EAST debut as he recorded his first career doubledouble with 10 points and career-high 10 assists against Providence on Dec. 30. He also had a then career-high eight rebounds in the contest. Hansbrough followed that up with 14 points against Connecticut on Jan. 2.

win over West Vir-

Free-Throw Shooting in	
Final Five Minutes and Overtime	:

Ti Ti Jo Μ Ja L B To Тс Тс Τy lo С In Notre Dame's

Tim Abromaitis	14-18 (.778)
	· · · ·
Tim Andree	0-0 (.000)
Joey Brooks	2-4 (.500)
Mike Broghammer	3-7 (.429)
Jack Cooley	3-8 (.375)
Luke Harangody	22-28 (.786)
Ben Hansbrough	30-39 (.769)
Tory Jackson	16-26 (.615)
Tom Knight	0-0 (.000)
Tom Kopko	0-0 (.000)
Tyrone Nash	17-22 (.773)
Jonathan Peoples	6-6 (1.000)
Carleton Scott	2-4 (.500)
Total	115-162 (.710)
Opponents	114-142 (.803)

ginia on Jan. 9, Hansbrough matched his career-high with 10 assists while not committing a turnover in 39 minutes. He also grabbed a then personal best nine rebounds. He also did not commit a turnover in 39 minutes of action against Cincinnati.

• In Notre Dame's last 15 games, spanning 589 minutes, he as turned the ball over just 28 times.

Making It Count

 Junior forward Tim Abromaitis, who played in just 12 games as a freshman in 2007-08 and did not play at all during the 2008-09 campaign, has had more than timely contributions in Notre Dame's 30 games as he is averaging 17.1 points (second leading scorer) and 4.8 rebounds this season.

 Abromaitis has scored in double figures in all but three games and topped the 20-point mark on eight occasions.

 Making his first career start in Notre Dame's win over UCF on Dec. 6, he scored a career-high 31 points as he connected on 10-17 shots from the field, 3-7 from three-point range and was 8-9 from the charity stripe.

• Abromaitis registered the second 30-plus outing of his career on Jan. 23 as he led the Irish with 30 points versus DePaul as he connected on 9-16 shots from the field and was 5-9 from three-point range. It marked the most points ever for Abromaitis in a BIG EAST game and came off a 26-point effort against Syracuse in which he connected on 10 field goals (five from three-point range). He also had 29 points against Louisville as he connected on 11-of-18 shots from the field.

• He recorded his first career double-double against Rutgers when he scored 17 points and grabbed a career-high 10 rebounds.

• He is shooting 52.2 percent from the field (163-312) and 47.3 from three-point range (79-167) and 88.4 percent from the free-throw line (99-112). He leads the Irish in both threepoint and free-throw percentage.

 Abromaitis scored in double figures in Notre Dame's first seven games and in 27 games overall.

• Abromaitis stands third nationally in three-point field goal percentage (.465).

Nearly Perfect

• Tim Abromaitis went 8-9 from the charity stripe against UCF on Dec. 6 and missed not only his first free throw of the season, but also the first one of his career. Prior to the miss, he had been good on all 21 of his free throw attempts.



• Abromaitis was a perfect 12-12 from the line in the loss to Seton Hall on Feb. 11. That marked his most made shots and attempts from the line.

• He hit a career-best 32 consecutive free throws prior to missing the front end of a one-and-one against St. John's on Feb. 14.

• Overall in his career, he has converted on 108 of 121 attempts (.893).

Rock Solid

• Notre Dame's backcourt tandem of seniors **Tory Jackson** and **Ben Hansbrough** have combined for 302 assists and they have turned the ball over just 113 times.

• Jackson owns a 2.62 assist-to-turnover ratio (165 assists, 63 turnovers), while Hansbrough stands at 2.74 (137 assists, 50 turnovers). Jackson is 13th nationally in that category, while Hansbrough is ninth. Notre Dame is the only school in the country with two players in the top 13 in assist-to-turnover ratio.

• Jackson is averaging a turnover every 17.5 minutes, while Hansbrough is averaging a turnover every 20.9 minutes.

• Against Providence, they dished off 17 of the team's 21 assists and accounted for 17 of the team's 21 assists against West Virginia.

• In Notre Dame's 17 conference games, they have combined for 177 of the team's 279 assists (.634) and have turned the ball over just 77 times while playing a combined 1,301 minutes.

The Peoples' Choice

• Senior guard **Jonathan Peoples** scored a career-high 23 points and matched his personal best with six rebounds against Providence on Dec. 30. He was 6-7 from the field and 5-5 from three-point range. He connected on his first five shots (all from three-point range) and had already eclipsed his career high with 17 first-half points.

• Peoples started the first eight games of the 2009-10 campaign and 10 games total this season. He has made 12 starts during his career. In the season-opening win over North Florida, he played a career-high 30 minutes in the contest and notched his third career double-figure outing as he scored 11 points on 4-7 shooting, including a 3-5 performance from three-point range. Peoples also reached double figures against Long Beach State as he scored 10 points.

• Overall in his career he has scored in double figures in five games.

Cool Carleton

• Junior forward **Carleton Scott** has produced several solid outings this season for the Fighting Irish.

• He registered his first career double-double in Notre Dame's win over Connecticut (3/3) as he scored 12 points and grabbed a career-high 14 rebounds.

• In his third career start, Scott netted a career-high 17 points and matched then a season-high with nine rebounds in Notre Dame's road win at Georgetown (2/27). Scott hit on sevenof-eight shots from the field and made three of his four threepoint attempts. He also blocked three shots.

• Scott made his first career start against Louisville on Feb. 17 and finished with a then career-high nine points, six rebounds and three blocked shots in a career-best 34 minutes. He also started against Pittsburgh on Feb. 24 and registered six points and four rebounds.

• Scott notched seven points and two assists along with grabbing a then career-high 11 rebounds against Kennesaw State on Nov. 24.

• He had seven points and eight rebounds against Northwestern on Nov. 27.

• Scott scored eight points on 4-4 shooting against Idaho State on Dec. 1.

• He had a career-high four blocks against Bucknell on Dec. 22.

Hitting The Boards

• **Tyrone Nash** had one of the most complete outings of the season against DePaul on Jan. 23 as he recorded his first career double-double with 13 points and 10 rebounds.

• He had a career-high 16-point outing against St. John's on Feb. 14.

• Nash deposited 13 points and grabbed seven rebounds along with dishing out three assists against Pittsburgh on Feb. 24.

• Nash has hauled in 10 or more rebounds two times this season and he has scored in double-figures on 12 occasions, including three times in the past five games.

Hammer Time

• Freshman **Mike Broghammer** has become a crowd favorite and has been affectionately dubbed "The Hammer" by the Irish student body.

• Broghammer played a then career-high nine minutes against Idaho State on Dec. 1 and finished with three points and three rebounds. He tallied four points in seven minutes of play against IUPUI on Dec. 9.

• He played a personal-best 10 minutes against Louisville and finished with two points, a rebound and two steals.

Getting In The Act

• Joey Brooks and Jack Cooley had "coming out parties" of their own on Dec. 22 against Bucknell. Brooks played a career-high 12 minutes off the bench and Cooley saw 11 minutes of action as a reserve. Brooks scored 12 points and dished off two assists, while Cooley scored five points, grabbed eight rebounds and blocked two shots.

Now That's Something To Talk About

• Notre Dame has won 69 of its last 75 home games that included a school-record 45-game win streak from 2006-09. The Irish also tied a BIG EAST mark by winning 20 straight conference home games during that time period. Notre Dame became the first BIG EAST team in conference history to record back-to-back undefeated seasons at home after finishing 17-0 in '06-'07 and 18-0 in '07-'08. Here's a look at the dominance of the Irish over the course of the last 74 contests at home:

	Notre Dame	Opponents
FG Pct.	2093-4444 (.471)	1865-4576 (.408)
3-FG Pct.	649-1592 (.408)	510-1540 (.331)
Points/Avg.	6,130 (81.7 ppg.)	4,945 (65.9 ppg.)
Margin of Victo	ry +1,188 points (+15.8	per game)

Notre Dame has shot .500 or better in 30 of 75 games; opponents have shot .500 or better in 7 of 75 games. There have been 49 wins by 10-plus points; 24 wins by 20-plus points; 15 wins by 30-plus points; 5 wins by 40-plus points; and 1 win by 50-plus points.



Statistical Champions

• Notre Dame finished first nationally in 2008-09 in two statistical categories — turnovers (9.5) and assist to turnovers (1.75).

• In 2007-08, the Irish led the nation in assists with 18.4 per game.

105 Years Young

• The 2009-10 campaign marks the 105th season of basketball at Notre Dame and the 15th season as a member of the BIG EAST Conference. Notre Dame teams have posted a 1671-918 record for a .645 winning percentage. In 15 seasons as a member of the BIG EAST, the Irish own a 132-121 (.5229) record all-time in conference regular-season play.

BIG EAST Turnaround

• During head coach Mike Brey's tenure, Notre Dame has had only two losing seasons in BIG EAST play — 6-10 in 2005-06 and 8-10 in 2008-09. Since the '05-'06 campaign when the Irish finished 6-10 after beginning the BIG EAST campaign with a 1-8 record, Notre Dame has gone 47-29 (.618) over the last 76 regular-season league games.

BIG EAST Formula For Success

• Since his arrival at Notre Dame, Mike Brey has led the Irish to a 97-68 (.588) record in BIG EAST regular-season games and a 4-9 mark in tournament play for an overall record of 101-77 (.567) against league foes. In Brey's first season, the Irish posted their first-ever winning record in BIG EAST play and won the league's West Division title with an 11-5 mark. Prior to Brey's arrival at Notre Dame, Irish teams had a 35-53 (.398) regular-season record from 1995-2000.

369 And Counting

• Entering today's contest against Marquette, Notre Dame has hit at least one three-pointer in 369 straight games, a mark that dates back to the 1998-99 campaign. The last time an Irish team failed to hit a three-pointer in a game was in a 101-70 loss to Connecticut at the Hartford Civic Center on Jan. 12, 1999 as Notre Dame finished 0-7 from beyond the arc. In 2008-09, the Irish set a single-season three-point record with 319.

Living Large At The Line

• Notre Dame is shooting 72.8 percent from the free throw line, led by **Tim Abromaitis**' 88.6 percent accuracy as he has connected on 101-114 from the charity stripe. As a team, the Irish have outscored their opponents 487-363 from the line, while attempting 178 more free throws (5.9 per game). Notre Dame is 487-669 from the free-throw line, while opponents have made 73.9 percent (363-491).

Irish Sign Three Guards In Early Signing Period

• Irish head coach Mike Brey signed a trio of guards during the early signing period in November: Eric Atkins (Columbia, Md./Mount St. Joseph/6-1, 170); Alex Dragicevich (Northbrook, Ill./Glenbrook North/6-6, 210) and Jerian Grant (Bowie, Md./DeMatha/6-5, 180). Atkins averaged 23.4 points, 6.0 assists, 5.1 rebounds and 3.2 steals en route to earning Baltimore Catholic League player-of-the-year honors and first team all-Baltimore Metro honors. Dragicevich led his Glenbrook North squad to a 23-5 record in 2008-09 while averaging 20.9 points, 6.9 rebounds and 3.5 assists and being selected as the Central Suburban League North Player of the Year. Grant will be one of three members from the current Notre Dame men's basketball family who attended DeMatha, which also is the alma mater of Brey and assistant Rod Balanis. As a junior, he averaged 7.1 points, 6.2 rebounds and 6.0 assists and led his team to a final 32-4 mark and the Washington Catholic Athletic Conference regular-season and tournament titles.

It's Academic

• The Irish finished the 2009 fall semester with a 2.966 grade point average. The Irish starting five posted a GPA of 3.150 with four of five starters earning better than a 3.00. **Tim Abromaitis** led the way with 3.834, while **Luke Harangody** had a 3.133.

• Notre Dame has achieved a GPA of 3.00 and above in nine of the last 12 semesters and its cumulative grade index has been above a 3.00 in 11 consecutive semesters spanning five-and-a-half years.

• Members of the 2008-09 Irish squad earned a 3.151 GPA following the 2008 fall semester, and, for the academic year, produced a 3.165 GPA.

• Notre Dame won the BIG EAST Academic Sport Excellence Award for men's basketball for the second time in as many years last season. The BIG EAST began recognizing the highest collective grade-point averages in each conference sport in 2008. The Irish men's basketball team has won it each of the two years it has been presented and joined two other Notre Dame squads (men's swimming and diving and women's tennis) as recipients in 2009.

• Seven players were named to the 2008-09 BIG EAST Academic All-Star Team, while 10 of the 14 members of the squad earned a grade point average of 3.00 or better in the spring semester.

Trends Under Brey

• Under Irish head coach Mike Brey, Notre Dame always has been a team that has had a high number of assists and very few turnovers. Here's a look a the Irish under Brey:

	FGs	Assts	TOs	Asst/Bskt	Asst/TO
2000-01	814	527	434	.647	1.21
2001-02	934	629	435	.673	1.45
2002-03	917	558	446	.609	1.25
2003-04	766	434	329	.567	1.32
2004-05	671	415	341	.618	1.22
2005-06	772	468	364	.606	1.29
2006-07	869	552	414	.635	1.33
2007-08	914	608	429	.665	1.42
2008-09	988	601	343	.608	1.75
2009-10	815	523	312	.642	1.68

	Irish On Tl	ne Road Under	- /
	Away	Neutral	Overall
2009-10	2-6	1-1	3-7
2008-09	3-8	3-4	6-12
2007-08	5-4	3-4	8-8
2006-07	3-5	3-3	6-8
2005-06	4-7	0-2	4-9
2004-05	4-6	0-1	4-7
2003-04	6-5	2-1	8-6
2002-03	4-5	6-3	10-8
2001-02	8-4	5-3	13-7
2000-01	6-4	2-2	8-6
Totals	45-54	25-24	70-78
	(.455)	(.510)	(.473)

Notro Damo	Series vs. Marquet e leads 77-35	te		2-25-54 3-6-54	Notre Dame, IN Milwaukee, WI	W W	79-66 79-68
		0.1			,		
	2, Away: 32-22, Neutral: (Site	Result	Score	2-24-55 3-5-55	Notre Dame, IN Milwaukee, WI	L W	74-84 85-64
Date 1-31-20	Notre Dame, IN		22-23	2-20-56	Notre Dame, IN	W	88-85
2-5-21	Milwaukee, WI	L L	22-23 19-26	2-20-56	Milwaukee, WI	W	87-69
2-3-21 2-4-27	Milwaukee, WI	W	27-23	2-29-30	,	W	76-56
2-4-27 2-26-27		W	33-13		Milwaukee, WI	W	94-55
2-26-27 2-23-28	Notre Dame, IN	W	21-12	3-6-57 12-14-57	Notre Dame, IN	L	94-55 64-78
	Milwaukee, WI	W			Milwaukee, WI	L W	
3-3-28	Notre Dame, IN	W	24-19 29-17	2-10-58 2-24-59	Notre Dame, IN		106-74
2-5-29	Milwaukee, WI	W	29-17 19-16		Milwaukee, WI Notre Dame, IN	L W	76-95 51-35
3-2-29 1-11-30	Notre Dame, IN	W	44-28	3-7-59 2-7-70	,	W	96-95
2-4-30	Notre Dame, IN	W	44-20 20-18	1-12-71	Notre Dame, IN (2ot)	L	96-95 66-71
	Milwaukee, WI	W	30-23	1-12-71	Milwaukee, WI		62-77
1-13-31	Notre Dame, IN	W	26-25	1-24-72	Notre Dame, IN	L W	71-69
3-6-31 1-12-32	Milwaukee, WI	W	26-25 43-31		Milwaukee, WI	W	
	Notre Dame, IN	W		1-29-74	Notre Dame, IN Milwaukee, WI		69-63
3-4-32	Milwaukee, WI		37-26	1-18-75		L	68-71 75.91
1-7-33	Notre Dame, IN (ot)	L	32-35	2-28-76	Notre Dame, IN	L	75-81
3-7-33	Milwaukee, WI	W	36-34	1-16-77	Milwaukee, WI	L W	69-78
1-9-34	Notre Dame, IN	W	30-28 20-21	2-26-78	Notre Dame, IN		65-59
3-10-34	Milwaukee, WI	L		1-13-79	Milwaukee, WI	W	65-60
1-8-35	Notre Dame, IN	W	23-20 21-36	2-24-80	Notre Dame, IN	L	74-77
3-1-35	Milwaukee, WI	L		1-10-81	Milwaukee, WI	L	52-54
1-14-36	Notre Dame, IN	W	37-22	1-30-82	Notre Dame, IN	L	62-70
3-7-36	Milwaukee, WI	W	37-34	1-15-83	Milwaukee, WI	W	59-57
2-23-37	Notre Dame, IN	W	41-24	2-25-84	Notre Dame, IN	W	65-56
3-6-37	Milwaukee, WI	W	39-35	1-12-85	Milwaukee, WI	W W	63-62
2-9-38	Milwaukee, WI	L	43-45	3-6-85	Notre Dame, IN		66-60
3-4-38	Notre Dame, IN	W	39-28	2-1-86	Notre Dame, IN (ot)	W	72-70
2-18-39	Notre Dame, IN	L	22-47	3-1-86	Milwaukee, WI	W	74-66
2-25-39 2-20-40	Milwaukee, WI	L	50-58	1-29-87	Notre Dame, IN	W	58-48
2-20-40 3-2-40	Notre Dame, IN	W W	56-39 36-32	2-28-87	Milwaukee, WI	W W	72-60
	Milwaukee, WI			1-9-88	Milwaukee, WI#	W	62-44 72-50
2-1-41	Notre Dame, IN	W	58-40	3-5-88	Notre Dame, IN		
3-8-41	Milwaukee, WI	W	44-39	2-2-89	Notre Dame, IN	W	83-68
1-31-42	Notre Dame, IN	W	66-42	3-8-89	Milwaukee, WI#	W	67-63
3-7-42	Milwaukee, WI	L W	43-46 50-45	12-9-89	Milwaukee, WI#	L W	68-80 79-76
2-2-43	Notre Dame, IN			2-14-90	Notre Dame, IN		
3-6-43	Milwaukee, WI Notre Dame, IN	W	49-47 52-46	1-17-91 2-12-91	Notre Dame, IN	W	80-73
1-11-44 1-29-44	Milwaukee, WI	W	52-46 43-60	1-21-92	Milwaukee, WI# Milwaukee, WI#	W W	63-62 69-63
1-29-44 1-16-45		L W	43-60 79-56	2-18-92	Notre Dame, IN	W	
	Notre Dame, IN Milwaukee, WI		79-36 55-56	2-16-92	Notre Dame, IN	L	60-53
2-17-45 1-22-46		L W			,	W	61-69
	Notre Dame, IN		69-67 59-68	2-17-94	Milwaukee, WI# Notre Dame, IN		68-58
2-16-46	Milwaukee, WI Notre Dame, IN	L W	39-66 87-61	2-25-95		L	63-65 48-72
1-28-47	,		73-68	11-21-97 12-2-02	Milwaukee, WI# Notre Dame, IN	L W	40-72 92-71
3-8-47	Milwaukee, WI	W W					
2-25-48	Notre Dame, IN		72-55	12-1-03	Milwaukee, WI#	L	58-71
3-6-48	Milwaukee, WI	W W	76-62	1-20-06	Milwaukee, WI#	L	65-67
2-8-49	Milwaukee, WI		71-64	2-25-06	Notre Dame, IN		72-80
2-16-49	Notre Dame, IN	W	59-42 79-61	2-24-07	Notre Dame, IN	W	85-73
2-4-50	Notre Dame, IN	W	79-61 65 58	1-12-08	Milwaukee, WI#	L	66-92
3-4-50	Milwaukee, WI	W	65-58	2-9-08	Notre Dame, IN	W	86-83
2-3-51	Notre Dame, IN	W	82-56	3-13-08	New York, NY^	L	79-89
3-3-51	Milwaukee, WI		50-55	1-26-09	Notre Dame, IN	L	64-71
1-12-52	Notre Dame, IN	W	74-56	# 6	ad at the Durallass Cont		
	Milwaukee, WI	L	50-57	#-Game play	ed at the Bradley Center		
2-7-52					Fournamont		
2-7-52 2-13-52 -18-53	Milwaukee, WI Notre Dame, IN	W W	84-64 74-68	^-BIG EAST	Fournament		

Irish Record Watch (Career)

		mish keedi
<u>SCORING</u>		
1. Austin Carr	1968-71	2,560
2. Luke Harangody	2006-present	2,425
3. Adrian Dantley	1973-76	2,223
4. Chris Thomas	2001-05	2,195
5. Pat Garrity	1994-98	2,085
SCORING AVERAGE		
1. Austin Carr	1968-71	34.6
2. Adrian Dantley	1973-76	25.8
3. Tom Hawkins	1956-59	23.0
4. John Shumate	1972-74	22.6
5. Troy Murphy	1998-01	21.4
6. Bob Arnzen	1966-69	20.3
7. Luke Harangody	2006-present	19.6
8. Ron Reed	1962-65	18.9
9. Pat Garrity	1994-98	18.8
Robert Whitmore	1966-69	18.8
FIELD GOALS MADE 1. Austin Carr	1968-71	1,017
2. Luke Harangody	2006-present	917
3. Adrian Dantley	1973-76	804
4. Pat Garrity	1994-98	748
5. Chris Thomas	2001-05	713
	2001 03	, 13
FIELD GOALS ATTEM		
1. Luke Harangody	2006-present	1,926
2. Austin Carr	1968-71	1,925
3. Chris Thomas	2001-05	1,863
4. Tom Hawkins	1956-59	1,636
5. David Rivers	1984-88	1,593
FREE THROWS MADE	:	
1. Adrian Dantley	 1973-76	615
2. Troy Murphy	1998-01	587
3. David Rivers	1984-88	583
4. Luke Harangody	2006-present	551
5. Austin Carr	1968-71	526
6. Pat Garrity	1994-98	489
7. Chris Thomas	2001-05	467
8. Kelly Tripucka	1977-81	461
9. Donald Royal	1983-87	449
10. Jack Stephens	1952-55	426
·		
FREE THROWS ATTEN		7(0
1. Adrian Dantley	1973-76	769
2. Troy Murphy	1998-01	755
3. David Rivers	1984-88	717
4. Luke Harangody	2006-present	705
5. Jack Stephens	1952-55	686
6. Pat Garrity	1994-98	655
7. Austin Carr	1968-71	646
8. Tom Hawkins	1956-59	583
9. Kelly Tripucka	1977-81	578
10. Donald Royal	1983-87	576

REBOUNDS		
1. Tom Hawkins	1956-59	1,318
2. Luke Harangody	2006-present	1,198
3. Walter Sahm	1962-65	1,146
4. LaPhonso Ellis	1988-92	1,075
5. Robert Whitmore	1966-69	1,043
J. RODER WINTEHOLE	1500-05	1,045
REBOUNDING AVERA	AGE .	
1. Walter Sahm	1962-65	16.9
2. Tom Hawkins	1956-59	16.7
3. Ron Reed	1962-65	14.3
4. Michael Graney	1957-60	13.3
5. Robert Whitmore	1966-69	12.4
6. John Shumate	1972-74	11.6
7. Bob Arnzen	1966-69	11.5
8. LaPhonso Ellis	1988-92	11.1
9. Collis Jones	1968-71	10.4
10. Ryan Humphrey	2000-02	10.0
11. Troy Murphy	1998-01	9.8
Adrian Dantley	1973-76	9.8
13. Luke Harangody	2006-present	9.0 9.7
14. Armand Reo	1959-62	9.3
	1555 02	5.5
ASSISTS		
1. Chris Thomas	2001-05	833
2. Tory Jackson	2006-present	674
3. David Rivers	1984-88	586
4. Tim Singleton	1987-91	549
5. Martin Ingelsby	1997-01	526
ASSISTS AVERAGE		
1. Chris Thomas	2001-05	6.5
2. Doug Gottlieb	1995-96	5.7
3. Jackie Meehan	1968-71	5.3
4. Tory Jackson	2006-present	5.5 5.1
5. David Rivers	1984-88	5.0
	1987-91	4.9
6. Tim Singleton		
7. Martin Ingelsby 8. Elmer Bennett	1997-01	4.3 4.2
9. Rich Branning	1988-92	4.2
0	1976-80 1979-83	3.7
10. John Paxson	1979-03	5.7
THREE-POINT FIELD	GOAL PERCENTAGE (Min. 120 Att.)
1. Joe Fredrick	1986-90	.490
2. Tim Abromaitis	2007-present	.449
3. Kyle McAlarney	2005-09	.434
4. Ryan Ayers	2005-09	.424
Martin Ingelsby	1997-01	.424
6. Chris Quinn	2002-06	.417
7. David Graves	1998-02	.411
8. Rob Kurz	2004-08	.409
9. David Rivers	1984-88	.406
Russell Carter	2003-07	.406



BLOCKED SHOTS 1. Jordan Cornette	2001-05	201
2. LaPhonso Ellis	1988-92	200
3. Ryan Humphrey	2000-02	166
4. Torin Francis	2002-06	157
5. Troy Murphy	1998-91	126
6. Rob Kurz	2004-08	120
7. Matt Gotsch	1993-97	97
8. Luke Harangody	2006-present	94
9. Phil Hickey	1995-99	84
BLOCKED SHOT AVER		2.0
1. Ryan Humphrey	2000-02	2.8
2. LaPhonso Ellis	1988-92	2.1
3. Jordan Cornette	2001-04	1.6
4. Torin Francis	2002-05	1.4
5. Troy Murphy	1998-01	1.3
6. Rob Kurz	2004-08	1.1
7. Matt Gotsch	1993-97	1.0
8. Phil Hickey	1995-99	0.8
Luke Harangody	2006-present	0.8
10. Tracy Jackson	1977-81	0.7
STEALS		
1. Chris Thomas	2001-05	244
2. David Graves	1998-02	202
3. David Rivers	1984-88	201
Tory Jackson	2006-present	201
5. Chris Quinn	2002-06	155
St child Quint	2002 00	
STEALS AVERAGE		
1. Chris Thomas	2001-04	1.9
2. David Rivers	1984-88	1.7
3. David Graves	1998-02	1.6
4. Tory Jackson	2006-present	1.5
5. Doug Gottlieb	1995-96	1.3
Ryan Hoover	1992-96	1.3
Chris Quinn	2002-05	1.3
Tim Singleton	1987-91	1.3
Bill Hanzlik	1976-80	1.3
GAMES STARTED		
1. Chris Thomas	2001-05	128
2. Matt Carroll	1999-03	125
3. Tory Jackson	2006-present	117
4. David Rivers	1984-88	116
5. Torin Francis	2002-06	113
6. Pat Garrity	1994-98	111
7. Luke Harangody	2006-present	108
8. David Graves	1998-02	107
GAMES PLAYED	1000 02	122
1. Matt Carroll	1999-03	133
2. Tory Jackson	2006-present	131
3. David Graves	1998-02	130
4. Chris Thomas	2001-05	128
Luke Zeller	2005-09	128
6. Harold Swanagan	1998-02	127
7. Jordan Cornette	2001-05	126
8. Jonathan Peoples	2006-present	125
9. Elmer Bennett	1988-92	124
Luke Harangody	2006-present	124

Miscellaneous Irish Stats...

Career Games In Double Figures Luke Harangody 11Ĭ Tory Jackson Ben Hansbrough 53 47 (21 at Notre Dame) 27 13 5 2 Tim Abromaitis Tyrone Nash Jónathan Peoples

Carleton Scott 1 Joey Brooks **Career Games With 30-Plus Points** Luke Harangody 14 Tim Abromaitis 2 **Career Games With 20-Plus Points** Luke Harangody 63 8 7 (3 at Notre Dame) 5 Tim Abromaitis Ben Hansbrough Tory Jackson Jonathan Peoples 1

Career Games With 20-Plus Rebounds Luke Harangody 1

Career Games With 10-Plus Rebounds

64
3
2
1
1 (1 at Notre Dame)
1

Career Games With 10-Plus Assists

lory	Jackson
Beń	Hansbrough

Blocks Steals

Assists

. . . .

63
3
2 (2 at Notre Dame)
1
1
1

2 (2 at Notre Dame)

Numb	er of Career (Games Led Iris	h In
Tim Abromaiti Scoring Blocks Steals Assists Rebounds	s 6 4 1 3	Tory Jackson Scoring Assists Steals Rebounds Blocks	7 92 67 3 10
Mike Brogham Steals	nmer 1	Tyrone Nash Steals Blocks	9
Joey Brooks Steals	2	Rebounds Assists	14 5 5
Jack Cooley Steals Blocks	1 1	Jonathan Peopl Scoring Steals Assists	es 1 16 5 5
Ben Hansbrou	gh	Blocks	5
Scoring Rebounds Assists Steals Blocks	3 3 13 12 3	Carleton Scott Blocks Steals Rebounds	18 3 4 1
Luke Harango Scoring Rebounds	dy 70 77	Assists	I

41 17

5



Notre Dame Highs and Lows Under Mike Brey

Notre Dame – Team Game Highs (1st Half)

Notre Dame – Team Game Figns (1st Hall)
Points
Field Goals Made
24 vs. Syracuse (1/30/07)
Field Goals Attempted 43 vs. New Hampshire (11/16/01)*
43 vs. Syracuse (1/30/07)
Field Goal Percentage
3 PT Field Goals Made 14 vs. South Dakota (12/2/08)*
3 PT Field Goals Attempted
3 PT Field Goals Percentage85.7% (6-7) vs. West Virginia (1/9/10)*
Free Throws Made
Free Throws Attempted 24 vs. Liberty (11/22/09)*
Free Throw Percentage 100.0% on 16 occasions
Total Rebounds
Offensive Rebounds15 vs. Savannah State (12/22/08)*
Defensive Rebounds24 vs. Northern Illinois (12/8/07)*
Assists
Steals12 vs. New Hampshire (11/16/01)*
Blocked Shots
Turnovers 14 vs. Monmouth (11/16/07)
Fouls11 vs. Villanova (1/8/05)*

Notre Dame - Team Game Highs (2nd Half)

Notice Dunie Tream Gunie (Tighs (2nd Than)
Points
Field Goals Made 24 vs. Pittsburgh (1/4/06)
Field Goals Attempted
Field Goal Percentage72.0% vs. Lafayette (11/14/06)
3 PT Field Goals Made11 vs. St. John's (3/6/04)
3 PT Field Goals Attempted
3 PT Field Goals Percentage . 75.0% (6-8) vs. Connecticut (2/21/05)
Free Throws Made 27 vs. Seton Hall (2/18/06)
Free Throws Attempted 30 vs. Seton Hall (2/18/06)
Free Throw Percentage100.0% on three occasions
Total Rebounds
Offensive Rebounds
Defensive Rebounds
Assists
Steals14 vs. New Hampshire (11/16/01)*
Blocked Shots
Turnovers
13 vs. Marquette (1/12/08)
Fouls

Notre Dame - Team Game Highs (Total)

Notre Dame – Team Game rights (Total)
Points
Field Goals Made
Field Goals Attempted
Field Goal Percentage 66.7% (34-51) vs. Pittsburgh (1/30/02)*
3 PT Field Goals Made 19 vs. South Dakota (12/2/08)*#
3 PT Field Goals Attempted
3 PT Field Goals Percentage 72.7% (16-22) vs.Loyola Chicago
(11/22/00)*#
Free Throws Made
Free Throws Attempted
Free Throw Percentage
100% (19-19) vs. Villanova (1/8/05)#*
Total Rebounds
Offensive Rebounds
Defensive Rebounds
Assists
Steals
Blocked Shots 19 vs. Belmont (12/17/02)*#
Turnovers
Fouls
0

Notre Dame – Team Game Lows (1st Half)

Notic Dame – Icam Game Lows (1st Han)
Points 17 vs. Connecticut (3/3/10)*
Field Goals Made 6 vs. Connecticut (2/21/04)
Field Goals Attempted
Field Goal Percentage 18.8% (6-32) vs. Connecticut (2/21/04)
3 PT Field Goals Made 0 vs. West Virginia (1/7/04)
3 PT Field Goals Attempted4 vs. St. Louis (11/28/09)
3 PT Field Goals Percentage 0.0% (0-7) vs. West Virginia (1/7/04)*
0.0% (0-10) vs. Michigan (12/3/05)*
Free Throws Made0 on nine occasions
Free Throws Attempted0 on seven occasions
Free Throw Percentage0.0% on nine occasions
Total Rebounds
Offensive Rebounds0 vs. West Virginia (1/9/10)*
Defensive Rebounds
Assists1 vs. Villanova (1/27/07)*
Steals
Blocked Shots0 on 29 occasions
Turnovers0 vs. DePaul (1/23/10)*
Fouls0 vs. Samford (12/30/04)*
Turnovers0 vs. DePaul (1/23/10)*

Notre Dame – Team Game Lows (2nd Half)

Notre Dame – Team Game Lows (2nd Hall)	
Points	9 vs. Valparaiso (1/5/03)
Field Goals Made 5 vs	. West Virginia (1/9/10)*
Field Goals Attempted 18 v	s. Connecticut (3/3/10)*
Field Goal Percentage	vs. Harvard (11/19/04)*
3 PT Field Goals Made 0 vs. Loyola	Marymount (11/22/08)
Ó vs.	Connecticut (1/12/99)
	5. Providence (1/31/08)*
3 PT Field Goals Attempted 3 vs. Loyola	Marymount (11/22/08)
	. 3 vs. Indiana (12/8/04)
3 PT Field Goals Percentage 0.0% (0-6) vs	5. Providence (1/31/08)*
Free Throws Made0	vs. Pittsburgh (1/12/04)
	0 vs. Indiana (11/24/08)
Free Throws Attempted	0 vs. Indiana (11/24/08)
Free Throw Percentage0.	0% on three occasions
Total Rebounds	7 vs. Rutgers (3/1/03)
Offensive Rebounds	2 on three occasions
Defensive Rebounds	4 vs. Rutgers (3/1/03)
Assists) vs. Harvard (11/19/04)
Steals	0 on 10 occasions
Blocked Shots	0 on 22 occasions
Turnovers 0 vs.	West Virginia (3/10/04)
Fouls	3 on three occasions

Notre Dame – Team Game Lows (Total)

Points	ate (3/22/08)
Field Goals Made 13 vs. Rut	gers (3/1/03)
	ate (3/22/08)
Field Goals Attempted43 on three	
Field Goal Percentage 24.5% (13-53) vs. Washington St	ate (3/22/08)
3 PT Field Goals Made 1 vs. Pittsbu	irgh (2/3/01)
3 PT Field Goals Attempted 8 vs. Pittsbu	rgh (2/3/01)
3 PT Field Goals Percentage 10.5% vs. Rutge	ers (2/14/02)
Free Throws Made1 vs. Connection	cut (2/28/09)
Free Throws Attempted 4 vs. Pittsbu	
	ut (1/24/09)*
Free Throw Percentage 20.0% (1-5) vs. Connection	cut (2/28/09)
Total Rebounds	
Offensive Rebounds	(12/14/02)*
Defensive Rebounds14 vs. DePaul	
Assists	
Steals 1 on three	e occasions
Blocked Shots0 on fiv	
Turnovers2 vs. DePau	
Fouls	

* Indicates game played at the Purcell Pavilion, Notre Dame, Ind. # Indicates school record



Opponent Highs and Lows Under Mike Brey

Opponent – Team Game Highs (1st Half)

Opponent – Team Game rights (1st rian)
Points
Field Goals Made
Field Goals Attempted 44, Georgetown (3/4/01)*
Field Goal Percentage 61.5% (16-26), UCF (12/6/09)*
3 PT Field Goals Made9, Syracuse (1/11/06)*
9, Lehigh (11/27/06)*
3 PT Field Goals Attempted19, Syracuse (1/11/06)*
3 PT Field Goal Percentage81.8% (9-11), Lehigh (11/26/06)*
Free Throws Made 14, Sacred Heart (11/18/00)*
Free Throws Attempted 19, Sacred Heart (11/18/00)*
Free Throw Percentage100.0%, on 17 occasions
Total Rebounds
Offensive Rebounds16, Northern Illinois (11/24/03)*
Defensive Rebounds
Assists
Steals
9, Marquette (1/12/08)
Blocked Shots 10, Connecticut (2/21/04)
Turnovers
Fouls

Opponent - Team Game Highs (2nd Half)

opponent lean oune mons (and m	
Points	Georgetown (4 OT) (2/9/02)
Field Goals Made	21, Syracuse (2/24/08)*
Field Goals Attempted	
Field Goal Percentage 68.2% (1	5-22), American (12/21/03)*
3 PT Field Goals Made	
3 PT Field Goals Attempted 22,	
3 PT Field Goal Percentage 100.0	
Free Throws Made2	4, Pittsburgh (2 OT) (1/4/06)
Free Throws Attempted3	
Free Throw Percentage	
Total Rebounds	Georgetown (4 OT) (2/9/02)
Offensive Rebounds	
Defensive Rebounds27,	Georgetown (4 OT) (2/9/02)
Assists1	9, Pittsburgh (2 OT) (1/4/06)
Steals	
Blocked Shots11,	
Turnovers15,	New Hampshire (11/16/01)*
Fouls	

Opponent – Team Game Highs (Total)

Opponent – ream Game ringhs (rotal)
Points 111, Georgetown (4 OT) (2/9/02)
Field Goals Made
Field Goals Attempted
Field Goal Percentage 63.0% (29-46), American (12/21/03)*
3 PT Field Goals Made14, Texas (12/7/02)
14, Lehigh (11/27/06)*
3 PT Field Goals Attempted 37, West Virginia (1/9/10)*
3 PT Field Goal Percentage73.7% (14-19), Lehigh (11/27/06)*
Free Throws Made
Free Throws Attempted
Free Throw Percentage (min. 8 att.) 100%, West Virginia (8-8)
Total Rebounds
Offensive Rebounds 27, Loyola (Chicago) (11/22/00)*
Defensive Rebounds
Assists
Steals
Blocked Shots 19, Connecticut (OT) (2/21/06)
Turnovers
Fouls

Opponent – Team Game Lows (1st Half)

Opponent – Team Game Lows (2nd Half)

Opponent – lean Game Lows	5 (Zhu fiali)
Points	
Field Goals Made	
Field Goals Attempted	
Field Goal Percentage	13.0% (3-23), Monmouth (11/16/07)
3 PT Field Goals Made	0, on eight occasions
	0.0% on nine occasions
	0, Monmouth (1/25/01)
Free Throws Attempted	1, Monmouth (1/25/01)
	0.0% (0-1), Monmouth (1/25/01)
~	0.0 % (0-1), West Virginia (1/9/10)*
Total Rebounds	7, American (12/21/03)*
	0, Kentucky (3/25/09)*
	0, on six occasions
Blocked Shots	0, on 21 occasions
	0, West Virginia (3/10/04)
	0, Pittsburgh (1/31/09)
	4, on four occasions

Opponent – Team Game Lows (Total)

Opponent – leam Game Lows (lota	al)
Points	
Field Goals Made	12, Bucknell (11/22/02)*
Field Goals Attempted	35, Rutgers (3/1/03)
Field Goal Percentage 21.19	% (12-57), Bucknell (11/22/02)*
3 PT Field Goals Made	
3 PT Field Goals Attempted	7, Seton Hall (2/5/03)
3 PT Field Goal Percentage5.9	% (1-17), Cincinnati (11/24/00)
Free Throws Made0, C	Charleston Southern (11/26/04)*
Free Throws Attempted0, C	Charleston Southern (11/26/04)*
Free Throw Percentage 0.0% (0-0), (Charleston Southern (11/26/04)*
Total Rebounds19,	Winston-Salem St. (11/29/06)*
Offensive Rebounds	
	3, West Virginia (2/1/06)
Defensive Rebounds	12, Georgetown (2/27/10)
Assists	5, Bucknell (11/22/02)*
Steals	
Blocked Shots	0, on 11 occasions
Turnovers	3, Marquette, (1/26/09)*
Fouls	7, Connecticut (1/24/09)*

* - Indicates games played at Purcell Pavilion, Notre Dame, Ind.

2009-10 Notre Dame Men's Basketball



Notre Dame Highs and Lows in a BIG EAST Game

Notre Dame - BIG EAST Team Game Highs (1st Half)

Notre Dame – BIG EAST leam Game Highs (1st Half)	
Points	
Field Goals Made	
Field Goals Attempted	
Field Goal Percentage 75.0% (18-24) vs. West Virginia (1/9/10)*	
3 PT Field Goals Made 11 vs. Pittsburgh (1/31/09)	
3 PT Field Goals Attempted 22 vs. Pittsburgh (1/31/09)	
3 PT Field Goals Percentage . 85.7% (6-7) vs. West Virginia (1/9/10)*	
Free Throws Made 13 vs. Seton Hall (2/11/10)	
Free Throws Attempted 19 vs. Villanova (1/27/10)	
Free Throw Percentage 100.0% on 11 occasions	
Total Rebounds29 vs. Connecticut (1/5/08)	
Offensive Rebounds 14 vs. Providence (2/19/05)	
Defensive Rebounds	
Assists	
Steals	
Blocked Shots	
7 vs. West Virginia (1/19/05)	
Turnovers	
Fouls11 vs. Villanova (1/8/05)*	

Notre Dame - BIG EAST Team Game Highs (2nd Half)

Notre Dame – DIG EAST leant Game Highs (2nd Han)	
Points	(02)
Field Goals Made 24 vs. Pittsburgh (1/4/	'06)
Field Goals Attempted	(02)
Field Goal Percentage 71.4% vs. Georgetown (2/27/	'10)
3 PT Field Goals Made11 vs. St. John's (3/6/	
3 PT Field Goals Attempted 24 vs. Pittsburgh (1/4/	(06)
3 PT Field Goals Percentage 71.4% (6-8) vs. Connecticut (2/21/	(05)
Free Throws Made 27 vs. Seton Hall (2/18/	
Free Throws Attempted 30 vs. Seton Hall (2/18/	(06)
Free Throw Percentage 100.0% (13-13) vs. Villanova (1/8/0)5)*
)9)*
Total Rebounds	
Offensive Rebounds 18 vs. Seton Hall (1/8/	(01)
Defensive Rebounds	
Assists	
Steals 6 vs. Villanova (1/17/	
Blocked Shots 5 vs. Georgetown (2/27/	
Turnovers13 vs. Marquette (1/12/	(08)
Fouls	

Notre Dame - BIG EAST Team Game Highs (Total)

Note Dame – Dig LAST leant Game ringhs (Total)
Points
Field Goals Made41 vs. Georgetown (4OT) (2/9/02)
Field Goals Attempted94 vs. Georgetown (4OT) (2/9/02)
Field Goal Percentage 66.7% (34-51) vs. Pittsburgh (1/30/02)*
3 PT Field Goals Made17 vs. St. John's (3/6/04)#
17 vs. Louisville (2/4/06)#
3 PT Field Goals Attempted
3 PT Field Goals Percentage61.9% (13-21) vs. Providence
Free Throws Made
Free Throws Attempted
Free Throw Percentage 100.0% (19-19) vs. Villanova (1/14/03)#*
Total Rebounds
Offensive Rebounds
Defensive Rebounds
Assists
Steals 10 on six occasions
Blocked Shots
Turnovers
Fouls

*Indicates game played at the Purcell Pavilion, Notre Dame, Ind. #Indicates school record

Notre Dame – BIG EAST Team Game Lows (1st Half)

Notre Dame – BIG EAST leam Game Lows (1st Hall)
Points 17 vs. Connecticut (3/3/10)*
Field Goals Made 6 vs. Connecticut (2/21/04)
Field Goals Attempted 22 vs. St. John's (2/14/10)*
Field Goal Percentage 18.8% (6-32) vs. Connecticut (2/21/04)
3 PT Field Goals Made 0 vs. West Virginia (1/7/04)
0 vs. Connecticut (1/12/99)
3 PT Field Goals Attempted5 on three occasions
3 PT Field Goals Percentage 8.3% (1-12) vs. Providence (1/21/03)
Free Throws Made0 on eight occasions
Free Throws Attempted0 on seven occasions
Free Throw Percentage0.0% on eight occasions
Total Rebounds10 vs. Pittsburgh (2/9/03)*
Offensive Rebounds 0 on four occasions
Defensive Rebounds
Assists1 vs. Villanova (1/27/07)*
Steals0 on five occasions
Blocked Shots0 on 17 occasions
Turnovers0 vs. DePaul (1/23/10)*
Fouls
÷

Notre Dame - BIG EAST Team Game Lows (2nd Half)

Notic Danie – Dio EAST Italii Ga	
Points	
Field Goals Made	
Field Goals Attempted	
Field Goal Percentage 26.3%	6 (5-19) vs. West Virginia (1/9/10)*
3 PT Field Goals Made	0 vs. Connecticut (1/12/99)
	0 vs. Providence (1/31/08)*
3 PT Field Goals Attempted	
3 PT Field Goals Percentage 0.0	0% (0-6) vs. Providence(1/31/08)*
Free Throws Made	0 vs. Pittsburgh (1/12/04)
Free Throws Attempted	
Free Throw Percentage).0% (0-2) vs. Pittsburgh (1/12/04)
Total Rebounds	7 vs. Rutgers (3/1/03)
Offensive Rebounds	
Defensive Rebounds	
Assists	2 vs. Boston College (2/4/04)
	2 vs. USF (2/7/10)*
Steals	
Blocked Shots	
Turnovers	
Fouls	

Notre Dame - BIG EAST Team Game Lows (Total)

Notre Dame – DIG EAST learn Game Lows (Iotal)
Points
Field Goals Made 13 vs. Řutgers (3/1/03)
Field Goals Attempted
Field Goal Percentage 29.7% (19-64) vs. Connecticut (2/21/04)
3 PT Field Goals Made0 vs. Connecticut (1/12/99)
3 PT Field Goals Attempted 6 vs. Seton Hall (2/6/99)
3 PT Field Goals Percentage 10.5% vs. Rutgers (2/14/02)
Free Throws Made1 vs. Connecticut (2/28/09)
Free Throws Attempted
Free Throw Percentage
Total Rebounds
Offensive Rebounds4 on three occasions
Defensive Rebounds 17 vs. Georgetown (2/27/10)
Assists
7 vs. Pittsburgh (3/8/01)
Steals1 vs. Marquette (1/26/09)*
Blocked Shots
Turnovers2 vs. DePaul (1/23/10)*
Fouls6 vs. West Virginia (1/7/04)*
0

*Indicates game played at the Purcell Pavilion, Notre Dame, Ind. #Indicates school record



Opponent Highs and Lows in a BIG EAST Game

Opponent – BIG EAST Team Game High (1st Half)

Opponent – BIG EAST leam Ga	me High (Tst Half)
Points	
Field Goal Percentage65	.2% (15-23), Providence (2/21/96)*
3 PT Field Goals Made	
3 PT Field Goals Attempted	
	19, Syracuse (1/11/06)*
3 PT Field Goals Percentage 1	00.0% (5-5), Connecticut (2/8/97)*
Free Throws Made	
Free Throw Percentage	
Total Rebounds	
	14, Georgetown (3/8/03)
Defensive Rebounds	
Assists	15, Seton Hall (2/11/10)
Blocked Shots	
Turnovers	
Fouls	15, Villanova (1/27/10)

Opponent – BIG EAST Team Game High (2nd Half)

Points	68, Georgetown (4OT) (2/9/02)
Field Goals Made	23, Georgetown (4OT) (2/9/02)
Field Goals Attempted	60, Georgetown (4OT) (2/9/02)
Field Goal Percentage 66	.7 % (20-30), Pittsburgh (3/5/05)*
3 PT Field Goals Made	
3 PT Field Goals Attempted	
3 PT Field Goals Percentage 83.	
Free Throws Made	
Free Throws Attempted	
Free Throw Percentage1	
Total Rebounds	
Offensive Rebounds	
Defensive Rebounds	
Assists	
Steals	
Blocked Shots	11, Georgetown (4 OT) (2/9/02)
Turnovers	
Fouls	

Opponent – BIG EAST Team Game High (Total)

opponent bio ensi icum ou	
Points	
Field Goals Made	
Field Goals Attempted	
Field Goal Percentage	56.5% (34-60), Syracuse (1/17/04)*
3 PT Field Goals Made	
	71.4% (5-7), Seton Hall (2/5/03)
Free Throws Attempted	
	94.4% (17-18), Miami (1/25/00)*
Total Rebounds	
Assists	
	19, Connecticut (OT) (2/21/06)
	0

Opponent – BIG EAST Team Game Lows (1st Half)

opponent - bio exst leant Game Lov	vs (ist iiuii)
Points	16, Georgetown (3/4/04)*
Field Goals Made	6, Georgetown (2/16/05)*
Field Goals Attempted	18, Georgetown (2/27/10)
Field Goal Percentage	
3 PT Field Goals Made	0 on eight occasions
3 PT Field Goals Attempted	2, Georgetown (2/1/03)*
3 PT Field Goals Percentage	
Free Throws Made	
Free Throws Attempted	
Free Throw Percentage	
Total Rebounds	7, Georgetown (2/27/10)
Offensive Rebounds	0, Virginia Tech (1/20/04)
Defensive Rebounds	
Assists	2, South Florida (2/15/06)*
Steals	0 on five occasions
Blocked Shots	0 on nine occasions
Turnovers	
Fouls	

Opponent – BIG EAST Team Game Lows (2nd Half)

Opponent – bio casi lean Ga	ane Lows (Zhu Hall)
Points	
Field Goals Made	5, West Virginia (1/9/02)
Field Goals Attempted	
Field Goal Percentage	
	0, Connecticut (2/26/01)
3 PT Field Goals Percentage	0.0% (0-3), Connecticut (2/26/01)
Free Throws Made	0, on three occasions
Free Throws Attempted	
	0, St. John's (1/23/07)
Free Throw Percentage	0.0% on three occasions
	9, Virginia Tech (2/22/03)*
Offensive Rebounds	1, West Virginia (3/10/04)
Defensive Rebounds	
Assists	
Steals	
Blocked Shots	0, on 10 occasions
Turnovers	0, West Virginia (3/10/04)
Fouls	

Opponent – BIG EAST Team Game Lows (Total)

opponent Dig E/31 lean Game Lows (lotal)
Points
Field Goals Made
Field Goals Attempted 40, Syracuse (2/5/05)
Field Goal Percentage
3 PT Field Goals Made1, Georgetown (2/7/98)
1, South Florida (2/15/06)*
3 PT Field Goals Attempted
3 PT Field Goals Percentage 9.5% (2-21), Seton Hall (2/6/99)
Free Throws Made 1, DePaul (2/2/08)*
1, Rutgers (2/25/09)*
Free Throws Attempted 3, Connecticut (2/12/00)*
Total Rebounds20, Georgetown (2/27/10)
Offensive Rebounds
Defensive Rebounds12, Georgetown (2/27/10)
Assists
Steals1, Connecticut (3/11/04)
Blocked Shots 0 on four occasions
Turnovers
Fouls

* Indicates game played at the Purcell Pavilion, Notre Dame, Ind.



Notre Dame recorded a ...

30-Point win	was on 12/22/09 - ND 101, Bucknell 69 (32 points)*
40-Point win	
50-Point win	

Notre Dame shot ...

60% on FGs	was on 12/22/09 - 60.7% (37-61) vs. Bucknell (ND 101 - Bucknell 69)*
65% on FGs	was on 1/30/02 - 66.7% (34-51) vs. Pittsburgh (ND 89 - Pittsburgh 76)*
90% on FTs	was on 1/30/10 – 90.0% (9-10) vs. Rutgers (ND 73 - Rutgers 74)

Notre Dame

Notre Dame
Won 10 games in a row
Won 10 games in a row
Won 20 games in a rownever
Lost 5 games in a row
Scored 100 pointswas on 12/22/09 (ND 101 - Bucknell 69)*
- Scored 100 points on the road
- Scored 100 points at a neutral site was on 3/12/78 (ND 100 - Houston 77) (NCAA First Round, Tulsa, OK)
- Scored 100 points and lost was on 3/20/71 (ND 106 - Houston 119) (NCAA Regional Semi-finals at Wichita, KS)
Allowed 100 points was on 11/26/08 vs. North Carolina (ND 87 – North Carolina 102)
Scored less than 50 points
Allowed less than 50 points was on 12/22/08 vs. Savannah State (ND 81 - Savannah State 49)*
Played an Overtime Game was on 2/1//10 (201) at Louisville (ND 89 - Louisville 91)
- Played in a Multi-Overtime Game
Won on a "last second" shot
Had 5 double figure scorers was on 2/11/10 vs. Seton Hall (ND 87 – Seton Hall 90) Tory Jackson 25, Tim Abromaitis 18, Luke Harangody 13, Tyrone
Nash 13, Ben Hansbrough 10
Had 6 double figure scorers was on 12/14/03 vs. DePaul (ND 82 - DePaul 69) Jordan Cornette 17, Chris Thomas 13, Colin Falls 12, Torin Francis 12, Chris
Quinn 12, Rick Cornett 10
Quinn 12, Rick Cornett 10
Quinn 12, Rick Cornett 10 Had 7 double figure scorersnever Had two double-figure rebounders, was on 1/23/10 vs. DePaul (ND 87 - DePaul 77) Luke Harangody 11, Tyrone Nash 10, Ben Hansbrough 10*
Quinn 12, Rick Cornett 10 Had 7 double figure scorers
Quinn 12, Rick Cornett 10 Had 7 double figure scorers
Quinn 12, Rick Cornett 10 Had 7 double figure scorers
Quinn 12, Rick Cornett 10 Had 7 double figure scorers
Quinn 12, Rick Cornett 10 Had 7 double figure scorers
Quinn 12, Rick Cornett 10 Had 7 double figure scorers
Quinn 12, Rick Cornett 10 Had 7 double figure scorers
Quinn 12, Rick Cornett 10 Had 7 double figure scorers
Quinn 12, Rick Cornett 10 Had 7 double figure scorers
Quinn 12, Rick Cornett 10 Had 7 double figure scorers
Quinn 12, Rick Cornett 10 Had 7 double figure scorers

An Irish player had ...

25+ points	was on 2/17/10 - Tim Abromaitis (29) vs. Louisville (2OT) (ND 89 - Louisville 91)
30+ points	
35+ points	
40+ points	
15 or more rebounds	
20 rebounds	. was on 3/22/08 - Luke Harangody (22) vs. Washington State (ND 41 - Washington State 61)
a "double-double"	was on 3/3/10 - Carleton Scott (12 pts., 14 rebs.) vs. Connecticut (ND 58 - Connecticut 50)*
	- Chris Thomas (24 pts, 11 ast, 11 steals) vs. New Hampshire (ND 99 - New Hampshire 53)*
20 points and 10 rebounds	
20 points and 20 rebounds	was on 1/8/01 - Troy Murphy (25 pts, 20 rebs) vs. Seton Hall (ND 76 - Seton Hall 78)
10 blocks	was on 11/17/02 - Jordan Cornette (11) vs. Belmont (ND 76 - Belmont 48)*#
10 steals	was on 11/16/01 - Chris Thomas (11) vs. New Hampshire (ND 99, New Hampshire 53)*#

An opposing player had ...

, in opposing player had in	
25+ points	was on 2/17/10 - Samardo Samuels (36), Louisville (2OT) (ND 89 - Louisville 91)
30+ points	was on 2/17/10 - Samardo Samuels (36), Louisville (2OT) (ND 89 - Louisville 91)
35+ points	was on 2/17/10 - Samardo Samuels (36), Louisville (2OT) (ND 89 - Louisville 91)
15 rebounds	
a "triple-double" was c	on 2/21/06 - Marcus Williams (18 pts, 10 rebs, 13 asts) Connecticut (ND 74 - Connecticut 75 - OT)
20 points and 10 rebounds	was on 1/2/10 - Stanley Robinson (22 pts., 16 rebs.), Connecticut (ND 70 - Connecticut 82)
	was on 1/31/09 - DeJuan Blair (23 pts., 22 rebs.), Pittsburgh (ND 80 - Pittsburgh 93)
10 assists	was on 2/11/10 - Eugene Harvey (10), Seton Hall (ND 87 - Seton Hall 90)
10 blocks	
10 steals	
*indicates Notre Dame home game; #sch	nool record: @Purcell Pavilion record



The Last Time In A BIG EAST Game...

Notre Dame Recorded a

30-Point winwas on 2/12/09 - ND 90, Louisville 57 (33 points)*
40-Point winnever
50-Point winnever
30-Point loss was on 1/7/99 – ND 62, Villanova 93 (31 points)

Notre Dame Shot ...

60% on FGs	
65% on FGs	was on 1/30/02 – 66.7% (34-51) vs. Pittsburgh (ND 89 - Pittsburgh 76)*
90% on FTs	was on 1/30/10 – 90.0% (9-10) vs. Rutgers (ND 73 - Rutgers 74)

Notre Dame

Notre Dame
Won 5 BIG EAST games in a row
Won 10 BIG EAST games in a rownever
Lost 5 BIG EAST games in a rowwas from 1/12/09 thru 2/4/09 - (6 straight)
Scored 100 points was on 2/21/09 (ND 103 - Providence 84)
Scored 100 points
-Scored 100 points on the neutral site
-Scored 100 points and lost
-Scored 100 points and lost
Scored Los than 50 points
Scored less than 50 points
Allowed less than 50 points
Played an Overtime Game
- Played in a Multi-Overtime Game
was on 2/9/03 vs. Pittsburgh (ND 66 - Pittsburgh 64 - 10/10 Francis Tayup at 00:00.6)*
Had 5 double figure scorers was on 2/11/10 vs. Seton Hall (ND 87 – Seton Hall 90) fory Jackson 25, Tim Abromattis 18, Luke Harangody 13, Tyrone
Nash 13, Ben Hansbrough 10
Had 6 double figure scorers
Had 7 double figure scorersnever
Had 7 double figure scorersnever Had two double-figure rebounders was on 1/23/10 vs. DePaul (ND 87 - DePaul 77) Luke Harangody 11, Tyrone Nash 10, Ben Hansbrough 10*
Had two players with double-doubleswas on 1/23/10 vs. DePaul (ND 87 - DePaul 77) Luke Harangody (24 pts, 11 rebs), Ben Hansbrough
(15 pts, 10 rebs), Tyrone Nash (13 pts, 10 rebs)*
Had three players with double-doubles . was on 1/23/10 vs. DePaul (ND 87 - DePaul 77) Luke Harangody (24 pts, 11 rebs), Ben Hansbrough (15
pts, 10 rebs), Tyrone Nash (13 pts, 10 rebs)*
Had four players with double-doubleswas on 2/9/02 vs. Georgetown (Notre Dame 116, Georgetown 111 - 4OT) - Matt Carroll (30 pts, 10
rebs. Ryan Humphrey ((23 pts, 14 rebs), Chris Thomas (22 pts, 12 asts,), Harold Swanagan (11 pts, 10 reb.)
Had two 30-point scorers
Had two 20-point scorerswas on 2/17/10 vs. Louisville (2OT) (ND 89 - Louisville 91) Tim Abromaitis 29, Ben Hansbrough 21
Had three 20-point scorers was on 3/8/07 vs. Syracuse (ND 89 - Syracuse 83) - Russell Carter 24, Luke Harangody 20, Colin Falls 23
Made 10 three-point field goals (ND 68 – Pitt 53)*
Commited 10 turnovers or less
Committed 5 turnovers or less
Commited 25 turnovers
Forced 25 turnoversnever
An Irish player had
25+ points
30+ points
35+ points
W_{ab} no $2/28/08 - Luke Harangody (40) vs. Louisville (ND 85 - Louisville 90)$
40+ points
20 rebounds
a "double-double"
a "triple-double"never
20 points and 10 rebounds
20 points and 20 rebounds
10 assists
10 blocks

10 blocks.....never 10 stealsnever

An opposing player had ...

An opposing player had	
	was on 2/17/10 - Samardo Samuels (36), Louisville (2OT) (ND 89 - Louisville 91)
30+ points	was on 2/17/10 - Samardo Samuels (36), Louisville (2OT) (ND 89 - Louisville 91)
35+ points	was on 2/17/10 - Samardo Samuels (36), Louisville (2OT) (ND 89 - Louisville 91)
40+ points	never
15 rebounds	
20 rebounds	
a "triple-double" w	vas on 2/21/06 - Marcus Williams (18 pts, 10 rebs, 13 asts), Connecticut (ND 74 - Connecticut 75 - OT)
20 points and 10 rebounds	
20 points and 20 rebounds	
10 assists	was on 2/11/10 - Eugene Harvey (10), Seton Hall (ND 87 - Seton Hall 90)
10 blocks	
10 steals	
Note: Notre Dame began playing as a me	mber of the BIC EAST Conference in 1995-96

Note: Notre Dame began playing as a member of the BIG EAST Conference in 1995-96. * indicates Notre Dame home game; @ indicates Purcell Pavilion record; # indicates school record



Luke Harangody

• Two-time All-American (2008 & 2009)

• Second Team Consensus All-American (2008)

• 2008 BIG EAST Player of the Year

• Two-time all-BIG EAST First Team (2008 & 2009)

Only player in BIG EAST history to lead the league in scoring and rebounding in consecutive seasons - 2007-08 (23.3 ppg, 11.3 rpg), 2008-09 (25.2 ppg, 12.8 rpg)

• Only player in 2008-09 to rank in the top-10 nationally in both scoring (8th) and rebounding (6th)

• Notre Dame's first 2,000-point, 1,000-rebound player

• Owns program record with 63 career double-doubles

Second in Notre Dame history with 2,425 points – needs 136 to break Austin Carr's all-time school record

• Second in school history with 1,198 rebounds – needs 121 to break Tom Hawkins' all-time school record

• His 1,324 points in BIG EAST play are 81 shy of becoming the most in league history

• Currently has 660 rebounds in BIG EAST games and is 42 boards away from becoming the BIG EAST's all-time leading rebounder

2009-10 Preseason Accolades Preseason BIG EAST Player of the Year Leading vote-getter for Associated Press Preseason All-America Team John R. Wooden All-America Team Midseason 30 List AT&T Naismith Trophy Midseason Top 30 List Candidate for Lowe's Senior CLASS Award (10 finalists)

Harangody Record Watch

		i la
SCORING		
1. Austin Carr	1968-71	2,560
2. Luke Harangody	2006-present	2,425
3. Adrian Dantley	1973-76	2,223
4. Chris Thomas	2001-05	2,195
5. Pat Garrity	1994-98	2,085
,		
SCORING AVERAGE		
1. Austin Carr	1968-71	34.6
2. Adrian Dantley	1973-76	25.8
3. Tom Hawkins	1956-59	23.0
4. John Shumate	1972-74	22.6
5. Troy Murphy	1998-01	21.4
6. Bob Arnzen	1966-69	20.3
7. Luke Harangody	2006-present	19.6
8. Ron Reed	1962-65	18.9
9. Pat Garrity	1994-98	18.8
Robert Whitmore	1966-69	18.8
11. Larry Sheffield	1962-65	18.7
12. David Rivers	1984-88	17.4
FIELD GOALS MADE		
1. Austin Carr	1968-71	1,017
2. Luke Harangody	2006-present	917
3. Adrian Dantley	1973-76	804
4. Pat Garrity	1994-98	748
5. Chris Thomas	2001-05	713
		-
FIELD GOALS ATTEM		
1. Luke Harangody	2006-present	1,926
2. Austin Carr	1968-71	1,925
3. Chris Thomas	2001-05	1,863
4. Tom Hawkins	1956-59	1,636
5. David Rivers	1984-88	1,593
FREE THROWS MADE		(15
1. Adrian Dantley	1973-76	615
2. Troy Murphy	1998-01	587
3. David Rivers	1984-88	583
4. Luke Harangody	2006-present	551
5. Austin Carr	1968-71	526
6. Pat Garrity	1994-98	489
7. Chris Thomas	2001-05	467
8. Kelly Tripucka	1977-81	461
9. Donald Royal	1983-87	449
10. Jack Stephens	1952-55	426
FREE THROWS ATTEN	ΑΡΤΕΓ	
1. Adrian Dantley	1973-76	769
2. Troy Murphy	1998-01	755
3. David Rivers	1984-88	717
4. Luke Harangody	2006-present	705
5. Jack Stephens	1952-55	686
•		
6. Pat Garrity	1994-98	655
7. Austin Carr	1968-71	646 582
8. Tom Hawkins	1956-59	583
9. Kelly Tripucka	1977-81	578
10. Donald Royal	1983-87 pr/c Backetball	576
2009-10 Notre Dame Me	ETTS DASKELDATI	

REBOUNDS		
1. Tom Hawkins	1956-59	1,318
2. Luke Harangody	2006-present	1,198
3. Walter Sahm	1962-65	1,146
4. LaPhonso Ellis	1988-92	1,075
5. Robert Whitmore	1966-69	1,043
REBOUNDING AVERA	CF	
1. Walter Sahm	1962-65	16.9
2. Tom Hawkins	1956-59	16.7
3. Ron Reed	1962-65	14.3
4. Michael Graney	1957-60	13.3
5. Robert Whitmore	1966-69	12.4
6. John Shumate	1972-74	11.6
7. Bob Arnzen	1966-69	11.5
8. LaPhonso Ellis		11.5
9. Collis Jones	1988-92	10.4
	1968-71	
10. Ryan Humphrey	2000-02	10.0
11. Troy Murphy	1998-01	9.8
Adrian Dantley	1973-76	9.8 9.7
13. Luke Harangody	2006-present	9.7
14. Armand Reo	1959-62	9.3
BLOCKED SHOTS		
1. Jordan Cornette	2001-05	201
2. LaPhonso Ellis	1988-92	200
3. Ryan Humphrey	2000-02	166
4. Torin Francis	2002-06	157
5. Troy Murphy	1998-91	126
6. Rob Kurz	2004-08	122
7. Matt Gotsch	1993-97	97
8. Luke Harangody	2006-present	94
9. Phil Hickey	1995-99	84
10. Tracy Jackson	1977-81	75
BLOCKED SHOT AVER	PAGE	
1. Ryan Humphrey	2000-02	2.8
2. LaPhonso Ellis	1988-92	2.0
3. Jordan Cornette	2001-04	1.6
4. Torin Francis	2002-05	1.4
5. Troy Murphy	1998-01	1.3
6. Rob Kurz	2004-08	1.5
7. Matt Gotsch	1993-97	1.0
		0.8
8. Luke Harangody Phil Hickey	2006-present 1995-99	0.8
10. Tracy Jackson	1977-81	0.8
GAMES STARTED		
1. Chris Thomas	2001-05	128
2. Matt Carroll	1999-03	125
3. Tory Jackson	2006-present	117
4. David Rivers	1984-88	116
5. Torin Francis	2002-06	113
6. Pat Garrity	1994-98	111
7. Luke Harangody	2006-present	108
8. David Graves	1998-02	107



GAMES PLAYED

1. Matt Carroll	1999-03	133
2. Tory Jackson	2006-present	131
3. David Graves	1998-02	130
4. Chris Thomas	2001-05	128
Luke Zeller	2005-09	128
6. Harold Swanagan	1998-02	127
7. Jordan Cornette	2001-05	126
8. Jonathan Peoples	2006-present	125
9. Elmer Bennett	1988-92	124
Luke Harangody	2006-present	124

Double-Doubles (Career)				
Player	Games	Seasons		
1. Luke Harangody	63	2006-present		
2. LaPhonso Ellis	56	1988-92		
3. Robert Whitmore	53	1966-69		
4. Bob Arnzen	52	1966-69		
5. Troy Murphy	45	1998-2001		
Collis Jones	45	1968-71		
Double-Doubles (Season)				
Player	Games	Season		
1. Luke Harangody	25	2008-09		
2. Robert Whitmore	24	1967-68		
3. LaPhonso Ellis	23	1991-92		
Collis Jones	23	1970-71		
5. Ryan Humphrey	22	2001-02		
6. Troy Murphy	20	1999-00		
7. Luke Harangody	19	2007-08		
Bob Arnzen	19	1966-67		
Collis Jones	19	1969-70		
10. Robert Whitmore	18	1966-67		

20+ Point Performances (Career)

<u>zor romerchormances</u>		
Player	Games	Seasons
1. Austin Carr	70	1968-71
2. Adrian Dantley	63	1973-76
Luke Harangody	63	2006-present
4. Troy Murphy	53	1998-2001
5. Pat Garrity	48	1994-98
6. David Rivers	47	1984-88
Bob Arnzen	47	1966-69
8. Chris Thomas	46	2001-05
9. John Shumate	40	1972-74
10. Robert Whitmore	35	1966-69

20+ Point Performances (Season)

Player	Games	Season
1		
1. Austin Carr	29	1969-70
Austin Carr	29	1970-71
3. Adrian Dantley	25	1974-75
Adrian Dantley	25	1975-76
Luke Harangody	25	2008-09
6. Troy Murphy	24	1999-00
7. John Shumate	22	1973-74
Collis Jones	22	1970-71
9. David Rivers	18	1987-88
Pat Garrity	18	1996-97
Pat Garrity	18	1997-98
Luke Harangody	18	2007-08

30+ Point Performances (Career)

501 Forne Ferrormances	curcery	
Player	Games	Seasons
1. Austin Carr	48	1968-71
2. Adrian Dantley	33	1973-76
3. Troy Murphy	17	1998-01
4. Luke Harangody	14	2006-present
5. Bob Arnzen	12	1966-69
6. Monty Williams	7	1989-90, 1992-94
Pat Garrity	7	1994-98
8. Collis Jones	6	1968-71
Bob Whitmore	6	1966-68
10. David Rivers	5	1984-88
Chris Thomas	5	2001-05
John Shumate	5	1972-74
Kyle McAlarney	5	2005-2009

30+ Point Performances (Season)

<u>JUT FUIIL FEITOFIIIAILES (JEASUI)</u>										
Player	Games	Seasons								
1. Austin Carr	23	1969-70								
Austin Carr	23	1970-71								
3. Adrian Dantley	19	1974-75								
4. Adrian Dantley	13	1975-76								
5. Troy Murphy	8	1999-00								
6. Bob Arnzen	7	1966-67								
7. Troy Murphy	6	2000-01								
Luke Harangody	6	2008-09								
9. David Rivers	5	1987-88								
Bob Whitmore	5	1967-68								

Head Coach Mike Brey 2007 & 2008 BIG EAST Coach of the Year Third Longest Tenured Coach in BIG EAST Record at Notre Dame: 208-111 (.652) Overall Record: 307-163 (.653)

 22-year veteran of the college ranks... University of Notre Dame (head coach) 2000-10 (10th season) University of Delaware (head coach) 1995-2000 (five seasons) Duke University (assistant coach) 1987-95 (nine seasons)

	Overall	BIG EAST (regular season)
2000-01	20-10	11-5 (1st place-West Division)
2001-02	22-11	10-6 (2nd place-West Division)
2002-03	24-10	10-6 (t3rd place-West Division)
2003-04	19-13	9-7 (7th place)
2004-05	17-12	9-7 (6th place)
2005-06	16-14	6-10 (t11th place)
2006-07	24-8	11-5 (4th place)
2007-08	25-8	14-4 (t2nd place)
2008-09	21-15	8-10 (t9th place)
2009-10	20-10	9-8
	208-111 (.652)	97-68 (.588)

• Has guided seven of his 14 teams to NCAA tournament play; 10 of those teams have advanced to the postseason (five NIT appearances)

• Has mentored two BIG EAST Player of the Year honorees — Troy Murphy (2001) and Luke Harangody (2008) — and nine first-team all-BIG EAST honorees

• Spent eight years as an assistant coach under Mike Krzyzewski at Duke and during that time the Blue Devils advanced to the Final Four six times and won national championships in both 1991 and '92

• Played at DeMatha High School under legendary coach Morgan Wootten and graduated from there in 1977. Also served as an assistant coach for Wootten from 1982-87

- Received DeMatha High School's Distinguished Alumnus Award in October 2003
- Awarded an honorary monogram by the Notre Dame Monogram Club in December of 2006 and inducted in University of Delaware Athletic Hall of Fame in November of 2007
- Recipient of 2003 Coaches vs. Cancer Champion Award in recognition of his fund-raising efforts for the Coaches vs. Cancer Program and a member of the CVC National Council

• Along with wife Tish received the Distinguished Service Award and the 2007 March of Dimes Franklin D. Roosvelt Award. The couple has raised nearly \$2 million for the South Bend/Michiana area

Mike Brey vs. Ranked Opponents: Overall: 29-61 at Notre Dame: 29-54

(2009-10: 3-3; 2008-09: 3-9; 2007-08: 2-6; 2006-07: 4-2; 2005-06: 1-7; 2004-05: 2-5; 2003-04: 2-8; 2002-03: 5-6; 2001-02: 3-6; 2000-01: 4-3) at Delaware: 0-6

Mike Brey in Overtime Games at Notre Dame: Overall: 4-7

at Georgetown (2/9/02)	116-111 (4 OT)
at Boston College (1/25/03)	
vs. Georgetown (2/1/03)	93-92 (2OT)
at Pittsburgh (1/4/06)	97-100 (2OT)
vs. Georgetown (1/24/06)	82-85 (2OT)
at Louisville (2/4/06)	
at Connecticut (2/21/06)	74-75
at Michigan (3/20/06)	
vs. Providence (1/31/08)	
at Louisville (1/12/09)	73-87
at Louisville (2/17/10)	

Irish Record Under Brey In Games Decided By

instructed a chack brey in Ga	mes Decraca by
1 point	11-10
2 points	6-10
3 points	13-16
4 points	3-6
5 points	4-7
6 points	10-5
7 points	15-7
8 points	5-10
9 points	6-4
10 points	12-6
11-15 points	42-20
16-20 points	27-8
21-30 points	22-2
31-40 points	22-0
41-50 points	10-0
50+points	0-0
Total	208-111



BIG EAST Coaching Percentage Regular Season and BIG EAST Tournament ۱۸/ I

	•				
	W-L	Pct.	Yrs.	Tour	r.
1. Jamie Dixon, Pittsburgh	93-40	.699	7	11-5	.688
2. John Thompson, Georgetown	231-123	.653	20 3	3-13	.717
3. Buzz Williams, Marquette	24-13	.649	2	1-1	.500
4. Jim Boeheim, Syracuse	371-202	.647	31 4	15-25	.643
5. Jim Calhoun, Connecticut	289-161	.642	24 2	8-17	.622
6. Rick Pitino, Providence/Louisville	80-46	.635	7	5-5	.500
Lou Carnesecca, St. John's	139-80	.635	131	2-11	.522
8. Bob Huggins, West Virginia	37-22	.627	3	4-2	.667
9. John Thompson III, Georgetown	70-43	.619	6	8-4	.667
10. Mike Jarvis, St. John's	57-36	.613	5	7-4	.636
11. Tom Crean, Marquette	34-22	.607	3	3-3	.500
12. Ben Howland, Pittsburgh	43-29	.597	4	8-3	.727
13. Jay Wright, Villanova	98-67	.594	9	8-8	.500
14. Rollie Massimino, Villanova	123-92	.572	12 1	3-12.	.520
15. Mike Brey, Notre Dame	100-77	.565	10	4-9	.308

BIG EAST Coaching Wins Regular Season and BIG EAST Tournament

	W-L	Pct.	Yrs.	Tour	
1. Jim Boeheim, Syracuse	371-202	.647	31	45-25	.643
2. Jim Calhoun, Connecticut	289-160	.644	24	28-17	.622
3. John Thompson, Georgetown	231-123	.653	20	33-13	.717
4. Lou Carnesecca, St. John's	139-80	.635	13	12-11	.522
5. Rollie Massimino, Villanova	123-92	.572	12	13-12	.520
6. Mike Brey, Notre Dame	100-77	.565	10	4-9	.308
7. Jay Wright, Villanova	98-67	.594	9	8-8	.500
8. Steve Lappas, Villanova	97-79	.551	9	10-8	.556
9. Jamie Dixon, Pittsburgh	93-40	.699	7	11-5	.688
10. P.J. Carlesimo, Seton Hall	90-130	.409	9	13-10	.565





41 • TIM ANDREE 6-8 • 214 • Forward • Sr. Colts Neck, N.J. (Christian Brothers)



As a Senior (2009-10)

- Played two minutes in season opener against North Florida
- Saw two minutes of action against Liberty
- Added two points against Kennesaw State
- Notched one rebound and one steal against IUPUI
- Matched career-high totals in points (2) and assists (1) versus Bucknell
- Saw just under a minute of action against Connecticut

Career Stats vs. The BIG EAST												
Opponent	GP-GS	Min.	FG-A	3PT-A	FT-A	Reb.	A	PF	B	S	Pts.	
Cincinnati	0-0	0	0-0	0-0	0-0	0/0.0	0	0	0	0	0/0.0	
Connecticut	3-0	2	0-0	0-0	0-0	0/0.0	0	0	0	0	0/0.0	
DePaul	0-0	0	0-0	0-0	0-0	0/0.0	0	0	0	0	0/0.0	
Georgetown	0-0	0	0-0	0-0	0-0	0/0.0	0	0	0	0	0/0.0	
Louisville	1-0	1	0-0	0-0	0-0	0/0.0	0	0	0	0	0/0.0	
Marquette	0-0	0	0-0	0-0	0-0	0/0.0	0	0	0	0	0/0.0	
Pittsburgh	0-0	0	0-0	0-0	0-0	0/0.0	0	0	0	0	0/0.0	
Providence	1-0	0	0-0	0-0	0-0	0/0.0	0	0	0	0	0/0.0	
Rutgers	0-0	0	0-0	0-0	0-0	0/0.0	0	0	0	0	0/0.0	
St. John's	1-0	1	0-0	0-0	0-0	0/0.0	0	0	0	0	0/0.0	
Seton Hall	1-0	1	0-0	0-0	0-0	0/0.0	0	0	0	0	0/0.0	
USF	0-0	0	0-0	0-0	0-0	0/0.0	0	0	0	0	0/0.0	
Syracuse	0-0	0	0-0	0-0	0-0	0/0.0	0	0	0	0	0/0.0	
Villanova	0-0	0	0-0	0-0	0-0	0/0.0	0	0	0	0	0/0.0	
West Virginia	a 0-0	0	0-0	0-0	0-0	0/0.0	0	0	0	0	0/0.0	

	2009-	10 G	ame	-By-Ga	ıme	Stat	isti	cs			
Opponent	FG	3FG	FT		PF	Pts.	Α	TO	B	S	Min.
North Florida	0-0	0-0	0-0	0-0-0	0	0	0	1	0	0	2
Saint Francis	DNP										
Long Beach State	DNP										
Liberty	0-1	0-0	0-0	0-0-0	0	0	0	0	0	0	2
Kennesaw State	1-1	0-0	0-0	1-1-2	0	2	0	0	0	0	2
Northwestern	DNP										
Saint Louis	DNP										
Idaho State	0-0	0-0	0-0	0-0-0	0	0	0	0	0	0	1
UCF	0-0	0-0	0-0	0-0-0	0	0	0	0	0	0	1
IUPUI	0-1	0-0	0-0	1-0-1	0	0	0	1	0	1	3
Loyola Marymoun	t DNP										
UCLA	DNP										
Bucknell	1-2	0-0	0-0	0-0-0	0	2	1	1	0	0	3
Providence	DNP										
Connecticut	DNP										
USF	DNP										
West Virginia	DNP										
Cincinnati	DNP										
Syracuse	DNP										
DePaul	DNP										
Villanova	DNP										
Rutgers	DNP										
Cincinnati	DNP										
USF	DNP										
Seton Hall	DNP										
St. John's	DNP										
Louisville	DNP										
Pittsburgh	DNP										
Georgetown	DNP										
Connecticut	0-0	0-0	0-0	0-0-0	0	0	0	0	0	0	0+

Connecticut	0-0	0-0	0-0 0-0-0	0	0	0	0	0	0	0+
Marquette										

Career Highs	I				C	areer	Statisti	ics						
Points	Season GP-GS	MP	FG-FGA	PCT.	3PT-A	PCT.	FT-FTA	PCT.	REB./AVG.	А	S	В	PF-D	PTS/AVG.
Field Goals 1, six times	2006-07 5-0	9	1-2	.500	0-0	.000	0-2	.000	1/0.2	0	0	0	1-0	2/0.4
FG Att	2007-08 5-0	13	2-2	1.000	0-0	.000	2-2	1.000) 4/0.8	1	0	1	2-0	6/1.2
FG Pct	2008-09 11-0	17	3-5	.600	0-0	.000	0-0	.000	3/0.3	0	1	0	3-0	6/0.5
3-Pt. Field Goals	2009-10 8-0	14	2-5	.400	0-0	.000	0-0	.000	3/0.4	1	1	0	0-0	4/0.5
3-Pt.FG Att	TOTAL 29-0	53	8-14	.571	0-0	.000	2-4	.500	11/0.4	2	2	1	6-0	18/0.6
3-Pt. FG Pct														
Free Throws				(Career	BIG	EAST S	tatisti	ics					
FT Att	Season GP-GS	MP	FG-FGA	PCT.	3PT-A	PCT.	FT-FTA	PCT.	REB./AVG.	А	S	В	PF-D	PTS/AVG.
FT Pct 1.000 vs. Brown, 12/29/07	2006-07 0-0	0	0-0	.000	0-0	.000	0-0	.000	0/0.0	0	0	0	0-0	0/0.0
Rebounds . 3 vs. Northern Illinois, 12/8/07	2007-08 1-0	1	0-0	.000	0-0	.000	0-0	.000	0/0.0	0	0	0	0-0	0/0.0
Assists	2008-09 5-0	4	0-0	.000	0-0	.000	0-0	.000	0/0.0	0	0	0	1-0	0/0.0
Blocks 1 vs. Northern Illinois, 12/8/07	2009-10 1-0	0	0-0	.000	0-0	.000	0-0	.000	0/0.0	0	0	0	0-0	0/0.0
Steals1, twice Minutes6 vs. Northern Illinois, 12/8/07	TOTAL 7-0	5	0-0	.000	0-0	.000	0-0	.000	0/0.0	0	0	0	1-0	0/0.0



23 • BEN HANSBROUGH 6-3 • 206 • GUARD • SR. POPLAR BLUFF, MO. (POPLAR BLUFF)



As a Senior (2009-10)

- BIG EAST Weekly Honor Roll (3/1)
- Has scored in double figures 21 times this season ... has two double-doubles · Scored 19 points in Irish debut vs. North Florida and tied a Purcell Pavilion record by
- going 5-5 from three-point range
- Scored 11 points on 5-6 shooting against Long Beach State
 Notched 14 points against Saint Louis and Idaho State
- Led the Irish with 22 points and five assists against IUPUI
- · Added 14 points and a career-high nine assists against Loyola Marymount
- Tallied 14 points and had three steals vs. UCLA
- · Reached double figures for the seventh straight game with 16 points against Bucknell • Notched first career double-double with 10 points and 10 assists versus Providence ... also had a then career-high eight rebounds
- Scored in double figures for the ninth straight game with 14 points against Connecticut
- Set a then-career-high with nine rebounds, tied a career-high with 10 assists and added six points against West Virginia
- Scored nine points against Syracuse
- Set new career high with 10 rebounds, en route to second double-double against DePaul (15 points, 10 rebs.)
- Notched 18 points, five rebounds, five assists and four steals against Rutgers
- Was a triple-double threat again in second game vs. Cincinnati with 12 points, eight
- rebounds and nine assists

- Tallied 13 points and six rebounds against USF (Feb. 7)
- Added 10 points against Seton Hall
- Notched 13 points and four rebounds against St. John's
- Totaled 21 points and eight rebounds in a career-high 48 minutes against Louisville
- Added 15 points, nine rebounds and four assists against Pittsburgh
- Notched 21 points, four assists and three rebounds against Georgetown
- Added six points, four rebounds and four steals against Connecticut

Career Stats vs. The BIG EAST											
Opponent	GP-GS	Min.	FG-A	3PT-A	FT-A	Reb.	A PF	В	S	Pts.	
Cincinnati	2-2	78	7-17	3-12	3-6	9/4.5	14 6	0	2	20/10.0	
Connecticut	2-2	78	4-19	3-10	9-12	7/3.5	39	0	6	20/10.0	
DePaul	1-1	34	4-9	2-4	5-7	10/10.0	7 1	0	0	15/15.0	
Georgetown	1-1	39	7-10	3-5	4-5	3/3.0	4 3	1	1	21/21.0	
Louisville	1-1	48	4-14	3-10	10-12	8/8.0	3 1	0	2	21/21.0	
Marquette	0-0	0	0-0	0-0	0-0	0/0.0	0 0	0	0	0/0.0	
Pittsburgh	1-1	39	6-10	1-4	2-3	9/9.0	4 1	1	0	15/1.50	
Providence	1-1	39	3-8	1-5	3-5	8/8.0	10 2	1	0	10/10.0	
Rutgers	1-1	37	6-12	3-4	3-3	5/5.0	53	0	4	18/18.0	
St. John's	1-1	40	5-8	3-4	0-0	4/4.0	3 3	0	0	13/13.0	
Seton Hall	1-1	32	4-7	2-4	0-0	3/3.0	1 4	0	1	10/10.0	
USF	2-2	75	5-15	3-8	3-6	8/4.0	55	0	0	16/8.0	
Syracuse	1-1	31	2-7	2-7	3-3	1/1.0	2 4	0	0	9/9.0	
Villanova	1-1	19	2-3	1-2	2-2	1/1.0	2 5	0	1	7/7.0	
West Virginia	a 1-1	39	2-4	1-2	1-4	9/9.0	10 1	0	1	6/6.0	

Opponent	FG	3FG	FT	O-D-R	PF	Pts.	Α	то	В	S	Min.
North Florida*	5-6	5-5	4-4	0-2-2	0	19	4	2	0	1	31
Saint Francis*	5-10	4-6	4-8	2-2-4	1	18	7	1	0	0	36
Long Beach State	*5-6	1-2	0-0	0-3-3	2	11	7	1	0	2	22
Liberty*	1-4	1-3	3-3	0-2-2	3	6	2	2	0	1	21
Kennesaw State*	1-3	1-2	2-4	0-2-2	2	5	4	0	0	0	30
Northwestern*	1-10	0-7	2-2	0-4-4	4	4	5	1	0	0	38
Saint Louis*	6-9	0-0	2-2	2-1-3	1	14	5	4	0	2	36
Idaho State*	4-10	1-4	5-7	1-2-3	1	14	3	0	0	0	30
UCF*	2-6	2-6	5-7	0-1-1	1	11	4	3	1	3	35
IUPUI*	6-8	3-5	7-9	1-2-3	2	22	5	1	0	0	32
Loyola Marymoun	t* 5-8	4-6	0-1	1-2-3	1	14	9	1	0	1	37
UCLA*	5-7	3-4	1-1	0-3-3	2	14	4	0	0	3	39
Bucknell*	5-8	2-3	4-4	2-0-2	2	16	5	2	0	1	17
Providence*	3-8	1-5	3-5	1-7-8	2	10	10	4	1	0	39
Connecticut*	4-11	3-5	3-4	1-2-3	5	14	2	0	0	2	38
USF*	1-6	0-2	1-2	0-2-2	3	3	3	2	0	0	36
West Virginia*	2-4	1-2	1-4	0-9-9	1	6	10	0	0	1	39
Cincinnati*	3-7	0-3	2-4	1-0-1	3	8	5	0	0	0	39
Syracuse*	2-7	2-7	3-3	0-1-1	4	9	2	2	0	0	31
DePaul*	4-9	2-4	5-7	3-7-10	1	15	7	1	0	0	34
Villanova*	2-3	1-2	2-2	0-1-1	5	7	2	3	0	1	19
Rutgers*	6-12	3-4	3-3	1-4-5	3	18	5	2	0	4	37
Cincinnati*	4-10	3-9		2-6-8	3	12	9	2	0	2	39
USF*	4-9	3-6	2-4	3-3-6	2	13	2	2	0	0	39
Seton Hall*	4-7	2-4	0-0	0-3-3	4	10	1	2	0	1	32
St. John's*	5-8	3-4	0-0	0-4-4	3	13	3	2	0	0	40
Louisville*	4-14	3-10	10-1	2 0-8-8	1	21	3	3	0	2	48
Pittsburgh*	6-10	1-4		3-6-9	1	15	4	3	1	0	39
Georgetown*	7-10	3-5	4-5	1-2-3	3	21	4	3	1	1	39
Connecticut*	0-8	0-5	6-8	1-3-4	4	6	1	1	0	4	40

2009-10 Game-By-Game Statistics

* indicates games started

Marquette

0						-		~						
Career Highs						C	areer	Statisti	CS					
Points 23 vs. Texas A&M-Corpus Christi,	Season	GP-GS	MP	FG-FGA	PCT.	3PT-A	PCT.	FT-FTA	PCT.	REB./AVG	. A	S	B PF-D	PTS/AVG.
12/2/06	2006-07	35-9	827	75-175	.429	47-114	.440	58-74	.784	98/2.8	112	2 35	0 60-1	255/7.3
Field Goals 7 vs. Georgetown, 2/27/10	2007-08	30-28	1005	98-236	.415	62-173	.358	56-71	.789	115/3.5	77	31	2 68-2	314/10.5
FG Att14 vs. Louisville, 2/17/10	2008-09	Did No	t Play (NCAA Tra	nsfer R	ules)								
FG Pct.	2009-10	30-30	1044	112-238	.471	58-134	.433	87-120	.725	120/4.0	137	7 32	4 70-2	369/12.3
.857 vs. Texas A&M-Corpus Christi,	TOTAL	94-36	2830	283-646	.438	166-41	9.396	199-263	3.757	332/3.5	324	97	6 193-3	931/9.9
12/2/06														
3-Pt. Field Goals5, three times						Care	er St	C Stati	stics					
3-Pt.FG Att		GP-GS	MP	FG-FGA	PCT.	3PT-A	PCT.	FT-FTA	PCT.	REB./AVG	. A	S	B PF-D	PTS/AVG.
3-Pt. FG Pct 1.000, twice		16-1	337	27-69	.391	21-50	.420	13-18	.722	31/1.9	48	11	0 20-0	88/5.5
Free Throws 10 vs. Louisville, 2/17/10		12-10	421	40-93	.430	27-69	.391	20-26	.769	47/3.9	29	9	0 25-1	127/10.6
FT Att 12 vs. Louisville, 2/17/10	1 1 () 1 A 1	28-11	758	67-162	.414	48-119	.403	33-44	.750	78/2.8	77	20	2 45-1	215/7.7
FT Pct1.000, 29 times		-0		0, 10-										
Reb 10 vs. DePaul, 1/23/10						Carpor	RIC.	EAST St	tatisti	ice				
Assists10, twice	C	CD CC					_					c		DTC
Blocks 1, five times							PCI.	FI-FIA	PCI.	REB./AVG	. A	5	B PF-D	PTS/AVG.
Steals	2008-09	Did not	: play (l	NCAA Trai	nsfer Ru	iles)								
Minutes	2009-10	17-17	628	61-143	.427	31-81	.383	48-68	.706	85/5.0	73	18	3 48-2	201/11.8
	TOTAL	17-17	628	61-143	.427	31-81	.383	48-68	.706	85/5.0	73	18	3 48-2	201/11.8



44 • LUKE HARANGODY 6-8 • 246 • Forward • Sr. Schererville, Ind. (Andrean)



As a Senior (2009-10)

- BIG EAST Player of the Week (1/11 & 2/8))
- BIG EAST Weekly Honor Roll (11/23, 12/21 & 1/4)
- Oscar Robertson National Player of the Week (week of 1/11)
- AP Preseason All-American
- Named to Naismith Trophy Midseason List
- · Candidate for Lowe's Senior CLASS Award
- Currently ranks second all-time in program history with 2,425 points
- Ranks second in Notre Dame history with 1,198 rebounds
- Has made 108 consecutive starts
- Earned 10th career 30+-point performance with 32 points against Liberty
- Became Notre Dame's fifth player to record 1,000 rebounds against Kennesaw State • Became Notre Dame's first player to score 2,000 points and grab 1,000 rebounds
- against Idaho State
- 23 points against UCLA
- Notched program-record 58th career double-double with 19 points and 13 rebounds against Providence
- Tallied 31 points against Connecticut
- Reached the 30-point plateau for the second straight game and third time this season with a season-high 36 points against USF
- Notched his eighth double-double of the season with 14 points and 11 rebounds against Cincinnati
- Recorded 60th double-double and 13th 30+-point performance of his career against Syracuse
- Registered 24 points and 11 rebounds against DePaul, his 10th double-double of the season
- Tallied 21 points and nine rebounds against Villanova
- Eclipsed the 30-point mark for the fifth time on the campaign against Cincinnati, finishing with 37 points and 14 rebounds
- Added 19 points and a season-high 15 rebounds against USF
- Totaled 13 points and six rebounds against Seton Hall
- Missed his first game (St. John's) of the season with a deep knee bone bruise
- Missed second straight game (Louisville) with a bone bruise
- Has not played since Feb. 11 at Seton Hall after suffering bone bruise

Career Stats vs. The BIG EAST Opponent GP-GS Min. FG-A 3PT-A FT-A A PF B S Reb. Pts. 3-8 Cincinnati 5-5 41-88 30-41 54/10.8 13 14 1 2 115/23.0 172 Connecticut 5-5 49-115 3-10 14-17 55/11.0 5 15 4 1 115/23.0 174 DePaul 6-6 172 46-100 0-3 29-38 66/11.0 12 10 5 4 121/20.2 18-44 0-0 24-27 24/6.0 6 18 1 4 60/15.0 Georgetown 4-3 96 Louisville 4-3 133 50-88 3-5 12-17 48/12.0 8 13 5 4 115/28.8 Marquette 5-5 159 38-83 1-3 34-42 60/12.0 7 17 6 3 111/22.2 70 19-44 12-14 23/11.5 5 3 2 3 Pittsburgh 2-2 0-2 50/25.0 37/9.3 5 Providence 4-4 106 25-57 0-2 24-34 15 2 3 74/18.5 7 13 4 5 Rutgers 5-5 155 27-97 1-5 11-16 48/9.6 66/13.2 34-60 35/8.8 5 12 2 4 St. John's 4-4 110 2-4 10-16 80/20.0 Seton Hall 4-4 27-59 1-1 22-28 40/10.0 9 6 4 4 123 77/19.3 USF 6-6 192 38-81 6-8 27-30 63/10.5 9 19 4 1 109/18.2 5-5 173 43-100 2-8 23-27 68/13.6 6 15 3 2 111/22.2 Svracuse Villanova 5-5 159 30-58 0-2 21-33 37/7.4 5 12 5 3 81/16.2 47/9.4 5 5 4 2 West Virginia 5-4 163 45-80 24-31 117/23.4 3-8

2009-10 Game-By-Game Statistics													
Opponent	FG	3FG	FT	Ó-D-R		Pts.	Α	то	B	S	Min		
North Florida*	5-13	0-3	9-9	1-6-7	0	19	4	0	2	0	26		
Saint Francis*	8-17	3-6	8-11	3-6-9	3	27	2	4	2	0	36		
Long Beach State*	*13-23	0-2	3-3	1-11-12	0	29	2	5	0	0	37		
Liberty*	10-14	2-2	10-1	0 3-6-9	2	32	1	0	0	2	28		
Kennesaw State*	11-22	0-3	7-8	5-10-15	3	29	4	3	0	0	35		
Northwestern*	7-19	0-6	7-9	1-8-9	4	21	0	0	1	1	39		
Saint Louis*	8-16	1-2	1-3	4-5-9	4	18	3	4	0	2	35		
Idaho State*	12-17	2-2	1-2	1-11-12	1	27	1	2	1	2	31		
UCF*	11-16	0-2	7-7	1-6-7	3	29	1	1	0	1	29		
IUPUI*	7-12	1-1	1-2	3-8-11	2	16	4	1	5	0	32		
Loyola Marymount	* 8-20	1-4	7-10	3-8-11	1	24	2	1	0	0	40		
UCLA*	9-19	0-3	5-7	1-6-7	3	23	1	3	0	0	39		
Bucknell*	8-12	0-2	4-4	0-11-11	2	20	5	3	1	0	25		
Providence*	6-21	0-2	7-14	5-8-13	3	19	1	2	1	1	36		
Connecticut*	14-27	1-4	2-2	3-6-9	2	31	0	3	0	1	39		
USF*	13-23	1-3	4-4	3-3-6	3	36	1	2	0	1	40		
West Virginia*	9-15	2-3	4-4	1-4-5	2	24	0	1	1	0	37		
Cincinnati*	5-20	2-5	2-6	0-11-11	4	14	1	4	0	0	38		
Syracuse*	13-26	1-5	4-4	5-9-14	4	31	0	2	0	1	40		
DePaul*	8-20	0-2	8-11	3-8-11	3	24	2	1	2	0	38		
Villanova*	8-14	0-2	5-9	3-6-9	2	21	1	4	1	1	37		
Rutgers*	8-26	1-5	2-2	1-6-7	0	19	2	1	1	0	39		
Cincinnati*	15-25	0-2	7-8	6-8-14	1	37	2	0	0	0	38		
USF*	5-17	1-2	8-8	2-13-15	4	19	2	1	0	0	40		
Seton Hall*	4-10	1-1	4-4	1-5-6	2	13	2	2	1	0	29		
St. John's	DNP -	lnj.											
Louisville	DNP -	,											
Pittsburgh	DNP -	,											
Georgetown	DNP -	lnj.											
Connecticut	DNP -	lnj.											
Marquette													

-~

* indicates games started

	0														
	Career Highs						C	areer	• Statisti	CS					
F	oints	Season	GP-GS	MP	FG-FGA	PCT.	3PT-A	PCT.	FT-FTA	PCT.	REB./AVG	. A	S B	PF-D	PTS/AVG.
	ield Goals 16 vs. Louisville, 2/28/08	2006-07	32-16	658	133-290	.459	0-1	.000	93-114	.816	197/6.2	38	28 15	83-3	359/11.2
	G Att	2007-08	33-33	958	259-518	.500	3-9	.333	39-52	.750	351/10.6	55	26 29	85-2	672/20.4
	G Pct778 vs. The Citadel, 11/19/06	2008-09	34-34	1164	300-653	.459	14-38	.368	178-229	.777	401/11.8	70	31 31	77-2	792/23.3
3	-Pt. Field Goals3 vs. Louisville, 2/28/08	2009-10	25-25	883	225-464	.485	23-76	.303	129-164	.787	249/10.0	44	13 19	58-0	602/24.1
3	-Pt.FG Att6 vs. Northwestern, 11/27/09	TOTAL	124-108	3662	917-1926	.476	40-124	.323	551-705	.782	1198/9.7	207	⁷ 98 94	303-7	2425/19.6
3	-Pt. FG Pct 1.000, five times														
F	ree Throws14 vs. Seton Hall, 1/10/09						Caroor		EAST St	atisti	CE				
F	T Att		~~ ~~												BT3 (1) (0
	T Pct1.000, 31 times	Season	GP-GS	MP	FG-FGA	PCT.	3PT-A	PCT.	FT-FTA	PCT.	REB./AVG.	. A	S B	PF-D	PTS/AVG.
		2006-07	16-13	354	62-149	.416	0-0	.000	39-52	.750	106/6.6	13	13 7	45-1	163/10.2
	Reb22 vs. Washington St., 3/22/08	2007-08	18-18	556	155-311	.498	3-8	.375	106-138	.768	203/11.3	31	14 20	45-1	419/23.3
	Assists	2008-09	18-18	656	176-377	.467	8-21	.381	94-119	.790	231/12.8	45	12 17	53-2	454/25.2
	Blocks	2009-10	12-12	451	108-244	.443	13-38	.342	59-79	.747	120/10.0	14	5 7	30-0	288/24.0
	teals5 vs. Indiana, 11/24/08 /linutes45 vs. Louisville , 1/12/09	TOTAL	64-61	2016	501-1082	.463	24-67	.358	298-388	.768	660/10.3	103	8 44 51	173-4	1324/20.7



3 • TORY JACKSON 5-11 • 195 • GUARD • SR. SAGINAW, MICH. (BUENA VISTA)



As a Senior (2009-10)

• Has played in all 131 games during his career ... is second in program history in career games played

• One of only eight players in Notre Dame history with 100-plus career starts ... his

- 117 starts rank third in school history • Stands second on all-time career assists list with 674
- Totaled nine points, nine assists and seven rebounds against Saint Francis
- · Scored 13 points and added four assists against Long Beach State
- Recorded nine points, four rebounds, four assists and three steals against Liberty
- Scored 11 points and added four assists against Northwestern
- Totaled four points and nine rebounds against UCF
- Added five points and four assists against IUPUI

• Reached double figures for the third time this season with 10 points vs. UCLA ... also had seven assists and six boards in the game

- Became 50th player in Notre Dame history to score 1,000 points as he did so against
- Bucknell ... is just the fourth Irish player to notch 1,000 points and 500 assists
- Played all 40 minutes and scored 11 points and dished out seven assists against
- Providence • Played all 40 minutes and had eight assists versus Connecticut

• Notched 11 points and three assists against USF ... played 40 minutes in third straight game

- Had 12 points against Cincinnati ... dished out his 600th career assist in the contest
- Notched a career-high 15 assists against Syracuse
- Put up five points along with dishing out seven assists against DePaul
- Recorded third straight game with 5+ assists, notching seven against Villanova
- Added 11 points, six rebounds and three assists against Rutgers
- Dished out eight assists against Cincinnati (Feb. 4)

Minutes 50 vs. Louisville, 2/17/10

• Scored a 18 points against USF

- Notched a career-high 25 points against Seton Hall
- Tallied eight points and five rebounds against St. John's
- Totaled 19 points and seven assists in a career-high 50 minutes against Louisville
- Added 14 points and seven assists against Pittsburgh
- Recorded nine points and a career-high tying five steals against Georgetown
- Scored at least 20 points for the second time this season with 22 against Connecticut

	Career Stats vs. The BIG EAST														
Opponent	GP-GS	Min.	FG-A	3PT-A	FT-A	Reb.	A PF	B	S	Pts.					
Cincinnati	5-5	175	14-38	2-9	8-9	9/1.8	31 13	0	3	38/7.6					
Connecticut	6-6	222	27-59	9-19	10-15	32/5.3	34 18	1	11	73/12.1					
DePaul	5-5	182	23-47	1-4	7-12	29/5.8	27 9	0	8	54/10.8					
Georgetown	5-5	183	18-44	3-12	10-15	25/5.0	21 12	1	8	49/9.8					
Louisville	5-5	196	21-51	5-13	12-19	22/4.4	26 12	1	11	59/11.8					
Marquette	5-5	176	21-58	7-18	12-22	28/5.6	34 17	2	10	61/12.2					
Pittsburgh	3-3	106	11-24	4-9	4-6	19/6.3	18 4	1	4	30/10.0					
Providence	4-4	122	13-27	1-7	10-14	10/2.5	1911	1	7	37/9.3					
Rutgers	5-5	186	24-44	5-10	12-16	29/5.8	30 17	0	6	64/12.8					
St. John's	5-5	178	15-42	3-10	8-12	21/4.2	26 13	1	8	41/8.2					
Seton Hall	4-4	150	20-49	4-7	12-15	18/4.5	27 9	0	6	56/14.0					
USF	6-6	224	22-60	3-12	12-21	23/3.8	33 16	2	7	59/9.8					
Syracuse	5-5	180	11-36	3-14	21-28	16/3.2	38 12	0	12	46/9.2					
Villanova	5-5	173	8-31	3-11	13-19	12/2.5	32 18	0	8	32/6.4					
West Virginia	a 5-5	158	10-33	4-14	5-13	10/2.0	17 14	0	6	29/5.8					

2	2009-1	10 Ga	ame	-By-Ga	me	Stati	stic	CS .			
Opponent	FG	3FG	FT	O-D-R	PF	Pts.	Α	то	В	S	Min.
North Florida*	3-4	3-4	0-0	1-1-2	0	9	7	1	0	0	27
Saint Francis*	4-8	1-3	0-0	3-4-7	1	9	9	1	0	3	37
Long Beach State	*4-11	1-4	4-6	1-3-4	2	13	4	3	1	3	36
Liberty*	3-8	0-1	3-6	0-4-4	1	9	4	2	0	3	32
Kennesaw State*	3-7	1-3	1-3	1-4-5	1	8	5	0	1	0	37
Northwestern*	4-9	3-5	0-0	1-1-2	2	11	4	0	0	1	40-
Saint Louis*	1-5	0-1	5-7	0-2-2	0	7	2	3	1	1	35
Idaho State*	3-7	1-3	1-1	0-1-1	1	8	3	0	0	2	31
UCF*	2-4	0-1	0-0	1-1-2	1	4	9	0	0	0	27
IUPUI*	1-6	0-2	3-6	0-2-2	1	5	4	1	0	1	30
Loyola Marymoun	t* 2-9	1-4	2-4	0-1-1	3	7	5	1	0	0	38
UČLA*	4-12	2-5	0-0	2-4-6	0	10	7	5	0	1	39
Bucknell*	2-3	2-3	0-0	0-2-2	2	6	2	1	0	0	26
Providence*	4-7	0-2	3-4	0-2-2	2	11	7	0	0	1	40
Connecticut*	2-7	2-5	0-1	0-3-3	4	6	8	2	0	1	40
USF*	3-12	1-3	4-4	0-3-3	3	11	3	1	0	1	40
West Virginia*	1-7	0-3	3-4	0-2-2	2	5	7	4	0	0	38
Cincinnati*	6-8	0-0	0-0	0-3-3	1	12	3	1	0	2	37
Syracuse*	0-7	0-3	2-2	0-1-1	1	2	15	3	0	2	40
DePaul*	1-4	0-1	3-4	1-1-2	3	5	7	0	0	0	37
Villanova*	2-6	2-4	0-2	0-0-0	3	6	7	3	0	2	38
Rutgers*	5-8	1-2	0-1	1-5-6	5	11	3	2	0	1	40
Cincinnati*	0-6	0-3	1-2	0-3-3	2	1	8	3	0	0	38
USF*	7-13	0-3	4-5	1-1-2	0	18	4	3	1	1	39
Seton Hall*	9-12	4-6	3-5	0-0-0	2	25	6	6	0	1	40
St. John's*	1-10	1-4	5-6	3-2-5	3	8	3	5	0	2	38
Louisville*	6-11	3-5	4-6	1-2-3	2	19	7	5	0	2	50
Pittsburgh*	5-10	3-5	1-2	0-2-2	0	14	7	3	0	1	38
Georgetown*	3-7	1-4	2-4	0-1-1	1	9	3	2	0	5	40
Connecticut*	8-14	1-3	5-8	1-2-3	3	22	2	2	0	4	40-
Marquette											

* indicates games started

		Career Statistics eason GP-GS MP FG-FGA PCT. 3PT-A PCT. FT-FTA PCT. REB./AVG. A S B PF-D PTS/AVG.													
Career Highs	Season	GP-GS	MP	FG-FGA	PCT.	3PT-A	PCT.	FT-FTA	PCT.	REB./AVG.	Α	S	В	PF-D	PTS/AVG.
Points25 vs. Seton Hall, 2/11/10	2006-07	32-20	891	84-202	.416	13-54	.241	68-108	.630	105/3.3	139	9 59	1	80-1	249/7.8
Field Goals 10 vs. Indiana, 11/24/08	2007-08	33-33	1083	97-251	.386	19-63	.302	52-100	.520	168/5.1	193	3 58	8	79-2	365/8.0
FG Att 17 vs. Indiana, 11/24/08	2008-09	36-34	1220	142-340	.418	29-81	.358	67-105	.638	158/4.4	177	7 43	5	100-1	380/10.6
FG Pct 1.000, three times	$\frac{2000000}{2009-10}$.409	34-95	.358	59-95	.634	81/2.7		5 41	4	52-1	291/9.7
3-Pt. Field Goals4 vs. Seton Hall,				422-1037		95-294		246-406		0=			•	311-5	1185/9.0
2/11/10	TOTAL	131-117	4301	422-1037	.407	55-254	.323	240-400		512/5.5	07-	1 20		511-5	1105/ 5.0
3-Pt.FG Att 6, twice															
3-Pt. FG Pct 1.000, seven times					(Career	BIG	EAST St	tatisti	ics					
,		GP-GS	мр	FG-FGA	PCT.	C <mark>areer</mark> 3PT-A		EAST St FT-FTA	t <mark>atist</mark> i PCT.	ics REB./AVG	. A	S	В	PF-D	PTS/AVG.
3-Pt. FG Pct 1.000, seven times			MP 560	FG-FGA 50-121			PCT.				. A 96	S 28	2	PF-D 44-1	PTS/AVG. 150/9.4
3-Pt. FG Pct 1.000, seven times Free Throws 11 vs. Syracuse, 1/30/07	Season	16-16			PCT.	3PT-A	PCT. .226	FT-FTA 43-61	PCT.	REB./AVG	96		1		
3-Pt. FG Pct 1.000, seven times Free Throws 11 vs. Syracuse, 1/30/07 FT Att 14 vs. Syracuse, 1/30/07	Season 2006-07	16-16	560	50-121	PCT. .413	3PT-A 7-31	PCT. .226	FT-FTA 43-61	PCT. .705	REB./AVG 62/3.9	96	7 35	1	44-1	150/9.4
3-Pt. FG Pct 1.000, seven times Free Throws 11 vs. Syracuse, 1/30/07 FT Att 14 vs. Syracuse, 1/30/07 FT Pct 1.000, 16 times	Season <u>2006-07</u> <u>2007-08</u>	16-16 18-18 18-17	560 616	50-121 60-143	PCT. .413 .420	3PT-A 7-31 12-30	PCT. .226 .400	FT-FTA 43-61 32-59	PCT. .705 .542	REB./AVG 62/3.9 99/5.5	96 107 88	7 35	1 4 4	44-1 47-1	150/9.4 164/9.1
3-Pt. FG Pct 1.000, seven times Free Throws 11 vs. Syracuse, 1/30/07 FT Att 14 vs. Syracuse, 1/30/07 FT Pct 1.000, 16 times Reb 13 vs. Pittsburgh, 2/2/08	Season <u>2006-07</u> <u>2007-08</u> <u>2008-09</u> <u>2009-10</u>	16-16 18-18 18-17	560 616 616 673	50-121 60-143 65-172	PCT. .413 .420 .378	3PT-A 7-31 12-30 14-41	PCT. .226 .400 .241 .339	FT-FTA 43-61 32-59 34-47	PCT. .705 .542 .723 .667	REB./AVG 62/3.9 99/5.5 83/4.6	96 107 88 100	7 35 14 2 26	1 4 4 1	44-1 47-1 55-0	150/9.4 164/9.1 178/8.9



20 • JONATHAN PEOPLES 6-3 • 207 • Guard • Sr. Bellwood, Ill. (St. Joseph)



As a Senior (2009-10)

• Registered double figures for third time in his career with 11 points in season opener against North Florida

- Tied a career high with three steals against Saint Francis
- Scored 10 points in a career-high 34 minutes Long Beach State
- Notched eight points against Liberty
- Added eight points and three rebounds against Kennesaw State
- Grabbed two rebounds and added three assists against Northwestern
- Posted five points and six rebounds against Saint Louis
- Added four assists against Idaho State
- Notched one assist against UCF
- Recorded six points and a career-high tying six rebounds against IUPUI
- Registered nine points and three rebounds vs. UCLA
- Tallied seven points, six assists and three rebounds vs. Bucknell ... was 3-3 from the field against the Bison
- Scored a career-high 23 points and matched a career-high with six re-
- bounds against Providence ... was 5-5 from three-point range
- Notched three points against Cincinnati
- Recorded eight points and three rebounds against Villanova
- Earned his ninth start of the season against St. John's
- Scored three points against Louisville and Pittsburgh
- Saw two minutes of action after getting the start against Connecticut

2009-10 Game-By-Game Statistics													
Opponent	FG	3FG	FT	Ó-D-R	PF	Pts.	Α	то	В	S	Min.		
North Florida*	4-7	3-5	0-0	1-2-3	0	11	3	2	0	1	30		
Saint Francis*	2-4	0-1	0-0	1-0-1	1	4	0	1	1	3	24		
Long Beach State*	[*] 4-7	1-3	1-2	2-2-4	0	10	3	2	0	0	34		
Liberty*	3-6	1-3	1-2	0-1-1	1	8	3	1	0	2	29		
Kennesaw State*	3-5	2-3	0-2	0-3-3	3	8	1	5	0	1	25		
Northwestern*	0-4	0-2	0-0	1-1-2	1	0	3	2	0	0	15		
Saint Louis*	2-3	1-2	0-0	0-6-6	2	5	2	0	0	0	29		
Idaho State*	0-2	0-0	0-0	0-0-0	3	0	4	1	0	0	25		
UCF	0-2	0-1	0-0	1-0-1	0	0	1	1	0	1	20		
IUPUI	3-6	0-3	0-0	2-4-6	1	6	3	1	1	2	21		
Loyola Marymount	0-2	0-0	0-0	0-0-0	0	0	0	1	0	1	10		
UCLA	3-5	1-1	2-2	3-0-3	1	9	1	2	0	0	16		
Bucknell	3-3	1-1	0-0	0-3-3	0	7	6	0	0	1	22		
Providence	6-7	5-5	6-8	2-4-6	1	23	2	0	1	2	26		
Connecticut	0-2	0-1	0-0	0-1-1	1	0	1	3	0	1	12		
USF	0-1	0-1	0-0	1-0-1	2	0	1	0	0	0	10		
West Virginia	0-2	0-0	0-0	1-0-1	1	0	1	1	0	1	12		
Cincinnati	1-5	1-2	0-0	1-0-1	0	3	0	0	0	0	20		
Syracuse	0-2	0-2	0-0	0-2-2	3	0	0	1	0	0	13		
DePaul	0-2	0-1	0-0	0-0-0	2	0	1	0	0	1	14		
Villanova	3-7	2-5	0-0	1-2-3	2	8	2	3	2	0	25		
Rutgers	0-3	0-1	2-2	1-0-1	4	2	1	0	0	0	18		
Cincinnati	1-4	0-0	0-0	0-1-1	0	2	1	1	0	0	13		
USF	1-1	0-0	0-0	0-1-1	0	2	1	1	0	0	20		
Seton Hall	0-1	0-1	0-0	1-1-2	2	0	1	0	0	0	15		
St. John's*	0-1	0-1	0-0	0-1-1	0	0	0	1	0	0	12		
Louisville	1-3	1-3	0-0	0-0-0	0	3	0	0	0	0	14		
Pittsburgh	1-2	1-1	0-0	0-0-0	0	3	0	0	0	0	5		
Georgetown	0-0	0-0	0-0	0-0-0	0	0	0	0	0	1	5		
Connecticut* Marquette	0-0	0-0	0-0	0-0-0	0	0	0	1	0	0	2		

* indicates games started

Career Stats vs. The BIG EAST														
Opponent	GP-GS	Min.	FG-A	3PT-A	FT-A	Reb.	А	PF	B	S	Pts.			
Cincinnati	4-1	62	6-15	2-3	3-4	6/1.5	2	1	0	2	17/4.3			
Connecticut	6-1	58	4-12	1-4	2-2	7/1.2	2	4	0	3	11/1.8			
DePaul	6-0	48	3-10	0-4	1-1	8/1.3	7	2	0	2	7/1.2			
Georgetown	4-0	35	7-11	3-4	0-0	5/1.3	0	0	0	1	17/4.3			
Louisville	5-0	49	1-6	1-4	2-4	5/1.0	5	1	0	1	2/0.4			
Marquette	5-1	57	4-10	3-4	8-8	11/2.2	4	2	1	0	19/3.8			
Pittsburgh	3-1	23	3-5	3-4	0-0	1/0.3	2	1	0	0	9/3.0			
Providence	4-0	64	11-15	7-8	8-11	10/2.5	11	4	1	3	37/9.3			
Rutgers	5-0	61	2-10	0-3	2-2	9/1.8	4	2	0	0	6/1.2			
St. John's	5-1	45	3-8	1-5	0-0	3/0.6	5	3	0	2	7/1.4			
Seton Hall	4-0	47	4-7	2-4	3-4	61.5	5	4	0	0	13/3.3			
USF	6-0	61	2-6	0-2	0-0	7/1.2	5	4	1	0	4/0.7			
Syracuse	4-0	39	5-9	2-4	0-1	7/1.8	3	4	0	0	13/3.3			
Villanova	5-0	76	5-19	2-13	2-4	11/2.2	4	5	2	3	14/2.8			
West Virginia	a 5-0	57	4-10	1-2	1-2	8/1.6	4	5	1	2	10/2.0			

	Career Statistics														
30/09	Season	GP-GS	MP	FG-FGA	PCT.	3PT-A	PCT.	FT-FTA	PCT.	REB./AVG.	Α	S	B	PF-D	PTS/AVG.
	2006-07	26-0	166	16-34	.471	8-17	.471	8-10	.800	20/0.8	19	8	1	10-0	48/1.8
'30/09 e times	2007-08	33-0	381	34-77	.442	13-36	.361	27-32	.844	52/1.6	37	7	1	24-0	108/3.3
7 times	2008-09	36-2	508	45-119	.378	17-50	.340	9-16	.563	82/2.3	43	15	5	28-0	116/3.2
2/30/09	2009-10	30-10	534	41-99	.414	20-49	.408	12-18	.667	54/1.8	42	18	5	31-0	114/3.8
2/30/09	TOTAL	125-12	1597	136-329	.413	58-152	.382	56-76	.737	208/1.7	141	48	12	93-0	386/3.1
3 times															
2/30/09						Career	BIG	EAST S	tatist	ics					
2/30/09	6	CD CC	A 4D		DCT		DCT		DCT			c	D		DTC/AVC

					Career	RIC	EAST S	tatisti	CS					
	Season GP-GS	S MP	FG-FGA	PCT.	3PT-A	PCT.	FT-FTA	PCT.	REB./AVG	. A	S	В	PF-D	PTS/AVG.
	2006-07 16-0	110	9-19	.474	5-10	.500	3-4	.750	13/0.9	15	6	1	8-0	26/1.6
	2007-08 18-0	175	18-33	.545	5-11	.455	13-15	.867	31/1.7	15	3	1	11-0	54/3.0
	2008-09 18-2	234	23-53	.434	8-21	.381	8-12	.667	37/2.1	20	4	0	13-0	62/3.4
'	2009-10 17-2	234	14-43	.326	10-24	.417	8-10	.800	21/1.2	12	6	3	18-0	46/2.7
	TOTAL 69-4	762	64-148	.432	28-66	.424	32-41	.780	102/1.5	61	19	5	50-0	188/2.7

Career Highs

0	1 5 e
Points 23, vs. Providence, 12/30/09	20
Field Goals 6, vs. Providence, 12/30/09	$\frac{20}{20}$
FG Att	$\frac{20}{20}$
FG Pct	$\frac{20}{20}$
3-Pt. Field Goals5, vs. Providence, 12/30/09	$\frac{20}{\mathbf{TC}}$
3-Pt.FG Att	
3-Pt. FG Pct 1.000, 18 times	
Free Throws 6, vs. Providence, 12/30/09	
FT Att 8, vs. Providence, 12/30/09	Se
FT Pct1.000, 11 times	20
Reb6, four times	
Assists9 vs. Providence, 2/21/09	$\frac{20}{20}$
Blocks 2, vs. Villanova 1/27/10	$\frac{20}{20}$
Steals	$\frac{20}{T}$
Minutes 34 vs. Long Beach St., 11/19/09	



21 • TIM ABROMAITIS 6-8 • 235 • Forward • Jr. **UNIONVILLE, CONN. (FARMINGTON)**



As a Junior (2009-10)

- ESPN The Magazine First Team Academic All-American
- BIG EAST Weekly Honor Roll (12/7, 1/25)
- Has reached double figures in 27 of 30 games ... has notched 20+ pts. eight times
- Had 17 points and five rebounds against Saint Francis
- Notched 13 points and five rebounds against Northwestern
- Totaled 12 points and four rebounds against Saint Louis • Earned his first career start against UCF, scoring a career-high 31 points
- Added 18 points and three assists against IUPUI
- Hit four treys and totaled 23 points and five rebounds against Loyola Marymount
- · Had 17 points and five boards vs. UCLA
- Deposited 15 points against Bucknell

• Reached the 20-point plateau for the third time this season with 22 points against Providence

- Totaled 10 points and three assists against USF
- Added 17 points and a career-high eight rebounds against West Virginia
- Notched 16 points and matched a career-high with eight rebounds versus Cincinnati
- Netted 26 points against Syracuse in a career-high 38 minutes
- Recorded 30 points along with six rebounds in the victory over DePaul
- Registered sixth straight game with 10+ points, scoring 16 against Villanova

 \bullet Notched a career-high 10 rebounds with 17 points in a career-high 39 minutes

- against Rutgers ... that was his first career double-double
- Eclipsed 20 points for the third time in five games against Cincinnati (Feb. 4), scoring
- 22 points, shooting 6-10 from the field and 7-7 from the foul line

· Added eight points and four rebounds against USF

• Hit a career-high 12 free throws on 12 attempts, while finishing with 18 points and eight rebounds against Seton Hall

• Totaled 24 points and six rebounds in 39 minutes against St. John's ... had his

personal-best string of 32 consecutive made free throws snapped

- Notched 29 points and five rebounds in a career-high 45 minutes against Louisville • Added 17 points and five rebounds against Pittsburgh
- Totaled 19 points and a career-high two blocks against Georgetown • Registered 10 points and four rebounds against Connecticut

Career Stats vs. The BIG EAST Opponent GP-GS APF B S Min. FG-A 3PT-A FT-A Reb. Pts. Cincinnati 11-20 4-5 12-15 11/5.5 4 6 1 3 38/19.0 2-2 66 Connecticut 2-1 70 7-21 2-9 2-2 8/4.0 2 4 0 2 18/9.0 DePaul 1-1 33 9-16 5-9 7-8 6/6.0 3 0 0 1 30/30.0 7-19 Georgetown 2-1 36 1-9 6-6 4/2.0 3 2 2 1 21/10.5 Louisville 1-1 45 11-18 2-4 5-6 5/5.0 0 4 1 0 29/29.0 Marguette 0-1 1 0 0 0 1-0 3 1-2 0-0 0/0.0 2/2.0 Pittsburgh 1-1 38 5-9 3-5 4-4 5/5.0 1 1 1 0 17/17.0 5-8 1-2 Providence 1-1 30 8-14 7/7.0 1 2 0 0 22/22.0 39 6-13 3-7 2-2 10/10.0 2 4 0 0 17/17.0 Rutgers 1-1 St. John's 1-1 39 7-11 4-6 6-8 6/6.0 1 1 0 1 24/24.0 Seton Hall 2-1 39 2-7 2-5 12-12 8/4.0 2 2 0 0 18/9.0 7-16 USF 2-2 63 3-8 1-1 8/4.0 5 3 0 1 18/9.0 1-1 38 10-17 5-11 1-2 2/2.0 3 4 1 0 26/26.0 Syracuse Villanova 1-1 37 3-13 2-8 8-10 5/5.0 2 3 0 0 16/16.0 West Virginia 1-1 34 4-7 3-4 6-6 8/8.0 2 2 0 0 17/17.0

Career Highs

Career Figns	1					C	areer	Statistic	CS.						
Points	Saacon	GP-GS	MP	FG-FGA	PCT.					REB./AVG.	Α	S	ΒP	PF-D	PTS/AVG.
FG Att	2007-08	12-0	40	6-21	.286	1-8	.125	7-7	1.000	12/1.0	3	1	1 5	-0	20/1.7
FG Pct 1.000 vs. Long Island, 11/12/07	2008-09	Did not	play												
3-Pt. Field Goals	2009-10	30-21	936	167-324	.515	79-170	.465	101-114	.886	143/4.8	47	15	10 6	65-1	514/17.1
3-Pt.FG Att	TOTAL	42-21	976	173-345	.501	80-178	.449	108-121	.893	155/3.7	50	16	11	70-1	534/12.7
3-Pt. FG Pct1.000 vs. Long Beach State,															
11/14/09															
Free Throws12 vs. Seton Hall, 2/11/10						Caroor		EVEL CH	atisti	<u> </u>					
Free Throws12 vs. Seton Hall, 2/11/10 FT Att		CP CS	MD	EC ECA				EAST St			٨	s	R D		PTS/AVC
,	Season			FG-FGA	PCT.	3PT-A	PCT.	FT-FTA	PCT.	REB./AVG.	A	S		PF-D	PTS/AVG.
FT Att 12 vs. Seton Hall, 2/11/10 FT Pct 1.000, 18 times	Season 2007-08	3-0	5	FG-FGA 1-2	PCT.			FT-FTA	PCT.		A 1	S 0		PF-D 1-0	PTS/AVG. 4/1.3
FT Att 12 vs. Seton Hall, 2/11/10 FT Pct 1.000, 18 times Reb 10 vs. Rutgers, 1/30/10	Season <u>2007-08</u> <u>2008-09</u>	3-0 Did not	5	1-2	PCT.	3PT-A	PCT.	FT-FTA	PCT.	REB./AVG.	A 1	S 0			4/1.3
FT Att 12 vs. Seton Hall, 2/11/10 FT Pct 1.000, 18 times Reb 10 vs. Rutgers, 1/30/10 Assists	Season <u>2007-08</u> <u>2008-09</u> <u>2009 10</u>	3-0 Did not	5		PCT.	3PT-A 0-1	PCT. .000	FT-FTA	PCT. 1.000	REB./AVG.	A 1 31	S 0 9	0 1		
FT Att 12 vs. Seton Hall, 2/11/10 FT Pct 1.000, 18 times Reb 10 vs. Rutgers, 1/30/10	Season <u>2007-08</u> <u>2008-09</u> <u>2009-10</u> TOTAL	3-0 Did not	5 play	1-2	PCT. .500	3PT-A 0-1	PCT. .000 .436	FT-FTA 2-2	PCT. 1.000 .866	REB./AVG .	1	0	0 1 6 3	1-0	4/1.3

2009-10 Game-By-Game Statistics													
Opponent	FG	3FG	FT	O-D-R	PF	Pts.	Α	TO	B	S	Min.		
North Florida	5-6	3-4	0-0	2-2-4	1	13	0	0	0	0	21		
Saint Francis	6-10	3-6	2-2	2-3-5	2	17	2	1	1	0	27		
Long Beach State	4-5	3-3	0-0	1-3-4	2	11	1	1	0	0	22		
Liberty	4-6	2-3	2-2	0-2-2	3	12	2	2	0	1	20		
Kennesaw State	5-9	2-5	2-2	1-1-2	2	14	0	1	0	0	19		
Northwestern	5-13	3-9	0-0	4-1-5	4	13	1	1	0	0	27		
Saint Louis	3-6	1-3	5-5	0-4-4	0	12	0	0	1	0	25		
Idaho State	4-8	1-3	0-0	0-4-4	0	9	0	1	0	0	23		
UCF*	10-17	3-7	8-9	0-4-4	2	31	2	2	0	2	35		
IUPUI*	6-11	4-8	2-2	0-2-2	3	18	3	2	1	1	22		
Loyola Marymoun	t* 7-13	4-8	5-6	0-5-5	3	23	1	1	0	1	36		
UCLA*	5-8	3-4	4-4	1-4-5	3	17	2	1	0	1	26		
Bucknell*	6-11	3-6	0-0	0-4-4	3	15	2	2	1	0	27		
Providence*	8-14	5-8	1-2	4-3-7	2	22	1	5	0	0	30		
Connecticut*	3-9	2-6	0-0	1-3-4	4	8	1	2	0	1	32		
USF*	4-10	1-4	1-1	1-3-4	0	10	3	2	0	1	35		
West Virginia*	4-7	3-4	6-6	0-8-8	2	17	2	3	0	0	34		
Cincinnati*	5-10	1-4	5-8	0-8-8	1	16	0	0	1	2	36		
Syracuse*	10-17	5-11	1-2	2-0-2	4	26	3	1	1	0	38		
DePaul*	9-16	5-9	7-8	0-6-6	0	30	3	0	0	1	33		
Villanova*	3-13	2-8	8-10	2-3-5	3	16	2	0	0	0	37		
Rutgers*	6-13	3-7	2-2	3-7-10	4	17	2	1	0	0	39		
Cincinnati*	6-10	3-4	7-7	0-3-3	5	22	4	0	0	1	30		
USF*	3-6	2-4	0-0	0-4-4	3	8	2	1	0	0	28		
Seton Hall*	2-7	2-5	12-12	21-7-8	1	18	2	2	0	0	38		
St. John's*	7-11	4-6	6-8	2-4-6	1	24	1	1	0	1	39		
Louisville*	11-18	2-4	5-6	2-3-5	4	29	0	1	1	0	45		
Pittsburgh*	5-9	3-5	4-4	2-3-5	1	17	1	1	1	0	38		
Georgetown*	7-19	1-9	4-4	3-1-4	2	19	3	1	2	1	36		
Connecticut	4-12	0-3	2-2	1-3-4	0	10	1	2	0	1	38		
Marquette													

* indicates games started



5 • Том Корко 6-2 • 183 • GUARD • JR. CHICAGO, ILL. (ST. LAURENCE)



As a Junior (2009-10)


- Third-year walk-on played in season opener against North Florida
- Scored two points in two minutes against Liberty
- Saw one minute of action against Kennesaw State
- Saw playing time against Idaho State and UCF
- Added three points against IUPUI
- Matched season-high with three points versus Bucknell

2009-10 Game-By-Game Statistics Opponent FG 3FG FT O-D-R PF Pts. A TO B S Min. North Florida 0-0 0-0 0-0 0-0-0 0 0 0 1 0 0 2 Saint Francis DNP V </th
Saint Francis DNP Long Beach State DNP Liberty 1-1 0-0 0-0 0-0 2 0 0 0 2 Kennesaw State 0-1 0-1 0-0 0-00 0 0 0 0 0 0 0 1 Northwestern 0-0 0-0 0-00 0-0 1 1 1 1 1 1 1 1 1 1 1 1 1 1 1 1 <t< th=""></t<>
Long Beach State DNP Liberty 1-1 0-0 0-0 0-0 2 0 0 0 0 2 Kennesaw State 0-1 0-1 0-0 0-00 0 0 0 0 0 0 0 0 1 Northwestern 0-0 0-0 0-0 0-0 1 1 <td< td=""></td<>
Liberty 1-1 0-0 0-0 0-00 0 2 0 0 0 0 2 Kennesaw State 0-1 0-1 0-0 0-00 0 0 0 0 0 0 0 1 Northwestern 0-0 0-0 0-0 0-0 1 1 1 1 0 0 0 0 0 0 0 0 0 1 1 1 1 1 1 0 0 0 0 0 0 1 1
Kennesaw State 0-1 0-0 0-0 0 0 0 0 0 0 0 0 1 Northwestern 0-0 0-0 0-0 0-0 1 1 </td
Northwestern 0-0 0-0 0-0 0-0 1 IUPUI 1-2 1-2 0-0 0-0-0 2 3 0 0 0 0 2 Loyola Marymount DNP UCLA DNP <
Saint Louis DNP Idaho State 0-0 0-0 0-0 1 IUPUI 1-2 1-2 0-0 0-00 2 3 0 0 0 0 2 Loyola Marymount DNP
Idaho State 0-0 0-0 0-0 0-0 0 0 0 0 0 0 0 2 UCF 0-0 0-0 0-0 0-0 0 0 0 0 0 0 1 IUPUI 1-2 1-2 0-0 0-0-0 2 3 0 0 0 0 2 Loyola Marymount DNP UCLA DNP
UCF 0-0 0-0 0-0 0-0 0 0 0 0 0 1 IUPUI 1-2 1-2 0-0 0-0-0 2 3 0 0 0 0 2 Loyola Marymount DNP UCLA DNP
IUPUI 1-2 1-2 0-0 0-0-0 2 3 0 0 0 2 Loyola Marymount DNP UCLA DNP Bucknell 1-2 1-1 0-0 0-0-0 0 3 0 0 0 3 Providence DNP
Loyola Marymount DNP UCLA DNP Bucknell 1-2 1-1 0-0 0-0-0 0 3 0 0 0 3 Providence DNP
UCLA DNP Bucknell 1-2 1-1 0-0 0-0-0 3 0 0 0 3 Providence DNP
Bucknell 1-2 1-1 0-0 0-0-0 0 3 0 0 0 3 Providence DNP DNP
Providence DNP
Connecticut DNP
USF DNP
West Virginia DNP
Cincinnati DNP
Syracuse DNP
DePaul DNP
Villanova DNP
Rutgers DNP
Cincinnati DNP
USF DNP
Seton Hall DNP
St. John's DNP
Louisville DNP
Pittsburgh DNP
Georgetown DNP
Connecticut DNP
Marquette

	Career Stats vs. The BIG EAST													
Opponent	GP-GS	Min.	FG-A	3PT-A	FT-A	Reb.	А	PF	B	S	Pts.			
Cincinnati	0-0	0	0-0	0-0	0-0	0/0.0	0	0	0	0	0/0.0			
Connecticut	0-0	0	0-0	0-0	0-0	0/0.0	0	0	0	0	0/0.0			
DePaul	0-0	0	0-0	0-0	0-0	0/0.0	0	0	0	0	0/0.0			
Georgetown	0-0	0	0-0	0-0	0-0	0/0.0	0	0	0	0	0/0.0			
Louisville	0-0	0	0-0	0-0	0-0	0/0.0	0	0	0	0	0/0.0			
Marquette	0-0	0	0-0	0-0	0-0	0/0.0	0	0	0	0	0/0.0			
Pittsburgh	0-0	0	0-0	0-0	0-0	0/0.0	0	0	0	0	0/0.0			
Providence	0-0	0	0-0	0-0	0-0	0/0.0	0	0	0	0	0/0.0			
Rutgers	0-0	0	0-0	0-0	0-0	0/0.0	0	0	0	0	0/0.0			
St. John's	0-0	0	0-0	0-0	0-0	0/0.0	0	0	0	0	0/0.0			
Seton Hall	1-0	1	0-0	0-0	0-0	0/0.0	0	0	0	0	0/0.0			
South Florida	0-0	0	0-0	0-0	0-0	0/0.0	0	0	0	0	0/0.0			
Syracuse	0-0	0	0-0	0-0	0-0	0/0.0	0	0	0	0	0/0.0			
Villanova	0-0	0	0-0	0-0	0-0	0/0.0	0	0	0	0	0/0.0			
West Virginia	0-0	0	0-0	0-0	0-0	0/0.0	0	0	0	0	0/0.0			

Career Highs

Career Highs	1					C	areer	Statisti	cs						
Points 5 vs. No. Illinois, 12/8/07	Season	GP-GS	MP	FG-FGA	PCT.	3PT-A	PCT.	FT-FTA	PCT.	REB./AVC	i. A	S	В	PF-D	PTS/AVG.
Field Goals 2 vs. No. Illinois, 12/8/07	2007-08	5-0	11	2-4	.500	1-3	.333	0-1	.000	2/0.4	0	0	0	1-0	5/1.0
FG Att	2008-09	6-0	12	3-7	.429	0-3	.000	1-2	.500	0/0.0	3	2	0	0-0	7/1.2
FG Pct 1.000, twice	2009-10	0-8-0	13	3-6	.500	2-4	.500	0-0	.000	0/0.0	0	0	0	2-0	8/1.0
3-Pt. Field Goals1, twice	TOTAL	19-0	36	8-17	.471	3-10	.300	1-3	.333	2/0.1	3	2	0	3-0	20/1.1
3-Pt.FG Att 1, three times															
3-Pt. FG Pct 1.000, twice															
Free Throws 1 vs. Savannah St., 12/22/08						~									
FT Att2 vs. Savannah St., 12/22/08						Career	BIG	EAST S	tatist	ICS					
FT Pct500 vs. Savannah St., 12/22/08	Season	GP-GS	MP	FG-FGA	PCT.	3PT-A	PCT.	FT-FTA	PCT.	REB./AV	G. A	S	В	PF-D	PTS/AVG.
Reb2 vs. Monmouth, 11/16/07	2007-08	3 1-0	1	0-0	.000	0-0	.000	0-0	.000	0/0.0	0	0	0	0-0	0/0.0
Assists1, twice	2008-09	9 0-0	0	0-0	.000	0-0	.000	0-0	.000	0/0.0	0	0	0	0-0	0/0.0
Blocks	2009-10)													
Steals1 vs. USC Upstate, 11/16/08	TOTAL	1-0	1	0-0	.000	0-0	.000	0-0	.000	0/0.0	0	0	0	0-0	0/0.0
Minutes	1														



TYRONE NASH 6-8 • 232 • Forward • Jr. QUEENS, N.Y. (LAWRENCE WOODMERE/ **NORTHFIELD MT. HERMON)**



As a Junior (2009-10)

• A starter in every game this season ... has reached double figures in points on 12 occasions and in rebounds twice

- Made second career start in season opener against North Florida and
- matched career high with three steals
- Scored 11 points against Saint Francis
- Grabbed 10 rebounds against Saint Louis.
- Notched a career-high 13 points and nine rebounds against Loyola Marymount

• Scored 11 points and grabbed eight rebounds in a career-high 33 minutes vs. UCLA

- Tallied eight points and eight rebounds versus Providence
- Reached double figures for the fifth time on the season with 11 points versus Connecticut ... also had eight rebounds
- Totaled 11 points and seven rebounds against USF

• Matched career high with 13 points and added six rebounds against West Virginia; the three-game double-figure scoring streak was the longest of his career

- Recorded first double-double of career against DePaul, scoring 13 points along with grabbing 10 rebounds
- Scored 12 points along with getting six rebounds against Villanova
- Picked up four points and six rebounds against Cincinnati (Feb. 4)
- Totaled eight rebounds, five points and a career-high three blocks against USF

• Scored 13 points and added six rebounds against Seton Hall

- · Set career highs with 16 points and four assists against St. John's
- Added four points, four rebounds and three assists against Louisville
- Totaled 13 points and seven rebounds against Pittsburgh; also hit a careerhigh seven free throws
- Notched eight points and six rebounds against Georgetown
- Tallied five points and three rebounds against Connecticut

Career Stats vs. The BIG EAST													
Opponent	GP-GS	Min.	FG-A	3PT-A	FT-A	Reb.	Α	PF	B	S	Pts.		
Cincinnati	2-2	39	1-2	0-0	2-5	6/3.0	2	9	0	1	4/2.0		
Connecticut	4-2	77	13-28	0-0	2-8	22/5.5	5	6	0	3	28/7.0		
DePaul	2-1	34	4-6	0-0	5-7	10/5.0	2	2	0	0	13/6.5		
Georgetown	3-1	33	2-3	0-0	4-5	6/2.0	3	2	1	0	8/2.3		
Louisville	2-1	42	2-6	0-0	0-2	10/5.0	4	6	1	1	4/2.0		
Marquette	2-0	11	1-1	0-0	0-0	2/1.0	0	2	0	0	2/1.0		
Pittsburgh	2-0	48	3-8	0-0	7-8	8/4.0	3	4	1	2	13/6.5		
Providence	2-1	38	8-13	0-0	0-0	10/5.0	0	6	1	1	16/8.0		
Rutgers	2-1	34	6-8	0-0	1-4	3/1.5	2	5	0	3	13/4.3		
St. John's	3-1	65	5-10	0-0	6-9	8/27	7	5	2	3	16/5.3		
Seton Hall	2-1	32	5-8	0-1	5-8	8/4.0	1	5	0	1	15/7.5		
USF	4-2	66	7-16	0-0	10-12	18/4.5	3	9	3	2	24/6.0		
Syracuse	3-1	21	0-3	0-0	1-2	2/0.7	0	4	0	1	1/0.3		
Villanova	2-2	48	5-8	0-0	6-13	17/8.5	3	8	0	1	16/8.0		
West Virginia	a 3-1	60	5-8	0-0	4-8	17/5.7	4	7	1	0	14/4.7		


2009-10 Game-By-Game Statistics													
Opponent	FG	3FG	FT	Ó-D-R	PF	Pts.	Α	TC) B	S	Min.		
North Florida*	1-2	0-0	2-4	0-3-3	2	4	1	1	1	3	24		
Saint Francis*	5-6	0-0	1-1	2-1-3	4	11	0	3	0	1	18		
Long Beach State	e*2-3	0-0	2-3	0-3-3	3	6	2	2	0	1	27		
Liberty*	4-7	0-0	4-8	1-1-2	3	12	1	2	1	0	17		
Kennesaw State*	0-3	0-0	3-4	1-3-4	1	3	3	0	1	0	18		
Northwestern*	1-2	0-0	0-2	1-4-5	3	2	1	2	1	0	15		
Saint Louis*	1-2	0-0	4-8	3-7-10	4	6	1	2	2	0	26		
Idaho State*	3-5	0-0	1-2	2-2-4	2	7	1	1	0	0	21		
UCF*	3-6	0-0	1-2	3-2-5	3	7	1	1	1	0	23		
IUPUI*	4-6	0-0	0-0	1-4-5	1	8	1	1	0	0	26		
Loyola Marymour	t*6-10	0-0	1-1	5-4-9	4	13	3	0	0	0	32		
UCLA*	4-8	0-0	3-5	5-3-8	2	11	2	1	0	2	33		
Bucknell*	2-3	0-0	1-1	3-4-7	1	5	2	4	0	0	24		
Providence*	4-7	0-0	0-0	5-3-8	1	8	0	2	1	1	26		
Connecticut*	5-11	0-0	1-1	6-2-8	2	11	2	1	0	2	21		
USF*	3-8	0-0	5-6	6-1-7	2	11	2	1	0	0	31		
West Virginia*	5-5	0-0	3-6	2-4-6	4	13	1	0	1	0	31		
Cincinnati*	0-0	0-0	0-0	0-0-0	5	0	1	0	0	1	13		
Syracuse*	0-3	0-0	1-2	1-1-2	4	1	0	1	0	1	19		
DePaul*	4-6	0-0	5-7	4-6-10	2	13	2	0	0	0	34		
Villanova*	4-5	0-0	4-7	2-4-6	4	12	2	1	0	0	23		
Rutgers*	3-5	0-0	0-0	0-1-1	4	6	2	1	0	3	26		
Cincinnati*	1-2	0-0	2-5	2-4-6	4	4	1	2	0	0	26		
USF*	1-5	0-0	3-4	4-4-8	4	5	1	0	3	1	24		
Seton Hall*	5-7	0-0	3-4	1-5-6	5	13	1	2	0	1	28		
St. John's*	5-8	0-0	6-9	0-3-3	4	16	4	2	1	1	38		
Louisville*	2-5	0-0	0-0	3-1-4	5	4	3	2	1	1	28		
Pittsburgh*	3-7	0-0	7-8	2-5-7	1	13	3	1	0	1	36		
Georgetown*	2-3	0-0	4-5	2-4-6	2	8	3	2	1	0	33		
Connecticut*	2-8	0-0	1-3	0-3-3	2	5	2	0	0	0	34		

* indicates games started

Marquette

Career Highs						C	areer	Statisti	C S					
Points 16 vs. St. John's, 2/14/10	Season	GP-GS	MP	FG-FGA	PCT.	3PT-A	PCT.		PCT.	REB./AVG	Δ	S F	PF-D	PTS/AVG.
Field Goals 6 vs. Loyola Marymount,	2007-08		59	6-13	.462	0-1	.000		.273	20/1.3	5	2 1	6-0	15/1.0
12/12/09	2008-09		384	37-73	.507	0-0	.000	27-50	.540	121/3.6	23	15 6	52-2	101/3.0
FG Att 11 vs. Connecticut, 1/2/10	2009-10	30-30	775	85-158	.538	0-0	.000	68-108	.630	159/5.3	49	191	5 88-3	238/7.9
FG Pct 1.000, eight times	TOTAL	79-31	1216	128-244	.525	0-1	.000	98-169	.580	300/3.8	77	36 2	2 146-5	354/4.5
3-Pt. Field Goals														
3-Pt.FG Att1 vs. Seton Hall, 2/6/08														
3-Pt. FG Pct					(Career	BIG	EAST St	tatisti	CS				
Free Throws7 vs. Pittsburgh, 2/24/10	Season	GP-GS	MP	FG-FGA	PCT.	3PT-A	_	FT-FTA		REB./AVG	. А	S B	PF-D	PTS/AVG.
FT Att 9 vs. St. John's, 2/14/10	2007-08		9	1-2	.500	0-1	.000			2/0.4	0	0 0	0-0	4/0.7
FT Pct1.000, six times	2008-09	16-1	148	17-30	.567	0-0	.000	5-18	.278	47/2.9	7	6 2	25-1	39/2.4
Reb11 vs. Villanova, 3/2/09	2009-10	17-17	471	49-95	.516	0-0	.000	45-67	.672	91/5.4	30	12 8	55-3	143/8.4
Assists	TOTAL	39-18	625	67-127	.528	0-1	.000	52-89	.584	140/3.6	37	18 1	0 80-4	186/4.8
Blocks														

. . .



34 • CARLETON SCOTT 6-7 • 217 • Forward • Jr. SAN ANTONIO, TEXAS (JAMES MADISON)



As a Junior (2009-10)

- · Scored four points in season opener vs. North Florida
- Totaled five points on 2-2 shooting against Saint Francis and had four rebounds
- Set career-high with 11 rebounds against Kennesaw State
- Scored two points and grabbed two rebounds against Saint Louis
- Scored eight points on 4-4 shooting against Idaho State
- Added six points and seven rebounds against UCF
- Recorded four points, four rebounds and a career-high three blocks against IUPUI
- Added four points against Loyola Marymount
- Hauled in three rebounds versus UCLA
- Notched career-highs in blocks (4) and assists (3) against Bucknell ...
- also added five points and five rebounds vs. the Bison
- Totaled three points and five rebounds against USF
- Was not in attendance for West Virginia game after taking personal leave of absense
- Added five points and three rebounds against Cincinnati
- Recorded nine rebounds and two points against Syracuse
- Blocked three shots versus Villanova
- Picked up five points and four rebounds against Seton Hall
- Tallied five points, six rebounds and three assists in a career-high 27 minutes against St. John's
- Made his first career start against Louisville and totaled a career-high nine points, six rebounds and three blocks
- Totaled six points and four rebounds against Pittsburgh
- Scored a career-high 17 points to go along with nine rebounds against
- Georgetown ... played a career-high 35 minutes

Blocks 4 vs. Bucknell, 12/22/09 Steals......2 vs. Liberty, 11/22/09

• Notched his first career double-double with 12 points and a career-high 14 rebounds in 38 minutes, also a career high, against Connecticut

Career Stats vs. The BIG EAST													
Opponent	GP-GS	Min.	FG-A	3PT-A	FT-A	Reb.	А	PF	B	S	Pts.		
Cincinnati	3-0	35	5-10	1-4	0-1	7/2.3	0	6	2	1	11/3.7		
Connecticut	4-1	55	4-12	2-6	2-4	16/4.0	4	3	4	1	12/3.0		
DePaul	1-0	8	0-2	0-1	0-0	1/1.0	0	0	0	0	0/0.0		
Georgetown	1-1	35	7-8	3-4	0-0	9/9.0	3	3	3	2	17/17.0		
Louisville	3-1	37	2-5	1-2	4-4	7/2.3	1	5	4	1	9/3.0		
Marquette	0-0	0	0-0	0-0	0-0	0/0	0	0	0	0	0/0.0		
Pittsburgh	1-0	28	2-4	2-3	0-0	4/4.0	1	3	0	0	6/6.0		
Providence	2-0	3	0-0	0-0	0-0	1/0.5	0	2	0	0	0/0.0		
Rutgers	1-0	0	0-0	0-0	0-0	0/0	0	0	0	0	0/0.0		
St. John's	2-0	28	3-6	1-2	0-0	6/3.0	3	4	1	0	7/3.5		
Seton Hall	1-0	11	2-5	1-2	0-0	4/4.0	1	0	0	0	5/5.0		
USF	2-0	17	1-1	1-1	0-0	6/3.0	1	2	2	0	3/1.5		
Syracuse	2-0	20	1-5	0-2	0-0	9/4.5	2	3	0	0	2/1.0		
Villanova	2-0	13	0-1	0-1	0-0	2/1.0	1	3	3	1	0/0.0		
West Virginia	a 1-0	1	1-1	1-1	0-0	0/0	0	0	0	0	3/3.0		

TOTAL 27-4

292

28-61

2009-10 Game-By-Game Statistics													
Opponent	FG	3FG	FT	O-D-R	PF	Pts.	Α	то	В	S	Min.		
North Florida	2-6	0-3	0-0	0-1-1	2	4	1	3	0	0	15		
Saint Francis	2-2	1-1	0-0	0-4-4	1	5	0	1	0	1	16		
Long Beach State	1-2	0-1	0-0	0-0-0	2	2	0	1	0	1	7		
Liberty	2-5	0-2	0-0	3-3-6	2	4	2	0	0	2	17		
Kennesaw State	2-3	0-0	3-4	6-5-11	0	7	2	2	1	1	22		
Northwestern	2-5	1-2	2-2	4-4-8	0	7	1	0	1	1	26		
Saint Louis	1-3	0-1	0-0	0-2-2	1	2	1	2	2	0	14		
Idaho State	4-4	0-0	0-0	1-1-2	2	8	1	1	0	0	21		
UCF	3-5	0-0	0-0	3-4-7	3	6	1	0	1	0	21		
IUPUI	2-3	0-1	0-0	2-2-4	1	4	1	0	3	0	15		
Loyola Marymount	t 1-2	0-0	2-2	0-1-1	2	4	0	0	1	0	7		
UCLA	0-0	0-0	0-0	0-3-3	0	0	1	0	0	0	8		
Bucknell	2-5	1-2	0-0	0-5-5	0	5	3	2	4	0	21		
Providence	0-1	0-0	0-0	0-0-0	2	0	0	0	0	0	3		
Connecticut	0-3	0-1	0-0	0-1-1	1	0	2	0	1	0	15		
USF	1-1	1-1	0-0	2-3-5	1	3	1	1	2	0	8		
West Virginia	DNP (Persor	nal Le	eave)									
Cincinnati	2-4	1-3	0-1	0-3-3	1	5	0	0	1	1	15		
Syracuse	1-5	0-2	0-0	6-3-9	3	2	2	1	0	0	19		
DePaul	0-2	0-1	0-0	1-0-1	0	0	0	0	0	0	8		
Villanova	0-1	0-1	0-0	1-1-2	3	0	1	0	3	1	11		
Rutgers	0-0	0-0	0-0	0-0-0	0	0	0	0	0	0	0+		
Cincinnati	1-3	0-1	0-0	1-1-2	2	2	0	0	1	0	14		
USF	0-0	0-0	0-0	0-1-1	1	0	0	0	0	0	9		
Seton Hall	2-5	1-2	0-0	0-4-4	0	5	1	0	0	0	11		
St. John's	2-5	1-2	0-0	1-5-6	4	5	3	1	1	0	27		
Louisville*	2-5	1-2	4-4	0-6-6	5	9	1	1	3	1	34		
Pittsburgh*	2-4	2-3	0-0	0-4-4	3	6	1	0	1	1	28		
Georgetown*	7-8	3-4	0-0	4-5-9	2	17	3	3	3	2	35		
Connecticut*	4-8	2-4	2-4	3-11-14	2	12	2	1	3	1	38		
Marquette													

* indicates games started

Career Statistics

Career Highs	Career Statistics														
	Season	GP-GS	MP	FG-FGA	PCT.	3PT-A	PCT.	FT-FTA	PCT.	REB./AVG.	Α	S	В	PF-D	PTS/AVG.
Points	2007-08	Did not	play												
Field Goals7 vs. Georgetown, 2/27/10	2008-09		91	20-31	.645	3-7	.429	7-9	.778	23/1.2	7	5	3	10-0	50/2.5
FG Att8, twice	2009-10	- • •	5.	48-100						121/4.2	21	12	22		124/4.3
FG Pct 1.000, seven times		-	485			15-40		13-17			31	13	-	46-1	
3-Pt. Field Goals	TOTAL	49-4	576	68-131	.519	18-47	.383	20-26	.769	144/2.9	38	18	35	56-1	174/3.6
3 vs. Georgetown, 2/27/10															
3-Pt.FG Att4, twice															
3-Pt. FG Pct 1.000, three times						Career	BIG	EAST S	tatist	ics					
Free Throws 4 vs. Louisville, 2/17/10	Season	GP-GS	мр	FG-FGA			-			REB./AVG.	Δ	S	R	PF-D	PTS/AVG.
FT Att 4, three times	2007-08			10-10/1	i en	51 1-71	i cii	1 1-1 1/1	101	KED.//// G		5	D	11-0	115//100
FT Pct1.000, four times				1.6	667	1.0	500	0.0	000	F/0 F	0	0	4	2.0	0/0.0
,	2008-09	111-0	16	4-6	.667	1-2	.500	0-0	.000	5/0.5	0	0	1	3-0	9/0.8
Reb 14 vs. Connecticut, 3/3/10	2009-10) 16-4	275	24-55	.436	12-27	.444	6-9	.667	67/4.2	17	7	19	30-1	66/4.1

.459 13-29 .448 6-9

.667

72/2.7

17 7 20 33-1

75/2.8



33 • MIKE BROGHAMMER 6-9 • 243 • Forward • Fr. **ORONO, MINN. (HOPKINS)**



As a Freshman (2009-10)

• Played nine minutes in first collegiate outing and finished with

- five points and two rebounds versus North Florida
- Scored two points against Saint Francis
- Saw one minute of action against Long Beach State • Grabbed three rebounds in 11 minutes against Liberty
- Scored one point against Kennesaw State
- Added three points and three rebounds against Idaho State
- Totaled two points and one rebound against UCF
- Tallied four points against IUPUI

- Matched career-high totals in points (5) and rebounds (3) against Bucknell ... also had first career blocked shot
- Notched a career-high two steals to go along with two points and a rebound against Louisville

2009-10 Game-By-Game Statistics												
Opponent	FG	3FG	FT	O-D-R	PF	Pts.	Α	то	В	S	Min.	
North Florida	2-3	0-0	1-2	2-0-2	1	5	0	0	0	0	9	
Saint Francis	1-1	0-0	0-0	0-0-0	0	2	0	0	0	0	2	
Long Beach State	0-0	0-0	0-0	0-0-0	0	0	0	0	0	0	1	
Liberty	0-5	0-1	0-0	2-1-3	2	0	0	0	0	1	11	
Kennesaw State	0-1	0-0	1-2	1-0-1	0	1	0	0	0	0	5	
Northwestern	0-0	0-0	0-0	0-0-0	0	0	0	1	0	0	0+	
Saint Louis	DNP											
Idaho State	1-2	0-1	1-2	2-1-3	3	3	1	0	0	1	9	
UCF	1-1	0-0	0-0	0-1-1	0	2	0	1	0	0	4	
IUPUI	2-3	0-0	0-0	0-0-0	1	4	1	0	0	0	7	
Loyola Marymoun	t DNP											
UCLA	DNP											
Bucknell	2-3	1-2	0-1	0-3-3	1	5	0	1	1	0	9	
Providence	DNP											
Connecticut	0-0	0-0	0-0	0-0-0	0	0	0	0	0	0	1	
USF	DNP											
West Virginia	DNP											
Cincinnati	DNP											
Syracuse	DNP											
DePaul	DNP											
Villanova	DNP											
Rutgers	DNP											
Cincinnati	DNP											
USF	DNP											
Seton Hall	DNP											
St. John's	DNP											
Louisville	1-2	0-0	0-0	1-0-1	5	2	0	1	0	2	10	
Pittsburgh	0-1	0-0	0-0	0-0-0	0	0	0	0	0	0	3	
Georgetown	DNP											
Connecticut	DNP											
Marquette												

		(Career	Stats vs	. The E	BIG EAST					
Opponent	GP-GS	Min.	FG-A	3PT-A	FT-A	Reb.	Α	PF	B	S	Pts.
Cincinnati	0-0	0	0-0	0-0	0-0	0/0.0	0	0	0	0	0/0.0
Connecticut	1-0	1	0-0	0-0	0-0	0/0.0	0	0	0	0	0/0.0
DePaul	0-0	0	0-0	0-0	0-0	0/0.0	0	0	0	0	0/0.0
Georgetown	0-0	0	0-0	0-0	0-0	0/0.0	0	0	0	0	0/0.0
Louisville	1-0	10	1-2	0-0	0-0	1/1.0	0	5	0	2	2/2.0
Marquette	0-0	0	0-0	0-0	0-0	0/0.0	0	0	0	0	0/0.0
Pittsburgh	1-0	3	0-1	0-0	0-0	0/0.0	0	0	0	0	0/0.0
Providence	0-0	0	0-0	0-0	0-0	0/0.0	0	0	0	0	0/0.0
Rutgers	0-0	0	0-0	0-0	0-0	0/0.0	0	0	0	0	0/0.0
St. John's	0-0	0	0-0	0-0	0-0	0/0.0	0	0	0	0	0/0.0
Seton Hall	0-0	0	0-0	0-0	0-0	0/0.0	0	0	0	0	0/0.0
USF	0-0	0	0-0	0-0	0-0	0/0.0	0	0	0	0	0/0.0
Syracuse	0-0	0	0-0	0-0	0-0	0/0.0	0	0	0	0	0/0.0
Villanova	0-0	0	0-0	0-0	0-0	0/0.0	0	0	0	0	0/0.0
West Virgini	a 0-0	0	0-0	0-0	0-0	0/0.0	0	0	0	0	0/0.0

Courses Ulisha	Career Statistics														
Career Highs	Season	GP-GS	MP	FG-FGA	PCT.	3PT-A	PCT.	FT-FTA	PCT.	REB./AVG	. A	S	В	PF-D	PTS/AVG.
Points5, twice	2009-10	13-0	71	10-22	.455	1-4	.250	3-7	.429	14/1.1	2	4	1	13-1	24/1.8
Field Goals2, three times	TOTAL	13-0	71	10-22	.455	1-4	.250	3-7	.429	14/1.1	2	4	1	13-1	24/1.8
FG Att 5 vs. Liberty, 11/22/09															
FG Pct 1.000 vs. Saint Francis, 11/16/09															
3-Pt. Field Goals. 1, vs. Bucknell, 12/22/09															
3-Pt.FG Att 2 vs. Bucknell, 12/22/09						Career	BIG	EAST S	tatisti	ics					
3-Pt. FG Pct500 vs. Bucknell, 12/22/09	Season	GP-GS	MP	FG-FGA				FT-FTA		REB./AVG	. A	S	В	PF-D	PTS/AVG.
Free Throws1, twice	2009-10	3-0	14	1-3	.333	0-0	.000	0-0	.000	1/0.3	0	2	0	5-1	2/0.7
FT Att2, twice	TOTAL	3-0	14	1-3	.333	0-0	.000	0-0	.000	1/0.3	0	2	0	5-1	2/0.7
FT Pct500, twice															
Reb3, three times															
Assists1, twice															
Blocks 1 vs. Bucknell, 12/22/09															
Steals 2 vs. Louisville, 2/17/10															
Minutes 11 vs. Liberty, 11/22/09															



32 · JOEY BROOKS 6-5 • 215 • GUARD • FR. HOUSTON, TEXAS (STRAKE JESUIT)



As a Freshman (2009-10)

- Scored two points in first career outing vs. North Florida
- Notched two points against Saint Francis
- Recorded a steal in one minute against Long Beach State
- Had four points and four rebounds in 12 minutes against Liberty
- Scored one point in three minutes against Kennesaw State
- Added four points against Idaho State
- Notched five points against IUPUI
- Scored a career-high 12 points versus Bucknell ... matched a career-high in playing time with 12 minutes off the bench
- Tallied five points against West Virginia
- Scored two points against Villanova
- Picked up three points against Cincinnati (Feb. 4)
- Added three points and a steal against Seton Hall
- Scored two points against St. John's
- Saw two minutes against Louisville

2	2009-1	10 Ga	ame	-By-Ga	me	Stati	isti	CS			
Opponent	FG	3FG	FT	O-D-R	PF	Pts.	Α	то	В	S	Min.
North Florida	1-2	0-1	0-0	0-0-0	1	2	0	0	0	1	4
Saint Francis	1-1	0-0	0-0	0-0-0	0	2	0	0	0	0	2
Long Beach State	0-0	0-0	0-0	0-0-0	0	0	0	1	0	1	1
Liberty	2-4	0-1	0-2	3-1-4	0	4	0	1	0	2	12
Kennesaw State	0-2	0-0	1-2	1-0-1	0	1	0	0	0	0	3
Northwestern	0-1	0-0	0-0	0-0-0	1	0	0	0	0	0	0+
Saint Louis	DNP										
Idaho State	1-2	1-1	1-2	0-0-0	1	4	0	1	0	0	4
UCF	0-1	0-0	0-0	0-0-0	1	0	0	0	0	0	2
IUPUI	2-5	1-1	0-0	1-0-1	0	5	0	1	0	1	6
Loyola Marymount	t DNP										
UCLA	DNP										
Bucknell	3-5	0-1	6-6	0-0-0	3	12	2	0	0	1	12
Providence	DNP										
Connecticut	0-0	0-0	0-0	0-1-1	1	0	1	0	0	0	1
USF	DNP										
West Virginia	2-3	1-1	0-0	0-0-0	1	5	0	0	0	0	9
Cincinnati	0-0	0-0	0-0	0-1-1	0	0	0	0	0	0	2
Syracuse	DNP										
DePaul	0-0	0-0	0-0	0-1-1	0	0	0	0	0	0	2
Villanova	1-2	0-0	0-0	0-0-0	0	2	1	0	0	1	7
Rutgers	0-1	0-0	0-0	0-0-0	0	0	0	0	0	1	3
Cincinnati	1-1	1-1	0-0	0-0-0	0	3	0	0	0	0	1
USF	DNP										
Seton Hall	1-1	0-0	1-2	0-0-0	2	3	0	0	0	1	7
St. John's	0-0	0-0	2-2	0-0-0	0	2	0	1	0	0	5
Louisville	0-0	0-0	0-0	0-0-0	1	0	0	0	0	0	2
Pittsburgh	DNP										
Georgetown	DNP										
Connecticut	0-0	0-0	0-0	0-0-0	0	0	0	0	0	0	0+
Marquette											
Idaho State UCF IUPUI Loyola Marymount UCLA Bucknell Providence Connecticut USF West Virginia Cincinnati Syracuse DePaul Villanova Rutgers Cincinnati USF Seton Hall St. John's Louisville Pittsburgh Georgetown Connecticut	1-2 0-1 2-5 DNP 3-5 DNP 0-0 DNP 2-3 0-0 DNP 0-0 1-2 0-1 1-1 DNP 1-1 0-0 0-0 DNP 0-0 DNP	0-0 1-1 0-1 0-0 1-1 0-0 0-0 0-0 0-0 0-0	0-0 0-0 6-6 0-0 0-0 0-0 0-0 0-0 0-0 0-0	0-0-0 1-0-1 0-0-0 0-1-1 0-0-0 0-0-0 0-0-0 0-0-0 0-0-0 0-0-0 0-0-0	1 0 3 1 1 0 0 0 0 0 0 0 0 1	12 0 5 0 0 2 0 3 3 2 0	0 0 2 1 0 0 0 0 0 0 0 0 0	0 1 0 0 0 0 0 0 0 0 0 0 0 0 0 0 0 0 0 0		0 1 1 0 0 0 0 1 1 0 0 1 0 0	2 6 12 1 9 2 7 3 1 7 5 2

		(areer	Stats vs.	. The	BIG EAST					
Opponent	GP-GS	Min.	FG-A	3PT-A	FT-A	Reb.	А	PF	B	S	Pts.
Cincinnati	2-0	3	1-1	1-1	0-0	1/0.5	0	0	0	0	3/1.5
Connecticut	2-0	1	0-0	0-0	0-0	1/0.5	1	1	0	0	0/0.0
DePaul	1-0	2	0-0	0-0	0-0	1/1.0	0	0	0	0	0/0.0
Georgetown	0-0	0	0-0	0-0	0-0	0/0.0	0	0	0	0	0/0.0
Louisville	1-0	2	0-0	0-0	0-0	0/0.0	0	1	0	0	0/0.0
Marquette	0-0	0	0-0	0-0	0-0	0/0.0	0	0	0	0	0/0.0
Pittsburgh	0-0	0	0-0	0-0	0-0	0/0.0	0	0	0	0	0/0.0
Providence	0-0	0	0-0	0-0	0-0	0/0.0	0	0	0	0	0/0.0
Rutgers	1-0	3	0-1	0-0	0-0	0/0.0	0	0	0	1	0/0.0
St. John's	1-0	5	0-0	0-0	2-2	0/0.0	0	0	0	0	2/2.0
Seton Hall	1-0	7	1-1	0-0	1-2	00/0	0	2	0	1	3/3.0
USF	0-0	0	0-0	0-0	0-0	0/0.0	0	0	0	0	0/0.0
Syracuse	0-0	0	0-0	0-0	0-0	0/0.0	0	0	0	0	0/0.0
Villanova	1-0	7	1-2	0-0	0-0	0/0.0	1	0	0	1	2/2.0
West Virginia	a 1-0	9	2-3	1-1	0-0	0/0.0	0	1	0	0	5/5.0

Career Highs Points 12 vs. Bucknell, 12/22/09 Season GP-GS MP FG-FGA PCT. 3PT-A PCT. FT-FTA PCT. REB./AVG. A 2009-10 21-0 85 15-31 .484 4-7 .571 11-16 .688 9/0.4 4 FG Att. 5, twice FG PCt 15-31 .484 4-7 .571 11-16 .688 9/0.4 4															
	Season	GP-GS	MP	FG-FGA	PCT.	3PT-A	PCT.	FT-FTA	PCT.	REB./AVG	. A	S	В	PF-D	PTS/AVG.
FOILIS	2000 10	21.0	95	15 21	191	17	571	11 16	699	0/0.4	1	0	0	12.0	45/2 1
FG Att	TOTAL	21-0	85	15-31	.484	4-7	.571	11-16	.688	9/0.4	4	9	0	12-0	45/2.1
FG Pct 1.000 vs. Saint Francis, 11/16/09															

FG Att	5, twice	IOIAL
FG Pct1.000 vs. Saint Fra	ncis, 11/16/09	
3-Pt. Field Goals	1, four times	
3-Pt.FG Att.	1, seven times	Season G
3-Pt. FG Pct 1.00	00, three times	2009-10 1
Free Throws 6 vs. Buck	nell, 12/22/09	TOTAL 1
FT Att 6 vs. Buck	nell, 12/22/09	IOIAL I
FT Pct	1.000, twice	
Reb4, vs. Lik	perty, 11/22/09	
Assists2 vs. Buck	nell, 12/22/09	
Blocks		
Steals2 vs. Lib	erty, 11/22/09	
Minutes		

				(Career	BIG EAST S	tatisti	cs					
Season	GP-GS	MP	FG-FGA	PCT.	3PT-A	PCT. FT-FTA	PCT.	REB./AVG.	Α	S	B	PF-D	PTS/AVG.
2009-10	11-0	39	5-8	.625	2-2	1.000 3-4	.750	3/0.3	2	3	0	5-0	15/1.4
TOTAL	11-0	39	5-8	.625	2-2	1.000 3-4	.750	3/0.3	2	3	0	5-0	15/1.4



45 • JACK COOLEY 6-9 • 244 • Forward • Fr. **GLENVIEW, ILL. (GLENBROOK SOUTH)**



As a Freshman (2009-10)

• Made collegiate debut vs. North Florida and grabbed two rebounds

- Scored the first two points of his Irish career against Liberty
- Added two points and four rebounds against Kennesaw State
- Totaled two points and two rebounds against IUPUI
- Tallied career-high totals in points (5), rebounds (8) and blocks (2) versus Bucknell
- Saw one minute of action against Cincinnati, South Florida and St. John's
- Totaled two points, five rebounds, a career-high two steals and one block in a career-high 19 minutes against Louisville
- Added four rebounds and a blocked shot against Pittsburgh
- Tallied four points and three rebounds against Georgetown
- Added three points and three rebounds against Connecticut

2	2009-1	10 Ga	ame	-By-Ga	me	Stati	stic	CS			
Opponent	FG	3FG	FT	O-D-R	PF	Pts.	Α	то	В	S	Min.
North Florida	0-1	0-0	0-0	1-1-2	1	0	1	0	1	1	9
Saint Francis	0-2	0-0	0-0	1-0-1	0	0	0	0	0	0	2
Long Beach State	0-0	0-0	0-0	0-0-0	0	0	0	0	0	0	1
Liberty	1-4	0-0	0-0	2-1-3	2	2	0	0	0	0	9
Kennesaw State	1-2	0-0	0-2	3-1-4	0	2	0	1	0	0	3
Northwestern	0-0	0-0	0-0	1-0-1	0	0	0	0	0	0	0+
Saint Louis	DNP										
Idaho State	0-1	0-0	0-0	0-0-0	0	0	0	0	0	0	3
UCF	0-0	0-0	0-0	0-0-0	0	0	0	0	0	0	2
IUPUI	0-0	0-0	2-4	2-0-2	0	2	0	1	0	0	4
Loyola Marymount	t DNP										
UČLA	DNP										
Bucknell	2-4	0-0	1-2	4-4-8	2	5	0	1	2	0	11
Providence	DNP										
Connecticut	0-0	0-0	0-0	0-0-0	0	0	0	0	0	0	1
USF	DNP										
West Virginia	DNP										
Cincinnati	DNP										
Syracuse	DNP										
DePaul	DNP										
Villanova	0-0	0-0	0-0	0-0-0	0	0	0	0	0	0	3
Rutgers	DNP										
Cincinnati	0-0	0-0	0-0	0-0-0	0	0	0	0	0	0	1
USF	0-0	0-0	0-0	0-0-0	1	0	0	0	0	0	1
Seton Hall	DNP										
St. John's	0-0	0-0	0-0	0-0-0	0	0	0	0	0	0	1
Louisville	1-1	0-0	0-1	2-3-5	5	2	0	1	1	2	19
Pittsburgh	0-1	0-0	0-1	2-2-4	3	0	0	0	1	0	13
Georgetown	2-2	0-0	0-0	0-3-3	3	4	0	0	0	0	12
Connecticut	1-2	0-0	1-2	3-0-3	2	3	0	0	0	0	8
Marquette											

		(Career	Stats vs	. The	BIG EAST					
Opponent	GP-GS	Min.	FG-A	3PT-A	FT-A	Reb.	Α	PF	B	S	Pts.
Cincinnati	1-0	1	0-0	0-0	0-0	0/0.0	0	0	0	0	0/0.0
Connecticut	2-0	9	1-2	0-0	1-2	3/1.5	0	2	0	0	3/1.5
DePaul	0-0	0	0-0	0-0	0-0	0/0.0	0	0	0	0	0/0.0
Georgetown	1-0	12	2-2	0-0	0-0	3/3.0	0	0	0	0	4/4.0
Louisville	1-0	19	1-1	0-0	0-1	5/5.0	0	5	1	2	2/2.0
Marquette	0-0	0	0-0	0-0	0-0	0/0.0	0	0	0	0	0/0.0
Pittsburgh	1-0	13	0-1	0-0	0-1	4/4.0	0	3	1	0	0/0.0
Providence	0-0	0	0-0	0-0	0-0	0/0.0	0	0	0	0	0/0.0
Rutgers	0-0	0	0-0	0-0	0-0	0/0.0	0	0	0	0	0/0.0
St. John's	1-0	1	0-0	0-0	0-0	0/0.0	0	0	0	0	0/0.0
Seton Hall	0-0	0	0-0	0-0	0-0	0/0.0	0	0	0	0	0/0.0
USF	1-0	0	0-0	0-0	0-0	0/0.0	0	1	0	0	0/0.0
Syracuse	0-0	0	0-0	0-0	0-0	0/0.0	0	0	0	0	0/0.0
Villanova	1-0	3	0-0	0-0	0-0	0/0.0	0	0	0	0	0/0.0
West Virginia	a 0-0	0	0-0	0-0	0-0	0/0.0	0	0	0	0	0/0.0

0															
Career Highs	6	CD CS	AAD		рст	-		Statisti				c	р		DTEANC
0	Season		MP	FG-FGA	PCT.	3PT-A	PCI.	FT-FTA	PCT.	REB./AVG	. A	5	В	PF-D	PTS/AVG.
Points5 vs. Bucknell, 12/22/09	2009-10	19-0	103	8-20	.400	0-0	.000	4-12	.333	36/1.9	1	3	5	19-1	20/1.1
Field Goals2 vs. Bucknell, 12/22/09	TOTAL	19-0	103	8-20	.400	0-0	.000	4-12	.333	36/1.9	1	3	5	19-1	20/1.1
FG Att4, twice															
FG Pct 1.000 vs. Louisville, 2/17/10															
3-Pt. Field Goals															
3-Pt.FG Att															
3-Pt. FG Pct						Career	BIG	EAST S	tatisti	ics					
Free Throws 2 vs. IUPUI, 12/9/09	Season	GP-GS	MP	FG-FGA	PCT.	3PT-A	PCT.	FT-FTA	PCT.	REB./AVG	. A	S	В	PF-D	PTS/AVG.
FT Att 4 vs. IUPUI, 12/9/09	2009-10	9-0	59	4-6	.667	0-0	.000	1-4	.250	15/1.7	0	2	2	14-1	9/1.0
FT Pct500, twice	TOTAL	9-0	59	4-6	.667	0-0	.000	1-4	.250	15/1.7	0	2	2	14-1	9/1.0
Reb8 vs. Bucknell, 12/22/09															
Assists1 vs. North Florida, 11/14/09															
Blocks2 vs. Bucknell, 12/22/09															
Steals 2 vs. Louisville, 2/17/10															
Minutes19 vs. Louisville, 2/17/10															



25 • TOM KNIGHT 6-9 • 251 • Forward • Fr. DIXFIELD, ME. (DIRIGO)



As a Freshman (2009-10)

- Has not played in a game this season Missed first four games with a sprained ankle

2	2009-10 G	ame	-By-Ga	me	Stati	stic	CS		
Opponent			O-D-R					S	Min.
North Florida	DNP-Inj.								
Saint Francis	DNP-Inj.								
Long Beach State	DNP-Inj.								
Liberty	DNP-Inj.								
Kennesaw State	DNP								
Northwestern	DNP								
Saint Louis	DNP								
Idaho State	DNP								
UCF	DNP								
IUPUI	DNP								
Loyola Marymount	DNP								
UCLA	DNP								
Bucknell	DNP								
Providence	DNP								
Connecticut	DNP								
USF	DNP								
West Virginia	DNP								
Cincinnati	DNP								
Syracuse	DNP								
DePaul	DNP								
Villanova	DNP								
Rutgers	DNP								
Cincinnati	DNP								
USF	DNP								
Seton Hall	DNP								
St. John's	DNP								
Louisville	DNP								
Pittsburgh	DNP								
Georgetown	DNP								
Connecticut	DNP								
Marquette									

		(areer	Stats vs	. The	BIG EAST					
Opponent	GP-GS	Min.	FG-A	3PT-A	FT-A	Reb.	A	PF	B	S	Pts.
Cincinnati	0-0	0	0-0	0-0	0-0	0/0.0	0	0	0	0	0/0.0
Connecticut	0-0	0	0-0	0-0	0-0	0/0.0	0	0	0	0	0/0.0
DePaul	0-0	0	0-0	0-0	0-0	0/0.0	0	0	0	0	0/0.0
Georgetown	0-0	0	0-0	0-0	0-0	0/0.0	0	0	0	0	0/0.0
Louisville	0-0	0	0-0	0-0	0-0	0/0.0	0	0	0	0	0/0.0
Marquette	0-0	0	0-0	0-0	0-0	0/0.0	0	0	0	0	0/0.0
Pittsburgh	0-0	0	0-0	0-0	0-0	0/0.0	0	0	0	0	0/0.0
Providence	0-0	0	0-0	0-0	0-0	0/0.0	0	0	0	0	0/0.0
Rutgers	0-0	0	0-0	0-0	0-0	0/0.0	0	0	0	0	0/0.0
St. John's	0-0	0	0-0	0-0	0-0	0/0.0	0	0	0	0	0/0.0
Seton Hall	0-0	0	0-0	0-0	0-0	0/0.0	0	0	0	0	0/0.0
USF	0-0	0	0-0	0-0	0-0	0/0.0	0	0	0	0	0/0.0
Syracuse	0-0	0	0-0	0-0	0-0	0/0.0	0	0	0	0	0/0.0
Villanova	0-0	0	0-0	0-0	0-0	0/0.0	0	0	0	0	0/0.0
West Virginia	0-0	0	0-0	0-0	0-0	0/0.0	0	0	0	0	0/0.0

Caroor Highs	Career Statistics													
Career Highs	Season	GP-GS	MP	FG-FGA	PCT.	3PT-A	PCT.	FT-FTA	PCT.	REB./AVG. A	S	B	PF-D	PTS/AVG.
Points-Field Goals-FG AttFG Pct3-Pt. Field Goals-3-Pt. FG Att3-Pt. FG PctFree Throws-FT AttFT AttReb-Assists-Blocks-Steals-	2009-10 TOTAL	GP-GS				Career	BIG	EAST S	Statist		_			PTS/AVG.

2009-10 Game-By-Game Statistics

North Florida Notre Dame	Overall FG-A 27-55 28-50	Pct. .491 .560	3-Point FG-A 7-15 14-25	Pct. .467 .560	FT-A 4-5 16-19	Pct. .800 .842	O-D-Tot. 7-15-22 8-21-29	PF 14 8	A 16 21	TO 12 11	B 1 4	S 6 7	Pts 65 86
Saint Francis	26-54	.481	13-19	.684	7-10	.700	6-15-21	24	16	16	1	7	72
Notre Dame	34-61	.557	12-23	.522	15-22	.682	16-24-40	13	20	13	4	8	95
Long Beach State	26-63	.413	4-15	.267	6-11	.545	12-21-33	15	13	17	0	9	62
Notre Dame	33-57	.579	6-15	.400	10-14	.714	5-27-32	11	19	16	1	8	82
Liberty	25-51	.490	7-18	.389	15-20	.750	7-25-32	22	12	19	3	4	72
Notre Dame	31-65	.477	6-16	.375	23-33	.697	15-23-38	19	15	10	1	14	91
Kennesaw State	24-67	.358	9-28	.321	5-8	.625	11-20-31	22	13	7	1	6	62
Notre Dame	27-59	.458	6-17	.353	20-33	.606	20-33-53	12	19	12	3	2	80
Northwestern	24-56	.429	10-25	.400	14-16	.875	7-29-36	16	17	5	6	6	72
Notre Dame	20-63	.317	7-31	.226	11-15	.733	17-26-43	19	15	7	3	3	58
Saint Louis	21-62	.339	3-17	.176	7-9	.778	15-18-33	18	8	10	1	8	52
Notre Dame	22-44	.500	3-9	.333	17-25	.680	10-27-37	12	14	15	6	5	64
ldaho State	26-51	.510	6-13	.462	12-15	.800	4-19-23	13	16	11	2	3	70
Notre Dame	32-58	.552	6-14	.429	10-16	.625	8-23-31	14	14	7	1	5	80
UCF	29-57	.509	5-13	.385	9-14	.643	8-20-28	22	13	13	1	7	72
Notre Dame	32-58	.552	5-17	.294	21-25	.840	9-23-32	14	19	9	3	7	90
IUPUI	24-61	.393	7-18	.389	15-17	.882	13-19-32	20	10	12	1	7	70
Notre Dame	34-63	.540	10-23	.435	15-23	.652	16-25-41	14	22	10	10	6	93
Loyola Marymount	33-64	.516	6-16	.375	15-20	.750	12-28-40	19	17	8	5	1	87
Notre Dame	29-64	.453	10-22	.455	17-24	.708	11-22-33	14	20	6	1	3	85
UCLA	28-57	.491	9-18	.500	8-12	.667	9-18-27	17	16	11	3	11	73
Notre Dame	30-59	.508	9-17	.529	15-19	.789	13-23-36	11	18	12	0	7	84
Bucknell	25-73	.342	9-26	.346	10-16	.625	14-16-30	16	12	9	2	10	69
Notre Dame	37-61	.607	11-21	.524	16-18	.889	9-37-46	16	28	17	9	3	101
Providence	31-76	.408	7-26	.269	9-13	.692	19-22-41	23	9	11	6	5	78
Notre Dame	31-65	.477	11-22	.500	20-33	.606	20-28-48	13	21	13	4	5	93
Connecticut	30-60	.500	3-12	.250	19-23	.826	12-30-42	13	22	13	11	6	82
Notre Dame	28-70	.400	8-22	.364	6-8	.750	14-21-35	20	17	12	1	8	70
∪SF	27-51	.529	5-13	.385	14-17	.824	8-22-30	14	9	11	8	6	73
Notre Dame	25-61	.410	7-16	.438	17-20	.850	16-18-34	14	14	9	2	3	74
West Virginia	27-72	.375	12-37	.324	2-4	.500	19-20-39	19	19	5	1	5	68
Notre Dame	23-43	.535	7-13	.538	17-24	.708	4-28-32	13	21	9	2	2	70
Cincinnati	21-65	.323	5-21	.238	13-18	.722	18-32-50	17	7	8	0	2	60
Notre Dame	22-54	.407	5-17	.294	9-19	.474	4-27-31	15	10	5	2	5	58
Syracuse	26-53	.491	8-17	.471	24-31	.774	13-25-38	14	19	11	5	5	84
Notre Dame	26-67	.388	8-30	.267	11-13	.846	16-19-35	23	22	11	1	4	71
DePaul	31-68	.456	10-26	.385	5-8	.625	10-25-35	25	14	5	5	2	77
Notre Dame	26-59	.441	7-18	.389	28-37	.757	13-29-42	11	22	2	2	2	87
Villanova Notre Dame 2009-10 Notre Dan	29-60 23-51	.483 .451	10-24 7-22	.417 .318	22-28 19-30	.786 .633	16-21-37 14-19-33	23 22	20 18	11 14	2 6	7 6	90 72

2009-10 Notre Dame Men's Basketball

2009-10 Game-By-Game Statistics

	Overall FG-A	Pct.	3-Point FG-A	Pct.	FT-A	Pct.	O-D-Tot.	PF	А	то	В	S	Pts
Rutgers	24-60	.400	8-22	.364	18-26	.692	15-31-46	11	10	12	8	5	74
Notre Dame	28-68	.412	8-19	.421	9-10	.900	10-27-37	20	15	7	1	9	73
Cincinnati	21-55	.382	7-28	.250	16-20	.800	8-24-32	21	14	10	3	5	65
Notre Dame	29-61	.475	7-20	.350	18-24	.750	14-27-41	17	25	9	1	3	83
USF	24-58	.414	4-14	.286	10-20	.500	12-20-32	18	17	5	4	7	62
Notre Dame	21-51	.412	6-15	.400	17-21	.810	11-28-39	15	12	8	4	2	65
Seton Hall	33-60	.550	12-19	.632	12-19	.632	6-19-25	19	23	8	5	9	90
Notre Dame	27-50	.540	10-19	.526	23-27	.852	6-26-32	18	14	14	1	4	87
St. John's	24-50	.480	10-20	.500	11-15	.733	6-21-27	22	20	11	2	6	69
Notre Dame	20-43	.465	9-17	.529	19-25	.760	6-22-28	15	14	13	2	4	68
Louisville	24-55	.436	8-17	.471	35-40	.875	10-24-34	26	12	15	7	5	91
Notre Dame	28-59	.475	10-24	.417	23-29	.793	11-23-34	28	14	14	6	10	89
Pittsburgh	23-55	.418	4-18	.222	3-7	.429	12-13-25	18	13	4	3	6	53
Notre Dame	22-44	.500	10-18	.556	14-18	.778	11-23-34	9	16	8	4	3	68
Georgetown	23-45	.511	8-18	.444	10-14	.714	8-12-20	14	15	12	3	7	64
Notre Dame	28-49	.571	8-22	.364	14-18	.778	12-17-29	13	16	12	7	10	78
Connecticut	17-48	.354	3-14	.214	13-15	.867	8-28-36	22	13	15	5	4	50
Notre Dame	19-52	.365	3-15	.200	17-27	.630	11-24-35	13	8	7	3	10	58



2009-10 Box Scores

Game 1

Notre Dame 86, North Florida 65 November 14, 2009 Purcell Pavilion at the Joyce Center - Notre Dame, Ind.

North Florida	FG-A	3-FG-A		REB	PF	ТР	Α	то	BK	ST	MIN	
Andy Diaz	5-10	0-0	0-0	2-0-2	4	10	3	1	0	1	21	
David Jeune	3-5	0-1	0-0	0-2-2	1	6	1	1	0	0	19	
Brad Haugabrook	2-5	0-0	0-0	1-3-4	0	4	0	2	0	0	21	
Jeron Granberry	5-9	2-3	1-1	0-0-0	1	13	3	2 2 1	0	0	25	
Stan Januska 🥤	5-6	4-5	0-0	0-2-2	4	14	3		0	0	17	
William Wilson	3-4	1-1	0-0	1-2-3	0	7	3	0	0	5	26	
Matt Sauey	1-3	0-0	3-4	0-1-1	3	5	0 3 3 2 0	1	1	0	14	
Eni Cuka ′	0-6	0-4	0-0	0-1-1	1	0	0	1	0	0	16	
Germaine Sparks	1-3	0-0	0-0	0-1-1	0	2	1	0	0	0	17	
Zach Riggins	1-3	0-1	0-0	0-0-0	0	2 2	0	1	0	0	16	
Kyle Groothius	1-1	0-0	0-0	1-2-3	0	2	0	0	0	0	8	
Téam				2-1-3				2				
TOTALS	27-55	7-15	4-5	7-15-22	14	65	15	12	1	6	200	
FG%: 1st Half 7-24	1, .292;	2nd Ha	lf 20-	31, .645; 0	Game	e.491	; 3-	PT%	5: 1st	: Ha	ılf 2-7,	.286;
2nd Half 5-8, .625	; Game	e .467; F	T%: 1	st Half 0-0), .00	; 2nd	Ha	lf 4-5	5, .8	00;	Game	.800;
Deadball: 1.												
Notre Dame	FG-A	3-FG-A	FT-A	REB	PF	ТР	А	то	BK	ST	MIN	
Tyrone Nash	1-2	0-0	2-4	0-3-3	2	4	1	1	1	3	24	
Luke Harangody	5-13	0-3	9-9	1-6-7	0	19	4	0	2	0	26	
Tory Jackson	3-4	3-4	0-0	1-1-2	0	9	7	1	2 0	Ō	27	
Jonathan Peoples	4-7	3-5	0-0	1-2-3	Ō	11	3	2	0	1	30	
Ben Hansbrough	5-6	5-5	4-4	0-2-2	Ō	19	4	2 2	0	1	31	
Tom Kopko	0-0	0-0	0-0	0-0-0	0	0	0	1	0	0	2	
Tim Abromaitis	5-6	3-4	0-0	2-2-4	1	13	0	0	0	Ō	21	

0-0 0-0 1-2 0-0 0-0 0-0 2-2-4 0-0-0 2-0-2 0-1-1 0-0-0 1-1-2 0-3-3 2 5 4 0 0 1 0 1 0 0 3 1 0 0 0 0 1 4 9 15 2 9 0-1 0-0 0-3 0-0 0-0 Mike Broghammer Carleton Scott 2-3 2-6 0-0 0-1 1 2 0 0 0 0 1 Tim Andree Jack Cooley 0 ŏ ò 1
 0-3-3
 0-3-3

 TOTALS
 28-50
 14-25
 16-19
 8-21-29
 8
 86
 21
 11
 4
 7
 200

 FG%:
 1st Half
 14-23
 .609; 2nd Half
 14-27, .519; Game .560; 3-PT%:
 1st Half
 8-13, .615; 2nd Half
 6-12, .500; Game .560; FT%:
 1st Half
 11-13, .846; 2nd Half
 5-6, .833; Game .842; Deadball:
 2.

 CORE
 VEPLOC
 CORE
 VEPLOC
 2.
 2.
 2.
 2.
 2.
 2.
 2.
 2.
 2.
 2.
 2.
 2.
 2.
 2.
 2.
 2.
 2.
 2.
 2.
 2.
 2.
 2.
 2.
 2.
 2.
 2.
 2.
 2.
 2.
 2.
 2.
 2.
 2.
 2.
 2.
 2.
 2.
 2.
 2.
 2.
 2.
 2.
 2.
 2.
 2.
 2.
 2.
 2.
 2.
 2.
 2.
 2.
 2.
 2.
 2.
 2.
 2.
 2.
 2.
 <t SCORE BY PERIODS 2 F North Florida Notre Dame 16 47 49 65 86

39

loev Brooks

 A7
 39
 86

 OFFICIALS: Mike Stuart, Brent Hampton, Todd Williams
 TECHNICALS: North Florida - None. Notre Dame - None

 ATTENDANCE: 8,048
 Notes: Notre Dame improved to 2-0 versus North Florida and 7-0 versus teams from the Atlantic Sun Conference ... The Irish improved to 87-18 (829) all-time in season openers and 36-6 (.857) at Purcell Pavilion at the Joyce Center ... Notre Dame is 10-0 in season openers under Mike Brey ... Ben Hansbrough tied a Purcell Pavilion record as he went 5-5 from three-point range en route to a 19-point performance in his Notre Dame debut ... Tim Abromatits scored a career-high 13 points and registered double figures for the first time in his career ... Luke Harangody scored in double figures for the 87th time in his career assist list with 516.

Game 2 Notre Dame 95, Saint Francis (PA) 72 November 16, 2009 Purcell Pavilion 24

Pur	cell	Pavi	lion	at	the	Joyce	Cent	er -	N	otre	Ľ	Dame,	Ind	I.
-----	------	------	------	----	-----	-------	------	------	---	------	---	-------	-----	----

Saint Francis	FG-A	3-FG-A	FT-A	REB	PF	TP	Α	то	BK	ST	MIN
Cedric Latimer	5-7	1-3	1-1	2-0-2	5	12	2	4	0	0	18
Kurt Hoffman	0-1	0-0	2-2	1-3-4	3	2	2	4	0	1	22
Devin Sweeney	6-13	2-2	2-5	0-4-4	4	16	2	4	1	1	30
Chris Johnson '	0-4	0-0	0-0	0-1-1	1	0	6	0	0	2	18
Sorena Orandi	2-4	2-3	2-2	0-1-1	0	8	1	0	0	1	18
Chris McFarland	0-0	0-0	0-0	0-0-0	0	0	0	0	0	0	1
Austin Fowler	1-2	1-1	0-0	0-0-0	0	3	1	0	0	2	10
Umar Shannon	7-11	4-6	0-0	0-0-0	1	18	0	0	0	0	25
Anthony Ervin	4-8	2-3	0-0	0-0-0	2	10	1	1	0	0	22
Tony Peters	0-1	0-0	0-0	1-1-2	3	0	0	0	0	0	13
Will Felder	1-3	1-1	0-0	1-3-4	5	3	1	3	0	0	21
Ron Johnson	0-0	0-0	0-0	0-1-1	0	0	0	0	0	0	2
Team				1-1-2				2			

 Image: Constraint of the system
 Image: Constand of the system
 Image: Constando

Notre Dame	FG-A	3-FG-A	FT-A	REB	PF	TP	Α	то	BK	ST	MIN
Tyrone Nash	5-6	0-0	1-1	2-1-3	4	11	0	3	0	1	18
Luke Harangody	8-17	3-6	8-11	3-6-9	3	27	2	4	2	0	36
Tory Jackson	4-8	1-3	0-0	3-4-7	1	9	9	1	0	3	37
Jonathan Peoples	2-4	0-1	0-0	1-0-1	1	4	0	1	1	3	24
Ben Hansbrough	5-10	4-6	4-8	2-2-4	1	18	7	1	0	0	36
Tim Abromaitis	6-10	3-6	2-2	2-3-5	2	17	2	1	1	0	27
Joey Brooks	1-1	0-0	0-0	0-0-0	0	2	0	0	0	0	2
Mike Broghammer	1-1	0-0	0-0	0-0-0	0	2	0	0	0	0	2
Carleton Scott	2-2	1-1	0-0	0-4-4	1	5	0	1	0	1	16
Jack Cooley	0-2	0-0	0-0	1-0-1	0	0	0	0	0	0	2
Team (2-4-6							
TOTALS	34-61	12-23	15-22	16-24-40	13	95	20	13	4	8	200
FG%: 1st Half 14-2											
.538; 2nd Half 5-10		; Game	.522;	FT%: 1st F	lalf 1	0-13	, .76	59; 2	nd F	lalf	5-9, .556;
Game .682; Deadb											
SCORE BY PERIOE	DS		1	2			F				
Saint Francis			38	3/	1		72				

 Saint Francis
 38
 34
 72

 Notre Dame
 45
 50
 95

 OFFICIALS: Ed Corbett, Chris Beaver, Evon Burroughs
 TECHNICALS: Saint Francis - None. Notre Dame - None

 ATTENDANCE: 7,512
 Notes: With the victory, Notre Dame now leads the all-time series 11-0 ...The Irish improved to 23-0 all-time versus teams from the Northeast Conference ... Notre Dame extended it non-conference win streak to 39 games ... Luke Harangody moved into seventh on the all-time career scoring list with 1,869 career points ... Tim Abromaitis registered his second consecutive double-figure outing (first time in his career) ... Tyrone Nash's 11 points marked a career high and was the second time in his career in double figures.
 figures.

2009-10 Notre Dame Men's Basketball

Game 3

Notre Dame 82, Long Beach State 62 November 19, 2009 Purcell Pavilion at the Joyce Center - Notre Dame, Ind.

r urcen ruvnion ut	une joy	ce cent		oure Dunie	.,						
Long Beach State	FG-A	3-FG-A	FT-A	REB	PF	TP	Α	TO	BK	ST	MIN
Eugene Phelps	4-9	0-0	1-2	10-8-18	4	9	2	5	0	0	36
T.J. Robinson	7-10	0-0	2-4	0-6-6	2	16	0 5 3 1	2 4	0	0	32
Larry Anderson	9-15	1-2	1-3	1-3-4	1	20	5		0	3	37
Casper Ware	2-10	0-0	2-2	0-2-2	3	6	3	3	0	1	36
Stephan Gilling	0-4	0-3	0-0	0-0-0	4	0		0	0	0	15
Greg Plater	4-13	3-10	0-0	0-0-0	1	11	1	2	0	4	30
Arturas Lazdauskas		0-0	0-0	1-1-2	0	0	1	0	0	0	9 2 1
Lin Chang	0-0	0-0	0-0	0-1-1	0	0	0	0	0	0	2
Jerramy King	0-0	0-0	0-0	0-0-0	0	0	0	0	0	1	
Kyle Richardson	0-0	0-0	0-0	0-0-0	0	0	0	1	0	0	1
Andrew Fleming	0-0	0-0	0-0	0-0-0	0	0	0	0	0	0	1
Team				0-0-0							
TOTALS		4-15		12-21-33		62		17	0	9	200
FG%: 1st Half 15-3											
.429; 2nd Half 1-8		Game .2	267; F	T%: 1st Ha	alf 2-	-3, .6	67;2	2nd I	Half	4-8	, .500
Game .545; Deadb	oall: 3.										
Notre Dame	FG-A	3-FG-A	FT-A	REB	PF	ТР	А	то	BK	ST	MIN
Tyrone Nash	2-3	0-0	2-3	0-3-3	3	6			0	1	27
Luke Harangody	13-23	0-0	3-3	1-11-12	0	29	2 2 4	2 5 3		0	37
Tory Jackson	4-11	1-4	4-6	1-3-4	2	13	4	3	0 1	3	36
Jonathan Peoples	4-7	1-3	1-2	2-2-4	0	10	2	2	Ó	0	34
Ben Hansbrough	5-6	1-2	0-0	0-3-3	2	11	3 7	2	ŏ	2	34
Tim Abromaitis	4-5	3-3	0-0	1-3-4	2	11	1	1	ŏ	0	22
Joey Brooks	0-0	0-0	0-0	0-0-0	0	0	Ó	1	0	1	1
Mike Broghammer	0-0	0-0	0-0	0-0-0	ő	ő	ŏ	ò	ŏ	Ó	1
Carleton Scott	1-2	0-0	0-0	0-0-0	2	2	0	1	0	1	7

 June cooley
 0-0
 0-0
 0-0-0
 0
 0
 0
 0
 0
 0
 0
 0
 0
 0
 0
 0
 0
 0
 0
 0
 0
 0
 0
 0
 0
 0
 0
 0
 0
 0
 0
 0
 0
 0
 0
 0
 0
 0
 0
 0
 0
 0
 0
 0
 0
 0
 0
 0
 0
 0
 0
 0
 0
 0
 0
 0
 0
 0
 0
 0
 0
 0
 0
 0
 0
 0
 0
 0
 0
 0
 0
 0
 0
 0
 0
 0
 0
 0
 0
 0
 0
 0
 0
 0
 0
 0
 0
 0
 0
 0
 0
 0
 0
 0
 0
 0
 0
 0
 0
 0
 0
 0
 0
 0
 0
 0

SCORE BY PERIODS	1	2	F
Long Beach State	35	27	62
Notre Dame	37	45	82
OFFICIALS: Jim Burr, J.D. Collin	ns, Mike Ro	berts	

OFFICIALS: Jim Burr, J.D. Collins, Mike Roberts **TECHNICALS:** Long Beach State - None. Notre Dame - None **ATTENDANCE:** 7,876 **Notes:** This was the first-ever meeting between the Irish and Long Beach State ... Notre Dame extended its home streak against non-conference opponents to 40 games Notre Dame improved to 4-0 versus teams from the Big West Conference ... Luke Harangody moved into fourth on the all-time career field goals made list with 718 Harangody also notched his 48th career game with 20-plus points Tory Jackson moved into fourth on the all-time career assist list with 529 Tyrone Nash's 27 minutes of playing time marked a personal best.

Game 4 Notre Dame 91, Liberty 72 November 22, 2009

Purcell Pavilion at the Joyce Center - Notre Dame, Ind.

	-										
Liberty	FG-A	3-FG-A		REB	PF	TP	Α	TO	BK		MIN
Patrick Konan	4-4	0-0	2-4	3-2-5	5	10	0	1	0	1	22
Carter McMasters	2-9	1-3	5-6	2-5-7	4	10	2 0	0	1	0	30 21
Kyle Ohman	5-12	3-6	0-0	0-5-5	4 3 3	13		6	0	1	21
David Minaya	4-6	1-3	2-3	0-0-0		11	0	3	0	1	25
Jesse Sanders	2-3 1-3	0-0	0-0	0-6-6	1	4	8	4	0	1	36
Chris Perez		0-0	2-2	1-1-2	0	4	0	2	1	0	12
Johnny Stephene James Spencer Evan Gordan	0-0	0-0	0-0	0-0-0	0	0	0	1	0	0	7
James Spencer	0-0	0-0	0-0	0-1-1	0	0	0	0	0	0	1
Evan Gordan	5-10	2-5	0-0	0-3-3	0	12	2 0	2 0	0	0	26
Jeremy Anderson	0-1	0-1	2-3	0-1-1	4	2 6	0		1	0	13
Antwan Burrus	2-3	0-0	2-2	0-1-1	2		0	0	0	0	4 3
Bill Weaver	0-0	0-0	0-0	0-0-0	0	0	0	0	0	0	3
Team			4 = 00	1-0-1	~~	-	40	4.0	~		
TOTALS	25-51	7-18	15-20	7-25-32	22	72	12	19	_3_	4	200
FG%: 1st Half 14-2 .545; 2nd Half 1-7	2/,.519	f; 2nd ⊢	lalt I	-24, .458;	Gan	<u>1e .4</u>	90; ±	-PT	%: [st F	lalf 6-11,
.545; 2nd Half 1-7	, .143;	Game .:	389; F	1%: Ist Ha	alf 5-	/,./	14; 2	ina i	Half	10-	13, ./69;
Game .750; Deadb	ball: 1.										
Notre Dame	FG-A	3-FG-A	FT-A	REB	PF	ТР	А	то	BK	ST	MIN
Tyrone Nash	4-7	0-0	4-8	1-1-2		12	1	2	1	0	17
Luke Harangody	10-14		10-10	3-6-9	3 2 1	32	1	0	Ò	ž	28
Tory Jackson	3-8	0-1	3-6	0-4-4	ĩ	9		ž	ŏ	3	32
Jonathan Peoples	3-6	1-3	1-2	Ŭ-1-1	1	8	3	2 1	ŏ	2	29
Ben Hansbrough	1-4	1-3	3-3	0-2-2		6	4 3 2 0 2 0	2	Õ	2 3 2 1	21
Tom Kopko	1-1	0-0	0-0	0-0-0	3 0 3	6 2	ō	2 0 2 1	Õ	Ò	2
Tom Kopko Tim Abromaitis	4-6	2-3	2-2	0-2-2	3	12	2	2	0		20
Joey Brooks	2-4	0-1	0-2	3-1-4	0	4	0	1	0	2	12
Mike Broghammer	0-5	0-1	0-0	2-1-3	2	0	0	0	0	1	11
Carleton Scott	2-5	0-2	0-0	3-3-6	2 2 0 2	4	0 2 0	Ō	0	1 2 1 2	17
Tim Andree	0-1	0-0	0-0	0-0-0	0	0 2	0	0	0	0	2 9
Jack Cooley	1-4	0-0	0-0	2-1-3	2	2	Ō	Ō	Ō	Ō	9
Team (1-1-2							

 Tealling
 1-1-2

 TOTALS
 31-65
 6-16
 23-33
 15-23-38
 19
 91
 15
 10
 1
 14
 200

 FG%:
 1st Half
 12-23, .522;
 2nd Half
 19-42, .452;
 Game .477;
 3-PT%:
 1st Half
 5-10, .500;
 2nd Half
 1-42, .452;
 Game .477;
 3-PT%:
 1st Half
 5-10, .500;
 2nd Half
 1-42, .452;
 Game .477;
 3-PT%:
 1st Half
 5-10, .500;
 2nd Half
 5-9, .556;
 Game .697;
 Deadball:
 4.
 SCORE BY PERIODS
 1
 2
 F

SCORE BY PERIODS	1	2	r
Liberty	39	33	72
Notre Dame	47	44	91
OFFICIALS: Tim Kelly, Tim Co	rner, Jerry He	ater	

OFHCIALS: Iim Kelly, Iim Corner, Jerry Heater TECHNICALS: Liberty - Konan, Patrick Notre Dame - None ATTENDANCE: 7,682 Notes: Notre Dame is 4-0 for the second consecutive year ... With the win over Liberty, the Irish have now won 41 straight games against non-conference foes ... Luke Harangody topped the 30-point mark in his career for the 10th time ... Notre Dame is now 3-1 versus teams from the Big South Conference ... This is the first time that an Irish team has opened the season scoring 80-plus points since the 1978-79 campaign ... Harangody was the 13th player in Notre Dame history to shoot 1.000 from the free-throw line in a single game (minimum 10 attempts) ... Tyrone Nash's 12 points marked a career high ... Carleton Scott six rebounds were a career best.

2009-10 Box Scores

Game 5

Notre Dame 80, Kennesaw State 62 November 24, 2009 Purcell Pavilion at the Joyce Center - Notre Dame, Ind.

Kennesaw State	FG-A	3-FG-A	FT-A	REB	PF	TP	Α	TO	BK		MIN
Markeith Cumming		0-4	2-3	1-0-1	4	12	3	1	0	2	30
Matt Heramb	4-8	2-4	0-0	2-1-3	4	10	0	1	1	0	24
Jon-Michael Nickerson		0-1	1-3	2-7-9	2	7	3	2	0	1	31
Kurtis Woods	6-15	4-9	2-2	1-3-4	0	18	1	1	0	0	36
Kelvin McConnell	1-4	1-3	0-0	0-0-0	3	3	4	0	0	2	28
Spencer Dixon	2-5	1-3	0-0	0-0-0	0	5 2	0	0	0	0	12
LaDaris Dreen	1-3	0-0	0-0	1-6-7	5	2	0	1	0	0	15
Cortez Irby	0-2	0-2	0-0	1-1-2	1	0	0	0	0	0	5
Artie Marine	0-0	0-0	0-0	0-0-0	0	0	0	0	0	0	0+
Jonathan Whipple	2-4	1-2	0-0	1-1-2	2	5	2	1	0	1	19
Team TOTALS	24-67	9-28	- 0	2-1-3 11-20-31	22	62	13	7	1	c	200
FG%: 1st Half 10-3											
.286; 2nd Half 5-1											
Game .625; Deadb		, Game	.321,	11/0.1501	Idii ()-1, .	000,	Znu	IId	11-5-	7,.714,
Game .025, Deau	an. ∠.										
Notre Dame	FG-A	3-FG-A	FT-A	REB	PF	ТР	Α	то	BK	ST	MIN
Tyrone Nash	0-3	0-0	3-4	1-3-4	1	3	3	0	1	0	18
Luke Harangody	11-22	0-3	7-8	5-10-15	3	29	4	3	0	0	35
Tory Jackson	3-7	1-3	1-3	1-4-5	1	8	5	0	1	0	37
Jonathan Peoples	3-5	2-3	0-2	0-3-3	3	8	1	5	0	1	25
Ben Hansbrough	1-3	1-2	2-4	0-2-2	2	5	4	0	0	0	30
Tom Kopko	0-1	0-1	0-0	0-0-0	0	0	0	0	0	0	1
Tim Abromaitis	5-9	2-5	2-2	1-1-2	2	14	0	1	0	0	19
Joey Brooks	0-2	0-0	1-2	1-0-1	0	1	0	0	0	0	3
Mike Broghammer		0-0	1-2	1-0-1	0	1	0	0	0	0	5
Carleton Scott	2-3	0-0	3-4	6-5-11	0	7	2	2	1	1	22
Tim Andree	1-1	0-0	0-0	1-1-2	0	2	0	0	0	0	2
Jack Cooley	1-2	0-0	0-2	3-1-4	0	2	0	1	0	0	3
Team				0-2-2		~ ~				~	
	27-59			20-33-53				12	3		200
FG%: 1st Half 11-2											
.300; 2nd Half 3-7,		Game .:	353; F	1%: 1st Ha	air 8-	15,	533;	2na	на	IT I 4	2-18, .667;
Game .606; Deadb SCORE BY PERIOE			1	2			F				
Kennesaw State	13		24	238	2		г 62				
Notre Dame			33	47			80				
OFFICIALS: J.D. Co	lline F	Roh Test					00				
TECHNICALS: Ken	nosaw	State - T	FAM	Notro Da	mo -	Non	0				
ATTENDANCE 7.0		Jule - I	L/ UVI.	noue Da		14011	C				

ATTENDANCE: 7,015 ATTENDANCE: 7,015 Notes: Luke Harangody became the fifth player in school history to reach 1,000 rebounds ... Harangody recorded his 50th career outing with 20-plus points ... Notre Dame played its second Atlantic Sun Conference opponent and improved to 8-0 all-time versus those teams ... The Irish have scored 80-plus points in the first five games of the season for the first time since 1978-79 ... Notre Dame has made at least five three-pointers in 20 consecutive games ... Carleton Scott matched his career-high with seven points and established a personal best with 11 rebounds.

Game 6

Northwestern 72, Notre Dame 58 November 27, 2009 Purcell Pavilion at the Joyce Center - Notre Dame, Ind.

Northwestern	FG-A	3-FG-A	FT-A	REB	PF	ТР	Α	то	BK	ST	MIN
Drew Crawford	0-1	0-1	0-0	1-1-2	3	0	2	1	0	1	20
John Shurna	9-18	3-5	4-4	3-6-8	2	25	4	2	2	1	38
Kyle Rowley	0-3	0-0	0-0	0-1-1	2	0	0	0	0	0	12
Michael Thompson	6-14	2-6	6-6	0-3-3	1	20	1	0	0	0	40
Jeremy Nash	2-7	2-6	0-0	1-5-6	5	6	5	0	1	2	39
Luka Mirkovic	3-5	0-0	2-4	1-4-5	0	8	3	1	3	0	28
Ivan Peljusic	0-0	0-0	0-0	0-1-1	0	0	0	0	0	0	3
Alex Marcotullio	4-8	3-7	2-2	0-3-3	3	13	2	0	0	2	20
Team				2-5-7							

 TOTALS
 24-56
 10-25
 14-16
 7-29-36
 16
 72
 17
 5
 6
 6
 200

 FG%:
 1st Half
 12-31, .387; 2nd Half
 12-25, .480; Game .429; 3-PT%:
 1st Half
 4-13, .308; 2nd Half
 12-14, .857; .308; Game .875; Deadball: 1.

FG-A	3-FG-A	FT-A	REB	PF	ТР	А	то	BK	ST	MIN
1-2	0-0	0-2	1-4-5	3	2	1	2	1	0	15
7-19	0-6	7-9	1-8-9	4	21	0	0	1	1	39
0-4	0-2	0-0	1-1-2	1	0	3	2	0	0	15
1-10	0-7	2-2	0-4-4	4	4	5	1	0	0	38
4-9	3-5	0-0	1-1-2	2	11	4	0	0	1	40-
5-13	3-9	0-0	4-1-5	4	13	1	1	0	0	27
0-1	0-0	0-0	0-0-0	1	0	0	0	0	0	0+
0-0	0-0	0-0	0-0-0	0	0	0	1	0	0	0+
2-5	1-2	2-2	4-4-8	0	7	1	0	1	1	26
0-0	0-0	0-0	1-0-1	0	0	0	0	0	0	0+
0-0	0-0	0-0	0-0-0	0	0	0	0	0	0	0+
			4-3-7							
20-63	7-31	11-15	17-26-43	19	58	15	7	3	3	200
8, .357	7; 2nd ⊦	lalf 10	-35, .286;	Gan	ne .3	17; 3	S-PT	%: 1	st ⊦	lalf 4-11,
0, .150	; Game	.226;	FT%: 1st F	Half 3	3-6, .	500;	2nd	Ha	f 8-	9, .889;
all: 1.										
)S		1	2			F				
		30	42	2		72				
	1-2 7-19 0-4 1-10 4-9 5-13 0-1 0-0 2-5 0-0 0-0 20-63 (8, .35; 2), .150 vall: 1.	1-2 0-0 7-19 0-6 0-4 0-2 1-10 0-7 4-9 3-5 5-13 3-9 0-1 0-0 0-0 0-0 2-5 1-2 0-0 0-0 0-0 0-0 0-0 0-0 0-0 0-0 0-0 0-0 0-0 0-0 0-0 0-0 0-0 0-0 0-0 0-0 0-0 0-0 0-0 0-0 0-0 0-0 0-0 0-0 0-1 0-0 0-2 5.7 128, 357; 2nd H 0, 150; Game rail: 1.	$\begin{array}{cccccccccccccccccccccccccccccccccccc$	1-2 0-0 0-2 1-4-5 7-19 0-6 7-9 1-8-9 0-4 0-2 0-0 1-12 1-10 0-7 2-2 0-4.4 4-9 3-5 0-0 1-1-2 5-13 3-9 0-0 4-1-5 0-1 0-0 0-0 0-00 0-0 0-0 0-0 0-00 2-5 1-2 2-2 4-48 0-0 0-0 0-0 1-0-1 0-0 0-0 0-0 0-0 0-0 0-0 0-0 0-0 0-0 0-0 0-0 0-0 0-0 0-0 0-0 0-0 0-0 0-0 0-0 0-0 0-0 0-0 0-0 0-0 0-0 0-0 0-0 0-0 0-0 0-0 0-0 0-0 0-0 0-0 0-0 20-63 7-31 11-1517-26-43 16	$\begin{array}{cccccccccccccccccccccccccccccccccccc$	$\begin{array}{cccccccccccccccccccccccccccccccccccc$	1-2 0-0 0-2 1-4-5 3 2 1 7-19 0-6 7-9 1-8-9 4 21 0 0-4 0-2 0-0 1-12 1 0 3 1-10 0-7 2-2 0-4-4 4 4 5 4-9 3-5 0-0 1-1-2 1 1 4 5-13 3-9 0-0 4-1-5 4 13 1 0-1 0-0 0-0 0-0-0 1 0 0 0-0 0-0 0-0-0 1 0 0 0 0-0 0-0 0-0 0-0 0 0 0 0 0-0 0-0 0-0 0-0 0 0 0 0 0 0-0 0-0 0-0 0-0 0 0 0 0 0 0 0 0 0 0 0 0 0 0 <t< td=""><td>$\begin{array}{cccccccccccccccccccccccccccccccccccc$</td><td>$\begin{array}{cccccccccccccccccccccccccccccccccccc$</td><td>$\begin{array}{cccccccccccccccccccccccccccccccccccc$</td></t<>	$\begin{array}{cccccccccccccccccccccccccccccccccccc$	$\begin{array}{cccccccccccccccccccccccccccccccccccc$	$\begin{array}{cccccccccccccccccccccccccccccccccccc$

Notre Dame 27 31 OFFICIALS: Ray Natili, Alan Spainhour, Ron Tyburski TECHNICALS: Northwestern - None. Notre Dame - None 58

ATTENDANCE: 3,308

All IENDANCE: 3,308 Notes: Notre Dame won its fifth straight over the Billikins in the first meeting between the two schools since 2004 ... Tyrone Nash grabbed a season-high 10 rebounds (second time in his career with 10-plus boards) ... Notre Dame had more turnovers than assists fro the first time his season ... The Irish outrebounded an opponent for the sixth time in seven games ... Ben Hansbrough netted double figures for the fourth time in seven con-tests ... Jonathan Peoples matched his career-high with six rebounds ... Tim Abromaitis scored in double figures for the saventh terainbt rame. scored in double figures for the seventh straight game.

Game 7

Notre Dame 64, Saint Louis 52 November 28, 2009 UIC Pavilion - Chicago, III.

ore rarmon ent	cu ₅ 0, 11	••									
Notre Dame	FG-A	3-FG-A	FT-A	REB	PF	ТР	Α	то		ST	MIN
Tyrone Nash	1-2	0-0	4-8	3-7-10	4	6	1	2	2	0	26
Luke Harangody	8-16	1-2	1-3	4-5-9	4	18	3	4	0	2	35
Jonathan Peoples	2-3	1-2	0-0	0-6-6	2	5	2 5 2	0	0	0	29
Ben Hansbrough	6-9	0-0	2-2	2-1-3	1	14	5	4	0	2	36
Tory Jackson	1-5	0-1	5-7	0-2-2	0	7		3	1	1	35
Tim Abromaitis	3-6	1-3	5-5	0-4-4	0	12	0	0	1	0	25
Carleton Scott	1-3	0-1	0-0	0-2-2	1	2	1	2	2	0	14
Team				1-0-1							
TOTALS	22-44	3-9	17-25	10-27-37	12	64	14	15	6	5	200
FG%: 1st Half 10-2	23, .435	5; 2nd F	Half 12	-21, .571;	Gan	ne .50	DO; 3	B-PT	%: 1	st ⊢	lalf 1-4,
.250; 2nd Half 2-5	, .400;	Game	333; F	T%: 1st Ha	alf 6-	8, .7	50; 2	2nd F	Half	11-	17, .647;
Game .680; Dead											
Saint Louis	FG-A	3-FG-A		REB	PF	TP	A	TO	BK	ST	
Brian Conklin	5-11	0-0	0-0	2-3-5	2	10	1	1	0	0	32
Willie Reed	7-19	0-0	6-8	9-6-15	2	20	0	1	0	3	32
Christian Salecich	0-6	0-4	0-0	0-0-0	3	0	0	0	1	1	28
Kyle Cassity	0-5	0-4	0-0	0-0-0	0	0	2 3	1	0	0	22
Kwamain Mitchell		1-6	1-1	0-1-1	3	14	3	4	0	1	33
Justin Jordan	1-2	1-2	0-0	0-1-1	1	3	1	1	0	2	13
Femi John	1-2	1-1	0-0	0-1-1	5	3	0	1	0	1	19
Jon Smith	1-1	0-0	0-0	1-1-2	0	2	1	0	0	0	5
Jeff Reid	0-0	0-0	0-0	0-0-0	1	0	0	0	0	0	4
Cory Remekun	0-2	0-0	0-0	0-1-1	1	0	0	1	0	0	12
Team				3-4-7							
TOTALS	21-62	3-17	7-9	15-18-33	18	25	8	10	1	8	200
FG%: 1st Half 10-3	33, .303	3; 2nd F	Half 11	-29, .379;	Gan	ne .33	39; 3	B-PT	%: 1	st ⊢	lalf 1-8,
.125; 2nd Half 2-9											
Game .778; Dead			,				,				. ,
SCORE BY PERIOI			1	2			F				
Notre Dame			27	37	7		64				
Saint Louis			24	28	3		52				

OFFICIALS: Bernard Clinton, Tony Dawkins, Freddie Williams **TECHNICALS:** Notre Dame - None. Saint Louis - Kwamain Mitchell **ATTENDANCE:** 3,308

ATTENDANCE: 3,308 Notes: Notre Dame won its fifth straight over the Billikins in the first meeting between the two schools since 2004 ... Tyrone Nash grabbed a season-high 10 rebounds (second time in his career with 10-plus boards) ... Notre Dame had more turnovers than assists for the first time his season ... The Irish outrebounded an opponent for the sixth time in seven games ... Ben Hansbrough netted double figures for the fourth time in seven con-tests ... Jonathan Peoples matched his career-high with six rebounds ... Tim Abromaitis scored in double figures for the seventh straight game.

Game 8

Notre Dame 80, Idaho State 70 December 1, 2009 Purcell Pavilion at the Joyce Center - Notre Dame, Ind.

Idaho State	FG-A	3-FG-A	FT-A	REB	PF	ТР	Α	то	BK	ST	MIN
Demetrius Monroe	8-9	0-0	2-2	1-3-4	2	18	1	1	2	1	34
Deividas Busma	0-1	0-0	0-0	0-1-1	0	0	0	2	0	0	12
Amorrow Morgan	2-9	0-2	3-4	0-3-3	2	7	2	1	0	0	27
Broderick Gilchrest	5-8	1-3	1-1	0-3-3	3	12	5	5	0	0	37
Donnie Carson	1-6	0-1	0-0	1-4-5	1	2	2	1	0	0	21
Rolando Little	3-6	0-0	3-4	2-1-3	1	9	1	1	0	0	24
Mike Lacey	0-0	0-0	2-2	0-0-0	0	2	0	0	0	0	4
Todd Starks	1-1	1-1	0-0	0-1-1	0	3	1	0	0	0	1
Sherrod Baldwin	0-1	0-0	1-2	0-0-0	0	1	1	0	0	1	7
Austin Kilpatrick	4-7	4-6	0-0	0-2-2	2	12	3	0	0	0	24
Chron Tatum	2-3	0-0	0-0	0-0-0	2	4	0	0	0	1	9
Team				0-1-1							
TOTALS	26-51	6-13	12-15	4-19-23	13	70	16	11	2	3	200

FG%: 1st Half 16-29, 552; 2nd Half 10-22, 455; Game .510; 3-PT%: 1st Half 3-8, .375; 2nd Half 3-5, .600; Game .462; FT%: 1st Half 2-2, 1.000; 2nd Half 10-13, .769; Game .800; Deadball: 1.

Notre Dame	FG-A	3-FG-A	FT-A	REB	PF	ТР	А	то	BK	ST	MIN
Tyrone Nash	3-5	0-0	1-2	2-2-4	2	7	1	1	0	0	21
Luke Harangody	12-17	2-2	1-2	1-11-12	1	27	1	2	1	2	31
Tory Jackson	3-7	1-3	1-1	0-1-1	1	8	3	0	0	2	30
Jonathan Peoples	0-2	0-0	0-0	0-0-0	3	0	4	1	0	0	25
Ben Hansbrough	4-10	1-4	5-7	1-2-3	1	14	3	0	0	0	30
Tom Kopko	0-0	0-0	0-0	0-0-0	0	0	0	0	0	0	2
Tim Abromaitis	4-8	1-3	0-0	0-4-4	0	9	0	1	0	0	23
Joey Brooks	1-2		1-2	0-0-0	1	4	0	1	0	0	4
Mike Broghammer	1-2	0-1	1-2	2-1-3	3	3	1	0	0	1	9
Carleton Scott	4-4	0-0	0-0	1-1-2	2 0	8	1	1	0	0	21
Tim Andree	0-0	0-0	0-0	0-0-0		0	0	0	0	0	1
Jack Cooley	0-1	0-0	0-0	0-0-0	0	0	0	0	0	0	3
Team				1-1-2							
TOTALS				8-23-31	14	80		7	1		200
.500; 2nd Half 3-8	, .375;	Game .	429; F	Г%: 1st На	alf 5-	9, .5	56; 2	2nd I	Half	5-7	, .714;
SCORE BY PERIOI	DS		1	2			F				
Idaho State			37	33			70				
							80				
TECHNICALS: Idal		- None	e. Noti	re Dame -	Non	е					
Team TOTALS FG%: 1st Half 16-3. 500; 2nd Half 3-8 Game .625; Deadt SCORE BY PERIOI Idaho State Notre Dame OFFICIALS: John C	32-58 30, .533 , .375; ball: 5. DS Cahill, Ja no State	6-14 3; 2nd F Game	10-16 Ialf 16 429; F 1 37 40 ckie, C	1-1-2 8-23-31 -28, .571; Г%: 1st Ha 33 40 Gene Stera	14 Gan alf 5-	80 ne .5 9, .5	14 52; 3 56; 2 F	7 8-PT	1 %: 1	5 st⊢	200 Ialf 3-6

ATTENDANCE: 8,300 Notes: Luke Harangody scored the first basket of the game to become the seventh player in Notre Dame history to score 2,000 points and the first player in school history to record 2,000 points and 1,000 rebounds ... Carleton Scott's eight points on 4-4 shooting marked personal bests in both categories ... Harangody moved into sixth and past Troy Murphy on the all-time career scoring list with 2,025 points ... Harangody's 27 points and 12 rebounds marked his 53rd career double-double and the 52nd time in his career with 20-plus points ... Notre Dame surpassed the 80-point mark for the sixth time in eight games.



Game 9

Notre Dame 90, UCF 72 December 6, 2009 Purcell Pavilion at the Joyce Center - Notre Dame, Ind.

	- /				'						
UCF	FG-A	3-FG-A	FT-A	REB	PF	ТР	Α	то	BK	ST	MIN
Dave Diakite	2-3	0-0	0-0	2-1-3	4	4	1	0	0	0	17
P.J. Gaynor	0-2	0-0	0-0	0-1-1	5	0	1	1	0	0	14
A.J. Tyler	6-12	0-0	1-2	2-3-5	2	13	0	1	0	1	31
A.J. Rompza	5-9	2-3	1-2	0-1-1	4	13	2	1	0	5	27
Isaac Sosa	3-9	1-4	1-2	0-2-2	2	8	2	1	0	1	26
R.J. Scott	1-2	1-2	0-0	0-0-0	0	3	0	0	0	0	2
Ben O'Donnell	0-0	0-0	0-0	0-1-1	0	0	0	0	0	0	1
Marcus Jordan	4-4	1-1	0-0	2-4-6	1	9	2	2	0	0	20
Drew Speraw	0-0	0-0	0-0	0-0-0	0	0	1	0	0	0	3
Taylor Young	2-7	0-3	2-3	0-1-1	1	6	4	1	0	0	25
Jakub Kusmĭeruk	1-1	0-0	0-0	0-0-0	1	2	0	2	0	0	6
Keith Clanton	5-8	0-0	4-5	2-5-7	2	14	0	4	1	0	28

0-0-0 2-5-7 0-1-1
 O-1-1
 O-1-1
 O-1-1
 O-1-1

 TOTALS
 29-57
 5-13
 9-14
 8-20-28
 22
 72
 13
 13
 1
 7
 200

 FG%: 1st Half 16-26, .615; 2nd Half 13-31, .419; Game .509; 3-PT%: 1st Half 1-4, .250; 2nd Half 4-9, .444; Game .385; FT%: 1st Half 8-12, .667; 2nd Half 1-2, .500; Game .643; Deadball: 2.

Notre Dame	FG-A	3-FG-A	FT-A	REB	PF	ТР	Α	то	BK	ST	MIN
Tyrone Nash	3-6	0-0	1-2	3-2-5	3	7	1	1	1	0	23
Tim Abromaitis	10-17	3-7	8-9	0-4-4	2	31	2	2	0	2	35
Luke Harangody	11-16	0-2	7-7	1-6-7	3	29	1	1	0	1	29
Tory Jackson	2-4	0-1	0-0	1-1-2	1	4	9	0	0	0	27
Beń Hansbrough	2-6	2-6	5-7	0-1-1	1	11	4	3	1	3	35
Tom Kopko	0-0	0-0	0-0	0-0-0	0	0	0	0	0	0	1
Jonathan Peoples	0-2	0-1	0-0	1-0-1	0	0	1	1	0	1	20
Joey Brooks	0-1	0-0	0-0	0-0-0	1	0	0	0	0	0	2
Mike Broghammer	1-1	0-0	0-0	0-1-1	0	2	0	1	0	0	4
Carleton Scott	3-5	0-0	0-0	3-4-7	3	6	1	0	1	0	21
Tim Andree	0-0	0-0	0-0	0-0-0	0	0	0	0	0	0	1
Jack Cooley	0-0	0-0	0-0	0-0-0	0	0	0	0	0	0	2
Team (0-4-4							
TOTALS	32-58	5-17	21-25	9-23-32	14	90	19	9	3	7	200
FG%: 1st Half 15-2	25,.600); 2nd F	lalf 17	-33, .515;	Gan	ne .5.	52;3	-PT	%:1	st ⊢	lalf 3-9,
.333; 2nd Half 2-8											
Game .840; Dead	ball: 1.										
SCORE BY PERIOI			1	2			F				
UCF			41	31	1		72				
Notre Dame			41	49)		90				
OFFICIALS: J.D. C	ollins, T	odd Wi	lliams,	Brent Hai	mpto	n					
TECHNICHIC											

TECHNICALS: UCF - None. Notre Dame - None ATTENDANCE: 8,004

All IENDANCE: 8,004 Notes: Tim Abromaitis scored a career-high 31 points in his first career start as he con-nected on 10 of his 17 field goal attempts (both field goals made and attempts were a career-high) ... Abromaitis missed the first free throw of his career as he went 8-9 in the game from the charity stripe ... He made the first 21 free throws of his career ... The contest marked the first-ever meeting between the Irish and UCF ... Notre Dame surpassed the 80-point mark for the seventh time this season ... Notre Dame has shot better than 50.0 percent in six games ... Luke Harangody recorded scored 20-plus points for the 53rd time in his career.

Game 10

Notre Dame 93, IUPUI 70 December 9, 2009 Purcell Pavilion at the Joyce Center - Notre Dame, Ind.

IUPUI	FG-A	3-FG-A	FT-A	REB	PF	ТР	Α	то	BK	ST	MIN
Alex Young	6-17	3-7	3-4	1-1-2	2	18	2	1	0	2	34
Robert Glenn	8-18	0-0	3-3	5-3-8	4	19	1	2	0	1	27
Billy Pettiford	3-5	0-0	7-7	2-5-7	5	13	2	3	0	2	34
Leróv Nobles	6-12	3-6	1-1	0-4-4	2	16	2	3	0	0	36
John Ashworth	1-6	1-4	0-0	0-2-2	1	3	2	2	0	1	30
Sean Esposito	0-1	0-1	0-0	1-1-2	1	0	0	0	0	1	10
Jon Avery	0-2	0-0	1-2	2-2-4	2	1	1	1	1	0	25
Christian Siakam	0-0	0-0	0-0	0-0-0	3	0	Ó	Ó	Ó	Ő	4

 Team
 21-3

 TOTALS
 24-61
 7-18
 15-17
 13-19-32
 20
 70
 10
 12
 1
 7
 200

 FG%:
 1st Half
 7-27, .259;
 2nd Half
 17-34, .500;
 Game .393;
 3-PT%:
 1st Half
 3-9, .333;

 200
 Half
 4-9, .444;
 Game .389;
 FT%:
 1st Half
 5-6, .833;
 2nd Half
 10-11, .909;
 Game
 .882; Deadball: 1.

Notre Dame	FG-A	3-FG-A	FT-A	REB	PF	TP	Α	то	BK	ST	MIN
Tyrone Nash	4-6	0-0	0-0	1-4-5	1	8	1	1	0	0	26
Tim Abromaitis	6-11	4-8	2-2	0-2-2	3	18	3	2	1	1	22
Luke Harangody	7-12	1-1	1-2	3-8-11	2	16	4	1	5	0	32
Tory Jackson	1-6	0-2	3-6	0-2-2	1	5	4	1	0	1	30
Beń Hansbrough	6-8	3-5	7-9	1-2-3	2	22	5	1	0	0	32
Tom Kopko	1-2	1-2	0-0	0-0-0	2	3	0	0	0	0	2
Jonathan Peoples	3-6	0-3	0-0	2-4-6	1	6 5	3	1	1	2	21
Joey Brooks	2-5	1-1	0-0	1-0-1	0	5	0	1	0	1	6
Mike Broghammer	2-3	0-0	0-0	0-0-0	1	4	1	0	0	0	7
Carleton Scott	2-3	0-1	0-0	2-2-4	1	4	1	0	3	0	15
Tim Andree	0-1	0-0	0-0	1-0-1	0	0	0	1	0	1	3
Jack Cooley	0-0	0-0	2-4	2-0-2	0	2	0	1	0	0	4
Team				3-1-4							
TOTALS				16-25-41				10			200
FG%: 1st Half 17-3											
.400; 2nd Half 4-8		Game .4	435; F	Γ%: 1st Ha	alf 5-	7,.7	14; 2	2nd F	Half	10-	16, .625;
Game .652; Deadb											
SCORE BY PERIOD	DS		1	2			F				
IUPUI			22	48			70				
Notre Dame			45	48			93				
OFFICIALS: Ed Hig	ghtowe	r, Chris I	Beaver	, Doug Sh	OWS						

OFFICIALS: Ed Hightower, Chris Beaver, Doug Shows TECHNICALS: IUPUI - None. Notre Dame - None ATTENDANCE: 7,605 Notes: Notre Dame's 10 blocks were the most since Nov. 23, 2003 when that Irish team had 10 blocks versus Mt. St. Mary's ... Notre Dame improved to 12-0 all-time versus teams from the Summit League ... The Irish scored 90-plus points for the fourth time this eason and hit the 80-point mark for the eighth time ... The 22 assists marked a season-high ... Luke Harangody moved into fifth place on the all-time career scoring list and stands fourtht in career rebounds ... Jonathan Peoples tied a career-high with six rebounds ... Harangody recorded his 54th career double-double.

Game 11

Loyola Marymount 87, Notre Dame 85 December 12, 2009 Purcell Pavilion at the lovce Center - Notre Dame, Ind.

_											
Loyola Marymount	FG-A	<u>3-FG-A</u>	FT-A	REB	PF	TP	<u>A</u>	TO	BK	ST	MIN
Tim Diederichs	0-0	0-0	0-0	0-0-0	1	0	0	0	0	0	2
Drew Viney	5-15	1-5	7-8	3-6-9	0	18	4	2	2	0	35
Kevin Young	6-8	0-1	0-0	1-4-5	3	12	0	0	3	0	34
Jarred DuBois	4-10	4-7	0-0	0-3-3	0	12	4	2	0	0	40-
Vernon Teel	10-17	0-1	4-8	3-8-11	3	24	6	2	0	1	39
Ashley Hamilton	3-5	0-0	4-4	2-2-4	4	10	0	0	0	0	16
Brad Śweezy	0-0	0-0	0-0	1-0-1	1	0	0	0	0	0	1
Alex Osborne	1-2	0-0	0-0	0-2-2	5	2	1	1	0	0	14
Larry Davis	4-7	1-2	0-0	1-2-3	2	9	2	0	0	0	19
Team				1-1-2				1			
TOTALS	33-64	6-16	15-20	12-28-40	19	87	17	8	5	1	200
FG%: 1st Half 16-	31, .516	5; 2nd F	Half 17	-33, .515;	Gan	ne .5	16; 3	B-PT	%: 1	st ⊦	lalf 4-
.500; 2nd Half 2-8	3, .250;	Game .	375; F	Г%: 1st На	alf 8-	12, .	667;	2nd	Ha	lf 7-	8, .87
Game .750; Dead	ball: 2.		,			,	,				,
Notre Dame	FG-A	3-FG-A	FT-A	REB	PF	TP	Α	то	BK	ST	MIN
Tyrone Nash	6-10	0-0	1-1	5-4-9	4	13	3	0	0	0	32
Tim Abromaitis	7-13	4-8	5-6	0-5-5	3	23	1	1	0	1	36
Luke Harangody	8-20	1-4	7-10	3-8-11	1	24	2	1	0	0	40
Tory Jackson	2-9	1-4	2-4	0-1-1	3	7	5	1	Ő	Ő	38

Tory Jackson Ben Hansbrough 5-8 4-6 0-1 1-2-3 1 14 9 1 Ő 37 1 Jonathan Peoples 0-2 1-2 0-0 0-0 2-2 0-0-0 0 0 4 0 0 10 0-0 0 Carleton Scott 0-1-1 2 0 1 0 2-1-3 Team
 TOTALS
 29-64
 10-22
 17-24
 11-22-33
 14
 85
 20
 6
 1
 3
 200

 FG%:
 1st Half
 16-32, .500; 2nd Half
 13-32, .406; Game .453; 3-PT%:
 1st Half
 3-6, .500; 2nd Half
 -16, .438; Game .455; FT%:
 1st Half
 10-12, .833; 2nd Half
 7-12, .583;

Game .708; Deadball: 3. **SCORE BY PERIODS** Loyola Marymount 44 43 87 Notre Dame 45 40 85

OFFICIALS: Tom Wood, Mike Greenstein, Tony Padilla TECHNICALS: Loyola Marymount - None. Notre Dame - None ATTENDANCE: 8,574

Notes: Notre Dame had its 41-game non-conference home win streak snapped ... Prior to the loss, the Irish had not been beaten by a non-conference team at home since a 71-67 setback to Michigan on Dec. 3, 2005 ... Notre Dame topped the 80-point mark for the ninth time in 11 games ... Tyrone Nash set a career-high with his 13-point performance ... Notre Dame's six turnovers were the fewest in a game this season ... Luke Harangody moved into fourth on the all-time career scoring list ... Ben Hansbrough's nine assists were a career best.

Game 12 Notre Dame 84, UCLA 73 December 19, 2009

UCLA	FG-A	3-FG-A	FT-A	REB	PF	ТР	Α	то	BK	ST	MIN
Reeves Nelson	5-8	0-0	1-2	2-6-8	4	11	0	2	0	2	30
Nikola Dragovic	4-12	0-2	1-1	1-7-8	2	9	1	2	0	1	35
Malcolm Lee	11-17	4-6	3-4	0-1-1	0	29	4	1	1	2	37
Jerime Anderson	0-2	0-0	1-2	1-0-1	4	1	5	2	0	2	28
Michael Roll	7-10	5-8	0-0	0-1-1	2	19	5	3	0	3	37
Brendan Lane	0-1	0-1	0-0	0-1-1	1	0	0	0	0	0	5
J'mison Morgan	1-4	0-0	0-0	0-0-0	3	2	0	0	1	0	10
Tyler Honeycutt	0-3	0-1	2-3	3-1-4	1	2	1	0	1	1	18
Téam				2-1-3				1			

 2-1-3
 1

 TOTALS
 28-57
 9-18
 8-12
 9-18-27
 17
 73
 16
 11
 3
 11
 200

 FG%:
 1st Half
 15-26
 .577;
 2nd Half
 13-31,
 .419;
 Game
 .491;
 3-PT%:
 1st Half
 4-9,
 .444;
 2nd Half
 5-9,
 .556;
 Game
 .500;
 FT%:
 1st Half
 2-4,
 .500;
 2nd Half
 6-8,
 .750;
 Game
 .667;
 Deadball:
 1.

Notre Dame	FG-A	3-FG-A	FT-A	REB	PF	ТР	Α	то	BK	ST	MIN
Tyrone Nash	4-8	0-0	3-5	5-3-8	2	11	2	1	0	2	33
Tim Abromaitis	5-8	3-4	4-4	1-4-5	3	17	2	1	0	1	26
Luke Harangody	9-19	0-3	5-7	1-6-7	3	23	1	3	0	0	39
Tory Jackson	4-12	2-5	0-0	2-4-6	0	10	7	5	0	1	39
Ben Hansbrough	5-7	3-4	1-1	0-3-3	2	14	4	0	0	3	39
Jonathan Peoples	3-5	1-1	2-2	3-0-3	1	9	1	2	0	0	16
Carleton Scott	0-0	0-0	0-0	0-3-3	0	0	1	0	0	0	8
т				101							

 TOTALS
 30-59
 9-17
 15-19
 13-23-36
 11
 84
 18
 12
 0
 7
 200

 FG%:
 1st Half
 15-34, .441;
 2nd Half
 15-25, .600;
 Game .508;
 3-PT%:
 1st Half
 5-11, .455;
 2nd Half
 4-6, .667;
 Game .529;
 FT%:
 1st Half
 5-8, .625;
 2nd Half
 10-11, .909;
 .909;
 Game .789; Deadball: 2.

SCORE BY PERIODS	1	2	F
UCLA	36	37	73
Notre Dame	40	44	84
OFFICIALS: Jim Burr, John Ca	ahill, Michael	Stephens	
TECHNICALS, UCLA NI-			

HNICALS: UCLA - None. Notre Dame - None ATTENDANCE: 9.149

ATTENDANCE: 9,149 Notes: Luke Harangody topped the 20-plus point mark for the 55th time in his career ... Notre Dame improved to 20-28 all-time against UCLA and 12-11 against the Bruins at Purcell Pavilion ... The victory marked Notre Dame's first over UCLA at home since a 79-63 victory on Feb. 5, 1994 ... The Irish shot 50.0 percent or better for the eighth time in 12 games ... Five players scored in double figures for the second time this season ... Ben Hansbrough scored Notre Dame's first nine points of the game ... Tim Abromaitis notched his 11th double-figure scoring effort of the season ... Tyrone Nash scored in double figures for the fourth time this season ... Notre Dame scored 80-plus points for the 10th time ... Abromaitis tied a career-high with five rebounds.



Game 13

Notre Dame 101, Bucknell 69 December 22, 2009

Purcell Pavilion at the Joyce Center - Notre Dame, Ind.

Bucknell	FG-A	3-FG-A	FT-A	REB	PF	ТР	Α	то	BK	ST	MIN
loe Willman	3-4	0-0	0-0	1-0-1	5	6	0	0	0	2	17
Patrick Behan	2-10	0-0	0-0	1-1-2	2	4	1	2	0	0	20
Darryl Shazier	3-11	1-5	1-2	0-3-3	1	8	3	1	0	1	29
Stephen Tyree	6-9	2-3	1-1	4-2-6	2	15	1	3	0	1	24
Bryan Cohen	3-8	1-5	0-2	0-1-1	3	7	3	2	0	1	27
Probese Leo	0-1	0-0	0-0	0-0-0	0	0	0	0	0	0	1
Colin Klebon	0-9	0-0	1-2	3-1-4	1	1	1	0	1	1	13
Matt Fiery	1-1	1-1	0-0	0-0-0	0	3	0	0	0	0	1
D.J. Rowe	0-0	0-0	0-0	0-0-0	0	0	0	0	0	0	3
Bryson Johnson	4-9	3-8	6-6	0-5-5	1	17	1	0	0	2	22
G.W. Boon	1-4	1-4	1-3	2-1-3	1	4	0	1	0	1	16
Mike Muscala	2-6	0-0	0-0	2-0-2	0	4	1	0	1	0	21
Enoch Andoh	0-0	0-0	0-0	0-1-1	0	0	0	0	0	1	3
Zach Evans	0-1	0-0	0-0	0-0-0	0	0	1	0	0	0	3
Team				1-1-2							

 TOTALS
 25-73
 9-26
 10-16
 14-16-30
 16
 69
 12
 9
 2
 10
 200

 FG%:
 1st Half
 8-33, .242;
 2nd Half
 17-40, .425;
 Game .342;
 3-PT%:
 1st Half
 3-12, .250;
 2nd Half
 6-14, .429;
 Game .346;
 FT%:
 1st Half
 3-4, .750;
 2nd Half
 7-12, .583;
 .366;
 FT%:
 1st Half
 3-4, .750;
 2nd Half
 7-12, .583;
 .366;
 FT%:
 1st Half
 3-4, .750;
 2nd Half
 7-12, .583;
 .366;
 FT%:
 1st Half
 3-4, .750;
 2nd Half
 7-12, .583;
 .366;
 FT%:
 1st Half
 3-4, .750;
 2nd Half
 7-12, .583;
 .366;
 .750;
 2nd Half
 7-12, .583;
 .366;
 .750;
 .366;
 .366;
 .366;
 .366;
 .366;
 .366;
 .366;
 .366;
 .366;
 .366;
 .366;
 .366;
 .366;
 .366;
 .366;
 .366;
 .366;
 .366;
 .366;
 .366;
 .366;
 .366;
 .366;
 . Game .625; Deadball: 3.

Natur Dama		2 5 6 4	ГТ А	ргр	οг	тр		то	DИ	ст	AATNI
Notre Dame	FG-A			REB	<u>PF</u>	<u></u>	<u>A</u>	TO		ST	
Tyrone Nash	2-3	0-0	1-1	3-4-7	1	5	2	4	0	0	24
Tim Abromaitis	6-11	3-6	0-0	0-4-4	3	15	2	2	1	0	27
Luke Harangody	8-12	0-2	4-4	0-11-11	2	20	5	3	1	0	25
Tory Jackson	2-3	2-3	0-0	0-2-2	2	6	2	1	0	0	26
Ben Hansbrough	5-8	2-3	4-4	2-0-2	2	16	5	2	0	1	17
Tom Kopko	1-2	1-1	0-0	0-0-0	0	3	0	0	0	0	3
Jonathan Peoples	3-3	1-1	0-0	0-3-3	0	7	6	0	0	1	22
Joey Brooks	3-5	0-1	6-6	0-0-0	3	12	2	0	0	1	12
Mike Broghammer	2-3	1-2	0-1	0-3-3	1	5	0	1	1	0	9
Carleton Scott	2-5	1-2	0-0	0-5-5	0	5	3	2	4	0	21
Tim Andree	1-2	0-0	0-0	0-0-0	0	2	1	1	0	0	3
Jack Cooley	2-4	0-0	1-2	4-4-8	2	5	0	1	2	0	11
, Team				0-1-1							
TOTALS	37-61	11-21	16-18	9-37-46	16	101	28	17	9	3	200
FG%: 1st Half 17-2	27630): 2nd ⊢	lalf 20	-34, .588;	Gan	ne .60	07:3	B-PT	%:1	st⊢	lalf 9-1
.600; 2nd Half 2-6											
Game .889; Deadb			,			-, .	,				,
SCORE BY PERIOE			1	2			F				
Bucknell			22	47	7		69				
Notre Dame			49	52			101				
OFFICIALS: Bob D	onato	lames B	reedin								
TECHNICALC D	, in the second second	Janes D	. ccum	''''''''''''''''''''''''''''''''''''''							

TECHNICALS: Bucknell - None. Notre Dame - None ATTENDANCE: 8,612

ATTENDANCE: 8,612 Notes: Tory Jackson became the 50th player in Notre Dame history to score 1,000 career points ... Jackson also made the 100th start of his career ... Harangody moved into third on the Notre Dame career rebounding list with 1,078 rebounds ... Notre Dame topped the 100-point mark for the 12th time during the Mike Brey era ... Harangody has scored 20-plus ponts 56 times during his career ... Notre Dame's 28 assists marked a season-high ... Joey Brooks netted double figures for the first time in his career ... Jack Cooley's five points and eight rebounds were both career bests ... The 46-30 rebounding advantage was the second-largest of the season ... Notre Dame's 60.7 percent field goal shooting was the highest of the season and the ninth time this season that they Irish have shot 50.0 percent or better in a game.

Game 14

Notre Dame 93, Providence 78

December 30, 2009 Purcell Pavilion at the Joyce Center - Notre Dame, Ind.

FG-A	3-FG-A	FT-A	REB	PF	ТР	Α	то	BK	ST	MIN
6-16	0-5	0-1	4-2-6	4	12	3	0	0	1	26
8-17	1-4	7-10	2-7-9	1	24	1	1	1	1	30
3-6	0-0	2-2	2-6-8	3	8	0	2	3	0	25
10-21	3-7	0-0	3-4-7	4	23	2	2	0	1	34
1-4	1-3	0-0	1-2-3	3	3	1	2	0	0	23
2-4	1-3	0-0	1-0-1	2	5	0	0	0	0	13
0-0	0-0	0-0	0-0-0	1	0	0	0	0	0	3
1-2	1-2	0-0	0-0-0	2	3	0	1	0	0	7
0-5	0-2	0-0	2-0-2	2	0	2	1	1	2	24
0-1	0-0	0-0	1-0-1	0	0	0	1	1	0	3
0-0	0-0	0-0	1-1-2	0	0	0	1	0	0	3
0-0	0-0	0-0	0-0-0	1	0	0	0	0	0	9
			2-0-2							
31-76	7-26	9-13	19-22-41	23	78	9	11	6	5	200
38, .316	5; 2nd F	lalf 19	-38, .500;	Gan	ne .40	08; 3	B-PT	%: 1	st ⊢	lalf 5-17
, .222;	Game .	269; F	T%: 1st Ha	alf 3-	4, .7	50; 2	2nd I	Half	6-9	, .667;
)	6-16 8-17 3-6 10-21 1-4 2-4 0-0 1-2 0-5 0-1 0-0 0-0 0-0 31-76 38, .316	6-16 0-5 8-17 1-4 3-6 0-0 10-21 3-7 1-4 1-3 2-4 1-3 0-0 0-0 1-2 1-2 0-5 0-2 0-1 0-0 0-0 0-0 31-76 7-26 38, 316; 2nd H , .222; Game	6-16 0-5 0-1 8-17 1-4 7-10 3-6 0-0 2-2 10-21 3-7 0-0 1-4 1-3 0-0 2-4 1-3 0-0 0-0 0-0 0-0 1-2 1-2 0-0 0-5 0-2 0-0 0-1 0-0 0-0 0-0 0-0 0-0 0-1 0-0 0-0 0-1 0-0 0-0 0-2 0-0 0-0 0-1 0-0 0-0 0-1 0-0 0-0 0-0 0-0 0-0 0-0 0-0 0-0 0-0 0-0 0-0 0-0 0-0 0-0 38, .316; 2nd Half 19 .222; Game .269; F	$\begin{array}{cccccccccccccccccccccccccccccccccccc$	6-16 0-5 0-1 4-2-6 4 8-17 1-4 7-10 2-7-9 1 3-6 0-0 2-2 2-6-8 3 10-21 3-7 0-0 3-4-7 4 1-4 1-3 0-0 1-2-3 3 2-4 1-3 0-0 1-0-1 2 0-0 0-0 0-0 0-0 1 1-2 1-2 0-0 0-0-0 1 1-2 0-2 0-0 0-0 1 0-5 0-2 0-0 0-0-0 2 0-5 0-2 0-0 0-0-0 2 0-1 0-0 0-0 1-0-1 0 0-0 0-0 1-0-1 0 0 0-0 0-0 1-0-1 0 0 0-0 0-0 1-0-1 0 0 0-0 0-0 0-0 1-1-2 0 0-0 0-0 0-			$ \begin{array}{c ccccccccccccccccccccccccccccccccccc$		$ \begin{array}{cccccccccccccccccccccccccccccccccccc$

Game .692; Deadball: 2.

Notre Dame	FG-A	3-FG-A	FT-A	REB	PF	ТР	Α	то	BK	ST	MIN
Tyrone Nash	4-7	0-0	0-0	5-3-8	1	8	0	2	1	1	26
Tim Abromaitis	8-14	5-8	1-2	4-3-7	2	22	1	5	0	0	30
Luke Harangody	6-21	0-2	7-14	5-8-13	3	19	1	2	1	1	36
Tory Jackson	4-7	0-2	3-4	0-2-2	2	11	7	0	0	1	40
Ben Hansbrough	3-8	1-5	3-5	1-7-8	2	10	10	4	1	0	39
Jonathan Peoples	6-7	5-5	6-8	2-4-6	1	23	2	0	1	2	26
Carleton Scott	0-1	0-0	0-0	0-0-0	2	0	0	0	0	0	3
Team				3-1-4							
TOTALC	04 CE	11 00	00.00	20.20.40	10	0.0	0.1	10		-	200

 TOTALS
 31-65
 11-22
 20-33
 20-28-48
 13
 93
 21
 13
 4
 5
 200

 FG%:
 1st Half
 20-36
 .556;
 2nd Half
 11-29
 .379;
 Game
 .477;
 3-PT%:
 1st Half
 9-16,
 .563;
 2nd Half
 12-29,
 .379;
 Game
 .477;
 3-PT%:
 1st Half
 9-16,
 .563;
 2nd Half
 2-6,
 .500;
 FT%:
 1st Half
 4-10,
 .400;
 2nd Half
 16-23,
 .696;
 Game
 .606;
 Deadball:
 5.
 .500;
 FT%:
 1st Half
 4-10,
 .400;
 2nd Half
 16-23,
 .696;
 Game
 .606;
 Deadball:
 5.
 .606;
 .606;
 .606;
 .606;
 .606;
 .606;</t 1 2 F

78

40

93

SCORE BY PERIODS Providence 32 46 Notre Dame 53 OFFICIALS: Mike Kitts, Chris Beaver, Brian O'Connell TECHNICALS: Providence - None. Notre Dame - None

ATTENDANCE: 9,149

ATTENDANCE: 9,149 Notes: Mike Brey won his 200th game at Notre Dame and became just the third coach in Notre Dame history to win 200 games ... Notre Dame improved to 14-9 against the Friars in winning their seventh straight versus Providence ... Notre Dame's 53 first-half points were the highest point total of any half this season ... The Irish's 15 first-half assists were the most ever by a Notre Dame team in a BIG EAST games ... Jonathan Peoples scored a career-high 23 points on a personal best five three-pointers ... Tim Abromaitis scored 20-plus points for the third time this season while making a personal-best five three-pointers ... Ben Hansbrough recorded his first career double-double in his BIG EAST debut ... He also grabbed a career-high seven rebounds ... Notre Dame had five players in double figures for the third time this season ... The Irish improved to 9-6 all-time in BIG EAST openers ... Notre Dame scored 90-plus points for the sixth time this season.



Game 15

Connecticut 82, Notre Dame 70 January 2, 2010 XL Center - Hartford, Conn.

Notre Dame	FG-A	3-FG-A	FT-A	REB	PF	TP	Α	то	BK	ST	MIN
Tyrone Nash	5-11	0-0	1-1	6-2-8	2	11	2	1	0	2	21
Tím Abromaitis	3-9	2-6	0-0	1-3-4	4	8	1	2	0	1	32
Luke Harangody	14-27	1-4	2-2	3-6-9	2	31	0	3	0	1	39
Tory Jackson	2-7	2-5	0-1	0-3-3	4	6	8	2	0	1	40
Ben Hansbrough	4-11	3-5	3-4	1-2-3	5	14	2	0	0	2	38
Jonathan Peoples	0-2	0-1	0-0	0-1-1	1	0	1	3	0	1	12
Joey Brooks	0-0	0-0	0-0	0-1-1	1	0	1	0	0	0	1
Mike Broghammer	0-0	0-0	0-0	0-0-0	0	0	0	0	0	0	1
Carleton Scott	0-3	0-1	0-0	0-1-1	1	0	2	0	1	0	15
Jack Cooley	0-0	0-0	0-0	0-0-0	0	0	0	0	0	0	1
Team				3-2-5				1			
TOTALS	28-70	8-22	6-8	14-21-35	20	70	17	12	1	8	200
FG%: 1st Half 12-3	31, .387	7; 2nd ⊢	lalf 16	5-39, .410;	Gan	ne .4	00; 3	B-PT	%: 1	st ⊢	lalf 3-7,
400 0 11116 4	= ` 222	C	264	ETO/ d . i	1 10 1	4	000	>		1.0 4	0 00

.429; 2nd Half 5-15, .333; Game .364; FT%: 1st Half 5-5, 1.000; 2nd Half 1-3, .333; Game .750; Deadball: 0.

Connecticut	FG-A	3-FG-A	FT-A	REB	PF	ТР	Α	то	BK	ST	MIN
Ater Majok	0-0	0-0	0-0	0-1-1	2	0	0	1	1	0	4
Stanley Robinson	9-19	3-6	1-2	4-12-16	1	22	1	2	2	2	36
Alex Óriakhi	1-6	0-0	2-2	4-5-9	1	4	0	1	4	0	24
Jerome Dyson	6-13	0-3	8-10	0-2-2	4	20	10	0	2	2	39
Kemba Walker	3-5	0-1	5-6	0-4-4	0	11	10	6	1	1	37
Donnell Beverly	0-0	0-0	0-0	0-1-1	0	0	0	0	0	0	3
J. Coombs-McDanie	el 0-2	0-2	2-2	0-0-0	1	2	0	1	0	0	16
Gavin Edwards	6-10	0-0	1-1	1-1-2	2	13	1	1	0	1	27
Charles Okwandu	5-5	0-0	0-0	3-2-5	2	10	0	1	1	0	14
Team				0-2-2							
TOTALS	30-60					82		13	11		200
FG%: 1st Half 16-3	32,.500); 2nd ⊢	lalf 14	-28, .500;	Gan	ne .50	00; 3	B-PT	%: 1	st ⊢	lalf 1-6,

.167; 2nd Half 2-6, .333; Game .250; FT%: 1st Half 1-1, 1.000; 2nd Half 18-22, .818;

SCORE BY PERIODS	1	2	F
Notre Dame	32	38	70
Connecticut	34	48	82
OFFICIALS: Jim Burr, James Br	eeding, John	Gaffney	

TECHNICALS: Notre Dame - None. Connecticut - None

ATTENDANCE: 16,294

Notes: Connecticut improved to 16-6 all-time against the Irish and have won four straight in the series and six of the last seven meetings. ... Luke Harangody recorded the 11th 30-plus performance of his career with his 31-point performance ... The Huskies' 11 blocked shots were a season-high against the Irish ... Tyrone Nash reached double figures for the fifth time this season with an 11-point effort ... With his eight rebounds, Nash also grabbed seven-plus rebounds for the sixth time this season ... Tim Abromaitis failed to score in double figures for just the second time this season ... Ben Hansbrough netted double netted to score in the second time this season ... Ben Hansbrough netted to score in the second time this season ... Ben Hansbrough netted to be a season with the second time this season ... Ben Hansbrough netted to be a season and the second time this season ... Ben Hansbrough netted to be a season be a season be a season with the second time this season ... Ben Hansbrough netted to be a season be season be a season be a season be a sea double digits for the ninth straight game.

Game 16 Notre Dame 74, USF 73 January 5, 2010 Sun Dóme - Tampa, Fla. Notre Dame FG-A 3-FG-A FT-A REB BK ST MIN Tyrone Nash Tim Abromaitis 0-0 1-4 5-6 1-1 3-8 6-1-7 1-3-4 11 2 3 $\begin{array}{c} 0 \\ 0 \end{array}$ 0 31 35 4-10 õ 10 2 Luke Harangody 13-23 3-3-6 3 36 2 0 40 4-5 6-7 1 Tory Jackson Ben Hansbrough 3-12 1-6 0-3-3 0-2-2 11 3 1 - 34-4 3 3 3 3 1 0 40 1 0-2 1-2 2 ŏ 0 36 Jonathan Peoples 0-1 0-0 1-0-1 2 0 1 0 0 0 10 0-1 Carleton Scott 1-1 1-1 0-0 2 - 3 - 51 3 1 1 2 0 8 Team 3-3-6
 TOTALS
 25-61
 7-16
 17-20
 16-18-34
 14
 74
 14
 9
 2
 3
 200

 FG%:
 1st Half
 12-32,
 .375;
 2nd Half
 13-29,
 .448;
 Game
 .410;
 3-PT%:
 1st Half
 4-11,

 .364;
 2nd Half
 3-5,
 .600;
 Game
 .438;
 FT%:
 1st Half
 5-6,
 .833;
 2nd Half
 12-14,
 .857;
 Game .850; Deadball: 1. 3 F.C. A. FT.A

USF	FG-A	3-FG-A	FT-A	REB	PF	TP	A	то	BK	ST	MIN	
Jarrid Famous	7-10	0-0	0-0	3-3-6	4	14	0	4	4	0	36	
Toarlyn Fitzpatrick	4-5	0-0	5-7	2-4-6	3	13	0	2	3	0	36	
Chris Howard	2-6	2-4	2-2	1-2-3	2	8	4	1	0	1	40-	
Dominique Jones	9-20	3-7	5-6	1-3-4	1	26	5	3	0	1	40	
Mike Mercer	4-9	0-2	2-2	1-9-10	3	10	0	1	1	4	36	
Ryan Kardok	0-0	0-0	0-0	0-0-0	0	0	0	0	0	0	1	
Mike Burwell	1-1	0-0	0-0	0-0-0	1	2	0	0	0	0	11	
Team				0-1-1								
TOTALS	27-51	5-13	14-17	8-22-30	14	73	9	11	8	6	200	
FG%: 1st Half 13-2	27, .48	1; 2nd F	lalf 14	-24, .583;	Gan	ne .52	29; 3	B-PT	%: 1	st ⊢	lalf 3-8	,
.375; 2nd Half 2-5,	.400;	Game	385; FI	Г%: 1st На	alf 4-	5, .80	00; 2	2nd F	Half	10-	12, .83	3;
Game .824; Deadb	all: 1.											
SCORE BY PERIOD	DS .		1	2			F					

SCORE DI I ERIODS		-	
Notre Dame	33	41	74
USF	33	40	73
OFFICIALS: Mike Kitts, Tim	Clougherty, Joe	Lindsay	
TECHNICALS: Notre Dame	- None, USF -	None	

ATTENDANCE: 5,107

Notes: Mike Brey won his 300th career game ... Luke Harangody recorded the 12th 30-point performance of his career with a season-high 36 points ... Ben Hansbrough had his career-best nine game double-figure scoring streak snapped ... Harangody moved into a tie for second (with Adrian Dantley) on the all-time career scoring list with 2,223 career points ... The Irish improved to 5-1 all-time against USF.

Game 17

Notre Dame 70, West Virginia 68 January 9, 2010 Purcell Pavilion at the Joyce Center - Notre Dame, Ind.

	,.,.,				,						
West Virginia	FG-A	3-FG-A	FT-A	REB	PF	TP	Α	то	BK	ST	MIN
Da'Sean Butler	4-20	3-12	2-2	4-5-9	2	13	3	1	0	2	36
Devin Ebanks	0-4	0-1	0-0	1-2-3	1	0		1	0	0	19
Kevin Jones	8-11	1-3	0-0	8-2-10	2	17	2 2 3 1	0	0	Ō	34
Wellington Smith	3-10	2-5	0-1	5-2-7	2	8	3	0	0	1	30
Darryl Bryant	4-11	3-6	0-0	0-2-2	4	11	1	Ĩ	Õ	Ò	27
Cam Thoroughmar	n 0-0	0-0	0-0	0-0-0	1	0	Ó	Ó	Õ	Õ	4
Joe Mazzulla	3-3	0-0	0-1	0-3-3	4	6	ĭ	ŏ	ŏ	2	14
Danny Jennings	2-2	0-0	0-0	0-1-1	2	4	Ò	ŏ	ĭ	õ	6
Dalton Pepper	2-6	2-5	0-0	0-1-1	õ	6	3	ĭ	Ò	ŏ	12
Casey Mitchell	1-4	1-4	0-0	0-0-0	ŏ	3	Ő	Ö	ŏ	ŏ	9
John Flowers	0-1	0-1	0-0	0-2-2	ĭ	õ	4	ŏ	ŏ	ŏ	9
Team	01	01	00	1-0-1		0		0	0	0	2
TOTALS	27-72	12-37	2.4	19-20-39	19	68	19	5	1	5	200
FG%: 1st Half 10-4											
.167; 2nd Half 9-1											
Game .500; Dead		, Guine				- 57.	,	2.110			.,
Notre Dame	FG-A	3-FG-A	FT-A	REB	PF	TP	Α	TO	BK	ST	MIN
Tyrone Nash	5-5	0-0	3-6	2-4-6	4	13	1	0	1	0	31
Tím Abromaitis	4-7	3-4	6-6	0-8-8	2	17	2	3	0	0	34
Luke Harangody	9-15	2-3	4-4	1-4-5	2	24	0	1	1	0	37
Tory Jackson	1-7	0-3	3-4	0-2-2	2	5	7	4	0	0	38
Beń Hansbrough	2-4	1-2	1-4	0-9-9	1	6	10	0	0	1	39
Jonathan Peoples	0-2	0-0	0-0	1-0-1	1	0	1	1	0	1	12
Joey Brooks	2-3	1-1	0-0	0-0-0	1	5	0	0	0	0	9
Team				0-1-1							
TOTALS	23-43	7-13	17-24	4-28-32	13	70	21	9	2	2	200
FG%: 1st Half 18-2	24, .750); 2nd ⊢	lalf 5-	19, .263; 0	Game	e .53!	5; 3-	PT%	: 1st	t Ha	alf 6-7
2nd Half 1-6, .167	; Ġame	.538; F	T%: 1	st Half 3-4	, .75	0; 2r	nd H	alf 1	4-20), .7	'00; C
708. Deadball: 3	,	- /			,	,				· ·	, -

.708; Deadball: 3.	,	,	,
SCORE BY PERIODS	1	2	F
West Virginia	25	43	68
Notre Dame	45	25	70
OFFICIALS I L C L'IL C	D		

OFFICIALS: John Cahill, Gary Prager, Michael Stephens TECHNICALS: West Virginia - None. Notre Dame - None

TECHNICALS: West Virginia - None. Notre Dame - None ATTENDANCE: 9,149 Notes: Notre Dame posted its first win over a top-10 team since defeating Louisville 90-57 on Feb. 12, 2009 ... The Irish's 75.0 percent field goal shooting percentage (18-24) was the best in a half under Mike Brey ... Notre Dame's 85.7 percent three-point field goal percentage (6-7) in the first half was best in a half ever under Brey ... Notre Dame's 17 assists in the first half were the most ever by an Irish team in a half in a BIG EAST game. . Notre Dame led the game for the final 39:21 of the contest ... Luke Harangody took over sole possession of second place on the all-time career scoring list with 2,247 points ... Harangody recorded 20-plus points for the 59th time in his career ... Harangody made his 100th career start ... Ben Hansbrough set a career high with nine rebounds and matched his career best with 10 assists ... Tim Abromaitis scored in double figures for the fifth time ... Tyrone Nash matched his career high and scored in double figures for a personal best third consecutive contest. third consecutive contest.

Game 18 Cincinnati 60, Notre Dame 58 January 16, 2010 Fifth Third Arena - Cincinnati, Ohio

Notre Dame	FG-A	3-FG-A	FT-A	REB	PF	ТР	Α	то	BK	ST	MIN
Tyrone Nash	0-0	0-0	0-0	0-0-0	5	0	1	0	0	1	13
Tim Abromaitis	5-10	1-4	5-8	0-8-8	1	16	0	0	1	2	36
Luke Harangody	5-20	2-5	2-6	0-11-11	4	14	1	4	0	0	38
Tory Jackson (6-8	0-0	0-0	0-3-3	1	13	3	1	0	2	37
Ben Hansbrough	3-7	0-3	2-4	1-0-1	3	8	5	0	0	0	39
Jonathan Peoples	1-5	1-2	0-0	1-0-1	0	3	0	0	0	0	20
Joey Brooks	0-0	0-0	0-0	0-1-1	0	0	0	0	0	0	2
Carleton Scott	2-4	1-3	0-1	0-3-3	1	5	0	0	1	1	15
Team				2-1-3							
TOTALS	22 54	E 17	0 10	1 27 21	15	50	10	F	2	E	200

FG%: 1st Half 12-30, .400; 2nd Half 10-24, .417; Game .407; 3-PT%: 1st Half 2-10, .200; 2nd Half 3-7, .429; Game .294; FT%: 1st Half 6-9, .667; 2nd Half 3-10, .300; Game .474; Deadball: 6, 2.

Cincinnati	FG-A	3-FG-A	FT-A	REB	PF	ТР	Α	то	BK	ST	MIN
Yancy Gates	5-11	0-0	1-2	6-7-13	2	11	0	0	0	0	32
Stevé Toyloy	0-2	0-0	0-0	0-2-2	1	0	0	0	0	0	13
Deonta Ýaúghn	5-13	3-9	2-2	0-7-7	3	15	0	1	0	0	36
Larry Davis	0-5	0-4	0-0	1-1-2	2	0	1	3	0	0	19
Lance Stephenson	3-9	0-1	3-5	2-3-5	1	9	2	3	0	1	25
Dion Dixon	2-9	0-2	3-3	2-3-5	0	7	2	0	0	0	24
Darnell Wilks	1-4	0-0	0-0	2-6-8	3	2	0	0	0	0	12
Rashad Bishop	3-7	1-2	3-4	3-2-5	2	10	1	1	0	1	24
Ibrahima Thomas	0-1	0-0	1-2	0-1-1	0	1	0	0	0	0	3
Jaguon Parker	2-4	1-3	0-0	0-0-0	2	5	1	0	0	0	12
Team				0-1-1							
TOTALS	01 CF	E 91	13 10	10 22 50	17	60	-	0	•		200

 TOTALS
 21-65
 5-21
 13-18
 18-32-50
 17
 60
 7
 8
 0
 2
 200

 FG%:
 1st Half
 10-34, .294;
 2nd Half
 11-31, .355;
 Game
 .323;
 3-PT%:
 1st Half
 3-13, .231;
 2nd Half
 2-8, .250;
 Game
 .238;
 FT%:
 1st Half
 1-13, .846;
 .446;
 .446;
 .446;
 .446;
 .446;
 .446;
 .446;
 .446;
 .446;
 .446;
 .446;
 .446;
 .446;
 .446;
 .446;
 .446;
 .446;
 .446;
 .446;
 .446;
 .446;
 .446;
 .446;
 .446;
 .446;
 .446;
 .446;
 .446;
 .446;
 .446;
 .446;
 .446;
 .446;
 .446;
 .446;
 .446;
 .446;
 .446;
 .446;
 .446;
 .446;
 .446;
 .446;
 .446;
 .446;
 .446;
 .446;
 .446;
 .446;
 .446;
 .446;
 .446;
 .446;
 .446;
 .446;
 .446;
 .446;
 .446

Game .722; Deadball: 2.			
SCORE BY PERIODS	1	2	F
Notre Dame	32	26	58
Cincinnati	25	35	60
OFFICIALS: Karl Hess, Pat Drisc	oll, Brian (D'Connell	
TECHNICALS: Notre Dame - No	one. Cincin	nati - TEAM	

TECHNICALS: Notre Dame - None. Cincinnati - TEAM **ATTENDANCE:** 11,589 **Notes:** Notre Dame lost at Cincinnati for the second straight year ... Tory Jackson dished off his 600th career assist in the game to become just the second player in school his-tory to reach that milestone ... The Irish committed a season-low five turnovers in the game and has nine or fewer turnovers in three consecutive contests ... Ben Hansbrough did not commit a turnover for the second straight game spanning 78 minutes ... It was the sixth contest this season that he did not commit a turnover in a game ... Luke Har-angody recorded his 59th career double-double ... Tim Abromaitis matched his career high with eight rebounds ... Cincinnati's 32.3 shooting percentage was the lowest by an Irish opponent this season ... The rebounding margin (+19) for the Bearcats was the largest against Notre Dame this season.

Game 19

Syracuse 84, Notre Dame 71 January 18, 2010 Purcell Pavilion at the Joyce Center - Notre Dame, Ind.

Syracuse	FG-A	3-FG-A	FT-A	REB	PF	ТР	Α	то	BK	ST	MIN
Rick Jackson	2-4	0-0	2-2	2-2-4	0	6	2	3	3	0	25
Wesley Johnson	8-15	2-4	4-6	1-7-8	4	22	3	0	0	1	40
Arinze Ónuaku	4-7	0-0	5-9	3-4-7	3	13	2 3 1 2 4	2	1	1	33
Andy Rautins	5-9	5-9	6-6	1-3-4	3	21	2	2 5 1	0	1	38
Brandon Triche	2-8		3-3	0-1-1	2	8	4	1	Ĩ	1	27
Scoop Jardine	2-4	0-0	2-2	1-2-3	0	6	6	1	0	0	15
Kris Joseph	3-6	0-0	2-3	3-2-5	2	8	1	0	Ő	1	22
Team				2-4-6							
TOTALS	26-53	8-17	24-31	13-25-38	14	84	19	11	5	5	200
FG%: 1st Half 14-	26. 538						91:3	3-PT	%:1	st⊢	lalf 7-11
.636; 2nd Half 1-6	5167:	Game .	471: F	Г%: 1st Ha	alf 4-	66	67:2	2nd I	Half	20-	25800
Game .774; Dead			,.			-,					
,											
Notre Dame	FG-A	3-FG-A		REB	PF	TP	Α	то	BK	ST	MIN
Tyrone Nash	0-3	0-0	1-2	1-1-2	4	1	0	1	0	1	19
Tím Abromaitis	10-17	5-11	1-2	2-0-2	4	26	3	1	1	0	38
Luke Harangody	13-26	1-5	4-4	5-9-14	4	31	0	2 3	0	1	40
Tory Jackson	0-7	0-3	2-2	0-1-1	1	2	15	3	0	2	40
Ben Hansbrough	2-7	2-7	3-3	0-1-1	4	9	2	2 1	0	0	31
Jonathan Peoples	0-2	0-2	0-0	0-2-2	3	0	0	1	0	0	13
Carleton Scott	1-5	0-2	0-0	6-3-9	3	2	2	1	0	0	19
Team				2-2-4							
TOTALC	ac (7	0 20	11 12	16-19-35	23	71	22	11	1	4	200
TOTALS	26-6/	0-30	11-13								
FG%: 1st Half 13-									%:1		
FG%: 1st Half 13-	34, .382	2; 2nd H	lalf 13	-33, .394;	Gan	ne .38	88; 3	3-PT		st⊦	lalf 5-15
FG%: 1st Half 13- .333; 2nd Half 3-1	-34, .382 15, .200	2; 2nd H	lalf 13	-33, .394;	Gan	ne .38	88; 3	3-PT		st⊦	lalf 5-15
FG%: 1st Half 13-	-34, .382 15, .200 Iball: 2.	2; 2nd H	lalf 13	-33, .394;	Gan	ne .38	88; 3	3-PT		st⊦	lalf 5-15
FG%: 1st Half 13- .333; 2nd Half 3-1 Game .846; Dead	-34, .382 15, .200 Iball: 2.	2; 2nd H	lalf 13	-33, .394; FT%: 1st F	Gan Ialf 1	ne .38	88; 3 500;	3-PT		st⊦	lalf 5-15

OFFICIALS: Tim Higgins, Ed Hightower, Tim Clougherty TECHNICALS: Syracuse - None. Notre Dame - None ATTENDANCE: 9,149

ATTENDANCE: 9,149 Notes: Luke Harangody notched his fourth 30-plus point performance and 13th of his career his with his 31-point performance ... He also registered his 60th career double-double and ninth of the season ... Tim Abromaitis topped the 20-point mark for the fourth time with his 26 points (personal best in a BIG EAST game)... Syracuse improved to 23-18 in the 41 meetings between the two teams ... Tory Jackson's 15 assists were a career high and marked the most-ever by an Irish player in a BIG EAST game ... Jackson has dished off 10-plus career assists in seven career outings ... Notre Dame has dished off 20-plus assists in eight contests this season.

Game 20

Notre Dame 87, DePaul 77 January 23, 2010 Purcell Pavilion at the Joyce Center - Notre Dame, Ind.

DePaul	FG-A	3-FG-A	FT-A	REB	PF	ТР	А	то	BK	ST	MIN
Devin Hill	6-11	1-3	2-4	3-5-8	5	15	1	0	4	0	38
Krys Faber	1-5	0-0	2-2	2-2-4	4	4	1	1	0	0	18
Jeremiah Kelly	0-6	0-4	0-0	2-0-2	0	0	4	1	0	1	40
Eric Wallace '	3-6	0-1	0-1	1-2-3	3	6	0	0	1	0	19
Will Walker	15-30	4-13	1-1	0-5-5	1	35	4	1	0	1	40
Mike Stovall	5-9	4-4	0-0	0-3-3	4	14	4	0	0	0	25
Nate Rogers	1-1	1-1	0-0	1-3-4	3	3	0	1	0	0	12
Tony Freeland	0-0	0-0	0-0	0-1-1	2	0	0	0	0	0	3
Jimmy Drew	0-0	0-0	0-0	0-0-0	1	0	0	0	0	0	1
Kene Obi	0-0	0-0	0-0	0-2-2	2	Ō	0	1	0	0	4
Team				1-2-3							

 TOTALS
 31-68
 10-26
 5-8
 10-25-35
 25
 77
 14
 5
 5
 2
 200

 FG%:
 1st Half
 12-33, .364; 2nd Half
 19-35, .543; Game .456; 3-PT%:
 1st Half
 3-11, .273; 2nd Half
 7-15, .467; Game .385; FT%:
 1st Half
 0-1, .000; 2nd Half
 5-7, .714; .273; 2nd Half
 2
 200
 1
 1
 1
 1
 1
 1
 1
 1
 1
 1
 1
 1
 1
 1
 1
 1
 1
 1
 1
 1
 1
 1
 1
 1
 1
 1
 1
 1
 1
 1
 1
 1
 1
 1
 1
 1
 1
 1
 1
 1
 1
 1
 1
 1
 1
 1
 1
 1
 1
 1
 1
 1
 1
 1
 1
 1
 1
 1
 1
 1
 1
 1
 1
 1
 1
 1
 1
 1
 1
 1
 1
 1
 Game .625; Deadball: 1.

Notre Dame	FG-A	3-FG-A	FT-A	REB	PF	ТР	Α	то	BK	ST	MIN
Tyrone Nash	4-6	0-0	5-7	4-6-10	2	13	2	0	0	0	34
Tím Abromaitis	9-16	5-9	7-8	0-6-6	0	30	3	0	0	1	33
Luke Harangody	8-20	0-2	8-11	3-8-11	3	24	2	1	2	0	38
Tory Jackson	1-4	0-1	3-4	1-1-2	3	5	7	0	0	0	37
Beń Hansbrough	4-9	2-4	5-7	3-7-10	1	15	7	1	0	0	34
Jonathan Peoples	0-2	0-1	0-0	0-0-0	2	0	1	0	0	1	14
Joey Brooks	0-0	0-0	0-0	0-1-1	0	0	0	0	0	0	2
Carleton Scott	0-2	0-1	0-0	1-0-1	Ő	Ō	0	Ő	Ō	Ō	8
Toam				1 0 1							

 1-0-1
 1-0-1

 TOTALS
 26-59

 7-18
 28-37

 73.29-42
 11

 87
 22

 20
 2

 200

 FG%: 1st Half 14-31, .452; 2nd Half 12-28, .429; Game .441; 3-PT%: 1st Half 4-11, .364; 2nd Half 3-7, .429; Game .389; FT%: 1st Half 5-10, .500; 2nd Half 23-27, .852; Game .575; Deadball: 4.

 SCORE BY PERIODS
 1

 2
 2

 4
 2

 4
 2

 4
 2

 4
 2

 5
 0

 4
 2

 4
 2

 5
 0

 4
 2

 4
 2

 5
 0

 4
 2

 4
 2

 5
 0

 4
 2

 4
 4

 4
 4

 5
 0

 4
 4

 4
 4

 4
 4

 4
 4

 4
 4

 4
 4

 5
 0

 4
 4

 4
 4

 4
 4

 5
 0

 5
 0

 6

 <

F 77 87

TECHNICALS: DePaul - None. Notre Dame - None **ATTENDANCE:** 9,149 **Notes:** Notre Dame and DePaul met for the 100th time ... Notre Dame now leads the all-time series 56-44 and has won five straight over the Blue Demons ... Luke Harangody registered his 61st career double-double and 10th of the season ... It also marked the 61st time in his career with 20-plus points ... Harangody moved into second on Notre Dame's all-time career rebounding list with 1,147 ... Ben Hansbrough's 10 rebounds was a new career high and the double-double was the second of his career ... Tyrone Nash notched his first career double-double .. Tim Abromaitis topped the 30-point mark for the second time this season and his 30 points marked a BIG EAST career-high ... Abromaitis won the Wendell Smith Award which is given annually to the game's most outstanding player ... Notre Dame finished the first half with no turnovers, the first time in the Mike Brey era that the Irish did not have a turnover in the first half ... The two turnovers were the fewest ever under Brey ... Notre Dame's three players with double-doubles were the most since the Irish had four with double-doubles on Feb. 9, 2002 in a 116-111 quadruple overtime win against at Georgetown.

Game 21

Villanova 90, Notre Dame 72 January 27, 2010 Wachovia Center - Philadelphia, Pa

Wachovia Center -	Philad	elphia, l	Pa.									
Notre Dame	FG-A	3-FG-A	FT-A	REB	PF	ТР	А	то	BK	ST	MIN	
Tyrone Nash	4-5	0-0	4-7	2-4-6	4	12		1	0	0	23	
Tim Abromaitis	3-13	2-8	8-10	2-3-5	3	16	2 2 1	0	0	Ō	37	
Luke Harangody	8-14	0-2	5-9	3-6-9	2	21		4	1	1	37	
Tory Jackson	2-6	2-4	0-2	0-0-0	3	6	7	3	0	2 1	38	
Ben Hansbrough	2-3	1-2	2-2	0-1-1	5	7	2	3 3 3	0		19	
Jonathan Peoples	3-7	2-5	0-0	1-2-3	2	8	2 2 1	3	2	0	25	
Joey Brooks	1-2	0-0	0-0	0-0-0	0	2		0	0	1	7	
Carleton Scott	0-1	0-1	0-0	1-1-2	3	0	1	0	3	1	11	
Jack Cooley	0-0	0-0	0-0	0-0-0	0	0	0	0	0	0	3	
Team	00 54	= 00	10.00	5-2-7		70	10	4.4	~	~	200	
TOTALS	23-51			14-19-33				14 DT	6		200	11
FG%: 1st Half 13-3												
.182; 2nd Half 5-1		; Game	.318;	FT%: ISt F	lall	12-19	, .6.	52; Z	nar	lall	/-11,	.636;
Game .633; Deadb	Dall: 4.											
Villanova	FG-A	3-FG-A	FT-A	REB	PF	ТР	А	то	BK	ST	MIN	
Antonio Pena	5-8	0-0	4-6	2-8-10	2	14	3	1	0	0	32	
Scottie Reynolds	6-13	1-4	4-4	1-0-1	3	17	1	1	Õ	3	23	
Corey Fisher	5-7	2-3	5-5	1-1-2	2	17	6	3	0	1	27	
Reggie Redding	3-4	1-2	2-3	2-2-4	2 3	9	3	0	0	3	20	
Corey Stokes	3-8	2-6	1-2	1-3-4	2 3	9	3 2 4	1	1	0	27	
Maalik Wayns	2-6	1-1	5-6	0-1-1		10		3	0	0	21	
Mouphtaoú Yarou	1-1	0-0	0-0	0-1-1	1	2	1	1	0	0	9	
Domic Cheek	1-3	1-2	1-2	2-1-3	0	4	0	0	0	0	10	
Maurice Sutton	0-1	0-0	0-0	0-0-0	0	0	0	0	0	0	3	
Taylor King	3-9	2-6	0-0	2-2-4	3	8	0	1	1	0	22	
Isaiah Armwwod	0-0	0-0	0-0	0-0-0	4	0	0	0	0	0	6	
Team	20 (0	10.24		5-2-7	22	90	20	11	2	-	200	
TOTALS FG%: 1st Half 14-3				16-21-37				11 D DTO				15
.400; 2nd Half 4-9												
Game .786; Deadb		Game	+I/,I	1 /0. 150116	111 / -		550,	Znu	IId)-1/,	.002,
SCORE BY PERIOE			1	2			F					
Notre Dame			40	32	,		72					
Villanova			41	49			90					
OFFICIALS: John C	Cahill, F	arl Walt					- •					
TECHNICALS, Not												

OFFICIALS: John Cahill, Earl Walton, Brian O'Connell TECHNICALS: Notre Dame - None. Villanova - None ATTENDANCE: 17,619 Notes: Notre Dame fell to 1-3 against ranked opponents as the Irish faced their fourth top-10 team of the season ... The Irish are now 2-11 in their last 13 BIG EAST regular-season road games ... Notre Dame is 14-18 all-time against Villanova ... Luke Harangody topped the 20-point mark for the 62nd time in his career ... Tyrone Nash reached double figures for the ninth time this season ... Tim Abromaitis extended his double-figure scoring streak to six games.

Game 22 Rutgers 74, Notre Dame 73 January 30, 2010

Louis Brown Athletic Center - Piscataway, N.J.

Notre Dame	FG-A	3-FG-A	FT-A	REB	PF	TP	A	TO	BK	ST	MIN
Tyrone Nash	3-5	0-0	0-0	0-1-1	4	6	2	1	0	3	26
Tím Abromaitis	6-13	3-7	2-2	3-7-10	4	17	2	1	0	0	39
Luke Harangody	8-26	1-5	2-2	1-6-7	0	19	2	1	1	0	39
Tory Jackson	5-8	1-2	0-1	1-5-6	5	11	3	2	0	1	39
Ben Hansbrough	6-12	3-4	3-3	1-4-5	3	18	5	2	0	4	37
Jonathan Peoples	0-3	0-1	2-2	1-0-1	4	2	1	0	0	0	16
Joey Brooks	0-1	0-0	0-0	0-0-0	0	0	0	0	0	1	3
Carleton Scott	0-0	0-0	0-0	0-0-0	Ō	Ō	0	0	0	0	1
T				0 4 7							

 3.4.7
 0.0
 0.0
 0.0
 1

 TOTALS
 26-68
 8-19
 9-10
 10-27-37
 20
 73
 15
 7
 1
 9
 200

 FG%:
 1st Half 14-32, .438; 2nd Half 14-36, .389; Game .412; 3-PT%:
 1st Half 2-7, .286; 2nd Half 6-12, .500; Game .421; FT%:
 1st Half 5-5, 1.000; 2nd Half 4-5, .800; Game .900; Deadball:
 0.0
 0.0
 1
 1
 1
 1
 1
 1
 1
 1
 1
 1
 1
 1
 1
 1
 1
 1
 1
 1
 1
 1
 1
 1
 1
 1
 1
 1
 1
 1
 1
 1
 1
 1
 1
 1
 1
 1
 1
 1
 1
 1
 1
 1
 1
 1
 1
 1
 1
 1
 1
 1
 1
 1
 1
 1
 1
 1
 1
 1
 1
 1
 1
 1
 1
 1
 1
 1
 1
 1
 1
 1
 <td

Rutgers	FG-A	3-FG-A	FT-A	REB	PF	ТР	Α	то	BK	ST	MIN
Dane Miller	4-15	1-5	3-5	5-5-10	1	12	2	5	0	1	35
Jonathan Mitchell	5-14	2-5	0-0	4-3-7	1	12	0	0	0	1	34
Hamady Ndiaye	3-6	0-0	4-5	1-4-5	3	10	0	1	6	0	38
Mike Rósario '	8-15	4-8	4-4	2-5-7	2	24	1	2	0	0	33
James Beatty	3-6	1-2	3-6	1-8-9	1	10	5	2	0	3	33
Austin Johnson	0-0	0-0	0-0	0-2-2	3	0	0	1	1	0	8
Patrick Jackson	0-1	0-1	0-0	0-2-2	0	0	0	1	1	0	5
Mike Coburn	1-3	0-1	4-6	0-1-1	0	6	2	0	0	0	14
Team				212							

 Z-1-3
 Z-1-3

 TOTALS
 24-60
 8-22
 18-26
 15-31-46
 11
 74
 10
 12
 8
 5
 200

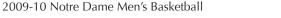
 FG%: 1st Half 12-33, .364; 2nd Half 12-27, .444; Game .400; 3-PT%: 1st Half 6-16, .375; 2nd Half 2-6, .333; Game .364; FT%: 1st Half 3-5, .600; 2nd Half 15-21, .714; Game .692; Deadball: 2.
 2.
 2.

. 73 74

SCORE BY PERIODS	1	2
Notre Dame	35	38
Rutgers	33	41
OFFICIALS: Bob Donato, J	John Gaffney, Gary	Prager

TECHNICALS: Notre Dame - None. Rutgers - None

ATTENDANCE: 7,049 **Notes:** Tim Abromaitis recorded his first career double-double with 17 points and a career-high 10 rebounds ... Luke Harangody extended his double-figure scoring streak to 27 straight games ... Notre Dame's nine steals were the second most this season and most in a BIG EAST game. ... Notre Dame has dished off 10-plus assists in all 22 games ... The loss snapped a five-game win streak for the Irish against Rutgers.



Score bit Fendols
 1
 2

 DePaul
 27
 50

 Notre Dame
 37
 50

 OFFICIALS: Mike Kitts, Wally Rutecki, Bill McCarthy
 TECHNICALS: DePaul - None. Notre Dame - None

 ATTENDANCE: 0.140

2009-10 Box Scores

Game 23

Notre Dame 83, Cincinnati 65 February 4, 2010 Purcell Pavilion at the Joyce Center - Notre Dame, Ind.

Cincinnati Rashad Bishop Ibrahima Thomas Yancy Gates Cashmere Wright Deonta Vaughn Dion Dixon Larry Davis Darnell Wilks Lance Stephenson Steve Toyloy Jaquon Parker Team	2-2 0-0	3-FG-A 0-2 1-2 0-0 0-6 2-8 0-1 4-8 0-1 0-0 0-0 0-0	0-0 2-4 2-3 2-2 5-5 0-0 0-0 0-0 4-4 0-0 1-2	REB 3-3-6 1-3-4 1-5-6 0-1-1 0-2-2 0-2-2 0-1-1 0-0-0 1-5-6 1-1-2 1-0-1 0-1-1 0-1-1	PF 3 4 4 3 2 0 0 1 2 0 2	TP 8 5 10 4 11 0 12 2 8 4 1	A 2 0 2 1 6 0 0 0 1 1 1	TO 1 0 4 0 2 0 0 2 0 0 2 0 0 1 	$ \begin{array}{c} 1 \\ 0 \\ 0 \\ 1 \\ 0 \\ 0 \\ 1 \\ 0 \\ 0 \\ 0 \\ 0 \\ 0 \\ 0 \\ 0 \\ 0 \\ 0 \\ 0$	ST 0 0 3 1 0 0 0 0 1 0	28 19 26 24 29 1 20 10 21 12 10	
TOTALS FG%: 1st Half 9-2 .273; 2nd Half 4-1 Game .800; Dead	7, .235	2nd Ha	lf 12-2	8-24-32 27, .444; (FT%: 1st F	21 Game Half (65 e .382 5-9, .0	2; 3-	10 PT% 2nd	3 : 1st Hal	Ha	200 df 3-1)-11, .	1, 909;
Notre Dame Tyrone Nash Tim Abromaitis Luke Harangody Tory Jackson Ben Hansbrough Jonathan Peoples Joey Brooks Carleton Scott Jack Cooley Team	FG-A 1-2 6-10 15-25 0-6 4-10 1-4 1-1 1-3 0-0	3-FG-A 0-0 3-4 0-2 0-3 3-9 0-0 1-1 0-1 0-0	FT-A 2-5 7-7 7-8 1-2 1-2 0-0 0-0 0-0 0-0 0-0	REB 2-4-6 0-3-3 6-8-14 0-3-3 2-6-8 0-1-1 0-0-0 1-1-2 0-0-0 3-1-4	PF 4 5 1 2 3 0 0 2 0	TP 4 22 37 1 12 2 3 2 0	A 1 4 2 8 9 1 0 0 0	TO 2 0 3 2 1 0 0 0 0 1	BK 0 0 0 0 0 0 0 0 1 0	ST 0 1 0 0 2 0 0 0 0 0	MIN 26 30 38 38 39 13 1 14 1 1	
TOTALS FG%: 1st Half 14- .300; 2nd Half 4-1 Game .750; Dead SCORE BY PERIO Cincinnati	0, .400 ball: 0.	4; 2nd ⊦	lalf 15	14-27-41 -28, .536;				9 9-PT		st⊢		

 Cincinnati
 27
 38
 65

 Notre Dame
 40
 43
 83

 OFFICIALS: Ed Corbett, Tim Clougherty, Wally Rutecki
 83

 TECHNICALS: Notre Dame - None. Cincinnati - None
 ATTENDANCE: 8,530

 ATTENDANCE: 8,530
 Notes: Notre Dame improved to 6-3 all-time against Cincinnati and 3-0 against the Bearcats at Purcell Pavilion ... The Irish's 25 assists were the most ever in a BIG EAST game by a Notre Dame squad ... It also marked the 11th time this season with 20-plus points for the Irish... Luke Harangody moved into second place all-time on the BIG EAST career rebounding list with 639 and stands fourth with 1,292 points ... His 37 points marked a season high ... Harangody recorded 30-plus points for the 14th time during his career and recorded his 62nd career double-double-... He also topped the 20-point mark for the 63rd time ... Harangody extended his double-figure scoring streak to 28 games ... Ben Hansbrough scored in double figures for the 15th time ... Tim Abromaitis hit the 20-point mark for the sixth time and registered double figures for the 21 st time ... Abromaitis registered a career-high four assists.
 registered a career-high four assists

Game 24

Notre Dame 65, USF 62 February 7, 2010 Purcell Pavilion at the Joyce Center - Notre Dame, Ind.

	- /				'						
USF	FG-A	3-FG-A	FT-A	REB	PF	ТР	Α	то	BK	ST	MIN
Jarrid Famous	8-9	0-0	2-7	6-2-8	2	18	0	1	0	0	28
Toarlyn Fitzpatrick	1-5	0-0	0-0	2-1-3	0	2	0	1	2	2	25
Chris Howard	9-15	2-5	3-5	1-4-5	3	23	2 5	1	0	1	37
Anthony Crater	1-4	0-3	1-2	0-2-2	4	3	5	0	1	2	30
Dominique Jones	3-17	2-6	2-4	2-3-5	3	10	8	0	1	0	39
Alex Rivas	0-0	0-0	2-2	1-5-6	5	2	0	1	0	1	14
Shaun Noriega	0-0	0-0	0-0	0-0-0	0	0	0	0	0	0	0+
Mike Mercer	2-8	0-0	0-0	0-3-3	1	4	2	1	0	1	27
Team			10.00	0-0-0	4.0	60		_		_	000
TOTALS				12-20-32				5	4	.7	200
FG%: 1st Half 13-3											
.286; 2nd Half 2-7		Game	286; F	1%: 1st H	alt 6-	· I I, .:	545;	2nc	На	IT 4-	9, .444;
Game .500; Deadb	ball: 4.										
Notre Dame	FG-A	3-FG-A	FT-A	REB	PF	ТР	Α	то	BK	ST	MIN
Tyrone Nash	1-5	0-0	3-4	4-4-8	4	5	1	0	3	1	24
Tim Abromaitis	3-6	2-4	0-0	0-4-4	3	8	2	1	0	0	28
Luke Harangody	5-17	1-2	8-8	2-13-15	4	19	2 2	1	0	0	40
Tory Jackson	7-13	0-3	4-5	1-1-2	0	18	4	3 2 1	1	1	39
Ben Hansbrough	4-9	3-6	2-4	3-3-6	2	13	2	2	0	0	39
Jonathan Peoples	1-1	0-0	0-0	0-1-1	0	2	1	1	0	0	20
Carleton Scott	0-0	0-0	0-0	0-1-1	1	0	0	0	0	0	9
Jack Cooley	0-0	0-0	0-0	0-0-0	1	0	0	0	0	0	1
Team				1-1-2				1			
TOTALS	21-51			11-28-39			12		4		200
FG%: 1st Half 13-2	23 <u>,</u> .56!	5; 2nd F	lalf 8-	28, .286; (Gam	e412	2; 3-	PT%	: 1s	t Ha	alf 4-8, .50
2nd Half 2-7, .286	; Game	e .400; F	1%:1	st Half 4-6	, .66	o7; 2n	d H	alt 1	3-15	5,.8	67; Game
.810; Deadball: 3.							-				
SCORE BY PERIOD	55		1	2			F				
USF			34	28			62				
Notre Dame			34	3	1		65				
OFFICIALS: John C											
TECHNICALS. Not											

ECHNICALS: Notre Dame - None. USF - None

TECHNICALS: Notre Dame - None. USF - None ATTENDANCE: 8,520 Notes: Notre Dame completed a season-sweep of USF with the win and improved to 6-1 all-time against the Bulls ... Tory Jackson made his 111th career start in the game (tied for fifth all-time) and Luke Harangody earned his 107th start (seventh all-time) ... Tyrone Nash's three blocked shots were a career high ... Luke Harangody netted double-figures for the 24th time and extended his streak to 29 games (second longest of his career) ... Harangody recorded his 12th double-double of the season and 63rd of his career ... Jackson's 18 points marked a season-high and eighth double-figure scoring effort of the season ... Tim Abromaitis failed to score in double figures for just the third time ... Mike Brey picked up his 98th career BIG EAST win (including both regular-season and tourna-ment games) and moved into sixth on the all-time career BIG EAST wins list.

Game 25

Seton Hall 90, Notre Dame 87 February 11, 2010 Prudential Center - Newark, N.J.

Trudential Center - Newark, N.J.												
Notre Dame	FG-A	3-FG-A	FT-A	REB	PF	ТР	Α	то	BK	ST	MIN	
Tyrone Nash	5-7	0-0	3-4	1-5-6	5	13	1	2	0	1	28	
Tím Abromaitis	2-7	2-5	12-12	1-7-8	1	18	2 2	2 2 2	0	0	38	
Luke Harangody	4-10	1-1	4-4	1-5-6	2	13		2	1	0	29	
Tory Jackson	9-12	4-6	3-5	0-0-0	2	25	6	6	0	1	40	
Ben Hansbrough	4-7	2-4	0-0	0-3-3	4	10	1	2	0	1	32	
Jonathan Peoples	0-1	0-1	0-0	1-1-2	2	0	1	0	0	0	15	
Joey Brooks	1-1	0-0	1-2	0-0-0	2	3	0	0	0	1	7	
Carleton Scott	2-5	1-2	0-0	0-4-4	0	5	1	0	0	0	11	
Team				2-1-3								
TOTALS	27-50	10-19	23-27			87	14		1		200	
FG%: 1st Half 11-2	22, .500); <u>2</u> nd ⊦	lalf 16	-28, .571;	Gan	ne .54	0; 3	-PT	%:1	st ⊢	lalf 4-7,	
.571; 2nd Half 6-1			.526; I	FT%: 1st F	Half 1	3-14	, .92	9; 2	nd F	lalf	10-13,	
.769; Game .852;	Deadba	all: 1,1.										
Seton Hall	FG-A	3-FG-A	FT-A	REB	PF	ТР	Α	то	BK	ST	MIN	
Herb Pope	3-7	0-0	0-1	1-8-9	3	6	1	2	2	2	36	
Jeff Robinson	7-10	0-0	0-0	1-3-4	5	14	1	0	1	0	22	
Keon Lawrence	3-10	0-2	0-1	1-3-4	0	6	5	1	1	1	30	
Eugene Harvey	1-3	1-1	6-6	0-1-1	3	9	10	1	0	1	28	
Jeremy Hazell	12-16	8-11	3-5	1-2-3	1	35	1	2 2	0	4	36	
Jordan Theodore	3-4	1-2	2-2	0-0-0	1	9	5	2	0	1	17	
Jamel Jackson	0-0		0-0	0-0-0	1	0	0	0	0	0	2	
Robert Mitchell	3-9		0-0	0-0-0	3	8	0	0	0	0	18	
Ferrakohn Hall	1-1	0-0	0-0	1-0-1	1	2	0	0	0	0	5	
John Garcia	0-0	0-0	1-4	0-0-0	1	1	0	0	1	0	6	
Team				1-2-3		~ ~	~ ~	~	_	~		
TOTALS	33-60	12-19	12-19		19		23		5	9	200	
FG%: 1st Half 17-2	28, .60	/; 2nd F	lalt 16	-32, .500;	Gan	ne .55	0; 3	-PT9	%:1	st⊢	lalt 7-9,	
.778; 2nd Half 5-1	0, .500	; Game	.632;1	-1%: 1st F	Half &	5-13,	.615	; 2n	d H	alf 4	1-6, .66/;	
Game .632; Dead	Daii: 1,1	•	4	2			-					
SCORE BY PERIOI	72		1	2			F					
Notre Dame			39	41			87					
Seton Hall			49	4	1		90					

OFFICIALS: Tim Higgins, Ed Hightower, Gary Prager TECHNICALS: Notre Dame - None. Seton Hall - None ATTENDANCE: 8,403

All IENDANCE: 8,403 Notes: Tory Jackson's 25 points marked a career high and was the fourth time in his ca-reer that he scored 20-plus points in a game ... Tyrone Nash matched his career high of 13 points for the fourth time this season ... Tim Abromaitis' 12-12 shooting from the free throw line was the best of his career (most made and most attempts) ... Notre Dame shot better than 50.0 percent from the field for the 11th time this season and from three-point range for the seventh time ... Abromaitis grabbed eight rebounds for the third time and netted double figures for the 22nd time ... Tory Jackson played the entire game for the seventh time this season.

Game 26 St. John's 69, Notre Dame 68 February 14, 2010 Purcell Pavilion at the Joyce Center - Notre Dame, Ind.

	,.,.,				,							
St. John's		3-FG-A		REB	PF	TP	Α	TO			MIN	
Anthony Mason, Jr.		2-4	4-4	0-5-5	3	12	4	2	1	1	26	
Sean Evans	0-0	0-0	0-0	1-0-1	3	0	0	2 2	0	0	7	
D.J. Kennedy	4-12	2-6	2-2	2-5-7	2	12	4		0	2	35	
Malik Boothe	3-6	1-1	0-0	0-0-0	1	7	5 2 2	1	0	1	31	
Paris Horne	3-6	0-2	0-0	1-0-1	1	6	2	1	0	0	29	
Dwight Hardy	5-9	5-7	1-2	0-0-0	1	16	2	2	1	0	20	
Dele Coker	1-1	0-0	0-0	0-2-2	1	2	0	0	0	0	6	
Justin Burrell	4-7	0-0	4-5	1-3-4	5	12	3	0	0	0	20	
Malik Stith	0-1	0-0	0-2	0-0-0	1	0	0	0	0	0	8	
Justin Brownlee	0-1	0-0	0-0	0-2-2	2	0	0	1	0	1	10	
Rob Thomas	1-1	0-0	0-0	0-1-1	2	2	0	0	0	1	8	
Team				1-3-4								
				6-21-27		69		11	2		200	
FG%: 1st Half 15-2	28, .530	5; 2nd H	lalt 9-2	22, .409; C	jame	e.480); 3-	PT%	: 1st	t Ha	ult 7-11	/
.636; 2nd Half 3-9,		Game .5	500; F	1%: 1st Ha	alt 0-	·2, .00)0; í	2nd F	Half	11-	13, .84	-6;
Game .733; Deadb	all: 2.											
Notre Dame	FG-A	3-FG-A	FT-A	REB	PF	ТР	А	то	BK	sт	MIN	
Tyrone Nash	5-8	0-0	6-9	0-3-3	4	16	4	2	1	1	38	
Tim Abromaitis	7-11	4-6	6-8	2-4-6	1	24	1	ī	ò	1	39	
Tory Jackson	1-10	1-4	5-6	3-2-5	3	8	3	5	ŏ	2	38	
Jonathan Peoples	0-1	0-1	0-0	0-1-1	Ő	ŏ	ő	ĭ	ŏ	0	12	
Ben Hansbrough	5-8	3-4	0-0	0-4-4	3	13	3	2	ŏ	ŏ	40	
Joey Brooks	0-0	0-0	2-2	0-0-0	ŏ		ŏ	ī	ŏ	ŏ	5	
Carleton Scott	2-5	1-2	0-0	1-5-6	4	2 5	3	i	1	Ő	27	
Jack Cooley	0-0	0-0	0-0	0-0-0	ó	ő	ő	ò	ò	ŏ	1	
Team	00	00	00	0-3-3	0	0	0	0	0	0		
	20-43	9-17	19-25	6-22-28	15	68	14	13	2	4	200	
FG%: 1st Half 11-2												.667:
2nd Half 5-11, .45												
										,	,	
760: Deadball: 2	J, Gan	ic .525,	/0.									
.760; Deadball: 2.	,	ic .525,					F					
SCORE BY PERIOE	,	ic .525,	1 37	2	2		F 69					
SCORE BY PERIOE St. John's	,	ic .525,	1 37	2 32			69					
SCORE BY PERIOE St. John's Notre Dame	05	,	1 37 34	2 32 34								
SCORE BY PERIOE St. John's Notre Dame OFFICIALS: Jim Bu)S Irr, Ray	Perone,	1 37 34 Paul J	2 32 34 anssen	ł		69					
SCORE BY PERIOE St. John's Notre Dame OFFICIALS: Jim Bu TECHNICALS: St. Ju)S Irr, Ray ohn's -	Perone,	1 37 34 Paul J	2 32 34 anssen	ł		69					
SCORE BY PERIOE St. John's Notre Dame OFFICIALS: Jim Bu)S Irr, Ray ohn's -	Perone, None. N	1 37 34 Paul J Notre I	2 32 34 anssen Dame - No	i one	f his	69 68	er ai	fter	suff	ering a	deep

Notes: Luke Harangody missed just the third game of his career atter suffering a deep knee bruise in the game against Seton Hall ... Tim Abromaitis topped the 20-point mark for the seventh time ... Notre Dame fell to 26-12 all-time on Valentine's Day ... Notre Dame's loss snapped a five-game win at Purcell Pavilion for the Irish over the Red Storm ... prior to tonight, St. John's last win at Notre Dame was on Feb. 24, 1999 ... Tyrone Nash's 16 points and four assists marked career bests ... Ben Hansbrough scored in double figures for the fifth straight game and 18th time overall ... Prior to miss the front end of one-and-one in the first half, Abromaitis had made 32 consecutive free throws (longest strake of the career). streak of his career).



2009-10 Box Scores

Game 27

Louisville 91, Notre Dame 89 (2OT) February 17, 2010 Freedom Hall - Louisville, Ky.

		/-									
Notre Dame		3-FG-A		REB	PF	ТР	Α	то			MIN
Tyrone Nash	2-5	0-0	0-0	3-1-4	5	4	3	2	1	1	28
Tim Abromaitis	11-18	2-4	5-6	2-3-5	4	29	0	1	1	0	45
Carleton Scott	2-5	1-2	4-4	0-6-6	5	9	1	1	3	1	34
Tory Jackson	6-11	3-5	4-6	1-2-3	2	19	7	5 3	0	2	50
Ben Hansbrough	4-14	3-10	10-12	0-8-8	1	21	3	3	0	2	50
Jonathan Peoples	1-3	1-3	0-0	0-0-0	0	3	0	0	0	0	14
Joey Brooks	0-0	0-0		0-0-0	1	0	0	0	0	0	2
Mike Broghammer	1-2	0-0	0-0	1-0-1	5	2 2	0	1	0	2	10
Jack Cooley	1-1	0-0	0-1	2-3-5	5	2	0	1	1	2	19
Team				2-0-2							
TOTALS				11-23-34				14			200
FG%: 1st Half 14-3	30, .467	7; 2nd ⊦	Ialf 10	-22, .455;	OT	4-7,	.571	; Ga	me .	475	5; 3-PT%:
1st Half 6-15, .400); 2nd F	lalf 3-8,	.375;	OT 1-1, 1	.000	; Gar	ne .4	117;	FT%	5:19	st Half 2-2,
1.000; 2nd Half 8-	13, .61	5; OT 1.	3-14, .	929; Gam	ie .79	93; D	eadl	sall:	2.		
Louisville		3-FG-A	FT-A	REB	PF	TP	Α		BK	ST	
Reginald Delk	1-3	1-3	1-1	0-0-0	4	4	0	2	0	0	22
Jared Swopshire	3-8	1-3	5-5	2-7-9	1	12	1	1	3	0	38
Samardo Samuels	10-19		16-19	0-6-6	3	36	2 4	6	2 0	0	45
Edgar Sosa	3-11		5-5	2-1-3	2 3	12		1	0	0	35
Jerry Smith	1-3	1-1	2-2	0-2-2	3	5	1	0	2 0	2	29
Preston Knowles	2-4	2-4		1-3-4	5	9	1	1		1	21
Peyton Siva	0-0	0-0	0-0	0-0-0	4	0	2	0	0	1	18
Rakeem Buckles	1-2	0-0	2-2	2-2-4	2	4		3	0	0	12
Kyle Kuric	2-3	1-2	0-0	1-0-1	0	5	0	0	0	0	8
Térrence Jennings	0-0	0-0	0-0	1-1-2	0	0	0	0	0	0	4
Mike Marra	1-2	1-2	1-2	0-1-1	2	4	0	1	0	1	18
Team				1-1-2							
TOTALS	24-55			10-24-34				15	7		200
FG%: 1st Half 14-2	26, .538	3; 2nd ⊦	lalf 7-2	20, .350; 0	DT 3	-9,.3	33; (Gam	e .4	36;	3-PT%: 1st
Half 4-8, .500; 2nd	l Half 1	-4, .250); OT 3	8-5, .600;	Gam	e .47	1; F	T%:	1st F	lalf	5-7, .714;
2nd Half 15-18, .8	33; OT	15-15,	1.000;		75; E	Deadb					
SCORE BY PERIOI	DS		1	2			OT1	1		OT2	
Notre Dame			36	31			12			10	89
Louisville			37	30)		12			12	91

OFFICIALS: Mike Stuart, Doug Sirmons, Michael Stephens TECHNICALS: Notre Dame - None. Louisville - None ATTENDANCE: 19,623 12 12

ATTENDANCE: 19,623 Notes: This marked the second straight year that the Irish and Cardinals had played an overtime game at Freedom Hall ... Notre Dame had not played an overtime game since Jan. 12, 2009 when the Irish dropped a 87-73 decision to Louisville at Freedom Hall ... Three of the last four meetings between the Irish and Cardinals at Freedom Hall have been decided in overtime ... Notre Dame had lost 10 straight at Freedom Hall nation is 11-34 all-time ... Tim Abromaitis netted 20-plus points for the eighth time and his 29 points were the second most for him in a BIG EAST game ... Ben Hansbrough topped the 20-point mark for the second time and notched his sixth straight double-figure scoring effort ... Tory Jackson scored in double figures for the 10th time and third in the last four games ... Jack Cooley played a season-high 19 minutes ... Carleton Scott made his first career start and scored a career-high nine points in the game.

Game 28 Notre Dame 68, Pittsburgh 53 February 24, 2010 Purcell Pavilion at the Joyce Center - Notre Dame, Ind.

FG-A	3-FG-A	FT-A	REB	PF	ТР	Α	то	BK	ST	MIN
0-2	0-1	0-0	0-2-2	3	0	0	0	0	0	18
3-6	0-0	1-2	4-4-8	3	7	1	0	1	1	24
4-9	3-6	0-0	1-1-2	1	11	0	1	0	0	33
4-8	1-1	0-0	0-3-3	3	9	5	1	0	1	29
6-13	0-3	1-2	1-0-1	2	13	3	2	0	1	30
4-8	0-2	0-0	0-1-1	2	8	1	0	0	1	20
0-0	0-0	0-0	0-0-0	1	0	0	0	0	0	5
1-7	0-5	1-3	2-0-2	0	3	3	0	1	1	26
1-2	0-0	0-0	1-1-2	2	2	0	0	1	1	13
0-0	0-0	0-0	0-0-0	1	0	0	0	0	0	2
			3-1-4							
	0-2 3-6 4-9 4-8 6-13 4-8 0-0 1-7 1-2	$\begin{array}{cccccccccccccccccccccccccccccccccccc$	$\begin{array}{cccccccccccccccccccccccccccccccccccc$	$\begin{array}{cccccccccccccccccccccccccccccccccccc$	$\begin{array}{cccccccccccccccccccccccccccccccccccc$	$\begin{array}{cccccccccccccccccccccccccccccccccccc$			$ \begin{array}{cccccccccccccccccccccccccccccccccccc$	$ \begin{array}{cccccccccccccccccccccccccccccccccccc$

 TOTALS
 23-55
 4-18
 3-7
 12-13-25
 18
 53
 13
 4
 3
 6
 200

 FG%: 1st Half 12-29, .414; 2nd Half 11-26, .423; Game .418; 3-PT%: 1st Half 2-10, .200; 2nd Half 2-8, .250; Game .222; FT%: 1st Half 1-3, .333; 2nd Half 2-4, .500; Game .429; Deadball: 1.

Notre Dame	FG-A	3-FG-A	FT-A	REB	PF	TP	Α	то	BK	ST	MIN
Tyrone Nash	3-7	0-0	7-8	2-5-7	1	13	3	1	0	1	36
Tim Abromaitis	5-9	3-5	4-4	2-3-5	1	17	1	1	1	0	38
Carleton Scott	2-4	2-3	0-0	0-4-4	3	6	1	0	1	1	28
Tory Jackson	5-10	3-5	1-2	0-2-2	0	14	7	3	0	1	38
Ben Hansbrough	6-10	1-4	2-3	3-6-9	1	15	4	3	1	0	39
Jonathan Peoples	1-2	1-1	0-0	0-0-0	0	3	0	0	0	0	5
Mike Broghammer	0-1	0-0	0-0	0-0-0	0	0	0	0	0	0	3
Jack Cooley	0-1	0-0	0-1	2-2-4	3	0	0	0	1	0	13
Team '				1-1-2							
TOTALS	22-44			11-23-24	9	68	16		4	3	200
FG%: 1st Half 12-2)-21, .476;							

.750; 2nd Half 4-10, -400; Game .556; FT%: 1st Half 5-6, .833; 2nd Half 9-12, .750; Game .778; Deadball: 2.

SCORE BT PERIODS	1	2	r
Pittsburgh	27	26	53
Notre Dame	35	33	68
OFFICIALS: John Cahill, Les Jo	nes, Earl Wa	lton	
TECHNICALS: Pittsburgh - Nor	ne Notre Da	me - None	

ATTENDANCE: 8,581

ATTENDANCE: 8,581 Notes: Notre Dame evened up the all-time series with Pittsburgh at 27 wins apiece ... Prior to the contest, Notre Dame senior forward Luke Harangody was inducted into Notre Dame's Ring of Honor, beginning a new tradition at Purcell Pavilion at the Joyce Center ... Tim Abromaitis scored in double figures for the 25th time this season with a game-high 17 points ... Tory Jackson's 14 points marked the fourth time in the past five games that he has scored in double-figures ... Jackson also dished out a game-high seven assists ... Ben Hansbrough scored 15 points and he has reached double-figures in points in the past seven games ... The win over No. 12/16 Pittsburgh signified the second time this season that Notre Dame has defeated a ranked opponent.

2009-10 Notre Dame Men's Basketball

Game 29

Notre Dame 78, Georgetown 64 February 27, 2010 Verizon Center - Washington, D.C.

		, ,									
Notre Dame		3-FG-A		REB	PF	ТР	Α	то	BK	ST	MIN
Tyrone Nash	2-3	0-0	4-5	2-4-6	2	8	3	2	1	0	33
Tory Jackson	3-7	1-4	2-4	0-1-1	1	9	3	2	0	5	40
Tim Ábromaitis	7-19	1-9	4-4	3-1-4	2 3	19	3 3 3	2 1	0 2 1	1	36
Ben Hansbrough	7-10	3-5	4-5	1-2-3	3	21	4	3	1	1	39
Carleton Scott	7-8	3-4	0-0	4-5-9	2	17	4 3	3	3	2	35
Jonathan Peoples	0-0	0-0	0-0	0-0-0	0	0	0	0	3 0	1	5
Jack Cooley	2-2	0-0	0-0	0-3-3	3	4	Õ	Õ	Õ	Ó	12
Team		00	00	2-1-3	9	•	0	ĭ	0	Ŭ	•=
TOTALS	28-49	8-22	14-18	12-17-29	13	78	16	12	7	10	200
FG%: 1st Half 13-2									%: 1	st H	lalf 3-14.
.214; 2nd Half 5-8	625:	Game .:	364: F	T%: 1st Ha	alf 2-	450	00:2	2nd I	lalf	12-	14857:
Game .778; Dead	ball: 1.	Guine I.		. /0		.,	,0,2		ian	•	,,
Georgetown	FG-A	3-FG-A	FT-A	REB	PF	TP	Α	то	BK		MIN
Hollis Thompson	5-7	2-4	0-1	0-0-0	2	12	3	2	0	2	25
Chris Wright	4-12	2-4	0-1	1-0-1	3	10	6	3	0	1	39
Greg Monroe	4-7	0-0	7-8	0-4-4	4	15	2	4	0	1	35
Jason Clark	4-7	4-7	0-0	2-3-5	3	12	2	1	0	2	33
Julian Vaughn	4-6	0-0	0-0	2-0-2	0	8	2 2 2	1	1	0	23
Vee Sanford	0-0	0-0	2-2	0-1-1	0	2 5	0	0	0	1	4
Austin Freeman	2-5	0-2	1-2	0-0-0	2	5	0	0	1	0	23
lerrelle Benimon	0-1	0-1	0-0	0-1-1	0	0	0	Ō	1	Ő	15
Henry Sims	0-0	0-0	0-0	0-1-1	Õ	Õ	Ŏ	Ť	Ó	Ŏ	3
Team				3-2-5		-					
TOTALS	23-45	8-18	10-14	8-12-20	14	64	15	12	3	7	200
FG%: 1st Half 10-											
.625; 2nd Half 3-1	0.300	Game	.444	FT%: 1st F	Half 2	2-2.1	.000): 2n	ďН	alf 8	3-12667
Game .714; Dead		, came	,			/ .		.,			, .00,
SCORE BY PERIO	DS		1	2			F				
Notre Dame			31	47	7		78				
Georgetown			27	37			64				
OFFICIALS: lim Bu	irr Con	o Storat					0.1				

OFFICIALS: Iim Burr, Gene Steratore, Pat Driscoll

Creative Second half and began the second half by scoring Notre Dame's first 10 points ... Carleton Scott reached double figures for the first time in his career by scoring 17 points while his nine rebounds matched a season high ... Notre Dame - Note Store Dame - Store Barberg Store Dame - Store Dame

Game 30 Notre Dame 58, Connecticut 50 March 3, 2010

Purcell Pavilion at the Joyce Center - Notre Dame, Ind.

Connecticut	FG-A	3-FG-A	FT-A	REB	PF	ТР	Α	то	BK	ST	MIN
Ater Majok	2-4	0-0	0-0	2-3-5	2	4	0	2	0	0	17
Stanley Robinson	2-4	0-1	2-2	2-3-5	3	6	1	1	3	0	35
Charlés Okwandu	0-1	0-0	0-0	0-0-0	0	0	0	0	0	0	7
Jerome Dyson	2-14	0-5	6-6	1-1-2	3	10	4	5	0	1	36
Kemba Walker	5-12	2-4	3-4	1-5-6	4	15	2	0	0	2	34
Donnell Beverly	1-5	0-2	0-0	1-3-4	2	2	3	2	0	1	20
J. Coombs-McDan	iel1-2	1-2	0-0	0-1-1	3	3	1	0	0	0	7
Darius Smith	0-0	0-0	0-0	0-0-0	0	0	0	0	0	0	1
Gavin Edwards	4-6	0-0	2-3	1-10-11	4	10	0	4	1	0	35
Alex Oriakhi	0-0	0-0	0-0	0-0-0	1	0	2	1	1	0	8
Team				0-2-2				1			
TOTALS	17-48	3-14	13-15	8-28-36	22	50	13	15	5	4	200
EC 0/ + 1 ct Unif 9 0'	264	2nd L	Jf 0 20	216.0	omo	254.	2 D	T0/ +	1 ct	Lak	f 7 6

FG%: 1st Half 8-22, .364; 2nd Half 9-26, .346; Game .354; 3-PT%: 1st Half 2-6, .333; 2nd Half 1-8, .125; Game .214; FT%: 1st Half 2-3, .667; 2nd Half 11-12, .917; Game .867; Deadball: 1.

Notre Dame	FG-A	3-FG-A	FT-A	REB	PF	TP	Α	то	BK	ST	MIN
Tyrone Nash	2-8	0-0	1-3	0-3-3	2	5	2	0	0	0	34
Carleton Scott	4-8	2-4	2-4	3-11-14	2	12	2	1	3	1	38
Troy Jackson	8-14	1-3	5-8	1-2-3	3	22	2	2	0	4	40-
Jonathan Peoples	0-0	0-0	0-0	0-0-0	0	0	0	1	0	0	2
Ben Hansbrough	0-8	0-5	6-8	1-3-4	4	6	1	1	0	4	40
Tim Abromaitis	4-12	0-3	2-2	1-3-4	0	10	1	2	0	1	38
Joey Brooks	0-0	0-0	0-0	0-0-0	0	0	0	0	0	0	0 +
Tim Andree	0-0	0-0	0-0	0-0-0	0	0	0	0	0	0	0 +
Jack Cooley	1-2	0-0	1-2	3-0-3	2	3	0	0	0	0	8
Team '				2-2-4							

TOTALS 19-52 3-15 17-27 11-24-35 13 58 8 7 3 10 200 FG%: 1st Half 8-34, .235; 2nd Half 11-18, .611; Game .365; 3-PT%: 1st Half 1-11, .091; 2nd Half 2-4, .500; Game .200; FT%: 1st Half 0-0, .000; 2nd Half 17-27, .630; Game .630; Deadball: 4.

SCORE BY PERIODS	1	2	F
Connecticut	20	30	50
Notre Dame	17	41	58
OFFICIALS: Ed Corbett, Bob D	onato, Mike	Roberts	

TECHNICALS: Connecticut - None. Notre Dame - None.

TECHNICALS: Connecticut - None. Notre Dame - None. **ATTENDANCE:** 9,149 **Notes:** With the win, Notre Dame recorded its fourth straight 20-win season and the seventh time in 10 seasons that the Irish have posted 20 victories ... The last time Notre Dame posted four consecutive 20-win seasons was from 1983-89 ... The win snapped a four-game losing streak to the Huskies who had won six of the last seven meetings coming into the contest ... Notre Dame's senior class finished with a four-year record of 30-5 (.857) in BIG EAST games at Purcell Pavilion ... Connecticut's 50 points were the fewest scored in the 23 meetings in the series ... Notre Dame's 17 first-half ponts were the fewest allowed in any half under Mike Brey ... The 20 points scored by Connecticut were the fewest allowed in any half by the Irish in a BIG EAST game ... Tory Jackson moved into second place on Notre Dame's all-time games played list (131) ... Carleton Scott recorded his first career double-double.

2009-10 Notre Dame Men's Basketball Notre Dame Combined Team Statistics (as of Mar 03, 2010) All games

	RECOR					/ERAL	.L		IOME			WAY			NEU		L	_				
	ALL GA		_			20-10			17-3			2-6				-1						
	CONFE			. -		9-8			7-2			2-6				-0						
	NON-C	ONFEI	RENC	Ē		11-2			10-1			0-0			.1	-1						
					Tota		3-Poi	nt	F-Thro	w		Rebou	unds									
##	Player	gp-gs	min	avg	fg-fga	fg%	3fg-fga	3fg%	ft-fta	ft%	off	def	tot	avg	pf	dq	а	to	blk	stl	pts	avg
44	HARANGODY, Luke	25-25	883	35.3	225-464	.485	23-76	.303	129-164	.787	60	189	249	10.0	58	0	44	50	19	13	602	24.1
21	ABROMAITIS, Tim	30-21	936	31.2	167-324	.515	79-170	.465	101-114	.886	35	108	143	4.8	65	1	47	38	10	15	514	17.1
23	HANSBROUGH, Ben	30-30	1044	34.8	112-238	.471	58-134	.433	87-120	.725	26	94	120	4.0	70	2	137	50	4	32	369	12.3
03	JACKSON, Tory	30-30	1107	36.9	99-242	.409	34-95	.358	59-93	.634	18	63	81	2.7	52	1	165	63	4	41	291	9.7
01	NASH, Tyrone	30-30	775	25.8	85-158	.538	0-0	.000	68-108	.630	67	92	159	5.3	88	3	49	38	15	19	238	7.9
34	SCOTT, Carleton	29-4	485	16.7	48-100	.480	15-40	.375	13-17	.765	38	83	121	4.2	46	1	31	20	32	13	124	4.3
20	PEOPLES, Jonathan	30-10	534	17.8	41-99	.414	20-49	.408	12-18	.667	19	35	54	1.8	31	0	42	31	5	18	114	3.8
32	BROOKS, Joey	21-0	85			.484	4-7	.571	11-16	.688	5	4	9	0.4	12	0	4	5	0	9	45	2.1
33	BROGHAMMER, Mike	13-0	71	5.5		.455	1-4	.250	3-7	.429	8	6	14	1.1	13	1	2	4	1	4	24	1.8
45	COOLEY, Jack	19-0	103		8-20	.400	0-0	.000	4-12	.333	21	15	36	1.9	19	1	1	4	5	3	20	1.1
05	KOPKO, Tom	8-0	13		3-6	.500	2-4	.500	0-0	.000	0	0	0	0.0	2	0	0	1	0	0	8	1.0
41	ANDREE, Tim	8-0	14		2-5	.400	0-0	.000	0-0	.000	2	1	3	0.4	0	0	1	3	0	1	4	0.5
	Team										51	50	101		-			5				
	Total	30	6050		815-1709	.477	236-579	.408	487-669	.728	350		1090	36.3	456	10	523	312	95	168	2353	78.4
	Opponents	30	6051		773-1762		219-587		363-491	.739							435					70.9
	opponents	50	0001		110 1102	. 107	217 007	.070	505 171	.107	525	002	,,,,	52.0	007	10	100	517	100	177	2120	70.7
ΤE	AM STATISTICS			ND	OF	р			Date	0	ppone	ent							Scor	re		Att.
	ORING		2	353	21				11-14-09	Ν	ORTH	FLO	RIDA				W		86-6	5		048
	oints per game			78.4	70).9			11-16-09		T. FRA						W		95-7			512
	coring margin			+7.5		-			11-19-09	L	ong e	BEACI	H STA	ΤE			W		82-6			876
	ELD GOALS-ATT		815-1		773-17			^	11-22-09		BERT			_			W		91-7			682
	ield goal pct POINT FG-ATT		236-	477 570	.4. 219-5	39 07		^	11-24-09		ENNE			E			W		80-6			015
	-point FG pct			408		73			11-27-09 11-28-09		s North s St. Li		ern				L		58-7 64-5			308 308
	-pt FG made per game			7.9		.3			12-1-09)AHO		F				W		04-5 80-7			033
	EE THROWS-ATT		487-		363-4				12-6-09		CF	51/1	L				Ŵ		90-7			004
	ree throw pct			728	.7:				12-9-09		IPUI						W		93-7			605
	-Throws made per game			16.2	12				12-12-09	L	DYOL	A MAF	RYMO	UNT			L		85-8	7	8	574
	BOUNDS			090		77			12-19-09		CLA						W		84-7			149
	ebounds per game			36.3	32	.6			12-22-09		UCKN		-				W		01-6			612
	ebounding margin SISTS			⊦3.8 523	Δ.	35			12-30-09		ROVIE						W		93-7			149
	ssists per game			17.4	14				1-2-10 1-5-10		Conn USF	ecticu	l				L W		70-8 74-7			294 107
	IRNOVERS			312		17			1-9-10		EST \	/IRGI	NIA				W		70-6			149
	urnovers per game		1	10.4).6			1-16-10		Cinci						L		58-6			589
	urnover margin			+0.2		-			1-18-10		YRAC						L		71-8			149
	ssist/turnover ratio			1.7		.4			1-23-10	D	EPAU	L					W		87-7			149
	EALS			168		77			1-27-10		Villan						L		72-9			619
	teals per game OCKS			5.6 95		.9 DE			1-30-10		Rutge						L		73-7			049
	locks per game			95 3.2		05 1.5			2-4-10		INCIN	NATI					W		83-6			530
	TENDANCE		168		1082				2-7-10 2-11-10		SF Setor	n Hall					W		65-6 87-9			520 403
	ome games-Avg/Game		20-8		8-127				2-11-10		T. JOF						L		68-6			403 547
	eutral site-Avg/Game			-	2-33				2-17-10		LOUI		.E				Lo		89-9			623
	-								2-24-10		ITTSB						W		68-5			581
		<u>st 2n</u>		T OT		_		*	2-27-10	at	Georg	getow	n				W		78-6	4	15	992
		28 120						*	3-3-10	С	ONNE	CTIC	UT				W		58-5	0	9	149
Op	ponents 9	55 114	9 12	2 1	2 212	ŏ		*	0 (

* = Conference game ^ = Chicago Invitational Challenge

2009-10 Notre Dame Men's Basketball Notre Dame Season Box Score (as of Mar 03, 2010) All games

RECORD:	OVERALL	HOME	AWAY	NEUTRAL
ALL GAMES	20-10	17-3	2-6	1-1
CONFERENCE	9-8	7-2	2-6	0-0
NON-CONFERENCE	11-2	10-1	0-0	1-1

					Total		3-Poir	nt	F-Thro	w		Rebou	inds									
##	Player	gp-gs	min	avg	fg-fga	fg%	3fg-fga	3fg%	ft-fta	ft%	off	def	tot	avg	pf	dq	а	to	blk	stl	pts	avg
44	HARANGODY, Luke	25-25	883	35.3	225-464	.485	23-76	.303	129-164	.787	60	189	249	10.0	58	0	44	50	19	13	602	24.1
21	ABROMAITIS, Tim	30-21	936	31.2	167-324	.515	79-170	.465	101-114	.886	35	108	143	4.8	65	1	47	38	10	15	514	17.1
23	HANSBROUGH, Ben	30-30	1044	34.8	112-238	.471	58-134	.433	87-120	.725	26	94	120	4.0	70	2	137	50	4	32	369	12.3
03	JACKSON, Tory	30-30	1107	36.9	99-242	.409	34-95	.358	59-93	.634	18	63	81	2.7	52	1	165	63	4	41	291	9.7
01	NASH, Tyrone	30-30	775	25.8	85-158	.538	0-0	.000	68-108	.630	67	92	159	5.3	88	3	49	38	15	19	238	7.9
34	SCOTT, Carleton	29-4	485	16.7	48-100	.480	15-40	.375	13-17	.765	38	83	121	4.2	46	1	31	20	32	13	124	4.3
20	PEOPLES, Jonathan	30-10	534	17.8	41-99	.414	20-49	.408	12-18	.667	19	35	54	1.8	31	0	42	31	5	18	114	3.8
32	BROOKS, Joey	21-0	85	4.0	15-31	.484	4-7	.571	11-16	.688	5	4	9	0.4	12	0	4	5	0	9	45	2.1
33	BROGHAMMER, Mike	13-0	71	5.5	10-22	.455	1-4	.250	3-7	.429	8	6	14	1.1	13	1	2	4	1	4	24	1.8
45	COOLEY, Jack	19-0	103	5.4	8-20	.400	0-0	.000	4-12	.333	21	15	36	1.9	19	1	1	4	5	3	20	1.1
05	KOPKO, Tom	8-0	13	1.6	3-6	.500	2-4	.500	0-0	.000	0	0	0	0.0	2	0	0	1	0	0	8	1.0
41	ANDREE, Tim	8-0	14	1.8	2-5	.400	0-0	.000	0-0	.000	2	1	3	0.4	0	0	1	3	0	1	4	0.5
	Team										51	50	101					5				
	Total	30	6050		815-1709	.477	236-579	.408	487-669	.728	350	740	1090	36.3	456	10	523	312	95	168	2353	78.4
	Opponents	30	6051		773-1762	.439	219-587	.373	363-491	.739	325	652	977	32.6	557	15	435	317	105	177	2128	70.9

Score by Periods	1st 2nd	OT	OT2	Totals
Notre Dame	1128 1203	12	10	2353
Opponents	955 1149	12	12	2128

2009-10 Notre Dame Men's Basketball Notre Dame Season Box Score (as of Mar 03, 2010) Conference games

RECORD:	OVERALL	HOME	AWAY	NEUTRAL
ALL GAMES	9-8	7-2	2-6	0-0
CONFERENCE	9-8	7-2	2-6	0-0
NON-CONFERENCE	0-0	0-0	0-0	0-0

					Total		3-Poir	nt	F-Thro	w		Rebou	inds									
##	Player	gp-gs	min	avg	fg-fga	fg%	3fg-fga	3fg%	ft-fta	ft%	off	def	tot	avg	pf	dq	а	to	blk	stl	pts	avg
21	ABROMAITIS, Tim	17-16	606	35.6	97-201	.483	44-101	.436	71-82	.866	24	69	93	5.5	37	1	31	23	6	9	309	18.2
44	HARANGODY, Luke	12-12	451	37.6	108-244	.443	13-38	.342	59-79	.747	33	87	120	10.0	30	0	14	23	7	5	288	24.0
23	HANSBROUGH, Ben	17-17	628	36.9	61-143	.427	31-81	.383	48-68	.706	17	68	85	5.0	48	2	73	32	3	18	201	11.8
03	JACKSON, Tory	17-17	673	39.6	63-149	.423	19-56	.339	40-60	.667	8	33	41	2.4	37	1	100	45	1	26	185	10.9
01	NASH, Tyrone	17-17	471	27.7	49-95	.516	0-0	.000	45-67	.672	40	51	91	5.4	55	3	30	18	8	12	143	8.4
34	SCOTT, Carleton	16-4	275	17.2	24-55	.436	12-27	.444	6-9	.667	19	48	67	4.2	30	1	17	8	19	7	66	4.1
20	PEOPLES, Jonathan	17-2	234	13.8	14-43	.326	10-24	.417	8-10	.800	8	13	21	1.2	18	0	12	12	3	6	46	2.7
32	BROOKS, Joey	11-0	39	3.5	5-8	.625	2-2	1.000	3-4	.750	0	3	3	0.3	5	0	2	1	0	3	15	1.4
45	COOLEY, Jack	9-0	59	6.6	4-6	.667	0-0	.000	1-4	.250	7	8	15	1.7	14	1	0	1	2	2	9	1.0
33	BROGHAMMER, Mike	3-0	14	4.7	1-3	.333	0-0	.000	0-0	.000	1	0	1	0.3	5	1	0	1	0	2	2	0.7
41	ANDREE, Tim	1-0	0	0.0	0-0	.000	0-0	.000	0-0	.000	0	0	0	0.0	0	0	0	0	0	0	0	0.0
	Team										36	26	62					3				
	Total	17	3450		426-947	.450	131-329	.398	281-383	.734	193	406	599	35.2	279	10	279	167	49	90 -	1264	74.4
	Opponents	17	3451		435-991	.439	124-346	.358	236-318	.742	200	389	589	34.6	319	5	256	167	78	92 -	1230	72.4

Score by Periods	1st	2nd	OT	OT2	Totals
Notre Dame	605	637	12	10	1264
Opponents	547	659	12	12	1230

2009-10 Notre Dame Men's Basketball Notre Dame Season Schedule/Results & Leaders (as of Mar 03, 2010) All games

RECORD:		OVERALL		HC	ME		AWAY	NEUTRAL
ALL GAMES	S	20-10		1	7-3		2-6	1-1
CONFEREN	ICE	9-8		7	'-2		2-6	0-0
NON-CONF	-	11-2		-	_ D-1		0-0	1-1
							00	• •
Date	Opponent			Score		Att.	High Points	High Rebounds
11-14-09	NORTH FLORID	4	W	86-65		8048	(19)HANSBROUGH, Ben	(7)HARANGODY, Luke
							(19)HARANGODY, Luke	
11-16-09	ST. FRANCIS (P	A)	W	95-72		7512	(27)HARANGODY, Luke	(9)HARANGODY, Luke
11-19-09	LONG BEACH S	TATE	W	82-62		7876	(29)HARANGODY, Luke	(12)HARANGODY, Luke
11-22-09	^LIBERTY		W	91-72		7682	(32)HARANGODY, Luke	(9)HARANGODY, Luke
11-24-09	^KENNESAW STA	\TE	W	80-62		7015	(29)HARANGODY, Luke	(15)HARANGODY, Luke
11-27-09	^vs Northwestern			58-72	L	3308	(21)HARANGODY, Luke	(9)HARANGODY, Luke
11-28-09	^vs St. Louis		W	64-52		3308	(18)HARANGODY, Luke	(10)Nash, Tyrone
12-1-09	IDAHO STATE		W	80-70		8033	(27)HARANGODY, Luke	(12)HARANGODY, Luke
12-6-09	UCF		W	90-72		8004	(31)ABROMAITIS, Tim	(7)SCOTT, Carleton
								(7)HARANGODY, Luke
12-9-09	IUPUI		W	93-70		7605	(22)HANSBROUGH, Ben	(11)HARANGODY, Luke
12-12-09	LOYOLA MARYM	IOUNT		85-87	L	8574	(24)HARANGODY, Luke	(11)HARANGODY, Luke
12-19-09	UCLA		W	84-73		9149	(23)HARANGODY, Luke	(8)NASH, Tyrone
12-22-09	BUCKNELL		W	101-69		8612	(20)HARANGODY, Luke	(11)HARANGODY, Luke
12-30-09	*PROVIDENCE		W	93-78		9149	(23)PEOPLES, Jonathan	(13)HARANGODY, Luke
1-2-10	*at Connecticut			70-82	L	16294	(31)HARANGODY, Luke	(9)HARANGODY, Luke
1-5-10	*at USF		W	74-73		5107	(36)HARANGODY, Luke	(7)NASH, Tyrone
1-9-10	*WEST VIRGINIA		W	70-68		9149	(24)HARANGODY, Luke	(9)HANSBROUGH, Ben
1-16-10	*at Cincinnati			58-60	L	11589	(16)ABROMAITIS, Tim	(11)HARANGODY, Luke
1-18-10	*SYRACUSE			71-84	L	9149	(31)HARANGODY, Luke	(14)HARANGODY, Luke
1-23-10	*DEPAUL		W	87-77		9149	(30)ABROMAITIS, Tim	(11)HARANGODY, Luke
1-27-10	*at Villanova			72-90	L	17619	(21)HARANGODY, Luke	(9)HARANGODY, Luke
1-30-10	*at Rutgers			73-74	L	7049	(19)HARANGODY, Luke	(10)ABROMAITIS, Tim
2-4-10	*CINCINNATI		W	83-65		8530	(37)HARANGODY, Luke	(14)HARANGODY, Luke
2-7-10	*USF		W	65-62		8520	(19)HARANGODY, Luke	(15)HARANGODY, Luke
2-11-10	*at Seton Hall			87-90	L	8403	(25) JACKSON, Tory	(8)ABROMAITIS, Tim
2-14-10	*ST. JOHN'S			68-69	L		(24)ABROMAITIS, Tim	(6)ABROMAITIS, Tim
								(6)SCOTT, Carleton
2-17-10	*at LOUISVILLE			89-91	Lo2	19623	(29)ABROMAITIS, Tim	(8)HANSBROUGH, Ben
2-24-10	*PITTSBURGH		W	68-53		8581	(17)ABROMAITIS, Tim	(9)HANSBROUGH, Ben
2-27-10	*at Georgetown		W	78-64			(21)HANSBROUGH, Ben	(9)SCOTT, Carleton
3-3-10	*CONNECTICUT		W	58-50			(22)JACKSON, Tory	(14)SCOTT, Carleton

* = Conference game ^ = Chicago Invitational Challenge

Attendance Summary	Games	Attend	Avg/Game
Home	20	168033	8402
Away	8	101676	12710
Neutral	2	6616	3308
Total	30	276325	9211

2009-10 Notre Dame Men's Basketball Notre Dame Extended Season Box Score (as of Mar 03, 2010) All games

RECORD:	OVERALL	HOME	AWAY	NEUTRAL
ALL GAMES	20-10	17-3	2-6	1-1
CONFERENCE	9-8	7-2	2-6	0-0
NON-CONFERENCE	11-2	10-1	0-0	1-1

					Total		3-Poin	t	F-Throw	V		Rebo	unds													
##	Player	gp-gs	min	avg	fg-fga	fg%	3fg-fga	3fg%	ft-fta	ft%	off	def	tot	avg	pf	dq	а	a/g	to	to/g	a/to	blk	blk/g	stl stl/g	pts	avg
44	HARANGODY, Luke	25-25	883	35.3	225-464	.485	23-76	.303	129-164	.787	60	189	249	10.0	58	0	44	1.76	50	2.00	0.88	19	0.76	13 0.52	602	24.1
21	ABROMAITIS, Tim	30-21	936	31.2	167-324	.515	79-170	.465	101-114	.886	35	108	143	4.8	65	1	47	1.57	38	1.27	1.24	10	0.33	15 0.50	514	17.1
23	HANSBROUGH, Ben	30-30	1044	34.8	112-238	.471	58-134	.433	87-120	.725	26	94	120	4.0	70	2	137	4.57	50	1.67	2.74	4	0.13	32 1.07	369	12.3
03	JACKSON, Tory	30-30	1107	36.9	99-242	.409	34-95	.358	59-93	.634	18	63	81	2.7	52	1	165	5.50	63	2.10	2.62	4	0.13	41 1.37	291	9.7
01	NASH, Tyrone	30-30	775	25.8	85-158	.538	0-0	.000	68-108	.630	67	92	159	5.3	88	3	49	1.63	38	1.27	1.29	15	0.50	19 0.63	238	7.9
34	SCOTT, Carleton	29-4	485	16.7	48-100	.480	15-40	.375	13-17	.765	38	83	121	4.2	46	1	31	1.07	20	0.69	1.55	32	1.10	13 0.45	124	4.3
20	PEOPLES, Jonathan	30-10	534	17.8	41-99	.414	20-49	.408	12-18	.667	19	35	54	1.8	31	0	42	1.40	31	1.03	1.35	5	0.17	18 0.60	114	3.8
32	BROOKS, Joey	21-0	85	4.0	15-31	.484	4-7	.571	11-16	.688	5	4	9	0.4	12	0	4	0.19	5	0.24	0.80	0	0.00	9 0.43	45	2.1
33	BROGHAMMER, Mike	13-0	71	5.5	10-22	.455	1-4	.250	3-7	.429	8	6	14	1.1	13	1	2	0.15	4	0.31	0.50	1	0.08	4 0.31	24	1.8
45	COOLEY, Jack	19-0	103	5.4	8-20	.400	0-0	.000	4-12	.333	21	15	36	1.9	19	1	1	0.05	4	0.21	0.25	5	0.26	3 0.16	20	1.1
05	KOPKO, Tom	8-0	13	1.6	3-6	.500	2-4	.500	0-0	.000	0	0	0	0.0	2	0	0	0.00	1	0.13	0.00	0	0.00	0 0.00	8	1.0
41	ANDREE, Tim	8-0	14	1.8	2-5	.400	0-0	.000	0-0	.000	2	1	3	0.4	0	0	1	0.13	3	0.38	0.33	0	0.00	1 0.13	4	0.5
	Total	30	6050		815-1709	.477	236-579	.408	487-669	.728	350	740	1090	36.3	456	10	523	17.43	312	10.40	1.68	95	3.17	168 5.60	2353	78.4
	Opponents	30	6051		773-1762	.439	219-587	.373	363-491	.739	325	652	977	32.6	557	15	435	14.50	317	10.57	1.37	105	3.50	177 5.90	2128	70.9

Score by Periods	1st 2nd	OT	OT2	Totals
Notre Dame	1128 1203	12	10	2353
Opponents	955 1149	12	12	2128

2009-10 Notre Dame Men's Basketball Notre Dame Overall Team Statistics (as of Mar 03, 2010) All games

TEAM STATISTICS	ND	OPP
SCORING	2353	2128
Points per game	78.4	70.9
Scoring margin	+7.5	-
FIELD GOALS-ATT	815-1709	773-1762
Field goal pct	.477	.439
3 POINT FG-ATT	236-579	219-587
3-point FG pct	.408	.373
3-pt FG made per game	7.9	7.3
FREE THROWS-ATT	487-669	363-491
Free throw pct	.728	.739
F-Throws made per game	16.2	12.1
REBOUNDS	1090	977
Rebounds per game	36.3	32.6
Rebounding margin	+3.8	-
ASSISTS	523	435
Assists per game	17.4	14.5
TURNOVERS	312	317
Turnovers per game	10.4	10.6
Turnover margin	+0.2	-
Assist/turnover ratio	1.7	1.4
STEALS	168	177
Steals per game	5.6	5.9
BLOCKS	95	105
Blocks per game	3.2	3.5
WINNING STREAK	3	-
Home win streak	2	-
ATTENDANCE	168033	108292
Home games-Avg/Game	20-8402	8-12710
Neutral site-Avg/Game	-	2-3308

Score by Periods	1st	2nd	ОТ	OT2	Totals
Notre Dame	1128	1203	12	10	2353
Opponents	955	1149	12	12	2128

2009-10 Notre Dame Men's Basketball Notre Dame Team Game-by-Game Comparison (as of Mar 03, 2010) All games

Opponent	1st	2nd	Score	Mar	Total FG	FG Pct	3-Pointers	3FG Pct	Free Throws	FT Pct	Rebo	unds	Assist	T/Over	Block	Steal	Fouls
NORTH FLORIDA	47/16	39/49	86-65	+21	28-50/27-55	.560/.491	14-25/7-15	.560/.467	16-19/4-5	.842/.800	29/22	+7	21/16	11/12	4/1	7/6	8/14
ST. FRANCIS (PA)	45/38	50/34	95-72	+23	34-61/26-54	.557/.481	12-23/13-19	.522/.684	15-22/7-10	.682/.700	40/21	+19	20/16	13/16	4/1	8/7	13/24
LONG BEACH STATE	37/35	45/27	82-62	+20	33-57/26-63	.579/.413	6-15/4-15	.400/.267	10-14/6-11	.714/.545	32/33	(1)	19/13	16/17	1/0	8/9	11/15
LIBERTY	47/39	44/33	91-72	+19	31-65/25-51	.477/.490	6-16/7-18	.375/.389	23-33/15-20	.697/.750	38/32	+6	15/12	10/19	1/3	14/4	19/22
KENNESAW STATE	33/24	47/38	80-62	+18	27-59/24-67	.458/.358	6-17/9-28	.353/.321	20-33/5-8	.606/.625	53/31	+22	19/13	12/7	3/1	2/6	12/22
Northwestern	27/30	31/42	58-72	(14)	20-63/24-56	.317/.429	7-31/10-25	.226/.400	11-15/14-16	.733/.875	43/36	+7	15/17	7/5	3/6	3/6	19/16
St. Louis	27/24	37/28	64-52	+12	22-44/21-62	.500/.339	3-9/3-17	.333/.176	17-25/7-9	.680/.778	37/33	+4	14/8	15/10	6/1	5/8	12/18
IDAHO STATE	40/37	40/33	80-70	+10	32-58/26-51	.552/.510	6-14/6-13	.429/.462	10-16/12-15	.625/.800	31/23	+8	14/16	7/11	1/2	5/3	14/13
UCF	41/41	49/31	90-72	+18	32-58/29-57	.552/.509	5-17/5-13	.294/.385	21-25/9-14	.840/.643	32/28	+4	19/13	9/13	3/1	7/7	14/22
IUPUI	45/22	48/48	93-70	+23	34-63/24-61	.540/.393	10-23/7-18	.435/.389	15-23/15-17	.652/.882	41/32	+9	22/10	10/12	10/1	6/7	14/20
LOYOLA MARYMOUNT	45/44	40/43	85-87	(2)	29-64/33-64	.453/.516	10-22/6-16	.455/.375	17-24/15-20	.708/.750	33/40	(7)	20/17	6/8	1/5	3/1	14/19
UCLA	40/36	44/37	84-73	+11	30-59/28-57	.508/.491	9-17/9-18	.529/.500	15-19/8-12	.789/.667	36/27	+9	18/16	12/11	0/3	7/11	11/17
BUCKNELL	49/22	52/47	101-69	+32	37-61/25-73	.607/.342	11-21/9-26	.524/.346	16-18/10-16	.889/.625	46/30	+16	28/12	17/9	9/2	3/10	16/16
PROVIDENCE	53/32	40/46	93-78	+15	31-65/31-76	.477/.408	11-22/7-26	.500/.269	20-33/9-13	.606/.692	48/41	+7	21/9	13/11	4/6	5/5	13/23
Connecticut	32/34	38/48	70-82	(12)	28-70/30-60	.400/.500	8-22/3-12	.364/.250	6-8/19-23	.750/.826	35/42	(7)	17/22	12/13	1/11	8/6	20/13
USF	33/33	41/40	74-73	+1	25-61/27-51	.410/.529	7-16/5-13	.438/.385	17-20/14-17	.850/.824	34/30	+4	14/9	9/11	2/8	3/6	14/14
WEST VIRGINIA	45/25	25/43	70-68	+2	23-43/27-72	.535/.375	7-13/12-37	.538/.324	17-24/2-4	.708/.500	32/39	(7)	21/19	9/5	2/1	2/5	13/19
Cincinnati	32/25	26/35	58-60	(2)	22-54/21-65	.407/.323	5-17/5-21	.294/.238	9-19/13-18	.474/.722	31/50	(19)	10/7	5/8	2/0	5/2	15/17
SYRACUSE	32/39	39/45	71-84	(13)	26-67/26-53	.388/.491	8-30/8-17	.267/.471	11-13/24-31	.846/.774	35/38	(3)	22/19	11/11	1/5	4/5	23/14
DEPAUL	37/27	50/50	87-77	+10	26-59/31-68	.441/.456	7-18/10-26	.389/.385	28-37/5-8	.757/.625	42/35	+7	22/14	2/5	2/5	2/2	11/25
Villanova	40/41	32/49	72-90	(18)	23-51/29-60	.451/.483	7-22/10-24	.318/.417	19-30/22-28	.633/.786	33/37	(4)	18/20	14/11	6/2	6/7	22/23
Rutgers	35/33	38/41	73-74	(1)	28-68/24-60	.412/.400	8-19/8-22	.421/.364	9-10/18-26	.900/.692	37/46	(9)	15/10	7/12	1/8	9/5	20/11
CINCINNATI	40/27	43/38	83-65	+18	29-61/21-55	.475/.382	7-20/7-28	.350/.250	18-24/16-20	.750/.800	41/32	+9	25/14	9/10	1/3	3/5	17/21
USF	34/34	31/28	65-62	+3	21-51/24-58	.412/.414	6-15/4-14	.400/.286	17-21/10-20	.810/.500	39/32	+7	12/17	8/5	4/4	2/7	15/18
Seton Hall	39/49	48/41	87-90	(3)	27-50/33-60	.540/.550	10-19/12-19	.526/.632	23-27/12-19	.852/.632	32/25	+7	14/23	14/8	1/5	4/9	18/19
ST. JOHN'S	34/37	34/32	68-69	(1)	20-43/24-50	.465/.480	9-17/10-20	.529/.500	19-25/11-15	.760/.733	28/27	+1	14/20	13/11	2/2	4/6	15/22
LOUISVILLE	36/37	31/30	89-91	(2)	28-59/24-55	.475/.436	10-24/8-17	.417/.471	23-29/35-40	.793/.875	34/34	-	14/12	14/15	6/7	10/5	28/26
PITTSBURGH	35/27	33/26	68-53	+15	22-44/23-55	.500/.418	10-18/4-18	.556/.222	14-18/3-7	.778/.429	34/25	+9	16/13	8/4	4/3	3/6	9/18
Georgetown	31/27	47/37	78-64	+14	28-49/23-45	.571/.511	8-22/8-18	.364/.444	14-18/10-14	.778/.714	29/20	+9	16/15	12/12	7/3	10/7	13/14
CONNECTICUT	17/20	41/30	58-50	+8	19-52/17-48	.365/.354	3-15/3-14	.200/.214	17-27/13-15	.630/.867	35/36	(1)	8/13	7/15	3/5	10/4	13/22

Note: Game totals are displayed in the format TEAM/OPPONENT for each category

2009-10 Notre Dame Men's Basketball Notre Dame Points-Rebounds-Assists (as of Mar 03, 2010) All games

Quant	Data	6		01	03	05	20	21	23	32
Opponent	Date	Score		NASH, TYRON	JACKSON,TO	KOPKO,TOM	PEOPLES,JO		HANSBROUGH	
NORTH FLORIDA	11-14-09 11-16-09	86-65	W	4-3-1 11-3-0	9-2-7 9-7-9	0-0-0 DNP	11-3-3 4-1-0	13-4-0 17-5-2	19-2-4 18-4-7	2-0-0 2-0-0
ST. FRANCIS (PA) LONG BEACH STATE	11-10-09	95-72 82-62	W	6-3-2	13-4-4	DNP	10-4-3	17-5-2	10-4-7	0-0-0
LIBERTY	11-22-09	91-72	W	12-2-1	9-4-4	2-0-0	8-1-3	12-2-2	6-2-2	4-4-0
KENNESAW STATE	11-24-09	80-62	W	3-4-3	8-5-5	0-0-0	8-3-1	14-2-0	5-2-4	1-1-0
vs Northwestern	11-27-09	58-72	L	2-5-1	11-2-4	0-0-0	0-2-3	13-5-1	4-4-5	0-0-0
vs St. Louis	11-28-09	64-52	W	6-10-1	7-2-2	DNP	5-6-2	12-4-0	14-3-5	DNP
IDAHO STATE	12-1-09	80-70	W	7-4-1	8-1-3	0-0-0	0-0-4	9-4-0	14-3-3	4-0-0
UCF	12-6-09	90-72	W	7-5-1	4-2-9	0-0-0	0-1-1	31-4-2	11-1-4	0-0-0
	12-9-09 12-12-09	93-70 85-87	W	8-5-1 13-9-3	5-2-4 7-1-5	3-0-0 DNP	6-6-3 0-0-0	18-2-3 23-5-1	22-3-5 14-3-9	5-1-0 DNP
LOYOLA MARYMOUNT	12-12-09	85-87	L W	13-9-3	10-6-7	DNP	9-3-1	17-5-2	14-3-9	DNP
BUCKNELL	12-13-03	101-69		5-7-2	6-2-2	3-0-0	7-3-6	15-4-2	16-2-5	12-0-2
PROVIDENCE	12-30-09	93-78	Ŵ	8-8-0	11-2-7	DNP	23-6-2	22-7-1	10-8-10	DNP
at Connecticut	1-2-10	70-82	L	11-8-2	6-3-8	DNP	0-1-1	8-4-1	14-3-2	0-1-1
at USF	1-5-10	74-73	W	11-7-2	11-3-3	DNP	0-1-1	10-4-3	3-2-3	DNP
WEST VIRGINIA	1-9-10	70-68	W	13-6-1	5-2-7	DNP	0-1-1	17-8-2	6-9-10	5-0-0
at Cincinnati	1-16-10	58-60	L	0-0-1	12-3-3	DNP	3-1-0	16-8-0	8-1-5	0-1-0
SYRACUSE	1-18-10	71-84	L	1-2-0	2-1-15	DNP	0-2-0	26-2-3	9-1-2	DNP
DEPAUL at Villanova	1-23-10 1-27-10	87-77 72-90	W	13-10-2 12-6-2	5-2-7 6-0-7	DNP DNP	0-0-1 8-3-2	30-6-3 16-5-2	15-10-7 7-1-2	0-1-0 2-0-1
at Rutgers	1-30-10	72-90	L	6-1-2	11-6-3	DNP	0-3-2 2-1-1	17-10-2	18-5-5	0-0-0
CINCINNATI	2-4-10	83-65	W	4-6-1	1-3-8	DNP	2-1-1	22-3-4	12-8-9	3-0-0
USF	2-7-10	65-62	W	5-8-1	18-2-4	DNP	2-1-1	8-4-2	13-6-2	DNP
at Seton Hall	2-11-10	87-90	L	13-6-1	25-0-6	DNP	0-2-1	18-8-2	10-3-1	3-0-0
ST. JOHN'S	2-14-10	68-69	L	16-3-4	8-5-3	DNP	0-1-0	24-6-1	13-4-3	2-0-0
at LOUISVILLE	2-17-10	89-91	L	4-4-3	19-3-7	DNP	3-0-0	29-5-0	21-8-3	0-0-0
PITTSBURGH	2-24-10	68-53	W	13-7-3	14-2-7	DNP	3-0-0	17-5-1	15-9-4	DNP
at Georgetown	2-27-10	78-64	W	8-6-3	9-1-3	DNP	0-0-0	19-4-3	21-3-4	DNP
CONNECTICUT	3-3-10	58-50	W	5-3-2	22-3-2	DNP	0-0-0	10-4-1	6-4-1	0-0-0
Opponent	Data	Scoro			34 SCOTT CARL	41 ANIDDEE TIM		45 COOLEV IAC		
	Date	Score		BROGHAMME	SCOTT,CARL	ANDREE,TIM	HARANGODY,	COOLEY, JAC	-	
NORTH FLORIDA	11-14-09	86-65	W	BROGHAMME 5-2-0	SCOTT,CARL 4-1-1	ANDREE,TIM 0-0-0	HARANGODY, 19-7-4	COOLEY, JAC 0-2-1	-	
NORTH FLORIDA ST. FRANCIS (PA)	11-14-09 11-16-09	86-65 95-72	W W	BROGHAMME 5-2-0 2-0-0	SCOTT,CARL 4-1-1 5-4-0	ANDREE,TIM 0-0-0 DNP	HARANGODY, 19-7-4 27-9-2	COOLEY,JAC 0-2-1 0-1-0	-	
NORTH FLORIDA ST. FRANCIS (PA) LONG BEACH STATE	11-14-09 11-16-09 11-19-09	86-65 95-72 82-62	W W W	BROGHAMME 5-2-0 2-0-0 0-0-0	SCOTT,CARL 4-1-1 5-4-0 2-0-0	ANDREE,TIM 0-0-0 DNP DNP	HARANGODY, 19-7-4 27-9-2 29-12-2	COOLEY,JAC 0-2-1 0-1-0 0-0-0	-	
NORTH FLORIDA ST. FRANCIS (PA) LONG BEACH STATE LIBERTY	11-14-09 11-16-09 11-19-09 11-22-09	86-65 95-72 82-62 91-72	W W	BROGHAMME 5-2-0 2-0-0	SCOTT,CARL 4-1-1 5-4-0 2-0-0 4-6-2	ANDREE,TIM 0-0-0 DNP DNP 0-0-0	HARANGODY, 19-7-4 27-9-2 29-12-2 32-9-1	COOLEY,JAC 0-2-1 0-1-0 0-0-0 2-3-0		
NORTH FLORIDA ST. FRANCIS (PA) LONG BEACH STATE	11-14-09 11-16-09 11-19-09 11-22-09 11-24-09 11-27-09	86-65 95-72 82-62 91-72 80-62 58-72	W W W	BROGHAMME 5-2-0 2-0-0 0-0-0 0-3-0 1-1-0 0-0-0	SCOTT,CARL 4-1-1 5-4-0 2-0-0 4-6-2 7-11-2 7-8-1	ANDREE,TIM 0-0-0 DNP DNP 0-0-0 2-2-0 DNP	HARANGODY, 19-7-4 27-9-2 29-12-2 32-9-1 29-15-4 21-9-0	COOLEY,JAC 0-2-1 0-1-0 0-0-0 2-3-0 2-4-0 0-1-0	-	
NORTH FLORIDA ST. FRANCIS (PA) LONG BEACH STATE LIBERTY KENNESAW STATE vs Northwestern vs St. Louis	11-14-09 11-16-09 11-19-09 11-22-09 11-24-09 11-24-09 11-27-09 11-28-09	86-65 95-72 82-62 91-72 80-62 58-72 64-52	W W W W	BROGHAMME 5-2-0 2-0-0 0-0-0 0-3-0 1-1-0 0-0-0 DNP	SCOTT,CARL 4-1-1 5-4-0 2-0-0 4-6-2 7-11-2 7-8-1 2-2-1	ANDREE,TIM 0-0-0 DNP 0-0-0 2-2-0 DNP DNP	HARANGODY, 19-7-4 27-9-2 29-12-2 32-9-1 29-15-4 29-15-4 21-9-0 18-9-3	COOLEY,JAC 0-2-1 0-1-0 0-0-0 2-3-0 2-4-0 0-1-0 DNP	-	
NORTH FLORIDA ST. FRANCIS (PA) LONG BEACH STATE LIBERTY KENNESAW STATE vs Northwestern vs St. Louis IDAHO STATE	11-14-09 11-16-09 11-19-09 11-22-09 11-24-09 11-24-09 11-27-09 11-28-09 12-1-09	86-65 95-72 82-62 91-72 80-62 58-72 64-52 80-70	W W W W L W W	BROGHAMME 5-2-0 2-0-0 0-0-0 0-3-0 1-1-0 0-0-0 DNP 3-3-1	SCOTT,CARL 4-1-1 5-4-0 2-0-0 4-6-2 7-11-2 7-8-1 2-2-1 8-2-1	ANDREE,TIM 0-0-0 DNP 0-0-0 2-2-0 DNP DNP 0-0-0	HARANGODY, 19-7-4 27-9-2 29-12-2 32-9-1 29-15-4 29-15-4 21-9-0 18-9-3 27-12-1	COOLEY,JAC 0-2-1 0-1-0 2-3-0 2-3-0 2-4-0 0-1-0 DNP 0-0-0	- 	
NORTH FLORIDA ST. FRANCIS (PA) LONG BEACH STATE LIBERTY KENNESAW STATE vs Northwestern vs St. Louis IDAHO STATE UCF	11-14-09 11-16-09 11-19-09 11-22-09 11-24-09 11-24-09 11-27-09 11-28-09 12-1-09 12-6-09	86-65 95-72 82-62 91-72 80-62 58-72 64-52 80-70 90-72	W W W W L W W W	BROGHAMME 5-2-0 2-0-0 0-0-0 0-3-0 1-1-0 0-0-0 DNP 3-3-1 2-1-0	SCOTT,CARL 4-1-1 5-4-0 2-0-0 4-6-2 7-11-2 7-8-1 2-2-1 8-2-1 8-2-1 6-7-1	ANDREE,TIM 0-0-0 DNP 0-0-0 2-2-0 DNP DNP DNP 0-0-0 0-0-0	HARANGODY, 19-7-4 27-9-2 29-12-2 32-9-1 29-15-4 29-15-4 21-9-0 18-9-3 27-12-1 29-7-1	COOLEY,JAC 0-2-1 0-1-0 2-3-0 2-4-0 0-1-0 DNP 0-0-0 0-0-0	-	
NORTH FLORIDA ST. FRANCIS (PA) LONG BEACH STATE LIBERTY KENNESAW STATE vs Northwestern vs St. Louis IDAHO STATE UCF IUPUI	11-14-09 11-16-09 11-19-09 11-22-09 11-24-09 11-27-09 11-28-09 12-1-09 12-6-09 12-9-09	86-65 95-72 82-62 91-72 80-62 58-72 64-52 80-70 90-72 93-70	W W W U U W W W W W	BROGHAMME 5-2-0 2-0-0 0-0-0 0-3-0 1-1-0 0-0-0 DNP 3-3-1 2-1-0 4-0-1	SCOTT,CARL 4-1-1 5-4-0 2-0-0 4-6-2 7-11-2 7-8-1 2-2-1 8-2-1 8-2-1 6-7-1 4-4-1	ANDREE,TIM 0-0-0 DNP 0-0-0 2-2-0 DNP DNP 0-0-0 0-0-0 0-0-0 0-1-0	HARANGODY, 19-7-4 27-9-2 29-12-2 32-9-1 29-15-4 21-9-0 18-9-3 27-12-1 29-7-1 16-11-4	COOLEY,JAC 0-2-1 0-1-0 2-3-0 2-4-0 0-1-0 DNP 0-0-0 0-0-0 0-0-0 2-2-0	- 	
NORTH FLORIDA ST. FRANCIS (PA) LONG BEACH STATE LIBERTY KENNESAW STATE vs Northwestern vs St. Louis IDAHO STATE UCF IUPUI LOYOLA MARYMOUNT	11-14-09 11-16-09 11-19-09 11-22-09 11-24-09 11-27-09 11-28-09 12-109 12-6-09 12-9-09 12-12-09	86-65 95-72 82-62 91-72 80-62 58-72 64-52 80-70 90-72 93-70 85-87	W W W U U W W W W U U	BROGHAMME 5-2-0 2-0-0 0-0-0 0-3-0 1-1-0 0-0-0 DNP 3-3-1 2-1-0 4-0-1 DNP	SCOTT,CARL 4-1-1 5-4-0 2-0-0 4-6-2 7-11-2 7-8-1 2-2-1 8-2-1 8-2-1 6-7-1 4-4-1 4-1-0	ANDREE,TIM 0-0-0 DNP DNP 0-0-0 2-2-0 DNP DNP 0-0-0 0-0-0 0-0-0 0-1-0 DNP	HARANGODY, 19-7-4 27-9-2 29-12-2 32-9-1 29-15-4 21-9-0 18-9-3 27-12-1 29-7-1 16-11-4 24-11-2	COOLEY,JAC 0-2-1 0-1-0 0-0-0 2-3-0 2-4-0 0-1-0 DNP 0-0-0 0-0-0 0-0-0 2-2-0 DNP	- 	
NORTH FLORIDA ST. FRANCIS (PA) LONG BEACH STATE LIBERTY KENNESAW STATE vs Northwestern vs St. Louis IDAHO STATE UCF IUPUI LOYOLA MARYMOUNT UCLA	11-14-09 11-16-09 11-19-09 11-22-09 11-24-09 11-27-09 11-28-09 12-1-09 12-6-09 12-6-09 12-9-09 12-12-09 12-19-09	86-65 95-72 82-62 91-72 80-62 58-72 64-52 80-70 90-72 93-70 85-87 84-73	W W W W W W W W W W W	BROGHAMME 5-2-0 2-0-0 0-0-0 0-3-0 1-1-0 0-0-0 DNP 3-3-1 2-1-0 4-0-1 DNP DNP DNP	SCOTT,CARL 4-1-1 5-4-0 2-0-0 4-6-2 7-11-2 7-8-1 2-2-1 8-2-1 6-7-1 4-4-1 4-4-1 4-1-0 0-3-1	ANDREE,TIM 0-0-0 DNP DNP 0-0-0 2-2-0 DNP DNP 0-0-0 0-0-0 0-0-0 0-1-0 DNP DNP	HARANGODY, 19-7-4 27-9-2 29-12-2 32-9-1 29-15-4 21-9-0 18-9-3 27-12-1 29-7-1 16-11-4 24-11-2 23-7-1	COOLEY,JAC 0-2-1 0-1-0 2-3-0 2-4-0 0-1-0 DNP 0-0-0 0-0-0 0-0-0 2-2-0 DNP DNP	- 	
NORTH FLORIDA ST. FRANCIS (PA) LONG BEACH STATE LIBERTY KENNESAW STATE vs Northwestern vs St. Louis IDAHO STATE UCF IUPUI LOYOLA MARYMOUNT UCLA BUCKNELL	11-14-09 11-16-09 11-19-09 11-22-09 11-24-09 11-27-09 11-28-09 12-109 12-6-09 12-9-09 12-12-09	86-65 95-72 82-62 91-72 80-62 58-72 64-52 80-70 90-72 93-70 85-87 84-73 101-69	W W W W W W W W W W W	BROGHAMME 5-2-0 2-0-0 0-0-0 0-3-0 1-1-0 0-0-0 DNP 3-3-1 2-1-0 4-0-1 DNP	SCOTT,CARL 4-1-1 5-4-0 2-0-0 4-6-2 7-11-2 7-8-1 2-2-1 8-2-1 8-2-1 6-7-1 4-4-1 4-1-0	ANDREE,TIM 0-0-0 DNP DNP 0-0-0 2-2-0 DNP DNP 0-0-0 0-0-0 0-0-0 0-1-0 DNP	HARANGODY, 19-7-4 27-9-2 29-12-2 32-9-1 29-15-4 21-9-0 18-9-3 27-12-1 29-7-1 16-11-4 24-11-2 23-7-1 20-11-5	COOLEY,JAC 0-2-1 0-1-0 0-0-0 2-3-0 2-4-0 0-1-0 DNP 0-0-0 0-0-0 0-0-0 2-2-0 DNP		
NORTH FLORIDA ST. FRANCIS (PA) LONG BEACH STATE LIBERTY KENNESAW STATE vs Northwestern vs St. Louis IDAHO STATE UCF IUPUI LOYOLA MARYMOUNT UCLA	11-14-09 11-16-09 11-19-09 11-22-09 11-24-09 11-27-09 11-28-09 12-109 12-6-09 12-9-09 12-12-09 12-12-09 12-12-09 12-22-09 12-209 12-30-09 1-2-10	86-65 95-72 82-62 91-72 80-62 58-72 64-52 80-70 90-72 93-70 85-87 84-73 101-69 93-78 70-82	W W W U W W W W W W W W W	BROGHAMME 5-2-0 2-0-0 0-0-0 0-3-0 1-1-0 0-0-0 DNP 3-3-1 2-1-0 4-0-1 DNP DNP DNP 5-3-0 DNP 0-0-0	SCOTT,CARL 4-1-1 5-4-0 2-0-0 4-6-2 7-11-2 7-8-1 2-2-1 8-2-1 6-7-1 4-4-1 4-1-0 0-3-1 5-5-3 0-0-0 0-1-2	ANDREE,TIM 0-0-0 DNP 0-0-0 2-2-0 DNP 0-0-0 0-0-0 0-0-0 0-1-0 DNP DNP 2-0-1 DNP 2-0-1 DNP	HARANGODY, 19-7-4 27-9-2 29-12-2 32-9-1 29-15-4 21-9-0 18-9-3 27-12-1 29-7-1 16-11-4 24-11-2 23-7-1	COOLEY,JAC 0-2-1 0-1-0 2-3-0 2-4-0 0-1-0 DNP 0-0-0 0-0-0 2-2-0 DNP DNP DNP 5-8-0 DNP 0-0-0		
NORTH FLORIDA ST. FRANCIS (PA) LONG BEACH STATE LIBERTY KENNESAW STATE vs Northwestern vs St. Louis IDAHO STATE UCF IUPUI LOYOLA MARYMOUNT UCLA BUCKNELL PROVIDENCE at Connecticut at USF	11-14-09 11-16-09 11-19-09 11-22-09 11-24-09 11-27-09 11-28-09 12-1-09 12-109 12-19-09 12-19-09 12-19-09 12-22-09 12-209 12-209 1-2-10 1-5-10	86-65 95-72 82-62 91-72 80-62 58-72 64-52 80-70 90-72 93-70 85-87 84-73 101-69 93-78 70-82 74-73	W W W W W W W W U U W W W W U U W	BROGHAMME 5-2-0 2-0-0 0-0-0 0-3-0 1-1-0 0-0-0 DNP 3-3-1 2-1-0 4-0-1 DNP 5-3-0 DNP 0-0-0 DNP 0-0-0 DNP	SCOTT,CARL 4-1-1 5-4-0 2-0-0 4-6-2 7-11-2 7-8-1 2-2-1 8-2-1 6-7-1 4-2-1 6-7-1 4-4-1 4-1-0 0-3-1 5-5-3 0-0-0 0-1-2 3-5-1	ANDREE,TIM 0-0-0 DNP 0-0-0 2-2-0 DNP 0-0-0 0-0-0 0-0-0 0-1-0 DNP DNP 2-0-1 DNP 2-0-1 DNP 2-0-1 DNP	HARANGODY, 19-7-4 27-9-2 29-12-2 32:9-1 29-15-4 21-9-0 18-9-3 27-12-1 29-7-1 16-11-4 24-11-2 23-7-1 20-11-5 19-13-1 31-9-0 36-6-1	COOLEY,JAC 0-2-1 0-1-0 2-3-0 2-4-0 0-1-0 DNP 0-0-0 0-0-0 2-2-0 DNP DNP DNP 5-8-0 DNP 0-0-0 DNP DNP 0-0-0 DNP DNP 0-0-0 DNP DNP DNP DNP DNP DNP DNP DNP		
NORTH FLORIDA ST. FRANCIS (PA) LONG BEACH STATE LIBERTY KENNESAW STATE vs Northwestern vs St. Louis IDAHO STATE UCF IUPUI LOYOLA MARYMOUNT UCLA BUCKNELL PROVIDENCE at Connecticut at USF WEST VIRGINIA	11-14-09 11-16-09 11-19-09 11-22-09 11-24-09 11-27-09 11-28-09 12-1-09 12-1-09 12-6-09 12-12-09 12-12-09 12-12-09 12-12-09 12-22-09 12-30-09 1-2-10 1-5-10 1-9-10	86-65 95-72 82-62 91-72 80-62 58-72 64-52 80-70 90-72 93-70 85-87 84-73 101-69 93-78 70-82 74-73 70-68	W W W W W W W W W W W W W W W W W	BROGHAMME 5-2-0 2-0-0 0-0-0 0-3-0 1-1-0 0-0-0 DNP 3-3-1 2-1-0 4-0-1 DNP DNP 5-3-0 DNP 5-3-0 DNP 0-0-0 DNP 0-0-0 DNP	SCOTT,CARL 4-1-1 5-4-0 2-0-0 4-6-2 7-11-2 7-8-1 2-2-1 8-2-1 6-7-1 4-2-1 6-7-1 4-4-1 4-1-0 0-3-1 5-5-3 0-0-0 0-1-2 3-5-1 DNP	ANDREE,TIM 0-0-0 DNP 0-0-0 2-2-0 DNP DNP 0-0-0 0-0-0 0-0-0 0-1-0 DNP DNP DNP 2-0-1 DNP DNP DNP DNP DNP DNP	HARANGODY, 19-7-4 27-9-2 29-12-2 32:9-1 29-15-4 21-9-0 18-9-3 27-12-1 29-7-1 16-11-4 24-11-2 23-7-1 20-11-5 10-13-1 31-9-0 36-6-1 24-5-0	COOLEY,JAC 0-2-1 0-0-0 2-3-0 2-3-0 2-4-0 0-1-0 DNP 0-0-0 0-0-0 2-2-0 DNP DNP 5-8-0 DNP 5-8-0 DNP 0-0-0 DNP 0-0-0 DNP		
NORTH FLORIDA ST. FRANCIS (PA) LONG BEACH STATE LIBERTY KENNESAW STATE vs Northwestern vs St. Louis IDAHO STATE UCF IUPUI LOYOLA MARYMOUNT UCLA BUCKNELL PROVIDENCE at Connecticut at USF WEST VIRGINIA at Cincinnati	11-14-09 11-16-09 11-19-09 11-22-09 11-24-09 11-27-09 11-28-09 12-1-09 12-6-09 12-9-09 12-12-09 12-12-09 12-12-09 12-12-09 12-22-09 12-30-09 12-30-09 1-2-10 1-5-10 1-9-10 1-16-10	86-65 95-72 82-62 91-72 80-62 58-72 64-52 80-70 90-72 93-70 85-87 84-73 101-69 93-78 70-82 74-73 70-68 58-60	W W W W W W W W W W W W W W W W U L	BROGHAMME 5-2-0 2-0-0 0-0-0 0-3-0 1-1-0 0-0-0 DNP 3-3-1 2-1-0 4-0-1 DNP DNP 5-3-0 DNP 0-0-0 DNP 0-0-0 DNP 0-0-0 DNP 0-0-0 DNP	SCOTT,CARL 4-1-1 5-4-0 2-0-0 4-6-2 7-11-2 7-8-1 2-2-1 8-2-1 8-2-1 6-7-1 4-4-1 4-4-1 4-4-1 4-1-0 0-3-1 5-5-3 0-0-0 0-1-2 3-5-1 DNP 5-3-0	ANDREE,TIM 0-0-0 DNP 0-0-0 2-2-0 DNP 0-0-0 0-0-0 0-0-0 0-1-0 DNP 0NP 2-0-1 0NP DNP DNP DNP DNP DNP DNP DNP DNP	HARANGODY, 19-7-4 27-9-2 29-12-2 32-9-1 29-15-4 21-9-0 18-9-3 27-12-1 29-7-1 16-11-4 24-11-2 23-7-1 20-11-5 19-13-1 31-9-0 36-6-1 24-5-0 14-11-1	COOLEY,JAC 0-2-1 0-1-0 2-3-0 2-4-0 0-1-0 DNP 0-0-0 0-0-0 2-2-0 DNP 5-8-0 DNP 5-8-0 DNP 0-0-0 DNP 0-0-0 DNP 0-0-0 DNP		
NORTH FLORIDA ST. FRANCIS (PA) LONG BEACH STATE LIBERTY KENNESAW STATE vs Northwestern vs St. Louis IDAHO STATE UCF IUPUI LOYOLA MARYMOUNT UCLA BUCKNELL PROVIDENCE at Connecticut at USF WEST VIRGINIA at Cincinnati SYRACUSE	11-14-09 11-16-09 11-19-09 11-22-09 11-24-09 11-27-09 11-28-09 12-1-09 12-6-09 12-9-09 12-12-09 12-12-09 12-19-09 12-22-09 12-30-09 1-2-10 1-2-10 1-9-10 1-16-10 1-18-10	86-65 95-72 82-62 91-72 80-62 58-72 64-52 80-70 90-72 93-70 85-87 84-73 101-69 93-78 70-68 74-73 70-68 58-60 71-84	W W W W W W W W W W W W W W W U L L	BROGHAMME 5-2-0 2-0-0 0-0-0 0-3-0 1-1-0 0-0-0 DNP 3-3-1 2-1-0 4-0-1 DNP DNP 5-3-0 DNP 0-0-0 DNP DNP DNP DNP DNP DNP DNP DNP	SCOTT,CARL 4-1-1 5-4-0 2-0-0 4-6-2 7-11-2 7-8-1 2-2-1 8-2-1 6-7-1 4-4-1 4-4-1 4-4-1 4-1-0 0-3-1 5-5-3 0-0-0 0-1-2 3-5-1 DNP 5-3-0 2-9-2	ANDREE,TIM 0-0-0 DNP DNP 0-0-0 2-2-0 DNP DNP 0-0-0 0-0-0 0-1-0 DNP DNP 2-0-1 DNP 2-0-1 DNP DNP DNP DNP DNP DNP DNP DNP	HARANGODY, 19-7-4 27-9-2 29-12-2 32-9-1 29-15-4 21-9-0 18-9-3 27-12-1 29-7-1 16-11-4 29-7-1 16-11-4 24-11-2 23-7-1 20-11-5 19-13-1 31-9-0 36-6-1 24-5-0 14-11-1 31-14-0	COOLEY,JAC 0-2-1 0-1-0 2-3-0 2-4-0 0-1-0 DNP 0-0-0 0-0-0 0-0-0 2-2-0 DNP DNP 5-8-0 DNP 5-8-0 DNP 0-0-0 DNP 0-0-0 DNP 0-0-0 DNP		
NORTH FLORIDA ST. FRANCIS (PA) LONG BEACH STATE LIBERTY KENNESAW STATE vs Northwestern vs St. Louis IDAHO STATE UCF IUPUI LOYOLA MARYMOUNT UCLA BUCKNELL PROVIDENCE at Connecticut at USF WEST VIRGINIA at Cincinnati SYRACUSE DEPAUL	11-14-09 11-16-09 11-19-09 11-22-09 11-24-09 11-27-09 11-28-09 12-1-09 12-6-09 12-9-09 12-12-09 12-19-09 12-22-09 12-209 12-209 12-209 12-209 12-30-09 1-2-10 1-5-10 1-5-10 1-16-10 1-18-10 1-23-10	86-65 95-72 82-62 91-72 80-62 58-72 64-52 80-70 90-72 93-70 85-87 84-73 101-69 93-78 70-68 74-73 70-68 58-60 71-84 87-77	W W W W W W W W W W W U U W W U U U U U	BROGHAMME 5-2-0 2-0-0 0-0-0 0-3-0 1-1-0 0-0-0 DNP 3-3-1 2-1-0 4-0-1 DNP DNP 5-3-0 DNP 0-0-0 DNP DNP DNP DNP DNP DNP DNP DNP	SCOTT,CARL 4-1-1 5-4-0 2-0-0 4-6-2 7-11-2 7-8-1 2-2-1 8-2-1 6-7-1 4-4-1 4-4-1 4-1-0 0-3-1 5-5-3 0-0-0 0-1-2 3-5-1 DNP 5-3-0 2-9-2 0-1-0	ANDREE,TIM 0-0-0 DNP DNP 0-0-0 2-2-0 DNP DNP 0-0-0 0-0-0 0-1-0 DNP DNP 2-0-1 DNP DNP DNP DNP DNP DNP DNP DNP	HARANGODY, 19-7-4 27-9-2 29-12-2 32-9-1 29-15-4 21-9-0 18-9-3 27-12-1 29-7-1 16-11-4 24-11-2 23-7-1 20-11-5 19-13-1 31-9-0 36-6-1 24-5-0 14-11-1 31-14-0 24-11-2	COOLEY,JAC 0-2-1 0-0-0 2-3-0 2-4-0 0-1-0 DNP 0-0-0 0-0-0 0-0-0 2-2-0 DNP DNP 5-8-0 DNP 0-0-0 DNP 0-0-0 DNP 0-0-0 DNP 0-0-0 DNP 0-0-0 DNP 0-0-0 DNP 0-0-0 DNP 0-0-0 DNP		
NORTH FLORIDA ST. FRANCIS (PA) LONG BEACH STATE LIBERTY KENNESAW STATE vs Northwestern vs St. Louis IDAHO STATE UCF IUPUI LOYOLA MARYMOUNT UCLA BUCKNELL PROVIDENCE at Connecticut at USF WEST VIRGINIA at Cincinnati SYRACUSE DEPAUL at Villanova	11-14-09 11-16-09 11-19-09 11-22-09 11-24-09 11-27-09 11-28-09 12-1-09 12-109 12-12-09 12-12-09 12-12-09 12-22-09 12-209 12-209 12-209 12-30-09 1-2-10 1-5-10 1-9-10 1-18-10 1-23-10 1-27-10	86-65 95-72 82-62 91-72 80-62 58-72 64-52 80-70 90-72 93-70 85-87 84-73 101-69 93-78 70-82 74-73 70-82 74-73 70-82 74-73 70-86 58-60 51-84 87-77 72-90	W W W W W W W W W W W U U W W U U U U U	BROGHAMME 5-2-0 2-0-0 0-0-0 0-3-0 1-1-0 0-0-0 DNP 3-3-1 2-1-0 4-0-1 DNP DNP 5-3-0 DNP 0-0-0 DNP 0-0-0 DNP DNP DNP DNP DNP DNP DNP DNP	SCOTT,CARL 4-1-1 5-4-0 2-0-0 4-6-2 7-11-2 7-8-1 2-2-1 8-2-1 8-2-1 6-7-1 4-4-1 4-1-0 0-3-1 5-5-3 0-0-0 0-1-2 3-5-1 DNP 5-3-0 2-9-2 0-1-0 0-2-1	ANDREE,TIM 0-0-0 DNP 0-0-0 2-2-0 DNP DNP 0-0-0 0-0-0 0-0-0 0-1-0 DNP DNP DNP DNP DNP DNP DNP DNP	HARANGODY, 19-7-4 27-9-2 29-12-2 32-9-1 29-15-4 21-9-0 18-9-3 27-12-1 29-7-1 16-11-4 24-11-2 23-7-1 20-11-5 19-13-1 31-9-0 36-6-1 24-5-0 14-11-1 31-14-0 24-11-2 21-9-1	COOLEY,JAC 0-2-1 0-1-0 2-3-0 2-4-0 0-1-0 DNP 0-0-0 0-0-0 2-2-0 DNP DNP 5-8-0 DNP 0-0-0 DNP DNP DNP DNP DNP DNP DNP DNP		
NORTH FLORIDA ST. FRANCIS (PA) LONG BEACH STATE LIBERTY KENNESAW STATE vs Northwestern vs St. Louis IDAHO STATE UCF IUPUI LOYOLA MARYMOUNT UCLA BUCKNELL PROVIDENCE at Connecticut at USF WEST VIRGINIA at Cincinnati SYRACUSE DEPAUL	11-14-09 11-16-09 11-19-09 11-22-09 11-24-09 11-27-09 11-28-09 12-1-09 12-6-09 12-9-09 12-12-09 12-19-09 12-22-09 12-209 12-209 12-209 12-209 12-30-09 1-2-10 1-5-10 1-5-10 1-16-10 1-18-10 1-23-10	86-65 95-72 82-62 91-72 80-62 58-72 64-52 80-70 90-72 93-70 85-87 84-73 101-69 93-78 70-68 74-73 70-68 58-60 71-84 87-77	W W W W W W W W W W W U U W W U U U U U	BROGHAMME 5-2-0 2-0-0 0-0-0 0-3-0 1-1-0 0-0-0 DNP 3-3-1 2-1-0 4-0-1 DNP DNP 5-3-0 DNP 0-0-0 DNP DNP DNP DNP DNP DNP DNP DNP	SCOTT,CARL 4-1-1 5-4-0 2-0-0 4-6-2 7-11-2 7-8-1 2-2-1 8-2-1 8-2-1 6-7-1 4-4-1 4-4-1 4-4-1 4-4-1 0-3-1 5-5-3 0-0-0 0-1-2 3-5-1 DNP 5-3-0 2-9-2 0-1-0 0-2-1 0-0-0	ANDREE,TIM 0-0-0 DNP DNP 0-0-0 2-2-0 DNP DNP 0-0-0 0-0-0 0-1-0 DNP DNP 2-0-1 DNP DNP DNP DNP DNP DNP DNP DNP	HARANGODY, 19-7-4 27-9-2 29-12-2 32-9-1 29-15-4 21-9-0 18-9-3 27-12-1 29-7-1 16-11-4 24-11-2 23-7-1 20-11-5 19-13-1 31-9-0 36-6-1 24-5-0 14-11-1 31-14-0 24-11-2	COOLEY,JAC 0-2-1 0-0-0 2-3-0 2-4-0 0-1-0 DNP 0-0-0 0-0-0 0-0-0 2-2-0 DNP DNP 5-8-0 DNP 0-0-0 DNP 0-0-0 DNP 0-0-0 DNP 0-0-0 DNP 0-0-0 DNP 0-0-0 DNP 0-0-0 DNP 0-0-0 DNP		
NORTH FLORIDA ST. FRANCIS (PA) LONG BEACH STATE LIBERTY KENNESAW STATE vs Northwestern vs St. Louis IDAHO STATE UCF IUPUI LOYOLA MARYMOUNT UCLA BUCKNELL PROVIDENCE at Connecticut at USF WEST VIRGINIA at Cincinnati SYRACUSE DEPAUL at Villanova at Rutgers CINCINNATI USF	11-14-09 11-16-09 11-19-09 11-22-09 11-24-09 11-27-09 11-28-09 12-1-09 12-1-09 12-109 12-12-09 12-12-09 12-12-09 12-12-09 12-12-09 12-22-09 12-200 12-200 12-200 1-5-10 1-5-10 1-2-10	86-65 95-72 82-62 91-72 80-62 58-72 64-52 80-70 90-72 93-70 85-87 84-73 101-69 93-78 70-82 74-73 70-68 58-60 71-84 87-77 72-90 73-74 83-65 65-62	W W W W W W W W W U U U U U U L L	BROGHAMME 5-2-0 2-0-0 0-0-0 0-3-0 1-1-0 0-0-0 DNP 3-3-1 2-1-0 4-0-1 DNP 5-3-0 DNP 5-3-0 DNP 0-0-0 DNP DNP DNP DNP DNP DNP DNP DNP	SCOTT,CARL 4-1-1 5-4-0 2-0-0 4-6-2 7-11-2 7-8-1 2-2-1 8-2-1 8-2-1 6-7-1 4-4-1 4-1-0 0-3-1 5-5-3 0-0-0 0-1-2 3-5-1 DNP 5-3-0 2-9-2 0-1-0 0-2-1 0-0-0 2-2-0 0-1-0	ANDREE,TIM 0-0-0 DNP 0-0-0 2-2-0 DNP 0-0-0 0-0-0 0-0-0 0-1-0 DNP DNP 2-0-1 DNP DNP DNP DNP DNP DNP DNP DNP	HARANGODY, 19-7-4 27-9-2 29-12-2 32-9-1 29-15-4 21-9-0 18-9-3 27-12-1 29-7-1 16-11-4 24-11-2 23-7-1 20-71-5 19-13-1 31-9-0 36-6-1 24-5-0 14-11-1 31-14-0 24-51-2 19-7-2 37-14-2 19-75-2 19-15-2	COOLEY,JAC 0-2-1 0-0-0 2-3-0 2-4-0 0-1-0 DNP 0-0-0 0-0-0 2-2-0 DNP DNP 5-8-0 DNP 5-8-0 DNP 0-0-0 DNP 0-0-0 DNP DNP DNP DNP DNP DNP DNP DNP		
NORTH FLORIDA ST. FRANCIS (PA) LONG BEACH STATE LIBERTY KENNESAW STATE vs Northwestern vs St. Louis IDAHO STATE UCF IUPUI LOYOLA MARYMOUNT UCLA BUCKNELL PROVIDENCE at Connecticut at USF WEST VIRGINIA at Cincinnati SYRACUSE DEPAUL at Villanova at Rutgers CINCINNATI USF at Seton Hall	11-14-09 11-16-09 11-19-09 11-22-09 11-24-09 11-27-09 11-28-09 12-1-09 12-6-09 12-12-09 12-12-09 12-12-09 12-12-09 12-12-09 12-22-09 12-209 12-30-09 1-2-10 1-5-10 1-5-10 1-5-10 1-2-10 1-16-10 1-18-10 1-23-10 1-27-10 2-4-10 2-7-10 2-11-10	86-65 95-72 82-62 91-72 80-62 58-72 64-52 80-70 90-72 93-70 85-87 84-73 101-69 93-78 70-82 74-73 70-68 58-60 71-84 87-77 72-90 73-74 83-65 65-62 87-90	W W W W W W W W W W U U W W U L U W W L L W W L L	BROGHAMME 5-2-0 2-0-0 0-0-0 0-3-0 1-1-0 0-0-0 DNP 3-3-1 2-1-0 4-0-1 DNP DNP 5-3-0 DNP 0-0-0 DNP DNP DNP DNP DNP DNP DNP DNP	SCOTT,CARL 4-1-1 5-4-0 2-0-0 4-6-2 7-11-2 7-8-1 2-2-1 8-2-1 8-2-1 8-2-1 6-7-1 4-4-1 4-4-1 4-4-1 4-1-0 0-3-1 5-5-3 0-0-0 0-1-2 3-5-1 DNP 5-3-0 2-9-2 0-1-0 0-2-1 0-0-0 2-2-0 0-1-0 5-4-1	ANDREE,TIM 0-0-0 DNP DNP 0-0-0 2-2-0 DNP DNP 0-0-0 0-0-0 0-1-0 DNP DNP 2-0-1 DNP DNP DNP DNP DNP DNP DNP DNP	HARANGODY, 19-7-4 27-9-2 29-12-2 32-9-1 29-15-4 29-75-4 29-7-1 18-9-3 29-7-1 16-11-4 29-7-1 16-11-4 24-11-2 23-7-1 20-11-5 19-13-1 31-9-0 36-6-1 24-5-0 14-11-1 31-14-0 24-11-2 21-9-1 19-7-2 37-14-2 19-75-2 13-6-2	COOLEY,JAC 0-2-1 0-1-0 2-3-0 2-4-0 0-1-0 DNP 0-0-0 0-0-0 2-2-0 DNP DNP 5-8-0 DNP 5-8-0 DNP 0-0-0 DNP 0-0-0 DNP DNP DNP DNP DNP 0-0-0 DNP 0-0-0 DNP 0-0-0 DNP 0-0-0 0-0-		
NORTH FLORIDA ST. FRANCIS (PA) LONG BEACH STATE LIBERTY KENNESAW STATE vs Northwestern vs St. Louis IDAHO STATE UCF IUPUI LOYOLA MARYMOUNT UCLA BUCKNELL PROVIDENCE at Connecticut at USF WEST VIRGINIA at Cincinnati SYRACUSE DEPAUL at Villanova at Rutgers CINCINNATI USF at Seton Hall ST. JOHN'S	11-14-09 11-16-09 11-19-09 11-22-09 11-24-09 11-27-09 11-28-09 12-109 12-6-09 12-12-09 12-12-09 12-12-09 12-12-09 12-12-09 12-22-09 12-30-09 12-209 12-30-09 12-209 12-30-09 12-209 12-30-09 12-209 12-30-09 12-209 12-30-09 12-209 12-30-09 12-209 12-30-09 12-209 12-30-09 12-209 12-30-09 12-109 12-209 12-209 12-109 12-209 12-209 12-209 12-209 12-30-09 12-209 12-30-09 12-209 12-30-09 12-209 12-209 12-209 12-30-09 12-209 12-30-09 12-209 12-30-09 12-209 12-209 12-209 12-209 12-209 12-209 12-209 12-209 12-30-09 12-209 12-30-09 12-209 12-30-09 12-209 12-209 12-30-09 12-209 12-209 12-209 12-209 12-209 12-209 12-209 12-209 12-209 12-209 12-209 12-30-09 12-209 12-30-09 12-209 12-209 12-30-09 12-209 12-30-09 12-200 1-2-10 2-2-10	86-65 95-72 82-62 91-72 80-62 58-72 64-52 80-70 90-72 93-70 85-87 84-73 101-69 93-78 70-68 58-60 71-84 87-77 72-90 73-74 83-65 565-62 87-90 68-69	W W W W W W W W W W U U W W U L L W W U L L	BROGHAMME 5-2-0 2-0-0 0-0-0 0-3-0 1-1-0 0-0-0 DNP 3-3-1 2-1-0 4-0-1 DNP DNP DNP 5-3-0 DNP DNP DNP DNP DNP DNP DNP DNP	SCOTT,CARL 4-1-1 5-4-0 2-0-0 4-6-2 7-11-2 7-8-1 2-2-1 8-2-1 8-2-1 8-2-1 8-2-1 4-4-1 4-4-1 4-4-1 4-1-0 0-3-1 5-5-3 0-0-0 0-1-2 3-5-1 DNP 5-3-0 2-9-2 0-1-0 0-2-1 0-0-0 2-2-0 0-1-0 5-4-1 5-6-3	ANDREE,TIM 0-0-0 DNP DNP 0-0-0 2-2-0 DNP DNP 0-0-0 0-0-0 0-1-0 DNP DNP 2-0-1 DNP DNP DNP DNP DNP DNP DNP DNP	HARANGODY, 19-7-4 27-9-2 29-12-2 32-9-1 29-15-4 21-9-0 18-9-3 27-12-1 29-7-1 16-11-4 24-11-2 23-7-1 20-11-5 19-13-1 31-9-0 36-6-1 24-5-0 14-11-1 31-14-0 24-11-2 21-9-1 19-7-2 37-14-2 19-7-2 37-14-2 19-75-2 13-6-2 DNP	COOLEY,JAC 0-2-1 0-1-0 2-3-0 2-4-0 0-1-0 DNP 0-0-0 0-0-0 2-2-0 DNP DNP 5-8-0 DNP 5-8-0 DNP 0-0-0 DNP 0-0-0 DNP DNP DNP DNP DNP 0-0-0 DNP DNP 0-0-0 DNP DNP 0-0-0 0-0-0 DNP 0-0-0 0-0-0 DNP 0-0-0 0-0-0 DNP 0-0-0 0-0-0 DNP 0-0-0 0-0-0 DNP 0-0-0 0-0-0 DNP 0-0-0 0-0-0 DNP 0-0-0 0-0-0 DNP 0-0-0 0-0-0 DNP 0-0-0 0-0-0 DNP 0-0-0 0-0-0 DNP		
NORTH FLORIDA ST. FRANCIS (PA) LONG BEACH STATE LIBERTY KENNESAW STATE vs Northwestern vs St. Louis IDAHO STATE UCF IUPUI LOYOLA MARYMOUNT UCLA BUCKNELL PROVIDENCE at Connecticut at USF WEST VIRGINIA at Cincinnati SYRACUSE DEPAUL at Villanova at Rutgers CINCINNATI USF at Seton Hall ST. JOHN'S at LOUISVILLE	11-14-09 11-16-09 11-19-09 11-22-09 11-24-09 11-27-09 11-28-09 12-1-09 12-6-09 12-12-09 12-12-09 12-12-09 12-12-09 12-22-09 12-209 12-209 12-209 12-209 12-209 12-209 12-209 12-10 1-20-09 12-209 12-209 12-209 12-209 12-209 12-209 12-209 12-10 12-10 1-20-01 1-10 1-20-01 2-20-01 2	86-65 95-72 82-62 91-72 80-62 58-72 64-52 80-70 90-72 93-70 85-87 84-73 101-69 93-78 70-68 58-60 71-84 87-77 72-90 73-74 83-65 65-65 87-90 88-99	W W W W W W W W W W U U U U U U U U U U	BROGHAMME 5-2-0 2-0-0 0-0-0 0-3-0 1-1-0 0-0-0 DNP 3-3-1 2-1-0 4-0-1 DNP DNP DNP 5-3-0 DNP 0-0-0 DNP DNP DNP DNP DNP DNP DNP DNP	SCOTT,CARL 4-1-1 5-4-0 2-0-0 4-6-2 7-11-2 7-8-1 2-2-1 8-2-1 6-7-1 4-4-1 4-4-1 4-1-0 0-3-1 5-5-3 0-0-0 0-1-2 3-5-1 DNP 5-3-0 2-9-2 0-1-0 0-2-1 0-0-0 2-2-0 0-1-0 5-4-1 5-6-3 9-6-1	ANDREE,TIM 0-0-0 DNP DNP 0-0-0 2-2-0 DNP DNP 0-0-0 0-0-0 0-1-0 DNP DNP 2-0-1 DNP DNP DNP DNP DNP DNP DNP DNP	HARANGODY, 19-7-4 27-9-2 29-12-2 32-9-1 29-15-4 21-9-0 18-9-3 27-12-1 29-7-1 16-11-4 24-11-2 23-7-1 20-11-5 19-13-1 31-9-0 36-6-1 24-5-0 14-11-1 31-14-0 24-11-2 21-9-1 19-7-2 37-14-2 19-75-2 13-6-2 DNP DNP	COOLEY,JAC 0-2-1 0-1-0 2-3-0 2-4-0 0-1-0 DNP 0-0-0 0-0-0 0-0-0 0-0-0 DNP 5-8-0 DNP 0-0-0 DNP 0-0-0 DNP 0-0-0 DNP DNP 0-0-0 DNP DNP 0-0-0 DNP DNP 0-0-0 DNP DNP 0-0-0 DNP DNP DNP DNP 0-0-0 DNP DNP DNP 0-0-0 DNP DNP 0-0-0 DNP DNP DNP 0-0-0 DNP 0-0-0 DNP DNP 0-0-0 DNP		
NORTH FLORIDA ST. FRANCIS (PA) LONG BEACH STATE LIBERTY KENNESAW STATE vs Northwestern vs St. Louis IDAHO STATE UCF IUPUI LOYOLA MARYMOUNT UCLA BUCKNELL PROVIDENCE at Connecticut at USF WEST VIRGINIA at Cincinnati SYRACUSE DEPAUL at Villanova at Rutgers CINCINNATI USF at Seton Hall ST. JOHN'S at LOUISVILLE PITTSBURGH	11-14-09 11-16-09 11-19-09 11-22-09 11-24-09 11-27-09 11-28-09 12-1-09 12-6-09 12-9-09 12-12-09 12-12-09 12-22-09 12-200 1-5-10 1-5-10 1-5-10 1-26-10 1-26-10 1-26-10 1-26-10 1-27-10 1-26-10 1-27-10 1-27-10 1-27-10 1-27-10 1-27-10 1-27-10 1-27-10 1-27-10 1-27-10 1-27-10 1-27-10 1-27-10 1-27-10 2-41-10 2-7-10 2-41-10 2-7-10 2-7-10 2-71-10 2	86-65 95-72 82-62 91-72 80-62 58-72 64-52 80-70 90-72 93-70 85-87 84-73 101-69 93-78 70-82 74-73 70-82 74-73 70-68 58-60 71-84 87-77 72-90 73-74 83-65 65-62 87-90 68-69 89-91 68-53	W W W W W W W W W W U L L L W W L L L L	BROGHAMME 5-2-0 2-0-0 0-0-0 0-3-0 1-1-0 0-0-0 DNP 3-3-1 2-1-0 4-0-1 DNP DNP DNP 5-3-0 DNP 0-0-0 DNP DNP DNP DNP DNP DNP DNP DNP	SCOTT,CARL 4-1-1 5-4-0 2-0-0 4-6-2 7-11-2 7-8-1 2-2-1 8-2-1 6-7-1 4-4-1 4-1-0 0-3-1 5-5-3 0-0-0 0-1-2 3-5-1 DNP 5-3-0 2-9-2 0-1-0 0-2-1 0-0-0 2-2-0 0-1-0 5-4-1 5-6-3 9-6-1 6-4-1	ANDREE,TIM 0-0-0 DNP DNP 0-0-0 2-2-0 DNP DNP 0-0-0 0-0-0 0-1-0 DNP DNP DNP DNP DNP DNP DNP DNP	HARANGODY, 19-7-4 27-9-2 29-12-2 32-9-1 29-15-4 21-9-0 18-9-3 27-12-1 29-7-1 16-11-4 24-11-2 23-7-1 20-11-5 19-13-1 31-9-0 36-6-1 24-5-0 14-11-1 31-14-0 24-11-2 21-9-1 19-7-2 37-14-2 19-75-2 13-6-2 DNP DNP	COOLEY,JAC 0-2-1 0-1-0 2-3-0 2-4-0 0-1-0 DNP 0-0-0 0-0-0 0-0-0 DNP DNP 0-0-0 DNP 0-0-0 DNP 0-0-0 DNP DNP 0-0-0 DNP DNP 0-0-0 DNP 0-0-0 DNP 0-0-0 DNP 0-0-0 DNP 0-0-0 DNP 0-0-0 DNP 0-0-0 0-0-0 0-0 0-0-0 0-0 0-0 0		
NORTH FLORIDA ST. FRANCIS (PA) LONG BEACH STATE LIBERTY KENNESAW STATE vs Northwestern vs St. Louis IDAHO STATE UCF IUPUI LOYOLA MARYMOUNT UCLA BUCKNELL PROVIDENCE at Connecticut at USF WEST VIRGINIA at Cincinnati SYRACUSE DEPAUL at Villanova at Rutgers CINCINNATI USF at Seton Hall ST. JOHN'S at LOUISVILLE	11-14-09 11-16-09 11-19-09 11-22-09 11-24-09 11-27-09 11-28-09 12-1-09 12-6-09 12-12-09 12-12-09 12-12-09 12-12-09 12-22-09 12-209 12-209 12-30-09 12-20 12-10 1-2-10 1-2-10 1-16-10 1-23-10 1-27-10 1-30-10 2-4-10 2-11-10 2-11-10 2-11-10	86-65 95-72 82-62 91-72 80-62 58-72 64-52 80-70 90-72 93-70 85-87 84-73 101-69 93-78 70-68 58-60 71-84 87-77 72-90 73-74 83-65 65-65 87-90 87-90 88-99	W W W W W W W W W U U W W U L L W W U L L W W W U U U U	BROGHAMME 5-2-0 2-0-0 0-0-0 0-3-0 1-1-0 0-0-0 DNP 3-3-1 2-1-0 4-0-1 DNP DNP DNP 5-3-0 DNP 0-0-0 DNP DNP DNP DNP DNP DNP DNP DNP	SCOTT,CARL 4-1-1 5-4-0 2-0-0 4-6-2 7-11-2 7-8-1 2-2-1 8-2-1 6-7-1 4-4-1 4-4-1 4-1-0 0-3-1 5-5-3 0-0-0 0-1-2 3-5-1 DNP 5-3-0 2-9-2 0-1-0 0-2-1 0-0-0 2-2-0 0-1-0 5-4-1 5-6-3 9-6-1	ANDREE,TIM 0-0-0 DNP DNP 0-0-0 2-2-0 DNP DNP 0-0-0 0-0-0 0-1-0 DNP DNP 2-0-1 DNP DNP DNP DNP DNP DNP DNP DNP	HARANGODY, 19-7-4 27-9-2 29-12-2 32-9-1 29-15-4 21-9-0 18-9-3 27-12-1 29-7-1 16-11-4 24-11-2 23-7-1 20-11-5 19-13-1 31-9-0 36-6-1 24-5-0 14-11-1 31-14-0 24-11-2 21-9-1 19-7-2 37-14-2 19-75-2 13-6-2 DNP DNP	COOLEY,JAC 0-2-1 0-1-0 2-3-0 2-4-0 0-1-0 DNP 0-0-0 0-0-0 0-0-0 DNP DNP 5-8-0 DNP 0-0-0 DNP 0-0-0 DNP 0-0-0 DNP DNP 0-0-0 DNP DNP 0-0-0 DNP DNP DNP 0-0-0 DNP DNP DNP DNP DNP 0-0-0 DNP DNP DNP 0-0-0 DNP DNP DNP 0-0-0 DNP DNP DNP 0-0-0 DNP DNP 0-0-0 DNP DNP 0-0-0 DNP DNP 0-0-0 DNP 0-0-0 DNP 0-0-0 DNP 0-0-0 DNP DNP 0-0-0 DNP		

2009-10 Notre Dame Men's Basketball Notre Dame Team High/Low Analysis (as of Mar 03, 2010) All games

Notre Dame - TEAM GAME HIGHS

POINTS	101		BUCKNELL (12-22-09)
	95		ST. FRANCIS (PA) (11-16-09)
	93		PROVIDENCE (12-30-09)
	93		IUPUI (12-9-09)
	91		LIBERTY (11-22-09)
FIELD GOALS MADE	37		BUCKNELL (12-22-09)
	34		IUPUI (12-9-09)
	34		ST. FRANCIS (PA) (11-16-09)
FIELD GOAL ATTEMPTS	70		at Connecticut (1-2-10)
	68		at Rutgers (1-30-10)
FIELD GOAL PERCENTAGE	.607	(37-61)	BUCKNELL (12-22-09)
HEED OOAET EROENTAGE	.579	(33-57)	LONG BEACH STATE (11-19-09)
3 PT FIELD GOALS MADE	.073	(00.01)	NORTH FLORIDA (11-14-09)
STITLED GOALD MADE	12		ST. FRANCIS (PA) (11-16-09)
3 PT FG ATTEMPTS	31		vs Northwestern (11-27-09)
STITEATIEMITS	30		SYRACUSE (1-18-10)
3 PT FG PERCENTAGE	.560	(14-25)	NORTH FLORIDA (11-14-09)
SFILGFERGENTAGE	.556	(14-23)	PITTSBURGH (2-24-10)
FREE THROWS MADE	.550	(10-10)	DEPAUL (1-23-10)
FREE THROWS MADE	23		at LOUISVILLE (2-17-10)
	23		at Seton Hall (2-11-10)
	23		LIBERTY (11-22-09)
FREE THROW ATTEMPTS	37		DEPAUL (1-23-10)
FREE THROW ATTEMPTS	33		PROVIDENCE (12-30-09)
	33 33		
	33		KENNESAW STATE (11-24-09) LIBERTY (11-22-09)
		(0, 10)	
FREE THROW PERCENTAGE	.900	(9-10)	at Rutgers (1-30-10)
DEDOLINIDO	.889	(16-18)	BUCKNELL (12-22-09)
REBOUNDS	53		KENNESAW STATE (11-24-09)
4001070	48		PROVIDENCE (12-30-09)
ASSISTS	28		BUCKNELL (12-22-09)
	25		CINCINNATI (2-4-10)
STEALS	14		LIBERTY (11-22-09)
	10		CONNECTICUT (3-3-10)
	10		at Georgetown (2-27-10)
	10		at LOUISVILLE (2-17-10)
BLOCKED SHOTS	10		IUPUI (12-9-09)
	9		BUCKNELL (12-22-09)
TURNOVERS	17		BUCKNELL (12-22-09)
	16		LONG BEACH STATE (11-19-09)
FOULS	28		at LOUISVILLE (2-17-10)
	23		SYRACUSE (1-18-10)

2009-10 Notre Dame Men's Basketball Notre Dame High/Low Analysis (as of Mar 03, 2010) All games

Opponent - GAME HIGHS

POINTS	91		at LOUISVILLE (2-17-10)
	90		at Seton Hall (2-11-10)
	90		at Villanova (1-27-10)
	87		LOYOLA MARYMOUNT (12-12-09)
	84		SYRACUSE (1-18-10)
FIELD GOALS MADE	33		at Seton Hall (2-11-10)
	33		LOYOLA MARYMOUNT (12-12-09)
FIELD GOAL ATTEMPTS	76		PROVIDENCE (12-30-09)
	73		BUCKNELL (12-22-09)
FIELD GOAL PERCENTAGE	.550	(33-60)	at Seton Hall (2-11-10)
	.529	(27-51)	at USF (1-5-10)
3 PT FIELD GOALS MADE	13	,	ST. FRANCIS (PA) (11-16-09)
	12		at Seton Hall (2-11-10)
	12		WEST VIRGINIA (1-9-10)
3 PT FG ATTEMPTS	37		WEST VIRGINIA (1-9-10)
	28		CINCINNATI (2-4-10)
	28		KENNESAW STATE (11-24-09)
3 PT FG PERCENTAGE	.684	(13-19)	ST. FRANCIS (PA) (11-16-09)
	.632	(12-19)	at Seton Hall (2-11-10)
FREE THROWS MADE	35		at LOUISVILLE (2-17-10)
	24		SYRACUSE (1-18-10)
FREE THROW ATTEMPTS	40		at LOUISVILLE (2-17-10)
	31		SYRACUSE (1-18-10)
FREE THROW PERCENTAGE	.882	(15-17)	IUPUI (12-9-09)
	.875	(35-40)	at LOUISVILLE (2-17-10)
	.875	(14-16)	vs Northwestern (11-27-09)
REBOUNDS	50		at Cincinnati (1-16-10)
	46		at Rutgers (1-30-10)
ASSISTS	23		at Seton Hall (2-11-10)
	22		at Connecticut (1-2-10)
STEALS	11		UCLA (12-19-09)
	10		BUCKNELL (12-22-09)
BLOCKED SHOTS	11		at Connecticut (1-2-10)
	8		at Rutgers (1-30-10)
	8		at USF (1-5-10)
TURNOVERS	19		LIBERTY (11-22-09)
	17		LONG BEACH STATE (11-19-09)
FOULS	26		at LOUISVILLE (2-17-10)
	25		DEPAUL (1-23-10)

2009-10 Notre Dame Men's Basketball Notre Dame High/Low Analysis (as of Mar 03, 2010) All games

Notre Dame - GAME LOWS

POINTS	E 0		ve Northwestern (11.27.00)
POINTS	58		vs Northwestern (11-27-09)
	58		at Cincinnati (1-16-10)
	58		CONNECTICUT (3-3-10)
	64		vs St. Louis (11-28-09)
	65		
FIELD GOALS MADE	19		CONNECTICUT (3-3-10)
	20		vs Northwestern (11-27-09)
	20		ST. JOHN'S (2-14-10)
FIELD GOAL ATTEMPTS	43		WEST VIRGINIA (1-9-10)
	43	(22.22)	ST. JOHN'S (2-14-10)
FIELD GOAL PERCENTAGE	.317	(20-63)	vs Northwestern (11-27-09)
	.365	(19-52)	CONNECTICUT (3-3-10)
3 PT FIELD GOALS MADE	3		vs St. Louis (11-28-09)
	3		CONNECTICUT (3-3-10)
3 PT FG ATTEMPTS	9		vs St. Louis (11-28-09)
	13		WEST VIRGINIA (1-9-10)
3 PT FG PERCENTAGE	.200	(3-15)	CONNECTICUT (3-3-10)
	.226	(7-31)	vs Northwestern (11-27-09)
FREE THROWS MADE	6		at Connecticut (1-2-10)
	9		at Cincinnati (1-16-10)
	9		at Rutgers (1-30-10)
FREE THROW ATTEMPTS	8		at Connecticut (1-2-10)
	10		at Rutgers (1-30-10)
FREE THROW PERCENTAGE	.474	(9-19)	at Cincinnati (1-16-10)
	.606	(20-33)	KENNESAW STATE (11-24-09)
	.606	(20-33)	PROVIDENCE (12-30-09)
REBOUNDS	28	. ,	ST. JOHN'S (2-14-10)
	29		NORTH FLORIDA (11-14-09)
	29		at Georgetown (2-27-10)
ASSISTS	8		CONNECTICUT (3-3-10)
	10		at Cincinnati (1-16-10)
STEALS	2		KENNESAW STATE (11-24-09)
	2		WEST VIRGINIA (1-9-10)
	2		DEPAUL (1-23-10)
	2		USF (2-7-10)
BLOCKED SHOTS	0		UCLA (12-19-09)
	1		LONG BEACH STATE (11-19-09)
	1		LIBERTY (11-22-09)
	1		IDAHO STATE (12-1-09)
	1		LOYOLA MARYMOUNT (12-12-09)
	1		at Connecticut (1-2-10)
	1		SYRACUSE (1-18-10)
	1		at Rutgers (1-30-10)
	1		CINCINNATI (2-4-10)
	1		at Seton Hall (2-11-10)
TURNOVERS	2		DEPAUL (1-23-10)
	5		at Cincinnati (1-16-10)
FOULS	8		NORTH FLORIDA (11-14-09)
	9		PITTSBURGH (2-24-10)

2009-10 Notre Dame Men's Basketball Notre Dame High/Low Analysis (as of Mar 03, 2010) All games

Opponent - GAME LOWS

DOINTO	50		
POINTS	50		CONNECTICUT (3-3-10)
	52		vs St. Louis (11-28-09)
	53		PITTSBURGH (2-24-10)
	60		at Cincinnati (1-16-10)
	62		LONG BEACH STATE (11-19-09)
	62		KENNESAW STATE (11-24-09)
	62		USF (2-7-10)
FIELD GOALS MADE	17		CONNECTICUT (3-3-10)
	21		vs St. Louis (11-28-09)
	21		at Cincinnati (1-16-10)
	21		CINCINNATI (2-4-10)
FIELD GOAL ATTEMPTS	45		at Georgetown (2-27-10)
	48		CONNECTICUT (3-3-10)
FIELD GOAL PERCENTAGE	.323	(21-65)	at Cincinnati (1-16-10)
	.339	(21-62)	vs St. Louis (11-28-09)
3 PT FIELD GOALS MADE	3	. ,	vs St. Louis (11-28-09)
	3		at Connecticut (1-2-10)
	3		CONNECTICUT (3-3-10)
3 PT FG ATTEMPTS	12		at Connecticut (1-2-10)
	13		IDAHO STATE (12-1-09)
	13		UCF (12-6-09)
	13		at USF (1-5-10)
3 PT FG PERCENTAGE	.176	(3-17)	vs St. Louis (11-28-09)
SFITGFERGENTAGE	.214	(3-17)	CONNECTICUT (3-3-10)
FREE THROWS MADE	.214	(3-14)	WEST VIRGINIA (1-9-10)
FREE THROWS MADE	2		PITTSBURGH (2-24-10)
FREE THROW ATTEMPTS	4		
FREE THROW ATTEMPTS			WEST VIRGINIA (1-9-10)
	5	(0,7)	NORTH FLORIDA (11-14-09)
FREE THROW PERCENTAGE	.429	(3-7)	PITTSBURGH (2-24-10)
	.500	(2-4)	WEST VIRGINIA (1-9-10)
	.500	(10-20)	USF (2-7-10)
REBOUNDS	20		at Georgetown (2-27-10)
	21		ST. FRANCIS (PA) (11-16-09)
ASSISTS	7		at Cincinnati (1-16-10)
	8		vs St. Louis (11-28-09)
STEALS	1		LOYOLA MARYMOUNT (12-12-09)
	2		at Cincinnati (1-16-10)
	2		DEPAUL (1-23-10)
BLOCKED SHOTS	0		LONG BEACH STATE (11-19-09)
	0		at Cincinnati (1-16-10)
TURNOVERS	4		PITTSBURGH (2-24-10)
	5		vs Northwestern (11-27-09)
	5		WEST VIRGINIA (1-9-10)
	5		DEPAUL (1-23-10)
	5		USF (2-7-10)
FOULS	11		at Rutgers (1-30-10)
	13		IDAHO STATE (12-1-09)
	13		at Connecticut (1-2-10)
	10		

2009-10 Notre Dame Men's Basketball Notre Dame Player High/Low Analysis (as of Mar 03, 2010) All games

Notre Dame - INDIVIDUAL GAME HIGHS

Points37HARANGODY, Luke vs Cincinnati (2-4-10)36HARANGODY, Luke at USF (1-5-10)32HARANGODY, Luke vs Liberty (11-22-09)31HARANGODY, Luke vs Syracuse (1-18-10)31HARANGODY, Luke vs Syracuse (1-18-10)31HARANGODY, Luke vs Syracuse (1-18-10)31HARANGODY, Luke vs Syracuse (1-12-10)31HARANGODY, Luke vs Cincinnati (2-4-10)31HARANGODY, Luke vs Cincinnati (2-4-10)Field Goals Made154HARANGODY, Luke vs Cincinnati (2-4-10)Field Goal Att.2727HARANGODY, Luke vs Cincincti (1-2-10)Field Goal Att.2726HARANGODY, Luke vs Connecticut (1-2-10)26HARANGODY, Luke vs Syracuse (1-18-10)26HARANGODY, Luke vs Syracuse (1-18-10)26HARANGODY, Luke vs Syracuse (1-18-10)3-Point FG Made53-Point FG Made54ABROMAITIS, Tim vs DePaul (1-23-10)5PEOPLES, Jonathan vs Providence (12-30-09)5ABROMAITIS, Tim vs Providence (12-30-09)5HANSBROUGH, Ben vs North Florida (11-14-09)3-Point FG Att.1110HANSBROUGH, Ben at LOUISVILLE (2-17-10)222PEOPLES, Jonathan vs Providence (1-2-30-09)5HANSBROUGH, Ben at LOUISVILLE (2-17-10)3-Point FG Att.114ABROMAITIS, Tim vs Syracuse (1-18-10)10104FOR LES, Larget Harvid Race (1-18-10)3-Point FG Att.1110
32HARANGODY, Luke vs Liberty (11-22-09)31HARANGODY, Luke vs Syracuse (1-18-10)31HARANGODY, Luke at Connecticut (1-2-10)31ABROMAITIS, Tim vs UCF (12-6-09)Field Goals Made1514HARANGODY, Luke vs Cincinnati (2-4-10)14HARANGODY, Luke at Connecticut (1-2-10)Field Goal Att.2726HARANGODY, Luke at Rutgers (1-30-10)26HARANGODY, Luke vs Syracuse (1-18-10)26HARANGODY, Luke vs Syracuse (1-18-10)26HARANGODY, Luke vs Syracuse (1-18-10)27SCOTT, Carleton at Georgetown (2-27-10)3-Point FG Made55ABROMAITIS, Tim vs DePaul (1-23-10)5ABROMAITIS, Tim vs Syracuse (1-18-10)5PEOPLES, Jonathan vs Providence (12-30-09)5HANSBROUGH, Ben vs North Florida (11-14-09)3-Point FG Att.1110HANSBROUGH, Ben at LOUISVILLE (2-17-10)
31HARANGODY, Luke vs Syracuse (1-18-10)31HARANGODY, Luke at Connecticut (1-2-10)31ABROMAITIS, Tim vs UCF (12-6-09)Field Goals Made1514HARANGODY, Luke vs Cincinnati (2-4-10)14HARANGODY, Luke at Connecticut (1-2-10)Field Goal Att.2726HARANGODY, Luke at Rutgers (1-30-10)26HARANGODY, Luke vs Syracuse (1-18-10)27For (min 5 made)1.000(5-5)28NASH, Tyrone vs West Virginia (1-9-10)3-Point FG Made53-Point FG Made53-Point FG Att.11ABROMAITIS, Tim vs Syracuse (1-18-10)3-Point FG Att.114ABROMAITIS, Tim vs Syracuse (1-18-10)3-Point FG Att.114ABROMAITIS, Tim vs Syracuse (1-18-10)5HANSBROUGH, Ben vs North Florida (11-14-09)3-Point FG Att.114ABROMAITIS, Tim vs Syracuse (1-18-10)5HANSBROUGH, Ben at LOUISVILLE (2-17-10)
31HARANGODY, Luke at Connecticut (1-2-10)31ABROMAITIS, Tim vs UCF (12-6-09)Field Goals Made1514HARANGODY, Luke vs Cincinnati (2-4-10)14HARANGODY, Luke at Connecticut (1-2-10)Field Goal Att.2726HARANGODY, Luke at Connecticut (1-2-10)26HARANGODY, Luke at Rutgers (1-30-10)26HARANGODY, Luke vs Syracuse (1-18-10)26HARANGODY, Luke vs Syracuse (1-18-10)27SCOTT, Carleton at Georgetown (2-27-10)3-Point FG Made55ABROMAITIS, Tim vs DePaul (1-23-10)5PEOPLES, Jonathan vs Providence (12-30-09)5HANSBROUGH, Ben vs North Florida (11-14-09)3-Point FG Att.1110HANSBROUGH, Ben at LOUISVILLE (2-17-10)
31ABROMAITIS, Tim vs UCF (12-6-09)Field Goals Made15HARANGODY, Luke vs Cincinnati (2-4-10)14HARANGODY, Luke at Connecticut (1-2-10)Field Goal Att.27HARANGODY, Luke at Connecticut (1-2-10)26HARANGODY, Luke at Rutgers (1-30-10)26HARANGODY, Luke vs Syracuse (1-18-10)FG Pct (min 5 made)1.000(5-5)8.75(7-8)SCOTT, Carleton at Georgetown (2-27-10)3-Point FG Made5ABROMAITIS, Tim vs DePaul (1-23-10)5PEOPLES, Jonathan vs Providence (12-30-09)5HANSBROUGH, Ben vs North Florida (11-14-09)3-Point FG Att.11ABROMAITIS, Tim vs Syracuse (1-18-10)10HANSBROUGH, Ben at LOUISVILLE (2-17-10)
Field Goals Made15HARANGODY, Luke vs Cincinnati (2-4-10)14HARANGODY, Luke at Connecticut (1-2-10)Field Goal Att.2726HARANGODY, Luke at Connecticut (1-2-10)26HARANGODY, Luke at Rutgers (1-30-10)26HARANGODY, Luke vs Syracuse (1-18-10)FG Pct (min 5 made)1.000.875(7-8)SCOTT, Carleton at Georgetown (2-27-10)3-Point FG Made5ABROMAITIS, Tim vs DePaul (1-23-10)5PEOPLES, Jonathan vs Providence (12-30-09)5ABROMAITIS, Tim vs Providence (12-30-09)5HANSBROUGH, Ben vs North Florida (11-14-09)3-Point FG Att.1110HANSBROUGH, Ben at LOUISVILLE (2-17-10)
14HARANGODY, Luke at Connecticut (1-2-10)Field Goal Att.27HARANGODY, Luke at Connecticut (1-2-10)26HARANGODY, Luke at Rutgers (1-30-10)26HARANGODY, Luke vs Syracuse (1-18-10)FG Pct (min 5 made)1.000(5-5).875(7-8)SCOTT, Carleton at Georgetown (2-27-10)3-Point FG Made5ABROMAITIS, Tim vs DePaul (1-23-10)5PEOPLES, Jonathan vs Providence (12-30-09)5ABROMAITIS, Tim vs Providence (12-30-09)5HANSBROUGH, Ben vs North Florida (11-14-09)3-Point FG Att.11ABROMAITIS, Tim vs Syracuse (1-18-10)10HANSBROUGH, Ben at LOUISVILLE (2-17-10)
Field Goal Att.27HARANGODY, Luke at Connecticut (1-2-10)26HARANGODY, Luke at Rutgers (1-30-10)26HARANGODY, Luke vs Syracuse (1-18-10)FG Pct (min 5 made)1.000(5-5)NASH, Tyrone vs West Virginia (1-9-10).875(7-8)SCOTT, Carleton at Georgetown (2-27-10)3-Point FG Made5ABROMAITIS, Tim vs DePaul (1-23-10)5ABROMAITIS, Tim vs Syracuse (1-18-10)5PEOPLES, Jonathan vs Providence (12-30-09)5ABROMAITIS, Tim vs Providence (12-30-09)5HANSBROUGH, Ben vs North Florida (11-14-09)3-Point FG Att.11ABROMAITIS, Tim vs Syracuse (1-18-10)10HANSBROUGH, Ben at LOUISVILLE (2-17-10)
26HARANGODY, Luke at Rutgers (1-30-10)26HARANGODY, Luke vs Syracuse (1-18-10)FG Pct (min 5 made)1.000(5-5)NASH, Tyrone vs West Virginia (1-9-10).875(7-8)SCOTT, Carleton at Georgetown (2-27-10)3-Point FG Made5ABROMAITIS, Tim vs DePaul (1-23-10)5ABROMAITIS, Tim vs Syracuse (1-18-10)5PEOPLES, Jonathan vs Providence (12-30-09)5ABROMAITIS, Tim vs Providence (12-30-09)5HANSBROUGH, Ben vs North Florida (11-14-09)3-Point FG Att.11ABROMAITIS, Tim vs Syracuse (1-18-10)10HANSBROUGH, Ben at LOUISVILLE (2-17-10)
26HARANGODY, Luke vs Syracuse (1-18-10)FG Pct (min 5 made)1.000(5-5)NASH, Tyrone vs West Virginia (1-9-10).875(7-8)SCOTT, Carleton at Georgetown (2-27-10)3-Point FG Made5ABROMAITIS, Tim vs DePaul (1-23-10)5ABROMAITIS, Tim vs Syracuse (1-18-10)5PEOPLES, Jonathan vs Providence (12-30-09)5HANSBROUGH, Ben vs North Florida (11-14-09)3-Point FG Att.11ABROMAITIS, Tim vs Syracuse (1-18-10)10HANSBROUGH, Ben at LOUISVILLE (2-17-10)
FG Pct (min 5 made)1.000(5-5)NASH, Tyrone vs West Virginia (1-9-10).875.875(7-8)SCOTT, Carleton at Georgetown (2-27-10)3-Point FG Made5ABROMAITIS, Tim vs DePaul (1-23-10)5ABROMAITIS, Tim vs Syracuse (1-18-10)5PEOPLES, Jonathan vs Providence (12-30-09)5ABROMAITIS, Tim vs Providence (12-30-09)5HANSBROUGH, Ben vs North Florida (11-14-09)3-Point FG Att.11ABROMAITIS, Tim vs Syracuse (1-18-10)10HANSBROUGH, Ben at LOUISVILLE (2-17-10)
.875(7-8)SCOTT, Carleton at Georgetown (2-27-10)3-Point FG Made5ABROMAITIS, Tim vs DePaul (1-23-10)5ABROMAITIS, Tim vs Syracuse (1-18-10)5PEOPLES, Jonathan vs Providence (12-30-09)5ABROMAITIS, Tim vs Providence (12-30-09)5HANSBROUGH, Ben vs North Florida (11-14-09)3-Point FG Att.1110HANSBROUGH, Ben at LOUISVILLE (2-17-10)
3-Point FG Made 5 ABROMAITIS, Tim vs DePaul (1-23-10) 5 ABROMAITIS, Tim vs Syracuse (1-18-10) 5 PEOPLES, Jonathan vs Providence (12-30-09) 5 ABROMAITIS, Tim vs Providence (12-30-09) 5 ABROMAITIS, Tim vs Providence (12-30-09) 5 HANSBROUGH, Ben vs North Florida (11-14-09) 3-Point FG Att. 11 ABROMAITIS, Tim vs Syracuse (1-18-10) 10 HANSBROUGH, Ben at LOUISVILLE (2-17-10)
5ABROMAITIS, Tim vs Syracuse (1-18-10)5PEOPLES, Jonathan vs Providence (12-30-09)5ABROMAITIS, Tim vs Providence (12-30-09)5HANSBROUGH, Ben vs North Florida (11-14-09)3-Point FG Att.1110HANSBROUGH, Ben at LOUISVILLE (2-17-10)
5 PEOPLES, Jonathan vs Providence (12-30-09) 5 ABROMAITIS, Tim vs Providence (12-30-09) 5 HANSBROUGH, Ben vs North Florida (11-14-09) 3-Point FG Att. 11 10 HANSBROUGH, Ben at LOUISVILLE (2-17-10)
5ABROMAITIS, Tim vs Providence (12-30-09)5HANSBROUGH, Ben vs North Florida (11-14-09)3-Point FG Att.1110HANSBROUGH, Ben at LOUISVILLE (2-17-10)
5HANSBROUGH, Ben vs North Florida (11-14-09)3-Point FG Att.11ABROMAITIS, Tim vs Syracuse (1-18-10)10HANSBROUGH, Ben at LOUISVILLE (2-17-10)
3-Point FG Att. 11 ABROMAITIS, Tim vs Syracuse (1-18-10) 10 HANSBROUGH, Ben at LOUISVILLE (2-17-10)
10 HANSBROUGH, Ben at LOUISVILLE (2-17-10)
3-Pt FG Pct (min 2 made) 1.000 (5-5) PEOPLES, Jonathan vs Providence (12-30-09)
1.000 (5-5) HANSBROUGH, Ben vs North Florida (11-14-09)
1.000 (3-3) ABROMAITIS, Tim vs Long Beach State (11-19-09)
1.000 (2-2) HARANGODY, Luke vs Idaho State (12-1-09)
1.000 (2-2) HARANGODY, Luke vs Liberty (11-22-09)
Free Throws Made 12 ABROMAITIS, Tim at Seton Hall (2-11-10) 12 12 12
10 HANSBROUGH, Ben at LOUISVILLE (2-17-10)
10 HARANGODY, Luke vs Liberty (11-22-09)
Free Throw Att. 14 HARANGODY, Luke vs Providence (12-30-09)
12 HANSBROUGH, Ben at LOUISVILLE (2-17-10)
12 ABROMAITIS, Tim at Seton Hall (2-11-10)
FT Pct (min 3 made) 1.000 (12-12) ABROMAITIS, Tim at Seton Hall (2-11-10)
1.000 (10-10) HARANGODY, Luke vs Liberty (11-22-09)
1.000 (9-9) HARANGODY, Luke vs North Florida (11-14-09)
1.000 (8-8) HARANGODY, Luke vs USF (2-7-10)
1.000 (7-7) ABROMAITIS, Tim vs Cincinnati (2-4-10)
1.000 (7-7) HARANGODY, Luke vs UCF (12-6-09)
1.000 (6-6) ABROMAITIS, Tim vs West Virginia (1-9-10)
1.000 (6-6) BROOKS, Joey vs Bucknell (12-22-09)
1.000 (5-5) ABROMAITIS, Tim vs St. Louis (11-28-09)
1.000 (4-4) ABROMAITIS, Tim at Georgetown (2-27-10)
1.000 (4-4) ABROMAITIS, Tim vs Pittsburgh (2-24-10)
1.000 (4-4) SCOTT, Carleton at LOUISVILLE (2-17-10)
1.000 (4-4) HARANGODY, Luke at Seton Hall (2-11-10)
1.000 (4-4) HARANGODY, Luke vs Syracuse (1-18-10)
1.000 (4-4) HARANGODY, Luke vs West Virginia (1-9-10)
1.000 (4-4) JACKSON, Tory at USF (1-5-10)
1.000 (4-4) HANSBROUGH, Ben vs Bucknell (12-22-09)
1.000 (4-4) HARANGODY, Luke vs Bucknell (12-22-09)
1.000 (4-4) ABROMAITIS, Tim vs UCLA (12-19-09)
1.000 (4-4) HANSBROUGH, Ben vs North Florida (11-14-09)
1.000 (3-3) HANSBROUGH, Ben at Rutgers (1-30-10)
1.000 (3-3) HANSBROUGH, Ben vs Syracuse (1-18-10)

	1.000	(3-3)	HANSBROUGH, Ben vs Liberty (11-22-09)
	1.000	(3-3)	HARANGODY, Luke vs Long Beach State (11-19-09)
Rebounds	15		HARANGODY, Luke vs USF (2-7-10)
	15		HARANGODY, Luke vs Kennesaw State (11-24-09)
Assists	15		JACKSON, Tory vs Syracuse (1-18-10)
	10		HANSBROUGH, Ben vs West Virginia (1-9-10)
	10		HANSBROUGH, Ben vs Providence (12-30-09)
Steals	5		JACKSON, Tory at Georgetown (2-27-10)
	4		HANSBROUGH, Ben vs Connecticut (3-3-10)
	4		JACKSON, Tory vs Connecticut (3-3-10)
	4		HANSBROUGH, Ben at Rutgers (1-30-10)
Blocked Shots	5		HARANGODY, Luke vs IUPUI (12-9-09)
	4		SCOTT, Carleton vs Bucknell (12-22-09)
Turnovers	6		JACKSON, Tory at Seton Hall (2-11-10)
	5		JACKSON, Tory at LOUISVILLE (2-17-10)
	5		JACKSON, Tory vs St. John's (2-14-10)
	5		ABROMAITIS, Tim vs Providence (12-30-09)
	5		JACKSON, Tory vs UCLA (12-19-09)
	5		PEOPLES, Jonathan vs Kennesaw State (11-24-09)
	5		HARANGODY, Luke vs Long Beach State (11-19-09)
Fouls	5		SCOTT, Carleton at LOUISVILLE (2-17-10)
	5		NASH, Tyrone at LOUISVILLE (2-17-10)
	5		BROGHAMMER, Mike at LOUISVILLE (2-17-10)
	5		COOLEY, Jack at LOUISVILLE (2-17-10)
	5		NASH, Tyrone at Seton Hall (2-11-10)
	5		ABROMAITIS, Tim vs Cincinnati (2-4-10)
	5		JACKSON, Tory at Rutgers (1-30-10)
	5		HANSBROUGH, Ben at Villanova (1-27-10)
	5		NASH, Tyrone at Cincinnati (1-16-10)
	5		HANSBROUGH, Ben at Connecticut (1-2-10)

2009-10 Notre Dame Men's Basketball Notre Dame Opponent High/Low Analysis (as of Mar 03, 2010) All games

OPPONENT INDIVIDUAL GAME HIGHS

Deinte	20		CAMUELC Compared at 1 OUICVULLE (2.47.40)
Points	36		SAMUELS, Samardo at LOUISVILLE (2-17-10)
	35		HAZELL, Jeremy at Seton Hall (2-11-10)
	35 29		WALKER, Will vs DePaul (1-23-10)
	29 26		LEE, Malcolm vs UCLA (12-19-09)
Field Goals Made	15		JONES, Dominique at USF (1-5-10) WALKER, Will vs DePaul (1-23-10)
Field Goals Made	12		HAZELL, Jeremy at Seton Hall (2-11-10)
Field Goal Att.	30		WALKER, Will vs DePaul (1-23-10)
Tield Goal All.	21		CURRY, Sharaud vs Providence (12-30-09)
FG Pct (min 5 made)	1.000	(5-5)	OKWANDU, Charles at Connecticut (1-2-10)
	.889	(8-9)	FAMOUS, Jarrid vs USF (2-7-10)
	.889	(8-9)	MONROE, Demetrius vs Idaho State (12-1-09)
3-Point FG Made	.005	(0 0)	HAZELL, Jeremy at Seton Hall (2-11-10)
	5		HARDY, Dwight vs St. John's (2-14-10)
	5		RAUTINS, Andy vs Syracuse (1-18-10)
	5		ROLL, Michael vs UCLA (12-19-09)
3-Point FG Att.	13		WALKER, Will vs DePaul (1-23-10)
	12		BUTLER, Da'Sean vs West Virginia (1-9-10)
3-Pt FG Pct (min 2 made)	1.000	(4-4)	STOVALL, Mike vs DePaul (1-23-10)
	1.000	(2-2)	SWEETNEY, Devin vs St. Francis (PA) (11-16-09)
Free Throws Made	1.000	(22)	SAMUELS, Samardo at LOUISVILLE (2-17-10)
	8		DYSON, Jerome at Connecticut (1-2-10)
Free Throw Att.	19		SAMUELS, Samardo at LOUISVILLE (2-17-10)
	10		DYSON, Jerome at Connecticut (1-2-10)
	10		PETERSON, Jamine vs Providence (12-30-09)
FT Pct (min 3 made)	1.000	(7-7)	PETTIFORD, Billy vs IUPUI (12-9-09)
	1.000	(6-6)	DYSON, Jerome vs Connecticut (3-3-10)
	1.000	(6-6)	HARVEY, Eugene at Seton Hall (2-11-10)
	1.000	(6-6)	RAUTINS, Andy vs Syracuse (1-18-10)
	1.000	(6-6)	Johnson, Bryson vs Bucknell (12-22-09)
	1.000	(6-6)	Thompson, Michael vs Northwestern (11-27-09)
	1.000	(5-5)	SOSA, Edgar at LOUISVILLE (2-17-10)
	1.000	(5-5)	SWOPSHIRE, Jared at LOUISVILLE (2-17-10)
	1.000	(5-5)	VAUGHN, Deonta vs Cincinnati (2-4-10)
	1.000	(5-5)	FISHER, Corey at Villanova (1-27-10)
	1.000	(4-4)	MASON JR., Anthony vs St. John's (2-14-10)
	1.000	(4-4)	STEPHENSON, Lance vs Cincinnati (2-4-10)
	1.000	(4-4)	ROSARIO, Mike at Rutgers (1-30-10)
	1.000	(4-4)	REYNOLDS, Scottie at Villanova (1-27-10)
	1.000	(4-4)	HAMILTON, Ashley vs Loyola Marymount (12-12-09)
	1.000	(4-4)	Shurna, John vs Northwestern (11-27-09)
	1.000	(3-3)	TRICHE, Brandon vs Syracuse (1-18-10)
	1.000	(3-3)	DIXON, Dion at Cincinnati (1-16-10)
	1.000	(3-3)	GLENN, Robert vs IUPUI (12-9-09)
Rebounds	18	. ,	Phelps, Eugene vs Long Beach State (11-19-09)
	16		ROBINSON, Stanley at Connecticut (1-2-10)
Assists	10		HARVEY, Eugene at Seton Hall (2-11-10)
	10		WALKER, Kemba at Connecticut (1-2-10)
	10		DYSON, Jerome at Connecticut (1-2-10)
Steals	5		ROMPZA, A.J. vs UCF (12-6-09)
	5		WILSON, William vs North Florida (11-14-09)
Blocked Shots	6		NDIAYE, Hamady at Rutgers (1-30-10)
	4		HILL, Devin vs DePaul (1-23-10)

	4	FAMOUS, Jarrid at USF (1-5-10)
	4	ORIAKHI, Alex at Connecticut (1-2-10)
Turnovers	6	SAMUELS, Samardo at LOUISVILLE (2-17-10)
	6	WALKER, Kemba at Connecticut (1-2-10)
	6	OHMAN, Kyle vs Liberty (11-22-09)
Fouls	5	KNOWLES, Preston at LOUISVILLE (2-17-10)
	5	BURRELL, Justin vs St. John's (2-14-10)
	5	ROBINSON, Jeff at Seton Hall (2-11-10)
	5	RIVAS, Alex vs USF (2-7-10)
	5	HILL, Devin vs DePaul (1-23-10)
	5	Willman, Joe vs Bucknell (12-22-09)
	5	OSBORNE, Alex vs Loyola Marymount (12-12-09)
	5	PETTIFORD, Billy vs IUPUI (12-9-09)
	5	GAYNOR, P.J. vs UCF (12-6-09)
	5	John, Femi vs St. Louis (11-28-09)
	5	Nash, Jeremy vs Northwestern (11-27-09)
	5	DREEN, LaDaris vs Kennesaw State (11-24-09)
	5	KONAN, Patrick vs Liberty (11-22-09)
	5	LATIMER, Cedric vs St. Francis (PA) (11-16-09)
	5	FELDER, Will vs St. Francis (PA) (11-16-09)