2016-17 NOTRE DAME HOCKEY GAME NOTES

Fighting Irish Media 🕨

Dan Colleran ► dcollera@nd.edu ► 574-339-9810 (c) ► UND.com/NDHockey

2016-17 SCHEDULE

oc	TOBER	
2	USNTDP (Exhibition)	W, 5-1
7	Arizona State [CSN+]	W, 9-2
8	Arizona State	W, 4-2
14	at #4/4 Minnesota Duluth [FCS]	L, 4-3
15	at #4/4 Minnesota Duluth	W, 3-1
21	Penn State [CSN+]	T, 3-3 (ot)
22	Penn State [NBCSN]	L, 3-2 (ot)
27	Connecticut * [CSN]	L, 4-2
28	Connecticut *	W, 6-2
-	VEMBER	
12	at Northeastern *	W, 5-2
13	at Northeastern *	T, 0-0
17	#5/6 UMass Lowell *	L, 4-1
18	#5/6 UMass Lowell *	W, 4-1
25	Holy Cross \$	W, 5-3
26	Clarkson \$	L, 2-0
DE	CEMBER	
2	at Massachusetts * [ASN]	L, 5-4
3	at Massachusetts *	W, 3-0
10	#3/4 Boston College * [NBCSN]	W, 3-2
31	Alaska	W, 5-0
JA	NUARY Alaska	W, 4-0
6	Michigan Tech [NBCSN]	W, 4-0 W, 3-1
7	Michigan Tech [NBCSN]	L, 4-2
13	at Merrimack *	
14	at Merrimack *	W, 2-1 L, 4-2
20	New Hampshire *	T, 2-2 (ot)
20	New Hampshire *	W, 3-0
28	at #11/13 Boston College *	L, 6-4
20		_, • ·
-	BRUARY	
3	#12/13 Vermont * [NBCSN]	T, 4-4 (ot)
4	#12/13 Vermont * [NBCSN]	W, 4-1
10	at Maine * ^	W, 3-2
11	at Maine *	W, 4-2
17	#10 Providence * [NBCSN]	W, 4-1
18	#10 Providence * [NBCSN]	T, 3-3 (ot)
24	at #5/6 Boston University * [ASN]	W, 3-1
25	at #5/6 Boston University *	L, 4-1
ма	RCH	
10	#10 Providence &	W, 5-0
11	#10 Providence &	W, 5-2
17	#4/5 UMass Lowell % [NESN]	L, 5-1
25	#5 Minnesota @ [ESPNU]	W, 3-2
26	vs. #4 UMass Lowell @ [ESPNU]	3:30 PM
AP	BII	
6	NCAA Frozen Four #	TBA
8	NCAA Frozen Four #	TBA
0	NCANTOZETT OUT #	IDA
Hom	e Games in bold	

NO	VEMBER	
12	at Northeastern *	W, 5-2
13	at Northeastern *	T, 0-0
17	#5/6 UMass Lowell *	L, 4-1
18	#5/6 UMass Lowell *	W, 4-1
25	Holy Cross \$	W, 5-3
26	Clarkson \$	L, 2-0
DE	CEMBER	
2	at Massachusetts * [ASN]	L, 5-4
3	at Massachusetts *	W, 3-0
10	#3/4 Boston College * [NBCSN]	W, 3-2
31	Alaska	W, 5-0
JAI	NUARY	
1	Alaska	W, 4-0
6	Michigan Tech [NBCSN]	W, 3-1
7	Michigan Tech [NBCSN]	L, 4-2
13	at Merrimack *	W, 2-1
14	at Merrimack *	L, 4-2
20	New Hampshire *	T, 2-2 (ot)
21	New Hampshire *	W, 3-0
28	at #11/13 Boston College *	L, 6-4
FEE	BRUARY	
3	#12/13 Vermont * [NBCSN]	T, 4-4 (ot)
4	#12/13 Vermont * [NBCSN]	W, 4-1
10	at Maine * ^	W, 3-2
11	at Maine *	W, 4-2
17	#10 Providence * [NBCSN]	W, 4-1
18	#10 Providence * [NBCSN]	T, 3-3 (ot)
24	at #5/6 Boston University * [ASN]	W, 3-1
25	at #5/6 Boston University *	L, 4-1
MA	RCH	
10	#10 Providence &	W, 5-0
11	#10 Providence &	W, 5-2
17	#4/5 UMass Lowell % [NESN]	L, 5-1
25	#5 Minnesota @ [ESPNU]	W, 3-2
26	vs. #4 UMass Lowell @ [ESPNU]	3:30 PM
AP		
6	NCAA Frozen Four #	TBA
8	NCAA Frozen Four #	TBA

Home Games in bold

All times are subject to change and listed in ET [denotes television coverage]

- * denotes a Hockey East game
- \$ Shillelagh Tournament (at Notre Dame, Ind.)
- ^ Cross Insurance Arena (at Portland, Maine)
- & Hockey East Quarterfinals | Compton Family Ice Arena
- % Hockey East Semifinal at the TD Garden (Boston, Mass.) @ - 2017 NCAA Northeast Regional at the SNHU Arena (Manchester, N.H.)

- 2017 NCAA Frozen Four hosted by the University of Notre Dame and the Chicago Sports Commission at the United Center (Chicago, III.)



#12 Notre Dame **Fighting Irish**

2017 NCAA NORTHEAST

(22-11-5, 12-6-4 HEA)



(27-10-3, 14-7-1 HEA)

GAME 39
Matchup: No. 4 seed Notre Dame
vs. No. 2 seed UMass Lowell
Date: Sunday, March 26
Time : 3:30 p.m. (ET)
Site: Manchester, New Hampshire
Arena: SNHU Arena
Television: ESPNU
Play-By-Play: Allen Bestwick
Analyst: Billy Jaffe
Live Streaming: WatchESPN
Live Radio Audio: WZOC 94.3 FM WatchND
Play-by-Play: Darin Pritchett
Live Stats: HockeyEastOnline.com
Live Updates: @NDHockey
Series History: UML leads, 9-2-2 (13 games)

OVERVIEW

▶ Following a comeback win over No. 1 seed Minnesota in the opening round of the 2017 NCAA Northeast Regional, the Irish will play in an NCAA Regional Final for the fourth time in program history.

▶ In previous NCAA Regional Finals appearances, the Irish are 2-1-0, including wins in 2008 (3-1 over Michigan State) and 2011 (2-1 over New Hampshire).



Notre Dame is out-scoring opponents 51-27 (+24) in third periods this season. The 51 third period goals ranks as the fifthmost in the country.



Junior forward and Hobey Baker Top 10 Finalist Anders Bjork has four points in two career NCAA Tournament games on three goals and an assist.



Junior goaltender Cal Petersen

has started 88 consecutive games

in the Irish net dating back to a 5-1

win over Maine on Feb. 7, 2015.

It is the fourth-longest streak in

NCAA history (men's DI).





ē	SNHU Arena Ma	nchester,	, New Hampshire
	Minnesota (1)	1	
	3:30 p.m. ESPNU		
	Notre Dame (4)	2.20	2017 MEN'S
	Cornell (3)	3:30 p.m. ESPNU	FROZEN FOUR
П	Noon ESPN3		
	UMass Lowell (2)		

FINA

| March 26

WHAT'S INSIDE

March 25

WHAT SINSIDE	
Notes	1-7
University Information & Quick Facts	2
Series History vs. Minnesota	2
Current Irish in the NHL Draft	3
National Polls & Notre Dame in the Polls	4
2016-17 Honors & Awards	4
Roster by Major/School	5
Irish in the NHL	6
Notes	7
Notre Dame Roster & Coaching Staff	8
Geographic Breakdown	8
Head Coach Jeff Jackson	9
The Last Time	10
Notre Dame's Record When	10
2016-17 Stats	11-16
2016-17 Individual Game-by-Game	17
2016-17 Box Scores	18-27
Individual Player Pages/Career Highs	28-40
Cal Petersen Notes/In The Records Book	41-43
Notre Dame's NCAA History & Box Scores	44-47
2017 NCAA Tournament Bracket	48

UNIVERSITY INFORMATION

School:	University of Notre Dame
Location:	Notre Dame, IN 46556
Founded:	
Enrollment:	
Nickname:	
Colors:	Gold and Blue
Affiliation:	NCAA Division I
Conference:	Hockey East Association (HEA)
President:	Rev. John I. Jenkins, C.S.C. (Notre Dame '76)
Provost:	Thomas Burish
NCAA Faculty Representative:	Patricia Bellia (Harvard '91)
	Jack Swarbrick (Notre Dame '76)
Sr. Assoc. Athletic Director/Sport Adı	ninistrator:Tom Nevala (Notre Dame '90)
Ticket Office Phone:	(574) 631-7356
Home Ice (capacity):	Compton Family Ice Arena (5,022)
	Charles "Lefty" Smith Rink
Ice Surface:	

HOCKEY STAFF INFORMATION

Head Coach:	Jeff Jackson (Michigan State '78)
Record at Notre Dame:	
Record Overall	
Hockey East Record/Years:	46-27-123 (fourth season)
Associate Head Coach:	Paul Pooley (Ohio State '84)
Associate Coach:	Andy Slaggert (Notre Dame '89)
Volunteer Assistant Coach:	Kevin Lind (Notre Dame '14)
Coordinator of Hockey Operations:	Nick Siergiej (Wisconsin-River Falls '06)
Athletic Trainer:	Kevin Ricks
Equipment Specialist:	Scott Eastman
Strength and Conditioning:	Tony Rolinski
Senior Team Managers Taek Lee, Megha	an Thompson, Amelia Legault-Laroche
Administrative Assistant:	Sue Halasz
Hockey Office Phone:	(574) 631-3630
Hockey Office Fax:	(574) 631-4897

MEDIA RELATIONS INFORMATION

Associate Director, Athletics Communications (H	Hockey SID):Dan Colleran
Office Phone:	(574) 631-7519
Cell Phone:	(574) 339-9810
Hockey Media Relations E-Mail:	dcollera@nd.edu
Compton Family Ice Arena Press Box Phone:	(574) 631-4899
Mailing Address:	University of Notre Dame
	100 Compton Family Ice Arena
	Notre Dame, IN 44629
Web Site:	www.und.com/NDHockey
Twitter:	@NDHockey
Instagram:	ND_Hockey
Facebook:	.facebook.com/NotreDameHockey
Snapchat	NotreDameHockey

TEAM INFORMATION

2015-16 Overall Record:	
2015-16 Hockey East Record/Finish	15-5-2 (3rd)
2015-16 Postseason:	Hockey East Quarterfinals
	NCAA Midwest Regional Semifinals
Letter Winners Returning: 1	7 (10 forwards, 5 defensemen, 2 goaltenders)
Letter Winners Lost:	7 (4 forwards, 2 defensemen, 1 goaltenders)
Newcomers:	8 (5 forwards, 2 defensemen, 1 goaltender)
2016-17 Captain:	Cal Petersen (C)
2016-17 Alternate Captains:	Anders Bjork (A), Jake Evans (A)
	Luke Ripley (A)
NCAA Appearances	Eight (Last: 2016)
	Two (2008 & 2011)
All-Americans12	players/13 times (Last: Robbie Russo in 2015)
Academic All-Americans	Nine (Last: Peter Schneider in 2015)

 Notre Dame is playing in the NCAA Tournament for the second consecutive season, the fourth time in the last five years and the ninth time in program history.
 It marks the eighth NCAA Tournament appearance by the Irish under head coach Jeff Jackson, who led the Irish to those Frozen Four appearances in 2008 and 2011.

FAMILIAR FOE

▶ Notre Dame will play UMass Lowell for the fourth time this season when the teams meet in Sunday afternoon's Northeast Regional Final.

Most recently, the River Hawks skated to a 5-1 win in the Hockey East Semifinal at the TD Garden in Boston, Massachusetts (March 17).
 Tyler Wall stopped 19 of the 20 shots he faced, while Ryan Lohin finished with a goal and two assists to lead the River Hawks.

▶ Prior to the playoff meeting, the teams split a regular-season series on Nov. 17-18 at the Compton Family Ice Arena, with each team posting a 4-1 win.

► After jumping out to a 2-0 lead early in the second period, UMassLowell wongame one, 4-1.

► C.J. Smith scored twice in that win, including an empty net tally.

► Anders Bjork, Andrew Peeke and Bobby Nardella each found the back of the net during a three-goal second period to lead the Irish to a 4-1 win in game two.

▶ Nardella added two assists to go along with his goal in the second stanza, while Bjork and Peeke each finished with a goal and an assist on the night.

▶ Petersen stopped 21 of the 22 shots he faced to earn the win.

BY THE NUMBERS (national rank/60)

Category	UML	ND
Goals/game	3.73 (5)	3.26 (13)
GAA/game	2.30 (10)	2.24 (8)
Power Play %	27.4 (3)	18.1 (34)
PK %	85.7 (9)	85.1 (12)
PIM/game	11.1 (46)	10.8 (52)

LAST NIGHT: COMEBACK WIN

► Trailing 2-0 midway through their NCAA Tournamentfirstround game versus Minnesota, the Irish scored three straight goals to down the Gophers, 3-2, on Saturday afternoon (March 25).

► Andrew Oglevie got the Irish on the board at 14:39 of the second and then Anders Bjork tied it up at 2-2 just 54 seconds later.

► Bjork's second goal of the game, scored on the power play at 8:42 of the third, proved to be the game winner.

► It was Bjork's sixth game-winning goal of the season, which is tied for third-most in

Series History

NOTRE DAME VS. UMASS LOWELL

► The Irish and River Hawks have met 13 times and each of those meetings have come since Notre Dame joined Hockey East.

THE SERIES

Series: UMass Lowell leads 9-2-2 (13 games)
At Notre Dame: UMass Lowell leads 2-1-1
At Lowell: UMass Lowell leads 5-1-1
At Neutral Sites: UMass Lowell leads 2-0-0
Overtime Wins: None
One-Goal Wins: UMass Lowell 1, ND 0

YEAR	SITE	W/L/T S	CORE
2013-14	UMass Lowell	L	0-1
	UMass Lowell	L	1-3
	Boston, Mass. (N)	L	0-4
2014-15	Notre Dame	L	1-3
201115	Notre Dame	T (ot)	2-2
	UMass Lowell	L	0-5
	UMass Lowell	W	4-2
	UMass Lowell	L	4-6
2015-16	UMass Lowell	T (ot)	2-2
	UMass Lowell	L	1-3
2016-17	Notre Dame	L	1-4
	Notre Dame	W	4-1
	Boston, Mass. (N)	L	5-1
INDIVID	UAL STATS VS. UM	ASS LOV	VELL
Anders B	jork	10 GP	3-3-6
Jordan G	iross	10 GP	1-3-4
Connor H	Hurley	9 GP	1-3-4
Boby Na	rdella	4 GP	1-3-4
Andrew	Peeke	3 GP	1-2-3
Dylan Ma	almquist	4 GP	0-2-2
Jake Eva	ns	10 GP	0-2-2
Dennis G	iilbert	5 GP	1-1-2
Cal Burke	9	2 GP	0-2-2
Luke Rip	ley	10 GP	0-1-1
Ben Ostli	e	10 GP	0-1-1
Dawson	Cook	7 GP	1-0-1
Jack Jenl		5 GP	1-1-1
Andrew		5 GP	0-0-0
Joe Weg		5 GP	0-0-0
Tony Bre	tzman	6 GP	0-0-0
Cam Mo		3 GP	0-0-0
Mike O'L		2 GP	0-0-0
Tory Dell	0	3 GP	0-0-0
Bo Braue	r	2 GP	0-0-0
Goalten	dina		
Cal Peter		11:59 Min	. 26 GA
	2-5-1, 3.53		
Chad Kat			
		GAA, .93	
	1.80	GAA, .93	0 50. 70

the country.

► Bjork's two-goal game was his seventh two-goal game of the season.

► Jake Evans added a pair of assists, while goaltender Cal Petersen picked up an assist and made 31 saves.

► It marked the third time this season the Irish rallied from two goals down to win (Dec. 10 vs. Boston College and at Maine on Feb. 11).

► Notre Dame finished 1-for-2 on the power play, while Minnesota was 1-for-5, including and 0-for-2 mark in the third period.

QUICK HITS

▶ Notre Dame's 22 wins are the most by the Irish since going 23-15-2 in 2013-14.

► The Irish are 4-2 all-time as a No.4 seed in the NCAA Tournament (4-1 under Jeff Jackson).

► Notre Dame now has three 40-point scorers this season including Anders Bjork (21-28-49, Andrew Oglevie (20-20-40) and Jake Evans (13-27-40).

► The Irish are one of six teams with at least three 40-point scorers (Northeastern, Union, Robert Morris, Ohio State and Harvard).

AN IRISH WIN WOULD...

▶ Send Notre Dame to the Frozen Four for the third time in program history (2008 and 2011).

▶ Be the 450th win of head coach Jeff Jackson's career.

A RETURN TO MANCHESTER

▶ Notre Dame's run to the 2011 Frozen Four in St. Paul, Minnesota started at the Northeast Regional in Manchester, New Hampshire in what was then called the Verizon Wireless Arena.

► In the opening round, the Irish defeated Merrimack, 3-2, on an Anders Lee goal scored at 5:18 of overtime.

 Then in the Northeast Regional Final, Notre Dame downed New Hampshire, 2-1, to advance to the Frozen Four for the second time in program history.
 Mike Johnson made 37 saves in the regional final, while Stephen Johns and Billy Maday scored for the Irish.

► Johnson was named the 2011 Northeast Regional's Most Valuable Player.

NOTRE DAME IN THE NCAA TOURNAMENT

The Fighting Irish are making their ninth all-time appearance in the NCAA Championship field, including their seventh since 2008.
 Notre Dame is now 7-8-0 all-time in NCAA Tournament games (7-7-0 mark under head coach Jeff Jackson):

2004 - Midwest Regional (at Grand Rapids, Mich.) <u>L</u> – Minnesota 5, (4) Notre Dame 2 2007 - Midwest Regional (at Grand Rapids, Mich.) W - (1) Notre Dame 3, Alabama-Huntsville 2 (2 OT)
L - Michigan State, 2 Notre Dame 1
2008 - West Regional (at Colorado Springs, Colo.)
W - (4) Notre Dame 7, New Hampshire 3
W - Notre Dame 3, Michigan State 1
2008 - NCAA Frozen Four (at Denver, Colo.)
W - Notre Dame 5, Michigan 4 (OT)
L - Boston College 4, Notre Dame 1
2009 - Midwest Regional (at Grand Rapids, Mich.)
L - Bemidji State 5, (1) Notre Dame 1
2011 - Northeast Regional (at Manchester, N.H.)
W - (3) Notre Dame 4, Merrimack 3 (OT)
W - Notre Dame 2, New Hampshire 1
2011 - NCAA Frozen Four (at St. Paul, Minn.)
L - Minnesota Duluth 4, Notre Dame 3

2013 - Midwest Regional (at Toledo, Ohio)

L - St. Cloud State 4, (1) Notre Dame 1 2014 - West Regional (at St. Paul, Minn.)

Page 3 | Notes & Current Irish in the NHL Draft

L - St. Cloud State 4, (2) Notre Dame 3 (OT) **2016 - Midwest Regional (at Cincinnati, Ohio)** L - Michigan 3, (3) Notre Dame 2 (OT) **2017 - Northeast Regional (at Manchester, N.H.)** W - (4) Notre Dame 3, (1) Minnesota 2

ND IN THE PLAYOFFS UNDER JACKSON

Total: 33-27-0						
NCAA Tournament: 7-7-0						
CCHA:	18-12-0					
Hockey East:	8-8-0					
trips to the Frozen Four	in 2008 and 2011:					
12th-year head coach J	12th-year head coach Jeff Jackson, including					
Notre Dame is 33-27-0 in playoff games under						

JACKSON IN THE NCAA TOURNAMENT

► In addition to leading Notre Dame to eight NCAA Championship appearances and

Current Irish in the National Hockey League Draft

Connor Hurley 2013 | Second Round | 38th Overall Buffalo Sabres



Cal Petersen 2013 | Fifth Round | 129th Overall Buffalo Sabres



Anders Bjork 2014 | Fifth Round | 146th Overall Boston Bruins



Jake Evans 2014 | Seventh Round | 207th Overall Montreal Canadiens





Joe Wegwerth 2014 | Fourth Round | 92nd Overall Florida Panthers

Dennis Gilbert 2015 | Third Round | 91st Overall Chicago Blackhawks



Andrew Peeke



2016 | Second Round | 34th Overall Columbus Blue Jackets



USCHO.com Division I Men's Poll (March 20, 2017)

(IVIAI CI	20,201	/)	
<u>Rk. Team (1st-place votes)</u>	Record	Points	Last Wk.
1. Denver (24)	29- 7-4	958	1
2. Harvard (18)	26- 5-2	952	2
3. Minnesota Duluth (8)	25-6-7	933	3
4. Massachusetts Lowell	26-10-3	842	4
5. Minnesota	23-11-3	785	5
6. Boston University	23-11-3	688	7
7. Union	25-9-3	684	6
8. Western Michigan	22-12-5	649	8
9. Cornell	21-8-5	602	9
10. North Dakota	21-15-3	542	11
11. Penn State	24-11-2	506	15
12. Notre Dame	21-11-5	481	10
13. Providence	22-11-5	382	12
14. Ohio State	21-11-6	341	13
15. Air Force	26-9-5	319	17
16. Boston College	21-15-4	278	14
17. Wisconsin	20-15-1	170	18
18. Vermont	20-13-5	134	16
19. Michigan Tech	23-14-7	118	NR
20. Quinnipiac	23-15-2	64	19

Others receiving votes: Omaha 21, Robert Morris 15, Bowling Green 9, St. Lawrence 9, Canisius 8, Bemidji State 3, Minnesota State 3, Northeastern 2, St. Cloud State 2.

USA Today/USA Hockey Magazine College Hockey Poll (March 20, 2017)

Rk. Team, Points (1st-place votes)	Last We	ek	<u>Record</u>
1. University of Denver, 480 (13)	1	29-	7-4
2. Harvard University, 475 (15)	2	26-	5-2
3. Minnesota Duluth, 466 (5)	3	25-	6-7
4. UMass Lowell, 403 (1)	5	26-1	0-3
5. University of Minnesota, 371	4	23-1	1-3
6. Boston University, 307	7	23-1	1-3
7. Union College, 306	6	25-	9-3
8. Western Michigan, 287	8	22-1	2-5
9. Cornell University, 232	10	21-	8-5
10. University of North Dakota, 18	39 11	21-1	5-3
11. Penn State University, 168	14	24-1	1-2
12. University of Notre Dame, 1	519	21- 1	1-5
13. Providence College, 82	12	22-1	1-5
14. Ohio State University, 80	13	21-1	1-6
15. Air Force, 55		26-	9-5
Others Receiving Votes: Poston	Collog	0 25	• C+

Others Receiving Votes: Boston College, 25; St. Lawrence University, 2; University of Wisconsin, 1.

	Notre Dame in the Polis	5
Date	USCHO.com	USAToday
Preseason	9	8
Oct. 10	5	6
Oct. 17	3	4
Oct. 24	7	6
Oct. 31	9	9
Nov. 7	9	9
Nov. 14	9	9
Nov. 21	12	11
Nov. 28	12	12
Dec. 5	14	13
Dec. 12	12	14
Dec. 19	12	12
Jan. 2	12	12
Jan. 9	13	13
Jan. 16	14	15
Jan. 23	15	15
Jan. 30	17	RV
Feb. 6	16	RV
Feb. 13	15	RV
Feb. 20	13	14
Feb. 27	12	12
March 6	12	12
March 13	10	9
March 20	12	12

Prior to Oct. 10-17 of this season, the last time the Irish had reached the top five in the polls was on Nov. 11, 2013 (No. 4 in USCHO.com and No. 3 in the USA Today/USA Hockey Magazine). two Frozen Fours, Jeff Jackson coached at Lake Superior State from 1990-96, leading the Lakers to six NCAA appearances and two national titles.

► Jackson's 14 appearances are the secondmost by a 2017 NCAA Tournament coach, trailing Don Lucia's 18.

► Jackson led Lake Superior State to NCAA titles in 1992 and 1994, while also leading the Lakers to a championship game appearance in 1993.

▶ Jackson and Lucia are also the only head coaches in the 2017 NCAA field with multiple national championships.

AGAINST THE 2017 TOURNAMENT FIELD

▶ The Irish are 8-6-2 against the NCAA Tournament field, including games against Minnesota Duluth (1-1-0), Penn State (0-1-1), UMass Lowell (1-2-0), Michigan Tech (1-1-0), Providence College (3-0-1), Boston University (1-1-0) and Minnesota (1-0-0).

ONE OF A KIND

▶ The University of Notre Dame is the only institution to earn spots in the 2017 NCAA Championship brackets for men's basketball, women's basketball and men's ice hockey.

▶ Notre Dame, Minnesota and Providence College are the only three programs to make both the 2017 men's basketball and 2017 men's ice hockey brackets.

AWARDS SEASON

► On March 15 Dennis Gilbert (Best Defensive Defenseman) and Andrew Peeke (All-Rookie Team) picked up Hockey East Awards.

▶ Peeke became the fourth Notre Dame player to be named to the Hockey East All-Rookie team, joining Vince Hinostroza (2014), Cal Petersen (2015) and Bobby Nardella (2016).

A day later, Cal Petersen and Anders Bjork were named Hockey East First Team All-Stars, Gilbert was named a Third Team All-Star and Jordan Gross was selected to the Honorable Mention team.

BJORK NAMED TO HOBEY TOP TEN

► Junior forward Anders Bjork was named one of the 10 finalists for the 2017 Hobey Baker Award, becoming just the third player in program history to be named a top-10 finalist (he joins forward Dave Poulin in 1982 and goaltender David Brown, who made the top 10 and finished as the runner-up in 2007).

▶ Bjork, who is one of five finalists for the 2017 Hockey Humanitarian Award, is just the second player to be a top-10 finalist for the Hobey Baker Memorial Award and a finalists for the Hockey Humanitarian Award in the same season (joining Cody Reichard of Miami in 2012).

Page 4 | Notes & National Polls

2016-17 Honors

Anders Bjork

- Hobey Baker Top Ten Finalist (March 15)
- Hockey Humanitarian Award Finalist (Feb. 2)
- Hockey East First Team All-Star (March 16)
- Hockey East ROTC Three Stars Award
- Hockey East Player of the Month (Nov. 2)
- 2x Hockey East Player of the Week
 (Oct. 10 & Dec. 12)
- 2016 Shillelagh Tournament All-Tournament Team (Nov. 26)
- 3x Hockey East Honor Roll (Oct. 31, Nov. 28, Feb. 20)

Tory Dello

 2016 Shillelagh Tournament All-Tournament Team (Nov. 26)

Jake Evans

 3x Hockey East Honor Roll (Dec. 5, Jan. 23, Feb. 27)

Dennis Gilbert

- Hockey East Third Team All-Star (March 16)
 Hockey East Best Defensive Defenseman (March 15)
- Hockey East Player of the Week (Jan. 13)

Jordan Gross

- Hockey East Honorable Mention All-Star (March 16)
- Hockey East Honor Roll (Jan. 2)

Cam Morrison

> 2x Hockey East Honor Roll (Jan. 2, March 13)

Bobby Nardella

2x Hockey East Honor Roll (Oct. 10, Nov. 21)

Andrew Oglevie

 6x Hockey East Honor Roll (Oct. 17, Jan. 16, Jan. 30, Feb. 6, Feb. 13, March 13)

Andrew Peeke

- Hockey East All-Rookie Team (March 15)
- 2x Hockey East Honor Roll (Jan. 9, Jan. 23)

Cal Petersen

- Hockey East First Team All-Star (March 16)
- Named a Mike Richter Award Finalist (March 9)
 - Vote For Hobey Baker Candidate (Jan. 30)
- 3x Hockey East Defensive Player of the Week (Jan. 2, Feb. 20, March 13)
- 6x Hockey East Honor Roll
 (Oct. 17, Nov. 21, Jan. 16, Jan. 23, Feb. 6, Feb. 27)
- ASN National Player of the Week (Jan. 23)

Notre Dame

Hockey East Charlie Holt Team
 Sportsmanship Award

► The Hobey Baker Selection Committee, along with a second aggregate of the fan's one percent vote, will be combined to come up with the "Hobey Hat Trick" which will be announced on March 30.

► The winner will be announced at the 2017 NCAA Division I Men's Frozen Four, which is being hosted by the University of Notre Dame and the Chicago Sports Commission at the United Center in Chicago.

PETERSEN RANKS

Hockey East	NCAA
3	13
1	9
1	T-1
T-2	T-8
t-2nd	T-3rd
2nd	3rd
	3 1 1 T-2 t-2nd

RICHTER SEMIFINALIST

► Cal Petersen was named one of 10 semifinalists for the 2017 Mike Richter Award, whichwasannouncedby*Let'sPlayHockey*andthe Herb Brooks Foundation (March 9).

► The Mike Richter Award has been presented annually since 2014 to the most outstanding goaltender in NCAA men's hockey.

► Five finalists for the 2017 award will be announced on Thursday, March 23, while the winner will be presented on Friday, April 7, at the 2017 Frozen Four in Chicago.

► Petersen has been a nominee for the Mike Richter Award in each of his three seasons with the Fighting Irish.

IRISH STREAKS AND TRENDS

► Jack Jenkins has four goals over the last 10 games (had three goals in his first 24 games of the season).

Dating back to Dec. 2, Andrew Oglevie has registered at least one point in 20 of Notre Dame last 24 games (14-11-25).
 Dating back to Dec. 2, Jake Evans has notched at least one point in 20 of Notre Dame's last 24 games (10-18-28).
 The Irish are 13-5-2 since returning from break (Dec. 31) and 8-2-1 over their last 11 games.

BJORK A HUMANITARIAN FINALIST

► Junior forward Anders Bjork was selected as one of the five finalist for the 2017 Hockey Humanitarian award, which is presented annually to college finest citizen for leadership in community service.

▶ Bjork was announced as one of 15 nominees for the award on Jan. 19 and then on Feb. 2, the committee announced the five finalists including, Bjork, Collin Delia (Merrimack), Danny Divis and Justin McKenzie (St. Michael's), David Goodwin (Penn State) and Mike Nervick (Quinnipiac).

► The 2017 Hockey Humanitarian Award recipient will be recognized in a ceremony on Friday, April 7, at the 2017 Frozen Four.

▶ Bjork spends a lot of time volunteering in the community, especially with a third grade class just a few blocks south of campus at the Perley Fine Arts Academy in South Bend.

BJORK PLAYING LEAD ROLE

► Junior forward Anders Bjork, a 2014 fifthround pick by Boston, is one of the country's leading scorers with 21 goals and 28 assists for 49 points.

► The Irish are 21-5-2 when Bjork registers at least one point (1-6-3 when he does not and is in the lineup, 0-0-1 when he is out of the lineup).

► The Irish are 11-3-0 when he scores at least one goal.

▶ Bjork has posted 15 multi-point games this season, including four-point games against Arizona State (Oct. 8) and UConn (Oct. 28).

▶ Bjork became the first Irish player to reach the 45-point plateau since 2010-11, when T.J. Tynan had 54 points.

▶ Bjork reached the 25-point plateau in his 15th game of the season, marking the fastest any Notre Dame player has reach 25 points in the Coach Jackson era (and dating back to at least 2001-02).

► Bjork notched the 100th point of his Irish career with an assist versus Providence (Feb. 18), becoming the 51st player in program history to reach 100-career points.

► Bjork became the first player to reach 100 points since Mario Lucia accomplished the feat last season and he is the first junior to do so since T.J. Tynan and Anders Lee in 2013.

▶ Bjork, who is part of the fourth father-son duo to play at Notre Dame, joins his father Kirt as the first father-son tandem to each register 100-career points at Notre Dame (Kirt was a 1983 All-American who totaled 161 points on 76 goals and 85 assists).

BJORK RANKS

Category	HEA Rank	NCAA Rank
Goals (21)	t-6th	t-13th
Assists (28)	t-8th	t-17th
Points (49)	7th	t-12th
GWG (6)	t-2nd	t-3rd
Pts./game (1.32) 6th	11th
ES Pts. (31)	t-2nd	t-6th
ES Pts./gm (0.84	4) 2nd	8th

2016-17 Roster

By School and/or Major

Marketing (Mendoza College of Business)				
Anders Bjork (Jr.)				
Bo Brauer (Jr.)				
Dawson Cook (Jr.)				

Finance (Mendoza College of Business) Tony Bretzman (Jr.) Luke Ripley (Jr.)

Management Consulting

(Mendoza College of Business)	
Jake Evans (Jr.)	
Jordan Gross (Jr.)	
Ben Ostlie (Sr.)	
Cal Petersen (Jr.)	

Mendoza College of Business
Jack Jenkins (So.)
Dylan Malmquist (So.)

Political Science (College of Arts & Letters)

Dennis Gilbert (So.)	
Connor Hurley (Jr.)	
Bobby Nardella (So.)	
Andrew Oglevie (So.)	

College of Arts & Letters Joe Wegwerth (So.)

Finance & Economics (double major) Chad Katunar (Jr.)

Economics & Chinese (double major) Peter Mark (Jr.)

First Year of Studies

Cal Burke (Fr.)
Tory Dello (Fr.)
Felíx Holmberg (Fr.)
Cale Morris (Fr.)
Cam Morrison (Fr.)
Luke Novak (Fr.)
Mike O'Leary (Fr.)
Andrew Peeke (Fr.)

IRON MAN CAL

► Cal Petersen has started 88 consecutive games in the Notre Dame net, dating back to a 5-1 win at Maine on Feb. 7, 2015. **Consecutive Goaltender Starts (NCAA DI)** 1. Ben Scrivens, Cornell (2007-10) 104 2. David McKee, Cornell (2004-06) 102 3. Andrew Volkening, Air Force (2007-10) 97 4. Cal Petersen, Notre Dame (2014 -) 88 5. John Muse, Boston College (2008-09) 81 6. Andy Illes, Cornell (2011-14) 80 7. Dan Murphy, Clarkson (1994-98) 80 8. John Lothrub, Minnesota (1964-66) 78 9. Joe Cannata, Merrimack (2009-12) 77 10. Brant Nicklin, M. Duluth (1996-98) 76 Petersen has appeared in 89 straight games, dating back to a 4-4 tie at Maine on Feb. 6, 2015), which ranks fifth in the NCAA DI records book (see page 43).

Page 6 | Notes & Notre Dame in the NHL

NHL ALUMNI REPORT



IRISH IN THE NHL

► Ten former Notre Dame hockey players have played in the NHL this season, including several stretches where eight were in the league at the same time, marking the first time in program history when eight former players were on active NHL rosters at the same time.

► Ten is the single-season record for most former Irish players skating in the NHL during a season (nine was the previous high in 2011-12).

On March 7, Robbie Russo (Detroit) and T.J. Tynan (Columbus) made their NHL debuts, becoming the 15th and 16th former Irish players under Jeff Jackson to play in the NHL.

 Russo and Tynan also became the 29th and 30th players in program history to reach the NHL.

▶ Vinnie Hinostroza scored his first career goal and added his first two career assists in Chicago's 4-3 overtime win against Vancouver (Nov. 19).

▶ Bryan Rust notched his first career hat trick in Pittsburgh's 8-5 win over Ottawa (Dec. 5), including a penalty shot goal (Ian Cole also had two assists in that victory).

Rust became the third former Irish player to record an NHL hat trick, joining Palmieri (1) and Dave Poulin (5).

Ian Cole, Pittsburgh: 71 GP, 5-17-22Eric Condra, Tampa Bay: 13 GP, 0-0-0Vinnie Hinostroza, Chicago: 48 GP, 6-8-14Stephen Johns, Dallas: 55 GP, 4-5-9Anders Lee, New York Islanders: 70 GP, 26-16-42Kyle Palmieri, New Jersey: 69 GP, 25-23-48Bryan Rust, Pittsburgh: 50 GP, 12-13-25Riley Sheahan, Detroit: 68 GP, 0-10-10Robbie Russo, Detroit: 7 GP, 0-00T.J. Tynan, Columbus: 3 GP, 0-0

OGLEVIE ON THE OFFENSIVE

► Sophomore forward Andrew Oglevie has 40 points (20-20-40) in 38 games.

► Oglevie's 40 points rank tied for 11th in Hockey East and his 20 goals are tied for 10th in the league.

► Last season as a freshman, Oglevie totalled nine points (5-4-9) in 31 games.

► Oglevie's offensive production has been boosted by increased time on the power play, where he has scored five goals and added 10 assists for 15 points.

▶ Oglevie notched his first career shorthanded goal at Boston College (Jan. 28).

SECOND AND THIRD PERIOD SURGES

▶ This season, Notre Dame is out scoring opponents by a 45-29 margin (+16) in the second period and by a 51-27 (+24) margin in the third period.

► Notre Dame's 51 third period goals rank fifth in the country.

► The Fighting Irish are averaging 1.38 goals per third period, which is tied for third in the country (Notre Dame has played only 37 third periods this season due to the shortened game at Northeastern on Nov. 13).

PETERSEN'S SHUTOUT STREAK

► From Dec. 10 - Jan. 6, Cal Petersen went 207:10 without allowing a goal, including backto-back shutouts of Alaska (Dec. 31 - Jan. 1).

► That stretch is the second-longest shutout streak in program history.

1. Steven Summerhays -- 231:50

(Feb. 14 - March 1, 2014):

2. Cal Petersen -- 207:10

(Dec. 10, 2016 - Jan. 6, 2017) 3. David Brown -- 193:27

(Oct. 17-Nov. 8, 2003)

► The back-to-back shutouts over Alaska were Notre Dame's first consecutive shutouts since a home series against Boston University on February 21-22, 2014 (Steven Summerhays played game one in net and then Summerhays and Joe Rogers played in game two).

JACKSON REACHES 250

▶ In the midst of his 12th season behind the Irish bench, Head Coach Jeff Jackson notched his 250th career win with Notre Dame in the 5-2 victory at Northeastern on Nov. 12. (now 267-166-52).

► Only Charles "Lefty" Smith has more wins as Notre Dame's head coach (307-320-31).

YOUTH MOVEMENT

► According to research by College Hockey Inc., Notre Dame is the third-youngest team in

college hockey this season (as of Oct. 1, 2016): Boston College -- 20 years, 49 days

Boston University -- 20 years, 108 days

Notre Dame -- 20 years, 272 days

► Freshman forward Cam Morrison (born in August of 1998) is the fifth-youngest player in NCAA Division I men's college hockey this season.

▶ Notre Dame is tied with North Dakota for smallest senior classes (2) amongst teams in the 2017 NCAA Tournament.

TOP MARKS IN THE COUNTRY

- ▶ Released on Nov. 15, the Irish rank third in NCAA Div. I hockey in the Graduation Success Rate (GSR) with a score of 94 (Bowling Green is first with 100, followed by Air Force at 96).
- Notre Dame also ranks first in NCAA Div. I hockey in the Federal Rate (measured by the federal government in its Department of Education report) with a score of 82.
- ▶ Miami is second in the Federal Rate with a score of 79.
- ► The University of Notre Dame has claimed a share of the 2016 national championship for graduating student-athletes in all sports--in the process posting the top NCAA Graduation Success Rate (GSR) figure (98) for its studentathletes for the 10th straight year.

IN OVERTIME

► The Irish are 0-1-4 in overtime this season, with an overtime tie and an overtime loss coming against Penn State (Oct. 21-22), a tie versus New Hampshire (Jan. 20), a comeback tie versus Vermont (Feb. 3) and a 3-3 tie versus Providence (Feb. 18).

► Two players on the current roster have overtime, game-winning goals:

► Jake Evans in a 3-2 win vs. Miami on Dec. 28, 2014 in the Florida College Hockey Classic.

► Connor Hurley in a 3-2 win at Merrimack on Nov. 14, 2014.

SHORTENED SERIES FINALE AT NU

▶ On Sunday, Nov. 13, with Notre Dame and Northeastern tied 0-0 after two periods of play at Matthews Arena, the game was suspended when a broken down Zamboni led to unsafe ice conditions at Matthews Arena.

► The game was then declared a 0-0 tie by Hockey East on Wednesday, Nov. 16 and marked Cal Petersen's sixth career shutout.

NINE GOAL NIGHT

▶ In Notre Dame's 9-2 win over Arizona State (Oct. 7), the Irish scored at least nine goals for the first time since a 10-2 victory over Canisius

on Dec. 29, 2010.

► In addition, Notre Dame tallied six powerplay goals for the first time since a 9-5 win over Northern Michigan on Feb. 13, 2009.

CAPTAIN CAL

► Junior goaltender Cal Petersen is the first goaltender in program history to wear the captain's "C" for the Irish.

2016 NHL DRAFT: IRISH HISTORY MADE

► Current freshmen Cam Morrison (Second Round, 40th overall by the Colorado Avalanche) and Andrew Peeke (Second Round, 34th overall by Columbus) were each selected in the 2016 NHL Entry Draft.

► It marked the first NHL draft in which two Irish hockey players were selected within the first 40 picks.

Peeke and Morrison also become the 78th and 79th Irishhockey players to be selected in the NHL Entry Draft.

► Additionally, at least one Notre Dame player has now been drafted in each draft dating back to 2004 (12 seasons).

FAMILY TIES

► Junior forward Anders Bjork is part of the fourth Notre Dame hockey-playing son to follow his father to Notre Dame.

► His father, Kirt Bjork, was an All-America at Notre Dame during the 1982-83 campaign and is tied for 12th on Notre Dame's all-time points list with 161 (141 GP, 76-85-161).

► Kirt is currently a director of regional development in Notre Dame's development office.

► Anders Bjork also has another family tie to Irish hockey, as his cousin is former Irish standout Erik Condra, who is currently a member of the Tampa Bay Lightning.

► As the fourth son to follow his father to Notre Dame, Anders joins Mario Lucia (Don Lucia) Kevin Nugent (Kevin Nugent, Sr.) and Rory Walsh (Brian Walsh) to play at Notre Dame after their fathers.

2016-17 Notre Dame Hockey Roster

No. Name Height Weight Position Yr. Hometown Last Team (League)							
		Height		Position	<u>Yr.</u>	Hometown	Last Team (League)
2	Tony Bretzman	5-11	175	Defenseman	JR	Mendota Heights, Minn.	
3	Jordan Gross	5-10	186	Defenseman	JR	Maple Grove, Minn.	Green Bay Gamblers (USHL)
4	Dennis Gilbert	6-2	220	Defenseman	SO	Williamsville, N.Y.	Chicago Steel (USHL)
6	Tory Dello	6-0	190	Defenseman	FR	Crystal Lake, Ill.	Tri-City Storm (USHL)
8	Ben Ostlie	6-2	200	Forward	SR	Edina, Minn.	Omaha Lancers (USHL)
9	Dawson Cook	6-2	213	Forward	JR	Cadillac, Mich.	Green Bay Gamblers (USHL)
10	Anders Bjork	6-0	181	Forward	JR	Mequon, Wis.	U.S. National Under-18 Team
11	Cal Burke	5-10	184	Forward	FR	Boxborough, Mass.	Cedar Rapids RoughRiders (USHL)
12	Felix Holmberg	5-10	175	Forward	FR	Stockholm, Sweden	AIK J20 (SuperElit)
15	Andrew Oglevie	5-10	181	Forward	SO	Fullerton, Calif.	Cedar Rapids RoughRiders (USHL)
16	Connor Hurley	6-2	185	Forward	JR	Edina, Minn.	Green Bay Gamblers (USHL)
17	Peter Mark	6-0	180	Defenseman	JR	Minneapolis, Minn.	Saint Thomas Academy (USHS)
18	Jake Evans	6-0	191	Forward	JR	Toronto, Ontario	St. Michael's Buzzers (OJHL)
19	Mike O'Leary	6-1	195	Forward	FR	Halifax, Nova Scotia	Dubuque Fighting Saints (USHL)
21	Joe Wegwerth	6-3	230	Forward	SO	Brewster, N.Y.	Cedar Rapids RoughRiders (USHL
22	Andrew Peeke	6-2	200	Defenseman	FR	Parkland, Fla.	Green Bay Gamblers (USHL)
23	Luke Novak	6-0	182	Forward	FR	Waukesha, Wis.	New Jersey Hitmen (USPHL)
24	Luke Ripley	6-5	207	Defenseman	JR	Kitimat, British Columbia	Powell River Kings (BCHL)
25	Dylan Malmquist	5-11	185	Forward	SO	Edina, Minn.	Edina (USHS)
26	Cam Morrison	6-3	212	Forward	FR	Aurora, Ontario	Youngstown Phantoms (USHL)
27	Bobby Nardella	5-9	175	Defenseman	SO	Rosemont, III.	Tri-City Storm (USHL)
28	Jack Jenkins	5-11	192	Forward	SO	Lake Bluff, Ill.	Fargo Force (USHL)
29	Bo Brauer	6-3	210	Forward	JR	Edina, Minn.	Nanaimo Clippers (BCHL)
32	Cale Morris	6-1	190	Goaltender	FR	Larkspur, Colo.	Waterloo Black Hawks (USHL)
33	Chad Katunar	6-5	210	Goaltender	SR	Victoria, British Columbia	Penticton Vees (BCHL)
40	Cal Petersen	6-3	190	Goaltender	JR	Waterloo, Iowa	Waterloo Black Hawks (USHL)

Coaches

Jeff Jackson: Head Coach (Michigan State '78, 12th season at Notre Dame) Paul Pooley: Associate Head Coach (Ohio State '84) Andy Slaggert: Associate Coach (Notre Dame '89) Kevin Lind: Volunteer Assistant Coach (Notre Dame '14) John Micheletto: Special Assistant to the Coaching Staff (Dartmouth '88) Nick Siergiej: Coordinator of Hockey Operations (Wisconsin – River Falls '06) Athletic Trainer: Kevin Ricks Equipment Specialist: Scott Eastman Will Moran: Hockey and Programming Intern

Cali	fornia (1)	Mass	sachusetts (1)					
Andrew Oglevie	Fullerton, California	Cal Burke	Boxborough, Massachusetts					
Colo	orado (1)	М	lichigan (1)					
Cale Morris	Larkspur, Colorado	Dawson Cook	Cadillac, Michigan					
Flo	rida (1)	Minnesota (7)						
Andrew Peeke	Parkland, Florida	Tony Bretzman Jordan Gross	Mendota Heights, Minnesota Maple Grove, Minnesota					
Illi	nois (3)	Ben Ostlie Connor Hurley	<u>Edina, Minnesota</u> Edina, Minnesota					
Tory Dello Bobby Nardella Jack Jenkins	Crystal Lake, Illinois Rosemont, Illinois Lake Bluff, Illinois	Dylan Malmquist Peter Mark Bo Brauer	Edina, Minnesota Minneapolis, Minnesota Edina, Minnesota					
lo	wa (1)	N	ew York (2)					
Cal Petersen	Waterloo, Iowa	Dennis Gilbert	Williamsville, New York					

Joe Wegwerth

Brewster, New York

	 32 KALE Morris 33 Chad Cat -en-arh
	Wisconsin (2)
<u>Anders Bjork</u> Luke Novak	Mequon, Wisconsin Waukesha, Wisconsin

Pronunciation Key 8 Ben AWST-lee 10 Anders BEE-york 15 Andrew Oh-GLE-Vee

25

Dylan Mall-mm-quist KALE Morris

	Canada (5)
<u>Jake Evans</u> Chad Katunar	<u>Toronto, Ontario</u> Victoria, British Columbia
Cam Morrison	Aurora, Ontario
<u>Mike O'Leary</u> Luke Ripley	Halifax, Nova Scotia Kitimat, British Columbia

	Sweden (1)
Felix Holmberg	Stockholm, Sweden

FIGHTING IRISH

THE JACKSON FILE

Full Name • Jeffery L. Jackson

Birthdate

June 22, 1955

Hometown

Roseville, Michigan

Education

- Bachelor's Degree in Communications Michigan State '78
- Bachelor's Degree in Education Michigan State '79

Collegiate Coaching Experience

- Assistant Coach, Lake Superior State (1986-90)
 Head Coach, Lake Superior State (1990-96) Record: 182-52-25 (.751); two NCAA titles,
- two CCHA regular-season titles, four CCHA tournament championships • Head Coach, University of Notre Dame (2005-):
- Head Coach, University of Notre Dame (2005-)
 - Two CCHA regular-season titles
 - Three CCHA tournament titles
 - **Six** NCAA appearances
 - Two NCAA Frozen Four appearances

International Coaching Experience

- National Coach and Senior Director, U.S. National Team Developmental Program (1996-2000)
- Head Coach, U.S. Junior National Team (1996-97)
- Won silver medal at World Junior Championships
- Assistant Coach, U.S. Olympic Team (1998)

Junior Hockey Experience

• Head Coach, OHL's Guelph Storm (2000-03) Record: 87-67-24 (4)

Professional Experience

Assistant Coach, New York Islanders (2003-05)

Coaching Honors

- CCHA Coach of the Year (1990-91)
- CCHA Coach of the Year (2006-07)
- Spencer Penrose Award (2006-07) • CCHA Coach of the Year (2010-11)

Jackson's Year-By-Year Collegiate Record Overall Conference

Year	W - L - T	.Pct	W - L - T	.Pct
1990-91	36 - 5 - 4	.844	26 - 2 - 4	.875
1991-92	30 - 9 - 4	.744	20 - 8 - 4	.688
1992-93	32 - 8 - 5	.767	20 - 5 - 5	.750
1993-94	31 -10 -4	.733	18 - 8 - 4	.667
1994-95	23 -12 -6	.634	14 - 9 - 4	.593
1995-96	30 - 8 - 2	.775	22 - 6 - 2	.767
2005-06	13 -19- 4	.417	11-13 - 4	.464
2006-07	32 - 7-3	.798	21 - 4 - 3	.804
2007-08	27 -16- 4	.617	15 - 9 - 4	.607
2008-09	31 - 6 - 3	.813	21 - 4 - 3	.804
2009-10	13 -17 -8	.447	9 -12 -7	.446
2010-11	25- 14 -5	.625	18 - 7 - 3	.696
2011-12	19 -18- 3	.513	12 -13 -3	.482
2012-13	25 -13 -3	.646	17 - 8 - 3	.661
2013-14	23-15 - 2	.600	9 - 9 - 2	.500
2014-15	18 -19- 5	.488	10 - 7 - 5	.568
2015-16	19 -11- 7	.608	15 - 5 - 2	.727
2016-17	22 -11- 5	.635	12 - 6 - 4	.636
Totals	449-218-77	.655	290-136-66	.657

Head Coach JEFF JACKSON

► The 2016-17 hockey season marks University of Notre Dame hockey coach Jeff Jackson's 12th season behind the Irish bench. The highly regarded Jackson now has over 30 years of coaching experience.

▶ Notre Dame's Jeff Jackson era began in 2005 when the University searched for a man who could move the program among the elite hockey schools in the country.

► The veteran coach owned a resume packed with success at the collegiate, junior hockey, professional and international levels.

▶ During his now 12-year run, Notre Dame has become one of the nation's top teams, winning the Central Collegiate Hockey Association's (CCHA) regular-season title twice (2006-07 and 2008-09) while earning three Mason Cup championships (`07, `09 and the final one in 2013).

▶ During Jackson's tenure, his teams have made eight trips to the NCAATournament (2006-09, 2010-11, 2012-14 and 2016-17), advancing to the Frozen Four twice, playing in the 2008 title game and the 2011 national semifinals.

► Then in 2013-14, the team's first season in Hockey East, the Irish upset the conference's top team - Boston College - in the quarterfinals to advance to the TD Garden (Boston, Massachusetts) for the Hockey East semifinals, where Jackson guided the Irish a return to in 2017.

▶ Between 2006-09, the Irish turned in win totals of 32, 27 and 31 for three consecutive seasons of 25 or more wins and three consecutive NCAA tournament appearances, a first in program history.

► Jackson's success on the ice also has had a major impact off the ice for the Irish. With the wins came a commitment from the University that led to the new home of Irish hockey - The Compton Family Ice Arena - one of the finest college hockey facilities in the nation. The new venue opened for business on Oct. 21, 2011.

► Since Jackson's arrival, the Irish have had 32 players selected in the National Hockey League Entry Draft, including three first round selections. In that same span, 20 players from USA Hockey's National Team Developmental Program have matriculated to Notre Dame.

► During his tenure, the Irish have had five players garner All-America honors -- Robbie Russo in 2015, Anders Lee in 2013, Ian Cole and Erik Condra in 2009 and David Brown in 2007.

- ▶ In addition, 16 of Jackson's players have gone on to play in the NHL, including most recently Robbie Russo (Detroit) and T.J. Tynan (Columbus), who each made their NHL debuts on March 7, 2017.
- ► Jackson's Notre Dame teams have played with poise, discipline, team speed and also have featured strong goaltending and excellent special teams play.

▶ In taking over the Irish coaching duties in 2005, Jackson became the first Notre Dame head coach to have won an NCAA Division I championship with another program before being hired as an Irish head coach.

► Success is nothing new for Jackson at the NCAA Division I level. In six years as the head coach at Lake Superior State (1990-96), Jackson's teams won two NCAA titles in 1992 and 1994 (also advancing to the finals in 1993), two CCHA regular-season championships (1991 and 1996) and four CCHA Mason Cup trophies (1991, 1992, 1993 and 1995).

► A 1978 graduate of Michigan State University with a degree in communications, Jackson followed with an education degree from Michigan State in 1979.

▶ In May 2003, Inside College Hockey, ranked Jackson 12th on its list of the 16 greatest college coaches of all-time with only five of the 16 still active in coaching.

► Jackson is a member of the USA Hockey Coaches Achievement Program, the American Hockey Coaches Association and the National Hockey League Coaches Association.



Page 10 | The Last Time & Record When

e nockey Game Notes	
THE LAST TIME	

THE LAST TIME
Notre Dame won in overtime
Notre Dame had a home shutout
Notre Dame was shutout at home
Nov: 13, 2016 at Northeastern (Jake Theut, 22 saves in a two period game) November 7, 2014 at Minnesota (Adam Wilcox, 20 saves) Notre Dame won 1-0
Notre Dame player scored a hat trickOctober 16, 2015 - Steven Fogarty (at Penn State) Notre Dame defenseman scored a hat trick
Notre Dame goalie made 35+ saves
Opposing player scored a hat trick
Opposing player had four assistsDecember 2, 2011 - Ludwig Karlsson (Northeastern - 0g, 4a) Opposing player had five assists
Opposing player had four points
Opposing goalie made 35+ savesFebruary 25, 2017 - Jake Oettinger (Boston Univ., 40 saves, 4-1 BU win) Opposing goalie made 40+ savesFebruary 25, 2017 - Jake Oettinger (Boston Univ., 40 saves, 4-1 BU win) Opposing goalie made 50+ savesMarch 6, 2015 - Steve Mastalerz (UMass, 75 saves, 4-3 win)
Notre Dame had a penalty shot
March 16, 2013 - Bryan Rust (scored vs. Bowling Green) Opp. had a penalty shot March 10, 2017 - Shane Kavanagh - Providence (vs. Cal Petersen, missed wide, ND wins 5-0) January 29, 2016 - Colin White - Boston College (saved by Cal Petersen, BC wins 4-0) January 22, 2016 - Ara Nazarian - New Hampshire (scored on Cal Petersen, ND wins 5-1) December 10, 2015 - Colin White - Boston College (saved by Cal Petersen, ND wins 4-3)
SERIES Notre Dame swept a two-game series
The Last Time Notre Dame (Comebacks) Erased a two-goal deficit to win or tievs. Minnesota on March 25 (W, 3-2) at Maine on Feb. 11, 2017 (W, 4-2)
vs. Vermont on Feb. 3, 2017 (T, 4-4) vs. Boston College on Dec. 10, 2016 (W, 3-2) Erased a two-goal, third period deficit to win or tie

NOTRE DAME'S 2016-17 RECORD WHEN

NOTRE DAME 5 2010-17 RECORD WHEN
Overall22-11-5In Hockey East regular season games.12-6-4Non-conference games.10-5-1Home14-5-4Road7-5-1Neutral.1-1-0In overtime games.0-1-4
When Notre Dame scores first 14-7-2 When opponents score first 8-5-2 When Notre Dame trails after one period 8-3-1 When Notre Dame trails after one period 8-2-3 When Notre Dame trails after two periods 0-8-2 When Notre Dame trails after two periods 0-8-2 When Notre Dame outshoots opponent 6-6-5 When opponent outshoots Notre Dame 6-6-2 When shots are even 0-0-0 In Game 1 of Weekend series* 9-4-3 In Game 1 of Hockey East weekend series 5-3-3 In Game 2 of Hockey East weekend series 6-2-2 * - Includes Shillelagh Tournament games, does not include playoffs
In one-goal games4-3-0 In two-goal games6-5-0
When scoring 0-1 goals1-4-1When scoring two or more goals21-7-4When scoring three or more goals20-3-3When scoring four or more goals12-2-1When scoring five or more goals8-0-0
Against Ranked Opponents vs. #3/4 Boston College 1-0-0 at #4/4 Minnesota Duluth 1-10 vs. #5/5 UMass Lowell 0-10 vs. #5/5 Minnesota 1-0-0 at #5/6 Boston University 1-1-0 vs. #5/6 UMass Lowell 1-1-0 vs. #5/6 UMass Lowell 1-1-0 vs. #10/10 Providence College 3-0-1 at #11/13 Boston College 0-1-0 vs. #12/13 Vermont 1-0-1 Total 9-5-2
Month-By-MonthNotre Dame in October4-3-1Notre Dame in November3-2-1Notre Dame in December3-1-0Notre Dame in January4-3-1Notre Dame in February5-1-2Notre Dame in March3-1-0
Vs. Conferences Atlantic Hockey 1-0-0 Big Ten 1-1-1 ECAC 0-1-0 Hockey East 14-7-4 Independent 2-0-0 NCHC 1-1-0 WCHA 3-1-0

Date	Opponent		Score	Att.		ecord:	Overa		Hon		Awa		Veutral	
Oct 07	ARIZONA STATE	W	9-2	3356	AL	L GAMES	22-11-	5	14-5	-4	7-5	-1	1-1-0	
Oct 08	ARIZONA STATE	W	4-2	3554		ONFERENCE	12-6-4		6-2-		6-4		0-0-0	
Oct 14	at #4 Minnesota Duluth	L	3-4	5526		ON-CONFERENCE	10-5-1		8-3-		1-1-		1-1-0	
Oct 15	at #4 Minnesota Duluth	W	3-1	6014	INC	JN-CONFERENCE	10-5-	I	0-0-	- 1	1-1-	-0	1-1-0	
Oct 21	PENN STATE	Tot	3-3	3411										
Oct 22	PENN STATE	Lot	2-3	3518	##	Player	g	p g	а	pts		1% pen-min	рр	sh
* Oct 27	UCONN	L	2-4	2936	10	Anders Bjork	3	7 21	28	49	127 .1	65 7-14	5	2
* Oct 28	UCONN	Ŵ	6-2	4065	15		3		20		119 .1		5	1
* Nov 12	at Northeastern	W	5-2	3511										1
					18	Jake Evans	3		27			23 17-45	1	
* Nov 13	at Northeastern	Т	0-0	1444	3	Jordan Gross	3		21		154 .0	65 6-12	5	0
* Nov 17	#5 UMASS LOWELL	L	1-4	3151	25	Dylan Malmquist	3	8 10	13	23	68 .1	47 9-18	3	0
* Nov 18	#5 UMASS LOWELL	W	4-1	4653	4	Dennis Gilbert	3		22	22		00 11-22	0	0
Nov 25	HOLY CROSS	W	5-3	4581			3		12	21		17 6-12	4	0
Nov 26	CLARKSON	L	0-2	3865	26	Cam Morrison								-
* Dec 2	at Massachusetts	L	4-5	2481	27	Bobby Nardella	3		14	21		87 9-26	4	0
* Dec 3	at Massachusetts	W	3-0	3039	16	Connor Hurley	2	1 4	12	16	26 .1	54 11-22	0	0
* Dec 10	#3 BOSTON COLLEGE	W	3-2	5022	22	Andrew Peeke	3		10	14	53 .0		0	0
Dec 31	ALASKA	W	5-0	4149					5	12		83 2-4	Õ	-
Jan 01	ALASKA	w	4-0	4023	28	Jack Jenkins	3							0
Jan 06	MICHIGAN TECH	W	4-0 3-1	4328	6	Tory Dello	3		11	12		13 23-65	0	0
Jan 00	MICHIGAN TECH	VV L	2-4	4320 4741	21	Joe Wegwerth	3	1 7	4	11	51 .1	37 7-14	3	0
	at Merrimack		2-4 2-1	2251	11	Cal Burke	3		8	11	69 .0	43 4-8	0	0
* Jan 13		W			9	Dawson Cook	3		5	6		26 4-8	Õ	Õ
* Jan 14	at Merrimack	L	2-4	2271										-
* Jan 20	NEW HAMPSHIRE	Tot	2-2	4504	29	Bo Brauer	2		2	5		50 3-14	1	0
* Jan 21	NEW HAMPSHIRE	W	3-0	4652	19	Mike O'Leary	3	52	2	4	22 .0	91 16-40	0	0
* Jan 28	at #13 Boston College	L	4-6	7884	40	Cal Petersen	3	8 0	3	3	0.0	00 1-2	0	0
* Feb 03	#12 VERMONT	Tot	4-4	4520	8	Ben Ostlie	2		1	2		77 5-10	Ō	0
* Feb 04	#12 VERMONT	W	4-1	4744										-
* Feb 10	at Maine	W	3-2	4990	12	Felix Holmberg	1		0	1		25 1-2	0	0
* Feb 11	at Maine	W	4-2	4392	2	Tony Bretzman	1		1	1	7.0	00 1-2	0	0
* Feb 17	#10 PROVIDENCE COLLEGE	w	4-1	4509	24	Luke Ripley	3	6 0	0	0	25 .0	00 20-40	0	0
* Feb 18	#10 PROVIDENCE COLLEGE	Tot	3-3	5022		1 TEAM	2		0	Ō		00 3-6	Ō	0
* Feb 24	at #6 Boston University	W	3-1	4562		Total	3		221			98 179-412	31	4
	,		1-4	5613										4
* Feb 25	at #5 Boston University	L				Opponents	3	8 85	140	225 1	130 .0	75 206-485	22	1
Mar 10	#10 PROVIDENCE COLLEGE	W	5-0	3933										
Mar 11	#10 PROVIDENCE COLLEGE	W	5-2	4239	##	Goalie	gp	mir	n ga	gaa	va sav	es save%	w-l-t	
Mar 17	vs #4 UMass Lowell	L	1-5	10979	40		38	2251:55			13 10		22-11-	5
Mar 25	vs #5 Minnesota	W	3-2	6299										
					32		1	19:43			04	7.875	0-0-0	
TEAM STAT		ND		OPP	ΤN	1 EMPTY NET	21	9:42			-	0 .000	0-0-0	
SHOT STAT	ISTICS					Total	38	2281:20) 85	2.	24 10	45 .925	22-11-	5
Goals-Shot	attempts	124-1265		85-1130		Opponents		2281:20			26 11		11-22-	
Shot pct.		.098		.075		oppononto	00	2201.20	124	0.	20 11	-1 .502	1122	0
Goals/Gam	e	3.3		2.2	• •							-		
Shots/Gam		33.3		29.7		tendance Summary				ND		Opponent		
POWER PLA		0010			To	otal				95476		53978		
Goals-Powe		31-169		22-146	Da	ates/Avg Per Date			2	3/4151		13/4152		
Conversion	,	.183		.151		eutral Site #/Avg				2/8639				
					INC	eutral Site #/Avg				2/0039				
Shot Attemp		263		197										
Shot Percer		.118		.112	Go	oals by Period	1s		3rd	ОТ	Total			
GOAL BREA					No	otre Dame	28	3 45	51	0	124			
Power Play		31		22		oponents	28		27	1	85			
Short-hand	ed	4		1	0		20	, 25	21	'	00			
Empty net		6		4	-						- · ·			
Penalty		0		0		ives by Period	1s		3rd	ОТ	Total			
Unassisted		6		5	No	otre Dame	334	356	343	12	1045			
Overtime		Ō		1		oponents	371		337	10	1141			
PENALTIES		-			5		01	20	001	10				
Number		179		206										
Minutes		412		485										
Penalties/G	200	412		485 5.4										
Pen minute	S/Gaille	10.8		12.8										

		Shots Penalties Goals																			
##	Player	gp	g	а	pts	sh	sh%	+-	pen-min	min	maj	oth	рр	sh	fg	gw	gt	ot	ht	pn	ua
10	Anders Bjork	37	21	28	49	127	.165	+18	7-14	7	0	0	5	2	3	6	0	0	0	0	3
15	Andrew Oglevie	38	20	20	40	119	.168	+19	5-10	5	0	0	5	1	4	2	0	0	0	0	2
18	Jake Evans	38	13	27	40	106	.123	+12	17-45	15	1	1	1	1	2	0	0	0	0	0	0
3	Jordan Gross	38	10	21	31	154	.065	+11	6-12	6	0	0	5	0	2	3	1	0	0	0	0
25	Dylan Malmquist	38	10	13	23	68	.147	+7	9-18	9	0	0	3	0	2	3	0	0	0	0	0
4	Dennis Gilbert	38	0	22	22	49	.000	+27	11-22	11	0	0	0	0	0	0	0	0	0	0	0
26	Cam Morrison	38	9	12	21	77	.117	+6	6-12	6	0	0	4	0	0	1	2	0	0	0	0
27	Bobby Nardella	32	7	14	21	80	.087	+8	9-26	8	0	1	4	0	1	1	0	0	0	0	0
16	Connor Hurley	21	4	12	16	26	.154	+5	11-22	11	0	0	0	0	2	1	0	0	0	0	0
22	Andrew Peeke	38	4	10	14	53	.075	+10	8-16	8	0	0	0	0	0	1	0	0	0	0	0
28	Jack Jenkins	34	7	5	12	84	.083	+3	2-4	2	0	0	0	0	4	2	0	0	0	0	0
6	Tory Dello	37	1	11	12	77	.013	+9	23-65	20	1	2	0	0	0	0	0	0	0	0	0
21	Joe Wegwerth	31	7	4	11	51	.137	+3	7-14	7	0	0	3	0	1	0	1	0	0	0	1
11	Cal Burke	35	3	8	11	69	.043	+3	4-8	4	0	0	0	0	0	1	0	0	0	0	0
9	Dawson Cook	37	1	5	6	38	.026	+3	4-8	4	0	0	0	0	0	0	0	0	0	0	0
29	Bo Brauer	24	3	2	5	12	.250	+3	3-14	2	0	1	1	0	0	0	0	0	0	0	0
19	Mike O'Leary	35	2	2	4	22	.091	+2	16-40	15	0	1	0	0	1	0	0	0	0	0	0
40	Cal Petersen	38	0	3	3	0	.000	0	1-2	1	0	0	0	0	0	0	0	0	0	0	0
8	Ben Ostlie	28	1	1	2	13	.077	-2	5-10	5	0	0	0	0	0	1	0	0	0	0	0
12	Felix Holmberg	18	1	0	1	8	.125	-1	1-2	1	0	0	0	0	0	0	0	0	0	0	0
2	Tony Bretzman	13	0	1	1	7	.000	-1	1-2	1	0	0	0	0	0	0	0	0	0	0	0
24	Luke Ripley	36	0	0	0	25	.000	-3	20-40	20	0	0	0	0	0	0	0	0	0	0	0
ΤМ	TEAM	21	0	0	0	0	.000	0	3-6	3	0	0	0	0	0	0	0	0	0	0	0
	Total	38	124	221	345	1265	.098	+142	179-412	171	2	6	31	4	22	22	4	0	0	0	6
	Opponents	38	85	140	225	1130	.075	-	206-485	195	3	8	22	1	15	11	0	1	0	0	5
								1		1											

			Goal average			Save	s	Record				Goals allowed				
##	Goalie	gp-gs	minutes	ga	avg	saves	pct	w	1	t	sho	рр	sh	en	pen	sog
40	Cal Petersen	38-38	2251:55	80	2.13	1038	.928	22	11	5	6	22	0	0	0	0
32	Cale Morris	1-0	19:43	1	3.04	7	.875	0	0	0	0	0	0	0	0	0
TM	EMPTY NET	21-0	9:42	4	-	0	.000	0	0	0	0	0	1	4	0	0
	Total	38-0	2281:20	85	2.24	1045	.925	22	11	5	6	22	1	4	0	0
	Opponents	38-0	2281:20	124	3.26	1141	.902	11	22	5	2	31	4	6	0	0

##	Points	GP	G	Α	Pts	Sh
10	Anders Bjork	37	21	28	49	127
15	Andrew Oglevie	38	20	20	40	119
18	Jake Evans	38	13	27	40	106
3	Jordan Gross	38	10	21	31	154
25	Dylan Malmquist	38	10	13	23	68
4	Dennis Gilbert	38	0	22	22	49
26	Cam Morrison	38	9	12	21	77
27	Bobby Nardella	32	7	14	21	80
16	Connor Hurley	21	4	12	16	26
22	Andrew Peeke	38	4	10	14	53
##	Goals	GP	G	А	Pts	Sh
10	Anders Bjork	37	21	28	49	127
15	Andrew Oglevie	38	20	20	40	119
18	Jake Evans	38	13	27	40	106
3	Jordan Gross	38	10	21	31	154
25	Dylan Malmguist	38	10	13	23	68
26	Cam Morrison	38	9	12	21	77
27	Bobby Nardella	32	7	14	21	80
28	Jack Jenkins	34	7	5	12	84
21	Joe Wegwerth	31	7	4	11	51
16	Connor Hurley	21	4	12	16	26
-	,					
##	Power-Play Goals	GP	Р	PG		
3	Jordan Gross	38		5		
10	Anders Bjork	37		5		
15	Andrew Oglevie	38		5		
26	Cam Morrison	38		4		
27	Bobby Nardella	32		4		
25	Dylan Malmquist	38		3		
21	Joe Wegwerth	31		3		
##	Short-Handed Goals	GP	S	HG		
10	Anders Bjork	37		2		
18	Jake Evans	38		1		
15	Andrew Oglevie	38		1		
##	Game-Winning Goals	GP	G۱	NG		
10	Anders Bjork	37		6		
25	Dylan Malmquist	38		3		
3	Jordan Gross	38		3		
15	Andrew Oglevie	38		2		
28	Jack Jenkins	34		2		
##	Plus/Minus	GP		+/-		
4	Dennis Gilbert	38		27		
15	Andrew Oglevie	38		19		
10	Anders Bjork	37		18		
18	Jake Evans	38		12		
3	Jordan Gross	38		11		
22	Andrew Peeke	38	+	10		
6	Tory Dello	37		+9		
27	Bobby Nardella	32		+8		
25	Dylan Malmquist	38		+7		
26	Cam Morrison	38		+6		

##	Assists	GP	G	Α	Pts	Sh	
10	Anders Bjork	37	21	28	49	127	
18	Jake Evans	38	13	27	40	106	
4	Dennis Gilbert	38	0	22	22	49	
3	Jordan Gross	38	10	21	31	154	
15	Andrew Oglevie	38	20	20	40	119	
27	Bobby Nardella	32	7	14	21	80	
25	Dylan Malmquist	38	10	13	23	68	
26	Cam Morrison	38	9	12	21	77	
16	Connor Hurley	21	4	12	16	26	
6	Tory Dello	37	1	11	12	77	
##	Shots	GP	G	А	Pts	Sh	Sh%
3	Jordan Gross	38	10	21	31	154	.065
10	Anders Bjork	37	21	28	49	127	.165
15	Andrew Oglevie	38	20	20	40	119	.168
18	Jake Evans	38	13	27	40	106	.123
28	Jack Jenkins	34	7	5	12	84	.083
27	Bobby Nardella	32	7	14	21	80	.087
26	Cam Morrison	38	9	12	21	77	.117
6	Tory Dello	37	1	11	12	77	.013
11	Cal Burke	35	3	8	11	69	.043
25	Dylan Malmquist	38	10	13	23	68	.147
			_	_	-		-
##	Shot Pct.	GP 24	G 3	A 2	Pts 5	Sh	Sh%
29 15	Bo Brauer	24 38	20	20	5 40	12 119	.250
10	Andrew Oglevie	30 37	20 21	20	40 49	119	.168
16	Anders Bjork Connor Hurley	21	4	12	49 16	26	.165 .154
25	Dylan Malmquist	38	4 10	12	23	20 68	.134
25 21	Joe Wegwerth	30 31	10	15 4	25 11	51	.147
12	Felix Holmberg	18	, 1	4	1	8	.137
12	Jake Evans	38	13	27	40	106	.123
26	Cam Morrison	38	9	12	21	77	.125
19	Mike O'Leary	35	2	2	4	22	.091
		00	-	-	•		1001
##	Penalties	GP		Pen	Min		
6	Tory Dello	37		23	65		
24	Luke Ripley	36		20	40		
18	Jake Evans	38		17	45		
19	Mike O'Leary	35		16	40		
16	Connor Hurley	21		11	22		
4	Dennis Gilbert	38		11	22		
25	Dylan Malmquist	38		9	18		
27	Bobby Nardella	32		9	26		
22	Andrew Peeke	38		8	16		
10	Anders Bjork	37		7	14		
##	Penalty Minutes	GP	I	Pen	Min		
6	Tory Dello	37		23	65		
18	Jake Evans	38		17	45		
19	Mike O'Leary	35		16	40		
24	Luke Ripley	36		20	40		
27	Bobby Nardella	32		9	26		
16	Connor Hurley	21		11	22		
4	Dennis Gilbert	38		11	22		
25	Dylan Malmquist	38		9	18		
22	Andrew Peeke	38		8	16		
10	Anders Bjork	37		7	14		

	Date	Opponent		Score	Shots	Overall	Conf	Time	Att.	Goalie of record
	Oct 07	ARIZONA STATE	W	9-2	51/19	1-0-0	0-0-0	2:45	3356	Cal Petersen
	Oct 08	ARIZONA STATE	W	4-2	37/25	2-0-0	0-0-0	2:18	3554	Cal Petersen
	Oct 14	at #4 Minnesota Duluth	L	3-4	23/32	2-1-0	0-0-0	2:20	5526	Cal Petersen
	Oct 15	at #4 Minnesota Duluth	W	3-1	38/28	3-1-0	0-0-0	2:13	6014	Cal Petersen
	Oct 21	PENN STATE	Tot	3-3	33/32	3-1-1	0-0-0	2:27	3411	Cal Petersen
	Oct 22	PENN STATE	Lot	2-3	28/33	3-2-1	0-0-0	2:20	3518	Cal Petersen
*	Oct 27	UCONN	L	2-4	49/25	3-3-1	0-1-0	2:23	2936	Cal Petersen
*	Oct 28	UCONN	W	6-2	39/32	4-3-1	1-1-0	2:00	4065	Cal Petersen
*	Nov 12	at Northeastern	W	5-2	28/25	5-3-1	2-1-0	2:20	3511	Cal Petersen
*	Nov 13	at Northeastern	Т	0-0	22/16	5-3-2	2-1-1	1:28	1444	Cal Petersen
*	Nov 17	#5 UMASS LOWELL	L	1-4	23/35	5-4-2	2-2-1	2:00	3151	Cal Petersen
*	Nov 18	#5 UMASS LOWELL	W	4-1	34/22	6-4-2	3-2-1	2:10	4653	Cal Petersen
	Nov 25	HOLY CROSS	W	5-3	30/20	7-4-2	3-2-1	1:58	4581	Cal Petersen
	Nov 26	CLARKSON	L	0-2	35/27	7-5-2	3-2-1	2:07	3865	Cal Petersen
*	Dec 2	at Massachusetts	L	4-5	25/24	7-6-2	3-3-1	2:29	2481	Cal Petersen
*	Dec 3	at Massachusetts	W	3-0	36/22	8-6-2	4-3-1	2:20	3039	Cal Petersen
*	Dec 10	#3 BOSTON COLLEGE	W	3-2	32/17	9-6-2	5-3-1	2:15	5022	Cal Petersen
	Dec 31	ALASKA	W	5-0	38/34	10-6-2	5-3-1	2:11	4149	Cal Petersen
	Jan 01	ALASKA	W	4-0	36/21	11-6-2	5-3-1	2:05	4023	Cal Petersen
	Jan 06	MICHIGAN TECH	W	3-1	26/28	12-6-2	5-3-1	2:17	4328	Cal Petersen
	Jan 07	MICHIGAN TECH	L	2-4	25/34	12-7-2	5-3-1	2:25	4741	Cal Petersen
*	Jan 13	at Merrimack	W	2-1	36/22	13-7-2	6-3-1	2:07	2251	Cal Petersen
*	Jan 14	at Merrimack	L	2-4	37/28	13-8-2	6-4-1	2:13	2271	Cal Petersen
*	Jan 20	NEW HAMPSHIRE	Tot	2-2	49/28	13-8-3	6-4-2	2:11	4504	Cal Petersen
*	Jan 21	NEW HAMPSHIRE	W	3-0	43/31	14-8-3	7-4-2	2:07	4652	Cal Petersen
*	Jan 28	at #13 Boston College	L	4-6	33/44	14-9-3	7-5-2	2:15	7884	Cal Petersen
*	Feb 03	#12 VERMONT	Tot	4-4	34/47	14-9-4	7-5-3	2:33	4520	Cal Petersen
*	Feb 04	#12 VERMONT	W	4-1	28/32	15-9-4	8-5-3	2:21	4744	Cal Petersen
*	Feb 10	at Maine	W	3-2	28/31	16-9-4	9-5-3	2:10	4990	Cal Petersen
*	Feb 11	at Maine	W	4-2	40/19	17-9-4	10-5-3	2:09	4392	Cal Petersen
*	Feb 17	#10 PROVIDENCE COLLEGE	W	4-1	35/34	18-9-4	11-5-3	2:20	4509	Cal Petersen
*	Feb 18	#10 PROVIDENCE COLLEGE	Tot	3-3	35/42	18-9-5	11-5-4	2:30	5022	Cal Petersen
*	Feb 24	at #6 Boston University	W	3-1	26/38	19-9-5	12-5-4	2:20	4562	Cal Petersen
*	Feb 25	at #5 Boston University	L	1-4	41/36	19-10-5	12-6-4	2:12	5613	Cal Petersen
	Mar 10	#10 PROVIDENCE COLLEGE	W	5-0	25/43	20-10-5	12-6-4	2:06	3933	Cal Petersen
	Mar 11	#10 PROVIDENCE COLLEGE	W	5-2	38/30	21-10-5	12-6-4	2:30	4239	Cal Petersen
	Mar 17	vs #4 UMass Lowell	L	1-5	20/41	21-11-5	12-6-4	2:15	10979	Cal Petersen
	Mar 25	vs #5 Minnesota	W	3-2	29/33	22-11-5	12-6-4	2:26	6299	Cal Petersen
			••	52	20,00	11 J	12 0 1	2.20	0200	

Team Record	W-L-T	Attendance	Dates	Total	Avg.
Overall:	22-11-5	Total:	38	166732	4388
Conference:	12-6-4	Home:	23	95476	4151
Home:	14-5-4	Away:	13	53978	4152
Away:	7-5-1	Neutral:	2	17278	8639
Neutral:	1-1-0				
Overtime:	0-1-4				

				Shots		Per	nalt	ties	Pow	er P	lays
Date	Opponent	Score	Goals	Assists	Shots	Pen-Min		Pen-Min	G-Ch		G-Ch
Oct 07	ARIZONA STATE	9-2	9/2	17 / 4	51 / 19	17-66	/	31-116	6-19	/	0-9
Oct 08	ARIZONA STATE	4-2	4/2	8/4	37 / 25	5-10	/	12-32	1-9	/	1-4
Oct 14	at Minnesota Duluth	3-4	3/4	5/7	23 / 32	6-12	/	6-12	2-6	/	1-6
Oct 15	at Minnesota Duluth	3-1	3/1	6/1	38 / 28	4-8	/	3-6	1-3	/	0-4
Oct 21	PENN STATE	3-3	3/3	4 / 6	33 / 32	9-18	/	11-22	0-10	/	1-8
Oct 22	PENN STATE	2-3	2/3	4 / 5	28 / 33	5-10	1	6-12	2-6	/	0-5
Oct 27	UCONN	2-4	2/4	4/7	49 / 25	1-2	1	6-12	0-6	/	1-1
Oct 28	UCONN	6-2	6/2	11/4	39 / 32	2-4	1	1-2	1-1	1	1-2
Nov 12	at Northeastern	5-2	5/2	10 / 4	28 / 25	4-8	1	2-4	1-2	1	2-4
Nov 13	at Northeastern	0-0	0/0	0/0	22 / 16	4-8	/	6-12	0-4	1	0-3
Nov 17	UMASS LOWELL	1-4	1/4	2/7	23 / 35	6-12	1	5-10	0-4	1	0-5
Nov 18	UMASS LOWELL	4-1	4 / 1	8/2	34 / 22	7-25	1	4-8	0-4	1	0-6
Nov 25	HOLY CROSS	5-3	5/3	8/4	30 / 20	2-4	1	4-8	1-4	1	1-2
Nov 26	CLARKSON	0-2	0/2	0/2	35 / 27	6-23	1	8-16	0-7	1	0-4
Dec 2	at Massachusetts	4-5	4/5	7/9	25 / 24	4-8	1	2-4	1-2	1	3-4
Dec 3	at Massachusetts	3-0	3/0	6/0	36 / 22	7-14	1	4-8	0-2	1	0-5
Dec 10	BOSTON COLLEGE	3-2	3/2	4 / 4	32 / 17	4-8	1	6-12	1-6	1	2-4
Dec 31	ALASKA	5-0	5/0	9/0	38 / 34	6-12	1	6-12	2-5	1	0-4
Jan 01	ALASKA	4-0	4 / 0	7/0	36 / 21	5-10	1	5-21	2-5	1	0-5
Jan 06	MICHIGAN TECH	3-1	3/1	4/2	26 / 28	5-10	1	6-12	0-6	1	1-5
Jan 07	MICHIGAN TECH	2-4	2/4	4 / 6	25 / 34	5-10	1	4-8	1-3	1	0-4
Jan 13	at Merrimack	2-1	2/1	3/2	36 / 22	6-12	1	4-8	0-4	1	1-6
Jan 14	at Merrimack	2-4	2/4	4/6	37 / 28	2-4	1	3-6	1-3	1	1-2
Jan 20	NEW HAMPSHIRE	2-2	2/2	3/3	49 / 28	4-8	1	4-8	0-3	1	1-3
Jan 21	NEW HAMPSHIRE	3-0	3/0	6/0	43 / 31	4-8	1	5-10	0-3	1	0-3
Jan 28	at Boston College	4-6	4/6	8/11	33 / 44	4-8	1	5-10	0-3	1	0-3
Feb 03	VERMONT	4-4	4/4	8/4	34 / 47	6-12	1	6-12	1-5		1-5
Feb 04	VERMONT	4-1	4/1	5/1	28 / 32	5-10	1	6-12	0-4	1	0-3
Feb 10	at Maine	3-2	3/2	3/3	28 / 31	4-8	1	5-10	0-4	1	1-4
Feb 11	at Maine	4-2	4/2	8/4	40 / 19	4-8	1	5-10	2-5	1	0-3
Feb 17	PROVIDENCE COLLEGE	4-1	4/1	6/0	35 / 34	3-6	1	1-2	1-1	1	0-2
Feb 18	PROVIDENCE COLLEGE	3-3	3/3	6/4	35 / 42	2-4	1	3-6	1-3	1	0-2
Feb 24	at Boston University	3-1	3/1	5/2	26 / 38	3-6	1	3-6	0-2		0-2
Feb 25	at Boston University	1-4	1/4	2/8	41 / 36	5-10	1	5-10	0-4	,	1-4
Mar 10	PROVIDENCE COLLEGE	5-0	5/0	10/0	25 / 43	3-6	1	5-10	1-4	,	0-1
Mar 11	PROVIDENCE COLLEGE	5-2	5/2	9/3	38 / 30	3-6	,	4-8	1-3	,	1-2
Mar 17	vs UMass Lowell	1-5	1/5	2/8	20 / 41	2-4	í	2-4	0-2	,	0-2
Mar 25	vs Minnesota	3-2	3/2	5/3	29 / 33	5-10	'	2-4	1-2	,	1-5
		124-85	124 / 85		1265 / 113		1	206-485	31-169		22-146

Note: Game totals are displayed in the format TEAM/OPPONENT for each category

	Date	Opponent		Score	Att.
*	Oct 27	UCONN	L	2-4	2936
*	Oct 28	UCONN	Ŵ	6-2	4065
*	Nov 12	at Northeastern	Ŵ	5-2	3511
*	Nov 12	at Northeastern	т	0-0	1444
*	Nov 17	#5 UMASS LOWELL	L	1-4	3151
*	Nov 18	#5 UMASS LOWELL	w	4-1	4653
*	Dec 2	at Massachusetts	L	4-5	2481
*	Dec 3	at Massachusetts	W	3-0	3039
*	Dec 10	#3 BOSTON COLLEGE	W	3-2	5022
*	Jan 13	at Merrimack	W	2-1	2251
*	Jan 14	at Merrimack	L	2-4	2271
*	Jan 20	NEW HAMPSHIRE	Tot	2-2	4504
*	Jan 21	NEW HAMPSHIRE	W	3-0	4652
*	Jan 28	at #13 Boston College	L	4-6	7884
*	Feb 03	#12 VERMONT	Tot	4-4	4520
*	Feb 04	#12 VERMONT	W	4-1	4744
*	Feb 10	at Maine	W	3-2	4990
*	Feb 11	at Maine	W	4-2	4392
*	Feb 17	#10 PROVIDENCE COLLEGE	W	4-1	4509
*	Feb 18	#10 PROVIDENCE COLLEGE	Tot	3-3	5022
*	Feb 24	at #6 Boston University	W	3-1	4562
*	Feb 25	at #5 Boston University	L	1-4	5613
	EAM STAT		ND		OPP
S	HOT STAT	ISTICS			
S	HOT STAT Goals-Shot	ISTICS	67-753		51-650
S	HOT STAT Goals-Shot Shot pct.	ISTICS attempts	67-753 .089		51-650 .078
S	HOT STAT Goals-Shot Shot pct. Goals/Gam	ISTICS attempts e	67-753 .089 3.0		51-650 .078 2.3
S	HOT STAT Goals-Shot Shot pct. Goals/Gam Shots/Gam	ISTICS attempts e e	67-753 .089		51-650 .078
S	HOT STAT Goals-Shot Shot pct. Goals/Gam Shots/Gam OWER PL/	ISTICS attempts e e VYS	67-753 .089 3.0 34.2		51-650 .078 2.3 29.5
P	HOT STAT Goals-Shot Shot pct. Goals/Gam Shots/Gam OWER PLA Goals-Powe	ISTICS attempts e e YYS er Plays	67-753 .089 3.0 34.2 10-75		51-650 .078 2.3 29.5 15-76
P	HOT STAT Goals-Shot Shot pct. Goals/Gam Shots/Gam OWER PL/ Goals-Powe Conversion	ISTICS attempts e AYS er Plays Percent	67-753 .089 3.0 34.2 10-75 .133		51-650 .078 2.3 29.5 15-76 .197
P	HOT STAT Goals-Shot Shot pct. Goals/Gam Shots/Gam OWER PL/ Goals-Powe Conversion Shot Attem	ISTICS attempts e YYS Yr Plays Percent ots	67-753 .089 3.0 34.2 10-75 .133 131		51-650 .078 2.3 29.5 15-76 .197 108
P	HOT STAT Goals-Shot Shot pct. Goals/Gam Shots/Gam OWER PL/ Goals-Powe Conversion Shot Attem Shot Percel	ISTICS attempts e AYS er Plays Percent ots nt	67-753 .089 3.0 34.2 10-75 .133		51-650 .078 2.3 29.5 15-76 .197
P	HOT STAT Goals-Shot Shot pct. Goals/Gam Shots/Gam OWER PL/ Goals-Powe Conversion Shot Attem Shot Percel GOAL BREA	ISTICS attempts e e YYS er Plays Percent ots nt KDOWN	67-753 .089 3.0 34.2 10-75 .133 131 .076		51-650 .078 2.3 29.5 15-76 .197 108 .139
P	HOT STAT Goals-Shot Shot pct. Goals/Gam Shots/Gam. OWER PL/ Goals-Power Conversion Shot Attem Shot Perce GOAL BREA Power Play	ISTICS attempts e e AYS er Plays Percent ots nt KDOWN	67-753 .089 3.0 34.2 10-75 .133 131 .076		51-650 .078 2.3 29.5 15-76 .197 108 .139 15
P	HOT STAT Goals-Shot Shot pct. Goals/Gam Shots/Gam OWER PL/ Goals-Powe Conversion Shot Attemµ Shot Percei OAL BREA Power Play Short-hand	ISTICS attempts e e AYS er Plays Percent ots nt KDOWN	67-753 .089 3.0 34.2 10-75 .133 131 .076 10 3		51-650 .078 2.3 29.5 15-76 .197 108 .139 15 1
P	HOT STAT Goals-Shot Shot pct. Goals/Gam Shots/Gam OWER PL/ Goals-Powe Conversion Shot Attemµ Shot Perceµ OAL BREA Power Play Short-hand Empty net	ISTICS attempts e e AYS er Plays Percent ots nt KDOWN	67-753 .089 3.0 34.2 10-75 .133 131 .076 10 3 2		51-650 .078 2.3 29.5 15-76 .197 108 .139 15 1 4
P	HOT STAT Goals-Shot Shot pct. Goals/Gam Shots/Gam OWER PL/ Goals-Powe Conversion Shot Attemp Shot Percei GOAL BREA Power Play Short-hand Empty net Penalty	ISTICS attempts e e AYS er Plays Percent ots nt KDOWN	67-753 .089 3.0 34.2 10-75 .133 131 .076 10 3 2 0		51-650 .078 2.3 29.5 15-76 .197 108 .139 15 1 4 0
P	HOT STAT Goals-Shot Shot pct. Goals/Gam Shots/Gam OWER PL/ Goals-Powe Conversion Shot Attemp Shot Percer OAL BREA Power Play Short-hand/ Empty net Penalty Unassisted	ISTICS attempts e e AYS er Plays Percent ots nt KDOWN	67-753 .089 3.0 34.2 10-75 .133 131 .076 10 3 2 0 4		51-650 .078 2.3 29.5 15-76 .197 108 .139 15 1 4 0 4
P	HOT STAT Goals-Shot Shot pct. Goals/Gam Shots/Gam OWER PL/ Goals-Powe Conversion Shot Attemp Shot Percei OAL BREA Power Play Short-hand Empty net Penalty Unassisted Overtime	ISTICS attempts e e AYS er Plays Percent ots nt KDOWN	67-753 .089 3.0 34.2 10-75 .133 131 .076 10 3 2 0		51-650 .078 2.3 29.5 15-76 .197 108 .139 15 1 4 0
P P	HOT STAT Goals-Shot Shot pct. Goals/Gam Shots/Gam OWER PL/ Goals-Powe Conversion Shot Attemp Shot Percel OAL BREA Power Play Short-hand Empty net Penalty Unassisted Overtime ENALTIES	ISTICS attempts e e AYS er Plays Percent ots nt KDOWN	67-753 .089 3.0 34.2 10-75 .133 131 .076 10 3 2 0 4 4 0		51-650 .078 2.3 29.5 15-76 .197 108 .139 15 1 4 0 4 0
P	HOT STAT Goals-Shot Shot pct. Goals/Gam Shots/Gam OWER PL/ Goals-Powe Conversion Shot Attemp Shot Percer GOAL BREA Power Play Short-hand Empty net Penalty Unassisted Overtime ENALTIES Number	ISTICS attempts e e AYS er Plays Percent ots nt KDOWN	67-753 .089 3.0 34.2 10-75 .133 131 .076 10 3 2 0 4 0 4 0 91		51-650 .078 2.3 29.5 15-76 .197 108 .139 15 1 4 0 4 0 91
P	HOT STAT Goals-Shot Shot pct. Goals/Gam OWER PL/ Goals-Powe Conversion Shot Attem Shot Perce OAL BREA Power Play Short-hand Empty net Penalty Unassisted Overtime ENALTIES Number Minutes	ISTICS attempts e e AYS er Plays Percent ots nt .KDOWN ed	67-753 .089 3.0 34.2 10-75 .133 131 .076 10 3 2 0 4 0 4 0 91		51-650 .078 2.3 29.5 15-76 .197 108 .139 15 1 4 0 4 0 91 182
P	HOT STAT Goals-Shot Shot pct. Goals/Gam Shots/Gam OWER PL/ Goals-Powe Conversion Shot Attemp Shot Percel GOAL BREA Power Play Short-hand Empty net Penalty Unassisted Overtime ENALTIES Number	ISTICS attempts e e AYS er Plays Percent ots nt .KDOWN ed	67-753 .089 3.0 34.2 10-75 .133 131 .076 10 3 2 0 4 0 4 0 91		51-650 .078 2.3 29.5 15-76 .197 108 .139 15 1 4 0 4 0 91

De	a a valu	Overa			Horr			A		leutra	
	cord: _ GAMES	12-6-	·		6-2-	-		Away 6-4-1	ľ	0-0-0	
	NFERENCE	12-0-			6-2-			6-4-1		0-0-0	
	N-CONFERENCE	0-0-0			0-2-			0-0-0		0-0-0	
NO		0-0-0	5		0-0-	0		0-0-0		0-0-0	
##	Player	ç	др	g	а	pts	sh	sh%	pen-min	рр	sh
10	Anders Bjork		21	12	13	25	73	.164	5-10	2	2
18	Jake Evans		22	9	15	24	70	.129	9-18	0	0
15	Andrew Oglevie	2	22	12	10	22	65	.185	4-8	0	1
4	Dennis Gilbert	-	22	0	18	18	31	.000	8-16	0	0
3	Jordan Gross	-	22	4	8	12	91	.044	0-0	3	0
27	Bobby Nardella		16	3	9	12	37	.081	2-4	2	0
26	Cam Morrison		22	4	5	9	40	.100	1-2	1	0
22	Andrew Peeke		22	4	5	9	39	.103	6-12	0	0
11	Cal Burke		22	2	7	9	52	.038	1-2	0	0
25	Dylan Malmquist		22	3	4	7	41	.073	5-10	1	0
16	Connor Hurley		11	2	5	7	8	.250	5-10	0	0
6	Tory Dello		21	1	6	7	43	.023	12-35	0	0
28	Jack Jenkins		22	3	3	6	62	.048	1-2	0	0
9	Dawson Cook		22	1	4	5	25	.040	3-6	0	0
19	Mike O'Leary		20	2	2	4	12	.167	10-20	0	0
21	Joe Wegwerth		16	2	2	4	25	.080	2-4	1	0
8	Ben Ostlie		14	1	1	2	6	.167	2-4	0	0
29	Bo Brauer		14	1 1	0	1 1	4	.250	1-2	0	0
12	Felix Holmberg		13		0		7	.143	1-2	0	0
2 40	Tony Bretzman Cal Petersen	,	8 22	0 0	1 1	1 1	5 0	.000 .000	1-2 1-2	0 0	0 0
			22	0	0	0	17	.000	11-22	0	0
24	Luke Ripley Total		22	67	119	186	753	.000	91-193	10	3
	Opponents	-	22	51	85	136	650	.003	91-182	15	1
	opponents	4		51	00	100	000	.070	31-102	15	1
##	Goalie	gp		min	ga		avg	saves	save%	w-l-t	
40	Cal Petersen	22	13	310:04	47	2	2.15	599	.927	12-6-4	
TM	EMPTY NET	10	40	4:56	4		-	0	.000	0-0-0	
	Total	22		315:00	51		2.33	599	.922	12-6-4	
	Opponents	22	13	315:00	67	•	3.06	686	.911	6-12-4	4
	endance Summary					N		(Opponent		
Tot						4777			42438		
	es/Avg Per Date				1	1/434			11/3858		
Ne	utral Site #/Avg					0/	0				
Go	als by Period	1:	st	2nd	3rd	То	tal				
Not	re Dame		5	22	30		67				
Ор	ponents	1	6	16	19		51				
Sav	ves by Period	1:	st	2nd	3rd	То	tal				
	re Dame	19	9	194	199	5	99				
Ор	ponents	21	8	257	204	6	86				

. .				2	3	4	6	8	9	10	11	12	15	16
Opponent	Date	Score		BRETZMAN,T		GILBERT,DEN		OSTLIE,BEN	COOK,DAWS	BJORK,ANDE	BURKE,CAL	HOLMBERG,F	OGLEVIE,AN	HURLEY,CON
ASU	Oct 07		W	DNP	1 - 2 - 3	0 - 1 - 1	0 - 2 - 2	DNP	DNP	2 - 1 - 3	0 - 1 - 1	0 - 0 - 0	1 - 2 - 3	0 - 2 - 2
ASU	Oct 08		W	0 - 0 - 0	0 - 1 - 1	0 - 0 - 0	0 - 0 - 0	0 - 0 - 0	0 - 0 - 0	2 - 2 - 4	0 - 0 - 0	DNP	0 - 0 - 0	1 - 2 - 3
at UMD	Oct 14		L	DNP	0 - 0 - 0	0 - 0 - 0	0 - 0 - 0	0 - 0 - 0	0 - 0 - 0	1 - 0 - 1	0 - 0 - 0	0 - 0 - 0	1 - 1 - 2	0 - 1 - 1
at UMD	Oct 15		W	0 - 0 - 0	1 - 0 - 1	0 - 0 - 0	0 - 0 - 0	0 - 0 - 0	0 - 0 - 0	0 - 2 - 2	0 - 0 - 0	DNP	1 - 0 - 1	0 - 1 - 1
PSU	Oct 21	3-3		DNP	1 - 1 - 2	0 - 0 - 0	0 - 0 - 0	0 - 0 - 0	0 - 1 - 1	0 - 1 - 1	0 - 0 - 0	0 - 0 - 0	1 - 0 - 1	0 - 0 - 0
PSU	Oct 22	2-3		0 - 0 - 0	0 - 1 - 1	0 - 0 - 0	0 - 0 - 0	0 - 0 - 0	0 - 0 - 0	0 - 0 - 0	0 - 0 - 0	DNP	0 - 2 - 2	0 - 0 - 0
UCONN	Oct 27	2-4		DNP	0 - 0 - 0	0 - 0 - 0	1 - 0 - 1	0 - 0 - 0	0 - 0 - 0	0 - 1 - 1	0 - 0 - 0	DNP	0 - 1 - 1	0 - 1 - 1
UCONN	Oct 28	6-2	W	DNP	0 - 0 - 0	0 - 2 - 2	0 - 1 - 1	DNP	0 - 1 - 1	2 - 2 - 4	0 - 0 - 0	0 - 0 - 0	0 - 1 - 1	1 - 1 - 2
at NU	Nov 12	5-2	W	DNP	1 - 0 - 1	0 - 2 - 2	0 - 0 - 0	DNP	0 - 0 - 0	0 - 2 - 2	0 - 0 - 0	0 - 0 - 0	1 - 2 - 3	0 - 0 - 0
at NU	Nov 13	0-0	t	DNP	0 - 0 - 0	0 - 0 - 0	0 - 0 - 0	0 - 0 - 0	0 - 0 - 0	0 - 0 - 0	0 - 0 - 0	0 - 0 - 0	0 - 0 - 0	0 - 0 - 0
UML	Nov 17	1-4	L	DNP	0 - 1 - 1	0 - 0 - 0	0 - 0 - 0	0 - 0 - 0	0 - 0 - 0	0 - 0 - 0	0 - 0 - 0	DNP	0 - 0 - 0	1 - 0 - 1
UML	Nov 18	4-1	W	DNP	0 - 0 - 0	0 - 0 - 0	0 - 0 - 0	0 - 0 - 0	1 - 0 - 1	1 - 1 - 2	0 - 2 - 2	DNP	0 - 0 - 0	0 - 1 - 1
HC	Nov 25	5-3	W	DNP	0 - 1 - 1	0 - 0 - 0	0 - 2 - 2	0 - 0 - 0	0 - 0 - 0	1 - 2 - 3	0 - 0 - 0	0 - 0 - 0	1 - 0 - 1	1 - 1 - 2
CLARKSON	Nov 26	0-2		DNP	0 - 0 - 0	0 - 0 - 0	0 - 0 - 0	DNP	0 - 0 - 0	0 - 0 - 0	0 - 0 - 0	DNP	0 - 0 - 0	0 - 0 - 0
at UMASS	Dec 2		L	DNP	0 - 1 - 1	0 - 0 - 0	0 - 0 - 0	DNP	0 - 0 - 0	2 - 0 - 2	0 - 0 - 0	DNP	0 - 1 - 1	0 - 1 - 1
at UMASS	Dec 3		w	0 - 1 - 1	0 - 0 - 0	0 - 1 - 1	DNP	0 - 0 - 0	0 - 0 - 0	0 - 1 - 1	0 - 1 - 1	DNP	1-0-1	0 - 0 - 0
BC	Dec 10		w	0-0-0	0 - 0 - 0	0-0-0	0-0-0	DNP	0 - 0 - 0	2 - 0 - 2	0-0-0	DNP	1-0-1	0 - 1 - 1
UAF	Dec 31		w	DNP	0 - 3 - 3	0 - 1 - 1	0-0-0	0 - 0 - 0	0 - 0 - 0	0-2-2	1-0-1	DNP	1-0-1	DNP
UAF	Jan 01		Ŵ	DNP	1-1-2	0-0-0	0-0-0	0-0-0	0-0-0	1-1-2	0-0-0	DNP	0 - 1 - 1	DNP
MTU	Jan 06		W	DNP	0 - 1 - 1	0-0-0	0-0-0	0-0-0	0-0-0	0 - 1 - 1	0-0-0	DNP	0-0-0	0-0-0
MTU	Jan 07		L	DNP	0-0-0	0-0-0	0-0-0	0-0-0	0-0-0	0-0-0	0-0-0	DNP	0-0-0	0-0-0
at MER			W	DNP	0-0-0	0-0-0	0-0-0	DNP	0-0-0	1-0-1	0-0-0	DNP	1-0-1	0-0-0
	Jan 13							0 - 0 - 0	0-0-0		0-0-0		1-1-2	0-0-0
at MER	Jan 14		L	0 - 0 - 0 0 - 0 - 0	1 - 0 - 1 0 - 0 - 0	0 - 1 - 1 0 - 0 - 0	0 - 0 - 0 0 - 0 - 0		0-0-0	0 - 1 - 1 0 - 0 - 0	0-0-0 0-1-1	DNP	1-1-2	
UNH	Jan 20	2-2			0-0-0 0-1-1			DNP DNP	0-0-0		0 - 1 - 1 0 - 0 - 0	0 - 0 - 0		DNP
UNH	Jan 21		W	0 - 0 - 0		0 - 0 - 0	0-0-0			0 - 1 - 1		0-0-0	0 - 2 - 2	DNP
at BC	Jan 28		L	0 - 0 - 0	0 - 2 - 2	0 - 2 - 2	0 - 1 - 1	DNP	0 - 0 - 0	1 - 1 - 2	0 - 0 - 0	1-0-1	2-0-2	DNP
UVM	Feb 03	4-4		0 - 0 - 0	0 - 1 - 1	0 - 0 - 0	0 - 1 - 1	0 - 0 - 0	0 - 0 - 0	DNP	0 - 1 - 1	0 - 0 - 0	1 - 0 - 1	DNP
UVM	Feb 04		W	0 - 0 - 0	1 - 0 - 1	0 - 2 - 2	0 - 0 - 0	0 - 0 - 0	0 - 1 - 1	0 - 0 - 0	1 - 0 - 1	0 - 0 - 0	1 - 0 - 1	DNP
at MAINE	Feb 10		W	DNP	0 - 0 - 0	0 - 2 - 2	0 - 0 - 0	0 - 0 - 0	0 - 0 - 0	1 - 0 - 1	0 - 1 - 1	0 - 0 - 0	1 - 0 - 1	DNP
at MAINE	Feb 11		W	DNP	1 - 1 - 2	0 - 1 - 1	0 - 0 - 0	0 - 0 - 0	0 - 1 - 1	0 - 1 - 1	0 - 1 - 1	0 - 0 - 0	1 - 0 - 1	DNP
PC	Feb 17	4-1	W	DNP	0 - 0 - 0	0 - 2 - 2	0 - 1 - 1	0 - 0 - 0	0 - 0 - 0	2 - 0 - 2	1 - 0 - 1	0 - 0 - 0	0 - 1 - 1	DNP
PC	Feb 18	3-3		DNP	0 - 1 - 1	0 - 2 - 2	0 - 1 - 1	0 - 0 - 0	0 - 0 - 0	0 - 1 - 1	0 - 0 - 0	0 - 0 - 0	0 - 0 - 0	DNP
at BU	Feb 24	3-1	W	DNP	0 - 0 - 0	0 - 0 - 0	0 - 1 - 1	1 - 0 - 1	0 - 0 - 0	0 - 1 - 1	0 - 0 - 0	0 - 0 - 0	0 - 1 - 1	DNP
at BU	Feb 25		L	DNP	0 - 0 - 0	0 - 0 - 0	0 - 0 - 0	0 - 1 - 1	0 - 1 - 1	0 - 0 - 0	0 - 0 - 0	DNP	0 - 0 - 0	DNP
PC	Mar 10	5-0	W	DNP	1 - 1 - 2	0 - 0 - 0	0 - 1 - 1	0 - 0 - 0	0 - 0 - 0	0 - 1 - 1	0 - 0 - 0	DNP	1 - 0 - 1	DNP
PC	Mar 11	5-2	W	DNP	1 - 0 - 1	0 - 1 - 1	0 - 0 - 0	0 - 0 - 0	0 - 0 - 0	0 - 2 - 2	DNP	0 - 0 - 0	0 - 3 - 3	DNP
vs UML	Mar 17	1-5	L	0 - 0 - 0	0 - 0 - 0	0 - 1 - 1	0 - 0 - 0	0 - 0 - 0	0 - 0 - 0	0 - 0 - 0	DNP	DNP	0 - 0 - 0	DNP
vs MINN	Mar 25	3-2	W	0 - 0 - 0	0 - 1 - 1	0 - 0 - 0	0 - 0 - 0	0 - 0 - 0	0 - 0 - 0	2 - 0 - 2	DNP	DNP	1 - 0 - 1	DNP
				18	19	21	22	24	25	26	27	28	29	32
Opponent	Date	Score		EVANS, JAKE	O'LEARY,MIK	WEGWERTH,		RIPLEY,LUKE	MALMQUIST,		NARDELLA,B		BRAUER,BO	MORRIS,CAL
ASU	Oct 07		W	0 - 1 - 1	0 - 0 - 0	0 - 1 - 1	0 - 0 - 0	0 - 0 - 0	1 - 1 - 2	0 - 2 - 2	2 - 1 - 3	0 - 0 - 0	2 - 0 - 2	0 - 0 - 0
ASU	Oct 08	4-2	W	0 - 0 - 0	0 - 0 - 0	DNP	0 - 0 - 0	0 - 0 - 0	1 - 2 - 3	0 - 0 - 0	0 - 1 - 1	0 - 0 - 0	DNP	DNP
at UMD	Oct 14		L	0 - 2 - 2	0 - 0 - 0	0 - 0 - 0	0 - 0 - 0	0 - 0 - 0	0 - 0 - 0	1 - 1 - 2	0 - 0 - 0	DNP	DNP	DNP
at UMD	Oct 15		W	0 - 0 - 0	0 - 0 - 0	0 - 0 - 0	0 - 0 - 0	DNP	1 - 2 - 3	0 - 0 - 0	0 - 1 - 1	DNP	0 - 0 - 0	DNP
PSU	Oct 21	3-3	t	1 - 1 - 2	0 - 0 - 0	0 - 0 - 0	0 - 0 - 0	0 - 0 - 0	0 - 0 - 0	0 - 0 - 0	0 - 0 - 0	DNP	DNP	DNP
PSU	Oct 22	2-3		0 - 1 - 1	0 - 0 - 0	2 - 0 - 2	0 - 0 - 0	DNP	0 - 0 - 0	0 - 0 - 0	0 - 0 - 0	DNP	0 - 0 - 0	DNP

ASU	Oct 08	4-2	W	0 - 0 - 0	0 - 0 - 0	DNP	0 - 0 - 0	0 - 0 - 0	1 - 2 - 3	0 - 0 - 0	0 - 1 - 1	0 - 0 - 0	DNP	DNP
at UMD	Oct 14	3-4	L	0 - 2 - 2	0 - 0 - 0	0 - 0 - 0	0 - 0 - 0	0 - 0 - 0	0 - 0 - 0	1 - 1 - 2	0 - 0 - 0	DNP	DNP	DNP
at UMD	Oct 15	3-1	W	0 - 0 - 0	0 - 0 - 0	0 - 0 - 0	0 - 0 - 0	DNP	1 - 2 - 3	0 - 0 - 0	0 - 1 - 1	DNP	0 - 0 - 0	DNP
PSU	Oct 21	3-3	t	1 - 1 - 2	0 - 0 - 0	0 - 0 - 0	0 - 0 - 0	0 - 0 - 0	0 - 0 - 0	0 - 0 - 0	0 - 0 - 0	DNP	DNP	DNP
PSU	Oct 22	2-3		0-1-1	0 - 0 - 0	2 - 0 - 2	0 - 0 - 0	DNP	0 - 0 - 0	0 - 0 - 0	0 - 0 - 0	DNP	0 - 0 - 0	DNP
UCONN	Oct 27	2-4		1-0-1	0 - 0 - 0	0-0-0	0 - 0 - 0	0 - 0 - 0	0 - 1 - 1	0-0-0	0 - 0 - 0	0 - 0 - 0	DNP	DNP
UCONN	Oct 28	6-2		0-1-1	0 - 0 - 0	1-0-1	0 - 1 - 1	0 - 0 - 0	0 - 1 - 1	1 - 0 - 1	0 - 0 - 0	1 - 0 - 1	DNP	DNP
at NU	Nov 12	5-2		1 - 2 - 3	0 - 0 - 0	0 - 0 - 0	1-0-1	0 - 0 - 0	0 - 0 - 0	1 - 1 - 2	0 - 1 - 1	0 - 0 - 0	DNP	DNP
at NU	Nov 13	0-0		0-0-0	DNP	0 - 0 - 0	0 - 0 - 0	0 - 0 - 0	0 - 0 - 0	0 - 0 - 0	0 - 0 - 0	0 - 0 - 0	DNP	DNP
UML	Nov 17	1-4		0-0-0	0 - 0 - 0	0 - 0 - 0	0 - 0 - 0	0 - 0 - 0	0 - 1 - 1	0 - 0 - 0	0 - 0 - 0	0 - 0 - 0	DNP	DNP
UML	Nov 18	4-1		0-0-0	DNP	0 - 0 - 0	1 - 1 - 2	0 - 0 - 0	0 - 0 - 0	0 - 0 - 0	1 - 2 - 3	0 - 1 - 1	0 - 0 - 0	DNP
HC	Nov 25	5-3		0 - 1 - 1	DNP	1-0-1	0 - 0 - 0	0 - 0 - 0	0 - 1 - 1	1-0-1	0 - 0 - 0	0 - 0 - 0	DNP	DNP
CLARKSON	Nov 26	0-2	L	0-0-0	0 - 0 - 0	0 - 0 - 0	0 - 0 - 0	0 - 0 - 0	0 - 0 - 0	0 - 0 - 0	0 - 0 - 0	0 - 0 - 0	0 - 0 - 0	DNP
at UMASS	Dec 2	4-5	L	0 - 1 - 1	0 - 0 - 0	0 - 0 - 0	1 - 1 - 2	0 - 0 - 0	0 - 0 - 0	0 - 0 - 0	1 - 2 - 3	0 - 0 - 0	0 - 0 - 0	DNP
at UMASS	Dec 3	3-0	W	2 - 0 - 2	0 - 0 - 0	0 - 1 - 1	0 - 0 - 0	0 - 0 - 0	0 - 0 - 0	0 - 1 - 1	0 - 0 - 0	0 - 0 - 0	DNP	DNP
BC	Dec 10	3-2	W	0 - 1 - 1	0 - 0 - 0	0 - 1 - 1	0 - 0 - 0	0 - 0 - 0	0 - 0 - 0	0 - 1 - 1	0 - 0 - 0	0 - 0 - 0	DNP	DNP
UAF	Dec 31	5-0	W	0 - 1 - 1	0 - 0 - 0	0 - 0 - 0	0 - 0 - 0	0 - 0 - 0	2 - 0 - 2	1 - 1 - 2	0 - 1 - 1	0 - 0 - 0	0 - 0 - 0	DNP
UAF	Jan 01	4-0	W	1 - 0 - 1	0 - 0 - 0	0 - 1 - 1	0 - 1 - 1	0 - 0 - 0	0 - 2 - 2	0 - 0 - 0	0 - 0 - 0	1 - 0 - 1	0 - 0 - 0	DNP
MTU	Jan 06	3-1	W	1 - 0 - 1	0 - 0 - 0	1 - 0 - 1	0 - 1 - 1	0 - 0 - 0	0 - 1 - 1	0 - 0 - 0	0 - 0 - 0	1 - 0 - 1	DNP	DNP
MTU	Jan 07	2-4	L	0 - 1 - 1	0 - 0 - 0	0 - 0 - 0	0 - 2 - 2	0 - 0 - 0	0 - 0 - 0	1 - 0 - 1	1 - 0 - 1	0 - 0 - 0	DNP	DNP
at MER	Jan 13	2-1	W	0 - 0 - 0	0 - 0 - 0	0 - 0 - 0	0 - 0 - 0	0 - 0 - 0	0 - 0 - 0	0 - 0 - 0	0 - 1 - 1	0 - 1 - 1	0 - 0 - 0	DNP
at MER	Jan 14	2-4		0 - 1 - 1	0 - 0 - 0	0 - 0 - 0	0 - 0 - 0	0 - 0 - 0	0 - 0 - 0	0 - 0 - 0	DNP	0 - 0 - 0	DNP	DNP
UNH	Jan 20	2-2		0 - 1 - 1	0 - 0 - 0	1 - 0 - 1	0 - 0 - 0	0 - 0 - 0	0 - 0 - 0	0 - 0 - 0	DNP	0 - 1 - 1	0 - 0 - 0	DNP
UNH	Jan 21	3-0		1 - 1 - 2	0 - 0 - 0	0 - 0 - 0	1 - 0 - 1	0 - 0 - 0	1 - 0 - 1	0 - 1 - 1	DNP	0 - 0 - 0	0 - 0 - 0	DNP
at BC	Jan 28	4-6		0 - 2 - 2	0 - 0 - 0	0 - 0 - 0	0 - 0 - 0	0 - 0 - 0	0 - 0 - 0	0 - 0 - 0	DNP	0 - 0 - 0	0 - 0 - 0	DNP
UVM	Feb 03	4-4		1 - 1 - 2	0 - 1 - 1	0 - 0 - 0	0 - 2 - 2	0 - 0 - 0	0 - 1 - 1	1 - 0 - 1	DNP	0 - 0 - 0	1 - 0 - 1	DNP
UVM	Feb 04	4-1		0 - 1 - 1	1 - 0 - 1	DNP	0 - 0 - 0	0 - 0 - 0	0 - 0 - 0	0 - 0 - 0	DNP	0 - 0 - 0	0 - 0 - 0	DNP
at MAINE	Feb 10	3-2		0 - 0 - 0	0 - 0 - 0	DNP	0 - 0 - 0	0 - 0 - 0	0 - 0 - 0	0 - 0 - 0	0 - 0 - 0	1 - 0 - 1	0 - 0 - 0	DNP
at MAINE	Feb 11	4-2		0 - 1 - 1	0 - 0 - 0	DNP	0 - 0 - 0	0 - 0 - 0	2 - 0 - 2	0 - 0 - 0	0 - 2 - 2	0 - 0 - 0	0 - 0 - 0	DNP
PC	Feb 17		W	0 - 1 - 1	0 - 0 - 0	DNP	0 - 0 - 0	0 - 0 - 0	0 - 0 - 0	0 - 0 - 0	0 - 1 - 1	1 - 0 - 1	0 - 0 - 0	DNP
PC	Feb 18	3-3		1 - 1 - 2	0 - 0 - 0	DNP	0 - 0 - 0	0 - 0 - 0	0 - 0 - 0	1 - 0 - 1	1 - 0 - 1	0 - 0 - 0	0 - 0 - 0	DNP
at BU	Feb 24	3-1		2 - 0 - 2	0 - 1 - 1	DNP	0 - 0 - 0	0 - 0 - 0	0 - 0 - 0	0 - 1 - 1	0 - 0 - 0	0 - 0 - 0	0 - 0 - 0	DNP
at BU	Feb 25	1-4		0 - 0 - 0	1-0-1	0 - 0 - 0	0 - 0 - 0	0 - 0 - 0	0 - 0 - 0	0 - 0 - 0	0 - 0 - 0	0 - 0 - 0	0 - 0 - 0	DNP
PC	Mar 10	5-0		1 - 1 - 2	0 - 0 - 0	1 - 0 - 1	0 - 0 - 0	0 - 0 - 0	0 - 0 - 0	0 - 1 - 1	0 - 1 - 1	1 - 1 - 2	0 - 2 - 2	DNP
 PC	Mar 11	5-2		0 - 1 - 1	0 - 0 - 0	0 - 0 - 0	0-0-0	0 - 0 - 0	2 - 0 - 2	1 - 1 - 2	1-0-1	0 - 1 - 1	0 - 0 - 0	DNP
 vs UML	Mar 17	1-5		0-0-0	0 - 0 - 0	0 - 0 - 0	0 - 1 - 1	0 - 0 - 0	0 - 0 - 0	0-0-0	0 - 0 - 0	1 - 0 - 1	0 - 0 - 0	DNP
vs MINN	Mar 25	3-2	W	0 - 2 - 2	0 - 0 - 0	0 - 0 - 0	0 - 0 - 0	0 - 0 - 0	0 - 0 - 0	0 - 1 - 1	0 - 0 - 0	0 - 0 - 0	0 - 0 - 0	DNP

 Goals by Period

 Team
 1
 2
 3
 Tot

 ASU
 1
 1
 0
 2

 ND
 1
 1
 2
 4

Power Play Goals-Att (Sh)
Prd ASU
1st 0-1 (1)

Shots by Period
 Team
 1
 2
 3
 Tot

 ASU
 9
 11
 5
 25

 ND
 9
 13
 15
 37

Hockey Game Box Score (Final) Arizona State vs #8 Notre Dame (Oct 08, 2016 at Notre Dame, Ind.)

Vis. on ice Home on ice 21,15,44,10,24 16,10,25,6,27

29,27,39,12,32 25,16,10,6,27 24,12,47 10,27,3,18,26

10,21,15,39,47 2,22,11,28

32,29,12,27,44 10,25,27,16,22

12,32,27,39,29,15 25,10,16,22,27

Assists Anders Bjork/2

Anders Bjork/2 Dylan Malmquist/2 Brett Gruber/1 Brinson Pasichnuk/1 Bobby Nardella/2 Jordan Gross/3 David Norris/1 Wade Murphy/2 Dylan Malmquist/3 Connor Hurley/3 Connor Hurley/3

Arizona State (0-2-0) vs. Notre Dame (2-0-0, 0-0-0 HEA) Date: Oct 08, 2016 • Location: Notre Dame, Ind. • Arena: Compton Ice Arena Viewedence: 3554 • Start time: 7-05 PM • End time: 9:23 PM • Total time: 2:18

TEAM SUMMARY

Attendance: 3554 •	Start time:	7:05	PM •	End	time:	9:23	PM	•	Total	time

 Prd
 Time
 Team
 Scored by

 1.
 1st
 01:02
 ND
 EV
 Connor Hurley/1

2. 1st 01:20 ASU EV Jakob Stridsberg/1

3. 2nd 00:48 ND PP Anders Bjork/3

4. 2nd 07:13 ASU PP Tyler Busch/2

5. 3rd 01:42 ND EV Anders Bjork/4

6. 3rd 19:00 ND EN Dylan Malmquist/2

	enua	ince: 5.	356 • 5	tart	time	2: 7:	:35 P	M • Er	ia time:	10:1	LO PM • To	tal tu	me: 2:	45										
	Prd	Time	Team		Scor	ed b	γ		As	sists		,	Vis. on	ice		Home	on ice	G	oals b	oy Peri	od			
	1st	00:33	ND	EV	And	ers B	Bjork/1	L			Hurley/1		12,24,2	7,29,	32	10,16,	25,4,3		am	1		3 To		
	1st	06:43	ND	pp	lord	an G	iross/			/lan N ke Eva	1almquist/1 ans/1		12,24,2	7 29	32	3 18 2	5,15,26	AS		1		1 2		
									Ar	ndrew	Oglevie/1							141		5	2	5 3		
	1st	07:17	ND	PP	And	ers B	Bjork/2			onnor ory De	Hurley/2		12,14,2	4,28		10,16,	6,12,27			oy Peri				
	1st	12:54	ASU	EV	Tyle	r Bu	sch/1		Dy	/lan H	ollman/1	1	10,12,4	4,32,	29	11,22,	28,24,12		am	5		3 To		
	2nd	08:36	ND	pp	Rob	by N	ardell	- /1			owe/1 Bjork/1		4,18,47			27.10	6,16,28	N		-	12 1		-	
	2110	08.30	ND	~ ~	500	by ite	aruen	B/ 1		ory De			4,10,47			27,10,	0,10,20							
	2nd	13:26	ND	PP	And	rew	Oglevi	e/1			Gross/1 prrison/1	,	4,18,24	,28		15,3,2	6,18,25	Po		Play G	ioals-i ASU	Att (Sh)) NI	D
	2nd	15:35	ND	PP	Dyla	n M	almqu	ist/1			prrison/2	:	27,29,3	2,44		25,26,	15,3,18	1	st nd		0-1 (1		2-3	
											Oglevie/2							21			0-3 (0 0-5 (5		3-6	
	3rd 3rd	12:07 14:10	ND ND	EV PP	Bob Bo B		ardell	3		l Burl	ke Gross/2		8,16,29 27,29,3			27,11, 29,3,4		Ť	otal		0-9 (6)	6-19	
	510	14:10	ND	PP	BU D	raue	21/1				Gilbert/1		27,29,3	2,39		29,5,4	,19,21	De	malti	or Mi	autor	by Prd		
ι.	3rd	17:55	ASU	EV	Nich	olas	Gush	ue/1	Jo	ey Ra	ats/1		17,44,1	5,14,	10	4,6,10	,18,26	P	rd		ASU		N	
	3rd	19:00	ND	FV	Bo B	raur	ar/2				/urphy/1 gwerth/1		78 18 7	1 44	47	21 27	29,6,19	1:	st nd		3-6		1-	
	JIU	13.00		LV	308	adt	-12				Vardella/1		-0,10,2	±,44	- /	21,27,	20,0,19	3	rd		17-88		13-	58
																		Te	otal	1	31-110	5	17-	66
									SUMMA		Later Deve								iree s					
		ona State ard McG		0	2	3 0	Tot 0	+/-			Notre Dame		4	2	3	Tot 6	+/-			ers Bjo				
		ard McGi .appin	overn	0	0	0	0	-1			lordan Gross Dennis Gilbert		4	1	1	6	+1			oy Nari ew Op				
)		Busch		1	ō	3	4	+2			Fory Dello		4	2	1	7	0	5.	And	0	, cenc			
	Jack	Rowe		0	0	0	0	0			Anders Bjork		5	0	1	6	0		ficial					
		n Hollma		1	0	0	1	0			Cal Burke		2	0	0	2	0			e:Mich				
1		Montgo		0	0	0	0	+1			elix Holmber		0	0	0	0	0			e:Char an:Rol		natin hintani		
5		e Murph Belonge		0	1	1	1	-1			Andrew Oglev Connor Hurley		1	1 0	0	3	+1	Lii	nesm	an:Ed	Mobe	rg		
R		ionv Cros		0	0	0	0	-1			lake Evans		0	1	1	2	-1					-		
1		d Norris	icon .	0	1	1	2	-1			Mike O'Leary		ő	ō	1	1	+1							
4		McGing		0	0	0	0	-1		21	loe Wegwerth		0	1	1	2	+1							
7		t Gruber		0	0	0	0	-1			Andrew Peeke		0	0	4	4	0							
8		nn Pasich b Stridsb		1	1	0	2	-1			.uke Ripley Ovlan Malmou		0	0	0	0	-1 +1							
2		e Rowe	eiß	1	0	1	2	-1			Cam Morrison		3	3	0	6	-1							
9		son Pasic	hnuk	0	ō	1	1	0			Bobby Nardell		1	1	2	4	+2							
4	Joey	Raats		0	1	0	1	0		28 1	lack Jenkins		1	1	0	2	-1							
7		olas Gusl	hue	1	0	1	2	0			Bo Brauer		0	0	2	2	+1							
8	Robe	ert Levin		5	Inp 6	8	19	-4			ream rotals		25	0	0	0	0							
	TOLU			5	0	0	15	-			GOAL	TENI			14	51								
	Ariz	ona Stat	e		Dec		Min	GA	1 2	3	Saves		Notre	Dam	e		De	c M	in	GA	1	2 3	ı s	iave
5	Joey	Daccor	d		L		59:45	9	22 9	11	42	40	Cal Pe	ters	en		W	39:4	\$1	1	4	6 0		10
	EMF	TY NET					0:15	0	0 0	0	0		EMPT					0:3		0	0	0 0		C
												32	Cale M	Norr	is			19:4	13	1	0	0 7		7
											PENALTY	r sun	IMARY											
d t	Play	er hony Crost	ion	1	leam	М	2.Slash	nse		Tim 05:	e 19 PP	Prd 3rd	Player Louie	Rows			Team ASU	MinOffe 2.Inter	nse	ca		Time 10:56	PP	_
ŧ.	Edw	ard McGo	vern	- 1	\SU		2.Cros	s-Checkir	g	05:4	14 PP	3rd	Liam N	AcGin			ASU	2.Hool	cing	~~		12:50	PP	
t		n Belonger			ND ND		2.Tripp	oing		10:0		3rd	Ryan E				ASU	2.Boar				14:50	PP	
t d		/ Dello t Gruber			ND NSU		2.Hool	ference		17:		3rd 3rd	Wade Edwar	Murp d Mct	ny Gove	rn	ASU ASU	2.Tripp 5.Cont	ung act To	The H	ead	15:40 19:22	PP	
d	Loui	ie Rowe		- 1	SU		2.Hool	cing		00:	35 PP	3rd	Edwar	d Mc	Gove	rn	ASU	5.Face	maski	ng		19:22	PP	
d d		Morrison Raats			ND NSU			ference ference		00:3		3rd 3rd	Edwar				ASU ASU	10.Gam 10.Disg			t	19:22 19:22		
d		Montgon	nery		su		2.Hold			05:	23 PP	3rd	Bo Bra	uer	Jove		ND	2.Roup	thing			19:22		
d	Lian	n McGing		- 1	\SU		2.Tripp	bing		07::	16 PP	3rd	Bo Bra				ND	10.10-N	linute	Misco	nduct	19:22		
d d		son Pasich r Busch	inuk		ISU ISU		2.Hool 2.Hool	cing		08:		3rd 3rd	Bobby Bobby				ND ND	2.Roug 10.10-N	thing	Misco	aduct	19:22 19:22		
d	Brin	son Pasich		- 1	SU		2.Hool	cing		12:	52 PP	3rd	Mike 0	D'Lear	y		ND	2.Roug	thing			19:22		
hd	Anti	hony Crost	ton		SU		2.Hool	cing		15:		3rd	Mike 0	D'Lear			ND	10.10-N	finute	Misco	nduct	19:22		
nd nd	Den TEA	nis Gilbert M			ND ND			ference Many Pla	yers On Ice	16:		3rd 3rd	Tory D Tory D				ND ND	2.Roug 10.10-N		Miccon	aduct	19:22 19:22		
		ivi iolas Gush			ND NSU		2.100 2.Slast	wiany Pia	yers Unice	19:		3rd 3rd	Steen				ASU	2.Roup				19:22		

Hockey Game Box Score (Final) Arizona State vs #8 Notre Dame (Oct 07, 2016 at Notre Dame, Ind.)

ND 0-2 (6) 1-4 (4) 0-3 (3) 1-9 (13) 0-1 (1) 1-2 (2) 0-1 (2) 1-4 (5) 2nd 3rd Total Arizona Slate Acizona Slate Jose Lappin Tyler Rusch Jack Rowe Loylan Hollman Jake Montgomery Swade Murphy Swade Murphy Swade Murphy Savid Nerris Jake Cliforid Lawn McGind Steenn Pacienuk Steenn Pacienuk Steenn Pacienuk Steenn Pacienuk Steenn Pacienuk Joey Rats # Notre Dame # Notre Dame 3 Jordan Gross 4 Dennis Gilbert 6 Tory Dello 8 Ben Ostlie 9 Dawson Cook 10 Anders Bjork 11 Cal Burke 15 Andrew Oglevie 16 Connor Hurley Penalties Prd 1st 2nd 3rd Total utes by Pro 5-18 2-4 5-10 12-32 ND 1-2 2-4 2-4 5-10 Three stars: 1. Anders Bjork 15 Andrew Oglevie 16 Connor Hurley 18 Jake Evans 19 Mike O'Leary 22 Andrew Peeke 24 Luke Ripley 25 Dylan Malmquist 26 Cam Morrison 27 Bobby Nardella 28 Jack Jenkins 32 Cale Morriso Totals 2. Dylan Malmquist 3. Bobby Nardella Officials: Referee:Charles Hanafir Referee:Michael Baker Linesman:Robert Shint: Linesman:Ed Moberg 32 Loure. 39 Brinson Pasichme 44 Joey Raats 47 Nicholas Gushue TM Team <u>35 Joey Daccord</u> Totals dnp 9 13 15 37 +10 dnp 9 11 5 25 -11 GOALTENDERS ## Arizona State 38 Robert Levin EMPTY NET 40 Cal Petersen EMPTY NET Min 59:44 0:16 GA 3 1 1 2 3 8 12 13 0 0 0 Saves 33 0 1 2 3 8 10 5 0 0 0 Saves 23 0 Dec W GA 2 0 59:34 0:26 L PENALTY SUMMARY Prd Player 2nd David Norris 3rd Louie Rowe 3rd Joey Raats 3rd Conor Hurley 3rd Joey Raats 3rd Joey Raats 3rd Tyler Busch 3rd Cam Morrison 3rd Team Prd Player 1st Tyler Busch 1st Jakob Stridsberg 2nd Dennis Gilbert 2nd Connor Hurley Time 04:48 PP 05:44 PP 10:53 PP 10:53 19:07 19:46 PP 06:14 PP 07:51 PP 08:02 PP Tean inOffense ASU ASU ASU ASU ASU ASU ASU ND 2.Boarding 2.Elbowing 2.Hooking 10.10-Minute 2.Holding 2.Cross-Chec 2.Roughing 2.Tripping 2.Interference 17:17 01:42 11:55 13:30 15:02 19:36 PP PP PP PP ND ASU ASU ASU ASU ND ASU ND 9:36 Win-Cal Petersen (2-0-0). Loss-Robert Levin (0-1-0). Referee's signature

Hockey Game Box Score (Final) #5 Notre Dame vs #4 Minnesota Duluth (Oct 14, 2016 at Duluth, Minn.) Notre Dame (2-1-0)(0-0-0 HEA) vs. Minnesota Duluth (3-0-2)(0-0-0 NCHC) Date: Oct 14, 2016 • Location: Duluth, Minn. • Arena: AMSOIL Arena Attendance: 5526 • Start time: 7:07 pm • End time: 9:27 • Total time: 2:20

	Prd	Time	Team		Scor						ssists				Vis. on				ie on ic	e	Goals	Dy Pe	rioc	1			
1.	1st	07:12	ND	PP	And	rew	Oglev	ie/2				orrison/	3	- 2	22,26,2	7,18	,15	20,8	,10,4		Team	1		2	3 '	Tot	
											ake Ev										ND	3	. ()	0	3	
2.	1st	09:03	UMD	PP	Will	ie Ri	askob/	2				iderson,			24,11,1			19,1	5,13,4,	20	UMD	3		1	0	4	
3.	1st	13:12	UMD	EV	Ada	m Jo	hnsor	1/2		K	yle Os	terberg,	/2		16,24,2	5,10	,6	7,8,1	13,21,1	5							
										Jo	bey Ar	derson,	4								Shots	hy Pr	rior				
4.	1st	15:35	ND	PP	Carr	n Mo	rrison	/1				/ Oglevi	e/3	- 3	26,15,2	7,22	,18	4,7,1	13,10		Team	1			3	Tot	
										Ja	ake Ev	ans/3									ND	11			8	23	
5.	1st	18:04	UMD	EV	Alex	lafa	allo/2			D	omini	c Tonina	ato/2		15,18,3	,4,26	5	14,4	,19,20,	10	UMD	14			6	32	
										N	eal Pi	onk/4									UND	14	- 14	2	2	32	
6.	1st	18:21	ND	EV	And	ers I	Bjork/	5		C	onnor	Hurley/	'5		10,16,2			21,1	5,13,7;	8							
7.	2nd	06:09	UMD	EV	Ada	m Jo	hnsor	1/3		D	an Mi	olenaar/	2	- 3	26,11,2	2,19	,27	7,13	,3,8,21		Powe	r Play		ais-A AD	π(:	Sn)	UMD
										K	yle Os	terberg,	/3								1st			2 (3)	_		1-1 (1
																					2nd			2 (3) 1 (1)			0-2 (0
								TEAN	1 SU	MMA	RY										3rd			3 (6)			0-2 (0
#	Mate	e Dame		1	2	3	Tot	+/-			#	Min	ta Duluti		1	2	3	Tot	+/-		Total			5 (10)			1-6 (2
3		an Gross		0	0	0	0	-1				Dan Mo			0	0	0	0	+1					. (·		(-
4		nis Gilbe		0	0	0	0	-1				Neal Pic			1	1	0	2	+1		Penal	ties-N	1inu	tes	by F	rd	
6		Dello	ri.	1	1	1	3	-1				Adam Jo			1	1	0	2	+1		Prd			١D	·		UMD
8		Ostlie		1	0	0	1	0				Kyle Ost			0	0	0	0	+1		1st			-2			3-6
9		ison Cool	L.	1	0	0	1	0				Brender			0	1	0	1	+1		2nd			-2			0-0
10		ers Biork		1	0	1	2	0				Joev An			1	1	0	2	+1		3rd			-8			3-6
11	Cal E			0	0	0	0	-1				Alex lafa			3	1	1	5	+1		Total		6	-12			6-12
12		Holmbe		0	0	0	0	-1				Willie Ri			1	1	0	2	+1								
12		rew Ogle		2	0	2	4	-1				Billy Exe			0	0	0	0	0		Three						
16		nor Hurle		1	1	0	2	-1				Blake Yo			1	1	0	2	0		1. Ada			n			
		Evans	÷Y	1	1	1	3	-1					oung Cormack		1	0	0	1	0		2. Ale						
18 19		e O'Leary		0	0	0	0	-1					Toninat		1	1	1	3	+1		3. Kyle	SOSIE	rue	B			
21		Vegwer		0	1	0	1	-1					. roninau Kuhlman		2	0	0	2	+1		Officia	ale					
22		rew Peel		0	ō	0	ō	-1				Carson S			0	3	2	5	+1		Refer		no B	inda			
24		Ripley	ve.	1	0	0	1	0				lared Th			1	0	1	2	0		Refer					rrv	
24		n Malmo		0	0	1	1	0				Jade Mil			0	0	0	0	0		Linesr						
25		Morriso		2	0	1	3	-2				Riley Tu			1	0	1	2	0		Linesr	nan:J	effS	chul	tz		
20		by Narde		0	0	1	1	-2				Sammy			0	1	0	1	0		Score	r:Mor	gan	Nyg	aarc	ł.	
32		Morris	ila		Inp	-	-	-1				Hunter!				np	0	1	0								
32	Tota			11	4	8	23	-10				Hunter l				np											
	TOLA	lis		11	4	0	23	-10				Totals	VIISKd			12	6	32	+10								
												TOLAIS			14	12	0	32	+10								
													GOALTE	END	ERS												
**		e Dame			Dec		Min	GA	1	2	3	Save		**	Minne			luth		Dec	Min	GA		1	2	3	Sav
40		Peterse			L		58:26	4	11	11	6	28		37	Nick [W	59:53	3		-	4	8	2
	EMF	PTY NET					1:34	0	0	0	0	C)		EMPT	YN	ET				0:07	0		C	0	0	
												PE	NALTY S	SUN	IMARY												
Prd	Play	ver		,	[eam	N	1inOffe	nse			Tin	e		Prd	Player				Теа	m 1	MinOffense				Tim	e	
1st		ninic Toni	nato		JMD		2.Hool	king			07:			3rd	Conno		rley		ND		2.High Stic	king	_	_	01:		PP
lst		nor Hurle	v		ND		2.Slast				07:			3rd	Ander				ND		2.Tripping	-			05:2		PP
lst		y Tufte			JMD		2.Elbo				14:			3rd	Blake'		g		UM	D	2.Hooking				07:4		PP
1st		ie Raskob			JMD		2.Slast				18:			3rd	Tory D				ND		2.Slashing				08:1		PP
2nd 3rd		an Malmq Osterber			DML DML		2.Inter 2.Hool	ference			16:			3rd 3rd	Tory D Brend				ND UM		2.Holding 2.Interfere				13:5		PP
			8		JIVID		∠.r100	NIIK			003	30 PF			preno	CII KC	лук		UM		z.m.enere	nce			1/1	10	FF'

Hockey Game Box Score (Final) #5 Notre Dame vs #4 Minnesota Duluth (Oct 15, 2016 at Duluth, Minn.)

Notre Dame (3-1-0)(0-0-0 HEA) vs. Minnesota Duluth (3-1-2)(0-0-0 NCHC) Date: Oct 15, 2016 • Location: Duluth, Minn. • Arena: AMSOIL Arena Attendance: 6014 • Start time: 7:07 pm • End time: 9:20 • Total time: 2:13

	Prd	Time	Team		Scor						ssist			Vis. on i				e on ice	_	Goals	by Pe	eriod			
L.	2nd	01:53	UMD				ohnson					nderson/6		3,25,16,				12,8,4		Team		L 2	3		
	2nd	15:22	ND	PP	And	rew	Oglevi	e/3				Malmquist/4		15,25,2	7,3,1	16	21,1	5,8,20		ND	C		2	3	
												Nardella/3								UMD	C) 1	0	1	
	3rd	05:01	ND	EV	Jord	an (Gross/2					Malmquist/5		3,10,25,	16,2	27	10,7,	13,4,8							
												s Bjork/4								Shots	by Pe	eriod			
Ι.	3rd	05:56	ND	EV	Dyla	in M	lalmqu	ist/3				s Bjork/5		25,16,3,	10,2	27	21,1	5,8,13,7		Team	1	L 2	3	Tot	
										C	onni	or Hurley/6								ND	13	3 17	8	38	
								TEAN	ı su	мма	RY									UMD	13	37	8	28	
#	Notr	e Dame		1	2	3	Tot	+/-			#	Minnesota Du	uth	1	2	3	Tot	+/-		Powe	r Play	Goal	c. Att	(Sh)	
2	Tony	Bretzma	in	0	1	0	1	-1			3	Dan Molenaa		0	0	0	0	0		Prd	,	N		(511)	UMD
3	Jord	an Gross		2	0	2	4	+1			4	Neal Pionk		0	0	0	0	0		1st		0-2	(3)		0-1 (6)
1	Den	nis Gilber	t	1	1	0	2	0			7	Adam Johnso	1	1	1	2	4	-1		2nd		1-1	(2)		0-2(1)
5	Tory	Dello		0	2	3	5	ò			8	Kyle Osterber	g	2	0	1	3	-1		3rd		0-0	(0)		0-1(1)
3	Ben	Ostlie		0	0	0	0	0			10	Brenden Koty	k	0	0	0	0	-1		Total		1-3	(5)		0-4 (8)
	Daw	son Cook		0	0	0	0	0			12	Jarod Hilderm	an	0	0	0	0	+1							
10	And	ers Bjork		0	1	1	2	+1			13	Joey Anderson	1	0	1	0	1	-1		Penal	ties-N			Prd	
11	Cal E	Burke		1	0	0	1	0			14	Alex Iafallo		4	0	1	5	0		Prd		N			UMD
15	And	rew Ogle	/ie	4	5	1	10	0			15	Willie Raskob		0	1	0	1	-1		1st 2nd		1-			2-4
16	Con	nor Hurle	y	0	0	0	0	+1			16	Billy Exell		0	0	0	0	0		2nd 3rd		2-			1-2
18	Jake	Evans		1	0	0	1	0			17	Blake Young		0	0	0	0	0		3rd Total		4-			3-6
19	Mike	O'Leary		2	1	0	3	0			19	Dominic Tonii	nato	1	0	1	2	0		Total		-4-	D		3-0
21	Joe \	Negwert	n	0	2	0	2	0			20	Karson Kuhlm	an	4	2	1	7	0		Three	stare				
22	And	rew Peek	e	0	1	0	1	0			21	Carson Soucy		1	1	0	2	-1		1. Dvl			ist		
25	Dyla	n Malmq	uist	1	0	1	2	+1			22	Jared Thomas		0	0	1	1	0		2. Jon					
26	Cam	Morriso	1	0	2	0	2	0			26	Jade Miller		0	0	0	0	0		3. Cal					
27	Bobl	by Nardel	la	1	1	0	2	+2			27	Riley Tufte		0	0	1	1	0							
29	Bo B	rauer		0	0	0	0	0			28	Sammy Spurn	ell	0	1	0	1	0		Offici	als:				
32	Cale	Morris		d	np						35	Hunter Miska		di	ηp					Refer					
	Tota	ls		13	17	8	38	+5			37	Nick Deerv		di	מו					Refer					
											-	Totals		13	7	8	28	-5		Lines				lich	
																				Lines					
																				Score	r:Mor	gan N	ygaa	rd	
												GOAI	TEND	DERS											
10		e Dame			Dec		Min	GA	1				**	Minne				De		Min	GA	1	2	3	Save
10		Peterser			W		59:25	1	13		8		32	Hunte			ird	L	-	58:31	3	13	16	6	3
	EM	PTY NET					0:35	0	C	0	C	0		EMPT	YN	ΕT				1:29	0	0	0	0	
												PENALT	Y SUN	IMARY											
۲d	Play				'eam	N	AinOffer					me	Prd	Player				Team		Offense				me	
st		m Johnsor			JMD		2.Hook					1:59 PP	2nd					ND		Boarding				2:38	PP
Lst		d Thomas			JMD			ference				4:44 PP	2nd	Jared 1				UMD		Hooking				4:27	PP
Lst 2nd		nis Gilbert / Dello			ID ID		2.Boar 2.Hool					7:56 PP 4:17 PP	3rd	Jordan	Gro	\$\$		ND	2.	Holding			07	7:40	PP
								•																	
Ni	n-Ca	l Peters	en (3-1	L-0).	LOS	s-H	lunte	r Shep	arc	(0-:	L-0)														
																				enatu					

FIGHTING IRISH

Hockey Game Box Score (Final) Penn State vs #3 Notre Dame (Oct 21, 2016 at Notre Dame, Ind.)

Penn State (2-1-1, 0-0-0 B1G) vs. Notre Dame (3-1-1, 0-0-0 HEA) Date: Oct 21, 2016 • Location: Notre Dame, Ind. • Arena: Compton Family Arena

	Prd Time	Team		Score	ed by				Assist	s		v	is. on i	ce		Ho	me on	ice	Go	als by	Peri	od			
	1st 02:1	PSU	PP	Pavly	chev, 1	likita/	2		Berge	r, Chase/	5	1	3,8,11,	9,5		4,6	,10,24		Tea	am .	1	2	3 (от	Tot
									Hami	ton, Treve	or/4								PS	U	1	2	0	0	3
	1st 15:14	ND	SH	Jake	Evans/	1			Daws	on Cook/1		5	,8,9,11	,13		18,	9,22,2	4	ND	5	1	1	1	0	3
ι.	2nd 10:3	PSU	EV	Richa	ard, Dyl	an/2			Smirn	ov, Denis,	/3	1	2,25,5,	6,9		3,1	0,16,2	2,25			-	-	-	-	-
									Kerr.	Kevin/3									66	ots by	0				
	2nd 18:0	PSU	EV	Richa	ard, Dyl	an/3				e, Vince/2		1	2,24,25	5.20.	16	3.4	,10,15	.8							
					, -,.	,				ov, Denis	/4		-,,	,,		-,.	,,	,	Tea		1	2	3 (Tot
	2nd 18:4	ND	FV	Andr	ew Ogl	evie/4				n Gross/4		6	,10,14,	26.4		15	3,18,2	6 27	PSI		10	8	11	3	32
Č.	3rd 12:2				an Gros					vans/4			,10,11,				8,10,2		ND)	9	12	9	3	33
	310 12.20		2.0	10108	311 01 03	5/5				rs Biork/6		5	,10,11,	14,2	0	3,1	0,10,2	0,27							
									Anue	IS BJOIN O									Po	wer Pl	lay G			(Sh)	
						TE	AM 4	SUMN	IARY										Pr			PSL			ND
																			15			1-2 (0-3 (3)
ŧ	Penn State		1	2	3 OT	Tot	+/-		#	Notre Da	ime		1	2	3	от	Tot	+/-	2n	ıd		0-2 (3)		0-4 (3
1	Myllari, Kr	s	0	0	0 0	0	-1		3	Jordan G	iross		2	1	3	0	6	0	3n			D-3 (0-2 (4)
5	Kerr, Kevir		1	0	0 0	1	-1		4	Dennis C	Silbert		0	1	1	0	2	-1	01			0-1 (0-1 (1)
5	Gobetz, Ja	nes	0	0	0 0	0	0		6	Tory Del	lo		1	0	1	1	3	0	To	tal	1	1-8 (12)	0	0-10 (1
7	Robinson,	lames	1	0	0 0	1	0		8	Ben Ostl	ie		1	0	0	0	1	-1							
3	Berger, Ch	ase	2	1	2 0	5	-1		9	Dawson	Cook		1	1	0	0	2	+1		nalties	s-Mi			Prd	
	Goodwin,		0	0	0 0	ō	0		10	Anders 8			1	2	ō	1	4	-1	Pr			PSL			ND
0	Biro, Bran		ŏ	ŏ	0 1	1	-2		11	Cal Burk			ō	õ	ŏ	ō	0	ō	15			3-6			4-8
	Hamilton,		ŏ	ŏ	0 0	ō	-2		12	Felix Hol			ő	1	ŏ	õ	1	ŏ	2n			4-8			1-2
12	Richard, D		0	2	1 0	3	+2		15	Andrew			1	1	0	0	2	0	3n			4-8			3-6
3	Pavlychev,		1	0	1 0	2	-1		16	Connor			ō	2	1	0	3	-1	01			0-0			1-2
4	Sucese, Na		1	0	1 0	2	-2		18	Jake Eva			1	1	1	0	3	+3	To	tal		11-2	2		9-18
	Kohler, Se		0	0	0 0	0	-2		19				0	0	0	0	0	+5							
																				ree sta					
	Sturtz, And	irew	1	0	3 0	4	+1		21	Joe Weg			0	0	0	0	0	0		lordan					
20	Autio, Erik		0			2			22	Andrew				0	1					Richan		nan			
	DeRosa, Ri		0	1	0 1	2	0		24	Luke Rip			0	0	0	0	0	+1	3.1	Jake E	vans				
24	Pedrie, Vir		2	1	1 0	4	+1		25		almquist		1	1	0	0	2	-1	04	ficials:					
25	Smirnov, E		1	1	1 1	4	+2		26	Cam Mo			0	0	0	0	0	+2		feree:					
	Folkes, Lia		0	1	0 0	1	-2		27	Bobby N			0	1	1	1	3	+2		feree:					
33	Funkey, Ch	ris		dnp				-		Cale Mo			dr							esmar					
	Totals		10	8	11 3	32	-5		33	Chad Ka	tunar		dr							esmar					
										Totals			9	12	9	3	33	+4							
											GOALTE	NDF	RS												
	Penn State			Dec	Min	GA	1	,	3 01	Saves			Notre D	lame				Dec	Min	GA	1	,	3	от	Save
1	Jones, Pev	on		T	64:51	3	8	11	8 3		-		Cal Pet		n			T	64:39	3	9	6	11	3	2
	EMPTY NE				0:09	0	0	0	0 0	0			EMPTY	NFT					0:21	0	0	0	0	0	
				_							NALTY S						_						_		
rd st	Player Luke Ripley			Team ND		ffense ooking				ime 2:09 PP		Prd 2nd	Player Ben Os	ali e				eam D	MinOffen 2.Slashi				Tin 16:		PP
st st	DeRosa, Ri	'kv		PSU		olding				2:09 PP 4:39 PP		2nd 2nd	Sturtz.		ew			SU	2.Slashi 2.Interf				18:		PP
st	Autio, Erik	,		PSU		terfere	nce			8:10 PP		3rd	Pedrie.					SU	2.Slashi				00:		PP
	Ben Ostlie			ND		ipping				3:40 PP		3rd	Kerr, K		1			SU	2.Unspi		nlike	Cond			
st	DeRosa, Ri	:ky		PSU		ipping				6:55 PP		Brd	Cal Bur				Ň		2.Hook	ing			04		
				ND		ashing				8:51 PP		3rd	Dylan f				N		2.Interf				06:		PP
st st	Dylan Malr			ND		ooking				0:00 PP		3rd	Pavlycl		likita			SU	2.Trippi				09:		PP
st st st	Luke Ripley			PSU		ross-Che	ecking			2:55 PP		Brd	Jake Ev				N		2.Board				14:		PP
st st st nd	Luke Riple Gobetz, Ja									6:24 PP		3rd	Pedrie,	Vinc				SU	2.Trippi	ing				:46	PP
st st nd nd	Luke Riple Gobetz, Ja Hamilton,	revor		PSU	2.H																				
st st nd nd	Luke Riple Gobetz, Ja Hamilton, Hamilton,	revor revor	1	PSU PSU	2.H	olding			1	2:39 PP		от	Conno	r Hurl	ley		N	D	2.Slashi				01:		PP
	Luke Riple Gobetz, Jan Hamilton, Hamilton,	^{'revor} 'revor ones, Pe	yton	PSU PSU 1 (2-0	2.H ⊦1). N	olding lotre			1	2:39 PP		от	Conno	r Hurl	ley		N	D	2.Slashi						PP
st st nd nd 'er	Luke Riple Gobetz, Ja Hamilton, Hamilton,	^{'revor} ^{'revor} ones, Pe Notre Da	yton	PSU PSU (2-0 at 14	2.H ⊢1). N :45 in	olding lotre 3rd p	erio		1	2:39 PP		от	Conno	r Hurl	ley		N	D	2.Slashi						PP

	Prd	Time	Team		Sco	red b	v			Assist	is		Vi	. on i	ice		Hor	ne on	ice	Goa	ls bv	Period	1			
	1st	04:34	PSU	EV	Rob	inso	n, Jar	nes/1				Ricky/1	7,2	1,28	4,6		2,8,	9,22,3	26	Tean		1 3		зот	Tot	
	2nd	11:06	ND	РР	Joe	Weg	wert	h/1			n G	Vec/1 iross/5 Oglevie/4	21	,13,2	0,24		3,15	5,18,4	,21	PSU ND		1 0		1 1 1 0		
	3rd	03:09	PSU	EV	Suce	ese, I	Vate,	/4				n, Trevor/5	14	,11,8	5,16		3,4,	15,18	,25	Shot	te hv	Period				
	3rd	11:06	ND	EX	Joe	Weg	wert	h/2		Jake B			20	,14,2	5,12		21,3	18,4,1	5,16,3	Tean		1 3		зот	Tot	
	от	01:20	PSU	EV/	Stur	t7 Δ	ndro	w/4				Oglevie/5 , Denis/5	16	25,1	202	0	3.11	1,16,2	5 27	PSU		7 1	1	93		
	0.	01.20	150		Jul	, /	inune	,-				eyton/1	10	23,2	.,.,.		3,1	.,10,2	3,21	ND		7 1	1 1	0 0	28	
								TE	AM SUN	MARY										Pow	er Pl	ay Go	als-/ SU	Att (Sh) N	
	Penr	n State		1	2	3	от	Tot	+/-	#	N	otre Dame		1	2	3	от	Tot	+/-	1st			2 (1)		0-1	
1	Myll	ari, Kris		0	0	0	0	0	+1	2	To	ony Bretzman		0	0	0	0	0	-1	2nd		0-3	1 (0)		1-3	(3)
5		, Kevin		0	1	1	0	2	+1	3		ordan Gross		0	2	0	0	2	-2	3rd			1 (3)		1-2	
5		etz, Jam		0	0	0	0	0	+1	4		ennis Gilbert		1	1	0	0	2	-1	OT Tota			1 (1) 5 (5		0-0 2-6	
		inson, Ja ter, Chas		2	0	0	0	2	+1 +1	6		ory Dello en Ostlie		0	1	1	0	2	0	100	31	0-	5 (5	, 	2-0	(5)
		dwin. Da		0	0	2	0	2	+1	°,		awson Cook		0	0	1	0	1	-1	Pen	alties	-Minu	tes	by Pro	1	
0		, Brando		0	1	0	0	1	0	10		nders Biork		ō	3	ō	0	3	0	Prd			SU		N	
1		hilton, Tr		ō	0	ō	1	1	+1	11		al Burke		1	1	1	ō	3	-1	1st 2nd			-2 1-6		2- 1-	
2	Rich	ard, Dyla	in	0	0	0	0	0	+1	15	A	ndrew Oglevie		2	0	1	0	3	-1	2nu 3rd			2-4		2-	
3		ychev, N		0	0	0	0	0	0	16		onnor Hurley		1	0	0	0	1	-1	OT			0-0		ō-	
		ese, Nate		0	1	1	0	2	+1	18	Ja	ake Evans		0	0	0	0	0	-1	Tota	al	6	-12		5-1	10
20		tz, Andre o, Erik	w	0	2	0	2	4	+2 +1	19 21		like O'Leary De Wegwerth		0	0	1	0	1	0	These	e sta					
11		osa, Rick	v	0	0	0	0	0	+1	22		ndrew Peeke		0	0	0	0	õ	-1			Andre				
4		rie. Vince		2	2	1	0	5	0	25		vlan Malmouist		ō	1	0	0	1	-2			Peytor				
!5		nov, De		2	3	1	ō	6	+1	26		am Morrison		ō	0	ō	ō	0	-1			Gross				
!6		es, Liam		0	0	1	0	1	0	27		obby Nardella		2	0	2	0	4	-1							
8		sh, Alec		0	1	0	0	1	+1	29		o Brauer		0	0	1	0	1	0	Offic		Chip M	c Do	blen		
31	Jone TEAI	is, Peyto	n	0	0	0	0	0	0	TN 32		EAM ale Morris		0	0 np	0	0	0	0			PeterS			irdt	
		w key, Chri	-		inp	U	U	0	U	33		had Katunar			np							:Robe				
	Tota		-	7	14	9	3	33	+15			otals				10	0	28	-15	Line	sman	:Brent	Ga	wlik		
												GOALTE	NDEF	s												
		State			Dec	м		GA 2	1 2					otre [Dec		GA		2	3 01		ives
1	Jone	s, Peyto	1		w	61:	20	2	7 10	9 (26 4		al Pet MPTY					OTL	61:17 0:03	3 0		.4 0	8 2		30 0
												PENALTY S		ARV												
rd	Play	ver		,	ľeam	м	inOff	ense		т	ime			Player				т	eam	MinOffens				Time		
st st		n Morriso io Frik	n		ND PSI I			owing			0:17			mirne				P. N	SU	2.Hookin				15:55		
st st		o, Erik Ostlie			PSU ND		2.Hol 2.Hol				1:15 4:18			Robins					SU	2.Hookin 2.Slashin				06:37	PP	
nd		io, Erik			PSU		2.Ho	oking			0:50	O PP 3	Ird	edrie				P	su	2.Cross-C	hecki	ng		11:06	PP	
nd nd		oetz, Jame iby Narde			PSU ND		2.Ho 2.Sla	oking			0:54		Ird '	ream				N	D	2.Too Ma	iny Pla	ayers O	n Ice	19:05	PP	
Vi	n-Jor	nes, Pe	vton (3 at 12:49	-0-1). Lo	oss-l	Cal I	-	rsen (3																	
																		Ref	eree'	s signatı	ire					
																		nel	cred :	a aigiidtt	ne.					

Hockey Game Box Score (Final) Penn State vs #3 Notre Dame (Oct 22, 2016 at Notre Dame, Ind.)

Ho UCONN vs #6 Not	ckey Game Box Score (Final) re Dame (Oct 27, 2016 at Notre	Dame, Ind.)		UCONN vs #6	Hockey Game B 5 Notre Dame (Oct	ox Score (Fina 28, 2016 at N	al) Notre Dame	, Ind.)
	Dame (3-3-1, 0-1-0 HEA) Dame, Ind. • Arena: Compton Family Aren PM • End time: 9:58 PM • Total time: 2:23		Date: Oct 28, 2016 • I	vs. Notre Dame (4-3-1, 1 Location: Notre Dame, In tart time: 7:35 PM • End	d. • Arena: Compton le			
			Prd Time Team	Scored by	Assists		Home on ice	Goals by Period
Prd Time Team Scored by	Assists Vis. on ice Home on ice		1. 1st 04:23 ND	PP Joe Wegwerth/3	Anders Bjork/8	2,6,11,27	21,10,6,27,25	Team 1 2 3 Tot
1. 1st 15:16 UCON EV Howell, Justin/1	Kunnas, Joona/3 7,17,22,28,6 9,11,28,22,24	Team 1 2 3 Tot			Tory Dello/3			UCON 0 0 2 2
	Schwartz, Jesse/2	UCON 2 0 2 4	2. 2nd 03:44 ND	EV Cam Morrison/2	Jake Evans/6	6,7,16,18,19	26,18,15,22,27	ND 1 1 4 6
2. 1st 17:13 UCON PP Letunov, Maxim/1 3. 2nd 12:50 ND EV Tory Dello/1	Morgan, Brian/2 29.27.28.23.19 3,4,9,18 Thompson, Tage/3 Connor Hurley/7 29.10.23.7.27 6,25,16,4,10	ND 0 1 1 2	3. 3rd 01:09 ND	EV Connor Hurley/2	Andrew Oglevie/7 Dylan Malmquist/7 Anders Bjork	6,7,16,18,19	16,25,3,4,10	Shots by Period
3. 2nd 12:50 ND EV Tory Dello/1	Dvlan Malmouist/6	Shots by Period	4. 3rd 08:41 ND	EV Jack Jenkins/1	Dawson Cook/2	13,16,18,19,20	27 28 9 22 11	Team 1 2 3 Tot
4. 3rd 07:23 UCON EV EI-Mir, Karl/4	Pratt, Derek/2 18,2,16,20,19 3,15,18,26,27	Team 1 2 3 Tot	4. 5/6 00.41 115	LV SuckSchkinsy1	Andrew Peeke/1	13,10,10,10,20	27,20,3,22,11	UCON 12 6 14 32
	Kalter, Max/5	UCON 11 5 9 25	5. 3rd 09:22 ND	EV Anders Bjork/6	Dennis Gilbert/2	7,8,11,17,23	10,4,25,6,16	ND 12 12 15 39
5. 3rd 13:02 ND EV Jake Evans/2	Andrew Oglevie/4 23,27,7,6,29 18,15,10,4,6	ND 14 21 14 49		EV Naas, Spencer/4	Freeman, Benjami/4		28,11,27,9,4	
	Anders Bjork/7	Deven Diev Carla Att (CL)			Ronan, Corey/3			Power Play Goals-Att (Sh) Prd UCONN ND
6. 3rd 18:54 UCON EN Letunov, Maxim/2	Thompson, Tage/4 27,29,28,2,20 3,15,18,27,28,4	Power Play Goals-Att (Sh) Prd UCONN ND	7. 3rd 15:11 UCON	PP Masonius, Joseph/1	Ronan, Corey/4	13,11,6,8,2	15,22,16,4	Prd UCONN ND 1st 0-1 (2) 1-1 (1)
		1st 1-1 (3) 0-1 (2)			Austin, Johnny/3			2nd 0-0 (0) 0-0 (0)
TEAM SU	JMMARY	1st 1-1 (3) 0-1 (2) 2nd 0-0 (0) 0-2 (5)	8. 3rd 18:08 ND	EV Anders Bjork/7	Connor Hurley/8	6,8,11,13,24	10,16,4,3,25	3rd 1-1 (3) 0-0 (0)
# UCONN 1 2 3 Tot +/-	# Notre Dame 1 2 3 Tot +/-	3rd 0-0 (0) 0-3 (8)			Dennis Gilbert/3			Total 1-2 (5) 1-1 (1)
2 Pratt, Derek 0 0 0 0 +2	3 Jordan Gross 2 4 0 6 -2	Total 1-1 (3) 0-6 (15)						
6 Austin, Johnny 0 0 1 1 0	4 Dennis Gilbert 0 1 2 3 +1			TEAM SU	MMARY			Penalties-Minutes by Prd
7 Kunnas, Joona 0 0 0 0 -1	6 Tory Dello 0 1 1 2 +2	Penalties-Minutes by Prd	# UCONN	1 2 3 Tot +/-	# Notre Dame	1 2 3	Tot +/-	Prd UCONN ND
8 Naas, Spencer 1 0 0 1 0	8 Ben Ostlie 0 0 0 0 0	Prd UCONN ND	2 Pratt, Derek	0 0 2 2 0	3 Jordan Gross	1 0 0	1 +2	1st 1-2 1-2
10 Gendron, Miles 0 0 0 0 -1	9 Dawson Cook 2 1 0 3 -1	1st 1-2 1-2 2nd 2-4 0-0	6 Austin, Johnny	1 2 0 3 -3	4 Dennis Gilbert	1 1 0	2 +2	2nd 0-0 0-0 3rd 0-0 1-2
11 Ronan, Corey 1 0 0 1 0	10 Anders Bjork 1 1 2 4 +2	3rd 3-6 0-0	7 Kunnas, Joona	1 0 0 1 -3	6 Tory Dello	0 0 0	0 +1	Total 1-2 2-4
13 Masonius, Josep 0 0 0 0 0	11 Cal Burke 0 2 0 2 -1	Total 6-12 1-2	8 Naas, Spencer	0 0 1 1 -1	9 Dawson Cook	0 0 2	2 0	10(a) 1-2 2-4
16 El-Mir, Karl 0 0 1 1 +1	15 Andrew Oglevie 1 1 0 2 -1		10 Gendron, Miles	0 1 0 1 +1	10 Anders Bjork	1 0 3	4 +3	Three stars:
17 Schwartz, Jesse 0 0 0 0 +1	16 Connor Hurley 1 0 0 1 +1	Three stars:	11 Ronan, Corey	1 0 1 2 -1	11 Cal Burke	0 0 2	2 0	1. Anders Bjork
18 Kalter, Max 0 0 1 1 +1	18 Jake Evans 3 2 4 9 -1	1. Huska, Adam	13 Masonius, Joseph	1 0 3 4 -2	12 Felix Holmberg	1 0 1	2 0	2. Connor Hurley
19 Richardson, Eva 0 0 2 2 +1 20 Newpower, Wyat 1 1 0 2 +2	19 Mike O'Leary 0 0 1 1 0 21 Joe Wegwerth 1 1 1 3 0	2. Letunov, Maxim	16 El-Mir, Karl	1 0 0 1 -3	<u>15</u> Andrew Oglevie		0 +1	3. Dennis Gilbert
20 Newpower, Wyat 1 1 0 2 +2 22 Howell, Justin 1 0 0 1 +1	21 Joe Wegwerth 1 1 1 3 0 22 Andrew Peeke 1 0 0 1 -1	3. Thompson, Tage	17 Schwartz, Jesse	0 1 0 1 -1	16 Connor Hurley	0 0 1	1 +3	
23 Ojantakanen, Ka 1 1 2 4 -2	22 Andrew Peeke 1 0 0 1 -1 24 Luke Riplev 1 0 0 1 -1	Officials:	18 Kalter, Max	2 0 0 2 -3	18 Jake Evans	2 2 0	4 +1	Officials: Referee:Stephen McInchak
24 Freeman, Benja 1 0 0 1 0	25 Dylan Malmouist 1 1 2 4 +1	Referee:Stephen McInchak	19 Richardson, Evan	1 0 1 2 -3 0 0 1 1 0	19 Mike O'Leary		1 0 5 0	Referee:Kevin Keenan
27 Letunov, Maxim 3 1 2 6 -1	26 Cam Morrison 0 3 1 4 -1	Referee:Kevin Keenan	20 Newpower, Wyatt 22 Howell, Justin	0 1 1 1 0	21 Joe Wegwerth 22 Andrew Peeke	2 1 2 0 1 0	1 +2	Linesman:Robert Shintani
28 Morgan, Brian 1 1 0 2 +2	27 Bobby Nardella 0 1 0 1 -2	Linesman:Robert Shintani	22 Howell, Justin 23 Ojantakanen, Kasper	0 0 0 0 -1	22 Andrew Peeke 24 Luke Ripley	1 0 0	1 +2	Linesman:Tommy George
29 Thompson, Tage 1 1 0 2 -1	28 Jack Jenkins 0 2 0 2 -2	Linesman:Tommy George	24 Freeman, Benjamin	1 0 2 3 0	25 Dylan Malmquis		0 +3	
T TEAM 0 0 0 0 0	T TEAM 0 0 0 0 0		27 Letunov, Maxim	1 0 1 2 0	26 Cam Morrison	0 3 0	3 +1	
1 Creel, Tanner	32 Cale Morris (28 Morgan, Brian	1 0 1 2 0	27 Bobby Nardella	2 2 3	7 +1	
31 Nichols, Rob dnp	33 Chad Katunar dnp		29 Thompson, Tage	1 1 0 2 0	28 Jack Jenkins	0 2 1	3 0	
Totals 11 5 9 25 +5	Totals 14 21 14 49 -6		TM TEAM	0 0 0 0 0	TM TEAM	0 0 0		
			1 Creel, Tanner	dnp	32 Cale Morris	dnp		
	GOALTENDERS		30 Huska, Adam	dnp	33 Chad Katunar	dnp		
## UCONN Dec Min GA 1	L 2 3 Saves ## Notre Dame Dec	Min GA 1 2 3 Saves	Totals	12 6 14 32 -20	Totals	12 12 15	39 +20	
		59:21 3 9 5 7 21						
	EMPTY NET	0:39 1 0 0 0 0			GOALTI	ENDERS		
			## UCONN	Dec Min GA	1 2 3 Saves	## Notre Dame	Dec	Min GA 1 2 3 Saves
	PENALTY SUMMARY		31 Nichols, Rob	L 60:00 6 11	11 11 33	40 Cal Petersen	W	60:00 2 12 6 12 30
Prd Player Team MinOffense 1st Gendron, Miles Uconn 2.Holding	Time Prd Player Team M 05:42 PP 3rd Oiantakanen, Kasperi Uconn 2				PENALTY	IMMARY		
1st Bobby Nardella ND 2.Holding		Tripping 09:32 PP						
2nd Newpower, Wyatt Uconn 2.Boarding	05:52 PP 3rd Gendron, Miles Uconn 2		Prd Player	Team MinOffense		Prd Player	Team M	
2nd Thompson, Tage Uconn 2.Elbowing	10:29 PP		1st Ojantakanen, Kasperi 1st Luke Ripley	Uconn 2.Interference ND 2.Cross-Checking	03:36 PP 10:37 PP	3rd Mike O'Leary	ND	2.Interference 13:18 PP
Win-Huska, Adam (1-1-1). Loss-Cal	Potorson (3-3-1)			-				
win-nuska, Audin (1-1-1). Loss-Cal	receisen (J=J=1).		Win-Cal Petersen (4-3	3-1). Loss-Nichols, Rob (2	-1-2).			
	Deferred	signature						
	Referees	signature					Referee's	signature

- F

Hock UCONN vs #6 Notre

Page 20 | 2016-17 Box Scores

Hockey Game Box Score (Final) #9 Notre Dame vs Northeastern (Nov 12, 2016 at Boston, Mass.)

Notre Dame (5-3-1, 2-1-1 HEA) vs. Northeastern (3-4-3, 0-3-1 HEA) Date: Nov 12, 2016 • Location: Boston, Mass. • Arena: Matthews Arena Attendance: 3511 • Start time: 7:00pm • End time: 9:20pm • Total time: 2:20

	Prd	Time	Team			red I				As	isists			/is. on i				e on ice	Goa	ls by	Peri	od			
	1st	08:57	NU	PP	Siku	ıra, E)ylan/	4				tte, Adam/7		28,11,4,	.3		9,8,4	,12,14	Tea	n	1	2		Tot	
	2nd	02.23	ND	PP	1		iross/					, Jeremy/3			10.5	~	10.5		ND		0	2	3	5	
-	2na	02:23	ND	PP	Jora	ian c	pross/	4				s Bjork/10 w Oglevie/8		8,10,15,	18,4	ь	16,5,	12,14	NU		1	1	0	2	
	2nd	15:57	NU	PP	Asto	on-R	eese.	Zach/6				ns, Eric/3		22,24,4	28		12.2	0,4,8,9	Ch -		0				
							,	, -				Jeremy/4					,	.,.,.,.		ts by					
	2nd	18:06	ND	EV	And	rew	Oglev	ie/5		Ja	ke Ev	/ans/7		15,18,4,	26,3	5	26,4,	8,9,20	Tea ND	n	9	2	3 12	<u>Tot</u> 28	
												Gilbert/4							NU		12	9	4	25	
	3rd	08:54	ND	EV	Carr	n Ma	rrison	/3				Gilbert/5		26,4,18,	15,3	5	9,8,2	0,13,4				5	-		
	3rd	13:48	ND		le lue		ins/3				ke Ev	/ans w Oglevie/9		18,4,3,1			0.5.2	6,14,8	Pov	ver Pl	av G	ioals-	Att (Sh)	
۰.	JIU	13.40	ND	LV	Jake	: LVd	115/5					lorrison/4		10,4,3,1	5,20	,	3,3,2	0,14,8	Pro		·	ND			NU
	3rd	14:55	ND	EV	And	rew	Peeke	/1				Bjork/11		22,10,2	5,3,1	8	19,1	6,5,14,12	1st 2nd			0) 0-0			1-1 (5
										Bo	bby	Nardella/4							2nd 3rd			1-1 (2 0-1 (0		- i	1-3 (3)-0 (0
																			Tot			1-2 (2			2-4 (8
								TEAN	A SUM	MA	RY												Ì.,		
1		e Dame		1	2	3	Tot	+/-				Northeastern		1	2	3	Tot	+/-	Pen	alties	-Mi	ND ND	by F	rd	NU
3		lan Gross		0	1	1	2	+4				Owens, Trevor		0	0	0	0	0	1st	-		1-2			0-0
5		nis Gilbe / Dello	π	0	1	0	1	+3			4 5	Davies, Jeremy Shea, Ryan		2	0	0	2	-2 -2	2nd			3-6			1-2
2		/ Dello /son Cool	k	1	1	0	2	0			27	Snea, Kyan Picking, John		1	1	0	1	-2	3rd			0-0			1-2
, 10		ers Biork		1	1	2	4	+1				Gaudette, Adan		3	2	0	5	-3	Tot	al		4-8			2-4
1		Rurke		Ô	0	0	0	0				Sikura, Dylan		1	0	1	2	-3	The	ee sta					
12	Felix	< Holmbe	rg	ō	ō	ō	ō	ō				Aston-Reese, Za	ch	ō	1	1	2	-1		ndrev		lovio			
15	And	rew Ogle	vie	0	1	1	2	+3				Lerario, Biagio		0	1	0	1	-1		nders					
16		nor Hurle	ey .	0	0	1	1	0				Cockerill, Garre		1	2	0	3	-2	3. Ji	ke Ev	/ans				
18		Evans		0	0	1	1	+4				Collier, Brendar		0	1	1	2	-1							
19		e O'Leary		1	0	0	1	0				Filipe, Matt		0	0	0	0	0		cials:					
		Wegwert		0	0	0	0	0				Griffin, Lincoln		1	0	0	1	-1		eree:J					
22		rew Peek Ripley	œ	0	0	2	2	+1				Williams, Eric Pond, Tanner		0	0	0	0	-2		smar				,	
25		in Malmo		0	0	0	0	+1				Jamieson, Mike		0	0	0	0	0		smar					
25		n Morriso		2	1	1	4	+1				Schule, Patrick		1	0	0	1	0		ne tin				Your	ng
27		by Narde		1	ò	1	2	0				Rosenthal, Rvar		1	ŏ	ŏ	1	-2	Sco	rer:M	latt H	loude	2		
28	Jack	Jenkins		2	0	2	4	Ó			29	Cecere, Garrett		1	0	0	1	0							
īN	TEA	м		0	0	0	0	0				Totals		12	9	4	25	-20							
		Morris			inp																				
33		d Katuna	r		Inp	10																			
	Tota	als		9	7	12	28	+20																	
												GOALT	END	ERS											
H	Notr	re Dame			Dec		Min	GA	1	2	3	Saves	**	North	east	ern		D	ec Min	G	A	1	2	3	Sav
0	Cal	Peterse	n		W		60:00	2	11	8	4	23	41	Ruck,	Rya	n			L 54:51	1	5	9	5	8	2
														EMPT	YN	ΕT			0:04		0	0	0	0	
													1	Theut	, Jal	ĸe			5:05		0	0	0	1	
												PENALTY													
rd st	Play	yer e Evans			Feam ND	N	2.Hop				Tir 07	-41 PP	Prd 2nd	Player Luke R		_		Team ND	MinOffens 2.Hitting		Rehi	nd	Tim 13:		PP
nd		e Evalis ule, Patric	k		NU		2.Elbo					:43 PP	2nd	Tory D				ND	2.Hitting	From			14:	44	PP
nd	Dyla	an Malmq	uist		ND		2.Elbo	wing			04	:46 PP	3rd	Davies		smy		NU	2.Hooki	g			19:	26	PP
Ni	n-Ca	Peter	sen (5-	3-1).	Los	s-R	uck.	Ryan	(3-4-3	3).															
				/.			. ,			Ť.,															
																		Poforo	e's signat	uro					

Notre Dame (5-3-2, 2-1-1) vs. Northeastern (3-4-4, 0-3-2) Date: Nov 13, 2016 • Location: Boston, Mass. • Arena: Matthews Arena Attendance: 1444 • Start time: 3:00 pm • End time: 4:28 pm • Total time: 1:28 Vis. on ice Home on ice Prd Time Team Scored by Assists Goals by Period 1 2 Tot 0 0 0 0 0 0 Team ND NU TEAM SUMMARY Notro Dame Notro Dame Notro Dame Section 2010 Section Intervention 9 Northeastern 4 Desers, lie norty 4 Desers, lie norty 4 Desers, lie norty 5 Desers, lie norty 7 Peking, lohn 8 Gaudette, Adam 9 Sikura, Dydan 11 Schechter, Jake 12 Aston-Reses, Zach 13 Learno, Biagio 14 Cockenil, Garrett 15 Cockenil, Garrett 16 Coller, Riendant 17 Filipe, March 18 Goden, Garrett 19 Griffin, Lincolin 10 Williams, Fric 20 Desers, Garrett 14 Fuck, Kyan #_____3 4 Shots by Period 1 2 Tot 10 12 22 7 9 16 Team ND NU Powe Prd 1st wer Play Goals-Att (Sh) d ND t 0-2 (2) d 0-2 (0) tal 0-4 (2) NU 0-1 (1) 2nd Total 0-2 (1) 0-3 (2) Penalties-Minutes by Prd Prd ND 1st 2-4 2nd 2-4 Total 4-8 NU 4-8 2-4 6-12 Three stars: 1. Theut, Jake 2. Cal Petersen 3. Gaudette, Adam dnp 33 Chad Katunar Totals dnp 10 12 0 22 0 dnp 7 9 0 16 41 Ruck, Ryan Totals 0 Officials: Referee:Thomas Fyrer Referee:Geoffrey Miller Linesman:Nicholas Briganti Game timekeeper:Tom Young Scorer:Matt Houde GOALTENDERS ## Notre Dame 40 Cal Petersen EMPTY NET Min GA 39:52 O 0:08 O ## Northeastern 1 Theut, Jake 1 2 7 9 0 0 Saves 16 0 Dec Min GA 1 2 Saves T 40:00 0 10 12 22 PENALTY SUMMARY Prd Player 1st Filipe, Matt 2nd Jake Evans 2nd Davies, Jeremy 2nd Connor Hurley 2nd Cockerill, Garree Prd Player 1st Anders Bjork 1st Filipe, Matt 1st Tory Dello 1st Lerario, Biagio 1st Williams, Eric Time 00:35 00:35 08:57 PP 11:25 PP 12:22 PP 2.Diving 2.Tripping 2.Interference 2.Holding The Stick 2.Interference 2.High Stick 2.Interferen 2.Hooking 2.Hooking 2.Tripping Time 19:20 PP 01:10 PP 02:04 PP 10:38 PP 20:00 PP NU ND NU ND NU ND NU NU Notre Dame-Cal Petersen (5-3-2). Northeastern-Theut, Jake (0-0-1). Referee's signature

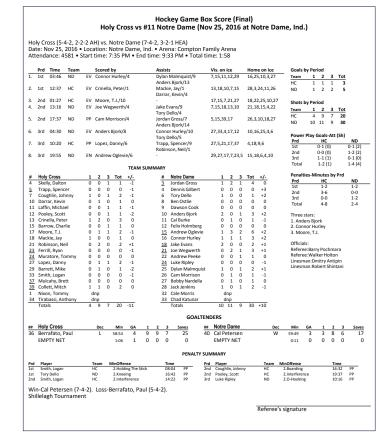
tend time: 9:35 PM • End time: 9:35 PM • Total time: 2:00 Prict Team Scored by Asists Vis. on Le Home on Le Colspan="2">Colspan="2">Colspan="2" 13 to 03.5 UML EV Smith, CJ/8 Gavardh, John, Ya 19,25,25,7 25,16,15,45 Total Total 1 2 3 Tot 2nd 01:46 UML EV Smith, CJ/8 Gavardh, John, Ya 18,92,127,4 28,24,16,116 Total Total 1 2 3 Tot 2nd 06:18 ND EV Connor Hurley/2 Ogala Mater, Nick, 3 18,92,127,4 28,12,82,46,211 No 1 2 3 Tot 2nd 17.56 UML EV Sambardella, Joe/11 19,53,25,29 16,18,24,6,21 No 7 8 8 23 Tota : /r Gavarda foras 1 2 7 8 7 8 7 8 8 23 7 7 8 2 3 7 7 8 2 3 7 7 8 2 3 7 7 8												-2-1 HEA) Compton F	an	ilv Ar	ena										
1st 0.035 UML EV Smith, C1/8 Edwardh, John/7 25,16,15,24,6 Tut 1 2 3 Tut 1 2 3 Tut 1 2 3 Tut 2nd 01:46 UML EV Lohin, Ryan/3 Sambardella, Joe/11 16,25,3,25,2 25,15,3,15,4 No 0 1 0 1 0 1 1 1 2 3 Tot Join Managarity/6 5,25,3,21,3 16,35,3,15,4 No Voits by Period 2nd 13:44 UML EV Compreduction Gambardella, Joe/11 19,53,25,29 16,18,24,6,21 Voits by Period No 7 8 23 16,12,26,21 Voits by Period No 7 8 8 23 16,12,26,21 Voits by Period No 7 8 8 23 16,12,26,21 Voits by Period No 7 8 8 23 16,12,46,21 No No 7 8 8 23 10,12,12,13,12 24 10,12,12 0,4 10,12,12 0,4 10,12,12 0,4 1																									
Arthological Biological Bio																			Goa	ls by	Perio	bd			
And 0.1.46 UML EV Lohin, Ryan/3 Master, Nick/3 18,92,12,5,4 28,24,15,11,6 ND 0 1 0 1 2nd 06:18 ND EV Connor Hurley/2 Drian Manquist/6 5,25,3,29,19 16,55,3,15,4 28,24,15,11,6 ND 0 1 0 1	. 1st	00:35	UML	EV	Smit	:h, C	J./8						1	19,29,5,	25,7		25,16	,15,24,6							
1nd 06:18 ND EV Connor Hurley/2 Dylan Mainquist/6 52.53,29,19 16.55,3,15,4 Hord Tame 1 2 3 Tot 1 1 1 2 3 Tot 1 1 1 1 3 3 Tot 1 1 1 1 1 1 1 1 1 1 3 3 Tot 1 1 1 1 3 3 Tot 1 <th1< th=""> 1 <th1< th=""> 1 1 <th1< td="" th<=""><td>. 2nd</td><td>d 01:46</td><td>UML</td><td>EV</td><td>Lohi</td><td>n, R</td><td>γan/3</td><td></td><td></td><td>Mas</td><td>ter, N</td><td>lick/3</td><td></td><td>18,9,21,</td><td>25,4</td><td></td><td>28,24</td><td>1,16,11,6</td><td></td><td>-</td><td></td><td></td><td></td><td></td><td></td></th1<></th1<></th1<>	. 2nd	d 01:46	UML	EV	Lohi	n, R	γan/3			Mas	ter, N	lick/3		18,9,21,	25,4		28,24	1,16,11,6		-					
2 And 13:44 UML EV Campbell, Evan/1 Witton, Comino/3 8.17,255,312,2 25,15,3,16,4 Uml 11 11 31 38 3 rd 17.55 UML EN Smith, C.1/9 Gambardella, Joe/11 19,5,3,25,29 16,18,246,621 NO NO 8 8 23 UMass Lowell 1 2 3 Tot 4/- 3 10 3 3 3 3 3 3 3 3 4 3 3 3 5 3 4 3 3 3 5 3 6 23 10 11 11 3 3 5 6 23 10 10 11 11 3 3 6 23 11 10 11 11 11 11 11 11 11 10 11 11 11 11 10 10 10 10 10 10 10 10 10 10 10 10 10 10 10 10 10 10 10 <	2nd	d 06:18	ND	EV	Conr	nor	Hurley	/2		Dyla	n Ma	lmquist/6	1	5,25,3,2	9,19		16,25	,3,15,4							
Hough, Gage/2 UNIT 1 1 1 3 3 Some of the second s	2nd	13:44	UML	EV	Cam	pbe	II. Evai	n/1					;	3.17.25.	3.12		25.15	.3.16.4							
TEAM SUMMARY Prover Play Gasis Att (5h) UMass Lowell 1 2 3 Tot 4/- # Note Dame Note Note Note Tanko, Tormay, Christ 0 0 0 0 0 0 1 1 1 4 Densis Gilbert 0 2 3 Tot 4/- 2 3 Tot 4/- 2 3 0	3rd	17:56	UML	EN	Smit	h. C	J./9	,																	
Utass Lowell 1 2 3 Tot 4/. Parks, forming 0 1 0 0 1 0 0 1 0 0 1 1 0 1 1 0 1 1 0 1 1 0 1 1 0 1 0 1 0 1 0 1 0 1 0 1 0 1 1 0 1 <th1< th=""> <th1<< td=""><td></td><td></td><td></td><td></td><td></td><td>, .</td><td></td><td>TEAM</td><td>SUM</td><td></td><td></td><td></td><td></td><td></td><td>-,</td><td></td><td></td><td>,_ ,,,,</td><td></td><td>er P</td><td></td><td></td><td></td><td>(Sh)</td><td></td></th1<<></th1<>						, .		TEAM	SUM						-,			,_ ,,,,		er P				(Sh)	
Panico, Tommy 0 0 0 0 0 0 0 0 0 0 0 0 0 0 0 0 0 1 1 2 3 0 2 0 2 0 2 0 0 0 0 0 0 1 0 1 1 0 1 1 0 1 1 0 1 1 0 1 1 0 1 1 1 1 <th1< th=""> 1 1 <t< td=""><td>1 M</td><td>lass I ama</td><td></td><td>1</td><td>,</td><td>3</td><td>Tot</td><td></td><td>30.01</td><td></td><td></td><td>tre Dame</td><td></td><td>1</td><td>,</td><td>3</td><td>Tot</td><td>*/-</td><td></td><td></td><td></td><td></td><td></td><td></td><td>ND 0-1 (1</td></t<></th1<>	1 M	lass I ama		1	,	3	Tot		30.01			tre Dame		1	,	3	Tot	*/-							ND 0-1 (1
Kapla, Michael 0 0 1 1 1 4 Dennis Gilbert 0 2 0 3rd 0 2 0 3rd 0 0 1 1 1 1 6 Total 0 0 1 1 1 0 1 1 1 0 1 1 0 1 1 0 1 0 1 0 0 0 1 0 0 1 0 1 0 1 0 1 0 1 0 1 <th1< th=""> 1 <th1< th=""></th1<></th1<>																									0-1 (1
Cambradelia, Joe 1 0 2 1 8 Ben Ostile 0 1 <td></td> <td></td> <td></td> <td></td> <td>Ó</td> <td></td> <td>1</td> <td></td> <td></td> <td>4</td> <td></td> <td></td> <td></td> <td></td> <td></td> <td></td> <td></td> <td></td> <td>3rd</td> <td></td> <td>0</td> <td>)-2 (5</td> <td>5)</td> <td></td> <td>0-2 (2</td>					Ó		1			4									3rd		0)-2 (5	5)		0-2 (2
Mueller, Tyler 1 0 0 1 4 9 Dawson Cook 1 0 0 1 0 Pridition-Munice by Prid Muster, Nick 0 0 2 2 1 1 0 1 0 1 0 1 0 1 0 1 0 1 1 1 0 1 1 1 0 0 0 0 0 0 1								+1											Tot	al	0	-5 (1	2)		0-4 (6
Campbell, Evan 0 2 1 10 Anders Ngok 1 0 1 <th1< th=""> <th1< th=""></th1<></th1<>																			Bon	altio	Alia	wtor	hu	Drd	
Camilgon, Learning 0 0 0 1 <th1< th=""> 1 <th1< th=""></th1<></th1<>																				aiue				riu	ND
i hough, Gage 0 1 0 1 1 -1 1 2 3 0 1 -2 3 0 0 0 0 0 0 1 1 -1 3 3 3 3 0 0 000vski, Byrn 2 0 2 4 0 0 1 1 2 3 0 1 1 1 3 3 3 0 0 0 0 0 0 0 -1 1 1 3 3 -3 1 0 0 1 0 0 1 2 3 0 0 1 1 1 0 0 0 0 0 0 0 0 0 0 0 0 0 0																							-		1-2
Dimovski, Rjenn 2 0 2 4 0 1/1 1/1 1/3 3 3/3 <td></td> <td>2-4</td>																									2-4
0 O'Nell, Colin 0 1 2 3 0 18 Jake Evans 0 0 0 -1 Three stars: UNION, Conno 0 0 0 0 1 0 1 0 1 Three stars: Lohin, Nyan 0 2 2 4 1 1 0 2 -1 1.5mith, C.I. Simth, C.I. 3 2 2 7 +1 22 Andrew Neekes 1 1 0 2 -1 1.5mith, C.I. Winker, James 0 0 0 0 0 0 0 0 -3 3. Wall, Tyler Zank, Dylan 1 0 2 +1 2.7 Bobby, Natchia 0 <td< td=""><td></td><td></td><td></td><td></td><td></td><td></td><td></td><td></td><td></td><td></td><td></td><td></td><td></td><td></td><td></td><td></td><td></td><td></td><td></td><td></td><td></td><td></td><td></td><td></td><td>3-6</td></td<>																									3-6
L Wilson, Connor 0 1 1 10 0 Three stars: 1.5mith, C. 5 Smith, C.J. 3 2 7 4 22 10eV Reventh 1 0 2 0 2. 3.3Wall, Tyler Kamas, Jake 1 0 1 2 1 22 Andrew Peeke 1 0 0 0 2. 3.3Wall, Tyler Goranson, Mattan 1 0 1 2 21 Severation 0 0 0 2 3 0 2 3 0 0 0 0 0 1 1 1 1 1 1 1 1 1 1 1 1 1 1 1 1 1																			Tot	31		5-10			6-12
Lohn, Ngan 0 2 2 4 4.1 2.1 2.0V Wegwerth 1 1 0 2 -1 1.5mith, C.1 Smith, C., James 0						0		+1								0			Thre	o ct-					
9 mith, C.i. 3 2 2 7 4.1 2.2 Andrew Pecke 1 1 0 2. Canadrating, oe Minider, James, Jake 1 0 0 0 0 0 3. Wall, Tyler Kamrass, Jake 1 1 0 2 -3. Officials: Gornsson, Mattas 1 0 0 2 -3. Officials: Gornsson, Mattas 1 0 1 -1. -7. Sobby Nardella 0																									
Mindler, James 0 3 3 Wall, Tyler 2 Znk, Dylan 1 0 2 1 2 2 Dylan Multraguts 0 2 2 1 0 2 3 0 0 0 0 0 0 1 1 1 2 1 2 3 0 <) Sm	hith, C.J.		3	2	2	7	+1		2				1	1	0	2	0				la. Jo	e		
S ank, Dylan 1 0 2 4.3 76 Cam Morrison 0 <th0< t<="" td=""><td></td><td></td><td></td><td></td><td></td><td></td><td></td><td></td><td></td><td></td><td></td><td></td><td></td><td></td><td></td><td></td><td></td><td></td><td>3. W</td><td>all, 1</td><td>yler</td><td></td><td></td><td></td><td></td></th0<>																			3. W	all, 1	yler				
i Gonaros, Mattas 1 0 0 1 1 0 27 Bobby Nardella 1 0 2 3 3 0 Edwardh, John 0 1 1 1 2 4 Téchavardh, John 0 1 2 4 Téchavardh, John 0 1 2 4 Lernherg, Chris drip I dernherg, Chris drip Hernherg, Ch			e	1	0								t												
Education, journalistic of the state interview of the state intervie																									
M TEAM O <th< td=""><td></td><td></td><td></td><td></td><td></td><td></td><td></td><td></td><td></td><td></td><td></td><td></td><td></td><td></td><td></td><td></td><td></td><td></td><td></td><td></td><td></td><td></td><td></td><td></td><td>it</td></th<>																									it
D Clearly, San drog D Clearly, San drog D Clearly, San drog D Clearly, San drog D Clearly, San D Clearly, San<			n																						
UMD UMD <td></td> <td></td> <td></td> <td></td> <td></td> <td>0</td> <td>0</td> <td>0</td> <td></td> <td></td> <td></td> <td></td> <td></td> <td></td> <td></td> <td>0</td> <td>0</td> <td>0</td> <td></td> <td></td> <td></td> <td></td> <td></td> <td></td> <td></td>						0	0	0								0	0	0							
Totals 11 13 35 +15 GOALTENDERS GAALTENDERS Wall, Tyler W 59:21 1 7 7 8 23 -15 UMass Lowell Dec Min GA 1 2 3 Sevet # Notro Dame Dec Min GA 1 2 3 Sevet # Notro Dame Dec Min GA 1 2 3 Sevet # Notro Dame Dec Min GA 1 2 3 Sevet # Notro Dame Dec Min GA 1 2 3 Sevet # Notro Dame Dec Min 0 <td></td>																									
UMass Lowell Dec Min GA 1 2 3 seves # Notro Dame Dec Min GA 1 2 3 seves Wall, Tyler W 59:11 1 7 7 8 22 40 Call Petersen L 59:50 3 10 9 12 EMPTY NET 0:39 0 0 0 0 EMPTY NET 10:0 0 0 0 Flager Team MinOffense Time PENALTY SUMMARY 10:0<			IIIS			13	35	+15		3						8	23	-15							
Wall, Tyler W 5:21 1 7 7 8 22 40 Call Pletreen L 5:9:0 3 10 9 12 EMPTY NET 0:39 0 0 0 0 0 0 EMPTY NET 0:10 1 0 0 0 0 PENALTY SUMMARY PENALTY SUMMARY Penalty Team Micoffense Time Micoffense Time 5 Smith, C.J. UML 2.58abring 12:35 PP 3rd Campbel, Evan UML 2.78opring 06:17 d Andree Peeke ND 2.Roughing 01:32 PP 3rd Debeykwerth ND 2.8aording 07:36 PP 3rd Debeykwerth ND 2.8aording 07:36 PP 3rd Babeykwerth ND 2.8aording 07:36 PP 3rd dameyerth ND 2.8aording 11:34 PP 3rd Secharing UML 2.8aording 11:34 PP </td <td></td> <td>GOALT</td> <td>INC</td> <td>ERS</td> <td></td>												GOALT	INC	ERS											
EMPTY NET 0.39 0 0 0 0 EMPTY NET 0.10 1 0 0 0 PENALTY SUMMARY PENALTY SUMMARY PENALTY SUMMARY Tem MioDffersize Time MioDffersize			ell										**												Sav
PENALTY SUMMARY 9 Payer Team MinOffense Time Pd Payer Team MinOffense Time 5 Smith, C.J. UML 2 Stashing 12:05 PP 3rd Campbell, Evan UML 2 Tropping 06:17 0 John Malmingki ND 2.1 Tripping 01:32 PP 3rd Deckreperth ND 2.8 banding 07:36 PP d Andrew Peeke ND 2.8 carding 01:52 PP 3rd Backbey/Mardella ND 2.5 banding 07:36 PP G Labute ND 2.1 interference 17:04 PP 3rd Strawn ND 2.5 banding 11:54 PP G Labute ND 2.1 interference 17:04 PP 3rd Former, Chris UML 2.4 banding 11:54 PP G Labute ND 2.1 interference 17:04 PP 3rd Former, Chris UML 2.4 booking 15:56 PP Lobish, Npm UML					vv								чU					L							-
J Player Team MinOffense Time Pd Player Team MinOffense Time Smith, Cl.rn, UML 2 Stahling 1205 PP 3rd Campbal, Livan UML 2 Tripping 06:17 Opin Malmych ND 2 Inpiping 123:05 PP 3rd Campbal, Livan UML 2 Elsoarding 06:17 d Andres Peele ND 2 Acaging 015:2 PP 3rd Odoby Narelia ND 2 Stauring 07:36 PF d Andres Peele ND 2 Acaging 01:52 PP 3rd Staboy Narelia ND 2 Stauring 07:36 PF d Andres Peele ND 2 Stauring 11:24 PP 3rd Ide Staws ND 2 Stauring 11:54 PP d Links Hyan UM 2 Stauring 12:04 PP 3rd Ide Staws ND 2 Stauring 15:56 PP Linkin, Ryan UML 2 Tropping 02:28 PP 3rd F	LIV						0.35	0	0	0	0					. '			0.10		1	0	0	0	
Smith, C.J. UML 2 Stashing 12:05 PP 3rd Campbell, Evan UML 2.716pring 06:17 Opkin Malmingki ND 2.716pring 15:30 PP 3rd Jee Wegweth ND 2.8banding 06:17 d Andrew Pecket ND 2.8banding 01:52 PP 3rd Jee Wegweth ND 2.8banding 07:36 PP d Smith, Oyan UML 2.1mefreterete 15:01 PP 3rd Jake Homos ND 2.8banding 11:54 PP 3rd Jake Homos ND 2.8banding 11:54 PP 3rd Jake Homos ND 2.8banding 11:54 PP 3rd Fammers ND 2.8banding 11:54 PP 3rd Fammers ND 2.8banding 11:54 PP 3rd Fammers ND 2.3banding 11:54 PP 3rd Fammers ND 2.3banding 11:54 PP 3rd Fammers ND 2.3banding	4 124	mar			[ear		inOff-				Time							Tear	MinOfferr				T		
Dylan Marquist ND 2.Tripping 19:30 PP 3rd Dee Wegwerth ND 2.Backfing 06:17 d Andrew Peek ND 2.Googling 01:52 PP 3rd Deb/syndredia ND 2.Stashing 07:36 PP d Zink Dylan UML 2.Interference 150.1 PP 3rd Jake Funst ND 2.Backfing 11:54 PP d Call Burke ND 2.Interference 150.1 PP 3rd Jake Funst ND 2.Backfing 11:54 PP d Call Burke ND 2.Interference 150.1 PP 3rd Jake Funst ND 2.Backfing 11:54 PP d Call Burke ND 2.Interference 17:04 PP 3rd Formey, Chris UML 2.Hooking 18:56 PP d Call Burke ND 2.Tripping 02:28 PP 3rd Formey, Chris UML 2.Hooking 15:56 PP	Sr	nith, C.J.				~						PP			ell, E	van						_			
5 Zink, Dylan UML 2. Interference 150.1 PP 3rd Jake Évans ND 2.Baarding 11:54 PP G Cal Burke ND 2.Interference 17:04 PP 3rd Forney, Chris UML 2.Hooking 18:56 PP I. Lohin, Ryan UML 2.Tripping 02:28 PP							2.Tripp	ing						Joe We	gwei	rth			2.Boardii	ng					
d Cal Burke ND 2.Interference 17:04 PP 3rd Forney, Chris UML 2.Hooking 18:56 PP i Lohin, Ryan UML 2.Tripping 02:28 PP			e													ella									
d Lohin, Ryan UML 2.Tripping 02:28 PP																ie .									
(in-Wall Tyler (8-2-1) Loss-Cal Petersen (5-4-2)														. arrieg	,	-		2.712		•			10.		
	′in-V	Vall, Tyle	er (8-2-	1). L	OSS-	Cal	Pete	rsen (5	5-4-2).															

#5 UMas IMass Lowell (8-4 Date: Nov 18, 20: Attendance: 4653	1-2, 4 16 ∙ L	-2-0 H ocatior	EA) v n: No	s. N tre l	otre Dan	e D ne,	Ind. • Are	2, na	3-2- : Coi	1 H mp	HEA	l) 1 Fa	mily A	ren		e Da	me	e, 1	[n	d.)
Prd Time Team	Sco	ored by			As	sis	ts	、	/is. o	n ia	e	Hor	ne on i	ce	Goa	ls bv	Peri	od		
. 2nd 03:33 ND		ders Bjo	rk/8		Bo	bby	Nardella/5		,4,16				,16,22,25		Tean			3 1	ot	
							or Hurley/9								UML	0	1	0	1	
. 2nd 10:24 UML	EV Hau	usinger,	Kenny	//2			ass, Jake/4 r, Nick/4	2	21,10,	9,2	5,3	11,28	,26,22,27		ND	0	3	1	4	
. 2nd 13:16 ND	EV And	drew Pe	eke/2				Nardella/5		1 10	26	97	22.	27,10,9	8						
. 210 15.10 ND	LVAN	newre	ENC/2				s Biork/12	1	.1,10,	20,	5,7	22,1	.,10,5	.0	Sho	ts by	Peri 2			
. 2nd 16:52 ND	EV Bob	oby Nard	della/3				enkins/1	2	10,26,2	21,18	3	27,28	,11,22,26		UMI	<u>6</u>	7		22	
							urke/2								ND		21			
. 3rd 08:22 ND	EV Dav	wson Co	ok/1				w Peeke/2 Jrke/3	1	.2,16,	25,	3,9	9,22,	11,28,27			-				
					Ca	I DI	лгке/ з												5-A	tt (Sh
			ТЕАМ	SUM		RY									Prd		UM		_	ND
≠ UMass Lowell	1 2	3 Tot	. /				Notre Dame		1	2		Tot	. /		1st 2nd)-2 ()-2 ()-1 (0))-1 (4)
Panico, Tommy	0 0	1 1	-2				lordan Gross		0	2	0	2	0		3rd)-2 (-2 (0
Kapla, Michael	0 1	1 2	0		4		Dennis Gilber	t	0	0	0	õ	0		Tota)-6 (-4 (4)
Forney, Chris	0 0	0 0	-1		ē		Tory Dello		Ő	Õ	Ō	Ō	0		_					
Gambardella, Jo	0 0	0 0	-1				Ben Ostlie		0	0	0	0	+1		Pen		-Mir		s b	y Prd ND
Mueller, Tyler	0 0	0 0	-1		9	, i i i i i i i i i i i i i i i i i i i	Dawson Cook		0	0	1	1	+2		1st		1-2			3-6
Campbell, Evan	1 1	0 2	0				Anders Bjork		1	2	0	3	+2		2nd		1-2			1-2
Master, Nick 0 Hausinger, Kenn	1 0	0 1	-1				Cal Burke Andrew Oglev	d a	0	5	1		+1		3rd		2-4			3-17
2 Hough, Gage	1 1	1 3	-1				Connor Hurle		1	0	0	2	+1		Tota	d i	4-8			7-25
5 Dmowski, Rvan	2 1	1 4	0				Jake Evans	Y	0	3	1	4	0		Three	e star				
6 O'Neill, Colin	0 0	1 1	-2				Joe Wegwerth	n i	Ő	3	0	3	0			obby I		ella		
7 Wilson, Connor	0 0	0 0	0				Andrew Peeke	е	1	1	1	3	+3		2. Ai	nders	Bjor	k		
.8 Lohin, Ryan	0 0	0 0	-1				Luke Ripley		0	0	1	1	0		3. Ai	ndrew	Pee	ke		
9 Smith, C.J. Kamrass, Jake	1 0 0 1	0 1 2 3	-1				Dylan Malmqu Cam Morrisor		1	1	0	2	+1		Offic	in la i				
5 Zink, Dylan	0 0	2 3	-1				Bobby Nardel		0	1	0	1	+3				eter	Schl	itte	nhard
6 Goransson, Matti	0 0	0 0	-2				lack lenkins	Id	0	1	2	3	+1		Refe	ree:Ja	mie	Koh	ars	ki
9 Edwardh, John	0 1	0 1	0				Bo Brauer		0		0	0	0			sman:				
TEAM	0 0	0 0	0		3	32	Cale Morris		d	np					Lines	sman:	Kevi	n Br	iga	nti
0 Cleary, Sean	(3		Chad Katunar		- 1											
Totals	67	9 22	-15				Totals		6 3	21	7	34	+1							
							GOALTE	N	DERS											
# UMass Lowell	Dec	c Min	GA	1	2	3	Saves a	##	Notre	Dan	ne		De	ec	Min	GA	1	2	3	Saves
3 Wall, Tyler		48:22	4	6	18	1	25	40	Cal P	ete	erse	n	V	/ 6	50:00	1	6	6	9	21
1 Hernberg, Chris	L	11:36	0	0	0	5	5													
EMPTY NET		0:02	0	0	0	0	0													
							PENALTY S													
rd Player st Dennis Gilbert	Tean ND	n MinOff	ense erferen	~~~		Ti			Playe		vr. K.		Team UML		Offens Hookin			Tir	ne :04	DD
st Kapla, Michael	UML	2.Hol		ue					Smith			inty	UML		Trippin				:54	
st Connor Hurley	ND	2.Ho					:33	3rd	Denn	is G	ilber	t	ND	2.	Hookin	q			:32	PP
st Luke Ripley nd Gambardella, Joe	ND UML	2.Cro 2.Ho	ss-Che	cking					Tory I Tory I				ND ND		Checkii Game I			19 19 19		
nd Gambardella, Joe nd Tory Dello	ND		oking erferen				:14 PP	JU	rory	Dell	U		ND	10.	odinë i	-inscolle	udtť	19	. 59	

Referee's signature

Hockey Game Box Score (Final) #9 Notre Dame vs Northeastern (Nov 13, 2016 at Boston, Mass.)

Page 21 | 2016-17 Box Scores



	Prd	Time	Team		Scor	ed b	y			As	sists		١.	/is. on i	ce		Hom	e on ice	Goals	s by F	eriod			
1.	1st	06:29	CLAR	EV			ı,Devi					Nico/9		4,17,4		1		4,25,16	Team		1 2	3	То	t
2.	2nd	15:22	CLAR	EV	Rem	pal,	Sheldo	n/5		Jos	ephs	s,Troy/5	1	1,16,4	5		10,2	7,15,3	CLAR		1 1	0		2
								TEAN	1 SUM	IMAF	Y								ND		0 0	0)
#	Clar	kson		1	2	3	Tot	+/-			# 1	Notre Dame		1	2	3	Tot	+/-	Shots	s by P	eriod			
2		laas.Jan	105	0	1	1	2	0				lordan Gross		0	2	3	5	-1	Team		1 2	3	То	
3		o,Greg	ics	ő	1	ô	1	õ				Dennis Gilbert		ő	1	õ	1	-1	CLAR		4 15	8		
4		alainen,	Tvko	ō	0	ō	ō	+2				Tory Dello		1	1	ő	2	-1	ND			11		
5		mers,Ke		0	2	0	2	+1		1	9 1	Dawson Cook		2	1	0	3	0						
8	D'Ar	risso,Pe	rry	0	0	1	1	0			10	Anders Bjork		1	2	1	4	-2	Powe	er Pla	y Goal	s-At	t (Sh)
		pal,She		0	1	1	2	+2				Cal Burke		0	0	2	2	0	Prd		CLAR			ND
13	Tho	w,Aaron		0	0	0	0	+1			15	Andrew Oglevie		2	1	1	4	-1	1st		0-0	(0)		0-1 (
14	Bros	iseau,De	evin	1	1	0	2	+1			16 (Connor Hurley		1	0	1	2	-1	2nd		0-2			0-2 (
16	Jose	phs,Tro	y	1	2	0	3	+1			18 .	lake Evans		1	0	0	1	0	3rd		0-2			0-4 (
		m,Nico		0	0	0	0	+1			19	Mike O'Leary		0	0	0	0	0	Tota	I	0-4	(5)		0-7 (
		Harald		0	0	2	2	0				loe Wegwerth		0	0	0	0	0						
		vais,Bret	tt	0	1	0	1	0				Andrew Peeke		0	0	0	0	0	Pena Prd		Minut CLAR			ND
20	Pier	og,Nic		0	1	1	2	0			24	Luke Ripley		0	0	0	0	0	1st		CLARE 1-		N	0-0
		eault,Sa	m	1	0	0	1	0				Dylan Malmquist		1	0	0	1	-1	1st 2nd		4-			4-1
		en,A.J.		0	0	0	0	0				Cam Morrison		1	1	1	3	0	2nd 3rd		4- 3-			2-4
		harju,Ju		0	1	0	1	0				Bobby Nardella		2	0	1	3	-1	Total		8-1			6-2
		cher,Jor		0	3	2	5	0				lack Jenkins		2	0	1	3	0	. 510		5.	ſ		
		orosa, Te	rrance	1	1	0	2	0				Bo Brauer		1	0	0	1	0	Three					
	TEA			0	0	0	0	0				Cale Morris			٦р				1. Kie					
1		y,Steve			inp					- 2		Chad Katunar		d							u,Devi			
34	Run Tota	ola,Ville			inp 15	8	27	+9				Totals		15	9	11	35	-9	3. Re	mpal,	Sheldo	n		
																					Brent (Robert			
												GOALTE												
##		kson			Dec		Min	GA	1	2	3			Notre				Dec	Min	GA	1	2		
29	Kiel	ly,Jake			w		60:00	0	15	9	11	35 4	40	Cal Pe				L	59:23	2	3			
														EMPT	Y NI	ΕT			0:37	0	0	C	0 0	
												PENALTY S	UM	MARY										
Prd	Pla				leam		inOffer				Tim		Prd	Player					MinOffense				lime	
1st	TEA				Clarkso			Many Pl	ayers O	In Ice	06:		2nd	Joe W		rth		ND	2.Roughin				13:34	
2nd 2nd		ephs, Troy Burke	r		Clarkso ND		2.Hook	ing ference			02:		2nd 3rd	Moro, Joe Wi				Clarkso ND	2.Elbowin 2.Hooking				19:38	PP PP
2nd 2nd		Burke Evans			ND			terence ng From	Behind		03:		3rd 3rd	Joe We Vignea				Clarkso	2.Hooking 2.Slashing				00:57 09:19	PP
2nd		Evans			ND			e Misco			07:		3rd	D'Arris				Clarkso	2.Holding				14:21	PP
2nd		npal,Shel	don		Clarkso		2.Hool	ing			10:		3rd	Joseph	s,Tro	ry .		Clarkso	2.Kneeing			1	14:54	PP
2nd	Tho	w,Aaron			Clarkso		2.Roug	hing At	N		13:	34 3	3rd	Jordan	Gros	15		ND	2.Slashing			1	18:45	PP
F - F - D -	AND SHEI TOR	ERS B. LDON Y DELI	e (7-4- IORK (N REMPA LO (ND IELY (C	IĎ), F IL (CL), G -	: - JO J), D	E S - Te	NIVE	LY (YA NCE A	LE),		A (C	U)												
																		Referee's	cianat	r0				
																		KHIPPPP'S	signatu	16				

Hockey Game Box Score (Final) Clarkson vs #11 Notre Dame (Nov 26, 2016 at Notre Dame, Ind.)

Clarkson (8-5-3, 4-1-1 ECAC) vs. Notre Dame (7-5-2, 3-2-1 HEA)

Da	te: 1	2/02/1	6 • Loc	atio	n: A	mh	erst, I	Mass.	• Ar	ena	: M	ulli	2-5-1 HEA) ns Center om • Total i	tim	e: 2:2	9										
	Prd	Time	Team		Sco	red l	by			A	ssist	s		,	/is. on	ice		Hom	ie on ice	Go	als	by Pe	riod			
1.	2nd	10:28	UMAS	PP	Pigo	ozzi,	Ray/2						Stev/5		10,4,6,1	8		15,1	6,14,37,8	Теа		1			Tot	
2.	2nd	14:15	UMAS	EV	Hilo	enb	rand, M	liko/3		N		ugal	tin/5 II, Riley/3 Iff/5	3	25,24,1	6,10,	,3	19,2	7,11,8,37	ND		6 C		4	4	
3.	2nd	16:38	UMAS	PP	laco	bell	is, Stev	/en/2					ke/2	1	9,18,4,6	5		16,8	,14,15,37	Sho	ots	by Pe	riod			
4.	3rd	01:08	ND	EV	Anc	irew	Peeke	/3		B		/Nai	William/4 rdella/7 s	:	22,27,1	8,15,	,26	15,1	3,28,14,11	Tea ND		4	7	3 14	Tot 25	
5.	3rd	04:24	ND	EV			Bjork/:						urley/11		10,16,4	,19,6	5		1,27,19,8	UN	IAS	5 10	6	8	24	
6.	3rd	07:57	UMAS	PP	Plev	ıy, A	ustin/!	5					Ivan/3 ke/3	1	8,18,4			14,1	3,8,16,15	Por	wei	r Play	Goa	ls-At	t (Sh)	
7.	3rd	11:37	ND	PP	Bob	by N	lardell	a/4		A	ndre	w O	glevie/10 eeke	3	27,15,2	2,26,	,18	37,4	,14,16	Pro 1st	t		0-1	(0)		UMAS 0-0 (0)
8.	3rd	12:46	UMAS	EV			Ray/3						Stev/6		1,27,1				6,4,14,18	2n 3r			0-0			2-2 (2)
9.	3rd	16:01	ND	EV	And	lers I	Bjork/:	11					oss/8 rdella/8		10,3,27	,18,1	15	8,37	,14,15,16	То	tal		1-2			3-4 (4)
								TEAP	n sur											Per		ties-N	linut N		y Prd	UMAS
#	Notr	e Dame		1	2	3	Tot	+/-			#	Ma	ssachusetts		1	2	3	Tot	+/-	15	t		0-			1-2
3	Jord	an Gross		1	0	0	1	0			4	He	tnik, Marc		0	0	0	0	+1	2n 3r			2-			0-0
4		nis Gilbe	rt	0	0	3	3	+1			8		rton, Jake		1	0	1	2	-1	To			4-			2-4
<u>6</u> 9		Dello son Coo	L.	0	0	0	0	+1			9 10		trella, Anthon ter, Jack	ıy	1	0	0	1	0			stars				
10		ers Bjork		0	1	2	3	+1			11		zka, Griff		0	0	0	0	-1			stars: ozzi, R				
11		Burke		1	0	1	2	-1			13	Ch	ukarov, Ivan		0	0	1	1	-1			obellis		/en		
15		rew Ogle		0	3	3	6	+2			14		vy, Austin		1	0	1	2	-1	3. F	Plev	vy, Au	stin			
16 18		nor Hurle Evans	ey .	0	0	0	0	0			15 16		ozzi, Ray obellis. Steve		1	1	2	4	-1	Off	licia	als				
19		e O'Lean		0	0	0	ō	0			18		kandall, Brenr		ō	ō	0	0	+1	Ref	fere	ee:Jef				
21		Negwer		0	0	0	0	0			19		denbrand, Nil	ko	1	2	0	3	0			ee:Ter				
22		rew Peel	œ	0	0	2	2	0			21		dger, Ryan		1	0	0	1	0			man:K man:N				
24 25		e Ripley In Malmo	wiet	0	0	0	0	-1 -1			23 25		arus, Jonny Elhenie, Luke		0	0	0	0	0							
26		Morriso		0	0	1	1	+1			26		dmar, Joseph		0	1	1	2	ō							
27		by Narde	lla	0	1	2	3	+1			27		Dougall, Riley		0	1	0	1	0							
		Jenkins		1	0	0	1	-1			28		Laughlin, Jak		1	0	1	2	-1							
29		rauer Morris		1	0 ant	0	1	0			37 29		gesson, Willia nyard, Nic	m	2	0 np	0	2	-1							
33		d Katuna	r		inp						34		ikaluk, Alex			np										
	Tota	ls		4	7	14	25	+5			_	Tot	tals		10	6	8	24	-5							
		_											GOALTE													
##		e Dame Peterse	n		Dea		Min 59.28	GA 5	1 10	2	3			## 1	Massa Wisch				Der	: Mii 60:0		GA 4	4	2		Save 2
		TY NET					0:32	0	0	0	0		0	-						00.0	-	-			10	-
													PENALTY S	SUN	IMARY											
Prd	Play				Team		linOffe					me		Prd	Player				Team	MinOffen					ime	
1st 2nd		arus, Jonn rson Cook			Umas ND	5	2.Hool	king Sticking				6:35 9:53		3rd 3rd	Andre				ND ND	2.Interf 2 Slashi		nce			6:26	PP
2nd 2nd		e O'Leary			ND			s-Check				6:12		3rd	Jeszka				Umass	2.Slasni 2.Holdir					0:55	PP
wi	n-Wi	ischow	, Ryan (3-3-	21	1.05	c-Cal	Dotor	con	76	21															

Hockey Game Box Score (Final) #12 Notre Dame vs Massachusetts (12/03/16 at Amherst, Mass.) Notre Dame (8-6-2, 4-3-1 HEA) vs. Massachusetts (4-8-2, 2-6-1 HEA) Date: 12/03/16 • Location: Amherst, Mass. • Arena: Mullins Center Attendance: 3039 • Start time: 7:00 pm • End time: 9:20 pm • Total time: 2:20 Assists Dennis Gilbert/6 Prd Time Team Scored by 1. 1st 19:18 ND EV Andrew Oglevie/7 Vis. on ice Home on ice 15,4,18,10,3 15,16,14,37,4 Goals by Period Team 1 2 3 Tot ND 1 1 1 3 UMAS 0 0 0 0 Dennis Gilbert/6 Anders Bjork/15 Cam Morrison/5 Tony Bretzman/1 Joe Wegwerth/2 Cal Burke/4 UMAS 2. 2nd 04:01 ND EV Jake Evans/4 18,26,2,15,24 9,10,26,8,13 3. 3rd 19:43 ND EN Jake Evans/5 18,3,4,11,21 14,15,16,17,28,37 Shots by Period Team 1 2 3 Tot ND 10 15 11 36 UMAS 6 9 7 22 TEAM SUMMARY Notro Damo 2 Tordan Group Bertzmans 3 Jordan Group Bertzmann 4 Dennis Gilbert 9 Dawson Cook 10 Anders Bjork 11 GLB laurke 15 Anders Bjork 16 Anders Verster 19 Mike O'Leary 21 Jorder Wegwerth 21 Berder Wegwerth 25 Dylan Mainquist 26 Morrison 27 Boby Andrella 23 Chad Morrison 24 Lek Morrison 23 Chad Morrison 24 Glad Morrison 23 Chad Morrison # Massachusetts 4 Hetnik, Marc 6 Trento, Dominic 8 Horton, Jake 9 Petrella, Anthony 10 Suter, Jack 11 Jeszka, Griff 12 Chukarov, Ivan 14 Plevy, Austin 15 Pigozzi, Ray 16 lacobellis, Steven 17 Yearte 1 2 0 0 0 0 0 1 1 0 0 0 $\begin{array}{ccccc} {\bf 3} & {\bf Tot} & {\bf +/-} \\ 0 & 0 & 0 & -1 \\ 0 & 0 & 0 & 1 \\ 0 & 1 & -1 \\ 0 & 1 & -1 \\ 0 & 2 & 0 \\ 0 & 3 & -1 \\ 3 & 4 & -2 \\ 0 & 0 & -2 \\ 0 & 0 & -2 \\ 0 & 0 & -2 \\ 0 & 0 & -2 \\ 0 & 0 & -2 \\ 0 & 0 & -2 \\ 0 & 0 & -1 \\ 0 & 0 & 0 \\ 2 & 3 & -1 \\ 0 & 0 & 0 \\ 0 & 0 & -1 \\ 0 & 0 & 0 \\ 2 & 3 & -1 \\ 0 & 0 & 0 \\ 0 & 0 & -1 \\ 0 & 0 & 0 \\ 0 & 0 & -2 \\ 0 & 0 & 0 \\ 0 & 0 & -2 \end{array}$ Power Play Goals-Att (Sh) Prd ND 1st 0-2 (3) UMASS 0-2 (3) 2nd 3rd Total 0-0 (0) 0-0 (0) 0-2 (3) 0-3 (3) 0-0 (0) 0-5 (6) Penaltie inutes by Pr Prd 1st ND 4-8 UMASS 4-8 16 lacobellis, Steven 17 Keats, Kurt 18 Baxandall, Brennan 19 Hildenbrand, Niko 21 Badger, Ryan 26 Widmar, Joseph 27 McDougall, Riley 28 McLaughin, Jake 37 Lagesson, William 29 Renyard, Nic 34 Wakaluk, Alex Totals 0 2 1 2nd 3rd Total 4-8 3-6 0-0 7-14 0-0 0-0 4-8 1 0 1 1 0 0 0 0 0 1 0 0 Three stars: 1. Jake Evans 2. Andrew Oglevie 3. Cal Petersen Officials: Referee:John Gravallese Referee:Thomas Fyrer Linesman:Andrew Webe Linesman:Bob Bernard dnp dnp 6 9 7 22 -16 dnp 10 15 11 36 +15 GOALTENDERS ## Notre Dame 40 Cal Petersen EMPTY NET 1 Wischow, Ryan EMPTY NET Min 59:56 0:04 Saves 22 0 GA 0 0 1 2 3 6 9 7 0 0 0 Min 59:07 0:53 GA 2 1 Saves 33 0 Dec 1 2 3 9 14 10 0 0 0 PENALTY SUN Prd Player 1st Lagesson, Will 1st Cam Morrison 2nd Anders Bjork 2nd Jake Evans 2nd Connor Hurley Prd Player 1st Andrew Peeke 1st Luke Ripley 1st Plevy, Austin 1st Anders Bjork 1st Badger, Ryan 1st Baxandall, Brei ND ND Umass ND Time 05:29 06:55 08:36 08:36 Time 13:37 13:37 04:06 PP 07:23 PP 16:20 PP PP PP ND ND ND ND 2.Tripping 2.Tripping Umass 2.Holding 2.Cross-Ch 09:57 PP pp Win-Cal Petersen (8-6-2). Loss-Wischow, Ryan (3-4-2). Referee's signature

FIGHTING IRISH

Hockey Game Box Score (Final) #3 Boston College vs #13 Notre Dame (Dec 10, 2016 at Notre Dame, Ind.) Boston College (13-6-1. 8-1-1 HEA) vs. Notre Dame (9-6-2. 5-3-1 HEA)

Date: Dec 10, 2016 • Location: Note Dame, Ind. • Arena: Compton Ice Arena Attendance: 5022 • Start time: 7:10 PM • End time: 9:25 PM • Total time: 2:15



Date: Dec 31, 2016 • Location: Notre Dame, Ind. • Arena: Compton Family Arena Attendance: 4149 • Start time: 4:05 PM • End time: 6:16 PM • Total time: 2:11 Prd Time Team Scored by 1. 1st 01:24 ND EV Dylan Malmquist/4 Assists Anders Bjork/15 Jordan Gross/8 Jordan Gross/9 Dennis Gilbert/6 Bobby Nardella/7 Jake Evans/10 Cam Morrison/5 Anders Bjork/17 Jordan Gross/11 Home on ice 25,10,3,4,15 Goals by Perio Vis. on ice 9,15,14,12,32 Team UAF ND 1 2 3 0 0 0 1 2 2 3 Tot 2. 2nd 04:21 ND EV Cam Morrison/5 5.8.9.16.26 26.3.4.18.11 3. 2nd 07:09 ND PP Andrew Oglevie/7 5.8.14.15 15,27,18,22,26 Shots by Period Team UAF ND 1 2 3 Tot 11 10 13 34 10 18 10 38 8,9,14,15,32 6,14,24 4. 3rd 14:24 ND EV Cal Burke/1 5. 3rd 18:49 ND PP Dylan Malmquist/5 11,26,18,3,4 10,3,4,15,25 TEAM SUMMARY Prd UAF 0-2 (6) ND # Alaska 5 Koberstein,Nikolas 3 Tot # Notre Dame 3 Jordan Gros +/- Inform Came 3 Jordan Gross 4 Dennis Gilbert 6 Tory Dello 8 Benchstling 10 Anders Slovic 10 Anders Slovic 11 Gall Burke 15 Andrew Oglevic 18 Jake Fvans 19 Mike O'Leary 21 Joke Wegwerth 22 Andrew Veeke 23 Joka Pradrella 29 Boßrauer TM<TEAM</td> 32 Chal Morrison 32 Chal Morrison Tot +/-0-2 (6) 0-1 (2) 0-1 (5) 0-4 (13) 0-1 (3) 1-2 (7) 1-2 (3) 2-5 (13) Galarstein Nikolas Grazza (Markani Kalas) Firskann Josh Grazza (Markani Kalas) Basra, Marcus Wood, Justin Basra, Marcus Hinz, Nick Vieth Austin Vieth More, Brandon Van Teetring, Troy Musson, Tayler Musson, Tayler State, Kiss Totals 2nd 3rd Total 1 0 1 0 0 by Pro UAF ND Prd 1st 1 0 0 0 2 1 0 2 0 0 0 0 0 0 1 0 -2 -1 0 0 -1 0 -2 0 -2 0 2nd 3rd Total 2-4 3-6 6-12 1-2 3-6 6-12 014 Three stars: 1. Cal Petersen 2. Cam Morrison 2 0 0 2 3 0 0 0 0 2 3 4 3 4 2 0 21 3. Jordan Gross 5 Officials: 1 1 2 2 Ed N dnp 11 10 13 34 -15 dnp dnp 10 18 10 38 +15 GOALTENDERS ## Alaska 30 Jones,Davis EMPTY NET Min GA 1 2 3 Saves 60:00 0 11 10 13 34 Min GA 59:46 5 0:14 0 1 2 3 9 16 8 0 0 0 Saves 33 ## Notre Dame 40 Cal Peterser Dec 0 PENALTY SUMMARY Prd Player 3rd Bobby Nardel 3rd Erickson, Josh 3rd Jordan Gross 3rd Jake Evans 3rd Vieth, Austin 3rd Erickson, Josh Player Luke Ripley Mike O'Leary Erickson,Josh Erickson,Josh Tory Dello Vieth,Austin Time 07:14 07:14 09:06 09:42 17:03 18:05 Tea Prd 1st 1st 1st 2nd 2nd 2nd 2nd Tea PP PP PP PP PP ttense ND UAF UAF ND UAF UAR ND ND UAR PP PP PP PP 11:32 2.Charging 09:25 Win-Cal Petersen (10-6-2). Loss-Jones, Davis (1-5-1). Referee's signature

Hockey Game Box Score (Final) Alaska vs #12 Notre Dame (Dec 31, 2016 at Notre Dame, Ind.)

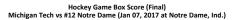
Alaska (6-13-2, 5-9-2 WCHA) vs. Notre Dame (10-6-2, 5-3-1 HEA)

	Prd Time Team		Sco	red b	y			As	sists		,	/is. on i	ice		Hom	ne on ia	e	Goa	ls by P	eriod			
	2nd 03:11 ND	EV			cins/2					gwerth/4		,8,13,1				1,24,6,		Tean		1 2	3	Tot	
	2nd 04:15 ND	EV	And	ers E	sjork/1	.4				Gross/12 Aalmguist/10	-	,18,24,	28,3	9	10,3	,25,4,1	5	UAF ND		0 0	0	0	
	2nd 04:47 ND	PP	Jord	lan G	iross/5			An	ders	Bjork/18	5	,8,14,1	5		21,3	,10,25,	6	ND		J 4	U	4	
	2nd 11:35 ND				10					Malmquist/11								Shot	s by P	eriod			
	2nd 11:35 ND	PP	Jake	Eva	ns/6					v Oglevie/11 v Peeke/4	-	6,16,2	3		18,1	5,22,2	5,27	Tean		L 2		Tot	
																		UAF ND		1 5) 18		21 36	
							1 SUI	MMAF															
_	Alaska WeissJack	0	2	3	Tot	+/-				Notre Dame Jordan Gross		2	2	3	Tot 8	+/-		Pow Prd	er Play	Goal		(Sh)	ND
	Koberstein, Nikolas	ő	0	ō	ő	-2				Dennis Gilbert		1	0	ō	1	+1		1st		0-1			0-2 (7
	Frye,Zach	0	0	1	1	0			6	Tory Dello		0	2	0	2	+1		2nd		0-2			2-3 (8
	Woods,Justin	1	0	3	4	-1				Ben Ostlie		0	0	1	1	0		3rd		0-2			0-0 (0
	Basara, Marcus	0	1	0	1	0				Dawson Cook		0	1	0	1	+1		Tota	31	0-5	(4)		2-5 (15
23	Hinz,Nick Vieth,Austin	0	0	1	1	-1				Anders Bjork Cal Burke		0	2	0	2	+1		Pena	alties-f	Ainut	es by	Prd	
4	Morley, Brandon	0	0	1	1	-1				Andrew Oglevi		1	2	1	4	+1		Prd		UA	٩F .		ND
5	Van Tetering, Troy	0	0	0	ō	ő				Jake Evans	-	1	3	1	5	0		1st		2-			1-2
6	Munson, Tayler	1	0	1	2	0				Mike O'Leary		1	0	0	1	0		2nd 3rd		3-1			3-6 1-2
8	Mullally, John	0	1	1	2	-2				Joe Wegwerth		1	0	0	1	+1		Tota	al	5-2			5-10
2		0	0	0	0	-1				Andrew Peeke		1	0	0	1	0							
3	Leer,Ryker	0	0	1	1	-1				Luke Ripley		0	0	1	1	+1 +1			e stars				
4 6	LaDouce, James Cline, Tyler	1	1	1	3	-1				Dylan Malmqui Cam Morrison	st	1	0	1	2	+1			rdan G nders E				
7	Leiter,Colton	0	0	0	ō	0				Bobby Nardella		1	0	ō	1	0			ck Jeni				
8	Hope,Kylar	1	ō	ō	1	-1				Jack Jenkins		0	1	ō	1	+1							
9	Heidt,Ross	0	1	0	1	-1				Bo Brauer		0	1	0	1	0		Offic					
0	Jones, Davis		Inp							Cale Morris		di							ree:W				
	Totals	4	5	12	21	-10				Chad Katunar Totals		10	np	8	36	+10			sman:				
										TOLAIS		10	10	0	30	+10		Line	sman:I	lober	: Shir	ıtani	
										GOALT	END	ERS											
	Alaska		Dec		Min	GA	1	2	3	Saves	**	Notre	Dam	ne			Dec	Min	GA	1	2	3	Sav
9	Jenks, Jesse		L		60:00	4	10	14	8	32	40	Cal Pe	ters	en			W	59:56	0	4			2
												EMPT	Y NE	ΕT				0:04	0	0	0	0	
										PENALTY	SUM	MARY											
d	Player		ſeam		inOffer				Tin		Prd	Player				Теа		VinOffens				ime	
t t	Bobby Nardella Heidt.Ross		ND JAF		2.High 2.Knee	Sticking			08:		2nd 2nd	Leiter, Leiter,	Colto			UAU		10.Game I				7:33 7:33	PP
t t	Heidt,Ross Morley,Brandon		JAF JAF		2.Knee 2.Slash				11:		2nd 2nd	Dawso				ND		5.Hitting 2.Slashin		thind		5:42	PP
nd	LaDouce, James		JAF		2.Hook	ing			04:	15 PP	2nd	Joe We	gwei	rth		ND		2.Roughi	ng		1	8:06	PP
۱d	Joe Wegwerth		ND		2.Holdi	ing			05:	14 PP	3rd	Joe We	egwei	rth		ND		2.Interfer	rence		1	3:40	PP
Vi	n-Cal Petersen (11	L-6-2). Lo	oss-	lenks	Jesse,	(5-	9-1).															

Hockey Game Box Score (Final) Michigan Tech vs #12 Notre Dame (Jan 06, 2017 at Notre Dame, Ind.)

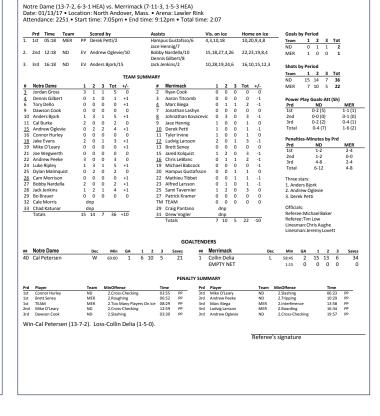
Michigan Tech (13-9-3, 11-3-2 WCHA) vs. Notre Dame (12-6-2, 5-3-1 HEA) Date: Jan 06, 2017 + Location: Notre Dame, Ind. + Arena: Compton Family Arena Attendance: 4328 + Start time: 7:40 PM + End time: 9:57 PM + Total time: 2:17

1.	Prd	Time	Team		Sco					Assis			Vis. on				ne on ice		by Period		
	2nd	15:00	ND	EV	Jake	e Eva	ins/7					oss/13	25,20,	27,22	,6	18,3	,10,26,22	Team	1 2		
												ork/19						MTU	0 0		1
	3rd	00:17	MTU	PP	Joel	L'Es	peran	:e/7		Matt			11,3,2	2,27,	15	4,3,9	9,18	ND	0 1	2	3
										Shan											
	3rd	07:28	ND	EV	Jack	Jeni	kins/3					mquist/12	16,14,	13,3,	22	28,2	5,22,19,4	Shots I	by Period		
								-		Andro	ew P	eeke/5						Team	1 2	3 To	et 👘
1.	3rd	13:24	ND	EV	Joe	Weg	werth	/5		-			10,22,	5,20,	13	21,1	9,28,24,6	MTU	6 12	10 2	8
										IMARY								ND	5 9	12 2	6
								IEAN	1 SUIV	IMARY											
#		nigan Tec	h	1	2	3	Tot	+/-		#		tre Dame	1	2	3	Tot	+/-	Power	Play Goa	ls-Att (Sh)
2	Cliff	Watson		1	0	1	2	0		3		dan Gross	0	2	0	2	+1	Prd	. M	ru	ND
3		t Roy		0	1	1	2	-1		4		nnis Gilbert	0	0	1	1	+1	1st	0-1		0-0 (0)
4		e Birks		0	0	1	1	0		6	To	ry Dello	1	0	0	1	+1	2nd	0-3		0-4 (5)
6		s Leibinge	er	0	1	1	2	-2		8		n Ostlie	0	0	0	0	0	3rd	1-1		0-2 (2)
7		Sturos		2	0	0	2	0		9		wson Cook	1	0	0	1	0	Total	1-5	(11)	0-6 (7)
9		Gillies		0	1	0	1	0		10		ders Bjork	2	1	0	3	+1				
10		Jackson		0	0	0	0	-1		11		Burke	0	0	0	0	0	Penait	ies-Minut M'		ND
11		L'Esperai	nce	0	2	2	4	0		15		drew Oglevie	0	0	3	3	0	1st	IVI 0-		1-2
12		k Auk		0	0	1	1	0		16		nnor Hurley	0	0	0	0	0	2nd	4-		4-8
		mas Bere	tta	0	0	1	1	-2		18		e Evans	0	1	0	1	+1	3rd	2.		0-0
14		in Gould		0	0	1	1	-1		19		ke O'Leary	0	0	0	0	+2	Total	6-1	12	5-10
15		Lucchini		0	1	0	1	0		21		e Wegwerth	1	1	2	4	+1				
16		on Blackl	lock	0	0	0	0	-1		22		drew Peeke	0	0	0	0	+2	Three :	stars:		
19		s Gerrie		0	1	0	1	0		24		ke Ripley	0	0	0	0	+1		Petersen		
20		Smith		0	1	1	2	-2		25		lan Malmquist	0	1	0	1	+1		Jenkins		
22		ne Hanna		3	2	0	5	-3		26		m Morrison	0	2	2	4	+1	3. Joe 1	Negwerth	1	
25		hael Nevi		0	0	0	0	-1		27		bby Nardella	0	1	2	3	0				
27		r Heinon	en	0	2	0	2	-1		28		k Jenkins	0	0	2	2	+2	Officia			
31		in Kero			Inp						1 TE		0	0	0	0	0		e:Jamie Ki e:Peter Sc		
35		t Wintjes			Inp			_		32		le Morris		dnp					e:Peter Sc ian:Nichol		
	Tota	ls		6	12	10	28	-15		33		ad Katunar		dnp					an:Casey		Idw
											To	tals	5	9	12	26	+15	cincon	un.cuscy	renen	
												GOALTEN	DERS								
	Mick	nigan Te	ch		Dec		Min	GA	1	2	3	Saves ##		. Dar	ma		De	. Min	GA 1	2	Save
		us Redr			1	_	59:30	3	5	8 10		23 4					W		1 6		
,,		PTY NFT	ionu				0:30	0	0	0 0		0	o carr	etei	3611		**	00.00	1 0	12 3	, 2,
	LIVII	PITINEI					0:30	U	0	0 0	,	U									
												PENALTY SU	MMAR	,							
Prd	Play	/er		1	(eam	M	linOffe	nse		T	ime	Pr	d Plave	er			Team	MinOffense		Time	
1st	Jack	Jenkins		1	ND.		2.Tripp	ping		1	7:27	PP 2r	nd Mich	ael Ne	ville		MTU	2.Tripping		12:56	PP
nd		tt Roy			UTN			s-Checki	ng		0:30	PP 2r					ND	2.Too Many			PP
2nd		e Lucchini			UTN		2.Tripp				1:15	PP 2r		n Malr		t	ND	2.Interferen		19:38	PP
2nd 2nd		lrew Oglev e Ripley	ne		ND ND		2.Hool	cing ference			8:10	PP 3r PP 3r		Gillies			MTU MTU	2.Cross-Che 2.Hooking	cking	03:56	PP PP
2nd 2nd		e Ripley er Heinone			ND NTU		2.Inter 2.Slash				2:25	PP 3r PP	u Mark	AUK			MIU	2.HOOKING		14:52	22
wi	n-Ca	l Peters	sen (12	-6-2). LO	DSS-	Angu	s Red	mon	a (12-4	+-1)										
																	Peferec	's signatur	2		
																	verglag	2 SiBilgrau	2		



Michigan Tech (14-9-3, 11-3-2 WCHA) vs. Notre Dame (12-7-2, 5-3-1 HEA) Date: Jan 07, 2017 • Location: Notre Dame, Ind. • Arena: Compton Family Arena Attendance: 4741 • Start time: 7:10 PM • End time: 9:35 PM • Total time: 2:25





Hockey Game Box Score (Final) #13 Notre Dame vs Merrimack (01/13/17 at North Andover, Mass.)

Prd Time Tean	n Scol	red by		u5pr	Assi	sts	v	is. o	n ice	Но	me c	on ice			Period		
1st 06:18 ND	PP Jord	an Gros	ss/6			ew Oglevi rs Bjork/2		15,10,2	6,18	4,7	,19,2	23	Team ND	<u>1</u>	2 3 0 1	<u>Tot</u> 2	
1st 13:19 MER	PP Chris	s LeBla	nc/4			ig Larsson Senev/1		2,15,	10,2	16,	12,1	3,4,6	MER	2	1 1	4	
1st 14:11 MER	EV Math	nieu Tib	bet/3		Micha	ael Babco	ck/3 19	28.6.2	4,11	22,	2,7,1	9,23	Shot	s by	Period		
2nd 00:11 MER	EV Jace	Hennid	a/3		Tyler	d Larsson, Irvine/4	3	15,2	6,4,1	8 9,2	0,11	,4,6	Team ND		2 3 15 14		
3rd 03:41 ND	EV Andr	row Oal	lovio/	11		pus Gusta Evans/14		5 1 9	4,6,1	1 13	27.1	746	MER		8 11		
		-		11		is Gilbert	/9										
3rd 19:56 MER	EN Tyle	r Irvine	2/5		-		10	,21,25	3,15,18	8 11,2	0,23,4,	,15	Prd		ay Goa ND		MÉR
			TEAM	I SUM	IMARY	r							1st 2nd	1	2 (4))-0 (0)	1	-2 (2)
Notre Dame		3 Tot			#	Merrimack		1		Tot		BI	3rd	0)-1 (0)	C	-0 (0)
Tony Bretzman		0 0	0	2	2	Ryan Coo		0	0 0		+1	0	Tota	1 3	1-3 (4)	1	-2 (2)
Jordan Gross Dennis Gilbert		2 4 2	-2 0	1	4	Marc Bie Alex Carl		1	1 0		+1	3	Pena	alties	-Minut	es b	v Prd
Tory Dello		2 2	0	2	7	Jonathan		0	0 2		+1	1	Prd		ND		MER
Ben Ostlie		0 1	0	1	8	Johnatha		0	0 1		0	2	1st		2-4		2-4
Dawson Cook		0 0	Ő	1	9	Jace Hen		1	3 1		+1	1	2nd		0-0		0-0
) Anders Biork	2 0	1 3	-1	0	10	Derek Pe		2	0 0		0	1	3rd Tota		0-0 2-4		1-2 3-6
L Cal Burke	0 0	0 0	0	0	11	Tyler Irvi	ine	0	0 1	1	+2	0	Tota		2-4		3-0
5 Andrew Oglevie		2 2	-1	0		Ludvig La		0	0 1		0	1	Thre	e star	s:		
5 Connor Hurley		0 0	0	0		Brett Ser		0	0 0		-1	0		ce He			
3 Jake Evans		3 8	-1	0		Jared Ko		1	0 1		+1	3		ler Ir			
Mike O'Leary		0 0	-1	0		Chris LeE		1	0 0		0	0	3. Ar	ndrew	Oglevi	e	
2 Joe Wegwerth 2 Andrew Peeke		1 4 1 2	-1	1		Logan Co Michael E		1	0 0		-1	0	Offic	ale			
Luke Riplev		0 0	-1	2		Hampus		0	1 1		+2	2			ff Buny	/on	
5 Dylan Malmquist		0 4	-1	0		Mathieu '		1	1 1		+1	0			m Bene		
5 Cam Morrison		0 3	-1	õ		Alfred La		Ô	0 0		+2	1			Jeremy		ett
3 Jack Jenkins		0 1	-1	2		Patrick K		0	0 1	1	-1	1	Lines	man:	Joe Ro	SS	
2 Cale Morris	dnp				т	TEAM		0	0 0	0	0	0					
3 Chad Katunar	1			_		Craig Par											
Totals	8 15 1	4 37	-11	13	31	Drew Vo Totals	gler	<u>d</u>	np 8 11	28	+1	18					
						GOA	LTEND	ERS									
≠ Notre Dame	Dec	Min	GA	1	2 3			Merrin				Dec	Min	GA	1 2	3	Saves
) Cal Petersen	L	58:23	3	7	7 10	24	1	Collin	n Del	ia		W	60:00	2	7 15	13	35
EMPTY NET		1:37	1	0	0 0	0											
							TY SUM										
d Player t Johnathan Kovace		MinOff 2.Hoc				ime 5:42 PP	Prd	Playe	er Riplev		Te N		liOffens 2.Cross-0			ime 1:51	00
t Dvlan Malmouist	ND ND		Jahina			7:46 PP		TEAM				ER 2	2.Too Ma	nv Play	vers O 0		
t Hampus Gustafsso	n MER	2.Cro	ss-Che	ecking	0	8:32 PP											
in-Collin Delia	(2-5-0).	Loss	s-Cal	Pete	ersen	(13-8-2	<u>?</u>).										
												eree'					

Hockey Game Box Score (Final) New Hampshire vs #14 Notre Dame (Jan 20, 2017 at Notre Dame, Ind.) New Hampshire (11-8-4, 6-2-3 HEA) vs. Notre Dame (13-8-3, 6-4-2 HEA) Date: Jan 20, 2017 • Location: Notre Dame, Ind. • Arena: Compton Family Aren Attendance: 4504 • Start time: 7:35 PM • End time: 9:46 PM • Total time: 2:11 Prd Time Team Scored by 1. 1st 04:05 ND EV Andrew Oglevie/12 2. 1st 10:33 UNH EV Jason Salvaggio/15 3. 2nd 04:51 UNH PP Patrick Grasso/15 Assists Jake Evans/15 Tyler Kelleher/27 Jason Salvaggio/9 Michael McNichol Vis. on ice Home on ice 16,11,10,21,5 15,18,3,22,26 10,16,11,6,2 3,15,18,22,26 20,10,11,16,2 4,6,10,15 Period 1 2 3 OT Tot 1 1 0 0 2 1 0 1 0 2 Team UNH ND as/15 6,21,26,10,20 21,28,11,6,22 4. 3rd 09:24 ND EV Joe Wegwerth/6 Jack Jenkins/3 Cal Burke/5 Shots by Period 1 2 3 OT Tot 12 7 9 0 28 16 16 14 3 49 Team UNH ND New Hampshirs Matias Cleland j. Oylan Chanter j. Cameron Marks Brendan van Riemsd Jamie Hill 9 Frankis Cefalu 11 Michael McNicholas 12 Shane Eiseman 13 Amichael McNicholas 14 Michael McNicholas 15 Hane Eiseman 16 Tyler Kelleher 17 Marcus Vela 21 Anthony Wyse 22 Chris Miller 23 Chris Miller 24 Lam Blackburn 25 Lam Staikburn 33 Joe Lazzaro 41 Adam Clark Totals # More Dame 2 Tony Bretzman 3 Jordan Gross 4 Dennis Gilbert 6 Tony Dello 9 Davkon Cook 10 Anders Bjork 12 Folk Homberg 13 Anders Bjork 14 Folk Homberg 15 Andersw Oglewerth 12 Joek Werke 12 Joek Werke 13 Joek Colary 14 Luke Riphay 15 Borkendram 14 Luke Riphay 15 Borkendram 15 Borkendram 12 Cale Morris 14 Cale Advariant TEAM SUMMARY 1 2 0 0 0 2 1 1 2 3 OT Tot +/-3 OT Tot +/-Play Goals-Att (Sh) 0 0 2 0 1 0 1 0 0 0 0 0 -1 0 0 UNH 0-1 (0) Prd 1st ND 0-1 (2) 0 2 0 2nd 3rd OT Total 1-1 (2) 0-1 (2) 0-0 (0) 1-3 (4) 0-1 (5) 0-1 (3) 0-0 (0) 0-3 (10) +1 0 +1 0 0 +1 +1 +1 0 0 0 +1 +1 0 0 3 1 2 0 2 0 1 0 0 0 0 0 0 627 Penal Prd 1st 2nd 3rd OT Total 1-2 2-4 1-2 0012 2 0 1 0 0 0 0 0 0 0 0 0 0 0 1 4 0 4 2 1-2 2-4 1-2 0 1 2 0-0 0-0 0 0 0 0 0 0 0 0 0 0 0 0 2 0 24 Luke Ripley 25 Dylan Malmqu 26 Cam Morrison 28 Jack Jenkins 29 Bo Brauer 32 Cale Morris 33 Chad Katunar Totals Three stars: 1. Danny Tiro 2. Andrew O 3. Joe Wegw -1 +1 5 0 Oglevie 0 dnp dnp dnp 12 7 9 dnp 16 16 14 3 49 +5 Officials 28 -5 Referee:Kevin Shea Referee:Kevin Keenan Linesman:Brendan Blanchard Linesman:Brent Gawlik 0 GOALTENDERS ## New Hampshir 35 Danny Tirone EMPTY NET 40 Cal Peterser EMPTY NET GA 2 0 1 2 3 15 16 13 0 0 0 Min 64:49 0:11 GA 2 0 1 2 3 0T 11 6 9 0 0 0 0 0 26 Min 64:55 0:05 47 47 3 0 PENALTY SUMMARY Prd Player 2nd Dylan Chant 2nd Andrew Ogle 3rd Jason Salvag 3rd Jake Evans Prd Player 1st Dylan Chanter 1st Luke Ripley 2nd Joe Wegwerth 2nd Nick Nonis Team UNH ND ND UNH MinOffense 2.Hitting From Behind 2.Cth High-Sticking 2.Hooking 2.Hitting From Behind Time 11:22 PP 14:08 PP 03:56 PP 06:21 PP Time 11:2 2.High Sticki 2.Hitting Aft 2.Tripping ² Hooking Time 08:32 08:32 07:15 PP 10:15 PP UNH ND UNH ND /histle New Hampshire-Danny Tirone (11-6-4). Notre Dame-Cal Petersen (13-8-3). Referee's signature

FIGHTING IRISH

Hockey Game Box Score (Final) New Hampshire vs #14 Notre Dame (Jan 21, 2017 at Notre Dame, Ind.)

New Hampshire (11-9-4, 6-3-3 HEA) vs. Notre Dame (14-8-3, 7-4-2 HEA) Date: Jan 21, 2017 • Location: Notre Dame, Ind. • Arena: Compton Family Arena Attendance: 4652 • Start time: 7:05 PM • End time: 9:12 PM • Total time: 2:07

| t 14·16 | Team | | | red b |

 | | | | sist

 | | | Vis. on i | |
 | | e on ice
 | | Goals
 | by F | | | | |
|--|--|---|--|---
--
--
---|--|---|--
--
--|---
---|---|---|---
--
---|---
--|--|--|--|--|--|
| st 14.10 | ND | EV | Dyla | n Ma | almqu

 | ist/6 | | |

 | s Bjork/21
Gross/14 | | 26,7,20, | 5,21 |
 | 25,10 |),3,9,22
 | _ | Team
UNH
 | | 1 2
0 0 | 3 | Tot
0 | |
| d 03:54 | ND | EV | And | rew F | Peeke

 | /4 | | |

 | vans/16 | | 10,11,1 | 5.2.6 |
 | 22.15 | ,15,3,26
 | | ND
 | | 1 0 | 2 | 3 | |
| | - | | | |

 | | | |

 | w Oglevie/14 | | .,,1 | ,=,0 |
 | ,10 | , ,,,,,,,,,,,,,,,,,,,,,,,,,,,,,,,,,,,,,
 | |
 | | ÷ 0 | 2 | 3 | |
| d 07:52 | ND | EV | Jake | Evar | ns/8

 | | | Ca | am N

 | forrison/8 | | 16,25,8 | 27.2 | 4
 | 18.26 | ,15,2,24
 | | Shots
 | | | | | |
| | | | | |

 | | | |

 | w Oglevie/15 | | | |
 | |
 | |
 | DyP | | - | T -4 | |
| | | | | |

 | | | |

 | | | | |
 | |
 | | Team
 | _ | 1 2 | | Tot | |
| | | | | |

 | TEAN | 1 SUN | AMA | RY

 | | | | |
 | |
 | |
 | | | | | |
| | | | | | _

 | | | |

 | | | | |
 | |
 | | ND
 | 3 | .4 15 | 14 | 43 | |
| | | | | |

 | | | |

 | | | | |
 | |
 | |
 | | | | | |
| | | | | |

 | | | |

 | | | | |
 | |
 | |
 | r Pla | | | : (Sh) | |
| | | | | |

 | | | |

 | | | | |
 | |
 | |
 | | | | | ND |
| | | | | |

 | | | |

 | | | | |
 | |
 | |
 | | | | | 0-0 (0) |
| | tiemsd | | | |

 | | | |

 | | | | |
 | |
 | |
 | | | | | 0-2 (7) |
| | | | | |

 | | | |

 | | | | |
 | |
 | |
 | | | | | 0-1 (2) |
| | | | | ~ |

 | - | | |

 | | | | |
 | - |
 | | Iotai
 | | 0-3 | (5) | | 0-3 (9) |
| | | | | |

 | | | |

 | | | | |
 | |
 | | Devel
 | | | | Deal | |
| | an | | | |

 | | | |

 | Felix Holmberg | | | |
 | |
 | |
 | ues- | | | -10 | ND |
| oe Sacco | | | | | 1

 | | | | 15

 | | | | | 1
 | |
 | |
 | | | | | 0-0 |
| yler Kelleher | | | | | 2

 | | | |

 | Jake Evans | | | |
 | |
 | |
 | | | | | 2-4 |
| 1arcus Vela | | 1 | 0 | 0 | 1

 | 0 | | | 19

 | Mike O'Leary | | 0 | 0 | 0
 | 0 |
 | |
 | | | | | 2-4 |
| atrick Grasso | | 2 | 0 | 1 | 3

 | -1 | | | 21

 | Joe Wegwerth | | 0 | 0 | 2
 | 2 | 0
 | | Total
 | | | | | 4-8 |
| nthony Wyse | 2 | 0 | 1 | 1 | 2

 | -1 | | | 22

 | Andrew Peeke | | 0 | 0 | 1
 | 1 | +2
 | | rotai
 | | | 10 | | 40 |
| ra Nazarian | | 0 | 0 | 0 | 0

 | 0 | | | 24

 | Luke Ripley | | 1 | 0 | 0
 | 1 | +1
 | | Three
 | star | 5' | | | |
| lick Nonis | | 0 | 0 | 0 | 0

 | -1 | | | 25

 | Dylan Malmguis | st | 3 | 2 | 2
 | 7 | +1
 | |
 | | | | | |
| hris Miller | | 0 | 2 | 1 | 3

 | -1 | | | 26

 | Cam Morrison | | 0 | 0 | 0
 | 0 | +2
 | |
 | | | | | |
| am Blackbur | n | 0 | 1 | 1 | 2

 | -1 | | | 28

 | Jack Jenkins | | 2 | ò | 0
 | 2 | 0
 | |
 | | | ie | | |
| att Dawson | | 1 | 0 | 0 | 1

 | -1 | | | 29

 | Bo Brauer | | 0 | ò | 0
 | 0 | ò
 | |
 | | | | | |
| EAM | | 0 | 0 | 0 | 0

 | 0 | | | 40

 | Cal Petersen | | 0 | ò | 0
 | 0 | ò
 | | Officia
 | als: | | | | |
| ne Lazzaro | | d | Inn | |

 | | | | TM

 | TEAM | | 0 | 0 | 0
 | 0 | 0
 | | Refere
 | ee:K | evin Sh | iea | | |
| | | | | |

 | | | |

 | | | | | 0
 | | 0
 | | Refere
 | ee:K | evin Ke | enar | | |
| otals | | 11 | | 13 | 31

 | -15 | | | 33

 | | | | |
 | |
 | |
 | | | | | rd |
| | | | | |

 | | | |

 | Totals | | 14 | 15 | 14
 | 43 | +15
 | | Linesr
 | man: | Brent | Gawl | ik | |
| | | | | |

 | | | |

 | GOALT | ENC | ERS | |
 | |
 | |
 | | | | | |
| ew Hampsh | ire | | Dec | | Min

 | GA | 1 | 2 | 3

 | Saves | | Notre | Dam | e
 | | De
 | c | Min
 | GA | 1 | 2 | 3 | Save |
| | | | L | |

 | 3 | | |

 | 40 | 40 | | |
 | |
 | |
 | | | | | 3 |
| | | | | |

 | | | |

 | | | | |
 | |
 | |
 | | | | | |
| | | | | |

 | | | |

 | PENALTY | SUN | IMARY | |
 | |
 | |
 | | | | | |
| Player | | | | |

 | | | |

 | | Prd | | |
 | | Team
 | |
 | | | | | |
| Michael McNic | holas | | JNH | | 2.Elbov

 | | | |

 | 1:46 PP | 3rd | Antho | |
 | | UNH
 | | oughing
 | | | | 9:24 | |
| Dylan Chanter | | | JNH
ID | | 2.Boar
2.Tripp

 | | | |

 | :40 PP
:08 PP | 3rd
3rd | Dylan
Luke R | | er
 | | UNH
ND
 | | oughing
 | | | | 9:24
9:24 | |
| | | - N | | |

 | | | |

 | | | | |
 | | UNI)
 | |
 | 5 | | | 9:24
5:32 | |
| Tony Bretzman
Tory Dello | | | 4D | | 2.Holdi

 | | | |

 | 1:34 PP | 3rd | Matt E | |
 | | UNH
 | | lolding
 | | | | | |
| o haraa o ho yo arrii hii o boo co hii ku ee | atlas Cilelann
Ajan Chanter
Imeron Mar
iendan van F
mie Hill
son Salvagg
ichael AcNi
ane Eisermi
e Sacco
ler Kelleher
arcus Vela
e Sacco
ler Kelleher
arcus Vela
e Sacco
ler Kelleher
arcus Vela
arcus Vela
trick Grasso
trick Monis
mis Miller
am Blackbur
att Dawson
SAM
e Lazzaro
fam Clark
tals
ew Hampsh
anny Tironi
layer | son Salvaggio
(ickel McKichoba)
ane Eleman
es Saco
ler Kelleher
arcus Vela
arcus Vela
arcus Vela
arcus Vela
trick Grasso
trick Grasso
an Nazarian
at Davson
AM
Biackdurn
mi Biackdurn
mi Biackdurn
am Clark
w Hampshire
anny Tirone
tayer | attas celend 0 and Charter 0 meron Marks 0 omeron Marks 0 on Salvaga 1 and Elimit 1 and Charta 0 a Nazarian 0 and Salvarian 0 and Salvarian 0 and Tabarian 11 AM 0 and Cark d attabury Trone anny Trone | attas Cleand 0 1 attas Cleanter 0 0 meron Marks 0 0 meron Marks 2 0 meron Marks 1 0 onnie Hill 0 0 onnie Hill 0 1 onnie Hill 0 0 and Elsernhals 1 1 and Elsernhals 1 0 and Elsernhals 0 0 trick Grasso 2 0 trick Grasso 2 0 at Naznária 0 0 and Cathomis 0 1 at Davison 1 1 att Davison 1 0 att Davison 1 7 att Davison 1 7 att Davison 1 7 att Davison 1 7 att Davison 1 7 | attas Cleand 0 1 0 attas Cleand 0 1 0 umeron Marks 0 0 0 ommeron Marks 0 0 0 ommeron Marks 0 0 0 ommeron Marks 0 0 0 om Salvaggio 1 0 0 om Salvaggio 2 1 1 ane Elserman 0 0 0 offer Kelleher 1 0 1 a Kazarian 0 0 0 of Kohonis 0 1 1 and Elsertian 0 0 0 ckAonis 1 1 1 and Kastarian 0 0 0 and Elszero 1 1 1 and Backburn 0 0 0 etazaro dnp 1 1 ant Davison 1 7 1 ant Manshire <td>attas celenid 0 1 0 1 attas celenid 0 0 0 0 0 attas chanter 0 0 0 0 0 0 and Chanter 0 0 0 0 0 0 and chanter 0 0 0 0 0 0 and Eisenstan 0 0 0 0 0 0 and chants 0 0 0 0 0 0 0 a Nazafan 0 0 0 0 0 0 0 a Nazafan 0 0 0 0 0 0 0 0 0 0 0 0</td> <td>withampshire 1 2 3 Tot 4 attas Cleand 0 1 0 1 0 1 1 attas Cleand 0 1 0 1 0 1 1 attas Cleand 0 0 0 0 0 0 1 attas Cleand 0 0 0 0 0 1 1 and an ant Riemad 2 0 1 3 6 -1 and Eterman 0 0 0 0 0 0 1 0 and Eterman 0 0 0 0 0 1 1 -1 and Eterman 0 0 0 0 0 1 -1 -1 anctivela 0 0 0 0 0 0 -1 -1 antaxitan 0 0 0 0 0 0 -1</td> <td>with angestive 1 2 3 Tot +/ attas Celetand 0 1 0 1 -1 attas Celetand 0 0 0 0 0 0 0 attas Celetand 0 0 0 0 0 0 0 0 attas Celetand 0 0 0 0 0 0 0 1 endan van Riemsd 0 0 0 0 0 0 0 1 inter Keitheet 1 0 0 0 0 0 1 1 1 1 1 0 1</td> <td>w Hangshire 1 2 3 Tot 4/- attas Gleand 0 1 0 1 -1 attas Gleand 0 0 0 0 0 0 attas Gleand 0 0 0 0 0 0 1 endam van Riemsd 2 0 4 6 -1 -1 ine Hill 0 0 0 0 0 -1 -1 son Salvaggio 1 2 3 6 -1 -1 -1 ane Eisermain 0 0 0 0 0 1 -2 -2 fer Kelleher 1 0 0 1 -1 -1 -1 anbaraina 0 0 0 0 0 0 -1 anbaraina 0 0 0 0 0 -1 -1 AM 0 0 0 0 0<td>atias cleand 0 1 0 1 -1 2 and Charter 0 0 0 0 -1 1 2 ameron Marks 0 0 0 0 -1 1 2 ameron Marks 0 0 0 0 -1 4 6 onic Hill 0 0 0 0 1 1 9 onisMusgio 0 0 0 0 1 10 10 are Elementals 0 0 0 0 0 1 11 are Elementals 0 0 1 0 0 1 1 2 1 12 1 2 1</td><td>with angeshire 1 2 3 Tot +/- with a second of the second of</td><td>w Hangshire 1 2 3 Tot +/- attas Gleand 0 1 0 1 -1 2 Torp Pretman attas Gleand 0 0 0 -1 -1 2 Torp Pretman attas Gleand 0 0 0 -1 -1 -1 2 Torp Pretman endan van Riemsd 2 0 4 6 -1 4 6 Torp Pretman son Salvaggio 1 2 3 6 -1 10 Anders Bjork ane Eiserman 0 0 0 0 12 Fells Holmberg sector 1 1 2 -2 18 Jake Evans ancus Vela 0 0 0 0 1 2 1 Jow Wegneertic antrus Vela 0 0 0 0 2 Luke Evans Jow Hegneertics antrus Vela 0 0 0 0</td><td>w Hangshire 1 2 3 Tot 4/. W Mote Dame 1 attas Gleand 0 1 -1 -2 Tomy Metzman 0
0 0</td><td>with lampshire 1 2 3 Tot 4// attas Gleand 0 1 0 1 -1 2 Tony Bertzman 0 1 2 attas Gleand 0 1 0 1 -1 2 Tony Bertzman 0 1 0 attas Gleand 0</td><td>with angestive 1 2 3 Tot -/- attas Gleand 0 1 0 1 -1 2 Torry Petetrman 0 1 0 attas Gleand 0 1 0 1 -1 2 Torry Petetrman 0 1 0 attas Gleand 0<td>with Hampshire 1 2 3 Tot -/- attas Cleand 0 1 0 1 -1 2 Torry Hestman 1 2 3 Tot attas Cleand 0 1 0 1 -1 2 Torry Hestman 0 1 0 1 0 1 0 1 0 1 0 1 0 <td< td=""><td>with Hampshire 1 2 3 Tot -/. attas Gleand 0 1 0 1 -1 2 Tony Britzman 0 1 0 1 +/. attas Gleand 0 1 0 1 -1 2 Tony Britzman 0 1 0 1 +/. attas Gleand 0 0 0 0 1 -1 0 1 +/. attas Gleand 0</td><td>with Hampshire 1 2 3 Tot +/- attas Celend 0 1 -1 2 Tony Bretmann 0 1 0 1 +/- attas Celend 0 1 -1 -1 2 Tony Bretmann 0 1 +/- attas Celend 0 0 0 -1 +/- 1 1 0 1 +/- attas Celend 0</td><td>TEAM SUMMARY INDITIONAL W Hampshire 1 2 0 I 1 Colspan="6">INDITIONAL W Hampshire 1 2 3 Tet +/ Botte Dame 1 2 3 Tot +/ Jan Chanter 0 0 0 0 1 3 Jordan Grass 3 2 1 6 1 Powe Jan Chanter 0 0 0 1 4 Dordan Grass 3 2 1 6 7 Powe Jan Chanter 0 0 0 1 1 0 1 1 0 1 1 0 1 <th1< th=""> 1 <th1< th=""> <</th1<></th1<></td><td>W Hampshire 1 2 3 Tot 4/. Miss Clefand 0 1 0 1 0 1 0 1 0 1 0 1 0 1 0 1 0 1 0 1 0 1 0 1 0 1 0 1<!--</td--><td>TEAM SUMMARY Image bases Image bases</td><td>TEAM SUMMARY Image: 1 2 3 Tot 4/-
1 12 15 14 Image: 1 2 3 Tot 4/-
1 12 15 14 W Hampshire 1 0 1 0 1 -
1 0 0 1 0 0 1 -
1 0 0 1 0 0 1 -
1 0 0 0 0 0 0 -
1 4 Vert Pomper Lange 1 2 3 Tot 4/-
1 0 0 1 0 0 1 +
1 41 Power Play Goal-state
0 0 0 0 0 0 -
1 4 Power Play Goal-state
0 0 0 0 0 0 0 -
1 4 Power Play Goal-state
0 0 0 0 0 0 0 -
1 4 Power Play Goal-state
0 0 0 0 0 0 0 0 -
1 4 Power Play Goal-state
0 0 0 0 0 0 0 0 0 0 0 0 0 0 0 0 0 0 0</td><td>TEAM SUMMARY VINI 1 1 1 3 10 10 14 15 14 4 43 415 W Hangshire 1 2 3 Tot 4/-
Jan Chanter VINI 1 4 15 14 4 43 415 VINI 1 1 2 1 Tong Artzman Power Play Goal-Ant (b) 14 15 14 4 43 415 Jan Chanter 0 0 0 1 2 3 Tot 4/-
1 +1 Power Play Goal-Ant (b) 4 4 Power Play Goal-Ant (b) 4 4 Jan Chanter 0 1 1 0 0 0 1 1 0 0 0 0 1 1 0 0 0 1 1 1 1 1 0 0 0 1 1 1 1 1 1 1 1 1 1 1 <th1< th=""> 1 1 <t< td=""></t<></th1<></td></td></td<></td></td></td> | attas celenid 0 1 0 1 attas celenid 0 0 0
 0 0 attas chanter 0 0 0 0 0 0 and Chanter 0 0 0 0 0 0 and chanter 0 0 0 0 0 0 and Eisenstan 0 0 0 0 0 0 and chants 0 0 0 0 0 0 0 a Nazafan 0 0 0 0 0 0 0 a Nazafan 0 0 0 0 0 0 0 0 0 0 0 0 | withampshire 1 2 3 Tot 4 attas Cleand 0 1 0 1 0 1 1 attas Cleand 0 1 0 1 0 1 1 attas Cleand 0 0 0 0 0 0 1 attas Cleand 0 0 0 0 0 1 1 and an ant Riemad 2 0 1 3 6 -1 and Eterman 0 0 0 0 0 0 1 0 and Eterman 0 0 0 0 0 1 1 -1 and Eterman 0 0 0 0 0 1 -1 -1 anctivela 0 0 0 0 0 0 -1 -1 antaxitan 0 0 0 0 0 0 -1 | with angestive 1 2 3 Tot +/ attas Celetand 0 1 0 1 -1 attas Celetand 0 0 0 0 0 0 0 attas Celetand 0 0 0 0 0 0 0 0 attas Celetand 0 0 0 0 0 0 0 1 endan van Riemsd 0 0 0 0 0 0 0 1 inter Keitheet 1 0 0 0 0 0 1 1 1 1 1 0 1 | w Hangshire 1 2 3 Tot 4/- attas Gleand 0 1 0 1 -1 attas Gleand 0 0 0 0 0 0 attas Gleand 0 0 0 0 0 0 1 endam van Riemsd 2 0 4 6 -1 -1 ine Hill 0 0 0 0 0 -1 -1 son Salvaggio 1 2 3 6 -1 -1 -1 ane Eisermain 0 0 0 0 0 1 -2 -2 fer Kelleher 1 0 0 1 -1 -1 -1 anbaraina 0 0 0 0 0 0 -1 anbaraina 0 0 0 0 0 -1 -1 AM 0 0 0 0 0 <td>atias cleand 0 1 0 1 -1 2 and Charter 0 0 0 0 -1 1 2 ameron Marks 0 0 0 0 -1 1 2 ameron Marks 0 0 0 0 -1 4 6 onic Hill 0 0 0 0 1 1 9 onisMusgio 0 0 0 0 1 10 10 are Elementals 0 0 0 0 0 1 11 are Elementals 0 0 1 0 0 1 1 2 1 12 1 2 1</td> <td>with angeshire 1 2 3 Tot +/- with a second of the second of</td> <td>w Hangshire 1 2 3 Tot +/- attas Gleand 0 1 0 1 -1 2 Torp Pretman attas Gleand 0 0 0 -1 -1 2 Torp Pretman attas Gleand 0 0 0 -1 -1 -1 2 Torp Pretman endan van Riemsd 2 0 4 6 -1 4 6 Torp Pretman son Salvaggio 1 2 3 6 -1 10 Anders Bjork ane Eiserman 0 0 0 0 12 Fells Holmberg sector 1 1 2 -2 18 Jake Evans ancus Vela 0 0 0 0 1 2 1 Jow Wegneertic antrus Vela 0 0 0 0 2 Luke Evans Jow Hegneertics antrus Vela 0 0 0 0</td> <td>w Hangshire 1 2 3 Tot 4/. W Mote Dame 1 attas Gleand 0 1 -1 -2 Tomy Metzman 0</td> <td>with lampshire 1 2 3 Tot 4// attas Gleand 0 1 0 1 -1 2 Tony Bertzman 0 1 2 attas Gleand 0 1 0 1 -1 2 Tony Bertzman 0 1 0 attas Gleand 0</td> <td>with angestive 1 2 3 Tot -/- attas Gleand 0 1 0 1 -1 2 Torry Petetrman 0 1 0 attas Gleand 0 1 0 1 -1 2 Torry Petetrman 0 1 0 attas Gleand 0<td>with Hampshire 1 2 3 Tot -/- attas Cleand 0 1 0 1 -1 2 Torry Hestman 1 2 3 Tot attas Cleand 0 1 0 1 -1 2 Torry Hestman 0 1 0 1 0 1 0 1 0 1 0 1 0
 0 <td< td=""><td>with Hampshire 1 2 3 Tot -/. attas Gleand 0 1 0 1 -1 2 Tony Britzman 0 1 0 1 +/. attas Gleand 0 1 0 1 -1 2 Tony Britzman 0 1 0 1 +/. attas Gleand 0 0 0 0 1 -1 0 1 +/. attas Gleand 0</td><td>with Hampshire 1 2 3 Tot +/- attas Celend 0 1 -1 2 Tony Bretmann 0 1 0 1 +/- attas Celend 0 1 -1 -1 2 Tony Bretmann 0 1 +/- attas Celend 0 0 0 -1 +/- 1 1 0 1 +/- attas Celend 0</td><td>TEAM SUMMARY INDITIONAL W Hampshire 1 2 0 I 1 Colspan="6">INDITIONAL W Hampshire 1 2 3 Tet +/ Botte Dame 1 2 3 Tot +/ Jan Chanter 0 0 0 0 1 3 Jordan Grass 3 2 1 6 1 Powe Jan Chanter 0 0 0 1 4 Dordan Grass 3 2 1 6 7 Powe Jan Chanter 0 0 0 1 1 0 1 1 0 1 1 0 1 <th1< th=""> 1 <th1< th=""> <</th1<></th1<></td><td>W Hampshire 1 2 3 Tot 4/. Miss Clefand 0 1 0 1 0 1 0 1 0 1 0 1 0 1 0 1 0 1 0 1 0 1 0 1 0 1 0 1<!--</td--><td>TEAM SUMMARY Image bases Image bases</td><td>TEAM SUMMARY Image: 1 2 3 Tot 4/-
1 12 15 14 Image: 1 2 3 Tot 4/-
1 12 15 14 W Hampshire 1 0 1 0 1 -
1 0 0 1 0 0 1 -
1 0 0 1 0 0 1 -
1 0 0 0 0 0 0 -
1 4 Vert Pomper Lange 1 2 3 Tot 4/-
1 0 0 1 0 0 1 +
1 41 Power Play Goal-state
0 0 0 0 0 0 -
1 4 Power Play Goal-state
0 0 0 0 0 0 0 -
1 4 Power Play Goal-state
0 0 0 0 0 0 0 -
1 4 Power Play Goal-state
0 0 0 0 0 0 0 0 -
1 4 Power Play Goal-state
0 0 0 0 0 0 0 0 0 0 0 0 0 0 0 0 0 0 0</td><td>TEAM SUMMARY VINI 1 1 1 3 10 10 14 15 14 4 43 415 W Hangshire 1 2 3 Tot 4/-
Jan Chanter VINI 1 4 15 14 4 43 415 VINI 1 1 2 1 Tong Artzman Power Play Goal-Ant (b) 14 15 14 4 43 415 Jan Chanter 0 0 0 1 2 3 Tot 4/-
1 +1 Power Play Goal-Ant (b) 4 4 Power Play Goal-Ant (b) 4 4 Jan Chanter 0 1 1 0 0 0 1 1 0 0 0 0 1 1 0 0 0 1 1 1 1 1 0 0 0 1 1 1 1 1 1 1 1 1 1 1 <th1< th=""> 1 1 <t< td=""></t<></th1<></td></td></td<></td></td> | atias cleand 0 1 0 1 -1 2 and Charter 0 0 0 0 -1 1 2 ameron Marks 0 0 0 0 -1 1 2 ameron Marks 0 0 0 0 -1 4 6 onic Hill 0 0 0 0 1 1 9 onisMusgio 0 0 0 0 1 10 10 are Elementals 0 0 0 0 0 1 11 are Elementals 0 0 1 0 0 1 1 2 1 12 1 2 1 | with angeshire 1 2 3 Tot +/- with a second of the second of | w Hangshire 1 2 3 Tot +/- attas Gleand 0 1 0 1 -1 2 Torp Pretman attas Gleand 0 0 0 -1 -1 2 Torp Pretman attas Gleand 0 0 0 -1 -1 -1 2 Torp Pretman endan van Riemsd 2 0 4 6 -1 4 6 Torp Pretman son Salvaggio 1 2 3 6 -1 10 Anders Bjork ane Eiserman 0 0 0 0 12 Fells Holmberg sector 1 1 2 -2 18 Jake Evans ancus Vela 0 0 0 0 1 2 1 Jow Wegneertic antrus Vela 0 0 0 0 2 Luke Evans Jow Hegneertics antrus Vela 0 0 0 0 | w Hangshire 1 2 3 Tot 4/. W Mote Dame 1 attas Gleand 0 1 -1 -2 Tomy Metzman 0 | with lampshire 1 2
 3 Tot 4// attas Gleand 0 1 0 1 -1 2 Tony Bertzman 0 1 2 attas Gleand 0 1 0 1 -1 2 Tony Bertzman 0 1 0 attas Gleand 0 | with angestive 1 2 3 Tot -/- attas Gleand 0 1 0 1 -1 2 Torry Petetrman 0 1 0 attas Gleand 0 1 0 1 -1 2 Torry Petetrman 0 1 0 attas Gleand 0 <td>with Hampshire 1 2 3 Tot -/- attas Cleand 0 1 0 1 -1 2 Torry Hestman 1 2 3 Tot attas Cleand 0 1 0 1 -1 2 Torry Hestman 0 1 0 1 0 1 0 1 0 1 0 1 0 <td< td=""><td>with Hampshire 1 2 3 Tot -/. attas Gleand 0 1 0 1 -1 2 Tony Britzman 0 1 0 1 +/. attas Gleand 0 1 0 1 -1 2 Tony Britzman 0 1 0 1 +/. attas Gleand 0 0 0 0 1 -1 0 1 +/. attas Gleand 0</td><td>with Hampshire 1 2 3 Tot +/- attas Celend 0 1 -1 2 Tony Bretmann 0 1 0 1 +/- attas Celend 0 1 -1 -1 2 Tony Bretmann 0 1 +/- attas Celend 0 0 0 -1 +/- 1 1 0 1 +/- attas Celend 0</td><td>TEAM SUMMARY INDITIONAL W Hampshire 1 2 0 I 1 Colspan="6">INDITIONAL W Hampshire 1 2 3 Tet +/ Botte Dame 1 2 3 Tot +/ Jan Chanter 0 0 0 0 1 3 Jordan Grass 3 2 1 6 1 Powe Jan Chanter 0 0 0 1 4 Dordan Grass 3 2 1 6 7 Powe Jan Chanter 0 0 0 1 1 0 1 1 0 1 1 0 1 <th1< th=""> 1 <th1< th=""> <</th1<></th1<></td><td>W Hampshire 1 2 3 Tot 4/. Miss Clefand 0 1 0 1 0 1 0 1 0 1 0 1 0 1 0 1 0 1 0 1 0 1 0 1 0 1 0 1<!--</td--><td>TEAM SUMMARY Image bases Image bases</td><td>TEAM SUMMARY Image: 1 2 3 Tot 4/-
1 12 15 14 Image: 1 2 3 Tot 4/-
1 12 15 14 W Hampshire 1 0 1 0 1 -
1 0 0 1 0 0 1 -
1 0 0 1 0 0 1 -
1 0 0 0 0 0 0 -
1 4 Vert Pomper Lange 1 2 3 Tot 4/-
1 0 0 1 0 0 1 +
1 41 Power Play Goal-state
0 0 0 0 0 0 -
1 4 Power Play Goal-state
0 0 0 0 0 0 0 -
1 4 Power Play Goal-state
0 0 0 0 0 0 0 -
1 4 Power Play Goal-state
0 0 0 0 0 0 0 0 -
1 4 Power Play Goal-state
0 0 0 0 0 0 0 0 0 0 0 0 0 0 0 0 0 0 0</td><td>TEAM SUMMARY VINI 1 1 1 3 10 10 14 15 14 4 43 415 W Hangshire 1 2 3 Tot 4/-
Jan Chanter VINI 1 4 15 14 4 43 415 VINI 1 1 2 1 Tong Artzman Power Play Goal-Ant (b) 14 15 14 4 43 415 Jan Chanter 0 0 0 1 2 3 Tot 4/-
1 +1 Power Play Goal-Ant (b) 4 4 Power Play Goal-Ant (b) 4 4 Jan Chanter 0 1 1 0 0 0 1 1 0 0 0 0 1 1 0 0 0 1 1 1 1 1 0 0 0 1 1 1 1 1 1 1 1 1 1 1 <th1< th=""> 1 1 <t< td=""></t<></th1<></td></td></td<></td> | with Hampshire 1 2 3 Tot -/- attas Cleand 0 1 0 1 -1 2 Torry Hestman 1 2 3 Tot attas Cleand 0 1 0 1 -1 2 Torry Hestman 0 1 0 1 0 1 0 1 0 1 0 1 0 0 0 0 0 0 0 0 0 0 0 0 0 0 0 0 0
 0 0 <td< td=""><td>with Hampshire 1 2 3 Tot -/. attas Gleand 0 1 0 1 -1 2 Tony Britzman 0 1 0 1 +/. attas Gleand 0 1 0 1 -1 2 Tony Britzman 0 1 0 1 +/. attas Gleand 0 0 0 0 1 -1 0 1 +/. attas Gleand 0</td><td>with Hampshire 1 2 3 Tot +/- attas Celend 0 1 -1 2 Tony Bretmann 0 1 0 1 +/- attas Celend 0 1 -1 -1 2 Tony Bretmann 0 1 +/- attas Celend 0 0 0 -1 +/- 1 1 0 1 +/- attas Celend 0</td><td>TEAM SUMMARY INDITIONAL W Hampshire 1 2 0 I 1 Colspan="6">INDITIONAL W Hampshire 1 2 3 Tet +/ Botte Dame 1 2 3 Tot +/ Jan Chanter 0 0 0 0 1 3 Jordan Grass 3 2 1 6 1 Powe Jan Chanter 0 0 0 1 4 Dordan Grass 3 2 1 6 7 Powe Jan Chanter 0 0 0 1 1 0 1 1 0 1 1 0 1 <th1< th=""> 1 <th1< th=""> <</th1<></th1<></td><td>W Hampshire 1 2 3 Tot 4/. Miss Clefand 0 1 0 1 0 1 0 1 0 1 0 1 0 1 0 1 0 1 0 1 0 1 0 1 0 1 0 1<!--</td--><td>TEAM SUMMARY Image bases Image bases</td><td>TEAM SUMMARY Image: 1 2 3 Tot 4/-
1 12 15 14 Image: 1 2 3 Tot 4/-
1 12 15 14 W Hampshire 1 0 1 0 1 -
1 0 0 1 0 0 1 -
1 0 0 1 0 0 1 -
1 0 0 0 0 0 0 -
1 4 Vert Pomper Lange 1 2 3 Tot 4/-
1 0 0 1 0 0 1 +
1 41 Power Play Goal-state
0 0 0 0 0 0 -
1 4 Power Play Goal-state
0 0 0 0 0 0 0 -
1 4 Power Play Goal-state
0 0 0 0 0 0 0 -
1 4 Power Play Goal-state
0 0 0 0 0 0 0 0 -
1 4 Power Play Goal-state
0 0 0 0 0 0 0 0 0 0 0 0 0 0 0 0 0 0 0</td><td>TEAM SUMMARY VINI 1 1 1 3 10 10 14 15 14 4 43 415 W Hangshire 1 2 3 Tot 4/-
Jan Chanter VINI 1 4 15 14 4 43 415 VINI 1 1 2 1 Tong Artzman Power Play Goal-Ant (b) 14 15 14 4 43 415 Jan Chanter 0 0 0 1 2 3 Tot 4/-
1 +1 Power Play Goal-Ant (b) 4 4 Power Play Goal-Ant (b) 4 4 Jan Chanter 0 1 1 0 0 0 1 1 0 0 0 0 1 1 0 0 0 1 1 1 1 1 0 0 0 1 1 1 1 1 1 1 1 1 1 1 <th1< th=""> 1 1 <t< td=""></t<></th1<></td></td></td<> | with Hampshire 1 2 3 Tot -/. attas Gleand 0 1 0 1 -1 2 Tony Britzman 0 1 0 1 +/. attas Gleand 0 1 0 1 -1 2 Tony Britzman 0 1 0 1 +/. attas Gleand 0 0 0 0 1 -1 0 1 +/. attas Gleand 0 | with Hampshire 1 2 3 Tot +/- attas Celend 0 1 -1 2 Tony Bretmann 0 1 0 1 +/- attas Celend 0 1 -1 -1 2 Tony Bretmann 0 1 +/- attas Celend 0 0 0 -1 +/- 1 1 0 1 +/- attas Celend 0 | TEAM SUMMARY INDITIONAL W Hampshire 1 2 0 I 1 Colspan="6">INDITIONAL W Hampshire 1 2 3 Tet +/ Botte Dame 1 2 3 Tot +/ Jan Chanter 0 0 0 0 1 3 Jordan Grass 3 2 1 6 1 Powe Jan Chanter 0 0 0 1 4 Dordan Grass 3 2 1 6 7 Powe Jan Chanter 0 0 0 1 1 0 1 1 0 1 1 0 1 <th1< th=""> 1 <th1< th=""> <</th1<></th1<> | W Hampshire 1 2 3 Tot 4/. Miss Clefand 0 1 0 1
0 1 0 1 0 1 0 1 0 1 0 1 0 1 0 1 0 1 0 1 0 1 0 1 </td <td>TEAM SUMMARY Image bases Image bases</td> <td>TEAM SUMMARY Image: 1 2 3 Tot 4/-
1 12 15 14 Image: 1 2 3 Tot 4/-
1 12 15 14 W Hampshire 1 0 1 0 1 -
1 0 0 1 0 0 1 -
1 0 0 1 0 0 1 -
1 0 0 0 0 0 0 -
1 4 Vert Pomper Lange 1 2 3 Tot 4/-
1 0 0 1 0 0 1 +
1 41 Power Play Goal-state
0 0 0 0 0 0 -
1 4 Power Play Goal-state
0 0 0 0 0 0 0 -
1 4 Power Play Goal-state
0 0 0 0 0 0 0 -
1 4 Power Play Goal-state
0 0 0 0 0 0 0 0 -
1 4 Power Play Goal-state
0 0 0 0 0 0 0 0 0 0 0 0 0 0 0 0 0 0 0</td> <td>TEAM SUMMARY VINI 1 1 1 3 10 10 14 15 14 4 43 415 W Hangshire 1 2 3 Tot 4/-
Jan Chanter VINI 1 4 15 14 4 43 415 VINI 1 1 2 1 Tong Artzman Power Play Goal-Ant (b) 14 15 14 4 43 415 Jan Chanter 0 0 0 1 2 3 Tot 4/-
1 +1 Power Play Goal-Ant (b) 4 4 Power Play Goal-Ant (b) 4 4 Jan Chanter 0 1 1 0 0 0 1 1 0 0 0 0 1 1 0 0 0 1 1 1 1 1 0 0 0 1 1 1 1 1 1 1 1 1 1 1 <th1< th=""> 1 1 <t< td=""></t<></th1<></td> | TEAM SUMMARY Image bases Image bases | TEAM SUMMARY Image: 1 2 3 Tot 4/-
1 12 15 14 Image: 1 2 3 Tot 4/-
1 12 15 14 W Hampshire 1 0 1 0 1 -
1 0 0 1 0 0 1 -
1 0 0 1 0 0 1 -
1 0 0 0 0 0 0 -
1 4 Vert Pomper Lange 1 2 3 Tot 4/-
1 0 0 1 0 0 1 +
1 41 Power Play Goal-state
0 0 0 0 0 0 -
1 4 Power Play Goal-state
0 0 0 0 0 0 0 -
1 4 Power Play Goal-state
0 0 0 0 0 0 0 -
1 4 Power Play Goal-state
0 0 0 0 0 0 0 0 -
1 4 Power Play Goal-state
0 0 0 0 0 0 0 0 0 0 0 0 0 0 0 0 0 0 0 | TEAM SUMMARY VINI 1 1 1 3 10 10 14 15 14 4 43 415 W Hangshire 1 2 3 Tot 4/-
Jan Chanter VINI 1 4 15 14 4 43 415 VINI 1 1 2 1 Tong Artzman Power Play Goal-Ant (b) 14 15 14 4 43 415 Jan Chanter 0 0 0 1 2 3 Tot 4/-
1 +1 Power Play Goal-Ant (b) 4 4 Power Play Goal-Ant (b) 4 4 Jan Chanter 0 1 1 0 0 0 1 1 0 0 0 0 1 1 0 0 0 1 1 1 1 1 0 0 0 1 1 1 1 1 1 1 1 1 1 1 <th1< th=""> 1 1 <t< td=""></t<></th1<> |

Prd Time Team			red					ssis				n ice			e on i			ls by		iod		
1. 1st 01:04 ND	EV .	And	lers E	Bjor	k/16				Dello/6		.0,6,4	,25,9	- 2	21,1	3,15,7	,4		n 1		3		
2. 1st 04:58 BC	FV.	Chri	is Cal	Inar	1/4				is Gilbert/10 Cotton/10		8,24,12	11.2		11.1	7,18,6	5	ND BC	2		0 3	4	
. 150 01150 50		ciiii	Jea		., .				White/9		0,24,12	, , .		,.	,10,0	,5	BC	1	- 2	د	6	
3. 1st 06:10 ND	EV .	And	Irew (Ogle	evie/	13			is Gilbert/11	1	5,4,1	8,26,	6 2	27,14	1,12,3	,2	Sho	ts by	/ Per	hoi		
1 2-1 04-40 PC	514	Church	a Du		(7				Evans/17	12.0	c co 47	45.0		10 F	10.0		Tear		2		Tot	
4. 2nd 04:48 BC	EV	Chri	is Bro	own	//				Fitzgerald/1		0,22,18	,15,3		10,5,	19,9,6	S	ND		15		33	
5. 2nd 06:35 ND	EV	Felix	x Hol	mb	erg/1				Evans/18		2,18,3,	12,11	1	21,1	2,11,7	,4	BC	13	17	14	44	
									n Gross/15								Bou	or D	1	Coal	e-A	tt (Sh
5. 2nd 08:36 ND	SH	And	rew (Ogle	evie/	14			rs Bjork/22 n Gross/16	1	5,10	24,3	- 2	21,1	9,18,5	,2	Prd		N			BC
7. 2nd 15:20 BC	FV	Coli	n Wh	ite/	12				new Gaudrea	u/12	8.21	9.6.4	1	18.2	1,15,5	.2	1st		0-0			-0 (0
				,					udek/5	-,	,	-,-, .			.,,-	/-	2nd 3rd		0-1 0-2			-2 (5)
8. 3rd 01:59 BC	EV .	Juliu	us Ma	attili	a/5				Cotton/11		6,18,15	,10,6	- 2	26,1	7,5,11	,6	Tota		0-3	(8)		-3 (5)
9. 3rd 15:59 BC	FV.	Chri	is Cal	Inar	/5				Fitzgerald/ Cotton/12		8 21	11.6	4 1	11.1	7,26,3	2	Dom	altia	- MI			
5. 510 15.55 DC	LV	CIIII	s ca	mai	1/ 5				Mattila/5		.0,21	11,0,		,.	,20,5	,2	Pen		s-mi Ni		es d	y Prd BC
10.3rd 18:53 BC	EN	Rya	n Fita	zgei	rald/	5			Fitzgerald/	14 2	6,18,15	,10,9,3	1	19,5	9,4		1st		0-	0		0-0
				_	EAM												2nd 3rd		2			1-2 4-8
							mm										Tota	al l	4-			5-10
# Notre Dame 2 Tony Bretzman	G	A	Pi	Sh	+/-	<u>BI</u> 1		# 2	Boston College Scott Savag		G 0		7i 0	<u>Sh</u> 0	+/- E	2						
3 Jordan Gross	0	2	0	6	0	2		3	Luke McInni		0		0	4		0		e sta hris (
4 Dennis Gilbert	ő	2	0	2	0	3			Michael Kim		0		õ	3		2		ndrev				
6 Tory Dello	Ő	1	4	2	-1	2		5	Casev Fitzge		Ō	3	2	1		4		asey				
9 Dawson Cook	ō	õ	0	2	-1	2		6	Michael Carr		ō		ō	2	+3	3		,				
10 Anders Bjork	1	1	2	3	0	0		7	Connor Moo		0	0	0	0	-2	0	Offic	ials:				
11 Cal Burke	0	0	0	0	-1	1		9	Austin Cang		0	0	0	2	+2	2		ree:J				
12 Felix Holmberg	1	0	0	1	+1	0		10	Chris Brown		1	0	2	4	+1	0						nhard
15 Andrew Oglevie	2	0	0	5	-1	0		11	Chris Calnar	1	2	0	0	4	+2	0		sman				
18 Jake Evans	0	2	0	4	-1	0		12	Mike Booth		0	0	0	2	-2	1		sman				nti n Burk
19 Mike O'Leary	0	0	2	0	0	0			Zach Walker	r	0		0	0		0		er:Jo				n Burk
21 Joe Wegwerth	0	0	0	0	-2	0			JD Dudek		0		0	3		1	500	61.30	511 L	entii	ic.	
22 Andrew Peeke	0	0	0	3	-1	3			David Cotto	n	0		2	2		0						
24 Luke Ripley	0	0	0	0	0	0			Colin White		1		2	2		1						
25 Dylan Malmquist	0	0	0	1	+1				Ryan Fitzger		1		0	9		0						
26 Cam Morrison	0	0	0	0	-2	0			Matthew Ga				2	1		0						
28 Jack Jenkins	0	0	0	4	-3	0			Julius Mattil		1		0	2		1						
29 Bo Brauer	0	0	0	0	0	0			Graham McF	mee	0		0	3	-1	0						
32 Cale Morris	a	np							Ian Milosz		d	np										
33 Chad Katunar Totals	4	8	8	33	-12	14		35	Ryan Edquis Totals	t	6	11 1	0	44	+9 1	7						
									GOALT						-							-
## Notre Dame 40 Cal Petersen		Dec	58:	lin	GA	12	2 15		Saves 38		Joe 1	n Colle	ge			ec V	Min 60:00	GA 4	7	2 13	3 9	Saves 29
EMPTY NET		L		48 12	1	12			0	21	206				v	•	00:00	4		10	7	25
				-	-	5	2	2	-													
									PENALTY													
Prd Player 2nd Tory Dello		eam	Min	Offe Hool					me 7:36 PP		Play		0.07	d	Tean BC		Offen: Hookin				me):48	
2nd Tory Dello 2nd Chris Brown		ID IC		Hool Hool					2:36 PP 2:31 PP			y Fitzg rs Bjor		u	BC ND	2.	Hookin Holdin	y The	Stick):48	
2nd Tory Dello	N			Trip					5:20 PP			new Ga		reau	BC		Hookin		JUCK		5:44	PP
Brd David Cotton	В	C	2.	High	Stick	ing		02	2:13 PP			White			BC		Elbowi				3:26	
3rd Mike O'Leary	N	D		Trip				10):21 PP									-				

Hockey Game Box Score (Final) #15 Notre Dame vs #13 Boston College (Jan 28, 2017 at Chestnut Hill, Mass.)

o (14 0 2 7 E 2 HEA) vo. Boston College (17 0 2 12 2 1 HEA)

)at	e: Feb 03	2017 •	Loca	tion	n: No	otre	Dan	ne, li	nd. • /	Arer	-5-3 HEA) a: Compton :13 PM • Tot														
	Prd Time	Team		Scor	red b	v			A	ssist	5	,	Vis. on i	ice		Hor	ne on	ice	G	oals b	y Peri	iod			
	1st 05:59	ND	EV	And	rew (Dgle	vie/15	5			ello/7		26,37,3	4,25,	21	15,6	5,28,2	5,4		am	1	2	3 (Tot
	1st 16:34	ND	EV	Bo B	Braue	r/3			N	like (Malmquist/13 D'Leary/1 w Peeke/8		20,16,3	4,9,2	6	29,1	19,22,	3,12	N	VM D	0 2	1 0	3 2	0 0	4 4
	2nd 17:50	UVM			n Bov						ny Petruzze/4 Moriarty/4		9,28,15,				12,9,3			iots b am	y Peri 1	iod 2	3 (от	Tot
	3rd 00:30 3rd 01:52	UVM	PP FV		Ham s Colt				-				5,21,17,				22,3,2			/M	12	17 :	12	6	47
	ord 01:52	UVM	EV	r(OS	s colt	un/:	10				llvaro/5 Puskarich/9		37,15,2	1,25,	3	25,2	22,3,1	0,28	N	D	10	9	14	1	34
	3rd 07:43	UVM	EV		dy Shi		7		-				22,26,1				1,18,2			wer I	alaw 4	ionl-		(ch)	
	3rd 16:50	ND	EV	Jake	e Evar	ns/9					rke/6 i Gross/17		13,19,1	7,18,	15	18,1	11,3,2	2,26	P	rd		UVM			ND
	3rd 18:47	ND	EX	Carr	n Mor	riso	n/7				vans/19		21,20,1	8,5		26,1	8,22,3	8,15,11	1:			0-2 (3			0-1 (2
									A	ndre	w Peeke/9								31			0-1 (3 1-2 (3			0-2 (4 1-2 (8
							TF	am s	UMMA	RY									0	T		0-0 (0			0-0 (0
	Vermont		1	2	3 (от	Tot	+/-		#	Notre Dame		1	2	3	от	Tot	+/-				1-5 (9			1-5 (14
	Mike Lee		0	0	0	0	0	+2		2	Tony Bretzman	1	0	0	0	0	0	0		naltie rd	es-Mi	nutes		Prd	ND
	Rob Hamilt		0	1	1	0	2	0		3	Jordan Gross		0	3	3	0	6	-1	1			1-2	_		2-4
	Brian Bowe Travis Blan		3	3	2	2	10	0		4	Dennis Gilbert Tory Dello		0	0	0	0	0	+1 +1		nd		3-6			3-6
	Liam Cough		0	0	0	0	0	-1		8	Ben Ostlie		ō	ō	0	0	0	0	31			2-4 0-0			1-2 0-0
	Corey Mori		ō	ō	ō	2	2	+2		9	Dawson Cook		ō	ō	ō	ō	ō	-1		i ntal		6-12			6-12
	Derek Lode		0	0	1	0	1	-1		11	Cal Burke		1	2	0	0	3	0		Juli		0 11			0 11
	Craig Puffe		0	1	1	0	2	-1		12	Felix Holmberg		0	0	0	0	0	0		iree st					
	Matt O'Dor		1	1	0	0	2	-1		15	Andrew Oglevi	e	1	1	1	0	3	+1		Jake I					
	Jarrid Privit Brendan Br		2	0	2	0	2	-1		18 19	Jake Evans Mike O'Learv		0	0	2	0	2	-1		Ross					
	Mario Pusk		1	3	0	1	4	-1		21	Joe Wegwerth		0	0	0	0	0	0	5.	Anun	ew re	eve			
	Brady Shaw		2	õ	1	õ	3	+1		22	Andrew Peeke		2	1	0	õ	3	ő		ficials					
	Matt Alvaro		0	1	1	ō	2	0		24	Luke Ripley		1	0	ō	ō	1	-1		feree					
6	Trey Phillip	5	0	1	0	0	1	-1		25	Dylan Malmqui	ist	2	0	0	0	2	0		feree					
	Anthony Pe		0	0	0	0	0	+2		26	Cam Morrison		0	1	3	0	4	+1		resma				ani	
	Jake Massie		1	1	0	0	2	-2		28	Jack Jenkins		1	0	3	0	4	0	LI				·· D		
	Ross Coltor TEAM		2	4	1	1	8	0		29 TM	Bo Brauer TEAM		1	0	0	0	1	0							
	Pat Feeley		-	Inp	U	U	U	U			Cale Morris			np	U	U	U	U							
<u> </u>	Totals		12		12	6	47	0		33	Chad Katunar			np											
											Totals		10		14	1	34	0							
											GOAL	TEND	ERS												
	Vermont		c)ec	мі		GA	1		от	Saves	**	Notre E					Dec	Min	GA	1	2	3	от	Save
0	Stefanos Le	kas		Т	65:0	10	4	8	9 12	1	30	40	Cal Pet EMPTY					т	64:48 0:12	4	12	16 0	9 0	6	4
											PENALTY	SUM								5	5	-	-	-	
d	Player		,	'eam	M	in0 ⁴⁴	ense			т	me	Prd	Player				τ.	eam	MinOffe	nse			Tin	ne	
t	Dennis Gilbr	ert	1	ND.		2.Sla	shing			07	:55 PP	2nd	Dylan I	Malm	quist		N	D	2.Unsp	ortsm		Condu	ic 14:	:16	
t	TEAM Colin Molenh			JVM db				Playe	rs On Ice		:54 PP	2nd 2nd	Rob Ha				UN	WM	2.Inter		e		18:	:09 :00	PP PP
it nd	Felix Holmb Liam Cough			JVM		2. (rij 2. Trij	oping				::31 PP :53 PP	2nd 3rd	Dennis					ID IVM	2.Elbo 2.Hool	king				:00 :35	PP
hd	Tory Dello			۱D		2.Ho	Iding			07	:17 PP	3rd	Jake Er	vans				ID	2.Hool	cing			14:	:04	PP
١d	Rob Hamilto	in		JVM	-	2.Int	erferer	ice		14	:16	3rd	Brady	Shaw			U	WM	2.Hool	cing			17:	:47	PP

Hockey Game Box Score (Final) #12 Vermont vs #17 Notre Dame (Feb 04, 2017 at Notre Dame, Ind.) Vermont (14-10-4, 7-6-3 HEA) vs. Notre Dame (17-8-3, 9-5-2 HEA) Date: Feb 04, 2017 • Location: Notre Dame, Ind. • Arena: Compton Family Arena Attendance: 4744 • Start time: 6:40 pm • End time: 9:01 pm • Total time: 2:21 Prd Time Team Scored by 1. 1st 14:00 UVM EX Matt O'Donnell/2 2. 2nd 14:50 ND EV Andrew Oglevie/16 3. 2nd 19:42 ND EV Jordan Forsos/7 4. 3rd 15:04 ND EV Mike O'Leary/1 Assists Liam Coughlin/5 als by Pe Vis. on ice Home on ice 18,13,17,19,5,37 10,18,26,4,6 18,13,17,19,5,37 10,18,26,4,6 26,21,25,37,5 15,18,3,11,22 25,15,3,37 3,18,10,22 16,5,20,9,18 19,4,9,6,11 Team 1 2 3 Tot UVM 1 0 0 1 ND 0 2 2 4 -Jake Evans/20 Dennis Gilbert/12 Dawson Cook/3 Dennis Gilbert/13 Cal Petersen/1 Shots by Period 5. 3rd 18:05 ND EN Cal Burke/2 9.20.17.16.5.18 11.4.6.9.19 Team UVM ND 1 2 3 Tot 11 12 9 32 12 10 6 28 Note Dame 2 Tony Bretzman 3 Domit Stilbert 4 Domit Stilbert 5 Tony Denis Stilbert 6 Tony Denis Stilbert 7 Domot Stilbert 9 Dewon Scale 9 Dewon Scale 9 Dewon Scale 10 Anders Bjork 11 Cale lawfe 12 Anderweite 13 Jake knichtweite 14 Jake Keite 15 Jake Keite 20 Zaker Medrise 21 Jake Keite 22 Anderweite 23 Jake Keite 24 Leike Ripley 23 Jake Keite 24 Leike Ripley 23 Jake Keite 24 Leike Ripley 23 Cale Morriso 23 Cale Morriso 23 Cale Morriso 24 Leike Morriso 25 Chan Morrison TEAM SUMMARY Vernent Mike Let Kob Hamilton Tom forgione Bran Bowen Tom forgione Bran Bowen Torixy Blankel Corey Moniarty Derek Lodermeier Derek Lodermeier Derek Lodermeier Jarid Phritera Di Jarid Phritera Di Jarid Phritera Alsh Abaro Torials Derek Lodermeier Totals Powe Prd 1st Play Goals-Att (Sh) 0-1 (2) 0-1 (1) 0-1 (2) 0-3 (5) ND 0-3 (4) 2nd 3rd Total 0-3 (4) 0-1 (2) 0-0 (0) 0-4 (6) Penalt Prd 1st 2nd 3rd Total inutes by Pro 3-6 2-4 1-2 6-12 ND 1-2 2-4 2-4 5-10 Three stars: 1. Jordan Gross 2. Cal Petersen 3. Andrew Oglevie Officials: Referee:Stephen McInchak Referee:Chris Federico Linesman:Robert Shintani Linesman:Ed Moberg dnp 11 12 9 32 -14 GOALTENDERS ## Vermont 40 Stefanos Lekkas EMPTY NET Min GA 59:52 3 0:08 1 1 2 3 12 8 4 0 0 0 Saves 24 0 ## Notre Dame 40 Cal Petersen Min GA 1 2 3 Saves 60:00 1 10 12 9 31 Dec L Dec W PENALTY SUMMARY Prd Player 2nd Craig Puffer 2nd Mike O'Leary 3rd Ben Ostlie 3rd Mike O'Leary 3rd Trey Phillips Team MinOffense UVM 2.Slashing ND 2.High Sticking ND 2.Slashing The Goalie ND 2.Roughing Atw MinOffense 2.Hooking 2.Holding 2.Interferen 2.Hooking 2.Slashing 2.Tripping Prd Player 1st Mario Puskarich 1st Dennis Gilbert 1st Dennis Gilbert 1st Brendan Bradley 2nd Brian Bowen 2nd Dennis Gilbert Team UVM UVM ND UVM UVM ND Time 05:04 08:56 14:00 16:42 00:35 07:09 PP PP PP PP PP Time 18:43 18:43 09:51 PP 09:51 09:51 Win-Cal Petersen (15-9-4), Loss-Stefanos Lekkas (14-6-3), Referee's signature

Hockey Game Box Score (Final) #16 Notre Dame vs Maine (Feb 10, 2017 at Portland, Maine)

Notre Dame (16-9-4, 9-5-3) vs. Maine (10-16-3, 4-12-1) Date: Feb 10, 2017 • Location: Portland, Maine • Arena: CrossInsurance Arena Attendance: 4990 • Start time: 7:05pm • End time: 9:15pm • Total time: 2:10

		cored				Assi				Vis. d					on ice		als by				
. 1st 01:05 ND	EV Ja	ick Jei	nkins	5/4		Cal B				28,11,1	5,24,	27	27,1	8,12,3	,23	Tea		L 2			
						Denn	is G	ilbert/	14							ND		21		3	
. 1st 06:22 ND		nders				-				10,18,2				2,3,47		MA	IN (0 (2	2	
 2nd 01:37 ND 		ndrew						ilbert/		15,6,											
 3rd 12:42 MAIN 	EV B	rendai	n Rol	bbin	s/4			ron/1	7	10,6,26	,22,11	8	22,8	9,47,1	B,21	Sh	ots b	v Pe	riod		
								ker/4								Tea		1 2			
5. 3rd 19:56 MAIN	EX N	olan V	/esey	//9		Cam	Brow	wn/27		11,3,	28,2	2	13,1	2,3,2,8	19,21	ND		2 9			
																	IN 13				
			т	FEAN	1 SUI	MMARY	r									in A		- /	12	51	
# Notre Dame	1 2		۲ot +				Main			1				+/-							tt (Sl
3 Jordan Gross	1 2				1	2		rick H		2	1	0	3	0	3	Pre		N			MAIN
4 Dennis Gilbert	0 0			+1		3		Mich		2	0	1	3		1	1st		0-1			0-1 (4
6 Tory Dello	1 0		2	0	4	5		in Sm		0	1	0	1	0	1	2n		0-2			0-1 (1
8 Ben Ostlie	0 0		0	0	1			ise Pe		3	1	1	5		2	3rc		0-1			1-2 (3
9 Dawson Cook	0 0		1	0	0			an Ve		1	1	4	6	-1	1	Tot	aı	0-4	(5)		1-4 (8
10 Anders Bjork	2 1		3	0	0			Iric La		1	0	1	2	0	0		141 -				
11 Cal Burke	1 0			+2	1				ehlbau		0	0	0	-1	2	Per		IS-MI			oy Pro MAIN
12 Felix Holmberg	0 0		0	0	0			n Brov		0	0	0	0	0	1	1st		<u>N</u>			1-2
15 Andrew Oglevie	0 3			+2	1				Robbir			1	2	0	0	1st 2n		1-			3-6
18 Jake Evans	2 1		4	0	0			n Beck		0	0	1	1	-1	0	2n 3rr		2-			3-6
19 Mike O'Leary	0 1	0	1	0	0	24	Pete	er Hou	Isakos	0	0	0	0	0	0	Tot		4-			5-10
22 Andrew Peeke	1 0	0	1	0	3	25	Eric	Schu	rhame	r O	1	0	1	-1	0	101	.01	4-	0		5-10
24 Luke Ripley	1 0	0	1	+1	2	26	Rob	in Ho	glund	1	0	0	1	0	0	The	ee sta	arc			
25 Dylan Malmouist	0 1		1	0	0			rick SI		1	1	0	2	-2	1		Ander		rk		
26 Cam Morrison	2 0		2	ő	1			niel Pe		Ô	1	õ	1	õ	0		lack J				
27 Bobby Nardella	0 0			+1				k Han		Ő		1	1	Ő	5		Brend			ins	
28 Jack Jenkins	1 0			+2	0			com H		0		1	1	0	0	5.1					
29 Bo Brauer	0 0			0				ine By		0		1	1	0	0	Off	icials:				
			0	-	-								-	0	0				ence	. Mur	phy
32 Cale Morris	dnp		0	-			Ste	phen l	Mundi	n ī	dnp	12		-	-	Ref	eree:	Terre			
32 Cale Morris 33 Chad Katunar	dnp)		+1	15			phen l			dnp	12		-10	-	Ref Ref Lin	eree: eree: esmai	Terre Thon n:Jef	nas f Mo	Frye Cork	r de
32 Cale Morris	dnp)	28	+1	15		Ste	phen l		n ī	dnp	12		-	-	Ref Ref Lin	eree: eree: esmai esmai	Terre Thon n:Jef n:Ste	nas f Mo even	Frye Cork Mur	r de
32 Cale Morris 33 Chad Katunar	dnp)		+1	15		Ste	phen l		n ī	dnp	12		-	-	Ref Ref Lin	eree: eree: esmai	Terre Thon n:Jef n:Ste	nas f Mo even	Frye Cork Mur	r de
32 Cale Morris 33 Chad Katunar	dnp)		+1	15		<u>Ste</u> Toti	phen l als		12	dnp 7	12		-	-	Ref Ref Lin	eree: eree: esmai esmai	Terre Thon n:Jef n:Ste	nas f Mo even	Frye Cork Mur	r de
32 Cale Morris 33 Chad Katunar Totals	dnr 12 9	7		+1 GA	15		<u>Ste</u> Toti	phen l als GOA	Mundir LTEN	12	<u>dnp</u> 7 S	12		-	-	Ref Ref Lin Lin Sco	eree: esmai esmai orer:B	Terre Thon n:Jef n:Ste	nas f Mo even	Frye Cork Mur Poli	r de
32 Cale Morris 33 Chad Katunar Totals ## Notre Dame	dnp 12 9	ec	28			33	<u>Ste</u> Toti	phen l als GOA	Mundir LTEN	12 12	dnp 7 S		31	-10	17	Ref Ref Lin Lin Sco	eree: esmai esmai orer:B	Terre Thon h:Jef h:Ste rand	nas f Mc even on F	Frye Cork Mur Poli	r de ray
32 Cale Morris 33 Chad Katunar Totals ## Notre Dame	dnp 12 9	ec	28 Min	GA	1	<u>33</u>	<u>Ste</u> Toti	goa goa	<u>Mundir</u> LTEN <u>##</u> 35	DER:	dnp 7 S e Mc	Gov	31 vern	-10	17 Dec	Ref Ref Lin Sco Min 40:00	eree: esmai esmai orer:B	Terre Thon n:Jef n:Ste rand 10	nas f Mc ven on F 2 8	Frye Cork Mur Poli	r de ray Save
32 Cale Morris 33 Chad Katunar Totals ## Notre Dame	dnp 12 9	ec	28 Min	GA	1	<u>33</u>	<u>Ste</u> Toti	goa goa	<u>Mundir</u> LTEN <u>##</u> 35	DER:	np 7 5 e Mc t Mc	Gov	31 rern	-10	17 Dec	Ref Line Line Sco Min 40:00 18:54	eree: esmai esmai orer:B GA 3 0	Terre Thon h:Jef h:Ste rand 10 0	nas f Mc even on F 2 8 0	Frye Cork Mur Poli 3 0 7	r de ray Save
32 Cale Morris 33 Chad Katunar Totals ## Notre Dame	dnp 12 9	ec	28 Min	GA	1	<u>33</u>	<u>Ste</u> Toti	goa goa	<u>Mundir</u> LTEN <u>##</u> 35	DER:	np 7 5 e Mc t Mc	Gov	31 rern	-10	17 Dec	Ref Ref Lin Sco Min 40:00	eree: eree: esman esman orer:B	Terre Thon n:Jef n:Ste rand 10	nas f Mc ven on F 2 8	Frye Cork Mur Poli 3 0 7	r de ray Save
32 Cale Morris 33 Chad Katunar Totals ## Notre Dame	dnp 12 9	ec	28 Min	GA	1	<u>33</u>	Ste Toti	goa GOA ves 29	Mundii LTEN 35 36	DER: Main Rob Mat EMP	dnp 7 S e Mc t Mc t Mc	Gov	31 rern	-10	17 Dec	Ref Line Line Sco Min 40:00 18:54	eree: esmai esmai orer:B GA 3 0	Terre Thon h:Jef h:Ste rand 10 0	nas f Mc even on F 2 8 0	Frye Cork Mur Poli 3 0 7	r de ray Save
32 Cale Morris 33 Chad Katunar Totals ## Notre Dame 40 Cal Petersen	dnp 12 9 D	ec 60	28 <u>Min</u> 0:00	<u>GA</u> 2	1	<u>33</u> <u>2 3</u> 7 10	Ste Toti Sa	goa GOA ves 29	Mundii LTEN 35 36 TY SU	DER: Main Rob Mat EMF	Mc Mc Mc TY RY	Gov	31 rern	-10	17 Dec	Ref Ref Line Sco Min 40:00 18:54 1:06	eree: esmai esmai orer:B GA 3 0 0	Terre Thon h:Jef h:Ste rand 10 0	nas f Mc even on F 8 0 0	Frye Cork Mur Poli 3 0 7 0	r de ray Save
32 Cale Morris 33 Chad Katunar Totals ## Notre Dame 10 Cal Petersen Prd Player	dnp 12 9 Dr	ec V 60	28 <u>Min</u>):00	GA 2	1	<u>33</u> 2 <u>3</u> 7 10	Ste Toti Sa P	GOA Ves 29 ENAL	LTEN <u>##</u> 35 36 TY SU <u>Pr</u>	DER Main Rob Mat EMP MMA	dnp 7 S e Mc t Mc PTY RY RY	Gov orris NET	31 rern	-10	17 Dec L	Ref Ref Lin Lin Sco Min 40:00 18:54 1:06	GA GA 0 0 0	Terre Thon h:Jef h:Ste rand 10 0	nas f Mcc even on F 8 0 0 0	Frye Cork Mur Poli 3 0 7 0	r de ray Save
32 Cale Morris 33 Chad Katunar Totals ## Notre Dame 40 Cal Petersen Prd Player Ist Ben Ostile	dnp 12 9 Do V	ec V 60	28 <u>Min</u> 0:00	GA 2	1 12	<u>33</u> 2 <u>3</u> 7 10	<u>Ste</u> Toti <u>Sa</u> <u>P</u> <u>ime</u> 7:48	GOA Ves 29 ENAL	LTEN ## 35 36 TY SU <u>Pn</u> 2n	DER: Main Rob Mat EMF MMA	Anp 7 8 e Mc t Mo rTY RY rer Bec	Gov orris NET	31 rern	-10	17 Dec L	Ref Ref Linu Sco Min 40:00 18:54 1:06 <u>MiOffer</u> 2.Holdli	eree: esmai esmai orer:B GA 3 0 0 0	Terre Thom h:Jef h:Ste rand 10 0 0	nas f Mc even on F 8 0 0 0	Frye Cork Mur Poli 3 0 7 0 7 0	r de ray Save
32 Cale Morris 33 Chad Katunar Totals ## Notre Dame 40 Cal Petersen Prd Player Ist Ben Ostlie Ist Baine Byron	dnp 12 9 Dr	ec V 60 am Mil 2 ne 2	28 <u>Min</u> 0:00	GA 2	1 12	<u>33</u> 2 <u>3</u> 7 10	Ste Toti Sa P	GOA ves 29 ENAL	LTEN ## 35 36 TY SU Pn 3rc	DER Main Rob Mat EMP MMA	Anp 7 8 e Mc t Mc t Mc t Mc t Mc t TY RY RY (er 1 Bec 2 Rip	Gov orris NET	31 rern	-10 -10 M	17 Dec L	Ref Ref Lin Lin Sco Min 40:00 18:54 1:06	GA GA GA GA GA GA GA GA GA GA GA GA GA G	Terre Thom n:Jefin:Ster rand 10 0	nas f Mc even on F 8 0 0 0	Frye Cork Mur Poli 0 7 0 7 0 7:22 4:56	r de ray Save
32 Cale Morris 33 Chad Katunar Totals ## Notre Dame 40 Cal Petersen Prd Player Ist Ben Ostlie Ist Baine Byron	dnp 12 9 D V	ec V 60 am Min 2 ne 2 2	28 <u>Min</u> 0:00	GA 2 2 ping rferei s-Ch	1 12	<u>33</u> 2 <u>3</u> 710	Ste Tota Sa P ime 7:48 9:55	GOA ves 29 ENAL	Mundii LTEN 35 36 TY SU 2n 3rd 3rd	DER: Main Rob Mat EMP MMA	Anp 7 S e Mc t Mc PTY RY RY RY Mich	Gov orris NET	31 rern	-10 -10 M	17 Dec L	Ref Ref Linu Sco Min 40:00 18:54 1:06 <u>MiOffer</u> 2.Holdiu 2.Holdiu 2.Holdiu	GA GA GA GA GA GA GA GA GA GA GA GA GA G	Terre Thom n:Jefin:Ster rand 10 0	nas f Mcc even on F 8 0 0 0 0	Frye Cork Mur Poli 0 7 0 7 0 7:22 4:56	r de ray Save
32 Cale Morris 33 Chad Katunar Totals ## Notre Dame 40 Cal Petersen 40 Cal Petersen 15 Ben Octile 15t Ben Octile 15t Biaine Byron 16t Andrew Peeke	dnp 12 9 V V	ec V 60 me 2 ne 2 ne 2	28 Min 0:00 noffe 2.Tripp: 2.Cros 2.Char	GA 2 2 2 2 2 2 2 2 2 2 2 2 2 2 2 2 2 2 2	1 12	<u>33</u> 2 <u>3</u> 7 10	Ste Tota Sa P <u>ime</u> 7:48 9:55 9:57	GOA ves 29 ENAL	Mundii LTEN 35 36 TY SU 2n 3rd 3rd	DER: Main Rob Mat EMF MMA Sam Sam Luke Rob	Anp 7 S e Mc t Mc PTY RY RY RY Mich	Gov orris NET	31 rern	-10 -10 M M M M	17 Dec L	Ref Ref Linu Sco Min 40:00 18:54 1:06 <u>MiOffer</u> 2.Holdli 2.Interf	GA GA GA GA GA GA GA GA GA GA GA GA GA G	Terre Thom n:Jefin:Ster rand 10 0	nas f Mcc even on F 8 0 0 0 0	Frye Cork Mur Poli 0 7 0 7 0 7 0 7 20 7 20 7 50	r de ray Save
22 Cale Morris 32 Chad Katunar Totals ## Notre Dame 40 Cal Petersen 40 Cal Petersen 40 Cal Petersen 40 Cal Petersen 41 Ben Ostile 1st Biane Byron 41 Andrew Peeke 41 Andrew Peeke	dnp 12 9 V V	ec V 60 am Min 2 ne 2 ne 2 ne 2	28 Min 0:00 2.Tripp 2.Inte 2.Cros 2.Cros	GA 2 2 2 2 2 2 2 2 2 2 2 2 2 2 2 2 2 2 2	12 12 nce ecking	<u>33</u> 2 <u>3</u> 7 10 <u>T</u> 0 0 0 0 11	Ste Tot: Sa P ime 7:48 9:55 9:57 3:24 4:44	GOA ves 29 ENAL PP PP PP PP PP	LTEN ## 35 36 TY SU Pn 3rc 3rc	DER: Main Rob Mat EMF MMA Sam Sake	Anp 7 S e Mc t Mc PTY RY RY RY Mich	Gov orris NET	31 rern	-10 -10 M M M M	17 Dec L	Ref Ref Linu Sco Min 40:00 18:54 1:06 <u>MiOffer</u> 2.Holdli 2.Interf	GA GA GA GA GA GA GA GA GA GA GA GA GA G	Terre Thom n:Jefin:Ster rand 10 0	nas f Mcc even on F 8 0 0 0 0	Frye Cork Mur Poli 0 7 0 7 0 7 0 7 20 7 20 7 50	r de ray Save
32 Cale Morris 33 Chad Katunar Totals Totals ## Notre Dame 40 Cal Petersen 40 Cal Petersen 41 Cale Petersen 41 Estimate Byron 81 Andrew Peeke 41 Cadric Larvix	dnp 12 9 V V	ec V 60 am Min 2 ne 2 ne 2 ne 2	28 Min 0:00 2.Tripp 2.Inte 2.Cros 2.Cros	GA 2 2 2 2 2 2 2 2 2 2 2 2 2 2 2 2 2 2 2	12 12 nce ecking	<u>33</u> 2 <u>3</u> 7 10 <u>T</u> 0 0 0 0 11	Ste Tot: Sa P ime 7:48 9:55 9:57 3:24 4:44	GOA ves 29 ENAL	LTEN ## 35 36 TY SU Pn 3rc 3rc	DER: Main Rob Mat EMF MMA Sam Sake	Anp 7 S e Mc t Mc PTY RY RY RY Mich	Gov orris NET	31 rern	-10 -10 M M M M	17 Dec L	Ref Ref Linu Sco Min 40:00 18:54 1:06 <u>MiOffer</u> 2.Holdli 2.Interf	GA GA GA GA GA GA GA GA GA GA GA GA GA G	Terre Thom n:Jefin:Ster rand 10 0	nas f Mcc even on F 8 0 0 0 0	Frye Cork Mur Poli 0 7 0 7 0 7 0 7 20 7 20 7 50	r de ray Save
22 Cale Morris 32 Chad Katunar Totals ## Notre Dame 40 Cal Petersen 40 Cal Petersen 40 Cal Petersen 40 Cal Petersen 41 Ben Ostile 1st Biane Byron 41 Andrew Peeke 41 Andrew Peeke	dnp 12 9 V V	ec V 60 am Min 2 ne 2 ne 2 ne 2	28 Min 0:00 2.Tripp 2.Inte 2.Cros 2.Cros	GA 2 2 2 2 2 2 2 2 2 2 2 2 2 2 2 2 2 2 2	12 12 nce ecking	<u>33</u> 2 <u>3</u> 7 10 <u>T</u> 0 0 0 0 11	Ste Tot: Sa P ime 7:48 9:55 9:57 3:24 4:44	GOA ves 29 ENAL	LTEN ## 35 36 TY SU Pn 3rc 3rc	DER: Main Rob Mat EMF MMA Sam Sake	Anp 7 S e Mc t Mc PTY RY RY RY Mich	Gov orris NET	31 rern	-10 -10 M M N N	17 Dec L aine D aine D	Ref Ref Linn Sco Min 40:00 18:54 1:06 2.Holdin 2.Holdin 2.Holdin 2.Holdin 2.Holdin 2.Holdin 2.Holdin	eree: esmai esmai rer:B GA 3 0 0 0	Terre Thon n:Jef n:Ste rand 10 0 0	nas f Mcc even on F 8 0 0 0 0	Frye Cork Mur Poli 0 7 0 7 0 7 0 7 20 7 20 7 50	r de ray Save
22 Cale Morris 32 Chad Katunar Totals ## Notre Dame 40 Cal Petersen 40 Cal Petersen 40 Cal Petersen 40 Cal Petersen 41 Ben Ostile 1st Biane Byron 41 Andrew Peeke 41 Andrew Peeke	dnp 12 9 V V	ec V 60 am Min 2 ne 2 ne 2 ne 2	28 Min 0:00 2.Tripp 2.Inte 2.Cros 2.Cros	GA 2 2 2 2 2 2 2 2 2 2 2 2 2 2 2 2 2 2 2	12 12 nce ecking	<u>33</u> 2 <u>3</u> 7 10 <u>T</u> 0 0 0 0 11	Ste Tot: Sa P ime 7:48 9:55 9:57 3:24 4:44	GOA ves 29 ENAL	LTEN ## 35 36 TY SU Pn 3rc 3rc	DER: Main Rob Mat EMF MMA Sam Sake	Anp 7 S e Mc t Mc PTY RY RY RY Mich	Gov orris NET	31 rern	-10 -10 M M N N	17 Dec L aine D aine D	Ref Ref Linu Sco Min 40:00 18:54 1:06 <u>MiOffer</u> 2.Holdli 2.Interf	eree: esmai esmai rer:B GA 3 0 0 0	Terre Thon n:Jef n:Ste rand 10 0 0	nas f Mcc even on F 8 0 0 0 0	Frye Cork Mur Poli 0 7 0 7 0 7 0 7 20 7 20 7 50	r de ray Save
22 Cale Morris 32 Chad Katunar Totals ## Notre Dame 40 Cal Petersen 40 Cal Petersen 40 Cal Petersen 40 Cal Petersen 41 Ben Ostile 1st Biane Byron 41 Andrew Peeke 41 Andrew Peeke	dnp 12 9 V V	ec V 60 am Min 2 ne 2 ne 2 ne 2	28 Min 0:00 2.Tripp 2.Inte 2.Cros 2.Cros	GA 2 2 2 2 2 2 2 2 2 2 2 2 2 2 2 2 2 2 2	12 12 nce ecking	<u>33</u> 2 <u>3</u> 7 10 <u>T</u> 0 0 0 0 11	Ste Tot: Sa P ime 7:48 9:55 9:57 3:24 4:44	GOA ves 29 ENAL	LTEN ## 35 36 TY SU Pn 3rc 3rc	DER: Main Rob Mat EMF MMA Sam Sake	Anp 7 S e Mc t Mc PTY RY RY RY Mich	Gov orris NET	31 rern	-10 -10 M M N N	17 Dec L aine D aine D	Ref Ref Linn Sco Min 40:00 18:54 1:06 2.Holdin 2.Holdin 2.Holdin 2.Holdin 2.Holdin 2.Holdin 2.Holdin	eree: esmai esmai rer:B GA 3 0 0 0	Terre Thon n:Jef n:Ste rand 10 0 0	nas f Mcc even on F 8 0 0 0 0	Frye Cork Mur Poli 0 7 0 7 0 7 0 7 20 7 20 7 50	r de ray Save

Ard 02:46 ND EV Dylan Malmquity/S Derind Giber(1/5) 25,46,9,8 67,24,26,18,47 MAIN is 3rd 16:21 ND EV Andrew Oglevie/18 Dawson Cod/4 Da/4 Dawson Cod/4	$\begin{array}{c c c c c c c c c c c c c c c c c c c $	
1 1 1 2 3 3 2 3 3 1 2 3 1 2 3 1	I I I O Period I	
Ind 0.8:44 ND PP Jordan Gross/8 Anders Bjork/2.3 3,18,10.26,27 89,18.47 State 7 Tam Ind 18.41 ND PP bylan Malmquist/7 Bobby Nardella/12 2,5,7,11,3,10 21,2,89,3 ND ND ND PV bylan Malmquist/7 Bobby Nardella/12 2,5,7,11,3,10 21,2,89,3 ND ND ND EV bylan Malmquist/7 Dennis Gliner/16 2,6,6,9,8 67,24,26,18,47 MAIN ND ND EV bylan Malmquist/7 Dennis Gliner/16 2,6,6,9,8 67,24,26,18,47 MAIN ND Power PI Tot #/ MAIN ND Power PI State Stans/21 15,4,3,18,22 13,12,2,27,27 MOIN Power PI Tot #/ Main Tot #/ Tot #/ Main <td>$\begin{array}{c c c c c c c c c c c c c c c c c c c$</td>	$\begin{array}{c c c c c c c c c c c c c c c c c c c $	
Bobby Nardelly/11 Za, Zi, Zi, Zi, Zi, Zi, Zi, Zi, Zi, Zi, Zi	$\begin{array}{c c c c c c c c c c c c c c c c c c c $	
Jordan Gross/18 Jordan Gross/18 Jordan Gross/18 Jordan Gross/18 MMN 3rd 02:46 ND EV Dylan Malmquist/20 Dennis Giller/12 25,4,6,3,8 AT MMN 3rd 16:21 ND EV Andrew Oglevie/18 Jake Evant/21 15,4,3,18,22 13,12,2,2,7,25 Peerd 1st. 2nd Hore Bare 2 3 Tot. // Malme 1 2 3 Tot. // Jordan Gross 2 0 0 2 1 Parinici Merch 1 2 2 Tot. // Tot.	6 8 5 19 ND MAININ 0 2-1 (2) 0-2 (5) 0-1 (0) 0-2 (5) 0-1 (0) 0-1 (0) 0-5 (9) 0-4 (5) 0-5 (5) 0-4 (5) 0-	
3rd 02:46 ND EV Dytam Managusty Demns Glieer(16 25,46,5),8 67,24,26,18,47 3rd 16:21 ND EV Andrew Oglevie/18 Jake Yansy21 15,4,3,18,27 13,12,2,27,25 Prid Ist Auscon Cox/4 Jake Yansy21 15,4,3,18,27 13,12,2,27,25 Prid Ist Prid Ist Prid Note Dame 1 2 3 Tot +/- # Maine 1 2 3 Tot +/- Note Dame 1 2 3 Tot +/- # Maine 1 1 3 0 Penditic Demis Glieert 2 0 0 2 4 1 2 3 0 1 1 2 4 Penditic Danders Bjork 1 0 0 1 1 2 3 1 1 2 Prid 1 1 2 1 1 1 1 1 1 1	Iay Goals-Att (5h) ND MAINI 0-1 (2) 0-0 (0) 0.2 5(2-3 (7) 0-2 (5) 0-1 (0) 0.2 5(9) 0-3 (5) 5-Minutes by Prd MAINI 0-0 1-2 3-6	
3rd 16:21 ND EV Andrew Oglevie/18 Jake Evans/21: 15,43,18,22 J3,12,2,27,25 Power Prd 11: TEAM SUMMARY TEAM SUMMARY 2 3 Tot +/. No > 3rd 3rd Jordan Gross 2 2 0 0 4 -1 2 7 Tot +/. Demis Gibert 2 0 0 2 4 -1 2 7 Tot +/. Tot -/. To	ND MAININ 0-1 (2) 0-0 (0) 2-3 (7) 0-2 (5) 0-1 (0) 0-1 (0) 0-1 (2) 0-3 (5) s-Minutes by Prd MAININ ND MAININ 0-0 1-2 3-6 3-6 1-2 1-2 4-8 5-10 ars: Mainquist	
Landunge 11: TEAM SUMMARY 1 <th c<="" td=""><td>0-1(2) 0-0(0 2-3(7) 0-2(5) 0-1(0) 0-1(0) 2-5(9) 0-3(5) s-Minutes by Prd ND MAINI 0-0 1-2 3-6 3-6 1-2 1-2 4-8 5-10 ars: Malmquist</td></th>	<td>0-1(2) 0-0(0 2-3(7) 0-2(5) 0-1(0) 0-1(0) 2-5(9) 0-3(5) s-Minutes by Prd ND MAINI 0-0 1-2 3-6 3-6 1-2 1-2 4-8 5-10 ars: Malmquist</td>	0-1(2) 0-0(0 2-3(7) 0-2(5) 0-1(0) 0-1(0) 2-5(9) 0-3(5) s-Minutes by Prd ND MAINI 0-0 1-2 3-6 3-6 1-2 1-2 4-8 5-10 ars: Malmquist
Hotre Dame I 2 is Jordan Gross 2 is	0-1 (0) 0-1 (0) 2-5 (9) 0-3 (5) s-Minutes by Prd ND MAINI 0-0 1-2 3-6 3-6 1-2 1-2 4-8 5-10 ars: Malmquist	
Note Dame 1 2 3 Tot +/. # Maine 1 2 3 Tot +/. Total Jordan Gross 2 2 0 0 2 4 -1 2 1 3 Tot +/. Partick Hows 0 1 1 1 2 4 Partick Hows 0 1 1 2 4 Partick Hows 0 1 1 0 0 1 0 1 0 1 0 1 0 1 0 1 0 1 0 1 1 0 1 0 1 1 0 1 1 0 1 1 0 1	2-5 (9) 0-3 (5) s-Minutes by Prd ND MAINI 0-0 1-2 3-6 3-6 1-2 1-2 4-8 5-10 ars: Malmquist	
Demis Gibert 2 0 0 2 2 3 Rob Michel 1 1 2 2 Penaltities Tory Dello 0 0 3 +1 1 Charles 1 1 2 -2 Penaltities Ben Oxitie 1 0 0 1 +1 12 Charles Pearson 0 0 1 -1 2nde Q. Anders Bjork 1 0 2 3 -2 14 Cefici, Lacroix 0 0 0 1 -1 3nd Q. Anders Pearson 1 0 1 -2 3 -2 14 Cefici, Lacroix 0 0 0 0 0 0 1 -1 3nd 2 Anders Opeoice 1 1 2 3 -1 22 Sam Becker 1 0 1 -2 1 Dolanticitititititititititititititititititit	ND MAINI 0-0 1-2 3-6 3-6 1-2 1-2 4-8 5-10	
$ \begin{array}{cccccccccccccccccccccccccccccccccccc$	ND MAINI 0-0 1-2 3-6 3-6 1-2 1-2 4-8 5-10	
Band Stille 0 0 0 0 0 0 1 <th1< th=""> 1 <th1< th=""> <th1<< td=""><td>0-0 1-2 3-6 3-6 1-2 1-2 4-8 5-10 ars: Malmquist</td></th1<<></th1<></th1<>	0-0 1-2 3-6 3-6 1-2 1-2 4-8 5-10 ars: Malmquist	
Life Discription 1 0 0 1 1 1 1 1 1 1 2 1 2 1 2 1 2 1 2 1 2 1 2 1 2 1 2 1 2 1 3 1 2 1 3 3 3 3 3 3 1 1 2 1 3 1 3 1 1 2 1 3 1 1 2 1 1 2 1 1 2 1 1 2 1 1 2 1 1 2 1 1 2 1 1 1 2 1 1 1 2 1 1 2 1 1 2 1 2 1 2 1 1 2 1 1 1 2 1 1 1 1 2 1	3-6 3-6 1-2 1-2 4-8 5-10 ars: Malmquist	
0 Anders Bjork 1 2 3 -2 14 Cefric Larcoix 0 0 0 0 1 1 Total 1< Cal Burk	4-8 5-10 ars: Malmquist	
Image Image <th< td=""><td>4-8 5-10 ars: Malmquist</td></th<>	4-8 5-10 ars: Malmquist	
2 Peter Momberg 1 0 1 0 21 Can Brown 0 0 0 0 0 2 Three strap 3 Aber Candrev Oplete 0 1 3 1 22 Broad in Noticities 0 1 4 1 Dytan 3 Jake Evans 0 2 1 3 1 22 Broad in Noticities 0 1 0 2 Jake Stands 0 1 0 2 Jake Stands 0 0 1 0 2 Jake Stands 0 0 0 0 1 0 2 Jake Stands 0 0 0 0 1 0 Jake Stands 0 0 0 0 0 0 0 0 0 0 0 1 0 1 0 0 0 0 0 0 0 0 0 0 0 0 0 0 0	Malmquist	
$ \begin{array}{cccccccccccccccccccccccccccccccccccc$	Malmquist	
B Bete Frans 0 1 3 -1 23 Sam Becker 0 1 0 2 Binary Mile O'Lany 1 0 0 1 0 1 0 2 Binary 2 Andrew Peeke 0 2 3 5 -1 25 Firs/Shurhamer 1 0 0 0 1 0 1 0 0 0 0 1 0 1 0 1 0 1 0 1 0 1 0 1 0 1 0 1 0 1 0 1 0 1 0 1 0 1 0 1 1 1 0 1 1 2 2 Dasile Peeze 0 0 1 1 0 1 1 1 1 1 1 1 1 1 1 1 1 1 1 1 1		
$ \begin{array}{c c c c c c c c c c c c c c c c c c c $		
2 Andrew Peeke 0 2 3 5 1 25 FrickShurhamer 1 0 0 1 0 0 1 0 0 1 0 0 1 0 0 1 0 0 1 0 0 1 0 0 1 0 0 1 0 0 1 0 0 1 0 0 1 0 0 1 0 0 1 0 0 1 0 0 1 0 0 1 1 1 1 1 2 </td <td></td>		
I uke Ripley 0 0 1 1 0 26 Robin Hoglund 0 0 0 -1 Officials S Dylan Maimquist 0 2 1 3 +1 27 Patrick Shea 1 0 1 2 -1 Referee: Gam Morrison 0 0 1 -2 29 Daniel Perez 0 1 1 0 Referee: 7 Nohy Mardella 1 1 2 Daniel Perez 0 1 1 0 1 1 1 Imessati Bandia Shates 1 0 1 -1 Linessati Bandia Shateshateshates <	Nardella	
5 Dylan Malmquist 0 2 1 3 1 27 Patrick Sheat 1 0 1 2 1 Referee: 2 cam Morrison 0 1 1 2 92 Daniel Perezt 0 0 1 0 Referee: 0 1 1 0 Referee: 0 1 1 0 Referee: 0 1 1<		
5 Opening memory and the set of	Terrence Murphy	
Common Hondreil O I		
Black leaking 2 1 0 3 0 67 Malcom Haves 1 0 0 1 -1 Linesmar	n:Andrew Weber	
	n:Jeff McCorkle	
	randon Poli	
2 Cale Morris dnp TM TEAM 0 0 0 0 0 3 Chad Katunar dnp 33 Stephen Mundinger dnp		
Totals 10 17 13 40 0 35 Rob McGovern dnp Totals 6 8 5 19 0		
GOALTENDERS		
Notre Dame Dec Min GA 1 2 3 Saves ## Maine Dec Min G	A 1 2 3 Sav	
0 Cal Petersen W 60:00 2 5 7 5 17 36 Matt Morris L 58:16	4 10 15 11 3	
EMPTY NET 1:44	0 0 0 0	
PENALTY SUMMARY		
d Player Team MinOffense Time Prd Player Team MinOffense	Time	
it Mark Hamilton Maine 2.Elbowing 05:45 PP 2nd Tory Dello ND 2.Hooking nd Mike O'Leary ND 2.Rouzhing 04:47 PP 2nd Eric Schurhamer Maine 2.Trioping	16:24 PP 17:47 PP	
d Mike O'Leary ND 2.Roughing 04:47 PP 2nd Eric Schurhamer Maine 2.Tripping Id Robin Hoglund Maine 2.Charging 08:25 PP 3rd Tory Dello ND 2.Cross-Checki		
	layers On Ice 18:54 PP	
nd Anders Bjork ND 2.Tripping 14:32 PP		
Vin-Cal Petersen (17-9-4). Loss-Matt Morris (1-5-0).		

	Scored by	Assists	Vis. on ice	Home on ice	Goals by Period
. 1st 17:34 ND	EV Jack Jenkins/5	Andrew Oglevie/16	8,5,18,2,9	28,15,4,11,6	Team 1 2 3 Tot
2nd 14:02 PC	D/ Elementing Anthony/O	Dennis Gilbert/17		6 20 12 25 27	PC 0 1 0 1
3rd 00:59 ND	EV Florentino, Anthony/9 EV Cal Burke/3	- Tory Dello/8	16,22,21,24,11 9,21,10,17,25	6,29,12,25,27 11,6,4,28,15	ND 1 0 3 4
		Dennis Gilbert/18	-,=-,,,=-		Shots by Period
3rd 14:18 ND	SH Anders Bjork/18	-	12,18,10,26,19	10,22,3,9	Team 1 2 3 Tot
3rd 16:15 ND	PP Anders Bjork/19	Jake Evans/22 Bobby Nardella/13	17,5,21,25	10,27,3,18,26	PC 11 12 11 34
		bobby Natuella/15			ND 8 13 14 35
	TEAM S	JMMARY			Power Play Goals-Att (Sh)
Providence College	1 2 3 Tot +/-	# Notre Dame	1 2 3	Tot +/-	Prd PC ND
Desharnais, Vincent	0 2 0 2 -1	3 Jordan Gross	0 4 3	7 +1	1st 0-0 (0) 0-0 (0
McKenzie, Kyle Tait. Rvan	1 0 0 1 -1 3 1 1 5 -1	4 Dennis Gilbert 6 Tory Dello	1 0 0 0 2 1	1 +2 3 +1	2nd 0-1 (1) 0-0 (0 3rd 0-1 (3) 1-1 (3
Duhaime, Brandon	3 1 1 5 -1 0 2 0 2 -2	8 Ben Ostlie	0 2 1	3 +1	Total 0-2 (4) 1-1 (3
Conway, Scott	1 2 2 5 -2	9 Dawson Cook	0 1 0	1 +1	
Rufo, Niko	1 0 0 1 +1	10 Anders Bjork	1 0 3	4 +1	Penalties-Minutes by Prd Prd PC ND
Foley, Erik	0 0 0 0 -1	11 Cal Burke	1 3 3	7 +2	1st 0-0 0-0
Wilkins, Josh Florentino, Anthony	0 1 1 2 0 0 2 0 2 +1	12 Felix Holmberg 15 Andrew Oglevie	0 0 0	0 -1 0 +2	2nd 0-0 1-2
Kavanagh, Shane	0 0 0 0 -1	18 Jake Evans	0 1 0	1 0	3rd 1-2 2-4 Total 1-2 3-6
Bryson, Jacob	0 0 3 3 -2	19 Mike O'Leary	1 0 0	1 0	Iotal 1-2 3-6
Walman, Jake	0 1 1 2 -1	22 Andrew Peeke	2 1 0	3 +1	Three stars:
L Young, Spenser	0 0 1 1 0 0 0 0 0 +1	24 Luke Ripley	0 0 0	0 0 2 -1	1. Anders Bjork
2 Sukumaran, Vimal 1 Lemos, Bryan	0 0 0 0 +1 0 0 1 1 +1	25 Dylan Malmquist 26 Cam Morrison	0 1 1 1 1 0 0	2 -1 1 0	2. Cal Petersen 3. Cal Burke
Hennessey, Robbie	2 0 1 3 -1	27 Bobby Nardella	0 0 1	1 -1	
Pinho, Brian	0 0 0 0 -1	28 Jack Jenkins	1 0 2	3 +2	Officials:
MacPhee, Conor	3 1 0 4 0	29 Bo Brauer	0 0 0	0 -1	Referee:Thomas Fyrer Referee:Kevin Keenan
Carlson, Kris Totals	dnp 11 12 11 34 -10	TM TEAM 32 Cale Morris	0 0 0 dnp	0 0	Linesman:Robert Shintani
Totals	11 12 11 34 -10	33 Chad Katunar	dnp		Linesman:Ed Moberg
		Totals	8 13 14	35 +9	
		GOALTE	NDERS		
Providence College	Dec Min GA	1 2 3 Saves #		Dec	Min GA 1 2 3 Sav
Hawkey, Hayden	L 60:00 4	7 13 11 31 4	0 Cal Petersen	W	60:00 1 11 11 11 3
. Hawkey, Hayden		PENALTY SI	IMMARY		
Hawkey, Hayden					
	Team MinOffense	Time P	rd Plaver	Team Mi	
	Team MinOffense ND 2.Elbowing ND 2.Hooking	08:06 PP 3	rd Player rd Walman, Jake rd Mike O'Leary	PC 2	nOffense Time 2.Holding 15:03 PP 2.Slashing 20:00

List List <thlist< th=""> List List <thl< th=""><th>Int 11.11.3 PC EV Kwanangh, Shane/2 Hennessey, Robb/S 17.25,25.29 22,122,51.24 Team 1 2 3 oft Tot 3 1st 15.37 ND PP Bobby Nardela/6 Internaris, Wincert1 Dota Dota</th><th>Prd</th><th>Time</th><th>Team</th><th></th><th>Scor</th><th>ed b</th><th></th><th></th><th></th><th></th><th>Assist</th><th></th><th>Vic</th><th>on ice</th><th></th><th>Но</th><th>me or</th><th>ice</th><th>60</th><th>alc h</th><th>/ Perio</th><th>d</th><th></th><th></th></thl<></thlist<>	Int 11.11.3 PC EV Kwanangh, Shane/2 Hennessey, Robb/S 17.25,25.29 22,122,51.24 Team 1 2 3 oft Tot 3 1st 15.37 ND PP Bobby Nardela/6 Internaris, Wincert1 Dota	Prd	Time	Team		Scor	ed b					Assist		Vic	on ice		Но	me or	ice	60	alc h	/ Perio	d		
Ist 15:37 ND PP Bobby Nardella/6 Jake Van,23 52.29,26 27.18.26,310 ND 1 1 0 3 1st 19.30 PC EV Rido, Niko/2 Pinho, Bran/22 11.26,15,13,18 19.10,8,3,4 Sc.26,12.28 Sc.26,12.28 Sc.310.2,25 ND 1 1 1 1 3 3 3 St.26,43,8,10 Pick Finho, Bran/22 11.25,16,26,18 26,3,10,22,25 ND 13 3 <td< th=""><th>1st 1st 1</th><th></th><th></th><th></th><th>EV</th><th></th><th></th><th></th><th>ane/2</th><th></th><th></th><th></th><th></th><th></th><th></th><th></th><th></th><th></th><th></th><th></th><th></th><th></th><th></th><th>от</th><th>Tot</th></td<>	1st 1				EV				ane/2															от	Tot
Jordan Gross/J3 Jordan Jorda Jorda Jorda Jordan Jordan Jordan Jordan Jorda Jordan Jordan Jo	Instruction Jordam Gross/19 Junch Staff Shots by Period 2nd 19:35 ND EV Junch Niko/2 Phino, Drian/22 Junch Staff Shots by Period 3rd 08:35 PC EV Junch Staff Staff Shots by Period 3rd 08:35 PC EV Staff Shots by Period 3rd 08:36 ND EV Staff Staff Shots by Period 3rd 08:40 ND EV Cam Morriso/8 Tory Dello/9 Junch Staff 3rd 08:40 ND EV Cam Morriso/8 Tory Dello/9 Junch Staff Denharing Uniternal 1 1 1 1 1 1 1 1 Atternal View 0 1 1 Memoria 1 1 0 1 1 Atternal View 0 1 1 4 Dennis Gilbert 1 1 1 0 1 1 0 0 1 1 0 1 1 0 1 1 0 0 1 1 0 0 1 1 0 0 1 1 0 0 1 <																			PC		2	0 1	0	3
stst 18.04 PC EV Rufo, Niko/2 Prinho, Brani/22 11.25,15,13,18 19.01.83,44 Shote 1/2 12 0.1 1 <th1< th=""> <th1< th=""> 1</th1<></th1<>	1st 18.04 PC EV Nufo, Niko/2 Prinho, strain/22 11.25.65.13.8 19.10.83.4 State Print State Print <td>1st</td> <td>15:37</td> <td>ND</td> <td>PP</td> <td>Bob</td> <td>by Na</td> <td>rdel</td> <td>la/6</td> <td></td> <td></td> <td></td> <td></td> <td>5,2,2</td> <td>9,26</td> <td></td> <td>27,</td> <td>18,26</td> <td>3,10</td> <td>NE</td> <td>)</td> <td>1</td> <td>1 1</td> <td>0</td> <td>3</td>	1st	15:37	ND	PP	Bob	by Na	rdel	la/6					5,2,2	9,26		27,	18,26	3,10	NE)	1	1 1	0	3
Ind 19:35 ND EV Jake Evand/10 Anders Bjork/24 526:12.28 18.10,4.15. Jake Evand/10	2nd 19:35 ND EV Jake Evans/10 Anders Bjork/24 52,612.2.8 18,10,415.6 Jake Evans/10 Jake Evans/10 3rd 0535 PC EV Foreburg, Erk/14 Wilkins, Josh/16 12,2,23.5 26,6,4,15.6 Fr. 13 9 03 35 3rd 0535 PC EV Foreburg, Erk/14 Wilkins, Josh/16 12,2,23.5 26,6,4,15.6 Fr. ND 13 9 01 13 9 01 13 9 01 13 9 03 55 76 ND 13 9 01 13 1 0 5 42 3 0T 04 0 01	1st	18:04	PC	EV	Rufo	. Nik	o/2						11.2	5.16.1	3.18	19	10.18	3.4	6 h		Deale			
bit Definis Display Definis Display Display Display Picture	Bard Dennis Giller/19 Tory Delioy Dennis Giller/19 13,2,24,25,5 Dennis Giller/19 25,3,10,22,25,5 PC PC </td <td>2nd</td> <td>19:35</td> <td>ND</td> <td>EV</td> <td></td> <td></td> <td></td> <td>)</td> <td></td> <td></td> <td>Ander</td> <td>s Bjork/24</td> <td></td> <td>от</td> <td>Tot</td>	2nd	19:35	ND	EV)			Ander	s Bjork/24											от	Tot
Ind 08:40 ND EV Cam Morrison/8 Tory Deloy ¹ 13,22,22,95 26,6,4,18,10 ND FOU	3rd 08:40 ND EV Cam Morrison/8 Tory Deloy 13.2.2.429.5 26.6.4.18.10 ND 13 9 10 3 8 10 3 8 10 3 8 10 3 8 10 3 8 10 3 8 10 3 8 10 3 8 10 3 8 10 3 8 10 3 8 10 3 8 10 3 8 10 3 8 10																								
Dennis Gilbert/20 Power Play Goals-Att (5h) TEAM SUMMARY Power Play Goals-Att (5h) Providence College 1 2 3 07 76 4/- 2 3 07 76 4/- 2 3 07 76 4/- 2 3 07 76 4/- 2 3 07 76 4/- 2 3 77 64 -7 3 70 0.1 1 1 4 Dennis Gilbert 1 1 1 0 3 1 0 3 1 0 3 1 0 3 1 0 2 2 1 1 0 3 1 0 1 1 0 1 1 0 1 1 0 1 1 0 1 1 0 1 1 1 1 1 1 1 1 1 1 1 1 1 1 <th< td=""><td>Denins Gilbert/20 Providence College TEAM SUMMARY TEAM SUMMARY Providence College 1 2 3 Of Tot 4/- No No 1 1 0</td><td></td><td></td><td></td><td></td><td></td><td></td><td></td><td></td><td></td><td></td><td></td><td></td><td></td><td></td><td></td><td></td><td></td><td></td><td>NE</td><td>)</td><td>13</td><td>9 10</td><td>3</td><td>35</td></th<>	Denins Gilbert/20 Providence College TEAM SUMMARY TEAM SUMMARY Providence College 1 2 3 Of Tot 4/- No No 1 1 0																			NE)	13	9 10	3	35
TEAM SUMMARY Produces	TEAM SUMMARY Produces College 1 2 3 OT Test Note Pict Pict Note Pict	510	00.40	110		cum			,,,,,,,,,,,,,,,,,,,,,,,,,,,,,,,,,,,,,,,					13,1	24,23	,	20,	0,4,10	,10						
Text Dubbin Text Summary Providence College 1 2 3 0 1 1 0 1 1 0 1 1 0	Toridence College 1 2 0 Tort 4// Note Dame 1 2 3 0 1 0 3 1 0 3 1 0 1 0 1 0 1 0 1 0 1 0 1 0 1 0 1 0 1 0 1 0 1 0 1 0 1 0 1 0 1 0 1 1 0 1 1 1 1 1 1 <th< td=""><td></td><td></td><td></td><td></td><td></td><td></td><td></td><td></td><td></td><td></td><td></td><td></td><td></td><td></td><td></td><td></td><td></td><td></td><td></td><td></td><td></td><td></td><td>t (Sh)</td><td>ND</td></th<>																							t (Sh)	ND
Dechamary, Vincent 0 1 1 1 1 0 3 4 2 3 d 0	Deshamai, Vuncent 0 1 1 4 Demin (Brand Gross 0 2 2 0 4 -2 3 3 0										UMN									15	it	0-	-1 (1)		1-1 (1)
McKercitz, Syle O I O I O I O I O <tho< th=""> <tho< th=""> <tho< th=""> <t< td=""><td>Mcternis Kyle 0 0 1 1 1 1 1 1 1 0 3 1 0 <</td><td></td><td></td><td></td><td></td><td></td><td></td><td></td><td></td><td></td><td></td><td></td><td></td><td></td><td></td><td></td><td></td><td></td><td></td><td></td><td></td><td></td><td></td><td></td><td></td></t<></tho<></tho<></tho<>	Mcternis Kyle 0 0 1 1 1 1 1 1 1 0 3 1 0 <																								
Tack, Ryan O <tho< td=""><td>Tail, Ryan O <tho< td=""><td></td><td></td><td></td><td></td><td></td><td></td><td>•</td><td></td><td></td><td></td><td></td><td></td><td></td><td>-</td><td></td><td></td><td></td><td></td><td></td><td></td><td></td><td></td><td></td><td></td></tho<></td></tho<>	Tail, Ryan O <tho< td=""><td></td><td></td><td></td><td></td><td></td><td></td><td>•</td><td></td><td></td><td></td><td></td><td></td><td></td><td>-</td><td></td><td></td><td></td><td></td><td></td><td></td><td></td><td></td><td></td><td></td></tho<>							•							-										
Convex, Scott 0 0 1 0 0 0 0 0 0 0 0 0 0 0 0 Penditation Penditation No Toley, Fik 0 1 1 0 0 0 1 0 0 0 1 0 0 1 0 0 1 0 0 0 1 0 0 1 0 0 1 0 0 0 1 0 0 0 1 0 0 0 1 1 0 0 0 1 1 0 0 0 1 1 0 0 1 1 0 0 1 1 0 0 0 1 1 1 1 1 0 0 1 1 0 0 0 0 0 0 0 0 0 0 0 0 0 0 <td>Convexy, Scott 0 1 0 1 0 0 0 0 1 0 0 0 1 0 0 0 0 1 1 0 0 0 1 1 0 0 0 1 1 0 0 0 1 1 0 0 0 1</td> <td></td> <td></td> <td>he</td> <td></td>	Convexy, Scott 0 1 0 1 0 0 0 0 1 0 0 0 1 0 0 0 0 1 1 0 0 0 1 1 0 0 0 1 1 0 0 0 1 1 0 0 0 1			he																					
Durido, Nition 0 1 4 0 6 1 2 1 2 0 1 0 1 0 1 0 1 0 1 0 1 1 0 1 1 0 1 1 0 1 1 0 2 0 1 1 0 1 1 0 2 0 1 1 0 2 0 1 1 1 0 3 1 0 4 1 1 1 1 1 4 1 0 1 <th1< th=""> 1 1 <</th1<>	Charles Dial A 0 1 0 1 0 1 0 1 0 1 0 1 0 1 0 1 0 1 0 1 0 1 0 1 0 1 1 0 1 0 1 1 0 0 1 1 0 0 1 1 0 0 1 1 0 0 0 1 1 0 0 1 <th1< td=""><td></td><td></td><td></td><td></td><td></td><td></td><td></td><td></td><td></td><td></td><td></td><td></td><td></td><td></td><td></td><td></td><td></td><td></td><td></td><td></td><td></td><td></td><td></td><td></td></th1<>																								
Toley, Frik 0 1 1 0 2 0 1 1 1 2 4 1 2 1 2 1 1 2 1 1 2 1 1 2 1 <th< td=""><td>Fole/, Frik 0 1 0 0 0 1 1 1 0 1 0 1 <td< td=""><td></td><td></td><td>tt</td><td></td><td></td><td></td><td></td><td></td><td></td><td></td><td></td><td></td><td></td><td></td><td></td><td></td><td></td><td></td><td></td><td></td><td></td><td></td><td>y Pra</td><td>ND</td></td<></td></th<>	Fole/, Frik 0 1 0 0 0 1 1 1 0 1 0 1 <td< td=""><td></td><td></td><td>tt</td><td></td><td></td><td></td><td></td><td></td><td></td><td></td><td></td><td></td><td></td><td></td><td></td><td></td><td></td><td></td><td></td><td></td><td></td><td></td><td>y Pra</td><td>ND</td></td<>			tt																				y Pra	ND
Gamer,	carrier, Carrett 0 1 0 0 0 1 2 Point																								
Wilking, Josh 3 1 0 0 4 1 15 Andrew Oglevie 0 0 1 1 2 41 or 12 0.0 0 Kavanagi, Shane 3 1 2 0 6 41 19 Mike O'Leary 1	Willing, Isah 3 1 0 0 4 1 5 Andrew Oglevie 0 0 1 1 2 +1 OT 12 0.0 1 1 2 +1 OT 12 0.0 1			ett																					
Karanage, Shane 3 1 2 0 6 1 10 Mile Oltany 1 0 0 0 1 1 Uture 50 24 Walman, Jake 1 2 0 6 1 0 <td>Kavangh, Shane 3 1 2 0 6 1 19 Mile O'Leary 1 0 0 0 1 1 Three stars: Walman, Jake 1 2 3 0 6 0 1 0</td> <td>Wilki</td> <td>ins, Josh</td> <td></td> <td></td> <td></td> <td></td> <td></td> <td></td> <td></td> <td></td> <td></td> <td>Andrew Oglevie</td> <td></td>	Kavangh, Shane 3 1 2 0 6 1 19 Mile O'Leary 1 0 0 0 1 1 Three stars: Walman, Jake 1 2 3 0 6 0 1 0	Wilki	ins, Josh										Andrew Oglevie												
Bryson, Jacob 0 1 0 0 1 0 22 Andrew Peeke 0 0 0 0 - Three stars: Warman, Jake Varian, Jake 0 0 0 0 0 0 0 0 0 0 0 0 0 0 - Three stars: Haman; Jake Voung, Spenser 1 0	Bryson, Sacob 0 0 0 1 2 22 Andrew Peeke 0 0 0 0 2 Three stars: Vaulana, Jacob 1 1 0 6 0 22 Audrew Peeke 0																			Тс	otal		3-6		2-4
Walman, Jake 1 2 3 0 6 72 Luke Ripley 0 0 0 0 -1 Luke Ripley 2 0 0 0 0 -1 Luke Ripley 2 0 0 0 0 -1 Luke Ripley 0 0 0 0 -1 Luke Ripley 2 Dean Mammedia 1 1 0 1 Liste Evans Zoenis Gilbert Lemose, Riphon 1 0 0 1 1 0 1 1 2 2 Dean Marrison 1 1 0 2 2 Dean Marrison 0 0 0 1 1 0 2 2 Dean Marrison 0 1 1 0 2 0 Dean Marrison 0 <th< td=""><td>Walman, Jake 1 2 3 0 6 7 4 Left Riper 0 0 0 0 1 1.1.jake Tvans. Valman, Jake 1 1 3 0 6 0 24 Left Riper 0 0 0 0 0 0 0 1 1.1.jake Tvans. Volung, Spenser 1 1 0<</td><td></td><td></td><td></td><td></td><td></td><td></td><td></td><td></td><td></td><td></td><td></td><td></td><td></td><td></td><td></td><td></td><td></td><td></td><td>Th</td><td>r00 rt</td><td>3.00</td><td></td><td></td><td></td></th<>	Walman, Jake 1 2 3 0 6 7 4 Left Riper 0 0 0 0 1 1.1.jake Tvans. Valman, Jake 1 1 3 0 6 0 24 Left Riper 0 0 0 0 0 0 0 1 1.1.jake Tvans. Volung, Spenser 1 1 0<																			Th	r00 rt	3.00			
Lemos flyran 0 0 0 0 0 0 0 0 0 0 0 1 1 0 1 1 0 2 0 3 -folge, faith Pinho, Brian 1 0 0 1 1 2 1 1 0 2 0 Officials: MacPhee, Cono, 1 0 0 1 1 2 2 Backenetics 0 <t< td=""><td>Lemosky, Rohyan 0 0 0 0 0 0 1 2 2 0 1 0 2 0 3. Folgy, Enk Hennesky, Rohyan 1 0 0 1 1 2 0 3. Folgy, Enk Pinho, Rrian 1 0 0 1 1 2 0 Officials: A TM 0 0 0 1 1 2 0 Officials: Calk endins 0 1 0</td><td></td><td></td><td></td><td></td><td></td><td></td><td></td><td></td><td></td><td></td><td></td><td></td><td></td><td></td><td></td><td></td><td></td><td></td><td></td><td></td><td></td><td></td><td></td><td></td></t<>	Lemosky, Rohyan 0 0 0 0 0 0 1 2 2 0 1 0 2 0 3. Folgy, Enk Hennesky, Rohyan 1 0 0 1 1 2 0 3. Folgy, Enk Pinho, Rrian 1 0 0 1 1 2 0 Officials: A TM 0 0 0 1 1 2 0 Officials: Calk endins 0 1 0																								
Hennessey, Robbie 1 0 0 1 1 27 Bobby Nardelia 2 1 0 1 4 0 Officials: MacPhee, Conor 0 1 0 0 1 4 0 Officials: MacPhee, Conor 0 1 0 2 8 Backlenkins 0 1 0	Hennessey, Robble 1 0 0 0 1 1 27 Robby Nardelia 2 1 0 1 0 0 Officials: MacPhes, Conor 0 0 0 1 4 0 Officials: Referez Kenan Referez Kenan <td< td=""><td></td><td></td><td></td><td></td><td></td><td></td><td></td><td></td><td></td><td></td><td></td><td></td><td>t</td><td></td><td></td><td></td><td></td><td></td><td></td><td></td><td></td><td>ert</td><td></td><td></td></td<>													t									ert		
Pinho, Brinn 1 0 0 1 2 Jack-lenkins 0 1 0 0 0 1 0 <th0< th=""> <th0< th=""></th0<></th0<>	Pinho, Drianin 1 0 0 0 1 1 28 Jack Lenkins 0 1 1 0 2 Official Referee Kewin Keenan A TM 0																~			3.	Foley,	Erik			
Mac/hea_Conor 0 1 0 0 1 0 0 29 BoBrauer 0 0 0 0 0 0 0 References: Miniskenik kennan Reference: Thomas Pyrer Unesman: Ed Mobberg Unesman: Ed Mobber	Mac/hee, Coor 0 1 0 0 0 2 96 Praver 0 0 0 0 Reference:Invanish Referenc			CODDIE																					
Million U </td <td>M M U</td> <td></td> <td></td> <td>nor</td> <td></td> <td>1</td> <td>ō</td> <td>ō</td> <td></td> <td>0</td> <td></td> <td>29</td> <td>Bo Brauer</td> <td></td> <td>0 0</td> <td>0</td> <td>ō</td> <td>0</td> <td>ō</td> <td></td> <td></td> <td></td> <td></td> <td></td> <td></td>	M M U			nor		1	ō	ō		0		29	Bo Brauer		0 0	0	ō	0	ō						
Cardion, Kris dnp 33 Chaid Raturar dnp Linesman:Robert Shintani Totals 12 12 14 1 1 9 10 3 5-5 Linesman:Robert Shintani Forvidance College Dec Min 6A 1 2 3 OTA 5 Linesman:Robert Shintani Forvidance College Dec Min 6A 1 2 3 OTA Severs ## More Dame Dec Min 6A 1 2 3 OTA Severs ## More Dame Dec Min 6A 1 2 3 OTA Severs A Gal Patersen T 6:000 3 10 14 14 3 Player Team MinOffense Time Prid Player Team MinOffense Time	Carlson, Kns. dnp Totals 33 Chal Maturar dnp Totals dnp 10 3.5 Linesman.Robert Shintani COALTENDERS Providence Collego Min GA 1 2 3 OT Swest GA 10 14 1 35 PENALTY SUMMARY Total Total Display for the swest Total Total Colspan="4">Swest Total Total	MT N					0	0	0	0															
GOALTENDERS Providence College Dec Min GA 1 2 3 OT Saves ## Note Dame Dec Min GA 1 2 3 T Saves ## Note Dame Dec Min GA 1 2 3 OT Saves ## Note Dec Min GA 1 2 3 OT Saves ## Note Dec Min GA 1 2 3 OT Saves ## Note Dec Min GA 1 2 3 OT Saves ## Note Saves ## Note Saves ## Note Saves ## Note Saves ## Naves ##	GOALTENDERS Providence College Dec Min GA 1 2 3 OT Saves ## Notire Dame Dec Min GA 1 2 3 OT Saves Hawkey, Hayden T 65:00 3 12 8 9 3 23 40 Cal Petersen T 65:00 3 10 14 1 35 PENALTY SUMMARY PENALTY SUMMARY Team MinOffresse Time Prof. Payer Team MinOffresse Time Tory Delio NO 2:Moling 058:2 79 3rd 34:2 from Min Vierson 01:38 79 Grame, Garrett PC 2:rd 34:2 from Min Vierson 01:38 70 10:38 70 10:38 70 10:38 70 10:38 70 10:38 70 10:38 70 10:38 70 10:38 70 10:38 70 10:38						15	1	42	+5		33				10	2	25	e .						
Providence College Dec Min GA 1 2 3 OT Saves ## Note Dame Dec Min GA 1 2 3 T saves tawkey, Hayden T 65:00 3 12 8 9 3 2 40 CallPetersen T 65:00 3 10 14 1 35 PENALTY SUMMARY Player Team MinOffense Time Pd Player Team MinOffense Time	Providence College Dec Min GA 1 2 3 OT Saves ## Notire Dame Dec Min GA 1 2 3 OT Saves Hawkey, Hayden T 65:00 3 12 8 9 3 22 40 Cal Petersen T 65:00 3 10 14 1 3 35 PENALTY SUMMARY PENALTY SUMMARY Penalty Team MinOffense Time Period Part Part Team MinOffense Time Period Part Part Team MinOffense Time Part Part <td>TOLA</td> <td>IS</td> <td></td> <td>12</td> <td>14</td> <td>15</td> <td>1</td> <td>42</td> <td>+5</td> <td></td> <td></td> <td></td> <td></td> <td>3 9</td> <td>10</td> <td>3</td> <td>30</td> <td>-5</td> <td></td> <td></td> <td></td> <td></td> <td></td> <td></td>	TOLA	IS		12	14	15	1	42	+5					3 9	10	3	30	-5						
tawkey, Hayden T 65:00 3 12 8 9 3 32 40 Cal Petersen T 65:00 3 10 14 14 1 35 PENALTY SUMMARY Player Team MinOffense Time Pid Player Team MinOffense Time	Hawkey, Hayden T 66:00 3 12 8 9 3 22 40 Cal Petersen T 66:00 3 10 14 14 1 35 PENALTY SUMMARY Payer Team MicOfense Time Pel Pager Team												GOALT	ENDERS											
PENALTY SUMMARY Player Team MinOffense Time Prd Player Team MinOffense Time	PENALTY SUMMARY Pisyer Team MinOffense Time Prd Pisyer Team MinOffense Time Tory/Dello ND 2:Holding 0.832 PP 3rd Jack henkins ND 2:Tröping 0.138 PP Gamee, Gamee, Gameet PC 7:Tröping 0.1436 PP OT TM PC 2:Too Many Players On Kei 10:29 PP																								
Player Team MinOffense Time Prd Player Team MinOffense Time	Player Team MinOffense Time Pd Player Team MinOffense Time ToryDello ND 2:Holding 0.832 PP 3rd Jack henkins ND 2:Tripping 0.138 PP Gamee, Gamee, Gameet PC 2:Tripping 0.134 PP OT TM PC 2:Toro Many Players On tor 10:29 PP	Hawk	хеу, пау	uen			03.0	0	2	12	0	3 3				sen				03.00	3	10	14 14		33
Player Team MinOffense Time Prd Player Team MinOffense Time	Tory Dello ND 2.Holding 08:42 PP 3rd Jack Jenkins ND 2.Tripping 01:38 PP Gamez, Garrett PC 2.Tripping 14:36 PP OT TM PC 2.Too Many Players On Ice 01:29 PP																								
Tory Dello ND 2. Holding 08:42 PP 3rd Jack Jenkins ND 2. Trinning 01:38 PP	Gamez, Garrett PC 2.Tripping 14:36 PP OT TM PC 2.Too Many Players On Ice 01:29 PP	Play Torv	/ Dello											Prd Pla 3rd Jac	yer k Jenki	ns									PP
	Hennessey, Robbie PC 2.Roughing Atw 18:53 PP	Gam	nez, Garre				- 2	2.Trip	ping									P	с			layers ()n Ice (1:29	PP
			nessey, R	obbie	F	°C		.Rou	ighing	Atw		18	1:53 PP												
Teo 0.82 NO 0.1010-0 00.42 00 0-1 1-1 1-1 1-1 NO 0.751-1-0 04.20	Gamez, Garrett PC 2.Tripping 14:36 PP OT TM PC 2.Too Many Players On Ice 01:29	Total Provi L Hawk	ls idence C key, Hayi rer		12	14 Dec T	<u>Mi</u> 65:0 Mi	n 0	GA 3	1		<u>3 OT</u> 9 3 Ti	Totals GOALT Saves 32 PENALTY :	ENDERS ## Not 40 Cal GUMMA Prd Pla	39 re Dar Peter: RY yer	ne	3	т	Dec T	Min 65:00 MinOffer	GA 3	1	2 3 14 14	1 <u>07</u> 1 1	
			nessey, R	obbie	F	°C	- 2	2.Rou	ghing	Atw		18	1:53 PP												

Hockey Game Box Score (Final) #16 Notre Dame vs Maine (Feb 11, 2017 at Orono, ME)

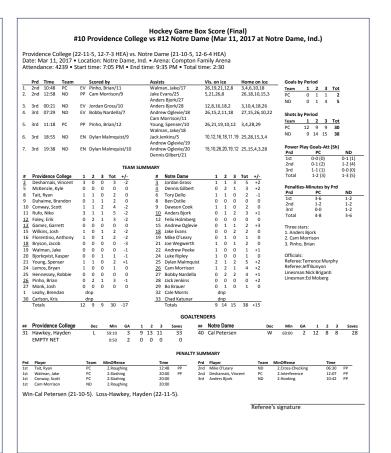
Hockey Game Box Score (Final) #13 Notre Dame vs #6 Boston University (Feb 24, 2017 at Boston, Mass.)

Notre Dame (19-9-5, 12-5-4) vs. Boston University (20-10-3,12-6-3) Date: Feb 24, 2017 • Location: Boston, Mass. • Arena: Agganis Arena Attendance: 4562 • Start time: 6:05 • End time: 8:25 • Total time: 2:20

	eam		ored					ists			is. o			Hom				ils by					
. 1st 09:19 N		/ Jak							rrison/9		3,26,3,			19,7,2				m 1					
. 1st 16:39 B	U EV	/ Pat	rick	Harp	er/12	2			Keller/19	19	9,9,6	5,3,8	5	19,23,3	21,27,	1	ND	1		1	3		
2-4 10-22 M	0 0			11 - / 1					rpenter/15	0	<i>c</i> 0	10		45.04		-	BU	1	L 0	0	1		
. 2nd 18:33 N	ID EV	/ Ber	1 US	.ne/1					eary/2	9,	,6,8,	19,4	÷	15,21,3	21,14,	1							
4. 3rd 17:25 N		(154	o Eu	and	12			y De		11	0 10	15	6 1	14 17	04 4E	7		ts by					
4. 3FG 17:25 N	ID EV	/ Jak	eev	ans/	12				3jork/25	14	8,10	,15,	6,4	14,17,	21,15,	/	Tear	m 1	2	3	Tot		
							And	rew	Oglevie/17								ND	10) 10	6	26		
				т	ЕАМ	su	ммая	Y									BU	5	5 10	23	38		
# Notre Dame	G	А	Pi	Sh					ton University		G	А	Pi	Sh	+/-	BI	Deu					tt (S	•••
3 Jordan Gross			0	4	- 11-	3	7		ane Switzer	-	0	Ô	0	0	- 17-	0	Pov		NI		15-4	BU	
4 Dennis Gilbe			2	3	+2	1			ad Krvs		Ő	Ő	Ő	1		1	1st		0-1		-	0-0 (1	
6 Tory Dello	0		õ	3	+1	Ô	7		arlie McAvo		ŏ	ŏ	ő	2	-2		2nd		0-1			0-0 (1	
8 Ben Ostlie	1		0	2	0	0	8		an Cloonan	,	Ő	0	0	0		Ō	3rd		0-0			0-2 (:	
9 Dawson Cool			0	1	0	2	9		ffer Bellows		0	0	0	4	0	3	Tota		0-2			0-2 (Ξí
10 Anders Biork			0	1	+2	1			briel Chabot		0	0	0	0	0	0				,			1
11 Cal Burke	. 0		0	2	12	0			trick Curry		0	0	0	0	0	0	Pen	altie	s-Mi	nut	es t	y Pr	d
12 Felix Holmbe			0	0	0	0			ase Phelps		0	0	0	1	0	0	Prd		N			́ΒU	
15 Andrew Oale			0	0	+1	1			ase Pheips bo Carpente		0	1	2	3	-2		1st		0-			1-2	
18 Jake Evans	vie 0 2		0	3	+1	1			to Carpente k Roberto		0	0	0	3		1	2nd		0-			1-2	
18 Jake Evans 19 Mike O'Leary			2	1	+2	1			in MacLeod		0	0	0	1	-2	2	3rd		3-			1-2	
22 Andrew Peek			0	0	+1	4			nte Fabbro		0	0	0	0	-1		Tota	al	3-	6		3-6	
22 Andrew Peek 24 Luke Ripley	e 0		2	0	+1	4			nte Fabbro dan Greenw		0	0	4	6	-1								
										rð						0		ee sta					
25 Dylan Malmq		0	0	2	0	0			yton Keller		0	1	0	8				al Pe					
26 Cam Morriso		1	0	2	+1	0			en Diffley		0	0	0	0	0			ake E					
27 Bobby Narde			0	1	0	3			trick Harper		1	0	0	4	-1		3. C	layto	n Ke	ller			
28 Jack Jenkins	0		0	1	0	0			orsbacka Ka		0	0	0	5	0	0	06						
29 Bo Brauer		0	0	0	0	0			yle Somerby		0	0	0	0	-1	5		cials:	Conth	L.			
32 Cale Morris		dnp					3		nnor LaCouv	/e		Inp						eree:					
33 Chad Katuna								To	tals		1	2	6	38	-10	19		eree: smar					
Totals	3	5	6	26	+1	16											Line	smar rer:Bi	n:Pat	Tur	cott	e -	
									GOALTER		EDC						500	iei.bi		0.0	unis		
## Notre Dame											Bosto												
## Notre Dame 40 Cal Peterse		Dec		Min	GA	1		3 S								Dec	Min	GA 3	9	2 9		Save	23
		vv		:49			10 2				Jake					L	57:55				5		
EMPTY NET			0	:11	0	0	0	0	0	-	EMP	TYI	NET				2:05	0	0	0	0		0
									PENALTY SI	UМ		RY											
		Tean	n Mir	10ffe	nse			Time	P	rd	Play	er			Те	am I	MiOffen	se		т	ime		
Prd Player		BU		.Hittin		m Be		14:00			Luke				ND		2.Cross-		ing		7:39		
1st Jordan Green			2	.Hool				06:29			Jorda				BU ND		2.Rough				9:17		
	er	BU ND			hing								ilbert				2.Rough				9:17		

	Prd		Team			red b				ists			s. on i				e on ic	2	Goals	by					
ι.	1st	15:19	ND	EV	Mik	e O'L	.eary/	2			n Cook/5 tlie/1	19	,9,27,	8,24	1	27,7,	8,9,12		Team ND				<u>3</u>	Tot 1	
2.	2nd	09:21	BU	PP	Kief	fer B	ellows	;/7	Bob	oo Ca	arpenter/16 abbro/10	10	,6,15,	4		9,14,	17,16,2	1	BU				2	4	
8.		16:30	BU	EV			cLeod		Kie	ffer B	oonan/11 Bellows/6		9,18,2				9,5,12		Shots Team	by	Perior		3 .	Tot	
1.	3rd	04:08	BU	EV	Clay	rton	Keller/	18			abbro/11 Harper/21	3,1	15,28,	11,1	18	19,1	7,21,20	,14	ND		13 1	4 1	.4	41	
5.	3rd	16:30	BU	EV	Clay	rton	Keller/	19			arpenter/17 Harper/22	28	,4,15,	25,2	22	19,1	4,21,20	,17	BU Powe		11 1			36	
								TEAN		v									Prd	r Pia	÷ 1	ND			BU
#	Note	e Dame		1	2	3	Tot	+/-			Boston University		1	2	3	Tot	+/-		1st 2nd			0 (2) 1 (1)			0-0 (0
3		an Gross		1	5	3	9	-1	-		Chad Krys		0	0	0	0	+1		3rd			3 (2)			0-2 (0
4		nis Gilber		1	ő	1	2	-1	2		Charlie McAvoy		1	1	1	3	-1		Total			4 (5			1-4 (6
6		/ Dello		0	3	0	3	-1	ŝ		Rvan Cloonan		0	1	1	2	0								
8		Ostlie		ŏ	ő	ŏ	ő	ō	9		Kieffer Bellows		1	1	2	4	ŏ		Penal	ties	Minu	rtes	by P	rd	
9		son Cook		ŏ	ŏ	ŏ	ŏ	ŏ			Gabriel Chabot		ò	ô	ō	ō	ŏ		Prd			ND			BU
		ers Biork		2	1	1	4	ŏ			Patrick Curry		1	1	ō	2	ŏ		1st			1-2			2-4
11		Burke		1	0	1	2	-1			Chase Phelps		0	0	0	0	0		2nd			2-4			0-0
15				1	0	4	5	-1					0	2	1	3	+2		3rd			2-4			3-6
		rew Oglev	vie 🗸				2	-2			Bobo Carpenter					3	+2		Total		5	-10			5-10
18		Evans		1	1	0					Nick Roberto		1	0	1										
19		e O'Leary		2	0	0	2	+1			John MacLeod		0	1	0	1	+1		Three						
		Wegwert		0	0	0	0	0			Dante Fabbro		0	1	0	1	+2		1. Cla						
22		rew Peek	e	0	0	0	0	-1			Jordan Greenway		2	1	2	5	0		2. Jak						
24		e Ripley		0	1	0	1	+1			Clayton Keller		3	0	2	5	+2		3. Kiet	ffer	Bellov	NS			
25		ın Malmq		1	1	0	2	-1			Brien Diffley		0	0	0	0	+2								
26		n Morrison		1	0	0	1	0			Patrick Harper		1	1	1	3	+2		Officia						
27		by Nardel	Ila	0	0	1	1	0	2	22 T	Tommy Kelley		1	1	0	2	0		Refer						
28		Jenkins		2	2	3	7	-2			J Forsbacka Karlsso	n	0	3	0	3	0		Refer						
29		srauer		0	0	0	0	0			Doyle Somerby		0	0	0	0	-1		Lines						
32		Morris		d	dnb				3		Connor LaCouvee			np			_		Score						
33		d Katunar			dnp					Т	Totals		11	14	11	36	+10		JUIE	1.KC	VIIILO	ieisu			
	Tota	ls		13	14	14	41	-10			GOALTEN	IDF	RS												
	Notr	re Dame			Dec		Min	GA	1 2	3	Saves ##		losto	n Uı	nive	rsity		Dec	Min	GA		1	2	3	Sav
10	Cal I	Peterser	1		L		60:00	4	11 12	9	32 29	9 1	ake C	Dett	inge	er		w	60:00	1	. 1	2 1	14	14	4
											PENALTY SU	MN	IARY												
Prd	Play	yer		,	Team	м	linOffe	nse		Tim			Player				Tear	n N	linOffense				Tim		
lst		rick Curry			BU		2.Roug			09:4			lake Er				ND		2.Slashing				05::		PP
lst		irew Peeke			ND		2.Roug			09:4			Clayto				BU		2.High Stic				05::		PP
lst Pod		dan Greenv nis Gilbert			BU		2.Roug 2.Hold			19:1 01:3			Iohn N Andrei				BU ND		2.Roughing 2.Tripping	8			08:2		PP
hnd		e Ripley			ND		2.Char			07:5			Forst			eron	BU		2.Holding				12.4		~~
Ni			inger (1						rsen (19-1																
																	Refer	ee's	signatu	re					

Dat	e: N	1ar 10,	2017 •	Loc	atio	n: N	lotre	Dame	, Ind	• A	ren)-10-5, 12-6- a: Compton 1 PM • Total	Fan												
	Prd	Time	Team		Scor	red l	ογ			Ass	ists		,	/is. on id	e		Hom	e on ice		Goals	by Pe	eriod			
	1st	09:31	ND	EV	Jord	an (iross/9)				ier/1	3	15,26,19	,18,	12	3,28,	29,21,4		Team	1				
	2nd	04:24	ND	EV	Jack	Jen	kins/6			Bo I	Brau	ikins/4 ier/2 illo/11	1	24,13,19	,11,	21	28,6,	29,21,3		PC ND	1			0 5	
	2nd	11:35	ND	EV	Joe	Weg	werth	/7		Jord	ian (Gross/20 ersen/2	3	1,24,13	,5,2	7	21,6,	28,29,2	7	Shots					
	2nd	17:05	ND	EV	Jake	Eva	ns/13					orrison/10	5	5,21,26,2	20,8		18,10),26,22,	27	Team PC	1			Tot 43	
	3rd	02:11	ND	РР	And	rew	Oglevi	e/19		And	lers	Nardella/14 Bjork/26 ans/24	8	3,2,18,20)		15,10),18,26,	.3	ND	12	9	4	25	
												3113/24								Powe Prd	r Play	Goa P		t (Sh)	ND
								TEAN	1 SUN	MAR										1st		0-1	(0)		0-0 (0)
_		idence C		1	2	3	Tot	+/-				Notre Dame		1	2	3	Tot	+/-		2nd 3rd		0-0			0-2 (0)
		harnais, N enzie, Ky		0	0	0	0	0 -2		3		lordan Gross Dennis Gilbert		2	1	1	4	+2		3rd Total			L (0)		1-2 (1)
		Ryan	ne -	0	3	ō	3	-1		6		Fory Dello		0	õ	0	ō	+2							(-,
0		way, Sco	tt	0	1	0	1	0		8		Ben Ostlie		0	0	0	0	0		Penal	ties-N			/ Prd	
1		, Niko		2	1	2	5	-2		9		Dawson Cook		0	0	0	0	0		Prd 1st		P 1-			ND 2-4
2		y, Erik		0	0	1	1	-1				Anders Bjork		1	0	0	1	+1		2nd		2-			0-0
3		iez, Garn		0	1	2	3	-2				Cal Burke		0	0	0	0	0		3rd		2-	-4		1-2
5		ins, Josh anagh, Sh		0	1	1	2	-1 0				Andrew Oglevie Iake Evans		1	0	1	2	+1		Total		5-3	10		3-6
B		anagn, Sr on. Jacol		1	1	1	2	-1				lake Evans Mike O'Learv		0	1	0	0	+1							
9		man, Jak		1	1	1	3	-2				loe Wegwerth		1	1	õ	2	+3		Three 1. Cal					
0		kqvist, Ki		1	2	1	4	-1		2		Andrew Peeke		0	0	0	0	+1		2. Jake					
1		ng, Spens		1	0	3	4	-2				Luke Ripley		1	0	0	1	0		3. Jord	dan G	ross			
		os, Bryar		1	4	2	7	-2				Dylan Malmquis	it	1	0	1	2	0		Officia					
5		nessey, F o. Brian	lobbie	1	1	0	2	-2				Cam Morrison Bobby Nardella		2	3 1	0	5	+1 +2		Refere		vin Sł	hea		
6 7		ik. Josh		0	0	0	0	-2				lack Jenkins		0	2	0	2	+2		Refere				phy	
ģ		Phee. Co	nor	1	ō	õ	1	ō				Bo Brauer		1	õ	0	1	+3		Linesr					
		ny, Brend			Inp	-	-	-				Cal Petersen		ō	ō	ō	ō	0		Linesn	nan:R	ob Sh	ninta	ni	
0		son, Kris			Inp							Cale Morris		dn	р										
	Tota	ls		9	17	17	43	-20		3		Chad Katunar		dn				_							
											1	Fotals		12	9	4	25	+20							
	Prov	vidence	College		Dec		Min	GA	1	2	3	GOALT Saves	END	ERS Notre [Jam	e			Dec	Min	GA	1	2	3	Savi
		/key, Ha			L		60:00	5	11	6	3	20	40	Cal Pe					W	60:00	0	9		17	4
												PENALTY	SUM	IMARY											
d	Play				Гeam	N	linOffe				Tim		Prd	Player				Tean	n M	linOffense				ime	
t t		e Ripley son, Jacob			ND XC			s-Checki ellishme			02:4		2nd 3rd	Walma				PC PC		2.Cross-Chi 2.Cross-Chi				3:40	PP
t	Mik	e O'Leary		i	ND		2.Gras	ping The	Facen	ask	12:2	20	3rd	Rufo, N	iko			PC		2.Charging			1	5:36	PP
d	Mor	nk, Josh			°C		2.Cros	s-Checki	ng		01:0	04 PP	3rd	Andrew	/ Pee	ke		ND		2.Hooking			1	6:19	
/iı	n-Ca	l Peter	sen (20-	10-	5). I	.05	-Haw	/key, I	Hayd	en (2	2-1	10-5).													
																	-	Refere	ee's	signatur	e				



Hockey Game Box Score (Final) #13 Notre Dame vs #5 Boston University (Feb 25, 2017 at Boston, Mass.)

Hockey Game Box Score (Final) #10 Notre Dame vs #4 UMass Lowell (Mar 17, 2017 at Boston, Mass.)

Notre Dame (21-11-5, 12-6-4 HEA) vs. UMass Lowell (25-10-3, 14-7-1 HEA) Date: Mar 17, 2017 • Location: Boston, Mass. • Arena: TD Garden Attendance: • Start time: 5:05pm • End time: 7:20pm • Total time: 2:15

| Prd Tin | ne Tear | n | Sco | red

 | by |

 | | Assis | ts |

 | Vis. | on ic | e | | Hom | ie on ice
 | Goals | by Pe | eriod |
 | | |
|-----------|---|--|--
--
--
---|---
--

--|---|--
--
--|--|---|--
--|---|--
---|--|--|---|--
---|
| 1st 07: | 00 ND | EV | Jac | k Jen

 | kins/9 |

 | | | | bert/22
eke/10

 | 4,15 | ,22,2 | 28,2 | 5 | 16,7 | ,18,3,25
 | Team
ND | | 1 2
1 0 |
 | Tot
1 | |
| 1st 07: | 25 UMI | EV. | O'N | Ieill,

 | Colin/ | 6

 | | Haus | inger, | Kenny/8

 | 28,2 | 5,15 | ,27, | 3 | 16,3 | ,25,18,10
 | UML | | |
 | | |
| 1st 09: | 31 UMI | . EV | Loh | iin, R

 | tyan/1 | 0

 | | Gora | nssor | , Matti/18

 | 10,1 | 5,21 | ,22, | 27 | 10,2 | 6,18,7,3
 | Shots | by Pe | eriod | |
 | | |
| | | | |

 | |

 | | | |

 | | | | | |
 | Team | | 12 | 3
 | Tot | |
| | | | |

 | |

 | | | |

 | | | | | |
 | ND | - | 3 14 | 3
 | 20 | |
| 2nd 18: | 52 UMI | . EV | Кар | Jla, N

 | Aichae | 1/3

 | | | |

 | 26,2 | 4,18 | ,3,4 | | 3,10 | ,18,25,16
 | UML | 1 | 3 17 | 11
 | 41 | |
| 3rd 02: | 58 UMI | . EV | Ma | rin, f

 | Nick/2 |

 | | Collir | ns, Ry | an/2

 | 8,9,1 | 19,4, | 6 | | 23,2 | 2,26,25,18
 | | - 01 | | |
 | (65) | |
| | | | |

 | |

 | | | |

 | | | | | |
 | | r Play | |
 | (SII) | UML |
| | | | |

 | | TEAI

 | M SUN | IMARY | |

 | | | | | |
 | | | |
 | | 0-0 (0) |
| Notre Da | me | 1 | 2 | 3

 | Tot | +/-

 | | # | UM | ass Lowell

 | | 1 | 2 | 3 | Tot | +/-
 | | | | |
 | | 0-0 (3) |
| | | | |

 | |

 | | | |

 | | | | | |
 | | | |
 | | 0-2(1) |
| | | | |

 | |

 | | | |

 | | | | | |
 | Total | | |
 | | 0-2 (4) |
| | | | |

 | |

 | | | |

 | | | | | |
 | | | |
 | | |
| | | | |

 | |

 | | | |

 | | | | | |
 | Penal | ties-N | Vinut | es by
 | Prd | |
| | | | |

 | |

 | | | |

 | | | | | |
 | Prd | | N | D í
 | | UML |
| | | | |

 | |

 | | | |

 | | | | | |
 | 1st | | |
 | | 1-2 |
| | | | |

 | |

 | | | |

 | | | | | |
 | 2nd | | |
 | | 1-2 |
| | | | |

 | |

 | | | |

 | | | | | |
 | 3rd | | 1- | 2
 | | 0-0 |
| | | | |

 | |

 | | | |

 | | | | | |
 | Total | | 2- | 4
 | | 2-4 |
| | | | |

 | |

 | | | |

 | | | | | |
 | | | |
 | | |
| | | | |

 | |

 | | | |

 | | | | | |
 | Three | stars | |
 | | |
| | | | |

 | |

 | | | |

 | | | | | |
 | | | |
 | | |
| | | | |

 | |

 | | | |

 | | | | | |
 | | | |
 | | |
| | | | |

 | |

 | | | |

 | | | | 0 | 2 |
 | 3. Gar | mbaro | della, | Joe
 | | |
| | | | |

 | |

 | | | |

 | | | | 1 | 1 |
 | | | |
 | | |
| Cam Mo | rrison | 0 | 3 | 0

 | 3 | -2

 | | 23 | Ma | rin, Nick

 | | 1 | 0 | 1 | 2 | +1
 | | | |
 | | |
| Bobby N | ardella | 0 | 0 | 0

 | 0 | -2

 | | 25 | Zin | k, Dylan

 | | 1 | 1 | 0 | 2 | +3
 | | | |
 | nhari | dt |
| Jack Jenk | ains | 1 | 2 | 0

 | 3 | 0

 | | 26 | Goi | ansson. Mattia

 | s | 1 | 1 | 1 | 3 | +2
 | | | |
 | | |
| Bo Braue | er | 0 | 0 | 0

 | 0 | 0

 | | 29 | Edv | vardh. John

 | | 0 | 0 | 1 | 1 | +1
 | | | | |
 | | |
| Cale Mo | rris | | dnn |

 | |

 | | 1 | |

 | | dn | n | | |
 | Linesr | man:N | Nick B | rigant
 | ti | |
| Chad Kat | unar | | |

 | |

 | | 31 | |

 | | dn | n | | |
 | | | |
 | | |
| | | | | 3

 | 20 | -20

 | | | |

 | 1 | | | 11 | 41 | +20
 | | | | |
 | | |
| | | | |

 | |

 | | | | GOALTEN

 | DERS | s | | | |
 | | | |
 | | |
| Notre Da | ame | | De | c .

 | Min | GA

 | 1 | 2 | 3 |

 | | | | | | Dec
 | Min | GA | | |
 | 3 | Saves |
| Cal Pete | ersen | | L |

 | 59:54 | 5

 | 11 | | |

 | 8 Wa | all, T | yle | r | | W
 | 60:00 | 1 | 2 | 14
 | 3 | 19 |
| EMPTY | NET | | |

 | 0:06 | 0

 | 0 | 0 0 | 0 | 0

 | | | | | |
 | | | |
 | | |
| | | | |

 | |

 | | | |

 | | | | | |
 | | | |
 | | |
| Player | | | Team |

 | AinOffe |

 | | | lime |

 | | ayer | | | | Team
 | MinOffense | | | |
 | me | |
| | ichael | | UML |

 | 2.Rou |

 | | | 16:54 | PP 2r

 | | ry De | | | | ND
 | 2.Cth Cros | s-Cher | king | |
 | me
3:08 | PP |
| Kapla, M | | | |

 | |

 | | | |

 | | | | | |
 | | | |
 | | |
| | Notre Da
Notre Da
Notre Da
Notre Da
Norry Del
Ben Osti
Jardan G
Dennis G
De | Ist 09:31 UMU
And 18:52 UMU
And 18:52 UMU
Notre Dame
Tony Sterzman
Jordan Gross
Dennis Gilbert
Dennis Gilbert
Dennis Gilbert
Dennis Gilbert
Dennis Gilbert
Dennis Gilbert
Dennis Gilbert
Dennis Gilbert
Andrew Oglevie
Jake Foxens
Mike O'Larary
Joe Wegwerth
Andrew Rojet
Dennis Gilbert
State Foxens
Dennis Gilbert
Dennis Gibert
Dennis Gibert
Dennis Gibert
Dennis Gibert
Dennis Gibert
Dennis Gibert
Dennis Gibert
Gibert Gibert
Dennis Gibert
Dennis Gibert
Cale Morris
Cale Morris | str 09:31 UML EV 2nd 06:34 UML EV 2nd 06:32 UML EV 2nd 02:58 UML EV Marce Dame 1 Tornor bretzman Torny bretzman 0 Torny bretzman 0 Darodan Gross 0 Damosci Ocok 0 Dawson Cook 0 Dawson Cook 0 Dawson Cook 0 Condorrison 0 Cale Morrison 0 Cochad katnar 0 Chals 3 Notre Dame 0 | str 09:31 UML EV Loh 2nd 06:34 UML EV Sm nd 18:32 UML EV Sm and 02:38 UML EV Mm More Dame 1 2 Sm ML EV Mm Notre Dame 1 0 0 O <td>Ist 09:31 UML EV Low, and and and and and and and and and and</td> <td>Ist 09:31 UML EV Lohin, Ryan/J: 2nd 06:34 UML EV Smith, C.J./21 2nd 18:52 UML EV Kapia, Michae and 02:58 UML EV Marin, Nick/2 Notre Dame 1 2 3 Cot Tony Britzman 0 0 1 1 Jordan Gross 0 0 0 0 Tony Britzman 0 0 0 0 0 Tony Britzman 0 0 1 0 <t< td=""><td>Ist 09:31 UML EV Lohin, Ryan/10 2nd 06:34 UML EV Smith, CJ./21 2nd 06:34 UML EV Smith, CJ./21 2nd 08:32 UML EV Kapla, Michael/3 and 02:58 UML EV Marin, Nick/2 Text Tory Bretzman 0 0 1 0 Jordan Gross 0 0 1 1 0 Jordan Gross 0 0 0 0 0 0 2 Denis Gilbert 0 0 0 0 0 1 1 Dawson Cock 0 0 0 0 1 1 2 Jake Florits 1 0 0 0 1 1 Jake Ports 0 0 0 0 1 1 Jake Ports 0 0 0 0 0 0 0</td><td>Ist 09:31 UML EV Lohin, Ryan/10 2nd 06:34 UML EV Smith, CJ/21 Ind 18:52 UML EV Smith, CJ/21 Ind 18:52 UML EV Kapla, Michael/3 and 02:58 UML EV Marin, Nick/2 TEAM SUN Note Dame 1 2 3 Tot 1/1 Jondan förss 0 0 1 1 0 Jondan förss 0 0 1 1 0 Jondan förss 0 0 0 0 2 2 -1 Ben Ostile 0 0 0 0 0 -1 -1 Jonew Gipevie 1 0 0 0 -2 -1 Andrew Oglevie 1 0 0 0 -1 -1 Jonew Gipevie 1 0 0 0 0 0 0</td><td>11 07.25 UML EV O'Neill, Colin/6 Huus
Lohin 11 07.25 UML EV IoNin, Ryan/10 Gora 12 07.31 UML EV IoNin, Ryan/10 Gora 12 07.31 UML EV IoNin, Ryan/10 Gora 13 07.43 UML EV Smith, CJ/21 Gam 13 07.43 UML EV Marin, Nick/2 Colin Tony Retzman 1 2 3 Tot 4/- Tony Retzman 0 0 1 1 0 7 Dennis Gibert 0 0 0 1 -1 7 7 Dennis Gibert 0 0 0 -1 1 1 7 Dennis Gibert 0 0 0 0 -1 1 1 1 1 1 1 1 1 1 1 1 1 1 1 1</td></t<><td>Ist 07.25 UML EV O'Nell, Collor/s Haudinger
Hausinger
Goranson 1st 09.31 UML EV Lohin, Nya Muller, T 10 09.34 UML EV Lohin, Nya Muller, T 12 09.31 UML EV Lohin, Nya Muller, T 12 09.34 UML EV Mulhar Mulhar Muller, T 12 2 3 Tot 4/- Ganbarde Muller, T 13 2 3 Tot 4/- 2 Tot 5/- 14 2 3 Tot 4/- 2 Tot 5/- 15 0 1 1 -1 -1 5/- 5/- 15 0 0 0 0 0 -1 19/- 9/- 16 0 0 0 0 -1 19/- 9/- 16 0 0 0 0 -1<td>Ist 09:31 UML EV Lohin, Nyan/10 Lohin, Nyan/15 And 06:34 UML EV Smith, CJ/21 Garansson, Matty18 And 06:34 UML EV Smith, CJ/21 Garansson, Matty18 And 06:34 UML EV Smith, CJ/21 Garansson, Matty18 Maria EV Main, Nick/22 Collins, Nyan/15 Collins, Nyan/15 Tony Brezman 1 2 Tot #/ EMBAS Lower Doright Rezman 0 0 1 0 Panico, Commy Doright Rezman 0 0 1 1 Panico, Commy Darios Globerio 0 0 0 2 Panico, Commy Darios Globerio 0 0 0 2 1 4 Forney, Chris Tory Dello 0 0 0 1 1 1 1 1 1 Madere Bjont 0 0 0 1 1 1</td><td>11 07.25 UML EV 0°Nelli, Colin/s Hausinger, Kenny/S 28,2 151 09.31 UML EV Umin, Ryan/15 Goransson, Matti/18 10,1 Carl 06.34 UML EV Umin, Ryan/15 Goransson, Matti/18 10,1 Carl 06.34 UML EV Kanip, Michael/3 Hausinger, Kenny/16 26,2 Carl 18.25 UML EV Marin, Nick/2 Carl 06.8 Kanip, Kinny/16 26,2 Note Dame 1 2 3 Tot +/- Vianip, Ryan/15 8,2 Dennis Gilbert 0 0 0 2 2 Panico, Tommy 26,2 Dennis Gilbert 0 0 0 2 2 Fanico, Tommy 26,2 Dennis Gilbert 0 0 0 2 2 Goranbardella,10e
 8,2 Dennis Gilbert 0 0 0 1 1 1 7 Meller, Tyler, Tyler, Mich Dandrew Oglee 0 0</td><td>Ist 07.25 UML EV ONell, Colin/6 Hausinger, Kenny/8 28.25.15 1st 09.31 UML EV Ohin, Ryan/10 Goransson, Matti/18 10.52.1 2nd 06.34 UML EV Simh, C.J./21 Goransson, Matti/18 10.52.2 2nd 06.34 UML EV Simh, C.J./21 Goransson, Matti/18 10.52.2 2nd 06.34 UML EV Simh, C.J./21 Goransson, Matti/18 10.52.2 3rd 02.58 UML EV Marin, Nick/2 Ze.24.18 Lohin, Ryan/16 1 2 3 Tot 4/. Panico, Tormy 0 1 0 0 1 0 2 Panico, Tormy 0 1 0 0 0 0 2 1 5 Goranson, Anterwore 0 1 0 0 0 0 2 2 Anterwore 0 0 1 0 0</td><td>11 0.7.25 UML EV O'Nelli, Colin/6 Hausinger, Kennyl 28.25,5.27,
Gornasson, Matt/13 10.15,21,22,
Gornasson, Matt/13 10.15,22,22,
Gornasson, Gornasson, Matt/13 10.15,22,22,
Gornasson, Gornasson, Matt/13 10.12,22,23,22,23,22,23,22,23,22,23,22,23,22,23,22,23,22,23,22,23,22,23,22,23,22,23,22,23,22,23,22,23,22,23,22,23,23</td><td>Ist 0.72.5 UML EV O'Nelli, Collor/6 Hausinger, Kenny/8 28,25,27.3 1st 09.31 UML EV O'Nelli, Collor/6 Hausinger, Kenny/8 28,25,27.3 1st 09.31 UML EV Sinihi, Ryan/1 Edition, Ryan/</td><td>Ist 07.25 UML EV O'Nell, Colin/6 Hausinger, Kenny/8 28.25,15,27.3 16.3 1st 09.31 UML EV Inin, Ryan/15 Goransson, Matti/18 10.15,212,22,27 10.2 And 06.34 UML EV Inin, Ryan/15 Goransson, Matti/18 10.15,212,22,7 10.2 And 06.34 UML EV Inin, Ryan/15 Goransson, Matti/18 10.15,212,22,7 10.2 And 06.258 UML EV Matti, Ryan/16 Inin, Ryan/17 Inin, Ryan/17 Inin, Ryan/17 Inin, Ry</td><td>11 0.725 UML EV O'Nell, Colln/6 Hausinger, kenny8 28,25,15,27,3 16,3,25,18,10 11 0931 UML EV Lohin, Ryan/10 Goransson, Matti/13 10,15,21,22,27 10,63,25,18,10 12 0931 UML EV Lohin, Ryan/10 Goransson, Matti/13 10,15,21,22,27 10,51,87,3 12 01 12.52 UML EV Manin, Nick/2 Gambardella, Joe/32 18,10,43,26 19,52,92,57 13 0 2 3 Tot +/. Colum, Ryan/10 6,31,98,64 23,22,26,25,18 Note Dame 1 2 3 Tot +/. 2 Panto, Tommy 0<td>111 07.25 UML EV O'Nelli, Collor/6 Haussinger, Renny/8 28,25,27,3 16,32,51,81.0 UML 1st 09.31 UML EV O'Nelli, Collor/6 Goransson, Marti/18 10,15,22,17 10,25,21,81.0 UML Shots 201 09.31 UML EV Smith, Cul/21 Goransson, Marti/18 10,15,22,17 10,26,18,7,3 Smith Smith 201 08.34 UML EV Smith, Cul/21 Haussinger, Renny/8 28,21,82,44 31,01,82,316 NO 3rd 02.58 UML EV Marin, Nick/2 E Paraloc, Tornmy 0</td><td>Str. 07.25 UML EV O'Nell, Colin/6 Hausinger, Kenny/8 28,25,15,27,3 16,3,25,18,10 UML UML I Str. 09.31 UML EV O'Nin, Ryan/10 Goransson, Matti/18 10,15,22,27,7 10,25,12,3,2,3 10,3,25,18,10 UML I Team Team No No</td><td>11 07.25 UML EV O'Nell, Colin/6 Hausinger, Kenny/8 28.25,15,27,3 16,32,51,81,01 UML 2 2 131 07.25 UML EV O'Nell, Colin/6 Hausinger, Kenny/8 28.25,15,27,3 16,32,51,81,01 UML 2 2 2 10,11,11,11,11,11,11,11,11,11,11,11,11,1</td><td>111 07.25 UML EV ONEIL, Colin/6 Hausinger, Kenny/8 28,25,15,27,3 16,3,25,18,10 UML 2 2 1 111 09.31 UML EV Ohin, Ryan/10 Goransson, Matti/18 10,15,21,22,27 10,65,18,7,3 Shots by Period Shots by Period No 3 14 3 11 3 1 3 14 3 3 14 3 3 14 3 3 14 3 3 14 3 3 14 3 3 14 3 3 14 3 3 14 3 3 14 3 3 14 3 3 14 3 3 14 3 3 14 3 3 11 13 13 13 13 13 14 3 10 12 3 76</td><td>str. 07.25 UML EV O'Nelli, Colin/6 Hausinger, Kenny/8 28,25,15,27,3 16,3,25,18,10 UML 2 2 1 5 1st 0.931 UML EV tohin, Ryan/15 Goransson, Matti/18 10,15,22,12,27 10,63,25,18,10 UML 2 2 1 5 2nd 0.634 UML EV tohin, Ryan/15 Goransson, Matti/18 10,15,22,12,27 31,03,25,18,10 UML 2 2 1 5 2nd 0.634 UML EV Kalin, Ryan/15 Goransson, Matti/18 10,15,22,12,27 31,03,25,18,10 UML 12 2 3 Housinger, Kenny/8 2,22,22,23,18,3 31,018,25,16 UML 13 3 31,018,25,16 UML 13 3 30,018,25,16 UML 13 3 31,018,25,16 UML 13 10 14 3 30,018,25,16 UML 13 10,01 12,018,02,02 10 10,01 12,018,02 10,01 10,01 10,01 10,01 10,01 10,01 10,01 10,01 10,01 10,01 1</td></td></td></td> | Ist 09:31 UML EV Low, and | Ist 09:31 UML EV Lohin, Ryan/J: 2nd 06:34 UML EV Smith, C.J./21 2nd 18:52 UML EV Kapia, Michae and 02:58 UML EV Marin, Nick/2 Notre Dame 1 2 3 Cot Tony Britzman 0 0 1 1 Jordan Gross 0 0 0 0 Tony Britzman 0 0 0 0 0 Tony Britzman 0 0 1 0 <t< td=""><td>Ist 09:31 UML EV Lohin, Ryan/10 2nd 06:34 UML EV Smith, CJ./21 2nd 06:34 UML EV Smith, CJ./21 2nd 08:32 UML EV Kapla, Michael/3 and 02:58 UML EV Marin, Nick/2 Text Tory Bretzman 0 0 1 0 Jordan Gross 0 0 1 1 0 Jordan Gross 0 0 0 0 0 0 2 Denis Gilbert
0 0 0 0 0 1 1 Dawson Cock 0 0 0 0 1 1 2 Jake Florits 1 0 0 0 1 1 Jake Ports 0 0 0 0 1 1 Jake Ports 0 0 0 0 0 0 0</td><td>Ist 09:31 UML EV Lohin, Ryan/10 2nd 06:34 UML EV Smith, CJ/21 Ind 18:52 UML EV Smith, CJ/21 Ind 18:52 UML EV Kapla, Michael/3 and 02:58 UML EV Marin, Nick/2 TEAM SUN Note Dame 1 2 3 Tot 1/1 Jondan förss 0 0 1 1 0 Jondan förss 0 0 1 1 0 Jondan förss 0 0 0 0 2 2 -1 Ben Ostile 0 0 0 0 0 -1 -1 Jonew Gipevie 1 0 0 0 -2 -1 Andrew Oglevie 1 0 0 0 -1 -1 Jonew Gipevie 1 0 0 0 0 0 0</td><td>11 07.25 UML EV O'Neill, Colin/6 Huus
Lohin 11 07.25 UML EV IoNin, Ryan/10 Gora 12 07.31 UML EV IoNin, Ryan/10 Gora 12 07.31 UML EV IoNin, Ryan/10 Gora 13 07.43 UML EV Smith, CJ/21 Gam 13 07.43 UML EV Marin, Nick/2 Colin Tony Retzman 1 2 3 Tot 4/- Tony Retzman 0 0 1 1 0 7 Dennis Gibert 0 0 0 1 -1 7 7 Dennis Gibert 0 0 0 -1 1 1 7 Dennis Gibert 0 0 0 0 -1 1 1 1 1 1 1 1 1 1 1 1 1 1 1 1</td></t<> <td>Ist 07.25 UML EV O'Nell, Collor/s Haudinger
Hausinger
Goranson 1st 09.31 UML EV Lohin, Nya Muller, T 10 09.34 UML EV Lohin, Nya Muller, T 12 09.31 UML EV Lohin, Nya Muller, T 12 09.34 UML EV Mulhar Mulhar Muller, T 12 2 3 Tot 4/- Ganbarde Muller, T 13 2 3 Tot 4/- 2 Tot 5/- 14 2 3 Tot 4/- 2 Tot 5/- 15 0 1 1 -1 -1 5/- 5/- 15 0 0 0 0 0 -1 19/- 9/- 16 0 0 0 0 -1 19/- 9/- 16 0 0 0 0 -1<td>Ist 09:31 UML EV Lohin, Nyan/10 Lohin, Nyan/15 And 06:34 UML EV Smith, CJ/21 Garansson, Matty18 And 06:34 UML EV Smith, CJ/21 Garansson, Matty18 And 06:34 UML EV Smith, CJ/21 Garansson, Matty18 Maria EV Main, Nick/22 Collins, Nyan/15 Collins, Nyan/15 Tony Brezman 1 2 Tot #/ EMBAS Lower Doright Rezman 0 0 1 0 Panico, Commy Doright Rezman 0 0 1 1 Panico, Commy Darios Globerio 0 0 0 2 Panico, Commy Darios Globerio 0 0 0 2 1 4 Forney, Chris Tory Dello 0 0 0 1 1 1 1 1 1 Madere Bjont 0 0 0 1 1 1</td><td>11 07.25 UML EV 0°Nelli, Colin/s Hausinger, Kenny/S 28,2 151 09.31 UML EV Umin, Ryan/15 Goransson, Matti/18 10,1 Carl 06.34 UML EV Umin, Ryan/15 Goransson, Matti/18 10,1 Carl 06.34 UML EV Kanip, Michael/3 Hausinger, Kenny/16 26,2 Carl 18.25 UML EV Marin, Nick/2 Carl 06.8 Kanip, Kinny/16 26,2 Note Dame 1 2 3 Tot +/- Vianip, Ryan/15 8,2 Dennis Gilbert 0 0 0 2 2 Panico, Tommy 26,2 Dennis Gilbert 0 0 0 2 2 Fanico, Tommy 26,2 Dennis Gilbert 0 0 0 2 2 Goranbardella,10e 8,2 Dennis Gilbert 0 0 0 1 1 1 7 Meller, Tyler, Tyler, Mich Dandrew Oglee 0 0</td><td>Ist 07.25 UML EV ONell, Colin/6 Hausinger, Kenny/8 28.25.15 1st 09.31 UML EV Ohin, Ryan/10 Goransson, Matti/18 10.52.1 2nd 06.34 UML EV Simh, C.J./21 Goransson, Matti/18 10.52.2 2nd 06.34 UML EV Simh, C.J./21 Goransson, Matti/18 10.52.2 2nd 06.34 UML EV Simh, C.J./21 Goransson, Matti/18 10.52.2 3rd 02.58 UML EV Marin, Nick/2 Ze.24.18 Lohin, Ryan/16 1 2 3 Tot 4/. Panico, Tormy 0 1 0 0 1 0 2 Panico, Tormy 0 1 0 0 0 0 2 1 5 Goranson, Anterwore 0 1 0 0 0 0 2 2 Anterwore 0 0 1 0 0</td><td>11 0.7.25 UML EV O'Nelli, Colin/6 Hausinger, Kennyl 28.25,5.27,
Gornasson, Matt/13 10.15,21,22,
Gornasson, Matt/13 10.15,22,22,
Gornasson, Gornasson, Matt/13 10.15,22,22,
Gornasson, Gornasson, Matt/13 10.12,22,23,22,23,22,23,22,23,22,23,22,23,22,23,22,23,22,23,22,23,22,23,22,23,22,23,22,23,22,23,22,23,22,23,22,23,23</td><td>Ist 0.72.5 UML EV O'Nelli, Collor/6 Hausinger, Kenny/8 28,25,27.3 1st 09.31 UML EV O'Nelli, Collor/6 Hausinger, Kenny/8 28,25,27.3 1st 09.31 UML EV Sinihi, Ryan/1 Edition, Ryan/</td><td>Ist 07.25 UML EV O'Nell, Colin/6 Hausinger, Kenny/8 28.25,15,27.3 16.3 1st 09.31 UML EV Inin, Ryan/15 Goransson, Matti/18 10.15,212,22,27 10.2 And 06.34 UML EV Inin, Ryan/15 Goransson, Matti/18 10.15,212,22,7 10.2 And 06.34 UML EV Inin, Ryan/15 Goransson, Matti/18 10.15,212,22,7 10.2 And 06.258 UML EV Matti, Ryan/16 Inin, Ryan/17 Inin, Ryan/17 Inin, Ryan/17 Inin, Ry</td><td>11 0.725 UML EV O'Nell, Colln/6 Hausinger, kenny8 28,25,15,27,3 16,3,25,18,10 11 0931 UML EV Lohin, Ryan/10 Goransson, Matti/13 10,15,21,22,27 10,63,25,18,10 12 0931 UML EV Lohin, Ryan/10 Goransson, Matti/13 10,15,21,22,27 10,51,87,3 12 01 12.52 UML EV Manin, Nick/2 Gambardella, Joe/32 18,10,43,26 19,52,92,57 13 0 2 3 Tot +/. Colum, Ryan/10 6,31,98,64 23,22,26,25,18 Note Dame 1 2 3 Tot +/. 2 Panto, Tommy 0<td>111 07.25 UML EV O'Nelli, Collor/6 Haussinger, Renny/8 28,25,27,3 16,32,51,81.0 UML 1st 09.31 UML EV O'Nelli, Collor/6
Goransson, Marti/18 10,15,22,17 10,25,21,81.0 UML Shots 201 09.31 UML EV Smith, Cul/21 Goransson, Marti/18 10,15,22,17 10,26,18,7,3 Smith Smith 201 08.34 UML EV Smith, Cul/21 Haussinger, Renny/8 28,21,82,44 31,01,82,316 NO 3rd 02.58 UML EV Marin, Nick/2 E Paraloc, Tornmy 0</td><td>Str. 07.25 UML EV O'Nell, Colin/6 Hausinger, Kenny/8 28,25,15,27,3 16,3,25,18,10 UML UML I Str. 09.31 UML EV O'Nin, Ryan/10 Goransson, Matti/18 10,15,22,27,7 10,25,12,3,2,3 10,3,25,18,10 UML I Team Team No No</td><td>11 07.25 UML EV O'Nell, Colin/6 Hausinger, Kenny/8 28.25,15,27,3 16,32,51,81,01 UML 2 2 131 07.25 UML EV O'Nell, Colin/6 Hausinger, Kenny/8 28.25,15,27,3 16,32,51,81,01 UML 2 2 2 10,11,11,11,11,11,11,11,11,11,11,11,11,1</td><td>111 07.25 UML EV ONEIL, Colin/6 Hausinger, Kenny/8 28,25,15,27,3 16,3,25,18,10 UML 2 2 1 111 09.31 UML EV Ohin, Ryan/10 Goransson, Matti/18 10,15,21,22,27 10,65,18,7,3 Shots by Period Shots by Period No 3 14 3 11 3 1 3 14 3 3 14 3 3 14 3 3 14 3 3 14 3 3 14 3 3 14 3 3 14 3 3 14 3 3 14 3 3 14 3 3 14 3 3 14 3 3 14 3 3 11 13 13 13 13 13 14 3 10 12 3 76</td><td>str. 07.25 UML EV O'Nelli, Colin/6 Hausinger, Kenny/8 28,25,15,27,3 16,3,25,18,10 UML 2 2 1 5 1st 0.931 UML EV tohin, Ryan/15 Goransson, Matti/18 10,15,22,12,27 10,63,25,18,10 UML 2 2 1 5 2nd 0.634 UML EV tohin, Ryan/15 Goransson, Matti/18 10,15,22,12,27 31,03,25,18,10 UML 2 2 1 5 2nd 0.634 UML EV Kalin, Ryan/15 Goransson, Matti/18 10,15,22,12,27 31,03,25,18,10 UML 12 2 3 Housinger, Kenny/8 2,22,22,23,18,3 31,018,25,16 UML 13 3 31,018,25,16 UML 13 3 30,018,25,16 UML 13 3 31,018,25,16 UML 13 10 14 3 30,018,25,16 UML 13 10,01 12,018,02,02 10 10,01 12,018,02 10,01 10,01 10,01 10,01 10,01 10,01 10,01 10,01 10,01 10,01 1</td></td></td> | Ist 09:31 UML EV Lohin, Ryan/10 2nd 06:34 UML EV Smith, CJ./21 2nd 06:34 UML EV Smith, CJ./21 2nd 08:32 UML EV Kapla, Michael/3 and 02:58 UML EV Marin, Nick/2 Text Tory Bretzman 0 0 1 0 Jordan Gross 0 0 1 1 0 Jordan Gross 0 0 0 0 0 0 2 Denis Gilbert 0 0 0 0 0 1 1 Dawson Cock 0 0 0 0 1 1 2 Jake Florits 1 0 0 0 1 1 Jake Ports 0 0 0 0 1 1 Jake Ports 0 0 0 0 0 0 0 | Ist 09:31 UML EV Lohin, Ryan/10 2nd 06:34 UML EV Smith, CJ/21 Ind 18:52 UML EV Smith, CJ/21 Ind 18:52 UML EV Kapla, Michael/3 and 02:58 UML EV Marin, Nick/2 TEAM SUN Note Dame 1 2 3 Tot 1/1 Jondan förss 0 0 1 1 0 Jondan förss 0 0 1 1 0 Jondan förss 0 0 0 0 2 2 -1 Ben Ostile 0 0 0 0 0 -1 -1 Jonew Gipevie 1 0 0 0 -2 -1 Andrew Oglevie 1 0 0 0 -1 -1 Jonew Gipevie 1 0 0 0 0 0 0 | 11 07.25 UML EV O'Neill, Colin/6 Huus
Lohin 11 07.25 UML EV IoNin, Ryan/10 Gora 12 07.31 UML EV IoNin, Ryan/10 Gora 12 07.31 UML EV IoNin, Ryan/10 Gora 13 07.43 UML EV Smith, CJ/21 Gam 13 07.43 UML EV Marin, Nick/2 Colin Tony Retzman 1 2 3 Tot 4/- Tony Retzman 0 0 1 1 0 7 Dennis Gibert 0 0 0 1 -1 7 7 Dennis Gibert 0 0 0 -1 1 1 7 Dennis Gibert 0 0 0 0 -1 1 1 1 1 1 1 1 1 1 1 1 1 1 1 1 | Ist 07.25 UML EV O'Nell, Collor/s Haudinger
Hausinger
Goranson 1st 09.31 UML EV Lohin, Nya Muller, T 10 09.34 UML EV Lohin, Nya Muller, T 12 09.31 UML EV Lohin, Nya Muller, T 12 09.34 UML EV Mulhar Mulhar Muller, T 12 2 3 Tot 4/- Ganbarde Muller, T 13 2 3 Tot 4/- 2 Tot 5/- 14 2 3 Tot 4/- 2 Tot 5/- 15 0 1 1 -1 -1 5/- 5/- 15 0 0 0 0 0 -1 19/- 9/- 16 0 0 0 0 -1 19/- 9/- 16 0 0 0 0 -1 <td>Ist 09:31 UML EV Lohin, Nyan/10 Lohin, Nyan/15 And 06:34 UML EV Smith, CJ/21 Garansson, Matty18 And 06:34 UML EV Smith, CJ/21 Garansson, Matty18 And 06:34 UML EV Smith, CJ/21 Garansson, Matty18 Maria EV Main, Nick/22 Collins, Nyan/15 Collins, Nyan/15 Tony Brezman 1 2 Tot #/ EMBAS Lower Doright Rezman 0 0 1 0 Panico, Commy Doright Rezman 0 0 1 1 Panico, Commy Darios Globerio 0 0 0 2 Panico, Commy Darios Globerio 0 0 0 2 1 4 Forney, Chris Tory Dello 0 0 0 1 1 1 1 1 1 Madere Bjont 0 0 0 1 1 1</td> <td>11 07.25 UML EV 0°Nelli, Colin/s Hausinger, Kenny/S 28,2 151 09.31 UML EV Umin, Ryan/15 Goransson, Matti/18 10,1 Carl 06.34 UML EV Umin, Ryan/15 Goransson, Matti/18 10,1 Carl 06.34 UML EV Kanip, Michael/3 Hausinger, Kenny/16 26,2 Carl 18.25 UML EV Marin, Nick/2 Carl 06.8 Kanip, Kinny/16 26,2
 Note Dame 1 2 3 Tot +/- Vianip, Ryan/15 8,2 Dennis Gilbert 0 0 0 2 2 Panico, Tommy 26,2 Dennis Gilbert 0 0 0 2 2 Fanico, Tommy 26,2 Dennis Gilbert 0 0 0 2 2 Goranbardella,10e 8,2 Dennis Gilbert 0 0 0 1 1 1 7 Meller, Tyler, Tyler, Mich Dandrew Oglee 0 0</td> <td>Ist 07.25 UML EV ONell, Colin/6 Hausinger, Kenny/8 28.25.15 1st 09.31 UML EV Ohin, Ryan/10 Goransson, Matti/18 10.52.1 2nd 06.34 UML EV Simh, C.J./21 Goransson, Matti/18 10.52.2 2nd 06.34 UML EV Simh, C.J./21 Goransson, Matti/18 10.52.2 2nd 06.34 UML EV Simh, C.J./21 Goransson, Matti/18 10.52.2 3rd 02.58 UML EV Marin, Nick/2 Ze.24.18 Lohin, Ryan/16 1 2 3 Tot 4/. Panico, Tormy 0 1 0 0 1 0 2 Panico, Tormy 0 1 0 0 0 0 2 1 5 Goranson, Anterwore 0 1 0 0 0 0 2 2 Anterwore 0 0 1 0 0</td> <td>11 0.7.25 UML EV O'Nelli, Colin/6 Hausinger, Kennyl 28.25,5.27,
Gornasson, Matt/13 10.15,21,22,
Gornasson, Matt/13 10.15,22,22,
Gornasson, Gornasson, Matt/13 10.15,22,22,
Gornasson, Gornasson, Matt/13 10.12,22,23,22,23,22,23,22,23,22,23,22,23,22,23,22,23,22,23,22,23,22,23,22,23,22,23,22,23,22,23,22,23,22,23,22,23,23</td> <td>Ist 0.72.5 UML EV O'Nelli, Collor/6 Hausinger, Kenny/8 28,25,27.3 1st 09.31 UML EV O'Nelli, Collor/6 Hausinger, Kenny/8 28,25,27.3 1st 09.31 UML EV Sinihi, Ryan/1 Edition, Ryan/</td> <td>Ist 07.25 UML EV O'Nell, Colin/6 Hausinger, Kenny/8 28.25,15,27.3 16.3 1st 09.31 UML EV Inin, Ryan/15 Goransson, Matti/18 10.15,212,22,27 10.2 And 06.34 UML EV Inin, Ryan/15 Goransson, Matti/18 10.15,212,22,7 10.2 And 06.34 UML EV Inin, Ryan/15 Goransson, Matti/18 10.15,212,22,7 10.2 And 06.258 UML EV Matti, Ryan/16 Inin, Ryan/17 Inin, Ryan/17 Inin, Ryan/17 Inin, Ry</td> <td>11 0.725 UML EV O'Nell, Colln/6 Hausinger, kenny8 28,25,15,27,3 16,3,25,18,10 11 0931 UML EV Lohin, Ryan/10 Goransson, Matti/13 10,15,21,22,27 10,63,25,18,10 12 0931 UML EV Lohin, Ryan/10 Goransson, Matti/13 10,15,21,22,27 10,51,87,3 12 01 12.52 UML EV Manin, Nick/2 Gambardella, Joe/32 18,10,43,26 19,52,92,57 13 0 2 3 Tot +/. Colum, Ryan/10 6,31,98,64 23,22,26,25,18 Note Dame 1 2 3 Tot +/. 2 Panto, Tommy 0<td>111 07.25 UML EV O'Nelli, Collor/6 Haussinger, Renny/8 28,25,27,3 16,32,51,81.0 UML 1st 09.31 UML EV O'Nelli, Collor/6 Goransson, Marti/18 10,15,22,17 10,25,21,81.0 UML Shots 201 09.31 UML EV Smith, Cul/21 Goransson, Marti/18 10,15,22,17 10,26,18,7,3 Smith Smith 201 08.34 UML EV Smith, Cul/21 Haussinger, Renny/8 28,21,82,44 31,01,82,316 NO 3rd 02.58 UML EV Marin, Nick/2 E Paraloc, Tornmy 0</td><td>Str. 07.25 UML EV O'Nell, Colin/6 Hausinger, Kenny/8 28,25,15,27,3 16,3,25,18,10 UML UML I Str. 09.31 UML EV O'Nin, Ryan/10 Goransson, Matti/18 10,15,22,27,7 10,25,12,3,2,3 10,3,25,18,10 UML I Team Team No No</td><td>11 07.25 UML EV O'Nell, Colin/6 Hausinger, Kenny/8 28.25,15,27,3 16,32,51,81,01 UML 2 2 131 07.25 UML EV O'Nell, Colin/6 Hausinger, Kenny/8 28.25,15,27,3 16,32,51,81,01 UML 2 2 2 10,11,11,11,11,11,11,11,11,11,11,11,11,1</td><td>111 07.25 UML EV ONEIL, Colin/6 Hausinger, Kenny/8 28,25,15,27,3 16,3,25,18,10 UML 2 2 1 111 09.31 UML EV Ohin, Ryan/10 Goransson, Matti/18 10,15,21,22,27 10,65,18,7,3 Shots by Period Shots by Period No 3 14 3 11 3 1 3 14 3 3 14 3 3 14 3 3 14 3 3 14 3 3 14 3 3 14 3 3 14 3 3 14 3 3 14 3 3 14 3 3 14 3 3 14 3 3 14 3 3 11 13 13 13 13 13 14 3 10 12 3 76</td><td>str. 07.25 UML EV O'Nelli, Colin/6 Hausinger, Kenny/8 28,25,15,27,3 16,3,25,18,10 UML 2 2 1 5 1st 0.931 UML EV tohin, Ryan/15 Goransson, Matti/18 10,15,22,12,27 10,63,25,18,10 UML 2 2 1 5 2nd 0.634 UML EV tohin, Ryan/15 Goransson, Matti/18 10,15,22,12,27 31,03,25,18,10 UML 2 2 1 5 2nd 0.634 UML EV Kalin, Ryan/15 Goransson, Matti/18 10,15,22,12,27 31,03,25,18,10 UML 12 2 3 Housinger, Kenny/8 2,22,22,23,18,3 31,018,25,16 UML 13 3 31,018,25,16 UML 13 3 30,018,25,16 UML 13 3 31,018,25,16 UML 13 10 14 3 30,018,25,16 UML 13 10,01 12,018,02,02 10 10,01 12,018,02 10,01 10,01 10,01 10,01 10,01 10,01 10,01 10,01 10,01 10,01 1</td></td> | Ist 09:31 UML EV Lohin, Nyan/10 Lohin, Nyan/15 And 06:34 UML EV Smith, CJ/21 Garansson, Matty18 And 06:34 UML EV Smith, CJ/21 Garansson, Matty18 And 06:34 UML EV Smith, CJ/21 Garansson, Matty18 Maria EV Main, Nick/22 Collins, Nyan/15 Collins, Nyan/15 Tony Brezman 1 2 Tot #/ EMBAS Lower Doright Rezman 0 0 1 0 Panico, Commy Doright Rezman 0 0 1 1 Panico, Commy Darios Globerio 0 0 0 2 Panico, Commy Darios Globerio 0 0 0 2 1 4 Forney, Chris Tory Dello 0 0 0 1 1 1 1 1 1 Madere Bjont 0 0 0 1 1 1 | 11 07.25 UML EV 0°Nelli, Colin/s Hausinger, Kenny/S 28,2 151 09.31 UML EV Umin, Ryan/15 Goransson, Matti/18 10,1
 Carl 06.34 UML EV Umin, Ryan/15 Goransson, Matti/18 10,1 Carl 06.34 UML EV Kanip, Michael/3 Hausinger, Kenny/16 26,2 Carl 18.25 UML EV Marin, Nick/2 Carl 06.8 Kanip, Kinny/16 26,2 Note Dame 1 2 3 Tot +/- Vianip, Ryan/15 8,2 Dennis Gilbert 0 0 0 2 2 Panico, Tommy 26,2 Dennis Gilbert 0 0 0 2 2 Fanico, Tommy 26,2 Dennis Gilbert 0 0 0 2 2 Goranbardella,10e 8,2 Dennis Gilbert 0 0 0 1 1 1 7 Meller, Tyler, Tyler, Mich Dandrew Oglee 0 0 | Ist 07.25 UML EV ONell, Colin/6 Hausinger, Kenny/8 28.25.15 1st 09.31 UML EV Ohin, Ryan/10 Goransson, Matti/18 10.52.1 2nd 06.34 UML EV Simh, C.J./21 Goransson, Matti/18 10.52.2 2nd 06.34 UML EV Simh, C.J./21 Goransson, Matti/18 10.52.2 2nd 06.34 UML EV Simh, C.J./21 Goransson, Matti/18 10.52.2 3rd 02.58 UML EV Marin, Nick/2 Ze.24.18 Lohin, Ryan/16 1 2 3 Tot 4/. Panico, Tormy 0 1 0 0 1 0 2 Panico, Tormy 0 1 0 0 0 0 2 1 5 Goranson, Anterwore 0 1 0 0 0 0 2 2 Anterwore 0 0 1 0 0 | 11 0.7.25 UML EV O'Nelli, Colin/6 Hausinger, Kennyl 28.25,5.27,
Gornasson, Matt/13 10.15,21,22,
Gornasson, Matt/13 10.15,22,22,
Gornasson, Gornasson, Matt/13 10.15,22,22,
Gornasson, Gornasson, Matt/13 10.12,22,23,22,23,22,23,22,23,22,23,22,23,22,23,22,23,22,23,22,23,22,23,22,23,22,23,22,23,22,23,22,23,22,23,22,23,23 | Ist 0.72.5 UML EV O'Nelli, Collor/6 Hausinger, Kenny/8 28,25,27.3 1st 09.31 UML EV O'Nelli, Collor/6 Hausinger, Kenny/8 28,25,27.3 1st 09.31 UML EV Sinihi, Ryan/1 Edition, Ryan/ | Ist 07.25 UML EV O'Nell, Colin/6 Hausinger, Kenny/8 28.25,15,27.3 16.3 1st 09.31 UML EV Inin, Ryan/15 Goransson, Matti/18 10.15,212,22,27 10.2 And 06.34 UML EV Inin, Ryan/15 Goransson, Matti/18 10.15,212,22,7 10.2 And 06.34 UML EV Inin, Ryan/15 Goransson, Matti/18 10.15,212,22,7 10.2 And 06.258 UML EV Matti, Ryan/16 Inin, Ryan/17 Inin, Ryan/17 Inin, Ryan/17 Inin, Ry | 11 0.725 UML EV O'Nell, Colln/6 Hausinger, kenny8 28,25,15,27,3 16,3,25,18,10 11 0931 UML EV Lohin, Ryan/10 Goransson, Matti/13 10,15,21,22,27 10,63,25,18,10 12 0931 UML EV Lohin, Ryan/10 Goransson, Matti/13 10,15,21,22,27 10,51,87,3 12 01 12.52 UML EV Manin, Nick/2 Gambardella, Joe/32 18,10,43,26 19,52,92,57 13 0 2 3 Tot +/. Colum, Ryan/10 6,31,98,64 23,22,26,25,18 Note Dame 1 2 3 Tot +/. 2 Panto, Tommy 0 <td>111 07.25 UML EV O'Nelli, Collor/6 Haussinger, Renny/8 28,25,27,3 16,32,51,81.0 UML 1st 09.31 UML EV O'Nelli, Collor/6 Goransson, Marti/18 10,15,22,17 10,25,21,81.0 UML Shots 201 09.31 UML EV Smith, Cul/21 Goransson, Marti/18 10,15,22,17 10,26,18,7,3 Smith Smith 201 08.34 UML EV Smith, Cul/21 Haussinger, Renny/8 28,21,82,44 31,01,82,316 NO 3rd 02.58 UML EV Marin, Nick/2 E Paraloc, Tornmy 0</td> <td>Str. 07.25 UML EV O'Nell, Colin/6 Hausinger, Kenny/8 28,25,15,27,3 16,3,25,18,10 UML UML I Str. 09.31 UML EV O'Nin, Ryan/10 Goransson, Matti/18 10,15,22,27,7 10,25,12,3,2,3 10,3,25,18,10 UML I Team Team No No</td> <td>11 07.25 UML EV O'Nell, Colin/6 Hausinger, Kenny/8 28.25,15,27,3 16,32,51,81,01 UML 2 2 131 07.25 UML EV O'Nell, Colin/6 Hausinger, Kenny/8 28.25,15,27,3 16,32,51,81,01 UML 2 2 2 10,11,11,11,11,11,11,11,11,11,11,11,11,1</td> <td>111 07.25 UML EV ONEIL, Colin/6 Hausinger, Kenny/8 28,25,15,27,3 16,3,25,18,10 UML 2 2 1 111 09.31 UML EV Ohin, Ryan/10 Goransson, Matti/18 10,15,21,22,27 10,65,18,7,3 Shots by Period Shots by Period No 3 14 3 11 3 1 3 14 3 3 14 3 3 14 3 3 14 3 3 14 3 3 14 3 3 14 3 3 14 3 3 14 3 3 14 3 3 14 3 3 14 3 3 14 3 3 14 3 3 11 13 13 13 13 13 14 3 10 12 3 76</td> <td>str. 07.25 UML EV O'Nelli, Colin/6 Hausinger, Kenny/8 28,25,15,27,3 16,3,25,18,10 UML 2 2 1 5 1st 0.931 UML EV tohin, Ryan/15 Goransson, Matti/18 10,15,22,12,27 10,63,25,18,10 UML 2 2 1 5 2nd 0.634 UML EV tohin, Ryan/15 Goransson, Matti/18 10,15,22,12,27 31,03,25,18,10 UML 2 2 1 5 2nd 0.634 UML EV Kalin, Ryan/15 Goransson, Matti/18 10,15,22,12,27 31,03,25,18,10 UML 12 2 3 Housinger, Kenny/8 2,22,22,23,18,3 31,018,25,16 UML 13 3 31,018,25,16 UML 13 3 30,018,25,16 UML 13 3 31,018,25,16 UML 13 10 14 3 30,018,25,16 UML 13 10,01 12,018,02,02 10 10,01 12,018,02 10,01 10,01 10,01 10,01 10,01 10,01 10,01 10,01 10,01 10,01 1</td> | 111 07.25 UML EV O'Nelli, Collor/6 Haussinger, Renny/8 28,25,27,3 16,32,51,81.0 UML 1st 09.31 UML EV O'Nelli, Collor/6 Goransson, Marti/18 10,15,22,17 10,25,21,81.0 UML Shots 201 09.31 UML EV Smith, Cul/21 Goransson, Marti/18 10,15,22,17 10,26,18,7,3 Smith Smith 201 08.34 UML EV Smith, Cul/21 Haussinger, Renny/8 28,21,82,44 31,01,82,316 NO 3rd 02.58 UML EV Marin, Nick/2 E Paraloc, Tornmy 0
 0 0 0 0 0 0 0 0 0 0 0 0 | Str. 07.25 UML EV O'Nell, Colin/6 Hausinger, Kenny/8 28,25,15,27,3 16,3,25,18,10 UML UML I Str. 09.31 UML EV O'Nin, Ryan/10 Goransson, Matti/18 10,15,22,27,7 10,25,12,3,2,3 10,3,25,18,10 UML I Team Team No No | 11 07.25 UML EV O'Nell, Colin/6 Hausinger, Kenny/8 28.25,15,27,3 16,32,51,81,01 UML 2 2 131 07.25 UML EV O'Nell, Colin/6 Hausinger, Kenny/8 28.25,15,27,3 16,32,51,81,01 UML 2 2 2 10,11,11,11,11,11,11,11,11,11,11,11,11,1 | 111 07.25 UML EV ONEIL, Colin/6 Hausinger, Kenny/8 28,25,15,27,3 16,3,25,18,10 UML 2 2 1 111 09.31 UML EV Ohin, Ryan/10 Goransson, Matti/18 10,15,21,22,27 10,65,18,7,3 Shots by Period Shots by Period No 3 14 3 11 3 1 3 14 3 3 14 3 3 14 3 3 14 3 3 14 3 3 14 3 3 14 3 3 14 3 3 14 3 3 14 3 3 14 3 3 14 3 3 14 3 3 14 3 3 11 13 13 13 13 13 14 3 10 12 3 76 | str. 07.25 UML EV O'Nelli, Colin/6 Hausinger, Kenny/8 28,25,15,27,3 16,3,25,18,10 UML 2 2 1 5 1st 0.931 UML EV tohin, Ryan/15 Goransson, Matti/18 10,15,22,12,27 10,63,25,18,10 UML 2 2 1 5 2nd 0.634 UML EV tohin, Ryan/15 Goransson, Matti/18 10,15,22,12,27 31,03,25,18,10 UML 2 2 1 5 2nd 0.634 UML EV Kalin, Ryan/15 Goransson, Matti/18 10,15,22,12,27 31,03,25,18,10 UML 12 2 3 Housinger, Kenny/8 2,22,22,23,18,3 31,018,25,16 UML 13 3 31,018,25,16 UML 13 3 30,018,25,16 UML 13 3 31,018,25,16 UML 13 10 14 3 30,018,25,16 UML 13 10,01 12,018,02,02 10 10,01 12,018,02 10,01 10,01 10,01 10,01 10,01 10,01 10,01 10,01 10,01 10,01 1 |

Hockey Game Box Score (Final) #12 Notre Dame vs #5 Minnesota (Mar 25, 2017 at Manchester, NH)

Notre Dame (22-11-5, 12-6-4 HE) vs. Minnesota (23-12-3, 14-5-1 B10) Date: Mar 25, 2017 • Location: Manchester, NH • Arena: SNHU Arena Attendance: 6299 • Start time: 3:43 pm • End time: 6:09 PM • Total time: 2:26

			Team		Scor					Ass				is. on i				ne on ice	Goals	s by P	eriod			
	1st		MINN	EV			onnor/			Gat	es,	Brent/7		,19,6,9			21,1	0,9,3,4	 Team		12	3	Tot	
	2nd	00:30	MINN	PP	Letti	ieri,	Vinni/1	19		Car	nma	arata, Taylo/15	1	8,3,4,1	0		19,1	8,4,10,13	ND		0 2	1	3	
										Bris	ted	t, Leon/21							MINN	a .	1 1	0	2	
	2nd	14:39	ND	EV	And	rew	Oglevi	e/20				ersen/3	1	5,10,25	543		19.2	8,18,4,13	IVIII VI	•		0	-	
	2nd		ND				Biork/2					ans/26		0,18,26				2,25,2,15						
	2110	10.00	110		741104		J0110 2	.0				orrison/12	-	0,10,20	,,,,,,		20,2	2,23,2,25	Shots					
. :	3rd	08:42	ND	DD	And	ore 6	Bjork/2					ans/27	1	0,18,3,	26.1	c	10.2	,2,18	Team		12	3	Tot	
	Siu	00.42	ND		Anus	213 6	301 10/2	. 1				Gross/21	-	0,10,5,	20,1		15,5	,2,10	ND	1	9 13	7	29	
										1011	Jan	01055/21							MINN	N 1	4 11	8	33	
								TEAN	A SUN	IMAR	Y													
	Mater	e Dame		1	2	3	Tot	+/-				Minnesota		1	2	3	Tot			er Play	y Goal		(Sh)	
			-	0	0	0		+/-						1	2	0	100	+/-	Prd 1st		N			MINN
		Bretzma	n				0					Sadek, Jack									0-1			0-0 (0)
		an Gross		0	0	1	1	+2		4		Glover, Jack		1	1	0	2	+1	2nd		0-0			1-2 (4)
		nis Gilbert	t	0	0	0	0	+1		4		Johnson, Steve		1	0	0	1	0	3rd		1-1			0-3 (2)
		Dello		0	0	0	0	-1		6		Collins, Ryan		0	0	0	0	0	Tota		1-2	(2)		1-5 (6)
3	Ben	Ostlie		0	1	0	1	-1		9)	Szmatula, Mike		1	0	1	2	+1	-					
)	Daw	son Cook		0	1	0	1	-1		1	0	Gates, Brent		1	1	0	2	+1		Ities-I	Minute		Prd	
0	Ande	ers Biork		3	4	2	9	+2				Cammarata, Tavl	or	0	1	0	1	-1	Prd		N			MINN
		ew Oglev	rie	1	2	1	4	+1				Pitlick, Rem		ō	2	1	3	-1	1st		1-3			1-2
		Evans		2	2	0	4	+1				Ramsey, Jack		1	0	0	1	0	2nd		2-			0-0
																			3rd		2-			1-2
		O'Leary		0	0	1	1	-1				Bristedt, Leon		0	0	0	0	-1	Total		5-1	0		2-4
		Negwerth		0	0	1	1	0				Lettieri, Vinni		1	1	1	3	-1						
		rew Peeke	5	0	0	0	0	0				Zuhlsdorf, Ryan		0	0	0	0	0	Three	e stars				
24	Luke	Ripley		1	0	0	1	0		2	21	Reilly, Connor		1	1	0	2	+1	1. No	ne				
		n Malmqu	uist	0	1	0	1	+1				Sheehy, Tyler		1	1	1	3	-1	2. No					
		Morrison		ō	0	ő	0	+1				Norman, Rvan		1	ō	0	1	0	3. No					
		y Nardell		1	õ	1	2	0				Kloos, Justin		2	1	3	6	-1	5.140					
		Jenkins	a	1	1	0	2	0				Romanko, Darian		ó	ō	1	1	0	Offici	ale				
																					ck Krel	hcho	-h	
		rauer		0	1	0	1	0				Bischoff, Jake		2	2	0	4	-2			e Sulliv			
	Cal P	etersen		0	0	0	0	0		1		Kautz, Brock		dr	пp						e Sulliv Iohn Pi			
		Morris		d	Inp					3		Lehr, Nick		dr										
33	Chac	l Katunar		d	Inp							Totals		14	11	8	33	-5	Lines	man::	Sterlin	g Ega	n	
	Tota	ls		9	13	7	29	+5																
												GOALTE	ND	FRS										
	Note	e Dame			Dec		Min	GA	1	2	3			Minne	enta			Dec	Min	GA	1	2	3	Save
		Petersen			W		60:00	2	13	10	8			Schier			ric	1	58:43	3	9	11	6	26
	Carr	etersen			**		00.00	2	15	10	0	51 .		EMPT			iic.			0	0	0	0	20
														EIVIPI	T INE	- 1			1:17	U	0	U	0	
												PENALTY S	шм	MARY										
													hrd .											
	Play	ins, Ryan			Feam MINN		2.Hook				Tin 14:		rd Ird	Player Bobby	Max *	alla		Team I ND	2.Hooking				me :09	PP
Prd		ins, Ryan e O'Leary			MINN ND		2.Hook 2.Board				14:		ird Ird	Collins				MINN	2.Hooking 2.Cross-Ch				:09	PP
st	Mike				ND		2.Board 2.Tripp				07:		Ind	Jake Ev				ND	2.Cross-cr 2.Tripping		5		:08	PP
lst lst	Mike																							
st	Mike Carr	Morrison Evans			ND		2.Hook					36 PP		June La										



#2 Tony Bretzman Jr. | F | Mendota Heights, Minnesota Langley Rivermen (BCHL)

Career Highs

Goals: 1 (2x - vs. UConn 11/1/15) Assists: 1 (2x - at UMass 12/3/16) Points: 1 (4x - at UMass 12/3/16) Multi-point games: n/a Point Streak: n/a

Post-Season Stats

2014-15	4 GP, 0-0-0	
2015-16	0 GP, 0-0-0	
2016-17	2 GP, 0-0-0	
Totals	6 GP, 0-0-0	

Page 28 | Career Highs & Player Notes

2016-17 Notes

- Notched an assist in Notre Dame's 3-0 win at UMass (Dec. 3), which was his fourth game of the season.
- Centered Notre Dame's fourth line in the Hockey East semifinal loss due to injuries.
- Dressed as the seventh defenseman in Notre Dame's 3-2 NCAA win over Minnesota.

					Bretzman's (Career Stats					
Season	GP	G	Α	Points	Shots	Shot%	Pen-Min	+/-	PPG	SHG	GWG
2014-15	17	1	1	2	8	.125	3-6	-2	0	0	1
2015-16	8	1	0	1	5	.200	2-4	+2	0	0	0
2016-17	13	0	1	1	7	.000	1-2	-1	0	0	0
TOTAL	38	2	2	4	20	.100	6-12	-1	0	0	1



#3 Jordan Gross JR. | D | Maple Grove, Minnesota Green Bay Gamblers (USHL)

Career Highs

Goals: 2 (2x - vs. Northeastern 11/12/15) Assists: 3 (vs. Alaska 12/31/16) Points: 3 (2x - Arizona State 10/7/16) Multi-point games: 21 Point Streak: 9 games (Dec. 5 - Jan. 23, 2015; 3-8-11)

Post-Season Stats

2014-15	6 GP, 1-3-4	
2015-16	3 GP, 1-0-1	
2016-17	4 GP, 2-2-4	
Totals	13 GP, 4-5-9	

2016-17 Notes

- Opened the season with a three-point game (1G, 2A) against Arizona State (Oct. 7), tying his career high mark in the 9-2 win.
- Gross has played 116 consecutive games to start his Notre Dame career.
- Notched the third period, game tying goal in Notre Dame's 3-3 tie with Penn State on Oct. 21 (also had an assist in that game).
- Notched a power-play goal in Notre Dame's 5-2 win at Northeastern (Nov. 12).
- Notched a career-high three assists in Notre Dame's 5-0 win over Alaska (Dec. 31) and then added a goal and

an assist in the 4-0 game two win over the Nanooks (Jan. 1) for a five-point weekend.

- Had a pair of assists in Notre Dame's 6-4 loss at Boston College (Jan. 28).
- Scored the game winner in Notre Dame's 4-1 win over Vermont (Feb. 4).
- Had a power-play goal and an assist in Notre Dame's 4-2 win at Maine (Feb. 11).
- Notched a goal and an assist in Notre Dame's 5-0 win over Providence in game one of the Hockey East quarterfinals, including the game winner (March 10).
- Scored Notre Dame's second goal in the game two, 5-2 win over Providence (March 11).
- Named a Hockey East Honorable Mention All-Star (March 16).
- Assisted on Anders Bjork's game winner in Notre Dame's 3-2 comeback win over Minnesota in the first round of the NCAA Tournament (March 25).

					Gross's Ca	reer Stats					
Season	GP	G	А	Points	Shots	Shot%	Pen-Min	+/-	PPG	SHG	GWG
2014-15	42	7	21	28	92	.076	7-14	+8	1	0	1
2015-16	37	9	22	31	113	.080	11-30	+15	2	0	1
2016-17	38	10	21	31	154	.065	6-12	+11	5	0	3
TOTAL	117	26	64	90	359	.072	24-56	+34	8	0	5



#4 Dennis Gilbert So. | D | Buffalo, New York Chicago Steel (USHL)

Career Highs

Goals: 1 (2x - at BC 12/10/15) Assists: 2 (8x - vs. Providence 2/18/17) Points: 2 (9x - vs. Providence 2/18/17) Multi-point games: 9 Point Streak: 5 games (Feb. 4 - Feb. 18., 2017; 0-9-9)

Post-Season Stats

2015-16	3 GP, 0-0-0	
2016-17	4 GP, 0-2-2	
Totals	7 GP, 0-2-2	

2016-17 Notes

- Tied a career high with two assists in Notre Dame's 6-2 win over UConn (Oct. 28).
- Then had a two-assist game in Notre Dame's next contest, a 5-2 win at Northeastern (Nov. 12).
- Also posted a two-assist game in in
 Gilbort's Caroor State

Page 29 | Career Highs & Player Notes

Notre Dame's 6-4 loss at Boston College (Jan. 28).

- Notched a pair of assists in Notre Dame's 3-2 win over Maine in Portland (Feb. 10) and added an assist the next night for a three-point weekend.
- Was named the Hockey East Defensive Player of the Week following that sweep of Maine (Feb. 13).
- Had a pair of assists in Notre Dame's 4-1 win over 10th-ranked Providence (Feb. 17) and then also had a pair of assists in game two against Providence (Feb. 18).
- Named the Hockey East's Best Defensive Defenseman (March 15) and a Hockey East Third Team All-Star (March 16).

Season	GP	G	А	Points	Shots	Shot%	Pen-Min	+/-	PPG	SHG	GWG
2015-16	37	2	8	10	54	.037	17-34	+5	1	0	1
2016-17	38	0	22	22	49	.000	11-22	+27	0	0	0
TOTAL	75	2	30	32	103	.019	28-56	+32	1	0	1



#6 Tory Dello Rr. | D | Crystal Lake, Illinois Tri-City Storm (USHL)

Career Highs

Goals: 1 (vs. UConn 10/27/16) Assists: 2 (vs. Holy Cross 11/25/16) Points: 2 (vs. Holy Cross 11/25/16) Multi-point games: 1 Point Streak: 3 games (Feb. 17-24; 0-3-3)

Post-Season Stats

2016-17 3 GP, 0-1-1

2016-17 Notes

 Registered his first career point in his first career game by notching an assist on Anders Bjork's game-winning, power-play goal against Arizona State (Oct. 7).

- Notched his first career goal in the 4-2 loss to UConn (Oct. 27).
- Had a career-high two assists in Notre Dame's 5-3 win over Holy Cross in the Shillelagh Tournament.
- Had an assist in both games against 10th-ranked Providence (Feb. 17-18) to help the Irish win the series (1-0-1).
- Had an assist on Ben Ostlie's gamewinning goal at No. 5/6 Boston University (Feb. 24).

					Dello's Car	eer Stats					
Season	GP	G	А	Points	Shots	Shot%	Pen-Min	+/-	PPG	SHG	GWG
2016-17	37	1	11	12	77	.013	23-65	+9	0	0	0
TOTAL	37	1	11	12	77	.013	23-65	+9	0	0	0



#8 Ben Ostlie Sr. | F | Edina, Minnesota Omaha Lancers (USHL)

Career Highs

Goals: 1 (3x - at Boston University 2/24/17) Assists: 1 (4x - at Boston University 2/15/17) Points: 1 (7x - at Boston University 2/25/17) Multi-point games: n/a

Post-Season Stats

2014-15	3 GP, 0-1-1	
2015-16	3 GP, 0-0-0	
2016-17	4 GP, 0-0-0	
Totals	10 GP, 0-1-1	

2016-17 Notes

· Scored the game-winning goal in

Page 30 | Career Highs & Player Notes

Notre Dame's 3-1 win at No. 5/6 Boston University (Feb. 24), marking his first goal since October 17, 2015 (at Penn State).

 Added an assist in game two at Boston University (Feb. 25) for his first career point streak.

Ostlie's Career Stats											
Season	GP	G	Α	Points	Shots	Shot%	Pen-Min	+/-	PPG	SHG	GWG
2013-14	12	0	0	0	10	.000	3-6	-3	0	0	0
2014-15	24	1	2	3	13	.077	2-4	0	0	0	0
2015-16	27	1	1	2	17	.059	2-4	-5	0	0	0
2016-17	28	1	1	2	13	.077	5-10	-2	0	0	1
TOTAL	91	3	4	7	53	.057	12-24	-10	0	0	1



<u>#9 Dawson Cook</u> Jr. | F | Cadillac, Michigan Green Bay Gamblers (USHL)

Career Highs

Goals: 1 (5x - vs. UMass Lowell 11/18/16) Assists: 1 (6x - at Maine 2/11/17) Points: 1 (11x - at Maine 2/11/17) Multi-point games: n/a Point Streak: 2 games (Nov. 28 - Dec. 4, 2015)

Post-Season Stats

2014-15	4 GP, 0-0-0	
2015-16	3 GP, 0-0-0	
2016-17	4 GP, 0-0-0	
Totals	11 GP, 0-0-0	

2016-17 Notes

• Scored in Notre Dame's 4-1 win over then No. 4/5 UMass Lowell (Nov. 18).

Cook's Career Stats											
Season	GP	G	Α	Points	Shots	Shot%	Pen-Min	+/-	PPG	SHG	GWG
2014-15	35	1	1	2	11	.091	4-8	-6	0	0	0
2015-16	32	3	1	4	16	.188	2-4	-2	0	0	1
2016-17	37	1	5	6	38	.026	4-8	+3	0	0	0
TOTAL	104	5	7	12	65	.077	10-20	-5	0	0	1



<u>#10 Anders Bjork</u>

Jr. | F | Mequon, Wisconsin U.S. National U-18 Team

Career Highs

Goals: 2 (8x - vs. Minnesota 2/25/17) Assists: 2 (14x - vs. Alaska 12/31/16) Points: 4 (2x - vs. UConn 10/28/16) Multi-point games: 24 Point Streak: 10 games (Nov. 28 - Jan. 23, 2016; 7-8-15)

Post-Season Stats

2014-15	6 GP, 1-4-5	
2015-16	3 GP, 1-2-3	
2016-17	4 GP, 2-1-3	
Totals	14 GP, 4-7-11	

2016-17 Notes

- Opened the season by scoring two goals and adding an assist in Notre Dame's 9-2 win over Arizona State (Oct. 7).
- The next night against the Sun Devils, posted a career-high four points on two goals and two assists.
- Had the game-winning goal on both wins over Arizona State and was named the Hockey East Player of the Week for his seven-point weekend (Oct. 10).
- Scored a highlight reel goal at Minnesota Duluth (Oct. 14) when he beat the defense and finished with a high wrist shot for his fifth goal of the

season.

- Had a pair of assists in Notre Dame's 3-1 win at No. 4 Minnesota Duluth (Oct. 15).
- Posted his second four-point game of the season in Notre Dame's 6-2 win over UConn (Oct. 28), including two goals and two assists.
- Finished October wit 16 points (7-9-17) and was named the Hockey East Player of the Month.
- Had a goal and two assists to lead Notre Dame past Holy Cross, 5-3, in the opening round of the Shillelagh Tournament (Nov. 25).
- Had two third-period goals in Notre Dame's 5-4 loss at UMass (Dec. 2).
- Scored two goals, including the shorthanded game-winning tally, in Notre Dame's comeback win, 3-2, over then No. 3/4 Boston College (Dec. 10).
- Was named the Hockey East Player of the Week on Dec. 12 following his performance against the Eagles.
- Notched two assists in Notre Dame's 5-0 win over Alaska (Dec. 31) and then added a goal and an assist in the 4-0 game two win over the Nanooks (Jan. 1) for a four-point weekend.
- Scored the third period game winner in Notre Dame's 2-1 win at Merrimack (Jan. 13).
- Bjork's five game-winning goals are the most by a Notre Dame player since 2010-11, when Anders Lee had seven.
- Bjork reached the 25-point plateau in his 15th game of the season, the fastest a Notre Dame player has reached 25 points under Head Coach Jeff Jackson.
- Had a goal and an assist in Notre Dame's 6-4 loss at Boston College (Jan. 28).
- Missed game one (Feb. 3) of the Vermont series due to illness, but returned to the lineup for game two (Feb. 4).
- Named one of five finalists for the 2017

Hockey Humanitarian Award (Feb. 2).

- Had an unassisted goal to put the Irish up 2-0 in an eventual 3-2 victory over Maine (Feb. 10).
- Notched a shorthanded goal and a power-play tally in the third period to lift the Irish to a 4-1 win over 10th-ranked Providence (Feb. 17).
- Had an assist in the 3-3 tie versus Providence (Feb. 18) to reach 100-career points, becoming the 51st player in program history to notch at least 100 career points.
- Bjork, who is part of the fourth fatherson duo to play at Notre Dame, joins his father Kirt as the first father-son tandem to each register 100-career points at Notre Dame (Kirt was a 1983 All-American who totaled 161 points on 76 goals and 85 assists).
- Notched two assists in Notre Dame's 5-2, game two win over Providence in the Hockey East Quarterfinals (March 11).
- The Irish are 21-5-2 when Bjork registers at least one point (1-6-3 when he does not and is in the lineup, 0-0-1 when he is out of the lineup).
- Named a Top Ten Hobey Baker Finalist (March 15) and a First Team Hockey East All-Star (March 16).
- Scored a pair of goals, including the game winner, to lift Notre Dame past MInnesota, 3-2, in the first round of the NCAA Tournament (March 25).

Notre Dame's Career Points List

43. Tim Reilly (1981-86)	43-65-108
44. Anders Bjork (2014-pres.)	40-64-106
45. Aniket Dhadphale (1995-99)	61-44-105
45. Billy Maday (2008-12)	45-60-105
47. Bob Thebeau (1982-86)	40-63-103

Bjork's Career Stats											
Season	GP	G	Α	Points	Shots	Shot%	Pen-Min	+/-	PPG	SHG	GWG
2014-15	41	7	15	22	74	.095	7-14	-3	1	1	0
2015-16	35	12	23	35	92	.130	4-8	+28	3	0	0
2016-17	37	21	28	49	127	.165	7-14	+18	5	2	6
TOTAL	113	40	66	106	293	.137	18-36	+43	9	3	6



#11 Cal Burke Fr. | F | Boxborough, Massachusetts Cedar Rapids RoughRiders (USHL)

Career Highs

Goals: 1 (3x - vs. Providence 2/17/17) Assists: 2 (vs. UMass Lowell 11/18/16) Points: 2 (vs. UMass Lowell 11/18/16) Multi-point games: 1 Point Streak: 5 games; (Feb. 3 - pres.)

Post-Season Stats

2016-17 1 GP, 0-0-0

2016-17 Notes

 Opened his Irish career by notching an assist in the first game of the season, a 9-2 win over Arizona State (Oct. 7).

Page 32 | Career Highs & Player Notes

- Posted his first career multi-point game with two assists in Notre Dame's 4-1 win over UMass Lowell (Nov. 18).
- Scored his first career goal in Notre Dame's 5-0 win over Alaska (Dec. 31).
- Scored the empty net tally to seal Notre Dame's 4-1 win over Vermont (Feb. 4).
- Scored his first career game winner 59 seconds into the third period against 10th-ranked Providence in Notre Dame's 4-1 win (Feb.17).
- Injured in game one of the Hockey East Quarterfinal series with Providence (lower body).

Burke's Career Stats											
Season	GP	G	Α	Points	Shots	Shot%	Pen-Min	+/-	PPG	SHG	GWG
2016-17	35	3	8	11	69	.043	4-8	+3	0	0	1
TOTAL	35	3	8	11	69	.043	4-8	+3	0	0	1



<u>#12 Felix Holmberg</u> Fr. | F | Stockholm, Sweden AIK J20 (SuperElit)

Career Highs

Goals: 1 (at Boston College 1/28/17) Assists: --Points: 1 (at Boston College 1/28/17) Multi-point games: --Point Streak: --

2016-17 Notes

- Made his Irish debt in Notre Dame's 9-2 season-opening victory over Arizona State (Oct. 7)
- Holmberg is the fifth European to play for the Irish and the third from Stockholm, Sweden (Calle Ridderwall was the last from 2077-11).
- Battled an illness during the middle of the season and then returned to the lineup against New Hampshire (1/20/17).
- Scored his first career goal in Notre Dame's 6-4 loss at Boston College (Jan. 28).

Holmberg's Career Stats											
Season	GP	G	Α	Points	Shots	Shot%	Pen-Min	+/-	PPG	SHG	GWG
2016-17	18	1	0	1	8	.125	1-2	-1	0	0	0
TOTAL	18	1	0	1	8	.125	1-2	-1	0	0	0



#15 Andrew Oglevie So. | F | Fullerton, California

Cedar Rapids RoughRiders

Career Highs

Goals: 2 (2X - at Boston College 1/28/17) Assists: 3 (vs. Providence 3/11/17) Points: 3 (4x - vs. Providence 3/11/17) Multi-point games: 10 Point Streak: 11 games (Jan. 7 - Feb. 17; 9-5-14)

Post-Season Stats

2015-16	3 GP, 0-0-0	
2016-17	4 GP, 2-3-5	
Totals	7 GP, 2-3-5	

2016-17 Notes

- Opened the season by tying his careerhigh point total with three (1G, 2A) in Notre Dame's season-opening 92 win over Arizona State.
- Had a power-play goal and an assist in Notre Dame's 4-3 loss at #4 Minnesota Duluth (Oct. 14).
- Added a power-play goal in Notre Dame's 3-1 win at Minnesota Duluth (Oct. 15).
- Had a goal and two assists in Notre Dame's 5-2 win at Northeastern (Nov. 12).
- Scored the first (and game-winning) goal in Notre Dame's 3-0 win at UMass (Dec. 3).
- Scored the game-tying goal in Notre Dame's 3-2 comeback win over then No. 3/4 Boston College (Dec. 10).
- Had a power-play goal to put the Irish up 3-0 in Notre Dame's 5-0 win over Alaska (Dec. 31).
- Scored the game-tying goal in Notre Dame's 2-1 win at Merrimack (Jan. 13).
 Had a goal and an assist in Notre Dame's

4-2 loss at Merrimack (Jan. 14).

- Had a goal and an assist in Notre Dame's
 3-0 win over New Hampshire (Jan. 21).
- Had two goals, including his first career shorthanded goal, in Had a pair of assists in Notre Dame's 6-4 loss at Boston College (Jan. 28).
- Had a goal in each game against the Catamounts (Feb. 3-4, 2017), helping lead the Irish to a 1-0-1 weekend.
- Scored in each win over Maine (Feb. 10-11).
- Had a power-play goal in Notre Dame's 5-0 win over Providence in game one of the Hockey East quarterfinals (March 10).
- Had a career-high three assists in Notre Dame's 5-2, game two Hockey East quarterfinal win over Providence (March 11).
- Scored late in the second period to cut Minnesota's lead to 2-1 in Notre Dame's NCAA first round 3-2 comeback win (March 25).

GP	G	Α	Points	Shots	Shot%	Pen-Min	+/-	PPG	SHG	GWG
31	5	4	9	59	.085	4-8	+9	0	0	2
38	20	20	40	119	.168	5-10	+19	5	1	2
69	25	24	49	178	.140	9-18	+28	5	1	4
	31 38	31 5 38 20	31 5 4 38 20 20	31 5 4 9 38 20 20 40	GP G A Points Shots 31 5 4 9 59 38 20 20 40 119	GP G A Points Shots Shot% 31 5 4 9 59 .085 38 20 20 40 119 .168	GP G A Points Shots Shot% Pen-Min 31 5 4 9 59 .085 4-8 38 20 20 40 119 .168 5-10	GP G A Points Shots Shot% Pen-Min +/- 31 5 4 9 59 .085 4-8 +9 38 20 20 40 119 .168 5-10 +19	GP G A Points Shots Shot% Pen-Min +/- PPG 31 5 4 9 59 .085 4-8 +9 0 38 20 20 40 119 .168 5-10 +19 5	31 5 4 9 59 .085 4-8 +9 0 0 38 20 20 40 119 .168 5-10 +19 5 1

Oglevie's Career Stats



#16 Connor Hurley Jr. | F | Edina, Minnesota Green Bay Gamblers (USHL)

Career Highs

Goals: 1 (11x - vs. UConn 10/28/16) Assists: 3 (vs. UConn 11/1/15) Points: 3 (2x - vs. Arizona State 10/8/16) Multi-point games: 12 Point Streak: 3 games (Oct. 18-25, 2014; 1-4-5)

2016-17 Notes

- Opened the season with a two assist game against Arizona State (Oct. 7).
- Followed with a goal and an two assists in game two versus the Sun Devils (Oct.

8), tying his career high with three points in the game.

- Had a goal and an assist in Notre Dame's 6-2 win over UConn (Oct. 28).
- Scored the opening goal and added an assist in Notre Dame's 5-3 win over Holy Cross in the Shillelagh Tournament (Nov. 25).
- Will miss the remainder of the season (undisclosed).

					Hurley's Ca	reer Stats					
Season	GP	G	Α	Points	Shots	Shot%	Pen-Min	+/-	PPG	SHG	GWG
2014-15	41	4	10	14	59	.068	3-6	+5	0	0	1
2015-16	36	6	12	18	56	.107	5-10	+7	2	0	0
2016-17	21	4	12	16	26	.154	11-22	+5	0	0	1
TOTAL	98	14	34	48	141	.099	19-38	+17	2	0	2



#17 Peter Mark Jr. | D | Minneapolis, Minn. Saint Thomas Academy Career Highs

Goals: --Assists: --Points: --Multi-point games: --Point Streak: --



<u>#18 Jake Evans</u> Jr. | F | Toronto, Ontario St. Michael's Buzzers (OJHL)

Career Highs

Goals: 2 (3x - at Boston University 2/24/17) Assists: 3 (2x - vs. Minnesota 11/6/15) Points: 3 (5x - at Northeastern 11/12/16) Multi-point games: 22 Point Streak: 7 games (Dec. 2-Jan. 7; 4-4-8)

2016-17 Notes

Joined the Irish for the 2016-17 season after playing the previous two seasons with Notre Dame's club team.

Mark's Career Stats

Post-Season Stats

2014-15	6 GP, 0-1-1	
2015-16	3 GP, 0-1-1	
2016-17	4 GP, 1-4-5	
Totals	13 GP, 1-6-7	

2016-17 Notes

- Had a two assist game at No. 4 Minnesota Duluth (Oct. 14).
- Scored his first career shorthanded goal in Notre Dame's 3-3 overtime tie with Penn State (Oct. 21).
- Had a goal and two assists in Notre Dame's 5-2 win at Northeastern (Nov. 12).
- Scored the second and third (empty net) goals in Notre Dame's 3-0 win at UMass (Dec. 3).
- Had a goal and an assist in Notre Dame's 3-0 win over New Hampshire (Jan. 21).
- Had a pair of assists in Notre Dame's 6-4 loss at Boston College (Jan. 28).
- Had a goal and an assist over the final 3:10 of the third period in Notre Dame's

comeback tie over #12 Vermont (Feb. 3).

- Scored a game-tying goal and added an assist in the 3-3 tie versus 10th-ranked Providence (Feb. 18).
- Scored two goals to lead Notre Dame to a 3-1 win at No. 5/6 Boston University (February 24).
- Had a goal and an assist in Notre Dame's 5-0 win over Providence in game one of the Hockey East quarterfinals (March 10).
- Had a pair of assists, including on the game winner, in Notre Dame's 3-2 comeback win over Minnesota in round one of the NCAA Tournament (March 25).

Evans' Career Stats											
Season	GP	G	Α	Points	Shots	Shot%	Pen-Min	+/-	PPG	SHG	GWG
2014-15	41	7	10	17	63	.111	11-22	+4	1	0	1
2015-16	37	8	25	33	55	.145	9-29	+15	4	0	1
2016-17	38	13	27	40	106	.123	17-45	+12	1	1	0
TOTAL	116	28	62	90	224	.125	37-96	+31	6	1	2



#19 Mike O'Leary Fr. | F | Halifax, Nova Scotia Dubuque Fighting Saints (USHL)

Career Highs

Goals: 1 (vs. Vermont 2/4/17) Assists: 1 (vs. Vermont 2/3/17) Points: 1 (2 x - vs. Vermont 2/4/17) Multi-point games: --

Post-Season Stats

2016-17 4 GP, 0-0-0

2016-17 Notes

- Made his Notre Dame Debut on Oct. 7
 versus Arizona State.
- Had the primary assist on Bo Brauer's first period goal in the 4-4 overtime tie with Vermont, marking his first career

Page 35 | Career Highs & Player Notes

point.

- Scored his first career goal against Vermont (Feb. 4), giving the Irish a 3-1 lead in an eventual 4-1 victory.
- Assisted on Ben Ostlie's game winner at No. 5/6 Boston University (February 24).
- Scored in Notre Dame's 4-1 loss at Boston University (Feb. 25).

O'Leary's Career Stats											
Season	GP	G	Α	Points	Shots	Shot%	Pen-Min	+/-	PPG	SHG	GWG
2016-17	35	2	2	4	22	.091	16-40	+2	0	0	0
TOTAL	35	2	2	4	22	.091	16-40	+2	0	0	0



#21 Joe Wegwerth So. | F | Brewster, New York Cedar Rapids RoughRiders

Career Highs

Goals: 2 (vs. Penn State 10/22/16) Assists: 1 (7x - vs. Alaska 1/11/17) Points: 2 (vs. Penn State 10/22/16) Multi-point games: 1 Point Streak: 2 games (Nov. 28 - Dec. 4, 2015)

Post-Season Stats

2016-17 4 GP, 1-0-1

2016-17 Notes

- Posted his first career two-goal game against Penn State (Oct. 22), when he scored a pair of power-play goals.
- Added a power-play goal in Notre

Dame's 6-2 win over UConn (Oct. 28).

- Scored the third goal in Notre Dame's 3-1 win over Michigan Tech (Jan. 6).
- Scored the third period, game-tying goal in the 2-2 overtime tie versus New Hampshire (1/20/17).
- Injured (lower body) in the first game of the Vermont series (Feb. 3) and returned for the second Boston University game (Feb. 25).
- Scored a goal in Notre Dame's 5-0 game one win over Providence in the Hockey East quarterfinals (March 10).

Wegwerth's Career Stats												
Season	GP	G	Α	Points	Shots	Shot%	Pen-Min	+/-	PPG	SHG	GWG	
2015-16	30	1	3	4	29	.034	9-18	-4	0	0	0	
2016-17	31	7	4	11	51	.137	7-14	+3	3	0	0	
TOTAL	61	8	7	15	80	.100	16-32	-1	3	0	0	



#22 Andrew Peeke Fr. | D | Parkland, Florida Green Bay Gamblers (USHL)

Career Highs

Goals: 1 (at Northeastern 11/12/16) Assists: 2 (2 x - vs. Vermont 2/3/17) Points: 2 (4x - vs. Vermont 2/3/17) Multi-point games: 4 Point Streak: 3 games (Jan. 1 - Jan. 7, 2017)

Post-Season Stats

2016-17 4 GP, 0-1-1

2016-17 Notes

- Made his Notre Dame Debut on Oct. 7 versus Arizona State.
- Notched his first career point with an assist in Notre Dame's 6-2 win over UConn (Oct. 28).
- Scored his first career goal in Notre Dame's 5-2 win at Northeastern (Nov. 12).
- Had the game-winning goal and added an assist for his first career multi-point game in Notre Dame's 4-1 win over then fifth-ranked UMass Lowell (Nov. 18).
- Notched a goal and an assist in the third period of Notre Dame's 5-4 loss at UMass (Dec. 2).
- Posted a career-high two assists in Notre Dame's loss to Michigan Tech

(Jan. 7).

•

- Scored the the second goal in Notre Dame's 3-0 win over new Hampshire (Jan. 21).
- Notched a pair of assists in Notre Dame's 4-4 comeback tie versus Vermont (Feb. 3).
 - The only defenseman named to the Hockey East All-Rookie Team (March 15).

Peeke's Career Stats											
Season	GP	G	А	Points	Shots	Shot%	Pen-Min	+/-	PPG	SHG	GWG
2016-17	38	4	10	14	53	.075	8-16	+10	0	0	1
TOTAL	38	4	10	14	53	.075	8-16	+10	0	0	1



#23 Luke Novak Fr. | F | Waukesha, Wis. New Jersey Hitmen (USPHL)

Career Highs

Goals: --Assists: --

Points: --Multi-point games: --Point Streak: --

2016-17 Notes

Novak's Career Stats

#24 Luke Ripley Jr. | D | Kitimat, British Columbia Powell River Kings (BCHL)

Career Highs
Goals: 1 (3x - vs. Northeastern 3/12/16)
Assists: 1 (12x - at Providence 2/19/16)
Points: 1 (15x - vs. Northeastern 3/12/16)
Multi-point games: n/a
Point Streak: 3 games
(Jan. 31-Feb. 7, 2015; 0-3-3)

Post-Season Stats

6 GP, 1-1-2
3 GP, 1-0-1
4 GP, 0-0-0
13 GP, 2-1-3

Page 37 | Career Highs & Player Notes

2016-17 Notes

Serving as an alternate captain as a junior.

Ripley's Career Stats												
Season	GP	G	А	Points	Shots	Shot%	Pen-Min	+/-	PPG	SHG	GWG	
2014-15	42	2	6	8	32	.062	15-30	+4	0	0	1	
2015-16	37	1	6	7	40	.025	18-47	+12	0	0	0	
2016-17	36	0	0	0	25	.000	20-40	-3	0	0	0	
TOTAL	115	3	12	15	97	.031	53-117	+13	0	0	1	



#25 Dylan Malmquist

So. | F | Edina, Minnesota Edina HS

Career Highs

Goals: 2 (4x - vs. Providence 3/11/17) Assists: 2 (4x - vs. Alaska 1/1/17) Points: 3 (3x - at Minnesota Duluth 10/15/16) Multi-point games: 8 Point Streak: 2 games (six times, active streak)

Post-Season Stats

2015-16	3 GP, 0-0-0	
2016-17	4 GP, 2-0-2	
Totals	7 GP, 2-0-2	

2016-17 Notes

- Had a five-point opening series versus Arizona State, including a goal and an assist in game one (Oct. 7) and a goal and two assists in game two (Oct. 8).
- Had a goal and two assists to lead the Irish to a 3-1 win at fourth-ranked Minnesota Duluth (Oct. 15).
- Notched two goals, including the game winner, in Notre Dame's 5-0 win over Alaska (Dec. 31) and then added two assists in the 4-0 game two win over the Nanooks (Jan. 1) for a four-point weekend.
- Scored the game winner in Notre Dame's 3-0 win over New Hampshire (Jan. 21).

- Scored two goals, including the game winner, in Notre Dame's 4-2 win at Maine (Feb. 11).
- Scored two empty net goals in Notre Dame's 5-2, game two Hockey East quarterfinal win over Providence to seal the win and the series (March 11).

	Malmquist's Career Stats													
Season	GP	G	А	Points	Shots	Shot%	Pen-Min	+/-	PPG	SHG	GWG			
2015-16	36	11	6	17	59	.186	7-25	+9	2	0	2			
2016-17	38	10	13	23	68	.147	9-18	+7	3	0	3			
TOTAL	74	21	19	40	127	.165	16-43	+16	5	0	5			



#26 Cam Morrison Fr. | F | Aurora, Ontario Youngstown Phantoms (USHL)

Career Highs

Goals: 1 (9x - vs. Providence 3/11/17) Assists: 2 (vs. Arizona State 10/7/16) Points: 2 (5x - vs. Providence 3/11/17) Multi-point games: 5 Point Streak: 3 games (Dec. 3 - Dec. 31, 2016; 1-3-4)

Post-Season Stats

2016-17 4 GP, 1-3-4

2016-17 Notes

- Posted two assists in his first career game, a 9-2 Notre Dame win over Arizona State (Oct. 7).
- Scored his first career goal and added an assist for a two point game in a 4-3 loss at Minnesota Duluth (Oct. 14).
- Scored a goal in Notre Dame's 6-2 win over UConn (Oct. 28).
- Had the game-winning goal (first of his career) and added an assist in Notre Dame's 5-2 comeback win at Northeastern (Nov. 12).

Page 38 | Career Highs & Player Notes

- Notched a goal and an assist in Notre Dame's 5-0 win over Alaska (Dec. 31).
- Scored the game-tying goal with 1:13 to play in the third period in Notre Dame's 4-4 comeback tie versus Vermont (Feb. 3).
- Scored the third period, game-tying goal in a 3-3 tie versus 10th-ranked Providence (Feb. 18).
- Scored a power-play goal to tie the game at 1-1 and added an assist in Notre Dame's 5-2 Hockey East quarterfinal game two win over Providence (March 11).
- Had an assist in Notre Dame's 3-2 comeback win over Minnesota in the first round of the NCAA Tournament (March 25).

Season	GP	G	А	Points	Shots	Shot%	Pen-Min	+/-	PPG	SHG	GWG
2016-17	38	9	12	21	77	.117	6-12	+6	4	0	1
TOTAL	38	9	12	21	77	.117	6-12	+6	4	0	1

Morrison's Career Stats



#27 Bobby Nardella So. | D | Rosemont, Illinois Tri-City Storm (USHL)

Career Highs

Goals: 2 (vs. Arizona State 10/7/16) Assists: 2 (5x - at Maine 2/11/17) Points: 3 (3x - at UMass 12/2/16) Multi-point games: 8 Point Streak: 6 games

(Jan. 2-23; 2-	10-12)	
Post-Season	Stats	
2015-16	3 GP, 0-1-1	
2016-17	4 GP, 1-1-2	
Totals	7 GP, 1-2-3	

2016-17 Notes

- Opened the season with a career-high two goals in Notre Dame's 9-2 win over Arizona State (Oct. 7).
- Had a goal and two assists in the third period of Notre Dame's 5-4 loss at UMass (Dec. 2).
- Injured in the first game of the Merrimack series and missed six game (lower body injury) before returning for the Maine series (Feb. 10).
- Posted two assists in Notre Dame's 4-2 win at Maine (Feb. 11).
- Had a game-tying, power-play goal against 10th-ranked Providence in the 3-3 overtime tie (Feb. 18).

Scored the game-winning goal in Notre Dame's 5-2 victory over Providence in game two of the Hockey East quarterfinals, which clinched the series (March 11).

					Nardella's Ca	reer Stats					
Season	GP	G	А	Points	Shots	Shot%	Pen-Min	+/-	PPG	SHG	GWG
2015-16	35	4	20	24	69	.058	9-18	+9	1	0	1
2016-17	32	7	14	21	80	.087	9-26	+8	4	0	1
TOTAL	67	11	34	45	149	.074	18-44	+17	5	0	2



#28 Jack Jenkins So. | F | Lake Bluff, Illinois Fargo Force (USHL)

Career Highs

Goals: 1 (9x - vs. UMass Lowell 3/17/17) Assists: 1 (6x - vs. Providence 3/10/17) Points: 2 (vs. Providence 3/10/17) Multi-point games: 1 Point Streak: 3 games (March 10, 2017 - present; 2-2-4)

Post-Season Stats

2015-16	3 GP, 0-0-0	
2016-17	4 GP, 2-2-4	
Totals	7 GP, 2-2-4	

2016-17 Notes

- Notched his first goal of the season in Notre Dame's 6-2 win over UConn (Oct. 28).
- Scored the game winner in Notre Dame's 4-0 win over Alaska (Jan. 1), his second career game winner.
- Then scored the game winner in Notre Dame's next game, a 3-1 victory over

Jenkins' Career Stats

Page 39 | Career Highs & Player Notes

Michigan Tech (Jan. 6).

- Assisted on Anders Bjork's third period game winner in Notre Dame's 2-1 victory at Merrimack (Jan. 13).
- Scored the opening goal in Notre Dam's 3-2 win over Maine (Feb. 10).
- Also scored the opening goal in Notre Dame's 4-1 win over 10th-ranked Providence (Feb. 17).
- Scored in Notre Dame's game one win over Providence College in the Hockey East quarterfinals (March 10) and added an assist for his first career multi-point game.
- Scored in the Hockey East semifinal loss to UMass Lowell (March 17).

Season	GP	G	Α	Points	Shots	Shot%	Pen-Min	+/-	PPG	SHG	GWG
2015-16	28	2	2	4	28	.071	1-2	-1	0	0	1
2016-17	34	7	5	12	84	.083	2-4	+3	0	0	2
TOTAL	62	9	7	16	112	.080	3-6	+2	0	0	3



#29 Bo Brauer Jr. | F | Edina, Minnesota Naniamo Clippers (BCHL)

Career Highs

Goals: 2 (vs. Arizona State 10/7/16) Assists: 2 (vs. Providence College 3/10/17) Points: 2 (vs. Arizona State 10/7/16) Multi-point games: 2 Point Steak: n/a

Post-Season Stats

2016-17 4 GP, 0-2-2

2016-17 Notes

- Scored the first two goals of his career in Notre Dame's season-opening 9-2 win over Arizona State (Oct. 7).
- Score Notre Dame's second goal in the

4-4 overtime tie with Vermont (Feb. 3). Notched the first two assists of his career in Notre Dame's 5-0 win over Providence in the Hockey East quarterfinals (March 10), marking the first two assists of his career.

	Brauer's Career Stats													
Season	GP	G	Α	Points	Shots	Shot%	Pen-Min	+/-	PPG	SHG	GWG			
2014-15	2	0	0	0	1	.000	1-2	0	0	0	0			
2015-16	1	0	0	0	-	-	0-0	0	0	0	0			
2016-17	24	3	2	5	12	.250	3-14	+3	1	0	0			
TOTAL	27	3	2	5	-	-	4-16	+3	1	0	0			



#32 Cale Morris Fr. | G | Larkspur, Colorado Waterloo Black Hawks (USHL)

Career Highs

Saves: 7 (vs. Arizona State 10/7/16) Goals Against: 1 Shutouts: n/a

2016-17 Notes

 Made his first career appearance in Notre Dame's season-opening 9-2 win over Arizona State (Oct. 7) when he played the third period.

Morris' Career Stats

Goalie	GP-GS	Minutes	GA	GAAvg	Saves	Save%	w	L	т	Sho	PPG	SHG
2016-17	1-0	19:43	1	3.04	7	.875	0	0	0	0.0	0	0
TOTAL	1-0	19:43	1	3.04	7	.875	0	0	0	0.0	0	0

Cale Morris 2016-17 Game-by-Game

Date	Opponent	Score	Minutes	GA	GAAvg	Saves	Save%	W	L	Т	PP	SH	EN	PN	SO
Oct 07, 2016	ARIZONA STATE	9-2	19:43	1	3.04	7	.875	0	0	0	0	0	0	0	0
Totals			19:43	1	3.04	7	.875	0	0	0	0	0	0	0	0



#33 Chad Katunar Sr. | G | Victoria, British Columbia Penticton Vees (BCHL)

Career Highs	
Saves:	
- 35 (vs. Union 11/28/14)	
Assists: n/a	
Goals Against: 5 (at UMass 12/5/14)	
Shutouts: n/a	

2016-17 Notes

				Katuna	r's Career S	Stats						
Goalie	GP-GS	Minutes	GA	GAAvg	Saves	Save%	w	L	Т	Sho	PPG	SHG
2013-14	5-3	178:03	7	2.36	52	.881	2	1	0	0.0	2	0
2014-15	15-11	737:08	37	3.01	329	.899	5	3	2	0.0	8	2
2015-16	2-0	13:37	0	0.00	4	1.000	0	0	0	0.0	0	0
TOTAL	22-14	928:48	44	2.84	385	.897	7	4	2	0.0	10	2



#40 Cal Petersen

Jr. | G | Waterloo, Iowa Waterloo Black Hawks (USHL)

Career Highs

Saves:

- 87 (L, 4-3 in 5 OT vs. UMass 3/6/15)* - 55 (W, 3-1 vs. BC 2/28/15 - 49 (T, 1-1 at Denver 1/1/16) • - 44 (W, 3-2 at BU 2/21/15) * - NCAA Record Assists: 3 (vs. Vermont 2/4/16; vs. Providence 3/10/17, vs. Minnesota 3/25/17) **Goals Against:** 6 - at UMass Lowell (3/15/15) - vs. Northeastern (3/12/16) • Shutouts: 11 1. vs. Niagara | 10/25/14 (23 saves) 2. at UMass | 12/6/14 (14 saves) 3. vs. Providence College | 2/13/15 (38 saves) • 4. vs. UMass | 3/8/15 (23 saves) 5. vs. Boston University | 2/27/16 (39 saves) 6. vs. Northeastern | 11/13/16 • (16 saves in a two-period game) 7. at UMass | 12/3/16 (22 saves) 8. vs. Alaska | 12/31/16 (34 saves) • 9. vs. Alaska | 1/1/17 (21 saves) 10. vs. New Hampshire | 1/21/17 (31 saves) 11. vs. Providence College | 3/10/17 (43 saves in Hockey East quarterfinals).

2016-17 Notes

- Stopped 27 of the 28 shots he faced in Notre Dame's 3-1 win at fourth-ranked Minnesota Duluth (Oct. 15).
- Made 29 saves in Notre Dame's 3-3 overtime tie with Penn State (Oct. 21).
- Stopped all 16 shots he faced in Notre Dame's two period tie with Northeastern (Nov. 13) to record his sixth career shutout.
- Made a then season-high 31 saves against UMass Lowell (Nov. 17).
- Stopped all 22 shots he faced to post his second shutout of the season and the seventh of his career in Notre Dame's 3-0 win at UMass (Dec. 3).
- Made a season-high 34 saves in Notre Dame's 5-0 win over Alaska for his eighth-career shutout (Dec. 31).
- Followed that up by stopping all 21 shots he faced in game two versus Alaska (Jan. 1) for his first career backto-back shutouts.
- Named the Hockey East Co-Defensive Player of the Week following the shutouts against the Nanooks (Jan. 2).
- From Dec. 10 Jan. 6, Petersen went 207:10 without allowing a goal, which is the second longest shutout streak in program history.
- Stopped 21 of the 22 shots he faced in Notre Dame's 2-1 win at Merrimack (Jan. 13).
- Stopped all 31 shots he faced in Notre Dame's 3-0 win over New Hampshire (Jan. 21).
- Stopped 31 of the 32 shots he faced in Notre Dame's 4- win over Vermont and recorded his first career assist on Cal Burke's empty net goal.
- Stopped 33 of the 34 shots he faced to

lead the Irish to a 4-1 win over 10th-ranked Providence (Feb. 17).

- Helped the Irish to a 1-0-1 weekend against Providence, including stopping 33 of 34 shots in game one and totaling 39 saves in game two (Feb. 17-18).
- Stopped all 43 shots he faced in Notre Dame's 5-0 win over Providence in game one of the Hockey East quarterfinals (March 10).
- Stopped 28 of the 30 shots he faced in Notre Dame's 5-2 win over Providence in game two of the Hockey East quarterfinals (March 11).
- Had an assist and made 31 saves in Notre Dame's 3-2 comeback win over Minnesota in the first round of the NCAA Tournament.

Petersen's Post-Season Stats								
Years	Record	Mins.	GA	GAA	Sv.%	Saves	Shutouts	
2014-15	3-3-0	416:51	20	2.92	.900	181	1	
2015-16	0-3-0	186:43	11	3.53	.878	79	0	
2016-17	3-1-0	239:54	9	2.25	.939	138	1	
Totals	6-7-0	837:28	40	2.87	.909	398	2	

Г

Date	Opponent	Score	Minutes	GA	GAAvg	Saves	Save%	w	L	т	PP	SH	EN	PN	SO
Oct 07, 2016	ARIZONA STATE	9-2	39:41	1	1.51	10	.909	1	0	0	0	0	0	0	0
Oct 08, 2016	ARIZONA STATE	4-2	59:34	2	1.81	23	.917	2	0	0	1	0	0	0	0
Oct 14, 2016	at Minnesota Duluth	3-4	58:26	4	2.66	28	.897	2	1	0	1	0	0	0	0
Oct 15, 2016	at Minnesota Duluth	3-1	59:25	1	2.21	27	.917	3	1	0	0	0	0	0	0
Oct 21, 2016	PENN STATE	3-3	64:39	3	2.34	29	.914	3	1	1	1	0	0	0	0
Oct 22, 2016	PENN STATE	2-3	61:17	3	2.45	30	.913	3	2	1	0	0	0	0	0
Oct 27, 2016	UCONN	2-4	59:21	3	2.53	21	.908	3	3	1	1	0	0	0	0
Oct 28, 2016	UCONN	6-2	60:00	2	2.47	30	.912	4	3	1	1	0	0	0	0
Nov 12, 2016	at Northeastern	5-2	60:00	2	2.41	23	.913	5	3	1	2	0	0	0	0
Nov 13, 2016	at Northeastern	0-0	39:52	0	2.24	16	.919	5	3	2	0	0	0	0	0
Nov 17, 2016	UMASS LOWELL	1-4	59:50	3	2.31	31	.918	5	4	2	0	0	0	0	0
Nov 18, 2016	UMASS LOWELL	4-1	60:00	1	2.20	21	.920	6	4	2	0	0	0	0	0
Nov 25, 2016	HOLY CROSS	5-3	59:49	3	2.26	17	.916	7	4	2	1	0	0	0	0
Nov 26, 2016	CLARKSON	0-2	59:23	2	2.25	25	.917	7	5	2	0	0	0	0	0
Dec 2, 2016	at Massachusetts	4-5	59:28	5	2.44	19	.909	7	6	2	3	0	0	0	0
Dec 3, 2016	at Massachusetts	3-0	59:56	0	2.28	22	.914	8	6	2	0	0	0	0	0
Dec 10, 2016	BOSTON COLLEGE	3-2	60:00	2	2.26	15	.913	9	6	2	2	0	0	0	0
Dec 31, 2016	ALASKA	5-0	60:00	0	2.13	34	.919	10	6	2	0	0	0	0	0
Jan 01, 2017	ALASKA	4-0	59:56	0	2.02	21	.923	11	6	2	0	0	0	0	0
Jan 06, 2017	MICHIGAN TECH	3-1	60:00	1	1.96	27	.925	12	6	2	1	0	0	0	0
Jan 07, 2017	MICHIGAN TECH	2-4	59:47	4	2.06	30	.922	12	7	2	0	0	0	0	0
Jan 13, 2017	at Merrimack	2-1	60:00	1	2.01	21	.924	13	7	2	1	0	0	0	0
Jan 14, 2017	at Merrimack	2-4	58:23	3	2.06	24	.922	13	8	2	1	0	0	0	0
Jan 20, 2017	NEW HAMPSHIRE	2-2	64:49	2	2.05	26	.922	13	8	3	1	0	0	0	0
Jan 21, 2017	NEW HAMPSHIRE	3-0	60:00	0	1.97	31	.926	14	8	3	0	0	0	0	0
Jan 28, 2017	at Boston College	4-6	58:48	5	2.09	38	.923	14	9	3	0	0	0	0	0
Feb 03, 2017	VERMONT	4-4	64:48	4	2.15	43	.923	14	9	4	1	0	0	0	0
Feb 04, 2017	VERMONT	4-1	60:00	1	2.11	31	.925	15	9	4	0	0	0	0	0
Feb 10, 2017	at Maine	3-2	60:00	2	2.11	29	.925	16	9	4	1	0	0	0	0
Feb 11, 2017	at Maine	4-2	60:00	2	2.11	17	.924	17	9	4	0	0	0	0	0
Feb 17, 2017	PROVIDENCE COLLEGE	4-1	60:00	1	2.07	33	.926	18	9	4	0	0	0	0	0
Feb 18, 2017	PROVIDENCE COLLEGE	3-3	65:00	3	2.09	39	.926	18	9	5	0	0	0	0	0
Feb 24, 2017	at Boston University	3-1	59:49	1	2.06	37	.928	19	9	5	0	0	0	0	0
Feb 25, 2017	at Boston University	1-4	60:00	4	2.12	32	.927	19	10	5	1	0	0	0	0
Mar 10, 2017	PROVIDENCE COLLEGE	5-0	60:00	0	2.06	43	.930	20	10	5	0	0	0	0	0
Mar 11, 2017	PROVIDENCE COLLEGE	5-2	60:00	2	2.05	28	.930	21	10	5	1	0	0	0	0
Mar 17, 2017	vs UMass Lowell	1-5	59:54	5	2.14	36	.928	21	11	5	0	0	0	0	0
Mar 25, 2017	vs Minnesota	3-2	60:00	2	2.13	31	.928	22	11	5	1	0	0	0	0
Totals			2251:55	80	2.13	1038	.928	22	11	5	22	0	0	0	0

				Peterse	n's Career	Stats						
Goalie	GP-GS	Minutes	GA	GAAvg	Saves	Save%	w	L	т	Sho	PPG	SHG
2014-15	33-31	1891:36	79	2.51	892	.919	13	16	3	4.0	19	2
2015-16	37-37	2231:52	82	2.20	1049	.927	19	11	7	1.0	22	0
2016-17	38-38	2251:55	80	2.13	1038	.928	22	11	5	6.0	22	0
TOTAL	108-106	6375:23	241	2.27	2979	.925	54	38	15	11.0	63	2

Notre Dame's Career Goaltending Records

Goals-Against Average	
1. Jordan Pearce (2005-09)	1.98
2. Steven Summerhays (2010-14)	2.19
3. Cal Petersen (2014-)	2.27
4. David Brown (2003-07)	2.32
5. Mike Johnson (2009-13)	2.62
Save Percentage	
1. Cal Petersen (2014-)	.925
2. Jordan Pearce (2005-09)	.918
3. David Brown (2003-07)	.916
4. Steven Summerhays (2010-14)	.914
5. Morgan Cey (2001-05)	.912
Saves	
1. Lance Madson (1986-90)	3,519
2. Morgan Cey (2001-05)	3,146
3. Cal Petersen (2014-)	2,979
4. Matt Eisler (1994-98)	2,892
5. Dick Tomasoni (1968-72)	2,756
6. Lee Moher (1974-78)	2,730

7. David Brown (2003-07)	2,662
8. Dave Laurion (1978-82)	2,600
9. Bob McNamara (1979-83)	2,577
10. Mark Kronholm (1970-74)	2,566
Minutes Played	
1. Lance Madson (1986-90)	6,900:19
2. Morgan Cey (2001-05)	6,465:04
3. Cal Petersen (2014-)	6,375:23
4. David Brown (2003-07)	6,326:14
5. Matt Eisler (1994-98)	6,276:30
6. Steven Summerhays (2010-14)	5,910:45
7. Greg Louder (1990-94)	5,521:56
8. Jordan Pearce (2005-09)	5,506:02
9. Dave Laurion (1978-82)	5,485:00
10. Mike Johnson (2009-13)	5,390:42

Games Played	
1. Lance Madson (1986-90)	115
2. Morgan Cey (2001-05)	112
3. David Brown (2003-07)	111

3. Matt Eisler (1994-98)	111
4. Cal Petersen (2014-)	108
5. Steven Summerhays (2010-14)	106
7. Greg Louder (1990-94)	103
8. Mike Johnson (2009-13)	99
9. Jordan Pearce (2005-09)	94
10. Dave Laurion (1978-82)	91
Shutouts	
1. Steven Summerhays (2010-14)	13
2. David Brown (2003-07)	12
2. Jordan Pearce (2005-09)	12
4. Cal Petersen (2014-)	11
5. Morgan Cey (2001-05)	6
6. Mark Kronholm (1970-74)	4
Victories	
1. Jordan Pearce (2005-09)	59
2. Steven Summerhays (2010-14)	57
3. David Brown (2003-07)	55
4. Cal Petersen (2014-)	54

Notre Dame's Single-Season Goaltending Records

	Saves		Minutes Played
1.58	1. Lance Madson (1988-89)	1,288	1. Jordan Pearce (2007-08)
1.68	2. Mark Kronholm (1973-74)	1,113	2. David Brown (2006-07)
2.01	3. Morgan Cey (2002-03)	1,054	3. Jordan Pearce (2008-09)
2.01	4. Cal Petersen (2015-16)	1,049	4. Cal Petersen (2016-17)
2.04	5. Cal Petersen (2016-17)	1,038	5. Steven Summerhays (2013-14)
2.13	6. Mark Kronholm (1972-73)	980	6. Cal Petersen (2015-16)
2.20	7. Lance Madson (1989-90)	968	6. Lance Madson (1988-89)
2.32	8. Greg Louder (1990-91)	935	8. Forrest Karr (1998-99)
	9. Morgan Cey (2001-02)	927	9. Morgan Cey (2002-03)
	10. Jordan Pearce (2007-08)	925	10. Mike Johnson (2010-11)
.9312			
.9305	Percent of Team Minutes Played		
.928	1. Cal Petersen (2016-17)	98.7 %	
.927	2. Cal Petersen (2015-16)	98.6 %	
.925	3. Greg Louder (1990-91)	98.3%	
.924	4. Morgan Cey (2002-03)	97.9%	
	5. Jordan Pearce (2008-09)	96.2%	
	1.68 2.01 2.01 2.04 2.13 2.20 2.32 	1.58 1. Lance Madson (1988-89) 1.68 2. Mark Kronholm (1973-74) 2.01 3. Morgan Cey (2002-03) 2.01 4. Cal Petersen (2015-16) 2.04 5. Cal Petersen (2016-17) 2.13 6. Mark Kronholm (1972-73) 2.20 7. Lance Madson (1989-90) 2.32 8. Greg Louder (1990-91) 9. Morgan Cey (2001-02) 10. Jordan Pearce (2007-08) 9312 9305 928 1. Cal Petersen (2016-17) 9.25 3. Greg Louder (1990-91) 9.24 4. Morgan Cey (2002-03)	1.58 1. Lance Madson (1988-89) 1,288 1.68 2. Mark Kronholm (1973-74) 1,113 2.01 3. Morgan Cey (2002-03) 1,054 2.01 4. Cal Petersen (2015-16) 1,049 2.04 5. Cal Petersen (2016-17) 1,038 2.13 6. Mark Kronholm (1972-73) 980 7. Lance Madson (1989-90) 968 2.32 9. Morgan Cey (2001-02) 927 10. Jordan Pearce (2007-08) 925 .9305 9. Percent of Team Minutes Played 1. Cal Petersen (2015-16) 98.6% .925 3. Greg Louder (1990-91) 98.3% .924 4. Morgan Cey (2002-03) 97.9%

NCAA Records Book

					<u> </u>
Consecutive Goaltender Starts (NCAA DI)	Consecutive Goaltender Games Played (ICAA DI)	Saves in a Single Game (NCAA DI)	
1. Ben Scrivens, Cornell (2007-10)	104	1. Dan Murphy, Clarkson (1994-98)	122	1. Cal Petersen, Notre Dame	87
2. David McKee, Cornell (2004-06)	102	2. Andrew Volkening, Air Force (2007-10)	119	(vs. UMass on March 6, 2015 in 5 OT game	e)
3. Andrew Volkening, Air Force (2007-10)	97	3. Ben Scrivens, Cornell (2007-10)	104		
4. Cal Petersen, Notre Dame (2014 -)	88	4. David McKee, Cornell (2004-06)	102		
5. John Muse, Boston College (2008-09)	81	5. Cal Petersen, Notre Dame (2014 -)	89		
6. Andy Illes, Cornell (2011-14)	80	6. John Muse, Boston College (2008-09)	81		
6. Dan Murphy, Clarkson (1994-98)	80	7. Andy Illes, Cornell (2011-14)	80		
8. John Lothrub, Minnesota (1964-66)	78	8. John Lothrub, Minnesota (1964-66)	78		
9. Joe Cannata, Merrimack (2009-12)	77	9. Joe Cannata, Merrimack (2009-12)	77		
10. Brant Nicklin, Minn. Duluth (1996-98)	76	10. Brant Nicklin, Minn. Duluth (1996-98)	76		

2,558

2,390

2,326 **2,252**

2,234

2,231

2,213

2,161

2,136 2,087

2004 NCAA Tournament - Championship **Midwest Regional** #3 Minnesota 5 • #13 Notre Dame 2 March 27, 2004 • Grand Rapids, Mich.

The Notre Dame hockey team made its first-ever NCAA Championship appearance at Van Andel Championship Arena in Grand Rapids, Mich. The opponent was the two-time defending national champion and third-ranked Minnesota Golden Gophers.

The Irish jumped out to a 2-0 first-period lead on goals by Cory McLean and Aaron Gill only to see the Gophers score five unanswered goals on the way to a 5-2 win over Notre Dame.

Sophomore All-American Thomas Vanek led Minnesota's comeback with two goals and an assist. Matt Koalska, Danny Irmen (ppg) and Troy Riddle also scored for the Gophers.

The Irish got on the scoreboard just 54 seconds into the contest as McLean teamed with Gill on a two on one to beat Minnesota goaltender Kellen Briggs for McLeasn's 10th goal of the year.

Notre Dame took advantage of a Minnesota penalty late in the first period and made it 2-0 at 19:18 on the power play. Rob Globke and Mike Walsh set up Gill's team-high ninth power-play goal of the year on a redirection past Briggs for Gill's 17th of the year.

Koalska cut the lead in half to open the middle stanza with a goal just 26 seconds into the period.

The powerful Gopher offense would even the score at 9:13 when Irmen steered a bouncing puck past Morgan Cey for a power-play tally to make it 2-2. Vanek put the Gophers ahead to stay 3-2 at 16:24 when he poked a loose

puck past Cey for his first goal of the game. The talented Vanek sealed the win at 11:52 of the final period when he

beat Cey on a wrap-around goal to make it 4-2.

Riddle closed out the scoring for Minnesota with an empty-net goal at 19:24 to end Notre Dame's season.

Cey equaled a season high with 40 saves. Briggs made 20 saves in the Minnesota goal. 3

F

2 5

GAME SUMMARY 2 1

#13 Notre Dame (20-15-4)2 #3 Minnesota (27-13-3) 0 0 0 3 2

Scoring 1st: ND: Corv McLean 10 (Aaron Gill, Mike Walsh). 00:54: ND: A. Gill 17 (M. Walsh, Rob Globke), PPG, 19:18. 2nd: UM: Matt Koalska 13 (Thomas Vanek, Chris Harrington), 00:26; UM: Danny Irmen 14 (Harrington, Gino Guyer), PPG, 9:18; UM: Vanek 25 (unassisted), 16:24. **3rd:** UM: Vanek 26 (Koalska, Keith Ballard), 11:52; UM: Troy Riddle 24 (unassisted), ENG, 19:24.

Goaltender Saves: ND - Morgan Cey (59:01) 13 - 18 - 9 - 40 UM - Kellen Briggs (60:00) 6 - 7 - 7 - 20 Power Plays: ND: 1 for 5; UM: 1 for 5 Penalties: ND: 8 for 16 min.; UM: 8 for 16 min. Attendance: 5,325

2007 NCAA Championship - Semifinal **Midwest Regional**

#1 Notre Dame 3 • Alabama-Huntsville 2 (2ot) March 23, 2007 • Grand Rapids, Mich.

For over 94 minutes, Notre Dame and Alabama-Huntsville battled tooth and nail, looking for that one scoring chance to end the contest.

This time the luck of the Irish was in full force as freshman Ryan Thang drilled a shot from the left wing circle that beat Charger goaltender Marc Narduzzi to give Notre Dame the 3-2 win in the longest game in Irish hockey history.

The win also was the first NCAA Tournament victory in Irish hockey history and advanced Notre Dame to the Midwest Regional finals to face Michigan State.

Notre Dame got off to a fast start, scoring a pair of goals in the first five minutes of the game as senior left wing Josh Sciba scored just 3:18 into the game.

Thang followed with his first goal of the night at 4:26 when he took a feed from Erik Condra and ripped a low shot that beat Blake MacNicol, giving the Irish a 2-0 lead. The goal sent MacNicol to the UAH bench in favor of Marc Narduzzi.

Alabama got back in the game at 10:20 of the second period as Dominick Rozman's shot deflected off an Irish defenseman past David Brown to cut the Notre Dame lead to 2-1.

The Chargers would get the equalizer at 16:06 when Cale Tanaka fired a shot from the slot that beat Brown to the upper corner.

From there the goaltenders took over. Brown would finish with 28 saves in the game while Narduzzi made 49 saves, giving up just one goal.

The Irish got the game winner via the power play. Defensemen Brett Blatchford and Kyle Lawson played catch at the point until Lawson slid a pass to the left wing boards where Thang took the puck and whipped a shot over Narduzzi's blocker for the game winner.

Thang's goal was his 20th of the season and set off a wild celebration on the ice as the Irish had their first NCAA Championship win and lived to play another day.

GAME SUMMARY 1 2 3 OT OT F Alabama-Huntsville (13-20-3) 0 2 0 0 0 #1 Notre Dame (32-6-3) 2 0 0 0 1 3 Scoring

1st: ND: Josh Sciba 8 (unassisted), 3:18; ND: Ryan Thang 19 (Erik Condra), 4:26. 2nd: UAH: Dominick Rozman 6 (Josh Murray), 10:20; UAH: Cale Tanaka 2 (Tom Train), 16:06. 3rd: No Scoring. 1st OT: No Scoring. 2nd OT: ND: Thang 20 (Kyle Lawson, Brett Blatchford), PPG, 15:18. Goaltender Saves:

2

UAH - Blake MacNicol (4:26) 1 - x - x - x - 1 Marc Narduzzi (90:16) 9 - 13 - 11 - 8 - 8 - 49 ND - David Brown (94:42) 7 - 3 - 3 - 12 - 3 - 28 Power Plays: UAH: 0 for 2; ND: 1 for 6 Penalties: UAH: 6 for 12 min.; ND: 2 for 4 min.

Attendance: 5,201

2007 NCAA Tournament - Championship **Midwest Regional Final** #10 Michigan State 2 • #1 Notre Dame 1 March 24, 2007 • Grand Rapids, Mich.

The Notre Dame 2006-07 hockey season will go down as the one of the best in the program's history as the Irish set record after record on the way to a 32-7-3 final tally. The ride came to an end though as CCHA for Michigan State handed the Irish a 2-1 loss in the NCAA Midwest Regional championship game.

Chris Mueller and Tim Kennedy scored power-play goals for the Spartans while junior Evan Rankin scored Notre Dame's lone goal in the loss.

The regional championship got off to a slow start as the two teams tried to get a read on each other. The game would remain scoreless after one period of play.

Michigan State finally broke through at 6:04 of the second period as Mueller stuffed a rebound on the power play past David Brown for a 1-0 lead. The lead would go to 2-0 on another power-play chance at 5:59 of the third

period. Working the puck behind the net, Kennedy walked in front and tucked the

puck between Brown's pads for his 17th goal of the year. Notre Dame finally broke through on Michigan State goaltender Jeff Lerg at 14:52. Defenseman Brett Blatchford fired a shot on goal that went off of Rankin and past Lerg, cutting the lead to 2-1. For Rankin, the goal was his

fourth of the season. The Irish would get several chances in the waning moments as Brown was

pulled for the final 1:15 of the game in favor of a sixth attacker, but Notre Dame could not score.

Defenseman Wes O'Neill and forward Ryan Thang were selected to the allregional team from Notre Dame. They were joined by Michigan State forwards Tim Kennedy and Chris Mueller, defenseman Tyler Howells and goaltender Jeff Lerg. Lerg was ther regional most valuable player.

123 F

2

GAME SUMMARY

GAME SUMMART . _ #10 Michigan State (24-13-3) 0 1 1 #1 Notre Dame (32-7-3) 0 0 Scoring

Jost No Scoring. 2nd: MSU: Chris Mueller 14 (Chris Snavely, Ethan Graham), PPG, 6:04. 3rd: MSU: Tim Kennedy 17 (Tim Crowder, Justin Abdelkader), PPG, 5:59; ND: Evan Rankin 4 (Brett Blatchford, Jason Paige), 14:52. **Goaltender Saves**

MSU - Jeff Lerg (60:00) 8 - 3 - 8 - 19 ND - David Brown (58:45) 7 - 8 - 8 - 23 Power Plays: MSU: 2 for 7; ND: 0 for 5 Penalties: MSU: 8 for 16 min.; ND: 10 for 20 min. Attendance: 4.839

2008 NCAA Tournament - First Round West Regional

#12 Notre Dame 7 • #4 New Hampshire 3 March 28, 2008 • Colorado Springs, Colo.

For most of the second half of the 2007-08 season, the Notre Dame Fighting Irish struggled to score goals. The struggles came to an end at the World Arena in the first semifinal of the NCAA West Regional.

Notre Dame got seven goals from six different players as the Irish advanced to the West Regional final with a 7-3 win over top-seeded New Hampshire.

Junior Christian Hanson scored two goals while Ian Cole (ppg), Kyle Lawson (ppg), Dan Kissel, Ryan Thang and Kevin Deeth had single goals in the win.

New Hampshire got two goals from Jerry Pollastrone and one from Phil DeSimone while James vanRiemsdyck added three assists in the game.

The win improved Notre Dame to 25-15-4 on the year while fourth-ranked New Hampshire ended its season with a 25-10-3 mark.

Pollastrone gave the Wildcats a 1-0 lead at 1:04 of the first as he fired a rebound shot past Jordan Pearce.

The Irish answered back 58 seconds later on the power play when Cole drilled a wrist shot through Kevin Regan's pads to tie the game at the 2:02 mark

UNH made it 2-1 at 5:41 when Pollastrone got his second of the period and the game, beating Pearce on a rebound to make it 2-1.

Notre Dame would tie the score at 2-2 with a power-play goal at 17:25. Thang set up Lawson at the right point and the sophomore defenseman drilled a wrister past Regan for his fifth of the year.

Page 44 | Irish in the NCAA Tournament

The Irish took the lead for good at 2:39 of the second period as Hanson scored his 11th goal of the year off a Stewart Carlin rebound to make it 3-2.

The lead would go to 4-2 on a tremendous individual short-handed effort by Kissel as he stickhandled through three UNH defenders and fired a shot inside the left post at 9:53 for his ninth goal of the season.

New Hampshire came right back and cut the lead to 4-3 when DeSimone scored at 13.09

Notre Dame restored the two-goal lead just 23 seconds into the third as Thang drilled one of his patented wrist shots past Regan for his 17th goal of the year and a 5-3 lead.

, With less than four minutes left in the game and the teams skating four on four, UNH pulled its goaltender, with Deeth scoring on a rebound to make it 6-3 with 3:06.

Regan would again be pulled with under three minutes left in the game and Hanson closed the scoring at 17:54 with his second of the night for the final of 7-3.

New Hampshire outshot Notre Dame 35-34. Pearce finished the night with 32 saves while Regan had 27.

GAME SUMMARY	1	2	3		F	
#12 Notre Dame	2	2	3	_	7	
#4 New Hampshire	2	1	0	_	3	
Scoring						

1st: UNH: Jerry Pollastrone 14 (James vanRiemsdyck), 1:04; ND: Ian Cole 8 (Ben Ryan, Mark Van Guilder), PPG, 2:23; UNH: Pollastrone 15 (Brad Flaishans, vanRiemsdyck), 5:41; ND: Kyle Lawson 5 (Van Guilder, Ryan Thang), PPG, 17:25. 2nd: ND: Christian Hanson 11 (Stewart Carlin, Brock Sheahan), 2:39; ND: Dan Kissel 9 (unassisted), 9:53; UNH: Phil DeSimone 3 (Flaishans, van-Riemsdyck), 13:09. 3rd: ND: Thang 17 (Van Guilder), 00:23; ND: Kevin Deeth 9 (Thang), ENG, 16:54; ND: Hanson 12 (Garrett Regan, Brett Blatchford), 17:54.

Goaltender Saves:

ND: Jordan Pearce (60:00) 13 - 12 - 7 - 32 UNH: Kevin Regan (58:45) 4 - 15 - 8 - 27 Power Plays: ND: 2-8; UNH: 0-4 Penalties: ND: 5 for 10 min.; UNH: 8 for 27 min. Attendance: 6.634

2008 NCAA Championship - Finals

West Regional

#12 Notre Dame 3 • #9 Michigan State 1

March 29, 2008 • Colorado Sprinas, Colo.

The Notre Dame hockey team earned its first-ever trip to the Frozen Four with a 3-1 win over Michigan State in the championship game of the NCAA West Regional at the Colorado Springs World Arena.

The Fighting Irish became the first team seeded fourth in a regional to advance to the NCAA Frozen Four and avenged their 2-1 loss to the Spartans in the '06-'07 Midwest Regional final.

Christian Hanson, Mark Van Guilder and Teddy Ruth scored for Notre Dame in the victory with Van Guilder getting the game winner with 5:54 remaining in the third period.

Michigan State dominated play early in the game but could not get the puck past goaltender Jordan Pearce who stopped all 10 first-period shots. Hanson broke through on the scoreboard for the Irish at 2:43 of the second

stanza when he stuffed a rebound past Spartan goaltender Jeff Lerg. That gave Hanson three goals and an assist in the two games and earned him a spot on the all-regional team.

Michigan State's Justin Abdelkader banged a laser off the crossbar three minutes later, then tied the game with 10:55 to play in the period when he put a one-timer from the left circle behind Pearce to make it 1-1.

The game would remain that way until Van Guilder snapped the tie with just under six minutes left in the game. He took a pass from Ben Ryan and beat Lerg inside the near post with wrist shot from the slot.

The Irish added an insurance goal just 1:14 later when Ruth put a slap shot past Lerg high on the glove side with assists to Justin White and Hanson

The Notre Dame defense played a huge role in both victories. The Irish blocked 12 shots in the victory over Michigan State University and killed all four Spartan power plays and all nine in the two regional games.

Pearce allowed just one goal on 21 Michigan State shots and had 32 saves in the victory over New Hampshire, posting back-to-back victories over Hobey Baker semifinalists Lerg and Kevin Regan.

Van Guilder, Hanson and defenseman Brock Sheahan were selected to the NCAA West Regional all-tournament team with Van Guilder being named most outstanding player.

GAME SUMMARY	1	2	3		F
#12 Notre Dame	0	1	2	-	3
#9 Michigan State	0	1	0	-	1

1st: No Scoring. 2nd: ND: Christian Hanson 13 (Garrett Regan), 2:43; MSU: Justin Abdelkader 19 (Tim Kennedy, Tim Crowder), 9:05. 3rd: ND: Mark Van Guilder 12 (Ben Ryan), 14:06; ND: Teddy Ruth 2 (Justin White, Hanson), 15:20. Goaltender Saves:

ND: Jordan Pearce (60:00) 10 - 4 - 6 - 20 MSU: Jeff Lerg (59:13) 7 - 7 - 9 - 23 Power Play: ND: 0-4; MSU: 0-3 Penalties: ND: 4 for 8 min.; MSU: 5 for 10 min. Attendance: 5,836

2008 NCAA Championship - Semifinal Frozen Four #5 Notre Dame 5 • #41 Michigan 4 (ot)

April 10, 2008 • Denver, Colo.

Freshman left wing Calle Ridderwall scored his second goal of the game at 5:44 of overtime, lifting fifth-ranked Notre Dame to a 5-4 victory over topseeded Michigan in the NCAA Frozen Four semifinals at a sold-out (18,544) Pepsi Center in Denver. The win moved the Irish into their first national championship game versus Boston College. Ridderwall came into the game with three goals in his rookie season, but

he saved some of his best play of the year for college hockey's biggest stage as he also scored the opening goal in the first period. He was joined on the Irish side of the scoresheet by Mark Van Guilder, Ryan Thang and Kevin Deeth. Chad Kolarik scored twice for Michigan with Matt Rust and Carl Hagelin getting single goals in the loss.

Ridderwall opened the scoring just five minutes into the game when he rifled a shot over Michigan goaltender Billy Sauer's right shoulder for his fourth goal of the year.

Just 42 seconds later, the Irish had a 2-0 lead when Thang dropped a pass for Van Guilder who ripped a shot from the left circle under Sauer's left arm for his 13th of the season at 5:42.

Thang took his turn at 19:25 of the first period when he scored a brilliant short-handed goal, beating the Wolverine defense at the blueline, then flipping a backhander over Sauer's blocker for his 18th goal of the year and a 3-0 Irish lead.

Sauer was replaced by Bryan Hogan in the Michigan goal to start the second period and he held the Irish at bay until the Wolverines could get back in the game.

They would score twice in a 15-second span midway through the middle period to get back in the game. Kolarik scored his first of the night at 8:48 with a wrist shot over the left shoulder of Notre Dame goaltender Jordan Pearce.

Seconds later, Rust redirected an Aaron Palushaj pass from the left corner behind Pearce at 9:03 to make it a 3-2 game after two periods.

The Wolverines would get the equalizer on the power play at 2:16 of the third period as Kolarik scored his second of the game off his own rebound for his 30th goal of the year.

The Irish grabbed the lead back with 8:30 remaining in the game as Dan Kissel and Deeth combined on a two-on-one play. Kissel put a pass on Deeth's stick and the sophomore center cut in front of the goal, chipping a shot over Hogan for his 10th goal of the season to give Notre Dame the 4-3 lead.

Michigan answered back, tying the game at 4-4 at 14:39 when Hagelin won the race to a loose puck in the Irish zone and fired a shot from the goal line that somehow found its way between Pearce's pad and the near post to send the game into overtime.

That set up Ridderwall's overtime heroics. White dropped a pass to the right point to defenseman Dan VeNard. The senior blueliner drilled a low shot on goal that Hogan stopped with the rebound sliding to the slot. Ridderwall was there and put his head down driving the puck past Hogan to set off a wild celebration on the Pepsi Center ice with the 5-4 Notre Dame win.

The win was the first in overtime for the Irish during the 2007-08 season and their first since defeating Alabama-Huntsville in the 2006-07 NCAA Championship.

Pearce made 29 saves in the victory while Hogan stopped 18 of 20 shots in 45:44 minutes. Sauer finished with six saves in the first 20 minutes of action.

GAME SUMMARY 1 2 3 OT - F #5 Notre Dame 3 0 1 1 - 5 #1 Michigan 0 2 2 0 - 4

1st: ND: Calle Ridderwall 4 (Justin White), 5:00; ND: Mark Van Guilder 13 (Ryan Thang, Brock Sheahan), 5:42; ND: Ryan Thang 18 (unassisted), SHG, 19:25.

2nd: UM: Chad Kolarik 29 (Kevin Porter, Bryan Hogan), 8:48; UM: Matt Rust 12 (Aaron Palushaj, Carl Hagelin), 9:03. 3rd: UM: Kolarik 30 (Max Pacioretty, Palushaj), PPG, 2:16; ND: Kevin Deeth 10 (Dan Kissel, Ian Cole), 11:30; UM: Hagelin 11 (Rust, Palushaj), 14:39. OT: Ridderwall 5 (Dan VeNard, White), 5:44.

Goaltender Saves:

ND: Jordan Pearce (65:44) 11 - 7 - 7 - 4 - 29 UM: Billy Sauer (20:00) 6 - x - x - x - 6 Bryan Hogan (45:44) x - 6 - 5 - 7 - 18 Power Play: ND: 0-3; UM: 1-5

Penalties: ND: 5 for 10 min.; UM: 3 for 6 min. Attendance: 18,544 (sellout)

2008 NCAA Championship - Final

Frozen Four

#3 Boston College 4 • #5 Notre Dame 1 April 12, 2007-08 • Denver, Colo.

The Notre Dame hockey team ventured where no other Irish hockey squad had ever been. It faced off in the NCAA Frozen Four championship game against Boston College at the Pepsi Center in Denver, Colo.

The Irish ran into a red-hot Nathan Gerbe as the third-ranked Eagles ended Notre Dame's season with a 4-1 loss in front of a sell-out crowd of 18,632. Gerbe scored twice and assisted on Boston College's other two goals on his way to a four-point game and most valuable player honors. Kevin Deeth scored the lone goal for the Irish who finished the year with a 27-16-4 record.

Both teams had chances in a tightly-played first period that led to the fourth scoreless opening frame in NCAA title game history (also 1968, 2001 and 2007). Boston College ended up with a 7-4 shot advantage in the opening 20 minutes, while Notre Dame went on the power play three times in the period, coming up empty on all three.

The Eagles' snapped the scoreless tie just 2:23 into the second period, converting an Irish turnover into a goal. Brian Gibbons forced the turnover and found Gerbe inside the left circle where he whipped a shot over Jordan Pearce's left shoulder for his 34th goal of the year.

Gerbe was at it less than three minutes later, this time on a Boston College power play. Ben Smith's shot from the slot was wide of the goal but rebounded off the back dasherboards into the crease where the Eagles' top scorer was there to jam the rebound past Pearce for a 2-0 lead at 5:37.

Boston College made it 3-0 at 8:11 of the second period, converting a second power-play chance, this time with a four-on-three advantage. Joe Whitney did the honors as he took a feed from Gerbe at the top of the slot and drove a slapshot past Pearce for his 11th goal of the year.

The Irish finally broke through just over a minute later at 9:07 when Deeth took a feed from defenseman Kyle Lawson and snapped a shot past Eagles' goaltender John Muse to cut the lead to 3-1 after two periods of play.

Notre Dame looked like it had cut the margin to 3-2 just 4:56 into the third period. Ian Cole's centering pass got caught up in Lawson's skates near the right post and deflected toward the goal, trickling past Muse and over the goal line. Although it was ruled a goal on the ice by referee Todd Anderson, video replay official Greg Shepherd overturned the score after a lengthy delay, ruling the puck was apparently propelled into the net by Lawson's skate in a distinct kicking motion.

The no-goal call took on added significance less than a minute later when Boston College scored to make it a 4-1 game. Gerbe tracked down the puck behind the net and threw a centering pass back in front for Smith, who fanned on his shot attempt but got enough of the bouncing biscuit for it to knuckle over Pearce's shoulder at 5:31 of the period for the final score of 4-1.

Pearce finished with 19 saves in goal while Muse stopped 20 in the game. The Irish were zero-for-eight on the power play while Boston College was able to convert on two of four tries.

Pearce finished the year with 23 wins and the team's 27 wins were the second most in the program's history. Lawson and Deeth were selected to the Frozen Four all-tournament team.

GAME SUMMARY	1	2	3	F
#5 Notre Dame	0	1	0	- 1
#3 Boston College	0	3	1	- 4

1st: No Scoring. 2nd: BC: Nathan Gerbe 34 (Brian Gibbons, Ben Smith), 2:23; BC: Gerbe 35 (Smith, Dan Bertram), PPG, 5:37; BC: Joe Whitney 11 (Gerbe, Benn Ferriero), PPG, 8:11; ND: Kevin Deeth 11 (Kyle Lawson, Ian Cole), 9:07. 3rd: BC: Ben Smith 25 (Gerbe, Gibbons), 5:31.

Goaltender Saves:

ND: Jordan Pearce (58:31) 7 - 8 - 4 - 19 BC: John Muse (60:00) 5 - 7 - 8 - 20 Power Play: ND: 0-8; BC: 2-4 Penalties: ND: 5 for 10 min.; BC: 8 for 16 min. Attendance: 18,632 (sellout)

2009 NCAA Championship - Semifinal Midwest Regional Bemidji State 5 • #2 Notre Dame 1 March 28, 2009 • Grand Rapids, Mich.

The Fighting Irish made their third consecutive appearance in the NCAA Tournament, this time as the No. 1 seed at the Midwest Regional, facing

Bemidji State. For Notre Dame, everything that could go wrong did, at Van Andel Árena, as the Irish were upset by the Beavers in a 5-1 loss. Ranked second in the nation coming into the regional, the loss ended Notre

Dame's season with a 31-6-3 record. Bemidji went on to win the regional and advance to its first ever NCAA Frozen Four.

The first Bemidji goal would set the tone for the entire game. The Beavers dumped the puck behind the Irish net, where senior goaltender Jordan Pearce came out to play it. The puck took a funny bounce off the back dasher, then caromed off the side of the goal and back into the crease at the right post. As Pearce scrambled to get back in his net, Bemidji State's Chris McKelvie came charging in from the right wing and chopped at the puck, muscling it over the line just 1.42 into the contest.

The Beavers would make it 2-0 at 11:03 of the first when Tyler Schofield scored on a power-play deflection between Pearce's pads.

Notre Dame had its chances in the first period, outshooting Bemidji by an 11-7 margin.

The lead would go to 3-0 in the second period when Ben Kinne's shot from the point caromed through a crowd behind Pearce at 13:19.

The Irish would start the third period on the power play, but their hopes would die just 49 seconds into the third period when Matt Read blasted a slapshot from the top of the right circle over Pearce's blocker to give the Beavers a 4-0 lead.

Notre Dame would finally get on the board at 6:02 when Dan Kissel buried a shot past Bemidji goaltender Matt Dalton from the left circle for his sixth goal of the year to cut the lead to 4-1.

The Irish would pull Pearce with just under four minutes left in favor of a sixth attacker only to see the Beavers win a big faceoff before Schofield fired a loose puck into an empty net for the final margin of 5-1.

Pearce would finish the game with 14 saves while Dalton made 34 stops in the Bemidii net.

Page 45 | Irish in the NCAA Tournament

GAME SUMMARY	1	2	3		F
Bemidji State	2	1	2	-	5
#2 Notre Dame	0	0	1	-	1

1st: BSU: Chris McKelvie 3 (unassisted), 1:42; BSU: Tyler Schofield 19 (Brad Hunt, Matt Read), PPG, 11:03. 2nd: BSU: Ben Kinne 8 (Ryan Cramer, Seha Walters), 13:19. 3rd: BSU: Matt Read 14 (Schofield), SHG, 00:49; ND: Dan Kissel 6 (Ryan Guentzel, Brett Blatchford), 6:02; BSU: Schofield 20 (unassisted), ENG, 16:33.

Goaltender Saves: BSU: Matt Dalton (60:00) 11 - 11 - 12 - 34 ND: Jordan Pearce (59:43) 5 - 7 - 2 - 14 Power Play: BSU: 1-5; ND: 0-4 **Penalties:** BSU: 4 for 8 min.; ND: 5 for 10 min. Attendance: 4,052

2011 NCAA Championship - Semifinal Northeast Regional

#9 Notre Dame 4 • #7 Merrimack 3 (OT) March 26, 2011 • Manchester, N.H.

After missing the NCAA Championship in 2010, Notre Dame returned to postseason action in 2011 at the Northeast Regional in Manchester, N.H., as the third seed at the Verizon Wireless Arena.

The Irish opened the tournament against Hockey East foe Merrimack and the Warriors saw Notre Dame rally from a pair of two-goal deficits to win in overtime 4-3 to advance to the regional final.

Freshman left wing Anders Lee led the way for the Irish, recording two goals, including the overtime game winner 5:18 into the extra stanza for the win. Junior Billy Maday and senior Calle Ridderwall added single goals in the victory.

Merrimack got goals from Kyle Bigos, Ryan Flanigan and Rhett Bly, as the Warriors led 2-0 in the first period and 3-1 midway through the second.

Notre Dame outshot the Warriors 37-35. Irish goaltender Mike Johnson made 32 saves while Merrimack's Joe Cannata had 33

The victory improved the ninth-ranked Irish to 24-13-5 while seventhranked Merrimack closed its season with a 25-10-4 mark

The Warriors jumped out to a 2-0 lead in the first period, scoring once on the power play and once short-handed.

Bigos opened the scoring at 13:23 when he managed to jam a loose puck in the crease past Johnson for his second goal of the season.

Merrimack got its second goal of the night as Flanigan teamed with Stephane DeCosta on a two-on-one short-handed goal at 16:00 for the 2-0 lead

The Irish answered 27 seconds later on the power play as Ridderwall ripped a shot from between the hashmarks, beating Cannata for his 15th goal of the season

Merrimack built the lead to 3-1 at 2:58 of the middle stanza as Bly backhanded a shot over Johnson.

Notre Dame cut the lead to 3-2 at 13:29 when Lee fired a wrist shot over Cannata's glove hand and into the upper right corner. Bryan Rust cleared the puck out of the Irish zone from the right boards to Lee who raced down the left side and fired from the top of the left circle, scoring his team-high 23rd goal of the season

The Irish got the equalizer at 5:32 of the third period as Maday drove to the goal and was able to get a stick on the puck and push it through the goaltender's pads for his ninth goal of the season and a 3-3 tie.

While the Irish ended regulation with the momentum, Merrimack came out flying in the extra stanza putting the pressure on the Notre Dame goal with six shots in the first five minutes.

Lee would get the game winner at 5:18 on pure hustle and a little bit of luck. Off a faceoff, the Irish threw the puck into the Merrimack zone where a Warrior defender skated behind the goal with Lee in pursuit. As the defenseman cut inside at the right post, Lee took a swing at the puck and deflected it past Cannata to give Notre Dame its first and only lead of the night and the win

AME SUMMARY	1	2	3	OT –	F
9 Notre Dame	1	1	1	1 -	4

#7 Merrimack 2 1 0 0 – 3 1st: MC: Kyle Bigos 2 (Ryan Flanigan, Jordan Heywood), PPG, 13:23; MC: Flanigan 16 (Stephane DeCosta), SHG, 16:00; ND: Calle Ridderwall 15 (Billy Maday, T.J. Tvnan), PPG, 16:27. **2nd:** MC: Rhett Blv 4 (Shawn Bates), 2:58; ND: Anders Lee 23 (Bryan Rust), 13:29. **3rd:** ND: Billy Maday 9 (unassisted), 5:32. OT: Lee 24 (unassisted), 5:18.

Goaltender Saves:

ND: Mike Johnson (65:14) 13 - 9 - 4 - 6 - 32 10 - 7 - 16 - 0 - 33 MC: Joe Cannata (65:18) Power Play: ND: 1-4; MC: 1-3 Penalties: ND: 5 for 10 min.; MC: 6 for 12 min.

Attendance: 7,608

2011 NCAA Championship - Finals

Northeast Regional #9 Notre Dame 2 • #11 New Hampshire 1 March 27, 2011 • Manchester, N.H.

For the third time in five trips to the NCAA Championship, Notre Dame would play in a regional championship game, this time facing New Hampshire at Verizon Wireless Arena in Manchester, N.H.

Sophomore goaltender Mike Johnson stopped 37 of 38 shots and got goals from Stephen Johns and Billy Maday as the Fighting Irish downed the Wildcats 2-1 to send Notre Dame to the NCAA Frozen Four for the second time in the program's 43-year history.

Johnson held the Wildcats off the scoreboard early in the game and then withstood their third-period comeback attempt. The Verona, Wis., native finished the weekend with 69 saves and a pair of wins.

The lone New Hampshire goal came with 6:23 left in the game and was scored by Mike Sislo.

The victory improved ninth-ranked Notre Dame to 25-13-5 overall while 11th-ranked New Hampshire finished the year with a 22-11-6 mark. Following a television timeout at the 7:11 mark of the first period, the Irish

got their second shot of the period and it found the back of the Wildcat net. Johns got Notre Dame on the scoreboard at 7:26 of the first as he hammered a shot from the center point past netminder Matt DiGirolamo's

stick hand for the 1-0 lead. With time running down in the second, Riley Sheahan centered a pass from the New Hampshire goal line. The puck found Maday at the bottom of the left circle where he got off a backhander that beat DiGirolamo at 19:55 to give the Irish a 2-0 lead. The goal was Maday's second of the weekend and 10th of the season

New Hampshire broke through on Johnson, snapping his shutout bid at 13:37 of the third period, on a goal by Sislo from right in front to cut Notre Dame's lead to 2-1

From there the Irish held off the Wildcats, including a penalty kill in the final four minutes.

Notre Dame was outshot by New Hampshire 38-36. DiGirolamo finished with 34 saves in the Wildcat goal.

The win improved the Irish to 6-4 all-time in NCAA Championship games. Four Notre Dame players were selected to the all-Northeast Regional Team. Johnson was selected as the all-tourney goaltender with Johns on defense. Maday and Anders Lee were selected as forwards on the squad with Johnson being named MVP of the tournament.

GAME SUMMARY

2 3 F #11 New Hampshire #9 Notre Dame 1st: Stephen Johns 2 (Riley Sheahan, Anders Lee), 7:26. 2nd: ND: Billy Maday 10 (Sheahan), 19:55. **3rd:** UNH: Mike Sislo 15 (Matt Campanale, Damon Kip) 13:37

Goaltender Saves:

UNH: Mike DiGirolamo (59:22) 6 - 14 - 16 - 34 ND: Mike Johnson (60:00) 13 - 16 - 8 - 37 Power Play: UNH: 0-3; ND: 0-2 Penalties: UNH: 2 for 4 min.; ND: 3 for 6 min. Attendance: 5,906

2011 NCAA Championship - Semifinal Frozen Four

#3 Minnesota-Duluth 4 • #14 Notre Dame 3 April 7, 2011 • St. Paul, Minn.

Notre Dame made its second trip to the NCAA Frozen Four in four seasons and opened versus Minnesota-Duluth at the Xcel Energy Center in St. Paul, Minn.

The Bulldogs used three power-play goals to dash Irish national championship hopes on the way to a 4-3 win to end Notre Dame's outstanding 2010-11 season.

J.T. Brown, Mike Connolly and Jack Connolly scored on the power play and Kyle Schmidt added the fourth goal for the Bulldogs.

The Irish got goals from Jeff Costello, T.J. Tynan and Calle Ridderwall (shq) as they had leads of 1-0 and 2-1 in the game but could not hold on to either advantage.

The loss ended fourth-ranked Notre Dame's season with a 25-14-5 mark while Minnesota-Duluth moved on to face Michigan in the title game.

The Irish got off to a fast start in the game as Costello whipped a wrist shot from the top of the right circle past Bulldog goaltender Kenny Rieter just 49 seconds into the game for a 1-0 lead. Costello's 12th goal of the season became the quickest for the Irish in NCAA postseason action.

Deluth answered with the first of three power-play goals at 3:04 when Brown turned and fired a shot from the left circle that beat Mike Johnson through his pads for his 16th goal of the season.

The Irish answered less than six minutes later on Tynan's 23rd goal of the season at 9:46. Ryan Guentzel fired a shot wide but the puck came off the boards to Tynan on the goal line. The freshman center tucked a shot inside the right post to give the Irish a 2-1 lead.

Just 1:06 later, the Bulldogs got their lone even-strength goal when Schmidt broke down the left side and beat Johnson with a shot to the short side for his 10th of the year at 10:52 to tie the game at 2-2.

Minnesota-Duluth took the lead for good at 13:31 via the power play when Mike Connolly whipped a shot from the between the hash marks past Johnson for a 3-2 lead.

The second period saw the Bulldogs score their third of the night on the power play. This time, Jack Connolly beat Johnson from the right face-off dot at 5:51 to give the Bulldogs a 4-2 lead.

The Irish got back in the game in the third as Ridderwall hammered his 16th goal of the year past Reiter, this one short-handed at 2:05, to cut the Duluth lead to 4-3 with plenty of time left in the contest.

Notre Dame carried the play in the third, out shooting Minnesota-Duluth 15-2 in the period but could not score again in the game.

The Irish had a 34-21 edge in shots. Reiter finished with 31 saves while Johnson had 17. The Bulldogs were three for six on the power play while Notre Dame was zero for five.

F

GAME SUMMARY 23 1 2 0 1 - 3 #4 Notre Dame

3 1 0 - 4 #3 Minnesota-Duluth

1st: ND: Jeff Costello 12 (Ryan Guentzel, Sean Lorenz), 00:49; UMD: J.T. Brown 16 (Justin Faulk, Justin Fontaine), PPG, 3:04; ND: T.J. Tynan 23 (Guentzel, Nick Larson), 9:46: UMD: Kyle Schmidt 10 (Joe Basaraba, Faulk), 10:52; UMD: Mike Connolly 28 (Fontaine, Faulk), PPG, 13:31. **2nd:** UMD: Jack Connolly 18 (Brown, Fontaine), PPG, 5:51. **3rd:** ND: Calle Ridderwall 16 (Ben Ryan, Lorenz), SHG. 2:05

Goaltender Saves:

ND: Mike Johnson (58:34) 8-7-2-17 13 - 4 - 14 - 31 UMD: Kenny Reiter (60:00) Power Play: ND: 0-5; UMD: 3-6 Penalties: ND: 7 for 14 min.; UMD: 6 for 12 min. Attendance: 19,139 (sellout)

> #11 St. Cloud State 5 • #4 Notre Dame 1 March 30, 2013 • Toledo, Ohio

Notre Dame returned to the NCAA Championship after missing out in 2011-12 and ran into a buzzsaw in St. Cloud State as the Huskies ended the season for the Irish with a 5-1 win.

Joey Benik scored a pair of power-play goals and St. Cloud State got single goals from Ben Hanowski, Cory Thorson and Jonny Brodzinski in the win. Mike Voran scored Notre Dame's lone goal of the game. The loss ended the season for the Irish with a 25-13-3 overall record and snapped a six-game winning streak in March and a nine-game unbeaten streak (7-0-2) that started on Feb. 17.

St. Cloud State opened the scoring at 11:32 of the opening period as Hanowski scored his 17th goal of the season past Irish starter Steven Summerhavs to make it 1-0.

The Irish looked like they tied the game just 28 seconds later when Anders Lee put the rebound of a Peter Schneider shot past St. Cloud goaltender Ryan Faragher. The officials went to the replay and ruled that Lee had directed the puck past Faragher with his foot and waved the goal off.

The second stanza belonged to St. Cloud State as the Huskies scored three

times to open a 4-0 lead after 40 minutes of play. Benik gave St. Cloud a 2-0 lead at 9:28 of the second period when he

scored on the power play. The lead would go to 3-0 at 13:35 when Thornson tucked a shot between

Summerhays' pads for his 11th goal of the year. Brodziński, St. Cloud's leading goal scorer on the year, closed out the

period with his 22nd of the season at 14:43 to make it a 4-0 game. Mike Johnson replaced Summerhays in goal to start the third as the Notre

Dame starter finished with 14 saves. The Irish were forced to kill three consecutive penalties and held St. Cloud State off the scoreboard while finally breaking through on Faragher with a

short-handed goal at 7:44 to make it a 4-1 game. With the Huskies applying pressure in the Irish zone, Bryan Rust broke up

zone. There he fired a shot at Faragher. The sophomore made the stop but Voran fired the rebound over his glove for his fifth of the year.

of the night, with Benik banging a rebound past Johnson for his fifth of the season at 11:07 for the 5-1 final.

The Huskies were two for seven on the power play while the Irish had just one chance and did not convert.

St. Cloud State outshot Notre Dame 23-18 in the game. Faragher made 17 saves in picking up the victory. Johnson made four saves in the final 20 minutes of the game.

GAME SUMMARY 1 2 3 #11 St. Cloud State 1

3 #4 Notre Dame $0 \ 0 \ 1 \ - \ 1$

1st: SCSU: Ben Hanowski 17 (Andrew Prochno, Kalle Kossila), 11:32. 2nd: SCSU: Joey Benik 4 (Nick Jensen, Hanowski), PPG, 9:28; Cory Thornson 11 (Brook Bertsch, Benik), 13:35; Jonny Brodzinski 22 (Jimmy Murray), 14:53. 3rd: ND: Mike Voran 5 (Bryan Rust), SHG, 7:44; SCSU: Benik 5 (Ethan Prow, Prochno), PPG, 11:07.

Goaltender Saves:

SCSU: Ryan Faragher (59:41) 10 - 3 - 4 - 17 ND: Steven Summerhays (40:00) 10 - 4 - x - 14 Mike Johnson (20:00) x - x - 4 - 4

Power Play: SCSU: 2-7; ND: 0-1 Penalties: SCSU: 1 for 2 min.; ND: 7 for 14 min. Attendance: 2.988

Page 46 | Irish in the NCAA Tournament

2014 NCAA Championship - Semifinal West Regional

#8 St. Cloud State 4 • #9 Notre Dame 3 (ot)

March 29, 2014 • St. Paul, Minnesota

For the second consecutive year, Notre Dame advanced to the NCAA Championship and would face the St. Cloud State Huskies in the opening game. And, for the second consecutive year, St. Claud State would end the season for the Irish, this time with a dramatic, 4-3, overtime loss at XCel Energy Center.

Senior center Nic Dowd whipped a wrist shot from the left wing circle over Irish goaltender Steven Summerhays' glove at 17:21 of the first overtime to give the Huskies the dramatic win 4-3 in a game that saw Notre Dame come from behind three times to force the extra stanza.

The Irish got goals from seniors Bryan Rust and Kevin Lind and sophomore Thomas DiPauli to offset St. Cloud State goals by Ryan Papa, Brooks Bertsch and Jonny Brodzinski to set up Dowd's heroics.

Notre Dame outshot the Huskies by a 42-28 margin, holding St. Cloud State to just six shots in the second and third periods combined.

Summerhays finished with 24 saves, including 15 in overtime as the Huskies had a 16-6 margin in extra time while junior Ryan Faragher had 39 saves in the win.

The loss ended the season for the Irish with a 23-15-2 overall record, including an 8-3-1 mark since Feb. 8.

The Huskies got the first goal of the game off a pretty passing play along the Notre Dame goal line with Papa getting the goal, his sixth of the season at 6:54

The Irish would answer at the 10:30 mark of the first with Rust getting his 17th of the season as he snapped a wrist shot past Faragher to tie the game at 1-1

St. Cloud re-took the lead with 34.9 seconds left in the first as Bertsch was left alone in front and took a centering pass from center Cory Thornson and threw it over Summerhays to make it 2-1 heading into the first intermission.

Notre Dame dominated the second period, outshooting the Huskies by an 18-4 margin but could score just once.

That goal came at 8:18 of the second stanza as Lind drilled a laser beam from the right circle past Faragher to tie the game at 2-2.

For the second period in a row, St. Cloud scored in the final minute, with this one coming on the power play with 24.5 seconds left on the clock as the Irish could not get the puck out of their own zone.

Kossila had his pass deflected to Brodzinski at the top of the left circle and the Huskies' leading scorer wasted no time whipping a shot past Summerhays and inside the right post for his 21st goal of the year to give St. Cloud the 3-2 lead

Notre Dame got the tying goal at 9:35 of the third period when DiPauli scored on a low wrist shot that broke through Faragher's pads to make it 3-3.

Again the Irish dominated the period, outshooting the Huskies by a 9-2 margin as St. Cloud did not get its first shot until 3:37 remained in the third and it came on a power play.

After 60 minutes, the Irish had outshot St. Cloud State by a 36-12 margin, but the score remained tied 3-3.

In overtime, the tide changed, as the Huskies controlled the play and the Irish were forced to kill two penalties in the period to keep the game even.

On the final play, the Irish turned it over at their own blue line twice with David Morley controlling the puck. He fed it ahead to Dowd who finished Notre Dame's season with a perfect shot that hit the cross bar and went in for the 4-3 game winner

GAME SUMMARY	1	2	3	0T – F	
#8 St. Cloud State	2	1	0	1 - 4	
#9 Notre Dame	1	1	1	0 - 3	

1st: SCSU: Ryan Papa 6 (Kalle Kossila, Jonny Brodzinski), 6:54; ND: Bryan Rust 17 (Andy Ryan, T.J. Tynan), 10:30; SCSU: Brooks Bertsch 3 (Cory Thornson, Joey Benik), 19:25. 2nd: ND: Kevin Lind 3 (Mario Lucia, Peter Schneider), 8:18: SCSU: Brodzinski 21 (Kossila, Ethan Prow), PPG, 19:35. 3rd: ND: Thomas DiPauli 3 (Rust, Eric Johnson, 9:35. OT: SCSU: Nic Dowd 22 (David Morley), 17:21.

Goaltender Saves:

Saves: SCSU: Ryan Faragher (77:21) 8 - 17 - 8 - 6 - 39 ND: Steven Summerhays (77:19) 4 - 3 - 2 - 15 - 24

Power Play: SCSU: 1-5; ND: 0-1 Penalties: SCSU: 1 for 2 min.; ND: 5 for 10 min. Attendance: 9,232

F 1 - 5

The Huskies then closed out the scoring with their second power-play goal

a pass and carried the puck to the top of the left circle in the St. Cloud State

2013 NCAA Championship - Semifinal Midwest Regional

2016 NCAA Championship - Semifinal Midwest Regional #2 Michigan 3 • #3 Notre Dame 2 (ot) March 25, 2016 • Cincinnati, Ohio

Notre Dame and Michigan played an exciting, back-and-forth hockey game on Friday night but Tyler Motte found the back of the net at 8:19 of overtime to lift the Wolverines to a 3-2 win in the second semifinal of the 2016 NCAA Midwest Regional at the U.S. Bank Arena (5,332).

After Justin Selman gave Michigan a 1-0 lead midway through the first period, a goal by Anders Bjork near the end of the first period and then another goal by Thomas DiPauli 24 seconds into the second period turned a 1-0 deficit into a 2-1 Notre Dame lead.

As the end-to-end action continued in the third, Sam Herr dug the puck out of the corner in the Wolverines' offensive zone and fed Jake Evans for a one-timer in the slot but Racine fought it off for one of his best saves of the night.

Then at 9:52 of the third, Michigan defenseman Zach Werenski snapped a shot from the high slot through traffic that tied the game at 2-2. Both teams had several more chances down the stretch of the third, including a Steven Fogarty shot with under 30 seconds remaining in

regulation that went just wide of Racine's net. Overtime opened with the same fast pace but at 8:19 Motte finished in front to give Michigan the win.

Petersen totaled 32 saves on the night, including six in overtime, while Racine finished with 28.

GAME SUMMARY	1	2	3 OT – F
#2 Michigan	1	0	1 1 - 3
#3 Notre Dame	1	1	0 0 -2

1st: MICH: Justin Selman 13 (Alex Kile, Michael Downing), 10:31; ND: Anders Bjork 12 (unassisted), 15:46. 2nd: ND: Thomas DiPauli 14 (Bjork), 00:24. 3rd: MICH: Zach Werenski 11 (Cristoval Nieves, Nicholas Boka), 9:52. 0T: MICH: Tyler Motte 32 (JT Compher, Kyle Connor), 8:19.

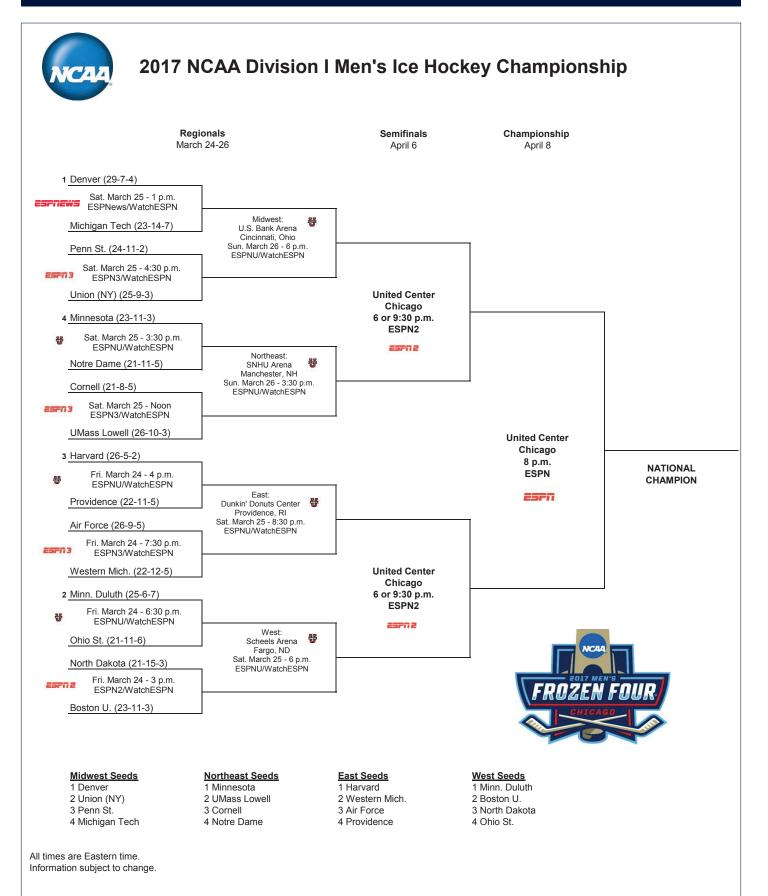
Goaltender Saves:

ND: Cal Petersen (68:19) 10 - 6 - 10 - 6 - 32 MICH: Steve Racine (68:19) 12 - 8 - 5 - 3 - 28 Goalie Time 1 2 3 0T F

Power Play: ND: 0-2; MICH: 0-0 Penalties: ND: 0 for 0 min.; MICH: 2 for 4 min. Attendance: 5,332

Notre Dame's NCAA Championship Honors

Frozen Fo	our All-Tournament Team
2007-08	Kevin Deeth (So., C)
	Kyle Lawson (So., D)
Regional	Most Valuable Player
2010-11	Northeast Regional
	Mike Johnson (So., G)
2007-08	West Regional
	Mark Van Guilder (Sr., C)
Regional	All-Tournament Team
2010-11	Northeast Regional
	Stephen Johns (Fr., D)
	Mike Johson (So., G)
	Anders Lee (Fr., LW)
	Billy Maday (Jr., RW)
2007-08	West Regional
	Christian Hanson (Jr., C)
	Brock Sheahan (Sr., D)
	Mark Van Guilder (Sr., C)
2006-07	Midwest Regional
	Wes O'Neill (Šr., D)
	Ryan Thang (Fr., RW)
	-



© 2014 National Collegiate Athletic Association. No commercial use without the NCAA's written permission. The NCAA opposes all forms of sports wagering.