

# 2009-10 NOTRE DAME MEN'S BASKETBALL

#### 2009-10 Schedule

Opponent	Time
LEWIS COLLEGE#	W, 70-54
QUINCY#	W, 75-54
NORTH FLORIDA	W, 86-65
SAINT FRANCIS (PA)	W, 95-72
LONG BEACH STATE	W, 82-62
LIBERTY!	7:00 p.m.
KENNESAW STATE!	7:30 p.m.
Northwestern!	8:30 p.m.
Saint Louis or Iowa State	TBA
IDAHO STATE	7:30 p.m.
UCF	Noon
IUPUI	7:30 p.m.
LOYOLA MARYMOUNT	7:00 p.m.
UCLA (CBS)	2:00 p.m.
BUCKNELL	7:00 p.m.
PROVIDENCE* (BEN)	9:00 p.m.
at Connecticut* (ESPNU)	Noon
at USF* (ESPNU)	7:00 p.m.
WEST VIRGINIA* (ESPNU)	8:00 p.m.
at Cincinnati* (ESPNU)	4:00 p.m.
SYRACUSE* (ESPN)	7:00 p.m.
DEPAUL* (BEN)	2:00 p.m.
	7:00 p.m.
	6:00 p.m.
	9:00 p.m.
USF* (BEN)	Noon
at Seton Hall* (ESPNU)	7:00 p.m.
ST. JOHN'S* (BEN)	7:30 p.m.
at Louisville* (ESPN2)	7:00 p.m.
PITTSBURGH* (ESPN2)	7:00 p.m.
	Noon
CONNECTICUT* (ESPN)	7:00 p.m.
	2:00 p.m.
NCAA First & Second Rounds	
	LEWIS COLLEGE# QUINCY# NORTH FLORIDA SAINT FRANCIS (PA) LONG BEACH STATE LIBERTY! KENNESAW STATE! Northwestern! Saint Louis or lowa State IDAHO STATE UCF IUPUI LOYOLA MARYMOUNT UCLA (CBS) BUCKNELL PROVIDENCE* (BEN) at Connecticut* (ESPNU) at USF* (ESPNU) WEST VIRGINIA* (ESPNU) at Cincinnati* (ESPNU) SYRACUSE* (ESPN) DEPAUL* (BEN) at Villanova* (ESPN) at Rutgers* (ESPN2) CINCINNATI* (ESPNU) ST. JOHN'S* (BEN) at Louisville* (ESPN2) PITTSBURGH* (ESPN2) at Georgetown* (CBS) CONNECTICUT* (ESPN) at Marquette* (BEN) BIG EAST Championship

# - Exhibition Game

4/3

! - Chicago Invitational Challenge

NCAA Final Four - Semifinals

NCAA Final Four - Final

\* - BIG EAST Conference Game

3/25-28 NCAA Championship

Home events in bold All times are EST

#### Game 4



VS.



Notre Dame (3-0) vs. Liberty (1-3) Sunday, Nov. 22, 2009 • 7:00 p.m. Chicago Invitational Challenge Purcell Pavilion at the Joyce Center (9,149) Notre Dame, Ind.

TV: None

**Radio:** Jack Nolan (play-by-play analyst)

LaPhonso Ellis (color analyst)

Notre Dame Sports Properties originates the Notre Dame Radio Network which includes: WSBT AM 960 (South Bend, Ind.); WLS AM 890 (Chicago, Ill.); WXNT-AM 1420 in Indianapolis, Ind.; WEFM FM 95.9 (Michigan City, Ind.); WLYV AM 1450 (Ft. Wayne, Ind.); ESPN AM 1480 – WRSW (Warsaw, Ind.); WLUV AM 1520 (Rockford, Ill.); WVIL FM 101.3 (Jacksonville, Ill.); KWOC AM 930 (Poplar Bluff, Mo.); WJLS AM 560 (Beckley, W. Va.); WKKX AM 1600 (Wheeling, W. Va.); SIRIUS Satellite (159) and XM Radio (117); and www.und.com

**Real-Time Stats:** Live in-game statistics are available for all home games via the Notre Dame athletic website (www.und.com).

#### **Notre Dame vs. Liberty**

- Notre Dame (3-0) plays the fourth game in a five-game homestand on Sunday night against Liberty (1-3) in the first-ever meeting between the two schools.
- Sunday's contest is part of the Chicago Invitational Challenge. The Irish are scheduled to play Liberty this evening and then take on Kennesaw State on Tuesday (Nov. 24) before heading to Chicago, Ill., to face Northwestern in the first of two games on Nov. 24 at UIC Pavilion.
- Notre Dame improved to 3-0 on the season with an 82-52 victory over Long Beach State on Thursday night as five Irish players scored in double figures. **Luke Harangody** recorded his first double-double of the season as he finished with 29 points and 12 rebounds. **Tory Jackson** added 13 points, **Ben Hansbrough** and **Tim Abromaitis** each added 11 points, while Jonathan Peoples finished with 10 points.
- Liberty enters the game with a 1-3 record and is coming off of a 73-41 setback to Old Dominion on Thursday evening.
- Liberty is a member of the Big South Conference and Notre Dame is 2-1 versus teams from that conference. The last time an Irish team faced a team from the Big South Conference was in 2007 when Notre Dame lost to Winthrop 74-64 in the first round of the NCAA tournament.

					PI	ROBABI	E STAR	TING LINEUP
2009-10 Statistics								
No.	Player	Pos	Ht.	Wt.	Yr.	PPG.	RPG	Notes
1	Tyrone Nash	F	6-8	220	Jr.	7.0	3.0	Played a career-high 27 minutes vs. Long Beach State
44	Luke Harangody	F	6-8	246	Sr.	25.0	9.3	Recorded 51st career double-double with 29 pts./12 rebs.
3	Tory Jackson	G	5-11	195	Sr.	10.3	4.3	20 assists and 5 turnovers in first two games
20	Jonathan Peoples	G	6-3	207	Sr.	8.5	2.7	Has reached double figures in two of three games
23	Ben Hansbrough	G	6-3	206	Sr.	16.0	3.0	Shooting .682 from the field (15-2) and .769 (10-13) from 3-pt. range
						O	FF THE B	BENCH
						20	009-10 St	tatistics
No.	Player	Pos	Ht.	Wt.	Yr.	PPG.	RPG	Notes
5	Tom Kopko	G	6-2	183	Jr.	0.0	0.0	Third-year walk-on, has played in 12 games during his career
14	Scott Martin	G	6-8	219	Jr.			Will miss entire season with a torn ACL
21	Tim Abromaitis	F	6-8	235	Jr.	13.7	4.3	Has scored in double figures in each of first three games
25	Tom Knight	F	6-9	251	Fr.			Missed first three games of season with a sprained ankle
32	Joey Brooks	G	6-5	215	Fr.	1.3	0.0	Has played in each of first three games
33	Mike Broghammer	F	6-9	245	Fr.	2.3	0.7	Scored five points and played nine minutes in season opener
34	Carleton Scott	F	6-7	217	Jr.	3.7	1.7	Played 15 mintues in season opener and scored four points
41	Tim Andree	F	6-8	210	Sr.	0.0	0.0	Fourth-year walk-on; father Tim played basketball at ND (1979-83)
45	lack Coolev	F	6-9	244	Fr.	0.0	1.0	Played nine minutes in season opener

#### **Ironmen**

- Irish seniors **Luke Harangody**, **Tory Jackson** and **Jonathan Peoples** have logged heavy playing time in their Irish careers. The trio has played in a combined 304 contests and been in the starting lineup on 181 occasions.
- Harangody has made 86 consecutive starts in the 102 contests he has played as he earned a spot in the starting lineup in the 16th game of his freshman season. He has averaged 28.2 mintues per game. He missed the only two games of his career last season when he was diagnosed with pneumonia.
- Jackson has never missed a game during his collegiate career (104 contests) and started 90 games while averaging 31.7 minutes per game.
- Peoples is approaching the century mark in games played and heads into this evening's contests having played in 98 career outings with five starts.

### A New Era In Notre Dame Basketball — Purcell Pavilion at the Joyce Center

- Notre Dame basketball gets a facelift in 2009-10 as the largest renovation in Joyce Center history signals the opening of Purcell Pavilion. The \$26.3-million project, which began with groundbreaking ceremonies in September 2008, was made possible by lead gifts from Philip J. Purcell III, Vincent J. Naimoli and Mike Leep, Sr. The renovation encompasses construction of a new three-story structure at the south end of the arena that will include a new three-story lobby, the Notre Dame ticket operations (approximately 4,500 square feet) and a varsity shop to sell apparel and souvenirs (approximately 3,000 square feet), in addition to a new club seating and hospitality area. Replacement of the existing Joyce Center arena seating, including the installation of chair-back seating throughout the arena, took place during the summer of 2009 following Commencement Exercises in May. The entire project is scheduled for completion in January 2010.
- The arena is Purcell Pavilion at the Joyce Center and the new club/hospitality area (and two outdoor patios) will be named the Naimoli Family Sports Club Room. The new varsity shop will be named the Mike Leep Sr. Varsity Shop, while the

three-story atrium is named after former Notre Dame athletic director Dick Rosenthal.

#### **Class of 2010 Aims For History**

• The Irish senior class of **Luke Harangody**, **Tory Jackson**, **Jonathan Peoples** and **Tim Andree** enters its final season looking to become the all-time winningest class in career and BIG EAST Conference victories at Notre Dame. The quartet has a 73-31 record for a .702 winning percentage and is 33-19 (.635) overall in BIG EAST play. They need 21 wins to surpass the 92 wins from the 1975-79 and 1977-81 classes. The most BIG EAST wins are 40 set by Irish teams from 2000-04 and 2004-08.

#### Harangody Tops Associated Preseason All-America Team

- Luke Harangody was the leading vote-getter on the Associated Press Preseason All-America Team that was announced Nov. 2. Harangody received 57 votes from the 65-member media panel. Joining him on the preseason AP All-America team was junior Cole Aldrich of Kansas (49 votes), senior Sherron Collins of Kansas (39 votes), junior Patrick Patterson of Kentucky (35 votes) and junior Kyle Singler of Duke (30 votes).
- Harangody also was one of nine BIG EAST players named to the 50-person 2009-10 Naismith Trophy Preseason Watch List that was announced by the Atlanta Tipoff Club.
- In August, Harangody was named to the John R. Wooden All-America Team Preseason Top 50 List. Among the 50 returnees, he is the only two-time member of that squad having earned a spot on the 10-member team in both 2008 and 2009.
- Harangody also was named as one of 30 candidates in men's basketball for the Lowe's Senior CLASS Award.

#### Same Game, New Number

• Irish fans will not see the familiar No. 2 worn by **Tory Jackson** in his first three seasons as he has switched jersey numbers and is wearing No. 3 in 2009-10.



#### **Points a Plenty**

• Through its first three games, Notre Dame is averaging 87.7 points per game and yielding just 66.3 to its opponents. The Irish have opened up the season by topping the 80-point mark in each of their first three games. The last time a Notre Dame team opened up the season by scoring 80-plus points in its first three games was in 1988-89 — St. Bonaventure (92-72), Kentucky (81-65) and INdiana (84-71). The last time Notre Dame topped the 80-point mark in the first four games of a season was in 1978-79.

#### **Notre Dame Rolls Under Brey in November**

• Notre Dame teams have traditionally played well under had coach Mike Brey during the month of November. During his 10 seasons on the Irish bench, his teams have compiled a 38-6 (.863) record.

#### **Busy Start to Season**

• Notre Dame faces a busy opening to the season with seven games in 14 days. Tonight's game is the third in six days for the Irish and is the third home tilt in five home contests in the span of eight days before they travel to Chicago, Ill., for the Chicago Invitational for two contests. Notre Dame plays seven games during the month of December all at Purcell Pavilion.

#### Irish Aim For Fourth Straight 20-Win Season

• Notre Dame will be looking for its fourth straight 20-win season in 2009-10. The Irish recorded a 24-8 record in 2006-07, finished 25-8 in 2008-09 and posted a 21-15 mark in 2008-09. Notre Dame last had three consecutive 20-win campaigns in head coach Mike Brey's first three seasons from 2000-03. The last time Irish teams reached the 20-win mark in four straight campaigns was from 1983-89 when those Notre Dame squads under former head coach Digger Phelps had six consecutive 20-win seasons.

#### **Postseason Stretch**

- Notre Dame has earned appearances in the postseason in each of the last 10 years it's the longest stretch in school history. The Irish have been in the NCAA Tournament on five occasions and in the National Invitation Tournament five times during this current stretch.
- Under 10th-year head coach Mike Brey, Notre Dame has played in the NCAA five times and NIT four times. The Irish advanced to the NCAA Sweet 16 in 2003.

#### **Non-Conference Home Win Streak**

• With its win on Thursday night against Long Beach State, Notre Dame extended its home win streak versus non-conference opponents to 40 games. The Irish last lost to a non-conference opponent at home when they suffered a 71-57 setback to Michigan on Dec. 3, 2005.

#### **The Captains**

• Seniors Luke Harangody, Tory Jackson and Jonathan Peoples have been voted captains for the 2009-10 season.

#### Harangody Tabbed as BIG EAST Preseason Player of the Year

• For the second straight year, **Luke Harangody** has named the 2009-10 Preseason BIG EAST player of the year by a vote of the league's head coaches. Harangody was chosen for the honor prior to his junior season after earning the conference's player-of-the-year accolade in 2008. Last season, he became the first player in league history to lead the conference in both scoring (25.2) and rebounding (12.8). Harangody is one of only four players in Notre Dame history with 1,800 career points and 900 rebounds, ranking eighth all-time with 1,842 points and standing fifth with 956 rebounds. In his three-year BIG EAST career, he has scored 1,031 points (19.9 ppg.) in 52 league contests. Only three other players in BIG EAST history -- Ray Allen (Connecticut), Richard Hamilton (Connecticut) and Pat Garrity (Notre Dame) -- scored more than 1,000 points in three seasons.

#### **Harangody Approaching Unique Milestone**

- Luke Harangody is approaching a milestone never before achieved by an Irish basketball player 2,000 points and 1,000 rebounds. Heading into Sunday night's contest against Liberty, Harangody is just 102 points and 23 rebounds shy of reaching that mark with 1,898 points and 977 rebounds to in 102 career outings.
- Only four players in Notre Dame history have scored 1,000 points and grabbed 1,000 rebounds:

Tom Hawkins (1956-59): 1,746 points, 1318 rebounds Bob Whitmore (1966-69): 1,580 points, 1043 rebounds LaPhonso Ellis (1988-92): 1,505 points, 1075 rebounds Walter Sahm (1962-65): 1,077 points, 1146 rebounds

#### **National Polls (Preseason)**

#### AP Top 25

- 1. Kansas
- 2. Michigan State
- 3. Texas
- 4. Kentucky
- 5. Villanova
- 6. North Carolina
- 7. Purdue

#### 8. West Virginia

- 9. Duke
- 10. Tennessee
- 11. Butler

#### 12. Connecticut

- 13. California
- 14. Washington
- 15. Michigan
- 16. Ohio State
- 17. Oklahoma
- 18. Dayton

#### 19. Georgetown

#### 20. Louisville

- 21. Georgia Tech
- 22. Clemson
- 23. Illinois
- 24. Minnesota
- 25. Maryland

#### ESPN/USA Today Coaches Poll

- 1. Kansas
- 2. Michigan State
- 3. Texas
- 4. North Carolina
- 5. Kentucky
- 6. Villanova
- 7. Purdue
- 8. Duke

#### 9. West Virginia

- 10. Butler
- 11. Tennessee
- 12. California
- 13. Connecticut
- 14. Washington
- 15. Ohio State
- 16. Michigan
- 17. Oklahoma
- 18. Minnesota
- 19. Georgia Tech
- 20. Georgetown
- 21. Dayton
- 22. Louisville
- 23. Clemson
- 24. Syracuse
- 25. Illinois



#### **Elder Statesman**

• Mike Brey is in his 10th season along the sidelines and is the third-longest tenured coach in the BIG EAST, behind only Jim Boeheim of Syracuse and Jim Calhoun of Connecticut. Brey stands seventh all-time in the BIG EAST win 92 victories (92-69 overall that includes regular-season and tournament contests). He needs just six wins to move ahead of Steve Lappas, who coached at Villanova, on the career wins list and is eight wins shy of becoming just the sixth coach in BIG EAST history to record 100 conference wins.

### BIG EAST All-Time Winningest Coaches By Victories (Includes conference regular-season and championship games)

1. Jim Boeheim, Syracuse	356
2. Jim Calhoun, Connecticut	282
3. John Thompson, Georgetown	231
4. Lou Carnesecca, St. John's	139
5. Rollie Massimino, Villanova	123
6. Steve Lappas, Villanova	97
7. Mike Brey, Notre Dame	92

#### Jackson Set to Become 50th 1,000-Point Scorer in Notre Dame History

- **Tory Jackson** is looking to become the 50th player in program history to score 1,000 career points and needs just 75 to reach that mark. He owns a scoring average of 8.9 points and has played in all 104 games of his Irish career.
- With 529 career assists, he would become just the fourth player in school history with 1,000 career points and 500 assists.
- The current three players with 1,000 points and 500 assists include:

Chris Thomas (2001-05): 2,195 points, 833 assists David Rivers (1984-88): 2,011 points, 586 assists Elmer Bennett (1956-59): 1,488 points, 516 assists

#### **An Elite Club**

• With 1,898 points and 977 rebounds in 102 career outings, **Luke Harangody** is one of just four players in the 104-year history of the Notre Dame basketball program to score 1,800 points and grab 800 rebounds. The others to reach this milestone have been:

Adrian Dantley (1973-76): 2,223 points, 843 rebounds Troy Murphy (1998-01): 2,011 points, 924 rebounds Tom Hawkins (1956-59): 1,820 points, 1,318 rebounds

#### A BEN-e-ful Debut

- Senior guard **Ben Hansbrough** had a successful debut in an Irish uniform against North Florida in the season opener as he scored 19 points and dished off four assists in 31 minutes. Hansbrough was 5-6 from the field overall in the contest.
- He finished 5-5 from three-point range and in the process tied a Purcell Pavilion record for three-point field goal percentage.
- Hansbrough followed that performance up with 18 points and seven assists against St. Francis.
- Hansbrough has scored in double figures in Notre Dame's first three games
- the second time in his career that he has netted 10-plus points in three straight contests. As a freshman at Mississippi State, he scored in double figures in four straight games.

#### **En Fuego**

• As a team, Notre Dame is shooting 56.5 percent (95-168) from the field and 50.8 percent (32-63) from three-point range. Leading the way from the field and from the perimeter are **Ben Hansbrough** and **Tim Abromaitis**. Hansbrough is shooting 68.2 percent from the field (15-22) and 76.9 percent (8-12) from three-point range, while Abromaitis has connected on 71.4 percent of his shots (15-21) and 69.2 percenet from the perimeter (9-13).

2009-10 BIG EAST	Preseason Coaches'	Poll
	Pts.	
1. Villanova (10)	218	
2.West Virginia (5)	215	
3.Connecticut (1)	185	
4.Louisville	179	
5.Georgetown	161	
6.Syracuse	152	
7.Cincinnati	135	
8.NOTRE DAME	132	
9.Pittsburgh	119	
10.Seton Hall	110	
11.St. John's	82	
12.Marquette	78	
13.Providence	52	
14.USF	44	
15.Rutgers	43	
16.DePaul	15	
*First-place votes in	n parentheses	

BIG EAST Preseason Player of the Year Luke Harangody, Notre Dame

BIG EAST Preseason Rookie of the Year Lance Stephenson, Cincinnati

#### **Preseason All-BIG EAST First Team**

Luke Harangody, Notre Dame Deonta Vaughan, Cincinnati Greg Monroe, Georgetown Lazar Hayward, Marquette Scott Reynolds, Villanova Da'Sean Butler, West Virginia

#### **Preseason All-BIG EAST Second Team**

Jerome Dyson, Connecticut Kemba Walker, Connecticut Samardo Samuels, Louisville Jeremy Hazell, Seton Hall Dominique Jones, USF Devin Ebanks, West Virgnia

\* a tie in the balloting created six positions

Preseason All-BIG EAST Honorable Mention

Stanley Robinson, Connecticut Arinze Onuaku, Syracuse

#### **Making It Count**

- Junior foward **Tim Abromaitis**, who played in just 12 games as a freshman in 2007-08 and did not play at all during the 2008-09 campaign, has had timely contributions in Notre Dame's first three games as he is averaging 13.7 points and 4.0 rebounds.
- In the season opener against North Florida, Abromaitis came off the bench and registered then personal-bests 21 minutes and scored 13 points (first career game in double figures) as he connected on 5-6 shots from the field and was 3-4 from three-point range.
- In Notre Dame's second outing of the season, he eclipsed his career best with a 17-point performance that also included grabbing a personal best five rebounds.
- Abromaitis has scored in double figures in Notre Dame's first three games.

#### **Rock Solid**

- Notre Dame's new backcourt tandem of seniors **Tory Jackson** and **Ben Hansbrough** have combined for 38 assists and turned the ball over just nine times.
- Jackson owns an 4.0 assist-to-turnover ratio (20 assists, 5 turnovers), while Hansbrough stands at 4.5 (18 assists, 4 turnovers).
- Jackson is averaging a turnover every 20 minutes, while Hansbrough is averaging a turnover every 25.3 minutes.

#### The Peoples' Choice

• Senior guard **Jonathan Peoples** has started the first three games of the 2009-10 campaign and five for his career. In the season-opening win over North Florida, he played a careerhigh 30 minutes in the contest and notched his third career double-figure outing as he scored 11 points on 4-7 shooting, including a 3-5 performance from three-point range.

#### **Statistical Champions**

- Notre Dame finished first nationally in 2008-09 in two statistical categories turnovers (9.5) and assist to turnovers (1.75).
- In 2007-08, the Irish led the nation in assists with 18.4 per game.

#### 105 Years Young

• The 2009-10 campaign marks the 105th season of basketball at Notre Dame and the 15th season as a member of the BIG EAST Conference. Notre Dame teams have posted a 1654-908 record for a .646 winning percentage. In 14 seasons as a member of the BIG EAST, the Irish own a 123-113 (.521) record all-time in conference regular-season play.

#### **BIG EAST Turnaround**

• During head coach **Mike Brey's** tenure, Notre Dame has had only two losing seasons in BIG EAST play — 6-10 in 2005-06 and 8-10 in 2008-09. Since the '05-'06 campaign when the Irish finished 6-10 after beginning the BIG EAST campaign with a 1-8 record, Notre Dame has gone 38-21 (.644) over the last 59 regular-season league games.

#### **Teleconference Schedules**

#### 2009-10 Notre Dame Men's Basketball Teleconference

Phone Number: 877-674-0006

Passcode: 517886

Thurs, Dec. 3 10:00 a.m. (ET)
Thurs., Dec. 17 10:00 a.m. (ET)
Thurs., Jan. 7 10:00 a.m. (ET)
Thurs., Jan. 20 10:00 a.m. (ET)
Wed., Jan. 20 10:00 a.m. (ET)
Tues., Feb. 2 10:00 a.m. (ET)
Tues., Feb. 16 10:00 a.m. (ET)
Mon., Mar. 1 10:00 a.m. (ET)

#### **2009-10 BIG EAST Teleconferences**

(Contact the BIG EAST Conference for teleconference number information) Jan. 7, Jan. 21, Feb. 4 and Feb. 18

11:00 a.m. Jay Wright, Villanova 11:08 a.m. Keno Davis, Providence 11:16 a.m. Stan Heath, USF

11:24 a.m. Jim Calhoun, Connecticut 11:32 a.m. Norm Roberts, St. John's 11:40 a.m. Jerry Wainwright, DePaul

11:48 a.m. John Thompson, III, Georgetown11:56 a.m. Bobby Gonzalez, Seton Hall

Jan. 17, Jan. 21, Feb. 4 and Feb. 18

11:00 a.m.
11:08 a.m.
11:16 a.m.
Buzz Williams, Marquette
Mike Brey, Notre Dame
Bob Huggins, West Virginia

11:24 a.m. Fred Hill, Rutgers

11:32 a.m. Jamie Dixon, Pittsburgh
11:40 a.m. Mick Cronin, Cincinnati
11:48 a.m. Jim Boeheim, Syracuse
11:56 a.m. Rick Pitino, Louisville

#### **BIG EAST Formula For Success**

• Since his arrival at Notre Dame, **Mike Brey** has led the Irish to an 88-60 (.594) record in BIG EAST regular-season games and a 4-9 mark in tournament play for an overall record of 92-69 (.571) against league foes. In Brey's first season, the Irish posted their first-ever winning record in BIG EAST play and won the league West Division title with an 11-5 mark. Prior to Brey's arrival at Notre Dame, Irish teams had a 35-53 (.398) regular-season record from 1995-2000.

#### 340 And Counting

• Entering tonight's contest against Liberty, Notre Dame has hit at least one three-pointer in 342 straight games, a mark that dates back to the 1998-99 campaign. The last time an Irish team failed to hit a three-pointer in a game was in a 101-70 loss to Connecticut at the Hartford Civic Center on Jan. 12, 1999 as Notre Dame finished 0-7 from beyond the arc. In 2008-09, the Irish set a single-season three-point record with 319.

#### Notre Dame's Records in 2009-10 when ... Played at the Purcell Pavilion......3-0 Played on the road......0-0 Played at a neutral site......0-0 BIG EAST Conference record (all games) ......0-0 Non-conference record ......0-0 Leading at halftime.....3-0 Trailing at halftime.....0-0 Tied at halftime......0-0 Playing an overtime game......0-0 Shoots .500 or less......0-0 Shoots better than opponent......3-0 Shoots worse than opponent......0-0 Shoots same as opponent ......0-0 Makes more free throws than opponent......3-0 Makes less free throws than opponent ......0-0 Same number of free throws ......0-0 Outrebounds opponents .....2-0 Outrebounded by opponent ......1-0 Same number of rebounds......0-0 Has more turnovers than opponent......0-0 Has fewer turnovers than opponent ......3-0 Has same number of turnovers ......0-0 Bench outscores opponent's bench.....2-0 Outscored by opponent's bench ......1-0 Bench points are the same......0-0 Plays a ranked opponent.....0-0 Makes 10 or more three-pointers.....2-0 No Notre Dame player fouls out......3-0 One Notre Dame player fouls out......0-0 Two or more Notre Dame players foul out......0-0 Wears White Uniforms .......3-0 Wears Blue Uniforms ......0-0 Wears Gold Uniforms......0-0 Wears Black Uniforms ......0-0 Plays in an In-Season Tournament......0-0 Plays on Television ......0-0 Plays in November ......3-0 Plays in December ......0-0 Plays in January ......0-0 Plays in February ......0-0 Plays in March......0-0 Plays in Day Games.....1-0 Plays in Night Games .....2-0 Plays on Sundays.....0-0 Plays on Mondays.....1-0 Plays on Tuesdays ......0-0 Plays on Wednesdays ......0-0 Plays on Thursdays.....1-0 Plays on Fridays......0-0 Plays on Saturdays.....1-0 Final Margin is 5 points or less ......0-0 Final Margin is 6-10 points ......0-0 Final Margin is 11-20 points......0-0 Final Margin is 20-plus points......3-0 Has a player score 20-plus points ......2-0 Has a player score 30-plus points .....0-0 Scores 59 points or less ......0-0 Scores 60-69 points......0-0 Scores 70-79 points ...... 0-0 Scores 80-89 points......2-0 Scores 90-plus points......1-0

#### **Now That's Something To Talk About**

• Notre Dame has won 55 of its last 58 home games that included a school-record 45-game win streak from 2006-09. The Irish also tied a BIG EAST mark by winning 20 straight conference home games during that time period. Notre Dame became the first BIG EAST team in conference history to record back-to-back undefeated seasons at home after finishing 17-0 in '06-'07 and 18-0 in '07-'08. Here's a look at the dominance of the Irish over the course of the last 58 contests at home:

	Notre Dame	Opponents
FG Pct.	1624-3463 (.469)	1427-3554 (.402)
3-FG Pct.	518-1277 (.406)	387-1190 (.325)
Points/Avg.	4,763 (82.1 ppg.)	3,769 (65.0 ppg.)
Margin of Vic	<b>tory</b> +994 points (+17.1)	

Notre Dame has shot .500 or better in 23 of 58 games; opponents have shot .500 or better in 4 of 58 games. There have been 38 wins by 10-plus points; 22 wins by 20-plus points; 14 wins by 30-plus points; 5 wins by 40-plus points; and 1 win by 50-plus points.

#### In the Spotlight

• Notre Dame will appear on national television 14 times during the 2009-10 campaign that includes two games on CBS (UCLA and Georgetown), seven contests on either ESPN or ESPN2 and five games on ESPNU. The Irish appeared on national television a school-record 23 times in 2008-09.

#### Irish Sign Three Guards In Early Signing Period

• Irish head coach Mike Brey signed a trio of guards during the early signing period in November: Eric Atkins (Columbia, Md./Mount St. Joseph/6-1, 170); Alex Dragicevich (Northbrook, Ill./Glenbrook North/6-6, 210) and Jerian Grant (Bowie, Md./DeMatha/6-5, 180). Atkins averaged 23.4 points, 6.0 assists, 5.1 rebounds and 3.2 steals en route to earning Baltimore Catholic League player-of-the-year honors and first team all-Baltimore Metor accolades. Dragicevich led his Glenbrook North squad to a 23-5 record in 2008-09 while averaging 20.9 points, 6.9 rebounds and 3.5 assists and being selected as the Central Suburban League North Player of the Year. Grant will be one of three members from the current Notre Dame men's basketball family who attended DeMatha, which also is the alma mater of Brey and

assistant Rod Balanis. As a junior, he averaged 7.1 points, 6.2 rebounds and 6.0 assists and led his team to a final 32-4 mark and the Washington Catholic Athletic Conference regular-season and tournament titles.

Irish On The Road Under Brey			
	Away	Neutra	l Overall
2008-09	3-8	3-4	6-12
2007-08	5-4	3-4	8-8
2006-07	3-5	3-3	6-8
2005-06	4-7	0-2	4-9
2004-05	4-6	0-1	4-7
2003-04	6-5	2-1	8-6
2002-03	4-5	6-3	10-8
2001-02	8-4	5-3	13-7
2000-01	6-4	2-2	8-6
Totals	43-48	24-23	67-71
	(.473)	(.511)	(.486)

#### It's Academic

• When the Irish finished with a 3.168

grade point average following the 2009 spring semester, it marked the ninth time in 11 semesters that head coach Mike Brey's squad had finished with a 3.00 grade index or higher.

- Members of the 2008-09 Irish squad earned a 3.151 following the 2008 fall semester, and, for the academic year, produced a 3.165 GPA. With the completion of the '09 spring semester, Notre Dame players had a cumulative 3.105 grade point average, the highest ever. It also marked the 10th consecutive semester that the team has earned a cumulative GPA of above a 3.00.
- Notre Dame won the BIG EAST Academic Sport Excellence Award for men's basketball for the second time in as many years. The BIG EAST began recognizing the highest collective grade-point averages in each conference sport in 2008. The Irish men's basketball team has won it each of the two years it has been presented and joined two other Notre Dame squads (men's swimming and diving and women's tennis) as recipients in 2009.
- Seven players were named to the 2008-09 BIG EAST Academic All-Star Team, while 10 of the 14 members of the squad earned a grade point average of 3.00 or better in the spring semester.

#### **Trends Under Brey**

• Under Irish head coach Mike Brey, Notre Dame always has been a team that has had a high number of assists and very few turnovers. Here's a look a the Irish under Brey: ...

,	<b>FGs</b>	Assts	<b>TOs</b>	Asst/Bskt	Asst/TO
2000-01	814	527	434	.647	1.21
2001-02	934	629	435	.673	1.45
2002-03	917	558	446	.609	1.25
2003-04	766	434	329	.567	1.32
2004-05	671	415	341	.618	1.22
2005-06	772	468	364	.606	1.29
2006-07	869	552	414	.635	1.33
2007-08	914	608	429	.665	1.42
2008-09	988	601	343	.608	1.75
2009-10	95	60	40	.667	1.50

#### Watch the Irish on UND.com ...

UND.com, the official web site of the University of Notre Dame athletics department, will feature a free broadcast for all Notre Dame non-conference home games during the 2009-10 season. The live streaming feed will feature the official radio play-by-play call from Jack Nolan and LaPhonso Ellis. Here is the list of games that will be carried by und. com ...

Nov. 22	Liberty	7:00 p.m. (ET)
Nov. 24	Kennesaw State	7:30 p.m. (ET)
Dec. 1	Idaho State	7:30 p.m. (ET)
Dec. 6	Central Florida	Noon (ET)
Dec. 9	IUPUI	7:30 p.m. (ET)
Dec. 12	Loyola Marymount	7:00 p.m. (ET)
Dec. 22	Bucknell	7:00 p.m. (ET)

#### 2009-10 BIG EAST STANDINGS

(as of games played on Nov. 19)

	(610 01 96111	p. 10/
	Overall	BIG EAST
	Record	Record
Connecticut	3-0	0-0
Notre Dame	3-0	0-0
Pittsburgh	3-0	0-0
Providence	3-0	0-0
Syracuse	3-0	0-0
ÚSF	3-0	0-0
Villanova	3-0	0-0
Cincinnati	2-0	0-0
Georgetown	2-0	0-0
Marquette	2-0	0-0
Seton Hall	2-0	0-0
St. John's	2-0	0-0
DePaul	1-0	0-0
Louisville	1-0	0-0
Rutgers	1-0	0-0
West Virginia	1-0	0-0
1		



### Irish Record Watch (Career)

		IIISII KECOIU
<u>SCORING</u>		
1. Austin Carr	1968-71	2,560
2. Adrian Dantley	1973-76	2,223
3. Chris Thomas	2001-05	2,195
4. Pat Garrity	1994-98	2,085
<ol><li>David Rivers</li></ol>	1984-88	2,058
6. Troy Murphy	1998-01	2,011
7. Luke Harangody	2006-09	1,898
8. Matt Carroll	1999-03	1,850
9. Tom Hawkins	1956-59	1,820
10. David Graves	1998-02	1,746
SCORING AVERAGE		
1. Austin Carr	1968-71	34.6
2. Adrian Dantley	1973-76	25.8
3. Tom Hawkins	1956-59	23.0
4. John Shumate	1972-74	22.6
5. Troy Murphy	1998-01	21.4
6. Bob Arnzen	1966-69	20.3
7. Ron Reed	1962-65	18.9
8. Pat Garrity	1994-98	18.8
Robert Whitmore	1966-69	18.8
10. Larry Sheffield	1962-65	18.7
11. Luke Harangody	2006-09	18.6
12. David Rivers	1984-88	17.4
FIELD GOALS MADE		
1. Austin Carr	1968-71	1,017
2. Adrian Dantley	1973-76	804
<ol><li>Pat Garrity</li></ol>	1994-98	748
4. Chris Thomas	2001-05	713
5. Tom Hawkins	1956-59	710
6. Luke Harangody	2006-09	718
7. David Rivers	1984-88	704
8. Troy Murphy	1998-01	680
9. Bob Arnzen	1966-69	666
10. Kelly Tripucka	1977-81	629
FIELD GOALS ATTEM	PTED	
<ol> <li>Austin Carr</li> </ol>	1968-71	1,925
2. Chris Thomas	2001-05	1,863
<ol><li>Tom Hawkins</li></ol>	1956-59	1,636
4. David Rivers	1984-88	1,593
<ol><li>Pat Garrity</li></ol>	1994-98	1,534
6. Luke Harangody	2006-09	1,514
7. Adrian Dantley	1973-76	1,430
8. Matt Carroll	1999-03	1,412
9. Richard Rosenthal	1951-54	1,408
10. Bob Arnzen	1966-69	1,374
FREE THROWS MADE		
1. Adrian Dantley	1973-76	615
2. Troy Murphy	1998-01	587
3. David Rivers	1984-88	583
4. Austin Carr	1968-71	526
<ol><li>Pat Garrity</li></ol>	1994-98	489
6. Chris Thomas	2001-05	467

<ul><li>7. Kelly Tripucka</li><li>8. Donald Royal</li><li>9. Luke Harangody</li><li>10. Jack Stephens</li></ul>	1977-81 1983-87 <b>2006-09</b> 1952-55	461 449 <b>442</b> 426
FREE THROWS ATTEM	PTED	
1. Adrian Dantley	1973-76	769
2. Troy Murphy	1998-01	755
3. David Rivers	1984-88	717
4. Jack Stephens	1952-55	686
<ol><li>Pat Garrity</li></ol>	1994-98	655
6. Austin Carr	1968-71	646
7. Tom Hawkins	1956-59	583
8. Kelly Tripucka	1977-81	578
9. Donald Royal	1983-87	576
10. Luke Harangody	2006-09	564
DEDOLINDS		
REBOUNDS 1. Tom Hawkins	1956-59	1 210
2. Walter Sahm	1962-65	1,318 1,146
3. LaPhonso Ellis	1988-92	1,146
4. Robert Whitmore	1966-69	1,043
5. Luke Harangody	2006-09	977
6. Bob Arnzen	1966-69	944
7. Troy Murphy	1998-01	924
8. Michael Graney	1957-60	893
9. Collis Jones	1968-71	884
10. Ron Reed	1962-65	872
ro. Ron Reed	1902 03	0,2
REBOUNDING AVERA	<b>NGE</b>	
REBOUNDING AVERA 1. Walter Sahm		16.9
	1962-65 1956-59	16.9 16.7
1. Walter Sahm	1962-65	
<ol> <li>Walter Sahm</li> <li>Tom Hawkins</li> </ol>	1962-65 1956-59	16.7
<ol> <li>Walter Sahm</li> <li>Tom Hawkins</li> <li>Ron Reed</li> </ol>	1962-65 1956-59 1962-65	16.7 14.3
<ol> <li>Walter Sahm</li> <li>Tom Hawkins</li> <li>Ron Reed</li> <li>Michael Graney</li> </ol>	1962-65 1956-59 1962-65 1957-60	16.7 14.3 13.3
<ol> <li>Walter Sahm</li> <li>Tom Hawkins</li> <li>Ron Reed</li> <li>Michael Graney</li> <li>Robert Whitmore</li> </ol>	1962-65 1956-59 1962-65 1957-60 1966-69	16.7 14.3 13.3 12.4
<ol> <li>Walter Sahm</li> <li>Tom Hawkins</li> <li>Ron Reed</li> <li>Michael Graney</li> <li>Robert Whitmore</li> <li>John Shumate</li> <li>Bob Arnzen</li> <li>LaPhonso Ellis</li> </ol>	1962-65 1956-59 1962-65 1957-60 1966-69 1972-74	16.7 14.3 13.3 12.4 11.6 11.5
<ol> <li>Walter Sahm</li> <li>Tom Hawkins</li> <li>Ron Reed</li> <li>Michael Graney</li> <li>Robert Whitmore</li> <li>John Shumate</li> <li>Bob Arnzen</li> <li>LaPhonso Ellis</li> <li>Collis Jones</li> </ol>	1962-65 1956-59 1962-65 1957-60 1966-69 1972-74 1966-69 1988-92 1968-71	16.7 14.3 13.3 12.4 11.6 11.5 11.1
<ol> <li>Walter Sahm</li> <li>Tom Hawkins</li> <li>Ron Reed</li> <li>Michael Graney</li> <li>Robert Whitmore</li> <li>John Shumate</li> <li>Bob Arnzen</li> <li>LaPhonso Ellis</li> <li>Collis Jones</li> <li>Ryan Humphrey</li> </ol>	1962-65 1956-59 1962-65 1957-60 1966-69 1972-74 1966-69 1988-92 1968-71 2000-02	16.7 14.3 13.3 12.4 11.6 11.5 11.1 10.4 10.0
<ol> <li>Walter Sahm</li> <li>Tom Hawkins</li> <li>Ron Reed</li> <li>Michael Graney</li> <li>Robert Whitmore</li> <li>John Shumate</li> <li>Bob Arnzen</li> <li>LaPhonso Ellis</li> <li>Collis Jones</li> <li>Ryan Humphrey</li> <li>Troy Murphy</li> </ol>	1962-65 1956-59 1962-65 1957-60 1966-69 1972-74 1966-69 1988-92 1968-71 2000-02 1998-01	16.7 14.3 13.3 12.4 11.6 11.5 11.1 10.4 10.0 9.8
<ol> <li>Walter Sahm</li> <li>Tom Hawkins</li> <li>Ron Reed</li> <li>Michael Graney</li> <li>Robert Whitmore</li> <li>John Shumate</li> <li>Bob Arnzen</li> <li>LaPhonso Ellis</li> <li>Collis Jones</li> <li>Ryan Humphrey</li> <li>Troy Murphy Adrian Dantley</li> </ol>	1962-65 1956-59 1962-65 1957-60 1966-69 1972-74 1966-69 1988-92 1968-71 2000-02 1998-01 1973-76	16.7 14.3 13.3 12.4 11.6 11.5 11.1 10.4 10.0 9.8 9.8
<ol> <li>Walter Sahm</li> <li>Tom Hawkins</li> <li>Ron Reed</li> <li>Michael Graney</li> <li>Robert Whitmore</li> <li>John Shumate</li> <li>Bob Arnzen</li> <li>LaPhonso Ellis</li> <li>Collis Jones</li> <li>Ryan Humphrey</li> <li>Troy Murphy         <ul> <li>Adrian Dantley</li> </ul> </li> <li>Luke Harangody</li> </ol>	1962-65 1956-59 1962-65 1957-60 1966-69 1972-74 1966-69 1988-92 1968-71 2000-02 1998-01 1973-76 <b>2006-09</b>	16.7 14.3 13.3 12.4 11.6 11.5 11.1 10.4 10.0 9.8 9.8 9.6
<ol> <li>Walter Sahm</li> <li>Tom Hawkins</li> <li>Ron Reed</li> <li>Michael Graney</li> <li>Robert Whitmore</li> <li>John Shumate</li> <li>Bob Arnzen</li> <li>LaPhonso Ellis</li> <li>Collis Jones</li> <li>Ryan Humphrey</li> <li>Troy Murphy Adrian Dantley</li> </ol>	1962-65 1956-59 1962-65 1957-60 1966-69 1972-74 1966-69 1988-92 1968-71 2000-02 1998-01 1973-76	16.7 14.3 13.3 12.4 11.6 11.5 11.1 10.4 10.0 9.8 9.8
<ol> <li>Walter Sahm</li> <li>Tom Hawkins</li> <li>Ron Reed</li> <li>Michael Graney</li> <li>Robert Whitmore</li> <li>John Shumate</li> <li>Bob Arnzen</li> <li>LaPhonso Ellis</li> <li>Collis Jones</li> <li>Ryan Humphrey</li> <li>Troy Murphy         <ul> <li>Adrian Dantley</li> </ul> </li> <li>Luke Harangody</li> <li>Armand Reo</li> </ol>	1962-65 1956-59 1962-65 1957-60 1966-69 1972-74 1966-69 1988-92 1968-71 2000-02 1998-01 1973-76 <b>2006-09</b>	16.7 14.3 13.3 12.4 11.6 11.5 11.1 10.4 10.0 9.8 9.8 9.6
<ol> <li>Walter Sahm</li> <li>Tom Hawkins</li> <li>Ron Reed</li> <li>Michael Graney</li> <li>Robert Whitmore</li> <li>John Shumate</li> <li>Bob Arnzen</li> <li>LaPhonso Ellis</li> <li>Collis Jones</li> <li>Ryan Humphrey</li> <li>Troy Murphy         <ul> <li>Adrian Dantley</li> </ul> </li> <li>Luke Harangody</li> <li>Armand Reo</li> </ol>	1962-65 1956-59 1962-65 1957-60 1966-69 1972-74 1966-69 1988-92 1968-71 2000-02 1998-01 1973-76 <b>2006-09</b> 1959-62	16.7 14.3 13.3 12.4 11.6 11.5 11.1 10.4 10.0 9.8 9.8 9.6 9.3
<ol> <li>Walter Sahm</li> <li>Tom Hawkins</li> <li>Ron Reed</li> <li>Michael Graney</li> <li>Robert Whitmore</li> <li>John Shumate</li> <li>Bob Arnzen</li> <li>LaPhonso Ellis</li> <li>Collis Jones</li> <li>Ryan Humphrey</li> <li>Troy Murphy         <ul> <li>Adrian Dantley</li> </ul> </li> <li>Luke Harangody</li> <li>Armand Reo</li> </ol> ASSISTS <ol> <li>Chris Thomas</li> </ol>	1962-65 1956-59 1962-65 1957-60 1966-69 1972-74 1966-69 1988-92 1968-71 2000-02 1998-01 1973-76 <b>2006-09</b> 1959-62	16.7 14.3 13.3 12.4 11.6 11.5 11.1 10.4 10.0 9.8 9.8 <b>9.6</b> 9.3
<ol> <li>Walter Sahm</li> <li>Tom Hawkins</li> <li>Ron Reed</li> <li>Michael Graney</li> <li>Robert Whitmore</li> <li>John Shumate</li> <li>Bob Arnzen</li> <li>LaPhonso Ellis</li> <li>Collis Jones</li> <li>Ryan Humphrey</li> <li>Troy Murphy         <ul> <li>Adrian Dantley</li> </ul> </li> <li>Luke Harangody</li> <li>Armand Reo</li>  ASSISTS <ol> <li>Chris Thomas</li> <li>David Rivers</li> </ol></ol>	1962-65 1956-59 1962-65 1957-60 1966-69 1972-74 1966-69 1988-92 1968-71 2000-02 1998-01 1973-76 2006-09 1959-62	16.7 14.3 13.3 12.4 11.6 11.5 11.1 10.4 10.0 9.8 9.8 9.6 9.3
<ol> <li>Walter Sahm</li> <li>Tom Hawkins</li> <li>Ron Reed</li> <li>Michael Graney</li> <li>Robert Whitmore</li> <li>John Shumate</li> <li>Bob Arnzen</li> <li>LaPhonso Ellis</li> <li>Collis Jones</li> <li>Ryan Humphrey</li> <li>Troy Murphy         Adrian Dantley</li> <li>Luke Harangody</li> <li>Armand Reo</li> </ol> ASSISTS <ol> <li>Chris Thomas</li> <li>David Rivers</li> <li>Tim Singleton</li> </ol>	1962-65 1956-59 1962-65 1957-60 1966-69 1972-74 1966-69 1988-92 1968-71 2000-02 1998-01 1973-76 2006-09 1959-62	16.7 14.3 13.3 12.4 11.6 11.5 11.1 10.4 10.0 9.8 9.8 9.6 9.3
<ol> <li>Walter Sahm</li> <li>Tom Hawkins</li> <li>Ron Reed</li> <li>Michael Graney</li> <li>Robert Whitmore</li> <li>John Shumate</li> <li>Bob Arnzen</li> <li>LaPhonso Ellis</li> <li>Collis Jones</li> <li>Ryan Humphrey</li> <li>Troy Murphy         Adrian Dantley</li> <li>Luke Harangody</li> <li>Armand Reo</li> </ol> ASSISTS <ol> <li>Chris Thomas</li> <li>David Rivers</li> <li>Tim Singleton</li> <li>Tory Jackson</li> </ol>	1962-65 1956-59 1962-65 1957-60 1966-69 1972-74 1966-69 1988-92 1968-71 2000-02 1998-01 1973-76 2006-09 1959-62	16.7 14.3 13.3 12.4 11.6 11.5 11.1 10.4 10.0 9.8 9.8 9.6 9.3
<ol> <li>Walter Sahm</li> <li>Tom Hawkins</li> <li>Ron Reed</li> <li>Michael Graney</li> <li>Robert Whitmore</li> <li>John Shumate</li> <li>Bob Arnzen</li> <li>LaPhonso Ellis</li> <li>Collis Jones</li> <li>Ryan Humphrey</li> <li>Troy Murphy         Adrian Dantley</li> <li>Luke Harangody</li> <li>Armand Reo</li> </ol> ASSISTS <ol> <li>Chris Thomas</li> <li>David Rivers</li> <li>Tim Singleton</li> <li>Tory Jackson</li> <li>Martin Ingelsby</li> </ol>	1962-65 1956-59 1962-65 1957-60 1966-69 1972-74 1966-69 1988-92 1968-71 2000-02 1998-01 1973-76 2006-09 1959-62 2001-05 1984-88 1987-91 2006-09 1997-01	16.7 14.3 13.3 12.4 11.6 11.5 11.1 10.4 10.0 9.8 9.8 9.6 9.3
<ol> <li>Walter Sahm</li> <li>Tom Hawkins</li> <li>Ron Reed</li> <li>Michael Graney</li> <li>Robert Whitmore</li> <li>John Shumate</li> <li>Bob Arnzen</li> <li>LaPhonso Ellis</li> <li>Collis Jones</li> <li>Ryan Humphrey</li> <li>Troy Murphy         Adrian Dantley</li> <li>Luke Harangody</li> <li>Armand Reo</li> </ol> ASSISTS <ol> <li>Chris Thomas</li> <li>David Rivers</li> <li>Tim Singleton</li> <li>Tory Jackson</li> <li>Martin Ingelsby</li> <li>Elmer Bennett</li> </ol>	1962-65 1956-59 1962-65 1957-60 1966-69 1972-74 1966-69 1988-92 1968-71 2000-02 1998-01 1973-76 <b>2006-09</b> 1959-62 2001-05 1984-88 1987-91 <b>2006-09</b> 1997-01 1988-92	16.7 14.3 13.3 12.4 11.6 11.5 11.1 10.4 10.0 9.8 9.8 9.6 9.3
<ol> <li>Walter Sahm</li> <li>Tom Hawkins</li> <li>Ron Reed</li> <li>Michael Graney</li> <li>Robert Whitmore</li> <li>John Shumate</li> <li>Bob Arnzen</li> <li>LaPhonso Ellis</li> <li>Collis Jones</li> <li>Ryan Humphrey</li> <li>Troy Murphy         Adrian Dantley</li> <li>Luke Harangody</li> <li>Armand Reo</li> </ol> ASSISTS <ol> <li>Chris Thomas</li> <li>David Rivers</li> <li>Tim Singleton</li> <li>Tory Jackson</li> <li>Martin Ingelsby</li> <li>Elmer Bennett</li> <li>Rich Branning</li> </ol>	1962-65 1956-59 1962-65 1957-60 1966-69 1972-74 1966-69 1988-92 1968-71 2000-02 1998-01 1973-76 2006-09 1959-62 2001-05 1984-88 1987-91 2006-09 1997-01	16.7 14.3 13.3 12.4 11.6 11.5 11.1 10.4 10.0 9.8 9.8 9.6 9.3
<ol> <li>Walter Sahm</li> <li>Tom Hawkins</li> <li>Ron Reed</li> <li>Michael Graney</li> <li>Robert Whitmore</li> <li>John Shumate</li> <li>Bob Arnzen</li> <li>LaPhonso Ellis</li> <li>Collis Jones</li> <li>Ryan Humphrey</li> <li>Troy Murphy         Adrian Dantley</li> <li>Luke Harangody</li> <li>Armand Reo</li> </ol> ASSISTS <ol> <li>Chris Thomas</li> <li>David Rivers</li> <li>Tim Singleton</li> <li>Tory Jackson</li> <li>Martin Ingelsby</li> <li>Elmer Bennett</li> </ol>	1962-65 1956-59 1962-65 1957-60 1966-69 1972-74 1966-69 1988-92 1968-71 2000-02 1998-01 1973-76 <b>2006-09</b> 1959-62 2001-05 1984-88 1987-91 <b>2006-09</b> 1997-01 1988-92 1976-80	16.7 14.3 13.3 12.4 11.6 11.5 11.1 10.4 10.0 9.8 9.8 9.6 9.3  833 586 549 529 526 516 466
<ol> <li>Walter Sahm</li> <li>Tom Hawkins</li> <li>Ron Reed</li> <li>Michael Graney</li> <li>Robert Whitmore</li> <li>John Shumate</li> <li>Bob Arnzen</li> <li>LaPhonso Ellis</li> <li>Collis Jones</li> <li>Ryan Humphrey</li> <li>Troy Murphy         Adrian Dantley</li> <li>Luke Harangody</li> <li>Armand Reo</li> </ol> ASSISTS <ol> <li>Chris Thomas</li> <li>David Rivers</li> <li>Tim Singleton</li> <li>Tory Jackson</li> <li>Martin Ingelsby</li> <li>Elmer Bennett</li> <li>Rich Branning</li> <li>Chris Quinn</li> </ol>	1962-65 1956-59 1962-65 1957-60 1966-69 1972-74 1966-69 1988-92 1968-71 2000-02 1998-01 1973-76 2006-09 1959-62  2001-05 1984-88 1987-91 2006-09 1997-01 1988-92 1976-80 2002-06	16.7 14.3 13.3 12.4 11.6 11.5 11.1 10.4 10.0 9.8 9.8 9.6 9.3  833 586 549 529 526 516 466 428



ASSISTS AVERAGE		
1. Chris Thomas	2001-05	6.5
2. Doug Gottlieb	1995-96	5.7
3. Jackie Meehan	1968-71	5.3
4. Tory Jackson	2006-09	5.1
5. David Rivers	1984-88	5.0
6. Tim Singleton	1987-91	4.9
7. Martin Ingelsby	1997-01	4.3
8. Elmer Bennett	1988-92	4.2
9. Rich Branning	1976-80	4.1
10. John Paxson	1979-83	3.7
10. John Faxson	1979-03	3./
<b>BLOCKED SHOTS</b>		
1. Jordan Cornette	2001-05	201
2. LaPhonso Ellis	1988-92	200
3. Ryan Humphrey	2000-02	166
4. Torin Francis	2002-06	157
5. Troy Murphy	1998-91	126
6. Rob Kurz	2004-08	122
7. Matt Gotsch	1993-97	97
8. Phil Hickey	1995-99	84
9. Luke Harangody	2006-09	79
3. Lune Harangouy	2000 03	, ,
<b>BLOCKED SHOT AVE</b>	RAGE	
<ol> <li>Ryan Humphrey</li> </ol>	2000-02	2.8
<ol><li>LaPhonso Ellis</li></ol>	1988-92	2.1
<ol><li>Jordan Cornette</li></ol>	2001-04	1.6
4. Torin Francis	2002-05	1.4
5. Troy Murphy	1998-01	1.3
6. Rob Kurz	2004-08	1.1
7. Matt Gotsch	1993-97	1.0
8. Phil Hickey	1995-99	0.8
9. Luke Harangody	2006-08	0.7
Tracy Jackson	1977-81	0.7
CTEALC		
STEALS  1. Chris Thomas	2001-05	244
2. David Graves	1998-02	
3. David Rivers		202
	1984-88	201
4. Tory Jackson	<b>2006-09</b> 2002-06	<b>166</b>
5. Chris Quinn		155 153
6. Elmer Bennett	1988-92	152
7. Ryan Hoover	1992-96	145
8. Tim Singleton	1987-91	144
9. Martin Ingelsby	1997-01	136
10. John Paxson	1979-83	133
STEALS AVERAGE		
1. Chris Thomas	2001-04	1.9
2. David Rivers	1984-88	1.7
3. Tory Jackson	2006-09	1.6
David Graves	1998-02	1.6
5. Doug Gottlieb	1995-96	1.3
Ryan Hoover	1992-96	1.3
Chris Quinn	2002-05	1.3
Tim Singleton	1987-91	1.3
Bill Hanzlik	1976-80	1.3
	-	

#### Miscellaneous Irish Stats...

Luke Harangody	89
Tory Jackson	41
D	20 /

Ben Hansbrough 28 (3 at Notre Dame)

Jonathan Peoples 4
Tim Abromaitis 3
Tyrone Nash 2

#### **Career Games With 30-Plus Points**

Luke Harangody 9

#### **Career Games With 20-Plus Points**

Luke Harangody 48 Tory Jackson 3

#### **Career Games With 20-Plus Rebounds**

Luke Harangody 1

#### **Career Games With 10-Plus Rebounds**

Luke Harangody 53 Tory Jackson 1 Tyrone Nash 1

#### **Career Games With 10-Plus Assists**

Tory Jackson 6

#### **Career Double-Doubles**

**Tory Jackson** Scoring

Assists

Steals

**Blocks** 

**Blocks** 

Scoring Assists

Rebounds

**Tyrone Nash** Steals

Rebounding

Ben Hansbrough

Luke Harangody 51 Tory Jackson 3

5

78

53

3 9

5

5 2

#### Number of Career Games ... Led Irish In

Tim Abromai	tis	Jonathan Peoples	6
Blocks	1	Steals	9
		Assists	3
Luke Harang	ody	Blocks	4
Scoring	54		
Rebounds	61	Carleton Scott	
Blocks	33	Blocks	2
Steals	13	E TI CI (' '	
Assists	5	Free-Throw Shooting in	1

## Free-Throw Shooting in Final Five Minutes and Overtime:

Tim Abromaitis	0-0 (.000)
Tim Andree	0-0 (.000)
Joey Brooks	0-0 (.000)
Mike Broghammer	1-2 (.500)
Jack Cooley	0-0 (.000)
Luke Harangody	4-4 (1.000)
Ben Hansbrough	2-2 (.000)
Tory Jackson	0-0 (.000)
Tom Knight	0-0 (.000)
Tom Kopko	0-0 (.000)
Tyrone Nash	0-0 (.000)
Jonathan Peoples	0-0 (.000)
Carleton Scott	0-0 (.000)
Total	7-8 (.875)
Opponents	3-6 (.500)

#### **Notre Dame Highs and Lows Under Mike Brey**

Notre Dame Highs and Lows Under Mike Brey
Notre Dame – Team Game Highs (1st Half)
Points
Field Goals Made24 vs. IPFW (11/10/06)*
24 vs. Syracuse (1/30/07)
Field Goals Attempted
43 vs. Syracuse (1/30/07)
Field Goal Percentage72.0% (18-25) vs. Northern Illinois (12/8/07)*
3 PT Field Goals Made 14 vs. South Dakota (12/2/08)*
3 PT Field Goals Attempted23 vs. South Dakota (12/2/08)*
3 PT Field Goals Percentage80.0% (8-10) vs. Eastern Michigan
(12/1/07)*
Free Throws Made13 vs. Northern Illinois (12/8/07)*
Free Throws Attempted20 vs. Northern Illinois (12/8/07)*
Free Throw Percentage
Total Rebounds
Offensive Rebounds
Delensive Repounds24 vs. Northern Illinois (12/6/07)*
Assists
Blocked Shots
Turnovers
Fouls
1001311 v3. v111010va (170703 )
Notre Dame – Team Game Highs (2nd Half)
Points
Field Goals Made
Field Goals Attempted
Field Goal Percentage
3 PT Field Goals Made
3 PT Field Goals Attempted
3 PT Field Goals Percentage . 75.0% (6-8) vs. Connecticut (2/21/05)
Free Throws Made
Free Throws Attempted
Free Throw Percentage
Total Rebounds 34 vs. Seton Hall (1/8/01)
Offensive Rebounds
Assists
Steals
Blocked Shots
Turnovers
13 vs. Marquette (1/12/08)
13 vs. Marquette (1/12/08) Fouls
Notre Dame – Team Game Highs (Total)
Points
Field Goals Made
Field Goals Attempted
Field Goal Percentage 66.7% (34-51) vs. Pittsburgh (1/30/02)* 3 PT Field Goals Made
3 PT Field Goals Attempted
3 PT Field Goals Percentage 72.7% (16-22) vs.Loyola Chicago
(11/22/00)*#
Free Throws Made
Free Throws Attempted45 vs. Columbia (12/23/05)*
Free Throw Percentage100% (5-5) vs. Illinois (3/22/03)
100% (19-19) vs. Villanova (1/8/05)#*
Total Rebounds
Offensive Rebounds
Defensive Rebounds41 vs. Northern Illinois (12/8/07)*
Assists
Steals26 vs. New Hampshire (11/16/01)*#
Blocked Shots
Turnovers
Turnovers

Notre Dame – Team Game Lows (1st Half)
Points
Field Goals Attempted
Field Goal Percentage 18.8% (6-32) vs. Connecticut (2/21/04) 3 PT Field Goals Made 0 vs. West Virginia (1/7/04)
3 PT Field Goals Made
3 PT Field Goals Attempted
0.0% (0-1) vs. West Virginia (17/704)*
0.0% (0-10) vs. Michigan (12/3/05)* Free Throws Made
Free Throws Attempted
Free Throw Percentage0.0% on seven occasions
Total Rebounds
Offensive Rebounds
Defensive Rebounds
Assists
Blocked Shots
Turnovers
1 vs. Brown (12/29/07)*
1 vs. Brown (12/29/07)* Fouls
Notre Dame – Team Game Lows (2nd Half)
Points
Field Goals Made 6 vs. Purdue (3/17/04)*
6 vs. Harvard (11/19/04)*
Field Goals Attempted
19 vs. West Virginia (1/9/07)* Field Goal Percentage 21.4% (6-28) vs. Harvard (11/19/04)*
3 PT Field Goals Made 0 vs. Loyola Marymount (11/22/08)
3 PT Field Goals Attempted 3 vs. Loyola Marymount (11/22/08)
3 vs. Indiana (12/8/04)
3 PT Field Goals Percentage 0.0% (0-6) vs. Providence(1/31/08)*
Free Throws Made
Free Throws Attempted
Free Throw Percentage
Total Rebounds
Offensive Rebounds
Defensive Rebounds
Assists
Steals
Blocked Shots
Fouls
Notre Dame – Team Game Lows (Total)
Points
13 vs. Washington State (3/22/08)
Field Goal Percentage 24.5% (13-53) vs. Washington State (3/22/08) 3 PT Field Goals Made
3 PT Field Goals Made 1 vs. Pittsburgh (2/3/01)
3 PT Field Goals Attempted
3 PT Field Goals Percentage
Free Throws Attempted
4 vs. Connecticut (1/24/09)*
Free Throw Percentage 20.0% (1-5) vs. Connecticut (2/28/09)
Total Rebounds
Offensive Rebounds
Defensive Rebounds
Assists
Blocked Shots 0 on four occasions
Turnovers
Fouls

<sup>\*</sup> Indicates game played at the Joyce Center, Notre Dame, Ind. # Indicates school record



#### Opponent Highs and Lows Under Mike Brey

Opponent riighs and	Lows Officer Mike Brey
Opponent – Team Game Highs (	
	53, Arizona (3/27/03)
	23, Arizona (3/27/03)
	44, Georgetown (3/4/01)*
	60.7% (17-28), UCLA (2/7/09)
3 PT Field Goals Made	9, Syracuse (1/11/06)*
	9, Lehigh (11/27/06)*
3 PT Field Goals Attempted	19, Syracuse (1/11/06)*
3 PT Field Goal Percentage	81.8% (9-11), Lehigh (11/26/06)*
Free Throws Made	14, Sacred Heart (11/18/00)*
	19, Sacred Heart (11/18/00)*
	100.0%, on 12 occasions
	33, Connecticut (2/21/04)
	16, Northern Illinois (11/24/03)*
	21, on five occasions
	14, Arizona (3/27/03)
5.0013	9, Marquette (1/12/08)
Blocked Shots	
	16, Loyola (Chicago) (11/22/00)*
	16, Edyola (Chicago) (11/22/00)
Tours	10, Rutgers (2/14/01)
Opponent – Team Game Highs (	(2nd Half)
	68, Georgetown (4 OT) (2/9/02)
	21, Syracuse (2/24/08)*
	49, Syracuse (2/24/08)*
Field Goal Percentage 68	.2% (15-22), American (12/21/03)*
3 PT Field Goals Made	9, Texas (12/8/02)
3 PT Field Goals Attempted	22, Tennessee Tech (12/17/00)*
3 PT Field Goal Percentage	. 100.0% (3-3), Seton Hall (2/5/03)
	24, Pittsburgh (2 OT) (1/4/06)
	39, Pittsburgh (2 OT) (1/4/06)
Froe Throw Percentage	
Total Pohounds	38, Georgetown (4 OT) (2/9/02)
	16, Syracuse (2/24/08)*
	27, Georgetown (4 OT) (2/9/02)
	19, Pittsburgh (2 OT) (1/4/06)
	11, Georgetown (4 OT) (2/9/02)
	15, New Hampshire (11/16/01)*
	20, Seton Hall (2/18/06)
Tours	20, Seton Han (2/16/00)
Opponent – Team Game Highs (	Total)
Points	111, Georgetown (4 OT) (2/9/02)
	41, Syracuse (3/4/03)*
	82, Syracuse (2/24/08)*
	.0% (29-46), American (12/21/03)*
	14, Texas (12/7/02)
	14, Lehigh (11/27/06)*
3 PT Field Goals Attempted	35, Tennessee Tech (12/17/00) *
	73.7% (14-19), Lehigh (11/27/06)*
	31, Cincinnati (2/4/09)
	46, Pittsburgh (2 OT) (1/4/06)
	tt.) 100%, West Virginia (8-8)
	(2/2/00)*
	%, Savannah State (8-8) (12/22/08)*
	27, Loyola (Chicago) (11/22/00)*
	30, Pittsburgh (2 OT) (1/4/06)
	19, Connecticut (OT) (2/21/06)
	30, New Hampshire (11/16/01)*
2000 10 N / D N / D	

Opponent – Team Game Lows (1st Half)
Points
Field Goals Made
Field Goals Attempted
Field Goal Percentage
3 PT Field Goals Made0, on 10 occasions
3 PT Field Goals Attempted
3 PT Field Goal Percentage0.0%, on 10 occasions
Free Throws Made0, on 23 occasions
Free Throws Attempted0, on 13 occasions
Free Throw Percentage
Total Rebounds
Offensive Rebounds
Defensive Rebounds
Assists
Steals
Blocked Shots
Turnovers
Fouls
Opponent – Team Game Lows (2nd Half)
Points
Field Goals Made
Field Goals Attempted
Field Goal Percentage 13.0% (3-23), Monmouth (11/16/07)
3 PT Field Goals Made
3 PT Field Goals Attempted
3 PT Field Goal Percentage
Free Throws Made
Free Throws Attempted
Free Throw Percentage 0.0% (0-1), Monmouth (1/25/01)
Total Rebounds
Offensive Rebounds
Defensive Rebounds3, Virginia Tech (2/22/03)*
Assists
Steals
Blocked Shots
Turnovers
Fouls4, on four occasions
Opponent Team Come Love (Total)
Opponent – Team Game Lows (Total) Points
Field Goals Made
Field Goals Attempted
Field Goal Percentage 21.1% (12-57), Bucknell (11/22/02)*
3 PT Field Goals Made
3 PT Field Goals Attempted
3 PT Field Goal Percentage5.9% (1-17), Cincinnati (11/24/00)
Free Throws Made
Free Throws Attempted
Free Throw Percentage 0.0% (0-0), Charleston Southern (11/26/04)*
Total Rebounds
Offensive Rebounds
3, West Virginia (2/1/06)
Defensive Rebounds13, Fordham (12/28/05)*
13, Winston-Salem St. (11/29/06)
Assists
Steals
1, Eastern Michigan (12/1/07)*
Blocked Shots
Turnovers
Fouls
/. Connecticul (2/28/09)

<sup>\*</sup> Indicates game played at the Joyce Center, Notre Dame, Ind.



#### Notre Dame Highs and Lows in a BIG EAST Game

Notre Dame – BIG EAST Team Game Highs (1st Half)
<i>g</i> · ( · · · · ,
Points
Field Goals Made24 vs. Syracuse (1/30/07
Field Goals Attempted43 vs. Syracuse (1/30/07
Field Goal Percentage 67.7% (21-31) vs. Pittsburgh (1/30/02)
3 PT Field Goals Made 11 vs. Pittsburgh (1/31/09
3 PT Field Goals Attempted
3 PT Field Goals Percentage 70.0% (7-10) vs. West Virginia (2/1/06
Free Throws Made
Free Throws Attempted
Free Throw Percentage
Total Rebounds
Offensive Rebounds
Defensive Rebounds
Assists
ASSISIS
Steals
Blocked Shots
7 vs. West Virginia (1/19/05
Turnovers
Fouls
N ( D DICEACTE C III I (0 III I)
Notre Dame – BIG EAST Team Game Highs (2nd Half) Points
Field Goals Made
Field Goals Attempted
Field Goal Percentage
3 PT Field Goals Made
3 PT Field Godls Middle
3 PT Field Goals Attempted
3 PT Fleid Goals Percentage / 1.4% (6-8) vs. Connecticut (2/21/05
Free Throws Made
Free Throws Attempted
Free Throw Percentage 100.0% (13-13) vs. Villanova (1/8/05)
100.0% (4-4) vs. Marquette (1/26/09) <sup>2</sup>
Total Rebounds
Offensive Rebounds
Defensive Rebounds27 vs. Georgetown (3/4/04)
Assists
Steals 6 vs. Villanova (1/17/07
Blocked Shots4 on three occasions
Turnovers
Turnovers

*Indicates game played at t	he Joyce	Center,	Notre I	Dame, i	Ind.
#Indicates school record	,				

N. A. D. DIGGISTT C. J. (4.411.10
Notre Dame – BIG EAST Team Game Lows (1st Half)
Points
Field Goals Attempted
Field Goal Percentage 18.8% (6-32) vs. Connecticut (2/21/04)
3 PT Field Goals Made 0 vs West Virginia (1/7/04)
0 vs. Connecticut (1/12/99)
3 PT Field Goals Attempted5 on three occasions
3 PT Field Goals Percentage 8.3% (1-12) vs. Providence (1/21/03)
Free Throws Made
Free Throws Attempted 0 on six occasions
Free Throw Percentage
Total Rebounds
Offensive Rebounds
Defensive Rebounds
Assists
Blocked Shots
Turnovers
Fouls
2 vs. vvest viiginia (2/10/05)
Notre Dame – BIG EAST Team Game Lows (2nd Half)
Points
Field Goals Made7 vs. Syracuse (1/10/05)
Field Goals Attempted19 vs. Georgetown (2/16/05)*
19 vs. West Virgnia (1/9/07)*
Field Goal Percentage28.0% (7-25) vs. Syracuse (1/10/05)
3 PT Field Goals Made
0 vs. Providence (1/31/08)*
3 PT Field Goals Attempted
3 PT Field Goals Percentage 0.0% (0-6) vs. Providence(1/31/08)*
Free Throws Made
Free Throws Attempted
Free Throw Percentage
Total Rebounds
Defensive Rebounds
Assists
Steals
Blocked Shots
Turnovers
Fouls
Notre Dame – BIG EAST Team Game Lows (Total)
Points
Field Goals Made
Field Goals Attempted
3 PT Field Goals Made
3 PT Field Goals Attempted
3 PT Field Goals Percentage
Free Throws Made
Free Throws Attempted
4 vs. Connecticut (1/24/09)*
Free Throw Percentage 20.0% (1-5) vs. Connecticut (2/28/09)
Total Rebounds
Offensive Rebounds4 vs. Pittsburgh (2/9/03)*
Defensive Rebounds
Assists
7 vs. Pittsburgh (3/8/01)
Steals
Blocked Shots 0 vs. Georgetown (1/6/07)
Turnovers
4 vs. Connecticut (OT) (2/21/06)
Fouls 6 vs. West Virginia (1/7/04)*

<sup>\*</sup>Indicates game played at the Joyce Center, Notre Dame, Ind. #Indicates school record



#### Opponent Highs and Lows in a BIG EAST Game

Opponent – BIG EAST Team Game High (1st Half)
Points
Field Goals Made
Field Goals Attempted44, Georgetown (3/4/01)*
Field Goal Percentage65.2% (15-23), Providence (2/21/96)*
3 PT Field Goals Made9 on three occasions
3 PT Field Goals Attempted
19, Syracuse (1/11/06)*
3 PT Field Goals Percentage 100.0% (5-5), Connecticut (2/8/97)*
Free Throws Made21, Connecticut (1/12/99)
Free Throws Attempted23, Connecticut (1/12/99)
Free Throw Percentage100.0% on five occasions
Total Rebounds33, Connecticut (2/21/04)
Offensive Rebounds14, Georgetown (3/8/03)
Defensive Rebounds21, on three occasions
Assists
Steals
Blocked Shots
Turnovers
Fouls
Opponent BIC EAST Team Came High (2nd Half)

Opponent – BIG EAST leam Gam	e High (2nd Halt)
Points	68, Georgetown (2/9/02)
Field Goals Made	
Field Goals Attempted	
Field Goal Percentage 66	o.7 % (20-30), Pittsburgh (3/5/05)*
3 PT Field Goals Made	
3 PT Field Goals Attempted	20, Miami (2/23/02)
3 PT Field Goals Percentage 83.	3% (5-6), Boston College (3/1/97)
Free Throws Made	
Free Throws Attempted	39, Pittsburgh (1/4/06)
Free Throw Percentage1	100.0% (14-14), Miami (1/28/00)*
Total Rebounds	31, Syracuse (2/24/08)*
Offensive Rebounds	16, Syracuse (2/24/08)*
Defensive Rebounds	
Assists	19, Pittsburgh (1/4/06)
Steals	
Blocked Shots	
	6, Connecticut (1/5/08)*
Turnovers	
Fouls	20, Seton Hall (2/18/06)

Opponent – BIG EAST Team Ga	me High (Total)
	111, Georgetown (2/9/02)
Field Goals Made	41, Syracuse (3/4/03)*
Field Goals Attempted	87, Georgetown (1/7/97)
Field Goal Percentage	56.5% (34-60), Syracuse (1/17/04)*
3 PT Field Goals Made	14, Syracuse (1/16/00)
3 PT Field Goals Attempted	36, Boston College (1/2/00)*
3 PT Field Goals Percentage	71.4% (5-7), Seton Hall (2/5/03)
Free Throws Made	32, Connecticut (1/12/99)
Free Throws Attempted	
Free Throw Percentage	94.4% (17-18), Miami (1/25/00)*
	59, Connecticut (2/21/04)
Offensive Rebounds	32, Georgetown (1/7/97)
Defensive Rebounds	
Assists	30, Pittsburgh (1/4/06)
Steals	24, Georgetown (2/10/99)*
	19, Connecticut (OT) (2/21/06)
	23, Villanova (1/6/02)*

Opponent – BIG EAST Team Gar	ne Lows (1st Half)
Points	
Field Goals Made	
Field Goals Attempted	
Field Goal Percentage	21.9% (7-32). Syracuse (3/4/03)*
3 PT Field Goals Made	0 on eight occasions
3 PT Field Goals Attempted	
3 PT Fleid Goals Percentage	0.0% on three occasions
Free Inrows Made	0 on seven occasions
Free Inrows Attempted	
Free Inrow Percentage	
lotal Rebounds	10, West Virginia (2/1/06)
Offensive Rebounds	
Defensive Rebounds	
A:-(-	7, West Virginia (1/3/08)*
ASSISTS	
	0 on four occasions
Turnovers	
FOUIS	1, DePaul (12/31/08)
Opponent BIC EAST Team Con	no Louis (2nd Holf)
Opponent – BIG EAST Team Gar	21, Rutgers (1/14/03)*
Field Coals Made	5, West Virginia (1/9/02)
Field Coals Made	
Field Goal Parameters	17, BOSION COILEGE (1/9/96)
2 DT Field Cools Made	22.7%, West Virginia (1/9/02)
3 PT Field Goals Made	
3 PT Field Goals Attempted	
5 PT Field Goals Percentage	.0.0% (0-3), Connecticut (2/26/01)
Free Inrows Made	
For a Thomas of Attainment and	0, St. John's (1/23/07) 0, Pittsburgh (1/29/97)
Free Inrows Attempted	
F Th D	0, St. John's (1/23/07)
Free Inrow Percentage	0.0% (0-0), Pittsburgh (1/29/97)
Total Dalaguada	0.0% (0-0), St. John's (1/23/07) 9, West Virginia (3/10/04)
iotai Rebounds	
Offensive Rehaunde	9, Virginia Tech (2/22/03)* 1, West Virginia (3/10/04)
Defensive Rebounds	3, Virginia Tech (2/22/03)*
ASSISIS	
Placked Chate	
Turnovers	
turnovers	0, West Virginia (3/10/04) 0, Pittsburgh (1/31/09)
Fouls	
rouis	2, Connecticut (2/21/05)
Opponent – BIG EAST Team Ga	mo Louis (Total)
	17, Rutgers (1/20/96) *
rield Goals Made	17, Rutgers (1/20/96)
Field Goals Attempted	
Field Goals Attempted	
Field Goals Attempted	1. Georgetown (2/7/98)
3 PT Field Goals Made	
3 PT Field Goals Made 3 PT Field Goals Attempted	1, Georgetown (2/7/98) 1, South Florida (2/15/06)* 7, Seton Hall (2/5/03)
3 PT Field Goals Made	1, Georgetown (2/7/98) 1, South Florida (2/15/06)* 7, Seton Hall (2/5/03) 9.5% (2-21), Seton Hall (2/6/99)
3 PT Field Goals Made 3 PT Field Goals Attempted 3 PT Field Goals Percentage Free Throws Made	1, Georgetown (2/7/98) 1, South Florida (2/15/06)* 7, Seton Hall (2/5/03) 9.5% (2-21), Seton Hall (2/6/99) 
3 PT Field Goals Made	



<sup>\*</sup> Indicates game played at the Joyce Center, Notre Dame, Ind.

#### The Last Time ...

Notre Dame recorded a	
30-Point winwas on 2/12/09	9 - ND 90, Louisville 57 (33 points)*
40-Point win	08, Northern Illinois 62 (46 points)*
50-Point winwas on 12/2	8/06 - ND 101, Rider 51 (50 points)
30-Point loss	9 - ND 62, Villanova 93 (31 points)*
Notre Dame shot	
60% on FGs	nois (ND 108 - Northern Illinois 62)
65% on FGs	
90% on FTs	orgetown (ND 73 - Georgetown 67)*
	agetown (142 / 3 Georgetown 6/)
Notre Dame	44/04/05 1 4/5/00/40 1 1 1
Won 10 games in a rowwas fro Won 15 games in a rowwas fro	m 11/24/0/ thru 1/5/08 (10 straight)
Won 15 games in a row	m 12/31/53 thru 3/9/54 (18 straight)
Won 20 games in a row	never
Lost 5 games in a row	2/21/09 (ND 103 Providence 84)
- Scored 100 points on the roadwas or	1 2/21/09 (ND 103 - Providence 84)
- Scored 100 points at a neutral site	77) (NCAA First Round Tulsa OK)
- Scored 100 points and lost was on 3/20/71 (ND 106 - Houston 119) (NCAA	Regional Semi-finals at Wichita, KS)
Allowed 100 points	olina (ND 87 – North Carolina 102)
Scored less than 50 pointswas on 3/22/08 vs. Washington 9	State (ND 41 - Washington State 61)
Allowed less than 50 points was on 12/22/08 vs. Savannah	State (ND 81 - Savannah State 49)*
Played an Overtime Gamewas on 1/12/09 v	s. Louisville (ND 73 - Louisville 87)
- Played in a Multi-Overtime Game	chigan (ND 87 - Michigan 84 - 2OT)
Won on a "last second" shotwas on 3/19/09 vs. New Mexico (ND 70 - Pittsburg	h 68 - Tory Jackson layup at 00:02)*
Had 5 double figure scorerswas on 11/19/09 vs.Long Beach State (ND 82 – Long Beach St. 62) Luke Harangood	ly 29, Tory Jackson 13, Ben Hansbrough
11,T	im Abromaitis 11, Jonathan Peoples 10*
Had 6 double figure scorers was on 12/14/03 vs. DePaul (ND 82 - DePaul 69) Jordan Cornette 17, Chris Thomas	s 13, Colin Falls 12, Torin Francis 12, Chris
Had 7 double figure scorersHad two double-figure rebounders was on 3/22/08 vs. George Mason (ND 68 - George Mason 50) Zacl	Quinn 12, Rick Cornett 10
Had / double tigure scorers	never
Had two double-figure rebounders . was on 3/22/08 vs. George Mason (ND 68 - George Mason 50) Zaci Had two players with double-doubles was on 2/21/08 vs. Pittsburgh (ND 82 - Pittsburgh 70) Luke Harangod	1 Hillesiand 11, Luke Harangody 14
mad two players with double-doubles was on 2/21/06 vs. Pilisburgh (ND 62 - Pilisburgh 70) Euke malangod	y (25 pts, 12 rebs), fory Jacksoff (16 pts, 15 rebs)*
Had three players with double-doubles	never
Had two 30-point scorers was on 2/18/06 vs. Seton Hall (ND 102 - Seton Hall 9	1) Chris Quinn - 34 Colin Falls - 32
Had two 20-point scorerswas on 2/21/09 vs. Providence (ND 103 - Providence 84) R	van Avers - 28 Kyle McAlarney - 25
Had three 20-point scorerswas on 3/8/07 vs. Syracuse (ND 89 - Syracuse 83) Russell Carter 24	Luke Harangody 20. Colin Falls 23
Made 10 three-point field goals was on 11/16/09 – 12-23 (.522) vs. Saint Fran	icis (PA) (ND 95 – Saint Francis 72)*
Committed 10 turnovers or less	Penn State (ND 59 – Penn State 67)
Committed 5 turnovers or less	State (ND 88 - Delaware State 50)*
Committed 25 turnoverswas on 2/8/00 - 26 turnovers	vs. Villanova (ND 69 - Villanova 86)
Forced 25 turnovers was on 11/16/01 - 30 turnovers vs. New Hamp	oshire (ND 95 - New Hampshire 53)
An Irish player had	
25+ pointswas on 11/19/09 - Luke Harangody (29) vs. Long Beach	State (ND 82 - Long Beach St. 62)*
30+ points	s. Kentucky (ND 77 - Kentucky 67)*
35+ pointswas on 12/2/08 - Ryan Ayers (35) vs. South D	Pakota (ND 102 - South Dakota 76)*
40+ points	s. Louisville (ND 85 - Louisville 90)
15 or more rebounds was on 2/25/09 - Luke Harangody (1	5) vs. Rutgers (ND 70 - Rutgers 65)*
20 rebounds was on 3/22/08 - Luke Harangody (22) vs. Washington 9	State (ND 41 - Washington State 61)
a "double-double" was on 11/19/09 - Luke Harangody (29 pts., 12 rebs.) vs.Long Beac	th State (ND 82 - Long Beach St. 62)
a "triple-double" was on 11/16/01 - Chris Thomas (24 pts, 11 ast, 11 steals) vs. New Hamps	shire (ND 99 - New Hampshire 53)*
20 points and 10 rebounds was on 11/19/09 - Luke Harangody (29 pts., 12 rebs.) vs. Long Beach	State (ND 82 - Long Beach St. 62)*
20 points and 20 rebounds	
10 assists	
10 blocks	hiro (ND 00, Now Hampshire 52)*#
•	inie (ND 33, New Hampshire 33)*#
An opposing player had	
25+ points	t Virginia (ND 62 - West Virginia 74)
30+ points	
35+ pointswas on 2/1/03 - Mike Sweetney (38), Georget	own (ND 93 - Georgetown 92 2O1)
40+ points was on 2/8/87 - Danny Manni	ng (40), Kansas (ND 60 - Kansas 70)
15 rebounds	I State (IND 02 - LONG BEACH St. 62)*
20 rebounds	Penn State (ND 50 - Fillsburgh 93)
a "triple-double" was on 2/21/06 - Marcus Williams (18 pts, 10 rebs, 13 asts) Connec	ticut (ND 74 - Connecticut 75 - $\Omega$ T)
20 points and 10 rebounds	
20 points and 20 rebounds	). Pittsburgh (ND 80 - Pittsburgh 93)
10 assists	rolina (ND 87 - North Carolina 102)
10 blockswas on 1/5/08 - Hasheem Thabeet (10), Cor	nnecticut (ND 73 - Connecticut 67)*
10 steals	
*indicates Notre Dame home game; #school record; @Joyce Center record	

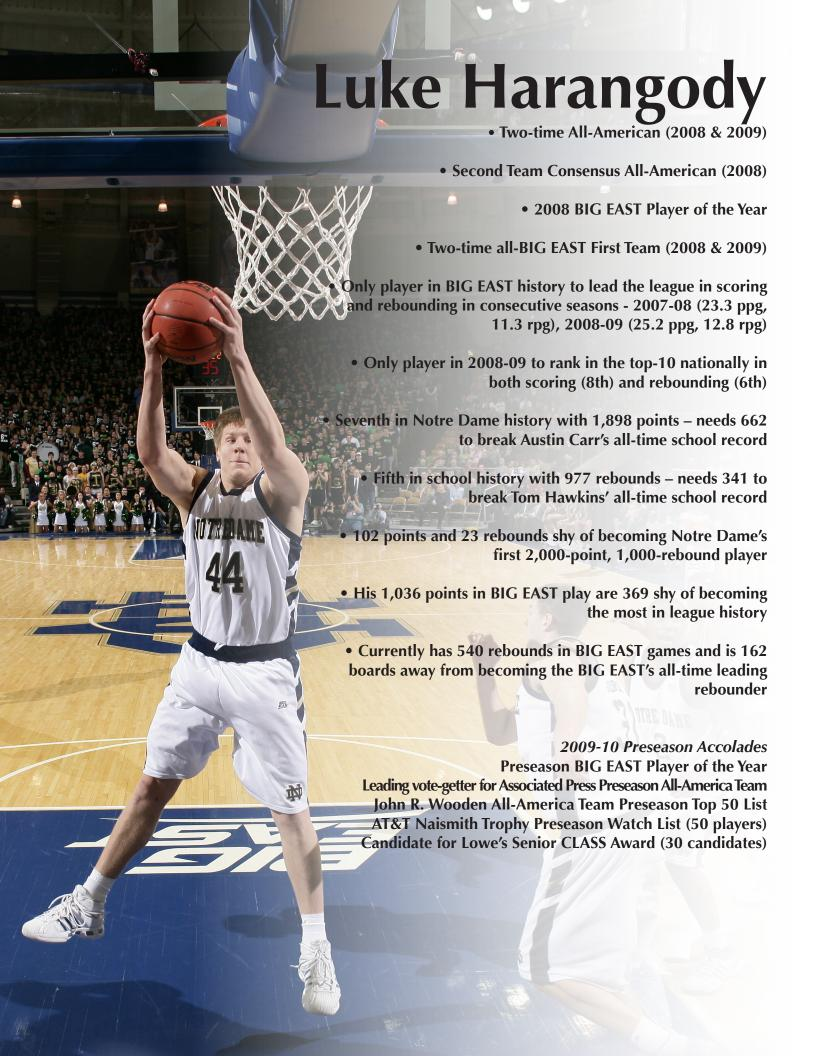


#### The Last Time In A BIG EAST Game...

	una an 2/12/00 NID 00 Lauigyilla E7 /22 nainta\
	was on 2/12/09 - ND 90, Louisville 57 (33 points)neve
	neve
	was on 1/7/99 – ND 62, Villanova 93 (31 point
Notre Dame Chat	
Notre Dame Shot	was on 1/6/01 – 60.8% (31-51) vs. Rutgers (ND 87 - Rutgers 80)
50 /6 Off FGs	was off 1/0/01 = 00.0 /0 (31-31) vs. Ruigets (ND 07 - Ruigets 00)
90% on FTs	was on 1/30/02 – 66.7% (34-51) vs. Pittsburgh (ND 89 - Pittsburgh 76) was on 1/5/09 – 93.8% (15-16) vs. Georgetown (ND 73 - Georgetown 67)
70 70 011 13	33.070 (13 10) V3. George com (12 73 George com
Notre Dame	
Non 10 PIC EAST games in a roy	vwas from 1/26/08 thru 2/9/08 (5 straigh owneve
act F DIC FACT games in a rou	
Scored 100 points	was non 1/12/09 tillu 2/4/09 - (0 straight was on 2/21/09 (ND 103 - Providence 8 <sup>2</sup>
- Scored 100 points on the	road
-Scored 100 points on the r	neutral siteneve
-Scored 100 points and lost	neve
Allowed 100 points	was on 1/17/07 vs. Villanova (ND 87 - Villanova 102
Scored less than 50 points	was on 1/6/07 vs. Georgetown (ND 48 - Georgetown 66
Allowed less than 50 points	was on 3/4/04 vs. Georgetown (ND 61 - Georgetown 48)
Played an Overtime Game	was on 1/12/09 vs. Louisville (ND 73 - Louisville 87 - O1
-Played in a Multi-Overtime	e Game
Non on a "last second" shot	was on 2/9/03 vs. Pittsburgh (ND 66 - Pittsburgh 64 - Torin Francis lavup at 00:00.6)
Had 5 double figure scorers	was on 2/4/09 vs.Cincinnati (ND 83 – Cincinnati 93) Luke Harangody 28, Ryan Ayers 14, Kyle McAlarney 13, Zac
	Hillesland 11, Tory Jackson 1
Had 6 double figure scorers	Hillestand 11, fory Jackson 1neve
∃ad / double figure scorers	neve
Had two double figure rebounde	erswas on 2/21/08 vs. Pittsburgh (ND 82 - Pittsburgh 70) Tory Jackson 13, Luke Harangody 12
Had two players with double-dou	ubles was on 2/21/08 vs. Pittsburgh (ND 82 - Pittsburgh 70) Luke Harangody (23 pts, 12 rebs), Tory Jackson (16 pt
	13 rebs; loublesneve
lad three players with double-d	loublesneve
lad two 30-point scorers	
ad two 20-point scorers	was on 2/21/09 vs. Providence (ND 103 - Providence 84) Ryan Ayers - 28, Kyle McAlarney - 2
ad three 20-point scorers	was on 3/8/07 vs. Syracuse (ND 89 - Syracuse 83) - Russell Carter 24, Luké Harangodý 20, Colin Falls 2
Made 10 three-point field goals.	
Committed To turnovers or less	was on 3/11/09 – 8 turnovers vs. West Virginia (ND 62 - West Virginia 74 was on 2/21/06 - 4 turnovers vs. Connecticut (ND 74 - Connecticut 75 - OT
Committed 25 turnovers	was on 2/8/00 - 26 turnovers vs. Villanova (ND 69 - Villanova 86
	neve
An Irish player had	
25+ points	was on 3/11/09 - Luke Harangody (27) vs. West Virginia (ND 62 - West Virginia 74
25+ points	
25+ points 30+ points 35+ points 40+ points 40+ points 5 or more rebounds 6 "double-double" 7 "triple-double" 80 points and 10 rebounds 10 assists 10 blocks 10 steals 80+ points 80+ point	

Note: Notre Dame began playing as a member of the BIG EAST Conference in 1995-96.
\* indicates Notre Dame home game; @ indicates Joyce Center record; # indicates school record 2009-10 Notre Dame Men's Basketball





### **Harangody Record Watch**

SCORING			_ 8. Donald Royal	1983-87
1. Austin Carr	1968-71	2,560	9. Luke Harangody	2006-09
2. Adrian Dantley	1973-76	2,223	10. Jack Stephens	1952-55
3. Chris Thomas	2001-05	2,195		
4. Pat Garrity	1994-98	2,085	FREE THROWS ATTEM	
<ol><li>David Rivers</li></ol>	1984-88	2,058	1. Adrian Dantley	1973-76
6. Troy Murphy	1998-01	2,011	2. Troy Murphy	1998-01
7. Luke Harangody	2006-09	1,898	3. David Rivers	1984-88
8. Matt Carroll	1999-03	1,850	4. Jack Stephens	1952-55
9. Tom Hawkins	1956-59	1,820	5. Pat Garrity	1994-98
10. David Graves	1998-02	1,746	6. Austin Carr	1968-71
			7. Tom Hawkins	1956-59
SCORING AVERAGE			_   8. Kelly Tripucka	1977-81
1. Austin Carr	1968-71	34.6	9. Donald Royal	1983-87
2. Adrian Dantley	1973-76	25.8	10. Luke Harangody	2006-09
<ol><li>Tom Hawkins</li></ol>	1956-59	23.0	11. Torin Francis	2002-05
4. John Shumate	1972-74	22.6	12. Robert Whitmore	1966-69
5. Troy Murphy	1998-01	21.4		
6. Bob Arnzen	1966-69	20.3	REBOUNDS	
7. Ron Reed	1962-65	18.9	1. Tom Hawkins	1956-59
8. Pat Garrity	1994-98	18.8	2. Walter Sahm	1962-65
Robert Whitmore	1966-69	18.8	3. LaPhonso Ellis	1988-92
10. Larry Sheffield	1962-65	18.7	4. Robert Whitmore	1966-69
11. Luke Harangody	2006-09	18.6	5. Luke Harangody	2006-09
12. David Rivers	1984-88	17.4	6. Bob Arnzen	1966-69
			7. Troy Murphy	1998-01
FIELD GOALS MADE			_ 8. Michael Graney	1957-60
1. Austin Carr	1968-71	1,017	9. Collis Jones	1968-71
<ol><li>Adrian Dantley</li></ol>	1973-76	804	10. Ron Reed	1962-65
3. Pat Garrity	1994-98	748		
4. Luke Harangody	2006-09	718	REBOUNDING AVERA	.GE
<b>4. Luke Harangody</b> 5. Chris Thomas	<b>2006-09</b> 2001-05	<b>718</b> 713	REBOUNDING AVERA  1. Walter Sahm	. <b>GE</b> 1962-65
<ul><li>4. Luke Harangody</li><li>5. Chris Thomas</li><li>6. Tom Hawkins</li></ul>	<b>2006-09</b> 2001-05 1956-59	<b>718</b> 713 710	REBOUNDING AVERA  1. Walter Sahm  2. Tom Hawkins	.GE 1962-65 1956-59
<ul><li>4. Luke Harangody</li><li>5. Chris Thomas</li><li>6. Tom Hawkins</li><li>7. David Rivers</li></ul>	<b>2006-09</b> 2001-05 1956-59 1984-88	<b>718</b> 713 710 704	REBOUNDING AVERA  1. Walter Sahm  2. Tom Hawkins  3. Ron Reed	1962-65 1956-59 1962-65
<ul><li>4. Luke Harangody</li><li>5. Chris Thomas</li><li>6. Tom Hawkins</li><li>7. David Rivers</li><li>8. Troy Murphy</li></ul>	<b>2006-09</b> 2001-05 1956-59 1984-88 1998-01	<b>718</b> 713 710 704 680	REBOUNDING AVERA  1. Walter Sahm 2. Tom Hawkins 3. Ron Reed 4. Michael Graney	1962-65 1956-59 1962-65 1957-60
<ul><li>4. Luke Harangody</li><li>5. Chris Thomas</li><li>6. Tom Hawkins</li><li>7. David Rivers</li><li>8. Troy Murphy</li><li>9. Bob Arnzen</li></ul>	2006-09 2001-05 1956-59 1984-88 1998-01 1966-69	<b>718</b> 713 710 704 680 666	REBOUNDING AVERA  1. Walter Sahm 2. Tom Hawkins 3. Ron Reed 4. Michael Graney 5. Robert Whitmore	1962-65 1956-59 1962-65 1957-60 1966-69
<ul><li>4. Luke Harangody</li><li>5. Chris Thomas</li><li>6. Tom Hawkins</li><li>7. David Rivers</li><li>8. Troy Murphy</li></ul>	<b>2006-09</b> 2001-05 1956-59 1984-88 1998-01	<b>718</b> 713 710 704 680	REBOUNDING AVERA  1. Walter Sahm  2. Tom Hawkins  3. Ron Reed  4. Michael Graney  5. Robert Whitmore  6. John Shumate	1962-65 1956-59 1962-65 1957-60 1966-69 1972-74
<ul><li>4. Luke Harangody</li><li>5. Chris Thomas</li><li>6. Tom Hawkins</li><li>7. David Rivers</li><li>8. Troy Murphy</li><li>9. Bob Arnzen</li><li>10. Kelly Tripucka</li></ul>	2006-09 2001-05 1956-59 1984-88 1998-01 1966-69 1977-81	<b>718</b> 713 710 704 680 666	REBOUNDING AVERA  1. Walter Sahm  2. Tom Hawkins  3. Ron Reed  4. Michael Graney  5. Robert Whitmore  6. John Shumate  7. Bob Arnzen	1962-65 1956-59 1962-65 1957-60 1966-69 1972-74 1966-69
<ul><li>4. Luke Harangody</li><li>5. Chris Thomas</li><li>6. Tom Hawkins</li><li>7. David Rivers</li><li>8. Troy Murphy</li><li>9. Bob Arnzen</li><li>10. Kelly Tripucka</li></ul>	2006-09 2001-05 1956-59 1984-88 1998-01 1966-69 1977-81	718 713 710 704 680 666 629	REBOUNDING AVERA  1. Walter Sahm 2. Tom Hawkins 3. Ron Reed 4. Michael Graney 5. Robert Whitmore 6. John Shumate 7. Bob Arnzen 8. LaPhonso Ellis	1962-65 1956-59 1962-65 1957-60 1966-69 1972-74 1966-69 1988-92
<ul> <li>4. Luke Harangody</li> <li>5. Chris Thomas</li> <li>6. Tom Hawkins</li> <li>7. David Rivers</li> <li>8. Troy Murphy</li> <li>9. Bob Arnzen</li> <li>10. Kelly Tripucka</li> <li>FIELD GOALS ATTEME</li> <li>1. Austin Carr</li> </ul>	2006-09 2001-05 1956-59 1984-88 1998-01 1966-69 1977-81 PTED	718 713 710 704 680 666 629	REBOUNDING AVERA  1. Walter Sahm 2. Tom Hawkins 3. Ron Reed 4. Michael Graney 5. Robert Whitmore 6. John Shumate 7. Bob Arnzen 8. LaPhonso Ellis 9. Collis Jones	1962-65 1956-59 1962-65 1957-60 1966-69 1972-74 1966-69 1988-92 1968-71
<ul> <li>4. Luke Harangody</li> <li>5. Chris Thomas</li> <li>6. Tom Hawkins</li> <li>7. David Rivers</li> <li>8. Troy Murphy</li> <li>9. Bob Arnzen</li> <li>10. Kelly Tripucka</li> <li>FIELD GOALS ATTEME</li> <li>1. Austin Carr</li> <li>2. Chris Thomas</li> </ul>	2006-09 2001-05 1956-59 1984-88 1998-01 1966-69 1977-81 PTED 1968-71 2001-05	718 713 710 704 680 666 629	REBOUNDING AVERA  1. Walter Sahm  2. Tom Hawkins  3. Ron Reed  4. Michael Graney  5. Robert Whitmore  6. John Shumate  7. Bob Arnzen  8. LaPhonso Ellis  9. Collis Jones  10. Ryan Humphrey	1962-65 1956-59 1962-65 1957-60 1966-69 1972-74 1966-69 1988-92 1968-71 2000-02
4. Luke Harangody 5. Chris Thomas 6. Tom Hawkins 7. David Rivers 8. Troy Murphy 9. Bob Arnzen 10. Kelly Tripucka  FIELD GOALS ATTEME 1. Austin Carr 2. Chris Thomas 3. Tom Hawkins	2006-09 2001-05 1956-59 1984-88 1998-01 1966-69 1977-81 PTED 1968-71 2001-05 1956-59	718 713 710 704 680 666 629 1,925 1,863 1,636	REBOUNDING AVERA  1. Walter Sahm  2. Tom Hawkins  3. Ron Reed  4. Michael Graney  5. Robert Whitmore  6. John Shumate  7. Bob Arnzen  8. LaPhonso Ellis  9. Collis Jones  10. Ryan Humphrey  11. Troy Murphy	1962-65 1956-59 1962-65 1957-60 1966-69 1972-74 1966-69 1988-92 1968-71 2000-02 1998-01
<ul> <li>4. Luke Harangody</li> <li>5. Chris Thomas</li> <li>6. Tom Hawkins</li> <li>7. David Rivers</li> <li>8. Troy Murphy</li> <li>9. Bob Arnzen</li> <li>10. Kelly Tripucka</li> <li>FIELD GOALS ATTEME</li> <li>1. Austin Carr</li> <li>2. Chris Thomas</li> <li>3. Tom Hawkins</li> <li>4. David Rivers</li> </ul>	2006-09 2001-05 1956-59 1984-88 1998-01 1966-69 1977-81 PTED 1968-71 2001-05 1956-59 1984-88	718 713 710 704 680 666 629 1,925 1,863 1,636 1,593	REBOUNDING AVERA  1. Walter Sahm 2. Tom Hawkins 3. Ron Reed 4. Michael Graney 5. Robert Whitmore 6. John Shumate 7. Bob Arnzen 8. LaPhonso Ellis 9. Collis Jones 10. Ryan Humphrey 11. Troy Murphy Adrian Dantley	1962-65 1956-59 1962-65 1957-60 1966-69 1972-74 1966-69 1988-92 1968-71 2000-02 1998-01 1973-76
4. Luke Harangody 5. Chris Thomas 6. Tom Hawkins 7. David Rivers 8. Troy Murphy 9. Bob Arnzen 10. Kelly Tripucka  FIELD GOALS ATTEME 1. Austin Carr 2. Chris Thomas 3. Tom Hawkins 4. David Rivers 5. Pat Garrity	2006-09 2001-05 1956-59 1984-88 1998-01 1966-69 1977-81  PTED  1968-71 2001-05 1956-59 1984-88 1994-98	718 713 710 704 680 666 629 1,925 1,863 1,636 1,593 1,534	REBOUNDING AVERA  1. Walter Sahm 2. Tom Hawkins 3. Ron Reed 4. Michael Graney 5. Robert Whitmore 6. John Shumate 7. Bob Arnzen 8. LaPhonso Ellis 9. Collis Jones 10. Ryan Humphrey 11. Troy Murphy Adrian Dantley 13. Luke Harangody	1962-65 1956-59 1962-65 1957-60 1966-69 1972-74 1966-69 1988-92 1968-71 2000-02 1998-01 1973-76 2006-09
4. Luke Harangody 5. Chris Thomas 6. Tom Hawkins 7. David Rivers 8. Troy Murphy 9. Bob Arnzen 10. Kelly Tripucka  FIELD GOALS ATTEME 1. Austin Carr 2. Chris Thomas 3. Tom Hawkins 4. David Rivers 5. Pat Garrity 6. Luke Harangody	2006-09 2001-05 1956-59 1984-88 1998-01 1966-69 1977-81  PTED  1968-71 2001-05 1956-59 1984-88 1994-98 2006-09	718 713 710 704 680 666 629  1,925 1,863 1,636 1,593 1,534 1,514	REBOUNDING AVERA  1. Walter Sahm 2. Tom Hawkins 3. Ron Reed 4. Michael Graney 5. Robert Whitmore 6. John Shumate 7. Bob Arnzen 8. LaPhonso Ellis 9. Collis Jones 10. Ryan Humphrey 11. Troy Murphy Adrian Dantley	1962-65 1956-59 1962-65 1957-60 1966-69 1972-74 1966-69 1988-92 1968-71 2000-02 1998-01 1973-76
4. Luke Harangody 5. Chris Thomas 6. Tom Hawkins 7. David Rivers 8. Troy Murphy 9. Bob Arnzen 10. Kelly Tripucka  FIELD GOALS ATTEME 1. Austin Carr 2. Chris Thomas 3. Tom Hawkins 4. David Rivers 5. Pat Garrity 6. Luke Harangody 7. Adrian Dantley	2006-09 2001-05 1956-59 1984-88 1998-01 1966-69 1977-81  PTED  1968-71 2001-05 1956-59 1984-88 1994-98 2006-09 1973-76	718 713 710 704 680 666 629  1,925 1,863 1,636 1,593 1,534 1,514 1,430	REBOUNDING AVERA  1. Walter Sahm 2. Tom Hawkins 3. Ron Reed 4. Michael Graney 5. Robert Whitmore 6. John Shumate 7. Bob Arnzen 8. LaPhonso Ellis 9. Collis Jones 10. Ryan Humphrey 11. Troy Murphy Adrian Dantley 13. Luke Harangody 14. Armand Reo	1962-65 1956-59 1962-65 1957-60 1966-69 1972-74 1966-69 1988-92 1968-71 2000-02 1998-01 1973-76 2006-09
4. Luke Harangody 5. Chris Thomas 6. Tom Hawkins 7. David Rivers 8. Troy Murphy 9. Bob Arnzen 10. Kelly Tripucka  FIELD GOALS ATTEME 1. Austin Carr 2. Chris Thomas 3. Tom Hawkins 4. David Rivers 5. Pat Garrity 6. Luke Harangody 7. Adrian Dantley 8. Matt Carroll	2006-09 2001-05 1956-59 1984-88 1998-01 1966-69 1977-81  PTED  1968-71 2001-05 1956-59 1984-88 1994-98 2006-09 1973-76 1999-03	718 713 710 704 680 666 629  1,925 1,863 1,636 1,593 1,534 1,514 1,430 1,412	REBOUNDING AVERA  1. Walter Sahm  2. Tom Hawkins  3. Ron Reed  4. Michael Graney  5. Robert Whitmore  6. John Shumate  7. Bob Arnzen  8. LaPhonso Ellis  9. Collis Jones  10. Ryan Humphrey  11. Troy Murphy  Adrian Dantley  13. Luke Harangody  14. Armand Reo  BLOCKED SHOTS	1962-65 1956-59 1962-65 1957-60 1966-69 1972-74 1966-69 1988-92 1968-71 2000-02 1998-01 1973-76 <b>2006-09</b> 1959-62
4. Luke Harangody 5. Chris Thomas 6. Tom Hawkins 7. David Rivers 8. Troy Murphy 9. Bob Arnzen 10. Kelly Tripucka  FIELD GOALS ATTEME 1. Austin Carr 2. Chris Thomas 3. Tom Hawkins 4. David Rivers 5. Pat Garrity 6. Luke Harangody 7. Adrian Dantley 8. Matt Carroll 9. Richard Rosenthal	2006-09 2001-05 1956-59 1984-88 1998-01 1966-69 1977-81  PTED  1968-71 2001-05 1956-59 1984-88 1994-98 2006-09 1973-76 1999-03 1951-54	718 713 710 704 680 666 629  1,925 1,863 1,636 1,593 1,534 1,514 1,430 1,412 1,408	REBOUNDING AVERA  1. Walter Sahm  2. Tom Hawkins  3. Ron Reed  4. Michael Graney  5. Robert Whitmore  6. John Shumate  7. Bob Arnzen  8. LaPhonso Ellis  9. Collis Jones  10. Ryan Humphrey  11. Troy Murphy  Adrian Dantley  13. Luke Harangody  14. Armand Reo  BLOCKED SHOTS  1. Jordan Cornette	1962-65 1956-59 1962-65 1957-60 1966-69 1972-74 1966-69 1988-92 1968-71 2000-02 1998-01 1973-76 2006-09 1959-62
4. Luke Harangody 5. Chris Thomas 6. Tom Hawkins 7. David Rivers 8. Troy Murphy 9. Bob Arnzen 10. Kelly Tripucka  FIELD GOALS ATTEME 1. Austin Carr 2. Chris Thomas 3. Tom Hawkins 4. David Rivers 5. Pat Garrity 6. Luke Harangody 7. Adrian Dantley 8. Matt Carroll	2006-09 2001-05 1956-59 1984-88 1998-01 1966-69 1977-81  PTED  1968-71 2001-05 1956-59 1984-88 1994-98 2006-09 1973-76 1999-03	718 713 710 704 680 666 629  1,925 1,863 1,636 1,593 1,534 1,514 1,430 1,412	REBOUNDING AVERA  1. Walter Sahm 2. Tom Hawkins 3. Ron Reed 4. Michael Graney 5. Robert Whitmore 6. John Shumate 7. Bob Arnzen 8. LaPhonso Ellis 9. Collis Jones 10. Ryan Humphrey 11. Troy Murphy Adrian Dantley 13. Luke Harangody 14. Armand Reo  BLOCKED SHOTS 1. Jordan Cornette 2. LaPhonso Ellis	1962-65 1956-59 1962-65 1957-60 1966-69 1972-74 1966-69 1988-92 1968-71 2000-02 1998-01 1973-76 2006-09 1959-62
4. Luke Harangody 5. Chris Thomas 6. Tom Hawkins 7. David Rivers 8. Troy Murphy 9. Bob Arnzen 10. Kelly Tripucka  FIELD GOALS ATTEME 1. Austin Carr 2. Chris Thomas 3. Tom Hawkins 4. David Rivers 5. Pat Garrity 6. Luke Harangody 7. Adrian Dantley 8. Matt Carroll 9. Richard Rosenthal 10. Bob Arnzen	2006-09 2001-05 1956-59 1984-88 1998-01 1966-69 1977-81  PTED  1968-71 2001-05 1956-59 1984-88 1994-98 2006-09 1973-76 1999-03 1951-54 1966-69	718 713 710 704 680 666 629  1,925 1,863 1,636 1,593 1,534 1,514 1,430 1,412 1,408	REBOUNDING AVERA  1. Walter Sahm 2. Tom Hawkins 3. Ron Reed 4. Michael Graney 5. Robert Whitmore 6. John Shumate 7. Bob Arnzen 8. LaPhonso Ellis 9. Collis Jones 10. Ryan Humphrey 11. Troy Murphy Adrian Dantley 13. Luke Harangody 14. Armand Reo  BLOCKED SHOTS 1. Jordan Cornette 2. LaPhonso Ellis 3. Ryan Humphrey	1962-65 1956-59 1962-65 1957-60 1966-69 1972-74 1966-69 1988-92 1968-71 2000-02 1998-01 1973-76 2006-09 1959-62
4. Luke Harangody 5. Chris Thomas 6. Tom Hawkins 7. David Rivers 8. Troy Murphy 9. Bob Arnzen 10. Kelly Tripucka  FIELD GOALS ATTEME 1. Austin Carr 2. Chris Thomas 3. Tom Hawkins 4. David Rivers 5. Pat Garrity 6. Luke Harangody 7. Adrian Dantley 8. Matt Carroll 9. Richard Rosenthal 10. Bob Arnzen  FREE THROWS MADE	2006-09 2001-05 1956-59 1984-88 1998-01 1966-69 1977-81  PTED  1968-71 2001-05 1956-59 1984-88 1994-98 2006-09 1973-76 1999-03 1951-54 1966-69	718 713 710 704 680 666 629  1,925 1,863 1,636 1,593 1,534 1,514 1,430 1,412 1,408 1,374	REBOUNDING AVERA  1. Walter Sahm 2. Tom Hawkins 3. Ron Reed 4. Michael Graney 5. Robert Whitmore 6. John Shumate 7. Bob Arnzen 8. LaPhonso Ellis 9. Collis Jones 10. Ryan Humphrey 11. Troy Murphy Adrian Dantley 13. Luke Harangody 14. Armand Reo  BLOCKED SHOTS 1. Jordan Cornette 2. LaPhonso Ellis 3. Ryan Humphrey 4. Torin Francis	1962-65 1956-59 1962-65 1957-60 1966-69 1972-74 1966-69 1988-92 1968-71 2000-02 1998-01 1973-76 2006-09 1959-62
4. Luke Harangody 5. Chris Thomas 6. Tom Hawkins 7. David Rivers 8. Troy Murphy 9. Bob Arnzen 10. Kelly Tripucka  FIELD GOALS ATTEME 1. Austin Carr 2. Chris Thomas 3. Tom Hawkins 4. David Rivers 5. Pat Garrity 6. Luke Harangody 7. Adrian Dantley 8. Matt Carroll 9. Richard Rosenthal 10. Bob Arnzen  FREE THROWS MADE 1. Adrian Dantley	2006-09 2001-05 1956-59 1984-88 1998-01 1966-69 1977-81  PTED  1968-71 2001-05 1956-59 1984-88 1994-98 2006-09 1973-76 1999-03 1951-54 1966-69	718 713 710 704 680 666 629  1,925 1,863 1,636 1,593 1,534 1,514 1,430 1,412 1,408 1,374	REBOUNDING AVERA  1. Walter Sahm 2. Tom Hawkins 3. Ron Reed 4. Michael Graney 5. Robert Whitmore 6. John Shumate 7. Bob Arnzen 8. LaPhonso Ellis 9. Collis Jones 10. Ryan Humphrey 11. Troy Murphy Adrian Dantley 13. Luke Harangody 14. Armand Reo  BLOCKED SHOTS 1. Jordan Cornette 2. LaPhonso Ellis 3. Ryan Humphrey 4. Torin Francis 5. Troy Murphy	1962-65 1956-59 1962-65 1957-60 1966-69 1972-74 1966-69 1988-92 1968-71 2000-02 1998-01 1973-76 2006-09 1959-62
4. Luke Harangody 5. Chris Thomas 6. Tom Hawkins 7. David Rivers 8. Troy Murphy 9. Bob Arnzen 10. Kelly Tripucka  FIELD GOALS ATTEMF 1. Austin Carr 2. Chris Thomas 3. Tom Hawkins 4. David Rivers 5. Pat Garrity 6. Luke Harangody 7. Adrian Dantley 8. Matt Carroll 9. Richard Rosenthal 10. Bob Arnzen  FREE THROWS MADE 1. Adrian Dantley 2. Troy Murphy	2006-09 2001-05 1956-59 1984-88 1998-01 1966-69 1977-81  PTED  1968-71 2001-05 1956-59 1984-88 1994-98 2006-09 1973-76 1999-03 1951-54 1966-69	718 713 710 704 680 666 629  1,925 1,863 1,636 1,593 1,534 1,514 1,430 1,412 1,408 1,374  615 587	REBOUNDING AVERA  1. Walter Sahm 2. Tom Hawkins 3. Ron Reed 4. Michael Graney 5. Robert Whitmore 6. John Shumate 7. Bob Arnzen 8. LaPhonso Ellis 9. Collis Jones 10. Ryan Humphrey 11. Troy Murphy Adrian Dantley 13. Luke Harangody 14. Armand Reo  BLOCKED SHOTS 1. Jordan Cornette 2. LaPhonso Ellis 3. Ryan Humphrey 4. Torin Francis 5. Troy Murphy 6. Rob Kurz	1962-65 1956-59 1962-65 1957-60 1966-69 1972-74 1966-69 1988-92 1968-71 2000-02 1998-01 1973-76 2006-09 1959-62 2001-05 1988-92 2000-02 2002-06 1998-91 2004-08
4. Luke Harangody 5. Chris Thomas 6. Tom Hawkins 7. David Rivers 8. Troy Murphy 9. Bob Arnzen 10. Kelly Tripucka  FIELD GOALS ATTEME 1. Austin Carr 2. Chris Thomas 3. Tom Hawkins 4. David Rivers 5. Pat Garrity 6. Luke Harangody 7. Adrian Dantley 8. Matt Carroll 9. Richard Rosenthal 10. Bob Arnzen  FREE THROWS MADE 1. Adrian Dantley 2. Troy Murphy 3. David Rivers	2006-09 2001-05 1956-59 1984-88 1998-01 1966-69 1977-81  PTED  1968-71 2001-05 1956-59 1984-88 1994-98 2006-09 1973-76 1999-03 1951-54 1966-69  1973-76 1998-01 1984-88	718 713 710 704 680 666 629  1,925 1,863 1,636 1,593 1,534 1,514 1,430 1,412 1,408 1,374  615 587 583	REBOUNDING AVERA  1. Walter Sahm 2. Tom Hawkins 3. Ron Reed 4. Michael Graney 5. Robert Whitmore 6. John Shumate 7. Bob Arnzen 8. LaPhonso Ellis 9. Collis Jones 10. Ryan Humphrey 11. Troy Murphy Adrian Dantley 13. Luke Harangody 14. Armand Reo  BLOCKED SHOTS 1. Jordan Cornette 2. LaPhonso Ellis 3. Ryan Humphrey 4. Torin Francis 5. Troy Murphy 6. Rob Kurz 7. Matt Gotsch	1962-65 1956-59 1962-65 1957-60 1966-69 1972-74 1966-69 1988-92 1968-71 2000-02 1998-01 1973-76 2006-09 1959-62 2001-05 1988-92 2000-02 2002-06 1998-91 2004-08 1993-97
4. Luke Harangody 5. Chris Thomas 6. Tom Hawkins 7. David Rivers 8. Troy Murphy 9. Bob Arnzen 10. Kelly Tripucka  FIELD GOALS ATTEME 1. Austin Carr 2. Chris Thomas 3. Tom Hawkins 4. David Rivers 5. Pat Garrity 6. Luke Harangody 7. Adrian Dantley 8. Matt Carroll 9. Richard Rosenthal 10. Bob Arnzen  FREE THROWS MADE 1. Adrian Dantley 2. Troy Murphy 3. David Rivers 4. Austin Carr	2006-09 2001-05 1956-59 1984-88 1998-01 1966-69 1977-81  PTED  1968-71 2001-05 1956-59 1984-88 1994-98 2006-09 1973-76 1999-03 1951-54 1966-69  1973-76 1998-01 1984-88 1968-71	718 713 710 704 680 666 629  1,925 1,863 1,636 1,593 1,534 1,514 1,430 1,412 1,408 1,374  615 587 583 526	REBOUNDING AVERA  1. Walter Sahm 2. Tom Hawkins 3. Ron Reed 4. Michael Graney 5. Robert Whitmore 6. John Shumate 7. Bob Arnzen 8. LaPhonso Ellis 9. Collis Jones 10. Ryan Humphrey 11. Troy Murphy Adrian Dantley 13. Luke Harangody 14. Armand Reo  BLOCKED SHOTS 1. Jordan Cornette 2. LaPhonso Ellis 3. Ryan Humphrey 4. Torin Francis 5. Troy Murphy 6. Rob Kurz 7. Matt Gotsch 8. Phil Hickey	1962-65 1956-59 1962-65 1957-60 1966-69 1972-74 1966-69 1988-92 1968-71 2000-02 1998-01 1973-76 2006-09 1959-62 2001-05 1988-92 2000-02 2002-06 1998-91 2004-08 1993-97 1995-99
4. Luke Harangody 5. Chris Thomas 6. Tom Hawkins 7. David Rivers 8. Troy Murphy 9. Bob Arnzen 10. Kelly Tripucka  FIELD GOALS ATTEME 1. Austin Carr 2. Chris Thomas 3. Tom Hawkins 4. David Rivers 5. Pat Garrity 6. Luke Harangody 7. Adrian Dantley 8. Matt Carroll 9. Richard Rosenthal 10. Bob Arnzen  FREE THROWS MADE 1. Adrian Dantley 2. Troy Murphy 3. David Rivers 4. Austin Carr 5. Pat Garrity	2006-09 2001-05 1956-59 1984-88 1998-01 1966-69 1977-81  PTED  1968-71 2001-05 1956-59 1984-88 1994-98 2006-09 1973-76 1999-03 1951-54 1966-69  1973-76 1998-01 1984-88 1968-71 1994-98	718 713 710 704 680 666 629  1,925 1,863 1,636 1,593 1,534 1,514 1,430 1,412 1,408 1,374  615 587 583 526 489	REBOUNDING AVERA  1. Walter Sahm 2. Tom Hawkins 3. Ron Reed 4. Michael Graney 5. Robert Whitmore 6. John Shumate 7. Bob Arnzen 8. LaPhonso Ellis 9. Collis Jones 10. Ryan Humphrey 11. Troy Murphy Adrian Dantley 13. Luke Harangody 14. Armand Reo  BLOCKED SHOTS 1. Jordan Cornette 2. LaPhonso Ellis 3. Ryan Humphrey 4. Torin Francis 5. Troy Murphy 6. Rob Kurz 7. Matt Gotsch 8. Phil Hickey 9. Luke Harangody	1962-65 1956-59 1962-65 1957-60 1966-69 1972-74 1966-69 1988-92 1968-71 2000-02 1998-01 1973-76 2006-09 1959-62 2001-05 1988-92 2000-02 2002-06 1998-91 2004-08 1993-97 1995-99 2006-09
4. Luke Harangody 5. Chris Thomas 6. Tom Hawkins 7. David Rivers 8. Troy Murphy 9. Bob Arnzen 10. Kelly Tripucka  FIELD GOALS ATTEME 1. Austin Carr 2. Chris Thomas 3. Tom Hawkins 4. David Rivers 5. Pat Garrity 6. Luke Harangody 7. Adrian Dantley 8. Matt Carroll 9. Richard Rosenthal 10. Bob Arnzen  FREE THROWS MADE 1. Adrian Dantley 2. Troy Murphy 3. David Rivers 4. Austin Carr 5. Pat Garrity 6. Chris Thomas	2006-09 2001-05 1956-59 1984-88 1998-01 1966-69 1977-81  PTED  1968-71 2001-05 1956-59 1984-88 1994-98 2006-09 1973-76 1999-03 1951-54 1966-69  1973-76 1998-01 1984-88 1994-98 2001-05	718 713 710 704 680 666 629  1,925 1,863 1,636 1,593 1,534 1,514 1,430 1,412 1,408 1,374  615 587 583 526 489 467	REBOUNDING AVERA  1. Walter Sahm 2. Tom Hawkins 3. Ron Reed 4. Michael Graney 5. Robert Whitmore 6. John Shumate 7. Bob Arnzen 8. LaPhonso Ellis 9. Collis Jones 10. Ryan Humphrey 11. Troy Murphy Adrian Dantley 13. Luke Harangody 14. Armand Reo  BLOCKED SHOTS 1. Jordan Cornette 2. LaPhonso Ellis 3. Ryan Humphrey 4. Torin Francis 5. Troy Murphy 6. Rob Kurz 7. Matt Gotsch 8. Phil Hickey	1962-65 1956-59 1962-65 1957-60 1966-69 1972-74 1966-69 1988-92 1968-71 2000-02 1998-01 1973-76 2006-09 1959-62 2001-05 1988-92 2000-02 2002-06 1998-91 2004-08 1993-97 1995-99
4. Luke Harangody 5. Chris Thomas 6. Tom Hawkins 7. David Rivers 8. Troy Murphy 9. Bob Arnzen 10. Kelly Tripucka  FIELD GOALS ATTEME 1. Austin Carr 2. Chris Thomas 3. Tom Hawkins 4. David Rivers 5. Pat Garrity 6. Luke Harangody 7. Adrian Dantley 8. Matt Carroll 9. Richard Rosenthal 10. Bob Arnzen  FREE THROWS MADE 1. Adrian Dantley 2. Troy Murphy 3. David Rivers 4. Austin Carr 5. Pat Garrity	2006-09 2001-05 1956-59 1984-88 1998-01 1966-69 1977-81  PTED  1968-71 2001-05 1956-59 1984-88 1994-98 2006-09 1973-76 1999-03 1951-54 1966-69  1973-76 1998-01 1984-88 1968-71 1994-98 2001-05 1977-81	718 713 710 704 680 666 629  1,925 1,863 1,636 1,593 1,534 1,514 1,430 1,412 1,408 1,374  615 587 583 526 489	REBOUNDING AVERA  1. Walter Sahm 2. Tom Hawkins 3. Ron Reed 4. Michael Graney 5. Robert Whitmore 6. John Shumate 7. Bob Arnzen 8. LaPhonso Ellis 9. Collis Jones 10. Ryan Humphrey 11. Troy Murphy Adrian Dantley 13. Luke Harangody 14. Armand Reo  BLOCKED SHOTS 1. Jordan Cornette 2. LaPhonso Ellis 3. Ryan Humphrey 4. Torin Francis 5. Troy Murphy 6. Rob Kurz 7. Matt Gotsch 8. Phil Hickey 9. Luke Harangody	1962-65 1956-59 1962-65 1957-60 1966-69 1972-74 1966-69 1988-92 1968-71 2000-02 1998-01 1973-76 2006-09 1959-62 2001-05 1988-92 2000-02 2002-06 1998-91 2004-08 1993-97 1995-99 2006-09



1,318 1,146 1,075 1,043 

16.9 16.7 14.3 13.3 12.4 11.6 11.5 11.1 10.4 10.0 9.8 9.8 **9.6** 9.3



1. Ryan Humphrey	2000-02	2.8
2. LaPhonso Ellis	1988-92	2.1
3. Jordan Cornette	2001-04	1.6
4. Torin Francis	2002-05	1.4
5. Troy Murphy	1998-01	1.3
6. Rob Kurz	2004-08	1.1
7. Matt Gotsch	1993-97	1.0
8. Luke Harangody	2006-08	0.8
Phil Hickey	1995-99	0.8
10. Tracy Jackson	1977-81	0.7

#### Double-Doubles (Career)

Player	Games	Seasons
1. LaPhonso Ellis	56	1988-92
2. Robert Whitmore	53	1966-69
3. Bob Arnzen	52	1966-69
4. Luke Harangody	51	2006-present
5. Troy Murphy	45	1998-2001
Collis Jones	45	1968-71

#### Double-Doubles (Season)

Player	Games	Season
1. Luke Harangody	25	2008-09
2. Robert Whitmore	24	1967-68
3. LaPhonso Ellis	23	1991-92
Collis Jones	23	1970-71
5. Ryan Humphrey	22	2001-02
6. Troy Murphy	20	1999-00
7. Luke Harangody	19	2007-08
Bob Arnzen	19	1966-67
Collis Jones	19	1969-70
10. Robert Whitmore	18	1966-67

#### 20+ Point Performances (Career)

Player	Games	Seasons
1. Austin Carr	70	1968-71
2. Adrian Dantley	63	1973-76
3. Troy Murphy	53	1998-2001
4. Pat Garrity	48	1994-98
Luke Harangody	48	2006-present
6. David Rivers	47	1984-88
Bob Arnzen	47	1966-69
8. Chris Thomas	46	2001-05
9. John Shumate	40	1972-74
10. Robert Whitmore	35	1966-69

#### 20+ Point Performances (Season)

Player	Games	Season
1. Austin Carr	29	1969-70
Austin Carr	29	1970-71
<ol><li>Adrian Dantley</li></ol>	25	1974-75
Adrian Dantley	25	1975-76
Luke Harangody	25	2008-09
6. Troy Murphy	24	1999-00
7. John Shumate	22	1973-74
Collis Jones	22	1970-71
9. David Rivers	18	1987-88
Pat Garrity	18	1996-97
Pat Garrity	18	1997-98
Luke Harangody	18	2007-08

#### **30+ Point Performances (Career)**

301 Tome Terrormances (C	ui cci /	
Player	Games	Seasons
1. Austin Carr	48	1968-71
2. Adrian Dantley	33	1973-76
3. Troy Murphy	17	1998-01
4. Bob Arnzen	12	1966-69
5. Luke Harangody	9	2006-present
6. Monty Williams	7	1989-90, 1992-94
Pat Garrity	7	1994-98
8. Collis Jones	6	1968-71
Bob Whitmore	6	1966-68
10. David Rivers	5	1984-88
Chris Thomas	5	2001-05
John Shumate	5	1972-74
Kyle McAlarney	5	2005-2009

#### 30+ Point Performances (Season)

Games	Seasons
23	1969-70
23	1970-71
19	1974-75
13	1975-76
8	1999-00
7	1966-67
6	2000-01
6	2008-09
5	1987-88
5	1967-68
	23 23 19 13 8 7 6 <b>6</b> 5



## **Head Coach Mike Brey**


2007 & 2008 BIG EAST Coach of the Year Third Longest Tenured Coach in BIG EAST Record at Notre Dame: 190-101 (.653)

Overall Record: 289-153 (.654)

22-year veteran of the college ranks...
 University of Notre Dame (head coach)
 2000-10 (10th season)
 University of Delaware (head coach)
 1995-2000 (five seasons)
 Duke University (assistant coach)
 1987-95 (eight seasons)

	Overall	<b>BIG EAST</b> (regular season)
2000-01	20-10	11-5 (1st place-West Division)
2001-02	22-11	10-6 (2ndplace-West Division)
2002-03	24-10	10-6 (t3rdplace-West Division)
2003-04	19-13	9-7 (7th place)
2004-05	17-12	9-7 (6th place)
2005-06	16-14	6-10 (t11th place)
2006-07	24-8	11-5 (4th place)
2007-08	25-8	14-4 (t2nd place)
2008-09	21-15	8-10 (t9th place)
2009-10	2-0	
	190-101 (.653)	88-60 (.595)

- Has guided seven of his 14 teams to NCAA tournament play; 10 of those teams have advanced to the postseason (five NIT appearances)
- Has mentored two BIG EAST Player of the Year honorees — Troy Murphy (2001) and Luke Harangody (2008)
   — and nine first-team all-BIG EAST honorees
- Spent eight years as an assistant coach under Mike Krzyzewski at Duke and during that time the Blue Devils advanced to the Final Four six times and won national championships in both 1991 and '92
- Played at DeMatha High School under legendary coach Morgan Wootten and graduated from there in 1977. Also served as an assistant coach for Wootten from 1982-87
- Received DeMatha High School's Distinguished Alumnus Award in October 2003
- Awarded an honorary monogram by the Notre Dame Monogram Club in December of 2006 and inducted in University of Delaware Athletic Hall of Fame in November of 2007
- Recipient of 2003 Coaches vs. Cancer Champion Award in recognition of his fund-raising efforts for the Coaches vs. Cancer Program and a member of the CVC National Council
- Along with wife Tish received the Distinguished Service Award and the 2007 March of Dimes Franklin D. Roosvelt Award. The couple has raised nearly \$2 million for the South Bend/Michiana area



#### Mike Brey vs. Ranked Opponents:

**Overall: 26-58** 

at Notre Dame: 26-51

(2008-09: 3-9; 2007-08: 2-6; 2006-07: 4-2; 2005-06: 1-7; 2004-05: 2-5; 2003-04: 2-8; 2002-03: 5-6; 2001-02: 3-6;

2000-01: 4-3) at Delaware: 0-6

#### Mike Brey in Overtime Games at Notre Dame:

#### Overall: 4-6

at Georgetown (2/9/02)	116-111 (4 OT)
at Boston College (1/25/03)	101-96
vs. Georgetown (2/1/03)	93-92 (2OT)
at Pittsburgh (1/4/06)	97-100 (2OT)
vs. Georgetown (1/24/06)	82-85 (2OT)
at Louisville (2/4/06)	86-89
at Connecticut (2/21/06)	74-75
at Michigan (3/20/06)	84-87 (2OT)
vs. Providence (1/31/08)	81-74
vs. Louisville (1/12/09)	73-87

Irish Record Under Brey	In Games Decided F
1 point	10-8
2 points	5-7
3 points	12-15
4 points	3-6
5 points	4-7
6 points	10-5
7 points	15-7
8 points	4-10
9 points	6-4
10 points	10-6
11-15 points	37-17
16-20 points	22-7
21-30 points	21-2
31-40 points	21-0
41-50 points	10-0
50+points	0-0
Total	190-101



#### **BIG EAST Coaching Percentage Regular Season and BIG EAST Tournament**

0	W-L	Pct.	Yrs. Tour.
1. Jamie Dixon, Pittsburgh	81-35	.698	6 11-5 .688
2. John Thompson, Georgetown	231-123	.653	20 33-13 .717
3. Jim Calhoun, Connecticut	282-151	.651	23 28-17 .622
4. Buzz Williams, Marquette	13-7	.650	1 1-1 .500
5. Jim Boeheim, Syracuse	356-200	.640	30 45-25 .643
6. John Thompson III, Georgetown	61-35	.635	5 8-4 .667
7. Lou Carnesecca, St. John's	139-80	.635	13 12-11 .522
8. Mike Jarvis, St. John's	57-36	.613	5 7-4 .636
9. Rick Pitino, Providence/Louisville	e 70-40	.636	6 5-5 .500
10. Tom Crean, Marquette	34-22	.607	3 3-3 .500
11. Ben Howland, Pittsburgh	43-29	.597	4 8-3 .727
12. Bob Huggins, West Virginia	25-17	.595	2 4-2 .667
13. Jay Wright, Villanova	85-63	.574	8 8-8 .500
14. Rollie Massimino, Villanova	123-92	.572	1213-12520
15. Mike Brey, Notre Dame	92-69	.571	9 4-9 .308

#### **BIG EAST Coaching Wins Regular Season and BIG EAST Tournament**

	W-L	Pct.	Yrs	. Toui	1.
1. Jim Boeheim, Syracuse	356-200	.640	30	45-25	.643
2. Jim Calhoun, Connecticut	282-151	.651	23	28-17	.622
3. John Thompson, Georgetown	231-123	.653	20	33-13	.717
4. Lou Carnesecca, St. John's	139-80	.635	13	12-11	.522
<ol><li>Rollie Massimino, Villanova</li></ol>	123-92	.572	12	13-12	.520
6. Steve Lappas, Villanova	97-79	.551	9	10-8	.556
7. Mike Brey, Notre Dame	92-69	.571	9	4-9	.308
8. P.J. Carlesimo, Seton Hall	90-130	.409	9	13-10	.565
9. Jay Wright, Villanova	85-63	.574	8	8-8	.500
10. Jamie Dixon, Pittsburgh	81-35	.698	6	11-5	.688





### 41 • TIM ANDREE

# 6-8 • 214 • Forward • Sr. Colts Neck, N.J. (Christian Brothers)

UCF IUPUI

UCLA Bucknell Providence Connecticut USF West Virginia

Loyola Marymount



#### As a Senior (2009-10)

• Fourth-year walk-on and played two minutes in season opener against North Florida

Career Stats vs. The BIG EAST											
Opponent	GP-GS	Min.	FG-A	3PT-A	FT-A	Reb.	A	PF	В	S	Pts.
Cincinnati	0-0	0	0-0	0-0	0-0	0/0.0	0	0	0	0	0
Connecticut	2-0	2	0-0	0-0	0-0	0/0.0	0	0	0	0	0
DePaul	0-0	0	0-0	0-0	0-0	0/0.0	0	0	0	0	0
Georgetown	0-0	0	0-0	0-0	0-0	0/0.0	0	0	0	0	0
Louisville	1-0	1	0-0	0-0	0-0	0/0.0	0	0	0	0	0
Marquette	0-0	0	0-0	0-0	0-0	0/0.0	0	0	0	0	0
Pittsburgh	0-0	0	0-0	0-0	0-0	0/0.0	0	0	0	0	0
Providence	1-0	0	0-0	0-0	0-0	0/0.0	0	0	0	0	0
Rutgers	0-0	0	0-0	0-0	0-0	0/0.0	0	0	0	0	0
St. John's	1-0	1	0-0	0-0	0-0	0/0.0	0	0	0	0	0
Seton Hall	0-0	0	0-0	0-0	0-0	0/0.0	0	0	0	0	0
USF	0-0	0	0-0	0-0	0-0	0/0.0	0	0	0	0	0
Syracuse	0-0	0	0-0	0-0	0-0	0/0.0	0	0	0	0	0
Villanova	0-0	0	0-0	0-0	0-0	0/0.0	0	0	0	0	0
West Virginia	a 0-0	0	0-0	0-0	0-0	0/0.0	0	0	0	0	0

#### 2009-10 Game-By-Game Statistics

OpponentFG3FGFTO'-D-RPFPts.ATO BSMin.North Florida0-00-00-00-0-000001002Saint FrancisDNPLong Beach StateDNPLibertyKennesaw StateNorthwesternIdaho State

Cincinnati Syracuse DePaul Villanova Rutgers Cincinnati USF Seton Hall St. John's Louisville Pittsburgh Georgetown Connecticut Marquette

O
Points2, six times
Field Goals 1, four times
FG Att2. vs. Army, 2/21/06
FG Pct 1.000, four times
3-Pt. Field Goals
3-Pt.FG Att
3-Pt. FG Pct
Free Throws
FT Att2, twice
FT Pct1.000 vs. Brown, 12/29/07
Rebounds 3 vs. Northern Illinois, 12/8/07
Assists1 vs. Northern Illinois, 12/8/07
Blocks1 vs. Northern Illinois, 12/8/07
Steals 1 vs. South Dakota, 12/2/08
Minutes 6 vs. Northern Illinois, 12/8/07

#### Career Statistics

1					_									
Season	GP-GS	MP	FG-FGA	PCT.	3PT-A	PCT.	FT-FTA	PCT.	REB./AVG.	Α	S	В	PF-D	PTS/AVG.
2006-07	7 5-0	9	1-2	.500	0-0	.000	0-2	.000	1/0.2	0	0	0	1-0	2/0.4
2007-08	8 5-0	13	2-2	1.000	0-0	.000	2-2	1.000	4/0.8	1	0	1	2-0	5/1.2
2008-09	9 11-0	17	3-5	.600	0-0	.000	0-0	.000	3/0.3	0	1	0	3-0	6/0.5
2009-10	0 1-0	2	0-0	.000	0-0	.000	0-0	.000	0/0.0	0	0	0	0-0	0/0.0
TOTAL	22-0	41	6-9	.667	0-0	.000	2-4	.500	8/0.4	1	1	1	6-0	13/0.6

TOTAL (	6-0	5	0-0	.000	0-0	.000	0-0	.000	0/0.0	0	0	0	0-0	0/0.0
2009-10														
2008-09	5-0	4	0-0	.000	0-0	.000	0-0	.000	0/0.0	0	0	0	0-0	0/0.0
2007-08	1-0	1	0-0	.000	0-0	.000	0-0	.000	0/0.0	0	0	0	0-0	0/0.0
2006-07	0-0	0	0-0	.000	0-0	.000	0-0	.000	0/0.0	0	0	0	0-0	0/0.0
Season (	GP-GS	MP	FG-FGA	PCT.	3PT-A	PCT.	FT-FTA	PCT.	REB./AVG.	Α	S	В	PF-D	PTS/AVG.



### 23 • BEN HANSBROUGH

6-3 • 206 • Guard • Sr.
Poplar Bluff, Mo. (Poplar Bluff)



#### As a Senior (2009-10)

- Scored 19 points in Irish debut vs. North Florida and tied a Purcell Pavilion record by going 5-5 from three-point range
- Tallied 18 points and seven assists against Saint Francis
- Scored 11 points on 5-6 shooting against Long Beach State

### 2009-10 Game-By-Game Statistics

Opponent	FG	3FG	FT	O-D-R	PF	Pts.	Α	TC	B	S	Min.
North Florida*	5-6	5-5	4-4	0-2-2	0	19	4	2	0	1	31
Saint Francis*	5-10	4-6	4-8	2-2-4	1	18	7	1	0	0	36
Long Beach State	*5-6	1-2	0-0	0-3-3	2	11	7	1	0	2	22

Liberty

Kennesaw State

Northwestern

Idaho State

UCF IUPUI

Loyola Marymount

UCLA

Bucknell

Providence

Connecticut

USF

West Virginia Cincinnati

Syracuse

DePaul

Villanova

Rutgers

Cincinnati

USF

Seton Hall

St. John's

Louisville

Pittsburgh

Georgetown

Connecticut

Marquette

<sup>\*</sup> indicates games started

Career Stats vs. The BIG EAST													
Opponent	GP-GS	Min.	FG-A	3PT-A	FT-A	Reb.	Α	PF	В	S	Pts.		
Cincinnati	0-0	0	0-0	0-0	0-0	0/0.0	0	0	0	0	0		
Connecticut	0-0	0	0-0	0-0	0-0	0/0.0	0	0	0	0	0		
DePaul	0-0	0	0-0	0-0	0-0	0/0.0	0	0	0	0	0		
Georgetown	0-0	0	0-0	0-0	0-0	0/0.0	0	0	0	0	0		
Louisville	0-0	0	0-0	0-0	0-0	0/0.0	0	0	0	0	0		
Marquette	0-0	0	0-0	0-0	0-0	0/0.0	0	0	0	0	0		
Pittsburgh	0-0	0	0-0	0-0	0-0	0/0.0	0	0	0	0	0		
Providence	0-0	0	0-0	0-0	0-0	0/0.0	0	0	0	0	0		
Rutgers	0-0	0	0-0	0-0	0-0	0/0.0	0	0	0	0	0		
St. John's	0-0	0	0-0	0-0	0-0	0/0.0	0	0	0	0	0		
Seton Hall	0-0	0	0-0	0-0	0-0	0/0.0	0	0	0	0	0		
USF	0-0	0	0-0	0-0	0-0	0/0.0	0	0	0	0	0		
Syracuse	0-0	0	0-0	0-0	0-0	0/0.0	0	0	0	0	0		
Villanova	0-0	0	0-0	0-0	0-0	0/0.0	0	0	0	0	0		
West Virginia	n 0-0	0	0-0	0-0	0-0	0/0.0	0	0	0	0	0		

#### **Career Highs**

eareer riigiis	
Points 23 vs. Texas A&M-Corpus Christi,	
12/2/06	:
Field Goals6, four times	:
FG Att13 vs. South Alabama, 12/15/07	:
FG Pct.	
.857 vs. Texas A&M-Corpus Christi,	
12/2/06	-
3-Pt. Field Goals5, three times	
3-Pt.FG Att	
10 vs. South Alabama, 12/15/07	
3-Pt. FG Pct1.000, twice	
Free Throws	1
7 vs. Mississippi Valley St., 3/13/07	1
FT Att	
FT Pct1.000, 22 times	
Reb7, three times	
Assists	
8 vs. Texas A&M-Corpus Christi,12/2/06	1
Blocks 1, twice	1
Steals4, twice	ı
Minutes 44 vs. Vanderbilt, 3.5.08	

#### **Career Statistics**

Season	GP-GS	MP	FG-FGA	PCT.	3PT-A	PCT.	FT-FTA	PCT.	REB./AVG.	Α	S	В	PF-D	PTS/AVG.
2006-07	35-9	827	75-175	.429	47-114	.440	58-74	.784	98/2.8	112	35	0	60-1	255/7.3
2007-08	30-28	1005	98-236	.415	62-173	.358	56-71	.789	115/3.5	77	31	2	68-2	314/10.5
2008-09	Did No	t Play (	NCAA Trar	nsfer Ru	ıles)									
2009-10	3-3	101	15-22	.682	10-13	.769	8-12	.667	9/3.0	18	3	0	3-0	48/16.0
TOTAL	68-40	1933	188-433	.434	119-30	5 .390	122-157	7.777	222/3.3	207	69	2	131-3	617/9.1

#### **Career SEC Statistics**

Season Gr-GS	IVIE	ru-rua	rci.	JF I-A	rci.	FI-FIA	rci.	KED./AVG	. A	3	D	rr-D	ris/AvG.
2006-07 16-1	337	27-69	.391	21-50	.420	13-18	.722	31/1.9	48	11	0	20-0	88/5.5
2007-08 12-10	421	40-93	.430	27-69	.391	20-26	.769	47/3.9	29	9	0	25-1	127/10.6
TOTAL 28-11	<b>758</b>	67-162	.414	48-119	.403	33-44	.750	78/2.8	77	20	2	45-1	215/7.7

#### **Career BIG EAST Statistics**

Season GP-GS MP FG-FGA PCT. 3PT-A PCT. FT-FTA PCT. REB./AVG. A S B PF-D PTS/AVG. 2008-09 Did not play (NCAA Transfer Rules)

TOTAL



### 44 • LUKE HARANGODY

6-8 • 246 • FORWARD • SR. SCHERERVILLE, IND. (ANDREAN)



#### As a Senior (2009-10)

- AP Preseason All-American
- Named to Naismith Trophy Preseason Watch List
- Candidate for Lowe's Senior CLASS Award
- Currently ranks seventh all-time in program history with 1,898 points
- Ranks fifth in Notre Dame history with 977 rebounds
- Played in 100th career game vs. North Florida
- Has made 87 consecutive starts
- Registered 47th career 20+-point performance against Saint Francis with 27 points
- Notched 51st career double-double with 29 points and 12 rebounds against Long Beach State

Opponent	GP-GS	Min.	FG-A	3PT-A	FT-A	Reb.	Α	PF	В	S	Pts.
Cincinnati	3-3	96	21-43	1-1	21-27	29/9.7	10	9	1	2	64/21.3
Connecticut	4-4	135	35-88	2-6	12-15	46/11.5	5	13	4	0	84/21.0
DePaul	5-5	134	38-80	0-1	21-27	55/11.0	10	7	3	4	97/19.4
Georgetowr	1 4-3	96	18-44	0-0	24-27	24/6.0	6	18	1	4	60/15.0
Louisville	4-3	133	50-88	3-5	12-17	48/12.0	8	13	5	4	115/28.8
Marquette	5-5	159	38-83	1-3	34-42	60/12.0	7	17	6	3	111/22.2
Pittsburgh	2-2	70	19-44	0-2	12-14	23/11.5	5	3	2	3	50/25.0
Providence	3-3	70	19-36	0-0	17-20	24/8.0	4	12	1	2	55/18.3
Rutgers	4-4	116	19-71	0-0	9-14	41/10.3	5	13	3	5	47/11.8
St. John's	4-4	110	34-60	2-4	10-16	35/8.8	5	12	2	4	80/20.0
Seton Hall	3-3	94	23-49	0-0	18-24	34/8.5	7	4	3	4	64/16.0
USF	4-4	112	20-41	1-1	13-15	42/10.5	6	12	4	0	54/13.5
Syracuse	4-4	133	30-74	1-3	19-23	54/13.5	6	11	3	1	80/20.0
Villanova	4-4	122	22-44	0-0	16-24	28/7.0	4	10	4	2	60/15.0
West Virgini	a4-3	126	36-65	1-5	20-27	42/10.5	5	3	3	2	93/23.3

Career Stats vs. The BIG EAST

#### 2009-10 Game-By-Game Statistics

Opponent	FG	3FG	FT	O-D-R	PF	Pts.	Α	TO	В	S	Min.
North Florida*	5-13	0-3	9-9	1-6-7	0	19	4	0	2	0	26
Saint Francis*	8-17	3-6	8-1	1 3-6-9	3	27	2	4	2	0	36
Long Beach State	*13-23	0-2	3-3	1-11-12	0	29	2	5	0	0	37
Liberty											

Kennesaw State

Northwestern

Idaho State

**UCF** 

IUPUI

Loyola Marymount

**UCLA** 

Bucknell

Providence

Connecticut

USF

West Virginia Cincinnati

Syracuse

DePaul

Villanova

Rutgers

Cincinnati

USF

Seton Hall

St. John's Louisville

Pittsburgh

Georgetown

Connecticut

Marquette

#### Carpor Highs

C	areer migns
Points	40 vs. Louisville, 2/28/08
Field Goals	16 vs. Louisville, 2/28/08
FG Att	28, three times
FG Pct72	78 vs. The Citadel, 11/19/06
3-Pt. Field Goa	als3 vs. Louisville, 2/28/08
3-Pt.FG Att	4, twice
3-Pt. FG Pct	1.000, three times
Free Throws	14 vs. Seton Hall, 1/10/09
FT Att	16 vs. Seton Hall, 1/10/09
FT Pct	1.000, 26 times
Reb22	vs. Washington St., 3/22/08
Assists	6 vs. Syracuse, 1/17/08
Blocks	5 vs. Boston Univ., 12/13/08
Steals	5 vs. Indiana, 11/24/08
Minutes	45 vs. Louisville , 1/12/09

#### **Career Statistics**

Season	GP-GS	MP	FG-FGA	PCT.	3PT-A	PCT.	FT-FTA	PCT.	REB./AVG.	Α	S B	PF-D	PTS/AVG.
2006-07	32-16	658	133-290	.459	0-1	.000	93-114	.816	197/6.2	38	28 15	83-3	359/11.2
2007-08	33-33	958	259-518	.500	3-9	.333	39-52	.750	351/10.6	55	26 29	85-2	672/20.4
2008-09	34-34	1164	300-653	.459	14-38	.368	178-229	777.	401/11.8	70	31 31	77-2	792/23.3
2009-10	3-3	99	26-53	.491	3-11	.273	20-23	.870	28/9.3	8	0 4	3-0	75/25.0
TOTAL	102-86	2879	718-1514	.474	20-59	.339	442-564	1.784	977/9.6	171	85 79	248-7	1989/18.6

#### Career BIG EAST Statistics

Season GP-GS	MP	FG-FGA	PCT.	3PT-A	PCT.	FT-FTA	PCT.	REB./AVG.	A	S B	PF-D	PTS/AVG.
2006-07 16-13	354	62-149	.416	0-0	.000	39-52	.750	106/6.6	13	13 7	45-1	163/10.2
2007-08 18-18	556	155-311	.498	3-8	.375	106-138	.768	203/11.3	31	14 20	45-1	419/23.3
2008-09 18-18	656	176-377	.467	8-21	.381	94-119	.790	231/12.8	45	12 17	53-2	454/25.2
2009-10												

TOTAL 52-49 1566 393/837 .470 11-29 .379 239-309.773 540/10.4 89 39 44 143-4 1036/19.9

<sup>\*</sup> indicates games started



### 3 • Tory Jackson

5-11 • 195 • GUARD • SR.

SAGINAW, MICH. (BUENA VISTA)



#### As a Senior (2009-10)

- Has played in all 104 games during his career
- Stands fourth on all-time career assists list with 529.
- Totaled nine points, nine assists and seven rebounds against Saint
- Scored 13 points and added four assists against Long Beach State

Opponent	FG	3FG	FT	O-D-R	PF	Pts.	Α	TC	B	S	Min.
North Florida*	3-4	3-4	0-0	1-1-2	0	9	7	1	0	0	27
Saint Francis*	4-8	1-3	0-0	3-4-7	1	9	9	1	0	3	37
Long Beach State	e*4-11	1-4	4-6	1-3-4	2	13	4	3	1	3	36
1. the sear											

Liberty

Kennesaw State

Northwestern

Idaho State

UCF

IUPUI

Loyola Marymount

UCLA

Bucknell

Providence

Connecticut

West Virginia

Cincinnati Syracuse

DePaul

Villanova

Rutgers Cincinnati

USF

Seton Hall

St. John's

Louisville

Pittsburgh

Georgetown Connecticut

Marquette

<sup>\*</sup> indicates games started

		(	Career	Stats vs	. The I	BIG EAS	T			
Opponent	GP-GS	Min.	FG-A	3PT-A	FT-A	Reb.	A PF	В	S	Pts.
Cincinnati	3-3	100	8-24	2-6	7-7	3/3.0	20 10	0	1	25/8.3
Connecticut	4-4	142	17-38	6-11	5-6	26/6.5	24 11	1	6	45/11.3
DePaul	5-5	182	23-47	1-4	7-12	29/5.8	27 9	0	8	54/10.8
Georgetown	4-4	143	15-37	2-8	8-11	24/6.0	18 11	1	3	40/10.0
Louisville	4-4	146	15-40	2-8	8-13	19/4.8	19 10	1	9	40/10.0
Marquette	5-5	176	21-58	7-18	12-22	28/5.6	34 17	2	10	61/12.2
Pittsburgh	2-2	68	6-14	1-4	3-4	17/8.5	11 4	1	3	16/8.0
Providence	3-3	82	9-20	1-5	7-10	8/2.7	12 9	1	6	26/8.7
Rutgers	4-4	146	19-36	4-8	12-15	23/5.8	27 12	0	5	53/13.3
St. John's	4-4	140	14-32	2-6	3-6	16/4.0	23 10	1	6	33/8.3
Seton Hall	3-3	110	11-37	0-1	9-10	18/4.5	21 7	0	5	31/7.8
South Florida	4-4	145	12-35	2-6	4-12	17/4.3	26 13	1	5	30/7.5
Syracuse	4-4	140	11-29	3-11	19-26	15/3.8	23 11	0	10	44/11.0
Villanova	4-4	135	6-25	1-9	13-17	12/3.0	25 15	0	6	26/6.5
West Virginia	4-4	120/	9-26	4-11	2-9	8/2.0	10 12	0	6	24/6.0

#### Career Highs

Carcer riigiis
Points21, twice
Field Goals 10 vs. Indiana, 11/24/08
FG Att 17 vs. Indiana, 11/24/08
FG Pct 1.000, three times
3-Pt. Field Goals2, six times
3-Pt.FG Att 6 vs. Marquette, 3/13/08
3-Pt. FG Pct 1.000, seven times
Free Throws 11 vs. Syracuse, 1/30/07
FT Att 14 vs. Syracuse, 1/30/07
FT Pct1.000, 15 times
Reb13 vs. Pittsburgh, 2/2/08
Assists11, twice
Blocks1, eight times
Steals
Minutes43 vs. Louisville, 1/12/09

#### **Career Statistics**

	Season	GP-GS	MP	FG-FGA	PCT.	3PT-A	PCT.	FT-FTA	PCT.	REB./AVG.	Α	S	В	PF-D	PTS/AVG.
	2006-07	32-20	891	84-202	.416	13-54	.241	68-108	.630	105/3.3	139	59	1	80-1	249/7.8
	2007-08	33-33	1083	97-251	.386	19-63	.302	52-100	.520	168/5.1	193	58	8	79-2	365/8.0
	2008-09	36-34	1220	142-340	.418	29-81	.358	67-105	.638	158/4.4	177	43	5	100-1	380/10.6
•	2009-10	3-3	100	11-23	.478	5-11	.455	4-6	.667	13/4.3	20	6	1	3-0	31/10.3
	TOTAL	104-90	3294	334-816	.409	66-209	.316	191-319	.599	444/4.3	529	166	5 15	5 262-4	925/8.9

	Season GP-GS	MP	FG-FGA	PCI.	3PI-A	PCI.	FI-FIA	PCI.	KEB./AVC	ı. A	2 R	PF-D	PIS/AVG.
	2006-07 16-16	560	50-121	.413	7-31	.226	43-61	.705	62/3.9	96	28 1	44-1	150/9.4
	2007-08 18-18	616	60-143	.420	12-30	.400	32-59	.542	99/5.5	107	35 4	47-1	164/9.1
	2008-09 18-17	616	65-172	.378	14-41	.241	34-47	.723	83/4.6	88	14 4	55-0	178/8.9
,	2009-10												
	TOTAL 52 51	1702	175 /26	401	33 102	324	100 16	7 653	244/47	201	77.0	1/6 2	102/0 5



### 20 • Jonathan Peoples

6-3 • 207 • GUARD • SR. BELLWOOD, ILL. (ST. JOSEPH)



30

3 24

0 34

#### As a Senior (2009-10)

- Registered double figures for third time in his career with 11 points in season opener against North Florida in addition to playing a career-high 30 minutes
- Tied a career high with three steals against Saint Francis
- Scored 10 points in a career-high 34 minutes Long Beach State

#### Career Stats vs. The BIG EAST Opponent GP-GS Min. A PF B S Pts. FG-A 3PT-A FT-A Reb. 12/6.0 1 1 0 2 Cincinnati 2-1 29 4-6 1-1 3-4 4/2 0 Connecticut 4-0 4-10 1-3 2-2 6/1.5 DePaul 5-0 34 3-8 0-3 1-1 8/1.6 6 2 0 1 7/1.4 Georgetown 3-0 30 7-11 3-4 0-0 5/1.3 0 0 0 0 17/8.5 Louisville 0-3 0-1 2-4 5/1.3 5 1 2/0.5 Marquette 5-1 57 4-10 8-8 11/2.2 19/3.8 3-4 1 0 Pittsburgh 2-1 18 2-3 2-3 0-0 1/0.5 2 1 0 0 6/3.0 Providence 3-0 38 5-8 2-3 2-3 4/1.3 9 3 0 1 14/4.7 4-0 8/2.0 3 2 0 0 Rutgers 43 2-7 0-2 ()-()4/1.0 St. John's 4-0 3-7 0-0 2/0.5 7/1.8 33 1-4 Seton Hall 3-0 32 4-6 2-3 3-4 4/1.3 4 2 0 0 13/3.6 South Florida 4-0 31 1-4 0-1 0-0 5/1.3 3 2 1 0 2/0.5 Syracuse 5-7 0-1 5/1.7 3 1 0 0 13/4.0 26 2-2 4-0 2-12 Villanova 51 0-8 2-4 8/2.0 2 3 0 3 6/1.5 West Virginia 4-0 1-2 7/1.8 3 4 1 1 10/2.5

#### 2009-10 Game-By-Game Statistics

	2005-	10 0	anne	-Dy-Ga	IIIIC	Stati	1311	LS	
Opponent	FG	3FG	FT	O-D-R	PF	Pts.	Α	TO	В
North Florida*	4-7	3-5	0-0	1-2-3	0	11	3	2	0
Saint Francis*	2-4	0-1	0-0	1-0-1	1	4	0	1	1
Long Beach State	e*4-7	1-3	1-2	2-2-4	0	10	3	2	0
Liberty									
Kennesaw State									
Northwestern									
Idaho State									
UCF									
IUPUI									
Loyola Marymou	nt								
UCLA									
Bucknell									
Providence									
Connecticut									
USF									
West Virginia									
Cincinnati									
Syracuse									
DePaul									
Villanova									
Rutgers									

Georgetown Connecticut Marquette

Cincinnati USF Seton Hall St. John's Louisville Pittsburgh

#### **Career Highs**

Points14 vs. Providence, 2/21/09
Field Goals5, twice
FG Att
FG Pct1.000, 16 times
3-Pt. Field Goals
3-Pt.FG Att
3-Pt. FG Pct1.000, 15 times
Free Throws 4 vs. Marquette, 2/9/08
FT Att
FT Pct1.000, 10 times
Reb 6 vs. Furman, 11/30/08
Assists
Blocks
Steals
Minutes 34 vs. Long Beach St., 11/19/09

#### **Career Statistics**

Season	GP-GS	MP	FG-FGA	PCT.	3PT-A	PCT.	FT-FTA	PCT.	REB./AVG.	Α	S	B	PF-D	PTS/AVG.
2006-07	26-0	166	16-34	.471	8-17	.471	8-10	.800	20/0.8	19	8	1	10-0	48/1.8
2007-08	33-0	381	34-77	.442	13-36	.361	27-32	.844	52/1.6	37	7	1	24-0	108/3.3
2008-09	36-2	508	45-119	.378	17-50	.340	9-16	.563	82/2.3	44	15	5	28-0	116/3.2
2009-10	3-3	88	10-18	.556	4-9	.444	1-2	.500	8/2.7	6	4	1	1-0	25/8.3
TOTAL	98-5	1143	105-248	.423	42-112	.375	45-60	.750	162/1.7	106	34	8	63-0	297/3.0

Season GP-GS	MP	FG-FGA	PCT.	3PT-A	PCT.	FT-FTA	PCT.	REB./AVG	. A	S	В	PF-D	PTS/AVG.
2006-07 16-0	110	9-19	.474	5-10	.500	3-4	.750	13/0.9	15	6	1	8-0	26/1.6
2007-08 18-0	175	18-33	.545	5-11	.455	13-15	.867	31/1.7	15	3	1	11-0	54/3.0
2008-09 18-2	234	23-53	.434	8-21	.381	8-12	.667	37/2.1	20	4	0	130	62/3.4
2009-10													
TOTAL 52-2	519	50-105	.476	18-42	.429	24-31	.774	81/1.6	50	13	2	32-0	142/2.7

<sup>\*</sup> indicates games started



### 21 • TIM ABROMAITIS

6-8 • 235 • FORWARD • JR. Unionville, Conn. (Farmington)



#### As a Junior (2009-10)

- Posted career highs of 13 points and four rebounds vs. North Florida while playing a career-high 21 minutes
- Set new career highs with 17 points and five rebounds in 27 minutes against Saint Francis
- Tied a career high with three three-pointers and scored 11 points against Long Beach State

Opponent	FG	3FG	FT	O-D-R	PF	Pts.	Α	TO	В	S	Min.
North Florida	5-6	3-4	0-0	2-2-4	1	13	0	0	0	0	21
Saint Francis	6-10	3-6	2-2	2-3-5	2	17	2	1	1	0	27
Long Beach State	4-5	3-3	0-0	1-3-4	2	11	1	1	0	0	22

Liberty

Kennesaw State

Northwestern

Idaho State

UCF

IUPUI

Loyola Marymount

UČLA

Bucknell

Providence

Connecticut

West Virginia Cincinnati

Syracuse

DePaul Villanova

Rutgers

Cincinnati

USF

Seton Hall

St. John's Louisville

Pittsburgh

Georgetown

Connecticut

Marquette

DePaul	0-0	0	0-0	0-0	0-0	0/0.0	0	0	0	0	0/0.0
Georgetown	1-0	0	0-0	0-0	2-2	0/0.0	0	0	0	0	2/2.0
Louisville	0-0	0	0-0	0-0	0-0	0/0.0	0	0	0	0	0/0.0
Marquette	1-0	3	1-2	0-1	0-0	0/0.0	1	0	0	0	2/2.0
Pittsburgh	0-0	0	0-0	0-0	0-0	0/0.0	0	0	0	0	0/0.0
Providence	0-0	0	0-0	0-0	0-0	0/0.0	0	0	0	0	0/0.0
Rutgers	0-0	0	0-0	0-0	0-0	0/0.0	0	0	0	0	0/0.0
St. John's	0-0	0	0-0	0-0	0-0	0/0.0	0	0	0	0	0/0.0
Seton Hall	1-0	1	0-0	0-0	0-0	0/0.0	0	1	0	0	0/0.0
South Florida	0-0	0	0-0	0-0	0-0	0/0.0	0	0	0	0	0/0.0
Syracuse	0-0	0	0-0	0-0	0-0	0/0.0	0	0	0	0	0/0.0

0-0 0-0

0-0

0-0

Career Stats vs. The BIG EAST

0-0 0-0

0-0 0-0

Reb.

0/0.0

0/0.0

0/0.0

0/0.0

A PF B S Pts.

0/0.0

0/0.0

0/0.0

0/0.0

0 0 0 0

0 0 0 0

0 0 0 0

0 0 0 0

#### **Career Highs**

Opponent GP-GS Min. FG-A 3PT-A FT-A

0-0

0-0

0-0

0

0

Cincinnati 0-0

Connecticut 0-0

Villanova

West Virginia 0-0

Carcer riigiis
Points 17 vs. Saint Francis, 11/16/09
Field Goals 6 vs. Saint Francis, 11/16/09
FG Att10 vs. Saint Francis, 11/16/09
FG Pct 1.000 vs. Long Island, 11/12/07
3-Pt. Field Goals
3-Pt.FG Att 6 vs.Saint Francis, 11/16/09
3-Pt. FG Pct1.000 vs. Long Beach State,
11/14/09
Free Throws2, four times
FT Att2, four times
FT Pct1.000, five times
Reb5 vs. Saint Francis, 11/16/09
Assists2 vs. Saint Francis, 11/16/09
Blocks1, twice
Steals

Minutes ....... 27 vs. Saint Francis, 11/16/09

#### Career Statistics

)						C	areer	Statisti	CS						
)	Season	GP-GS	MP	FG-FGA	PCT.	3PT-A	PCT.	FT-FTA	PCT.	REB./AVG.	Α	S	В	PF-D	PTS/AVG.
)	2007-08	12-0	40	6-21	.286	1-8	.125	7-7	1.000	12/1.0	3	1	1	5-0	20/1.7
7	2008-09	Did not	play												
	2009-10	3-0	70	15-21	.714	9-13	.692	2-2	1.000	13/4.3	3	1	1	5-0	41/13.7
)	TOTAL	15-0	110	21-42	.500	10-21	.476	9-9	1.000	25/1.7	6	1	2	10-5	61/4.1

,	Season	GP-GS	MP	FG-FGA	PCT.	3PT-A	PCT.	FT-FTA	PCT. REB./AVG.	Α.	S	В	PF-D	PTS/AVG.
,	2007-08	3-0	5/1.7	1-2	.500	0-1	.000	2-2	1.000 0/0.0	1	0	0	0-0	4/1.3
,	2008-09	Did not	play											
'	2009-10	)												
7	TOTAL	3-0	5/1.7	1-2	.500	0-1	.000	2-2	1.000 0/0.0	1	0	0	0-0	4/1.3



# 5 • Том Корко

6-2 • 183 • Guard • Jr. CHICAGO, ILL. (ST. LAURENCE)



#### As a Junior (2009-10)

• Third-year walk-on played in season opener against North Florida

#### 2009-10 Game-By-Game Statistics

3FG FT O-D-R PF Pts. A TO B S Opponent FG 0-0 0-0 0-0 0-0-0 0 0 0 1 0 0 2 North Florida

Saint Francis DNP Long Beach State DNP

Liberty

Kennesaw State

Northwestern Idaho State

UCF

IUPUI

Loyola Marymount

UCLA

Bucknell

Providence

Connecticut

USF

West Virginia Cincinnati

Syracuse

DePaul

Villanova

Rutgers

Cincinnati

USF

Seton Hall

St. John's

Louisville

Pittsburgh

Georgetown Connecticut

Marquette

		,	Lareer i	olalo vo	. me i	DIG EAST					
Opponent	GP-GS	Min.	FG-A	3PT-A	FT-A	Reb.	Α	PF	В	S	Pts.
Cincinnati	0-0	0	0-0	0-0	0-0	0/0.0	0	0	0	0	0/0.0
Connecticut	0-0	0	0-0	0-0	0-0	0/0.0	0	0	0	0	0/0.0
DePaul	0-0	0	0-0	0-0	0-0	0/0.0	0	0	0	0	0/0.0
Georgetown	0-0	0	0-0	0-0	0-0	0/0.0	0	0	0	0	0/0.0
Louisville	0-0	0	0-0	0-0	0-0	0/0.0	0	0	0	0	0/0.0
Marquette	0-0	0	0-0	0-0	0-0	0/0.0	0	0	0	0	0/0.0
Pittsburgh	0-0	0	0-0	0-0	0-0	0/0.0	0	0	0	0	0/0.0
Providence	0-0	0	0-0	0-0	0-0	0/0.0	0	0	0	0	0/0.0
Rutgers	0-0	0	0-0	0-0	0-0	0/0.0	0	0	0	0	0/0.0
St. John's	0-0	0	0-0	0-0	0-0	0/0.0	0	0	0	0	0/0.0
Seton Hall	0-0	0	0-0	0-0	0-0	0/0.0	0	0	0	0	0/0.0
South Florida	n 0-0	0	0-0	0-0	0-0	0/0.0	0	0	0	0	0/0.0
Syracuse	0-0	0	0-0	0-0	0-0	0/0.0	0	0	0	0	0/0.0
Villanova	0-0	0	0-0	0-0	0-0	0/0.0	0	0	0	0	0/0.0
West Virginia	0-0	0	0-0	0-0	0-0	0/0.0	0	0	0	0	0/0.0
-											

Career State vs. The RIC FAST

#### **Career Highs Career Statistics**

Points 5 vs. No. Illinois, 12/8/07	Season	GP-GS	MP	FG-FGA	PCT.	3PT-A	PCT.	FT-FTA	PCT.	REB./AVG.	Α	S	В	PF-D	PTS/AVG
Field Goals2 vs. No. Illinois, 12/8/07	2007-08	5-0	11	2-4	.500	1-3	.333	0-1	.000	2/0.4	0	0	0	1-0	5/1.0
FG Att3 vs. South Dakota, 12/2/08	2008-09	6-0	12	3-7	.429	0-3	.000	1-2	.500	0/0.0	3	2	0	0-0	7/1.2
FG Pct 1.000 vs. No. Illinois, 12/8/07	2009-10	1-0	2	0-0	.000	0-0	.000	0-0	.000	0/0.0	0	0	0	0-0	0/0.0
3-Pt. Field Goals1 vs. No. Illinois, 12/8/07	TOTAL	12-0	25	5-11	.455	1-6	.167	1-3	.333	2/0.2	3	2	0	1-0	12/1.0
3-Pt.FG Att															

5 i di G / ttdi, twice
3-Pt. FG Pct
1.000 vs. No. Illinois, 12/8/07
Free Throws 1 vs. Savannah St., 12/22/08
FT Att2 vs. Savannah St., 12/22/08
FT Pct500 vs. Savannah St., 12/22/08
Reb2 vs. Monmouth, 11/16/07
Assists

11cc 11110W31 V3. 5availilaii 5a, 12/22/00														
FT Att2 vs. Savannah St., 12/22/08														PTS/AVG.
FT Pct500 vs. Savannah St., 12/22/08	2007-08 1-0	1	0-0	.000	0-0	.000	0-0	.000	0/0.0	0	0	0	0-0	0/0.0
Reb2 vs. Monmouth, 11/16/07	2008-09 0-0	0	0-0	.000	0-0	.000	0-0	.000	0/0.0	0	0	0	0-0	0/0.0
Assists1, twice	2009-10													
Blocks	TOTAL 1-0	1	0-0	.000	0-0	.000	0-0	.000	0/0.0	0	0	0	0-0	0/0.0
Steals 1 vs. USC Upstate, 11/16/08														



### TYRONE NASH

6-8 • 232 • FORWARD • JR. QUEENS, N.Y. (LAWRENCE WOODMERE/ Northfield Mt. Hermon)



#### As a Junior (2009-10)

- Made second career start in season opener against North Florida and matched career high with three steals
- Scored a career-high 11 points against Saint Francis
- Totaled six points and three rebounds in a career high 27 minutes against Long Beach State

			-,		o tett.		
FG	3FG	FT	O-D-R	PF	Pts.	Α	T
1 0	0.0	0.4	0 2 2	~		4	-1

Opponent	FG	3FG	FT	O-D-R	PF	Pts.	Α	TO	В	S	Min.
North Florida*	1-2	0-0	2-4	0-3-3	2	4	1	1	1	3	24
Saint Francis*	5-6	0-0	1-1	2-1-3	4	11	0	3	0	1	18
Long Beach State	2-3	0-0	2-3	0-3-3	3	6	2	2	0	1	27

Liberty

Kennesaw State

Northwestern

Idaho State UCF

IUPUI

Loyola Marymount

UCLA

Bucknell

Providence

Connecticut

West Virginia Cincinnati

Syracuse

DePaul Villanova

Rutgers

Cincinnati

USF

Seton Hall

St. John's Louisville

Pittsburgh

Georgetown Connecticut

Marquette

<sup>\*</sup> indicates games started

		(	Career	Stats vs	. The E	SIG EAST					
Opponent (	GP-GS	Min.	FG-A	3PT-A	FT-A	Reb.	Α	PF	В	S	Pts.
Cincinnati	0-0	0	0-0	0-0	0-0	0/0	0	0	0	0	0/0
Connecticut	2-0	22	6-9	0-0	0-4	11/5.5	1	2	0	1	12/6.0
DePaul	1-0	0	0-0	0-0	0-0	0/0	0	0	0	0	0/0
Georgetown	2-0	0	0-0	0-0	0-0	0/0	0	0	0	0	0/0
Louisville	1-0	14	0-1	0-0	0-2	6/6.0	1	1	0	0	0/0
Marquette	2-0	11	1-1	0-0	0-0	2/1.0	0	2	0	0	2/1.0
Pittsburgh	1-0	12	0-1	0-0	0-0	1/1.0	0	3	1	1	0/0.0
Providence	1-0	12	4-6	0-0	0-0	2/2.0	0	5	0	0	8/8.0
Rutgers	1-0	8	3-3	0-0	1-4	2/0	0	1	0	0	7/7.0
St. John's	2-0	27	0-2	0-0	0-0	5/2.5	3	1	1	2	0/0.0
Seton Hall	1-0	4	0-1	0-1	2-4	2/2.0	0	0	0	0	2/2.0
South Florida	2-0	11	3-3	0-0	2-2	3/1.5	0	3	0	1	8/4.0
Syracuse	2-0	2	0-0	0-0	0-0	0/0.0	0	0	0	0	0/0.0
Villanova	1-1	25	1-3	0-0	2-6	11/11.0	1	4	0	1	4/4.0
West Virginia	2-0	29	0-3	0-0	1-2	11/5.5	9	3	0	0	1/0.5

#### Caroor Highe

#### **Career Statistics**

	Season	GP-GS	MP	FG-FGA	PCT.	3PT-A	PCT.	FT-FTA	PCT.	REB./AVG.	Α	SI	3 PF-D	PTS/AVG.
,	2007-08	15-0	59	6-13	.462	0-1	.000	3-11	.273	20/1.3	5	2 1	6-0	15/1.0
,	2008-09	34-1	384	37-73	.507	0-0	.000	27-50	.540	121/3.6	23	15 6	52-2	101/3.0
5	2009-10	3-3	69	8-11	.727	0-0	.000	5-8	.625	9/3.0	3	6 1	9-0	21/7.0
i	TOTAL	52-4	512	51-97	.526	0-1	.000	35-69	.507	150/2.9	31	22 8	67-2	137/2.6

Season GP-GS	MP	FG-FGA	PCI.	3PI-A	PCI.	FI-FIA	PCI.	KEB./AVC	J. А	5	R	PF-D	PIS/AVG.
2007-08 6-0	9	1-2	.500	0-1	.000	2-4	.500	2/0.4	0	0	0	0-0	4/0.7
2008-09 16-1	148	17-30	.567	0-0	.000	5-18	.278	47/2.9	7	6	2	25-1	39/2.4
2009-10													
TOTAL 22-1	157	18-32	.563	0-1	.000	7-22	.318	29/2.2	7	6	2	25-1	43/2.0



## 34 • CARLETON SCOTT

6-7 • 217 • FORWARD • JR. SAN ANTONIO, TEXAS (JAMES MADISON)



#### As a Junior (2009-10)

- Scored four points in season opener vs. North Florida
- Totaled five points on 2-2 shooting against Saint Francis and tied a career high with four rebounds
- Scored two points against Long Beach State

#### 2009-10 Game-By-Game Statistics

Opponent	FG	3FG	FT	O-D-R	PF	Pts.	Α	TO	В	S	Min
North Florida	2-6	0-3	0-0	0-1-1	2	4	1	3	0	0	15
Saint Francis	2-2	1-1	0-0	0-4-4	1	5	0	1	0	1	16
Long Beach State	1-2	0-1	0-0	0-0-0	2	2	0	1	0	1	7

Liberty

Kennesaw State

Northwestern

Idaho State UCF

IUPUI

Loyola Marymount

UČLA

Bucknell

Providence

Connecticut

West Virginia Cincinnati

Syracuse

DePaul

Villanova

Rutgers

Cincinnati

USF

Seton Hall

St. John's

Louisville

Pittsburgh

Georgetown Connecticut

Marquette

Career Stats vs. Tite DIG EAST													
Opponent	GP-GS	Min.	FG-A	3PT-A	FT-A	Reb.	Α	PF	В	S	Pts.		
Cincinnati	0-1	6	2-3	0-0	0-0	2/2.0	0	3	0	0	4/4.0		
Connecticut	2-0	2	0-1	0-1	0-0	1/1.0	0	0	0	0	0/0.0		
DePaul	0-0	0	0-0	0-0	0-0	0/0	0	0	0	0	0/0		
Georgetown	0-0	0	0-0	0-0	0-0	0/0	0	0	0	0	0/0		
Louisville	2-0	3	0-0	0-0	0-0	1/0.5	0	0	1	0	0/0.0		
Marquette	0-0	0	0-0	0-0	0-0	0/0	0	0	0	0	0/0		
Pittsburgh	0-0	0	0-0	0-0	0-0	0/0	0	0	0	0	0/0		
Providence	1-0	0	0-0	0-0	0-0	1/1.0	0	0	0	0	0/0.0		
Rutgers	0-0	0	0-0	0-0	0-0	0/0	0	0	0	0	0/0		
St. John's	1-0	1	1-1	0-0	0-0	0/0	0	0	0	0	2/2.0		
Seton Hall	0-0	0	0-0	0-0	0-0	0/0	0	0	0	0	0/0		
South Florida	0-0	0	0-0	0-0	0-0	0/0	0	0	0	0	0/0		
Syracuse	1-0	1	0-0	0-0	0-0	0/0	0	0	0	0	0/0		
Villanova	1-0	2	0-0	0-0	0-0	0/0	0	0	0	0	0/0		
West Virginia	1-0	1	1-1	1-1	0-0	0/0	0	0	0	0	3/3.0		

Career Stats vs. The RIC FAST

#### **Career Statistics**

Career riigiis	Season	GP-GS	MP	FG-FGA	PCT.	3PT-A	PCT.	FT-FTA	PCT.	REB./AVG	. A	S	В	PF-D	PTS/AVG.
Points7, twice	2007-08	Did not	play												
Field Goals	2008-09	20-0	90	20-31	.645	3-7	.429	7-9	.778	23/1.2	7	5	3	10-0	50/2.5
FG Att/ vs. UCLA, 2///09	2009-10	3-0	38	5-10	.500	1-5	.200	0-0	.000	5/2.5	1	2	0	5-0	11/3.7
Points	TOTAL	23-0	128	25-41	.610	4-12	.333	7-9	.778	28/1.2	8	7	3	15-0	61/2.7

FG Pct	1.000, 6 times
3-Pt. Field Goals	1,three times
3-Pt.FG Att	3 vs. Furman, 11/30/08
3-Pt. FG Pct	1.000, three times
Free Throws	2, three times
FT Att 3 vs. 9	South Dakota, 12/2/08
ET Det	1 000 three times

**Career Highs** 

Keb	4, three times	
Assists	2, twice	-
Blocks 2	vs. South Dakota, 12/2/08	-
Steals	1, four times	
Minutes	18 vs. Furman, 11/30/08	

Season	GP-GS	MP	FG-FGA	PCT.	3PT-A	PCT.	FT-FTA	PCT.	REB./AVG.	Α	S	В	PF-D	PTS/AVG.
2007-08	B Did not	play												
2008-09	11-0	16	4-6	.667	1-2	.500	0-0	.000	5/0.5	0	0	1	3-0	9/0.8
2009-10	)													_
TOTAL	11-0	16	4-6	.667	1-2	.500	0-0	.000	5/0.5	0	0	1	3-0	9/0.8



### 33 • MIKE BROGHAMMER

6-9 • 243 • FORWARD • FR. ORONO, MINN. (HOPKINS)



#### As a Freshman (2009-10)

- Played nine minutes in first college outing and finished with five points and two rebounds
- Scored two points against Saint Francis
- Saw one minute of action against Long Beach State

#### 2009-10 Game-By-Game Statistics

Opponent	FG	3FG	FT	O-D-R	PF	Pts.	Α	TO	В	S	Min.
North Florida	2-3	0-0	1-2	2-0-2	1	5	0	0	0	O	9
Saint Francis	1-1	0-0	0-0	0-0-0	0	2	0	0	0	0	2
Long Beach State	0-0	0-0	0-0	0-0-0	0	0	0	0	0	0	1

Liberty

Kennesaw State

Northwestern

Idaho State

**UCF** 

IUPUI

Loyola Marymount

UČLA

Bucknell

Providence

Connecticut

West Virginia Cincinnati

Syracuse

DePaul

Villanova

Rutgers

Cincinnati

USF

Seton Hall

St. John's Louisville

Pittsburgh

Georgetown

Connecticut

Marquette

Career Stats vs. The BIG EAST															
Opponent	•••														
Cincinnati	0-0	0	0-0	0-0	0-0	0/0.0	0	0	0	0	0				
Connecticut	0-0	0	0-0	0-0	0-0	0/0.0	0	0	0	0	0				
DePaul	0-0	0	0-0	0-0	0-0	0/0.0	0	0	0	0	0				
Georgetown	0-0	0	0-0	0-0	0-0	0/0.0	0	0	0	0	0				
Louisville	0-0	0	0-0	0-0	0-0	0/0.0	0	0	0	0	0				
Marquette	0-0	0	0-0	0-0	0-0	0/0.0	0	0	0	0	0				
Pittsburgh	0-0	0	0-0	0-0	0-0	0/0.0	0	0	0	0	0				
Providence	0-0	0	0-0	0-0	0-0	0/0.0	0	0	0	0	0				
Rutgers	0-0	0	0-0	0-0	0-0	0/0.0	0	0	0	0	0				
St. John's	0-0	0	0-0	0-0	0-0	0/0.0	0	0	0	0	0				
Seton Hall	0-0	0	0-0	0-0	0-0	0/0.0	0	0	0	0	0				
USF	0-0	0	0-0	0-0	0-0	0/0.0	0	0	0	0	0				
Syracuse	0-0	0	0-0	0-0	0-0	0/0.0	0	0	0	0	0				
Villanova	0-0	0	0-0	0-0	0-0	0/0.0	0	0	0	0	0				
West Virginia	a 0-0	0	0-0	0-0	0-0	0/0.0	0	0	0	0	0				

3-Pt. Field Goals.....-

3-Pt. FG Pct. . . . -

Free Throws . 1 vs. North Florida, 11/14/09

FT Att. ....... 2 vs. North Florida, 11/14/09

FT Pct......500 vs. North Florida, 11/14/09 Reb...... 2 vs. North Florida, 11/14/09 Assists....-Blocks ..... -Minutes ......... 9 vs. North Florida, 11/14/09


#### **Career Statistics**

Career Highs S	Season	GP-GS	MP	FG-FGA	PCT.	3PT-A	PCT.	FT-FTA	PCT.	REB./AV	G. A	S	В	PF-D	PTS/AVG.
Points 5 vs. North Florida, 11/14/09	2009-10	3-0	12	3-4	.750	0-0	.000	1-2	.500	2/0.7	0	0	0	1-0	7/2.3
Field Goals 2 vs. North Florida, 11/14/09	TOTAL	3-0	12	3-4	.750		.000	1-2	.500	2/0.7	0	0	0	1-0	7/2.3
FG Att 3 vs. North Florida, 11/14/09															
FG Pct 1.000 vs. Saint Francis, 11/16/09															

#### **Career BIG EAST Statistics**

Season GP-GS MP FG-FGA PCT. 3PT-A PCT. FT-FTA PCT. REB./AVG. A S B PF-D PTS/AVG. 2009-10

**TOTAL** 



### 32 • JOEY BROOKS

6-5 • 215 • GUARD • FR. HOUSTON, TEXAS (STRAKE JESUIT)



#### As a Freshman (2009-10)

- Scored two points in first career outing vs. North Florida
- Notched two points against Saint Francis
- Recorded a steal in one minute against Long Beach State

#### 2009-10 Game-By-Game Statistics

Opponent	FG	3FG	FT	O-D-R	PF	Pts.	Α	TO	В	S	Min.
North Florida	1-2	0-1	0-0	0-0-0	1	2	0	0	0	1	4
Saint Francis	1-1	0-0	0-0	0-0-0	0	2	0	0	0	0	2
Long Beach State	0-0	0-0	0-0	0-0-0	0	0	0	1	0	1	1

Liberty

Kennesaw State

Northwestern

Idaho State

UCF

IUPUI

Loyola Marymount

UCLA

Bucknell

Providence

Connecticut

USF

West Virginia Cincinnati

Syracuse

DePaul Villanova

Rutgers

Cincinnati

USF Seton Hall

St. John's

Louisville

Pittsburgh

Georgetown Connecticut

Marquette

	Career Stats vs. The BIG EAST														
Opponent	GP-GS	Min.	FG-A	3PT-A	FT-A	Reb.	Α	PF	В	S	Pts.				
Cincinnati	0-0	0	0-0	0-0	0-0	0/0.0	0	0	0	0	0				
Connecticut	0-0	0	0-0	0-0	0-0	0/0.0	0	0	0	0	0				
DePaul	0-0	0	0-0	0-0	0-0	0/0.0	0	0	0	0	0				
Georgetown	0-0	0	0-0	0-0	0-0	0/0.0	0	0	0	0	0				
Louisville	0-0	0	0-0	0-0	0-0	0/0.0	0	0	0	0	0				
Marquette	0-0	0	0-0	0-0	0-0	0/0.0	0	0	0	0	0				
Pittsburgh	0-0	0	0-0	0-0	0-0	0/0.0	0	0	0	0	0				
Providence	0-0	0	0-0	0-0	0-0	0/0.0	0	0	0	0	0				
Rutgers	0-0	0	0-0	0-0	0-0	0/0.0	0	0	0	0	0				
St. John's	0-0	0	0-0	0-0	0-0	0/0.0	0	0	0	0	0				
Seton Hall	0-0	0	0-0	0-0	0-0	0/0.0	0	0	0	0	0				
USF	0-0	0	0-0	0-0	0-0	0/0.0	0	0	0	0	0				
Syracuse	0-0	0	0-0	0-0	0-0	0/0.0	0	0	0	0	0				
Villanova	0-0	0	0-0	0-0	0-0	0/0.0	0	0	0	0	0				
West Virginia	a 0-0	0	0-0	0-0	0-0	0/0.0	0	0	0	0	0				

#### **Career Statistics**

,	Season	GP-GS	MP	FG-FGA	PCT.	3PT-A	PCT.	FT-FTA	PCT.	REB./AVG.	Α	S	В	PF-D	PTS/AVG.
,	2009-10	3-0	7	2-3	.667	0-1	.000	0-0	.000	3/1.5	1	2	0	1-0	41.3
) ;	TOTAL	3-0	7	2-3	.667	0-1	.000	0-0	.000	3/1.5	1	2	0	1-0	4/1.3

#### **Career BIG EAST Statistics**

Season GP-GS MP FG-FGA PCT. 3PT-A PCT. FT-FTA PCT. REB./AVG. A S B PF-D PTS/AVG. 2009-10

**TOTAL** 

#### **Career Highs**

Points 2 vs. North Florida, 11/14/09
Field Goals1, twice
FG Att 2 vs. North Florida, 11/14/09
FG Pct 1.000 vs. Saint Francis, 11/16/09
3-Pt. Field Goals
3-Pt.FG Att1 vs. North Florida, 11/14/09
3-Pt. FG Pct
Free Throws
FT Att
FT Pct
Reb
Assists
Blocks
Steals 1 vs. North Florida, 11/14/09
Minutes 4 vs. North Florida, 11/14/09



### 45 • JACK COOLEY

6-9 • 244 • FORWARD • FR.

GLENVIEW, ILL. (GLENBROOK SOUTH)



#### As a Freshman (2009-10)

- Made collegiate debut vs. North Florida and grabbed two re-
- Played two minutes against Saint Francis
- Saw one minute of action against Long Beach State

#### 2009-10 Game-By-Game Statistics

Opponent	FG	3FG	FT	O-D-R	PF	Pts.	Α	TO	В	S	Min.
North Florida	0-1	0-0	0-0	1-1-2	1	0	1	0	1	1	9
Saint Francis	0-2	0-0	0-0	1-0-1	0	0	0	0	0	0	2
Long Beach State	0-0	0-0	0-0	0-0-0	0	0	0	0	0	0	1

Liberty

Kennesaw State

Northwestern

Idaho State

**UCF** 

IUPUI

Loyola Marymount

UČLA

Bucknell

Providence

Connecticut

West Virginia

Cincinnati Syracuse

DePaul Villanova

Rutgers

Cincinnati

USF

Seton Hall St. John's

Louisville

Pittsburgh

Georgetown

Connecticut

Marquette

		(	Career S	Stats vs.	. The I	BIG EAST					
Opponent	GP-GS	Min.	FG-A	3PT-A	FT-A	Reb.	A	PF	В	S	Pts.
Cincinnati	0-0	0	0-0	0-0	0-0	0/0.0	0	0	0	0	0
Connecticut	0-0	0	0-0	0-0	0-0	0/0.0	0	0	0	0	0
DePaul	0-0	0	0-0	0-0	0-0	0/0.0	0	0	0	0	0
Georgetown	0-0	0	0-0	0-0	0-0	0/0.0	0	0	0	0	0
Louisville	0-0	0	0-0	0-0	0-0	0/0.0	0	0	0	0	0
Marquette	0-0	0	0-0	0-0	0-0	0/0.0	0	0	0	0	0
Pittsburgh	0-0	0	0-0	0-0	0-0	0/0.0	0	0	0	0	0
Providence	0-0	0	0-0	0-0	0-0	0/0.0	0	0	0	0	0
Rutgers	0-0	0	0-0	0-0	0-0	0/0.0	0	0	0	0	0
St. John's	0-0	0	0-0	0-0	0-0	0/0.0	0	0	0	0	0
Seton Hall	0-0	0	0-0	0-0	0-0	0/0.0	0	0	0	0	0
USF	0-0	0	0-0	0-0	0-0	0/0.0	0	0	0	0	0
Syracuse	0-0	0	0-0	0-0	0-0	0/0.0	0	0	0	0	0
Villanova	0-0	0	0-0	0-0	0-0	0/0.0	0	0	0	0	0
West Virginia	0-0	0	0-0	0-0	0-0	0/0.0	0	0	0	0	0

3-Pt. Field Goals....--

Reb...... 2 vs. North Florida, 11/14/09 Assists....... 1 vs. North Florida, 11/14/09 Blocks ...... 1 vs. North Florida, 11/14/09 Steals........... 1 vs. North Florida, 11/14/09 Minutes ...... 9 vs. North Florida, 11/14/09

#### **Career Statistics**

C 11' I	Career Statistics														
Career Highs	Season	GP-GS	MP	FG-FGA	PCT.	3PT-A	PCT.	FT-FTA	PCT.	REB./A	VG. A	S	В	PF-D	PTS/AVG.
Points	2009-10	3-0	12	0-3	.000	0-0	.000	0-0	.000	3/1.0	1	1	1	1-0	0/0.0
Field Goals	TOTAL	3-0	12	0-3	.000		.000		.000	3/1.0	1	1	1	1-0	0/0.0
FG Att2 vs. Saint Francis, 11/16/09										-, -, -	-	-	-		.,
FG Pct															

#### **Career BIG EAST Statistics**

Free Throws ..... -Season GP-GS MP FG-FGA PCT. 3PT-A PCT. FT-FTA PCT. REB./AVG. A S B PF-D PTS/AVG. FT Att. ..... -2009-10 

TOTAL



### 25 • Tom Knight

6-9 • 251 • FORWARD • FR. **DIXFIELD, ME. (DIRIGO)** 



#### As a Freshman (2009-10)

• Missed first three games of the season with a sprained ankle

#### 2009-10 Game-By-Game Statistics

FG 3FG FT O-D-R PF Pts. A TO B S Min. Opponent

North Florida DNP- Inj. DNP-Inj. Saint Francis Long Beach State DNP-Inj.

Liberty

Kennesaw State Northwestern

Idaho State **UCF** 

IUPUI

Loyola Marymount

UČLA Bucknell

Providence

Connecticut

West Virginia Cincinnati

Syracuse

DePaul

Villanova

Rutgers

Cincinnati

USF

Seton Hall

St. John's Louisville

Pittsburgh

Georgetown Connecticut

Marquette

		(	Career	Stats vs.	. The I	BIG EAST					
Opponent	GP-GS	Min.	FG-A	3PT-A	FT-A	Reb.	Α	PF	В	S	Pts.
Cincinnati	0-0	0	0-0	0-0	0-0	0/0.0	0	0	0	0	0
Connecticut	0-0	0	0-0	0-0	0-0	0/0.0	0	0	0	0	0
DePaul	0-0	0	0-0	0-0	0-0	0/0.0	0	0	0	0	0
Georgetown	0-0	0	0-0	0-0	0-0	0/0.0	0	0	0	0	0
Louisville	0-0	0	0-0	0-0	0-0	0/0.0	0	0	0	0	0
Marquette	0-0	0	0-0	0-0	0-0	0/0.0	0	0	0	0	0
Pittsburgh	0-0	0	0-0	0-0	0-0	0/0.0	0	0	0	0	0
Providence	0-0	0	0-0	0-0	0-0	0/0.0	0	0	0	0	0
Rutgers	0-0	0	0-0	0-0	0-0	0/0.0	0	0	0	0	0
St. John's	0-0	0	0-0	0-0	0-0	0/0.0	0	0	0	0	0
Seton Hall	0-0	0	0-0	0-0	0-0	0/0.0	0	0	0	0	0
USF	0-0	0	0-0	0-0	0-0	0/0.0	0	0	0	0	0
Syracuse	0-0	0	0-0	0-0	0-0	0/0.0	0	0	0	0	0
Villanova	0-0	0	0-0	0-0	0-0	0/0.0	0	0	0	0	0
West Virginia	0-0	0	0-0	0-0	0-0	0/0.0	0	0	0	0	0

3-Pt. Field Goals.....-3-Pt.FG Att. ....-

FT Pct.....-

Assists.....-Blocks ..... -Steals.....-Minutes ..... -

#### **Career Statistics**

**Career Highs** Season GP-GS MP FG-FGA PCT. 3PT-A PCT. FT-FTA PCT. REB./AVG. A S B PF-D PTS/AVG. Points ..... 2009-10 Field Goals .....-**TOTAL** FG Pct. ..... -

#### 3-Pt. FG Pct....--Free Throws ..... -**Career BIG EAST Statistics** FT Att. ..... -

Season GP-GS MP FG-FGA PCT. 3PT-A PCT. FT-FTA PCT. REB./AVG. A S B PF-D PTS/AVG. 2009-10

Reb.....-**TOTAL** 

### 2009-10 Game-By-Game Statistics

Opponent North Florida Notre Dame	Overall FG-A 27-55 28-50	<b>Pct.</b> .491 <b>.560</b>	3-Point FG-A 7-15 14-25	Pct467 .560	FT-A 4-5 16-19	Pct800 .842	<b>O-D-Tot.</b> 7-15-22 <b>8-21-29</b>	<b>PF</b> 14 <b>8</b>	<b>A</b> 16 <b>21</b>	TO 12 11	<b>B</b> 1 <b>4</b>	<b>S</b> 6 7	Pts 65 86
Saint Francis	26-54	.481	13-19	.684	7-10	.700	6-15-21	24	16	16	1	7	72
Notre Dame	<b>34-61</b>	<b>.557</b>	<b>12-23</b>	<b>.522</b>	<b>15-22</b>	<b>.682</b>	<b>16-24-40</b>	<b>13</b>	<b>20</b>	<b>13</b>	<b>4</b>	<b>8</b>	<b>95</b>
Long Beach State Notre Dame	26-63	.413	4-15	.267	6-11	.545	12-21-33	15	13	17	0	9	62
	<b>33-57</b>	<b>.579</b>	<b>6-15</b>	<b>.400</b>	<b>10-14</b>	<b>.714</b>	<b>5-27-32</b>	<b>11</b>	<b>19</b>	<b>16</b>	<b>1</b>	<b>8</b>	<b>82</b>



#### **2009-10 Box Scores**

Game 1

Notre Dame 86, North Florida 65 November 14, 2009

Purcell Pavilion at the Joyce Center - Notre Dame, Ind.

North Florida	FG-A	FG-A	FT-A	REB	PF	TP	Α	TO	BK	ST	MIN
Andy Diaz	5-10	0-0	0-0	2-0-2	4	10	3	1	0	1	21
David Jeune	3-5	0-1	0-0	0-2-2	1	6	1	1	0	0	19
Brad Haugabrook	2-5	0-0	0-0	1-3-4	0	4	0	2	0	0	21
Jeron Granberry	5-9	2-3	1-1	0-0-0	1	13	3	2	0	0	25
Stan Januska	5-6	4-5	0-0	0-2-2	4	14	3	1	0	0	17
William Wilson	3-4	1-1	0-0	1-2-3	0	7	3	0	0	5	26
Matt Sauey	1-3	0-0	3-4	0-1-1	3	5	2	1	1	0	14
Eni Cuka	0-6	0-4	0-0	0-1-1	1	0	0	1	0	0	16
Germaine Sparks	1-3	0-0	0-0	0-1-1	0	2	1	0	0	0	17
Zach Riggins	1-3	0-1	0-0	0-0-0	0	2	0	1	0	0	16
Kyle Groothius	1-1	0-0	0-0	1-2-3	0	2	0	0	0	0	8
Team				2-1-3				2			
TOTALS	27-55	7-15	4-5	7-15-22	14	65	15	12	1	6	200
FG%: 1st Half 7-2	4292:	2nd Ha	alf 20-3	31645: 0	Game	e .49	1: 3-	PT%	: 1st	На	lf 2-7.

FG%: 1st Half 7-24, .292; 2nd Half 20-31, .645; Game .491; 3-PT%: 1st Half 2-7, .286; 2nd Half 5-8, .625; Game .467; FT%: 1st Half 0-0, .00; 2nd Half 4-5, .800; Game .800; Deadhall: 1

Notre Dame	FG-A	FG-A	FT-A	REB	PF	TP	Α	TO	BK	ST	MIN
Tyrone Nash	1-2	0-0	2-4	0-3-3	2	4	1	1	1	3	24
Luke Harangody	5-13	0-3	9-9	1-6-7	0	19	4	0	2	0	26
Tory Jackson	3-4	3-4	0-0	1-1-2	0	9	7	1	0	0	27
Jonathan Peoples	4-7	3-5	0-0	1-2-3	0	11	3	2	0	1	30
Ben Hansbrough	5-6	5-5	4-4	0-2-2	0	19	4	2	0	1	31
Tom Kopko	0-0	0-0	0-0	0-0-0	0	0	0	1	0	0	2
Tim Abromaitis	5-6	3-4	0-0	2-2-4	1	13	0	0	0	0	21
Joey Brooks	1-2	0-1	0-0	0-0-0	1	2	0	0	0	1	4
Mike Broghammer	2-3	0-0	1-2	2-0-2	1	5	0	0	0	0	9
Carleton Scott	2-6	0-3	0-0	0-1-1	2	4	1	3	0	0	15
Tim Andree	0-0	0-0	0-0	0-0-0	0	0	0	1	0	0	2
Jack Cooley	0-1	0-0	0-0	1-1-2	1	0	1	0	1	1	9
Team				0-3-3							
TOTALC		440=	46 40		_		~ -			_	

**TOTALS**28-50 14-25 16-19 8-21-29 8 86 21 11 4 7 200
FG%: 1st Half 14-23, .609; 2nd Half 14-27, .519; Game .560; 3-PT%: 1st Half 8-13, .615; 2nd Half 6-12, .500; Game .560; FT%: 1st Half 11-13, .846; 2nd Half 5-6, .833; Game .842; Deadball: 2.

SCORE BY PERIODS	1	2	F
North Florida	16	49	65
Notre Dame	47	39	86

OFFICIALS: Mike Stuart, Brent Hampton, Todd Williams

TECHNICALS: North Florida - None. Notre Dame - None

ATTENDANCE: 8,048

Notes: Notre Dame improved to 2-0 versus North Florida and 7-0 versus teams from the Atlantic Sun Conference ... The Irish improved to 87-18 (829) all-time in season openers and 36-6 (.857) at Purcell Pavilion at the Joyce Center ... Notre Dame is 10-0 in season openers under Mike Brey ... Ben Hansbrough tied a Purcell Pavilion record as he went 5-5 from three-point range en route to a 19-point performance in his Notre Dame debut ... Tim Abromaitis scored a career-high 13 points and registered double figures for the first time in his career ... Luke Harangody scored in double figures for the 87th time in his career ... Tory Jackson's seven assists moved him into a tie for fifth-place on the all-time career assist list with 516.

#### Game 2

Notre Dame 95, Saint Francis (PA) 72 November 16, 2009

Purcell Pavilion at the Joyce Center - Notre Dame, Ind.

Saint Francis	FG-A	FG-A	FT-A	REB	PF	TP	Α	TO	BK	ST	MIN
Cedric Latimer	5-7	1-3	1-1	2-0-2	5	12	2	4	0	0	18
Kurt Hoffman	0-1	0-0	2-2	1-3-4	3	2	2	4	0	1	22
Devin Sweeney	6-13	2-2	2-5	0-4-4	4	16	2	4	1	1	30
Chris Johnson	0-4	0-0	0-0	0-1-1	1	0	6	0	0	2	18
Sorena Orandi	2-4	2-3	2-2	0-1-1	0	8	1	0	0	1	18
Chris McFarland	0-0	0-0	0-0	0-0-0	0	0	0	0	0	0	1
Austin Fowler	1-2	1-1	0-0	0-0-0	0	3	1	0	0	2	10
Umar Shannon	7-11	4-6	0-0	0-0-0	1	18	0	0	0	0	25
Anthony Ervin	4-8	2-3	0-0	0-0-0	2	10	1	1	0	0	22
Tony Peters	0-1	0-0	0-0	1-1-2	3	0	0	0	0	0	13
Will Felder	1-3	1-1	0-0	1-3-4	5	3	1	3	0	0	21
Ron Johnson	0-0	0-0	0-0	0-1-1	0	0	0	0	0	0	2
Team				1-1-2				2			
TOTALS	26-54	12_10	7-10	6-15-21	24	72	16	16	1	7	200

**TOTALS** 26-54 13-19 7-10 6-15-21 24 72 16 16 1 7 200 FG%: 1st Half 13-26, .500; 2nd Half 13-28, .464; Game .481; 3-PT%: 1st Half 7-11, .636; 2nd Half 6-8, .750; Game .684; FT%: 1st Half 5-8 .625; 2nd Half 2-2, 1.000; Game .700; Deadball: 1

Notre Dame	FG-A	FG-A	FT-A	REB	PF	TP	Α	то	BK	ST	MIN
Tyrone Nash	5-6	0-0	1-1	2-1-3	4	11	0	3	0	1	18
Luke Harangody	8-17	3-6	8-11	3-6-9	3	27	2	4	2	0	36
Tory Jackson	4-8	1-3	0-0	3-4-7	1	9	9	1	0	3	37
Jonathan Peoples	2-4	0-1	0-0	1-0-1	1	4	0	1	1	3	24
Ben Hansbrough	5-10	4-6	4-8	2-2-4	1	18	7	1	0	0	36
Tim Abromaitis	6-10	3-6	2-2	2-3-5	2	17	2	1	1	0	27
Joey Brooks	1-1	0-0	0-0	0-0-0	0	2	0	0	0	0	2
Mike Broghammer	1-1	0-0	0-0	0-0-0	0	2	0	0	0	0	2
Carleton Scott	2-2	1-1	0-0	0-4-4	1	5	0	1	0	1	16
Jack Cooley	0-2	0-0	0-0	1-0-1	0	0	0	0	0	0	2
Team				2-4-6							
TOTALS	34-61	12-23	15-22	16-24-40	13	95	20	13	4	8	200

FG%: 1st Half 14-26, .538; 2nd Half 20-35, .571; Game .557; 3-PT%: 1st Half 7-13, .538; 2nd Half 5-10, .500; Game .522; FT%: 1st Half 10-13, .769; 2nd Half 5-9, .556; Game .682; Deadball: 3

SCORE BY PERIODS	1	2	F
Saint Francis	38	34	72
Notre Dame	45	50	95

**OFFICIALS:** Ed Corbett, Chris Beaver, Evon Burroughs **TECHNICALS:** Saint Francis - None. Notre Dame - None

ATTENDANCE: 7,512

**Notes:** With the victory, Notre Dame now leads the all-time series 11-0 ...The Irish improved to 23-0 all-time versus teams from the Northeast Conference ... Notre Dame extended it non-conference win streak to 39 games ... Luke Harangody moved into seventh on the all-time career scoring list with 1,869 career points ... Harangody recorded his 47th career game with 20-plus points ... Tim Abromaitis registered his second consecutive double-figure outing (first time in his career) ... Tyrone Nash's 11 points marked a career high and was the second time in his career in double figures.



Game 3

Notre Dame 82, Long Beach State 62

November 19, 2009

Purcell Pavilion at the Joyce Center - Notre Dame, Ind.

Long Beach State	FG-A	FG-A	FT-A	REB	PF	TP	Α	то	BK	ST	MIN
Eugene Phelps	4-9	0-0	1-2	10-8-18	4	9	2	5	0	0	36
T.J. Robinson	7-10	0-0	2-4	0-6-6	2	16	0	2	0	0	32
Larry Anderson	9-15	1-2	1-3	1-3-4	1	20	5	4	0	3	37
Casper Ware	2-10	0-0	2-2	0-2-2	3	6	3	3	0	1	36
Stephan Gilling	0-4	0-3	0-0	0-0-0	4	0	1	0	0	0	15
Greg Plater	4-13	3-10	0-0	0-0-0	1	11	1	2	0	4	30
Arturas Lazdauska	s 0-2	0-0	0-0	1-1-2	0	0	1	0	0	0	9
Lin Chang	0-0	0-0	0-0	0-1-1	0	0	0	0	0	0	2
Jerramy King	0-0	0-0	0-0	0-0-0	0	0	0	0	0	1	1
Kyle Richardson	0-0	0-0	0-0	0-0-0	0	0	0	1	0	0	1
Andrew Fleming	0-0	0-0	0-0	0-0-0	0	0	0	0	0	0	1
Team				0-0-0							
TOTALS	26-63	4-15	6-11	12-21-33	15	62	13	17	0	9	200

FG%: 1st Half 15-34, .441; 2nd Half 11-29, .379; Game .413; 3-PT%: 1st Half 3-7, .429; 2nd Half 1-8, .125; Game .267; FT%: 1st Half 2-3, .667; 2nd Half 4-8, .500; Game .545; Deadball: 3.

Notre Dame	FG-A	FG-A	FT-A	REB	PF	TP	Α	TO	BK	ST	MIN
Tyrone Nash	2-3	0-0	2-3	0-3-3	3	6	2	2	0	1	27
Luke Harangody	13-23	0-2	3-3	1-11-12	0	29	2	5	0	0	37
Tory Jackson	4-11	1-4	4-6	1-3-4	2	13	4	3	1	3	36
Jonathan Peoples	4-7	1-3	1-2	2-2-4	0	10	3	2	0	0	34
Ben Hansbrough	5-6	1-2	0-0	0-3-3	2	11	7	1	0	2	34
Tim Abromaitis	4-5	3-3	0-0	1-3-4	2	11	1	1	0	0	22
Joey Brooks	0-0	0-0	0-0	0-0-0	0	0	0	1	0	1	1
Mike Broghammer	0-0	0-0	0-0	0-0-0	0	0	0	0	0	0	1
Carleton Scott	1-2	0-1	0-0	0-0-0	2	2	0	1	0	1	7
Jack Cooley	0-0	0-0	0-0	0-0-0	0	0	0	0	0	0	1
Team				0-2-2							

**TOTALS** 33-57 6-15 10-14 5-27-32 11 82 19 16 1 8 200 FG%: 1st Half 15-29, .517; 2nd Half18-28, .643; Game .579; 3-PT%: 1st Half 4-10, ..400; 2nd Half 2-5, .400; Game .400; FT%: 1st Half 3-5, .600; 2nd Half 7-9, .778; Game .714; Deadball: 2.

 SCORE BY PERIODS
 1
 2
 F

 Long Beach State
 35
 27
 62

 Notre Dame
 37
 45
 82

OFFICIALS: Jim Burr, J.D. Collins, Mike Roberts

TECHNICALS: Long Beach State - None. Notre Dame - None

**ATTENDANCE:** 7,876

Notes: This was the first-ever meeting between the Irish and Long Beach State ... Notre Dame extended its home streak against non-conference opponents to 40 games ... Notre Dame improved to 4-0 versus teams from the Big West Conference ... Luke Harangody recorded his 51st career double-double and moved into fourth on the all-time career field goals made list with 718 ... Harangody also notched his 48th career game with 20-plus points ... Tory Jackson moved into fourth on the all-time career assist list with 529 ... Tyrone Nash's 27 minutes of playing time marked a personal best.



#### 2009-10 Notre Dame Men's Basketball Notre Dame Combined Team Statistics (as of Nov 19, 2009) All games

RECORD:	OVERALL	HOME	AWAY	NEUTRAL
ALL GAMES	3-0	3-0	0-0	0-0
CONFERENCE	0-0	0-0	0-0	0-0
NON-CONFERENCE	3-0	3-0	0-0	0-0

					Tota	I	3-Poi	nt	F-Thr	OW	I	Rebou	nds									
##	Player	gp-gs	min	avg	fg-fga	fg%	3fg-fga	3fg%	ft-fta	ft%	off	def	tot	avg	pf	dq	а	to	blk	stl	pts	avg
44	HARANGODY, Luke	3-3	99	33.0	26-53	.491	3-11	.273	20-23	.870	5	23	28	9.3	3	0	8	9	4	0	75	25.0
23	HANSBROUGH, Ben	3-3	101	33.7	15-22	.682	10-13	.769	8-12	.667	2	7	9	3.0	3	0	18	4	0	3	48	16.0
21	ABROMAITIS, Tim	3-0	70	23.3	15-21	.714	9-13	.692	2-2	1.000	5	8	13	4.3	5	0	3	2	1	0	41	13.7
03	JACKSON, Tory	3-3	100	33.3	11-23	.478	5-11	.455	4-6	.667	5	8	13	4.3	3	0	20	5	1	6	31	10.3
20	PEOPLES, Jonathan	3-3	88	29.3	10-18	.556	4-9	.444	1-2	.500	4	4	8	2.7	1	0	6	5	1	4	25	8.3
01	NASH, Tyrone	3-3	69	23.0	8-11	.727	0-0	.000	5-8	.625	2	7	9	3.0	9	0	3	6	1	5	21	7.0
34	SCOTT, Carleton	3-0	38	12.7	5-10	.500	1-5	.200	0-0	.000	0	5	5	1.7	5	0	1	5	0	2	11	3.7
33	BROGHAMMER, Mike	3-0	12	4.0	3-4	.750	0-0	.000	1-2	.500	2	0	2	0.7	1	0	0	0	0	0	7	2.3
32	BROOKS, Joey	3-0	7	2.3	2-3	.667	0-1	.000	0-0	.000	0	0	0	0.0	1	0	0	1	0	2	4	1.3
05	KOPKO, Tom	1-0	2	2.0	0-0	.000	0-0	.000	0-0	.000	0	0	0	0.0	0	0	0	1	0	0	0	0.0
45	COOLEY, Jack	3-0	12	4.0	0-3	.000	0-0	.000	0-0	.000	2	1	3	1.0	1	0	1	0	1	1	0	0.0
41	ANDREE, Tim	1-0	2	2.0	0-0	.000	0-0	.000	0-0	.000	0	0	0	0.0	0	0	0	1	0	0	0	0.0
	Team										2	9	11					1				
	Total	3	600		95-168	.565	32-63	.508	41-55	.745	29	72	101	33.7	32	0	60	40	9	23	263	87.7
	Opponents	3	600		79-172	.459	24-49	.490	17-26	.654	25	51	76	25.3	53	-	45	45	2	22	199	66.3

TEAM STATISTICS	ND	OPP
SCORING	263	199
Points per game	87.7	66.3
Scoring margin	+21.3	-
FIELD ĞOALS-ATT	95-168	79-172
Field goal pct	.565	.459
3 POINT FG-ATT	32-63	24-49
3-point FG pct	.508	.490
3-pt FG made per game	10.7	8.0
FREE THROWS-ATT	41-55	17-26
Free throw pct	.745	.654
F-Throws made per game	13.7	5.7
REBOUNDS	101	76
Rebounds per game	33.7	25.3
Rebounding margin	+8.3	-
ASSISTS	60	45
Assists per game	20.0	15.0
TURNOVERS	40	45
Turnovers per game	13.3	15.0
Turnover margin	+1.7	-
Assist/turnover ratio	1.5	1.0
STEALS	23	22
Steals per game	7.7	7.3
BLOCKS	9	2
Blocks per game	3.0	0.7
ATTENDANCE	23436	0
Home games-Avg/Game	3-7812	0-0
Neutral site-Avg/Game	-	0-0

Score by Periods	1st	2nd	Totals
Notre Dame	129	134	263
Opponents	89	110	199

Date	Opponent		Score	Att.
11-14-09	NORTH FLORIDA	W	86-65	8048
11-16-09	ST. FRANCIS (PA)	W	95-72	7512
11-19-09	LONG BEACH STATE	W	82-62	7876

<sup>\* -</sup> Conference game