

NЗ

N15

N19

N22

N26

N27

N28

D2

D8

D12

D20

D29

D31

J4

J9

J12

J16

.119

J24

J27

J30

F1

F6

F9

F14

F16

F20

F23

F27

M1

M5

M6

M7

M8

M9

M21

M23

(5/6) Iona

(3/4) IPFW

(3/4) Valparaiso

(4/4) Charlotte

(3/3) @ Purdue^{ESPN2}

(3/3) • VillanovaBETV

(3/3) • South Florida

(3/3) • Providence

(3/3) • @ Svracuse

(3/3) • Pittsburgh

(4/3) • @ Cincinnati

(4/3) • @ St. John's (22/23)

(4/3) • @ Georgetown (14/12)

(4/3) • DePaulESPN2

Marguette

@ Seton Hall

Connecticut^{ESPN2}

BIG EAST 1st Round²

BIG EAST Final^{2-ESPN}

BIG EAST 2nd Round^{2-BETV}

BIG EAST Semifinal^{2-ESPNU}

NCAA 1st Round^{3-ESPN/ESPN2}

NCAA 2nd Round^{3-ESPN/ESPN2}

BIG EAST Quarterfinal^{2-ESPNU}

(3/3) • @ Rutgers ESPN2

(4/5) • @ Louisville^{CBS C}

Schedule

www.UND.com

www.bigeast.org

www.gomarquette.com

(4) Indianapolis (exhibition)

(5/6) @ Michigan State (21/21)BTN

(5/6) vs. San Diego St. (23/24)1-FCS B

(5/6) vs. South Carolina1-FCS B

(5/6) vs. Oklahoma (20/17)^{1-FCS B}

(3/3) @ Central Florida CBS C

(3/3) Vanderbilt (18/16)CBS C

(3/3) • @ Connecticut (1/1) ESPN

(4/5) • West Virginia (16/11) ESPNU

(5/6) Eastern Michigan

(4/7) Arkansas-Pine Bluff

W, 97-53

W, 102-57

W, 68-67

W, 80-45

W, 84-79

W, 78-55

W, 81-71

W, 69-59

W, 96-60

W, 88-47

W, 90-31

W, 85-52

W, 74-69

W, 79-75

W, 81-46

W, 81-64

L, 46-70

W, 78-60

W, 74-66

W, 84-59

W. 74-73

W, 75-63

W, 86-76

W, 66-50

W, 90-66

L, 71-76

L, 66-76

7:00 ET

2:00 ET

7:00 ET

TBA

7:00 ET

2009-10 ND Women's Basketball: Game 27 #7/3 Notre Dame Fighting Irish (23-3 / 10-3 BIG EAST) vs

Marguette Golden Eagles (14-12 / 5-8 BIG EAST)

◆DATE: ◆TIME: ◆AT:	February 23, 2010 7:00 p.m. ET Notre Dame, Ind.	♦WEBCAST: ♦RADIO:
	Purcell Pavilion (9,149)	♦LIVE STATS:
SERIES:	ND leads 28-6	♦TWITTER:
♦1ST MTG:	MU 66-41 (2/3/78)	◆TEXT ALERT:
♦LAST MTG:	MU 75-65 (1/13/09)	♦TICKETS:

Storylines

- Notre Dame will honor its seven seniors in a pre-game ceremony. The Irish are 26-6 alltime on Senior Night, with a 19-3 record in the Muffet McGraw era.
- Tuesday's game is expected to be sold out. the school-record fifth sellout of the season for Notre Dame, and the seventh time the Irish will play in front of a capacity crowd this vear.

n the night when Notre Dame celebrates its senior class, the No. 7 Irish will look to tap into some of their veteran knowledge as they look to snap a two-game losing streak Tuesday with a 7 p.m. (ET) BIG EAST matchup against Marquette at Purcell Pavilion. The game will be webcast live and free of charge on the official Notre Dame athletics web site, UND.com.

The Irish (23-3, 10-3) are coming off a rough week that saw them lose a pair of road games at ranked opponents, most recently a 76-66 setback at No. 14/12 Georgetown on Saturday. Notre Dame led by as many as seven points early, and got within three points with under 90 seconds to play, but couldn't quite nab the win.

Senior guard/tri-captain Ashley Barlow led the Irish with a season-high 21 points and a game-best eight rebounds, including a careerhigh five three-pointers.

Rankings

- Notre Dame is No. 7 in the latest Associated Press poll and was tied for No. 3 in last week's ESPN/USA Today poll.
- Marquette is not ranked.

Notre Dame's Probable Starting Lineup (C = captain)

No	Name	Pos	Ht	Yr	PPG	RPG	Other	Notes
52	Erica Williamson	С	6-4	Sr.	4.1	2.5	0.7 bpg	 5.7 ppg., 2.7 rpg. in past 3 games
20	Ashley Barlow (C)	G	5-9	Sr.	11.7	5.4	2.5 apg	Season-high 21 pts (5-9 3FG) at GU
23	Melissa Lechlitner (C)	G	5-7	Sr.	7.7	2.0	3.2 apg	• ND 22-2 all-time when she has 5+ asst.
24	Lindsay Schrader (C)	G	6-0	Sr.	11.3	7.3	1.6 apg	DNP @ STJ/GU (1st career missed gms)
44	Alena Christiansen	G	5-7	Sr.	1.0	0.6	0.4 spg	Walk-on with career-high 5 pts vs. Charlotte
Off	the Bench For the I	rish						
_1	Erica Solomon	F	6-2	So.	3.4	1.3	0.9 apg	9th school history for career bpg (1.07)
4	Skylar Diggins	G	5-9	Fr.	14.1	4.2	2.8 apg	• 4-time BIG EAST Freshman of the Week
12	Fraderica Miller	G	5-10	So.	2.4	2.2	1.2 spg	Defensive stopper (1 steal per 7.3 min)
14	Devereaux Peters	F	6-2	Jr.	5.9	5.4	1.3 bpg	Career-high 14 rebs/6 blks at St. John's
15	Kaila Turner	G	5-8	Fr.	1.8	0.8	0.7 apg	Career-high 4 rebounds vs. Villanova
21	Natalie Novosel	G	5-11	So.	5.7	2.3	1.8 apg	 1 of 5 ND players with 30+ steals
22	Brittany Mallory	G	5-10	Jr.	7.9	3.4	2.4 apg	 One of BIG EAST's top "sixth men"
32	Becca Bruszewski	F	6-1	Jr.	9.6	3.5	1.6 apg	Career-high 25 pts, 10-17 FG vs. DPU
Pronu	nciations: Bruszewski (broo-SHE	FF-ske	e); Frade	rica (fru	h-DARE-u	uh-kuh); K	aila (KAY-luh);	Lechlitner (LECK-light-ner); Novosel (KNOW-vuh-sell)

<i>,</i>	(OT) V3.
	UND.com (live)
	Pulse FM (96.9/92.1)
	Bob Nagle, p-b-p
	UND.com
	@ndwbbsid
	UND.com
	(574) 631-7356

Web Sites

- ♦ Notre Dame:
- ♦ Marguette: ♦ BIG EAST:

Setting The Standard

Under the guidance of 23rd-year head coach Muffet McGraw, Notre Dame has evolved into one of the country's leading women's basketball powers. The Irish have appeared in 16 NCAA Tournaments (including a current streak of 14 in a row) and advanced to the NCAA Sweet 16 seven times in the past 12 years. Notre Dame also has reached the NCAA Women's Final Four twice, winning college basketball's ultimate prize with the 2001 national championship.

In its history, Notre Dame has developed nine All-Americans, 10 WNBA players (including seven draft picks in the past nine years) and four USA Basketball veterans (eight medals won). Now in their 33rd season in 2008-09, the Irish own an all-time record of 683-299 (.696).

Notre Dame Head Coach Muffet McGraw Saint Joseph's '77

- 23rd season at Notre Dame
- 519-200 (.722) at Notre Dame.
- 607-241 (.716) in 28th season overall.
- ♦ 2001 consensus National Coach of the Year
- Four-time Naismith Coach of the Year finalist
- ◆ Four-time conference Coach of the Year
 - BIG EAST (2001)
- Midwestern Collegiate/Horizon League (1991)
 - North Star (1988)
 - East Coast (@ Lehigh 1983)
- ♦ 2009 WBCA Carol Eckman Award recipient
- NCAA Regional Semifinal^{3-ESPN} M27 NCAA Regional Semifinal^{3-ESPN} M28 NCAA Regional Final^{3-ESPN} M29 M30 NCAA Regional Final^{3-ESPN} NCAA National Semifinals^{4-ESPN} A4
- NCAA Championship Game4-ESPN A6 TBA

(x) = numbers before opponent name indicate ND rank in AP/ ESPN-USA Today polls; numbers after are opponent rank.

- = BIG EAST Conference game
- BIG EAST Cultifiete/Regainer
 Paradise Jam (St. Thomas, U.S. Virgin Islands)
 BIG EAST Championship (Hartford, Conn.)
 NCAA Championship (1st/2nd rounds at Purcell Pavilion; Regionals at Dayton, Ohio; Kansas City, Mo.; Memphis, Tenn.; Sacramento, Calif.)
- 4 = NCAA Women's Final Four (San Antonio, Texas)

CBS C = Game televised live on CBS College Sports BETV = Game to be televised live on BIG EAST TV package BTN = Game televised live on Big Ten Network FCS B = Game webcast live on Fox College Sports Broadband

NOTE: All regular-season home games not scheduled for commercial TV (except Nov. 15 vs. Arkansas-Pine Bluff) will be webcast live on UND.com.

All games will air live on radio on South Bend's Pulse FM (96.9/92.1) and worldwide on the Internet at UND.com.

All times Eastern and subject to change



Cove

ring

the

rish

Quick Hitters

• Notre Dame is in the midst of a 54-week run in the Associated Press poll, the second-longest streak in school history (56 from 1998-2002).

- The Irish appeared in the top five of the AP poll for the first 15 weeks this season, marking the second-longest string of consecutive AP Top 5 rankings in program history behind only the final 17 weeks in 2000-01.
- Notre Dame's 15-game winning streak earlier this season tied for the third-longest in school history, and longest since a school-record 23-game run from Nov. 17, 2000-Feb. 14, 2001.
- At 15-0, the Irish posted the second-best start in program history, topped only by a 23-0 debut in 2000-01 (the season in which Notre Dame won its first NCAA title).
- The Irish have secured their 16th 20-win season in the past 17 years, as well as the 20th in the 23-year **Muffet McGraw** era (1987-88 to present) and the 24th in the program's 33-year history.
- Notre Dame has defeated five ranked opponents (Michigan State, San Diego State, Oklahoma, Vanderbilt, West Virginia) in eight tries this season, including three wins away from home.
- The Irish won the 2009 Paradise Jam Island Division title (their first regular-season tourney crown since the 2005 Duel in the Desert in Las Vegas), with freshman guard Skylar Diggins capturing MVP honors and senior guard/tri-captain Melissa Lechlitner

LAST IRISH GAME

#14/12 Georgetown 76, #4/3 Notre Dame 66 February 20, 2010 McDonough Arena (Washington, D.C.)

Notre Dame (66)

Player	min	íg-a	3fg-a	ft-a	reb	ast	pf	tp
Bruszewski	13	2-2	0-0	0-0	0	0	3	4
Diggins	38	3-8	0-4	3-3	4	4	2	9
Barlow	35	7-13	5-9	2-2	8	3	2	21
Mallory	29	3-7	1-3	2-2	2	2	3	9
Lechlitner	31	4-9	1-3	2-2	3	3	5	11
Peters	17	1-3	0-0	0-0	0	1	4	2
Turner	2	0-0	0-0	0-0	0	0	0	0
Novosel	19	0-2	0-1	2-2	2	2	1	2
Williamson	16	3-3	0-0	2-4	4	0	2	8
Team					8			
Totals	200	23-47	7-20	13-15	31	15	22	66

Georgetown (76)

2

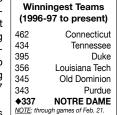
Player	min	fg-a	3fg-a	ft-a	reb	ast	pf	tp			
Magee	35	7-16	0-0	3-5	7	0	2	17			
Butler	7	1-1	0-0	0-0	2	0	4	2			
McNutt	26	0-5	0-3	1-2	3	2	2	1			
Kirkland	4	0-0	0-0	0-0	1	0	0	0			
Fuller	21	0-2	0-1	2-4	2	5	2	2			
Wright	18	2-7	0-3	0-0	0	3	1	4			
Crawford	30	4-8	0-0	10-11	6	2	0	18			
McBride	8	2-3	0-0	2-2	1	0	1	6			
Rodgers	35	9-16	3-5	3-4	6	0	1	24			
Roche	16	1-5	0-2	0-0	1	1	1	2			
Team					7						
Totals	200	26-63	3-14	21-28	36	13	14	76			
Notre Dam Georgetow		30 36 33 43		66 76							

FG Pct: Notre Dame 48.9, Georgetown 41.3. 3-PT FG Pct: Notre Dame 35.0, Georgetown 21.4. FT Pct: Notre Dame 86.7, Georgetown 75.0. Turnovers: Notre Dame 21, Georgetown 10. Blocked Shots: Notre Dame 4 (Barlow 2), Georgetown 3 (Magee 2). Steals: Notre Dame 6 (Barlow, Mallory 2), Georgetown 14 (MaGee, Crawford, Rodgers 2). Attendance: 2,417 (capacity). making the all-tournament team.

- At least seven different players have led the Irish in scoring, rebounding and assists this season. In addition, 11 of the 13 players on the Notre Dame roster have scored in double figures at least once this year.
- In Monday's NCAA statistical rankings, Notre Dame appears among the top 25 in eight categories, including top-10 rankings in five areas — steals (4th at 13.1 spg.), assists (6th at 18.0 apg.), turnover margin (8th at +6.62), scoring offense (8th at 78.7 ppg.) and won-loss percentage (8th at .885).
- Conversely, Notre Dame has no player ranked higher than 58th in any NCAA statistical category — senior guard/tri-captain **Ashley Barlow** is 58th in the land in steals at 2.5 per game.
- Notre Dame is forcing 23.4 turnovers per game this season, including 26.1 at home. The Irish also have caused at least 20 takeaways in 20 of 26 games to date, with no fewer than 25 opponent turnovers in 10 games (and six 30-takeaway nights) this year.
- Notre Dame is averaging 8,604 fans per game this year, unofficially ranking fifth in the nation and showing a 20-percent increase from last year (7,168). The Irish also are the only school from the top 25 of the final 2008-09 NCAA attendance rankings to see an increase in attendance this year.

Other Notre Dame Notables

Notre Dame is among the nation's winningest programs during the past 14 seasons (1996-97 to present), ranking seventh with 337 victories. Notre Dame has



Notre Dame has ranked among the

top 20 in the nation in attendance each of the past nine seasons. Last year, the program finished ninth in the country for the second year in a row with an average of 7,168 fans for its 13 home games (the second-highest single-season attendance average in school history). The Irish also have drawn 5,000-or-more fans to 137 of their last 139 home games, including 10 Purcell Pavilion sellouts (most recently on Feb. 14, 2010 vs. DePaul).

The Irish have become a regular fixture in the WNBA Draft in recent years, as seven Notre Dame players have been selected in the past nine seasons. **Charel Allen** was the most recent Irish player to be chosen, going to the Sacramento Monarchs in the third round (43rd overall pick) of the 2008 WNBA Draft. **Ruth Riley** (San Antonio) was active in the league during the '09 season, helping the Silver Stars return to the playoffs for the third consecutive season. Three of Notre Dame's eight WNBA alums have won a total of four league championships — Riley won a pair of crowns with the Detroit Shock (2003 Finals MVP, 2006), **Coquese Washington**

Notre Dame Sports Information

C112 Joyce Center, Second Floor Notre Dame, IN 46556 phone (574) 631-7516 // fax (574) 631-7941 Chris Masters, Asst. Sports Information Director (WBB) masters.5@nd.edu // cell (574) 532-4166

Media Services

The official Notre Dame athletics web site contains schedules, rosters, updated statistics and some historical information from previous seasons. High-resolution color headshots and action photos of Notre Dame players, coaches and staff are available upon request. Official Notre Dame athletics web site: http://www.UND.com

In-Season Interview Policy

All requests for Notre Dame player, coach or staff interviews must be made through **Chris Masters** and 24 hours' notice is appreciated. Please be aware that student-athletes' academic obligations always take precedence before any interview requests.

Media members also may speak to Irish team personnel before or after practice sessions. While most practices are open to the media, some may be closed at the coaching staff's discretion — contact **Chris Masters** for the latest practice schedule and availability.

On game days, no interviews will be granted with any Notre Dame player or coach prior to competition.

Credentials / Parking

Season credentials will be issued to all media covering the Irish on a regular basis. Please note — any Notre Dame men's basketball season credential also offers access to all Irish women's basketball games.

For single-game credentials, contact **Chris Masters** no later than 24 hours before tipoff. Credential requests may be submitted via phone, fax or e-mail. Passes will be left at the media will call entrance (Gate 1) of Purcell Pavilion.

Parking is free for all Irish women's basketball games in the large lot south of Purcell Pavilion. Due to construction in the vicinity of the arena, there are no designated parking lots or specific parking passes for media members.

Credentials remain the property of the University of Notre Dame and may be revoked at any time.

Game Notes

Notre Dame's game notes package is completed and made available on-line through the official Irish athletics web site during the season, usually at least one day prior to tipoff. Notre Dame's game notes are in Adobe PDF format and will be distributed via *electronic means only* (e-mail or web). Fax distribution is by request only.

Please contact **Chris Masters** if you wish to be added to the e-mail distribution list for Notre Dame's regular women's basketball releases.

Gameday Services

Gameday packages containing game notes, programs and other information will be available prior to all home contests. A pre-game meal also will be served in the Monogram Room media area (exit through stands above Gate 8 to right of press row, entrance on right after exiting outer concourse doors) beginning 75 minutes before tipoff.

A bank of statistics monitors is located on press row for the media's convenience. Final statistics books include an official NCAA box score and play-by-play. Telephone, copier and fax services are available on a first-come, firstserved basis. Purcell Pavilion also offers wireless Internet capability – check with **Chris Masters** for access.

Post-Game Interviews

Following each Notre Dame home game, Irish head coach **Muffet McGraw** and selected players, as well as the visiting head coach and selected players, will be available to speak with the media. Post-game press conferences are held in the Hammes Auditorium, located between Gates 1 & 2 on the first floor of Purcell Pavilion (exit court via Gate 1 ramp on opposite end of court from press row, go straight and turn right at the Notre Dame women's basketball office; auditorium entrance will be on your left).

Media members should submit player requests for post-game interviews to **Chris Masters** at the final media timeout of the second half.





	BIG	GS (thru Feb. 22) BIG EAST Overall		
	w	L	w	L
(1/1) Connecticut	13	0	27	0
(8/8) West Virginia	11	2	24	3
(13/12) Georgetown	11	2	22	4
♦(7/3) NOTRE DAME	10	3	23	3
(18/23) St. John's	9	4	21	5
Rutgers	7	6	15	12
Providence	6	7	15	11
Syracuse	6	7	19	7
DePaul	6	7	17	10
Marquette	5	8	14	12
South Florida	5	8	14	12
Pittsburgh	4	9	15	11
Cincinnati	4	9	11	14
ouisville	4	9	12	14
/illanova	2	11	13	13
Seton Hall	1	12	9	17

Player of the Week

I luyer of the	NUUN
Nov. 23	
Nov. 30	Erica Morrow, Syracuse
Dec. 7	Chelsea Marandola, Providence
Dec. 14	Jessica Lawson, South Florida
Dec. 21	Brittany Ray, Rutgers
Dec. 28	Maya Moore, Connecticut
Jan. 4	Tina Charles, Connecticut
Jan. 11	Tina Charles, Connecticut
	Tina Charles, Connecticut
Jan. 25	Maya Moore, Connecticut
Feb. 1	Jessica Lawson, South Florida
Feb. 8	Nicole Michael, Syracuse
Feb. 15	Tina Charles, Connecticut
Feb. 22	Monique Reid, Louisville

Freshman of the Week

Nov. 23	Skylar Diggins, Notre Dame
Nov. 30	Sugar Rodgers, Georgetown
Dec. 7	Kayla Alexander, Syracuse
Dec. 14	Asya Bussie, West Virginia
Dec. 21	Shenneika Smith, St. John's
Dec. 28	Sugar Rodgers, Georgetown
Jan. 4	Sugar Rodgers, Georgetown
Jan. 11	Skylar Diggins, Notre Dame
Jan. 18	Sugar Rodgers, Georgetown
Jan. 25	Skylar Diggins, Notre Dame
Feb. 1	Shenneika Smith, St. John's
Feb. 8	Skylar Diggins, Notre Dame
Feb. 15	Nadirah McKenith, St. John's
F 1 00	Shenneika Smith, St. John's

Upcoming BIG EAST Games

Tuesday, February 23	
Marquette at Notre Dame	7:00p
 West Virginia at Cincinnati 	7:00p
 Georgetown at Villanova (CBS C) 	7:00p
 Providence at South Florida 	7:00p
 Pittsburgh at DePaul (CBS C) 	9:00p
Wednesday, February 24	
 Connecticut at Syracuse 	7:00p
 Louisville at Seton Hall 	7:00p
 St. John's at Rutgers 	7:30p
Thursday, February 25	
Jacksonville State at Georgetown	7:30p
- indicates BIG EAST Conference game	

All times Eastern and subject to change



toiled for the 2000 Houston Comets, while Jacqueline Batteast was Riley's teammate on the '06 title-winning squad in Detroit.

For the fourth year in a row, the Irish posted a perfect 100-percent Graduation Success Rate (GSR), according to figures released by the NCAA in October 2009. What's more, since Muffet McGraw became the Irish head coach in 1987, every Notre Dame women's basketball player that has completed her athletic and academic eligibility at the University has graduated (a 58-for-58 success rate), with all five members of this year's senior class on target to graduate by May 2010 (Erica Williamson earned her undergraduate degree one semester early in January 2010).

A Quick Look At Marguette

It's been an up-and-down season for Marguette, as the Golden Eagles have battled through injuries and growing pains to pick up a pair of wins over ranked opponents (Pittsburgh and Georgetown). However, MU also has had to deal with some frustrating close losses, particularly of late, with the Golden Eagles dropping five of their last six (four by 10 points or fewer).

Most recently, Marguette (14-12, 5-8 BIG EAST) fell to DePaul, 72-63 last Saturday in Milwaukee. The Golden Eagles led by as many as 10 points in the first half, but DePaul scorched the nets in the second half (.556 FG%) and pulled away late for the win. Junior guard Angel Robinson and senior guard Lauren Thomas-Johnson led MU with 13 points apiece.

Robinson, a returning second-team all-BIG EAST selection, is one of the top all-around threats in the conference, averaging team highs of 12.3 points, 4.7 assists and 2.3 steals per game. Sophomore forward Jessica Pachko, a member of last year's BIG EAST All-Freshman Team, is second on the team in scoring (10.7 ppg.) and tops in rebounding (6.7 rpg.).

Head coach Terri Mitchell is in her 14th season at Marquette, having compiled a 269-158 (.630) record at the school. She is 2-8 against Notre Dame in her coaching career.

The Notre Dame-Marquette Series

It's the longest running series in Notre Dame women's basketball history, as the Irish and Marquette prepare to meet for the 35th time in a rivalry that extends all the way back to the program's first varsity season in 1977-78.

Notre Dame is 28-6 all-time against the Golden Eagles, with a 17-1 record against MU at Purcell Pavilion. However, Marquette comes into Tuesday's game having won two of the past three matchups after the Irish had won 26 of the previous 27.

The Last Time Notre Dame and **Marguette Met**

Marquette coach Terri Mitchell has been waiting for a signature win over a top team for her program. She finally got one on Jan. 13, 2009, when Marquette upset No. 10/4 Notre Dame 75-65 in Milwaukee.

The victory was the first over a Top 10 opponent in school history.

LAST IRISH GAME vs. MARQUETTE

Marguette 75, #10/4 Notre Dame 65 January 13, 2009 Al McGuire Center (Milwaukee, Wis.)

Notre Dame (65)													
Player	min	fg-a	3fg-a	ft-a	reb	ast	pf	tp					
Bruszewski	25	6-11	0-1	0-1	5	1	4	12					
Williamson	8	0-1	0-0	1-2	0	1	2	1					
Barlow	36	5-11	3-7	2-2	6	2	2	15					
Lechlitner	37	6-19	1-3	2-2	3	4	3	15					
Schrader	33	3-10	0-0	1-2	11	4	1	7					
Solomon	14	1-3	0-0	0-1	1	0	3	2					
Watson	19	1-6	1-4	0-0	3	3	3	3					
Miller	2	0-0	0-0	0-0	0	0	0 3	0					
Novosel Team	26	4-6	0-0	2-4	4 2	0	3	10					
Totals	200	26-67	5-15	8-14	∠ 35	15	21	65					
Totals	200	20-07	5-15	0-14	35	15	21	05					
Marquette	(75)		Marquette (75)										
Player	min	fg-a	3fg-a	ft-a	reb	ast	pf	tp					
Pachko	33	fg-a 6-8	0-0	2-2	8	2	1	14					
Pachko Jones	33 19	fg-a 6-8 3-3	0-0 0-0	2-2 0-0	8 5	2 0	1	14 6					
Pachko Jones Robinson	33 19 34	fg-a 6-8 3-3 6-20	0-0 0-0 1-3	2-2 0-0 6-9	8 5 9	2 0 6	1 2 3	14 6 19					
Pachko Jones Robinson Ellis	33 19 34 32	fg-a 6-8 3-3 6-20 7-13	0-0 0-0 1-3 2-5	2-2 0-0 6-9 2-3	8 5 9 2	2 0 6 5	1 2 3 2	14 6 19 18					
Pachko Jones Robinson Ellis McMorris	33 19 34 32 26	fg-a 6-8 3-3 6-20 7-13 4-8	0-0 0-0 1-3 2-5 1-3	2-2 0-0 6-9 2-3 2-2	8 5 9 2 4	2 0 6 5 4	1 2 3 2 0	14 6 19 18 11					
Pachko Jones Robinson Ellis McMorris Monfre	33 19 34 32 26 13	fg-a 6-8 3-3 6-20 7-13 4-8 1-1	0-0 0-0 1-3 2-5 1-3 0-0	2-2 0-0 6-9 2-3 2-2 0-0	8 5 9 2 4 3	2 0 6 5 4 3	1 2 3 2 0 0	14 6 19 18 11 2					
Pachko Jones Robinson Ellis McMorris Monfre Harris	33 19 34 32 26 13 1	fg-a 6-8 3-3 6-20 7-13 4-8 1-1 0-0	0-0 0-0 1-3 2-5 1-3 0-0 0-0	2-2 0-0 6-9 2-3 2-2 0-0 0-0	8 5 9 2 4 3 0	2 0 6 5 4 3 0	1 2 3 2 0 0 0	14 6 19 18 11 2 0					
Pachko Jones Robinson Ellis McMorris Monfre Harris Thomas-Johnson	33 19 34 32 26 13 1 15	fg-a 6-8 3-3 6-20 7-13 4-8 1-1 0-0 0-5	0-0 0-0 1-3 2-5 1-3 0-0 0-0 0-0	2-2 0-0 6-9 2-3 2-2 0-0 0-0 3-4	8 5 9 2 4 3 0 2	2 0 6 5 4 3 0 0	1 2 3 2 0 0 0 2	14 6 19 18 11 2 0 3					
Pachko Jones Robinson Ellis McMorris Monfre Harris Thomas-Johnson Fiedorowicz	33 19 34 32 26 13 1 15 7	fg-a 6-8 3-3 6-20 7-13 4-8 1-1 0-0 0-5 0-0	0-0 0-0 1-3 2-5 1-3 0-0 0-0 0-0 0-0	2-2 0-0 6-9 2-3 2-2 0-0 0-0 3-4 0-0	8 9 2 4 3 0 2 2	2 0 6 5 4 3 0 0 0	1 2 3 2 0 0 0 2 1	14 6 19 18 11 2 0 3 0					
Pachko Jones Robinson Ellis McMorris Monfre Harris Thomas-Johnson Fiedorowicz Thrower	33 19 34 32 26 13 1 15	fg-a 6-8 3-3 6-20 7-13 4-8 1-1 0-0 0-5	0-0 0-0 1-3 2-5 1-3 0-0 0-0 0-0	2-2 0-0 6-9 2-3 2-2 0-0 0-0 3-4	8 5 9 2 4 3 0 2	2 0 6 5 4 3 0 0	1 2 3 2 0 0 0 2	14 6 19 18 11 2 0 3					
Pachko Jones Robinson Ellis McMorris Monfre Harris Thomas-Johnson Fiedorowicz	33 19 34 32 26 13 1 15 7	fg-a 6-8 3-3 6-20 7-13 4-8 1-1 0-0 0-5 0-0	0-0 0-0 1-3 2-5 1-3 0-0 0-0 0-0 0-0	2-2 0-0 6-9 2-3 2-2 0-0 0-0 3-4 0-0	8 5 9 2 4 3 0 2 2 6	2 0 6 5 4 3 0 0 0	1 2 3 2 0 0 0 2 1	14 6 19 18 11 2 0 3 0					
Pachko Jones Robinson Ellis McMorris Monfre Harris Thomas-Johnson Fiedorowicz Thrower Team Totals	33 19 34 32 26 13 1 15 7 20 200	fg-a 6-8 3-3 6-20 7-13 4-8 1-1 0-0 0-5 0-0 0-1 27-59	0-0 0-0 1-3 2-5 1-3 0-0 0-0 0-0 0-0 0-0 0-0 0-0	2-2 0-0 6-9 2-3 2-2 0-0 0-0 3-4 0-0 2-2 17-22	8 5 9 2 4 3 0 2 2 6 1	2 0 6 5 4 3 0 0 0 1	1 2 3 2 0 0 2 1 3	14 6 19 18 11 2 0 3 0 2					
Pachko Jones Robinson Ellis McMorris Monfre Harris Thomas-Johnson Fiedorowicz Thrower Team	33 19 34 32 26 13 1 15 7 20 200	fg-a 6-8 3-3 6-20 7-13 4-8 1-1 0-0 0-5 0-0 0-1	0-0 0-0 1-3 2-5 1-3 0-0 0-0 0-0 0-0 0-0 0-0 4-11	2-2 0-0 6-9 2-3 2-2 0-0 0-0 3-4 0-0 2-2	8 5 9 2 4 3 0 2 2 6 1	2 0 6 5 4 3 0 0 0 1	1 2 3 2 0 0 2 1 3	14 6 19 18 11 2 0 3 0 2					

FG Pct: Notre Dame 38.8, Marquette 45.8. 3-PT FG Pct: Notre Dame 33.3, Marquette 36.6, <u>FT Pct</u>: Notre Dame 33.3, Marquette 36.4. <u>FT Pct</u>: Notre Dame 57.1, Marquette 77.3. <u>Turnovers</u>: Notre Dame 17, Marquette 20. <u>Blocked Shots</u>: Notre Dame 3, Marquette 4. <u>Steals</u>: Notre Dame 14 (Barlow 6), Marquette 9 (McMorris, Thrower 2). <u>At</u>tendance: 1,850.

Angel Robinson scored 19 and Krystal Ellis added 18 to help Marquette snap the Fighting Irish's seven-game winning streak.

The game was tied at 52 with 10:18 remaining. Marquette closed the game on a 23-13 run. Ellis sparked the surge with two three-pointers and Robinson added seven points for the Golden Eagles (11-5, 2-1 BIG EAST).

Melissa Lechlitner and Ashley Barlow led the Fighting Irish (14-2, 3-1) with 15 points each.

The Last Time Notre Dame and Marguette Met At Purcell Pavilion

Tulyah Gaines got Notre Dame's defense going, then she got going offensively.

Gaines stopped Marguette's Krystal Ellis after she burned Notre Dame for 13 points in the first eight minutes. Then Gaines scored a season-high 22 points to pace the Irish offensively in a 99-76 victory on Feb. 13, 2008, at Purcell Pavilion.

Ellis scored 13 points as Marquette jumped to an early 23-17 lead on 10-of-15 shooting. But the Fighting Irish switched to a box-and-one defense, with Gaines guarding Ellis, and went on a 21-1 run. The Golden Eagles went more than nine minutes without a basket. Ellis had just one shot the rest of the half and finished the game with 18 points.

The only other player in double figures for the Golden Eagles was Courtney Weibel, who scored 11 of her 14 points in the second half.

Gaines, who was 10-of-15 shooting, repeatedly drove for layups. Charel Allen added 13



points and the Irish shot a season-high 64 percent. Marquette had not allowed an opponent to shoot better than 49 percent all season.

<u>ה</u>ן אברעאברעאר

Marquette, which bounced back from a 19point deficit against Cincinnati a week earlier, trailed 45-31 at halftime. The Golden Eagles closed to 13 points early in the second half, but the Irish quickly answered with a 7-0 run.

The Irish, who led by as many as 32, didn't make a basket in the final 3:58 as they failed to become the first team in 13 years to break 100 against Marguette.

Other Notre Dame-Marquette Series Tidbits

- From 1982-2006, Notre Dame won 26 of 27 games in the series after Marguette won three of the first four meetings (twice in Milwaukee, once in South Bend). However, the Golden Eagles have won two of the past three matchups, both in Milwaukee.
- Six of the past seven games in the series have been particularly close (10 points or fewer), with a winning margin of just 6.5 points per game. Yet, only once in the 34game series has a contest gone to overtime - a 67-65 Notre Dame victory in 2006 (won on a Megan Duffy layup at the horn).
- The 28 victories and 34 series games both are school records. Syracuse, Valparaiso and Notre Dame's most recent opponent, Georgetown, are tied for second on the series wins list (23), while Notre Dame has played DePaul 33 times for second on that list.
- With Marquette's arrival in the BIG EAST for the 2005-06 season, the Irish and Golden Eagles have been members of the same conference three times. Previously, the teams shared affiliations for two-year periods in the North Star (1986-88) and Midwestern Collegiate (1989-91) conferences. The NSC now is defunct, while the MCC was renamed the Horizon League. Notre Dame is 10-2 against Marquette in conference play, going 4-0 in both the NSC and MCC, and 2-2 in the BIG FAST
- Marguette has topped the 70-point mark five times against Notre Dame. Conversely, the Irish have scored at least 70 points against the Golden Eagles 22 times, all in the past 28 meetings.
- MU tied its series high with 76 points in its last visit to Purcell Pavilion (a 99-76 Irish win on Feb. 13, 2008). The 99 points also were the most for Notre Dame since Dec. 21, 1990 (a 109-56 win in South Bend).
- Five of Marguette's six series wins have come in Milwaukee, while Notre Dame is 17-1 all-time against the Golden Eagles at Purcell Pavilion, including an active 16-game winning streak.
- The MU record books include two additional Golden Eagle victories over the Irish, both of which came in 1976 (52-47 on Feb. 4 in Milwaukee: 45-41 on Feb. 28 in South Bend). and both of which were played prior to Notre Dame's program elevating to varsity status (as an AIAW Division III entity) in 1977-78.
- Both coaches Notre Dame's Muffet McGraw and Marquette's Terri Mitchell

Notre Dame In the Polls

Associated	Press	Poll	

					National			
Notre Dame In the Polls								
Associated Press Poll								
			Weeks	s Ranked	Polls			
Week P	oints	Rank	09-10	All Time	5			
Oct. 30, 2009 (Pre)	799	4	1	179				
Nov. 16, 2009	844	5	2	180				
Nov. 23, 2009	833	5	3	181				
Nov. 30, 2009	850	5	4	182	L			
Dec. 7, 2009	900	3	5	183				
Dec. 14, 2009	900	4	6	184				
Dec. 21, 2009	913	3	7	185				
Dec. 28, 2009	923	3	8	186				
Jan. 4, 2010	918	3	9	187				
Jan. 11, 2010	923	3	10	188				
Jan. 18, 2010	852	4	11	189				
Jan. 25, 2010	890	3	12	190				
Feb. 1, 2010	896	3	13	191				
Feb. 8, 2010	894	4	14	192				
Feb. 15, 2010	891	4	15	193				
Feb. 22, 2010	724	7	16	194				
SEASON HIGHS	923	3	16*	54*				

ESPN/USA Today/WBCA Coaches' Poll

			Weeks	s Ranked
Week	Points	Rank	09-10	All Time
Nov. 4, 2009 (Pre)	438	7	1	171
Nov. 17, 2009	578	6	2	172
Nov. 24, 2009	608	6	3	173
Dec. 1, 2009	614	6	4	174
Dec. 8, 2009	669	4	5	175
Dec. 15, 2009	677	4	6	176
Dec. 22, 2009	704	3	7	177
Dec. 29, 2009	717	3	8	178
Jan. 5, 2010	714	3	9	179
Jan. 12, 2010	717	3	10	180
Jan. 19, 2010	655	5	11	181
Jan. 26, 2010	702	3	12	182
Feb. 2, 2010	702	3	13	183
Feb. 9, 2010	697	3	14	184
Feb. 16, 2010	696	t-3	15	185
Feb. 23, 2010	TBA			
SEASON HIGHS	717	3	15*	15*
* = current streak of poll a	appearances	;		

- are members of the Women's Basketball Coaches Association (WBCA) Board of Directors. McGraw serves as that body's NCAA Division I Legislative Chair, while Mitchell is the group's treasurer (Connecticut's Geno Auriemma is the current WBCA president).

Going Out On Top

Although it won't be Notre Dame's final regularseason home game, the program will take time to honor its seven departing seniors (five players, plus student managers Tom Bacsik and Bryant Welters) on Tuesday night with a special pre-game ceremony.

Notre Dame is 26-6 (.813) all-time on Senior Night, including a 19-3 (.864) record in the Muffet McGraw era (1987-88 to present). In fact, the Irish lost their first Senior Night game under McGraw (69-68 vs. DePaul in 1988), but have proceeded to win on 19 of the past 21 Senior Days since then. The only setbacks during this current stretch came in 2002, when Villanova edged the Irish, 48-45, to break Notre Dame's school-record 51-game home winning streak, and in 2007, when Rutgers pulled away late for a 76-60 win.

Bouncing Back

In recent years, Notre Dame has shown exceptional resiliency when it comes to responding to

Associated Press Poll

• F	ebruary 22, 2010: Poll #	#16		
	Team (First-Place Vot	es) Rec	Pts	LW
1	Connecticut (40)	27-0	1,000	1
2	Stanford	25-1	959	2
2 3	Nebraska	25-0	918	2 3 5
	Tennessee	24-2	882	5
5	Xavier	22-3	809	6 8
6	Duke	23-4	791	8
4 5 6 7 8	NOTRE DAME	23-3	724	4
8	♦West Virginia	24-3	706	9
9	Florida State	23-4	676	10
10	Ohio State	26-4	663	7
11	Oklahoma	19-7	592	11
12	Texas A&M	19-6	514	15
13	♦Georgetown	22-4	493	14
14	Texas	19-7	457	12
15	Iowa State	20-5	426	13
<u>16</u>	Kentucky	23-4	422	16
17	Baylor	19-7	372	18
18	♦St. John's	21-5	309	22
19	Gonzaga	23-4	236	21
20	LSU	18-7	185	23
21	Virginia	20-6	176	
22	Georgia Tech	21-7	129	19
23	Oklahoma State	18-8	118	17
24	(tie) Georgia	20-7	114	20
	(tie) Hartford	23-3	114	_
Oth	ers Receiving Votes	♦Vanderbilt 54	♦Mich	nigan

State 34, TCU 25, Wisconsin-Green Bay 23, Fresno State 18, UCLA 13, Middle Tennessee 13, Iowa 12, Arkansas-Little Rock 7, Princeton 7, Dayton 4, North Carolina 3, DePaul 1.

ESPN/USA Today/WBCA Coaches' Poll • February 16, 2010: Poll #15

- 1	Team (First-Place Votes)	Rec	Pts	LW
1	Connecticut (31)	26-0	775	1
2	Stanford	23-1	741	2
3	(tie) NOTRE DAME	23-1	696	3
	(tie) Nebraska	23-0	696	4
5	Tennessee	23-2	656	5 6
6	Xavier	20-3	617	6
7	Duke	21-4	571	7
8	♦West Virginia	22-3	559	8
9	Ohio State	25-3	539	9
10	Florida State	22-4	503	10
11	♦Oklahoma	18-7	433	12
12	(tie) ♦Georgetown	20-4	389	13
	(tie) Iowa State	19-4	389	17
14	Texas	18-6	341	19
15	Texas A&M	17-6	336	11
16	Kentucky	21-4	275	16
17	Oklahoma State	18-6	239	14
18	Virginia	19-6	211	21
19	Baylor	17-7	200	15
20	(tie) ♦Vanderbilt	18-7	185	22
	(tie) Georgia	20-6	185	18
22	Gonzaga	21-4	142	23
23	♦St. John's	20-5	120	24
24	Hartford	21-3	82	25
25	TCU	18-3	47	_
0.11	new Deschular Materia Manthe O	1' 07	<u>·</u> ·	Teele

Others Receiving Votes: North Carolina 27, Georgia Tech 21, LSU 21, Dayton 17, Gardner-Webb 12, UCLA 10, Princeton 8, Wisconsin-Green Bay 5, Michigan State 3, Tulane 3, Fresno State 2, **DePaul 1**, Arkansas-Little Rock 1, Marist 1.

I W = last week

◆ = 2009-10 Notre Dame opponent



Marquette Series



Notre Dame Leads Series 28-6

Date	Site	Result	Score
2/3/78	Milwaukee	L	41-66
2/3/79	Notre Dame	W	60-57
2/2/80	Notre Dame	L	46-67
1/10/81	Milwaukee	L	55-62
1/10/82	Minneapolis, Mi	nn.1 W	50-36
1/30/82	Notre Dame	W	60-43
2/25/83	Milwaukee	W	74-50
11/22/83	Notre Dame	W	96-63
12/13/85	Milwaukee	W	90-46
1/13/86	Notre Dame	W	75-42
1/31/87	Notre Dame	W	95-60
2/28/87	Milwaukee	W	77-53
1/26/88	Notre Dame	W	88-51
2/20/88	Milwaukee	W	79-69
12/7/88	Notre Dame	W	70-66
12/9/89	Milwaukee	W	87-67
1/18/90	Notre Dame	W	81-64
12/21/90	Notre Dame	W	109-56
1/19/91	Milwaukee	W	91-73
11/27/91	Notre Dame	W	83-68
12/1/92	Milwaukee	L	62-66
12/1/93	Notre Dame	W	90-76
2/1/95	Milwaukee	W	87-66
12/8/95	Notre Dame	W	84-62
1/2/00	Notre Dame	W	75-60
12/21/00	Milwaukee	W	75-56
12/22/01	Notre Dame	W	60-33
12/31/02	Milwaukee	W	75-68
1/1/04	Notre Dame	W	72-64
12/19/04	Milwaukee	W	50-47
1/10/06	Notre Dame	W	67-65 (ot)
1/23/07	Milwaukee	L	62-71
2/13/08	Notre Dame	W	99-76
1/13/09	Milwaukee	L	65-75
1 - Dial Classie	(championship game)		

1 = Dial Classic (championship game)

Series Scoring	Total	Average
Notre Dame	2,530	74.4
Marquette	2.044	60.1

Current Win Streak: Marquette - 1 game Muffet McGraw vs. Marquette: 19-3 Terri Mitchell vs. Notre Dame: 2-8 McGraw vs. Mitchell: McGraw leads 8-2 ND Biggest Win: 53 (109-56 on 12/21/89) MU Biggest Win: 25 (66-41 on 2/3/78) ND Longest Win Streak: 16 (1982-91) MU Longest Win Streak: 2 (1980-81)

THE TALE OF THE TAPE

	ND	MU
Overall/BIG EAST record AP/ESPN-USA Today rank*	23-3/10-3 7/3	14-12/5-8 —
SCORING Points scored per game Points allowed per game	78.7 62.0	61.5 58.9
Field goal percentage Three-point percentage Free throw percentage	.448 .342 .706	.381 .283 .710
REBOUNDING Rebounds per game Opponent rebs. per game Rebounding margin	39.8 36.3 +3.5	37.9 35.9 +2.0
OTHER Assists per game Turnovers per game Assist/turnover ratio Blocked shots per game Steals per game	18.0 16.8 1.07 3.7 13.1	13.0 18.9 0.68 2.2 9.0

* - rankings from Feb. 22 AP poll/Feb. 16 ESPN-USA Today poll



a double-digit loss. Since joining the BIG EAST Conference in 1995-96, the Irish are 53-14 (.791) in "bounce back" games, including a victory in their only such scenario this season (a 78-60 win at Louisville on Jan. 19).

Overall, Notre Dame is 78-31 (.716) in the **Muffet McGraw** era (1987-present) when playing its first game following a loss of 10 points or more.

Peaking When It Counts

When the regular season enters its stretch run in the month of February, Notre Dame historically seems to raise its level of play. Since joining the BIG EAST Conference in 1995-96, the Irish are 85-25 (.773) in February games, including a 48-5 (.906) mark at home.

In the 23-year **Muffet McGraw** era (1987present), the Irish are 133-40 (.769) in the month of February, including a 70-11 (.864) home record. In that time, Notre Dame has not had a losing February, and only once did the Irish end the month at .500 (4-4 in 1988-89, McGraw's second season in South Bend).

Chipping In

Junior guard **Brittany Mallory** has spent much of this season serving as Notre Dame's "sixth man," a role she's filled more than capably, averaging 7.9 points and career highs of 3.4 rebounds and 1.8 steals per game.

However, the Baltimore native also has proven to be a solid starter when necessary. When fifth-year senior guard **Lindsay Schrader** was sidelined for two games last week with a sprained ankle, Mallory stepped into the lineup and averaged 13.0 points and 3.5 rebounds per game on the road at nationally-ranked St. John's and Georgetown.

Twenty Questions

Notre Dame reached the 20-win mark for the 16th time in the past 17 seasons with its 75-63 victory at Rutgers on Feb. 1. The Irish now have registered 20-or-more wins 20 times in the 23-year **Muffet McGraw** era and 24 times in the program's 33-year history.

Notre Dame also hit the 20-win plateau in its 21st game this season, reaching that milestone faster than all but one Irish team — the 2000-01 squad that opened 23-0 and earned its 20th victory at Providence on Jan. 31, 2001 (one calendar day earlier than this year's club).

Tough Enough

Notre Dame already has faced a rigorous schedule through 26 games of the 2009-10 season, taking on eight ranked opponents. The Irish also have risen to that challenge quite well, winning five of those eight contests (Michigan State, San Diego State, Oklahoma, Vanderbilt and West Virginia), including three victories away from home (MSU, SDSU and OU).

In addition, two of the three losses to ranked opponents (at St. John's and at Georgetown) came by 10 points or fewer and occurred while fifth-year senior guard **Lindsay Schrader** was sidelined with a sprained left ankle (the first two games Schrader missed in her college career).

Four of Notre Dame's five wins over ranked opponents this season came during the nonconference portion of the schedule, marking the second consecutive year in which the Irish defeated four Top 25 non-conference foes.

Comeback Kids

Notre Dame has rallied from a double-digit deficit to win three times this season. The Irish erased a 10-point first-half margin at Purdue on Jan. 4, followed by a 12-point first-half spread at Louisville on Jan. 19, and most recently, they wiped out a 13-point second-half gap at home against West Virginia on Jan. 24.

The three double-digit comeback victories are the most for Notre Dame in a single season since 2002-03, when it came back to win at West Virginia (trailed by 14), at Providence (trailed by 10) and home vs. Seton Hall (trailed twice by 12).

Spread The Wealth

Notre Dame has seen at least seven different players led the team in scoring, rebounding and assists this season.

In addition, 11 of the 13 players on the Irish roster have scored in double figures at least once this season, including sophomore guard **Fraderica Miller**, and freshman guards **Skylar Diggins** and **Kaila Turner**, who each topped the 10-point mark for the first time in their careers.

What's more, five different players have scored at least 20 points in a game this year. Diggins has five 20-point games (San Diego State, Louisville, Syracuse, Pittsburgh, St. John's), while senior guard/tri-captain **Ashley Barlow** (Georgetown), junior forward **Becca Bruszewski** (DePaul), senior guard/tri-captain **Melissa Lechlitner** (Purdue) and junior guard **Brittany Mallory** (Valparaiso) have one apiece.

Stat Sheet Stuffers

Another sign of Notre Dame's versatility is seen in the number of "5-5-5" games (5 or more in points, rebounds, assists, blocks and/or steals) posted by its players this year. In fact, no fewer than six Irish players have pulled off this feat at least once during the current campaign.

Senior guard/tri-captain **Ashley Barlow** (lona, South Florida, DePaul, St. John's), freshman guard **Skylar Diggins** (UAPB, Charlotte, Syracuse, Pittsburgh) and junior guard **Brittany Mallory** (Arkansas-Pine Bluff, Oklahoma, Vanderbilt, DePaul) each have a team-high four 5-5-5 games. Junior forward **Becca Bruszewski** (Louisville), sophomore guard **Natalie Novosel** (Eastern Michigan) and junior forward **Devereaux Peters** (St. John's) each have one.

Barlow took it to another level in the Feb. 14 DePaul win with her first "5-5-5-5" game, piling up nine points, a career-high eight assists, six rebounds and five steals. Mallory nearly duplicated that trick in that same game, finishing with six points, seven rebounds, five steals and four assists.

Taking What We Can Get

Fueled by a renewed attention to defense this offseason, Notre Dame has been in the taking mood this year, forcing its opponents into at least 20 turnovers in 20 of 26 games thus far, with Irish foes averaging 23.4 giveaways per game, and Notre Dame chalking up a +6.62 turnover

Sundav

Mondav

Day of the Week



2-0 3-0

1-0

margin that is eighth-best in the nation (as of Monday).

In a two-game stretch bookending the Christmas holiday, Notre Dame harassed its opponents into a combined 79 turnovers (43 by Charlotte on Dec. 20 and 36 at UCF on Dec. 29).

Charlotte's 43 turnovers tied for the secondmost opponent giveaways in a game in school history and the most since Dec. 8, 1981, when the Irish forced sister school Saint Mary's (Ind.) into 43 turnovers during the program's second season at the Division I level. The Notre Dame record for opponent turnovers in a game is 48 by Southern Illinois-Edwardsville on Jan. 11. 1980, at DeKalb, Ill.

The Irish also are making even the most disciplined teams fall victim to their aggressive defensive style. Villanova came into its Jan. 9 game with Notre Dame ranked second in the nation with just 12.6 turnovers per game, but the Irish dogged the Wildcats into 34 turnovers (17 in each half).

Notre Dame has been especially hard on opponents in 13 home games this season, forcing 26.1 turnovers per game and collecting at least 25 in eight Purcell Pavilion contests thus far.

The Five-Finger Discount

According to Monday's NCAA statistical report, Notre Dame ranks fourth in the nation in steals (13.1 spg.). The Irish have posted double-digit steal totals in 18 of their 26 games this season, including five 20-steal efforts.

Individually, Notre Dame has five players with at least 30 steals this year, led by senior guard/tri-captain Ashlev Barlow with 65 steals (also good for 58th in the nation at 2.5 spg.). In fact, Barlow now has topped the 60-steal mark in each of her four seasons under the Golden Dome, making her just the third Irish player ever to accomplish that feat, along with Coquese Washington (1989-93) and current Notre Dame assistant coach Niele Ivey (1997-2001).

Freshman guard Skylar Diggins is second on the squad with 59 thefts, making her the seventh Irish rookie to record at least 50 steals in her freshman season, and the first to do so since 2006-07, when (ironically enough) Barlow registered 63 steals.

Road Warriors

Notre Dame is 27-12 (.692) in true road games since the start of the 2007-08 season, including a 7-3 record this year.

In addition, nine of the past 10 road losses for the Irish have been decided by an average of 8.2 points per game (all by 12 points or fewer), including two of three road setbacks this season (average margin of 7.5 ppg.).

Notre Dame posted 10 wins on the road in each of the past two years, marking just the second time in school history the Irish have logged double-digit win totals away from home in consecutive seasons (11 wins in 1989-90; 10 wins in 1990-91).

Glass Houses

Notre Dame and Connecticut are the only two BIG EAST teams with at least three current players having 500+ career rebounds. Irish fifth-year

senior guard/tri-captain Lindsay Schrader is seventh all-time at Notre Dame with 776 boards, while senior guard tri-captain Ashley Barlow has 612 caroms and senior center Erica Williamson has 510 career rebounds.

Polling Station

Notre Dame is ranked seventh in this week's Associated Press poll, ending a run of 15 consecutive weeks in the top five - it was the second-longest run in the AP Top 5 in program history, and the longest for the Irish since the 2000-01 season, when Notre Dame was a topfive fixture for the final 17 weeks.

However, with their current poll appearance run of 54 consecutive weeks (the secondlongest in school history behind a 56-week stretch from 1998-2002), the Irish spent a total of seven weeks this year at a season-high No. 3 ranking. That was Notre Dame's highest poll position since the week of Nov. 29, 2004, when the Irish also were ranked third.

What's more, Notre Dame's No. 4 preseason ranking on Oct. 30 was its the highest ever, topping its No. 6 debut in the 2000-01 poll.

With this week's poll position, the Irish now have appeared in the top 10 of the AP poll during 10 of the past 14 seasons (1996-97 through 2009-10).

Notre Dame has been ranked in the AP poll for 194 weeks during the program's 33-year history, with every one of those appearances coming in the Muffet McGraw

era (since 1987-88). McGraw ranks 13th among all active NCAA Division I head coaches for weeks in the AP poll, and also is 22nd all-time in that category.

In addition, the Irish was tied for third in last week's ESPN/USA Todav/WBCA coaches' poll. It was the eighth time in nine weeks 22. ♦McGraw (ND) 194 Notre Dame reached its season high in the ESPN/USA Today poll,

1.	Summitt (Tenn)	577
2.	Landers (UGa)	447
3.	Stringer (RU)	388
11.	Chancellor (LSU)	258
12.	Blair (TAMU)	224
13.	♦McGraw (ND)	194
All	-Time D-I Coac	hes
All - 1.	-Time D-I Coac Summitt (Tenn)	hes 577
1.	Summitt (Tenn)	577
1. 2. 3.	Summitt (Tenn) Landers (UGa)	577 447

AP Poll Appearances

Active D-I Coaches

NOTE: through Feb. 22 AP poll; only most recent team coached is listed

while also being the highest it has been ranked in the coaches' survey since the 2004-05 season, when the Irish were third for two separate weeks (Nov. 30 and Jan. 5) during the year.

What's more, it was the first time Notre Dame was in the top three in consecutive weeks since the final 14 weeks of the 2000-01 season (capped by a No. 1 ranking in the final poll after winning the national championship).

This marks the second consecutive season Notre Dame has been ranked in the top 10 of the ESPN/USA Today/WBCA poll, as well as eight of the past 12 campaigns (1998-99 to present).

Notre Dame was ranked in the coaches' survey for 38 consecutive weeks before falling just outside the Top 25 in the final poll of last season. With their No. 3 ranking last week, the Irish have appeared in the coaches' poll for 185 weeks during their history (all coming during McGraw's tenure).

•	Tuesday
₹.	Wednesda
Ō	Thursday
2	Friday
5	Saturday
••	

8

Time of Game	
Day games (before 6 p.m local time)	13-1
Night games (6 p.m. or later local time)	10-2

Location Home games 13-0 Road games Neutral site games

Halftime score

Leading at the half	20-0
Tied at the half	1-0
Trailing at the half	2-3

Individual scoring

4-2
7-1
8-0
4-0

Rebounding margin

Grab more rebounds than opponents	15-0
Grab same number of rebounds	0-0
Grab fewer rebounds than opponents	8-3

Field goal shooting

Higher pct. than opponent	18-1
Lower pct. than opponent	5-2
Same pct. as opponent	0-0
Shoot 45% or better	13-1
Shoot less than 45%	10-2
Hold opponent under 40%	9-0

Free throw margin

Make more free throws	18-0
Make same number of free throws	2-0
Make fewer free throws	3-3

Turnovers

Commit fewer turnovers	22-1
Commit same number of turnovers	0-0
Commit more turnovers	1-2

Miscellaneous

Vs. Top 25 (AP or ESPN/USA Today polls)	5-3
On commercial television	9-1
In white jerseys	14-0
In alternate white jerseys (green trim)	0-0
In alternate white jerseys (pink trim)	1-0
In blue jerseys	8-2
In green jerseys	0-1

Margin of Victory

1-5 points	5-1
6-10 points	4-1
11-15 points	1-0
16-20 points	3-0
21+ points	10-1
In overtime games	0-0

Conference Affiliation

Allantic TU	1-0
BIG EAST	10-3
Big Ten	2-0
Big 12	1-0
Conference USA	1-0
Horizon League	1-0
Metro Atlantic Athletic	1-0
Mid-American	1-0
Mountain West	1-0
Southeastern	2-0
Southwestern Athletic	1-0
Summit League	1-0

Month	
November	6-0
December	6-0
January	7-1
February	4-2
March	0-0

1 0



	Q
	luick Fact
Notre Dame Quick Facts	¥
Official Name: University of Notre Dame	
Location: Notre Dame, Ind.	a
Enrollment: 8,371 (undergraduate) / 11,733 (overall)	ž
Founded: 1842	v ,
Colors: Gold and Blue	
Nickname: Fighting Irish	
School Fight Song: Notre Dame Victory March	
Conference: BIG EAST	
Arena: Purcell Pavilion at the Joyce Center (cap. 9,149)	/
President: Rev. John I. Jenkins, C.S.C.	ſ
Provost: Thomas G. Burish	
Executive Vice President: John Affleck-Graves	
NCAA Faculty Representative: Patricia Bellia	
Director of Athletics: Jack Swarbrick	
Senior Deputy Athletics Director/SWA: Missy Conboy	
Associate Athletics Director (WBB): Jill Bodensteiner	
Hand Canada Muffet MaCrow (Caint Jacobia (Da) '77)	
Head Coach: Muffet McGraw (Saint Joseph's (Pa.) '77)	
Record: 607-241 (.716) - 28th season	
At Notre Dame: 519-200 (.722) - 23rd season At Purcell Pavilion: 259-51 (.835)	
Associate Head Coach:	
Jonathan Tsipis (North Carolina '96) - 7th season	
Assistant Coaches:	
Angie Potthoff-Barber (Penn State '97) - 5th season	
Niele Ivey (Notre Dame '00) - 3rd season	
Coordinator of Basketball Operations:	
Stephanie Menio (Pittsburgh '04) - 5th season	
Administrative Assistant: Tinia Scott	
Athletic Trainer: Anne Marguez	
Strength & Conditioning Coach: Craig Cheek	
Academic Counselor: Chad Grotegut	
Equipment Manager: Kathy Speybroeck	
Student Managers:	
Tom Bascik (Sr., Colonia, N.J.)	
Bryant Welters (Sr., McLean, Va.)	
	1

Women's Basketball History

1st game, Dec. 3, 1977 vs. Valparaiso (W, 48-41) All-Time Record: 683-299 (.696) **Record At Purcell Pavilion:** 33rd season, 336-85 (.798) Record In The BIG EAST: 15th season, 186-59 (.759) **Conference/Membership Affiliations:** AIAW D-III independent (1977-78 through 1979-80) AIAW D-I independent (1980-81) NCAA D-I independent (1981-82 through 1982-83) North Star (1983-84 through 1987-88) *Midwestern Collegiate (1988-89 through 1994-95) BIG EAST (1995-96 to present) **Regular-Season Conference Championships (8):** North Star - 1985, 1986 *Midwestern Collegiate - 1989, 1990, 1991, 1994, 1995 BIG EAST - 2001 **Conference Tournament Championships (5):** North Star - N/A *Midwestern Collegiate - 1989, 1990, 1991, 1992, 1994 BIG EAST - None NCAA Championship Appearances (16): National Champion - 2001 Final Four - 1997, 2001 Elite 8 - 1997, 2001 Sweet 16 - 1997, 1998, 2000, 2001, 2003, 2004, 2008 Berths - 1994, 1996-2009 **Consecutive NCAA Championship Appearances:** 14 (1996-2009) NIT Appearances (4): 1986 (3rd place), 1989 (7th place), 1991 (8th place), 1995 (3rd place) **Consecutive Postseason Appearances:** 16 (1994-2009); 15 NCAAs, 1 NIT * - now known as the Horizon League



More Polling Data

AP Poll Appearances

As Player & Coach

(active coaches only)

June Daugherty (Wash. St.)

MaChelle Joseph (Ga. Tech)

Joanne McCallie (Duke) Kathy McConnell-Miller (Colo)

Muffet McGraw (ND) Katie Meier (Miami-Fla.)

Kim Mulkey (Baylor)

Kathy Olivier (UNLV)

Jennifer Bizzotti (Hartford)

Dawn Staley (S. Carolina)

Charli Turner Thorne (Ariz. St.)

Coquese Washington (Penn St.)

Terri Williams-Flournoy (G'town)

NOTES: Current teams listed ... all coaches shown have made AP poll

with current teams except Daugherty (did so at Boise State and Washing

Amanda Butler (Florida)

Nell Fortner (Auburn)

Wendy Larry (ODU)

Ε

S

E

Ε

Ē

S

E

Notre Dame head coach Muffet McGraw is one of 28 people in NCAA Division I women's basketball history who have both played for and coached a team that has appeared in the Associated Press Top 25 poll.

Besides her 194 AP poll appearances while coaching at Notre Dame, McGraw was the starting point guard at Saint Joseph's (Pa.) as a senior in 1977, helping the Hawks rise to No. 3 in the nation.

ton), Olivier (UCLA) and Staley (Tem-ple) ... Butler, Larry and Olivier are Of the 28 people on ple) ... Butter, Larry and S... coaching at their alma maters. this list, 16 currently are NCAA Division I

head coaches (see accompanying chart), including former Irish point guard and assistant coach Coquese Washington ('92), who helped Notre Dame to its first-ever AP poll ranking in 1990-91, and is in her third season as head coach at Penn State, guiding the Lady Lions into the Jan. 25 AP poll at No. 23.

Game #26 Recap: Georgetown

It's been a season of firsts for the Georgetown Hovas. A record 16-game winning streak, and at No. 14, their highest ranking ever. Now, there's a new superlative: Biggest win in school history.

On Saturday, the Hoyas (22-4, 11-2 BIG EAST) knocked off No. 4 Notre Dame 76-66 before a record crowd of 2.417 at McDonough Arena. The win might have been a stunner nationally, but there was no enormous celebration. No rushing the court, no players jumping up and down.

Freshman Sugar Rodgers had 24 points, while Adria Crawford added 18 points and Latia Magee had 17 for the Hoyas.

Georgetown took a 45-42 lead with 14:51 remaining on a 3-pointer by Rodgers and built a 58-47 lead with 8:17 remaining. They withstood a late rally by the Irish (23-3, 10-3), who closed to 62-60 on Natalie Novosel's two free throws with 5:21 to play. Georgetown scored the game's last seven points to secure the win.

Ashley Barlow led Notre Dame with 21 points. Leading scorer Skylar Diggins was held to nine.

Rodgers didn't start for the first time because it was senior day, and GU head coach Terri Williams-Flournoy started seldom-used senior captain Kenya Kirkland instead. By the time Rodgers reported in, Notre Dame was leading 9-2, and then she got to work, quickly scoring 13 points and giving the Hoyas a 22-17 lead with 9:54 to play in the half.

Georgetown surrendered the lead late in the half, but Magee's layup with 1:26 to go in the half gave them a 31-30 lead, and they were ahead 33-30 at the break.

The Irish were playing their second straight

2009-10 Notre Dame Top Bench Scorers

Player	Points	Opponent/Date
Brittany Mallory	22	Valparaiso, 12/12/09
Skylar Diggins	21	vs. San Diego State, 11/26/09
Skylar Diggins	17	lona, 11/22/09
Brittany Mallory	16	at UCF, 12/29/09
Brittany Mallory	15	vs. San Diego State, 11/26/09
Brittany Mallory	15	vs. Oklahoma, 11/28/09
Skylar Diggins	14	ArkPine Bluff, 11/15/09
Natalie Novosel	12	Valparaiso, 12/12/09
Natalie Novosel	12	South Florida, 1/12/10
Devereaux Peters	12	at Connecticut, 1/16/10
Natalie Novosel	12	Providence, 1/27/10
Brittany Mallory	11	at Syracuse, 1/30/10
Devereaux Peters Game-high scorers in italics	11	at Rutgers, 2/1/10

game without Lindsay Schrader, the team's third leading scorer and leading rebounder, who is out because of a sprained left ankle. Without Schrader, they lost 76-71 at No. 25 St. John's on Tuesday.

Noting The Georgetown Game

- Notre Dame has its six-game series winning streak snapped, falling to 23-3 all-time against Georgetown (19-2 since joining the BIG EAST Conference in 1995-96 and 17-2 in the regular season).
- Both Fighting Irish losses to Georgetown in BIG EAST play have come at McDonough Arena, where Notre Dame now is 9-2 all-time (other loss was 76-73 on Jan. 7, 2004.
- Georgetown topped the 70-point mark against Notre Dame for only the fourth time in 26 series games, and second in BIG EAST action - the Hoyas are 3-1 against the Fighting Irish when scoring at least 70 points.
- All three of Notre Dame's losses this season have come on the road at ranked opponents.
- This was the eighth ranked opponent for the Fighting Irish this season (5-3 record), with six of those contests coming away from home (four on the road, two at neutral sites).
- Nine of the past 10 Fighting Irish road losses have come by 12 points or fewer (8.2 ppg. margin of defeat in those nine games).
- Notre Dame had been 13-0 this season when shooting 45 percent or better from the field, and 18-0 when it had a better shooting percentage than its opponent.
- The Fighting Irish continued their recent upswing at the free throw line (.867, 13-15).
- For just the third time all season, Notre Dame committed more turnovers than it forced.
- Senior guard/tri-captain Ashley Barlow topped the 1,400-point mark for her career (1,412) and became the fifth Notre Dame player this season to record 20 points in a game (Barlow's 21 points were a season high).
- Barlow also connected on a career-high five three-pointers, the most by a Fighting Irish player this season, and the most by a Notre Dame player on the road since Feb. 22, 2006, when Megan Duffy made five treys in a victory at West Virginia.
- The game drew a McDonough Arena-record (and capacity) crowd of 2,417, marking the sixth time this season the Fighting Irish have played before a sold-out crowd (four home

erlatives

(BBC)

EAST

sellouts, plus the Jan. 16 sellout at Connecticut).

Getting The Jump

At 15-0, Notre Dame got off to the second-best start in the program's 33-year history. The only time the Irish opened with a better record that this season was in 2000-01, when they reeled off a school-record 23 consecutive wins en route to a 34-2 final record and the program's first national championship.

Streak Stats

Notre Dame's seasonopening 15-game winning streak tied for the third-longest success string in program history (at any time), and it was the longest since the school-record 23-

 ND Longest Winning Streaks

 23
 2000-01

 20
 1999-2000

 ♦15
 2009-10

 15
 1990-91

 12
 1989-90

game run to begin the 2000-01 season.

McGraw Earns 600th Career Win

Irish head coach **Muffet McGraw** reached her second important career milestone of the season on Jan. 19, as she became the 19th Division I coach to record 600 career wins when the Irish posted a 78-60 victory at Louisville.

McGraw earned the milestone win in her 839th career game (she now has a 28-year mark of 607-241, .716), tying her with former Saint Peter's coach **Mike Granelli** as the 10th-fastest to the 600-win plateau in Division I history.

Fastest To 600 Victories *Geno Auriemma (UConn) 716 *Pat Summitt (Tennessee) 734 Jody Conradt (Texas) 746 *Tara VanDerveer (Stanford) 767 *Robin Selvig (Montana) 771 *Andv Landers (Georgia) 784 *C. Vivian Stringer (Rutgers) 785 Rene Portland (Penn St.) 808 Joe Ciampi (Auburn) 809 ◆*Muffet McGraw (ND) 839 Mike Granelli (St. Peter's) 839 NOTE: Amy Ruley (North Dakota State) earned her 600th win in her 755th game (2003-04) when NDSU was still a Division II member // * - indicates active coach

NCAA Division I Coaches

In honor of the

historic 600th victory, Notre Dame fans at Purcell Pavilion held up signs with the number "600" on them when McGraw and her staff took the floor prior to the Jan. 24 win over No. 16/11 West Virginia. The visibly-moved Irish coach later called the scene "one of the top five moments" of her Notre Dame career.

McGraw Joins Elite Notre Dame Club

With a 84-79 win over No. 23/24 San Diego State on Thanksgiving Day (Nov. 26) at the Paradise Jam in the U.S. Virgin Islands, Irish head coach

Muffet McGraw reached a personal milestone, becoming the fourth coach in school history (in any sport) to register 500 victories while coaching under the Golden Dome. McGraw now has a record of 519-200 (.722) in 23 seasons at

Winningest Notre Dame Coaches (All Sports) Michael DeCicco (Fencing) 680 Jake Kline (Baseball) 558 Yves Auriol (Fencing) 525 ◆*Muffet McGraw (WBB) 519 *Debbie Brown (Volleyball) 445 *Janusz Bednarski (Fencing) 429 *Bob Bavliss (MTennis) 404 *Jay Louderback (WTennis) 394 Digger Phelps (MBB) 393 <u>NOTE</u>: Some sports, such as track & field, do not offer direct head-to-head competition, while fencing features combined men's/women's victories; only wins at Notre Dame are listed (through Feb. 22) // * - active coach

Notre Dame (1987-88 to present) and a 607-241 (.716) record in 28 seasons overall — including a five-year stint at Lehigh from 1982-87.

Fencing's **Michael DeCicco** (680-45 from 1962-86) and **Yves Auriol** (525-33 from 1986-2002), and baseball's **Jake Kline** (558-449-5 from 1934-75) are the only other members of the "Fighting Irish Five Hundred Club," with one able to connect 75 years of Notre Dame athletics history and success via just four degrees of separation (Kline to DeCicco to Auriol to McGraw).

McGraw reached two other mileposts on Dec. 2 vs. Eastern Michigan, as she coached her 700th game at Notre Dame, as well as her 300th at Purcell Pavilion.

As it turned out, that EMU game also saw the school honor McGraw with an on-court postgame celebration for her 500th win, capped by a visit from her 19-year-old son, **Murphy**, who secretly drove four hours from his college campus at Indiana University in Bloomington to surprise his mother with a bouquet of flowers and the game ball from her milestone win.

Keeping It Close To Home

Although Notre Dame has traditionally had a national reputation in recruiting circles, in recent seasons, the Irish have found their strongest talent comes from right in their own backyard. In fact, of the 13 players on this year's Notre Dame roster, four are from Indiana, while five others are from states that border Indiana (including sophomore forward **Erica Solomon**, who lived in Oak Park, Mich., and graduated from Detroit Country Day School in 2008 before her family moved back to her birthplace of Charleston, W.Va., this past summer).

What's more, of the five current Notre Dame starters, four are from the state of Indiana — senior guard **Ashley Barlow** (Indianapolis), junior forward **Becca Bruszewski** (Valparaiso) and the all-South Bend backcourt of senior guard **Melissa Lechlitner** and freshman guard **Skylar Diggins** — while the fifth starter (fifth-year senior guard **Lindsay Schrader**) is from Bartlett, Ill., located right outside Chicago.

As if that weren't enough, the quartet of Barlow, Lechlitner, Bruszewski and Schrader have been mainstays in the Irish lineup for the past two seasons and have a combined total of 318 career starts between them.

Schrader reached a personal milestone on Dec. 12 against Valparaiso, becoming the 12th player in school history with 100 starting assignments in her career. Schrader now is tied for sixth in school history with 115 career starts, and had a streak of 73 in a row from Jan. 16, 2008-Feb. 14, 2010 (also sixth-best in school history) before missing the Feb. 16 game at St. John's with an ankle injury.

Experience Matters

For the first time in Notre Dame women's basketball history, four players have hit the 100 games played mark in the same season. Senior guards/ tri-captains **Ashley Barlow**, **Melissa Lechlitner** and **Lindsay Schrader**, along with senior center **Erica Williamson**, all reached the century mark during the Thanksgiving weekend at the Paradise Jam (Lechlitner and Williamson on Nov. 26

Notre Dame Superlatives In The BIG EAST Era (1995-96 to present)

- Longest winning streak: 23 games (Nov. 17, 2000-Feb. 14, 2001)
- Longest BIG EAST winning streak: 11 games (Jan. 3-Feb. 14, 2001)
- Longest losing streak: 3 games, four times (most recently: Feb. 24-March 3, 2007) Longest BIG EAST losing streak: 3 games, twice
 - (most recently: Feb. 24-March 3, 2007)
 - Most points scored in a game: 111 vs. West Virginia, Jan. 7, 1999
 - Most points scored in a BIG EAST game: 111 vs. West Virginia, Jan. 7, 1999
 - Fewest points scored in a game: 38 vs. Villanova, Jan. 24, 2004
 - Fewest points scored in a BIG EAST game: 38 vs. Villanova, Jan. 24, 2004
 - Most points allowed in a game: 106 by Connecticut, Dec. 8, 1998
 - Most points allowed in a BIG EAST game: 106 by Connecticut, Dec. 8, 1998
 - Fewest points allowed in a game: 31, twice (MR: by Charlotte, Dec. 20, 2009)
 - Fewest points allowed in a BIG EAST game: 31 by St. John's. Feb. 13, 2002
 - Largest margin of victory: 59 vs. Charlotte (90-31), Dec. 20, 2009
 - Largest margin of victory in BIG EAST game: 56 vs. Seton Hall (91-35), Jan. 31, 1998
 - Largest margin of victory in home game: 59 vs. Charlotte (90-31), Dec. 20, 2009
 - Largest margin of victory in road game: 53 at Central Michigan (94-41), Nov. 29, 2007
 - Largest losing margin: 39 at Tennessee (89-50), March 17, 2002
 - Most points allowed in a win: 93 by Illinois (101-93), Nov. 24, 1998
 - Most points scored in a loss: 84 vs. Texas A&M (88-84, ot), Dec. 3, 1995
 - Fewest points scored in a win: 38 vs. Villanova (38-36), Jan. 24, 2004
 - Fewest points allowed in a loss: 48 vs. Villanova (48-45), Feb. 26, 2002
 - Largest deficit overcome to win a game: 18 at Vanderbilt (59-57), Dec. 30, 2008
 - Largest deficit overome to win a home game: 15 vs.
 - Pittsburgh (72-65), Feb. 28, 2006 Largest lead given up in a loss: 17 vs. Texas Tech
 - (69-65), March 25, 2000 Most consecutive points scored: 31 vs. Pittsburgh, Jan. 18, 1997
 - Most consecutive points scored (start of game): 26 vs. Dayton, Dec. 13, 2003
 - Highest field goal percentage: .680 (34-50) vs. Boston
 - College, Feb. 12, 1997 Lowest field goal percentage: .220 (13-59) at Seton
 - Hall, March 1, 2005 Highest three-point percentage: 1.000 (5-5) vs. Duke,
 - Nov. 17, 2004
 - Highest free throw percentage: 1.000 (18-18) at Valparaiso, Nov. 30, 2004
 - Most three-point field goals made: 13, twice (most recently: at Miami (Fla.), Jan. 2, 2002)
 - Most free throws made: 33, twice (most recently: vs. West Virginia, Feb. 4, 2007)

Most assists: 32 vs. Michigan State, Dec. 11, 1999 Most blocked shots: 16 vs. Boston College, Feb. 10, 2002

Most steals: 24 vs. Charlotte, Dec. 20, 2009 Most turnovers forced: 43 vs. Charlotte, Dec. 20, 2009 Fewest turnovers committed: 3 at Maryland, Nov. 16, 2007





2009-10 Awards

G Ashley Barlow

Preseason All-BIG EAST
Preseason AP Honorable Mention All-American
Preseason Naismith Trophy Watch List
Midseason Wooden Award Top 20 List
BIG EAST Weekly Honor Roll (Nov. 23, Dec. 21)

F Becca Bruszewski

BIG EAST Weekly Honor Roll (Feb. 15)

G Skylar Diggins

G Melissa Lechlitner

Paradise Jam Island Division All-Tournament Team ESPN The Magazine Second-Team Academic All-District BIG EAST Weekly Honor Roll (Jan. 11)

G Lindsav Schrader

State Farm Wade Trophy Watch List
Preseason All-BIG EAST
BIG EAST Weekly Honor Roll (Dec. 7, Jan. 4, Jan. 25)

vs. San Diego State, Barlow and Schrader on Nov. 27 vs. South Carolina).

Current Irish assistant coach Niele Ivey holds the school record with 132 games played from 1996-2001, while the current Irish senior quartet is closing in on 10th place (127) in that category (Lechlitner at 122, Barlow and Williamson at 121, Schrader at 119).

Upwardly Mobile

Two of Notre Dame's senior guards and tricaptains - Ashley Barlow and Lindsay Schrader - are already members of the program's 1,000-Point Club, and will spend this season trying to work their way up the Irish all-time scoring ladder.

Barlow currently ranks 12th in school history

with 1,412 career points, while Schrader is 14th with 1,329 points. They could be joined by their

	ND 1,000-Point Scorers
10.	Sheila McMillen ('95-'99) 1,439
11.	Niele Ivey ('96-'01) 1,430
12.	A. Barlow ('06-pres.) 1,412
13.	Shari Matvey ('79-'83) 1,373
14.	◆L. Schrader ('05-pres.) 1,329

ND 1 000 Daint Saarara

fellow senior guard and tri-captain, Melissa Lechlitner, who has 912 points to date.

Only one other time in program history has Notre Dame fielded three 1,000-point scorers on its roster at the same time - and it literally happened for less than one game. Ruth Riley, Niele Ivey and Kelley Siemon all reached the millennium mark and played on the 2000-01 Irish national championship squad, with Siemon reaching the milestone after scoring 10 points in her final collegiate contest - Notre Dame's 68-66 title-game victory over Purdue in St. Louis.

Schrader Added To State Farm Wade Trophy Watch List

Fifth-year senior guard/tri-captain Lindsay Schrader was one of seven players added to the 2009-10 State Farm Wade Trophy Watch List, it was announced Jan. 28 by the Women's Basketball Coaches Association (WBCA). Schrader and her fellow mid-season additions earned their spots on this year's Wade Watch List by virtue of their on-court performances to date during the '09-10 campaign, and they expand the player pool for this season's national player-of-the-year award to 32, as selected by the State Farm Wade Trophy Committee.

Schrader, a preseason all-BIG EAST Conference selection and three-time BIG EAST Weekly Honor Roll choice this year, becomes the fifth Notre Dame player named to the Wade Watch List in the past seven seasons, and the first since Charel Allen in 2007-08.

In addition. Schrader is the third Notre Dame player this season to earn a place on a national player-of-the-year award watch list. Senior guard/tri-captain Ashley Barlow was both a preseason Naismith Trophy candidate and a midseason John R. Wooden Award Top 20 choice, while freshman quard Skylar Diggins joined Barlow on this year's preseason Naismith Trophy candidate slate.

Tournament Tested

Notre Dame has felt right at home in tournament situations during the past 14 years. Starting with

the 1996-97 season, the Irish have won 21 of their last 24 regular-season tournament games (multi-game events only), most recently capping a three-game run to the 2009 Paradise Jam

Island Division championship over the Thanksgiving weekend in the U.S. Virgin Islands.

7 / : { / 57 / / /

The only Notre Dame losses during this current stretch were a pair of defeats to thirdranked teams in the Preseason WNIT semifinals (72-59 vs. Tennessee at Ruston, La.,

Tournament Titles Since 1996-97 1996-97 Comfort Inn Downtown Classic <u>1999-2000</u> Wachovia WBB Invitational 2000-01 Coaches vs. Cancer Challenge 2004-05 Preseason WNIT 2005-06 Duel in the Desert (Gray Div.) 2009-10 Paradise Jam (Island Division)

ND Regular Season

in 1996; 75-59 at Maryland in 2007) and a 67-63 overtime setback at No. 20 Colorado on Nov. 15. 2003 in the finals of the WBCA Classic - a game that saw the Buffaloes sink a desperation 30-footer at the end of regulation to force the extra session.

High Value Freshman

Freshman guard Skylar Diggins was named the most valuable player in the Island Division of the 2009 Paradise Jam after averaging 16.3 points, 4.7 rebounds and 3.0 assists per game with a .538 field goal percentage (21-of-39) and a .545 three-point ratio (6-of-11) at the tournament.

Diggins, who also earned a spot on the BIG EAST Conference Weekly Honor Roll for her efforts, was the first Notre Dame rookie in a decade to collect all-tournament team honors in a regular-season event. Alicia Ratay was the last to do so, garnering a place on the 1999 Wachovia Women's Basketball Invitational alltournament team after helping Notre Dame to wins over No. 9/12 North Carolina (99-86) and Liberty (85-68) in Richmond, Va.

Lechlitner Named Second-Team Academic All-District

Senior guard/tri-captain Melissa Lechlitner has been named to the 2010 ESPN The Magazine Academic All-District V Second Team, it was announced Feb. 4 by the College Sports Information Directors of America (CoSIDA).

It's the first time Lechlitner has earned the award, and she is the first Fighting Irish player to garner academic all-district status since 2006, when former Notre Dame point guard Megan Duffy received her second consecutive district award and parlayed that into first-team Academic All-America honors. What's more, Lechlitner becomes the eighth Fighting Irish women's basketball player in the past 12 seasons to be an academic all-district selection.

Lechlitner currently maintains a 3.377 cumulative grade-point average (GPA) in the College of Arts and Letters, where she is pursuing her bachelor's degree in psychology. She earned dean's list honors in the spring of 2007 with a 3.75 semester GPA, and is coming off a stellar fall 2009 term that saw her post a 3.583 GPA. In addition, she is a three-time BIG EAST Conference All-Academic Team selection and is a



Academi

8

prime candidate to make that squad once again this year.

Pomp And Circumstance

On Jan. 3, senior center **Erica Williamson** received her bachelor's degree in film, television & theater from Notre Dame's College of Arts and Letters. Williamson, who also serves as the president of the school's Student-Athlete Advisory Council (SAAC), graduated a full semester early and has begun graduate studies this spring.

With Williamson collecting her diploma, all 58 Notre Dame women's basketball studentathletes who have completed their athletic and academic eligibility under head coach **Muffet McGraw** (1987-present) have earned their degrees.

Century City

With its 102-57 season-opening win over Arkansas-Pine Bluff on 11/ Pavilion, Notre 11/ Pavilion, Notre 11/ 100-point mark 12/ in school history, 12/ and the third time 19/ years (104-86 at Georgetown on Jan. 19, 2008;

ng	ND 10	0-Point Games	Ĺ
n-	11/15/09	@ND 102, UAPB 57	1
on	11/23/08	ND 102, @BC 54	1
ell	1/19/08	ND 104, @G'town 86	Ĺ
re	11/26/02	@ND 107, ClevSt 65	1
	1/7/99	@ND 111, WVU 90	1
ne	11/24/98	@ND 101, Illinois 93	1
rk	1/24/98	@ND 109, PC 60	Ĺ
ne	1/9/97	@ND 103, WVU 58	Ĺ
ſy,	12/21/90	@ND 109, Marq 56	Ĺ
ne	11/24/89	ND 113, Liberty 35*	1
/o	12/9/87 @	ND 100, Oakland 51	1
at	2/8/86	@ND 104, XU 57	Ĺ
	2/9/95	@ND 107, XU 61	1
on	* - UCF Rotary	y Classic (Orlando, Fla.)	

102-54 at Boston College on Nov. 23, 2008).

Notre Dame also hit the century mark at home for the first time since Nov. 26, 2002, when the Irish toppled Cleveland State, 107-65 in the 2002-03 season opener.

First Impressions

Freshman guard **Skylar Diggins** had 14 points in the Nov. 15 season opener vs. Arkansas-Pine Bluff, the fifthmost by an Irish rookie in her debut game during the 23-year **Muffet McGraw** era (1987-88 to present), and the

	ND Freshmen Debuts
Тс	op Scorers (McGraw era)
18	C. LaVere vs. Clev. St., 2002
18	*A. Ratay @ Toledo, 1999
16	*M. Marciniak vs. Penn St., 1991
15	C. Washington vs. Liberty, 1989
14	♦S. Diggins vs. UAPB, 2009
14	*T. Borton vs. Valpo., 2001
14	S. Hills vs. UCLA, 1998
12	*B. Morgan vs. UIC, 1993
11	J. Joyce @ Valparaiso, 2000
11	*K. Siemon vs. Butler, 1997
* = s	tarter

most since **Courtney LaVere** began her career with 18 points in a 2002 win over Cleveland State.

Eight Is Enough (For Now)

Notre Dame had a school-record eight players score in double figures in its 102-57 win over Arkansas-Pine Bluff on Nov. 15 at Purcell Pavilion. That eclipsed the old standard of seven double-digit scorers that was first set on Feb. 6, 1997 vs. Syracuse (90-73 win at the Joyce Center) and matched on Jan. 19, 2008, in a 104-86 win at Georgetown.

Dishing Thirty-One Flavors

Notre Dame's 31 assists against Arkansas-Pine Bluff on Nov. 15 were the most for the Irish in a single game since Nov. 20, 2000, when they also recorded 31 assists in a 95-65 win over Arizona at the Joyce Center.

Leading the way for Notre Dame on that night was current Irish assistant coach **Niele Ivey**, who had a double-double with 14 points and 11 assists.

Half And Half

During the past decade, Notre Dame has been nearly unbeatable when it has the lead at halftime. The Irish are 183-17 (.915) since the start of the 2000-01 campaign when they go into the dressing room with the lead, including wins in 111 of their last 122 such contests.

Notre Dame has led at the break in 20 games this season and has gone on to earn victories each time.

The Best Offense Is A Good Defense...

During the past 15 seasons, Notre Dame has discovered that a solid defensive effort can almost certainly guarantee a victory. In fact, since the beginning of the 1995-96 season (Notre Dame's first in the BIG EAST Conference), the Irish have an amazing 205-14 (.936) record when they hold their opponents below 60 points in a game.

Notre Dame has added 10 more wins to the ledger this season with victories over Arkansas-Pine Bluff, Iona, South Carolina, Eastern Michigan, Valparaiso, Charlotte, UCF, Villanova, Providence and Cincinnati.

...But Sometimes You Have To Score If You Want To Win

Not resting solely on its defensive laurels, Notre Dame also seemingly has found the magic mark when it comes to outscoring its opponents. During the past 15 seasons (since 1995-96), the Irish are 136-4 (.971) when they score at least 80 points in a game. The only blemishes on that record are a pair of overtime losses to Texas A&M (88-84) and Michigan State (87-83) in 1995, a 106-81 loss to Connecticut in 1998, and an 81-80 loss to DePaul in 2008.

Notre Dame already has added 13 more wins to this ongoing record with its conquests of Arkansas-Pine Bluff, Iona, No. 23/24 San Diego State, No. 20/17 Oklahoma, IPFW, Valparaiso, Charlotte, UCF, Villanova, South Florida, Providence, Pittsburgh and DePaul.

Now That's A Home Court Advantage

One of the hallmarks of Notre Dame's success has been its stellar play at home. In fact, the Irish have been virtually untouchable at home in recent years, winning 186 of their last 210 games (.886) at the 9,149-seat Purcell Pavilion, including winning streaks of 51 and 25 games in that span. Notre Dame also has a 105-17 (.861) record in BIG EAST Conference play at the former Joyce Center, sporting a 31-game league winning streak at home before it ended with a 48-45 loss to Villanova in the '02 home finale.

Notre Dame Student-Athletes Rank Among Nation's Best

By virtually any measurement, the University of Notre Dame wins the 2009 national championship for graduating its student-athletes.

Whether measured by the federal government in its Department of Education report or by the NCAA through its Graduation Success Rate (GSR) numbers, graduation rates for Notre Dame student-athletes rank either number one or among the handful of national leaders in all major categories among all major football-playing colleges and universities.

Notre Dame's institutional research found that Irish student-athletes ranked number one in eight of 10 major categories, ranking second in one and third in another. Those are far and away the best results for Notre Dame in the five years the NCAA has published both the GSR and federal numbers. The eight top rankings are four more than ever achieved in any other year (the four No. 1 rankings came in 2008).

Notre Dame led the nation in the GSR ratings for all student-athletes (at 99), while also ranking first in both the GSR and federal standings for male student-athletes (98 GSR, 88 federal), female student-athletes (100 GSR, 94 federal) and black student-athletes (97 GSR, 85 federal) — as well as first in the GSR listing for football student-athletes (96).

In calculations for all student-athletes in all sports, Notre Dame was first among the FBS schools in the GSR figures initiated in 2005 by the NCAA. The University's 99 percent GSR for all its student-athletes ranked ahead of the 98 figure for the U.S. Naval Academy. Using the federal formula, Notre Dame graduated a four-year average of 90 percent of its student-athletes, just behind Stanford at 91 percent.

Notre Dame graduated 94 percent of all women competing in varsity athletics, to rank first among its peer institutions based on the federal calculations (ahead of Stanford, Northwestern and Rice at 93). Notre Dame also graduated 85 percent of its black student-athletes, ranking first nationally based on the federal rate.

In the GSR standings, the Irish scored a sweep. In addition to its number-one ranking for all student-athletes, Notre Dame finished tied for first (with the Naval Academy) among female student athletes at 100, first among male studentathletes at 98 percent (ahead of the Naval Academy and Duke at 97), and first among black student-athletes at 97 percent (ahead of the Naval Academy and Vanderbilt at 93).

The NCAA also calculated graduation rates over a 10-year period (student-athletes who entered from 1993-94 through 2002-03). During those 10 years, Notre Dame had 635 student-athletes who exhausted their eligibility — and 100 percent of them graduated within the allotted six-year period. By comparison, Northwestern had a 100 percent rate, Vanderbilt, Duke and Boston College recorded 99 percent, and Rice had a 98 percent rate.

Academic All-Americans

Entering the 2009-10 academic year, Notre Dame ranks second in the nation with 210 Academic All-America[®] selections, including a national-best 84 in the past decade. The Academic All-America[®] Program is administered by the College Sports Information Directors of America (CoSIDA), whose membership votes on the award winners, and the program is sponsored by *ESPN The Magazine*.

The Notre Dame women's basketball program has produced five Academic All-America[®] honorees in its 33-year history, with those five players winning a total of seven citations. In addition, two-time first-team Academic All-America[®] pick **Ruth Riley** was tapped as the 2001 Academic All-America[®] Women's Basketball Team Member of the Year, as well as the Academic All-America[®] Team Member of the Year. Riley also is one of only 12 student-athletes in Notre Dame history to earn All-America and Academic All-America[®] honors twice in her career.

Megan Duffy was the latest honoree in 2006, when she was named a first-team Academic All-America[®] selection, becoming the second Irish player to attain that distinction.

ND Women's Basketball Academic All-Americans

The monitorio Buoketball Ac	
Megan Duffy	2006 (First Team)
Maggie Lally	1980, 1981 (Second Team)
Shari Matvey	1981 (Second Team)
Ruth Riley	2000, 2001* (First Team)
Mary Beth Schueth	1983 (Second Team)

* - also Academic All-America® Women's Basketball Team Member of the Year and Academic All-America® Team Member of the Year



2009

pean



Notre Dame Enjoys Successful Tour of Europe In Summer of 2009

In May 2009, the Notre Dame women's basketball program embarked on a memorable 11-day adventure to France, Monaco and Italy, visiting some of the world's most historic landmarks, including the Eiffel Tower in Paris, the Prince's Palace in Monaco, picturesque Lake Como in the foothills of the Italian Alps, the famed *El Duomo* cathedral in Milan, the Colosseum and Forum in Rome, as well as St. Peter's Basilica and the Sistine Chapel located at The Vatican.

The Irish also had the chance to play three exhibition games against international opponents on the tour, winning all three contests against the French Junior National Team (77-44) and Italian professional teams GEAS Sesto San Giovanni (78-68) and Roma Athena Basket (94-39). The win over the French side was particularly noteworthy, as it came only weeks before France won the gold medal at the European U20 Championships with much of the same team that faced the Irish last May.

Senior guard/tri-captain **Ashley Barlow** led Notre Dame in scoring (13.0 ppg.) and three-point percentage (.727, 8-11) on the trip, while junior forward **Becca Bruszewski** was second in scoring (12.0 ppg.) and fourth in rebounding (5.7 rpg.). Other statistical leaders included: fifth-year senior guard **Lindsay Schrader** (6.3 rpg.), sophomore guard **Natalie Novosel** (3.3 spg.), senior guard **Melissa Lechlitner** (3.3 apg.) and sophomore forward **Erica Solomon** (2.5 bpg.).

Decade Recap

The recently-completed decade of the 2000s represented the most successful 10-year period in the 33-year history of the Notre Dame women's basketball program. Here's a look at some of the Fighting Irish numbers from the decade gone by:

Notre Dame Women's Basketball -	2000-09
Overall record	239-85 (.738)
BIG EAST regular season record	117-43 (.731)
Home record	134-20 (.870)
Road record	80-47 (.630)
Neutral site record	25-18 (.581)
NCAA National Champions	2001
NCAA Sweet 16s 5 (2000, 2001, 2	2003, 2004, 2008)
NCAA Tournament bids	10 (2000-09)
BIG EAST Regular Season Champions	2001 (tied)
Regular Season Tournament Titles	4
2000 Coaches vs.	
2004	Preseason WNIT
2005 Duel in the Des	
2009 Paradise Jar	n (Island Division)
Weeks in AP poll	125
Weeks in top 10 of AP poll	63
Weeks in top 5 of AP poll	35
Weeks at No. 1 in AP poll	6
All-America Selections	10
	Riley (2000, 2001)
Alicia R	atay (2000, 2002)
	Niele Ivev (2001)

A	licia Ratay (2000, 2002)
	Niele Ivey (2001)
Jacquelir	ne Batteast (2004, 2005)
Μ	egan Duffy (2005, 2006)
	Charel Allen (2008)
Academic All-America Selections	s 3
	Ruth Riley (2000, 2001)
	Megan Duffy (2006)
BIG EAST Players of the Year	2
	Ruth Riley (2001)
Ja	cqueline Batteast (2005)
BIG EAST Rookies of the Year	2
	Alicia Ratay (2000)
Jao	cqueline Batteast (2002)
BIG EAST Coach of the Year	1
	Muffet McGraw (2001)
Other BIG EAST award winners	8 (4 players)
All-BIG EAST Selections	21 (9 players)
BIG EAST All-Freshman Selection	ns 11



The Irish have been particularly strong when it comes to non-conference games at home, winning 83 of their last 90 non-BIG EAST contests (.922) at Purcell Pavilion, dating back to the 1994-95 season. Five of the seven losses in that span came at the hands of Big Ten Conference opponents (four by 12 points or less) — Wisconsin in 1996 (81-69), Purdue in 2003 (71-54), Michigan State in 2004 (82-73 OT), Indiana in 2006 (54-51) and Minnesota in 2009 (79-71) — with the other two defeats coming to Tennessee in 2005 (62-51) and 2008 (87-63). The Purdue loss also snapped a 33-game non-conference home winning streak which began after the UW setback.

Since its inaugural season in 1977-78, Notre Dame has played all of its games at the former Joyce Center, posting a 336-85 (.798) record at the venerable facility. Three times (1999-2000, 2000-01 and 2003-04), the Irish went a perfect 15-0 at home, setting a school record for home wins in a season.

It's Fan-Demonium At Notre Dame

If the preseason was any indication, Notre Dame women's basketball is easily the hottest ticket in South Bend. For the first time in school history, all Irish women's basketball season ticket packages (close to 7,500) have been sold, including more than 1,000 packages to first-time season ticket purchasers when they went on sale Aug. 14. Furthermore, fans were waiting in line at the Purcell Pavilion ticket office as early as 4:30 that morning, more than four hours before the ticket windows opened. Those early birds were rewarded with a visit from Irish head coach Muffet McGraw, who delivered coffee and bagels, courtesy of McGraw and athletics director Jack Swarbrick.

While it's likely that some tickets will be made available for individual games during the weeks and days prior to the contests, there's a very real possibility that Notre Dame could approach a sell out for every one of its regularseason home games at the newly-refurbished 9,149-seat Purcell Pavilion. In fact, the crowd of 9,080 for the Nov. 15 win over Arkansas-Pine Bluff was the largest season-opening audience in program history, more than 1,100 higher than the old mark set in 2001-02 (7,960 vs. Valparaiso).

Through 13 home games this season, Notre Dame is averaging 8,604 fans per game, putting the Irish nearly 800 fans ahead of their school-record attendance average of 7,825 fans per game, also set in 2001-02.

Notre Dame has posted 10 sellouts in program history, the most recent coming on Feb. 14, when the Irish drew 9,149 fans to Purcell Pavilion for their win over DePaul — it also was the fourth women's basketball sellout since the renovated arena opened this fall (the other capacity crowds coming on Dec. 31 vs. No. 18/16 Vanderbilt, Jan. 24 vs. No. 16/11 West Virginia and Feb. 6 vs. Pittsburgh), setting a new school record for sellouts in one season (Notre Dame had two each in 2000-01 and 2007-08).

Irish In The Pink (Zone) All Season Long

] [; {]] [] [] [] [

Notre Dame is proud to be a participant in the third annual Pink Zone initiative, created by the Women's Basketball Coaches Association (WBCA) in order to heighten breast cancer awareness and raise money for research towards finding a cure for the disease.

Last year, the Irish raised more than \$48,000 through the Pink Zone program, earning the first WBCA Pink Zone Challenge award for the most money

raised among the nation's top 25 atten-



dance leaders. This season, Notre Dame elevated its Pink Zone fund-raising goal to \$55,000 and has far exceeded that total, generating more than \$70,000 to date (\$40,000 in advance of the Feb. 14 Pink Zone game vs. DePaul, and another \$30,000 on game day).

Throughout the 2009-10 season, the Irish have taken part in several activities centered around the Pink Zone initiative, including:

- <u>Open Practice/Tip-Off Luncheon</u> On Oct. 19, the Irish open the doors to one of their preseason practice sessions and allowed approximately 600 season ticket holders to watch the team prepare for the upcoming season. A luncheon with the team followed and a total of \$3,500 was raised.
- <u>Three-Point Pledge</u> Fans can pledge an amount to donate for every three-pointer the Irish make this season. Pledge cards are available at the Purcell Pavilion marketing tables (Gates 8-10) prior to each home game.
- <u>Aprons/Player Buttons/Chocolate</u> The Irish are selling special-edition Notre Dame women's basketball aprons (\$20), player buttons (\$1) and Fannie May chocolate bars (\$1) during the season.
- <u>T-Shirt Sales</u> Specially-commissioned pink t-shirts are on sale in the Hammes Bookstore on the Notre Dame campus, as well as the Irish women's basketball office and on game days at Purcell Pavilion. Proceeds from the sales of the t-shirt go to breast cancer awareness and research.
- Game Day (Feb. 14 vs. DePaul) The Irish selected their Valentine Day's game against DePaul as their annual Pink Zone contest, presented by Saint Joseph Regional Medical Center. The Irish took the court in white, pink and navy uniforms and pink shoes, speciallydesigned by the school's official athletics apparel provider, adidas. The first 1,000 fans in attendance received special Notre Dame women's basketball Pink Zone trading cards, compliments of the Notre Dame College of Science. In addition, hundreds of breast cancer survivors were recognized on the court during a special halftime ceremony, along with a unique dance tribute featuring Ade Obavomi and Melissa Sandvig from the hit Fox TV show "So You Think You Can Dance".
- <u>Team Donations</u> For the second consecutive season, all 15 Notre Dame players and student managers voted unanimously to donate their post-game per diem from the Feb. 14 Pink Zone game to the cause. In

rcell

Pavil

addition, head coach **Muffet McGraw** once again donated \$10 for every rebound the Irish collected during their Pink Zone game (this year, it was 38 rebounds, good for a \$380 contribution to the effort).

` [I]] ; { E] I [!] I [] [E]

 <u>Silent Auction</u> - More than 100 specialty items and entertainment packages were donated for a gameday silent auction that was held in the Monogram Room at Purcell Pavilion. Some of the unique items on the auction block included: the pink shoes worn by Irish players in the Pink Zone win over DePaul (autographed), commemorative Notre Dame women's basketball pink jerseys (autographed) and private dinners with Irish coaches and players.

Proceeds from all of Notre Dame's Pink Zone events this season are divided equally between the Kay Yow/WBCA Cancer Fund and three local charities associated with the Foundation of Saint Joseph Regional Medical Center — Women's Task Force, Young Survivors Group and Secret Sisters Society. For more information on the WBCA's Pink Zone initiative, log on to the WBCA's official web site at www.wbca.org.

Irish On Your Radio Dial

Beginning with the 2008-09 athletics year, the Notre Dame athletics department announced it had partnered with the LeSEA Broadcasting Network, making Pulse FM (96.9/92.1) the new radio home of Notre Dame women's basketball in the South Bend market.

LeSEA originates all Notre Dame women's basketball games, with those events carried on Pulse FM (96.9/92.1), marking a return to the FM side of the dial for the first time since the 1998-99 season. Combined, these two stations blanket the nation's No. 89 media market (South Bend-Elkhart), covering a 21-county area in northern Indiana and southwest Michigan that contains more than 1.35 million listeners (better than 800,000 in the greater South Bend area alone). All told, Notre Dame's women's basketball network stretches from Kalamazoo, Mich., to the north, North Judson, Ind., to the west, Macy, Ind., (home of former Irish All-America center Ruth Riley) to the south, and LaGrange, Ind., to the east.

Women's basketball game broadcasts also continue to be streamed live and free of charge on Notre Dame's official athletics web site (www.UND.com) through the Fighting Irish All-Access multimedia package.

Bob Nagle, the voice of Notre Dame women's basketball from 1996-97 through 1998-99 (including the program's first NCAA Final Four berth in 1997), returns for his second season in his second stint as the radio play-by-play broadcaster for the Irish.

Notre Dame On The Small Screen

Notre Dame will have at least 18 games televised during the 2009-10 season. Highlighting this year's broadcast schedule are 11 nationally-televised Irish women's basketball contests, including at least six games on the ESPN family of networks and four others on CBS College Sports (check schedule on page 1 of these notes for exact broadcast coverage).

In addition, Notre Dame continues to

expand its broadcast reach globally on the Internet. All Irish regular-season home games not selected for commercial TV coverage (with the exception of the Nov. 15 game vs. Arkansas-Pine Bluff) will be webcast live on the official Notre Dame athletics web site, www.UND.com, via the site's free multimedia package, Fighting Irish All-Access. And, the Thanksgiving weekend Paradise Jam was webcast in its entirety through Fox College Sports Broadband on a pay-per-view basis.

This year's TV slate continues a recent trend that has seen the Irish become a regular fixture on television. Beginning with the NCAA championship season of 2000-01 and continuing through this year, Notre Dame has played in 159 televised games, including 106 that were broadcast nationally.

Oh Captain, My Captain

Fifth-year senior guard **Lindsay Schrader** and senior guards **Ashley Barlow** and **Melissa Lechlitner** all return for their second year as team captains for the 2009-10 season. All three players received the captain's honor following a vote of their teammates prior to the season.

This marks the first time in program history that the same players are serving as captains in consecutive seasons.

Irish Sign Three For 2010-11 Season

Notre Dame head coach **Muffet McGraw** announced Nov. 13 that three of the country's top high school student-athletes have chosen to continue their academic and athletic careers with the Fighting Irish, each signing a National Letter of Intent to attend Notre Dame beginning in the fall of 2010.

Natalie Achonwa (last name pronounced uh-CHAWN-wuh), a 6-3 forward from Guelph, Ontario (St. Mary's Catholic Secondary School/ National Elite Development Academy), Ariel Braker, a 6-1 forward from Grosse Pointe Woods, Mich. (Grosse Pointe North High School) and 2010 McDonald's All-American Kayla McBride, a 5-11 guard from Erie, Pa. (Villa Maria Academy) all made their official commitments to the Fighting Irish during the early signing period, which ended Nov. 18.

All three student-athletes are rated among the top 50 players in the country by various national recruiting services. As a group, this trio is ranked as the No. 10 recruiting class in the country by *All-Star Girls Report* (and a consensus top-16 class by other recruiting services), giving Notre Dame a Top 25 recruiting class for the 14th consecutive year, a streak only two other schools in the country (Connecticut and Tennessee) can match. It's also the third consecutive top-10 recruiting class for the Fighting Irish.

"I'm very excited about the class that we're signing this year," McGraw said. "I think we really addressed our needs, with three very good players coming in. They're going to change the way we do some things at both ends of the floor next year. We're going to be able to be more aggressive on defense because we're adding athleticism, length and speed, and on offense, we'll look at ways that Following an intensive five-month, \$26.3 million interior renovation, the arena for the newly-christened **Purcell Pavilion at the Joyce Center** made its regular season women's basketball debut on Nov. 15 when Notre Dame defeated Arkansas-Pine Bluff, 102-57.

The UAPB game was part of the culmination of a two-year project to upgrade the home for Notre Dame basketball and volleyball.

The first (exterior) phase of the project, that began in September 2008, involved construction of a new three-story structure at the south end of the arena. That structure included a new three-story lobby, which houses the Notre Dame ticket operations (approximately 4,500 square feet) and a varsity shop to sell apparel and souvenirs (approximately 3,000 square feet), in addition to a new club seating and hospitality area.

Replacement of the existing arena seating footprint, including installation of single-color chair-back seating throughout the arena, began following the University's Commencement Exercises in May 2009 and was completed in time for the Irish volleyball team to play the first athletic event in the facility on Oct. 30 (a 3-1 win over Seton Hall).

One of the other unique features of this renovation stage was an intensive theming initiative on the upper concourse inside the arena walls, featuring many of the historic moments and visitors to the arena during its four-decade history. In addition, the facility signage took on a Celtic script, while the evolution of the distinctive Notre Dame monogram logo is prominently displayed on the concourse.

The University announced in October 2007 that this ambitious arena renovation had received a \$12.5 million leadership gift from Notre Dame alumnus and Trustee **Philip J. Purcell III**, the retired chairman and chief executive officer of Morgan Stanley.

Additional cornerstone donations were made by: Vincent J. Naimoli ('59), whose \$5 million contribution led to the creation of the new Naimoli Family Club Room, and South Bend-area auto dealership owner Mike Leep Sr., whose generous gift has been recognized with the naming of the Mike Leep Sr. Varsity Shop.

Both of those areas, along with the three-story Rosenthal Atrium (named for former Notre Dame director of athletics **Dick Rosenthal**) opened to the public on Jan. 9, 2010, when the Irish basketball teams swept a BIG EAST doubleheader (women defeated Villanova, 81-46; men upset No. 8 West Virginia, 70-68).

Purcell Pavilion was officially dedicated at the Feb. 4 men's basketball game vs. Cincinnati, while the Naimoli Family Club Room was dedicated on Feb. 6 at the women's basketball game vs. Pittsburgh.

Top Purcell Pavilion Crowds

Rk.	Date	Opponent	Result	Atten.		
<u>T1.</u>	1/15/01	#1 Connecticut	W, 92-76	11,418*		
T1.	2/24/01	Georgetown	W, 65-53	11,418*		
T1.	12/31/05	#1 Tennessee	L, 51-62	11,418*		
<u>T1.</u>	1/5/08	#3 Tennessee	L, 63-87	11,418*		
T1.	1/27/08	#1 Connecticut	L, 64-81	11,418*		
T1.	12/7/08	#17 Purdue	W, 62-51	11,418*		
7.	12/2/07	Michigan	W, 77-46	10,825		
8.	1/27/09	Rutgers	L, 68-78	10,082		
9.	2/8/09	#25 DePaul	W, 62-59	10,011		
10.	2/10/02	#16 Boston College	W, 60-44	9,676		
11.	3/19/01	Michigan (NCAA)	W, 88-54	9,597		
12.	12/3/06	Indiana	L, 51-54	9,494		
13.	1/4/03	#7 Purdue	L, 54-71	9,483		
T14, 12/31/09		#18 Vanderbilt	W, 74-69	9,149*		
T14.	1/24/10	#16 West Virginia	W, 74-66	9,149*		
T14.	2/6/10	Pittsburgh	W, 86-76	9,149*		
T14.	2/14/10	DePaul	W, 90-66	9,149*		
18.	11/15/09	ArkPine Bluff	W, 102-57	9,080		
19.	1/9/10	Villanova	W, 81-46	8,917		
20.	1/26/02	#16 Virginia Tech	W, 64-57	8,878		

* = indicates sellout crowd (11,418 thru '08-09; currently 9,149) Rankings from AP poll // **Boldface** games played this season



Haiti

Earth

iquake

R



Fundraising efforts held in conjunction with two University of Notre Dame home basketball games have resulted in more than \$250,000 in donations that will go toward relief efforts in Haiti in the aftermath of the devastating earthquake that hit the island nation on Jan. 12.

Through the generosity of fans and alumni, as well as contributions from the University and the Notre Dame Monogram Club, the money was raised at the men's and women's basketball games that were played Jan. 23 and 24, respectively, at Purcell Pavilion.

Notre Dame donated full gate receipts and net concession revenue from both games to the relief effort. In addition, a collection organized by the Notre Dame Student-Athlete Advisory Council (SAAC) led by president and current Irish women's basketball senior center Erica Williamson, as well as baseball player Rvan Connolly and rower Emily Crosby raised more than \$25,000 from fans and alumni who contributed during the games. The Monogram Club added a \$10,000 matching gift to the student total.

Money raised will benefit short-term needs and long-term rebuilding efforts in Haiti and will be distributed to the Notre Dame Haiti Program, which works to eradicate the debilitating mosquito-borne disease lymphatic filariasis; the Congregation of Holy Cross, which has served in Haiti since 1944 and was heavily affected by the earthquake; and Catholic Relief Services, the international humanitarian agency of the Catholic community in the United States.

we can take advantage of the size that we're going to have. It will probably be a whole new look, going from the more guard-oriented team that we have now, to next year when we'll have some depth in the post as well."

"Notre Dame emphasized strengthening their perimeter game and did so with size, athleticism and versatility," said Dan Olson, director of the Collegiate Girls Basketball Report.

The full press release, with a complete look at the newest members of the Notre Dame women's basketball program, is available online at http://www.und.com/sports/w-baskbl/ spec-rel/111309aab.html.

Irish Signee Kayla McBride Named **McDonald's All-American**

Notre Dame incoming freshman guard Kayla McBride (Erie, Pa./Villa Maria Academy) is one of 24 student-athletes who have been named to the 2010 McDonald's Girls' High School All-America Team, it was announced Feb. 11. With the selection, McBride will compete for the East team in the McDonald's High School All-America Game, which is scheduled to take place at 5:30 p.m. (ET) on March 31 and will be televised live to a national cable audience by ESPNU from Value City Arena in Columbus, Ohio.

"This is an incredible honor and we are so proud of Kayla," Fighting Irish head coach Muffet McGraw said. "She put in so much time and effort during the off-season to improve her game, and it's such a thrill to see that kind of hard work and dedication pay off. We're looking forward to following Kayla throughout the rest of her high school career, and excited to have her joining us next season."

The 5-foot-11 McBride is the sixth future Notre Dame women's basketball player, and third in four seasons, to earn McDonald's High School All-America recognition since the girls' team was first created in 2002. Other incoming Fighting Irish cagers who played in the McDonald's game have included Courtney LaVere (2002), Crystal Erwin (2003), and a trio of current Notre Dame players - Lindsay Schrader (2005), Devereaux Peters (2007) and Skylar Diggins (2009). Diggins shared Most Valuable Player honors at last year's McDonald's game in Coral Gables, Fla., after collecting a game-high 18 points, five rebounds and three steals for the East team in a 69-68 loss to the West squad.

McBride, who also earned a spot on the ESPN Hoopgurlz All-Star Team that likewise was released Feb. 11, has been ranked as one of the top 25 players in the nation in the Class of 2010 by both ESPN Hoopgurlz (20th) and All-Star Girls Report (22nd). She recently became the all-time scoring leader in Villa Maria Academy history and has helped VMA - the defending Pennsylvania Class AA state champion - to a No. 1 ranking in the state in Class AA. The Victors also have been ranked among the top 15 teams in the East Region by several national media outlets this year.

Irish Fans Crave Another Big Mac Attack

00:1200401

It's year three of Notre Dame's wildly-successful "Big Mac" promotion, offering fans a coupon for a free Big Mac from South Bendarea McDonald's restaurants if the Irish score at least 88 points in a home game.

In the three-year history of the promotion (and counting exhibition games), Notre Dame has hit the 88-point mark 18 times, includ-

ing wins this year over Indianapolis, Arkansas-Pine Bluff. IPFW. Valparaiso, Charlotte and DePaul.

It should come as no surprise that in the short history of the promotion, the Notre Dame player with the most "Big Mac" baskets shares the same initials with the tasty burger junior guard Brittany Mallory, who sent the crowd home happy (and presumably with full bellies) four times during the promotion's inaugu-

ND's "Big M	ac Baskets"
2009-10	
*Indianapolis	Solomon FT
UAPB E	Bruszewski FT
IPFW \	Villiamson FG
Valparaiso	Novosel 3FG
Charlotte Cl	nristiansen 3FG
DePaul E	Bruszewski FT
2008-09	
*Gannon	Novosel FT
Evansville	Solomon FG
Loyola-Chicago	Novosel FG
Syracuse	Lechlitner FG
2007-08	
*So. Indiana \	Villiamson FG
*Hillsdale	Mallory FT
Miami (Ohio)	Barlow FG
Boston Coll.	Mallory FG
Canisius	Mallory 3FG
Valparaiso	Mallory FT
Marquette	Allen FG
So. Florida	Schrader FG
* - exhibition game	

ral run in 2007-08.

And for those tracking such things (or perhaps falling under the heading of "SID has too much time on his hands"), 10 different players have converted the "burger ball", including nine current members of the Irish roster.

What's more, of the 18 Big Mac games to date, nine have been reached on two-point baskets, six on free throws, and three on threepointers.

Next Game: Seton Hall

The Irish will play their final road game of the 2009-10 regular season Saturday when they travel to South Orange, N.J., for a 2 p.m. (ET) BIG EAST contest at Seton Hall. It will be the second visit to Walsh Gymnasium in as many years for Notre Dame, with the Irish earning a hard-fought 66-60 win last season.

Seton Hall (9-17, 1-12) has lost four in a row, most recently dropping a 78-57 decision at Pittsburgh last Saturday. The Pirates will play host to Louisville on Wednesday night before turning their attention to Notre Dame this weekend.



Notre Dame on the BIG EAST Conference and NCAA statistical leaderboards

		BIG EAST - All Games		NCAA Division I	BIG EAST - Conference Games Only		
Category		k Leader	Rank	Leader	Rank	Leader	
Scoring (Top 30 BIG EAST / To	p 100 NCAA)					
Skylar Diggins	14.1 1	1 18.2, Tina Charles, UCONN	_	26.9, Elena Delle Donne, Delaware	15.2, 8	19.2, Tina Charles, UCONN	
Ashley Barlow	11.7 t-2	3	_		11.4, t-25		
Lindsay Schrader		7	_		11.1, 28		
Rebounding (Top 20 BIG EAST	7 / Top 100 N	CAA)					
Lindsay Schrader		2 10.8, Chelsea Cole, PITT	_	13.8, Judie Lomax, Columbia	7.4, 12	10.4, Chelsea Cole, PITT	
Defensive Rebounds (Top 15 E	IG EAST)						
Lindsay Schrader		0 7.2, Jessica Lawson, USF		not kept	5.2, 10	7.0, Jessica Lawson, USF	
Assists (Top 15 BIG EAST / Top		1					
Melissa Lechlitner	3.2 1	3 6.2, Sarah Miles, WVU	-	9.3, Courtney Vandersloot, Gonzaga	3.2, t-10	5.8, Sarah Miles, WVU	
Ashley Barlow	2.5 -	-	_		2.9, t-14		
Assist/Turnover Ratio (Top 15 B	BIG EAST / T	op 100 NCAA)					
Melissa Lechlitner	1.2 1	1 2.1, Sarah Miles, WVU	_	3.31, Allison Lacey, Iowa State	1.1, 8	2.0, Caroline Doty, UCONN	
Steals (Top 15 BIG EAST / Top	100 NCAA)						
Ashley Barlow	2.5	3 2.9, Sarah Miles, WVU	58	4.7, Kevi Luper, Oral Roberts	2.6, 3	2.8, Sarah Miles, WVU	
Skylar Diggins	2.3 t-	5	96		2.3, 4		
Brittany Mallory	1.8 t-1		_		1.7, 14		
Blocked Shots (Top 15 BIG EA	ST / Top 100	NCAA)					
Devereaux Peters	1.3 -	 2.0, Asya Bussie, WVU 	_	6.4, Louella Tomlinson, Saint Mary's (Calif.)	0.9, 14	2.5, Asya Bussie, WVU	
Field Goal Percentage (Top 15	BIG EAST /	Top 100 NCAA)					
Lindsay Schrader	.563	3 .631, Tina Charles, UCONN	-	.661, Carolyn Swords, Boston Coll.	.588, 2	.662, Tina Charles, UCONN	
Becca Bruszewski	.497 1	4	-		.477, 14		
Skylar Diggins	.451 -	-	_		.466, 15		
Free Throw Percentage (Top 1	5 BIG EAST /	' Top 100 NCAA)					
Ashley Barlow	.805 1	0 .888, Chelsea Marandola, PC	_	.919, Laiken Dollente, Portland	.889, 3	.919, Chelsea Marandola, PC	
Skylar Diggins		3	-		.782, 14		
Three-Point Percentage (Top 1	5 BIG EAST	/ Top 100 NCAA)					
Ashley Barlow		1 .453, Chelsea Marandola, PC	_	.528, Brigid Mulroy, Detroit	.339, 14	.537, Kelly McManmon, STJ	
Skylar Diggins		3	_		.372, 10		
Three-Point Field Goals Per Ga	ame (Top 15	BIG EAST / Top 100 NCAA)					
		4 2.5, Sugar Rodgers, GU		4.0. Dawn Evans, James Madison		2.8, Kelly McManmon, STJ	

bold = BIG EAST leader OR NCAA Top 25

Team Statistics

<u></u>		BIG EAST - All Games NCAA			NCAA Division I	Division I BIG EAST - Conference Gam		
Category		Rank	Rank Leader		Leader	Rank	Leader	
Scoring Offense	78.7	2	83.2, Connecticut	8	85.9, Oral Roberts	74.8, 2	80.8, Connecticut	
Scoring Defense	62.0	12	46.2, Connecticut	136	46.2, Connecticut	65.0, 10	45.0, Connecticut	
Scoring Margin	+16.7	2	+37.0, Connecticut	13	+37.0, Connecticut	+9.8, 2	+35.8, Connecticut	
FT Percentage	.706 (426-603)	8	.753, DePaul	107	.812, Illinois State	.753 (204-271), 1	.753, Notre Dame	
FG Percentage	.448 (743-1658)	2	.521, Connecticut	22	.521, Connecticut	.442 (355-804), 2	.510, Connecticut	
FG Pct. Defense	.401 (598-1491)	13	.306, Connecticut	202	.306, Connecticut	.427 (315-737), 14	.291, Connecticut	
3-Point FG Pct.	.342 (134-392)	2	.358, St. John's	77	.410, Iowa State	.320 (58-181), 5	.406, St. John's	
3-Point FG Pct. Def.	.313 (103-329)	10	.252, Connecticut	140	.242, Savannah State	.323 (51-158), 9	.239, Connecticut	
3-Point FG Made	5.2	6	7.7, Villanova	161	10.5, Morehead State	4.5, t-9	7.7, Villanova	
Rebounding	39.8	8	45.8, Syracuse		not kept	36.1, 11	43.1, Syracuse	
Opponent Rebound	ng 36.3	10	30.5, Connecticut		not kept	36.8, 9	31.7, Connecticut	
Rebounding Margin	+3.5	8	+12.3, Connecticut	73	+14.5, Liberty	_(-0.7), 12	+10.9, Connecticut	
Offensive Rebounds	14.6	7	17.7, Syracuse		not kept	13.2, 8	16.4, Syracuse	
Defensive Rebounds	s 25.3	9	29.9, Connecticut		not kept	22.8, 13	29.8, Connecticut	
Blocked Shots	3.7	8	5.7, Pittsburgh	118	7.5, Baylor	3.0, 9	5.6, Connecticut	
Assists	18.0	2	19.7, Connecticut	6	19.7, Connecticut	16.9, 2	19.0, Connecticut	
Steals	13.1	2	13.7, Georgetown	4	16.0, Oral Roberts	11.3, 2	12.1, Georgetown	
Turnover Margin	+6.6	2	+9.0, Georgetown	8	+8.96, Georgetown	+5.5, 3	+7.0, Georgetown	
Turnover Average	16.8		not kept	96	12.3, New Mexico		not kept	
Assist/Turnover Ra		2	1.4, Connecticut	11	1.36, Connecticut	1.1, 2	1.3, Connecticut	
Personal Fouls	17.5		not kept	180	12.7, Connecticut		not kept	
Won-Loss Percenta	age .885		not kept	8	1.000, two tied		not kept	
1								

Conference stats through Feb. 22 // NCAA stats through Feb. 21 **bold** = BIG EAST leader OR NCAA Top 25 332 Division I teams





2009-10 University of Notre Dame Women's Basketball Results Overall Record: 23-3 (Home: 13-0, Away: 7-3, Neutral: 3-0); BIG EAST Conference Record: 10-3

————— Notre Dame Highs —————												
Date	ND NR	Opp NR	Opponent	Tim	e/Result	Streak	Record	BEC	Scorer	Rebounder	Assists	Attendance
Nov. 15	4/7		ARKANSAS-PINE BLUFF	W	102-57	W1	1-0		Bruszewski-19	Bruszewski-10	two with 6	9,080
Nov. 19	5/6	21/21	at Michigan State ^{в™}	W	68-67	W2	2-0		Barlow-18	Schrader-14	Novosel-3	5,274
Nov. 22	5/6		IONA	W	80-45	W3	3-0		Diggins-17	Schrader-9	two with 4	8,511
Nov. 26	5/6	23/24	(1) vs. San Diego State ^{FCS B}	W	84-79	W4	4-0		Diggins-21	two with 7	Lechlitner-6	506
Nov. 27	5/6		(1) vs. South Carolina ^{FCS B}	W	78-55	W5	5-0		Lechlitner-15	Barlow-6	Barlow-4	577
Nov. 28	5/6	20/17	(1) vs. Oklahoma ^{FCS B}	W	81-71	W6	6-0		Diggins-16	two with 7	Mallory-5	711
Dec. 2	5/6		EASTERN MICHIGAN	W	69-59	W7	7-0		two with 15	Novosel-8	Novosel-5	8,024
Dec. 8	3/4		IPFW	W	96-60	W8	8-0		Bruszewski-18	Schrader-8	Bruszewski-5	7,776
Dec. 12	3/4		VALPARAISO	W	88-47	W9	9-0		Mallory-22	Schrader-8	Lechlitner-6	8,326
Dec. 20	4/4		CHARLOTTE	W	90-31	W10	10-0		Barlow-19	Barlow-8	Mallory-7	8,821
Dec. 29	3/3		at Central Florida ^{CBS C}	W	85-52	W11	11-0		Mallory-16	Schrader-7	Lechlitner-6	809
Dec. 31	3/3	18/16		W	74-69	W12	12-0		Schrader-18	Schrader-14	Mallory-5	9,149 (c)
Jan. 4	3/3		at Purdue	W	79-75	W13	13-0		Lechlitner-20	two with 8	two with 4	10,453
Jan. 9	3/3		 VILLANOVA^{BIG EAST TV} 	W	81-46	W14	14-0	1-0	Diggins-18	two with 4	two with 3	8,917
Jan. 12	3/3		 SOUTH FLORIDA 	W	81-64	W15	15-0	2-0	Schrader-18	Schrader-13	Barlow-5	8,097
Jan. 16	3/3	1/1	 at Connecticut^{ESPN} 	L	46-70	L1	15-1	2-1	Peters-12	Schrader-9	two with 2	10,167 (c)
Jan. 19	4/5		 at Louisville^{CBS C} 	W	78-60	W1	16-1	3-1	Diggins-20	Schrader-10	Bruszewski-7	6,324
Jan. 24	4/5	16/11	 WEST VIRGINIA^{ESPNU} 	W	74-66	W2	17-1	4-1	Schrader-16	Schrader-12	Barlow-7	9,149 (c)
Jan. 27	3/3		 PROVIDENCE 	W	84-59	W3	18-1	5-1	Schrader-14	Schrader-9	two with 5	7,708
Jan. 30	3/3		 at Syracuse 	W	74-73	W4	19-1	6-1	Diggins-21	Peters-7	Diggins-6	3,436
Feb. 1	3/3		 at Rutgers^{ESPN2} 	W	75-63	W5	20-1	7-1	Diggins-14	Schrader-9	Lechlitner-4	3,648
Feb. 6	3/3		 PITTSBURGH 	W	86-76	W6	21-1	8-1	Diggins-23	Diggins-10	Diggins-6	9,149 (c)
Feb. 9	4/3		 at Cincinnati 	W	66-50	W7	22-1	9-1	Schrader-16	two with 8	Bruszewski-4	472
Feb. 14	4/3		DEPAUL ^{ESPN2}	W	90-66	W8	23-1	10-1	Bruszewski-25	two with 7	Barlow-8	9,149 (c)
Feb. 16	4/3	22/23	 at St. John's 	L	71-76	L1	23-2	10-2	Diggins-20	Peters-14	Lechlitner-4	1,350
Feb. 20	4/3	14/12	 at Georgetown 	L	66-76	L2	23-3	10-3	Barlow-21	Barlow-8	Diggins-4	2,417 (c)
Feb. 23			MARQUETTE	7	p.m.							
Feb. 27			 at Seton Hall 	2	p.m.							
March 1			CONNECTICUT ^{ESPN2}	7	p.m.							
BIG EAS	T Champ	oionship (Ha	artford, Conn. – XL Center)									
March 5			First Round		ТВА							
March 6			Second Round ^{BIG EAST TV}		TBA							
March 7			Quarterfinals		TBA							
March 8			Semifinals	6/8 p.m.								
March 9			Final	7	p.m.							
NCAA C	hampion	ship — Firs	t & Second Rounds (Notre D	ame,	Ind. – Pu	rcell Pavil	ion at th	e Joyce	Center)			
March 2	1	-	First Round		TBA			-	-			
March 23	3		Second Round ESPN/ESPN2		TBA							
NCAA R	egionals	(Dayton. Ol	nio/Kansas City, Mo./Memph	nis. Te	nn./Sacra	mento. Ca	alif.)					
March 27			Regional SemifinalsESPN		TBA							
March 29			Regional Finals		TBA							
	lomen's F	inal Four (S	San Antonio, Texas — Alamo	dome	e)							
April 4			National Semifinals		л ТВА				2009-	10 ATTENI	DANCE	
April 6			National Championship ^{ESPN}		TBA				Totals	Avg.	High	
• = indicat (1) = Parad	tes BIG EA dise Jam (S	ST Conferenc t. Thomas, U.	subject to change e game S. Virgin Islands)					All Gam Home: Away: Neutral	111,85 44,350	6 8,604 0 4,435	10,453 (1/4 - 9,149 (four ti 10,453 (1/4 - 711 (11/28 -	mes) PUR)
NR = natio CBS CS = BIG EAST BTN = Ga	(c) = indicates capacity crowd NR = national ranking (listed as Associated Press/ESPN-USA Today) CBS CS = Game televised live on CBS College Sports BIG EAST TV = Game to be televised live as part of BIG EAST-Regional Sports Networks package BTN = Game televised live on the Big Ten Network FCS B = Game webcast live on Fox College Sports Broadband											

FCS B = Game webcast live on Fox College Sports Broadband

NOTE: All regular-season home games not scheduled for commercial TV (except Nov. 15) will be webcast live at UND.com

Home games listed in ALL CAPS and played inside Purcell Pavilion at the Joyce Center (capacity 9,149)



ΩΓΓΑΞΙΛΑΓΛΕ

2009-10 Notre Dame Women's Basketball Statistics — All Games

Overall Record: 23-3 (Home: 13-0, Away: 7-3, Neutral: 3-0)

Player	GP-GS	MinAvg.	FG-A	Pct.	3FG-A	Pct.	FT-A	Pct.	OR	DR	Tot.	Avg.	PF-DQ	Α	т	в	S	Pts.	Avg.
Diggins, Skylar	26-22	755-29.0	129-286	.451	29-80	.363	80-103	.777	40	68	108	4.2	63-0	72	68	15	59	367	14.1
Barlow, Ashley	26-26	734-28.2	99-228	.434	41-111	.369	66-82	.805	54	86	140	5.4	43-0	66	48	6	65	305	11.7
Schrader, Lindsay	24-24	613-25.5	112-199	.563	0-1	.000	48-84	.571	56	120	176	7.3	30-0	38	46	4	18	272	11.3
Bruszewski, Becca	25-25	485-19.4	99-199	.497	7-26	.269	36-54	.667	39	48	87	3.5	65-2	40	34	10	19	241	9.6
Mallory, Brittany	26-2	519-20.0	67-179	.374	25-80	.313	47-62	.758	29	60	89	3.4	49-0	63	48	3	48	206	7.9
Lechlitner, Melissa	26-26	756-29.1	74-203	.365	22-51	.431	31-37	.838	10	41	51	2.0	35-1	84	70	4	35	201	7.7
Peters, Devereaux	16-0	277-17.3	36-86	.419	0-1	.000	22-34	.647	31	55	86	5.4	47-0	13	17	20	17	94	5.9
Novosel, Natalie	26-4	421-16.2	52-120	.433	6-18	.333	39-55	.709	22	37	59	2.3	44-0	47	46	5	38	149	5.7
Williamson, Erica	25-1	270-10.8	34-62	.548	0-0	.000	34-55	.618	20	43	63	2.5	34-0	14	15	18	7	102	4.1
Solomon, Erica	11-0	107-9.7	12-31	.387	0-1	.000	13-19	.684	7	7	14	1.3	18-0	10	9	7	7	37	3.4
Miller, Fraderica	13-0	110-8.5	14-21	.667	0-0	.000	3-8	.375	15	13	28	2.2	13-0	9	16	2	15	31	2.4
Turner, Kaila	16-0	100-6.3	11-28	.393	2-12	.167	5-8	.625	1	12	13	0.8	7-0	11	11	0	7	29	1.8
Christiansen, Alena	12-0	40-3.3	4-13	.308	2-8	.250	2-2	1.000	3	4	7	0.6	4-0	0	3	0	5	12	1.0
*Watson, Kellie	1-0	13-13.0	0-3	.000	0-3	.000	0-0	.000	0	1	1	1.0	2-0	1	0	1	1	0	0.0
Team									52	62	114	4.4			5				
Notre Dame	26	5200	743-1658	.448	134-392	.342	426-603	.706	379	657	1036	39.8	454-3	468	436	95	341	2046	78.7
Opponents	26	5200	598-1491	.401	103-329	.313	313-458	.683	317	627	944	36.3	496-15	339	608	93	226	1612	62.0

Deadball Rebounds: Notre Dame 86, Opponents 63 // * - no longer on team

Score by Periods	1st	2nd		Total
Notre Dame	1017	1029	_	2046
Opponents	800	812	_	1612

Starting Lineups

Gam	e	F	G	G	G	G
N15	ARKPINE BLUFF	Bruszewski	Schrader	Barlow	Lechlitner	Novosel
N19	at Michigan State	Bruszewski	Schrader	Barlow	Lechlitner	Novosel
N22	IONA	Bruszewski	Schrader	Barlow	Lechlitner	Novosel
N26	vs. San Diego State	Bruszewski	Schrader	Barlow	Lechlitner	Novosel
N27	vs. South Carolina	Bruszewski	Schrader	Barlow	Lechlitner	Diggins
N28	vs. Oklahoma	Bruszewski	Schrader	Barlow	Lechlitner	Diggins
D2	EASTERN MICHIGAN	Bruszewski	Schrader	Barlow	Lechlitner	Diggins
D8	IPFW	Bruszewski	Schrader	Barlow	Lechlitner	Diggins
D12	VALPARAISO	Bruszewski	Schrader	Barlow	Lechlitner	Diggins
D20	CHARLOTTE	Bruszewski	Schrader	Barlow	Lechlitner	Diggins
D29	at Central Florida	Bruszewski	Schrader	Barlow	Lechlitner	Diggins
D31	VANDERBILT	Bruszewski	Schrader	Barlow	Lechlitner	Diggins
J4	at Purdue	Williamson	Schrader	Barlow	Lechlitner	Diggins
J9	VILLANOVA	Bruszewski	Schrader	Barlow	Lechlitner	Diggins
J12	SOUTH FLORIDA	Bruszewski	Schrader	Barlow	Lechlitner	Diggins
J16	at Connecticut	Bruszewski	Schrader	Barlow	Lechlitner	Diggins
J19	at Louisville	Bruszewski	Schrader	Barlow	Lechlitner	Diggins
J24	WEST VIRGINIA	Bruszewski	Schrader	Barlow	Lechlitner	Diggins
J27	PROVIDENCE	Bruszewski	Schrader	Barlow	Lechlitner	Diggins
J30	at Syracuse	Bruszewski	Schrader	Barlow	Lechlitner	Diggins
F1	at Rutgers	Bruszewski	Schrader	Barlow	Lechlitner	Diggins
F6	PITTSBURGH	Bruszewski	Schrader	Barlow	Lechlitner	Diggins
F9	at Cincinnati	Bruszewski	Schrader	Barlow	Lechlitner	Diggins
F14	DEPAUL	Bruszewski	Schrader	Barlow	Lechlitner	Diggins
F16	at St. John's	Bruszewski	Mallory	Barlow	Lechlitner	Diggins
F20	at Georgetown	Bruszewski	Mallory	Barlow	Lechlitner	Diggins
F23	MARQUETTE					
F27	at Seton Hall					
M1	CONNECTICUT					

Specialty Stats (ND/Opp)

Gam	*	Paint	OffTO	2ndCh	FBreak	Bench
N15	ARKPINE BLUFF	64/26	41/15	26/14	16/6	47/19
N19	at Michigan State	30/44	23/13	15/17	2/0	20/23
N22	IONA	30/14	34/10	19/2	10/2	37/8
N26	vs. San Diego State	52/48	24/19	13/11	28/18	44/7
N27	vs. South Carolina	34/16	21/13	17/8	6/3	18/25
N28	vs. Oklahoma	36/44	25/23	15/7	14/26	30/9
D2	EASTERN MICHIGAN	38/28	18/14	6/8	6/8	12/13
D8	IPFW	62/12	37/11	15/4	18/2	41/22
D12	VALPARAISO	34/22	36/14	21/14	2/0	48/24
D20	CHARLOTTE	32/20	44/13	20/7	6/4	52/6
D29	at Central Florida	50/16	36/17	12/6	8/4	36/16
D31	VANDERBILT	34/42	11/23	22/10	2/6	16/13
J4	at Purdue	*	16/6	10/7	*	15/18
J9	VILLANOVA	44/14	40/8	4/6	6/2	33/20
J12	SOUTH FLORIDA	42/36	30/20	5/9	6/2	21/11
J16	at Connecticut	28/44	21/28	12/10	7/10	20/7
J19	at Louisville	32/36	18/11	9/13	2/4	9/5
J24	WEST VIRGINIA	30/28	19/23	20/8	4/2	13/10
J27	PROVIDENCE	52/26	24/18	17/10	8/4	31/13
J30	at Syracuse	20/38	23/16	14/17	8/17	20/15
F1	at Rutgers	34/34	17/9	10/11	10/12	17/12
F6	PITTSBURGH	46/34	9/12	17/16	4/2	24/20
F9	at Cincinnati	42/22	21/14	20/8	0/4	10/6
F14	DEPAUL	50/28	27/16	11/8	10/8	27/8
F16	at St. John's	38/30	26/14	9/13	4/16	17/8
F20	at Georgetown	24/30	10/23	6/22	8/6	12/54
F23	MARQUETTE					
F27	at Seton Hall					
M1	CONNECTICUT					

2009-10 Notre Dame Women's Basketball Statistics — BIG EAST Games

Overall Record: 10-3 (Home: 6-0, Away: 4-3)

Player	GP-GS	MinAvg.	FG-A	Pct.	3FG-A	Pct.	FT-A	Pct.	OR	DR	Tot.	Avg.	PF-DQ	Α	т	в	S	Pts.	Avg.
Diggins, Skylar	13-13	395-30.4	69-148	.466	16-43	.372	43-55	.782	18	31	49	3.8	34-0	36	31	6	30	197	15.2
Barlow, Ashley	13-13	399-30.7	48-114	.421	20-59	.339	32-36	.889	22	45	67	5.2	27-0	38	26	5	34	148	11.4
Schrader, Lindsay	11-11	282-25.6	50-85	.588	0-0	.000	22-37	.595	24	57	81	7.4	12-0	17	20	2	7	122	11.1
Bruszewski, Becca	13-13	262-20.2	51-107	.477	2-11	.182	16-23	.696	15	21	36	2.8	36-1	21	12	5	9	120	9.2
Lechlitner, Melissa	13-13	398-30.6	40-107	.374	9-22	.409	16-17	.941	7	17	24	1.8	18-1	41	38	2	14	105	8.1
Peters, Devereaux	13-0	234-18.0	30-64	.469	0-1	.000	19-29	.655	23	45	68	5.2	37-0	8	15	12	13	79	6.1
Mallory, Brittany	13-2	259-19.9	22-79	.278	9-36	.250	24-28	.857	13	25	38	2.9	25-0	29	21	1	22	77	5.9
Novosel, Natalie	13-0	193-14.8	25-54	.463	2-5	.400	14-19	.737	8	12	20	1.5	14-0	21	19	1	11	66	5.1
Solomon, Erica	1-0	10-10.0	2-4	.500	0-0	.000	0-0	.000	0	0	0	0.0	1-0	2	1	0	2	4	4.0
Williamson, Erica	13-0	129-9.9	15-29	.517	0-0	.000	16-25	.640	12	16	28	2.2	15-0	5	9	5	2	46	3.5
Miller, Fraderica	1-0	5-5.0	0-1	.000	0-0	.000	2-2	1.000	0	0	0	0.0	0-0	0	0	0	2	2	2.0
Turner, Kaila	9-0	24-2.7	2-8	.250	0-3	.000	0-0	.000	0	4	4	0.4	2-0	2	2	0	1	4	0.4
Christiansen, Alena	6-0	10-1.7	1-4	.250	0-1	.000	0-0	.000	1	1	2	0.3	1-0	0	2	0	0	2	0.3
Team									29	23	52	4.0			2				
Notre Dame	13	2600	355-804	.442	58-181	.320	204-271	.753	172	297	469	36.1	222-2	220	198	39	147	972	74.8
Opponents	13	2600	315-737	.427	51-158	.323	164-233	.704	165	313	478	36.8	233-7	185	270	42	108	845	65.0
Deadball Rebound	<u>s</u> : Notre [Dame 32, Op	ponents 28																

Score by Periods	1st	2nd		Total
Notre Dame	467	505	_	972
Opponents	417	428	_	845

2009-10 Notre Dame Points-Rebounds-Assists

Opponent	Solomon	Diggins	Watson	Miller	Peters	Turner	Barlow	Novosel	Mallory	Lechlitner	Schrader	Bruszewski	Christiansen	Williamsor
ARKANSAS-PINE BLUFF	INJ	14-8-5	0-1-1	11-7-2	INJ	2-1-2	15-5-2	10-4-6	10-6-3	0-4-6	11-2-2	19-10-2	INJ	10-5-0
at Michigan State	2-2-0	9-1-2	INJ	0-0-0	INJ	DNP	18-7-2	6-1-3	5-2-1	7-3-2	12-14-1	5-5-1	DNP	4-1-0
IONA	0-0-1	17-4-3	INJ	2-1-1	INJ	2-1-1	8-5-3	8-3-0	9-4-3	7-2-4	6-9-4	14-3-1	3-1-0	4-1-0
(1) vs. San Diego State	6-4-1	21-6-3	INJ	0-0-0	INJ	DNP	7-7-3	2-2-1	15-2-1	8-4-6	16-7-1	7-0-1	DNP	2-2-1
(1) vs. South Carolina	9-4-1	12-4-2	INJ	0-4-0	INJ	0-0-1	14-6-4	3-3-0	2-3-0	15-1-1	8-5-2	11-4-0	0-0-0	4-1-2
(1) vs. Oklahoma	7-4-2	16-4-4	INJ	DNP	INJ	DNP	12-6-0	8-2-1	15-7-5	5-1-4	11-6-0	7-7-1	DNP	0-0-0
EASTERN MICHIGAN	0-0-0	15-6-1	INJ	0-2-0	INJ	DNP	5-5-3	7-8-5	5-3-2	8-0-4	15-7-1	14-6-1	DNP	DNP
IPFW	DNP	9-3-0	INJ	6-6-2	INJ	5-2-3	12-0-3	10-6-4	9-4-3	2-2-0	14-8-3	18-2-5	0-1-0	11-4-2
VALPARAISO	DNP	6-4-3	INJ	4-4-2	INJ	3-1-0	11-6-3	12-4-2	22-3-1	3-0-6	9-8-2	11-7-3	0-1-0	7-5-1
CHARLOTTE	8-0-1	9-6-5	INJ	2-2-1	INJ	11-4-1	19-8-1	8-2-1	8-4-7	2-3-0	4-6-0	4-3-2	5-1-0	10-5-1
at Central Florida	1-0-0	12-4-0	INJ	2-2-0	2-2-0	2-0-1	15-2-1	8-3-2	16-4-0	3-1-6	11-7-1	8-1-2	2-1-0	3-1-1
VANDERBILT	0-0-1	15-7-4	INJ	0-0-1	7-8-2	DNP	8-8-2	1-0-1	8-5-5	14-3-3	18-14-0	3-3-0	DNP	0-4-0
at Purdue	0-0-1	15-2-4	*	2-0-0	6-8-3	DNP	13-8-1	0-1-0	5-4-3	22-3-1	15-2-4	ILL	DNP	1-6-1
VILLANOVA	4-0-2	18-2-2	*	2-0-0	6-4-1	2-4-1	7-3-2	6-1-1	8-0-3	11-0-3	5-3-2	7-1-1	2-1-0	3-1-0
SOUTH FLORIDA	DNP	14-4-1	*	INJ	2-4-2	0-0-0	9-11-5	12-2-1	7-1-4	11-1-4	18-13-2	8-4-4	0-0-0	0-1-2
at Connecticut	DNP	6-1-2	*	INJ	12-8-0	2-0-0	10-6-0	0-1-1	3-1-1	0-1-1	6-9-2	4-1-0	DNP	3-3-0
at Louisville	DNP	20-3-2	*	INJ	6-5-0	0-0-0	18-7-3	3-2-0	0-0-1	14-0-2	12-10-2	5-6-7	0-0-0	0-0-0
WEST VIRGINIA	DNP	15-3-3	*	INJ	0-3-0	DNP	10-4-7	8-2-1	5-4-1	12-1-2	16-12-0	8-6-0	DNP	0-0-0
PROVIDENCE	DNP	10-3-4	*	INJ	8-4-0	0-0-1	10-2-4	12-4-5	3-1-1	9-3-5	14-9-3	10-3-0	0-1-0	8-3-0
at Syracuse	DNP	21-6-6	*	INJ	5-7-2	DNP	19-2-0	0-0-2	11-2-4	2-3-5	5-6-0	7-1-0	DNP	4-3-0
at Rutgers	DNP	14-4-1	*	INJ	11-5-0	DNP	9-4-2	2-0-1	0-4-1	12-3-4	10-9-0	13-2-0	DNP	4-5-0
PITTSBURGH	DNP	23-10-6	*	INJ	6-5-0	INJ	5-5-2	6-0-3	6-3-2	6-2-4	18-6-4	10-1-3	DNP	6-3-1
 at Cincinnati 	DNP	9-4-2	*	INJ	4-2-0	0-0-0	11-3-0	3-3-1	2-8-3	6-1-2	16-4-0	14-8-4	0-0-0	1-1-2
• DEPAUL	DNP	18-3-3	*	INJ	8-7-0	0-0-0	9-6-8	8-3-3	6-7-4	9-4-2	2-0-2	25-2-2	0-0-0	5-3-0
 at St. John's 	DNP	20-2-0	*	INJ	9-14-2	0-0-0	10-6-2	4-0-0	17-5-2	2-2-4	INJ	5-1-0	DNP	4-1-0
 at Georgetown 	DNP	9-4-4	*	INJ	2-0-1	0-0-0	21-8-3	2-2-2	9-2-2	11-3-3	INJ	4-0-0	DNP	8-4-0
MARQUETTE														
at Seton Hall														
CONNECTICUT														

• = BIG EAST Conference game // 1 = Paradise Jam (St. Thomas, U.S. Virgin Islands) // * = no longer on team





2009-10 Single Game Highs & Lows

Team Superlatives

NOTRE DAME HIGH	NOTRE DAME LOW	CATEGORY	OPPONENT HIGH	OPPONENT LOW
102 vs. ArkPine Bluff (11/15/09)	46 at Connecticut (1/16/10)	Points/Game	79 by San Diego State (11/26/09)	31 by Charlotte (12/20/09)
58 (1st) vs. ArkPine Bluff (11/15/09)	19 (1st) at Connecticut (1/16/10)	Points/Half	50 (2nd) by San Diego State (11/26/09)	14 (1st) by Charlotte (12/20/09)
42 vs. ArkPine Bluff (11/15/09)	18 at Connecticut (1/16/10)	Field Goals Made	31 by Pittsburgh (2/6/10)	13 by Charlotte (12/20/09)
79 vs. ArkPine Bluff (11/15/09)	47 at Georgetown (2/20/10)	Field Goal Attempts	69 by San Diego State (11/26/09)	41 by Villanova (1/9/10)
.578 vs. IPFW (12/8/09)	.269 at Connecticut (1/16/10)	FG Percentage	.492 by Oklahoma (11/28/09)	.245 by Charlotte (12/20/09)
10 at Syracuse (1/30/10)	1 at UCF (12/29/09)	3-Point FG Made	11 by IPFW (12/8/09)	1, three times (MR: by Rutgers, 2/1/10)
29 at Syracuse (1/30/10)	7 vs. Villanova (1/9/10)	3-Point FG Attempts	23 by ArkPine Bluff (11/15/09)	7, four times (MR: by Cincinnati, 2/9/10)
.571 vs. Villanova (1/9/10)	.111 at UCF (12/29/09)	3-Point FG Percentage	.600 by West Virginia (1/24/10)	.100 by Charlotte (12/20/09)
26 at Rutgers (2/1/10)	7 at Connecticut (1/16/10)	Free Throws Made	23 by Syracuse (1/30/10)	1 by Villanova (1/9/10)
35 vs. Valparaiso (12/12/09)	12 at Connecticut (1/16/10)	Free Throw Attempts	37 by Syracuse (1/30/10)	2 by Villanova (1/9/10)
.889 vs. Charlotte (12/20/09)	.520 vs. ArkPine Bluff (11/15/09)	FT Percentage	.917, twice (MR: by Valparaiso, 12/12/09)	.333 by Charlotte (12/20/09)
58 vs. ArkPine Bluff (11/15/09)	25 vs. Villanova (1/9/10)	Rebounds	49 by Syracuse (1/30/10)	27 by IPFW (12/8/09)
31 vs. ArkPine Bluff (11/15/09)	7 at Connecticut (1/16/10)	Assists	20, twice (MR: by Rutgers, 2/1/10)	4 by Charlotte (12/20/09)
24 vs. Charlotte (12/20/09)	6, twice (MR: at Georgetown, 2/20/10)	Steals	17 by ArkPine Bluff (11/15/09)	3, twice (MR: by Louisville, 1/19/10)
10, twice (MR: at St. John's, 2/16/10)	0 vs. Villanova (1/9/10)	Blocked Shots	9 by Michigan State (11/19/09)	0 by Louisville (1/19/10)
27 vs. ArkPine Bluff (11/15/09)	9, three times (MR: vs. Pittsburgh, 2/6/10)	Turnovers	43 by Charlotte (12/20/09)	10, twice (MR: by Georgetown, 2/20/10)
27 at Syracuse (1/30/10)	7 vs. Villanova (1/9/10)	Fouls	26 by Rutgers (2/1/10)	11 by Cincinnati (2/9/10)

Individual Superlatives

	NOTRE DAME	OPPONENT
Points Scored	25 by Becca Bruszewski vs. DePaul (2/14/10)	32 by Jene Morris of San Diego State (11/26/09)
Field Goals Made	10 by Becca Bruszewski vs. DePaul (2/14/10)	12 by Jene Morris of San Diego State (11/26/09)
Field Goal Attempts	18 by Skylar Diggins at Syracuse (1/30/10)	25 by Jene Morris of San Diego State (11/26/09)
Highest FG Percentage (min. 5 made)	.833 (5-6), twice (MR: by Lindsay Schrader at Louisville, 1/19/10)	1.000 (5-5) by Chelsea Cole of Pittsburgh (2/6/10)
3-Point Field Goals Made	5 by Ashley Barlow at Georgetown (2/20/10)	6 by Anne Boese of IPFW (12/8/09)
3-Point Field Goal Attempts	12 by Ashley Barlow at Syracuse (1/30/10)	9 by Rekevia Brown of Arkansas-Pine Bluff (11/15/09)
3-Point FG Percentage (min. 2 made)	1.000 (2-2), three times (MR: by Ashley Barlow at Rutgers, 2/1/10)	1.000 (2-2), three times (MR: by Kelly McManmon of St. John's, 2/16/10)
Free Throws Made	10 by Skylar Diggins at St. John's (2/16/10)	10, twice (MR: by Adria Crawford of Georgetown, 2/20/10)
Free Throw Attempts	12 by Skylar Diggins at. St. John's (2/16/10)	12 by Shenneika Smith of St. John's (2/16/10)
Free Throw Percentage (min. 3 made)	1.000 (6-6) by Natalie Novosel vs. Charlotte (12/20/09)	1.000 (7-7) by Jodi Howell of Purdue (1/4/10)
Rebounds	14, three times (MR: by Devereaux Peters at St. John's, 2/16/10)	13 by Tina Charles of Connecticut (1/16/10)
Assists	8 by Ashley Barlow vs. DePaul (2/14/10)	9 by Sarah Miles of West Virginia (1/24/10)
Steals	6, twice (MR: by Ashley Barlow at St. John's, 2/16/10)	6, twice (MR: by Jene Morris of San Diego State, 11/26/09)
Blocked Shots	6 by Devereaux Peters at St. John's (2/16/10)	4 by Allyssa DeHaan of Michigan State (11/19/09)
Turnovers	7 by Natalie Novosel vs. Arkansas-Pine Bluff (11/15/09)	10 by Sam Quigley of DePaul (2/14/10)
Minutes Played	38, twice (MR: by Skylar Diggins at Georgetown, 2/20/10)	40, four times (MR: by Sam Quigley of DePaul, 2/14/10)





2009-10 Notre Dame Game-By-Game Team Statistics

				-				-									
				Ove		3-P				Rebs.				_			
-	Opponent	W/L	Score	FG-A	Pct.	FG-A	Pct.	FT-A		Off-Def-Tot			то	В	S	1 - 2	Tot
N15	NOTRE DAME	hW	102-57	42-79	.532	5-16	.313	13-25	.520	25-33-58	16-0	31	27		21	58-44	102
	ARKPINE BLUFF			21-68	.309	6-23	.261	9-16	.563	18-20-38	21-0	14	33		17	34-23	57
N19	NOTRE DAME	aW	68-67	22-65	.338	5-16	.313	19-25	.760	15-29-44	20-0	12	17	6	9	41-27	68
	at Michigan State (21/21	/		26-64	.406	1-7	.143	14-22	.636	14-31-45	22-2	13	21	9	6	33-34	67
N22	NOTRE DAME	hW	80-45	28-66	.424	8-20	.400	16-24	.667	16-25-41	18-0	21	15		21	38-42	80
	IONA			15-42	.357	6-16	.375	9-13	.692	4-26-30	20-0	11	33	4	6	24-21	45
N26	NOTRE DAME	n1W	84-79	32-63	.508	3-11	.273	17-32	.531	13-27-40	19-0	18	20		13	44-40	84
	vs. San Diego State (23/	,		29-69	.420	4-11	.364	17-24	.708	17-26-43	25-2	15	23	-	13	29-50	79
N27	NOTRE DAME	n1W	78-55	31-66	.470	5-18	.278	11-20	.550	16-25-41	20-0	13	11	4	9	44-34	78
	vs. South Carolina			16-50	.320	4-11	.364	19-27	.704	10-24-34	21-0	7	21	2	4	37-18	55
N28	NOTRE DAME	n1W	81-71	30-67	.448	8-19	.421	13-17	.765	12-29-41	18-0	17	19	2	9	41-40	81
	vs. Oklahoma (20/17)			30-61	.492	3-12	.250	8-12	.667	5-26-31	16-0	16	20	4	8	33-38	71
D2	NOTRE DAME	hW	69-59	25-62	.403	4-15	.267	15-20	.750	9-34-43	20-1	17	19		11	35-34	69
	EASTERN MICHIGAN			21-65	.323	2-15	.133	15-23	.652	15-30-45	19-0	10	21	-	11	27-32	59
D8	NOTRE DAME	hW	96-60	37-64	.578	6-11	.545	16-25	.640	12-27-39	17-0	25	20		22	41-55	96
	IPFW			19-53	.358	11-22	.500	11-12	.917	8-19-27	17-0	10	31		11	28-32	60
D12	NOTRE DAME	hW	88-47	28-57	.491	8-18	.444	24-35	.686	15-31-46	18-0	23	22		17	45-43	88
	VALPARAISO			17-58	.293	2-10	.200	11-12	.917	10-18-28	20-0	6	29	4	9	22-25	47
D20	NOTRE DAME	hW	90-31	29-66	.439	8-20	.400	24-27	.889	19-30-49	14-0	20	26		24	43-47	90
	CHARLOTTE			13-53	.245	1-10	.100	4-12	.333	15-21-36	21-1	4	43		13	14-17	31
D29	NOTRE DAME	aW	85-52	31-61	.508	1-9	.111	22-34	.647	13-20-33	17-0	14	17		21	44-41	85
	at UCF			21-49	.429	3-9	.333	7-12	.583	10-21-31	25-0	9	36	3	9	29-23	52
D31	NOTRE DAME	hW	74-69	27-72	.375	7-17	.412	13-24	.542	26-30-56	17-0	19		10	7	40-34	74
	VANDERBILT (18/16)			28-67	.418	5-15	.333	8-15	.533	15-26-41	20-2	19	14	4	8	34-35	69
J4	NOTRE DAME	aW	79-75	26-66	.394	8-21	.381	19-23	.826	16-20-36	18-0	18	9		10	36-43	79
	at Purdue			27-55	.491	4-10	.400	17-25	.680	11-26-37	16-1	20	13	2	3	39-36	75
J9	 NOTRE DAME 	hW	81-46	32-61	.525	4-7	.571	13-16	.813	7-18-25	7-0	18	9		19	43-38	81
	VILLANOVA			18-41	.439	9-19	.474	1-2	.500	5-24-29	13-0	14	34	2	6	22-24	46
J12	 NOTRE DAME 	hW	81-64	33-72	.458	4-14	.286	11-17	.647	20-27-47	16-0	25	14	2	9	37-44	81
	SOUTH FLORIDA			24-53	.453	4-9	.444	12-17	.706	7-23-30	21-1	16	20	3	5	31-33	64
J16	 NOTRE DAME 	aL	46-70	18-67	.269	3-19	.158	7-12	.583	20-19-39	17-0	7	19		13	19-27	46
	at Connecticut (1/1)			27-60	.450	2-18	.111	14-17	.824	14-31-45	12-0	19	18	7	9	42-28	70
J19	 NOTRE DAME 	aW	78-60	29-58	.500	6-15	.400	14-17	.824	11-22-33	18-0	17	15	3	7	37-41	78
	at Louisville			23-51	.451	3-7	.429	11-17	.647	9-20-29	19-1	9	20	0	3	37-23	60
J24	NOTRE DAME	hW	74-66	25-55	.455	3-12	.250	21-29	.724	13-24-37	13-0	14	17	2	10	31-43	74
	WEST VIRGINIA (16/11)			25-59	.424	9-15	.600	7-12	.583	13-21-34	22-2	15	20	2	13	42-24	66
J27	 NOTRE DAME 	hW	84-59	32-66	.485	4-9	.444	16-23	.696	16-21-37	16-0	23	17	1	11	35-49	84
	PROVIDENCE			22-53	.415	3-16	.188	12-14	.857	12-23-35	25-1	9	26	6	7	22-37	59
J30	 NOTRE DAME 	aW	74-73	24-62	.387	10-29	.345	16-23	.696	13-21-34	27-1	19	18	3	17	53-21	74
	at Syracuse			24-56	.429	2-12	.167	23-37	.622	19-30-49	19-1	13	25	1	8	39-34	73
F1	NOTRE DAME	aW	75-63	23-57	.404	3-9	.333	26-33	.788	13-25-38	18-1	9	18	2	10	31-44	75
	at Rutgers			24-64	.375	1-7	.143	14-18	.778	18-26-44	26-1	20	22	5	11	23-40	63
F6	NOTRE DAME	hW	86-76	31-61	.508	3-11	.273	21-29	.724	11-27-38	12-0	25	9	7	6	45-41	86
	PITTSBURGH			31-66	.470	5-14	.357	9-15	.600	11-21-32	21-0	19	10	6	9	37-39	76
F9	NOTRE DAME	aW	66-50	27-62	.435	2-8	.250	10-13	.769	15-20-35	15-0	14	13	2	11	32-34	66
	at Cincinnati			20-48	.417	3-7	.429	7-11	.636	10-22-32	11-0	5	23	2	5	18-32	50
F14	NOTRE DAME	hW	90-66	33-67	.493	5-17	.294	19-24	.792	14-24-38	19-0	24	15	2		42-48	90
	DePAUL			25-65	.385	2-11	.182	14-19	.737	18-23-41	17-0	18	25	4		32-34	66
F16	NOTRE DAME	aL	71-76	25-69	.362	4-11	.364	17-20	.850	11-26-37	22-0	10		10	11	32-39	71
-	at St. John's (22/23)		-	26-58	.448	5-9	.556	19-26		10-32-42	13-0	15	17		8	39-37	76
F20	NOTRE DAME	aL	66-76	23-47	.489	7-20	.350	13-15	.867	8-23-31	22-1	15	21	4	6	30-36	66
-	at Georgetown (14/12)		-	26-63	.413	3-14	.214	21-28		19-17-36	14-0		10			33-43	76
• = B/0	G EAST Conference game //	n1 = Pa	radise Jam (S									-	-				
	5 • • •		1-	, -	<u> </u>	,											





Miscellaneous Notre Dame Statistics

1

1

1

0

2

1

1

LEADING SCORER

Skylar Diggins	10
Lindsay Schrader	6 (26)
Ashley Barlow	3 (26)
Becca Bruszewski	3 (8)
Melissa Lechlitner	2 (8)
Brittany Mallory	2 (3)
Devereaux Peters	1 (1)

LEADING REBOUNDER

Lindsay Schrader	12 (52)
Ashley Barlow	5 (25)
Devereaux Peters	5 (11)
Becca Bruszewski	3 (6)
Brittany Mallory	3 (4)
Skylar Diggins	1
Natalie Novosel	1 (1)
Kaila Turner	1

LEADER IN ASSISTS

Melissa Lechlitner	9 (42)
Skylar Diggins	5
Ashley Barlow	4 (26)
Brittany Mallory	4 (6)
Natalie Novosel	4 (6)
Lindsay Schrader	4 (22)
Becca Bruszewski	2 (6)

GAMES STARTED

Ashley Barlow	26 (89)
Melissa Lechlitner	26 (58)
Becca Bruszewski	25 (56)
Lindsay Schrader	24 (115)
Skylar Diggins	22
Natalie Novosel	4 (4)
Brittany Mallory	2 (5)
Erica Willamson	1 (52)

CHARGES TAKEN

Opponents	24
Notre Dame	36
Becca Bruszewski	10 (12)
Erica Williamson	7 (19)
Lindsov Schrador	6 (7)

Lindsay Schrader	6 (7)
Ashley Barlow	4 (7)
Brittany Mallory	3 (3)
Natalie Novosel	3 (4)
Skylar Diggins	1
Melissa Lechlitner	1 (1)
Devereaux Peters	1 (1)

20-POINT SCORING GAMES Opponents 15 Notre Dame 9

Skylar Diggins	5
Ashley Barlow	1 (8)
Becca Bruszewski	1 (3)
Melissa Lechlitner	1 (1)
Brittany Mallory	1 (1)

30-POINT SCORING GAMES

Opponents	1
Notre Dame	0

TECHNICAL FOULS

Opponents Notre Dame

Team (administrative)

FOUR-POINT PLAYS Opponents Notre Dame Ashley Barlow

Becca Bruszewski THREE-POINT PLAYS 31 Opponents Notre Dame 36

Skylar Diggins	10
Ashley Barlow	7
Brittany Mallory	4
Lindsay Schrader	4
Becca Bruszewski	3
Erica Solomon	3
Natalie Novosel	2
Devereaux Peters	1
Kaila Turner	1
Erica Williamson	1

ND'S FIRST SUBSTITUTION

Brittany Mallory	12
Devereaux Peters	12
Skylar Diggins	4
Erica Williamson	4
Natalie Novosel	1
Erica Solomon	1

BENCH POINTS 3<u>92 (15.1 ppg.)</u> Opponents Notre Dame 670 (23.9 ppg.)

SHOT CLOCK VIOLATIONS Opponents 19 Notre Dame 6

JUMP BALLS CONTROLLED		
Opponents	19	
Notre Dame	7	
Becca Bruszewski	6/25 (.240)	
Erica Williamson	1/1 (1.000)	

FIRST SCORE

Opponents	12
Notre Dame	14
Becca Bruszewski	5
Ashley Barlow	3
Skylar Diggins	2
Melissa Lechlitner	2
Natalie Novosel	1
Lindsay Schrader	1

RUNS OF 10-0 OR BETTER Opponents

Opponents	7
Notre Dame	25

LARGEST HALFTIME LEAD 29, 43-14 vs. Charlotte (12/20/09)

LARGEST HALFTIME DEFICIT 23, 42-19 at Connecticut (1/16/10)

LARGEST ND LEAD 59. 90-31 vs. Charlotte (12/20/09)

LARGEST ND DEFICIT 28, twice (52-24, 59-31 at Connecticut, 1/16/10)

LARGEST ND WIN 59, 90-31 vs. Charlotte (12/20/09)

LARGEST ND DEFEAT 24, 70-46 at Connecticut (1/16/10)

MOST CONSECUTIVE ND PTS 20 vs. Oklahoma (11/28/09)

MOST CONSECUTIVE OPP PTS 15 by Connecticut (1/16/10)

LONGEST WINNING STREAK 15 (11/15 - 1/12)

LONGEST LOSING STREAK 2 (2/16 - 2/20)

LARGEST HOME CROWD 9,149 (sellout), four times (MR: vs. DePaul, 2/14/10)

LARGEST ROAD CROWD 10,453 at Purdue (1/4/10)

LARGEST NEUTRAL CROWD 711 vs. Oklahoma (St. Thomas, U.S.V.I.) (11/28/09)

NOTE: totals may not add up to games played due to ties ... figures in parentheses by player totals are career totals (charges taken first tracked in '08-09)

Double-Figure Points

2009-10	Career
17	75
11	34
19	19
9	42
7	16
1	1
5	14
2	17
16	72
-	7
1	1
3	21
	17 11 19 9 7 1 5 2 16 - 1

Double-Figure Rebounds/Assists

	2009-10	Career
Ashley Barlow	1	6
Becca Bruszewski	1	2
Skylar Diggins	1	1
Devereaux Peters	1	2
Lindsay Schrader	5	20
Erica Solomon	-	1
Erica Williamson	-	6

5-5-5 Games (aka "Stat Sheet Stuffers")

	2009-10	Career
Ashley Barlow	4	11
Becca Bruszewski	1	1
Skylar Diggins	4	4
Melissa Lechlitner	-	4
Brittany Mallory	4	4
Natalie Novosel	1	1
Devereaux Peters	1	3
Lindsay Schrader	-	3
Erica Williamson	-	2
NOTE: At least 5 in three of	of five statistical ca	tegories (points,
rebounds, assists, steals or	blocks)	

Double-Doubles

	2009-10 Ca	areer
Ashley Barlow	-	4
Becca Bruszewski	1	2
19 pts/10 reb vs.	ArkPine Bluff, 11/1	5
Devereaux Peters	-	1
Lindsay Schrader	5	16
12 pts/14 reb at I	Michigan State, 11/19	9
18 pts/14 reb vs.	Vanderbilt, 12/31	
18 pts/13 reb vs.	South Florida, 1/12	
12 pts/10 reb at I	Louisville, 1/19	
16 pts/12 reb vs.	West Virginia, 1/24	
Skylar Diggins	1	1
23 pts/10 reb vs.	Pittsburgh, 2/6	
Erica Williamson	-	4

Clutch Free Throws (final 5 min. + 0T)

	FT-FTA	Pct.
Alena Christiansen	2-2	1.000
Erica Solomon	6-7	.857
Melissa Lechlitner	10-12	.833
Ashley Barlow	10-13	.769
Becca Bruszewski	3-4	.750
Kaila Turner	3-4	.750
Skylar Diggins	17-23	.739
Devereaux Peters	7-10	.700
Natalie Novosel	6-9	.667
Lindsay Schrader	13-20	.650
Brittany Mallory	11-17	.647
Erica Williamson	9-19	.474
Fraderica Miller	1-5	.200
'09-10 Team Totals	98-146	.671





SCORING

Player scored 25 points: Becca Bruszewski (25) vs. DePaul, 2/14/10 Player scored 30 points: see 35 points

Player scored 35 points: Charel Allen (35) vs. Oklahoma, 3/25/08 (@ West Lafayette, Ind.)

Player scored 40 points: Ruth Riley (41) at Providence, 1/30/99

Two players scored 20 points: Lindsay Schrader (23) and Becca Bruszewski (20) vs. Syracuse, 2/24/09 Three players scored 20 points: Danielle Green (28), Sheila McMillen (26), Ruth Riley (23) vs. West Virginia, 1/7/99

Two players scored 25 points: Alicia Ratay (26) and Ruth Riley (26) at Rutgers, 2/19/00

Player scored 25 points/3 consecutive games: Charel Allen (25 vs. DePaul, 2/11/07; 25 at Villanova, 2/13/07; 26 at Providence, 2/17/07)

None in double figures: at Seton Hall, 2/8/04

One in double figures: Ashley Barlow (11) at Villanova, 1/24/09

Six in double figures: see eight in double figures

Seven in double figures: see eight in double figures

Eight in double figures: Becca Bruszewski (19), Ashley Barlow (15), Skylar Diggins (14), Fraderica Miller (11), Lindsay Schrader (11), Brittany Mallory (10) and Natalie Novosel (10) vs. Arkansas-Pine Bluff, 11/15/09

ND scored 50 points/half: 53 (1st half) at Syracuse, 1/30/10

ND scored 55 points/half: 55 (2nd half) vs. IPFW, 12/8/09

ND scored 60 points/half: 61 (1st half) vs. Cleveland State, 11/26/02

ND scored 100 points/BIG EAST game: 104 at Georgetown, 1/19/08 ND scored 100 points/non-BIG EAST game: see 100 points/home game

ND scored 100 points/home game: 102 vs. Arkansas-Pine Bluff, 11/15/09 ND scored fewer than 15 points/half: 11 (1st half) at West Virginia, 1/13/08

ND scored fewer than 20 points/half: 19 (1st half) at Connecticut, 1/16/10

ND scored fewer than 50 points/game: 46 at Connecticut, 1/16/10

FIELD GOAL SHOOTING

Player made every shot from the field (min. 7): Crystal Erwin (9-9) vs. Washington, 12/11/04 ND shot 55 percent/game: 57.8 (37-64) vs. IPFW, 12/8/09 ND shot 55 percent/consecutive games: 64.6 (42-65) at Boston College, 11/23/08; and 56.1 (32-

57) vs. Georgia Southern, 11/25/08 ND shot 60 percent/game: 64.6 (42-65) at Boston College, 11/23/08

ND shot 65 percent/game: 68.0 (34-50) vs. Boston College, 2/12/97

ND shot 70 percent/game: 70.2 (40-57) vs. Xavier, 2/9/85

ND shot below 25 percent/game: 24.5 (13-53) at West Virginia, 1/13/08

ND shot below 30 percent/game: 26.9 (18-67) at Connecticut, 1/16/10

ND shot below 35 percent/game: see 30 percent/game

ND shot below 35 percent/game and won: 33.8 (22-65) at Michigan State, 11/19/09

ND shot 55 percent/half: 58.3 (14-24), 2nd half at Georgetown, 2/20/10

ND shot 60 percent/half: see 65 percent/half

ND shot 65 percent/half: 66.7 (18-27), 2nd half vs. Georgetown, 1/10/09

ND shot 70 percent/half: 71.0 (22-31), 2nd half at Boston College, 11/23/08 ND shot 55 percent/both halves: 57.1 (16-28) and 58.3 (21-36) vs. IPFW, 12/8/09

ND shot below 25 percent/half: 22.9 (8-35), 1st half at Connecticut, 1/16/10

ND shot below 30 percent/half: see 25 percent/half

THREE-POINT SHOOTING

Player made 4 three-pointers/half: Skylar Diggins (1st half) at Syracuse, 1/30/10

Player made 5 three-pointers/half: Kellie Watson (1st half) vs. Michigan State, 11/29/08

Player made 5 three-pointers: Ashley Barlow at Georgetown, 2/20/10 Player made 6 three-pointers: Kellie Watson vs. Michigan State, 11/29/08

Player made 7 three-pointers: Alicia Ratay at Providence, 2/16/03

Player made 8 three-pointers: Sheila McMillen vs. St. John's, 2/28/98 (@ Piscataway, N.J.)

Player attempted 10 three-pointers: 12 by Ashley Barlow at Syracuse, 1/30/10

ND made 10 three-pointers: 10 at Syracuse, 1/30/10

ND did not make a three-pointer: at Seton Hall, 1/3/09

ND attempted 20 three-pointers: 20 at Georgetown, 2/20/10

ND shot 60 percent 3FG (min. 5 att.): 87.5 (7-8) at Boston College, 11/23/08

FREE THROW SHOOTING

- Player made 10 for 10 or better: 12-12 by Charel Allen vs. Oklahoma, 3/25/08 (@ West Lafayette, Ind.)
- ND shot 90 percent (min. 10 att.): 91.7 (11-12) vs. Evansville, 11/19/08

ND shot below 50 percent (min. 10 att.): 33.3 (4-12) vs. Cincinnati, 1/31/09

- ND made 30 free throws: 30 (attempted 35) at South Florida, 2/17/09
- ND made fewer than five FTs: 4 vs. Cincinnati, 1/31/09 ND attempted 40 free throws: 40 (made 25) at Eastern Michigan, 12/2/08

ND attempted fewer than 5 FTs: 3 (made 2) vs. Santa Clara, 3/21/91 (@ Amarillo, Texas)

REBOUNDS

Player had 15 rebounds: Lindsay Schrader (15) vs. Cincinnati, 1/31/09

Player had 20 rebounds: Heidi Bunek (20) at DePaul, 1/20/88

Two players had double-figure rebounds: Lindsay Schrader (13) and Ashley Barlow (11) vs. South Florida, 1/12/10

Three players had double-figure rebounds: Katryna Gaither (14), Beth Morgan (11) and Carey Poor (10) at Michigan State, 12/21/95

ND had 60 rebounds: 60 at Eastern Michigan, 12/2/08

ND had 20 offensive rebounds: 20 at Connecticut, 1/16/10

ND had 25 offensive rebounds: 26 vs. Vanderbilt, 12/31/09

DOUBLE-DOUBLES

Points & rebounds: Skylar Diggins (23/10) vs. Pittsburgh, 2/6/10



Points & rebounds/consecutive games: Lindsay Schrader (12/10) at Louisville, 1/19/10; (16/12) vs. West Virginia. 1/24/10

7. [[]]]]]]] []]]]]]]

Points & rebounds/3 consecutive games: Jacqueline Batteast (17/11) vs. Missouri State, 3/21/04; (27/12) vs. Middle Tennessee, 3/23/04; (22/12) vs. Penn State, 3/27/04 (@ Hartford, Conn.) Points & rebounds/4 consecutive games: Jacqueline Batteast (14/11) vs. Virginia Tech, 1/10/04;

(23/11) vs. Connecticut, 1/13/04; (22/10) at West Virginia, 1/17/04; (12/10) at Syracuse, 1/21/04 Points & rebounds/5 consecutive games: Jacqueline Batteast (20/10) vs. Western Michigan,

12/12/01; (11/12) vs. Marquette, 12/22/01; (23/10) at Rice, 12/28/01; (25/14) vs. DePaul, 12/31/01; (12/13) at Miami (Fla.), 1/2/02

Points & assists: Megan Duffy (12/10) vs. West Virginia, 2/26/05

Points & assists/consecutive games: Niele Ivey (12/10) at Valparaiso, 11/17/00; (14/11) vs. Arizona 11/20/00

Two players had double-doubles: Ashley Barlow (20p/12r) and Charel Allen (14p/11r) vs. SMU, 3/23/08 (@ West Lafayette, Ind.)

Three players had double-doubles: Crystal Erwin (14p/10r), Megan Duffy (14p/10a) and Jacqueline Batteast (10p/10r) vs. St. John's, 1/26/05

15 points and 15 rebounds: Lindsay Schrader (19/15) vs. Cincinnati, 1/31/09 20 points and 10 rebounds: Skylar Diggins (23/10) vs. Pittsburgh, 2/6/10 20 points and 20 rebounds: Heidi Bunek (25/20) at DePaul, 1/20/88

TRIPLE-DOUBLES

Points, rebounds, assists: Sara Liebscher (17p/12r/10a) vs. Detroit, 2/15/90 Points, assists, steals: Mary Gavin (11p/14a/10s) vs. Marquette, 1/31/87

ASSISTS

Player had 10 assists: Megan Duffy vs. West Virginia, 2/26/05 Player had 10 assists/consecutive games: Megan Duffy (11 vs. Rutgers, 1/23/05; 10 vs. St. John's, 1/26/05) Player had 15 assists: Mary Gavin (17) at Marguette, 2/28/87 ND had 30 assists: 31 vs. Arkansas-Pine Bluff, 11/15/09 ND had fewer than 10 assists: 9 at Rutgers, 2/1/10 ND had fewer than 5 assists: 3 vs. Villanova, 3/8/09 (@ Hartford, Conn.)

BLOCKED SHOTS

Player blocked 5 shots: see blocked 6 shots Player blocked 6 shots: Devereaux Peters at St. John's, 2/16/10 Player blocked 10 shots: Amanda Barksdale (11) vs. Boston College, 2/10/02 ND blocked 10 shots: 10 at St. John's, 2/16/10 ND blocked 15 shots: 16 vs. Boston College, 2/10/02 ND blocked 0 shots: vs. Villanova, 1/9/10

STEALS

Player had 8 steals: Ashley Barlow vs. Cincinnati, 1/31/09 ND had 20 steals: 21 at UCF, 12/29/09

TURNOVERS

ND committed 25 or more: see 25 or more and won

ND committed 25 or more and won: 26 vs. Charlotte, 12/20/09

ND committed 30 or more: 30 at Colorado, 11/15/03 ND committed fewer than 10: 9 vs. Pittsburgh, 2/6/10

ND committed 10 or fewer/consecutive games: 9 at Purdue, 1/4/10; 9 vs. Villanova, 1/9/10 ND committed fewer than 5: 3 at Maryland, 11/16/07

MISCELLANEOUS

Led ND in points/rebounds/assists: Skylar Diggins (23p/10r/6a) vs. Pittsburgh, 2/6/10 Hit "final minute" game-winning shot: Ashley Barlow (3FG/0:34.2 2nd) at Syracuse, 1/30/10 Four-point play: Ashley Barlow (0:08.4, 1st half) at Syracuse, 1/30/10

Made shot from midcourt or beyond: Breona Gray (48 feet at 0:00, 1st half) at Seton Hall, 1/2/07 Played every minute: Melissa Lechlitner vs. St. John's, 1/17/09

Played more than 40 minutes: 41 by Charel Allen vs. Oklahoma, 3/25/08 (@ West Lafayette, Ind.) ND rallied from a 10-point deficit to win: trailed vs. West Virginia, 31-44 with 19:25 left in 2nd half and won, 74-66, 1/24/10

ND rallied from a 15-point deficit to win: trailed at Vanderbilt, 28-46 with 15:56 to play and won, 59-57, 12/30/08

ND scored 20 straight points: 20-0 run vs. Oklahoma, 11/28/09 (@ St. Thomas, U.S. Virgin Islands) ND scored 25 straight points: 27-0 run vs. Georgia Southern, 11/25/08

OVERTIME

ND played an OT game: at Michigan (L, 59-63), 12/10/08 **ND played two overtimes:** at UCLA (W, 93-91), 11/30/97 ND won an OT game: vs. Oklahoma (?9-75), 3/25/08 (@ West Lafayette, Ind.) ND won an OT game at home: vs. Bowling Green (85-81), 11/13/06 ND won an OT game on the road: at Bowling Green (86-84), 12/5/07 ND lost an OT game: see played an OT game

RANKINGS

Played the No. 1 team in the AP poll: lost at Connecticut (70-46), 1/16/10 Played the No. 1 team in the ESPN/USA Today/WBCA poll: see played No. 1 team in AP poll Defeated top-10 opponent: vs. #10/9 Purdue (67-58), 12/6/06 Defeated top-10 opponent on the road: at #9/10 Connecticut (65-59), 1/30/05 Defeated top-10 opponent by double digits: vs. #6/7 Rutgers (63-47), 1/23/05

2009-10 Notre Dame Women's Basketball



The Last Time An Opponent...

SCORING

Player scored 25 points: Keisha Hampton (28), DePaul, 2/14/10

Player scored 30 points: Jene Morris (32), San Diego State, 11/26/09 (@ St. Thomas, U.S. Virgin Islands)

Player scored 35 points: Angela Simpson (37), Northwestern State, 3/24/95 (@ Amarillo, Texas) Two players scored 20 points: Shenneika Smith (23) and Da'Shena Stevens (21) at St. John's, 2/16/10

Three players scored 20 points: Angela Simpson (37), Bridgette Williams (24) and Stephanie Shaw (22), Northwestern State, 3/24/95 (@ Amarillo, Texas)

Two players scored 25 points: Jene Morris (32) and Quenese Davis (25), San Diego State, 11/26/09 (@ St. Thomas, U.S. Virgin Islands)

None in double figures: Georgia Southern, 11/25/08 (three with eight points)

One in double figures: Maria Getty (10), Villanova, 1/9/10

Five in double figures: Janae Stokes (16), Jazmine Sepulveda (15), Porche Grant (14), Jessica Lawson (12) and Shantia Grace (11) at South Florida, 2/17/09 Six in double figures: Jannon Roland (21), Danielle McCulley (14), Jennifer Jacoby (12), Stacey

Lovelace (12), Nicole Erickson (11) and Shannon Lindsey (11), Purdue, 11/30/94 Scored 50 points/half: 50 (2nd half), San Diego State, 11/26/09 (@ St. Thomas, U.S. Virgin Islands)

Scored 55 points/half: see 60 points/half

Scored 60 points/half: 63 (2nd half), Northwestern State, 3/24/95 (@ Amarillo, Texas)

Scored 100 points/BIG EAST game: 106, Connecticut, 12/8/98

Scored 100 points/non-BIG EAST game: 103, Northwestern State, 3/24/95 (@ Amarillo, Texas) Scored fewer than 15 points/half: 14 (1st half), Charlotte, 12/20/09 Scored fewer than 20 points/half: 18 (1st half) at Cincinnati, 2/9/10

Scored fewer than 40 points/game: 31, Charlotte, 12/20/09

FIELD GOAL SHOOTING

Shot 50 percent/game: see 60 percent/game Shot 55 percent/game: see 60 percent/game Shot 60 percent/game: 60.0 (30-50), DePaul, 1/22/08 Shot below 25 percent/game: 24.5 (13-53), Charlotte, 12/20/09 Shot below 30 percent/game: see below 25 percent/game Shot 50 percent/half: 52.2 (12-23), 2nd half at Cincinnati, 2/9/10 Shot 55 percent/half: 55.6 (15-27), 1st half at Purdue, 1/4/10 Shot 60 percent/half: 62.5 (15-24), 2nd half by Minnesota, 3/22/09 Shot 50 percent/both halves: 53.8 (14-26) and 56.0 (14-25) at Marquette, 1/23/07 Shot below 20 percent/half: 19.2 (5-26), 2nd half by South Carolina, 11/27/09 (@ St. Thomas, U.S. Virgin Islands) Shot below 25 percent/half: 24.0 (6-25), 1st half by Charlotte, 12/20/09 Shot below 30 percent/half: 25.0 (7-28), 2nd half by Charlotte, 12/20/09 Shot below 30 percent/both halves: 24.0 (6-25) and 25.0 (7-28) by Charlotte, 12/20/09

THREE-POINT SHOOTING

Player made 5 three-pointers: Liz Repella, West Virginia, 1/24/10 Player made 6 three-pointers: Anne Boese, IPFW, 12/8/09 Player made 7 three-pointers: Angie Bjorklund, Tennessee, 1/5/08 Player attempted 10 three-pointers: Janae Stokes (14) and Jazmine Sepulveda (10) at South Florida. 2/17/09 Made 10 three-pointers: 11 by IPFW, 12/8/09 Did not make a three-pointer: 0 at LSU. 11/16/08 Shot 50 percent 3FG (min. 5 att.): 55.6 (5-9) at St. John's, 2/16/10 Shot 60 percent 3FG (min. 5 att.): 60.0 (9-15) by West Virginia, 1/24/10

FREE THROW SHOOTING

Player made 10 free throws: Adria Crawford (10) at Georgetown, 2/20/10 Player made 15 free throws: Nok Duany (15) at Georgetown, 2/23/02 Player attempted 15 free throws: Candace Parker (17), Tennessee, 3/30/08 (@ Oklahoma City, Okla.) Player made 10 for 10 or better: Epiphanny Prince (12-12), Rutgers, 1/27/09

Shot 90 percent (min. 10 att.): 91.7 (11-12) by Valparaiso, 12/12/09 Shot below 50 percent (min. 10 att.): 33.3 (4-12) by Charlotte, 12/20/09 Made 30 free throws: 32 (attempted 37) by Illinois, 11/24/98 Made fewer than five FTs: 1 (attempted 2) by Villanova, 1/9/10 Attempted 40 free throws: 45 (made 28) at South Florida, 1/13/07 Attempted fewer than 5 FTs: 2 (made 1) by Villanova, 1/9/10

REBOUNDS

Player had 15 rebounds: Shayla Scott (18) at Pittsburgh, 2/3/09 Player had 20 rebounds: Wendy Scholtens (20) at Vanderbilt, 1/8/89

Two players had double-figure rebounds: Da'Shena Stevens (11) and Shenneika Smith (10) at St. John's, 2/16/10

Three players had double-figure rebounds: Aurora Adams (16), Brenda McCunn (11) and Paula Langseth (10), Hawaii, 3/22/81 (@ Anchorage, Alaska)

Had 50 rebounds: 56 by Pittsburgh, 2/10/08

Out-rebounded ND by 10 or more: 15 at Syracuse, 1/30/10 (SU 49, ND 34)

DOUBLE-DOUBLES

22

Points & rebounds: Shenneika Smith (23/10) and Da'Shena Stevens (21/11) at St. John's, 2/16/10 Points & assists: Liad Suez-Karni (14/10), Villanova, 2/7/06

Two players had double-doubles: Shenneika Smith (23p/10r) and Da'Shena Stevens (21p/11r) at St. John's, 2/16/10

Three players had double-doubles: Mary Raese (24p/10r), Mary Westerwelle (11p/10r) and Netra McGrew (10p/10a), Idaho, 3/21/86 (@ Amarillo, Texas)

15 points and 15 rebounds: Courtney Paris (24/16), Oklahoma, 3/25/08 (@ West Lafayette, Ind.) 20 points and 10 rebounds: Shenneika Smith (23/10) and Da'Shena Stevens (21/11) at St. John's, 2/16/10

20 points and 20 rebounds: Wendy Scholtens (29/20) at Vanderbilt, 1/8/89

TRIPLE-DOUBLES

Points, rebounds, assists: Liad Suez-Karni (14p/10r/10a), Villanova. 2/7/06 Points, rebounds, steals: Diana Vines (23p/11r/12s) at DePaul, 1/24/89

ASSISTS

Player had 10 assists: Ketia Swanier (11), Connecticut, 1/27/08 Player had 15 assists: Veronica Pettry (16) at Loyola-Chicago, 2/18/89 Had 25 assists: 27, Connecticut, 3/2/99 (@ Piscataway, N.J.) Had 30 assists: 30 at Loyola-Chicago, 2/18/89 Had fewer than 10 assists: 5 at Cincinnati, 2/9/10

BLOCKED SHOTS

Player blocked 5 shots: Courtney Paris (5), Oklahoma, 3/25/08 (@ West Lafayette, Ind.) Blocked 10 shots: see blocked 15 shots Blocked 15 shots: 16 at Connecticut, 1/27/07 Blocked 0 shots: at Louisville, 1/19/10

STEALS

Player had 5 steals: Sarah Miles (5), West Virginia, 1/24/10 Player had 7 steals: Angel McCoughtry (8), Louisville, 2/11/09 Player had 10 steals: Katie Smrcka-Duffy (10), Georgetown, 1/29/00 Had 15 steals: 17. Arkansas-Pine Bluff. 11/15/09 Had 20 steals: 24, Georgetown, 1/29/00

TURNOVERS

Player committed 10 turnovers: Sam Quigley, DePaul, 2/14/10 Committed 20 turnovers or more and won: 20 at Marquette, 1/13/09 Committed 25 turnovers or more: 25, DePaul, 2/14/10 Committed 30 turnovers or more: 34, Villanova, 1/9/10 Committed 35 turnovers or more: 36 at UCF, 12/29/09 Committed 40 turnovers or more: 43, Charlotte, 12/20/09 Committed 5 turnovers or fewer: 5 at Villanova, 1/25/03 Committed 10 turnovers or fewer: 10, Georgetown, 2/20/10

MISCELLANEOUS

Led team in points/rebounds/assists: Angel Robinson (19p/9r/6a) at Marquette, 1/13/09 Hit "final minute" game-winning shot: Kelly Mazzante (jumper/0:46), Penn State, 3/27/04 (@ Hartford, Conn.) Played every minute: Sam Quigley, DePaul, 2/14/10 Played more than 40 minutes: Jessica Minnfield (45) at Michigan, 12/10/08

Rallied from a 10-point deficit to win: Villanova, 3/8/09 (ND led 15-5 with 9:18 left in 1st half, VU won 58-47) (@ Hartford, Conn.)

Led ND by 10 or more at halftime: 11 by West Virginia (42-31), 1/24/10

Led ND by 15 or more at halftime: 23 at Connecticut (42-19), 1/16/10

Led ND by 25 or more points: 28 by Connecticut (59-31 at 8:15 of 2nd half), 1/16/10

SCORING MARGINS — The Last Time...

ND won by 30-plus points: 35 - at ND 81, Villanova 46, 1/9/10 ND won by 30-plus points on the road: 33 - ND 85, at UCF 52, 12/29/09 ND won by 40-plus points: see 50 ND won by 50-plus points: 59 – at ND 90, Charlotte 31, 12/20/09 ND won by 60-plus points: 78 – ND 113, Liberty 35, 11/24/89 (@ Orlando, Fla.)

ND lost by 10-19 points: 10 — at Georgetown 76, ND 66, 2/20/10 ND lost by 10-19 points at home: 10 — Rutgers 78, at ND 68, 1/27/09 ND lost by 20-29 points: 24 – at Connecticut 70, ND 46, 1/16/10 ND lost by 20-29 points at home: 24 - Tennessee 87, at ND 63, 1/5/08 ND lost by 30-plus points: 39 - at Tennessee 89, ND 50, 3/17/02







#4/7 Notre Dame 102, Ark.-Pine Bluff 57 November 15, 2009 Purcell Pavilion (Notre Dame, Ind.)

Arkansas-Pine Bluff (57)								
Player	min	fg-a`	3fg-a	ft-a	reb	ast	pf	tp
Holmes	35	4-14	2-5	4-9	5	2	3	14
Smith	17	2-6	0-0	0-0	6	0	1	4
Okwumabua	a 21	1-4	0-0	0-0	5	3	3	2
Slaton	35	2-8	0-2	2-2	3	5	2	6
Brown	31	4-9	4-9	0-0	4	1	3	12
Hammond	7	0-3	0-2	0-0	0	0	3	0
Blanks	6	0-3	0-1	0-0	0	0	1	0
Walker	1	0-0	0-0	0-0	0	0	1	0
Vaughn	2	0-0	0-0	0-0	0	0	0	0
Jackson	23	3-8	0-2	0-2	5	3	2	6
Cooper	0+	0-1	0-0	0-0	0	0	0	0
Abrams	21	5-12	0-2	3-3	3	0	2	13
Gentry	1	0-0	0-0	0-0	0	0	0	0
Team					7			
Totals	200	21-68	6-23	9-16	38	14	21	57

Notre Dame (102)

Player	min	fg-a	3fg-a	ft-a	reb	ast	pf	tp
Bruszewski	22	8-14	0-1	3-4	10	2	1	19
Barlow	16	5-8	2-3	3-3	5	2	3	15
Novosel	24	4-8	0-1	2-4	4	6	3	10
Lechlitner	23	0-6	0-1	0-0	4	6	0	0
Schrader	21	5-7	0-0	1-5	2	2	0	11
Diggins	23	6-10	1-2	1-3	8	5	1	14
Watson	13	0-3	0-3	0-0	1	1	2	0
Miller	20	5-8	0-0	1-2	7	2	3	11
Turner	11	1-2	0-1	0-0	1	2	0	2
Mallory	19	4-7	2-4	0-0	6	3	1	10
Williamson	8	4-6	0-0	2-4	5	0	2	10
Team					5			
Totals	200	42-79	5-16	13-25	58	31	16	102
ArkPine B Notre Dame		34 23 58 44		57 102				

FGPct: Arkansas-Pine Bluff 30.9, Notre Dame 53.2. 3-PT FGPct: Arkansas-Pine Bluff 26.1, Notre Dame 31.3. FTPct: Arkansas-Pine Bluff 56.3, Notre Dame 52.0. <u>Turnovers</u>: Arkansas-Pine Bluff 33, Notre Dame 27. <u>Blocked Shots</u>: Arkansas-Pine Bluff 4 (Abrams 2), Notre Dame 2. <u>Steals</u>: Arkansas-Pine Bluff 17 (Slaton 6), Notre Dame 21 (Mallory 6). <u>Attendance</u>: 9,080.

NOTES: Notre Dame had a school-record eight players score in double figures, eclipsing the old standard of seven double-digit scorers that was first set on Feb. 6, 1997 vs. Syracuse (90-73 win at the Joyce Center) and matched on Jan. 19, 2008, in a 104-86 win at Georgetown... Notre Dame improves to 25-8 (.758) all-time in season openers, including a 20-3 (.870) record in the Muffet McGraw era (1987-88 to present) and an active 15-game winning streak that mirrors the program's membership in the BIG EAST (1995-96 to present)... The Irish also raise their record in home openers to 25-8 (.759), with a 19-4 (.826) mark in the McGraw era ... Arkansas-Pine Bluff was the 179th different opponent in the 33-year history of Notre Dame women's basketball, with the BIG EAST, and a 20-1 (.952) record since 2000-01 and a current 15-game winning streak... Notre Dame now has won 18 consecutive home games vs. first-time opponents ... the Irish topped the 100-point mark for the 13th time in school history, and the third time in less than two calendar years (104-86 at Georgetown on Jan. 19, 2008; 102-54 at Boston College on Nov. 23, 2008) ... Notre Dame is the century mark at home for the first time since Nov. 26, 2002, when the Irish topped cleveland State, 107-65 ... Notre Dame's 45-point margin of victory was its third-largest in a season opener, topped only by a 113-35 win Notre Dame's 31 assits were the most for the Irish assists in a 35-65 win over Airzona at the Joyce Center, leading the way ison Site Vo. 20, 2000, when they also recorded 31 assits in a 95-65 win over Airzona at the Joyce Center, leading the way ison Nov. 24, Note Dame of the Irish assistant coach Niele Ivey, who had a double-double with 14 points and 11 assits

Niele Ivey, who had a double-double with 14 points and 11 assistant oddr Niele Ivey, who had a double-double with 14 points and 11 assists ... Becca Bruszewski logged her second career double-double ... Fraderica Miller posted new career highs with 11 points and seven rebounds ... Brittany Mallory saw her first action since suffering a torn ACL in her left knee on Dec. 10, 2008 at Michigan and had a career-high six steals ... Natalie Novosel earned her first career start and dished out a career-high six assists ... the crowd of 9,080 for the regular-season debut of the newlyrenovated Purcell Pavilion was the 14th-highest attendance in arena history and the largest home crowd ever for a Notre Dame women's basketball season opener.



GAME

#5/6 Notre Dame 68, #21 Michigan State 67 November 19, 2009 Breslin Center (East Lansing, Mich.)

Notre Dame (68)								
Player	min	fg-a	3fg-a	ft-a	reb	ast	pf	tp
Bruszewski	21	2-10	0-3	1-2	5	1	1	5
Barlow	34	4-10	3-5	7-10	7	2	0	18
Novosel	12	2-4	0-1	2-2	1	3	4	6
Lechlitner	34	2-9	1-3	2-2	3	2	2	7
Schrader	34	6-14	0-0	0-1	14	1	3	12
Solomon	10	1-3	0-0	0-0	2	0	2	2
Diggins	25	1-6	0-0	7-8	1	2	2	9
Miller	1	0-0	0-0	0-0	0	0	2	0
Mallory	17	2-6	1-3	0-0	2	1	1	5
Williamson	12	2-3	0-0	0-0	1	0	3	4
Team					8			
Totals	200	22-65	5-16	19-25	44	12	20	68

Michigan State (67)

Player	mın	tg-a	3tg-a	π-a	reb	ast	pt	tp	
Jefferson	20	2-6	0-0	0-1	2	0	1	4	
Johnson	34	5-7	1-2	3-4	12	3	5	14	
DeHaan	25	7-16	0-1	6-9	8	1	1	20	
Washington	18	2-2	0-0	0-0	1	1	0	4	
Thomas, B.	30	0-7	0-1	2-2	1	1	2	2	
Thomas, J.	11	4-7	0-0	0-0	3	0	4	8	
Piechowski	4	0-0	0-0	0-0	1	1	0	0	
Poole	21	3-5	0-2	2-4	1	0	2	8	
Wilson	7	2-2	0-0	0-0	0	1	1	4	
Keane	19	0-4	0-1	1-2	5	4	5	1	
Aitch	11	1-8	0-0	0-0	6	1	1	2	
Team					5				
Totals	200	26-64	1-7	14-22	45	13	22	67	
Notre Dame Michigan St		41 27 33 34		68 67					
Michigan St	Michigan State 33 34								

FG Pct: Notre Dame 33.8, Michigan State 40.6. <u>3-PT FG Pct</u>: Notre Dame 31.3, Michigan State 14.3. <u>FI Pct</u>: Notre Dame 76.0, Michigan State 63.6. <u>Turnovers</u>: Notre Dame 17, Michigan State 21. <u>Blocked Shots</u>: Notre Dame 6 (Williamson 2), Michigan State 9 (DeHaan 4). <u>Steals</u>: Notre Dame 9 (Barlow, Novosel, Lechlitner 2), Michigan State 6 (Keane 3). <u>Technical Foul</u>: Team (ND). <u>At-</u> tendance: 5,274.

NOTES: Notre Dame picks up its first win over a ranked opponent since Feb. 8, 2009, when the Fighting Irish defeated visiting No. 25 DePaul, 62-59 at the former Joyce Center ... it's also the first road win for Notre Dame at a ranked team since Dec. 30, 2008, when the Fighting Irish capped aschool-record 18-point comeback for a 59-57 win at No. 20/19 Vanderbitt ... Notre Dame earns its first win at Michigan State since Dec. 21, 1998, when the Fighting Irish defeated the Spartans, 75-64 at the Breslin Center ... Notre Dame calms its second consecutive win over MSU and trims the Spartans 'all-time series lead to 8-6 (Michigan State's record books add one more MSU win to the total in a game that was played before Notre Dame earns's games between the Fighting Irish and Spartans have been decided by single digits, including a pair of overtime contests (both MSU wins) ... Notre Dame improves to 21-9 (.700) in its last 30 true road games, dating back to the start of the 2007-08 season ... the Fighting Irish have won 12 of their last 18 games against Big Ten Conference opponents, and are 39-48 (.448) all-time against Michigan schools, with a 33-8 (.805) record in the 23-year Muffet McGraw era ... fifth-year senior guard Lindsay Schrader logged her 12th career double-double, tying current assistant coach Niele Ivey's school record for career double-doubles by aguad set from 1996-2001 ... Schrader's 14 rebounds were one off her career of 15 boards, set on Jan. 31, 2009 in a win over Cincinnati at the former Joyce Center ... Notre Dame's technical foul was assessed for having six players on the Jone's 14 repounds were one off her career of 15 boards, set on Jan. 31, 2009 in a win over Cincinnati at the former Joyce Center ... Notre Dame's technical foul was assessed for having six players on the Jone's Nather Dame was in progress).



#5/6 Notre Dame 80, Iona 45 November 22, 2009 Purcell Pavilion (Notre Dame, Ind.)

lona (45)								
Player	min	fg-a	3fg-a	ft-a	reb	ast	pf	tp
Ford	22	27	2-4	2-2	2	3	3	8
lvkovic	25	2-3	0-1	3-6	2	2	4	7
McLean	32	4-5	0-0	2-2	6	1	4	10
Fregosi	26	0-1	0-0	0-0	2	3	0	0
Cook	36	5-13	2-6	0-0	10	0	3	12
Bacic	12	0-3	0-1	0-0	1	2	1	0
Paligoric	5	0-0	0-0	0-0	1	0	0	0
Scannell	2	0-0	0-0	0-1	0	0	0	0
Hubbard	6	1-5	1-2	0-0	0	0	0	3
Kochanek	4	1-1	1-1	0-0	0	0	0	3
Flagg	14	0-3	0-0	0-0	1	0	3	0
Schoof	2	0-0	0-0	0-0	0	0	0	0
Корр	2	0-0	0-0	0-0	0	0	0	0
Lutz	12	0-1	0-1	2-2	0	0	2	2
Team					5			
Totals	200	15-42	6-16	9-13	30	11	20	45

Notre Dame (80)

Player	min	fg-a	3fg-a	ft-a	reb	ast	pf	tp
Bruszewski	21	4 -6	2-2	4-6	3	1	1	14
Barlow	23	3-11	1-6	1-2	5	3	1	8
Novosel	23	2-7	1-1	3-4	3	0	2	8
Lechlitner	27	3-7	1-3	0-0	2	4	2	7
Schrader	19	3-6	0-0	0-1	9	4	1	6
Solomon	9	0-2	0-0	0-0	0	1	1	0
Diggins	25	4-12	1-3	8-10	4	3	3	17
Miller	11	1-1	0-0	0-1	1	1	0	2
Turner	12	1-4	0-2	0-0	1	1	1	2
Mallory	15	4-6	1-2	0-0	4	3	4	9
Christiansen	5	1-1	1-1	0-0	1	0	1	3
Williamson	10	2-3	0-0	0-0	1	0	1	4
Team					7			
Totals	200	28-66	8-20	16-24	41	21	18	80
lona Notre Dame		24 21 38 42		45 80				

FG Pct: Iona 35.7, Notre Dame 42.4. <u>3-PT FG Pct</u>: Iona 37.5, Notre Dame 40.0. <u>FTPct</u>: Iona 69.2, Notre Dame 66.7. <u>Turnovers:</u> Iona 33, Notre Dame 15. <u>Blocked Shots</u>: Iona 4, Notre Dame 2. <u>Steals</u>: Iona 6 (Cook 3), Notre Dame 21 (Barlow, Novosel 5). <u>Attendance</u>: 8,511.

NOTES: Notre Dame posts its second 35-point win in three games this season, having defeated Arkansas-Pine Bluff by 45 points (102-57) back on Nov. 15 at Purcell Pavilion ... the Fighting Irish tied their season high by forcing 33 opponent turnovers, having also reached that mark against UAPB ... similarly, Notre Dame tied the 21-steal total it originally posted against Arkansas-Pine Bluff ... Iona's 45 points are the fewest allowed by Notre Dame tied Mach 7, 2009, when the Fighting Irish ousted St. John's, 62-45, in the second round of the BIG EAST Conference Championship in Hartford, Conn. ... it's the fewest points allowed by Notre Dame in a regular season game since Dec. 20, 2008, when the Fighting Irish toppled Loyola-Chicago, 89-45 at the former Joyce Center ... Notre Dame also extends its run of success against New York schools, rising to 46-4 (920) all-time against the Empire State, including a 25-0 record at home; what's more 22 of those 25 home wins have been by double digits ... the Fighting Irish as 3-0 all-time against Iona (2-0 at home), and 7-0 all-time against Metro Atlantic Athletic Conference teams (3-0 at home) ... freshman guard Skylar Diggins scored a career-high 17 points, the highest output for a Notre Dame reserve to date in this young season ... sophomore guard Natalie Novosel tied her career high with five steals for the ninth time in her career ... Barlow now has 210 career steals, moving here past both Charel Allen (206 from 2004-08) and Katryna Gaither (207 from 1993-97) into seventh place on the Notre Dame career charts ... senior walk-on guard Alena Christiansen knocked down her first career basket, a three-pointer with 12 seconds to play.





#5/6 Notre Dame 84, #23/24 San Diego State 79 Paradise Jam - Island Division November 26, 2009

Sports & Fitness Ctr. (St. Thomas, U.S.V.I.)

San Diego State (79)								
Player	min	fg-a	3fg-a	ft-a	reb	ast	pf	tp
Bradley	28	5-8	0-0	2-4	8	3	4	12
Johnson	14	1-7	0-0	1-2	3	1	5	3
Davis, C.	31	0-6	0-2	0-0	7	5	3	0
Davis, Q.	40	9-18	0-1	7-8	9	5	2	25
Morris	36	12-25	4-8	4-4	5	0	3	32
Williams	9	0-0	0-0	0-0	0	0	2	0
Duffy, All.	32	2-5	0-0	0-2	6	0	5	4
Chambers	2	0-0	0-0	0-0	0	0	0	0
Tutt	8	0-0	0-0	3-4	1	1	0	3
Team					4			
Totals	200	29-69	4-11	17-24	43	15	25	79
	(0)							
Notre Dar	ne (84	1)						

Player min fg-a 3fg-a ft-a reb ast pf tp Bruszewski 3-5 0-1 1-3 16 0-1 ż 3-6 1-2 23 Barlow 1 2 16 1-4 0-1 0-2 2 Novosel 35 3-6 0-1 2-4 4 6 8 Lechlitner 2 0 2 32 12 7-12 1-7 0-1 0-0 2-3 4-7 16 6 Schrader Solomon Diggins 29 9-16 2-4 1-3 6 3 0 3 21 Miller 3 0-0 0-0 0-0 0 0 0 Mallory 21 4-5 1-2 6-8 2 1 1 3 15 2 1-2 0-0 2 Williamson 13 0-0 3 Team 200 32-63 3-11 17-32 40 18 19 84 Totals San Diego State 29 50 79 44 40 _ Notre Dame 84

FG Pct: San Diego State 42.0, Notre Dame 50.8. <u>3-PT FG Pct</u>: San Diego State 36.4, Notre Dame 27.3. <u>FT Pct</u>: San Diego State 70.8, Notre Dame 53.1. <u>Turnovers</u>: San Diego State 23, Notre Dame 40. <u>Blocked Shots</u>: San Diego State 3 (Bradley 2), Notre Dame 4 (Diggins 3). <u>Steals</u>: San Diego State 13 (Morris 6), Notre Dame 13 (Barlow, Novosel 3). <u>Technical Foul</u>: Team (SDSU). <u>Attendance</u>: 506.

NOTES: Muffet McGraw becomes the fourth Notre Dame coach (in any sport) to record 500 career wins at the helm of a Fighting Irish athletics program, joining fencing skippers Michael DeCicco (860-45 from 1962-86) and Yves Auriol (525-33 from 1986-2002), and baseball coach Jake Kline (558-449-5 from 1934-75) in the prestigious "Fighting Irish Five Hundred" coaching club ... Notre Dame earns its second win over a ranked opponent in a week, having also won at No. 21 Michigan State (68-67) back on Nov. 19 ... Notre Dame evens its series record with San Diego State 1-1, having last faced the Aztecs on March 21, 1981 at the Northern Lights Invitational in Anchorage, Alaska (a 71-34 SDSU win); the series hiatus of 28 years, eight months and five days is the longest in Notre Dame women's basketball history, with the two series games to date also being played on neutral courts nearly 5,000 miles apart ... the Fighting Irish improve to 9-2 (.818) against the current Mountain West Conference alignment (also 8-2 in the McGraw era, and 6-2 at road/neutral sites) ... Notre Dame moves to 22-14 (.611) all-time against California schools, with a 20-6 (.769) mark in the 23-year McGraw era and 13-11 (.542) record at road/neutral sites ... the Fighting Irish were playing on Thanksgiving Day for the first time in the program's 33-year history.

... the Fighting Irish were playing a regular season game outside the continental United States for the first time since Dec. 1-3, 1995, when they participated in the Kona Women's Basketball Classic in Kona, Hawai'i ... senior guard Melissa Lechlitner and senior center Erica Williamson both appeared in their 100th career games ... senior guard Ashley Barlow scored seven points against SDSU, giving her 1,155 career points and moving her into 19th place on the Notre Dame all-time scoring list, passing Courtney LaVere (1,150 from 2002-06) ... junior guard Brittany Mallory scored a season-high 15 points, her best offensive output since returning from off-season ACL surgery, and her highest scoring night in almost exactly a year, when she chalked up a career-high 19 points in a home win over Georgia Southern (Nov. 25, 2008) ... freshman guard Skylar Diggins' season/career-high 21 points are the most for a Notre Dame rookie in a game since Feb. 26, 2007, when Barlow tossed in a (then) career-best 21 points at DePaul ... SDSU's technical foul was assessed after the Aztecs began the second half with a different starting lineup from the one submitted to the official scorekeeper.



#5/6 Notre Dame 78, South Carolina 55 Paradise Jam - Island Division November 27, 2009

Sports & Fitness Ctr. (St. Thomas, U.S.V.I.)

Notre Dame (78)									
Player	min	fg-a	3fg-a	ft-a	reb	ast	pf	tp	
Bruszewski	11	5-9	0-1	1-1	4	0	4	11	
Diggins	27	6-11	0-1	0-0	4	2	0	12	
Barlow	29	5-12	2-6	2-4	6	4	0	14	
Lechlitner	28	6-12	2-4	1-2	1	1	0	15	
Schrader	23	4-7	0-0	0-3	5	2	3	8	
Solomon	15	2-2	0-0	5-6	4	1	3	9	
Miller	8	0-1	0-0	0-0	4	0	1	0	
Turner	4	0-0	0-0	0-0	0	1	2	0	
Novosel	17	1-4	1-2	0-0	3	0	1	3	
Mallory	20	1-5	0-3	0-0	3	0	2	2	
Christiansen	3	0-1	0-1	0-0	0	0	1	0	
Williamson	15	1-2	0-0	2-4	1	2	3	4	
Team					6				
Totals	200	31-66	5-18	11-20	41	13	20	78	

South Car	olina	(55)						
Player	min	fg-a	3fg-a	ft-a	reb	ast	pf	tp
Stephens	15	0-1	0-0	2-2	3	1	2	Ż
May	4	1-2	0-0	0-0	1	0	3	2
Kennedy	30	1-3	1-2	0-0	2	3	1	3
Sutton	29	3-9	0-1	2-2	2	1	0	8
Nainima	27	4-10	2-6	5-7	1	2	2	15
Wilson	8	0-1	0-0	1-2	2	0	1	1
Falohun	16	0-0	0-0	0-0	1	0	4	0
Bone	28	5-14	0-0	4-4	8	0	1	14
Walker	10	1-5	0-0	2-4	2	0	1	4
Bruner	14	0-3	0-1	3-6	8	0	3	3
Newton	19	1-2	1-1	0-0	1	0	3	3
Team					3			
Totals	200	16-50	4-11	19-27	34	7	21	55
Notre Dame South Carol		44 34 37 18	Ξ	78 55				

FG Pct: Notre Dame 47.0, South Carolina 32.0. 3-PT FG Pct: Notre Dame 27.8, South Carolina 36.4. FT Pct: Notre Dame 55.0, South Carolina 70.4. Turnovers: Notre Dame 11, South Carolina 21. Blocked Shots: Notre Dame 4, South Carolina 2. Steals: Notre Dame 9 (Diggins 4), South Carolina 4 (Bruner 3). Attendance: 577.

NOTES: Notre Dame and South Carolina were meeting for the first time in 27 years, nine months and seven days, making it the second-longest hiatus between series games in Fighting Irish women's basketball history (topped only by the previous day's renewal of the San Diego State series) ... Notre Dame earns its first win in three tries against South Carolina ... the Fighting Irish also collect their third consecutive win over a Southeastern Conference opponent (all away from home) and are 6-7 in their last 13 games against the SEC ... the Fighting Irish held South Carolina to 18 second-half points (on 5-of-26 shooting, .192), the fewest by an opponent in one half since Nov. 25, 2008, when Georgia Southern on Nov. 22 at Purcell Pavilion ... senior guard Melissa Lechlitner scored a season-high 15 points, her best offensive day since last year's NCAA Tournament openerys. Minnesota (16 points)... senior guard Melissa Lechlitner scored a season-high 15 points, her best offensive day since last year's NCAA Tournament openerys. Minnesota (16 points)... senior guard Melissa Lechlitner scored a season-high 15 points, her best offensive day since last the first time in the 33-year history of the Notre Dame women's basketball program that four players have appeared in their 100th career game in the same season ... Schrader has 1,110 career points, moving into 21st place on the Fighting Irish career scoring list, passing Danielle Green (1,106 from 1995-2000)... Barlow added a season-high four assists ... junior forward Becca Bruszewski logged her first career 'point-a-minute'' game with 11 points in 11 minutes (due to foul trouble); it's the first "point-a-minute" and with 2008, when current sophomore forward Erica Solomon had 15 points in 14 minutes at Boston College ... freshman guard Skylar Diggins made her first career start, tallying 12 points, four rebounds and a season-high thying four steals in 27 minutes.



Oklahama (71)

#5/6 Notre Dame 81, #20/17 Oklahoma 71 Paradise Jam - Island Division November 28, 2009 Sports & Fitness Ctr. (St. Thomas, U.S.V.I.)

Okianoma	(71)								
Player	min	fg-a	3fg-a	ft-a	reb	ast	pf	tp	
Roethlisberge	r 32	4-10	2-5	1-1	6	3	2	11	
Thompson	33	6-10	0-1	0-0	5	2	3	12	
Olajuwon	25	4-10	0-0	3-4	7	0	2	11	
Stevenson	35	1-6	0-4	0-0	4	4	2	2	
Robinson	36	11-15	0-0	4-4	3	6	4	26	
Willis	8	1-3	1-1	0-0	1	0	0	3	
Cloman	3	0-0	0-0	0-0	0	0	1	0	
Hartman	14	0-3	0-1	0-0	0	1	1	0	
McFarland	14	3-4	0-0	0-3	3	0	1	6	
Team					2				
Totals	200	30-61	3-12	8-12	31	16	16	71	
Notre Dan	ne (81	1)							
Player	min	fg-a	3fg-a	ft-a	reb	ast	pf	tp	
Bruszewski	20	3-9	1-3	0-0	7	1	2	7	
Diggins	32	6-12	4-6	0-0	4	4	4	16	
Barlow	30	4-8	1-3	3-3	6	0	1	12	
Looplitnor	22	0.0	1 2	0 0	- i	Ā	ò	5	

Oklahoma Notre Dame		33 38 41 40		71 81				
Team Totals	200	30-67	8-19	13-17	4 41	17	18	81
Williamson	3	0-0	0-0	0-0	0	0	0	0
Mallory	26	6-12	1-3	2-3	7	5	2	15
Novosel	14	3-5	0-1	2-2	2	1	2	8
Solomon	15	3-6	0-0	1-1	4	2	3	7
Schrader	27	3-7	0-0	5-8	6	0	2	11
Lechlitner	33	2-8	1-3	0-0	1	4	2	5
Barlow	30	4-8	1-3	3-3	6	0	1	12
Diggins	32	6-12	4-6	0-0	4	4	4	16

FGPct: Oklahoma 49.2, Notre Dame 44.8. <u>3-PTFGPct</u>: Oklahoma 25.0, Notre Dame 42.1. FT Pct: Oklahoma 66.7, Notre Dame 76.5. <u>Turnovers</u>: Oklahoma 20, Notre Dame 19. <u>Blocked Shots</u>: Oklahoma 4 (Thompson 2), Notre Dame 2. <u>Steals</u>: Oklahoma 8 (Thompson 5), Notre Dame 9 (Barlow 3). <u>Attendance</u>: 711.

NOTES: Notre Dame wins its first regular season tournament title since the 2005 Duel in the Desert (Gray Division) in Las Vegas ... Notre Dame set a Paradise Jam record with 243 points in the three-game tournament, one more than Tennessee's total (242) in 2005 ... the Fighting Irish now have won 21 of their last 24 regular season tournament games, dating back to the 1996-97 season ... for the second time in school history. Notre Dame has defeated three ranked opponents in its first six games, having also done so in 1989-99 (#6 UCA, 99-82; #6/4 Duke 84-57; #25/23 Illinois, 101-93) — all three in '98-99 came at home, unlike this year's trio of ranked wins, all of which came away from home (one road, two neutral) and all within a span of nine days ... Notre Dame improves to 6-8 (.429) all-time against the current Big 12 Conference alignment, including wins in six of their last eight games (all since the formation of the Big 12 in 1996-97 and all in tournament settings) ... the Fighting Irish rise to 2-1 all-time against Oklahoma, with all three series games coming on neutral floors (1986 at Seattle Times Husky Classic in Seattle - L, 57-54; 2008 at NCAA Championship second round in West Lafayette, Ind. - W, 79-75 OT) ... Notre Dame continues its run of success in the month of November, moving to 61-11 (.847) all-time in the penultimate month of the year; including an active 14-game winning streak ... the Fighting Irish forced 20 Oklahoma turnovers and now have forced at least 20 opponent turnovers in all six games this season ... freshman guard Skylar Diggins is the first regular-season took home top individual honors at the 2005 Duel in the Desert (Gray Division) in Las Vegas; meanwhile, senior guard Melissa Lechlitner earned her first career all-tournament team honor ... junior guard Brittany Mallory is 16 points also teid a season high that she set two days ago in a win over #23/24 San Diego State ... Notre Dame tied a season high with eight three-pointers and set a new season best with a.421 three-point perc







#5/6 Notre Dame 69, Eastern Michigan 59 December 2, 2009 Purcell Pavilion (Notre Dame, Ind.)

Eastern Michigan (59)

Eastern M	icnig	an (59)						
Player	min	fg-a	3fg-a	ft-a	reb	ast	pf	tp
Thomas	26	1-7	0-0	0-1	6	3	4	2
Redditt	34	2-9	0-0	0-0	6	0	4	4
Mahone	25	4-10	0-5	2-2	9	0	1	10
Schrock	37	2-7	0-1	5-9	6	4	2	9
James	29	8-21	0-4	5-5	5	2	4	21
Johnson	0+	0-0	0-0	0-0	0	0	0	0
Huntley-Rogers	23	3-8	2-4	2-4	2	0	2	10
Wills	4	0-1	0-1	0-0	0	0	0	0
Miller	21	1-2	0-0	1-2	6	1	2	3
Hairston	1	0-0	0-0	0-0	1	0	0	0
Team					4			
Totals	200	21-65	2-15	15-23	45	10	19	59

Notre Dame (69)

Player	min	Íg-a	3fg-a	ft-a	reb	ast	pf	tp
Bruszewski	22	6-8	1-2	1-3	6	1	5	14
Diggins	29	5-12	0-4	5-5	6	1	4	15
Barlow	27	1-5	1-3	2-2	5	3	2	5
Lechlitner	30	2-9	1-1	3-4	0	4	2	8
Schrader	33	7-13	0-0	1-2	7	1	1	15
Solomon	6	0-0	0-0	0-0	0	0	1	0
Miller	2	0-1	0-0	0-0	2	0	0	0
Novosel	32	2-5	0-0	3-4	8	5	2	7
Mallory	19	2-9	1-5	0-0	3	2	3	5
Team					6			
Totals	200	25-62	4-15	15-20	43	17	20	69
Eastern Michi Notre Dame		27 32 35 34		59 69				

FG Pct: Eastern Michigan 32.3, Notre Dame 40.3. 3-PT FG Pct: Eastern Michigan 13.3, Notre Dame 26.7. FT Pct: Eastern Michigan 65.2, Notre Dame 75.0. Turnovers: Eastern Michigan 21, Notre Dame 19. Blocked Shots: Eastern Michigan 6 (Redditt 3), Notre Dame 4 (Bruszewski 2). Steals: Eastern Michigan 11 (Thomas 4), Notre Dame 11 (Barlow 4). Attendance: 8,024.

NOTES: Notre Dame is off to a 7-0 start for the second consecutive season and the fourth time in the program's 33-year history, all in this decade (2000-01, 2004-05, 2008-09, 2009-10) ... the Fighting Irish improve to 4-0 all-time against Eastern Michigan (2-0 at home, where the teams were meeting for the first time since Dec. 15, 1982) ... Notre Dame is 35-14 (.714) all-time against the current Mid-American Conference alignment, with a 21-4 (.820) record at home; the Fighting Irish also rise to 20-5 (.800) against the MAC in the 23-year Muffet McGraw era (1987-88 to present) and 12-1 (.923) at home ... Notre Dame now has won 18 consecutive games against current MAC schools since an 87-64. loss to Northern Illinois on March 10, 1995, in the semifinals of the Midwestern Collegiate Conference (now Horizon League) Tournament, when both ND and NIU were members of that conference ... the Fighting Irish have won 11 of their last 12 games against Michigan schools and are 54-20 (.730) all-time against the Great Lakes State, with a 34-8 (.810) record in the McGraw era ... the Fighting Irish have forced at least 20 turnovers in all seven games this season ... on the night she was honored in a post-game ceremony for logging her 500th win at Notre Dame, McGraw coached both her 700th career game at the University (now 503-197, .719) and her 300th contest at Purcell Pavilion (now 249-51, .830) ... Notre Dame has not trailed by more than five points at any time in its first seven games this season (56-51, 10:16 of 2nd half at #21 Michigan State on Nov. 19); since that MSU game, the largest Fighting Irish deficit has been one possession (three points) ... sophomore guard Natalie Novosel tied her career high with eight rebounds, matching the mark she set exactly one year ago in last year's 83-63 win at Eastern Michigan

... Novosel's five assists also were one off her career high, set on Nov. 15 vs. Arkansas-Pine Bluff at Purcell Pavilion, and her 32 Nov. 15 vs. Arkansas-Pine Bluft at Purcell Pavilion, and her 32 minutes played were one shy of the personal-best total she had in last season's win at EMU ... Eastern Michigan came into the game shooting .394 from the three-point line (43-of-109) before the Notre Dame defense held the Eagles to a .133 three-point percentage (2-of-15) ... during the past six seasons (2004-09), Paradise Jam champions have traditionally suffered from a case of "island hangover", with three of 11 recent tournament winners being in their pert drame offer arturning from the Virgin leaded losing in their next game after returning from the Virgin Islands (2004 - Rutgers lost at Old Dominion, 69-61; 2005 - Minnesota lost at New Mexico, 62-44; 2009 - Rutgers lost at home to Temple, 62-51), while four others won by 15 points or fewer (2006 - Mar-quette won at Wisconsin-Milwaukee, 74-63; 2007 - Wake Forest won at Northwestern, 60-45; 2008 - Wisconsin won at home vs. Wisconsin-Milwaukee, 71-69 in double overtime; 2009 - Notre Dame won at home vs. Eastern Michigan, 69-59).



#3/4 Notre Dame 96, IPFW 60 December 8, 2009 Purcell Pavilion (Notre Dame, Ind.)

IPFW (60)								
Player	min	fg-a	3fg-a	ft-a	reb	ast	pf	tp
Rosado	22	1-12	0-1	6-6	7	0	3	8
Ivanova	19	0-3	0-0	0-0	2	0	2	0
Reed	29	1-5	1-5	0-0	2	2	1	3
Zuppe	30	1-4	1-4	0-0	2	3	2	3
Boese	36	7-10	6-8	4-4	1	1	2	24
Haluska	12	1-4	0-1	1-2	4	2	1	3
Jones	2	0-1	0-0	0-0	0	0	1	0
Kline	4	2-2	2-2	0-0	0	0	1	6
Jackson	18	5-9	1-1	0-0	2	2	4	11
Hammond	4	0-0	0-0	0-0	1	0	0	0
Weinert	17	1-3	0-0	0-0	2	0	0	2
Gerhardt	7	0-0	0-0	0-0	0	0	0	0
Team					4			
Totals	200	19-53	11-22	11-12	27	10	17	60

Notre Dame (96)

Player	min	fg-a	∖ 3fg-a	a ft-a	reb	ast	pf	tp
Bruszewski	23	7-12	2 0-0	4-6	2	5	3	18
Diggins	25	4-8	1-1	0-0	3	0	2	9
Barlow	24	5-7	2-3	0-0	0	3	0	12
Lechlitner	14	0-1	0-0	2-2	2	0	1	2
Schrader	23	5-7	0-0	4-5	8	3	2	14
Miller	16	3-4	0-0	0-0	6	2	1	6
Turner	10	1-1	1-1	2-2	2	3	1	5
Novosel	19	4-7	1-1	1-3	6	4	4	10
Mallory	28	4-7	1-3	0-0	4	3	1	9
Christiansen		0-2	0-2	0-0	1	0	1	0
Williamson	13	4-8	0-0	3-7	4	2	1	11
Team					1			
Totals	200	37-6	4 6-11	16-25	5 39	25	17	96
IPFW Notre Dame	•		2 – 5 –	60 96				

FG Pct: IPFW 35.8, Notre Dame 57.8. 3-PT FG Pct: IPFW 50.0, Notre Dame 54.5. <u>FT Pct</u>: IPFW 91.7, Notre Dame 64.0. <u>Turnovers</u>: IPFW 31, Notre Dame 20. <u>Blocked Shots</u>: IPFW 2 (Weinert 2), Notre Dame 5 (Williamson 3). <u>Steals</u>: IPFW 11 (Zuppe 3), Notre Dame 22 (Bruszewski, Mallory 4). <u>Attendance</u>: 7,776.

NOTES: Notre Dame is off to an 8-0 start for the second time in NOTES: Notre Dame is off to an 8-0 start for the second time in school history, following a 23-0 debut in 2000-01, the season in which the Fighting Irish won their first national championship ... the Fighting Irish are 4-0 all-time against IPFW, and 7-0 all-time against the current Summit League alignment ... IPFW was the first of three in-state opponents for Notre Dame, with the Fighting Irish moving to 115-32 (.782) all-time against Indiana schools and 56-11 (.836) at Purcell Pavilion ... Notre Dame also has won 10 consecutive games against in-state opponents (six in a row at home) since a 54-51 loss at home to Indiana on Dec. 3, 2006 ... the Findting Irish posted their third 35-point win of the season having Fighting Irish posted their third 35-point win of the season, having similarly defeated Arkansas-Pine Bluff (102-57) and Iona (80-45)

. for the third time in four home games this season, Notre Dame forced at least 30 opponent turnovers ... the Fighting Irish also have caused at least 20 opponent turnovers in all eight games this season ... Notre Dame nabbed a season-high 22 steals, one shy of its high-water mark in its BIG EAST Conference era (1995-96 to present) ... Notre Dame shot a season-best .578 from the floor, its highest field goal percentage since Nov. 23, 2008, when the Fighting Irish connected at a blistering .646 clip in a 102-54 win Fighting Irish connected at a Distering .646 clip in a 102-54 win at Boston College ... Notre Dame also posted a season-high .545 three-point percentage, its sharpest shooting effort from distance since going 7-for-8 (.875) outside the arc in the aforementioned win at BC ... the Fighting Irish scored 55 second-half points, their best total in the final 20 minutes since Jan. 19, 2008, when they chalked up 56 second-half points in a 104-86 win at Georgetown ... junior forward Becca Bruszewski dished out a career-high five secience and tied her nerogoal heet with four state.

assists and tied her personal best with four steals ... sophomore guard Natalie Novosel came off the bench to tie her season high with 10 points ... senior center Erica Williamson dropped in a season-best 11 points and added a season-high three blocks freshman guard Kaila Turner notched a season-best five points (including her first career three-pointer) and three assists ... senior guard/tri-captain Ashley Barlow moved into 18th place on the Notre Just of the same scoring list with 1,198 points, passing Krissi Davis (1,194 from 1987-91) ... Barlow also took over sole possession of sixth place on the school's career steals list with 223 thefts, passing Megan Duffy (220 from 2002-06) ... fifth-year senior guard/ tri-captain Lindsay Schrader jumped into a tie for 20th place on the Sinth remover the school with former themend the Fighting lisk all-time scoring chart with former tearmate Courtey LaVere (2002-06), with both players tallying 1,150 points under the Golden Dome ... sophomore guard Fraderica Miller tied her career highs with two assists and one block.



\[[]]];{]E]|]!{][]]

#3/4 Notre Dame 88, Valparaiso 47 December 12, 2009 Purcell Pavilion (Notre Dame, Ind.)

Valparaiso	(47)							
Player	min	fg-a	3fg-a	ft-a	reb	ast	pf	tp
Kenney	22	6-11	0-0	0-0	6	0	2	12
Varner	15	0-1	0-1	5-6	2	0	3	5
Zabielewicz	4	0-3	0-0	0-0	0	0	0	0
Gick	29	3-8	0-0	0-0	1	3	2	6
Adams	30	0-8	0-3	0-0	1	1	1	0
Ray	8	0-0	0-0	0-0	0	0	2	0
Richards	16	0-1	0-0	0-0	0	0	0	0
Thomas	3	0-0	0-0	0-0	0	0	0	0
Moore	24	5-11	1-2	5-5	4	0	3	16
Farris	27	1-8	1-3	0-0	6	2	2	3
Lange	5	0-1	0-0	0-0	1	0	1	0
Watts	17	2-6	0-1	1-1	5	0	4	5
Team					2			
Totals	200	17-58	2-10	11-12	28	6	20	47

Notre Dame (88)

Player	min	fg-a	3fg-a	ft-a	reb	ast	pf	tp
Bruszewski	22	5-8	0-1	1-2	7	3	3	11
Diggins	25	2-6	1-1	1-2	4	3	1	6
Barlow	21	2-6	2-4	5-8	6	3	2	11
Lechlitner	17	1-2	1-1	0-0	0	6	2	3
Schrader	20	3-5	0-0	3-3	8	2	1	9
Miller	15	2-2	0-0	0-1	4	2	4	4
Turner	14	1-4	0-2	1-2	1	0	0	3
Novosel	25	4-8	1-3	3-4	4	2	3	12
Mallory	20	7-13	3-5	5-7	3	1	2	22
Christiansen	6	0-1	0-1	0-0	1	0	0	0
Williamson	15	1-2	0-0	5-6	5	1	0	7
Team					3			
Totals	200	28-57	8-18	24-35	46	23	18	88
Valparaiso Notre Dame		22 25 45 43	Ξ	47 88				

FG Pct: Valparaiso 29.3, Notre Dame 49.1. 3-PT FG Pct: Valparaiso 20.0, Notre Dame 44.4, <u>ET Pct</u>: Valparaiso 91.7, Notre Dame 68.6. <u>Turnovers</u>: Valparaiso 29, Notre Dame 22. <u>Blocked</u> <u>Shots</u>: Valparaiso 4 (Moore 2), Notre Dame 4 (Williamson 2). <u>Steals</u>: Valparaiso 9 (Varner, Gick, Richards 2), Notre Dame 17 (Miller 5). Attendance: 8,326.

NOTES: Notre Dame's current nine-game winning streak is its longest since a 10-game run from Nov. 20, 2007-Jan. 2, 2008

... the Fighting Irish improve to 23-0 all-time against Valpraiso (11-0 at home), with its 41-point margin being the largest in South Bend since Dec. 17, 1995 (90-44 ND win) ... the Fighting Irish also have held the Crusaders to fewer than 60 points in 21 of 23 series meetings, while topping that 60-point mark themselves in 16 of 23 series contests ... Notre Dame now is 116-21 (.784) all-time against in-state opponents, with a 57-11 (.838) home record and active 11-state opponents, with a 59-en in a row at home) ... the Fighting Irish are 104-14 (.881) all-time against current Horizon League members, with a 53-5 (.914) record at Purcell Pavilion ... the Fighting Irish tied a school record with their fourth 35-point win of the season, matching last year's mark ... after allowing IPFW to make 11-of-22 three-pointers. Notre Dame clamped down at the three-point line against Valparaiso, holding the Crusaders to 2-of-10 from beyond the arc ... the Fighting Irish also held the Horizon League's top scorer, Valparaiso's Betsy Adams (17.1 ppg. at tipoff), scoreless in 30 minutes of action (0-8 FG, 0-3 3FG)... Notre Dame limited the Crusaders to an opponent season-low 22 points in the first half and held Valparaiso to an opponent 22 points in the inst fail and field valuatasts to all opportent season-low. 293 field goal percentage for the game. Notre Dame tied its season high with eight three-pointers and set new season bests for free throws made and attempted ... Brittany Mallory becomes the sixth different player to lead the Fighting Irish in scoring this season, and the second to do so off the bench; Skylar Diggins scored a season-high 21 points (then the most by a Notre Dame player this year) as a reserve in an 84-79 win over #23/24 San Diego State on Nov. 26 at the Paradise Jam in the U.S. Virgin Islands ... Mallory not only set a new career high in scoring, but also tied a personal best for field goals made, set a new career high for field goal attempts and logged her first career "point-a-minute" game ... Mallory is the second Notre Dame player this season with a "point-a-minute" effort, following Becca Bruszewski's 11 points in 11 minutes vs. South Carolina on Nov. 27...Natalie Novosel scored a season-high 12 points...Fraderica Miller nabbed a career-high five steals ... for the third time this year, Melissa Lechlitner dished out a season-high six assists... Lindsay Schrader made her 100th career start, becoming the 12th player in school history to reach that milestone (and the first since Jacqueline Batteast in 2004-05).







Notre Dame (90)

#4 Notre Dame 90, Charlotte 31 December 20, 2009 Purcell Pavilion (Notre Dame, Ind.)

Charlotte Player	min	fas	2 fa o	ft-a	reb	ast	nf	t n
		fg-a	3fg-a			<u>ası</u>	_pf	tp
Floyd	30	2-10	0-1	0-0	3		1	4
Spriggs	30	1-5	0-0	1-2	0	1	3	3
Holmes	31	3-8	0-3	0-0	6	0	3	6
McCallum	27	4-14	1-2	1-1	8	0	2	10
Jones	21	1-7	0-2	0-0	6	0	5	2
Hubbard	8	0-0	0-0	0-0	1	0	0	0
Dowe	6	0-1	0-0	0-0	1	0	1	0
Hargraves	5	0-0	0-0	0-0	0	0	0	0
Forney	15	0-4	0-1	0-1	1	2	1	0
Hailey	15	2-2	0-0	2-8	3	0	3	6
McAdoo	5	0-0	0-0	0-0	0	0	1	0
Coward	7	0-2	0-1	0-0	2	0	1	0
Team					5			
Totals	200	13-53	1-10	4-12	36	4	21	31

nou ban		~						
Player	min	fg-a	3fg-a	ft-a	reb	ast	pf	tp
Bruszewski	14	2-3	0-0	0-0	3	2	0	4
Diggins	24	3-12	1-5	2-2	6	5	2	9
Barlow	21	7-12	3-4	2-3	8	1	2	19
Lechlitner	23	0-4	0-0	2-2	3	0	0	2
Schrader	17	2-6	0-0	0-0	6	0	0	4
Solomon	16	3-6	0-1	2-2	0	1	3	8
Miller	13	1-1	0-0	0-0	2	1	1	2
Turner	14	4-7	1-3	2-4	4	1	0	11
Novosel	16	1-4	0-1	6-6	2	1	4	8
Mallory	22	2-6	2-5	2-2	4	7	0	8
Christiansen	5	1-1	1-1	2-2	1	0	0	5
Williamson	15	3-4	0-0	4-4	5	1	2	10
Team					5			
Totals	200	29-66	8-20	24-27	49	20	14	90
Charlotte Notre Dame		14 17 43 47		31 90				

FG Pct: Charlotte 24.5, Notre Dame 43.9. **3-PT FG Pct**: Char-lotte 10.0, Notre Dame 40.0. FT Pct: Charlotte 33.3, Notre Dame 88.9. Turnovers: Charlotte 43, Notre Dame 26. <u>Blocked</u> Shots: Charlotte 4 (McAdoo 2), Notre Dame 3. <u>Steals</u>: Charlotte 12. (Conicon McCollume Ferrer) 20, Notre Dame 24. (Unrer File) 13 (Spriggs, McCallum, Forney 3), Notre Dame 24 (Turner 5). Attendance: 8,821.

NOTES: Notre Dame posts the fourth-largest margin of victory in program history and its largest since Nov, 24, 1989, when the Fighting Irish set a school record in that category by defeating Liberty, 113-35, in the first round of the UCF Rotary Classic in Orlando, Fla. ... it also is Notre Dame's largest margin of victory at home in the 23-year Muffet McGraw era, dating back to Feb. 28, 1985 (a 99-36 win over Butler) ... the Fighting Irish opened the game on a 16-0 run, their largest game-opening surge since Dec. 13, 2003, when they scored the game's first 26 points (a school record for a game-opening run) in a 78-41 win over Dayton at the Joyce Center ... Notre Dame also set a school Payton at the byce center ... Note Dame also set a school record with its fifth win this season by at least 35 points ... the Fighting Irish held Charlotte to 31 points, the fewest by a Notre Dame opponent since Feb. 13, 2002, when the Fighting Irish posted a 66-31 win over BIG EAST foe St. John's at the Joyce Center ... Notre Dame set new high-water marks in its BIG EAST Conference era (1995-96 to present) with 43 turnovers forced and 24 steals ... Charlotte's 43 turnovers were the most caused by the Fighting Irish in a single game since the Dec. 8, 1981 win over Saint Mary's (Ind.) (also 43), establishing a new high in the McGraw era ... Charlotte's four assists are the fewest by a Notre Dame opponent since Nov. 20, 2007, when Central Michigan had three helpers in a 94-41 Fighting Irish win in Mount Pleasant, Michigan Data Data 1, 2007, when Central Michigan had Mich. ... Notre Dame's 24 steals were its highest total since tying the school record with 29 thefts at Saint Louis on Jan. 31, 1991 ... the Fighting Irish defense held Charlotte to an opponent season-low .245 field goal percentage, the lowest by a Notre Dame foe since Nov. 25, 2008 (.214 by Georgia Southern); the Aller also connected on an opponent season-low 1-of-10 (.100) from the three-point line ... the Fighting Irish shot a season-best .889 (24-27) from the foul line and tied their season high with eight three-pointers ... Ashley Barlow scored a season-high 19 points and became Notre Dame's sixth different leading scorer in the past six games ... Kaila Turner scored a career-high 11 points, becoming the 10th different Notre Dame player to crack double figures this season ... Turner also set new career highs with five steals and four rebounds ... Brittany Mallory dished out a career-best seven assists ... Skylar Diggins tied her career high with five assists ... Alena Christiansen had new career highs with five points (1-1 3FG, 2-2 FT) and two steals ... Notre Dame drew 8,821 fans, the 17th-largest crowd in school history.



#3 Notre Dame 85, UCF 52 December 29, 2009 UCF Arena (Orlando, Fla.)

Notro Dom		=)						
Notre Dan Player	min	קי fg-a	3fg-a	ft-a	reb	ast	pf	tp
Bruszewski	18	2-4	0-0	4-4	1	2	2	8
Diggins	26	4-10	0-2	4-5	4	0	2	12
Barlow	22	5-10	1-4	4-4	2	1	1	15
Lechlitner	23	1-3	0-1	1-2	1	6	1	3
Schrader	20	5-6	0-0	1-2	7	1	1	11
Solomon	5	0-1	0-0	1-2	0	0	1	1
Miller	10	1-1	0-0	0-2	2	Ó	1	2
Peters	10	1-2	0-0	0-0	2	Ó	2	2 2 2
Turner	11	1-2	0-0	0-0	0	1	1	2
Novosel	18	3-6	0-0	2-3	3	2	1	8
Mallory	18	6-11	0-1	4-7	4	0	3	16
Christiansen		1-3	0-1	0-0	1	Õ	õ	2
Williamson	13	1-2	0-0	1-3	1	1	1	3
Team					5			
Totals	200	31-61	1-9	22-34	33	14	17	85
UCF (52)								
Player	min	fg-a	3fg-a	ft-a	reb	ast	pf	tp
Cannon	35	2-4	0-0	4-6	8	3	4	8
Daniels	31	5-9	0-0	0-1	4	Ó	4	10
Patrick	33	0-3	0-0	0-1	8	1	3	0
Wiley	11	3-5	0-1	0-0	0	1	3	6
White	27	4-9	2-4	2-3	3	0	4	12
Mealing	17	3-7	1-2	0-0	2	2	3	7
Carter	21	3-7	0-1	1-1	1	2	3	7
Kelly	5	0-0	0-0	0-0	Ó	0	õ	Ó
Coldwoll	10	1 5	0 1	0.0	- i	õ	-	õ

Notre Dame UCF	•	44 29	41 23	Ξ	85 52				
Team Totals	200	21	-49	3-9	7-12	4 31	9	25	52
Paige	2		-0	0-0	0-0	ò	ŏ	ò	ō
Kelly Caldwell	5 18	-	-0 -5	0-0 0-1	0-0 0-0	0	0	0	0 2
Carter	21	3	-7 -7	1-2 0-1	0-0 1-1	2	2	3	7

FG Pct: Notre Dame 50.8, UCF 42.9. 3-PT FG Pct: Notre Dame 11.1, UCF 33.3. FT Pct: Notre Dame 64.7, UCF 58.3. Turnovers: Notre Dame 17, UCF 36. Blocked Shots: Notre Dame 5 (Peters UCF 3 (Mealing 2). <u>Steals</u>: Notre Dame 21 (Mallory 5), UCF 9 (Cannon, Patrick 3). <u>Attendance</u>: 809.

NOTES: Notre Dame's 11-game winning streak ties for the fifthlongest in school history, and longest since the 2000-01 Fighting Irish opened with their 23-game winning streak en route to the national championship ... The Fighting Irish record their largest win on the road since Nov. 20, 2007, when they posted a 94-41 win at Central Michigan ... Notre Dame is 22-9 (.710) in true road games Central Michigah ... Notre Dame is 22-9 (.710) in true road games since the start of the 2007-08 season, including a 2-0 mark this season ... the Fighting Irish improve to 2-0 all-time against UCF, having faced the Knights for the first time since Nov. 25, 1989 (an 81-61 Notre Dame win in Orlando) ... the Fighting Irish are 22-5 (.815) all-time against Florida schools, with a 12-2 (.857) record on the road and a 15-3 (.833) record all-time when playing in the Sunshine State, regardless of the opponent ... Notre Dame moves to 22.11 (.657) all-time in its first came after the Orisetmase builday. to 22-11 (.667) all-time in its first game after the Christmas holiday with a 10-5 (.667) record on the road and 16-7 (.696) mark in the 23-year Muffet McGraw era; the Fighting Irish also now have won their last seven games coming off the Christmas break ... Notre Dame forced at least 30 opponent turnovers for the fifth time in 11 games this season, including the third time in four games ... in the past two games, the Fighting Irish have registered two of time this year ... all 13 Fighting Irish players in uniform cracked the scoring column ... junior guard Brittany Mallory chalked up her fifth double-figure scoring game of the season (she had nine In the first two years of her career combined), not bad considering Mallory has come off the bench in all 11 games to date ... senior guard/tri-captain Melissa Lechlitner tied her career high with four steals (achieved twice before most recently vs. Western Kentucky on Nov. 13, 2007) and matched her season high with six assists

... senior guard/tri-captain Ashley Barlow moved into 15th place on Notre Dame's career scoring list with 1,243 points, passing Mary Beth Schueth (1,233 from 1981-85) ... Barlow also rose into fourth place on the Fighting Irish career steals list with 229 thefts, passing Karen Robinson (228 from 1987-91) ... fifth-year senior guard/tri-captain Lindsay Schrader made her 102nd career start, tying for ninth place on the program's all-time list with Letitia Bowen (1991-95) ... senior walk-on guard (and Fort Lauderdale native) Alena Christiansen tied her career highs with two steals and six minutes played — she had two thefts in Notre Dame's previous outing vs. Charlotte (Dec. 20) and six minutes of action in the game prior to that (Dec. 12 vs. Valparaiso).



#3 Notre Dame 74, #18/16 Vanderbilt 69 December 31, 2009 Purcell Pavilion (Notre Dame, Ind.)

Player	lt (69) min	fg-a	3fg-a	ft-a	reb	ast	pf	tp
Tuomi	33	4-10	0-0	0-3	9	4	2	8
Clarke	24	4-13	0-0	3-3	9	2	5	11
Lueders	30	3-6	2-5	0-0	8	1	2	8
Rhoads	40	7-15	1-1	3-3	2	2	2	18
Marsh	39	4-12	2-8	1-2	3	8	5	11
Mooney	21	5-10	0-1	0-2	1	2	1	10
Brown	9	1-1	0-0	0-0	0	0	3	2
Smith	4	0-0	0-0	1-2	2	0	0	1
Team					7			
Totals	200	28-67	5-15	8-15	41	19	20	69

Notre Dan	1e (7	4)						
Player	min	fg-a	3fg-a	ft-a	reb	ast	pf	tp
Bruszewski	13	1-4	1-1	0-0	3	0	3	3
Diggins	33	6-11	1-2	2-3	7	4	3	15
Barlow	32	3-10	1-4	1-1	8	2	2	8
Lechlitner	33	6-13	2-4	0-0	3	3	1	14
Schrader	35	6-16	0-0	6-10	14	0	2	18
Solomon	4	0-0	0-0	0-0	0	1	0	0
Miller	1	0-0	0-0	0-0	0	1	0	0
Peters	14	3-7	0-0	1-3	8	2	4	7
Novosel	8	0-3	0-1	1-2	0	1	1	1
Mallory	19	2-8	2-5	2-5	5	5	0	8
Williamson	8	0-0	0-0	0-0	4	0	1	0
Team					4			
Totals	200	27-72	7-17	13-24	56	19	17	74
Vanderbilt Notre Dame)	34 35 40 34		69 74				

FG Pct: Vanderbilt 41.8, Notre Dame 37.5, <u>3-PT FG Pct</u>: Vanderbilt 33.3, Notre Dame 41.2. <u>FT Pct</u>: Vanderbilt 53.3, Notre Dame 54.2. <u>Turnovers</u>: Vanderbilt 14, Notre Dame 16. <u>Blocked</u> Shots: Vanderbilt 4 (Clarke 3), Notre Dame 10 (Peters 4). <u>Steals</u>: Vanderbilt 8 (Rhoads 3), Notre Dame 7 (Barlow, Lechlitner 2). Attendance: 9,149 (capacity).

NOTES: Notre Dame's 12-game winning streak ties for the fourth-longest in school history (first set by the 1989-90 squad), and it remains the longest since a school-record 23-game run to open the 2000-01 season ... the Fighting Irish knock off their fourth ranked opponent this season, while also toppling four Notre Dame has led by double figures in all four of its ranked on-non-conference foes for the second year in a row ... Notre Dame has led by double figures in all four of its ranked victories this season ... Notre Dame improves to 4-1 all-time against Vanderbilt, having won four in a row ... Notre Dame has won four consecutive games against Southeastern Conference opponents dating back to the start of last season, extending the Iongest run against the SEC in program history ... this was the first home win over an SEC opponent for the Fighting Irish since Dec. 19, 1993, when Notre Dame defeated LSU, 82-80 at Purcell Pavilion ... the Fighting Irish collected 26 offersive rebounds, their highest total since Nov. 26, 2001 (26 vs. Army at Purcell Pavilion) ... Notre Dame blocked a season-high 10 shots, its first time reaching double figures in that category since a 10-block night at St. John's on March 3, 2008 ... Notre Dame trailed by eight points three times in the first seven minutes, marking its largest deficit of the season (previously was five points, 56-51 with 10:16 left at Michigan State on Nov. 19) ... fifth-year senior ward fir goata in Lindow Schordow cat a power of power of the guard/tri-captain Lindsay Schrader set a new school record for guards with her 13th career double-double, breaking the old mark previously held by current Fighting Irish assistant coach Niele lvey (1996-2001) ... the crowd of 9,149 marked the sev-enth sellout in program history and the first since the renovated Purcell Pavilion opened with the smaller capacity this season ... the crowd also was the 14th-largest in school history (the

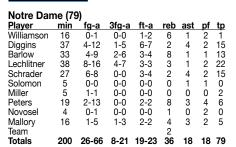
... the crowd also was the 14th-largest in school history (the other 13 all came with the older and larger version of the Joyce Center with a capacity of 11,418) ... Notre Dame is 6-2 (.750) all-time when playing on New Year's Eve and has won five of the past six times it has played on Dec. 31 ... the Fighting Irish are 19-14 (.576) all-time in their final game of a calendar year ... for the second time in the program's 33-year history. Notre Dame closed out a decade with a victory, having previously lost in its final game of the 1970 (.66-60) novertime at home to Michingan final game of the 1970s (66-60 in overtime at home to Michigan on Dec 8, 1979) and 1980s (70-61 at Temple on Dec. 29, 1989) before winning to end the 1990s (88-65 at home vs. Val paraiso before winning to end the 1990s (88-65 at home vs. Val paraiso on Dec. 29, 1999) ... the Fighting Irish wrap up the decade of the 2000s with a 239-85 (.738) record, including a 134-20 (.870) mark at home and a 117-43 (.731) BIG EAST Conference regu-lar season record, with the 2001 national championship, 2001 BIG EAST regular season co-championship, five NCAA Sweet 16 appearances (2000, 2001, 2003, 2004, 2008) and the 2004 Preseason WNIT title highlighting the most successful 10-year span in program history.







#3 Notre Dame 79, Purdue 75 January 4, 2010 Mackey Arena (West Lafayette, Ind.)



Purdue (75)

Player	min	fg-a	3fg-a	ft-a	reb	ast	pf	tp
Woods	26	5-8	2-3	0-0	2	1	1	12
Jones	36	7-12	0-0	2-4	6	4	5	16
Howell	31	5-9	1-3	7-7	4	5	1	18
Rayburn	34	2-7	0-1	1-2	5	1	2	5
Malone	33	3-8	0-2	0-0	4	5	2	6
Houser	14	2-4	0-0	4-7	3	1	1	8
Ostarello	13	2-5	1-1	2-4	3	1	1	7
Guyton	3	1-1	0-0	1-1	0	0	3	3
Wilson	10	0-1	0-0	0-0	1	2	0	0
Team					9			
Totals	200	27-55	4-10	17-25	37	20	16	75
Notre Dame Purdue	•	36 43 39 36		79 75				

FG Pct: Notre Dame 39.4, Purdue 49.1. <u>3-PT FG Pct</u>: Notre Dame 38.1, Purdue 40.0. FI Pct: Notre Dame 82.6, Purdue 68.0. Turnovers: Notre Dame 9, Purdue 13. Blocked Shots: Notre Dame 5 (Peters 2), Purdue 2. <u>Steals</u>: Notre Dame 10 (Schrader 3), Purdue 3 (Malone 3). <u>Attendance</u>: 10,453.

NOTES: Notre Dame extends its season-opening win streak to 13 games, the second-longest to begin a season and fourth-longest overall run in program history (the last time the Fighting Irish had a longer success string was the start of the 2000-01 season when they won 23 in a row) ... Notre Dame earns its fourth consecutive series win over Purdue and fifth in six games, although the Boilermakers still lead the all-time series, 14-9 (the Fighting Irish take a 9-8 edge since they joined the BIG EAST Conference in 1995-96) ... after losing its first eight games to Purdue at Mackey Arena, Notre Dame has won its last two series games in West Lafayette, and four in a row overall in the building (counting 2008 NCAA Tournament first and second round wins over SMU and Oklahoma) ... another series trend that continued – at least one of the two teams has scored 70 points in 15 of the 23 games, with the first team to reach that mark earning the win all 15 times ... Notre Dame recorded its third-highest point total in the Purdue series (and highest ever at Mackey Arena), exceeding only by an 86-69 win in 2005 and a 87-83 loss in 1994, both at Purcell Pavilion ... the Fighting Irish won both of their games against Big Ten Conference opponents this year (also 68-67 at #21 Michigan State on Nov. 19) and have 13 of their last 19 against the Big Ten Conference option the result of a games against Big Ten Conference option the result and season state on Nov. 19 and have 13 of their last 19 against the Big Ten ... Notre Dame has won 12 consecutive games against in-state

.... Notre Daine tas won to consect the gaines against in Fash against against in Fash against in Fash against against in Fash against in Fash against against in Fash against against against in Fash against against against against in Fash against against against in Fash against against against in Fash against agai





#3 Notre Dame 81, Villanova 46 January 9, 2010 Purcell Pavilion (Notre Dame, Ind.)

Villanova	(46)							
Player	min	fg-a	3fg-a	ft-a	reb	ast	pf	tp
Pearson	30	2-8	2-5	0-0	3	3	1	6
Elliott	22	2-5	2-3	0-0	5	0	2	6
Scanlon	19	2-3	0-1	0-0	2	2	1	4
Carey	23	0-2	0-1	0-0	2	2	2	0
Getty	33	4-8	2-4	0-0	1	3	1	10
Jones	16	1-2	0-0	0-0	3	1	0	2
Dougherty	27	3-4	2-2	0-0	1	0	2	8
Suhey	8	2-4	1-2	0-0	1	0	0	5
Sweeney	22	2-5	0-1	1-2	9	3	4	5
Team					2			
Totals	200	18-41	9-19	1-2	29	14	13	46

Notre Dame (81)

Player	min	fg-a	3fg-a	ft-a	reb	ast	pf	tp
Bruszewski	18	3-5	1-1	0-0	1	1	0	7
Diggins	27	7-9	1-1	3-3	2	2	1	18
Barlow	25	3-3	1-1	0-0	3	2	2	7
Lechlitner	21	5-10	1-1	0-0	0	3	0	11
Schrader	19	2-5	0-0	1-2	3	2	1	5
Solomon	10	2-4	0-0	0-0	0	2	1	4
Miller	5	0-1	0-0	2-2	0	0	0	2
Peters	20	3-7	0-0	0-0	4	1	2	6
Turner	8	1-6	0-3	0-0	4	1	0	2
Novosel	20	2-5	0-0	2-2	1	1	0	6
Mallory	17	2-4	0-0	4-5	0	3	0	8
Christiansen	5	1-1	0-0	0-0	1	0	0	2
Williamson	5	1-1	0-0	1-2	1	0	0	3
Team					5			
Totals	200	32-61	4-7	13-16	25	18	7	81
Villanova Notre Dame)	22 24 43 38		46 81				

FG Pct: Villanova 43.9, Notre Dame 52.5. 3-PT FG Pct: Villanova 47.4, Notre Dame 57.1. FI Pct: Villanova 50.0, Notre Dame 81.3. Turnovers: Villanova 34, Notre Dame 9. Blocked Shots: Villanova 2, Notre Dame 0. Steals: Villanova 6 (Carey, Sweeney 2), Notre Dame 19 (Barlow, Peters, Mallory 3). <u>Attendance</u>: 8,917.

NOTES: Notre Dame snaps a two-game series losing streak to Villanova, improving to 16-10 all-time against the Wildcats (8-2 at Purcell Pavilion) ... the Fighting Irish post their largest win ever against Villanova, topping the 64-33 victory they registered on Dec. 6, 2000, in South Bend ... Notre Dame scored 80 points against Villanova for only the third time in the series and the first time since Feb. 28, 1999 (83-53 win in BIG EAST Championship quarterfinals at Piscataway, N.J.) ... the Fighting Irish held the Wildcats to their lowest series point total since Jan. 24, 2004, when Notre Dame nulled out a memorable 38-36 win at Purcell when Notre Dame pulled out a memorable 38-36 win at Purcell Pavilion ... the Fighting Irish have forced 106 Villanova turnovers in the past five series games, averaging 21.2 takeaways in that time; in all five games, the Wildcats came into the contest ranked among the top five in the nation for fewest turnovers committed (they were second prior to Saturday's tipoff at 12.6 per game) ... Notre Dame moves to 11-4 (.733) in BIG EAST openers since joining the conference in 1995-96, including a 6-1 (.857) record when tipping off BIG EAST play at home (this was only the second When hipping on bld EAST play at nother (this was only the second time in nine seasons the Fighting Irish opened conference action at Purcell Pavilion) ... Notre Dame logs its largest margin of victory ever in any conference opener (BIG EAST, Midwestern Collegiate/ Horizon League, and North Star), with this margin exceeding its previous BIG EAST best (31) set in the 2000 win over Villanova. ... the Fighting Irish held an opponent to fewer than 50 points for the fourth time this season, with Villanova's 46 points being the rewest yielded by Notre Dame in a BIG EAST opener since Jan. 2. 2005 (a 54-33 win over Seton Hall at Purcell Pavilion) ... Notre Dame registers its sixth 35-point win over the season, extending its school record in that category ... the Fighting Irish forced 30+ turnovers for the sixth time this season and have forced at least 29 turnovers in six of eight home games this year ... the Fighting Irish collected 19 steals, marking the 10th time that Notre Dame has nabbed double-digit steals (sixth with 19+ thefts) ... conversely the Fighting Irish tied their season best with only nine turnovers (at Purdue), posting back-to-back games with 01 turnovers or fewer for the first time since Feb. 2 & 10, 2008 at Cincinnati (10) and vs. Pittsburgh (9) ... Notre Dame shoots a season-best .571 (4-7) from the three-point line, topping the .545 (6-11) mark it posted against IPFW on Dec. 8 ... for the third time in five games, every Fighting Irish player in uniform got into the scoring column (12 vs. Charlotte on Dec. 20; 13 at UCF on Dec. 29) ... Notre Dame has had a different leading scorer in six of the past seven games, with only junior guard Brittany Mallory repeating with to scoring honors in that time (Valparaiso and UCF) ... the Fighting Irish earn their 100th BIG EAST win at Purcell Pavilion, improving to 100-17 (955) all time in DIO FACT the score of the score o (.855) all-time in BIG EAST play at the arena.



#3 Notre Dame 81, South Florida 64 January 12, 2010 Purcell Pavilion (Notre Dame, Ind.)

South Florida (64)

7. [[] [; { E] [] ! [] [] E

Player	min	fg-a	3fg-a	ft-a	reb	ast	pf	tp
Griffin	31	5-7	1-1	5-6	1	5	4	16
Lawson	27	4-10	0-0	1-2	6	2	5	9
Wynne	37	3-10	1-2	1-2	4	5	4	8
Doomes-Stephens	36	4-9	0-0	4-5	5	2	4	12
Stokes	40-	3-11	2-6	0-0	4	2	2	8
Conner	14	2-3	0-0	0-0	4	0	0	4
English	4	1-1	0-0	1-2	0	0	0	3
Johnson	2	0-0	0-0	0-0	0	0	0	0
Dalembert	9	2-2	0-0	0-0	3	0	2	4
Team					3			
Totals	200	24-53	4-9	12-17	30	16	21	64

Notre Dame (81)

nou ban	.0 10							
Player	min	fg-a	3fg-a	ft-a	reb	ast	pf	tp
Bruszewski	21	3-10	0-2	2-3	4	4	2	8
Diggins	27	5-11	1-3	3-4	4	1	3	14
Barlow	32	3-7	0-1	3-4	11	5	0	9
Lechlitner	35	4-13	1-3	2-2	1	4	1	11
Schrader	28	9-14	0-0	0-1	13	2	1	18
Peters	12	1-1	0-0	0-2	4	2	3	2
Turner	1	0-0	0-0	0-0	0	0	0	0
Novosel	18	5-7	1-1	1-1	2	1	3	12
Mallory	22	3-9	1-4	0-0	1	4	3	7
Christiansen	1	0-0	0-0	0-0	0	0	0	0
Williamson	3	0-0	0-0	0-0	1	2	0	0
Team					6			
Totals	200	33-72	4-14	11-17	47	25	16	81
South Florid Notre Dame		31 33 37 44		64 81				

FG Pct: South Florida 45.3, Notre Dame 45.8. <u>3-PT FG Pct</u>: South Florida 44.4, Notre Dame 28.6. <u>FT Pct</u>: South Florida 70.6, Notre Dame 64.7. <u>Turnovers</u>: South Florida 20, Notre Dame 14. <u>Blocked Shots</u>: South Florida 3, Notre Dame 2. <u>Steals</u>: South Florida 5 (Doomes-Stephens 2), Notre Dame 9 (Mallory 3). <u>At-</u> tendance: 8,097.

NOTES: Notre Dame extends its winning streak to 15 games, tying for the third-longest run in school history (also in 1990-91) and trailing only streaks of 20 games (1999-2000) and 23 games (2000-01) in the program's record books ... the Fighting Irish improve to 6-2 all-time against South Florida (3-2 in BIG EAST regular-season play) and earn their third consecutive series win over the Bulls ... this was only the second in six series match-ups under the BIG EAST banner (including a 2006 conference tournament quarterfinal game) that was decided by double digits (Notre Dame won 92-49 on USF's last visit to Purcell Pavilion on Feb. 27, 2008) ... the Fighting Irish are 23-5 (.821) all-time against Florida schools (9-3 at home), including a 2-0 record this season (also won 85-52 at UCF on Dec. 29) ... Notre Dame has forced 20+ turnovers in 13 of 15 games this season ... the Fighting Irish grabbed 20+ offensive rebounds for the third time this season, having also done so against UAPB (25) and on Dec. 31 vs. Vanderbilt (26) ... for just the second time in nine home games this year, a Notre Dame opponent scored more than 60 points at Purcell Pavilion (Vanderbilt scored 69) ... the Fighting Irish not the 675th win in the program's 33-year history, now sporting a 675-296 (.695) all-time record ... Notre Dame head coach Muffet McGraw earned her 599th career win, improving on the 14th of her career, tying her season-high point total set in the Vanderbilt win ... Schrader also moved into 10th place on Notre Dame's career rester, bits with 111 boards, passing Kelley Siemon (707 from 1997-2001) ... in addition, Schrader climbed into 17th place on the Fighting Irish alt-time scoring chart with 1,230 points, supplanting Letita Bowen (1,129 from 1991-95) on that ist ... Schrader broke out of a tie for eighth place on Notre Dame's career starts list with her 106th assignment, easing by Mary Gavin (1984-88) in that category ... Ashley Barow snared a season-high thi the career ... Natalie Novosel came of the bench to te her seaso





#1 Connecticut 70, #3 Notre Dame 46 January 16, 2010 Gampel Pavilion (Storrs, Conn.)

Notre Dan								
Player	min	fg-a	3fg-a	ft-a	reb	ast	pf	tp
Bruszewski	18	1-7	0-3	2-2	1	0	3	4
Diggins	34	2-13	2-7	0-0	1	2	2	6
Barlow	30	4-13	1-6	1-2	6	0	2 1	10
Lechlitner Schrader	25 27	0-3 3-9	0-0 0-0	0-0 0-0	1 9	1 2	1	0 6
Peters	21	3-9 6-11	0-0	0-0	8	2	3	12
Turner	2	1-1	0-0	0-2	0	0	0	2
Novosel	10	0-1	0-0	0-0	1	1	0	Ő
Mallory	19	0-6	0-3	3-4	i	i	3	3
Williamson	14	1-3	0-0	1-2	3	ò	2	3
Team					8	2	-	Ũ
Totals	200	18-67	3-19	7-12	39	7	17	46
Connectio	ut (7	0)						
Player	min	fg-a	3fg-a	ft-a	reb	ast	pf	
Moore	31	8-18	1-7	3-4	11	3	1	20
Moore Charles	31 33	8-18 9-12	1-7 0-0	3-4 5-5	11 13	3 1	1 3	20 23
Moore Charles Hayes	31 33 30	8-18 9-12 0-4	1-7 0-0 0-2	3-4 5-5 0-0	11 13 2	3 1 8	1 3 2	20 23 0
Moore Charles Hayes Doty	31 33 30 33	8-18 9-12 0-4 3-9	1-7 0-0 0-2 1-7	3-4 5-5 0-0 0-0	11 13 2 4	3 1 8 1	1 3 2 0	20 23 0 7
Moore Charles Hayes Doty Greene	31 33 30 33 31	8-18 9-12 0-4 3-9 5-11	1-7 0-0 0-2 1-7 0-0	3-4 5-5 0-0 0-0 3-4	11 13 2 4 4	3 1 8 1 2	1 3 2 0 3	20 23 0 7 13
Moore Charles Hayes Doty Greene Fernandes	31 33 30 33 31 2	8-18 9-12 0-4 3-9 5-11 0-0	1-7 0-0 0-2 1-7 0-0 0-0	3-4 5-5 0-0 0-0 3-4 0-0	11 13 2 4 4 0	3 1 8 1 2 0	1 3 2 0 3 0	20 23 0 7 13 0
Moore Charles Hayes Doty Greene Fernandes Buck	31 33 30 33 31 2 1	8-18 9-12 0-4 3-9 5-11 0-0 0-0	1-7 0-0 0-2 1-7 0-0 0-0 0-0	3-4 5-5 0-0 0-0 3-4 0-0 0-0	11 13 2 4 4 0 0	3 1 8 1 2 0 0	1 3 2 0 3 0 0	20 23 0 7 13 0 0
Moore Charles Hayes Doty Greene Fernandes	31 33 30 33 31 2	8-18 9-12 0-4 3-9 5-11 0-0	1-7 0-0 0-2 1-7 0-0 0-0	3-4 5-5 0-0 0-0 3-4 0-0	11 13 2 4 4 0	3 1 8 1 2 0	1 3 2 0 3 0	20 23 0 7 13 0
Moore Charles Hayes Doty Greene Fernandes Buck Gardler	31 33 30 33 31 2 1 3	8-18 9-12 0-4 3-9 5-11 0-0 0-0 0-1	1-7 0-0 0-2 1-7 0-0 0-0 0-0 0-1	3-4 5-5 0-0 0-0 3-4 0-0 0-0 0-0	11 13 2 4 4 0 0 1	3 1 8 1 2 0 0 0	1 3 2 0 3 0 0 0 0	20 23 0 7 13 0 0 0
Moore Charles Hayes Doty Greene Fernandes Buck Gardler Dixon	31 33 30 33 31 2 1 3 17	8-18 9-12 0-4 3-9 5-11 0-0 0-0 0-1 0-1	1-7 0-0 1-7 0-0 0-0 0-0 0-1 0-1	3-4 5-5 0-0 0-0 3-4 0-0 0-0 0-0 3-4	11 13 2 4 4 0 0 1 5	3 1 8 1 2 0 0 0 3	1 3 2 0 3 0 0 0 0 0	20 23 0 7 13 0 0 0 3
Moore Charles Hayes Doty Greene Fernandes Buck Gardler Dixon Faris McLaren Team	31 33 30 33 31 2 1 3 17 9 10	8-18 9-12 0-4 3-9 5-11 0-0 0-0 0-1 0-1 0-1 0-0 2-4	1-7 0-0 1-7 0-0 0-0 0-0 0-1 0-1 0-1 0-0 0-0	3-4 5-5 0-0 3-4 0-0 0-0 0-0 3-4 0-0 0-0	11 13 2 4 4 0 0 1 5 0 4 1	3 1 8 1 2 0 0 3 0 1	1 3 2 0 3 0 0 0 0 1 2	20 23 0 7 13 0 0 3 0 4
Moore Charles Hayes Doty Greene Fernandes Buck Gardler Dixon Faris McLaren	31 33 30 33 31 2 1 3 17 9	8-18 9-12 0-4 3-9 5-11 0-0 0-0 0-1 0-1 0-1 0-0	1-7 0-0 1-7 0-0 0-0 0-0 0-1 0-1 0-1	3-4 5-5 0-0 0-0 3-4 0-0 0-0 0-0 3-4 0-0	11 13 2 4 4 0 0 1 5 0 4	3 1 8 1 2 0 0 0 3 0	1 3 2 0 3 0 0 0 0 1 2	20 23 0 7 13 0 0 0 3 0
Moore Charles Hayes Doty Greene Fernandes Buck Gardler Dixon Faris McLaren Team	31 33 30 33 31 2 1 3 17 9 10 200	8-18 9-12 0-4 3-9 5-11 0-0 0-0 0-1 0-1 0-1 0-0 2-4	1-7 0-0 0-2 1-7 0-0 0-0 0-0 0-1 0-1 0-1 0-0 0-0 2-18	3-4 5-5 0-0 3-4 0-0 0-0 0-0 3-4 0-0 0-0	11 13 2 4 4 0 0 1 5 0 4 1	3 1 8 1 2 0 0 3 0 1	1 3 2 0 3 0 0 0 0 1 2	20 23 0 7 13 0 0 3 0 4

FG Pct: Notre Dame 26.9, Connecticut 45.0. 3-PT FG Pct: Notre Dame 15.8, Connecticut 11.1. FT Pct: Notre Dame 58.3, Connecticut 82.4. Turnovers: Notre Dame 19, Connecticut 18. Blocked Shots: Notre Dame 1, Connecticut 7 (Moore, Hayes 2). Steals: Notre Dame 13 (Diggins 5), Connecticut 9 (Hayes, Greene 3). Attendance: 10,167 (capacity).

NOTES: Notre Dame sees its 15-game winning streak snapped. ending the third-longest string in school history (tied with a similar run in 1990-91) and the second-longest streak to start a season in program annals (the 2000-01 club was the last to have success strings of a longer length, opening 23-0) ... the Fighting Irish suffer their first road loss since last year's 76-66 loss at Connecticut, and fall to 23-10 on the road in the past two-plus seasons (2007-08 to present) ... entering the game, Notre Dame had not trailed by more than 10 points (23-13 at Purdue on Jan. 4) at any time all season ... the Fighting Irish were held to 46 points, their lowest scoring total since Jan. 24, Were held to 4b points, their lowest scoring total since Jan. 24, 2006 (a 69-43 loss at #10/9 Rutgers) ... Notre Dame also shot a season-low .269 from the field ... the Fighting Irish trailed at halftime for only the second time all year (also at Purdue on Jan. 4) ... Notre Dame posted double-digit steals for the 11th time this season ... the Fighting Irish collected at least 20 offensive rebounds for the fourth time this year ... Notre Dame drops to 2-14 all-time against top-ranked opponents ... the Fighting Irish europe d 20 is the origin a prior against the time against top and the second time against top and the second time against top and the second time against top the second time against top agains now are 4-23 in the series against Connecticut, with a 1-12 series record on the road ... junior forward Devereaux Peters became the seventh different leading scorer for Notre Dame this season, and the seventh different scoring leader in the past nine games ... Peters tallied a season-high 12 points (her best output since Nov, 16, 2008, when she also scored 12 at #24/22 LSU in the State Farm Tip-Off Classic) and tied her season best with eight rebounds ... Peters' six field goals made also tied her career high that she set three times before (most recently in the LSU game last year) ... senior guard/tri-captain Ashley Barlow moved into a tie for 14th place on the Notre Dame career scoring list with 1,290 points, matching Megan Duffy's total from 2002-06 ... fifth-year senior guard/tri-captain Lindsay Schrader rose to 16th place on the Fighting Irish career scoring chart with 1,236 points, passing Mary Beth Schueth, who scored 1,233 points, passing freshman guard Skylar Diggins recorded a career-high five steals, after notching four on two other occasions this season (most recently vs. South Carolina on Nov. 27 at the Paradise Jam in the U.S. Virgin Islands).



#4/5 Notre Dame 78, Louisville 60 January 19, 2010 Freedom Hall (Louisville, Ky.)

Notre Dam	ne (78	3)						
Player	min	fg-a	3fg-a	ft-a	reb	ast	pf	tp
Bruszewski	25	2-6	0-0	1-2	6	7	4	5
Diggins	30	8-13	2-4	2-2	3	2	3	20
Barlow	33	6-13	2-8	4-4	7	3	2	18
Lechlitner	35	6-9	2-2	0-0	0	2	0	14
Schrader	32	5-6	0-0	2-3	10	2	0	12
Peters	15	2-5	0-0	2-2	5	0	4	6
Turner	0+	0-0	0-0	0-0	0	0	0	0
Novosel	18	0-3	0-1	3-4	2	0	2	3
Mallory	8	0-1	0-0	0-0	0	1	3	0
Christiansen	0+	0-1	0-0	0-0	0	0	0	0
Williamson	4	0-1	0-0	0-0	0	0	0	0
Team					0			
Totals	200	29-58	6-15	14-17	33	17	18	78
Louisville	(60)							
Player	min	fg-a	3fg-a	ft-a	reb	ast	pf	tp

Player	min	fg-a	3fg-a	ft-a	reb	ast	pf	tp
Rainey	26	2-3	0-0	0-0	4	0	3	4
Reid	38	8-16	0-0	7-10	9	0	2	23
Hines	39	4-8	0-0	2-2	6	4	4	10
Harper	29	1-4	0-1	0-0	0	3	5	2
Burke	38	6-14	3-5	1-2	5	2	1	16
Rucker	11	1-3	0-0	0-0	1	0	2	2
Burton	14	1-2	0-0	1-2	1	0	1	3
Story	1	0-0	0-0	0-0	1	0	0	0
Taylor	4	0-1	0-1	0-1	0	0	1	0
Team					2			
Totals	200	23-51	3-7	11-17	29	9	19	60
Notre Dame Louisville	•	37 41 37 23		78 60				

FGPct: Notre Dame 50.0, Louisville 45.1.3-PT FGPct: Notre Dame 40.0, Louisville 42.9. FT Pct: Notre Dame 82.4, Louisville 64.7. Turnovers: Notre Dame 15, Louisville 20. Blocked Shots: Notre Dame 3, Louisville 0. Steals: Notre Dame 7 (Peters 2), Louisville 3 (Burton 2). Attendance: 6,324.

NOTES: Notre Dame head coach Muffet McGraw becomes the 19th NCAA Division I coach to record 600 career wins, and ties former Saint Peter's coach Mike Granelli for 10th on the list of fastest D-I coaches to 600 victories (both McGraw and Granelli for 600-239 (.715) in her 28th season as a collegiate coach, including a 512-198 (.721) record in 23 years at Notre Dame ... the Fighting Irish now are 53-14 (.791) in "bounce back" games (first after a double-digit loss) since joining the BIG EAST Conference in 1995-96, with a 78-31 (.716) record in "bounce back" games (lirst salt-time series with Louisville at 4-4, while earning its third win in four tries at Louisville at 4-9, while earning its third win in four tries at Louisville at 4-9, while earning its third win in four tries at Louisville at 4-9, while earning its third win in four tries at Louisville at 4-9, while earning its third win in four tries at Louisville at 4-1, while earning its third win in four tries at Louisville at 4-2, while earning its the largest by either team in the series (previous: 69-54 ND win at Louisville on Feb. 21, 1994), with the four prior BIG EAST matchups all decided by 10 points or fewer ... Notre Dame improves to 24-10 (.706) on the road during the past two-plus seasons (since the start of the 2007-08 campaign), including a 4-1 record this year ... the Fighting Irish forced at least 20 opponent turnovers for the 14th time in 17 games this season ... Notre Dame trailed by 12 points in the first half (33-21) before coming back for the victory, the second double-digit rally for the Fighting Irish this season (frailed by 12 points in the first half (33-21) before coming back for the sixth time this year ... the Fighting Irish posted at least four double-figure scores in a game for the ninth time this season (9-0 record) ... Freshman guard Skylar Diggins registers her second 20-point game of the year, having tossed in a career-high 21 points against #23/24 San Diego State on Nov. 26 at the Paradise Jam in the U.S. Virgin Islands (i

Diego State on Nov. 26 at the Paradise Jam in the U.S. Virgin Islands (ironically, that was the day McGraw earned her 500th win at Notre Dame) ... fifth-year senior guard Lindsay Schrader logs her fourth double-double of the season, and 15th of her career career rebounds list with 730 boards, matching Krissi Davis' output from 1987-91 ... junior forward Becca Bruszewski dished out a career-high seven assists, two more than her previous best set on Dec. 8 vs. IPFW ... Bruszewski also earned her first career "5-5-5" game with five points, six rebounds and seven assists ... Bruszewski is the seventh different Fighting Irish player to lead the team in assists in a game this season ... senior guard/tri-captain Ashley Barlow takes over sole possession of 14th place on Notre Dame's career scoring list with 1,308 points, passing Megan Duffy (1,290 from 2002-06).



#4/5 Notre Dame 64, #16/11 West Virginia 66 January 24, 2010 Purcell Pavilion (Notre Dame, Ind.)

West Virginia (66)

westwirg	iiiia (C	,0,						
Player	min	fg-a	3fg-a	ft-a	reb	ast	pf	tp
Ali	12	1-2	0-0	0-0	3	0	3	2
Bussie	26	3-8	0-0	3-5	4	0	5	9
Miles	36	4-12	1-2	0-0	1	9	5	9
Repella	40	9-17	5-7	1-2	7	2	4	24
Campbell	35	4-9	2-4	2-2	9	0	3	12
House	34	3-8	1-2	1-2	4	4	1	8
Richards	3	0-1	0-0	0-0	1	0	0	0
Burton	14	1-2	0-0	0-1	4	0	1	2
Team					1			
Totals	200	25-59	9-15	7-12	34	15	22	66

Notre Dame (74)

Player	min	fg-a	3fg-a	ft-a	reb	ast	pf	tp
Bruszewski	26	3-8	0-2	2-2	6	0	3	8
Diggins	30	6-13	1-2	2-5	3	3	3	15
Barlow	36	2-7	0-2	6-7	4	7	3	10
Lechlitner	31	4-12	2-5	2-2	1	2	1	12
Schrader	32	6-8	0-0	4-8	12	0	1	16
Peters	16	0-0	0-0	0-0	3	0	1	0
Novosel	11	3-4	0-0	2-2	2	1	0	8
Mallory	15	1-3	0-1	3-3	4	1	1	5
Williamson	3	0-0	0-0	0-0	0	0	0	0
Team					2			
Totals	200	25-55	3-12	21-29	37	14	13	74
West Virgin Notre Dame		42 24 31 43		66 74				

FG Pct: West Virginia 42.4, Notre Dame 45.5. <u>3-PT FG Pct</u>: West Virginia 60.0, Notre Dame 25.0. <u>FT Pct</u>: West Virginia 58.3, Notre Dame 72.4. <u>Turnovers</u>: West Virginia 20, Notre Dame 17. <u>Blocked Shots</u>: West Virginia 2, Notre Dame 2. <u>Steals</u>: West Virginia 13 (Bussie 5), Notre Dame 10 (Diggins, Barlow 4). <u>At-</u> tendance: 9,149 (*capacity*).

NOTES: Notre Dame and West Virginia came into the game as NOTES: Note Dame and west virginia came into the game as two of only seven teams in the country with one loss or fewer ... for the second consecutive season, the Fighting Irish have registered five wins over ranked opponents, their highest total since the 2004-05 season, when they had seven Top 25 victories ... WVU is the highest AP-ranked opponent (#16) Notre Dame has defeated since March 25, 2008, when the Fighting Irish downed #14 Oklohoma 709-75 in overtime in the second round of the defeated since March 25, 2006, when the righting instruction of the #14 Oklahoma, 79-75 in overtime in the second round of the NCAA Championship in West Lafayette, Ind. ... the Mountaineers are the highest ESPN/USA Today-ranked opponent (#11) Notre Dame has defeated since Dec. 6, 2006, when the Fighting Irish toppled ninth-ranked Purdue, 67-58 at Purcell Pavilion ... Notre Dame improves to 17-2 all-time against West Virginia, including a 10-0 record at Purcell Pavilion ... the past six series games all baye baen decided by 12 points or fewer with the past three all have been decided by 12 points or fewer, with the past three decided by single digits ... the Fighting Irish trailed at halftime for only the third time all season (also at Purdue and Connecticut) ... for the second consecutive game (and third time this year), Notre Dame rallied from a double-digit deficit to post a victory, coming back from a season-high 13-point deficit to win over WVU; the other double-digit comebacks were at Purdue (10 points) and at Louisville (12 points) ... Notre Dame forced 20+ turnovers for the 15th time in 18 games this season ... the Fighting Irish recorded double-digit steals for the 12th time this year ... Notre Dame is 10-0 this season when fielding at least four double-figure scorers ... the Fighting Irish registered a season-high five "old-fashioned" three-point plays in six opportunities ... Lindsay Schrader notched her second consecutive double-double, third in four games, fifth of the season and 16th of her career ... Schrader also jumped into a tie for eighth place on Notre Dame's career rebounding list with 742 boards, sharting that spot with Shari Matvey (1979-83) ... Ashley Barlow dished out a career-high seven assists, one on Feb. 24, 2009 vs. Syracuse) ... Barlow also moved into 13th place on the Notre Dame all-time scoring list with 1,318 career points, passing Margaret Nowlin, who scored 1,312 points from 1988-92 ... Barlow posted her 70th career double-digit scoring game, tying her for 10th place in school history with Matvey and Sheila McMillen (1995-99) ... Melissa Lechlitner celebrated her 22nd birthday by scoring in double figures for the sixth time in seven games ... Notre Dame welcomed its second sellout crowd of the season (also Vanderbilt on Dec. 31) and eighth in the program's history ... all the proceeds (gate receipts and net concessions revenue) from the game, as well as the previous day's home men's basketball contest vs. DePaul, were donated by the Notre Dame athletics department to assist with Haitian earthquake relief (the Notre Dame SAAC also collected donations in the stands during both games, with the overall final donation total for the weekend being more than \$250,000).







#3 Notre Dame 84, Providence 59 January 27, 2010 Purcell Pavilion (Notre Dame, Ind.)

Providenc	e (59)						
Player	min	fg-a	3fg-a	ft-a	reb	ast	pf	tp
Cournoyer	27	3-9	0-2	6-6	2	1	5	12
Marandola	27	6-10	2-4	4-4	6	1	4	18
Roberts	28	2-3	0-0	0-0	5	1	3	4
Hankins	26	5-9	0-0	0-0	2	0	3	10
Dorsey	9	1-5	0-2	0-0	2	1	3	2
McCabe	16	2-6	0-3	0-1	5	0	0	4
Hull	25	3-6	1-2	2-2	4	1	1	9
Hurd	8	0-1	0-1	0-0	1	1	1	0
Wells	12	0-3	0-2	0-0	2	1	0	0
Edwards	7	0-0	0-0	0-0	1	0	1	0
Clark	15	0-1	0-0	0-1	4	2	4	0
Team					1			
Totals	200	22-53	3-16	12-14	35	9	25	59

Notre Dame (84)

Player	min	fg	I-a	3fg-a	a ft-a	reb	ast	pf	tp
Bruszewski	20	4-	12	0-0	2-2	3	0	1	10
Diggins	28	4	-7	1-2	1-1	3	4	1	10
Barlow	22	3	-5	0-1	4-4	2	4	3	10
Lechlitner	29	3	-8	1-2	2-2	3	5	1	9
Schrader	24	6-	-11	0-0	2-3	9	3	1	14
Peters	18	4	-7	0-0	0-2	4	0	1	8
Turner	2	0	-0	0-0	0-0	0	1	0	0
Novosel	20	4	-7	1-1	3-6	4	5	1	12
Mallory	17	1	-4	1-2	0-0	1	1	3	3
Christiansen	2	0	-1	0-1	0-0	1	0	0	0
Williamson	18	3	-4	0-0	2-3	3	0	4	8
Team						4			
Totals	200	32	-66	4-9	16-23	37	23	16	84
Providence Notre Dame	•	22 35	37 49	Ξ	59 84				

FG Pct: Providence 41.5, Notre Dame 48.5. <u>3-PT FG Pct</u>: Providence 18.8, Notre Dame 44.4. <u>FT Pct</u>: Providence 85.7, Notre Dame 69.6. <u>Turnovers</u>: Providence 26, Notre Dame 17. <u>Blocked</u> Shots: Providence 6 (Clark 3), Notre Dame 1 <u>Steals</u>: Providence 7 (Hull 2), Notre Dame 11 (Diggins 3). <u>Attendance</u>: 7,708.

NOTES: Notre Dame improves to 18-0 all-time against Providence, including a 9-0 record against the Friars at Purcell Pavilion; PC and Cincinnati (5-0) are the two BIG EAST Conference programs the Fighting Irish have not lost to (with a minimum of five games played) ... Notre Dame has scored at least 80 points in 10 of the 18 series games with Providence, while holding the Friars to 60 points or fewer for the 12th time in the past 15 series games (after PC topped the 70-point mark in its first three matchups with the Fighting Irish in 1996 and 1997) ... Notre Dame has soon 15 of the 18 series games with Providence by double figures, including eight of nine in South Bend ... the Fighting Irish fielded at least five double-figure scorers for the third time this season, and first since Dec. 8 vs. IPFW ... Notre Dame has soon 15 of the 13th time this year ... sophomore guard Natalie Novosel tied her season high with 12 points, matching her output against Valparaiso (Dec. 12) and South Florida (Jan. 12) ... fifth-year senior guard/tri-captain Lindsay Schrader took over sole possession of eighth place on Notre Dame's career rebounding list with 751 boards, passing Shari Matvey (742 from 1979-83) ... Schrader also narrowly missed becoming the first Fighting Irish player in six years to record three consecutive double-doubles, a feat last pulled off by Jacqueline Batteast in the 2004 NCAA Championship (vs. Missouri State, Middle Tennessee and Penn State) ... senior guard/tri-captain Ashley Barlow notched her 71st career double-digit scoring game, moving all alone into 10th place on the Fighting Irish all-time list (Matvey and Sheila McMillen [1995-99] each had 70 double-figure scoring nights) ... senior guard/tri-captain Matiss Lechlither posted her 22nd career five-assist game (fifth this year) and jumped into ninth place on the Notre Dame career assist chart with 336 helpers, one more than former tearmmate Tulyah Gaines had from 2004-



#3 Notre Dame 74, Syracuse 73 January 30, 2010 Carrier Dome (Syracuse, N.Y.)

Notre Dan	ne (74	4)						
Player	min	fg-a	3fg-a	ft-a	reb	ast	pf	tp
Bruszewski	9	3-4	0-0	1-2	1	0	5	Ź
Diggins	31	8-18	4-9	1-2	6	6	3	21
Barlow	31	6-16	4-12	3-3	2	0	3	19
Lechlitner	33	1-7	0-2	0-0	3	5	4	2
Schrader	30	2-2	0-0	1-3	6	0	2	5
Peters	28	1-4	0-1	3-6	7	2	4	5
Novosel	6	0-2	0-0	0-0	0	2	2	0
Mallory	19	2-5	2-5	5-5	2	4	1	11
Williamson	13	1-4	0-0	2-2	3	0	3	4
Team					4			
Totals	200	24-62	10-29	16-23	34	19	27	74

Syracuse (73)

Syracuse (13)								
Player	min	fg-a	3fg-a	ft-a	reb	ast	pf	tp
Murray	20	5-6	0-0	2-5	6	0	2	12
Ward	19	5-9	0-0	6-9	7	0	4	16
Michael	28	4-13	0-3	3-6	9	0	5	11
Harris	29	1-2	1-2	2-2	3	5	3	5
Morrow	34	5-12	0-4	4-6	7	2	0	14
Williams	0+	0-0	0-0	0-0	0	0	0	0
Hall	17	1-5	1-2	3-4	5	1	2	6
Berry	8	2-2	0-0	1-1	2	0	0	5
Ash	16	1-4	0-0	0-0	2	1	0	2
Alexander	14	0-2	0-0	2-4	3	1	1	2
Tyson-Thoma	as 15	0-1	0-1	0-0	2	3	2	0
Téam					3			
Totals	200	24-56	2-12	23-37	49	13	19	73
Notre Dam Syracuse		53 21 39 34		74 73				

FGPct: Notre Dame 38.7, Syracuse 42.9. <u>3-PTFGPct</u>: Notre Dame 34.5, Syracuse 16.7. FT Pctt: Notre Dame 69.6, Syracuse 62.2. Turnovers: Notre Dame 18, Syracuse 25. <u>Blocked Shots</u>: Notre Dame 3 (Williamson 2), Syracuse 1. <u>Steals</u>: Notre Dame 17 (Diggins, Peters 4), Syracuse 8 (Harris, Morrow 2). <u>Attendance</u>: 3,436.

NOTES: Notre Dame wins its 10th consecutive game in the series and improves to 23-2 all-time against Syracuse (11-1 on the road, 11-game road win streak) ... the 23 series wins vs. Syracuse tie for the second-most all-time against one opponent (also George-town and Valparaiso), trailing only the 28 wins registered against Marquette ... five of past six series games with Syracuse have been decided by 13 points or fewer, including four at SU ... the Fighting Irish rise to 47-4 (322) all-time against New York schools, Including a 19.2 (967) meand on the second including an 18-3 (.857) record on the road ... Notre Dame moves to 25-10 (.714) on the road in the past two-plus seasons (since the start of the 2007-08 campaign), including a 5-1 record this year ... the Fighting Irish had three double-digit scorers for the 16th time The righting insh had three double-digit scores for the fort time this season (16-0 record) ... Notre Dame canned a season-high 10 three-pointers, the most for the Fighting Irish in a single game since March 3, 2002, when they also made 10 treys in an 84-79 loss to Syracuse in the BIG EAST Championship quarterfinals at Piscataway, N.J. ... Notre Dame's 53 first-half points were its highest output in the opening 20 minutes since Dec. 8 vs. IPFW, when the Fighting Irish tallied 55 points in a 96-60 win at Purcell Pavilion ... Notre Dame forced at least 25 opponent turnovers for the ninth time this season, and second time in as many games ... the Fighting Irish logged double-digit steals for the 14th time in 20 games this season, topping the 15-steal mark for the seventh time (first since Jan. 9 when they had 19 thefts vs. Villanova at Purcell Pavilion) ... for the sixth time in the past seven games vs. Syracuse a Notre Dame player tied or set a new career high as freshman guard Skylar Diggins matched her season best with 21 points ... Diggins also set new personal highs with six assists (previous high was five on two occasins, the last on Dec. 20 vs. Charlotte) and four three-pointers (tying her production vs. #20/17 Oklahoma on Nov. 28 at the Paradise Jam in the U.S. Virgin Islands) ... Diggins notched her third "5-5-5" game of the season, tying junior guard Brittany Mallory for team-high honors this season ... senior guard/tri-captain Ashley Barlow matched her season best with 19 points (also vs. Charlotte on Dec. 20) and tied her career high with four three-pointers (first set on Feb. 22, 2009 at Connecticut) Barlow also converted the third four-point play of her career (all in the past season and a half) with 8.4 seconds left in the first half: it's the second four-pointer of the year for the Fighting Irish, who got an unconventional four-point play from junior forward Becca Bruszewski on Dec. 8 vs. IPFW (Bruszewski made a breakaway Jayup and was intentionally fouled, making both free throws) ... Mallory chalked up her sixth double-digit scoring game of the year and first since Dec. 29 at UCF (16 points) ... junior forward Devereaux Peters tallied a season-high four steals.



Totals

Rutgers

Notre Dame

31 44

23 40

[]]]!{][]!

#3 Notre Dame 75, Rutgers 63 February 1, 2010 Louis Brown Ath. Ctr. (Piscataway, N.J.)

Notre Dame (75)								
Player	min	fg-a	3fg-a	ft-a	reb	ast	pf	tp
Bruszewski	20	6-10	1-2	0-0	2	0	4	13
Diggins	36	5-14	0-2	4-6	4	1	3	14
Barlow	30	2-5	2-2	3-4	4	2	2	9
Lechlitner	30	3-8	0-1	6-7	3	4	0	12
Schrader	29	2-4	0-0	6-8	9	0	3	10
Peters	19	3-6	0-0	5-6	5	0	3	11
Novosel	11	1-3	0-0	0-0	0	1	1	2
Mallory	16	0-5	0-2	0-0	4	1	1	0
Williamson	9	1-2	0-0	2-2	5	0	1	4
Team					2			
Totals	200	23-57	3-9	26-33	38	9	18	75
Rutgers (6	3)							
Player	min	fg-a	3fg-a	ft-a	reb	ast	pf	tp
McCurdy	30	5-7	0-0	4-5	6	0	2	14
Lee	25	4-6	0-0	3-3	10	0	4	11
Rushdan	36	7-16	0-1	2-4	8	7	5	16
Sykes	24	0-10	0-2	2-2	0	3	2	2
Ray	38	2-10	1-4	3-4	4	5	4	8
Wheeler	12	1-4	0-0	0-0	1	1	4	2
Speed	14	1-2	0-0	0-0	2	4	2	2
Junaid	11	4-7	0-0	0-0	2	0	2	8
Oliver	10	0-2	0-0	0-0	4	0	1	0
	10	0-2	0-0	0-0	7	0		U

FG Pct: Notre Dame 40.4, Rutgers 37.5. <u>3-PT FG Pct</u>: Notre Dame 33.3, Rutgers 14.3. <u>FT Pct</u>: Notre Dame 78.8, Rutgers 77.8. Turnovers: Notre Dame 18, Rutgers 22. <u>Blocked Shots</u>: Notre Dame 2, Rutgers 5 (Oliver 2). <u>Steals</u>: Notre Dame 10 (Diggins 4), Rutgers 11 (Ray 4). <u>Attendance</u>: 3,648.

200 24-64 1-7 14-18 44 20 26 63

75

63

NOTES: Notre Dame registers its 20th victory of the season, marking the program's 16th 20-win campaign in the past 17 seasons and 20th in the 23-year Muffet McGraw era (1987-88 to present) ... the Fighting Irish earn their 20th win in their 21 st game, with only the 2000-01 club getting to that milestone faster (that crew, which included current assistant coach Niele Ivey, did it in 20 games, as well as one calendar day earlier on Jan. 31, 2001, 20 games, as well as one calendar day earlier on Jan. 31, 2001, with a 64-44 home win over Providence) ... Notre Dame snaps a five-game series losing streak vs. Rutgers, collecting its first win over the Scarlet Knights since Jan. 23, 2005 (a 63-47 triumph at Purcell Pavilion) ... the Fighting Irish also break a four-game skid at the Louis Brown Athletic Center, earning their first victory over Rutgers in Piscataway since Feb. 16, 2002 (a 57-52 win) ... the 12-point margin of victory is Notre Dame's largest in its four parise wine at Putcers, with the other threa victorie all compares to review with the other threa victories all compares to the source of the source series wins at Rutgers, with the other three victories all coming by single digits ... Notre Dame's 75 points are the most it has scored against the Scarlet Knights since Feb. 19, 2000, when it logged against the Scarlet Knights since Feb. 19, 2000, when it logged for then-freshman guard Alicia Ratay's 7-for-7 effort from the three-point line, including two triples in the final 16 seconds of regulation that forced the OT period)... this marks the fourth time this season Notre Dame has played twice in a three-day span, with the Fighting Irish improving to 4-0 on the back half of these tight turnarounds (and 8-1 in such contests during the past two seasons) ... since the start of the 2007-08 season, Notre Dame season(s) ... since the start of the 2001 season, here season ... the is 26-10 (.722) on the road, with a 6-1 record this season ... the Fighting Irish open the month of February with a win, continuing a trend that has seen them go 82-23 (.781) in February games since joining the BIG EAST in 1995-96, and 130-38 (.774) in the month of February during the McGraw era ... Notre Dame forces at least 20 opponent turnovers for the 18th time this season, while notching double-digit steals for the 15th time ... the Fighting Irish have five double-figure scorers for the fourth time this season, and second in three games ... fifth-year senior guard/tri-captain Lindsay Schrader moves into 15th place on the Notre Dame career scoring list with 1,293 points, passing Megan Duffy (1,290 points from 2002-06) ... junior forward Devereaux Peters tallies bolits libra 2002-00 ... junior for ward boots and the second double-figure scoring game of the year, adding to her 12-point effort at top-ranked Connecticut on Jan. 16 ... junior forward Becca Bruszewski posts her eight double-digit scoring night of the season, and second in three games ... freshman guard Skylar Diggins notches a game-high four steals, giving her a team-high 51 thefts for the season and making her the seventh Notre Dame freshman in history to record 50 steals in her rookie campaign (current Fighting Irish senior guard/tri-captain Ashley Barlow was the most recent player to accomplish that feat with 63 steals in 2006-07).







Notre Dame

#3 Notre Dame 86, Pittsburgh 76 February 6, 2010 Purcell Pavilion (Notre Dame, Ind.)

Pittsburgh	ı (76)							
Player	min	fg-a	3fg-a	ft-a	reb	ast	pf	tp
Cole	23	5-5	0-0	2-2	7	0	4	12
Scott	26	2-11	1-2	0-0	1	4	4	5
Wilson	28	3-5	0-0	0-0	3	3	0	6
Harrison	35	8-17	3-8	1-4	4	4	4	20
Sims	28	4-8	1-2	4-4	5	5	1	13
Thomas	14	3-8	0-1	0-0	1	1	2	6
Ogoke	22	1-4	0-1	0-2	3	2	4	2
Nwude	24	5-8	0-0	2-3	5	0	2	12
Team					3			
Totals	200	31-66	5-14	9-15	32	19	21	76
Notre Dan Player	min	o) fg-a	3fg-a	ft-a	rah	aat		tn
Bruszewski			ulg-u	11-a	reb	ast	pf	ιp
	21	5-9	0-0	0-0	1	3	3	tp 10
Diggins	32	5-9 6-13	0-0 2-4	0-0 9-11	1 10	3 6	3 3	10 23
Diggins Barlow	32 25	5-9 6-13 2-5	0-0 2-4 1-4	0-0 9-11 0-0	1 10 5	3 6 2	3 3 0	10 23 5
Diggins Barlow Lechlitner	32 25 33	5-9 6-13 2-5 3-5	0-0 2-4 1-4 0-0	0-0 9-11 0-0 0-0	1 10 5 2	3 6 2 4	3 3 0 2	10 23 5 6
Diggins Barlow Lechlitner Schrader	32 25 33 30	5-9 6-13 2-5 3-5 7-11	0-0 2-4 1-4 0-0 0-0	0-0 9-11 0-0 0-0 4-6	1 10 5 2 6	3 6 2 4 4	3 3 0 2 2	10 23 5 6 18
Diggins Barlow Lechlitner Schrader Peters	32 25 33 30 10	5-9 6-13 2-5 3-5 7-11 1-2	0-0 2-4 1-4 0-0 0-0 0-0	0-0 9-11 0-0 0-0 4-6 4-4	1 10 5 2 6 5	3 6 2 4 4 0	3 3 0 2 2 1	10 23 5 6 18 6
Diggins Barlow Lechlitner Schrader Peters Novosel	32 25 33 30 10 16	5-9 6-13 2-5 3-5 7-11 1-2 3-4	0-0 2-4 1-4 0-0 0-0 0-0 0-0	0-0 9-11 0-0 0-0 4-6 4-4 0-0	1 5 2 6 5 0	3 6 2 4 4 0 3	3 3 0 2 2 1 1	10 23 5 6 18 6 6
Diggins Barlow Lechlitner Schrader Peters Novosel Mallory	32 25 33 30 10 16 14	5-9 6-13 2-5 3-5 7-11 1-2 3-4 2-6	0-0 2-4 1-4 0-0 0-0 0-0 0-0 0-3	0-0 9-11 0-0 0-0 4-6 4-4 0-0 2-4	1 5 2 6 5 0 3	3 6 2 4 4 0 3 2	3 3 0 2 2 1 1 0	10 23 5 6 18 6 6 6
Diggins Barlow Lechlitner Schrader Peters Novosel Mallory Williamson	32 25 33 30 10 16	5-9 6-13 2-5 3-5 7-11 1-2 3-4	0-0 2-4 1-4 0-0 0-0 0-0 0-0	0-0 9-11 0-0 0-0 4-6 4-4 0-0	1 10 5 2 6 5 0 3 3 3	3 6 2 4 4 0 3	3 3 0 2 2 1 1	10 23 5 6 18 6 6
Diggins Barlow Lechlitner Schrader Peters Novosel Mallory Williamson Team	32 25 33 30 10 16 14 19	5-9 6-13 2-5 3-5 7-11 1-2 3-4 2-6 2-6	0-0 2-4 1-4 0-0 0-0 0-0 0-0 0-3 0-0	0-0 9-11 0-0 4-6 4-4 0-0 2-4 2-4	1 10 5 2 6 5 0 3 3 3 3	3 6 2 4 0 3 2 1	3 3 0 2 2 1 1 0 0	10 23 5 6 18 6 6 6 6
Diggins Barlow Lechlitner Schrader Peters Novosel Mallory Williamson	32 25 33 30 10 16 14	5-9 6-13 2-5 3-5 7-11 1-2 3-4 2-6	0-0 2-4 1-4 0-0 0-0 0-0 0-0 0-3	0-0 9-11 0-0 0-0 4-6 4-4 0-0 2-4	1 10 5 2 6 5 0 3 3 3	3 6 2 4 4 0 3 2	3 3 0 2 2 1 1 0	10 23 5 6 18 6 6 6 6

FGPct: Pittsburgh 47.0, Notre Dame 50.8, <u>3-PTFGPct</u>: Pittsburgh 35.7, Notre Dame 27.3. <u>FT Pct</u>: Pittsburgh 60.0, Notre Dame 72.4. <u>Turnovers</u>: Pittsburgh 10, Notre Dame 9. <u>Blocked Shots</u>: Pittsburgh 6 (Nwude 3), Notre Dame 7 (Bruszewski, Diggins 2). <u>Steals</u>: Pittsburgh 9 (Scott, Harrison, Sims, Nwude 2), Notre Dame 6 (Barlow 2). <u>Attendance</u>: 9,149 (*capacity*).

45 41 - 86

NOTES: Notre Dame led wire-to-wire, the fifth time this season the Fighting Irish have led start to finish in a victory, and the first since Dec. 20, when they posted a 90-31 win over Charlotte at Purcell Pavilion ... Notre Dame improves to 18-3 all-time against Pittsburgh, including a 9-0 record at Purcell Pavilion ... this marks the ninth time in the past 11 series games that the margin of victory was 12 points or fewer ... the Fighting Irish logged their highest point total against the Panthers (86) since Feb. 17, 1996, when they earned an 89-51 win at Pittsburgh ... Notre Dame has scored at least 65 points in 19 of the 21 series games against Pittsburgh ... the Fighting Irish tied their season low by committing only nine turnovers, a mark they had reached twice before (Jan. 4 at Purcue and Jan. 9 at home vs. Villanova)... Notre Dame shot at least 50 percent from the field for the seventh time this season, and first since Jan. 19, when the Fighting Irish isolated at an even 50-percent clip in a 78-60 win at Louisville

... Notre Dame dished out 25 assists, matching its second-highest output of the season (also Dec. 8 vs. IPFW and Jan. 12 vs. South Florida, both at home) and topped only by a 31-assist night in the season opener on Nov. 15 vs. Arkansas-Pine Bluff (also at Purcell Pavilion) ... Notre Dame improves to 2-0 in February games this season and 83-23 (783) in February games since joining the BIG EAST Conference in 1995-96 (including a 47-5 February home record in that span) ... Skylar Diggins set or tied career highs for points (23, previous: 21 vs. San Diego State on Nov. 26 and at Syracuse on Jan. 30), rebounds (10, previous: 8 vs. Arkansas-Pine Bluff on Nov. 15), assists (6, previous: 6 at Syracuse on Jan. 30), and free throws made and attempted (9-11, previous: 8-10 vs. Iona on Nov. 22) ... Diggins also notched her first career double-double and is the third Notre Dame player with a double-double this season (Lindsay Schrader has five, while Becca Bruszewski has one) ... Diggins tallied her fourth "5-5-5" game of the season, taking over the team lead in that category from Brittany Mallory ... Schrader tied her season high with 18 points (previous: vs. #18/16 Vanderbilt on Dec. 31 and vs. South Florida on Jan. 12) and four assits (previous: vs. lona on Nov. 22 and at Purdue on Jan. 4) ... Erica Williamson grabbed three rebounds, giving her 501 career boards and making Notre Dame the second BIG EAST School (along with Connecticut) to have three active players logging 500 career rebounds (Schrader has 772, Ashley Barlow has 589) ... Notre Dame set a school record with its third sellout of the season, after having two sellouts each in 2000-01 and 2007-08; it's also the ninth sellout in program history, with seven of those nine sellouts and 15 of the top 20 crowds in Notre Dame history coming in the past five season ... with the sellout, the Fighting Irish have attracted more than 100,000 total fans (102,707) for the fourth consecutive season ... with the sellout, the fighting Irish have attracted more than 100,000 tota



#4/3 Notre Dame 66, Cincinnati 50 February 9, 2010 Fifth Third Arena (Cincinnati, Ohio)

Notre Dame (66)								
Player	min	fg-a	3fg-a	ft-a	reb	ast	pf	tp
Bruszewski	30	7-11	0-1	0-0	8	4	2	14
Diggins	28	4-7	1-1	0-0	4	2	3	9
Barlow	31	3-7	1-2	4-4	3	0	2	11
Lechlitner	32	3-10	0-1	0-0	1	2	1	6
Schrader	25	7-14	0-0	2-3	4	0	0	16
Peters	11	2-4	0-0	0-0	2	0	3	4
Turner	1	0-0	0-0	0-0	0	0	0	0
Novosel	13	1-4	0-1	1-2	3	1	1	3
Mallory	20	0-5	0-2	2-2	8	3	2	2
Christiansen	1	0-0	0-0	0-0	0	0	0	0
Williamson	8	0-0	0-0	1-2	1	2	1	1
Team					1			
Totals	200	27-62	2-8	10-13	35	14	15	66
Cincinnati	(50)							

Oniciniau	(00)							
Player	min	fg-a	3fg-a	ft-a	reb	ast	pf	tp
Schuster	25	1-5	0-0	0-0	4	0	1	Ż
Jones	37	1-5	0-0	1-2	7	0	1	3
Ulis	36	5-10	2-2	1-3	1	0	0	13
Roudebush	37	6-13	0-2	5-6	4	1	2	17
Jacobs	34	4-7	1-3	0-0	7	2	2	9
Sanders	7	0-2	0-0	0-0	2	1	1	0
Daniel	18	2-3	0-0	0-0	3	0	3	4
Stevens	6	1-3	0-0	0-0	0	1	1	2
Team					4			
Totals	200	20-48	3-7	7-11	32	5	11	50
Notre Dame Cincinnati	-	32 34 18 32	-	66 50				

FG Pct: Notre Dame 43.5, Cincinnati 41.7. <u>3-PT FG Pct</u>: Notre Dame 25.0, Cincinnati 42.9. FT Pct: Notre Dame 76.9, Cincinnati 63.6. Turnovers: Notre Dame 13, Cincinnati 23. <u>Blocked Shots</u>: Notre Dame 2, Cincinnati 2. <u>Steals</u>: Notre Dame 11 (Barlow, Schrader 3), Cincinnati 5 (Ulis 2). <u>Attendance</u>: 472.

NOTES: Notre Dame improves to 6-0 all-time against Cincinnati NOTES: Notre Dame improves to 6-0 all-time against Cincinnati, with the Bearcats and Providence (18-0) remaining the two BIG EAST Conference teams the Fighting Irish have never lost to; in a strange twist, the final score was the same as last year's result at Purcell Pavilion ... Notre Dame is now 71-16 (.816) against Ohio schools, stretching its current winning streak against the Buckeye State to 16 games (dating back to March 1993) while going to 31-7 (.816) on the road against the state of Ohio, and 16-2 (.889) all times in the aith of Cincinneti all-time in the city of Cincinnati ... the Fighting Jirsh rise to 3-0 in the month of February and 84-23 (.785) in February games since joining the BIG EAST in 1995-96 (132-38, .776 in the 23-year Muffet McGraw era) ... Notre Dame forced at least 20 opponent turnovers for the 19th time in 23 games this season ... the Fighting Irish logged double-digit steals for the 16th time this season ... Notre Dame now is 27-10 (.730) on the road since the start of the 2007-08 campaign ... Cincinnati's five assists were the second-fewest by a Notre Dame opponent this year, with Charlotte having four handouts in a 90-31 Fighting Irish win on Dec. 20 at Purcell Pavilion ... Notre Dame posted its second-best defensive outing of the BIG EAST season, allowing only 50 points (it yielded just 46 points to Villanova in the 81-46 conference opener on Jan. 9 at Purcell Pavilion) ... Cincinnati's 18 first-half points were the fewest allowed by Notre Dame in the opening 20 minutes since that Dec. 20 win over Charlotte, when the Fighting Irish gave up just 14 first-half points to the 49ers ... fifth-year senior guard Lindsay Schrader jumped up one spot on both the school's scoring and rebounding charts — she now is 14th all-time with 1,327 points rebounding charts — she now is 14th all-time with 1,327 points (passing Margaret Nowlin, who had 1,312 points from 1988-92) and seventh all-time with 776 rebounds (passing Sandy Botham, who grabbed 774 boards from 1984-88) ... Schrader also made her 114th career start, tying current Fighting Irish assistant coach Niele Ivey for seventh in school history (Ivey made 114 starts from 1996-2001) ... junior guard Brittany Mallory snared a career-high eight rebounds, one more than her previous best that she had but the the sevent for the sevent for the sevent sevent for the se set three times previously (the last coming on Nov. 28, 2009, vs. #20/17 Oklahoma at the Paradise Jam in the U.S. Virgin Islands) ... the weather-depleted crowd of 472 (affected by a significant snowstorm in the Cincinnati area) was the smallest to see a Notre Dame game (home, away or neutral) this season — the previous low had been 506 for the Thanksgiving Day (Nov. 26) 84-79 win over #23/24 San Diego State in the Paradise Jam, marking McGraw's 500th coaching victory at Notre Dame.



#4/3 Notre Dame 90, DePaul 66 February 14, 2010 Purcell Pavilion (Notre Dame, Ind.)

DePaul (6	6)							
Player	min	fg-a	3fg-a	ft-a	reb	ast	pf	tp
Hampton	37	10-18	1-1	7-9	8	1	3	28
Chester	32	6-10	0-0	3-5	6	1	4	15
Harry	27	1-5	0-0	0-0	8	2	0	2
Martin	19	0-2	0-0	1-2	2	2	1	1
Quigley	40	5-22	0-6	2-2	3	8	3	12
Pikes	7	0-1	0-1	0-0	0	0	1	0
Webb	3	0-1	0-1	0-0	2	0	2	0
Juergens	14	1-2	0-0	1-1	0	2	1	3
Mulchrone	9	1-1	1-1	0-0	1	0	2	3
Ortiz	12	1-3	0-1	0-0	3	2	0	2
Team					8			
Totals	200	25-65	2-11	14-19	41	18	17	66

Notre Dame (90)

Noue Dan	10 (0	9						
Player	min	fg-a	3fg-a	ft-a	reb	ast	pf	tp
Bruszewski	27	10-17	0-0	5-8	2	2	2	25
Diggins	28	6-12	1-3	5-6	3	3	3	18
Barlow	32	3-9	1-6	2-2	6	8	3	9
Lechlitner	29	3-6	1-2	2-2	4	2	1	9
Schrader	6	1-1	0-0	0-0	0	2	0	2
Peters	19	3-5	0-0	2-2	7	0	4	8
Turner	3	0-0	0-0	0-0	0	0	0	0
Novosel	17	4-6	0-0	0-0	3	3	1	8
Mallory	27	2-7	2-6	0-0	7	4	3	6
Christiansen	1	0-1	0-0	0-0	0	0	1	0
Williamson	11	1-3	0-0	3-4	3	0	1	5
Team					3			
Totals	200	33-67	5-17	19-24	38	24	19	90
DePaul Notre Dame	•	32 34 42 48		66 90				

FG Pct: DePaul 38.5, Notre Dame 49.3. <u>3-PT FG Pct</u>: DePaul 18.2, Notre Dame 29.4. <u>FT Pct</u>: DePaul 73.7, Notre Dame 79.2. <u>Turnovers</u>: DePaul 25, Notre Dame 15. <u>Blocked Shots</u>: DePaul 4, Notre Dame 2. <u>Steals</u>: DePaul 10 (Harry, Cuigley 3), Notre Dame 17 (Barlow, Mallory 5). <u>Attendance</u>: 9,149 (*capacity*).

NOTES: Notre Dame earns its fourth consecutive win over De-Paul, extending its series-long winning streak against the Blue Demons (the Fighting Irish had won three in a row vs. DePaul from 1985-86)... DePaul still leads the all-time series with Notre Dame, 18-15, although the Fighting Irish have a 9-6 edge at Purcell Pavilion ... Notre Dame's 90 points are the most they have scored against the Blue Demons in the 33-game series, topping the old mark of 87 points set on Jan. 16, 1995, in a 96-87 DePaul victory in Chicago ... in 12 of the past 14 series games, the winning team has scored at least 75 points ... Notre Dame matches the 2000-01 team for the best 24-game start in school history (that club opened at 23-0 before losing its 24th game, 54-53 at Rutgers) ... Notre Dame forces at least 20 opponent turnovers for the 20th time in 24 games this season, tallying at least 25 takeaways for the 10th time overall (and eighth time in 13 home games) ... the Fighting Irish log double-digit steals for the 17th time this season, topping the 15-steal threshold for the inith time ... Notre Dame harassed an opposing player (DePaul's Sam Quigley) into double-digit turnovers for the first time since Feb. 22, 2004, when #21/19 Miami (Fla.) had two players with at least 10 giveaways – Chaniva Broussard (13) and Yalonda McCormick(10)... Becca Bruszewski posted new career highs in scoring, field goals made and field goals attempted ... Bruszewski is the fourth Fighting Irish player to score 20 points in a game this season, joining Skylar Diggins, Melissa Lechlitner and Brittany Mallory ... Ashley Barlow dished out a career-high eight assists ... Barlow and Mallory both registered "5-5-5" games; it's the second time this season two Notre Dame player shavehad "5-5-5" outings in the same game, with Diggins and Mallory pulling off that feat in the season opener on Nv. 15 vs. Arkansas-Pine Bluff ... it was Barlow's bird "5-5-5" outing of the season (and the first "5-5-5-5" by a Notre Dame player this year), while Mallory ties Diggi

Darne altracted its Schoor-record fourin selidut of the season, as well as the 10th capacity crowd in program history. ... Notre Dame played on Valentine's Day for the seventh time, improving to 6-1 on Feb. 14 (first Valentine's game since 2004, an 81-51 home win over Providence) ... the Fighting Irish designated the game as its "Pink Zone" contest, with the players sporting special white and pink uniforms for the game, which was tailored to raise money and awareness for breast cancer research — Notre Dame raised more than \$40,000 in advance of the game, then added another \$30,000 in donations on game day.







#22/23 St. John's 76, #4/3 Notre Dame 71 February 16, 2010 Carnesecca Arena (Jamaica, N.Y.)

Notre Dame (71)									
Player	min	íg-a	3fg-a	ft-a	reb	ast	pf	tp	
Bruszewski	14	2-6	0-0	1-2	1	0	4	5	
Diggins	26	5-10	0-1	10-12	2	0	4	20	
Barlow	37	4-11	2-5	0-0	6	2	3	10	
Mallory	36	6-17	2-5	3-3	5	2	2	17	
Lechlitner	34	1-7	0-0	0-0	2	4	1	2	
Peters	28	3-9	0-0	3-3	14	2	4	9	
Turner	5	0-1	0-0	0-0	0	0	2	0	
Novosel	14	2-6	0-0	0-0	0	0	1	4	
Williamson	6	2-2	0-0	0-0	1	0	1	4	
Team					6				
Totals	200	25-69	4-11	17-20	37	10	22	71	
St. John's	St. John's (76)								

Player	min	fg-a	3fg-a	ft-a	reb	ast	pf	tp
Stevens	35	7-14	0-1	7-10	11	2	0	21
McCorvey	21	3-6	0-0	0-0	8	1	2	6
Lindsay	26	5-9	2-3	1-2	0	2	1	13
McKenith	38	2-5	0-0	1-2	7	7	3	5
Smith	35	6-16	1-2	10-12	10	3	2	10
McPherson	3	0-2	0-1	0-0	1	0	0	0
McManmon	21	2-2	2-2	0-0	2	0	2	6
Hart	21	1-4	0-0	0-0	2	0	3	2
Team					1			
Totals	200	26-58	5-9	19-26	42	15	13	76
Notre Dame St. John's		32 39 39 37		71 76				

FG Pct: Notre Dame 36.2, St. John's 44.8. **3-PT FG Pct:** Notre Dame 36.4, St. John's 55.6. FT Pct: Notre Dame 85.0, St. John's 73.1. Turnovers: Notre Dame 13, St. John's 17. Blocked Shots: Notre Dame 10 (Peters 6), St. John's 1. Steals: Notre Dame 11 (Barlow 6), St. John's 8 (McKenith 3). Attendance: 1,350.

NOTES: Notre Dame sees its eight-game winning streak come to an end, with both of its losses this season coming on the road to an end, with both of its losses this season coming on the road to ranked opponents. ... the Fighting Irish are 5-2 against Top 25 teams this season ... Notre Dame loses to a New York school for only the fifth time in 52 career games, with three of those five losses coming on the last three Fighting Irish visits to St. John's (2006, 2008, 2010)... five of the past seven series games between Notes Dere and St. John's both basis been desided by 10 seciets or Notre Dame and St. John's have been decided by 10 points or less ... Notre Dame faced a tight turnaround (one day off between games) for the 10th time in the past two seasons, including the fifth time this season; the Fighting Irish are 8-2 on the back half of these quick turnarounds, with a 4-1 record this year ... Notre Dame lost for the first time in 20 games this season when having three double-figure scorers ... the Fighting Irish drop to 27-11 on the road in the past two-plus seasons (since the start of 2007-08), with eight of the past nine road defeats for Notre Dame coming by 12 points or fewer (average margin of defeat of only 8.0 ppg.) ... Notre Dame registered double-d'ojit steal of omy d. b proj. blocked shots (also vs. #18/16 Vanderbilt on Dec. 31 at Purcell Pavilion) ... Notre Dame shot 85 percent (17-of-20) from the foul line, with two of the three misses coming with four-tenths of a second remaining ... freshman guard Skylar Diggins recorded her fifth 20-point game of the season, while setting new career highs for free throws made (10) and attempted (12)... Diggins is the first Fighting Irish player to make 10 foul shots in a game since March 25, 2008, when Charel Allen went 12-for-12 from the gift line in a 79-75 overtime win over #14/13 Oklahoma in Indegration of the NCAA Championship in West Largette, Ind. ... junior guard Brittany Mallory made her first start of the season (and fourth of her career), and responded with 17 points in a career-high 36 minutes ... junior forward Devereaux Peters flirted with a double-double, coming off the bench to tally nine points, a career-high 14 rebounds (previous: 12 vs. Connecticut on Jan. 27, 2008) and career-best six blocks (previous: 12 vs. Connecticut on Jan. 27, 2008) and career-best six blocks (previous: five vs. Miami-Ohio on Nov. 9, 2007) ... Peters' six blocks are the most by a Notre Dame player in a single game since Dec. 2, 2004, when Teresa Borton also had six blocks in an 82-73 overtime loss to #15 Michigan State at Purcell Pavilion ... senior guard/ tri-captain Ashley Barlow collected a season-high six steals (she had five on two occasions, most recently this past Sunday vs. DePaul at Purcell Pavilion) ... Barlow's six steals give her 63 thefts for the season, making her the third Notre Dame player ever to record 60+ steals in four consecutive seasons, joining Coquese Washington (1989-93) and current Fighting Irish assistant coach Niele Ivey (1997-2001) in that elite company... Barlow ties Diggins and Mallory for team-high honors with her fourth "5-5-5" game of the season, and her second in as many games ... Peters notched her third career "5-5-5" game, and first this season.





#14/12 Georgetown 76, #4/3 Notre Dame 66 February 20, 2010 McDonough Arena (Washington, D.C.)

Notre Dan	ne (66	5)						
Player	min	fg-a	3fg-a	ft-a	reb	ast	pf	tp
Bruszewski	13	2-2	0-0	0-0	0	0	3	4
Diggins	38	3-8	0-4	3-3	4	4	2	9
Barlow	35	7-13	5-9	2-2	8	3	2	21
Mallory	29	3-7	1-3	2-2	2	2	3	9
Lechlitner	31	4-9	1-3	2-2	3	3	5	11
Peters	17	1-3	0-0	0-0	0	1	4	2
Turner	2	0-0	0-0	0-0	0	0	0	0
Novosel	19	0-2	0-1	2-2	2	2	1	2
Williamson	16	3-3	0-0	2-4	4	0	2	8
Team					8			
Totals	200	23-47	7-20	13-15	31	15	22	66
Georgetov Player	min	fg-a	3fg-a	ft-a	reb	ast	pf	tp
			3fg-a					
Magee	35	7-16	0-0	3-5	7	0	2	17
Butler	7	1-1	0-0	0-0	2	0	4	2 1
McNutt	26	0-5	0-3	1-2	3	2	2	
Kirkland	4	0-0	0-0	0-0	1	0	0	0
Fuller	21	0-2	0-1	2-4	2	5	2	2
Wright	18	2-7	0-3	0-0	0	3	1	4
Crawford	30	4-8	0-0	10-11	6	2	0	18
McBride	8	2-3	0-0	2-2	1	0	1	6
Rodgers	35	9-16	3-5	3-4	6	0	1	24
Roche	16	1-5	0-2	0-0	1	1	1	2
					7			
Team								
Team Totals	200	26-63	3-14	21-28	36	13	14	76
		26-63 30 36		21-28 66	36	13	14	76

FG Pct: Notre Dame 48.9, Georgetown 41.3. <u>3-PT FG Pct</u>: Notre Dame 35.0, Georgetown 21.4. FT Pct: Notre Dame 86.7, Georgetown 75.0. <u>Turnovers</u>: Notre Dame 21, Georgetown 10. <u>Blocked Shots</u>: Notre Dame 4 (Barlow 2), Georgetown 3 (Magee 2). <u>Steals</u>: Notre Dame 6 (Barlow, Mallory 2), Georgetown 14 (MaGee, Crawford, Rodgers 2). <u>Attendance</u>: 2,417 (*capacity*).

NOTES: Notre Dame has its six-game series winning streak snapped, falling to 23-3 all-time against Georgetown (19-2 since joining the BIG EAST Conference in 1995-96 and 17-2 in the regular season) ... both Fighting Irish losses to Georgetown in BIG EAST play have come at McDonough Arena, where Notre Dame now is 9-2 all-time (other loss was 76-73 on Jan. 7, 2004) ... Georgetown to pped the 70-point mark against Notre Dame for only the fourth time in 26 series games, and second in BIG EAST action — the Hoyas are 3-1 against the Fighting Irish losses this season have come on the road at ranked opponents ... this was the eighth ranked opponent for the Fighting Irish this season (5-3 record), with six of those contests coming away from home (four on the road, two at neutral sites) ... nine of the past 10 Fighting Irish road losses have come by 12 points or fewer (8.2 ppg. margin of defeat in those nine games)... Notre Dame throw line (867, 13-15) ... for just the third time all season, Notre Dame committed more turnovers than it forced ... senior guard/tri-captain Ashley Barlow topped the 1,400-point mark for her career (1,412) and became the fifth Notre Dame blayer this season to record 20 points in a game (Barlow's 21 points were a season high)... Barlow also connected on a career-high five three-pointers, the most by a Fighting Irish player this season, and the most by a Notre Dame player on the road since Feb. 22, 2006, when Megan Duffy made five treys at West Virginia ... the season for exord (four home record (and capacity) crowd of 2,417, marking the sixth time this season the Fighting Irish have played before a sold-out crowd (four home sellouts, plus Jan. 16 sellout at Connecticu).

Head Coach Muffet McGraw

23rd season at ND (519-200, .722) • 28th season overall (607-241, .716)

"If we searched for an entire year, I don't think we would find anyone better suited for our program."

With those words, former Notre Dame athletics director **Gene Corrigan** announced the hiring of **Muffet McGraw** as the third head coach of the Irish women's basketball program on May 18, 1987. Corrigan may not have realized it at the time, but he also ushered in an era of unparalleled success in women's basketball at Notre Dame, brought to life on the shoulders of a 5-foot-6 dynamo who accepts nothing less than the very best from herself, her players and her program.

Ask anyone familiar with women's basketball about McGraw and her Notre Dame program and inevitably, you'll hear the same two words — consistency and excellence. And it's no wonder, when you consider what McGraw and the Irish have achieved in the past 22-plus years:

- The 2001 NCAA Championship, defeating Purdue in the title game, 68-66. McGraw is one of only eight active Division I coaches to guide her team to a national title.
- Two trips to the NCAA Final Four (1997 and 2001). McGraw is one of just 14 active Division I coaches to lead her team to multiple Final Four appearances.
- Seven NCAA Sweet 16 trips, all in the past 13 seasons (1997-2009). The Irish are one of only 11 programs in the nation that can make that claim.
- 20 seasons with 20-or-more victories, including 16 in the past 17 years (1993-2010). Notre Dame also has posted six 25win seasons and two 30-win campaigns in the past 13 years (1997-2009).
- 16 NCAA Tournament appearances, including a current string of 14 consecutive NCAA Tournament berths. During the present 14-year streak (1996-2009), Notre Dame has won at least one NCAA postseason game 12 times.
- 65 wins over ranked opponents, including 55 in the past 11plus seasons alone (1998-2010). In addition, 20 of those wins have come against top-10 opponents.
- 193 appearances in the Associated Press Top 25 poll, putting McGraw 13th among active Division I coaches and 22nd alltime on that list (through Feb. 15, 2010). Notre Dame also has spent 91 weeks ranked among the top 10 teams in the nation, all in the past 12-plus seasons (1997-2010).
- 11 top-four finishes in the BIG EAST Conference during Notre Dame's first 14 years in that league (1995-96 through 2008-09). The Irish also won a share of the 2001 BIG EAST regular-season title.
- 14 consecutive top-20 recruiting classes, dating to the incoming class of 1997. Notre Dame is one of just three programs in the nation that owns an active streak of that length.
- One of only four coaches in the 123-year history of Fighting Irish athletics to win 500 games at Notre Dame, joining fencing's Michael DeCicco and Yves Auriol, and baseball's Jake Kline.
- The winningest basketball coach (men's or women's) in school history, with noted men's skipper Richard "Digger" Phelps second on that list (393 wins).
- A perfect 100-percent graduation rate for all players entering the program since 1987 who have completed their athletic and academic eligibility at Notre Dame (a spotless 58-for-58 success rate, including current senior center **Erica Williamson**, who officially earned her diploma a full semester early on Jan. 3, 2010).

McGraw also ranks among the top 20 active NCAA Division I coaches with 607 career wins (reaching the 600-win milestone on Jan. 19, 2010, at Louisville in her 839th game, tying for 10th-fastest in Division I history) and a .716 all-time winning percentage.

Still, with all of those accomplishments in hand, McGraw has shown no signs of slowing down any time soon. In July 2008, the veteran head coach signed a contract extension that will keep her patrolling the Irish sidelines through the 2014-15 campaign.

"For more than 20 years, Muffet has led our program with integrity and passion, and, of course, to much success," said **Rev. John I. Jenkins, C.S.C.**, Notre Dame's president. "As we look forward to many more years together, I am confident that the excellence she has achieved on and off the court will continue."

Under McGraw's guidance, the past 14-plus seasons (1995-96 to 2009-10) have been the most successful in Notre Dame's history. The Irish have compiled an impressive 360-120 (.750) record, including a sparkling 186-59 (.759) regular-season mark in BIG EAST play, the second-best winning percentage in league history. Notre Dame also has averaged better than 24 victories per year during that span, with two 30-win seasons and six 25-win campaigns to its credit.

Success for McGraw also has meant coaching great players. During her illustrious career, the Notre Dame skipper has coached nine All-Americans, including 2001 consensus National Player of the Year **Ruth Riley**. She also has worked with five players who have been selected for USA Basketball National Teams, with those players going on to win a total of nine medals (highlighted by Riley's gold with the '04 U.S. Olympic Team). In addition, McGraw has coached 21 players who have earned all-conference recognition a total of 45 times, including 15 first-team picks who have been chosen a total of 26 times, and has helped shape several other national award winners, namely two Frances Pomeroy Naismith award recipients (**Niele Ivey** in 2001, **Megan Duffy** in 2006) and 2002 United States Basketball Writers Association (USBWA) National Freshman of the Year **Jacqueline Batteast**.

Another sign of McGraw's success has been her ability to prepare her players for the next level. No less than 18 Notre Dame cagers have gone on to play professionally (domestically or overseas), including nine who either have been drafted or signed as free agents with WNBA teams. The past nine years have seen the greatest influx of Irish talent into the WNBA, with seven Notre Dame players having been selected in the league's annual draft since 2001. Four of those players — Riley, Ivey, **Kelley Siemon** and **Ericka Haney** — were starters on the '01 Irish NCAA championship team, and five of the recent Irish WNBA draftees (Riley, Ivey, Batteast, Duffy and **Charel Allen**) earned All-America status during their careers at Notre Dame.

Dedicated to helping grow and further the sport in any way possible, McGraw has groomed 12 of her former players and/or assistant coaches who currently are serving as coaches at either the high school or college level. Of those dozen proteges, seven presently are Division I head coaches — 1988 Notre Dame graduate **Sandy Botham** (Wisconsin-Milwaukee), 1997 Notre Dame graduate and the school's all-time leading scorer **Beth (Morgan) Cunningham** (Virginia Commonwealth), **Bill Fennelly** (lowa State), **Kevin McGuff** (Xavier), **Carol Owens** (Northern Illinois), 1991 Notre Dame graduate **Coquese Washington** (Penn State) and most recently, 1994 Notre Dame graduate **Kristin** (**Knapp**) **Cole** (New Hampshire). McGuff, Owens and Washington comprised McGraw's assistant coaching staff on the 2001 Irish NCAA national championship squad, while McGuff and Owens also were on staff for Notre Dame's run to the 1997 NCAA Final Four.

A native of West Chester, Pa., McGraw received her bachelor's degree in sociology from Saint Joseph's University (Pa.) in 1977. Following graduation, she coached for two seasons at Philadelphia's Archbishop Carroll High School where she guided her teams to a 50-3 record. McGraw then played point guard for one year with the California Dreams, a team in the since-folded Women's Professional Basketball League (WBL). She returned to her alma mater in 1980, serving as an assistant coach under **Jim Foster** (now the head coach at Chio State). Two years later, McGraw was named head coach at Lehigh University, her teams finishing 88-41 (.683) during her five-year tenure.

In 1986, she was inducted into the SJU Women's Basketball Hall of Fame, followed by her enshrinement into the Philadelphia Big Five Women's Hall of Fame in 1989. In November 2002, McGraw's alma mater came calling once again, inducting her into the SJU Athletics Hall of Fame. McGraw also was named an honorary alumna by the Notre Dame Alumni Association in 1997 and received an honorary monogram from the Notre Dame Monogram Club that same year.

McGraw and her husband, **Matt**, celebrated their 32nd wedding anniversary in 2009 and make their home in Granger, Ind. They are the proud parents of 19-year-old son **Murphy**, who is a sophomore at Indiana University.



Consensus National Coach of the Year, 2001

Naismith National Coach of the Year Finalist, 1997, 1998, 2001, 2005

Conference Coach of the Year, 1983,

1988, 1991, 2001

NCAA National Champion, 2001

NCAA Final Four 1997, 2001

NCAA Tournament 1992, 1994, 1996-2009

NIT 1989, 1991, 1995

<u>NOTE</u>: McGraw's complete bio, including year-by-year records/ results can be found on 72-77 of this year's Notre Dame women's basketball media guide.

***1 Erica Solomon**

Forward • 6-2 • So.-1V • Charleston, W.Va. (Detroit (Mich.) Country Day School)

Did You Know?

- Nickname is "Rock" after her middle name (Raquel).
- Graduated from same high school that produced NBA standouts Chris Webber and Shane Battier, as well as former Irish All-America women's soccer player/current U.S. National Team member Kate (Sobrero) Markgraf, among others.
- One of seven Irish basketball players who also competed in another sport in high school — was a successful high jumper, setting school record in the event (5 ft., 6 in.).
- Ranks ninth in school history with 1.071 career blocks average.

2009-10 Highlights

- Collected four points, career-high-tying two assists and two steals in BIG EAST opener against Villanova.
- Played season-high 16 minutes against Charlotte, dropping in eight points.
- Turned in solid weekend at Paradise Jam, averaging 7.3 ppg. and 4.0 rpg. in three-game set.
- Tied career best with two assists, in addition to seven points, vs. #20/17 Oklahoma at Paradise Jam.
- Scored season-high nine points against South Carolina at Paradise Jam.
- Grabbed four rebounds in each of three games at Paradise Jam.
- Made season debut at #21 Michigan State after missing UAPB game with sprained ankle suffered in practice.

Solomon Game-by-Game

SOIOMON G a	ime-by	/-ua	me						
2009-10	MP FG	3FG	FT	O-R	Α	т	в	s	Pts
ArkPine Bluff	Did not p	lay (inju	ured)						
at Michigan St		0-0	0-0	1-2	0	1	1	0	2
lona	9 0-2	0-0	0-0	0-0	1	0	1	1	0
vs. San Diego St	12 1-7	0-0	4-7	3-4	1	0	1	1	6
vs. South Carolina	15 2-2	0-0	5-6	2-4	1	0	1	1	9
vs. Oklahoma		0-0	1-1	1-4	2	1	1	2	7
Eastern Michigan		0-0	0-0	0-0	0	2	1	0	0
IPFW									
Valparaiso									
Charlotte		0-1	2-2	0-0	1	3	0	0	8
at Central Florida		0-0	1-2	0-0	0	0	0	0	1
Vanderbilt		0-0	0-0	0-0	1	0	0	0	0
at Purdue		0-0	0-0	0-0	1	1	1	0	0
Villanova South Florida		0-0	0-0	0-0	2	1	0	2	4
at Connecticut									
at Louisville									
West Virginia									
Providence									
at Syracuse									
at Rutgers									
Pittsburgh	Did not p	lay							
at Cincinnati									
DePaul	Did not p	lay							
at St. John's									
at Georgetown	Did not p	lay							
Marquette									
at Seton Hall									
Connecticut									
* - game started									



Career Highs

Points 15 at Boston College (11/23/08)

Rebounds 10 at Villanova (1/24/09)

Assists

2, seven times (MR: vs. Villanova, 1/9/10)

Field Goals 6 at Pittsburgh (2/3/09)

Field Goal Attempts 11 at Pittsburgh (2/3/09)

3-Point Field Goals None

3-Point Field Goal Attempts 1 vs. Charlotte (12/20/09)

Free Throws 6, twice (MR: at EMU, 12/2/08)

Free Throw Attempts 10 at Eastern Michigan (12/2/08)

Steals 3 at Valparaiso (12/13/08)

Blocked Shots 4 at Eastern Michigan (12/2/08)

Minutes Played 24, twice (MR: at USF, 2/17/09)

Miscellaneous

Double-doubles0
Double-figure scoring games7
20-point games0
Double-figure rebound games1
5-block games0
5-steal games0

Solomon's Career Statistics — All Games

Season	GP-GS	MinAvg.	FG-FGA	Pct.	3FG-3FGA	Pct.	FT-FTA	Pct.	Off	Def	Reb	Avg.	PF-DQ	Α	т	в	S	Pts	Avg.
2008-09	31-0	512-16.5	66-154	.429	0-0	.000	53-86	.616	70	68	138	4.5	75-0	21	44	38	17	185	6.0
2009-10	11-0	107-9.7	12-31	.387	0-1	.000	13-19	.684	7	7	14	1.3	18-0	10	9	7	7	37	3.4
TOTALS	42-0	619-14.7	78-185	.422	0-1	.000	66-105	.629	77	75	152	3.6	93-0	31	53	45	24	222	5.3

Solomon's Career Statistics — BIG EAST Games

0010111				-			100												
Season	GP-GS	MinAvg.	FG-FGA	Pct.	3FG-3FGA	Pct.	FT-FTA	Pct.	Off	Def	Reb	Avg.	PF-DQ	Α	Т	в	S	Pts	Avg.
2008-09	16-0	260-16.3	33-73	.452	0-0	.000	18-35	.514	39	33	72	4.5	50-0	10	26	20	8	84	5.3
2009-10	1-0	10-10.0	2-4	.500	0-0	.000	0-0	.000	0	0	0	0.0	1-0	2	1	0	2	4	4.0
TOTALS	17-0	270-15.9	35-77	.455	0-0	.000	18-35	.514	39	33	72	4.2	51-0	12	27	20	10	88	5.2

***4 Skylar Diggins**

Guard • 5-9 • Fr.-HS • South Bend, Ind. (Washington HS)

Awards/Honors

- Preseason Naismith Trophy Watch List
- BIG EAST Preseason Freshman of the Year
- Paradise Jam Island Division MVP
- BIG EAST Freshman of the Week (Nov. 23, Jan. 11, Jan. 25, Feb. 8)
- BIG EAST Weekly Honor Roll (Nov. 30)

Did You Know?

- ♦ One of three McDonald's All-Americans (Peters, Schrader) and two former high school Miss Basketball selections (Schrader) on 2009-10 Irish roster.
- One of seven Irish basketball players who also competed in another sport in high school — was two-time all-conference selection in volleyball.
- Graduated sixth in her high school class (of 300 students) and has designs on a career as an orthopedic surgeon.
- Also a talented disc jockey, who often worked the tables during her spare time in high school.

2009-10 Highlights

- Leads team in scoring (14.1 ppg.), ranks second in assists (2.8 apg.), steals (2.3 spg.), and third in free throw percentage (.777) and three-point percentage (.363); also has team-high four "5-5-5" games ... started past 22 games after coming off bench in first four.
- Scored 18 of team-high 20 points (career-high 10-12 FT) in second half at #22/23 St. John's after being sidelined for final 12 minutes of first half with foul trouble.
- Turned in best all-around effort of season vs. Pittsburgh with season highs of 23 points, 10 rebounds and six assists (no turnovers) ... first career double-double and fourth "5-5-5" game.
- Had team-high 14 points and four steals in win at Rutgers, including pair of buckets in 12-3 run late in second half after RU has closed to within two points.
- Another stat sheet stuffer at Syracuse with game-high 21 points (4-9 3FG), six assists, six rebounds and game-high four steals, notching third "5-5-5" game of season ... scored 13 of 21 points in first 11 minutes, hitting four trevs.
- Had well-rounded night vs. Providence with 10 points (4-7 FG), four assists and game-high three steals.
- Scored 15 points and nabbed team-high four steals vs. #16/11 West Virginia, tallying eight of team's first 11 points, then seven in a 2:06 span during second-half rally.
- Powered second-half surge for Irish at Louisville, scoring 15 of team-high 20 points (on 6-7 FG) in final 20 minutes.
- Had career-high five steals at #1 Connecticut.
- Registered 14 points and four rebounds in win over USF.
 Had sharp BIG EAST debut vs. Villanova with game-high 18 points (7-9 FG, 1-1 3FG, 3-3 FT).
- Chalked up 15 points, four assists and two steals at Purdue ... had six points, steal and assist in 12-2 run bridging halftime to help Irish wipe out early 10-point deficit.
- Collected 15 points, seven rebounds (five offensive) and four assists against #18/16 Vanderbilt.
- Tallied 12 points and four rebounds in win at UCF.

Diggins Game-by-Game

Digginis danie	- U Y -	uai							
2009-10MP	FG	3FG	FT	O-R	Α	т	в	s	Pts
ArkPine Bluff23	6-10	1-2	1-3	4-8	5	4	0	4	14
at Michigan St25	1-6	0-1	7-8	0-1	2	3	1	1	9
lona25	4-12	1-3	8-10	0-4	3	1	0	2	17
vs. San Diego St29	9-16	2-4	1-3	0-6	3	з	3	2	21
vs. South Carolina*27	6-11	0-1	0-0	2-4	2	1	0	4	12
vs. Oklahoma*32	6-12	4-6	0-0	0-4	4	4	0	1	16
Eastern Michigan*29	5-12	0-4	5-5	2-6	1	2	1	3	15
IPFW*25	4-8	1-1	0-0	1-3	0	з	0	2	9
Valparaiso*25	2-6	1-1	1-2	3-4	3	1	1	2	6
Charlotte*24	3-12	1-5	2-2	3-6	5	5	1	3	9
at Central Florida* 26	4-10	0-2	4-5	2-4	0	5	0	2	12
Vanderbilt*33	6-11	1-2	2-3	5-7	4	4	1	1	15
at Purdue*37	4-12	1-5	6-7	0-2	4	1	1	2	15
Villanova*27	7-9	1-1	3-3	1-2	2	3	0	2	18
South Florida*27	5-11	1-3	3-4	2-4	1	4	0	0	14
at Connecticut*	2-13	2-7	0-0	1-1	2	4	0	5	6
at Louisville*	8-13	2-4	2-2	2-3	2	3	1	0	20
West Virginia*	6-13	1-2	2-5	2-3	3	3	0	4	15
Providence*	4-7	1-2	1-1	0-3	4	3	1	3	10
at Syracuse*31	8-18	4-9	1-2	3-6	6	2	0	4	21
at Rutgers*36	5-14	0-2	4-6	0-4	1	1	0	4	14
Pittsburgh*32	6-13	2-4	9-11	4-10	6	0	2	1	23
at Cincinnati*28	4-7	1-1	0-0	2-4	2	3	0	1	9
DePaul*28	6-12	1-3	5-6	0-3	3	1	1	4	18
at St. John's*26	5-10	0-1	10-12	0-2	0	1	1	1	20
at Georgetown*38	3-8	0-4	3-3	1-4	4	3	0	1	9
Marquette									
at Seton Hall									

Connecticut
* - game started

- Packed stat sheet vs. Charlotte with nine points, six rebounds, five assists and three steals, her second "5-5-5" game of season.
- Shared team-high scoring honors vs. Eastern Michigan with 15 points, including go-ahead three-point play with 11:09 left and four key points in 8-0 run after final second-half media timeout.
- Named MVP of Paradise Jam Island Division after averaging 16.3 ppg., 4.7 rpg., 3.0 apg., with .538 FG% (21-39) and .545 3FG% (6-11) and leading Irish to three wins and tournament title.
- Scored 14 of team-high 16 points vs. #20/17 Oklahoma in first half, connecting on all four three-point attempts in the period (finished 4-6 on 3FG).
- Made first career start vs. South Carolina at Paradise Jam, tallying 12 points and four steals.
- Dropped in 21 points and added personal bests of nine FG and three blocks in win over #23/24 San Diego State at Paradise Jam.
 - Scored 17 points (season-high 8-10 FT) in win over Iona.
- Made college debut vs. Arkansas-Pine Bluff with 14 points (10 in the first half), eight rebounds, five assists and four steals (her first "5-5-5" game).



Career Highs

Points 23 vs. Pittsburgh (2/6/10)

Rebounds 10 vs. Pittsburgh (2/6/10)

Assists

6, twice (MR: vs. Pittsburgh, 2/6/10)

Field Goals 9 vs. San Diego St. (11/26/09)

Field Goal Attempts 18 at Syracuse (1/30/10)

3-Point Field Goals

4, twice (MR: at Syracuse, 1/30/10)

3-Point Field Goal Attempts 9 at Syracuse (1/30/10)

Free Throws 10 at St. John's (2/16/10)

Free Throw Attempts 12 at St. John's (2/16/10)

Steals

5 at Connecticut (1/16/10)

Blocked Shots 3 vs. San Diego St. (11/26/09)

Minutes Played 38 at Georgetown (2/20/10)

Miscellaneous

Double-doubles1
Double-figure scoring games .19
20-point games5
Double-figure rebound games1
5-assist games4
5-steal games1

Diggins' Career Statistics — All Games

Season	GP-GS	MinAvg.	FG-FGA	Pct.	3FG-3FGA	Pct.	FT-FTA	Pct.	Off	Def	Reb	Avg.	PF-DQ	Α	т	в	s	Pts	Avg.
2009-10	26-22	755-29.0	129-286	.451	29-80	.363	80-103	.777	40	68	108	4.2	63-0	72	68	15	59	367	14.1
TOTALS	26-22	755-29.0	129-286	.451	29-80	.363	80-103	.777	40	68	108	4.2	63-0	72	68	15	59	367	14.1

Diggins' Career Statistics — BIG EAST Games

2009-10 13-13 395-30.4 69-148 .466 16-43 .372 43-55 .782 18 31 49 3.8 34-0 36 31 6 30																			<u> </u>	
	s Avg.	Pts	S	в	т	Α	PF-DQ	Avg.	Reb	Def	Off	Pct.	FT-FTA	Pct.	3FG-3FGA	Pct.	FG-FGA	MinAvg.	GP-GS	Season
TOTALS 12-12 205-20 / 60-149 /66 16-/2 272 /2-55 792 19 21 /0 2.9 24.0 26 21 6 20	7 15.2	197	30	6	31	36	34-0	3.8	49	31	18	.782	43-55	.372	16-43	.466	69-148	395-30.4	13-13	2009-10
TOTALS 13-13 393-30.4 09-140 .400 10-43 .372 43-33 .762 16 31 49 3.6 34-0 30 31 0 30	7 15.2	197	30	6	31	36	34-0	3.8	49	31	18	.782	43-55	.372	16-43	.466	69-148	395-30.4	13-13	TOTALS

***12 Fraderica Miller**

Guard • 5-10 • So.-1V • Ellenwood, Ga. (The Marist School)

Did You Know?

- First name is pronounced "fruh-DARE-uh-kuh" ... ٠ nickname is "Fred".
- Among team's most improved players this sea-٠ son, having already met or exceeded last year's production in nearly all categories.
- Shot team-high .636 (7-11) from floor and started ٠ twice on Notre Dame's 2009 European tour, while also finishing third on squad in steals (2.7 spg.).
- Also strong in the classroom, earning dean's list ٠ honors in spring 2009 with 3.667 semester GPA (she is enrolled in Notre Dame's Mendoza College of Business but has not yet declared a major).
- One of seven Irish basketball players who also ٠ competed in another sport in high school ran track & field, competing primarily in sprints (100m/200m/400m).

2009-10 Highlights

- Underwent arthroscopic surgery Jan. 18 to repair meniscus injury in left knee - currently rehabilitating from surgery.
- Had two points (first two FT of season) and two ٠ steals in BIG EAST opener vs. Villanova.
- Drove baseline for pretty reverse layup during five ٠ minutes of action at Purdue.
- Had steal, assist and forced shot clock violation ٠ in lone minute late in first half of win over #18/16 Vanderbilt.
- Nabbed career-high five steals vs. Valparaiso, adding four points and four rebounds in 15 minutes.
- Made the most of her 16 minutes vs. IPFW with ٠ six points, six rebounds, two steals, and careerhigh-tying two assists and one block.
- Collected four rebounds and first career blocked ٠ shot vs. South Carolina at Paradise Jam.
- Provided spark off bench vs. Iona with two points ٠ and three steals in 11 minutes.
- Enjoyed finest night of her career in season opener ٠ vs. Arkansas-Pine Bluff, logging personal bests in points (11), rebounds (7), field goals madeattempted (5-8), free throws made (1) and minutes played (20) ... also was her first career double-digit scoring night (scored 17 points all of last year).

Miller's Career Statistics — All Games

Season	GP-GS	MinAvg.	FG-FGA	Pct.	3FG-3FGA	Pct.	FT-FTA	Pct.	Off	Def	Reb	Avg.	PF-DQ	Α	т	в	S	Pts	Avg.
2008-09	23-0	92-4.0	8-11	.727	0-0	.000	1-5	.200	6	7	13	0.6	25-0	8	5	0	15	17	0.7
2009-10	13-0	110-8.5	14-21	.667	0-0	.000	3-8	.375	15	13	28	2.2	13-0	9	16	2	15	31	2.4
TOTALS	36-0	202-5.6	22-32	.688	0-0	.000	4-13	.308	21	20	41	1.1	38-0	17	21	2	30	48	1.3

Miller's Career Statistics — BIG FAST Games

	3 UUI U		3403	DIU	LAUI UU	1163													
Season	GP-GS	MinAvg.	FG-FGA	Pct.	3FG-3FGA	Pct.	FT-FTA	Pct.	Off	Def	Reb	Avg.	PF-DQ	Α	Т	в	S	Pts	Avg.
2008-09	13-0	43-3.3	2-3	.667	0-0	.000	0-0	.000	2	4	6	0.5	10-0	5	2	0	7	4	0.3
2009-10	1-0	5-5.0	0-1	.000	0-0	.000	2-2	1.000	0	0	0	0.0	0-0	0	0	0	2	2	2.0
TOTALS	14-0	48-3.4	2-4	.500	0-0	.000	2-2	1.000	2	4	6	0.4	10-0	5	2	0	9	6	0.4

2009-10MP	FG	3FG	FT	O-R	Α	т	в	s
ArkPine Bluff20	5-8	0-0	1-2	3-7	2	з	0	0
t Michigan St1	0-0	0-0	0-0	0-0	0	0	0	0
ona 11	1-1	0-0	0-1	1-1	1	1	0	З
s. San Diego St3	0-0	0-0	0-0	0-0	0	0	0	0
s. South Carolina 8	0-1	0-0	0-0	2-4	0	2	1	C
s. OklahomaDi	d not p	olay						
astern Michigan2	0-1	0-0	0-0	1-2	0	1	0	0
FW16	3-4	0-0	0-0	3-6	2	2	1	2
alparaiso15	2-2	0-0	0-1	2-4	2	3	0	5
harlotte 13	1-1	0-0	0-0	2-2	1	2	0	1
t Central Florida 10	1-1	0-0	0-2	1-2	0	1	0	1
anderbilt1	0-0	0-0	0-0	0-0	1	0	0	1
t Purdue5	1-1	0-0	0-0	0-0	0	1	0	0
illanova5	0-1	0-0	2-2	0-0	0	0	0	2
outh FloridaDi	d not p	olay (inju	ired)					
t ConnecticutDi	d not p	olay (inju	ired)					
t LouisvilleDi	d not p	olay (inju	ired)					
Vest VirginiaDi	d not p	olay (inju	ired)					
ProvidenceDi	d not p	olay (inju	ired)					
t SyracuseDi	d not p	olay (inju	ired)					
at RutgersDi	d not p	olay (inju	ired)					
PittsburghDi	d not p	olay (inju	ired)					
at CincinnatiDi	d not p	olay (inju	ired)					
DePaulDi	d not p	olay (inju	ired)					
at St. John'sDi	d not p	olay (inju	ired)					
at GeorgetownDi	d not p	olay (inju	ired)					
Marquette			,					
at Seton Hall								
Connecticut								



Career Highs

Points 11 vs. Ark.-Pine Bluff (11/15/09)

Rebounds 7 vs. Ark.-Pine Bluff (11/15/09)

Acciete

2

2, five times (MR: vs. Valpo., 12/12/09)

Field Goals 5 vs. Ark.-Pine Bluff (11/15/09)

Field Goal Attempts 8 vs. Ark.-Pine Bluff (11/15/09)

3-Point Field Goals None

3-Point Field Goal Attempts None

Free Throws 2 vs. Villanova (1/9/10)

Free Throw Attempts 5 vs. Loyola-Chicago (12/20/08)

Steals 5 vs. Valparaiso (12/12/09)

Blocked Shots 1, twice (MR: vs. IPFW, 12/8/09)

Minutes Played 20 vs. Ark.-Pine Bluff (11/15/09)

Double-doubles	0
Double-figure scoring games .	1
20-point games	0
Double-figure assist games	0
5-assist games	0
5-steal games	1

***14 Devereaux Peters**

Forward • 6-2 • Jr.-1V • Chicago, III. (Fenwick HS)

Did You Know?

 First name is pronounced "DEV-er-OH" ... nickname is "Dev".

♦ Has a 77-inch (6-foot-5) wingspan that, if turned vertically, would be taller than any player on Irish roster (senior center Erica Williamson is 6-foot-4).

- Peters' alma mater, Fenwick High School in Oak Park, Ill., holds a special place in Notre Dame athletics history, having produced numerous Irish greats in several sports — the most notable is 1953 Heisman Trophy John Lattner.
- ♦ One of two Irish players who had an uncle play professional football — Peters' uncle, Tom Seabron, played linebacker at Michigan and was a fifth-round draft pick of the San Francisco 49ers in 1979; Ashley Barlow's uncle, Ron, was a fullback at Kansas State and was selected by the New York Jets in the 1965 American Football League redshirt draft.
- Has registered three career "5-5-5" games, including one this season (St. John's).
- Ranks third in school history with 1.69 career blocks average.

2009-10 Highlights

- Leads team in blocks (1.25 bpg.) and is second in rebounding (tied-5.4 rpg.).
- Delivered strong all-around game at #22/23 St. John's with nine points, and career highs/game bests of 14 rebounds and six blocks in season-high-tying 28 minutes ... was first "5-5-5" game of season (third of career).
- Fueled second-half surge vs. DePaul with six of eight points and all seven rebounds in final 20 minutes.
- Turned in efficient 10 minutes against Pittsburgh with six points and five rebounds.
- Scored 11 points and grabbed five rebounds at Rutgers; seven points (season-high 5-6 FT) and four rebounds came in final five minutes after RU came within two points.
- Played season-high 28 minutes at Syracuse, finishing with five points, team-high seven rebounds and season-best four steals.
- Offered boost off bench vs. Providence with eight points (4-7 FG) and four rebounds.
- ◆ Tallied six points, five rebounds and two steals in win at Louisville.
- Had best game since return from knee injury at #1 Connecticut, scoring team-high 12 points (6-11 FG) and grabbing eight rebounds.
- Played first BIG EAST game in 23 months vs. Villanova, finishing with six points, four rebounds and three steals.
- Packed stat sheet at Purdue with six points, game-high eight rebounds, three assists, two blocks and two steals ... also had defensive play of night, blocking Samantha Woods' game-tying three-point attempt in right corner with four seconds left.

Peters Game-by-Game

2009-10MP FG 3FG FT O-R A T B S Pts ArkPine BluffDid not play (injured)
Ark -Pine Bluff Did not play (injured)
at Michigan StDid not play (injured)
lonaDid not play (injured)
vs. San Diego St Did not play (injured)
vs. South Carolina Did not play (injured)
vs. OklahomaDid not play (injured)
Eastern MichiganDid not play (injured)
IPFWDid not play (injured)
ValparaisoDid not play (injured)
Charlotte Did not play (injured)
at Central Florida 10 1-2 0-0 0-0 1-2 0 1 2 1
Vanderbilt14 3-7 0-0 1-3 3-8 2 0 4 1
at Purdue19 2-13 0-0 2-2 4-8 3 1 2 2 6
Villanova20 3-7 0-0 0-0 0-4 1 1 0 3
South Florida
at Connecticut
at Louisville15 2-5 0-0 2-2 3-5 0 0 1 2 0
West Virginia
Providence
at Syracuse
at Rutgers19 3-6 0-0 5-6 2-5 0 1 0 0 1
Pittsburgh 10 1-2 0-0 4-4 0-5 0 0 1 1
at Cincinnati 11 2-4 0-0 0-0 1-2 0 0 1 0
DePaul19 3-5 0-0 2-2 2-7 0 2 0 0
at St. John's
at Georgetown
Marquette
at Seton Hall
Connecticut
* - game started
• Continued return from knee surgery with seven points, eigh
rebounds and four blocks in 14 minutes against #18/16
Vanderbilt.
◆ Made first appearance in 13 months at UCF, playing 10
minutes (two points, two rebounds, two blocked shots).
 Missed first 10 games of season while rehabilitating from

 Missed first 10 games of season while rehabilitating from two-part surgery (February/May 2009) to repair torn ACL in left knee suffered on Nov. 23, 2008 at Boston College.

Career Highs

Points 15 vs. Villanova (1/16/08)

Rebounds 14 at St. John's (2/16/10)

Assists

4 vs. Saint Francis-Pa. (12/29/07)

Field Goals 6, four times (MR: at UConn, 1/16/10)

Field Goal Attempts 15 at Maryland (11/16/07)

3-Point Field Goals None

3-Point Field Goal Attempts 1 at Syracuse (1/30/10)

Free Throws 8 at Richmond (1/2/08)

Free Throw Attempts 10 at Richmond (1/2/08)

Steals

7 vs. Villanova (1/16/08) Blocked Shots

6 at St. John's (2/16/10)

Minutes Played 34 at Maryland (11/16/07)

Miscellaneous

Double-doubles	1
Double-figure scoring games1	7
20-point games	0
Double-figure rebound games	2
5-block games	2
5-steal games	1

Peters' Career Statistics — All Games

Season	GP-GS	MinAvg.	FG-FGA	Pct.	3FG-3FGA	Pct.	FT-FTA	Pct.	Off	Def	Reb	Avg.	PF-DQ	Α	т	В	S	Pts	Avg.
2007-08	23-2	468-20.3	82-157	.522	0-0	.000	42-56	.750	57	72	129	5.6	78-5	23	40	45	39	206	9.0
2008-09	3-1	61-20.3	11-16	.688	0-0	.000	0-3	.000	3	10	13	4.3	6-0	5	4	6	5	22	7.3
2009-10	16-0	277-17.3	36-86	.419	0-1	.000	22-34	.647	31	55	86	5.4	47-0	13	17	20	17	94	5.9
TOTALS	42-3	806-19.2	129-259	.498	0-1	.000	64-93	.688	91	137	228	5.4	131-5	41	61	71	61	322	7.7
 _		.																	

Peters' Career Statistics — BIG EAST Games

1 61613	JULIC	u uluus	103			1163													
Season	GP-GS	MinAvg.	FG-FGA	Pct.	3FG-3FGA	Pct.	FT-FTA	Pct.	Off	Def	Reb	Avg.	PF-DQ	Α	Т	В	S	Pts	Avg.
2007-08	9-2	161-17.9	30-58	.517	0-0	.000	22-29	.759	18	34	52	5.8	37-4	8	15	13	16	82	9.1
2008-09		C	id not play	(injured	1)														
<u>2009-10</u>	13-0	234-18.0	30-64	.469	0-1	.000	19-29	.655	23	45	68	5.2	37-0	8	15	12	13	79	6.1
TOTALS	22-2	395-18.0	60-122	.492	0-1	.000	41-58	.707	41	79	120	5.5	74-4	16	30	25	29	161	7.3

***15 Kaila Turner**

Guard • 5-8 • Fr.-HS • Joliet, III. (Marian Catholic HS)

Did You Know?

 From the "if you can't beat 'em, join 'em" files, Turner's high school team advanced to the Illinois Class AA semifinals during her junior year (2007-08), only to be defeated by eventual champion Fenwick High School, which was led by her new Notre Dame teammate, junior forward Devereaux Peters (Turner's team came back to win the state third-place game).

2009-10 Highlights

- Saw five minutes of action at #22/23 St. John's.
- Returned to action at Cincinnati, entering game in final minute.
- Did not dress for Pittsburgh game due to sprained ankle suffered in practice earlier in week.
- Notched assist in final minutes vs. Providence.
- Hit jumper late in game at Connecticut.
- Tied career high with four rebounds in BIG EAST debut against Villanova.
- Had best day of her young career in most recent outing vs. Charlotte, posting career highs of 11 points (4-7 FG), four rebounds and five steals in 14 minutes.
- Played career-high 14 minutes vs. Valparaiso, scoring three points.
- Chalked up five points (first career 3FG and FTs), three assists and two rebounds vs. IPFW.
- Picked up assist and steal in closing minutes of win over South Carolina at Paradise Jam.
- Saw 12 minutes of action vs. Iona, collecting two points and an assist.
- Made college debut against Arkansas-Pine Bluff, knocking down a second-half jumper and dishing out a pair of assists in 11 minutes.

Turner Game-by-Game

Turner Game-b	y-(Game	e						
2009-10MP	FG	3FG	FT	O-R	Α	т	в	s	Pts
ArkPine Bluff 11 at Michigan StDid	1-2	0-1	0-0	0-1	2	2	0	0	2
lona12	1-4	0-2	0-0	0-1	1	1	0	0	2
vs. San Diego St Did									
vs. South Carolina 4	0-0	0-0	0-0	0-0	1	0	0	1	0
vs. OklahomaDid Eastern MichiganDid									
IPFW10	1-1	1-1	2-2	0-2	3	0	0	0	5
Valparaiso14	1-4	0-2	1-2	0-1	0	2	0	0	3
Charlotte	4-7	1-3	2-4	1-4	1	3	0	5	11
at Central Florida 11 VanderbiltDid	1-2	0-0 nlav	0-0	0-0	1	1	0	0	2
at PurdueDid									
Villanova8	1-6	0-3	0-0	0-4	1	0	0	1	2
South Florida1	0-0	0-0	0-0	0-0	0	0	0	0	0
at Connecticut2 at Louisville0+	1-1 0-0	0-0 0-0	0-0 0-0	0-0 0-0	0 0	0 0	0 0	0 0	2 0
West VirginiaDid			00	00	Ŭ	Ŭ	Ŭ	Ŭ	Ŭ
Providence2	0-0	0-0	0-0	0-0	1	0	0	0	0
at SyracuseDid									
at RutgersDid PittsburghDid			ured)						
at Cincinnati1	0-0	0-0	0-0	0-0	0	0	0	0	0
DePaul3	0-0	0-0	0-0	0-0	0	0	0	0	0
at St. John's5	0-1	0-0	0-0	0-0	0	1	0	0	0
at Georgetown2 Marquette	0-0	0-0	0-0	0-0	0	1	0	0	0
at Seton Hall									
Connecticut									
* - game started									



Career Highs

Points 11 vs. Charlotte (12/20/09)

Rebounds 4, twice (MR: vs. Villanova, 1/9/10)

Assists 3 vs. IPFW (12/8/09)

Field Goals 4 vs. Charlotte (12/20/09)

Field Goal Attempts 7 vs. Charlotte (12/20/09)

3-Point Field Goals 1, twice (MR: vs. Charlotte, 12/20/09)

3-Point Field Goal Attempts 3, twice (MR: vs. Villanova, 1/9/10)

Free Throws 2, twice (MR: vs. Charlotte, 12/20/09)

Free Throw Attempts 4 vs. Charlotte (12/20/09)

Steals 5 vs. Charlotte (12/20/09)

Blocked Shots None

Minutes Played 14, twice (MR: vs. Charlotte, 12/20/09)

Miscellaneous

Double-doubles	.0
Double-figure scoring games	.1
20-point games	.0
Double-figure rebound games	.0
5-assist games	.0
5-steal games	.1

Turner's Career Statistics — All Games

Season	GP-GS	MinAvg.	FG-FGA	Pct.	3FG-3FGA	Pct.	FT-FTA	Pct.	Off	Def	Reb	Avg.	PF-DQ	Α	Т	в	S	Pts	Avg.
2009-10	16-0	100-6.3	11-28	.393	2-12	.167	5-8	.625	1	12	13	0.8	7-0	11	11	0	7	29	1.8
TOTALS	16-0	100-6.3	11-28	.393	2-12	.167	5-8	.625	1	12	13	0.8	7-0	11	11	0	7	29	1.8

Turner's C	Career S	Statistics —	BIG EAS	r Games

Internet	0.041	<u> </u>																	
Season	GP-GS	MinAvg.	FG-FGA	Pct.	3FG-3FGA	Pct.	FT-FTA	Pct.	Off	Def	Reb	Avg.	PF-DQ	Α	Т	в	S	Pts	Avg.
2009-10	9-0	24-2.7	2-8	.250	0-3	.000	0-0	.000	0	4	4	0.4	2-0	2	1	0	1	4	0.4
TOTALS	9-0	24-2.7	2-8	.250	0-3	.000	0-0	.000	0	4	4	0.4	2-0	2	1	0	1	4	0.4

***20 Ashley Barlow**

Guard • 5-9 • Sr.-3V • Indianapolis, Ind. (Pike HS)

Awards/Honors

- Midseason Wooden Award Top 20 List
- Preseason Naismith Trophy Watch List
- Preseason AP Honorable Mention All-American
 BIG EAST Preseason All-Conference Team
- BIG EAST Preseason All-Conference Team
 BIG EAST Weekly Honor Roll (Nov. 23, Dec. 21)

Did You Know?

- One of three returning team captains this year with Melissa Lechlitner and Lindsay Schrader.
- One of three players in school history with 60+ steals in four consecutive seasons, joining Coquese Washington (1989-93) and current assistant coach Niele Ivey (1997-2001).
- Joins former All-America teammate Charel Allen (2004-08) as only Notre Dame players ever to amass 1,000 points, 500 rebounds, 200 assists and 200 steals in their careers.
- ◆ Ranks among top 10 in school history for career threepointers (127 - 7th), three-point attempts (368 - 6th), free throws (341 - 6th), free throw attempts (424 - 7th), free throw percentage (.804 - 6th), steals (266 - 4th), steals per game (2.2 - 4th) and double-figure scoring games (75 - 10th) ... ranks 12th all-time at Notre Dame with 1,412 points.
- Has posted 11 career "5-5-5" games, including team-high four this season (lona, South Florida, DePaul, St. John's).
- Has missed only two games in college career (Dec. 2 & 7, 2008 vs. Eastern Michigan/Purdue due to concussion).

2009-10 Highlights

- Leads team in steals (2.5 spg.), second in scoring (11.7 ppg.), rebounding (tied-5.4 rpg.), three-point percentage (.369) and free throw percentage (.805), and third in assists (2.54 apg.).
- Notched team highs of 21 points (career-high 5-9 3FG) and eight rebounds with career-high-tying two blocks at #14/12 Georgetown.
- Turned in second consecutive "5-5-5" game with 10 points, six rebounds and career-high six steals (with career-best two blocks) in season-high 37 minutes at #22/23 St. John's.
- Did little bit of everything vs. DePaul with nine points, careerhigh eight assists, six rebounds and five steals.
- Buried clutch trey with 3:10 left at Rutgers, the dagger in a 12-3 second-half run after RU got within two points.
- Tied season high with 19 points at Syracuse, including game-winning three-pointer with 34.2 seconds left (careerhigh-tying fourth trey of game).
- Collected 10 points, seven assists and team-high four steals in win over #16/11 West Virginia; also scored five points in 10-1 game-clinching run during final 2:21.
- Amassed 18 points and seven rebounds at Louisville.
- Stuffed stat sheet against South Florida with nine points, season-high 11 rebounds and five assists.
- Had perfect shooting day in BIG EAST opener vs. Villanova with seven points (3-3 FG, 1-1 3FG) and three steals.

Barlow's Career Statistics — All Games

Dailov	<u>v 5 0a</u>	ICCI JLA	<u>ujuvj –</u>		uaines														
Season	GP-GS	MinAvg.	FG-FGA	Pct.	3FG-3FGA	Pct.	FT-FTA	Pct.	Off	Def	Reb	Avg.	PF-DQ	Α	Т	В	S	Pts	Avg.
2006-07	32-3	810-25.3	110-254	.433	19-58	.328	90-109	.826	79	94	173	5.4	80-3	61	70	3	63	329	10.3
2007-08	34-32	898-26.4	136-290	.469	27-89	.303	111-138	.804	64	95	159	4.7	86-2	64	60	2	68	410	12.1
2008-09	29-28	955-32.9	127-317	.401	40-110	.364	74-95	.779	50	90	140	4.8	51-0	80	75	3	70	368	12.7
2009-10	26-26	734-28.2	99-228	.434	41-111	.369	66-82	.805	54	86	140	5.4	43-0	66	48	6	65	305	11.7
TOTALS	121-89	3397-28.1	472-1089	.433	127-368	.345	341-424	.804	247	365	612	5.1	260-5	271	253	14	266	1412	11.7

Barlow's Career Statistics — BIG EAST Games


Dalluv	v 5 Uai	EEI JLAI	1131163 -	- DI	U EAJI U	ant	3												
Season	GP-GS	MinAvg.	FG-FGA	Pct.	3FG-3FGA	Pct.	FT-FTA	Pct.	Off	Def	Reb	Avg.	PF-DQ	Α	Т	В	S	Pts	Avg.
2006-07	16-2	408-25.5	62-137	.453	13-34	.382	35-49	.714	34	44	78	4.9	44-2	29	36	1	26	172	10.8
2007-08	16-14	433-27.1	55-133	.414	10-40	.250	55-69	.797	33	42	75	4.7	44-1	30	35	2	31	175	10.9
2008-09	16-16	533-33.3	67-172	.390	25-64	.391	48-64	.750	30	45	75	4.7	29-0	44	43	1	39	207	12.9
2009-10	13-13	399-30.7	48-114	.421	20-59	.339	32-36	.889	22	45	67	5.2	27-0	38	26	5	34	148	11.4
TOTALS	61-45	1773-29.1	232-556	.417	68-197	.345	170-218	.780	119	176	295	4.8	144-3	141	140	9	130	702	11.5

Barlow Game-by-Game

Barlow Game	-by-	Gam	Ie						
2009-10MP	FG	3FG	FT	O-R	Α	т	в	s	Pts
ArkPine Bluff* 16	5-8	2-3	3-3	3-5	2	4	0	2	15
at Michigan St.*34	4-10	3-5	7-10	1-7	2	1	0	2	18
lona*23	3-11	1-6	1-2	2-5	3	2	0	5	8
vs. San Diego St.*23	3-6	0-1	1-2	3-7	3	6	0	3	7
vs. South Carolina*29	5-12	2-6	2-4	4-6	4	0	0	0	14
vs. Oklahoma*30	4-8	1-3	3-3	2-6	0	1	0	3	12
Eastern Michigan* 27	1-5	1-3	2-2	0-5	3	1	0	4	5
IPFW*24	5-7	2-3	0-0	0-0	3	3	0	3	12
Valparaiso*21	2-6	2-4	5-8	1-6	3	1	0	3	11
Charlotte*21	7-12	3-4	2-3	5-8	1	1	0	1	19
at Central Florida* 22	5-10	1-4	4-4	2-2	1	1	0	2	15
Vanderbilt*32	3-10	1-4	1-1	4-8	2	0	1	2	8
at Purdue*33	4-9	2-6	3-4	5-8	1	1	0	1	13
Villanova*25	3-3	1-1	0-0	0-3	2	1	0	3	7
South Florida*32	3-7	0-1	3-4	4-11	5	2	1	2	9
at Connecticut* 30	4-13	1-6	1-2	1-6	0	3	0	2	10
at Louisville*33	6-13	2-8	4-4	2-7	3	2	0	1	18
West Virginia*	2-7	0-2	6-7	3-4	7	2	0	4	10
Providence*	3-5	0-1	4-4	1-2	4	1	0	2	10
at Syracuse*31	6-16	4-12	3-3	1-2	0	2	0	1	19
at Rutgers*30	2-5	2-2	3-4	2-4	2	2	0	1	9
Pittsburgh* 25	2-5	1-4	0-0	0-5	2	1	0	2	5
at Cincinnati*	3-7	1-2	4-4	2-3	0	1	0	3	11
DePaul*32	3-9	1-6	2-2	3-6	8	з	0	5	9
at St. John's*37	4-11	2-5	0-0	1-6	2	2	2	6	10
at Georgetown*35	7-13	5-9	2-2	2-8	3	4	2	2	21
Marquette									
at Seton Hall									
Connecticut									

* - game started

- Notched 13 points (including game-clinching foul shot with 2.6 ticks left) and game-high eight rebounds at Purdue.
- Logged 15 points at UCF, including pair of layups in 13-0 run at end of first half that sealed win.
- Set pace against Charlotte with game highs of 19 points (7-12 FG, 3-4 3FG) and eight rebounds.
- Tallied 11 points vs. Valparaiso, canning 100th career threepointer (8th player in ND history).
- Chalked up 12 points (5-7 FG, 2-3 3FG) in win over IPFW.
- Piled up 12 points, six rebounds and team-high three steals in win over #20/17 Oklahoma at Paradise Jam.
- ◆ Didn't miss a beat vs. South Carolina at Paradise Jam with 14 points and team bests of six rebounds and four assists (no turnovers) ... also collected milestone 500th rebound (see note in previous section) in 100th career game.
- Had seven points, team-high seven rebounds and team-best three steals vs. #23/24 San Diego State at Paradise Jam before being sidelined with 6:19 left after cut over right eye (required seven stitches) caused by errant SDSU elbow.
- Posted ninth career five-steal game vs. Iona on the way to eighth career "5-5-5" game (first of season).
- Team-high 18 points at #21 Michigan State, including trio of three-pointers in opening five minutes.
- Efficient night in season opener vs. Arkansas-Pine Bluff with 15 points in 16 minutes.



Career Highs

Points 23 vs. DePaul (1/22/08)

Rebounds 12 vs. SMU (3/23/08)

Assists 8 vs. DePaul (2/14/10)

Field Goals 8, three times (MR: vs. DePaul, 1/22/08)

Field Goal Attempts 18, twice (MR: vs. Louisville, 2/11/09)

3-Point Field Goals 5 at Georgetown (2/20/10)

3-Point Field Goal Attempts 12 at Syracuse (1/30/10)

Free Throws 13 vs. Prairie View (12/28/06)

Free Throw Attempts 13 vs. Prairie View (12/28/06)

Steals

8 vs. Cincinnati (1/31/09)

Blocked Shots 2, twice (MR: at Georgetown, 2/20/10)

Minutes Played 39 at Villanova (1/24/09)

Double-doubles4	
Double-figure scoring games75	
20-point games8	
Double-figure rebound games6	
5-assist games9	
5-steal games11	

***21 Natalie Novosel**

Guard • 5-11 • So.-1V • Lexington, Ky. (Lexington Catholic HS)

Did You Know?

- One of most improved players on Irish roster, with highlyproductive off-season including a sharper three-point shot and increased athleticism.
- Her 45 steals last season were eighth-most by Irish freshman, and marked third consecutive season a Notre Dame rookie had 40+ steals (Barlow 63/Lechlitner 40 in 2006-07; Mallory 42 in 2007-08).
- Ranked third on team in scoring (11.3 ppg.) during May 2009 European tour, while also leading team in steals (3.3 spg.) and adding 5.0 rpg.
- Has twin brother, Nathan, who is a sophomore on the men's basketball team at Division III University of Rochester (N.Y.); older sister, Shannon, completed career at University of Evansville in 2009.

2009-10 Highlights

- Fourth on team in steals (1.46 spg.) ... started first four games (first starts of her career) ... has one "5-5-5" game this year.
- Made most of her minutes in win over DePaul with eight points (4-6 FG) and three assists.
- Provided spark off bench vs. Pittsburgh with six points (3-4 FG) and three assists.
- Ignited Notre Dame attack against Providence with seasonhigh-tying 12 points (4-7 FG), game-high five assists and four rebounds in 20 minutes.
- Important contributor in win over #16/11 West Virginia with eight points (3-4 FG), including four in game-changing 16-3 second-half run.
- Made impact at defensive end of court at Louisville, fueling 16-4 run to end first half with three points and a steal.
- Matched season high with 12 points (5-7 FG, 1-1 3FG) against South Florida, including seven in 19-3 second-half run.
- Had productive BIG EAST opener vs. Villanova with six points and two steals.
- Added eight points and three steals at UCF.
- Had eight points (career-high 6-6 FT) and four steals against Charlotte.
- Notched season-high 12 points, along with four assists and three steals against Valparaiso.
- Returned to double digits in scoring column vs. IPFW (10 points), while adding six rebounds and four assists.
- Played season-high 32 minutes vs. Eastern Michigan, tying career best with eight rebounds, while adding seven points and five assists (her first career "5-5-5" game).
- Chalked up eight points off the bench in 14 minutes in win over #20/17 Oklahoma at Paradise Jam.
- Tossed in eight points and tied career high with five steals in win over Iona.
- Made first career start in season opener vs. Arkansas-Pine Bluff, tallying 10 points, career-high six assists and four steals.

Novosel Game-by-Game

NUVUSEI Uallie	;=IJY	-uai	lie						
2009-10MP	FG	3FG	FT	O-R	Α	т	в	s	Pts
ArkPine Bluff*24	4-8	0-1	2-4	2-4	6	7	0	4	10
at Michigan St.* 12	2-4	0-1	2-2	1-1	3	1	1	2	6
lona*23	2-7	1-1	3-4	1-3	0	1	1	5	8
vs. San Diego St.* 16	1-4	0-1	0-2	2-2	1	0	0	3	2
vs. South Carolina 17	1-4	1-2	0-0	0-3	0	1	0	0	3
vs. Oklahoma14	3-5	0-1	2-2	0-2	1	3	1	0	8
Eastern Michigan32	2-5	0-0	3-4	1-8	5	2	0	1	7
IPFW19	4-7	1-1	1-3	1-6	4	3	0	2	10
Valparaiso25	4-8	1-3	3-4	2-4	2	3	0	3	12
Charlotte 16	1-4	0-1	6-6	2-2	1	5	0	4	8
at Central Florida 18	3-6	0-0	2-3	1-3	2	1	1	3	8
Vanderbilt8	0-3	0-1	1-2	0-0	1	0	0	0	1
at Purdue4	0-1	0-0	0-0	1-1	0	0	0	0	0
Villanova20	2-5	0-0	2-2	0-1	1	0	0	2	6
South Florida18	5-7	1-1	1-1	0-2	1	2	0	1	12
at Connecticut10	0-1	0-0	0-0	0-1	1	1	0	0	0
at Louisville18	0-3	0-1	3-4	1-2	0	1	0	1	3
West Virginia 11	3-4	0-0	2-2	1-2	1	1	0	0	8
Providence20	4-7	1-1	3-6	3-4	5	3	0	2	12
at Syracuse6	0-2	0-0	0-0	0-0	2	1	0	2	0
at Rutgers 11	1-3	0-0	0-0	0-0	1	2	0	1	2
Pittsburgh16	3-4	0-0	0-0	0-0	3	0	1	1	6
at Cincinnati13	1-4	0-1	1-2	1-3	1	2	0	1	3
DePaul17	4-6	0-0	0-0	2-3	3	3	0	0	8
at St. John's14	2-6	0-0	0-0	0-0	0	1	0	0	4
at Georgetown 19	0-2	0-1	2-2	0-2	2	2	0	0	2
Marquette									

Marquette at Seton Hall

Connecticut

* - game started



Career Highs

Points 19 vs. Rutgers (1/27/09)

Rebounds 8, twice (MR: vs. E. Michigan, 12/2/09)

- **A**esists
- 6 vs. Ark.-Pine Bluff (11/15/09)

Field Goals 7, twice (MR: vs. Louisville, 2/11/09)

Field Goal Attempts 11, twice (MR: vs. Louisville, 2/11/09)

3-Point Field Goals

1, six times (MR: vs. Providence, 1/27/10)

3-Point Field Goal Attempts 3 vs. Valparaiso (12/12/09)

Free Throws

6, twice (MR: vs. Charlotte, 12/20/09)

Free Throw Attempts 8, twice (MR: at DePaul, 1/6/09)

Steals

5, twice (MR: vs. lona, 11/22/09)

Blocked Shots

1, eight times (MR: vs. Pittsburgh, 2/6/10)

Minutes Played 33 at Eastern Michigan (12/2/08)

Miscellaneous

Double-doubles0 Double-figure scoring games ...14 20-point games0 Double-figure rebound games...0 5-assist games3 5-steal games2

Novosel's Career Statistics — All Games

Season	GP-GS	MinAvg.	FG-FGA	Pct.	3FG-3FGA	Pct.	FT-FTA	Pct.	Off	Def	Reb	Avg.	PF-DQ	Α	Т	В	S	Pts	Avg.
2008-09	31-0	638-20.6	74-150	.493	1-10	.100	65-90	.722	44	45	89	2.9	57-0	47	60	3	45	214	6.9
2009-10	26-4	421-16.2	52-120	.433	6-18	.333	39-55	.709	22	37	59	2.3	44-0	47	46	5	38	149	5.7
TOTALS	57-4	1059-18.6	126-270	.467	7-28	.250	104-145	.717	66	82	148	2.6	101-0	94	106	8	83	363	6.4

<u>Novosel's Career Statistics — BIG EAST Games</u>

Season	GP-GS	MinAvg.	FG-FGA	Pct.	3FG-3FGA	Pct.	FT-FTA	Pct.	Off	Def	Reb	Avg.	PF-DQ	Α	Т	В	S	Pts	Avg.
2008-09	16-0	341-12.3	42-85	.494	0-1	.000	34-48	.708	22	22	44	2.8	34-0	28	30	2	29	118	7.4
2009-10	13-0	193-14.8	25-54	.463	2-5	.400	14-19	.737	8	12	20	1.5	14-0	21	19	1	11	66	5.1
TOTALS	29-0	534-18.4	67-139	.482	2-6	.333	48-67	.716	30	34	64	2.2	48-0	49	49	3	40	184	6.3

***22 Brittany Mallory**

Guard • 5-10 • Jr.-1V • Baltimore, Md. (McDonogh School)

٠

a-minute" game.

Did You Know?

- Nickname is "Chip", which she gained during summer school prior to her freshman year — its origin is a bit fuzzy and depends on which of her teammates you're talking to.
- Earned certificate of merit for participation in Notre Dame's Rosenthal Leadership Institute in 2007-08 academic year.
- One of two ND players (along with Devereaux Peters) coming off torn ACLs in their left knees suffered in first month of 2008-09 season.
- One of seven Irish basketball players who also competed in another sport in high school — was a two-time honorable mention All-America lacrosse midfielder and was named to the 2006 high school All-Tewaaraton Team; in fact, she was actively recruited by several Division I schools to play lacrosse, but chose to focus on basketball at Notre Dame.

2009-10 Highlights

- One of BIG EAST's best "sixth man" players, averaging 7.9 points and career-high 3.4 rebounds per game ... ranks third on team in steals (career-high 48; 1.85 spg.) and fourth in assists (2.42 apg.) ... also tied for team lead with four "5-5-5" games (first of her career) this season.
- Started at #14/12 Georgetown, logging nine points and two steals in 29 minutes.
- Earned first start of season at #22/23 St. John's and responded with 17 points and five rebounds in career-high 36 minutes.
- Contributed in almost every way possible vs. DePaul with six points, seven rebounds, five steals and four assists.
- Grabbed career-high eight rebounds (all in the first half) at Cincinnati.
- Returned to double figures with 11 points and four assists at Syracuse, including clutch three-pointer (5:59 left) and three free throws (fouled on 3FG attempt with 3:36 to go).
- Tallied five points and four rebounds in win over #16/11 West Virginia, hitting pair of FT with 8:51 left to give Irish lead and cap 13-point second-half comeback.
- Registered seven points, four assists and game-high three steals against South Florida.
- Played first BIG EAST game in 22 months against Villanova, collecting eight points and game highs of three assists (no turnovers) and three steals.
- Had seven points, four rebounds (three offensive) and three assists at Purdue.
- Good all-around effort vs. #18/16 Vanderbilt with eight points, five rebounds and team-high five assists ... hit two 3FG in 10 seconds midway through first half to erase early eight-point deficit.
- Led Irish with 16 points, four rebounds and five steals in 18 minutes at UCF.
- Packed stat sheet vs. Charlotte with eight points, career-high seven assists, four rebounds and four steals.

Mallory Game-by-Game

2009-10MP	FG	3FG	FT	O-R	Α	т	в	s	Pts
ArkPine Bluff19	4-7	2-4	0-0	2-6	3	2	1	6	10
at Michigan St17	2-6	1-3	0-0	1-2	1	4	0	1	5
lona15	4-6	1-2	0-0	3-4	3	1	0	2	ç
vs. San Diego St21	4-5	1-2	6-8	1-2	1	2	0	0	15
vs. South Carolina 20	1-5	0-3	0-0	0-3	0	3	0	1	2
vs. Oklahoma26	6-12	1-3	2-3	3-7	5	1	0	0	15
Eastern Michigan 19	2-9	1-5	0-0	0-3	2	1	0	0	1
IPFW28	4-7	1-3	0-0	0-4	3	4	0	4	9
Valparaiso20	7-13	3-5	5-7	2-3	1	1	0	2	2
Charlotte22	2-6	2-5	2-2	0-4	7	2	0	4	1
at Central Florida 18	6-11	0-1	4-7	1-4	0	3	0	5	16
Vanderbilt19	2-8	2-5	2-5	0-5	5	2	1	0	
at Purdue16	1-5	1-3	2-2	3-4	3	1	0	1	4
Villanova17	2-4	0-0	4-5	0-0	3	0	0	3	1
South Florida22	3-9	1-4	0-0	1-1	4	1	0	3	
at Connecticut19	0-6	0-3	3-4	1-1	1	1	0	1	:
at Louisville8	0-1	0-0	0-0	0-0	1	2	0	0	(
West Virginia15	1-3	0-1	3-3	0-4	1	1	0	0	-
Providence17	1-4	1-2	0-0	0-1	1	0	0	2	;
at Syracuse19	2-5	2-5	5-5	2-2	4	5	0	1	1
at Rutgers 16	0-5	0-2	0-0	0-4	1	3	0	2	(
Pittsburgh14	2-6	0-3	2-4	2-3	2	0	0	0	
at Cincinnati20	0-5	0-2	2-2	2-8	3	0	0	2	:
DePaul27	2-7	2-6	0-0	2-7	4	2	0	5	(
at St. John's*	6-17	2-5	3-3	2-5	2	3	0	1	1
at Georgetown*29	3-7	1-3	2-2	1-2	2	3	1	2	9
Marquette									
at Seton Hall									
Connecticut									
* - game started									



Career Highs

Points 22 vs. Valparaiso (12/12/09)

Rebounds 8 at Cincinnati (2/9/10)

Assists 7 vs. Charlotte (12/20/09)

Field Goals 7, twice (MR: vs. Valparaiso, 12/12/09)

Field Goal Attempts 17 at St. John's (2/16/10)

3-Point Field Goals 4 vs. South Florida (2/27/08)

3-Point Field Goal Attempts 8 at St. John's (3/3/08)

Free Throws

6, twice (MR: vs. SDSU, 11/26/09)

- Could make solid argument for her inclusion on Paradise Jam Island Division All-Tournament Team after averaging 10.7 ppg., 4.0 rpg., with .500 FG% (11-22). Played 26 minutes off begeb vs. #20(17 Oklahoma et Para
- Played 26 minutes off bench vs. #20/17 Oklahoma at Paradise Jam and responded with 15 points, seven rebounds, and five assists.

Erupted for career-high 22 points (7-13 FG, 3-5 3FG) in 20

minutes vs. Valparaiso, also notching her first career "point-

Another balanced effort in win over IPFW with nine points,

four rebounds and four steals in season-high 28 minutes.

- Tallied 15 points (4-5 FG, 1-2 3FG, career-high 6-8 FT) vs. #23/24 San Diego State at Paradise Jam ... made 5-6 FT in final 43 seconds to secure victory.
- Piled up nine points, four rebounds (three offensive), three assists and two steals vs. Iona.
- Saw first official action since December 2008 injury (torn ACL - left knee) with 19 minutes off bench in season opener vs. Arkansas-Pine Bluff, stuffing stat sheet with 10 points, six rebounds and career-high six steals.

Steals 6 vs. Ark.-Pine Bluff (11/15/09)

Blocked Shots 1, six times (MR: at Georgetown, 2/20/10)

Minutes Played 36 at St. John's (2/16/10)

Miscellaneous

Mallory's Career Statistics — All Games

Season	GP-GS	MinAvg.	FG-FGA	Pct.	3FG-3FGA	Pct.	FT-FTA	Pct.	Off	Def	Reb	Avg.	PF-DQ	Α	Т	в	S	Pts	Avg.
2007-08	33-0	533-16.2	64-187	.342	34-122	.279	46-57	.807	26	46	72	2.2	52-0	29	36	3	42	208	6.3
2008-09	7-3	154-22.0	21-45	.467	7-20	.350	8-13	.615	5	18	23	3.3	15-0	20	9	1	11	57	8.1
2009-10	26-2	519-20.0	67-179	.374	25-80	.313	47-62	.758	29	60	89	3.4	49-0	63	48	3	48	206	7.9
TOTALS	66-5	1206-18.3	152-411	.370	66-222	.297	101-132	.765	60	124	184	2.8	116-0	112	93	7	101	471	7.1

Mallory's Career Statistics — BIG EAST Games

Manor	y s vu		แอแบอ		<u>u laui (</u>	ACTING	3												
Season	GP-GS	MinAvg.	FG-FGA	Pct.	3FG-3FGA	Pct.	FT-FTA	Pct.	Off	Def	Reb	Avg.	PF-DQ	Α	Т	в	S	Pts	Avg.
2007-08	16-0	246-15.4	30-73	.411	21-55	.382	24-30	.800	9	15	24	1.5	24-0	14	20	2	16	105	6.6
2008-09		D	id not play	(injured	l)														
2009-10	13-2	259-19.9	22-79	.278	9-36	.250	24-28	.857	13	25	38	2.9	25-0	29	21	1	22	77	5.9
TOTALS	29-2	505-17.4	52-152	.342	30-91	.330	48-58	.828	22	40	62	2.1	49-0	43	41	3	38	182	6.3

***23 Melissa Lechlitner**

Guard • 5-7 • Sr.-3V • Mishawaka, Ind. (South Bend St. Joseph's HS)

Awards/Honors

- Paradise Jam Island Division All-Tournament Team
- ESPN The Magazine Academic All-District Second Team ٠
- ٠ BIG EAST Weekly Honor Roll (Jan. 11)

Did You Know?

- One of three returning team captains this year with Ashley Barlow and Lindsay Schrader.
- Exceptional student-athlete with 3.377 cumulative GPA ٠ as psychology major in Notre Dame's College of Arts and Letters; earned dean's list honors in spring 2007 with 3.75 semester GPA.
- Has designs on becoming a physical therapist, and has ٠ started internship in that field this semester (needs 80-150 hours to advance to next level of PT training).
- Has missed just one game in her college career (Jan. 2, ٠ 2007 - ankle injury).
- ٠ Ranks ninth in school history with 360 career assists ... team is 22-2 all-time when she logs 5+ assists in game.
- Has four career "5-5-5" games with 1.3 career assist/turnover ٠ ratio.

2009-10 Highlights

- Averaging team-high 3.23 assists per game with 1.2 assist/turnover ratio ... also leads team with .431 three-point percentage and .838 free throw percentage.
- Notched 11 points at #14/12 Georgetown before fouling out ٠ for only second time in career (first since 1/13/07 at USF).
- Tied season high with four rebounds vs. DePaul.
- Scored 12 points (season-high 6-7 FT) and added four assists (no turnovers) in victory at Rutgers.
- Tallied five assists at Syracuse, including helper on Ashlev
- Barlow's game-winning 3FG with 34.2 seconds left. Collected nine points and game-high five assists in win over Providence
- Scored 10 of her 12 points against #16/11 West Virginia in second half, including huge three-pointer with 2:21 left and Irish up two, followed by steal that led to Ashley Barlow's three-point play 30 seconds later.
- Returned to double figures for fifth time in six games with ٠ 14 points (6-9 FG) at Louisville; scored nine points in 16-4 run to close first half that erased early 12-point deficit.
- Extended double-digit scoring streak to four games (tying career long) with 11 points and four assists vs. USF.
- Posted third consecutive double-figure scoring day with 11 points (5-10 FG) and game-high three assists vs. Villanova
- Set the pace at Purdue with career-high 22 points (including personal-best 8-16 FG and 4-7 3FG), and canned trey with 6:23 left that put Irish ahead for good.
- Showed expert leadership in win over #18/16 Vanderbilt with 14 points, three assists and two steals ... also hit three-

Lechlitner's Career Statistics — All Games

Season	GP-GS	MinAvg.	FG-FGA	Pct.	3FG-3FGA	Pct.	FT-FTA	Pct.	Off	Def	Reb	Avg.	PF-DQ	Α	т	в	S	Pts	Avg.
2006-07	31-0	744-24.0	68-198	.343	12-61	.197	47-62	.758	14	49	63	2.0	41-1	83	61	1	40	195	6.3
2007-08	34-1	753-22.1	71-201	.353	8-37	.216	36-47	.766	14	53	67	2.0	40-0	87	68	3	36	186	5.5
2008-09	31-31	1033-33.3	124-323	.384	22-65	.338	60-73	.822	17	64	81	2.6	55-0	106	77	2	38	330	10.6
2009-10	26-26	756-29.1	74-203	.365	22-51	.431	31-37	.838	10	41	51	2.0	35-1	84	70	4	35	201	7.7
TOTALS	122-58	3286-26.9	337-925	.364	64-214	.299	174-219	.795	55	207	262	2.1	171-2	360	276	10	149	912	7.5

Lochlitner's Career Statistics — RIG FAST Games

2006-07 15-0 389-25.9 46-114 .404 5-33 .152 22-30 .733 9 22 31 2.1 15-0 48 31 1 18 11 2007-08 16-1 361-22.6 37-105 .352 2-13 .154 18-23 .783 9 31 40 2.5 18-0 43 30 3 16 9 2008-09 16-16 551-34.4 58-168 .345 10-39 .256 38-46 .826 8 43 51 3.2 32-0 66 41 0 21 16	LCUIIII	1161 3	Ualcel C	วเฉนอนบ	, <u> </u>	DIU LAJ	i ua	IIICƏ												
2007-08 16-1 361-22.6 37-105 .352 2-13 .154 18-23 .783 9 31 40 2.5 18-0 43 30 3 16 9 2008-09 16-16 551-34.4 58-168 .345 10-39 .256 38-46 .826 8 43 51 3.2 32-0 66 41 0 21 16	Season	GP-GS	MinAvg.	FG-FGA	Pct.	3FG-3FGA	Pct.	FT-FTA	Pct.	Off	Def	Reb	Avg.	PF-DQ	Α	Т	В	S	Pts	Avg.
2008-09 16-16 551-34.4 58-168 .345 10-39 .256 38-46 .826 8 43 51 3.2 32-0 66 41 0 21 16	2006-07	15-0	389-25.9	46-114	.404	5-33	.152	22-30	.733	9	22	31	2.1	15-0	48	31	1	18	119	7.9
	2007-08	16-1	361-22.6	37-105	.352	2-13	.154	18-23	.783	9	31	40	2.5	18-0	43	30	3	16	94	5.9
2009-10 13-13 398-30.6 40-107 .374 9-22 .409 16-17 .941 7 17 24 1.8 18-1 41 38 2 14 10	2008-09	16-16	551-34.4	58-168	.345	10-39	.256	38-46	.826	8	43	51	3.2	32-0	66	41	0	21	164	10.3
	2009-10	13-13	398-30.6	40-107	.374	9-22	.409	16-17	.941	7	17	24	1.8	18-1	41	38	2	14	105	8.1
TOTALS 60-30 1699-28.3 181-494 .366 26-107 .243 94-116 .810 33 113 146 2.4 83-1 198 140 6 69 48	TOTALS	60-30	1699-28.3	181-494	.366	26-107	.243	94-116	.810	33	113	146	2.4	83-1	198	140	6	69	482	8.0

Lechlitner Game-hy-Game

Lechnther Ga	ne-i	յյ-ս	ame	;					
2009-10MP	FG	3FG	FT	O-R	Α	т	в	s	Pts
ArkPine Bluff*23	0-6	0-1	0-0	2-4	6	2	0	3	0
at Michigan St.*34	2-9	1-3	2-2	0-3	2	0	0	2	7
lona*27	3-7	1-3	0-0	0-2	4	2	0	1	7
vs. San Diego St.*35	3-6	0-1	2-4	0-4	6	4	0	1	8
vs. South Carolina*28	6-12	2-4	1-2	0-1	1	1	0	1	15
vs. Oklahoma*33	2-8	1-3	0-0	1-1	4	5	0	1	5
Eastern Michigan* 30	2-9	1-1	3-4	0-0	4	6	0	2	8
IPFW* 14	0-1	0-0	2-2	0-2	0	2	0	3	2
Valparaiso*17	1-2	1-1	0-0	0-0	6	2	1	0	3
Charlotte*23	0-4	0-0	2-2	0-3	0	2	0	1	2
at Central Florida* 23	1-3	0-1	1-2	0-1	6	2	0	4	3
Vanderbilt*33	6-13	2-4	0-0	0-3	3	3	1	2	14
at Purdue*38	8-16	4-7	2-2	0-3	1	1	0	0	22
Villanova*21	5-10	1-1	0-0	0-0	3	1	0	0	11
South Florida*35	4-13	1-3	2-2	1-1	4	2	0	2	11
at Connecticut* 25	0-3	0-0	0-0	0-1	1	4	0	0	0
at Louisville*35	6-9	2-2	0-0	0-0	2	3	1	1	14
West Virginia*31	4-12	2-5	2-2	0-1	2	5	0	1	12
Providence* 29	3-8	1-2	2-2	1-3	5	3	0	2	9
at Syracuse* 33	1-7	0-2	0-0	2-3	5	2	0	1	2
at Rutgers*30	3-8	0-1	6-7	1-3	4	0	0	1	12
Pittsburgh*33	3-5	0-0	0-0	0-2	4	5	0	1	6
at Cincinnati*32	3-10	0-1	0-0	1-1	2	1	1	1	6
DePaul*29	3-6	1-2	2-2	0-4	2	2	0	1	9
at St. John's*34	1-7	0-0	0-0	0-2	4	4	0	2	2
at Georgetown*31 Marquette	4-9	1-3	2-2	1-3	3	6	0	1	11
at Seton Hall									

pointer at halftime horn to highlight 12-0 run that crossed over the break and gave Irish lead for good.

- Matched season high with six assists against Valparaiso and at UCF
- ٠ Earned first career all-tournament honor at Paradise Jam with 9.3 ppg. and 3.7 apg. at event.
- Steady hand down stretch in win over #20/17 Oklahoma at ٠ Paradise Jam, playing turnover-free ball in second half.
- Chalked up 15 points (6-12 FG, 2-4 3FG) in win over South Carolina at Paradise Jam.
- Played in 100th career game in win over #23/24 San Diego ٠ State at Paradise Jam, logging eight points and seasonhigh-tying six assists.
- Scored seven points and added four assists in win over ٠ lona.
- Turnover-free 34 minutes to go along with seven points at ٠ #21 Michigan State.
- Managed game well in season-opening start vs. Arkansas-Pine Bluff, dishing out game-high six assists and adding three steals.



Career Highs

Points 22 at Purdue (1/4/10)

Rebounds 8 vs. Cincinnati (1/31/09)

Assists 9 vs. St. John's (1/16/07)

Field Goals 8 at Purdue (1/4/10)

Field Goal Attempts 19 at Marguette (1/13/09)

3-Point Field Goals 4 at Purdue (1/4/10)

3-Point Field Goal Attempts 7, twice (MR: at Purdue, 1/4/10)

Free Throws 8 at Providence (2/17/07)

Free Throw Attempts 9 at Providence (2/17/07)

Steals

4, three times (MR: at UCF, 12/29/09)

Blocked Shots 2 vs. Marquette (2/13/08)

Minutes Played

40, twice (MR: vs. St. John's, 1/17/09)

Miscellaneous

Double-doubles0
Double-figure scoring games41
20-point games1
Double-figure rebound games0
5-assist games24
5-steal games0

3-10	0-1	0-0	1-1
3-6	1-2	2-2	0-4
1-7	0-0	0-0	0-2
4-9	1-3	2-2	1-3

Connecticut

- game started

***24 Lindsay Schrader**

Guard • 6-0 • 5th Yr. Sr.-3V • Bartlett, III. (Bartlett HS)

Awards/Honors

- State Farm Wade Trophy Watch List
- BIG EAST Preseason All-Conference Team
- BIG EAST Weekly Honor Roll (Dec. 7, Jan. 4, Jan. 25)

Did You Know?

- One of three returning team captains this year with Ashley Barlow and Melissa Lechlitner.
- Returns for fifth year of eligibility, granted by Notre Dame's Faculty Board on Athletics, after she missed 2006-07 season with torn ACL in right knee (suffered on fourth day of preseason practice).
- Future career plans include either becoming a college athletics director (currently an intern with ND athletics compliance office) or opening a restaurant with her sister, Kristina.
- Only 12th player in program history to start 100 games in her career; has missed only two games in career (Feb. 16 & 20, 2010 vs. St. John's/Georgetown due to sprained ankle).
- Ranks among top 10 in school history for career rebounds (776 - 7th), field goal attempts (1,164 - 9th), minutes played (3,384 - 10th), minutes per game (28.4 - 8th), games started (115 - tied/6th) and double-doubles by a guard (16 - 1st) ... also 14th at Notre Dame with 1,329 career points.
- ♦ Has posted three career "5-5-5" games.

2009-10 Highlights

- Leads team in rebounding (7.3 rpg./7.4 rpg. in BIG EAST), second in field goal percentage (career-high .563/.588 in BIG EAST) and third in scoring (11.2 ppg.) ... also has five double-doubles this season (three vs. ranked opponents).
- Did not play at #22/23 St. John's and #14/2 Georgetown, ending streak of 119 games played and 73 consecutive starts (latter is sixth-longest streak in school history).
- Limited to six minutes vs. DePaul with sprained left ankle.
 Scored 14 of her team-high 16 points at Cincinnati in second
- half (on 6-7 FG), while adding game-best three steals.
 Matched season highs with 18 points and four assists, along with six rebounds, in win over Pittsburgh.
- Came close to yet another double-double at Rutgers with 10 points and team-high nine rebounds.
- Barely missed another double-double vs. Providence, winding up with team highs of 14 points and nine rebounds.
- Rolled up fifth double-double of year (second in a row and third in four games) with game highs of 16 points (6-8 FG) and 12 rebounds vs. #16/11 West Virginia; 13 of her 16 points (and all eight FG attempts) came in second half.
- Posted fourth double-double of season with 12 points (5-6
 FG) and game-high 10 rebounds at Louisville.
- Made five of first six shots against USF on way to third double-double of season with game highs of 18 points (9-14 FG) and 13 rebounds.
- Shrugged off scoreless first half (due to foul trouble) at

Schrader's Career Statistics — All Games

					III Gaillo	<u> </u>													
Season	GP-GS	MinAvg.	FG-FGA	Pct.	3FG-3FGA	Pct.	FT-FTA	Pct.	Off	Def	Reb	Avg.	PF-DQ	Α	Т	в	S	Pts	Avg.
2005-06	30-27	858-28.6	127-287	.443	4-7	.571	58-111	.523	36	126	162	5.4	55-1	52	57	11	33	316	10.5
2006-07		D	id not play	(injured)														
2007-08	34-33	955-28.1	148-322	.460	1-2	.500	52-80	.650	71	139	210	6.2	44-1	73	63	4	54	349	10.3
2008-09	31-31	958-30.9	165-356	.463	1-3	.333	61-91	.670	63	165	228	7.4	45-1	67	72	14	43	392	12.6
2009-10	24-24	613-25.5	112-199	.563	0-1	.000	48-84	.571	56	120	176	7.3	30-0	38	46	4	18	272	11.3
TOTALS	119-115	3384-28.4	552-1164	.474	6-13	.462	219-366	.598	226	550	776	6.5	174-3	230	238	33	148	1329	11.2

Schrader's Career Statistics — BIG EAST Games

Season	GP-GS	MinAvg.	FG-FGA	Pct.	3FG-3FGA	Pct.	FT-FTA	Pct.	Off	Def	Reb	Avg.	PF-DQ	Α	Т	В	S	Pts	Avg.
2005-06	16-13	442-27.6	63-151	.417	2-5	.400	34-60	.567	19	64	83	5.2	25-0	28	27	5	16	162	10.1
2006-07		C	id not play	(injured	1)														
2007-08	16-15	458-28.6	70-141	.496	0-0	.000	29-39	.744	29	71	100	6.3	22-1	36	31	3	23	169	10.6
2008-09	16-16	508-31.8	85-193	.440	0-2	.000	34-52	.654	35	93	128	8.0	23-1	31	40	8	20	204	12.8
2009-10	11-11	282-25.6	50-85	.588	0-0	.000	22-37	.595	24	57	81	7.4	12-0	17	20	2	7	122	11.1
TOTALS	59-55	1690-28.6	268-570	.470	2-7	.286	119-188	.633	107	285	392	6.6	82-2	112	118	18	66	657	11.1

Schrader Game-by-Game

Schrader Gam	1 e- b	y-Gá	ame						
2009-10MP	FG	3FG	FT	O-R	Α	т	в	s	Pts
ArkPine Bluff*21	5-7	0-0	1-5	1-2	2	2	0	1	11
at Michigan St.*34	6-14	0-0	0-1	4-14	1	4	1	1	12
lona*19	3-6	0-0	0-1	3-9	4	3	0	0	6
vs. San Diego St.*32	7-12	0-1	2-3	4-7	1	3	0	1	16
vs. South Carolina*23	4-7	0-0	0-3	1-5	2	0	0	1	8
vs. Oklahoma*27	3-7	0-0	5-8	3-6	0	0	0	1	11
Eastern Michigan* 33	7-13	0-0	1-2	1-7	1	3	0	0	15
IPFW*23	5-7	0-0	4-5	2-8	3	1	0	0	14
Valparaiso*20	3-5	0-0	3-3	0-8	2	6	0	0	9
Charlotte*17	2-6	0-0	0-0	1-6	0	1	0	3	4
at Central Florida* 20	5-6	0-0	1-2	3-7	1	0	1	0	11
Vanderbilt*35	6-16	0-0	6-10	7-14	0	1	0	0	18
at Purdue*27	6-8	0-0	3-4	2-2	4	2	0	3	15
Villanova*19	2-5	0-0	1-2	0-3	2	0	0	0	5
South Florida*28	9-14	0-0	0-1	5-13	2	1	0	1	18
at Connecticut*27	3-9	0-0	0-0	3-9	2	3	0	0	6
at Louisville*32	5-6	0-0	2-3	1-10	2	3	0	0	12
West Virginia*32	6-8	0-0	4-8	4-12	0	0	1	0	16
Providence*24	6-11	0-0	2-3	4-9	3	2	0	0	14
at Syracuse*	2-2	0-0	1-3	1-6	0	1	0	2	5
at Rutgers*29	2-4	0-0	6-8	4-9	0	6	1	1	10
Pittsburgh*30	7-11	0-0	4-6	0-6	4	1	0	0	18
at Cincinnati*25	7-14	0-0	2-3	2-4	0	3	0	3	16
DePaul*6	1-1	0-0	0-0	0-0	2	0	0	0	2
at St. John'sD	id not p	lay (inj	ured)						
at Georgetown D	id not p	lay (inj	ured)						
Marquette									
at Seton Hall									
Connecticut									
* - game started									

Purdue, scoring all 15 of her points (6-8 FG) after break, while adding four assists and season-high three steals ... also came up with clutch offensive rebound from missed free throw with 10.8 seconds left and Irish up by two (was fouled, made 1-2 FT).

- Led the way in win over #18/16 Vanderbilt with season highs of 18 points and 14 rebounds, as well as two game-clinching free throws with 7.3 seconds remaining.
- Efficient effort in win at UCF with 11 points (5-6 FG) and seven rebounds in 20 minutes.
- Made 100th career start vs. Valparaiso, tallying game-high eight rebounds.
- Chipped in 14 points and game-high rebounds vs. IPFW.
- Tied for team-high scoring honors vs. Eastern Michigan with 15 points while also adding seven rebounds.
- Slammed the door on comeback try by #20/17 Oklahoma at Paradise Jam with all 11 of her points and five of six rebounds in second half.
- Posted season-high 16 points and team-best seven rebounds in win over #23/24 San Diego State at Paradise Jam.
- Posted first double-double of season at #21 Michigan State with 12 points and 14 rebounds.
- Tossed in 11 points (5-7 FG) in opening night victory over Arkansas-Pine Bluff.



Career Highs

Points 29 vs. Boston College (3/19/06)

Rebounds 15 vs. Cincinnati (1/31/09)

Assists 6 vs. Connecticut (1/27/08)

Field Goals 12 vs. Boston College (3/19/06)

Field Goal Attempts 23 vs. Boston College (3/19/06)

3-Point Field Goals 1, six times (MR: at Charlotte, 12/28/08)

3-Point Field Goal Attempts 2 at Rutgers (1/24/06)

Free Throws 6, five times (MR: at Rutgers, 2/1/10)

Free Throw Attempts 10, twice (MR: vs. Vanderbilt, 12/31/09)

Steals 4 vs. Marquette (2/13/08)

Blocked Shots

3 vs. Connecticut (3/5/06)

Minutes Played

40, twice (MR: at Bowling Green, 12/5/07)

Double-doubles16	5
Double-figure scoring games72	2
20-point games	3
Double-figure rebound games20	
5-assist games	7
5-steal games)

***32 Becca Bruszewski**

Forward • 6-1 • Jr.-2V • Valparaiso, Ind. (Wheeler HS)

Awards/Honors

• BIG EAST Weekly Honor Roll (Feb. 15)

Did You Know?

- Last name is pronounced "broo-SHEFF-skee" ... nickname is "Bruiser", due to her fearless, physical style of play and her penchant for leaving teammates and opponents black and blue after a practice or game.
- One of seven Irish basketball players who also competed in another sport in high school — was a three-time all-state volleyball middle blocker, who still holds school records for career kills (2,042) and blocks (452), as well as singleseason kills (657) and blocks (139).
- First Notre Dame women's basketball player from northwest Indiana, hailing from same area of state as Irish men's basketball All-America power forward Luke Harangody.

2009-10 Highlights

- Fourth on team in scoring (9.6 ppg.) and field goal percentage (.497) ... also has one "5-5-5" game (Louisville).
- Possibly team's most efficient player despite logging just 19.4 minutes per game — were she to play a full 40 minutes, she would be averaging 19.9 ppg. and 7.2 rpg.
- Exceptional effort in win over DePaul with career-high 25 points (on career-best 10-17 FG), including 19 points in second half.
- Continued recent resurgence with 14 points and game highs of eight rebounds and four assists in season-best 30 minutes at Cincinnati.
- Tossed in 10 points (5-9 FG) vs. Pittsburgh.
- Played major role in win at Rutgers with 13 points (6-10 FG) in 20 minutes; also connected on three big baskets midway through second half as Irish protected single-digit lead.
- Hampered by foul trouble at Syracuse, but still posted seven points (3-4 FG) in nine minutes.
- Returned to double figures with 10 points vs. Providence.
- Collected eight points and six rebounds in win over #16/11 West Virginia.
- Notched first "5-5-5" game of career with five points, six rebounds and career-high seven assists (one turnover) at Louisville.
- Piled up eight points, four rebounds and four assists in win over South Florida.
- Returned to starting lineup for BIG EAST opener vs. Villanova, scoring seven points.
- Did not play at Purdue (illness), snapping string of 43 consecutive starts and 48 consecutive games played ... third missed game of her career (out with surgically-repaired broken finger - Feb. 27 & March 1, 2008 vs. South Florida and Seton Hall).
- Chalked up 11 points, seven rebounds and three assists in win over Valparaiso.

Bruszewski's Career Statistics — All Games

Season	GP-GS	MinAvg.	FG-FGA	Pct.	3FG-3FGA	Pct.	FT-FTA	Pct.	Off	Def	Reb	Avg.	PF-DQ	Α	т	в	S	Pts	Avg.
2007-08	32-0	423-13.2	58-104	.558	1-2	.500	42-54	.778	37	43	80	2.5	58-0	13	31	10	16	159	5.0
2008-09	31-31	842-27.2	132-271	.487	21-56	.375	48-71	.676	31	125	156	5.0	88-2	52	53	15	33	333	10.7
2009-10	25-25	485-19.4	99-199	.497	7-26	.269	36-54	.667	39	48	87	3.5	65-2	40	34	10	19	241	9.6
TOTALS	88-56	1750-19.9	289-574	.503	29-84	.345	126-179	.704	107	216	323	3.7	211-4	105	118	35	68	733	8.3

Bruszewski's Career Statistics — BIG EAST Games

DIUJE	GWJRI	<u>3 Uui Cui</u>	JULIJ	103			anics												
Season	GP-GS	MinAvg.	FG-FGA	Pct.	3FG-3FGA	Pct.	FT-FTA	Pct.	Off	Def	Reb	Avg.	PF-DQ	Α	Т	В	S	Pts	Avg.
2007-08	14-0	171-12.2	21-35	.600	1-2	.500	21-24	.875	14	18	32	2.3	26-0	5	12	5	4	64	4.6
2008-09	16-16	458-28.6	73-158	.462	12-34	.353	30-40	.750	17	70	87	5.4	46-0	24	20	9	15	188	11.8
<u>2009-10</u>	13-13	262-20.2	51-107	.477	2-11	.182	16-23	.696	15	21	36	2.8	36-1	21	12	5	9	120	9.2
TOTALS	43-29	891-20.7	145-300	.483	15-47	.319	67-87	.770	46	109	155	3.6	108-1	50	44	19	28	372	8.7

Bruszewski Game-by-Game

Bruszewski G	iame)-by-	Gar	ne					
2009-10MP	FG	3FG	FT	O-R	Α	т	в	s	Pts
ArkPine Bluff*22	8-14	0-1	3-4	6-10	2	1	0	0	19
at Michigan St.*21	2-10	0-3	1-2	2-5	1	3	0	0	5
lona*21	4-6	2-2	4-6	3-3	1	3	0	1	14
vs. San Diego St.* 16	3-5	0-1	1-3	0-0	1	1	0	2	7
vs. South Carolina* 11	5-9	0-1	1-1	3-4	0	3	1	0	11
vs. Oklahoma* 20	3-9	1-3	0-0	1-7	1	2	0	1	7
Eastern Michigan* 22	6-8	1-2	1-3	1-6	1	1	2	1	14
IPFW*23	7-12	0-0	4-6	2-2	5	1	1	4	18
Valparaiso*22	5-8	0-1	1-2	2-7	3	2	0	0	11
Charlotte*14	2-3	0-0	0-0	2-3	2	0	1	0	4
at Central Florida* 18	2-4	0-0	4-4	0-1	2	0	0	1	8
Vanderbilt* 13	1-4	1-1	0-0	2-3	0	5	0	0	3
at Purdue [Did not p	lay (illn	ess)						
Villanova*18	3-5	1-1	0-0	1-1	1	0	0	1	7
South Florida*21	3-10	0-2	2-3	1-4	4	0	0	0	8
at Connecticut* 18	1-7	0-3	2-2	1-1	0	0	0	3	4
at Louisville*25	2-6	0-0	1-2	2-6	7	1	0	1	5
West Virginia*26	3-8	0-2	2-2	2-6	0	2	1	1	8
Providence* 20	4-12	0-0	2-2	2-3	0	1	0	0	10
at Syracuse*9	3-4	0-0	1-2	0-1	0	1	0	1	7
at Rutgers*20	6-10	1-2	0-0	1-2	0	2	1	0	13
Pittsburgh*21	5-9	0-0	0-0	0-1	3	2	2	0	10
at Cincinnati*30	7-11	0-1	0-0	4-8	4	2	0	0	14
DePaul*27	10-17	0-0	5-8	1-2	2	1	0	2	25
at St. John's* 14	2-6	0-0	1-2	0-1	0	0	1	0	5
at Georgetown*13	2-2	0-0	0-0	0-0	0	0	0	0	4
Marquette									
at Seton Hall									
Connecticut									
* - game started									

- Led the way for Irish in win over IPFW with 18 points, five assists and career-high-tying four steals in 23 minutes.
- Played only 22 minutes vs. Eastern Michigan due to foul trouble, but still scored 14 points (6-8 FG) and grabbed six rebounds.
- Snared game-high seven rebounds along with seven points in Paradise Jam victory over #20/17 Oklahoma.
- Posted first career "point-a-minute" game vs. South Carolina with 11 points in 11 minutes.
- Got Irish off and running in win over Iona, scoring 11 of her 14 points in first half.
- Led the way in season opener vs. Arkansas-Pine Bluff, recording second career double-double (19p/10r) in just 22 minutes ... also scored 500th career point in contest.



Career Highs

Points 25 vs. DePaul (2/14/10)

Rebounds 12 vs. DePaul (2/8/09)

Assists 7 at Louisville (1/19/10)

Field Goals 10 vs. DePaul (2/14/10)

Field Goal Attempts 17 vs. DePaul (2/14/10)

3-Point Field Goals 2, seven times (MR: vs. lona, 11/22/09)

3-Point Field Goal Attempts 6 vs. Minnesota (3/22/09)

Free Throws 8 at South Florida (2/17/09)

Free Throw Attempts 12 vs. Syracuse (2/24/09)

Steals

4, twice (MR: vs. IPFW, 12/8/09)

Blocked Shots 3 at Pittsburgh (2/3/09)

Minutes Played 37 at Providence (2/28/09)

Double-doubles	2
Double-figure scoring games3	4
20-point games	3
Double-figure rebound games	2
5-assist games	2
5-steal games	

***44 Alena Christiansen**

Guard • 5-7 • Sr.-SQ • Fort Lauderdale, Fla. (Cardinal Gibbons HS)

Did You Know?

- Walk-on who was added to roster midway through last season and has become a favorite of teammates and fans alike from the minute she first suited up for the Irish ... latest in tradition of Notre Dame walk-on success stories that also has included Karen Swanson (1999-2003), Anne Weese (2002-04) and Amanda Tsipis (2004-08).
- Outstanding student-athlete with a 3.508 cumulative GPA as a marketing major in Notre Dame's Mendoza College of Business; also named to dean's list in spring 2009 with 3.75 semester GPA.
- Spent first two years as member of Irish women's ٠ basketball team's Sixth Man Team (practice squad that is mostly comprised of male players).
- Competed in Notre Dame's world-famous Bookstore Basketball tournament in 2007 and 2008. leading team (nicknamed "Supreme Court") to '07 semifinals and '08 title game (losing in latter year to "Anthony Travel" team that included current Irish assistant coach Angie Potthoff-Barber and associate athletics director/women's basketball administrator Jill Bodensteiner); earned Sportsmanship Award after 2008 tournament.
- ٠ Extensive family legacy at Notre Dame and sister school Saint Mary's College, with nine different relatives having graduated from one of the two schools.
- Related to DeBartolo family, which has owned nu-٠ merous professional sports franchises, including NFL's San Francisco 49ers and NHL's Pittsburgh Penguins ... cousin is Jed York, currently 49ers team president, while godfather is Edward J. De-Bartolo, Jr., former 49ers owner.

2009-10 Highlights

- Hit late bucket and grabbed offensive rebound in ٠ BIG EAST opener vs. Villanova.
- Matched career best with two steals and six min-٠ utes, in addition to scoring two points at UCF.
- ٠ Had perfect shooting day vs. Charlotte (1-1 3FG, 2-2 FT), finishing with career highs of five points and two steals.
- Played career-high six minutes against Valparaiso, ٠ gathering one rebound.

Christiansen's Career Statistics — All Games

Season	GP-GS	MinAvg.	FG-FGA	Pct.	3FG-3FGA	Pct.	FT-FTA	Pct.	Off	Def	Reb	Avg.	PF-DQ	Α	т	в	S	Pts	Avg.
2008-09	6-0	9-1.5	0-2	.000	0-1	.000	3-6	.500	1	0	1	0.2	1-0	0	0	0	2	3	0.5
2009-10	12-0	40-3.3	4-13	.308	2-8	.250	2-2	1.000	3	4	7	0.6	4-0	0	3	0	5	12	1.0
TOTALS	18-0	49-2.7	4-15	.267	2-9	.222	5-8	.625	4	4	8	0.4	5-0	0	3	0	7	15	0.8

Christianson's Carpor Statistics — RIG FAST Games

<u>UIII 131</u>	VIII ISUAIISCII 5 VAICCI SLAUSUUS — DIA LAST VAIIICS																		
Season	GP-GS	MinAvg.	FG-FGA	Pct.	3FG-3FGA	Pct.	FT-FTA	Pct.	Off	Def	Reb	Avg.	PF-DQ	Α	Т	В	S	Pts	Avg.
2008-09	4-0	3-0.8	0-0	.000	0-0	.000	2-2	1.000	0	0	0	0.0	0-0	0	0	0	0	2	0.5
2009-10	6-0	10-1.7	1-4	.250	0-1	.000	0-0	.000	1	1	2	0.3	1-0	0	2	0	0	2	0.3
TOTALS	10-0	13-1.3	1-4	.250	0-1	.000	2-2	1.000	1	1	2	0.2	1-0	0	2	0	0	4	0.4

2009-10MP	FG	3FG	FT	O-R	Α	т	в	s	Pt
ArkPine BluffE	Did not p	olay (inju	ired)						
at Michigan St D	Did not p	olay							
ona5	1-1	1-1	0-0	1-1	0	0	0	0	;
/s. San Diego St [Did not p	olay							
rs. South Carolina3	0-1	0-1	0-0	0-0	0	0	0	0	
rs. OklahomaE									
Eastern MichiganE)id not p	olay							
PFW5	0-2	0-2	0-0	1-1	0	0	0	1	
/alparaiso6	0-1	0-1	0-0	0-1	0	0	0	0	
Charlotte5	1-1	1-1	2-2	0-1	0	0	0	2	
t Central Florida 6	1-3	0-1	0-0	0-1	0	1	0	2	
/anderbiltE)id not p	olay							
it PurdueE)id not p	olay							
/illanova5	1-1	0-0	0-0	1-1	0	1	0	0	
South Florida1	0-0	0-0	0-0	0-0	0	0	0	0	
t ConnecticutE		olay							
t Louisville0+	0-1	0-0	0-0	0-0	0	0	0	0	
Vest VirginiaE)id not p	olay							
Providence2	0-1	0-1	0-0	0-1	0	1	0	0	
it SyracuseE									
t Rutgers E									
PittsburghE		olay							
t Cincinnati1	0-0	0-0	0-0	0-0	0	0	0	0	
0ePaul1	0-1	0-0	0-0	0-0	0	0	0	0	
tt St. John'sE									
t Georgetown E	oid not p	olay							
<i>A</i> arquette									
t Seton Hall									
Connecticut									
' - game started									

and one steal, while setting new personal highs

Saw action in final three minutes of win over South

Made season debut vs. Iona, connecting on first

field goal of her career, a three-pointer from the

deep left corner in front of the Irish bench (and

with two field goal/three-point attempts.

over a 6-3 post player) in final seconds.

Carolina at Paradise Jam.

٠



Career Highs

Points 5 vs. Charlotte (12/20/09)

Rebounds 1, eight times (MR: vs. Providence, 1/27/10)

Assists None

Field Goals 1, four times (MR: vs. Villanova, 1/9/10)

Field Goal Attempts 3 at UCF (12/29/09)

3-Point Field Goals 1, twice (MR: vs. Charlotte, 12/20/09)

3-Point Field Goal Attempts 2 vs. IPFW (12/8/09)

Free Throws 2, twice (MR: vs. Charlotte, 12/20/09)

Free Throw Attempts 4 vs. Loyola-Chicago (12/20/08)

Steals 2, twice (MR: at UCF, 12/29/09)

Blocked Shots None

Minutes Played 6, twice (MR: at UCF, 12/29/09)

Double-doubles0
Double-figure scoring games0
20-point games0
Double-figure rebound games0
5-assist games0
5-steal games0

***52 Erica Williamson**

Center • 6-4 • Sr.-3V • Charlotte, N.C. (South Mecklenburg HS)

Did You Know?

- Nickname is "E".
- President of Notre Dame's Student-Athlete Advisory Council (SAAC) for 2009-10 after serving as team's SAAC representative last year.
- Aiming for a career in sports broadcasting, and got started in that direction this past summer as intern in sports department at WSBT-TV (CBS affiliate) in South Bend.
- Also one of two "interns" for WBCA's national women's basketball podcast "Shootaround with Beth & Debbie," offering regular insights on 2009-10 season from a player's perspective.
- Academic All-America nominee (3.33 cumulative GPA) who graduated Jan. 3 (one semester early) with bachelor's degree in film, television & theater from Notre Dame's College of Arts and Letters (she posted perfect 4.0 GPAs in the fall and summer 2009 terms, on the heels of a 3.533 GPA in the spring of 2009); has started graduate work this spring.
- Only missed two games in college career (Nov. 19, 2006 vs. Western Michigan - knee injury; Dec. 2, 2009 vs. Eastern Michigan - coaches' decision).
- Tied for eighth in school history with 124 career blocked shots and 10th with 1.03 career blocks average.
- ♦ Has two career "5-5-5" games.

2009-10 Highlights

- Third on team in field goal percentage (.548) and blocks (0.72 bpg.) ... very efficient in her production (would be averaging 15.1 points per game if she played full 40 minutes).
- Perfect from floor (3-3 FG) at #14/12 Georgetown, nabbing eight points and four rebounds.
- Made both shots from field in six minutes at #22/23 St. John's.
- Offered boost off bench in win over DePaul with five points and three rebounds.
- Tied season high with two assists at Cincinnati.
- Held ground against larger Pittsburgh front line, logging six points and three rebounds (including her 500th career rebound).
- Made the most of her nine minutes at Rutgers, tallying four points and five rebounds.
- Provided major spark off the bench in win over Providence with eight points (3-4 FG) and three rebounds in season-high 18 minutes.
- Dished out season-high-tying two assists vs. USF.
- Made first start of year at Purdue, collecting season-high six rebounds in 16 minutes.
- Had two blocks and four rebounds against #18/16 Vanderbilt.
- Registered 10 points (3-4 FG, 4-4 FT) and five rebounds vs. Charlotte.
- Chipped in seven points, five rebounds, two blocks and two steals against Valparaiso.

<u>Williamson's Career Statistics — All Games</u>

Season	GP-GS	MinAvg.	FG-FGA	Pct.	3FG-3FGA	Pct.	FT-FTA	Pct.	Off	Def	Reb	Avg.	PF-DQ	Α	Т	В	S	Pts	Avg.
2006-07	31-0	516-16.6	64-137	.467	0-0	.000	61-95	.642	59	104	163	5.3	79-1	12	40	39	18	189	6.1
2007-08	34-21	569-16.7	74-158	.468	0-0	.000	71-104	.683	75	75	150	4.4	65-0	20	34	38	13	219	6.4
2008-09	31-30	511-16.5	63-137	.460	0-0	.000	50-66	.758	47	87	134	4.3	56-0	21	33	29	14	176	5.7
2009-10	25-1	270-10.8	34-62	.548	0-0	.000	34-55	.618	20	43	63	2.5	34-0	14	15	18	7	102	4.1
TOTALS	121-52	1866-15.4	235-494	.476	0-0	.000	216-320	.675	201	309	510	4.2	234-1	67	122	124	52	686	5.7

Williamson's Career Statistics — BIG EAST Games

<u>vviiia</u>	Winanisun 5 Valeel Statistics — Dia LAST Valles																		
Season	GP-GS	MinAvg.	FG-FGA	Pct.	3FG-3FGA	Pct.	FT-FTA	Pct.	Off	Def	Reb	Avg.	PF-DQ	Α	Т	В	S	Pts	Avg.
2006-07	16-0	277-17.3	30-71	.423	0-0	.000	33-48	.688	30	59	89	5.6	40-1	8	18	18	10	93	5.8
2007-08	16-13	312-19.5	37-82	.451	0-0	.000	49-70	.700	43	41	84	5.3	30-0	13	18	21	10	123	7.7
2008-09	16-16	289-18.1	45-77	.584	0-0	.000	27-37	.730	24	44	68	4.3	30-0	15	18	17	9	117	7.3
2009-10	13-0	129-9.9	15-29	.517	0-0	.000	16-25	.640	12	16	28	2.2	15-0	5	9	5	2	46	3.5
TOTALS	61-29	1007-16.5	127-259	.490	0-0	.000	125-180	.694	109	160	269	4.4	115-1	41	63	61	31	379	6.2

Williamson Game-by-Game

2009-10MP	FG	3FG	FT	O-R	Α	т	в	s	Pt
ArkPine Bluff8	4-6	0-0	2-4	2-5	0	0	0	0	1
at Michigan St12	2-3	0-0	0-0	0-1	0	0	2	0	
ona10	2-3	0-0	0-0	0-1	0	0	0	1	
/s. San Diego St13	1-2	0-0	0-0	0-2	1	0	0	0	
s. South Carolina 15	1-2	0-0	2-4	0-1	2	0	1	0	
/s. Oklahoma3	0-0	0-0	0-0	0-0	0	2	0	0	
Eastern MichiganDi	id not p	lay							
PFW13	4-8	0-0	3-7	2-4	2	1	3	1	1
/alparaiso15	1-2	0-0	5-6	2-5	1	1	2	2	
Charlotte 15	3-4	0-0	4-4	0-5	1	1	1	0	1
at Central Florida 13	1-2	0-0	1-3	0-1	1	1	1	0	
/anderbilt8	0-0	0-0	0-0	1-4	0	0	2	0	
at Purdue*16	0-1	0-0	1-2	1-6	1	0	1	1	
/illanova5	1-1	0-0	1-2	1-1	0	1	0	0	
South Florida3	0-0	0-0	0-0	0-1	2	0	0	0	
at Connecticut14	1-3	0-0	1-2	2-3	0	2	1	0	
at Louisville4	0-1	0-0	0-0	0-0	0	0	0	1	
Vest Virginia3	0-0	0-0	0-0	0-0	0	1	0	0	
Providence18	3-4	0-0	2-3	1-3	0	1	0	0	
at Syracuse13	1-4	0-0	2-2	1-3	0	0	2	1	
at Rutgers9	1-2	0-0	2-2	2-5	0	1	0	0	
Pittsburgh19	2-6	0-0	2-4	3-3	1	0	1	0	
at Cincinnati8	0-0	0-0	1-2	0-1	2	0	0	0	
DePaul 11	1-3	0-0	3-4	1-3	0	1	1	0	
at St. John's6	2-2	0-0	0-0	0-1	0	1	0	0	
at Georgetown 16	3-3	0-0	2-4	1-4	0	1	0	0	
/larguette									
at Seton Hall									
Connecticut									
* - game started									

- Scored season-high 11 points, along with four rebounds and season-best three blocks in win over IPFW.
- Had four points and two assists in Paradise Jam win over South Carolina.
- Played in 100th career game in victory over #23/24 San Diego State at Paradise Jam.
 - Added four points and a steal vs. Iona.
- Contributed 12 quality minutes off bench at #21 Michigan State, recording pair of blocks.
- Played final eight minutes in season opener vs. Arkansas-Pine Bluff, piling up 10 points and five rebounds ... would have been first "point-a-minute" game of career, but minimum 10 minutes needed.



Career Highs

Points 21 vs. Georgetown (1/10/09)

Rebounds 18 at South Florida (1/13/07)

Assists 3 vs. South Florida (2/27/08)

Field Goals 9 at DePaul (1/6/09)

Field Goal Attempts 12 at Rutgers (2/19/08)

3-Point Field Goals None

3-Point Field Goal Attempts None

Free Throws 8 at Syracuse (2/16/08)

Free Throw Attempts 12 at Syracuse (2/16/08)

Steals

3 at Syracuse (2/16/08)

Blocked Shots 5, twice (MR: vs. Syracuse, 2/24/09)

Minutes Played 36 vs. Oklahoma (3/25/08)

Double-doubles	4
Double-figure scoring games	
20-point games	2
Double-figure rebound games.	6
5-block games	2