

-R 3 *i P* H 2001 NGAA Champions • 1997 NGAA Final Four 8NCMA Sweet 16 Bertins • 17 NCMA TOURNEY ADDEARANCES

2010-11

Schedule

www.UND.com

www.gozags.com

www.lmulions.com

www.bigeast.org

N3

2010-11 ND Women's Basketball: Games 13-14 State Farm Holiday Hoops Classic

#17/15 Notre Dame Fighting Irish (9-3 / 1-0 BIG EAST) vs. Gonzaga Bulldogs (10-3 / 0-0 WCC) / Loyola Marymount Lions (5-7 / 0-0 WCC)

◆DATE: ◆TIME: ◆AT:	December 29-30, 2010 4:30 p.m. PT <i>(both days)</i> Seattle, Wash. KeyArena (17,072)	♦WEBCAST: ♦RADIO:	goseattleu.com <i>(live)</i> Pulse FM (96.9/92.1) UND.com <i>(live)</i> Bob Nagle, p-b-p
◆SERIES: ◆LAST MTG:	ND/GU - First meeting ND leads LMU 1-0 ND 78-40 (1/3/87)	◆LIVE STATS: ◆TWITTER: ◆TEXT ALERT:	goseattleu.com @ndwbbsid/@UND_com Sign up at UND.com

Storylines

- Notre Dame will be playing in its second tournament of the season, having previously won the WBCA Classic on the weekend after Thanksgiving.
- The Fighting Irish have won 24 of their last 27 regular-season tournament games, including a current streak of six in a row.

fter playing just once in the past 18 days due to final exams and the Christmas holiday break, No. 17/15 Notre Dame will return to action this week as it takes part in the inaugural State Farm Holiday Hoops Classic at KeyArena in Seattle, Wash. The Fighting Irish will tangle with Gonzaga on Wednesday and Loyola Marymount on Thursday, with both games tipping off at 4:30 p.m. PT (7:30 p.m. ET).

Notre Dame (9-3, 1-0 BIG EAST) last took the hardwood on Dec. 20. leading wire-to-wire in a 94-43 win at Valparaiso. The Fighting Irish connected on 14 of their first 16 shots and never looked back en route to their fourth 50-point win of the season.

Junior guard Natalie Novosel scored a game-high 18 points (6-7 FG, 6-6 FT) in 20 minutes, while freshman forward Natalie Achonwa and senior guard Brittany Mallory each added 12 points for Notre Dame.

Rankings

- Notre Dame was No. 17 in last week's Associated Press poll and No. 15 in last week's ESPN/USA Today poll.
- Gonzaga and Loyola Marymount were not ranked last week.

Web Sites

- ♦ Notre Dame:
- Gonzaga:
- ◆ Lovola Marvmount: ♦ BIG EAST:
- ♦ West Coast:



Setting The Standard

Under the guidance of 24th-year head coach Muffet McGraw, Notre Dame has evolved into one of the country's leading women's basketball powers. The Irish have appeared in 17 NCAA Tournaments (including a current streak of 15 in a row) and advanced to the NCAA Sweet 16 eight times in the past 14 seasons. Notre Dame also has reached the NCAA Women's Final Four twice, winning college basketball's ultimate prize with the 2001 national championship.

In its history, Notre Dame has developed nine All-Americans, 10 WNBA players (including seven draft picks in the past decade) and four USA Basketball veterans (eight medals won). Now in their 34th season in 2010-11, the Irish own an all-time record of 698-305 (.696).

Notre Dame Head Coach Muffet McGraw Saint Joseph's '77

- 24th season at Notre Dame
 - 534-206 (.722) at Notre Dame
 - 622-247 (.716) in 29th season overall
- ◆ 2011 Women's Basketball Hall of Fame inductee
- 2001 consensus National Coach of the Year
- Four-time Naismith Coach of the Year finalist
- ◆ Four-time conference Coach of the Year
- 2001 BIG EAST Coach of the Year
- 2009 WBCA Carol Eckman Award recipient

Notre Dame's Possible Starting Lineup (C = captain) Natas Vr* PPG BPG Otho Pos Ht

No	Name	Pos	Ht	Yr*	PPG	RPG	Other	Notes
14	Devereaux Peters	F	6-2	Sr.	9.2	5.3	2.2 apg	 Averaging 4.3 assists in past 3 games
32	Becca Bruszewski (C) F	6-1	Sr.	8.6	5.3	1.4 apg	 Season-high 17 pts vs. Creighton
4	Skylar Diggins	G	5-9	So.	13.0	2.7	4.5 apg	 5+ assists in 7 games this season
21	Natalie Novosel	G	5-11	Jr.	15.4	3.7	2.3 spg	 Near-perfect shooting at VU (6-7 FG, 6-6 FT)
22	Brittany Mallory (C)	G	5-10	Sr.	6.6	1.9	2.5 spg	 Season-high 12 points at Valparaiso
Off	the Bench For the I	Fight	ing Iri	ish				
1	Erica Solomon	F	6-2	Jr.	6.4	4.6	1.5 spg	 2 dbl-dbl (first of career) in past 8 games
2	Veronica Badway	G	5-7	Jr.	0.5	0.4	0.1 spg	 Walk-on made college debut vs. UNH (3 pts)
11	Natalie Achonwa	F	6-3	Fr.	9.1	5.7	1.5 apg	Leads BIG EAST with .634 FG%
12	Fraderica Miller	G	5-10	Jr.	2.6	2.1	2.1 spg	 5.0 ppg, 3.7 rpg. in past 2 games
15	Kaila Turner	G	5-8	So.	4.3	1.1	2.7 apg	 2.46 assist/turnover ratio this season
23	Kayla McBride	G	5-11	Fr.	8.2	3.0	1.8 apg	 2nd on team with .539 field goal pct.
41	Mary Forr	F	5-11	Sr.	1.8	0.8	0.3 apg	 Walk-on scored 6 pts in debut vs. UNH
44	Ariel Braker	F	6-1	Fr.	3.1	2.8	0.8 spg	 8 pts (4-4 FG), 3 stls at Valparaiso

= players listed by academic class (Mallory and Peters retain additional year of eligibility) Pronunciations: Achonwa (uh-CHAWN-wuh); Bruszewski (broo-SHEFF-skee); Fraderica (fruh-DARE-uh-kuh); Kaila (KAY-luh); Novosel (KNOW-vuh-sell)



N12 (12/12) New Hampshire

(12/12) Michigan Tech (exhib.)

W, 102-30

W, 99-48

9-3 / 1-0 BIG EAST

1412		11,00 10
N15	(12/12) Morehead State	W, 91-28
N18	(12/12) UCLA (15/15) ¹	L, 83-86 ²⁰⁷
N21	(12/12) @ Kentucky (9/10)FSS	L, 76-81
N26	(18/16) IUPUI ²	W, 95-29
N27	(18/16) Wake Forest ²	W, 92-69
N28	(18/16) Butler ²	W, 85-54
D1	(16/16) @ Baylor (2/3)	L, 65-76
D5	(16/16) Purdue ^{ESPN2}	W, 72-51
D8	(18/18) • @ Providence	W, 79-43
D11	(18/18) Creighton	W, 91-54
D20	(17/16) @ Valparaiso	W, 94-43
D29	vs. Gonzaga ³	7:30 ET
D30	vs. Loyola Marymount ³	7:30 ET
J2	Southeast Missouri State	2:00 ET
J5	@ Marquette	8:00 ET
J8	Connecticut ^{CBS}	2:00 ET
J12	Louisville	7:00 ET
J15	@ Pittsburgh	2:00 ET
J18	• Georgetown ^{CBS C}	7:00 ET
J23	• St. John's	2:00 ET
J29	• @ Villanova	7:00 ET
F1	Syracuse	7:00 ET
F5	@ South Florida	7:00 ET
F8	Seton Hall	7:00 ET
F12	Rutgers	2:00 ET
F19	@ Connecticut ^{BETV}	2:00 ET
F22	• @ West Virginia ^{CBS C}	7:00 ET
F26	Cincinnati	2:00 ET
F28	• @ DePaul ^{CBS C}	9:00 ET
M4	BIG EAST 1st Round ⁴	TBA
M5	BIG EAST 2nd Round ^{4-BETV}	TBA
M6	BIG EAST Quarterfinal ^{4-ESPNU}	TBA
M7	BIG EAST Semifinal ^{4-ESPNU}	6/8:00 ET
M8	BIG EAST Final ^{4-ESPN}	7:00 ET
M19- 22	NCAA 1st-2nd Rounds ^{5-ESPN/ESPN2}	TBA
	NCAA Regionals ^{6-ESPN}	TBA
A3	NCAA National Semifinals7-ESPN	TBA
A5	NCAA Championship Game ^{7-ESPN}	TBA

numbers before opponent name indicate ND rank in AP/ESPN-USA Today polls; numbers after are opponent rank; when only one ranking is shown, it is from the AP poll.

- BIG EAST Conference game
- 1 = Super Six Series (Purcell Pavilion at the Joyce Center Notre Dame, Ind.) 2 = WBCA Classic (Purcell Pavilion at the Joyce Conter - Notre Dame, Ind.)
 2 = WBCA Classic (Purcell Pavilion at the Joyce Center - Notre Dame, Ind.)
 3 = State Farm Holiday Hoops Classic (KeyArena - Seattle, Wash.)
 4 = BIG EAST Championship (XL Center - Hartford, Conn.)
- 5 = NCAA 1st/2nd rounds (at campus sites)
- Constraint in formation (at Dallas, Dayton, Philadelphia, Spokane)
 NCAA Women's Final Four (Conseco Fieldhouse Indianapolis, Ind.)
- FSS = Game televised on Fox Sports South

CBS C = Games to be televised on CBS College Sports BETV = Games to be televised on BIG EAST Network package

NOTE: All home games not scheduled for commercial TV tentatively will vebcast live and free of charge at UND.com

All games will be broadcast live on radio by South Bend's Pulse FM (96.9/92.1) and worldwide on the Internet at UND.con

1

All times Eastern // Dates and times subject to change

ring

the

Irish

Quick Hitters

With its No. 17 ranking in the Dec. 20 Associated Press poll, Notre Dame now has appeared in the AP poll for a school-record 65 consecutive weeks, extending the program standard that began with the 2007-08 preseason poll.

- The Fighting Irish have posted a schoolrecord six wins this season by at least 35 points, topping the old program standard of four 35-point victories set in 2008-09.
- Notre Dame has won seven games by 30 points or more, putting the Fighting Irish better than halfway to the school record of 10 30-point victories established in 2000-01.
- Notre Dame has scored at least 90 points in six games this season, just one shy of the program record of seven set in three separate seasons (1996-97, 1998-99 and 2007-08).
- ٠ The Fighting Irish rank among the top 16 in the country in eight statistical categories, according to the Dec. 13 NCAA statistics report. Notre Dame leads the nation in steals (now 16.3 spg.), while placing sixth in field goal percentage (.500), scoring margin (+30.0 ppg.), assists (20.3 apg.) and turnover margin (+9.33). The Fighting Irish also are 10th in the country in scoring offense (85.2 ppg.), 13th in three-point percentage defense (.233) and 16th in assist/turnover ratio (1.16).

LAST IRISH GAME

#17/16 Notre Dame 94, Valparaiso 43 December 20, 2010

Athletics-Recreation Center (Valparaiso, Ind.)

Notre Dame (94)

Notre Dan								
Player	min	fg-a	3fg-a	ft-a	reb	ast	pf	tp
Peters	15	3-7	0-0	0-0	4	3	0	6
Bruszewski	20	4-6	0-0	0-0	4	1	1	8
Diggins	16	1-3	1-3	0-2	2	5	0	3
Novosel	20	6-7	0-1	6-6	2	2	0	18
Mallory	23	3-5	0-2	6-7	3	4	1	12
Solomon	17	0-5	0-0	0-0	5	1	1	0
Badway	3	0-0	0-0	0-0	0	0	0	0
Achonwa	14	5-9	1-1	1-3	7	0	1	12
Miller	12	3-4	0-0	2-4	3	3	3	8
Turner	20	3-6	2-4	0-0	1	3	0	8
McBride	25	2-5	1-2	2-2	6	1	0	7
Forr	6	2-2	0-0	0-0	0	0	0	4
Braker	9	4-4	0-0	0-0	3	0	0	8
Team					4			
Totals	200	36-63	5-13	17-24	44	23	7	94
Valparaiso	(12)							
		4	04-r -	4 .	wala		-	
Player	min	fg-a	3fg-a	ft-a	reb	ast	pf	tp
Gerardot	23	2-12	1-5	0-0	1	2	2	5
Lange	24	2-7	0-1	1-2	0	2	4	5
Ray	20	2-7	1-5 0-1	1-2 0-0	1 3	0 0	2 2	6 2
Adams	23	1-5			3		2	2
Richards	20	0-2	0-0	0-0		2 1		
Gick	17	3-5	0-1 1-1	0-0	0	1	1	6
Lang, S.	16	5-7		0-0	3		2	11
Thomas	16 24	1-4 1-4	1-2 1-3	0-0 0-0	3	2 2	3 1	3 3
Timmerman					2 1	2	0	0
Horton	9 1	0-2	0-2	0-0				
Lang, E. Callaway	1 7	0-0 1-1	0-0 0-0	0-0 0-0	0 2	0 0	0 0	0 2

Totals 200 18-56 5-21 2-4 23 12 18 43 49 45 Notre Dame Ξ 94 23 20 43 Valparaiso

FG Pct: Notre Dame 57.1, Valparaiso 32.1. 3-PT FG Pct: Notre Dame 38.5, Valparaiso 23.8. <u>FTPct</u>: Notre Dame 70.8, Valparaiso 50.0. <u>Turnovers</u>: Notre Dame 16, Valparaiso 26. <u>Blocked</u> Shots: Notre Dame 5 (Peters 4), Valparaiso 1. Steals: Notre Dame 24 (Mallory, Miller 5), Valparaiso 3. Attendance: 1,877.

- Notre Dame is closing in on the 700th win in school history, currently sporting a 698-305 (.696) record in 34 seasons of intercollegiate competition. There are 30 NCAA Division I programs that have reached the 700-win plateau, most recently Duke, Kansas and Missouri State earlier this month. Middle Tennessee has 699 victories, with the Blue Raiders set to play at No. 11 Kentucky on Wednesday.
- Notre Dame celebrated another program milestone on Dec. 5 with its 1.000th all-time game (a 72-51 win over Purdue at Purcell Pavilion).
- Part of Notre Dame's success thus far can be traced to the improvement in three of its veterans, each of whom has exceeded her scoring output from last season by at least 50 percent. Junior guard Natalie Novosel (5.0 to 15.4), senior forward Devereaux Peters (6.7 to 9.2) and junior forward Erica Solomon (3.4 to 6.4) also are currently logging career-high scoring averages this year. The Fighting Irish freshman class also has made significant contributions early on this season, led by forward Natalie Achonwa and guard Kayla McBride. Achonwa is averaging 9.1 points and a team-high 5.7 rebounds per game, and leads the BIG EAST with a .634 field goal percentage. McBride (who started four games around Thanksgiving when senior guard Brittany Mallory was slowed with an ankle injury) is averaging 8.2 points per game and is tied for seventh in the BIG EAST with a .539 field goal percentage. Between them, they have scored in double figures 10 times this season, with each scoring a season-high 14 points (Achonwa vs. Creighton Dec. 11, McBride vs. Morehead State on Nov. 15).

Other Notre Dame Notables

Notre Dame is	
among the nation's winningest pro-	Winningest Teams (1996-97 to present)
grams during the past 15 seasons (1996-97 to pres- ent), ranking sixth with 352 victories. Notre Dame has ranked among the	485 Connecticut 452 Tennessee 413 Duke 367 Louisiana Tech 355 Old Dominion ♦352 NOTRE DAME 352 Purdue NOTE: through games of Dec. 27.
top 20 in the nation	

•

in attendance each of the past 10 seasons. Last year, the program finished fourth in the final NCAA attendance rankings with 8.377 fans per game, both setting new school records in the process. The Fighting Irish also have drawn 5,000-or-more fans to 149 of their last 151 home games, logging 13 Purcell Pavilion sellouts (most recently on Dec. 5 vs. Purdue).

The Fighting Irish have become a regular fixture in the WNBA Draft in recent years, as seven Notre Dame players have been selected in the past decade. Charel Allen was the most recent Fighting Irish player to be chosen, going to the Sacramento Monarchs in the third round (43rd overall pick) of the 2008 WNBA Draft. Ruth Riley (San Antonio) was active in the league

Se. **Notre Dame Sports Information**

C112 Joyce Center, Second Floor Notre Dame, IN 46556 phone (574) 631-7516 // fax (574) 631-7941 Chris Masters, Associate Media Relations Director (WBB) masters.5@nd.edu // cell (574) 532-4166

Media Services

The official Notre Dame athletics web site contains schedules, rosters, updated statistics and some historical information from previous seasons. High-resolution color headshots and action photos of Fighting Irish players, coaches and staff are available upon request. Official Notre Dame athletics web site: http://www.UND.com

In-Season Interview Policy

All requests for Notre Dame player, coach or staff interviews must be made through Chris Masters and 24 hours' notice is appreciated. Please be aware that student-athletes' academic obligations always take precedence before any interview requests.

Media members also may speak to Fighting Irish team personnel before or after practice sessions. While most practices are open to the media, some may be closed at the coaching staff's discretion - contact Chris Masters for the latest practice schedule and availability.

On game days, no interviews will be granted with any Notre Dame player or coach prior to competition.

Credentials / Parking

Season credentials will be issued to all media covering the Fighting Irish on a regular basis. Please note - any Notre Dame men's basketball season credential also offers access to all Fighting Irish women's basketball games.

For single-game credentials, contact Chris Masters no later than 24 hours before tipoff. Credential requests may be submitted via phone, fax or e-mail. Passes will be left at the media will call entrance (Gate 8) of Purcell Pavilion.

Parking is free for all Fighting Irish women's basketball games in the large lot south of Purcell Pavilion. Due to construction near the arena, there are no designated parking lots or specific parking passes for media members.

Credentials remain the property of the University of Notre Dame and may be revoked at any time.

Game Notes

Notre Dame's game notes package is completed and made available on-line through the official Irish athletics web site during the season, usually at least one day prior to tipoff. Notre Dame's game notes are in Adobe PDF format and will be distributed via electronic means only (e-mail or web). Fax distribution is by request only.

Please contact Chris Masters if you wish to be added to the e-mail distribution list for Notre Dame's regular women's basketball releases.

Gameday Services

Gameday packages containing game notes, programs and other information will be available prior to all home contests. A pre-game meal also will be served in the Monogram Room media area (exit through stands above Gate 6 to right of press row, entrance on right after exiting outer concourse doors) beginning 75 minutes before tipoff.

A bank of statistics monitors is located on press row for the media's convenience. Final statistics books include an official NCAA box score and play-by-play. Telephone, copier and fax services are available on a first-come, firstserved basis. Purcell Pavilion also offers wireless Internet capability - check with Chris Masters for access.

Post-Game Interviews

Following each Notre Dame home game, Fighting Irish head coach Muffet McGraw and selected players, as well as the visiting head coach and selected players, will be available to speak with the media. Post-game press conferences are held in the Hammes Auditorium, located between Gates 1 & 2 on the first floor of Purcell Pavilion (exit court via Gate 1 ramp on opposite end of court from press row, go straight and turn right at the Notre Dame women's basketball office: auditorium entrance will be on your left).

Media members should submit player requests for post-game interviews to Chris Masters at the final media timeout of the second half.



6

2

Team



2010-11 Standii		EAST	Ove	
	W	L	w	L
1/1) Connecticut	2	0	11	0
6/7) West Virginia	1	0	12	0
18/17) St. John's	1	0	11	1
16/18) DePaul	1	0	13	2
(17/15) NOTRE DAME	1	0	9	3
ouisville	1	0	9	5
utgers	1	0	7	5
3/rv) Syracuse	0	0	9	1
larquette	0	1	10	2
20/19) Georgetown	0	1	10	3
outh Florida	0	1	9	5
incinnati	0	1	6	4
littsburgh	0	1	6	5
rovidence	0	1	6	6
eton Hall	0	1	6	7
illanova	0	1	5	6

BIG EAST Player of the Week

Nov. 22	Maya Moore, Connecticut
	Sugar Rodgers, Georgetown
Dec. 6	
Dec. 13	Maya Moore, Connecticut
Dec. 20	Keisha Hampton, DePaul

BIG EAST Freshman of the Week

Bria Hartley, Connecticut
Bria Hartley, Connecticut
Shoni Schimmel, Louisville
Natalie Achonwa, Notre Dame
and and Achoniwa, Notic Banic
Bria Hartley, Connecticut

Upcoming BIG EAST Games

Tuesday, December 28	
Saint Francis (Pa.) at Syracuse	2:00p
Maryland Terrapin Classic (College Park, Md.)	-
St. John's vs. Liberty	2:30p
Fordham Holiday Classic (Bronx, N.Y.)	-
Villanova vs. Yale	3:00p
Tennessee-Martin at Louisville	7:00p
Austin Peay at Pittsburgh	7:00p
Providence at Akron	7:00p
Maggie Dixon Surf N Slam Classic (San Diego	, Calif.)
Cincinnati vs. Texas	8:00p
Georgetown at Houston	8:00p
Connecticut at Pacific	10:00p
Wednesday, December 29	

Maryland Terrapin Classic (College Park	, Md.)
St. John's at Maryland/vs. La Salle	11:30a/2:00p
Fordham Holiday Classic (Bronx, N.Y.)	
Villanova vs. Siena	1:00p
Rhode Island at Seton Hall	2:00p
FIU Sun & Fun Classic (Miami, Fla.)	
Marquette at Florida International	6:00p
State Farm Holiday Hoops Classic (Se	eattle, Wash.)
Notre Dame vs. Gonzaga	7:30p
New Jersey Tech at DePaul	8:00p
hursday, December 30	

Thursday, December 30

<u>FIU Sun & Fun Classic (Miami, Fla.)</u>	
Marquette vs. Georgia/Louisiana Tech	2:00p/4:00p
Clemson at Georgetown	7:00p
Rutgers at Tennessee	7:00p
Bryant at Syracuse	7:00p
West Virginia at St. Bonaventure	7:00p
State Farm Holiday Hoops Classic (S	eattle, Wash.)
Notre Dame vs. Loyola Marymount	7:30p
Connecticut at Stanford (ESPN2)	9:00p
South Florida at Nebraska	9:05p
Maggie Dixon Surf N Slam Classic (Sar	n Diego, Calif.)
Cincinnati at San Diego/vs. Hofstra	11:00p

- indicates BIG EAST Conference game

All times Eastern and subject to change



during the '10 season, helping the Silver Stars return to the playoffs for the fourth consecutive season. Three of Notre Dame's eight WNBA alums have won a total of four league championships - Riley won a pair of crowns with the Detroit Shock (2003 Finals MVP, 2006), Coquese Washington toiled for the 2000 Houston Comets, while Jacqueline Batteast was Riley's teammate on the '06 title-winning squad in Detroit.

For the fifth year in a row, the Fighting Irish posted a perfect 100-percent Graduation Success Rate (GSR), according to figures released by the NCAA in October. What's more, since Muffet McGraw became head coach in 1987, every Notre Dame women's basketball player who has completed her athletic and academic eligibility at the University has earned her bachelor's degree (a 62-for-62 success rate), with all three members of this year's senior class on target to earn their diplomas.

A Quick Look At Gonzaga

Coming off the school's first-ever trip to the NCAA Sweet 16 in 2010, Gonzaga has 10 letterwinners back in the fold, including two starters from that 25-5 squad.

The Bulldogs (10-3) seemingly haven't missed a beat, riding a nine-game winning streak coming into this week's tournament, most recently defeat Cal State Fullerton, 101-52 on Dec. 23 in Spokane. Senior guard/forward Janelle Bekkering had a near-perfect shooting day (10-11 FG, 2-2 3FG, 4-4 FT), scoring 26 points in just 24 minutes. Junior forward Kayla Standish added 22 points (10-13 FG) and nine rebounds, while senior guard Courtney Vandersloot posted a double-double with 14 points and 11 assists, sparking a Gonzaga offense that topped the 100-point mark for the third time this season.

Junior guard/forward Katelan Redmon leads the Bulldogs in scoring (18.5 ppg.) and is second in both rebounding (6.1 rpg.) and assists (3.2 apg.). Vandersloot is second in scoring (17.5 ppg.) and leads the nation in assists (9.7 apg.), while Standish adds 15.3 points per game and team highs of 7.7 rebounds per game and a .572 field goal percentage.

Head coach Kelly Graves is in his 11th season at Gonzaga with a 207-117 (.639) record at the school. Including a three-year stint at Saint Mary's (Calif.), Graves has a career record of 273-143 (.656).

The Notre Dame-Gonzaga Series

Wednesday's game will mark the first time Notre Dame and Gonzaga will meet on the hardwood.

Other Notre Dame-Gonzaga Series Tidbits

- Gonzaga is the sixth of seven first-time opponents on Notre Dame's schedule this year. The Fighting Irish are 3-2 against these new foes this season, defeating New Hampshire (99-48), Morehead State (91-28) and Wake Forest (92-69) at Purcell Pavilion, while falling at No. 9/10 Kentucky (81-76) and No. 2/3 Baylor (76-65).
- The Bulldogs will be the 186th different opponent in the 34-year history of Notre

LAST IRISH GAME vs. LOYOLA MARYMOUNT

Notre Dame 78, Loyola Marymount 40 January 3, 1987 Gersten Pavilion (Los Angeles, Calif.)

Notre Dame (78)

nou o ban								
Player	min	fg-a	3fg-a	ft-a	reb	ast	pf	tp
Schwartz	21	3-8	0-0	0-0	4	2	2	6
Bunek	18	6-7	0-0	8-9	1	0	3	20
Botham	21	5-6	0-0	0-2	3	1	3	10
Gavin	21	2-4	0-0	1-2	2	8	2	5
Toney	19	3-6	0-0	0-0	2	2	3	6
Emigholz	19	2-5	0-0	4-4	2	0	3	8
Elliott	19	3-4	0-0	0-0	0	3	1	6
Mahoney	16	2-6	0-0	2-6	5	0	1	6
Brommeland	7	1-2	0-0	1-2	2	0	0	3
Barron	20	0-2	0-0	0-0	5	0	0	0
Garske	19	4-11	0-1	0-0	6	4	0	8
Team					1			
Totals	200	31-61	0-1	16-25	36	20	18	78

Loyola Marymount (40)

Player	min	fg-a	3fg-a	ft-a	reb	ast	pf	tp
Atkinson	29	2-8	0-0	0-0	4	0	4	4
Hagemann	32	1-3	0-0	0-3	2	1	4	2
Bettencourt	14	3-5	0-0	0-0	0	1	5	6
Bauer	38	6-18	0-2	0-0	3	4	2	12
Manfre	29	2-3	0-0	2-3	4	2	1	6
McNamee	21	0-7	0-0	1-2	3	1	1	1
Horan	29	2-6	0-0	2-2	5	2	1	6
Smissen	8	0-3	0-0	3-4	2	0	2	3
Team					2			
Totals	200	16-53	0-2	8-14	26	11	20	40
Notre Dame Loyola Maryme		42 36 8 32		78 40				

FG Pct: Notre Dame 50.8, Loyola Marymount 30.2. 3-PT FG Pct: Notre Dame 0.0, Loyola Marymount 0.0. FT Pct: Notre Dame 64.0, Loyola Marymount 57.1. Turnovers: Notre Dame 17, Loyola Marymount 21. Blocked Shots: Notre Dame 6 (Emigholz 2), Loyola Marymount 1. Steals: Notre Dame 6 (Gavin, Elliott 2), Loyola Marymount 4 (Horan 2). Attendance: N/A.

Dame women's basketball. Notre Dame is 44-7 (.863) against firsttime opponents since joining the BIG EAST Conference in 1995-96, including a 24-3 (.889) mark vs. new teams since the start of the 2000-01 season. Notre Dame is 3-1 all-time against Washington schools, winning two of

three match-

ups against the

state's flagship

institution, in-

cluding the last

Fighting Irish

game against a

ND vs. First-Time **Opponents Since '00-01** 11/27/00 Fordham* W, 89-44 12/31/00 Rice* W. 80-40 1/3/01 Va. Tech W, 75-64 3/17/01 Alcorn St.* W. 98-49 3/24/01 Utah W, 69-54 11/21/01 Colorado St. 1 66-72 11/26/01 Army' W 89-57 New Mexico W. 58-44 3/15/02 3/25/03 Kansas St. W. 59-53 11/14/03 Auburn W. 77-64 3/23/04 Middle Tenn.* W. 59-46 12/17/05 Arkansas St. W. 77-54 12/16/06 IUPUI* W. 75-65 12/28/06 Prairie View* W. 94-55 3/18/07 California W, 62-59 11/13/07 W. Kentucky* W. 78-59 11/27/07 Canisius* W. 93-47 12/29/07 St. Francis (Pa.)* W, 82-39 11/25/08 Ga. Southern* W, 85-36 12/28/08 Charlotte W. 68-61 11/15/09 Ark.-Pine Bluff* W, 102-57 3/23/10 Vermont* W, 84-66 11/12/10 New Hampshire* W, 99-48 11/15/10 Morehead St.* W, 91-28 11/21/10 Kentucky L, 76-81 11/27/10 Wake Forest* W, 92-69 12/1/10 Baylor L. 65-76 = home game NCAA tournament games in bold

Washington team (72-58 over UW on Dec. 11, 2004). Notre Dame also won at Pacific Lutheran, 57-48, on March 12, 1980, in the AIAW Division III National Tournament.

Notre Dame has had three players on its all-time roster from the state of Washington. Kim Garrison (1986-87; Mill Creek) was the first Evergreen State product to suit up for

National

٦

the Fighting Irish, followed by **Kari Hutchinson** (1994-98; Nine Mile Falls). The most recent Washington native to suit up for Notre Dame was Yakima resident **Teresa Borton**, who played for the Fighting Irish from 2001-05.

- Notre Dame freshman forward Natalie Achonwa and Gonzaga senior guard/forward Janelle Bekkering were teammates on the 2010 Canadian Senior National Team that finished 12th at the FIBA World Championships in Czech Republic. Achonwa averaged 4.6 points and 3.9 rebounds in the eightgame tournament, while Bekkering appeared in six contests, averaging 2.5 points and 0.7 rebounds per game. Achonwa and Bekkering also were two of the three NCAA Division I players competing in the 2010 FIBA World Championships along with Connecticut's Maya Moore, who won a gold medal with Team USA.
- While Wednesday will be the first meeting between Notre Dame and Gonzaga, Bulldogs head coach Kelly Graves has faced the Fighting Irish before. On March 13, 1999, Graves piloted Saint Mary's (Calif.) to its firstever NCAA Championship berth, with the Gaels dropping a narrow 61-57 decision to a shorthanded Notre Dame squad in Baton Rouge, La. (it was days after Fighting Irish point guard Niele Ivey was sidelined for the season with a torn ACL).

A Quick Look At Loyola Marymount

Hopes were high for Loyola Marymount entering this season, with 11 letterwinners and four starters returning from last year's 13-17 squad. However, the Lions' toughest opponent to date hasn't been on the other end of the court, but rather the injury bug, which has done a number on LMU's roster.

Loyola Marymount (5-7) comes into this week's tournament on a three-game losing streak, most recently dropping a 54-33 verdict at Arkansas-Little Rock on Dec. 20. Junior guard **Candice Nichols** scored a team-high 11 points for the Lions, who were held to fewer than 40 points for the third consecutive game.

Part of the reason for LMU's recent offensive struggles has been its adjustment to the season-ending foot injury to junior guard/ forward **Alex Cowling**, who was among the national scoring leaders (22.5 ppg.) and added a team-high 8.5 rebounds per game before going down right after Thanksgiving. In her absence, Nichols is the Lions' leading scorer (13.6 ppg.) and second-leading rebounder (5.3 rpg.), while freshman guard **Hazel Ramirez** adds 10.6 ppg.

Head coach **Julie Wilhoit** is in her 16th season at Loyola Marymount, sporting a 218-228 (.489) in southern California. Adding in her prior stops at IUPUI (1986-91) and Pitt-Bradford (1993-95), she has a 23-year career coaching record of 339-298 (.532).

The Notre Dame-Loyola Marymount Series

Notre Dame and Loyola Marymount will be meeting for just the second time, following a 78-40 Fighting Irish victory on Jan. 3, 1987, in Los Angeles (see recap below).

Notre Dame In the Polls

Associated Press Poll

			Weeks	s Ranked	Ŏ
Week F	Points	Rank	10-11	All Time	SIIO
Oct. 29, 2010 (Pre)	560	12	1	198	
Nov. 15, 2010	575	12	2	199	
Nov. 22, 2010	338	18	3	200	
Nov. 29, 2010	338	16	4	201	L
Dec. 6, 2010	313	18	5	202	
Dec. 13, 2010	341	17	6	203	
Dec. 20, 2010	365	17	7	204	
SEASON HIGHS	575	12	7*	65*	

ESPN/USA Today/WBCA Coaches' Poll

			Weeks	s Ranked
Week	Points	Rank	10-11	All Time
Nov. 2, 2010 (Pre)	419	12	1	190
Nov. 16, 2010	451	12	2	191
Nov. 23, 2010	265	16	3	192
Nov. 30, 2010	279	16	4	193
Dec. 7, 2010	238	18	5	194
Dec. 14, 2010	294	16	6	195
Dec. 21, 2010	316	15	7	196
SEASON HIGHS	451	12	7*	27*
* = current streak of poll	annearances			

* = current streak of poll appearance

The Last Time

Notre Dame And Loyola Marymount Met

Heidi Bunek turned in a near-perfect shooting day (6-7 FG, 8-9 FT), scoring a game-high 20 points as Notre Dame rolled to a 78-40 win over Loyola Marymount on Jan. 3, 1987, at Gersten Pavilion in Los Angeles.

Sandy Botham added 10 points for the Fighting Irish, who shot 59.4 percent from the floor in the first half while racing to a 42-8 halftime lead (at the time, the second-fewest points ever allowed by Notre Dame in a single half).

Sylvia Bauer was the lone LMU player to score in double figures, tossing in 12 points.

Other Notre Dame-Loyola Marymount Series Tidbits

- LMU is the last of four non-conference opponents Notre Dame is facing this season for the first time in more than a decade. The Fighting Irish also revived long dormant series with UCLA (12-year hiatus), Butler (11 years) and Creighton (29 years) earlier this season.
- LMU head coach **Julie Wilhoit** is an Indiana native, having been born in Greensburg and raised in Osgood before turning a standout playing career at Marian College (now University) in Indianapolis. She also coached five seasons at IUPUI (1986-91), amassing an 88-44 (.667) record with the Jaguars.
- Notre Dame and LMU have one common opponent this season — UCLA (currently ranked ninth in the nation). The Fighting Irish lost to the Bruins, 86-83 in double overtime on Nov. 18 at Purcell Pavilion, while the Lions dropped a 67-43 decision at home to UCLA on Dec. 3.

Notre Dame vs. The West Coast Conference

Notre Dame will be playing a current member of the West Coast Conference for just the seventh and eighth times in its 34-year history, and the first in more than a decade. The Fighting Irish are 5-1 all-time against the WCC, most recently

Associated Press Poll

• D	ecember 20, 2010: Poll #7			
	Team (First-Place Votes)	Rec	Pts	LP
1	◆Connecticut (40)	10-0	1,000	1
	♦Baylor	10-1	959	2
3	Duke	11-0	903	2 4 5 6
4	Xavier	10-0	889	5
5	Tennessee	10-2	787	6
2 3 4 5 6 7 8	♦West Virginia	11-0	782	7
7	Texas A&M	9-1	770	
8	Stanford	6-2	697	8 3
9	♦UCLA	9-0	696	9
10	North Carolina	11-0	674	10
11	♦Kentucky	8-1	552	13
12	Michigan State	11-1	507	14
13	Ohio State	8-2	506	11
14	lowa	10-1	440	16
15	Oklahoma	9-2	399	12
16	♦DePaul	13-1	381	22
17	NOTRE DAME	9-3	365	17
18	♦St. John's	11-1	337	18
19	Maryland	10-1	256	19
20	♦Georgetown	9-3	201	20
21	Iowa State	7-2	179	21
22	Florida State	9-2	143	15
23	♦Syracuse	8-0	128	24
24	Boston College	11-0	115	25
25	Arkansas	11-0	111	_
Oth	ners Receiving Votes: Texas 9	0, Kansas S	State 43,	Wis-

Others Receiving Votes: Texas 90, Kansas State 43, Wisconsin-Green Bay 37, Georgia 28, USC 8, Bowling Green 7, Miami (Fla.) 7, Northwestern 3.

ESPN/USA Today/WBCA Coaches' Poll

ecember 21, 2010: Poll #7			
Team (First-Place Votes)	Rec	Pts	LP
Connecticut (31)	10-0	775	1
♦Baylor	11-1	738	3
Duke	11-0	703	4
Xavier	10-0	668	5
Texas A&M	9-1	624	7
Tennessee	10-2	597	6
♦West Virginia	11-0	591	8
Stanford	6-2	567	2 9
♦UCLA	10-0	535	9
North Carolina	11-0	510	11
♦Kentucky	8-1	445	13
Ohio State	8-2	412	10
lowa	11-1	380	15
Oklahoma	9-2	319	12
NOTRE DAME	9-3	316	16
Michigan State	11-1	289	17
♦St. John's	11-1	241	18
♦DePaul	13-1	203	25
♦Georgetown	9-3	195	19
Florida State	9-2	191	14
Iowa State	8-2	169	20
Maryland	10-1	149	22
Wisconsin-Green Bay	10-1	131	23
Boston College	11-0	117	24
Arkansas	11-0	85	_
	Team (First-Place Votes) ◆Connecticut (31) ◆Baylor Duke Xavier Texas A&M Tennessee ◆West Virginia Stanford ◆UCLA North Carolina ◆Kentucky Ohio State Iowa Oklahoma NOTRE DAME Michigan State ◆St. John's ◆DePaul ◆Georgetown Florida State Iowa State Maryland Wisconsin-Green Bay Boston College	Team (First-Place Votes) Rec ♦Connecticut (31) 10-0 ♦Baylor 11-1 Duke 11-0 Xavier 10-0 Tennessee 10-2 ♦West Virginia 11-0 Stanford 6-2 ♦UCLA 10-0 North Carolina 11-0 North Carolina 11-0 North Carolina 11-1 Ohio State 8-2 Iowa 11-1 Oklahoma 9-2 NOTRE DAME 9-3 Michigan State 11-1 ♦DePaul 13-1 ♦Georgetown 9-3 Florida State 9-2 Maryland 10-1 Wisconsin-Green Bay 10-1 Boston College 11-0	Team (First-Place Votes) Rec Pts ♦Connecticut (31) 10-0 775 ♦Baylor 11-1 738 Duke 11-0 703 Xavier 10-0 668 Texas A&M 9-1 624 Tennessee 10-2 597 ♦West Virginia 11-0 591 Stanford 6-2 567 ♦UCLA 10-0 535 North Carolina 11-0 510 ♦Kentucky 8-1 445 Ohio State 8-2 412 Iowa 11-1 380 Oklahoma 9-2 319 NOTRE DAME 9-3 316 Michigan State 11-1 289 ♦St. John's 11-1 241 ♦DePaul 13-1 203 ♦Georgetown 9-3 195 Florida State 9-2 191 Iowa State 8-2 169 Maryland 10-1

Others Receiving Votes: Oklahoma State 27, ◆Syracuse 21, Texas 19, Nebraska 10, Georgia 9, Miami (Fla.) 9, Bowling Green 8, Northwestern 6, ◆Marquette 3, California 3, Florida Gulf Coast 3, Kansas 2, Marist 2, Arizona 1, Houston 1, Texas Tech 1.

LP = last poll

◆ = 2010-11 Notre Dame opponent



fighting irish women's basketball 2010-11

Series History



First Meeting



Notre Dame Leads Series 1-0

Date	Site	Result	Score
1/3/87	Los Angeles	W	78-40
Series Se	coring	Total	Average

Series ScoringIotalAverageNotre Dame7878.0Loyola Marymount4040.0

Current Win Streak: Notre Dame - 1 game Muffet McGraw vs. Loyola Marymount: 0-0 Julie Wilhoit vs. Notre Dame: 0-0 McGraw vs. Wilhoit: First meeting ND Biggest Win: 38 (78-40 on 1/3/87) LMU Biggest Win: None ND Longest Win Streak: 1 (1987) LMU Longest Win Streak: None

THE TALE OF THE TAPE

ND	GU	LMU
9-3	10-3	5-7
17/15	-	-
85.2	86.2	59.4
55.2	62.1	62.2
.500	.487	.354
.300	.299	.285
.725	.745	.661
41.1	41.8	38.9
32.9	36.4	38.5
+8.2	+5.4	+0.4
20.3	20.8	11.3
17.4	13.1	16.0
1.16	1.59	0.71
5.0	4.6	2.6
16.3	11.2	8.8
	9-3 17/15 85.2 55.2 .500 .300 .725 41.1 32.9 +8.2 20.3 17.4 1.16 5.0	$\begin{array}{cccccccc} 9-3 & 10-3 \\ 17/15 & - \\ & \\ 85.2 & 86.2 \\ 55.2 & 62.1 \\ .500 & .487 \\ .300 & .299 \\ .725 & .745 \\ & \\ 41.1 & 41.8 \\ 32.9 & 36.4 \\ +8.2 & +5.4 \\ & \\ 20.3 & 20.8 \\ 17.4 & 13.1 \\ 1.16 & 1.59 \\ 5.0 & 4.6 \\ \end{array}$



defeating San Diego, 87-61 on March 17, 2000, in the first round of the NCAA Championship at Purcell Pavilion.

Gonzaga will be the sixth different WCC school Notre Dame has played, with the Fighting Irish having faced every other program in that eight-team league except Pepperdine and Portland.

	Overall	Away*	
♦GU	0-0	0-0	
♦LMU	1-0	1-0	
PEPP	0-0	0-0	
PORT	0-0	0-0	
SMC	1-0	1-0	
USD	1-0	0-0	
USF	2-0	1-0	
SCU	0-1	0-1	
TOTAL	5-1	3-1	
	(.833)	(.750)	
* - road/neutral sites combined			

Notre Dame vs. WCC

Other Notre Dame Tournament Tidbits

- Notre Dame is 1-5 (.167) all-time when playing in the state of Washington, with that lone win coming during the program's infancy (57-48 at Pacific Lutheran on March 12, 1980, in the AIAW Division III National Tournament).
- The Fighting Irish are 0-5 when playing in Seattle, dropping a pair of games at the Seattle Times/Husky Classic in both 1986 (57-54 vs. Oklahoma; 50-48 vs. Montana) and 1994 (91-70 vs. No. 9 Colorado; 79-76 vs. Miami-Ohio), as well as a single game at Washington (85-74 on Dec. 7, 2003 the last time Notre Dame has played in Seattle).
- This week's tournament features two of the winningest coaches in NCAA Division I history. Notre Dame's Muffet McGraw comes into the week with 622 victories in 29 seasons (the first five at Lehigh from 1983-87), while Seattle's Joan Bonvicini also has amassed 622 wins in 31 years on the sidelines (including prior stops at Long Beach State and Arizona). Both coaches rank 11th on the all-time wins list among active Division I coaches, and 16th in Division I history.

Tournament Tested

Notre Dame has felt right at home in tournament situations during the past 15 years. Starting with the 1996-97 season, the Fighting Irish have won 24 of their last 27 regular-season tournament games (multi-game events only), including threegame runs to the title at last year's Paradise

Jam in the U.S. Virgin Islands, and this year's WBCA Classic at Purcell Pavilion.

The only Notre Dame losses during this current stretch were a pair of defeats to third-ranked teams in the Preseason WNIT semifinals (72-59 vs. Tennessee at Ruston, La., in 1996; 75-59 at Maryland in 2007) and a 67-63 overND Regular Season Tournament Titles Since 1996-97 Comfort Inn Downtown Classic 1999-2000 Wachovia WBB Invitational 2000-01 Coaches vs. Cancer Challenge 2004-05 Preseason WNIT 2005-06 Duel in the Desert (Gray Div.) 2009-10 Paradise Jam (Island Division)

2010-11 WBCA Classic

time setback at No. 20 Colorado on Nov. 15, 2003 in the finals of the WBCA Classic — a game that saw the Buffaloes sink a desperation 30-footer at the end of regulation to force the extra session.

Notre Dame is playing its second regular-

season tournament of the 2010-11 campaign, the first time the Fighting Irish have competed in multiple tourneys in the same season since 1996-97 (third place at Preseason WNIT; champion of Georgia Tech Comfort Inn Downtown Classic).

Only twice in school history has Notre Dame won two regular-season tournament titles in the same year, and both occurred during the program's Division III era. In 1978-79, the Fighting Irish won the Huntington (Ind.) University Tournament and the Northern Illinois Huskie Invitational. The following season, Notre Dame claimed top honors at the Taylor (Ind.) University Invitational and repeated as the champion of the Northern Illinois Huskie Invitational.

The Five-Finger Discount

Notre Dame comes into this week's tournament leading the nation in steals with 16.3 thefts per game. The Fighting Irish also have recorded double-digit steals in nine of 12 games this season, including four contests with 20-plus steals.

Highlighting this year's takeaway brigade for Notre Dame was a school-record 36-steal performance in the season-opening victory against New Hampshire on Nov. 12 at Purcell Pavilion. The Fighting Irish followed that up three days later with 26 thefts in a win over Morehead State, and also logged 24 steals at Valparaiso (Dec. 2) and 23 steals against IUPUI (Nov. 26).

Prior to this season, Notre Dame had posted 23 steals in a game just seven times in the first 33 years of the Fighting Irish women's basketball program (and only three games with 25-plus steals in that time, none since a then-record tying 29 steals at Saint Louis on Jan. 31, 1991).

Individually, Notre Dame has nine different players with double-digit steals this season, led by junior guard **Natalie Novosel**, who has registered 27 thefts (2.3 per game), and senior guard **Brittany Mallory**, who has collected a team-high 2.5 steals per game (tied for fifth in the BIG EAST).

The 700 Club

With an all-time record of 698-305 (.696), Notre Dame is closing in on the 700th win in school

history, a milestone that 30 NCAA Division I programs have reached, including three this season (Duke, Kansas and Missouri State, all earlier this month).


The Fighting Irish actually are in a race with Middle Tennessee and Saint Joseph's (Pa.) to

see which school will be the next to reach the 700-win mark. MTSU currently has 699 victories as they prepare to visit No. 11 Kentucky on Wednesday. Meanwhile, SJU next will play host to New Hampshire Tuesday afternoon.

Another Present Under The Tree

Notre Dame is 22-11 (.667) all-time in in its first game after the Christmas holiday, with a 10-5 (.667) record away from South Bend and a 16-7 (.696) record in the **Muffet McGraw** era (1987-88 to present).

The Fighting Irish also have won their last seven games coming off the Christmas break,



Sunday Monday

Tuesday

Wednesday

Time of Game

Thursday

Friday Saturday

Day of the Week

10-11

Trends

2-0

0-0

1-1

0-1

2-0

including a 85-52 victory at Central Florida last season (Dec. 29, 2009). Wednesday will mark the first time Notre Dame has played on the road right after Christmas in three consective years since a five-season run of post-Yuletide road contests from 2000-04.

▋ĎĎ╏┨₤₸▋₿₽₽₿₩

<u>Ringing In The New Year</u>

Notre Dame is 19-14 (.576) all-time in its last game of the calendar year, with an 11-11 record away from South Bend and a 16-7 (.696) record in the McGraw era. The Fighting Irish also have won their last three games when closing out the month of December, including a 74-69 victory over No. 18/16 Vanderbilt last Dec. 31 at Purcell Pavilion.

Game #12 Recap: Valparaiso

Natalie Novosel scored 18 points while **Natalie Achonwa** and **Brittany Mallory** added 12 apiece to help No. 17 Notre Dame easily beat Valparaiso 94-43 on Dec. 20 at VU's Athletics-Recreation Center.

Notre Dame (9-3) had 24 steals and led by as many as 50 in the second half.

The Fighting Irish, who have a tradition of slow starts against the Crusaders, jumped out to a 10-2 lead at the first media time out and never looked back.

They built the lead to 34-11 with 6:45 left in the first half before subbing liberally.

Novosel and Mallory had 10 points each at halftime for Notre Dame, which also recorded 14 steals and four blocked shots at the intermission.

The second half was more of the same as the Irish built their lead as high as 54 points in the final five minutes.

Stefanie Lang scored 11 points to lead the Crusaders (2-9).

Noting The Valparaiso Game

- Notre Dame posts its fourth 50-point win this season, and sixth by at least 35 points (both school records).
- The 51-point margin tied for the third-largest road win in school history, and largest since Nov. 20, 2007 (94-41 at Central Michigan).
- The Fighting Irish also top the 90-point mark for the sixth time this year, one shy of the school record set three times (1996-97, 1998-99 and 2007-08).
- Notre Dame earns its 23rd consecutive win when coming out of its December final exam break, a run that started following a 73-67 home loss to UCLA on Dec. 21, 1985 (two seasons before **Muffet McGraw** took over as the Fighting Irish head coach — no games played between exams and Christmas in 1994 and 1997); the last two seasons, the Fighting Irish have won their first game after finals by at least 50 points (90-31 over Charlotte exactly one year earlier at Purcell Pavilion).
- Notre Dame earns its 15th consecutive win heading into the Christmas holiday break and rises to 25-9 (.735) all-time in pre-Yuletide contests (last loss: 87-83 at Michigan State on Dec. 21, 1995, the program's first in the BIG EAST Conference).
- The Fighting Irish register their 36th consecutive victory against a current Horizon

League member (second this season after an 85-54 win over Butler on Nov. 28 at Purcell Pavilion), a streak that began after a 65-62 home loss to Butler on Jan. 22, 1994; Notre Dame is 107-14 (.884) all-time against current Horizon League teams, including a 45-9 (.833) mark on the road.

- The Fighting Irish have won 16 consecutive games against other Indiana schools, improving to 121-32 (.791) all-time against instate opponents, with a 61-21 (.744) record outside of South Bend — Notre Dame went 4-0 against Indiana schools this season, also defeating IUPUI (95-29), Butler (85-54) and Purdue (72-51).
- The Fighting Irish move to 24-0 all-time against Valparaiso, with an 11-0 series record on the road.
- The 51-point margin is the second-largest in Notre Dame's 24-game series with Valparaiso, topped only by an 84-27 Fighting Irish win over the Crusaders on Jan. 21, 1982, in Valparaiso.
- Notre Dame has held Valparaiso to fewer than 60 points in 22 of 24 series games.
- The Fighting Irish recorded at least 20 steals for the fourth time this season, notching at least 24 steals for the third time (Notre Dame had just seven 23-steal games in the program's first 33 years of existence).
- The Fighting Irish shot at least 50 percent from the field for the fourth consecutive game and seventh time in the past eight outings (season-low .387 at second-ranked Baylor on Dec. 1).
- Notre Dame posted a season-high +21 rebound margin (44-23, including 18 offensive rebounds), its largest advantage on the glass since Jan. 6, 2009, at DePaul (50-29, +21).
- The Fighting Irish dished out at least 20 assists for the eighth time this year.
- Brittany Mallory scored a season-high 12 points and matched her season best with five steals.
- Fraderica Miller scored a season-high eight points and tied her career high with five steals.
- For the second consecutive game, a Notre Dame player came close to a perfect shooting night — Natalie Novosel had a game-high 18 points (6-7 FG, 6-6 FT) after freshman forward Natalie Achonwa scored a career-best 14 points (7-8 FG) in the Dec. 11 win over Creighton at Purcell Pavilion.
- **Devereaux Peters** recorded a season-high four blocked shots.
- Skylar Diggins handed out a game-high five assists, the seventh time this season she has had 5+ assists in a game.

Polling Station

Notre Dame was ranked 17th in the Dec. 20 Associated Press poll. That marked the 65th consecutive AP poll appearance for the Fighting Irish, extending the program record that started with the AP preseason poll in 2007-08 (the old record was 59 consecutive weeks from 1998-2001).

This year's No. 12 preseason ranking (currently a season high) also represented the 11th time in the past 12 years (starting with the 1999-2000

Day games (before 6 p.m local time)	6-1
Night games (6 p.m. or later local time)	3-2
Location	
Home games	7-1
Road games	2-2
Neutral site games	0-0
Halftime score	
Leading at the half	9-0
Tied at the half	0-1
Trailing at the half	0-2
Individual scoring	
Two or fewer double-figure scorers	0-1
Three double-figure scorers	3-0
Four double-figure scorers	4-2

Three double-figure scorers	3-0
Four double-figure scorers	4-2
Five or more double-figure scorers	2-0

Rebounding margin

Grab more rebounds than opponents	8-1
Grab same number of rebounds	0-0
Grab fewer rebounds than opponents	1-2

Field goal shooting

Higher pct. than opponent	8-2
Lower pct. than opponent	0-1
Same pct. as opponent	1-0
Shoot 45% or better	9-1
Shoot less than 45%	0-2
Hold opponent under 40%	8-1

Free throw margin

Make more free throws	8-0
Make same number of free throws	0-0
Make fewer free throws	1-3

Turnovers

Commit fewer turnovers	9-0
Commit same number of turnovers	0-0
Commit more turnovers	0-3

Miscellaneous

Vs. Top 25 (AP or ESPN/USA Today polls)	0-3
On commercial television	1-1
In white jerseys	6-1
In alternate white jerseys (green trim)	1-0
In alternate white jerseys (pink trim)	0-0
In blue jerseys	2-2
In green jerseys	0-0

Margin of Victory

1-5 points	0-2
6-10 points	0-0
11-15 points	0-1
16-20 points	0-0
21+ points	9-0
In overtime games	0-1

Conference Affiliation

America East	1-0
Atlantic Coast	1-0
BIG EAST	1-0
Big Ten	1-0
Big 12	0-1
Horizon League	2-0
Missouri Valley	1-0
Ohio Valley	1-0
Pac-10	0-1
Southeastern	0-1
Summit League	1-0
West Coast	0-0

Month	
November	5-2
December	4-1
January	0-0
February	0-0
March	0-0





Quick Fac

Notre Dame Quick Facts
Official Name: University of Notre Dame
Location: Notre Dame, Ind.
Enrollment: 8,363 (undergraduate) / 11,731 (overall)
Founded: 1842
Colors: Gold and Blue
Nickname: Fighting Irish
School Fight Song: Notre Dame Victory March
Conference: BIG EAST
Arena: Purcell Pavilion at the Joyce Center (cap. 9,149)
President: Rev. John I. Jenkins, C.S.C.
Provost: Thomas G. Burish
Executive Vice President: John Affleck-Graves
NCAA Faculty Representative: Patricia Bellia
Director of Athletics: Jack Swarbrick
Senior Deputy Athletics Director/SWA: Missy Conboy
Associate Athletics Director (WBB): Jill Bodensteiner
Head Coach: Muffet McGraw (Saint Joseph's (Pa.) '77) Record: 622-247 (.716) - 29th season At Notre Dame: 534-206 (.722) - 24th season At Purcell Pavilion: 269-53 (.835)
Associate Head Coach:
Jonathan Tsipis (North Carolina '96) - 8th season
Associate Coach:
Carol Owens (Northern Illinois '90) - 11th season
Assistant Coach:
Niele Ivey (Notre Dame '00) - 4th season
Coordinator of Basketball Operations:
•
Stephanie Menio (Pittsburgh '04) - 6th season Associate Director of Operations & Technology:
Angie Potthoff (Penn State '97) - 6th season
Administrative Assistant: Tinia Scott
Athletic Trainer: Anne Marquez
Strength & Conditioning Coach: Craig Cheek
Academic Counselor: Chad Grotegut
Equipment Manager: Kathy Speybroeck
Student Managers:
Stephen Lauria (Sr., Staten Island, N.Y.)
Brian Monson (Sr., Rochester, Minn.)

Women's Basketball History

34th Season:

1st game, Dec. 3, 1977 vs. Valparaiso (W, 48-41)					
All-Time Record: 698-305 (.696)					
Record At Purcell Pavilion:					
34th season, 346-87 (.799)					
Record In The BIG EAST (regular season):					
16th season, 189-60 (.759)					
Conference/Membership Affiliations:					
AIAW D-III independent (1977-78 through 1979-80)					
AIAW D-I independent (1980-81)					
NCAA D-I independent (1981-82 through 1982-83)					
North Star (1983-84 through 1987-88)					
*Midwestern Collegiate (1988-89 through 1994-95)					
BIG EAST (1995-96 to present)					
Regular-Season Conference Championships (8):					
North Star - 1985, 1986					
*Midwestern Collegiate - 1989, 1990, 1991, 1994, 1995					
BIG EAST - 2001					
Conference Tournament Championships (5):					
North Star - N/A					
*Midwestern Collegiate - 1989, 1990, 1991, 1992, 1994					
BIG EAST - None					
NCAA Championship Appearances (17):					
National Champion - 2001					
Final Four - 1997, 2001					
Elite 8 - 1997, 2001					
Sweet 16 - 1997, 1998, 2000, 2001, 2003, 2004, 2008, 2010					
Berths - 1994, 1996-2010					
Consecutive NCAA Championship Appearances:					
15 (1996-present)					
NIT Appearances (4):					
1986 (3rd place), 1989 (7th place), 1991 (8th place),					
1995 (3rd place)					
Consecutive Postseason Appearances:					
17 (1994-present); 16 NCAAs, 1 NIT					

* - now known as the Horizon League



campaign) that Notre Dame has appeared in the preseason AP poll, something only eight schools in the nation have done - Connecticut, Duke and Tennessee have shown up in all 12 during that span, while Georgia, North Carolina, Oklahoma and Stanford join the Irish with 11 preseason AP poll berths.

Notre Dame has been ranked in the AP poll for 204 weeks during the program's 34-year history, with every one of those appearances coming in the Muffet Mc-Graw era (since 1987-88). McGraw ranks 13th among all active NCAA Division I head coaches for weeks in the AP poll, and also is 22nd all-time in that category

AP Poll Appearances				
1	ctive D-I Coach			
1.	Summitt (Tenn)	587		
2.	Landers (UGa)	455		
3.	VanDerveer (Stan)	395		
11.	Chancellor (LSU)	261		
12.	Blair (TAMU)	234		
13.	♦McGraw (ND)	204		
All	-Time D-I Coac	hes		
1.	Summitt (Tenn)	587		
2.	Landers (UGa)	455		
3.	VanDerveer (Stan)	395		
20.	Weller (Md)	227		
21.	Grentz (Illinois)	225		
22.	♦McGraw (ND)	204		

NOTE: through Dec. 20 AP poll; In addition, the most recent team coached is listed Fighting Irish are ranked 15th in the

Dec. 21 ESPN/USA Today/WBCA coaches' poll. Notre Dame now has been ranked in the coaches' survey for 65 of the past 66 weeks, falling just outside the Top 25 in the final poll of the 2008-09 season. Nevertheless, the Fighting Irish have appeared in the coaches' poll for a total of 196 weeks during their history (all coming during McGraw's tenure).

More Polling Data

Notre Dame head coach Muffet McGraw is one of 30 people in NCAA Division I women's basketball history who have both played for and coached a team that has appeared in the Associated Press Top 25 poll.

Besides her 204 AP poll appearances while coaching at Notre

Dame, McGraw was the starting point guard at Saint Joseph's (Pa.) as a senior in 1977, helping the Hawks rise to No. 3 in the nation.

Of the 30 people on this list, 16 currently are NCAA Division I head coaches (see accompanying chart), including former Fighting Irish point guard and assistant coach **Coquese Washington** ('92), who helped Notre Dame to its first-ever AP poll ranking in 1990-91, and is in her fourth season as head coach at Penn State, guiding the Lady Lions into the AP poll at No. 23 on Jan. 25, 2010.

AP Poll Appearances As Player & Coach (active coaches only) Amanda Butler (Florida)

Sylvia Crawley (Boston Coll.) June Daugherty (Wash. St.) Nell Fortner (Auburn) MaChelle Joseph (Ga. Tech) Wendy Larry (ODU) Joanne McCallie (Duke) Muffet McGraw (ND) Katie Meier (Miami-Fla.) Kim Mulkey (Baylor) Kathy Olivier (UNLV) Jennifer Bizzotti (Hartford) Dawn Staley (S. Carolina) Charli Turner Thorne (Ariz. St.) Coquese Washington (Penn St.) Terri Williams-Flournoy (G'town)

NOTES: Current teams listed ... all coaches shown have made AP pol with current teams except Daugherty (did so at Boise State and Washington), Olivier (UCLA) and Staley (Temple) ... Butler, Larry and Olivier are coaching at their alma maters.

Six of the 16 active coaches in this group - including McGraw - led their teams to this year's NCAA Championship, while McGraw and Baylor's Kim Mulkey are the only active skippers to play for and coach a team in the AP poll, and

2010-11 Notre Dame Top Bench Scorers					
Player	Points	Opponent/Date			
Natalie Achonwa	14	Creighton, 12/11/10			
Erica Solomon	14	Wake Forest, 11/27/10			
Kayla McBride	14	Morehead State, 11/15/10			
Natalie Achonwa	13	at Providence, 12/8/10			
Natalie Achonwa	12	at Valparaiso, 12/20/10			
Natalie Achonwa	12	Purdue, 12/5/10			
Erica Solomon	12	IUPUI, 11/26/10			
Erica Solomon	11	at Providence, 12/8/10			
Natalie Achonwa	11	Wake Forest, 11/27/10			
Kayla McBride	11	UCLA, 11/18/10			
Erica Solomon	11	New Hampshire, 11/12/10			
Ariel Braker	10	IUPUI, 11/26/10			
Natalie Achonwa	10	Morehead State, 11/15/10			
Kaila Turner	10	Morehead State, 11/15/10			
Game-high scorers in italics					

▋▋₫╬₹₤₮₶₡₰₿

also coach that team to a national title (McGraw in 2001, Mulkey in 2005).

A Grand Occasion

The Dec. 5 game against Purdue marked a significant milestone in Notre Dame women's basketball history, as the Fighting Irish played their 1,000th all-time game, defeating the Boilermakers, 72-51. Notre Dame has an all-time record of 697-305 (.696) in 34 seasons of varsity competition, including a 346-87 (.799) record at Purcell Pavilion.

The Fighting Irish played their first game on Dec. 3, 1977, defeating Valparaiso, 48-41 at Purcell Pavilion. Notre Dame would play its first three seasons as a Division III program in the Association for Intercollegiate Athletics for Women (AIAW) before moving up to the Division I level in 1980-81. The following season, the Fighting Irish would begin competing under the NCAA banner.

Peters Adds Griner To SWAT Team

Senior forward Devereaux Peters has made a living as a shot blocking presence in the paint for Notre Dame throughout her career, with her 6-foot-2 frame and 77-inch wingspan. However, on Dec. 1 at No. 2/3 Baylor, she added another notch to her belt in historic fashion.

At the 10:22 mark of the second half, the Ladv Bears threw an entry pass in to their 6-foot-8 sophomore All-America center Brittney Griner, but as she turned to shoot, Peters rotated perfectly from the weak side and rejected Griner's shot out of bounds. It was one of the highlights in a 17-2 Fighting Irish run that pulled Notre Dame within six points of Baylor with five minutes left.

It's believed to be the first time in Griner's two-year college career that she has had a shot blocked. A video clip of Peters' block has been posted on the Notre Dame Women's Basketball YouTube channel (search for "notredameirishhoops" or click the link through the sidebar on the women's basketball page at www.UND.com).

Notre Dame Picked Fourth In 2010-11 BIG EAST Coaches' Preseason Poll

Notre Dame was selected to finish fourth in the BIG EAST Conference in 2010-11, according to a preseason vote of the league's 16 head coaches released on Oct. 21 during the annual BIG EAST Women's Basketball Media Day at the B.B. King Blues Club & Grill in New York City.

The Fighting Irish picked up 177 points in the balloting (coaches may not vote for their own teams), placing behind only two-time defending

erlatives

(BBC)

EAS

Era

national champion Connecticut, which was a unanimous choice to win the conference title with 225 points, West Virginia (207 points, one first-place vote) and Georgetown (186 points) — St. John's rounded out the top five with 173 points.

Diggins Earns 2010-11 Preseason All-BIG EAST Honors

Along with picking Notre Dame to finish fourth in the conference this year in their preseason poll, the BIG EAST coaches unanimously voted sophomore guard **Skylar Diggins** to the 10-player Preseason All-BIG EAST Team.

A preseason candidate for the Women's Basketball Coaches Association (WBCA)/State Farm Wade Trophy, Naismith Trophy and the John R. Wooden Award, as well as a consensus preseason All-American by most major media outlets, Diggins is coming off one of the finest rookie seasons in Fighting Irish women's basketball history as the first freshman in 17 seasons to lead Notre Dame in scoring and the first rookie in 16 years to top 100 assists in her debut season. What's more, she finished as just the third player in program history (and the first freshman) to log 400 points, 100 assists and 75 steals in a single season, joining a pair of All-Americans and Frances Pomeroy Naismith Award (top senior in the nation 5-foot-8 and under) recipients - current Notre Dame assistant coach Niele Ivey (2000-01) and Megan Duffy (2004-05) — in achieving that distinction.

A 2009-10 honorable mention All-America selection by both the Associated Press and WBCA, Diggins led Notre Dame in scoring (13.8 ppg.), steals (2.6 spg.) and assists (tied - 3.2 apg.) last season, while ranking third on the squad in three-point percentage (.350) and free throw percentage (.782). She also chalked up a team-high 24 double-digit scoring games, including seven 20-point outings, capped by a season-high 31 points against Vermont in the second round of the NCAA Championship at Purcell Pavilion. That scoring effort was the highest ever recorded by a Fighting Irish rookie in NCAA postseason play, while her 13 field goals made tied the program record for an NCAA tournament game.

In 2009-10, Diggins set Notre Dame freshman records for steals (90), free throws made (111), free throws attempted (142) and minutes played (1,028), while ranking among the top five on the Irish rookie charts for points (3rd - 484), scoring average (tied/4th - 13.8 ppg.), field goals made (3rd - 169), field goals attempted (3rd - 385), three-point field goals made (4th - 35), threepoint attempts (5th - 100), three-point percentage (5th - .350), assists (3rd - 112), steals per game (2nd - 2.6 spg.), games started (tied/2nd - 30), games played (2nd - 35) and minutes per game (5th - 29.4).

McGraw Is Simply Legendary

The announcement on July 10, 2010, may have made it official, but it really only confirmed what Notre Dame fans have known for a very long time — head coach **Muffet McGraw** is a Hall of Famer.

McGraw, the 2001 consensus national coach of the year and winner of more than 600

games in her illustrious career, was one of six people — and the lone coach — named to the 2011 Women's Basketball Hall of Fame Class, as announced in Uncasville, Conn., during the "WNBA vs. USA Basketball: The Stars at the Sun Game" that was televised live nationally on ESPN from Mohegan Sun Arena.

The others in McGraw's Hall of Fame class include former Olympic gold medalists **Ruthie Bolton** (Auburn) and **Vicky Bullett** (Maryland), as well as **Val Ackerman**, the first WNBA president (1996-2005) and first female president of USA Basketball (2005-08), and a pair of threetime All-America players from the pre-NCAA era, **Pearl Moore** (Frances Marion) and **Lometa Odom** (Wayland Baptist).

The '11 class offically was introduced at the 2010 State Farm Tip-Off Classic on Nov. 16 at the XL Center in Hartford, Conn., before the Connecticut-Baylor game. The group will be enshrined June 10-12, 2011, during the 13th annual Induction Weekend at the Women's Basketball Hall of Fame in Knoxville, Tenn.

McGraw becomes the first Notre Dame selection for the Women's Basketball Hall of Fame. The Irish skipper also is the third BIG EAST Conference coach chosen for the honor, joining Rutgers' **C. Vivian Stringer** (2001) and Connecticut's **Geno Auriemma** (2006) in that elite company. First-year Seton Hall head coach **Anne Donovan** also was a member of the Women's Basketball Hall of Fame inaugural class in 1999, going in primarily for her accomplishments as a player at Old Dominion.

McGraw also will be the ninth active college head coach to enter the Women's Basketball Hall of Fame on the basis of her success on the sidelines. Besides Stringer and Auriemma, the others on this notable list are: **Pat Summitt** (1999 - Tennessee), **Van Chancellor** (2001 - LSU), **Tara VanDerveer** (2002 - Stanford), **Sylvia Hatchell** (2004 - North Carolina), **Andy Landers** (2007 - Georgia) and **Debbie Ryan** (2008 - Virginia).

<u>Riley's Double Zero Goes To The Rafters</u>

Ruth Riley, a three-time All-America center at Notre Dame during her storied career from 1997-2001, and the 2001 consensus national player of the year, was inducted into Notre Dame's Ring of Honor on Nov. 12 during a pregame ceremony before the Fighting Irish opened their 2010-11 season against New Hampshire at Purcell Pavilion.

A banner honoring Riley's number 00 was unveiled and now permanently hangs in the rafters of Purcell Pavilion, making her the first women's basketball player added to the Ring of Honor, and the second player overall following last spring's induction of men's basketball All-America forward **Luke Harangody**.

Beginning in 2010-11, the Notre Dame Athletics Department plans to honor annually additional former and present men's and women's basketball and volleyball players who have made distinguished and noteworthy contributions during their career while student-athletes at the University. A committee that will consist of Fighting Irish coaches and administrators will be formed to determine future inductees.

The only player in Notre Dame women's

Notre Dame Superlatives In The BIG EAST Era (1995-96 to present)

Longest winning streak: 23 games (Nov. 17, 2000-Feb. 14, 2001) Longest BIG EAST winning streak: 11 games (Jan. 3-Feb. 14, 2001) Longest losing streak: 3 games, four times (most

recently: Feb. 24-March 3, 2007) Longest BIG EAST losing streak: 3 games, twice

(most recently: Feb. 24-March 3, 2007) Most points scored in a game: 111 vs. West Virginia,

Jan. 7, 1999

Most points scored in a BIG EAST game: 111 vs. West Virginia, Jan. 7, 1999

Fewest points scored in a game: 38 vs. Villanova, Jan. 24, 2004

Fewest points scored in a BIG EAST game: 38 vs. Villanova, Jan. 24, 2004

Most points allowed in a game: 106 by Connecticut, Dec. 8, 1998

Most points allowed in a BIG EAST game: 106 by Connecticut, Dec. 8, 1998

Fewest points allowed in a game: 28 by Morehead State, Nov. 15, 2010

Fewest points allowed in a BIG EAST game: 31 by St. John's. Feb. 13, 2002

Largest margin of victory: 66 vs. IUPUI (95-29), Nov. 26, 2010

Largest margin of victory in BIG EAST game: 56 vs. Seton Hall (91-35), Jan. 31, 1998

Largest margin of victory in home game: 66 vs. IUPUI (95-29), Nov. 26, 2010

Largest margin of victory in road game: 53 at Central Michigan (94-41), Nov. 29, 2007

Largest losing margin: 39 at Tennessee (89-50), March 17, 2002

Most points allowed in a win: 93 by Illinois (101-93), Nov. 24, 1998

Most points scored in a loss: 84 vs. Texas A&M (88-84, ot), Dec. 3, 1995

Fewest points scored in a win: 38 vs. Villanova (38-36), Jan. 24, 2004

Fewest points allowed in a loss: 48 vs. Villanova (48-45), Feb. 26, 2002

Largest deficit overcome to win a game: 18 at Vanderbilt (59-57), Dec. 30, 2008

Largest deficit overcome to win a home game: 15 vs.

Pittsburgh (72-65), Feb. 28, 2006 Largest lead given up in a loss: 17 vs. Texas Tech

(69-65), March 25, 2000 Most consecutive points scored: 31 vs. Pittsburgh,

Jan. 18, 1997

Most consecutive points scored (start of game): 26 vs. Dayton, Dec. 13, 2003

Highest field goal percentage: .680 (34-50) vs. Boston College, Feb. 12, 1997

Lowest field goal percentage: .220 (13-59) at Seton Hall, March 1, 2005

Highest three-point percentage: 1.000 (5-5) vs. Duke, Nov. 17, 2004

Highest free throw percentage: 1.000 (18-18) at Valparaiso, Nov. 30, 2004

Most three-point field goals made: 13, twice (most recently: at Miami (Fla.), Jan. 2, 2002)

Most free throws made: 37 vs. Wake Forest, Nov. 27, 2010

Most assists: 32 vs. Michigan State, Dec. 11, 1999 Most blocked shots: 16 vs. Boston College,

Feb. 10, 2002

Most steals: 36 vs. New Hampshire, Nov. 12, 2010 Most turnovers forced: 49 vs. New Hampshire, Nov. 12, 2010

Fewest turnovers committed: 3 at Maryland, Nov. 16, 2007





201

AW

*l*ards

F Natalie Achonwa BIG EAST Freshman of the Week (Dec. 13)

G Skylar Diggins

BIG EAST Weekly Honor Roll (Dec. 6) Preseason All-BIG EAST Preseason AP Honorable Mention All-American Preseason WBCA/State Farm Wade Trophy Watch List Preseason John R. Wooden Award Watch List Preseason Naismith Trophy Watch List

G Natalie Novosel

WBCA Classic Most Valuable Player BIG EAST Weekly Honor Roll (Nov. 29)

F Devereaux Peters

WBCA Classic All-Tournament Team

F Erica Solomon

WBCA Classic All-Tournament Team

Top Purcell Pavilion Crowds

Rk.	Date	Opponent	Result	Atten.
T1.	1/15/01	#1 Connecticut	W, 92-76	11,418*
T1.	2/24/01	Georgetown	W, 65-53	11,418*
T1.	12/31/05	#1 Tennessee	L, 51-62	11,418*
T1.	1/5/08	#3 Tennessee	L, 63-87	11,418*
T1.	1/27/08	#1 Connecticut	L, 64-81	11,418*
T1.	12/7/08	#17 Purdue	W, 62-51	11,418*
7.	12/2/07	Michigan	W, 77-46	10,825
8.	1/27/09	Rutgers	L, 68-78	10,082
9.		#25 DePaul	W, 62-59	10,011
	2/10/02	#16 Boston College	W, 60-44	9,676
11.		Michigan (NCAA)	W, 88-54	9,597
12.	12/3/06	Indiana	L, 51-54	9,494
13.	1/4/03	#7 Purdue	L, 54-71	9,483
T14.	12/31/09	#18 Vanderbilt	W, 74-69	9,149*
T14.	1/24/10	#16 West Virginia	W, 74-66	9,149*
T14.	2/6/10	Pittsburgh	W, 86-76	9,149*
T14.	2/14/10	DePaul	W, 90-66	9,149*
T14.	2/23/10	Marquette	W, 82-67	9,149*
T14.	3/1/10	#1 Connecticut	L, 51-76	9,149*
T14.	12/5/10	Purdue	W, 72-51	9,149*
21.	11/15/09	ArkPine Bluff	W, 102-57	
22.	1/9/10	Villanova	W, 81-46	8,917
	1/26/02	#16 Virginia Tech	W, 64-57	8,878
T24.	11/26/10		W, 95-29	8,848
T24.	12/11/10	Creighton	W, 91-54	8,848

* = indicates sellout crowd (11,418 thru '08-09; currently 9,149) Rankings from AP poll // **Boldface** games played this season



basketball history with 2,000 career points and 1,000 rebounds, Riley ranks as the program's all-time leader in seven categories, including rebounds (1,007), blocked shots (370 - fifth in NCAA history) and field goal percentage (.632 - 11th in NCAA history). What's more, the Macy, Ind., native ranks third in school history with 2,072 points, and holds the Fighting Irish single-game scoring record with 41 points in a January 1998 win over Providence. Riley also played a pivotal role in Notre Dame's run to the 2001 NCAA national championship, earning Final Four Most Outstanding Player honors after scoring 28 points and grabbing 13 rebounds in the title game victory over Purdue, capped by her gamewinning free throws with 5.8 seconds remaining.

A 10-year WNBA veteran (the past four with the San Antonio Silver Stars), two-time WNBA champion and 2004 Olympic gold medalist, Riley was back on campus with the other members of the 2001 championship team for ceremonies honoring the 10th anniversary of that milestone achievement in Notre Dame athletics history.

Half And Half

During the past decade, Notre Dame has been nearly unbeatable when it has the lead at halftime. The Fighting Irish are 197-17 (.921) since the start of the 2000-01 campaign when they go into the dressing room with the lead, including wins in 125 of their last 136 such contests, and 34 in a row since a 58-47 loss to Villanova on March 8, 2009, in the BIG EAST Championship quarterfinals at Hartford's XL Center (Notre Dame led 25-21 at intermission).

The Fighting Irish have been up at the break in nine games this year, including their Dec. 20 win at Valparaiso when they led 49-23 through the first 20 minutes.

The Best Offense Is A Good Defense...

During the past 16 seasons, Notre Dame has discovered that a solid defensive effort can almost certainly guarantee a victory. In fact, since the beginning of the 1995-96 season (Notre Dame's first in the BIG EAST Conference), the Fighting Irish have an amazing 216-15 (.935) record when they hold their opponents below 60 points in a game, including victories in eight contests this season (New Hampshire, Morehead State, IUPUI, Butler, Purdue, Providence, Creighton, Valparaiso).

...But Sometimes You Have To Score If You Want To Win

Not resting solely on its defensive laurels, Notre Dame also seemingly has found the magic mark when it comes to outscoring its opponents. During the past 16 seasons (since 1995-96), the Fighting Irish are 147-5 (.967) when they score at least 80 points in a game. The only blemishes on that record are three overtime losses to Texas A&M (88-84) and Michigan State (87-83) in 1995 and UCLA (86-83 in double OT) in 2010, as well as a 106-81 loss to Connecticut in 1998, and an 81-80 loss to DePaul in 2008.

Notre Dame has topped the 80-point mark in eight games this year (7-1 record) after going 17-0 last season when it scored at least 80 points, including four games when it topped the 90-point mark (a plateau the Fighting Irish already have attained six times this season, one short of the school record set on three occasions - 1996-97, 1998-99 and 2007-08).

▯▯▯▯◧▯

Now That's A Home Court Advantage

One of the hallmarks of Notre Dame's success has been its stellar play at home. In fact, the Fighting Irish have been virtually untouchable at home in recent years, winning 196 of their last 222 games (.883) at the 9,149-seat Purcell Pavilion, including winning streaks of 51 and 25 games in that span. Notre Dame also has a 106-18 (.855) record in BIG EAST Conference play at the former Joyce Center, sporting a 31-game league winning streak at home before it ended with a 48-45 loss to Villanova in the '02 home finale.

The Fighting Irish have been particularly strong when it comes to non-conference games at home, winning 92 of their last 100 non-BIG EAST contests (.920) at Purcell Pavilion, dating back to the 1994-95 season. Five of the eight losses in that span came at the hands of Big Ten Conference opponents (four by 12 points or less) - Wisconsin in 1996 (81-69), Purdue in 2003 (71-54), Michigan State in 2004 (82-73 OT), Indiana in 2006 (54-51) and Minnesota in 2009 (79-71) - with the other defeats coming to Tennessee in 2005 (62-51) and 2008 (87-63), and to UCLA in 2010 (86-83 in 2OT). The Purdue loss also snapped a 33-game non-conference home winning streak which began after the UW setback.

Since its inaugural season in 1977-78, Notre Dame has played all of its games at the former Joyce Center, posting a 346-87 (.799) record at the venerable facility. Three times (1999-2000, 2000-01 and 2003-04), the Fighting Irish went a perfect 15-0 at home, which was the school record for home victories in a season prior to last year, when Notre Dame went 16-1, capped by an 84-66 triumph over Vermont on March 23, 2010, in the second round of the NCAA Championship.

Irish Are The Hottest Ticket In Town

The 2009-10 season saw an unprecedented surge in fan support for Notre Dame women's basketball, as the Fighting Irish set new program records for the highest year-end NCAA attendance ranking (fourth), highest average attendance (8,377 fans per game) and most sellouts (six) in a single season. And, as the old saying goes — "you ain't seen nothin' yet."

For the second consecutive preseason, Notre Dame fans have all but exhausted the program's season ticket packages (close to 7,500) and are snapping up single-game ducats at a rate that will have the Fighting Irish challenging their freshly-minted single-season average attendance record in 2010-11.

Notre Dame has wasted little time in getting started with that challenge, averaging 8,452 fans for its first eight home games this season, including a sellout crowd of 9,149 for the Dec. 5 win over in-state rival Purdue.

Part of the appeal of Notre Dame women's basketball can be traced to the renovated

Purcell Pavilion at the Joyce Center, which has yet another new feature this season with the addition of a four-sided LED video scoreboard high above center court, as well as LED auxiliary scoreboards above all four court-level entrance ramps and at the scorer's table.

Irish On Your Radio Dial

Beginning with the 2008-09 athletics year, the Notre Dame athletics department announced it had partnered with the LeSEA Broadcasting Network, making Pulse FM (96.9/92.1) the new radio home of Notre Dame women's basketball in the South Bend market.

LeSEA originates all Notre Dame women's basketball games, with those events carried on Pulse FM (96.9/92.1), marking a return to the FM side of the dial for the first time since the 1998-99 season. Combined, these two stations blanket the nation's No. 91 media market (South Bend-Elkhart), covering a 21-county area in northern Indiana and southwest Michigan that contains more than 1.35 million listeners (better than 800,000 in the greater South Bend area alone). All told, Notre Dame's women's basketball network stretches from Kalamazoo, Mich., to the north, North Judson, Ind., to the west, Macy, Ind., (home of former Irish All-America center Ruth Riley) to the south, and LaGrange, Ind., to the east.

Women's basketball game broadcasts also continue to be streamed live and free of charge on Notre Dame's official athletics web site (www.UND.com) through the Fighting Irish All-Access multimedia package.

Bob Nagle, the voice of Notre Dame women's basketball from 1996-97 through 1998-99 (including the program's first NCAA Final Four berth in 1997), returns for his third season in his second stint as the radio play-by-play broadcaster for the Fighting Irish.

Notre Dame On The Small Screen

Notre Dame will have at least 24 regular season games televised during the 2010-11 season. Highlighting this year's broadcast schedule are seven nationally- or regionallytelevised Fighting Irish women's basketball contests, including the program's fourth-ever appearance on network television (Jan. 8 vs. Connecticut on CBS), two showings on the ESPN family of networks, and three others on CBS College Sports.

In addition, Notre Dame continues to expand its broadcast reach globally on the Internet. All Fighting Irish regular-season home games not selected for commercial TV coverage will be webcast live on the official Notre Dame athletics web site, www.UND.com, via the site's free multimedia package, Fighting Irish All-Access.

This year's TV slate continues a trend that has seen the Fighting Irish become a regular fixture on television. Beginning with the NCAA championship season of 2000-01 and continuing through the Dec. 20 Valparaiso contest (a Horizon League TV webcast), Notre Dame has played in 177 televised games, including 123 that were broadcast nationally.

Oh Captain, My Captain

Senior forward Becca Bruszewski and senior guard Brittany Mallory are serving as Notre Dame's team captains for the 2010-11 season. Both players received the captain's honor for the first time in their respective careers following a preseason vote by their teammates.

Irish Fans Crave Another Big Mac Attack

It's year four of Notre Dame's wildly-successful "Big Mac" promotion, offering fans a coupon for a free Big Mac from South Bend-area McDonald's restaurants if the Fighting Irish score at least 88 points in a home game.

In the four-year history of the promo-

IPFW

DePaul

2008-09

*Gannon

Evansville

Svracuse

2007-08

*Hillsdale

Miami (Ohio)

Boston Coll.

Canisius

Valparaiso

Marquette

So. Florida

- exhibition game

*Michigan Tech McBride FG

Indianapolis Solomon FT

Charlotte Christiansen 3FG

Loyola-Chicago Novosel FG

*So. Indiana Williamson FG

Turner FG

Forr FG

Achonwa FT

Bruszewski FT

Williamson FG

Bruszewski FT

Novosel FT

Solomon FG

Lechlitner FG

Mallory FT

Barlow FG

Mallory FG

Mallory FT

Allen FG Schrader FG

Mallory 3FG

Novosel 3FG

tion (and counting exhibition games), ND's "Big Mac Baskets" Notre Dame has hit <u>2010-11</u> the 88-point mark 24 times, includ-New Hampshire McBride FG ing wins this year Morehead State Michigan IUPUI over Wake Forest Solomon FT Tech (exhibition). Creighton New Hampshire, 2009-10 Morehead State, IUPUI, Wake Forest UAPB and Creighton. Valparaiso

It should come as no surprise that in the short history of the promotion, the Notre Dame player with the most "Big Mac" baskets shares the same initials with the tasty burger senior guard Brittany Mallory, who sent the crowd home happy (and presumably with full bellies) four times during the promotion's inaugural run in 2007-08.

And for those tracking such things (or perhaps falling under the heading of "media

relations director has too much time on his hands"), 14 different players have converted the "burger ball", including eight current members of the Fighting Irish roster.

What's more, of the 24 Big Mac games to date, 13 have been reached on two-point baskets, eight on free throws, and three on three-pointers.

Next Game: Southeast Missouri State

After returning from Seattle. Notre Dame will ring in the new year at home on Jan. 2, as it plays host to Southeast Missouri State in a 2 p.m. (ET) matinee at Purcell Pavilion. It will be the first-ever matchup between the schools, while the Fighting Irish will be aiming to open January with a victory for the 14th time in its 16-year BIG EAST Conference era.

Southeast Missouri (4-8) has lost three in a row as it prepares to come off the Christmas break on Thursday, playing host to Lindenwood-Belleville in an afternoon contest, its lone game prior to visiting South Bend next weekend.

P -S ignees

University of Notre Dame head women's basketball coach Muffet McGraw announced Nov. 11 that three of the country's top high school student-athletes have chosen to continue their academic and athletic careers with the Fighting Irish, each signing a National Letter of Intent to attend Notre Dame beginning in the fall of 2011.

Madison Cable, a 5-11 guard from Mount Lebanon, Pa. (Mount Lebanon High School), Whitney Holloway, a 5-4 guard from Plainfield, III. (Montini Catholic High School) and Markisha Wright, a 6-2 forward from Des Moines, Iowa (Des Moines East High School) all made their official commitments to the Fighting Irish during the early signing period.

All three student-athletes are rated among the top 60 players in the country by various national recruiting services. As a group, this trio currently is a consensus top-20 class by all major recruiting outlets (as high as No. 7 by Blue Star Basketball), giving Notre Dame a Top 25 class for the 15th consecutive year, a streak only two other schools in the country (Connecticut and Tennessee) can match

A capsule look at the newest additions to the Notre Dame women's basketball program follows:

MADISON CABLE, 5-11, G (Mt. Lebanon, Pa./Mt. Lebanon) Statistics/Records: Beginning fourth year at Mount Lebanon High School (combined record of 89-8, .918) ... career pergame statistical averages of 10.8 points, 5.9 rebounds, 3.6 steals and 3.0 assists ... helped Blue Devils to back-to-back Pennsylvania Class AAAA state championships in 2009 and 2010 (combined record of 60-2), following berth in Class AAAA title game as freshman (2007-08) ... in past two championship seasons, has per-game averages of 13.5 points, 7.0 rebounds, 4.5 steals and 3.5 assists ... enjoyed considerable success on AAU circuit, playing for Western Pennsylvania Bruins ... averaged 26.0 ppg., in 2009-10, following similar productive offensive performances in 2008-09 (22.0 ppg.) and 2007-08 (18.0 ppg.).

Awards/Honors: Sporting News preseason honorable mention All-American (2010-11) ... MaxPreps honorable mention All-American (2010) ... ESPN Rise Underclassman All-America Team (2010) ... first-team all-state (2010) ... 2010 Pittsburgh Tribune-Review Player of the Year ... 2010 ESPN/ WTAE Female Basketball Player of the Year ... two-time first-team all-WPIAL pick (2009, 2010) ... two-time Pittsburgh Post-Gazette Fabulous Five (overall and south side in 2010; south side in 2009) ... first-team all-tournament at 2009 Nike Tournament of Champions ... 52nd by ESPN Hoopgurlz ... 68th by Collegiate Girls Basketball Report (16th among small forwards) ... 76th by All-Star Girls Report (14th among shooting guards) ... 99th by Blue Star Basketball.

WHITNEY HOLLOWAY, 5-4, G (Plainfield, III./Montini Catholic) Statistics/Records: Entering fourth year as starter at Montini Catholic High School (combined record of 89-13, .873) ... career per-game statistical averages of 11.0 points, 4.8 assists and 3.6 steals ... led Broncos to first Illinois Class 3A state championship in school history in 2010, following state third-place finish (semifinalist berth) in 2008 ... sparkled on AAU circuit, playing for Full Package/Midwest Elite ... helped Midwest Elite to four titles during summer 2010 AAU season - U.S. Junior Nationals in Washington, D.C., USJN Mid-America Challenge (Champaign, III.), USJN Premier Invitational (Cincinnati, Ohio) and USJN Summer Final (Chicago).

Awards/Honors: Two-time all-state (2010 - first team; 2009 - second team) ... 20th by Collegiate Girls Basketball Report (fourth among point guards) ... 29th by Blue Star Basketball ... 45th by All-Star Girls Report (15th among point guards).

MARKISHA WRIGHT, 6-2, F (Des Moines, Iowa/East)

Statistics/Records: Beginning fourth year at East High School (combined record of 61-10, .859) ... career per-game statistical averages of 11.2 points and 6.3 rebounds helped pace Scarlets to Iowa Class 4A state runner-up finish in 2010 ... found great success on AAU circuit, playing for All Iowa Attack ... averaged 12.0 ppg., 11.0 rpg., 3.0 bpg., in AAU play.

Awards/Honors: Sporting News preseason honorable mention All-American (2010-11) ... two-time first-team all-state (2009, 2010) ... 51st by All-Star Girls Report (eighth among centers) ... 53rd by Blue Star Basketball ... 77th by Collegiate Girls Basketball Report (12th among power forwards).

Notre Dame Incoming Class of 2011

5-11, G, Mt. Lebanon, Pa. (Mt. Lebanon) Madison Cable 5-4, G, Plainfield, III. (Montini Catholic) Whitney Holloway Markisha Wright 6-2. F. Des Moines, Iowa (East)







Individual Statistics						
		В	IG EAST - All Games		NCAA Division I	BIG EAST - Conference Games Only
Category		Rank	Leader	Rank	Leader	Rank Leader
Scoring (Top 30 BIG EAST / To	op 100 N0	CAA)				
Natalie Novosel	15.4	8	25.5, Maya Moore, UCONN	-	26.2, Elena Delle Donne, Delaware	
Skylar Diggins	13.0	20		-		
Field Goal Percentage (Top 15	BIG EAS	ST / To	p 100 NCAA)			
Natalie Achonwa	.634	1	.634, Natalie Achonwa, ND	-	.767, Carolyn Swords, Boston College	9
Kayla McBride	.539	t-7		-		
Devereaux Peters	.536	10		-		
Becca Bruszewski	.512	15		-		
Assists (Top 15 BIG EAST / To	p 100 NC	CAA)				
Skylar Diggins	4.5	7	5.6, Rubylee Wright, GU	_	9.6, Courtney Vandersloot, Gonzaga	
Free Throw Percentage (Top 1	5 BIG EA	ST / T	op 100 NCAA)			
Natalie Novosel	.786	9	.889, Jania Sims, PITT	-	.987, Lauren Prochaska, Bowling Gree	en
Steals (Top 15 BIG EAST / Top	100 NC/	AA)				
Brittany Mallory	2.5	t-5	3.3, Angel Robinson, MU	-	5.0, Demetria Frank, Bethune-Cookma	an
Natalie Novosel	2.3	12		_		
Skylar Diggins	2.0	t-14		_		
Blocked Shots (Top 15 BIG EAST / Top 100 NCAA)						
Devereaux Peters	1.3	t-12	3.5, Kayla Alexander, SU	_	5.2, Louella Tomlinson, Saint Mary's (C	Calif.)
Offensive Rebounds (Top 15 BIG EAST)						
Natalie Achonwa	2.8	15	4.5, Kandice Green, SHU	-	not kept	
Conference stats through Dec. 27	// NCAA	stats th	nrough Dec. 12	333 Di	ivision I teams	

bold = BIG EAST leader OR NCAA Top 25

Team Statistics

		В	IG EAST - All Games		NCAA Division I	BIG EAST - Conference Games Only
Category		Rank	Leader	Rank	Leader	Rank Leader
Scoring Offense	85.2	1	85.2, Notre Dame	10	90.5, Boston College	
Scoring Defense	55.2	7	46.5, Connecticut	63	44.3, Connecticut	
Scoring Margin	+30.0	2	+37.2, Connecticut	6	+38.6, Connecticut	
FT Percentage	.725 (211-291)	5	.824, Villanova	53	.849, Bowling Green	
FG Percentage	.500 (386-772)	2	.517, Connecticut	6	.514, Boston College	
FG Pct. Defense	.354 (233-659)	7	.311, Connecticut	57	.290, Syracuse	
3-Point FG Pct.	.300 (39-130)	12	.374, Louisville	_	.476, Penn State	
3-Point FG Pct. Def.	.233 (47-202)	2	.229, West Virginia	13	.154, Maryland-Eastern Shore	
3-Point FG Made	3.3	15	8.5, Villanova	317	9.0, Samford	
Rebounding	41.1	7	49.7, Syracuse		not kept	
Opponent Rebounding	g 32.9	5	27.5, Connecticut		not kept	
Rebounding Margin	+8.2	6	+17.7, Syracuse	43	+19.9, Syracuse	
Offensive Rebounds	16.2	6	21.2, Syracuse		not kept	
Defensive Rebounds	24.9	12	29.3, Connecticut		not kept	
Blocked Shots	5.0	5	6.1, West Virginia		7.7, North Carolina	
Assists	20.3	2	21.0, Connecticut	6	21.2, Connecticut	
Steals	16.3	1	16.3, Notre Dame	1	15.6, Notre Dame	
Turnover Margin	+9.3	1	+9.3, Notre Dame	6	+10.5, North Carolina	
Turnover Average	17.4		not kept	112	10.8, Marist	
Assist/Turnover Ration	o 1.2	3	1.5, Connecticut	16	1.68, Connecticut	
Personal Fouls	17.5		not kept	217		
Won-Loss Percentage	.750		not kept	61	1.000, 10 teams tied	
Conference stats through	Dec. 27 // NCAA	A stats th	rough Dec. 12	333 D	ivision I teams	

rougl Dec **bold** = BIG EAST leader OR NCAA Top 25



ΠΠΕΙΕΤΟΓΑΓΙΕ

2010-11 University of Notre Dame Women's Basketball Results

Overall Record: 9-3 (Home: 7-1, Away: 2-2, Neutral: 0-0); BIG EAST Conference Record: 1-0

Date	ND NR	Opp NR	Opponent	Tim	e/Result	Streak	Record	BEC	Scorer	 – Notre Dame Rebounder 	-	Attendanc
Nov. 12			NEW HAMPSHIRE	W	99-48	W1	1-0		Peters-23	Peters-8	Achonwa-5	8,61
Nov. 15	12/12		MOREHEAD STATE	w	91-28	W2	2-0		McBride-14	Bruszewski-7	Diggins-8	7,76
Nov. 18	12/12	15/15	(1) UCLA	L	83-86 (2ot)	L1	2-1		Diggins-22	Bruszewski-13	Diggins 5	7,82
Nov. 21	12/12	9/10	at Kentucky ^{FSS}	L	76-81	L2	2-2		Novosel-21	Achonwa-13	McBride-4	6,79
Nov. 26	18/16	5/10	(2) IUPUI	Ŵ	95-29	W1	3-2		Peters-18	Solomon-12	Diggins-7	8,84
Nov. 20	18/16		(2) WAKE FOREST	Ŵ	92-69	W2	4-2		Novosel-23	Bruszewski-7	Bruszewski-4	
Nov. 27 Nov. 28	18/16		(2) BUTLER	W	92-09 85-54	W2 W3	4-2 5-2		Novosel-23 Novosel-20	Peters-7	Diggins-7	8,23
NOV. 20 Dec. 1	16/16	2/3		L	65-76	L1	5-2 5-3					
Dec. 1 Dec. 5	16/16	2/3	at Baylor PURDUE ^{ESPN2}	W	72-51	W1	6-3		Diggins-21	Solomon-9	Diggins-5	7,23
	18/18					W2		1 0	Novosel-16	Peters-9	Diggins-6	9,149 (9
Dec. 8			at Providence	W	79-43		7-3	1-0	Achonwa-13	Solomon-10	Peters-4	17
Dec. 11	18/18		CREIGHTON	W	91-54	W3	8-3		Diggins-18	two with 6	Mallory-7	8,84
Dec. 20	17/16		at Valparaiso	W	94-43 7-00 m m	W4	9-3		Novosel-18	Achonwa-7	Diggins-5	1,87
Dec. 29			(3) vs. Gonzaga		7:30 p.m.							
Dec. 30			(3) vs. Loyola Marymou		7:30 p.m.							
Jan. 2			SOUTHEAST MISSOU	RISI.	•							
Jan. 5			at Marquette		8:00 p.m.							
Jan. 8			• CONNECTICUT ^{CBS}		2:00 p.m.							
Jan. 12			 LOUISVILLE 		7:00 p.m.							
Jan. 15			 at Pittsburgh 		2:00 p.m.							
Jan. 18			 GEORGETOWN^{CBS C} 		7:00 p.m.							
Jan. 23			 ST. JOHN'S^{ESPNU} 		2:00 p.m.							
Jan. 29			 at Villanova 		7:00 p.m.							
⁻ eb. 1			 SYRACUSE 		7:00 p.m.							
⁻ eb. 5			 at South Florida 		7:00 p.m.							
⁻ eb. 8			 SETON HALL 		7:00 p.m.							
⁻ eb. 12			 RUTGERS 		2:00 p.m.							
Feb. 19			 at Connecticut^{BIG EAST} 	TV	2:00 p.m.							
Feb. 22			 at West Virginia^{CBS C} 		7:00 p.m.							
Feb. 26			 CINCINNATI 		2:00 p.m.							
Feb. 28			 at DePaul^{CBS C} 		9:00 p.m.							
BIG EAS	T Champ	ionship (Ha	artford, Conn. – XL Cei	nter)								
March 4	-		First Round		TBA							
March 5			Second Round BIG EAST TV		TBA							
March 6			QuarterfinalsESPNU		TBA							
March 7			Semifinals		6/8 p.m. ET							
March 8			Finalespn		7 p.m. ET							
	hampion	ship — Firs	t & Second Rounds (Ca	mpus	Sites)							
March 19	-		First Round		TBA							
March 21			Second Round	2	TBA							
						March)						
March 26	-	(Dallas, Tex	as/Dayton, Ohio/Philac Regional Semifinals ^{ESPN}		TBA	e, wasn.j						
March 28			Regional Finals		TBA							
		inal Faur (l	-									
April 3	omensr	inai rour (i	ndianapolis, Ind. – Cor National Semifinals ^{ESPN}	iseco	TBA							
April 5			National Championship	ESPN	TBA							
ipin o				,								
		ST Conferenc							2010-	11 ATTEN	DANCE	
			sociated Press/ESPN-USA 7	oday)			-		Total		High	
	ates sellout		(Ind.)					All Gam	es: 83,70		9,149 (12/5-1	,
		s (Notre Dame Notre Dame, I						Home:	67,61		9,149 (12/5-1	
			assic (Seattle, Wash.)					Away:	16,08	9 4,022	7,239 (12/1-	Baylor)
FŚS = Gar	ne televise	d live on Fox	Sports South (simulcast on V	VHME	TV Ch. 46 in Sout	th Bend)	l l	Neutral:				
			ive on CBS College Sports		, , , , ,	,		-		_	_	_
⊰iG FAST	IV = Gam		ised live as part of BIG EAST									
	rogular ar	non hama	mes not scheduled for comr	morniel								

Home games listed in ALL CAPS and played inside Purcell Pavilion at the Joyce Center (capacity 9,149)



2010-11 Statistics

All Games: 9-3 (Home: 7-1, Away: 2-2, Neutral: 0-0)

					Toucia					_		-					-	_	
Player	GP-GS	MinAvg.	FG-A	Pct.	3FG-A	Pct.	FT-A	Pct.	OR	DR	Tot.	Avg.	PF-DQ	A	<u> </u>	В	S	Pts.	Avg.
Novosel, Natalie	12-12	312-26.0	60-118	.508	10-34	.294	55-70	.786	16	28	44	3.7	17-1	25	31	6	27	185	15.4
Diggins, Skylar	12-12	344-28.7	61-137	.445	7-27	.259	27-41	.659	11	21	32	2.7	21-0	54	38	4	24	156	13.0
Peters, Devereaux	12-12	219-18.3	45-84	.536	0-0	.000	20-22	.909	28	35	63	5.3	29-1	26	22	16	23	110	9.2
Achonwa, Natalie	12-0	213-17.8	45-71	.634	1-1	1.000	18-27	.667	33	35	68	5.7	22-1	18	20	6	16	109	9.1
Bruszewski, Becca	12-12	286-23.8	44-86	.512	0-5	.000	15-26	.577	21	42	63	5.3	32-2	17	21	5	9	103	8.6
McBride, Kayla	12-4	296-24.7	41-76	.539	3-13	.231	13-15	.867	11	25	36	3.0	10-0	21	19	3	14	98	8.2
Mallory, Brittany	10-8	206-20.6	21-44	.477	8-21	.381	16-22	.727	6	13	19	1.9	13-0	25	14	0	25	66	6.6
Solomon, Erica	12-0	166-13.8	28-59	.475	0-0	.000	21-29	.724	22	33	55	4.6	24-1	12	16	13	18	77	6.4
Turner, Kaila	12-0	214-17.8	16-44	.364	9-28	.321	10-12	.833	1	12	13	1.1	21-0	32	13	0	15	51	4.3
Braker, Ariel	9-0	61-6.8	10-20	.500	0-0	.000	8-13	.615	11	14	25	2.8	5-0	4	4	6	7	28	3.1
Miller, Fraderica	8-0	75-9.4	7-13	.538	0-0	.000	7-12	.583	7	10	17	2.1	12-0	7	6	0	17	21	2.6
Forr, Mary	8-0	36-4.5	7-14	.500	0-0	.000	0-0	.000	3	3	6	0.8	3-0	2	2	1	0	14	1.8
Badway, Veronica	8-0	22-2.8	1-6	.167	1-1	1.000	1-2	.500	1	2	3	0.4	1-0	0	2	0	1	4	0.5
Team									23	26	49	4.1			1				
Notre Dame	12	2450	386-772	.500	39-130	.300	211-291	.725	194	299	493	41.1	210-6	243	209	60	196	1022	85.2
Opponents	12	2450	233-659	.354	47-202	.233	149-218	.683	160	235	395	32.9	238-7	129	321	30	89	662	55.2

BIG EAST Games Only: 1-0 (Home: 0-0, Away: 1-0)

Player	GP-GS	MinAvg.	FG-A	Pct.	3FG-A	Pct.	FT-A	Pct.	OR	DR	Tot.	Avg.	PF-DQ	Α	Т	в	S	Pts.	Avg.
Achonwa, Natalie	1-0	9-9.0	5-6	.833	0-0	.000	3-4	.750	1	2	3	3.0	2-0	0	0	0	1	13	13.0
Solomon, Erica	1-0	19-19.0	4-10	.400	0-0	.000	3-6	.500	6	4	10	10.0	2-0	3	2	2	5	11	11.0
Diggins, Skylar	1-1	29-29.0	5-11	.455	0-0	.000	0-1	.000	1	4	5	5.0	1-0	3	2	1	1	10	10.0
Bruszewski, Becca	1-1	25-25.0	3-7	.429	0-0	.000	3-4	.750	1	5	6	6.0	2-0	1	0	1	1	9	9.0
Novosel, Natalie	1-1	23-23.0	3-6	.500	0-2	.000	3-4	.750	1	1	2	2.0	0-0	2	1	0	1	9	9.0
Peters, Devereaux	1-1	16-16.0	3-7	.429	0-0	.000	2-2	1.000	2	1	3	3.0	3-0	4	1	2	3	8	8.0
Turner, Kaila	1-0	16-16.0	3-3	1.000	2-2	1.000	0-0	.000	0	0	0	0.0	1-0	1	2	0	0	8	8.0
Mallory, Brittany	1-1	23-23.0	3-5	.600	0-1	.000	0-1	.000	0	0	0	0.0	1-0	2	0	0	3	6	6.0
Miller, Fraderica	1-0	15-15.0	0-1	.000	0-0	.000	3-4	.750	2	0	2	2.0	1-0	1	1	0	1	3	3.0
McBride, Kayla	1-0	21-21.0	1-4	.250	0-0	.000	0-0	.000	0	1	1	1.0	0-0	1	1	0	0	2	2.0
Braker, Ariel	1-0	4-4.0	0-0	.000	0-0	.000	0-0	.000	0	1	1	1.0	0-0	1	0	0	0	0	0.0
Team									1	1	2	2.0							
Notre Dame	1	200	30-60	.500	2-5	.400	17-26	.654	15	20	35	35.0	13-0	19	10	6	16	79	79.0
Opponents	1	200	15-49	.306	1-8	.125	12-15	.800	16	21	37	37.0	22-1	8	28	5	3	43	43.0

All Games	ND	Opp
SCORING		
Points per game		
Scoring margin	+30.0	—
FIELD GOALS-ATT		
Field goal pct		
3-POINT FG-ATT		
3-point FG pct		
3-point FG made/gm		
FREE THROWS-ATT		
Free throw pct		
FT made/gm		
REBOUNDS		
Rebounds per game		
Rebounding margin		
ASSISTS		
Assists per game		
TURNOVERS		
Turnovers per game	17.4	
Turnover margin		
Assist/turnover ratio		
STEALS		
Steals per game		
BLOCKS		
Blocks per game		
Seare by Derieda 1d	and OT OTO	Total

Score by Periods	1st	2nd	ОТ	OT2		Total
Notre Dame	474	532	12	4	_	1022
Opponents	303	340	12	7	-	662

LEAD	-
Over	all: 68 (95-27 (0:09 - 2nd) vs. IUPUI, 11/26)
BIG E	EAST: 36 (79-43 (0:18 - 2nd) at Providence, 12/8)
DEFI	CIT
	all: 22 (54-32 (12:31 - 2nd) at Baylor, 12/1)
	EAST: 2 (2-0 (19:37 - 1st) at Providence, 12/8)
MAR	GIN OF VICTORY
Over	all: 66 (95-29 vs. IUPUI, 11/26)
BIG B	EAST: 36 (79-43 at Providence, 12/8)
MAR	GIN OF DEFEAT
Over	all: 11 (76-65 at Baylor, 12/1)
BIG B	EAST:
HALF	TIME LEAD
Over	all: 41 (53-12 vs. New Hampshire, 11/12)
BIG B	EAST: 8 (35-27 at Providence, 12/8)
HALF	TIME DEFICIT
Over	all: 14 (38-24 at Baylor, 12/1)
BIG B	EAST:
ном	E CROWD
Over	all: 9,149 (sellout) (vs. Purdue, 12/5)
BIG E	EAST:
ROA	D CROWD
Over	all: 7,239 (at Baylor, 12/1)
BIG E	EAST: 179 (at Providence, 12/8)
NEU	TRAL CROWD
Over	all:
BIG E	EAST:

RIC EAST Only		ND		0
BIG EAST Only		NU 70	•••••	upp
Points per game				
Scoring margin				
FIELD GOALS-ATT				
Field goal pct.				
3-POINT FG-ATT				
3-point FG pct				
3-point FG made/gm .				
FREE THROWS-ATT				
Free throw pct		654		800
FT made/gm		17.0		12.0
REBOUNDS		35		37
Rebounds per game		35.0		
Rebounding margin		· · ·		
ASSISTS				
Assists per game				
TURNOVERS				
Turnovers per game				
Turnover margin				
Assist/turnover ratio				
STEALS				
Steals per game BLOCKS				
Blocks per game				
DIOCKS per game		0.0		
Score by Periods	1st	2nd		Total
Notre Dame	35	44	-	79
Opponents	27	16	-	43





2010-11 Notre Dame Points-Rebounds-Assists

Opponent	Solomon	Badway	Diggins	Achonwa	Miller	Peters	Turner	Novosel	Mallory	McBride	Bruszewski	Forr	Braker
NEW HAMPSHIRE	11-1-0	3-1-0	12-2-4	7-4-5	1-2-2	23-8-0	2-1-3	11-2-1	9-1-3	8-2-2	1-0-3	6-2-1	5-5-2
MOREHEAD STATE	7-1-3	1-0-0	9-3-8	10-3-1	5-4-1	8-4-2	10-4-5	13-4-0	7-2-2	14-6-1	7-7-0	0-1-1	0-4-0
(1) UCLA	3-2-0	DNP	22-1-5	9-9-0	0-0-0	3-2-4	0-0-0	19-6-4	4-1-1	11-4-3	12-13-3	DNP	DNP
at Kentucky	2-3-0	DNP	18-3-1	4-13-1	0-0-0	2-6-1	7-2-0	21-8-3	INJ	10-2-4	12-8-1	DNP	0-0-0
(2) IUPUI	12-12-0	0-2-0	7-4-7	9-5-0	INJ	18-6-0	8-2-5	12-1-2	INJ	8-2-2	9-3-2	2-1-0	10-6-0
(2) WAKE FOREST	14-5-1	0-0-0	11-2-2	11-5-3	INJ	12-5-2	2-2-3	23-3-3	3-1-1	6-2-0	8-7-4	0-0-0	2-3-1
(2) BUTLER	6-4-2	0-0-0	11-5-7	6-4-2	INJ	11-7-3	3-0-3	20-5-3	6-2-0	11-5-3	10-1-1	0-1-0	1-3-0
at Baylor	6-9-0	DNP	21-1-5	2-3-0	INJ	8-6-1	0-0-3	12-3-1	8-6-2	6-3-0	2-2-0	DNP	DNP
PURDUE	5-3-2	0-0-0	14-3-6	12-7-4	0-0-0	7-9-0	0-0-1	16-4-3	4-0-3	6-1-3	8-6-1	0-0-0	DNP
 at Providence 	11-10-3	DNP	10-5-3	13-3-0	3-2-1	8-3-4	8-0-1	9-2-2	6-0-2	2-1-1	9-6-1	DNP	0-1-1
CREIGHTON	0-0-0	0-0-0	18-1-1	14-5-2	4-6-0	4-3-6	3-1-5	11-4-1	7-3-7	9-2-1	17-6-0	2-1-0	2-0-0
at Valparaiso	0-5-1	0-0-0	3-2-5	12-7-0	8-3-3	6-4-3	8-1-3	18-2-2	12-3-4	7-6-1	8-4-1	4-0-0	8-3-0

Date	Opponent	F	F	G	G	G
N12	NEW HAMPSHIRE	Bruszewski	Peters	Diggins	Mallory	Novosel
N15	MOREHEAD STATE	Bruszewski	Peters	Diggins	Mallory	Novosel
N18	UCLA	Bruszewski	Peters	Diggins	Mallory	Novosel
N21	at Kentucky	Bruszewski	Peters	Diggins	McBride	Novosel
N26	IUPUI	Bruszewski	Peters	Diggins	McBride	Novosel
N27	WAKE FOREST	Bruszewski	Peters	Diggins	McBride	Novosel
N28	BUTLER	Bruszewski	Peters	Diggins	McBride	Novosel
D1	at Baylor	Bruszewski	Peters	Diggins	Mallory	Novosel
D5	PURDUE	Bruszewski	Peters	Diggins	Mallory	Novosel
D8	at Providence	Bruszewski	Peters	Diggins	Mallory	Novosel
D11	CREIGHTON	Bruszewski	Peters	Diggins	Mallory	Novosel
D20	at Valparaiso	Bruszewski	Peters	Diggins	Mallory	Novosel

Sp	eciality Stats	(NU/U	pp)			
Date	Opponent	Paint	OffTO	2ndCh	FBreak	Bench
N12	NEW HAMPSHIRE	64/18	64/12	18/4	32/2	43/16
N15	MOREHEAD STATE	54/6	35/9	20/3	20/2	47/2
N18	UCLA	42/32	18/23	9/12	6/2	23/27
N21	at Kentucky	52/36	15/18	19/13	8/4	13/26
N26	IUPUI	54/6	42/4	24/3	10/2	41/13
N27	WAKE FOREST	34/34	29/21	18/14	6/4	32/29
N28	BUTLER	48/14	30/8	18/7	18/2	22/7
D1	at Baylor	30/46	24/26	10/21	6/10	14/11
D5	PURDUE	46/26	29/17	15/10	8/4	23/17
D8	at Providence	50/16	38/4	10/11	*	37/9
D11	CREIGHTON	54/26	30/9	7/7	10/0	34/11
D20	at Valparaiso	54/16	41/8	15/9	18/0	47/25
* - not t	racked by home statistics crew					





2010-11 Single Game Highs & Lows

Team Superlatives

NOTRE DAME HIGH 99 vs. New Hampshire (11/12/10) 54 (2nd) vs. IUPUI (11/26/10) 38 vs. Creighton (12/11/10) 74 vs. UCLA (11/18/10) .633 vs. Creighton (12/11/10) 6 at Baylor (12/1/10) 18 at Baylor (12/1/10) .750 vs. Creighton (12/11/10) 37 vs. Wake Forest (11/27/10) 43 vs. Wake Forest (11/27/10) .860 vs. Wake Forest (11/27/10) 51 at Kentucky (11/21/10) 26 vs. New Hampshire (11/12/10) 36 vs. New Hampshire (11/12/10) 9 vs. IUPUI (11/26/10) 27 vs. UCLA (11/18/10) 27, twice (MR: at Baylor, 12/1/10)

Individual Superlatives

Highest FG Percentage (min. 5 made)

3-Point FG Percentage (min. 2 made)

Free Throw Percentage (min. 3 made)

Points Scored

Field Goals Made

Field Goal Attempts

Free Throws Made

Rebounds

Blocked Shots

Turnovers Minutes Played

Assists

Steals

Free Throw Attempts

3-Point Field Goals Made

3-Point Field Goal Attempts

NOTRE DAME LOW 65 at Baylor (12/1/10) 24 (1st) at Baylor (12/1/10) 24 at Baylor (12/1/10) 52 vs. Wake Forest (11/27/10) .387 at Baylor (12/1/10) 1 vs. Purdue (12/5/10) 4 vs. Creighton (12/11/10) .111 vs. Purdue (12/5/10) 9 vs. Purdue (12/5/10) 13 vs. Purdue (12/5/10) .526 vs. UCLA (11/18/10) 34 vs. New Hampshire (11/12/10) 11 at Kentucky (11/21/10) 5 at Kentucky (11/21/10) 2 vs. UCLA (11/18/10) 9 vs. IUPUI (11/26/10) 7 at Valparaiso (12/20/10)

Points/Game Points/Half Field Goals Made **Field Goal Attempts** FG Percentage 3-Point FG Made 3-Point FG Attempts 3-Point FG Percentage Free Throws Made Free Throw Attempts FT Percentage Rebounds Assists Steals Blocked Shots Turnovers Fouls

CATEGORY

OPPONENT HIGH 86 by UCLA (11/18/10) 41, three times (MR: 2nd by Wake Forest, 11/27/10) 30 by UCLA (11/18/10) 69 by UCLA (11/18/10) .514 by New Hampshire (11/12/10) 8 by Kentucky (11/21/10) 27 by Kentucky (11/21/10) .296 by Kentucky (11/21/10) 22 by UCLA (11/18/10) 32 by Kentucky (11/21/10) .857 by Butler (11/28/10) 46 by UCLA (11/18/10) 19 by UCLA (11/18/10) 15 by UCLA (11/18/10) 5, twice (MR: by Providence, 12/8/10) 49 by New Hampshire (11/12/10) 28 by Wake Forest (11/27/10)

OPPONENT LOW

28 by Morehead State (11/15/10) 7 (1st) by Morehead State (11/15/10) 7 by Morehead State (11/15/10) 37 by New Hampshire (11/12/10) .175 by Morehead State (11/15/10) 1, twice (MR: by Providence, 12/8/10) 8 by Providence (12/8/10) .100 by Morehead State (11/15/10) 2 by Valparaiso (12/20/10) 4 by Valparaiso (12/20/10) .429 by Creighton (12/11/10) 23 by Valparaiso (12/20/10) 2 by Morehead State (11/15/10) 1 by IUPUI (11/26/10) 1, four times (MR: by Valparaiso, 12/20/10) 12 by Kentucky (11/21/10) 12, twice (MR: by Creighton, 12/11/10)

NOTRE DAME

23, twice (MR: by Natalie Novosel vs. Wake Forest, 11/27/10) 11 by Devereaux Peters vs. New Hampshire (11/12/10) 24 by Natalie Novosel at Kentucky (11/21/10) .875 (7-8) by Natalie Achonwa vs. Creighton (12/11/10) 4 by Skylar Diggins at Baylor (12/1/10) 7, twice (MR: by Skylar Diggins at Baylor, 12/1/10) 1.000 (2-2) by Kaila Turner at Providence (12/8/10) 11 by Natalie Novosel vs. Wake Forest (11/27/10) 12 by Natalie Novosel vs. Wake Forest (11/27/10) 1.000 (6-6), twice (MR: by Natalie Novosel at Valparaiso, 12/20/10) 13, twice (MR: by Natalie Achonwa at Kentucky, 11/21/10) 8 by Skylar Diggins vs. Morehead State (11/15/10) 7 by Natalie Novosel vs. New Hampshire (11/12/10) 4 by Devereaux Peters at Valparaiso (12/20/10) 7 by Skylar Diggins at Baylor (12/1/10) 47 by Skylar Diggins vs. UCLA (11/18/10)

OPPONENT

24 by Victoria Dunlap of Kentucky (11/21/10) 10 by Brooklyn Pope of Baylor (12/1/10) 19 by Brittney Griner of Baylor (12/1/10) .750 (6-8) by Lindsy Wright of Wake Forest (11/27/10) 5 by Keyla Snowden of Kentucky (11/21/10) 12 by Keyla Snowden of Kentucky (11/21/10) .571 (4-7) by Brittany Bowen of Butler (11/28/10) 10 by Victoria Dunlap of Kentucky (11/21/10) 12 by Victoria Dunlap of Kentucky (11/21/10) 1.000 (6-6) by Terra Burns of Butler (11/28/10) 14, twice (MR: by Brooklyn Pope of Baylor, 12/1/10) 7 by Doreena Campbell of UCLA (11/18/10) 6 by Kimetria Hayden of Baylor (12/1/10) 4 by Brittney Griner of Baylor (12/1/10) 11 by Kerah Nelson of IUPUI (11/26/10) 40, twice (MR: by Brittney Griner of Baylor, 12/1/10)





2010-11 Game-By-Game Team Statistics

				Ove	erall	3-P	oint			Rebs.							
Date	Opponent	W/L	Score	FG-A	Pct.	FG-A	Pct.	FT-A	Pct.	Off-Def-Tot	PF-DQ	Α	то	в	S	1-2-OT-OT	То
N12	NOTRE DAME	hW	99-48	37-72	.514	2-10	.200	23-31	.742	22-12-34	15-1	26	19	3	36	53-46	9
	NEW HAMPSHIRE			19-37	.514	3-11	.273	7-11	.636	9-16-25	23-0	10	49	3	10	12-36	48
N15	NOTRE DAME	hW	91-28	33-63	.524	3-6	.500	22-33	.667	14-33-47	20-0	24	20	4	26	40-51	9
	MOREHEAD STATE			7-40	.175	2-20	.100	12-25	.480	7-22-29	23-1	2	40	2	8	7-21	28
N18	(1) NOTRE DAME	hL	83-86 (2ot)	34-74	.459	5-15	.333	10-19	.526	18-25-43	24-1	20	27	2	11	37-30-12-4	8
	#15 UCLA			30-69	.435	4-15	.267	22-31	.710	18-28-46	21-0	19	26	2	15	41-26-12-7	86
N21	NOTRE DAME	aL	76-81	32-76	.421	2-15	.133	10-16	.625	25-26-51	27-2	11	17	5	5	35-41	76
	at #9/10 Kentucky			26-66	.394	8-27	.296	21-32	.656	16-19-35	18-1	9	12	4	5	41-40	8
N26	(2) NOTRE DAME	hW	95-29	35-69	.507	4-9	.444	21-28	.750	16-29-45	12-0	18	9	9	23	41-54	9
	IUPUI			10-44	.227	3-15	.200	6-8	.750	7-21-28	19-1	7	35	3	1	13-16	29
N27	(2) NOTRE DAME	hW	92-69	26-52	.500	3-13	.231	37-43	.860	12-25-37	20-0	20	24	5	16	45-47	92
	WAKE FOREST			23-61	.377	4-15	.267	19-24	.792	15-18-33	28-2	17	25	2	10	28-41	69
N28	(2) NOTRE DAME	hW	85-54	30-59	.508	3-13	.231	22-29	.759	16-26-42	13-0	24	15	6	8	37-48	85
	BUTLER			18-59	.305	6-24	.250	12-14	.857	16-16-32	23-1	13	19	1	11	21-33	54
D1	NOTRE DAME	aL	65-76	24-62	.387	6-18	.333	11-15	.733	17-21-38	27-2	12	22	4	12	24-41	65
	at #2/3 Baylor			26-60	.433	3-11	.273	21-29	.724	19-24-43	12-0	12	20	5	14	38-38	76
D5	NOTRE DAME	hW	72-51	31-62	.500	1-9	.111	9-13	.692	13-26-39	19-0	23	20	3	8	36-36	72
	PURDUE			19-52	.365	1-9	.111	12-18	.667	9-22-31	19-0	9	24	1	5	26-25	5
D8	 NOTRE DAME 	aW	79-43	30-60	.500	2-5	.400	17-26	.654	15-20-35	13-0	19	10	6	16	35-44	79
	at Providence			15-49	.306	1-8	.125	12-15	.800	16-21-37	22-1	8	28	5	3	27-16	43
D11	NOTRE DAME	hW	91-54	38-60	.633	3-4	.750	12-14	.857	8-30-38	13-0	23	10	8	11	42-49	9
	CREIGHTON			22-66	.333	7-26	.269	3-7	.429	17-16-33	12-0	11	17	1	4	26-28	54
D20	NOTRE DAME	aW	94-43	36-63	.571	5-13	.385	17-24	.708	18-26-44	7-0	23	16	5	24	49-45	94
	at Valparaiso			18-56	.321	5-21	.238	2-4	.500	11-12-23	18-0	12	26	1	3	23-20	43

BIG EAST game // 1 = Super Six Series (Notre Dame, Ind.) // 2 = WBCA Classic (Notre Dame, Ind.) // 3 = State Farm Holiday Hoops Classic (Seattle, Was





Miscellaneous Notre Dame Statistics

LEADING SCORER

Natalie Novosel	5 (8)
Skylar Diggins	3 (16)
Devereaux Peters	2 (4)
Natalie Achonwa	1
Kavla McBride	1

LEADING REBOUNDER

Becca Bruszewski	4 (10)
Devereaux Peters	3 (18)
Erica Solomon	3 (7)
Natalie Achonwa	2
Fraderica Miller	1 (1)

LEADER IN ASSISTS

Skylar Diggins	7 (17)
Natalie Achonwa	1
Becca Bruszewski	1 (7)
Brittany Mallory	1 (7)
Kayla McBride	1
Devereaux Peters	1 (1)

GAMES STARTED

Becca Bruszewski	12 (69)
Skylar Diggins	12 (42)
Natalie Novosel	12 (16)
Devereaux Peters	12 (15)
Brittany Mallory	8 (13)
Kayla McBride	4

CHARGES TAKEN

Opponents	7
Notre Dame	8

Becca Bruszewski	2 (16)
Skylar Diggins	2 (4)
Brittany Mallory	3 (8)
Erica Solomon	1 (6)

20-POINT SCORING GAMES		
Opponents	3	
Notre Dame	4	
Natalie Novosel	3 (3)	
Skylar Diggins	2 (9)	
Devereaux Peters	1 (1)	

30-POINT SCORING GAMES	
Opponents	0
Notre Dame	0

TECHNICAL FOULS	
Opponents	0
Notre Dame	0

FOUR-POINT PLAYS	
Opponents	0
Notre Dame	0

THREE-POINT PLAYS Opponents Ν

13

25

ppoi	iento	
lotre	Dame	

Skylar Diggins	5
Natalie Novosel	4
Devereaux Peters	4
Natalie Achonwa	3
Becca Bruszewski	2
Brittany Mallory	2
Kayla McBride	2
Ariel Braker	1
Erica Solomon	1
Kaila Turner	1

ND'S FIRST SUBSTITUTION

Natalie Achonwa	8
Kayla McBride	6
Erica Solomon	3
Kaila Turner	2

BENCH POINTS Opponents 193 (16.1 ppg.) Notre Dame 376 (31.3 ppg.)

SHOT CLOCK VIOLATIONS	
Opponents	14
Notre Dame	1

JUMP BALLS CON	TROLLED
Opponents	4
Notre Dame	10
Natalie Achonwa	2/2 (1.000)
Devereaux Peters	8/12 (.667)

-IRST SCORE	
Opponents	
Notre Dame	

(

N

6

6

z

Natalie Novosel	2
Becca Bruszewski	1
Skylar Diggins	1
Kayla McBride	1
Devereaux Peters	1

RUNS OF 10-0 OR BETTER Opponents

	<u> </u>
Notre Dame	18

LARGEST HALFTIME LEAD 41, 53-12 vs. New Hampshire (11/12/10)

LARGEST HALFTIME DEFICIT 14, 38-24 at Baylor (12/1/10)

LARGEST LEAD 68, 95-27 (0:09 - 2nd) vs. IUPUI (11/26/10)

LARGEST DEFICIT 22, 54-32 (12:31 - 2nd) at Baylor (12/1/10)

LARGEST WIN 66, 95-29 vs. IUPUI (11/26/10)

LARGEST DEFEAT 11, 76-65 at Baylor (12/1/10)

MOST CONSECUTIVE PTS 28 vs. New Hampshire (11/12/10)

MOST CONSECUTIVE OPP PTS 11, twice (MR: by Baylor, 12/1/10)

LONGEST WINNING STREAK 4 (12/5-present)

LONGEST LOSING STREAK 2 (11/18 - 11/21)

LARGEST HOME CROWD 9,149 (sellout) vs. Purdue (12/5/10)

LARGEST ROAD CROWD 7,239 at Baylor (12/1/10)

LARGEST NEUTRAL CROWD None

NOTE: totals may not add up to games played due to ties ... figures in parentheses by player totals are career totals (charges taken first tracked in '08-09)

Double-Figure Points

	2010-11	Career
Natalie Achonwa	6	6
Ariel Braker	1	1
Becca Bruszewski	4	41
Skylar Diggins	9	33
Brittany Mallory	1	17
Kayla McBride	4	4
Fraderica Miller	-	1
Natalie Novosel	11	25
Devereaux Peters	4	25
Erica Solomon	4	11
Kaila Turner	1	2

Double-Figure Rebounds

	2010-11	Career
Natalie Achonwa	1	1
Becca Bruszewski	1	3
Skylar Diggins	-	1
Devereaux Peters	-	2
Erica Solomon	2	3

5-5-5 Games (aka "Stat Sheet Stuffers")

	2010-11	Career
Becca Bruszewski	-	1
Skylar Diggins	1	9
Brittany Mallory	-	4
Natalie Novosel	-	1
Devereaux Peters	-	3
Erica Solomon	1	1
Kaila Turner	1	1
NOTE: At least 5 in three of		egories (points,
rebounds, assists, steals or	blocks)	

Double-Doubles

F

	2010-11	Career
Becca Bruszewski	1	3
12 pts, 13 rebs.	vs. UCLA, 11/18	
Skylar Diggins	-	1
Devereaux Peters	-	1
Erica Solomon	2	2
12 pts, 12 rebs.	vs. IUPUI, 11/26	
	at Providence, 12/8	}

Clutch Free Throws (final 5 min. + 0T)

	FT-FTA	Pct.
Erica Solomon	4-4	1.000
Brittany Mallory	2-2	1.000
Fraderica Miller	2-2	1.000
Devereaux Peters	2-2	1.000
Kayla McBride	7-8	.875
Natalie Achonwa	5-6	.833
Ariel Braker	5-6	.833
Skylar Diggins	5-6	.833
Kaila Turner	4-5	.800
Becca Bruszewski	4-6	.667
Natalie Novosel	5-9	.556
Veronica Badway	1-2	.500
'10-11 Team Totals	46-58	.793





The Last Time Notre Dame...

SCORING

Player scored 25 points: see 30 points

Player scored 30 points: Skylar Diggins (31) vs. Vermont, 3/23/10

Player scored 35 points: Charel Allen (35) vs. Oklahoma, 3/25/08 (@ West Lafayette, Ind.) Player scored 40 points: Ruth Riley (41) at Providence, 1/30/99

Two players scored 20 points: Lindsay Schrader (23) and Becca Bruszewski (20) vs. Syracuse, 2/24/09 Three players scored 20 points: Danielle Green (28), Sheila McMillen (26), Ruth Riley (23) vs. West Virginia, 1/7/99

Two players scored 25 points: Alicia Ratay (26) and Ruth Riley (26) at Rutgers, 2/19/00

Player scored 25 points/3 consecutive games: Charel Allen (25 vs. DePaul, 2/11/07; 25 at Villanova, 2/13/07; 26 at Providence, 2/17/07)

None in double figures: at Seton Hall, 2/8/04

One in double figures: Skylar Diggins (10) vs. Connecticut, 3/8/10 (@ Hartford, Conn.)

Six in double figures: see eight in double figures Seven in double figures: see eight in double figures

Eight in double figures: Becca Bruszewski (19), Ashley Barlow (15), Skylar Diggins (14), Fraderica Miller (11), Lindsay Schrader (11), Brittany Mallory (10) and Natalie Novosel (10) vs. Arkansas-Pine Bluff, 11/15/09

ND scored 50 points/half: 54 (2nd half) vs. IUPUI, 11/26/10

ND scored 55 points/half: 55 (2nd half) vs. IPFW, 12/8/09

ND scored 60 points/half: 61 (1st half) vs. Cleveland State, 11/26/02 ND scored 100 points/BIG EAST game: 104 at Georgetown, 1/19/08

ND scored 100 points/non-BIG EAST game: see 100 points/home game

ND scored 100 points/home game: 102 vs. Arkansas-Pine Bluff, 11/15/09

ND scored fewer than 15 points/half: 11 (1st half) at West Virginia, 1/13/08

ND scored fewer than 20 points/half: 19 (1st half) at Connecticut, 1/16/10

ND scored fewer than 50 points/game: 44 vs. Connecticut, 3/8/10 (@ Hartford, Conn.)

FIELD GOAL SHOOTING

Player made every shot from the field (min. 7): Crystal Erwin (9-9) vs. Washington, 12/11/04 ND shot 55 percent/game: 57.1 (36-63) at Valparaiso, 12/20/10 ND shot 55 percent/consecutive games: 63.3 (38-60) vs. Creighton, 12/11/10; and 57.1 (36-63) at Valparaiso, 12/20/10 ND shot 60 percent/game: 63.3 (38-60) vs. Creighton, 12/11/10 ND shot 65 percent/game: 68.0 (34-50) vs. Boston College, 2/12/97

ND shot 70 percent/game: 70.2 (40-57) vs. Xavier, 2/9/85

ND shot below 25 percent/game: 24.5 (13-53) at West Virginia, 1/13/08

ND shot below 30 percent/game: 26.9 (18-67) at Connecticut, 1/16/10

ND shot below 35 percent/game: 31.3 (20-64) vs. Connecticut, 3/8/10 (@ Hartford, Conn.)

ND shot below 35 percent/game and won: 33.8 (22-65) at Michigan State, 11/19/09

ND shot 55 percent/half: 59.4 (19-32), 1st half at Valparaiso, 12/20/10 ND shot 60 percent/half: see 65 percent/half

ND shot 65 percent/half: 65.5 (19-29), 2nd half vs. Creighton, 12/11/10

ND shot 70 percent/half: 71.0 (22-31), 2nd half at Boston College, 11/23/08

ND shot 55 percent/both halves: 61.3 (19-31) and 65.5 (19-29) vs. Creighton, 12/11/10

ND shot below 25 percent/half: 22.9 (8-35), 1st half at Connecticut, 1/16/10 ND shot below 30 percent/half: 9-31 (29.0), 2nd half vs. Connecticut, 3/1/10

THREE-POINT SHOOTING

Player made 4 three-pointers/half: Skylar Diggins (1st half) at Syracuse, 1/30/10 Player made 5 three-pointers/half: Kellie Watson (1st half) vs. Michigan State, 11/29/08 Player made 5 three-pointers: Ashley Barlow at Georgetown, 2/20/10 Player made 6 three-pointers: Kellie Watson vs. Michigan State, 11/29/08 Player made 7 three-pointers: Alicia Ratay at Providence, 2/16/03 Player made 8 three-pointers: Sheila McMillen vs. St. John's, 2/28/98 (@ Piscataway, N.J.) Player attempted 10 three-pointers: 12 by Ashley Barlow at Syracuse, 1/30/10 ND made 10 three-pointers: 10 at Syracuse, 1/30/10 ND did not make a three-pointer: at Seton Hall, 1/3/09 ND attempted 20 three-pointers: 20 vs. Marquette, 2/23/10 ND shot 60 percent 3FG (min. 5 att.): 87.5 (7-8) at Boston College, 11/23/08

FREE THROW SHOOTING

Player made 10 for 10 or better: 12-12 by Charel Allen vs. Oklahoma, 3/25/08 (@ West Lafayette, Ind.) ND shot 90 percent (min. 10 att.): 91.7 (11-12) vs. Evansville, 11/19/08 ND shot below 50 percent (min. 10 att.): 33.3 (4-12) vs. Cincinnati, 1/31/09 ND made 30 free throws: 37 (attempted 43) vs. Wake Forest, 11/27/10 ND made fewer than five FTs: 2 (attempted 2) vs. Connecticut, 3/8/10 (@ Hartford, Conn.) ND attempted 40 free throws: 43 (made 37) vs. Wake Forest, 11/27/10

ND attempted fewer than 5 FTs: 2 (made 2) vs. Connecticut, 3/8/10 (@ Hartford, Conn.)

REBOUNDS

Player had 15 rebounds: Lindsay Schrader (15) vs. Cincinnati, 1/31/09

Player had 20 rebounds: Heidi Bunek (20) at DePaul, 1/20/88

Two players had double-figure rebounds: Lindsay Schrader (13) and Ashley Barlow (11) vs. South Florida, 1/12/10

Three players had double-figure rebounds: Katryna Gaither (14), Beth Morgan (11) and Carey Poor (10) at Michigan State, 12/21/95

ND had 60 rebounds: 60 at Eastern Michigan, 12/2/08

ND had 20 offensive rebounds: see 25 offensive rebounds

ND had 25 offensive rebounds: 25 at Kentucky, 11/21/10

DOUBLE-DOUBLES

Points & rebounds: Erica Solomon (11/10) at Providence, 12/8/10

Points & rebounds/consecutive games: Lindsay Schrader (12/10) at Louisville, 1/19/10; (16/12) vs. West Virginia, 1/24/10

Points & rebounds/3 consecutive games: Jacqueline Batteast (17/11) vs. Missouri State, 3/21/04; (27/12) vs. Middle Tennessee, 3/23/04; (22/12) vs. Penn State, 3/27/04 (@ Hartford, Conn.) Points & rebounds/4 consecutive games: Jacqueline Batteast (14/11) vs. Virginia Tech, 1/10/04;

(23/11) vs. Connecticut, 1/13/04; (22/10) at West Virginia, 1/17/04; (12/10) at Syracuse, 1/21/04 Points & rebounds/5 consecutive games: Jacqueline Batteast (20/10) vs. Western Michigan,

12/12/01; (11/12) vs. Marquette, 12/22/01; (23/10) at Rice, 12/28/01; (25/14) vs. DePaul, 12/31/01; (12/13) at Miami (Fla.), 1/2/02

Points & assists: Megan Duffy (12/10) vs. West Virginia, 2/26/05

Points & assists/consecutive games: Niele Ivey (12/10) at Valparaiso, 11/17/00; (14/11) vs. Arizona 11/20/00

Two players had double-doubles: Ashley Barlow (20p/12r) and Charel Allen (14p/11r) vs. SMU, 3/23/08 (@ West Lafayette, Ind.)

Three players had double-doubles: Crystal Erwin (14p/10r), Megan Duffy (14p/10a) and Jacqueline Batteast (10p/10r) vs. St. John's, 1/26/05

15 points and 15 rebounds: Lindsay Schrader (19/15) vs. Cincinnati, 1/31/09 20 points and 10 rebounds: Skylar Diggins (23/10) vs. Pittsburgh, 2/6/10

20 points and 20 rebounds: Heidi Bunek (25/20) at DePaul, 1/20/88

TRIPLE-DOUBLES (only two in school history)

Points, rebounds, assists: Sara Liebscher (17p/12r/10a) vs. Detroit, 2/15/90 Points, assists, steals: Mary Gavin (11p/14a/10s) vs. Marquette, 1/31/87

ASSISTS

Player had 10 assists: Megan Duffy vs. West Virginia, 2/26/05 Player had 10 assists/consecutive games: Megan Duffy (11 vs. Rutgers, 1/23/05; 10 vs. St. John's, 1/26/05) Player had 15 assists: Mary Gavin (17) at Marguette, 2/28/87

ND had 30 assists: 31 vs. Arkansas-Pine Bluff, 11/15/09

ND had fewer than 10 assists: 6 vs. Connecticut, 3/8/10 (@ Hartford, Conn.) ND had fewer than 5 assists: 3 vs. Villanova, 3/8/09 (@ Hartford, Conn.)

BLOCKED SHOTS

Player blocked 5 shots: see blocked 6 shots Player blocked 6 shots: Devereaux Peters at St. John's, 2/16/10 Player blocked 10 shots: Amanda Barksdale (11) vs. Boston College, 2/10/02 ND blocked 10 shots: 10 at St. John's, 2/16/10 ND blocked 15 shots: 16 vs. Boston College, 2/10/02 ND blocked 0 shots: vs. Villanova, 1/9/10

STEALS

Player had 7 steals: Natalie Novosel vs. New Hampshire, 11/12/10 Player had 8 steals: Ashley Barlow vs. Cincinnati, 1/31/09 ND had 20 steals: 24 at Valparaiso, 12/20/10

TURNOVERS

ND committed 25 or more: 27 vs. UCLA, 11/18/10

ND committed 25 or more and won: 26 vs. Charlotte, 12/20/09

ND committed 30 or more: 30 at Colorado. 11/15/03

ND committed 10 or fewer: 10 vs. Creighton, 12/11/10

ND committed 10 or fewer/consecutive games: 10 at Providence, 12/8/10; 10 vs. Creighton, 12/11/10

ND committed 5 or fewer: 3 at Maryland, 11/16/07

MISCELLANEOUS

Led ND in points/rebounds/assists: Skylar Diggins (23p/10r/6a) vs. Pittsburgh, 2/6/10 Hit "final minute" game-winning shot: Ashley Barlow (3FG/0:34.2 2nd) at Syracuse, 1/30/10 Four-point play: Ashley Barlow (0:08.4, 1st half) at Syracuse, 1/30/10

Made shot from midcourt or beyond: Breona Gray (48 feet at 0:00, 1st half) at Seton Hall, 1/2/07 Played every minute: Melissa Lechlitner vs. St. John's, 1/17/09

Played more than 40 minutes: Skylar Diggins (47) & Becca Bruszewski (44) vs. UCLA, 11/18/10 ND rallied from a 10-point deficit to win: trailed vs. Vermont, 10-20 with 11:37 left in 1st half and won, 84-66, 3/23/10

ND rallied from a 15-point deficit to win: trailed at Vanderbilt, 28-46 with 15:56 to play and won, 59-57, 12/30/08

ND scored 20 straight points: 21-0 run vs. IUPUI, 11/26/10

ND scored 25 straight points: 28-0 run vs. New Hampshire, 11/12/10

OVERTIME

ND played an OT game: see played two overtimes
ND played two overtimes: vs. UCLA (L, 86-83), 11/18/10
ND won an OT game: vs. Oklahoma (79-75), 3/25/08 (@ West Lafayette, Ind.)
ND won an OT game at home: vs. Bowling Green (85-81), 11/13/06

ND won an OT game on the road: at Bowling Green (86-84), 12/5/07

ND lost an OT game: see played two overtimes

RANKINGS

Played the No. 1 team in the AP poll: lost vs. Connecticut (59-44), 3/8/10 (@ Hartford, Conn.) Played the No. 1 team in the ESPN/USA Today/WBCA poll: see played No. 1 team in AP poll Defeated top-10 opponent: vs. #10/9 Purdue (67-58), 12/6/06 Defeated top-10 opponent on the road: at #9/10 Connecticut (65-59), 1/30/05 Defeated top-10 opponent by double digits: vs. #6/7 Rutgers (63-47), 1/23/05





The Last Time An Opponent...

SCORING

Player scored 25 points: see 30 points Player scored 30 points: Kailey Klein (31), Cleveland State, 3/21/10 Player scored 35 points: Angela Simpson (37), Northwestern State, 3/24/95 (@ Amarillo, Texas) Two players scored 20 points: Brittney Griner (21) and Brooklyn Pope (20) at Baylor, 12/1/10 Three players scored 20 points: Angela Simpson (37), Bridgette Williams (24) and Stephanie Shaw (22). Northwestern State. 3/24/95 (@ Amarillo. Texas) Two players scored 25 points: Jene Morris (32) and Quenese Davis (25), San Diego State, 11/26/09 (@ St. Thomas, U.S. Virgin Islands) None in double figures: IUPUI, 11/26/10 (two with seven points) One in double figures: Stefanie Lang (11) at Valparaiso, 12/20/10 Five in double figures: Brittney Griner (21), Brooklyn Pope (20), Kimetria Hayden (14), Odyssey Sims (11) and Melissa Jones (10) at Baylor, 12/1/10 Six in double figures: Jannon Roland (21), Danielle McCulley (14), Jennifer Jacoby (12), Stacey Lovelace (12), Nicole Erickson (11) and Shannon Lindsey (11), Purdue, 11/30/94 Scored 50 points/half: 50 (2nd half), San Diego State, 11/26/09 (@ St. Thomas, U.S. Virgin Islands) Scored 55 points/half: see 60 points/half Scored 60 points/half: 63 (2nd half), Northwestern State, 3/24/95 (@ Amarillo, Texas) Scored 100 points/BIG EAST game: 106, Connecticut, 12/8/98 Scored 100 points/non-BIG EAST game: 103, Northwestern State, 3/24/95 (@ Amarillo, Texas) Scored fewer than 15 points/half: 13 (1st half), IUPUI, 11/26/10 Scored fewer than 20 points/half: 16 (2nd half) at Providence, 12/8/10 Scored fewer than 40 points/game: 29, IUPUI, 11/26/10

FIELD GOAL SHOOTING

Shot 50 percent/game: 51.4 (19-37), New Hampshire, 11/12/10 Shot 55 percent/game: 55.6 (30-54), Connecticut, 3/1/10 Shot 60 percent/game: 60.0 (30-50), DePaul, 1/22/08 Shot below 25 percent/game: 22.7 (10-44), IUPUI, 11/26/10 Shot below 30 percent/game: see below 25 percent/game Shot 50 percent/half: 51.6 (16-31), 1st half at Baylor, 12/1/10 Shot 55 percent/half: see 60 percent/half Shot 60 percent/half: 70.0 (14-20), 2nd half by New Hampshire, 11/12/10 Shot 50 percent/both halves: 51.9 (14-27) and 59.3 (16-27) by Connecticut, 3/1/10 Shot below 20 percent/half: 11.1 (2-18), 1st half by Morehead State, 11/15/10 Shot below 25 percent/half: 23.8 (5-21), 2nd half by IUPUI, 11/26/10 Shot below 30 percent/half: 28.6 (8-28), 2nd half at Valparaiso, 12/20/10 Shot below 30 percent/both halves: 21.7 (5-23) and 23.8 (5-21) by IUPUI, 11/26/10

THREE-POINT SHOOTING

Player made 5 three-pointers: Nyeshia Stevenson, Oklahoma, 3/28/10 (@ Kansas City, Mo.) Player made 6 three-pointers: Anne Boese, IPFW, 12/8/09 Player made 7 three-pointers: Angie Bjorklund, Tennessee, 1/5/08 Player attempted 10 three-pointers: Keyla Snowden (12), Kentucky, 11/21/10 Made 10 three-pointers: 11 by IPFW, 12/8/09 Did not make a three-pointer: 0 at LSU, 11/16/08 Shot 50 percent 3FG (min. 5 att.): 50.0 (7-14) by Oklahoma, 3/28/10 (@ Kansas City, Mo.) Shot 60 percent 3FG (min. 5 att.): 60.0 (9-15) by West Virginia, 1/24/10

FREE THROW SHOOTING

Player made 10 free throws: Victoria Dunlap (10) at Kentucky, 11/21/10 Player made 15 free throws: Nok Duany (15) at Georgetown, 2/23/02 Player attempted 15 free throws: Candace Parker (17), Tennessee, 3/30/08 (@ Oklahoma City,

Okla.) Player made 10 for 10 or better: Epiphanny Prince (12-12), Rutgers, 1/27/09

Shot 90 percent (min. 10 att.): 90.9 (10-11) by Oklahoma, 3/28/10 (@ Kansas City, Mo.) Shot below 50 percent (min. 10 att.): 48.0 (12-25) by Morehead State, 11/15/10 Made 30 free throws: 32 (attempted 37) by Illinois, 11/24/98 Made fewer than five FTs: 2 (attempted 4) at Valparaiso, 12/20/10 Attempted 40 free throws: 45 (made 28) at South Florida, 1/13/07

Attempted fewer than 5 FTs: 4 (made 2) at Valparaiso, 12/20/10

REBOUNDS

Player had 15 rebounds: Tina Charles (17), Connecticut, 3/8/10 (@ Hartford, Conn.)

Player had 20 rebounds: Wendy Scholtens (20) at Vanderbilt, 1/8/89

Two players had double-figure rebounds: Abi Olajuwon (14) and Amanda Thompson (11), Oklahoma, 3/28/10 (@ Kansas City, Mo.)

Three players had double-figure rebounds: Aurora Adams (16), Brenda McCunn (11) and Paula Langseth (10), Hawaii, 3/22/81 (@ Anchorage, Alaska)

Had 50 rebounds: 56 by Pittsburgh, 2/10/08

Out-rebounded ND by 10 or more: 11 by Oklahoma, 3/28/10 (@ Kansas City, Mo.) (OU 44, ND 33)

DOUBLE-DOUBLES

Points & rebounds: Brooklyn Pope (20/14) at Baylor, 12/1/10

Points & assists: Liad Suez-Karni (14/10), Villanova, 2/7/06

Two players had double-doubles: Abi Olajuwon (20/14) and Amanda Thompson (13/11), Oklahoma, 3/28/10 (@ Kansas City, Mo.)

Three players had double-doubles: Mary Raese (24p/10r), Mary Westerwelle (11p/10r) and Netra McGrew (10p/10a), Idaho, 3/21/86 (@ Amarillo, Texas)

15 points and 15 rebounds: Tina Charles (16/17), Connecticut, 3/8/10 (@ Hartford, Conn.)

20 points and 10 rebounds: Brooklyn Pope (20/14) at Baylor, 12/1/10

20 points and 20 rebounds: Wendy Scholtens (29/20) at Vanderbilt, 1/8/89



TRIPLE-DOUBLES

Points, rebounds, assists: Liad Suez-Karni (14p/10r/10a), Villanova, 2/7/06 Points, rebounds, steals: Diana Vines (23p/11r/12s) at DePaul, 1/24/89

ASSISTS

Player had 10 assists: Ketia Swanier (11), Connecticut, 1/27/08 Plaver had 15 assists: Veronica Pettry (16) at Lovola-Chicago, 2/18/89 Had 25 assists: 27, Connecticut, 3/2/99 (@ Piscataway, N.J.) Had 30 assists: 30 at Loyola-Chicago, 2/18/89 Had fewer than 10 assists: 9, Purdue, 12/5/10

BLOCKED SHOTS

Player blocked 5 shots: Courtney Paris (5), Oklahoma, 3/25/08 (@ West Lafayette, Ind.) Blocked 10 shots: see blocked 15 shots Blocked 15 shots: 16 at Connecticut, 1/27/07 Blocked 0 shots: St. John's, 3/7/10 (@ Hartford, Conn.)

STEALS

Player had 5 steals: Kimetria Hayden (6) at Baylor, 12/1/10 Player had 7 steals: Courtnay Pilypaitis, Vermont, 3/23/10 Player had 10 steals: Katie Smrcka-Duffy, Georgetown, 1/29/00 Had 15 steals: 15, UCLA, 11/18/10 Had 20 steals: 24, Georgetown, 1/29/00

TURNOVERS

Player committed 10 turnovers: Kerah Nelson (11), IUPUI, 11/26/10 Committed 20 turnovers or more and won: 20 at Marquette, 1/13/09 Committed 25 turnovers or more: 26 at Valparaiso, 12/20/10 Committed 30 turnovers or more: see 35 turnovers or more Committed 35 turnovers or more: 35, IUPUI, 11/26/10 Committed 40 turnovers or more: 40, Morehead State, 11/15/10 Committed 5 turnovers or fewer: 5 at Villanova, 1/25/03 Committed 10 turnovers or fewer: 10, Georgetown, 2/20/10

MISCELLANEOUS

Led team in points/rebounds/assists: Mi-Khida Hankins (16p/8r/3a) at Providence, 12/8/10 Hit "final minute" game-winning shot: Nyeshia Stevenson (3-point jumper/0:04), Oklahoma, 3/28/10 (@ Kansas City, Mo.)

Played every minute: Brittney Griner (40), Baylor, 12/1/10

Played more than 40 minutes: Danielle Robinson & Nyeshia Stevenson (45), Oklahoma, 3/28/10 (@ Kansas City, Mo.)

Rallied from a 10-point deficit to win: Villanova, 3/8/09 (ND led 15-5 with 9:18 left in 1st half, VU won 58-47) (@ Hartford, Conn.)

Led ND by 10 or more at halftime: 14 at Baylor (38-24), 12/1/10

Led ND by 15 or more at halftime: 23 at Connecticut (42-19), 1/16/10

Led ND by 25 or more points: 30 by Connecticut (71-41 at 2:58 of 2nd half), 3/1/10

SCORING MARGINS — The Last Time...

ND won by 30-plus points: see 50

ND won by 30-plus points at home: 37 - at ND 91, Creighton 54, 12/11/10 ND won by 30-plus points on the road: see 50

ND won by 40-plus points: see 50

ND won by 50-plus points: 51 - ND 94, at Valparaiso 43, 12/20/10 ND won by 60-plus points: 66 - at ND 95, IUPUI 29, 11/26/10

ND lost by 10-19 points: see 10-19 on the road

ND lost by 10-19 points at home: 10 - Rutgers 78, at ND 68, 1/27/09 ND lost by 10-19 points on the road: 11 - at Baylor 76, ND 65, 12/1/10 ND lost by 20-29 points: 25 - Connecticut 76, at ND 51, 3/1/10 ND lost by 20-29 points on the road: 24 - at Connecticut 70, ND 46, 1/16/10 ND lost by 30-plus points: 39 - at Tennessee 89, ND 50, 3/17/02

2010-11 Box Scores



#12 Notre Dame 99, New Hampshire 48 November 12, 2010 Purcell Pavilion (Notre Dame, Ind.)

New Hampshire (48)								
Player	min	fg-a	3fg-a	ft-a	reb	ast	pf	tp
Frankenberger	26	1-3	1-2	5-6	4	0	3	8
McDonald	27	1-4	0-1	2-2	5	2	4	4
Early	21	2-2	0-0	0-0	2	2	4	4
Hogan	26	2-6	1-3	0-0	2	3	2	5
Reed	29	5-7	1-2	0-0	3	2	0	11
Friel	9	0-1	0-1	0-0	0	1	2	0
Lyons	10	0-0	0-0	0-0	2	0	1	0
Wells	23	4-9	0-2	0-0	3	0	1	8
McKnight	20	1-2	0-0	0-0	1	0	3	2
Flynn	9	3-3	0-0	0-3	3	0	3	6
Team					0			
Totals	200	19-37	3-11	7-11	25	10	23	48

Notre Dame (99)

Player	min	fg-a	3fg-a	ft-a	reb	ast	pf	tp
Peters	16	11-13	0-0	1-1	8	0		23
Bruszewski	15	0-1	0-0	1-2	0	3	0	1
Diggins	19	4-11	0-1	4-6	2	4	1	12
Novosel	18	4-5	0-0	3-3	2	1	0	11
Mallory	20	3-8	1-4	2-2	1	3	0	9
Solomon	14	4-6	0-0	3-3	1	0		11
Badway	4	1-1	1-1	0-0	1	0		3
Achonwa	16	2-4	0-0	3-4	4	5	5	7
Miller	12	0-2	0-0	1-2	2	2	1	1
Turner	22	0-3	0-3	2-2	1	3	3	2
McBride	23	3-9	0-1	2-2	2	2	0	8
Forr	9	3-4	0-0	0-0	2	1	1	6
Braker	12	2-5	0-0	1-4	5	2	2	5
Team					3			
Totals	200	37-72	2-10	23-31	34	26	15 9) 9
New Hamps Notre Dame		12 36 53 46		48 99				

FG Pct: New Hampshire 51.4, Notre Dame 51.4. <u>3-PT FG Pct</u>: New Hampshire 27.3, Notre Dame 20.0. FT Pct: New Hampshire 63.6, Notre Dame 74.2. <u>Turnovers</u>: New Hampshire 49, Notre Dame 19. <u>Blocked Shots</u>: New Hampshire 3, Notre Dame 3 (Peters 2). <u>Steals</u>: New Hampshire 10 (Hogan, Wells 3), Notre Dame 36 (Novosel 7). <u>Attendance</u>: 8,614.

NOTES: Notre Dame's 36 steals shattered the old school record of 29 thefts that was set twice before — Feb. 9, 1985, against Xavier, and most recently on Jan. 31, 1991, at Saint Louis … the Fighting Irish also broke a nearly 30-year-old school record by forcing 49 New Hampshire turnovers — the previous record of 48 was set on Jan. 11, 1980, at the Huskie Invitational in DeKalb, Ill., during Notre Dame's final season as an AIAW Division Ill program (the Einstein entry and the Provide the Division Ill program (the Dame's final season as an AIAW Division Ill program (the Division Provide the Division Ill program) and the provide the Division Ill program (the Division Provide the Division Provide

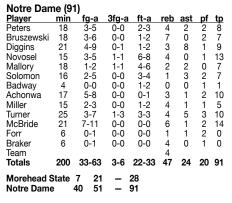
Fighting Irish moved up to Division I for the 1980-81 campaign) ... Notre Dame's 28 consecutive points in the first half were just three shy of the school record for the longest interrupted string of points, with the 31-0 record run occurring on Jan. 18, 1997, at Purcell Pavilion ... the Fighting Irish allowed just 12 UNH points in the first half, the fewest given up by Notre Dame in a single period since Dec. 13, 2003, when Dayton tallied just 11 points in a 78-41 Notre Dame win at Purcell Pavilion ... the Fighting Irish allowed just 20 UNH points in z 78-41 Notre Dame win at Purcell Pavilion ... the Fighting Irish allowed just 12 UNH points in a 78-41 Notre Dame win at Purcell Pavilion ... the Fighting Irish now are 26-8 (7.65) in season openers, stricthing their current winning streak in lidlifters in 16 consecutive games (Notre Dame also is 21-3 in season openers during the 24-year tenure of head coach Muffet McGraw ... the 51-point margin is the second-largest winning spread in a season opener in school history, topped only by a program-record 78-point margin of victory (113-35) in the 1989-90 season opener against Liberty (Nov. 24, 1989) at the UCF Rotary Classic in Orlando, Fla. ... the's the second consecutive season in which Notre Dame won a game by at least 50 points, following last year's 90-31 win over Charlotte on Dec. 20, 2009, at Purcell Pavilion ... Notre Dame BIG EAST Conference in 1995-96, with a 22-1 (.957) record since the start of the 2000-01 season and an active 17-game winning streak; New Hampshire was the first of seven first-time opponents on Notre Dame moves to 3-0 all-time against the America East Conference ... Peters' previous career-high scoring night was 15 points, and she also set a career high with 11 made field goals ... junior guard Natalie



#12 Notre Dame 91, Morehead State 28 November 15, 2010

Purcell Pavilion (Notre Dame, Ind.)

Morehead	I State	e (28)						
Player	min	fg-a	3fg-a	ft-a	reb	ast	pf	tp
Hillman	19	1-4	0-2	0-0	1	0	5	2
Harris	35	1-5	0-0	3-8	6	1	1	5
Bozeman	34	4-13	2-10	2-4	2	0	2	12
Dixon	25	0-3	0-2	2-4	2	0	2	2
Lumpkin	24	0-7	0-1	5-6	3	0	3	5
Robinson	16	0-1	0-0	0-0	2	0	4	0
Turner	18	0-3	0-3	0-1	1	1	3	0
Cox	15	0-0	0-0	0-2	2	0	2	0
Ituen	10	0-1	0-1	0-0	2	0	1	0
Parker	4	1-3	0-1	0-0	1	0	0	2
Team					7			
Totals	200	7-40	2-20	12-25	29	2	23	28



FG Pct: Morehead State 17.5, Notre Dame 52.4. <u>3-PT FG Pct</u>: Morehead State 10.0, Notre Dame 50.0. <u>FT Pct</u>: Morehead State 48.0, Notre Dame 66.7. <u>Turnovers</u>: Morehead State 40, Notre Dame 20. <u>Blocked Shots</u>: Morehead State 2, Notre Dame 4. <u>Steals</u>: Morehead State 8 (Bozeman 4), Notre Dame 26 (Mallory, Miller 5). <u>Attendance</u>: 8,614.

NOTES: Notre Dame has posted back-to-back wins by at least 50 points for the first time in school history, following its 51-point victory (99-48) over New Hampshire with the win over Morehead ... Notre Dame tied a school record (and set a new Purcel State Pavilion record) for fewest points allowed in one half by holding Pavilion record) for rewest points allowed in one half by holding Morehead State to seven points in the first half; the Fighting Irish also limited Maryland to seven points in the opening 20 minutes of a 49-40 win on Jan. 9, 1985, in College Park, Md. ... Notre Dame gave up just 28 points to MSU, the third-fewest points ever allowed by the Fighting Irish in a single game – the only lower opponent point totals came on Jan. 31, 1978 (68-25 win over Grace at Purcell Pavilion) and Jan. 21, 1982 (an 84-27 win at Valparace). Noter Damo's 62-nonit marring of wirtory equals at Valparaiso) ... Notire Dame's 63-point margin of victory equals the second-largest winning spread in school history, topped only by a 78-point win (113-35) over Liberty on Nov. 24, 1989, at the UCF Rotary Classic in Orlando, Fla. (also the last time the Fighting Tish won a game by at least 63 points) ... the margin of victory also tied the Purcell Pavilion record set twice before – Dec. 8, 1981, a 92-29 win over Saint Mary's (Ind.), and most recently on Feb. 28, 1985, with a 99-36 victory over Butler ... the Fighting Irish have forced at least 40 turnovers in each of their first two games (school-record 49 vs. New Hampshire, 40 vs. Morehead State), the first time in school history they have registered consecutive 40-takeaway games ... Notre Dame nabbed 26 steals against Morehead State, the fifth-highest single-game steal total in school history ... Morehead State's .175 field goal percentage (7-for-40) history ... Morehead State's. 1/5 field goal percentage (/-tor-40) was the lowest by a Fighting Irish opponent since Butler shot an opponent record-low. 149 (9-for-61) on Jan. 30, 1984, at historic Hinkle Fieldhouse in Indianapolis ... Morehead State's two first-half field goals were one off the Notre Dame opponent record for fewest baskets made in one half, trailing Dayton's 1-for-20 effort in the opening 20 minutes on Dec. 13, 2003, at Purcell Pavilion ... Morehead State was credited with just two assists, the fewest balors for a Eighting Irish opponent record for a 14, 1002 whom helpers for a Fighting Irish opponent since Jan. 14, 1993, when Detroit Mercy also had two assists in an 80-55 Notre Dame win at Purcell Pavilion ... Notre Dame is 43-5 (.896) against first-time opponents since joining the BIG EAST in 1995-96, including a 23-1 (.958) mark against new teams since the start of 2000-01, with a current 18-game winning streak and 21-game home winning streak against first-time opponents ... Notre Dame improves to 63-11 (.851) in the month of November since joining the BIG EAST 16 seasons ago; the Fighting Irish also have an active 16-game November winning streak.



#15 UCLA 86, #12 Notre Dame 83 (20T) Super Six Series November 18, 2010

Purcell Pavilion (Notre Dame, Ind.)

UCLA (00)								
Player	min	fg-a	3fg-a	ft-a	reb	ast	pf	tp
Nzekwe	27	1-2	0-0	2-2	8	0	2	Å.
Dixon	31	6-9	0-0	6-8	11	2	4	18
Morris	35	5-12	3-6	4-4	4	3	4	17
Campbell	40	3-10	0-2	2-3	4	7	2	8
Gardner, R.	30	5-12	1-5	1-2	1	2	3	12
Earl	4	0-0	0-0	0-1	1	0	0	0
Williams	11	0-1	0-0	0-0	3	1	1	0
Nyingifa	32	3-7	0-1	5-6	8	1	2	11
Walker	37	7-16	0-1	2-5	4	3	3	16
Costa	3	0-0	0-0	0-0	0	0	0	0
Team					2			
Totals	250	30-69	4-15	22-31	46	19	21	86

Notre Dame (83)

Notre Dan	1e (o	3)						
Player	min	fg-a	3fg-a	ft-a	reb	ast	pf t	tp
Peters	18	Ĩ-9	0-0	1-2	2	4	3	ġ.
Bruszewski	44	6-12	0-0	0-0	13	3	5 1	12
Diggins	47	10-21	0-4	2-3	1	5	4 2	22
Novosel	39	7-12	2-4	3-6	6	4	4 1	19
Mallory	22	1-4	1-3	1-2	1	1	1	4
Solomon	10	1-2	0-0	1-2	2	0	2	3
Achonwa	28	4-5	0-0	1-2	9	0	1	9
Miller	2	0-0	0-0	0-0	0	0	0	0
Turner	7	0-1	0-1	0-0	0	0	2	0
McBride	33	4-8	2-3	1-2	4	3	2 1	11
Team					5			
Totals	250	34-74	5-15	10-19	43	20	24 8	33
UCLA Notre Dame	•	41 26 37 30	12 12	7 - 4 -	- 86 - 83			

FG Pct: UCLA 43.5, Notre Dame 45.9. <u>3-PT FG Pct</u>: UCLA 26.7, Notre Dame 33.3. FT Pct: UCLA 71.0, Notre Dame 52.6. Turnovers: UCLA 26, Notre Dame 27. <u>Blocked Shots</u>: UCLA 2, Notre Dame 2. <u>Steals</u>: UCLA 16 (Morris 3), Notre Dame 11 (Diggins 3). <u>Attendance</u>: 7,824.

NOTES: This was the fourth double-overtime game in Notre Dame women's basketball history and the first since Nov. 30, 1997, when the Fighting Irish defeated UCLA, 93-91 at Pauley Pavilion in Los Angeles ... it also was just the second double-OT women's basketball game in Purcell Pavilion history — Nebraska defeated Notre Dame, 89-88 in two extra periods on Feb. 25, 1982 ... the Fighting Irish were playing their first overtime game at home (of any length) since Nov. 13, 2006, when they defeated Bowling Green, 85-81 in one OT ... this marked the eighth consecutive season in which Notre Dame has played at least one overtime game ... the Fighting Irish fall to 4-9 all-time against UCLA, with the series in South Bend now knotted at 3-3 ... the loss snaps a 16-game Fighting Irish winning streak in the month of November, a run that started on Nov. 20, 2007, with a 94-41 win at Central Michigan ... Notre Dame is 63-12 (.840) in November games since joining the BIG EAST Conference in 1995-96 ... the Fighting Irish fall to 18-17 (.514) against Pac-10 Conference teams, with the Bruins being the first Pac-10 team to defeat Notre Dame since USC earned a 69-58 win on Nov. 24, 2006, at the Galen Center in Los Angeles ... the Fighting Irish also tumble to 9-4 (.692) against the Pac-10 at Purcell Pavilion, ending their seven-game winning streak against that conference; UCLA is the first Pac-10 team to defeat Notre Dame at Purcell Pavilion since Nov. 24, 1991, when No. 5/7 Stanford defeated the Fighting Irish, 88-76 ... it was just the eighth in Notre Dame's last 95 non-conference home games, and the first since March 22, 2009, when Minnesota upset the Fighting Irish, 79-71 in the first round of the NCAA Championship; it's the first regular-season non-conference home loss for Notre Dame since Jan. 5, 2008, when third-ranked Tennessee earned an 87-63 win ... the Fighting Irish had their 19-game regular-season non-conference winning streak snapped ... it was just the fifth time in 147 games (since joining the BIG EAST in 1995-96) that Notre Dame lost when scoring at least 80 points; most recently, an 81-80 loss to DePaul on Jan. 22, 2008, also at Purcell Pavilion ... Natalie Novosel tied her career high with 19 points ... Skylar Diggins posted her eighth career 20-point game ... Diggins' 47 minutes played were the most by a Fighting Irish player in a single game since Nov. 30, 1997, when Mollie Peirick also played 47 minutes in the double-OT win at UCLA

....Becca Bruszewski collected her third career double-double, and first since Nov. 15, 2009, when she nabbed 19 points and 10 rebounds in a season-opening win over Arkansas-Pine Bluff at Purcell Pavilion ... Bruszewski's 13 rebounds also were a career high, as was her 44 minutes played.





2010-11 Box Scores



#9/10 Kentucky 81, #12 Notre Dame 76 November 21, 2010 Memorial Coliseum (Lexington, Ky.)

Notre Dan	ne (76	5)						
Player	min	fg-a	3fg-a	ft-a	reb	ast	pf	tp
Peters	13	1-3	0-0	0-0	6	1	5	2
Bruszewski	31	5-9	0-1	2-5	8	1	5	12
Diggins	34	7-17	0-2	4-5	3	1	4	18
Novosel	35	8-24	1-7	4-6	8	3	2	21
McBride	34	5-9	0-2	0-0	2	4	1	10
Solomon	9	1-3	0-0	0-0	3	0	0	2
Achonwa	22	2-4	0-0	0-0	13	1	4	4
Miller	3	0-1	0-0	0-0	0	0	2	0
Turner	18	3-6	1-3	0-0	2	0	4	7
Braker	1	0-0	0-0	0-0	0	0	0	0
Team					6			
Totals	200	32-76	2-15	10-16	51	11	27	76

Kentucky (81)

Player	min	fg-a	3fg-a	ft-a	reb	ast	pf	tp
Dunlap	38	7-12	0-2	10-12	14	4	2	24
Mathies	34	2-9	0-1	2-8	4	0	2	6
Snowden	28	5-14	5-12	2-2	2	0	1	17
Morrow	5	0-2	0-1	0-0	0	0	0	0
Conwright	25	2-6	0-2	4-6	0	3	5	8
Riley	15	2-6	0-2	1-2	0	0	1	5
Pinkett	23	7-14	3-6	0-0	5	0	3	17
Evans	23	0-2	0-1	2-2	2	2	4	2
Henderson	9	1-1	0-0	0-0	3	0	0	2
Team					5			
Totals	200	26-66	8-27	21-32	35	9	18	81
Notre Dame Kentucky	•	35 41 41 40		76 81				

FG Pct: Notre Dame 42.1, Kentucky 39.4. <u>3-PT FG Pct</u>: Notre Dame 13.3, Kentucky 29.6. FT Pct: Notre Dame 62.5, Kentucky 65.6. <u>Turnovers</u>: Notre Dame 17, Kentucky 12. <u>Blocked Shots</u>: Notre Dame 5 (Novosel 2), Kentucky 4 (Dunlap 3). <u>Steals</u>: Notre Dame 5 (Achonwa, Turner 2), Kentucky 5 (Dunlap 2). <u>Attendance</u>: 6,794.

NOTES: Notre Dame was facing back-to-back opponents ranked in the top 15 of the Associated Press poll during the regular season for the first time since the 2004 Preseason WNIT, when the Fighting Irish defeated #6 Duke (76-65 on Nov. 17) and #10/9 Ohio State (66-62 on Nov. 20) ... Notre Dame sees its 18-game winning streak against first-time opponents snapped, falling to a new foe for the first time since Nov. 21, 2001, when Colorado State shaded the Fighting Irish, 72-66, in Fort Collins, Colo. Notro Dame is 23-2 against first-time opponents since the start of the 2000-01 season and 43-6 against new teams since join-ing the BIG EAST Conference in 1995-96 ... Kentucky was the third of seven first-time opponents on this year's Fighting Irish third of seven first-time opponents on this year's Highting Irish schedule, and third in four games following home wins over New Hampshire (99-48) and Morehead State (91-28) during the opening weekend of the season ... Notre Dame basketball teams fall to 0-5 all-time at Memorial Coliseum, with this being the first time a Fighting Irish hoops squad played in the historic venue since 1961, when the UK men's team defeated its Notre Dame counterpart, 100-53... Notre Dame also had its four-game uringing circule against Southeartern Conference operated scheme the season of the sea Dame counterpart, 100-53... Notre Dame also had its four-game winning streak against Southeastern Conference opponents come to an end, falling to an SEC school for the first time since March 30, 2008, when Tennessee rallied past the Fighting Irish, 74-64 in the NCAA Oklahoma City Regional semifinals at the Ford Center in Oklahoma City, Okla... for the second time this season, Notre Dame posted a rebound margin of +16 or better, having notched a season-high +18 margin on the backboards having notched a season-nigh +18 margin on the backboards (47-29) against Morehead State on Nov. 15 at Purcell Pavilion ... Notre Dame grabbed a season-high 51 rebounds, its best total on the glass since Dec. 31, 2009, when the Fighting Irish nabbed 56 caroms in a 74-69 win over #18/16 Vanderbilt, also at Purcell Pavilion ... in her homecoming game, Lexington, Ky., native (and junior guard) Natalie Novosel scored a career-high 21 points, two more than her previous best set twice before (most recently three descention in the homecoming the pavel of the UCI Action of the pavel of the previous best set twice before (most recently three Adv earlier in the double-overtime loss to #15 UCLA at Purcell Pavilion) ... Novosel also tied her career high with eight rebounds, having reached that mark twice before (most recently on Dec. 2, 2009, against Eastern Michigan), and she set new personal bests with eight field goals (previous: seven, three times, including 1000 to the set of the set o vs. UCLA), 24 attempts (previous was 12 against UCLA), seven three-point attempts (previous was four against UCLA), and two blocks (previous: one on 10 occasions, the last against OLA), and Waldhoma on March 28, 2010 in the NCAA regional semifinals) ... freshman forward Natalie Achonwa grabbed a season-high 13 rebounds, also tying senior forward Becca Bruszewski for the most boards by a Fighting Irish player this season (Bruszewski had a baker's decon secient I/OLA). dozen against UCLA)



#18/16 Notre Dame 95, IUPUI 29 WBCA Classic November 26, 2010

Purcell Pavilion (Notre Dame, Ind.)

IUPUI (29)								
Player	min	fg-a	3fg-a	ft-a	reb	ast	pf	tp
Nelson	31	2-9	0-3	0-0	4	1	2	4
Mitchell	19	0-2	0-0	0-0	1	1	5	0
Bellamy	17	0-0	0-0	2-2	2	0	2	2
Gaskin	25	1-6	0-2	1-1	4	1	1	3
Horne	21	3-5	1-1	0-0	2	0	1	7
Collins	16	1-5	1-5	0-0	0	1	0	3
Cotton	8	0-1	0-0	0-0	0	0	0	0
Eichelberger		1-5	1-2	0-0	2	0	0	3
Nunley-Lash	28	2-7	0-1	3-5	7	1	4	7
Luster	10	0-3	0-1	0-0	3	2	2	0
Blaydes	10	0-1	0-0	0-0	0	0	2	0
Team					3			
Totals	200	10-44	3-15	6-8	28	7	19	29
Nature Dam		-)						
Notre Dam			04	4 -	nah			4
Player	min	fg-a	3fg-a	ft-a	reb	ast	pf	tp

Flayel		iy-a	Jig-a	11-a	IED	ası	pi.	μ	
Peters	20	7-12	0-0	4-4	6	0	0	18	
Bruszewski	19	3-5	0-0	3-4	3	2	1	9	
Diggins	22	2-6	0-1	3-5	4	7	1	7	
Novosel	23	4-7	2-3	2-2	1	2	1	12	
McBride	26	4-6	0-0	0-0	2	2	1	8	
Solomon	20	5-8	0-0	2-5	12	0	4	12	
Badway	6	0-3	0-0	0-0	2	0	0	0	
Achonwa	16	3-5	0-0	3-3	5	0	2	9	
Turner	28	2-6	2-5	2-2	2	5	2	8	
Forr	7	1-5	0-0	0-0	1	0	0	2	
Braker	13	4-6	0-0	2-3	6	0	0	10	
Team					1				
Totals	200	35-69	4-9	21-28	45	18	12	95	
IUPUI		13 16	_	29					
Notre Dame	•	41 54		95					

FG Pct: IUPUI 22.7, Notre Dame 50.7. <u>3-PT FG Pct</u>: IUPUI 20.0, Notre Dame 44.4. FT Pct: IUPUI 75.0, Notre Dame 75.0. Turnovers: IUPUI 35, Notre Dame 9. <u>Blocked Shots</u>: IUPUI 3, Notre Dame 9 (Solomon 3). <u>Steals</u>: IUPUI 1, Notre Dame 23 (Turner 5). <u>Attendance</u>: 8,848.

NOTES: Notre Dame's 66-point margin of victory is the second-largest in school history, topped only by a 78-point spread (113-35) against Liberty on Nov. 24, 1989, in the UCF Rotary Classic in Orlando, Fla. ... the margin also is the largest home win in school history, surpassing the 63-point difference (91-28) against Morehead State just 11 days earlier ... prior to this season, Notre Dame had won three times by 60-or-more points in the program's first 33 seasons (and not once since that November 1989 win over Liberty) ... the 29 points by IUPUI tie for the fourth-fewest points allowed by Notre Dame in a single game — the only lower opponent point totals came on Jan. 31, 1978 (68-25 win at home vs. Grace), Jan. 21, 1982 (84-27 win at Valparaiso) and Nov. 15, 2010 (91-28 win at home vs. Morehead State); the Fighting Irish also defeated Saint Mary's (Ind.), 92-29 on Dec. 8, 1981, at Purcell Pavilion ... for the third time in five games this season, Notre Dame forced at least 35 opponent turnovers and recorded at least 20 steals ... conversely, Notre Dame turned the ball over a seasonsteals ... conversely, Notre Uame turned the ball over a season-low nine times, its fewest giveaways since Feb. 6, 2010, when it had a similar nine-turnover day in an 86-76 win over Pittsburgh at Purcell Pavilion ... the Fighting Irish have won 22 of their last 25 regular-season tournament games ... Notre Dame extends its current winning streak against Indiana schools to 13 in a row and improves to 118-32 (.787) all-time against the rest of the Hoosier State, including a 58-11 (.841) record at home ... junior forward trice Selamon registrend bar first carger devide dauble adubb and the second Erica Solomon registered her first career double-double with 12 points and a career-high 12 rebounds (topping her previous high of 10 rebounds on Jan. 24, 2009, at Villanova) ... Solomon also of 10 rebounds on Jan. 24, 2009, at Villanova) ... Solomon also matched her career best with three steals, a mark she equaled matched her career best with three steals, a mark she equaled for the third time after most recently doing so on Nov. 15 vs. Morehead State ... freshman forward Ariel Braker posted season highs with 10 points, six rebounds and two blocks ... sophomore guard Kaila Turner collected her first career "5-5-5" game with eight points and career-high-tying marks of five assists and five steals; she last had five assists on Nov. 15 vs. Morehead State, and five steals on Dec. 20, 2009, vs. Charlotte at Purcell Pavilion ... the attendance of 8,848 was a season high.



\[[]]];{]E]|[]{]]

#18/16 Notre Dame 92, Wake Forest 69 WBCA Classic

November 27, 2010

Purcell Pavilion (Notre Dame, Ind.)

Wake For	est (6	9)						
Player	min	fg-a	3fg-a	ft-a	reb	ast	pf	tp
Waters	21	2-4	0-0	4-4	3	3	1	8
Garcia	18	2-5	0-1	1-2	1	1	4	5
Thomas	23	2-7	1-2	0-0	2	5	2	5
Boykin	26	3-8	1-2	2-2	3	0	2	9
Ray	24	4-7	0-1	5-6	5	1	5	13
Hall	7	0-3	0-2	0-0	1	0	2	0
Douglas	16	1-6	1-2	2-2	1	3	5	5
Johnson	7	0-2	0-1	0-0	1	0	0	0
Walker	14	2-6	1-2	2-4	2	1	0	7
Carnes	10	0-2	0-2	0-0	0	0	1	0
Wright	22	6-8	0-0	2-2	4	1	4	14
Williams	12	1-3	0-0	1-2	4	2	2	3
Team					6			
Totals	200	23-61	4-15	19-24	33	17	28	69

Notre Dame (92)

Player	min	Ífç	I-a	3fg-a	ft-a	reb	ast	pf	tp
Peters	21		-5	0-0	4-4	5	2	3	12
Bruszewski	19	3	-8	0-2	2-4	7	4	3	8
Diggins	29	3	-9	0-1	5-7	2	2	3	11
Novosel	28	5	-9	2-5	11-12	3	3	1	23
McBride	20		-4	0-1	0-0	2	0	2	6
Solomon	15	4	-5	0-0	6-6	5	1	3	14
Badway	2	0	-1	0-0	0-0	0	0	0	0
Achonwa	15		-5	0-0	5-6	5	3	0	11
Turner	23		-3	0-2	2-2	2	3	1	2
Mallory	15		-2	1-2	0-0	1	1	3	3
Forr	3	-	-1	0-0	0-0	0	0	0	0
Braker	10	0	-0	0-0	2-2	3	1	1	2
Team						2			
Totals	200	26	-52	3-13	37-43	37	20	20	92
Wake Fores	t	28	41	_	69				
Notre Dame	•	45	47	-	92				

FG Pct: Wake Forest 37.7, Notre Dame 50.0. 3-PT FG Pct: Wake Forest 26.7, Notre Dame 23.1.7 FL PCt: Wake Forest 79.2, Notre Dame 86.0. Turnovers: Wake Forest 25, Notre Dame 24. Blocked Shots: Wake Forest 2, Notre Dame 5 (Solomon 2). Steals: Wake Forest 10 (Thomas 3), Notre Dame 16 (Novosel 4). Attendance: 8,294.

NOTES: Notre Dame has won 23 of its last 26 regular-season tournament games, dating back to the start of the 1996-97 season ... the Fighting Irish set a school record by making 37 free throws, topping the old mark of 33 converted foul shots, set on three different occasions (the last on Feb. 4, 2007, in a win over West Virginia at Purcell Pavilion) ... Notre Dame's 43 free throw attempts tied for the fourth-most in school history, and most since Jan. 15, 2001, when the Fighting Irish went to the stripe a school record-tying 46 times against Connecticut in a 92-76 win at Purcell Pavilion ... Notre Dame also shot a season-best .860 from the foul line and shot at least 50 percent for the field for the fourth time in six games this year ... Wake Forest was the fourth of seven first-time opponents on Notre Dame's schedule this season, with the Fighting Irish improving to 44-6 (.880) against new foes since joining the BIG EAST Conference in 1995-96, and 24-2 (.923) against first-time opponents since the start of the 2000-01 season ... Notre Dame rises to 13-2 (.867) all-time against teams from the state of North Carolina, including a 5-0 record at Purcell Pavilion ... the Fighting Irish lift their all-time record against current Atlantic Coast Conference teams to 41-17 (.707), including a 36-11 (.766) record in the 24-year Muffet McGraw era (1987-88 to present) and a 20-1 (.952) all-time record against the CC of Bureal Bavilian. While Exerct use the 10th different ACC at Purcell Pavilion ... Wake Forest was the 10th different ACC opponent Notre Dame has faced, with the Fighting Irish now having played every school in that conference except Clemson and Florida State ... for the third time this season, junior guard Natalie Novosel tied or set a career high for scoring, with her 23 points being two more than her previous high set six days earlier at No. 9/10 Kentucky ... Novosel also set new personal bests by going 11-for-12 at the free throw line; entering the contest, she had never made more than six free throws or attempted more than eight in a game (both marks she most recently hit for the third time in her career on Nov. 15 against Morehead State) ... junior forward Erica Solomon finished one point shy of her career scoring high, which she set on Nov. 23, 2008, at Boston College.







#18/16 Notre Dame 85, Butler 54 WBCA Classic

November 28, 2010 Purcell Pavilion (Notre Dame, Ind.)

			••					
								11
								3
								14
								14
								5
Freeman	15	0-3	0-2	0-0	1			0
	14	1-7	1-5	0-0	0	1	3	3
McDivitt	2	0-1	0-1	0-0	0	0	0	0
Jennings		0-0	0-0	0-0	0	0	0	0
Grbic	15	1-1	0-0	2-2	1	0	2	4
Cobb	8	0-3	0-2	0-0	0	2	0	0
Bass	7	0-3	0-0	0-0	2	0	0	0
May	1	0-1	0-0	0-0	0	0	0	0
Team					7			
Totals	200	18-59	6-24	12-14	32	13	23	54
Notro Don	aa (05	-)						
			3fa-a	ft-a	reh	aet	nf	tp
								11
								10
								11
Novosel								20
								11
								6
Badway	1	0 0	<u> </u>	00	0	0	0	0
Badway Achonwa	1 19	0-0 3-4	0-0 0-0	0-0 0-0	0 4	0 2	0 0	0 6
	Player Hamilton Hamm Bowen Burns Brierly Freeman Pittman McDivitt Jennings Grbic Cobb Bass May Team Totals Notre Dan Player Peters Bruszewski Diggins Novosel McBride Solomon	Hamilton 33 Harnm 14 Bowen 38 Burns 27 Brierly 25 Freeman 15 Pittman 14 McDivitt 2 Jennings 1 Grbic 15 Cobb 8 Bass 7 May 1 Team Totals 200 Notre Dame (88 Player min Peters 27 Bruszewski 20 Diggins 27 Novosel 30 McBride 30 Solomon 13	Player min fg-a Hamilton 33 4-6 Hamilton 33 4-6 Hamm 14 1-4 Bowen 38 5-12 Burns 27 4-9 Brierly 25 2-9 Freeman 15 0-3 Pittman 14 1-7 McDivitt 2 0-1 Jennings 1 0-0 Grbic 15 1-1 Cobb 8 0-3 May 1 0-1 Team Totals 200 18-59 Notre Dame (85) Player min fg-a Peters 27 3-6 Novosel 30 7-14 McBride 30 7-14 McBride 30 4-7 Solomon 13 2-6 14-7 15	Player min fg-a 3fg-a Hamilton 33 4-6 0-0 Hamilton 33 4-6 0-0 Hamm 14 1-4 0-0 Bowen 38 5-12 4-7 Burns 27 4-9 0-2 Brierly 25 2-9 1-5 Freeman 15 0-3 0-2 Pittman 14 1-7 1-5 McDivitt 2 0-1 0-1 Jennings 1 0-0 0-0 Grbic 15 1-1 0-0 Cobb 8 0-3 0-2 Bass 7 0-3 0-0 May 1 0-1 0-0 Team Totals 200 18-59 6-24 Notre Dame (85) Player min fg-a 3fg-a Peters 27 4-6 0-0 Diggins 27 3-6 0-2 <	Player min fg-a 3fg-a ft-a Hamilton 33 4-6 0-0 3-4 Hamilton 33 4-6 0-0 1-2 Bowen 38 5-12 4-7 0-0 Burns 27 4-9 0-2 6-6 Brierly 25 2-9 1-5 0-0 Piteman 14 1-7 1-5 0-0 Piteman 14 1-7 1-5 0-0 Preeman 15 0-3 0-2 0-0 McDivitt 2 0-1 0-1 0-0 Jennings 1 0-0 0-0 0-0 Grbic 15 1-1 0-0 2-2 Cobb 8 0-3 0-2 0-0 Bass 7 0-3 0-0 0-0 May 1 0-1 0-0 0-0 Team Totals 200 18-59 6-24 12-14 <td>Player min fg-a 3fg-a ft-a reb. Hamilton 33 4-6 0-0 3-4 8 Hamilton 33 4-6 0-0 1-2 1 Bowen 38 5-12 4-7 0-0 9 Burns 27 4-9 0-2 6-6 2 Brierly 25 2-9 1-5 0-0 1 Preeman 15 0-3 0-2 0-0 1 Pittman 14 1-7 1-5 0-0 0 Jennings 1 0-0 0-0 0-0 0 Jennings 1 0-1 0-0 0-2 1 Cobb 8 0-3 0-2 0-0 0 Bass 7 0-3 0-0 0-0 2 May 1 0-1 0-0 0 0 7 Totals 200 18-59 6-24 12-14 32</td> <td>Player min fg-a 3fg-a ft-a reb ast Hamilton 33 4-6 0-0 3-4 8 0 Hamilton 33 4-6 0-0 3-4 8 0 Hamilton 33 4-6 0-0 1-2 1 2 Bowen 38 5-12 4-7 0-0 9 1 Burns 27 4-9 0-2 6-6 2 3 Brierly 25 2-9 1-5 0-0 1 4 Freeman 15 0-3 0-2 0-0 1 0 Pittman 14 1-7 1-5 0-0 0 1 Jennings 1 0-0 0-0 0 0 2 0 Jennings 1 0-1 0-0 0-0 0 0 0 Grabic 15 1-1 0-0 0-0 0 0 0</td> <td>Player min fg-a 3fg-a ft-a reb ast pf Hamilton 33 4-6 0-0 3-4 8 0 2 Hamilton 33 4-6 0-0 1-2 1 2 5 Bowen 38 5-12 4-7 0-0 9 1 3 Burns 27 4-9 0-2 6-6 2 3 0 Brierly 25 2-9 1-5 0-0 1 4 4 Preeman 15 0-3 0-2 0-0 1 0 4 Preteman 14 1-7 1-5 0-0 0 1 3 Jennings 1 0-0 0-0 <td< td=""></td<></td>	Player min fg-a 3fg-a ft-a reb. Hamilton 33 4-6 0-0 3-4 8 Hamilton 33 4-6 0-0 1-2 1 Bowen 38 5-12 4-7 0-0 9 Burns 27 4-9 0-2 6-6 2 Brierly 25 2-9 1-5 0-0 1 Preeman 15 0-3 0-2 0-0 1 Pittman 14 1-7 1-5 0-0 0 Jennings 1 0-0 0-0 0-0 0 Jennings 1 0-1 0-0 0-2 1 Cobb 8 0-3 0-2 0-0 0 Bass 7 0-3 0-0 0-0 2 May 1 0-1 0-0 0 0 7 Totals 200 18-59 6-24 12-14 32	Player min fg-a 3fg-a ft-a reb ast Hamilton 33 4-6 0-0 3-4 8 0 Hamilton 33 4-6 0-0 3-4 8 0 Hamilton 33 4-6 0-0 1-2 1 2 Bowen 38 5-12 4-7 0-0 9 1 Burns 27 4-9 0-2 6-6 2 3 Brierly 25 2-9 1-5 0-0 1 4 Freeman 15 0-3 0-2 0-0 1 0 Pittman 14 1-7 1-5 0-0 0 1 Jennings 1 0-0 0-0 0 0 2 0 Jennings 1 0-1 0-0 0-0 0 0 0 Grabic 15 1-1 0-0 0-0 0 0 0	Player min fg-a 3fg-a ft-a reb ast pf Hamilton 33 4-6 0-0 3-4 8 0 2 Hamilton 33 4-6 0-0 1-2 1 2 5 Bowen 38 5-12 4-7 0-0 9 1 3 Burns 27 4-9 0-2 6-6 2 3 0 Brierly 25 2-9 1-5 0-0 1 4 4 Preeman 15 0-3 0-2 0-0 1 0 4 Preteman 14 1-7 1-5 0-0 0 1 3 Jennings 1 0-0 0-0 0 <td< td=""></td<>

Notre Dame	•	37	48	_	85				
Butler		21	33	_	54				
Totals	200	30	-59	3-13	22-29	42	24	13	85
Team						5			
Braker	3	0)-3	0-0	1-2	3	0	0	1
Forr	2	0)-0	0-0	0-0	1	0	0	0
Mallory	13	2	-3	2-3	0-0	2	0	1	6
Turner	15	1	-4	0-2	1-2	0	3	0	3
71011011111									

FG Pct: Butler 30.5, Notre Dame 50.8. <u>3-PT FG Pct</u>: Butler 25.0, Notre Dame 23.1. <u>FI Pct</u>: Butler 85.7, Notre Dame 75.9. <u>Turnovers</u>: Butler 19, Notre Dame 15. <u>Blocked Shots</u>: Butler 1, Notre Dame 6 (Diggins 2). <u>Steals</u>: Butler 11 (Bowen 3), Notre Dame 8 (Novosel, McBride 2). <u>Attendance</u>: 8,279.


NOTES: Notre Dame wins the WBCA Classic, the 14th regular season tournament title in program history, and the second in as many seasons following last Thanksgiving's three-game run to the Paradise Jam Island Division championship in the U.S. Virgin Islands ... the Fighting Irish now have won 24 of their last 27 regular season tournament games since the start of the 1996-27 season, with the only three losses coming in the Preseason WNIT semifinals (1996 - 72-59 vs. #3/2 Tennessee in Ruston, La.; 2007 - 75-59 at #3 Maryland) and the title game of the 2003 WBCA Classic (67-63 in overtime at #20 Colorado) ... since the Maryland loss, Notre Dame has won six consecutive regular season tournament games ... the Fighting Irish were playing Butler for the first time since Dec. 1, 1999, although it was the 26th all-time meeting between the in-state rivals, who played regularly as members of the now-defunct North Star Conference and Midwestern Collegiate Conference (now known as the Horizon League); it's the second-most games played against a current non-conference opponent behind the 28-game series with Dayton ... Notre Dame improves to 20-6 all-time against Butler and extends its current series winning streak against the Bulldogs to six consecutive games ... Butler becomes the ninth Fighting Irish opponent that Notre Dame has defeated at least 20 times in series history, joining Marquette (29), Georgetown (23), Syracuse (23), Valparaiso (23), Dayton (22), Detroit (22), Loyola-Chicago (21) and Xavier (20) on that list ... the 31-point margin also was the largest in the Notre Dame-Butler series since Feb. 12, 1991, when Notre Dame downed Butler, 94-62 at Purcell Pavilion ... the When Notre Dame downed Butter, 94-b2 at Purcell Pavilion ... the Fighting Irish rise to 119-32 (.788) all-time against other Indiana schools, including an active 14-game winning streak ... Notre Dame also moves to 59-11 (.843) all-time against in-state op-ponents at Purcell Pavilion ... junior guard Natalie Novosel earned the second regular season tournament MVP by a Fighting Irish player in as many seasons, following Skylar Diggins' selection as the Paradise Jam Island Division MVP last year ... Novosel's all-tournament team selection was the first of the cararer she was all-tournament team selection was the first of her career: she was joined on the squad by teammates Devereaux Peters and Erica Solomon (also the first all-tournament selections of their careers).



#2/3 Baylor 76, #16 Notre Dame 65 December 1, 2010 Ferrell Center (Waco, Texas)

renen	Center

Player	ne (65 min	íg-a	3fg-a	ft-a	reb	ast	pf	tp
Peters	16	3-7	0-0	2-2	6	1	4	8
Bruszewski	28	1-7	0-1	0-0	2	0	4	2
Diggins	39	8-17	4-7	1-3	1	5	1	21
Novosel	26	3-10	0-4	6-8	3	1	5	12
Mallory	22	3-7	2-3	0-0	6	2	3	8
Solomon	20	3-5	0-0	0-0	9	0	5	6
Achonwa	16	1-3	0-0	0-0	3	0	2	2
Turner	9	0-0	0-0	0-0	0	3	2	0
McBride	24	2-6	0-3	2-2	3	0	1	6
Team					5			
Totals	200	24-62	6-18	11-15	38	12	27	65



FG Pct: Notre Dame 38.7, Baylor 43.3. <u>3-PT FG Pct</u>: Notre Dame 33.3, Baylor 27.3. FTPct: Notre Dame 73.3, Baylor 72.4. <u>Turnovers</u>: Notre Dame 22, Baylor 20. <u>Blocked Shots</u>: Notre Dame 4 (Peters 2), Baylor 5 (Griner 4). <u>Steals</u>: Notre Dame 12 (Diggins, Novosel 4), Baylor 14 (Hayden 6). <u>Attendance</u>: 7,239.

NOTES: Notre Dame was playing its third top-15 team in the past 13 days, with those three opponents (#15 UCLA, #9/10 Kentucky and #2/3 Baylor) accounting for the three Fighting Irish losses this season, all by 11 points or fewer, two on the road (UK and BU) and the UCLA defeat coming by three points in double overtime ... in all three losses, Notre Dame either led or was within six points of the lead with less than five minutes remaining ... Baylor was the fifth of seven first-time opponents on Notre Dame's schedule this year, with the Fighting Irish tumbling to 3-2 against those new foes ... Notre Dame also drops to 44-7 (.863) against first-time opponents since joining the BIG EAST Conference in 1995-96, with a 24-3 (.889) record since the start of the 2000-01 season ... the Fighting Irish are 7-7 all-time against Texas schools (4-7 away from South Bend), with this being the first game for Notre Dame laso drops to 42-61 loss at Rice) ... the Fighting Irish are 7-11 (.421) all-time against the current Big 12 Conference alignment; this marked the first time Notre Dame played a Big 12 school outside of a tournament setting (regular season or postseason) in 10 meetings since the conference was founded in 1996-97 ... this was the first time all season Notre Dame did not have at least four players score in double figures (although two players finished with eight points in addition to the two double-digit scorers) ... the Fighting Irish were outrebounded for just the second time all season (UCLA finished with a 46-43 edge on the glass on Nov. 18 in its double-OT matchup at Notre Dame ... sophomore guard Skylar Diggins four threys were part of a season-high six three-pointers made by the Fighting Irish ... Diggins double dout at least five assists for the fifth time in eight games this season.



#16 Notre Dame 72, Purdue 51 December 5, 2010 Purcell Pavilion (Notre Dame, Ind.)

Purdue (5	1)							
Player	min	fg-a	3fg-a	ft-a	reb	ast	pf	tp
Ostarello	15	2-4	0-0	0-0	2	1	2	4
Jones	21	0-3	0-0	3-5	2	0	2	3
Rayburn	31	4-10	0-3	8-9	7	1	3	16
Moses	32	5-8	0-0	1-2	2	1	3	11
Poston	21	0-1	0-0	0-0	2	1	2	0
Howard	18	0-6	0-2	0-2	2	2	0	0
Williams	18	0-0	0-0	0-0	1	2	2	0
Guyton	17	5-9	0-0	0-0	3	0	4	10
Wilson	16	2-7	0-0	0-0	5	0	0	4
Woods	11	1-4	1-4	0-0	0	1	1	3
Team					5			
Totals	200	19-52	1-9	12-18	31	9	19	51

Notre Dan	ne (7	2)						
Player	min	Íg-a	3fg-a	ft-a	reb	ast	pf	tp
Peters	22	3-6	0-0	1-1	9	0	3	Ż
Bruszewski	22	4-6	0-1	0-0	6	1	4	8
Diggins	33	7-14	0-2	0-0	3	6	2	14
Novosel	27	6-12	1-2	3-3	4	3	2	16
Mallory	24	1-4	0-2	2-3	0	3	1	4
Solomon	12	2-4	0-0	1-1	3	2	1	5
Badway	0+	0-0	0-0	0-0	0	0	0	0
Achonwa	24	5-10	0-0	2-4	7	4	3	12
Miller	0+	0-0	0-0	0-0	0	0	1	0
Turner	14	0-3	0-2	0-1	0	1	1	0
McBride	22	3-3	0-0	0-0	1	3	1	6
Forr	0+	0-0	0-0	0-0	0	0	0	0
Team					6			
Totals	200	31-62	1-9	9-13	39	23	19	72
Purdue Notre Dame	•	26 25 36 36		51 72				

FG Pct: Purdue 36.5, Notre Dame 50.0. <u>3-PT FG Pct</u>: Purdue 11.1, Notre Dame 11.1. <u>FT Pct</u>: Purdue 66.7, Notre Dame 69.2. <u>Turnovers</u>: Purdue 24, Notre Dame 20. <u>Blocked Shots</u>: Purdue 1, Notre Dame 3. <u>Steals</u>: Purdue 5 (Ostarello, Williams 2), Notre Dame 8 (Peters, Mallory, Achonwa 2). <u>Attendance</u>: 9,149 (*sellout*).

NOTES: This was the 1,000th game in Notre Dame women's basketball history, with the Fighting Irish owning a 695-305 (695) record in 34 seasons of intercollegiate competition ... Notre Dame extends its series-long win streak over Purdue to five games, one shy of the longest success string by either side in the 24-game extends its series-long win streak over Purdue to five games, one shy of the longest success string by either side in the 24-game extends its series. The Boilermakers, surpassing a 17-point victory (86-69) on Jan. 16, 2005, at Purcell Pavilion ... in four of the past five series meetings, Notre Dame has held Purdue to fewer than 60 points after not managing that feat once in the first 19 games of the series ... the Fighting Irish improve to 41-48 (.461) all-time against Big Ten Conference opponents, with a 24-17 (.585) record at Purcell Pavilion; Notre Dame also is 34-34 all-time against the Big Ten (19-12 at home) in the 24-year Muffet McGraw era, and has won 14 of its last 20 games against Big Ten schools ... the Fighting Irish inprove to the Indiana schools, including all three this season (IUPUI, Butler, Purdue) ... the Fighting linsh have shot 50 percent or better from the floor in all six of their wins this season ... Notre Dame has outrebounded its opponents in seven of nine games this season, with the two exceptions (UCLA and Baylor) featuring rebound margins of five caroms of five game sings to 5-1 all-time when playing on the head coach's birthday ...freshman forward Natalie Achonwa scored a season-high 12 points ...sophomore guard Skylar Diggins chalked up at least five assists for the sixth time in nine games this season, where Dame nis wore its attreat home uniform (white with green trim).

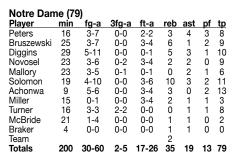




2010-11 Box Scores



#18 Notre Dame 79, Providence 43 December 8, 2010 Alumni Hall (Providence, R.I.)



Providence (43)

Player	min	, fg-a	3fg-a	ft-a	reb	ast	pf	tp
Wright	25	4 -7	0-0	1-1	5	0	5	ġ
McČabe	27	1-3	1-2	0-0	2	1	4	3
Hankins	33	6-15	0-0	4-4	9	3	4	16
Pearson	32	0-7	0-3	0-0	2	2	4	0
Wells	31	1-8	0-2	4-4	3	2	1	6
Breslin	11	0-1	0-1	0-0	1	0	0	0
Okafor	29	1-5	0-0	1-4	5	0	3	3
Edwards	12	2-3	0-0	2-2	3	0	1	6
Team					7			
Totals	200	15-49	1-8	12-15	37	8	22	43
Notre Dame Providence		35 44 27 16		79 43				

FG Pct: Notre Dame 50.0, Providence 30.6. 3-PT FG Pct: Notre Dame 40.0, Providence 12.5. <u>FT Pct</u>: Notre Dame 65.4, Providence 80.0. <u>Turnovers</u>: Notre Dame 10, Providence 28. <u>Blocked Shots</u>: Notre Dame 6 (Peters, Solomon 2), Providence 5 (Okafor 3). <u>Steals:</u> Notre Dame 16 (Solomon 5), Providence 3. <u>Attendance</u>: 179.

NOTES: Notre Dame now has won 10 of its last 12 BIG EAST Conference openers and is 12-4 (.750) in league lidlifters since joining the BIG EAST in 1995-96... this was the eighth time in 10 seasons that the Fighting Irish tipped off conference play on the road, with Notre Dame posting a 6-3 (.667) record in BIG EAST openers away from home since joining the conference 16 seasons ago ... this marked the earliest BIG EAST opener for Notre Dame ago ... this marked the earliest bic EAST opener for Notre Dame since Dec. 6, 2000, when the Fighting Irish defeated Villanova, 64-33 at Purcell Pavilion ... the 36-point margin of victory was Notre Dame's largest in a conference opener during both its BIG EAST membership and the Muffet McGraw era (1987-88 to present); in fact, the last time the Fighting Irish won a league opener by more than the margin at PC was Dec. 13, 1985, when Notre Dame earned a 90-46 win at Marquette to tip off that year's play in the now-defunct North Star Conference (almost exactly 25 years ago and two seasons before McGraw took the head coaching reins at Notre Dame) ... the win also was the largest for the Fighting Irish on the road since Nov. 23, 2008, when Notre Dame won 102-54 at Boston College... the Fighting Irish improve to 19-0 all-time against Providence, winning by double digits for the 16th time in the series ... the 36-point spread was the largest for Notre Dame over the Friars since Jan. 30, 1999 (a 97-59 win at Providence) ... the 43 points allowed were the second-fewest by the Fighting Irish defense in the 19-game series, topped only on Jan. 19, 2002, with a 69-41 Notre Dame win at Alumni Hall ... junior forward Erica Solomon recorded her second career ... junior forward Erica Solomon recorded her second career double-double, with both coming in the past six games (12 points, 12 rebounds vs. IUPUI) ... Solomon also notched a career-high five steals (previous high was three on three occasions, the last on Nov. 27 against Wake Forest at Purcell Pavilion) and tied her personal best with three assists (last achieved on Nov. 15 against Morehead State at Purcell Pavilion) ... three days after scoring a season (and career) high 12 points against Purdue, freshman forward Natalie Achonwa did one better at Providence with team-high 13 points in ust nine minutes. Achonwa is the second team-high 13 points in just nine minutes; Achonwa is the second Fighting Irish player this season to register a "point-a-minute" performance (min. 10 points scored), after Devereaux Peters had a career-high 23 points in 16 minutes against New Hampshire on Nov. 12 in the season opener at Purcell Pavilion ... speaking of Peters, the senior forward tied her career high with four assists, a mark she first set in the Nov. 18 home game against UCLA.



#18 Notre Dame 91, Creighton 54 December 11, 2010 Purcell Pavilion (Notre Dame, Ind.)

Creighton	(54)							
Player	miń	fg-a	3fg-a	ft-a	reb	ast	pf	tp
Schuett	34	5-12	2-6	1-1	8	1	1	13
Nelson, K.	27	4-6	0-0	0-0	3	2	2	8
Moore	8	0-1	0-0	0-0	1	0	0	0
Woodard	30	4-12	2-5	1-1	3	2	3	11
Jensen	35	4-12	3-7	0-0	2	3	4	11
Fujan	11	0-3	0-1	0-3	0	1	1	0
Tritz	24	2-6	0-2	0-0	1	2	0	4
Corbin	11	1-3	0-2	0-0	2	0	0	2
Nelson, S.	12	1-6	0-3	0-0	2	0	0	2
Kamphaus	8	1-5	0-0	1-2	4	0	1	3
Team					7			
Totals	200	22-66	7-26	3-7	33	11	12	54
Notes Day								

Notre Dan	ne (9	1)						
Player	min	fg-a	3fg-a	ft-a	reb	ast	pf	tp
Peters	17	2-4	0-0	0-0	3	6	2	4
Bruszewski	25	8-13	0-0	1-2	6	0	2	17
Diggins	27	7-13	2-3	2-2	1	1	1	18
Novosel	28	4-7	0-0	3-4	4	1	0	11
Mallory	27	3-4	0-0	1-1	3	7	2	7
Solomon	1	0-0	0-0	0-0	0	0	0	0
Badway	2	0-1	0-0	0-0	0	0	0	0
Achonwa	17	7-8	0-0	0-0	5	2	0	14
Miller	16	2-2	0-0	0-0	6	0	3	4
Turner	17	1-2	1-1	0-0	1	5	2	3
McBride	17	3-4	0-0	3-3	2	1	0	9
Forr	3	1-1	0-0	0-0	1	0	0	2
Braker	3	0-1	0-0	2-2	0	0	1	2
Team					6			
Totals	200	38-60	3-4	12-14	38	23	13	91
Creighton Notre Dame	e	26 28 42 49		54 91				

FG Pct: Creighton 33.3, Notre Dame 63.3. 3-PT FG Pct: Creighton 26.9, Notre Dame 75.0. FT Pct: Creighton 42.9, Notre Dame 85.7. Turnovers: Creighton 17, Notre Dame 10. Blocked Shots: Creighton 1, Notre Dame 8 (Peters, Braker 2). <u>Steals</u>: C (Tritz 2), Notre Dame 11 (Miller 3). <u>Attendance</u>: 8,848.

NOTES: Notre Dame posts its school-record fifth win of the sea-Note Dame posts its school-record inth win or the sea-son by 35-plus points, topping the previous standard of four set in 2008-09 ... the Fighting Irish also have six 30-point victories, more than halfway to the program record of 10 set in 2000-01. Notro Dame eclipsed the 90-point mark for the fifth time this year, closing in on the school record of seven 90-point games set three times before (1006 07, 1009 00 eard 2007 09). the Eichtise Liebe closing in on the school record of seven 90-point games set three times before (1996-97, 1998-99 and 2007-08) ... the Fighting Irish shot a season-high 63.3 percent (38-of-60) from the floor, their best field goal percentage in a single game since Nov. 23, 2008, when they connected at a .646 clip (42-of-65) in a 102-54 win at Boston College ... Notre Dame's .655 second-half field goal percentage (19-of-29) was its best in a single half since Jan. 10, 2009, when it shot .667 (18-of-27) from the floor in the second balf of an 84-63 win over Georretown at Europel Pavilion... the half of an 84-63 win over Georgetown at Purcell Pavilion ... the Fighting Irish shot better than 60 percent from the field in both halves of a game for the first time since Feb. 13, 2008 (62.1 and 66.7) in a 99-76 win over Marquette at Purcell Pavilion ... for the econd consecutive game, Notre Dame was charged with just 10 turnovers ... the Fighting Irish were facing Creighton for the first time in 28 years, 11 months and two days (Jan. 9, 1982 - 69-48 Notro Dame win at St. Paul, Minn), the longest hiatus between series games in the 34-year history of Notre Dame women's basketball ... the Fighting Irish earn their eighth consecutive win against the current Missouri Valley Conference (MVC) alignment and improve to 26-2 (329) all-time against the Valley, including a 13-1 (.929) record at home, where they also have now won 12 in a row against that league ... Notre Dame rises to 17-1 (.944) against the MVC during the 24-year McGraw era (1987-88 to present), including a 10-0 record at Purcell Pavilion ... the Fighting Irish had four players score in double figures for the eighth time this season (6-2 record) ... for the third consecutive game, Natalie Achonwa posted a career-high scoring total, finishing with 14 points (7-8 FG) which also matched the most points scored by a Notre Dame reserve this season ... Becca Bruszewski dropped in a seasonhigh 17 points ... Brittany Mallory tied her career high with seven assists (also vs. Charlotte on Dec. 20, 2009 at Purcell Pavilion) Devereaux Peters dished out a career-high six assists, after having four assists in a game on four separate occasions (most recently on Dec. 8 at Providence) ... Kaila Turner tied her career best with five assists, having hit that mark in two prior outings (most recently on Nov. 26 against IUPUI at Purcell Pavilion) ... several hundred stuffed animals were collected at halftime during Notro Damée annual "Taddy Baer Tose" with all collections going Notre Dame's annual "Teddy Bear Toss," with all collections going to area charities including Riley Children's Hospital.



\[[]]]];{]E][]{[]]

#17/16 Notre Dame 94, Valparaiso 43 December 20, 2010 Athletics-Recreation Ctr. (Valparaiso, Ind.)

Notre Dan	ne (94	4)						
Player	min	fg-a	3fg-a	ft-a	reb	ast	pf	tp
Peters	15	3-7	0-0	0-0	4	3	0	6
Bruszewski	20	4-6	0-0	0-0	4	1	1	8
Diggins	16	1-3	1-3	0-2	2	5	0	3
Novosel	20	6-7	0-1	6-6	2	2	0	18
Mallory	23	3-5	0-2	6-7	3	4	1	12
Solomon	17	0-5	0-0	0-0	5	1	1	0
Badway	3	0-0	0-0	0-0	0	0	0	0
Achonwa	14	5-9	1-1	1-3	7	0	1	12
Miller	12	3-4	0-0	2-4	3	3	3	8
Turner	20	3-6	2-4	0-0	1	3	0	8
McBride	25	2-5	1-2	2-2	6	1	0	7
Forr	6	2-2	0-0	0-0	0	0	0	4
Braker	9	4-4	0-0	0-0	3	0	0	8
Team					4			
Totals	200	36-63	5-13	17-24	44	23	7	94

Valparaiso (43) Player min 3fg-a ft-a reb ast fg-a pf tp Gerardot 23 2-12 1-5 0-0 2 4 24 2-7 Ó $\overline{2}$ 5 6 2 0 6 0-1 1-2 Lange 20 2-7 1-5 1-2 0 2 Ray 1-5 0-2 0-1 0-0 Adams 23 20 0-0 3 0 2 1 2 1 0-0 Richards 1 17 3-5 0-1 Ö i Gick 0-0 Lang, S. 16 5-7 1-1 0-0 3 3 2 1 1 2 2 0 2 3 1 11 3 3 0 16 24 1-4 1-4 1-2 1-3 0-0 0-0 Thomas Timmerman 9 0-2 0-2 0-0 Ó Horton 0-0 0-0 0-0 0 0 0 0 Lang, E. 2 0 Callaway 7 1-1 0-0 0-0 0 2 Team 18-56 5-21 2-4 23 12 Totals 200 18 43 49 23 45 20 94 43 Notre Dame Ξ Valparaiso

FG Pct: Notre Dame 57.1, Valparaiso 32.1. <u>3-PT FG Pct</u>: Notre Dame 38.5, Valparaiso 23.8. FT Pct: Notre Dame 70.8, Valparaiso Sol.0. <u>Iurnovers</u>: Notre Dame 16, Valparaiso 26. <u>Blocked Shots</u>: Notre Dame 5 (Peters 4), Valparaiso 1. <u>Steals</u>: Notre Dame 24 (Mallory, Miller 5), Valparaiso 3. Attendance: 1,877.

NOTES: Notre Dame posts its fourth 50-point win this season, and sixth by at least 35 points (both school records) ... the 51-point margin tied for the third-largest road win in school history, and largest since Nov. 20, 2007 (94-41 at Central Michigan) ... the Fighting Irish also top the 90-point mark for the sixth time this but the object mark and the sixth sector and a start for the sixth time this sector and a start for the sixth sector and sector and start for the sixth sector and sector and sector and start for a start for the sixth sector and secto year, one shy of the school record set three times (1996-97, 1998-99 and 2007-08) ... Notre Dame earns its 23rd consecu-1998-99 and 2007-08) ... Notre Dame earns its 23rd consecu-tive win when coming out of its December final exam break, a run that started following a 73-67 home loss to UCLA on Dec. 21, 1985... Notre Dame earns its 15th consecutive win heading into the Christmas holiday break and rises to 25-9 (.735) all-time in pre-Yuletide contests ... the Fighting Irish register their 36th consecutive victory against a current Horizon League member; Notre Dame is 107-14 (.884) all-time against current Horizon League teams, including a 45-9 (.833) mark on the road ... the Fighting Irish have won 16 consecutive games against other Indi-nestate to 121-32 (.731) all-time against other Indiana schools, improving to 121-32 (.791) all-time against in-state opponents, with a 61-21 (.744) record outside of South Bend ... the Fighting Irish move to 24-0 all-time against Valparaiso, with an 11-0 series record on the road ... the 51-point margin is the second-largest in Notre Dame's 24-game series with Valparaiso, topped only by an 84-27 Fighting firsh win over the Crusaders on Jan. 21, 1982, in Valparaiso ... Notre Dame has held Valparaiso to fewer than 60 points in 22 of 24 series games ... the Fighting Irish recorded at least 20 steals for the fourth time this season, notching at least 24 steals for the third time ... the Fighting Irish shot at least 50 percent from the field for the fourth consecutive game and seventh time in the past eight outings ... Notre Dame posted a season-high +21 rebound margin, its largest advantage on the glass since Jan. 6, 2009, at DePaul (50-29, +21) ... the Fighting Irish dished out at least 20 assists for the eighth time this year ... Brittany Mallory scored a season-high 12 points and matched her season best with five steals ... Fraderica Miller scored a season-high eight points and tied her career high with five steals ... for the second consecutive game, a Notre Dame player came close to a perfect shooting night – A Note Daries had a game-high 18 points (6-7 FG, 6-6 FT) after Natalie Achonwa scored a career-best 14 points (7-8 FG) in the Dec. 11 win over Creighton at Purcell Pavilion ... Devereaux Peters recorded a season-high four blocked shots ... Skylar Diggins handed out a game-high five assists, the seventh time this season she has had 5+ assists in a dame.



Head Coach Muffet McGraw

24th season at ND (534-206, .722) • 29th season overall (622-247, .716)

"If we searched for an entire year, I don't think we would find anyone better suited for our program."

With those words, former Notre Dame athletics director **Gene Corrigan** announced the hiring of **Muffet McGraw** as the third head coach of the Irish women's basketball program on May 18, 1987. Corrigan may not have realized it at the time, but he also ushered in an era of unparalleled success in women's basketball at Notre Dame, brought to life on the shoulders of a 5-foot-6 dynamo who accepts nothing less than the very best from herself, her players and her program.

Ask anyone familiar with women's basketball about McGraw and her Notre Dame program and inevitably, you'll hear the same two words — consistency and excellence. And it's no wonder, when you consider what McGraw and the Irish have achieved in the past 23 seasons:

- The 2001 NCAA Championship, defeating Purdue in the title game, 68-66. McGraw is one of only eight active Division I coaches to guide her team to a national title.
- Two trips to the NCAA Final Four (1997 and 2001). McGraw is one of just 15 active Division I coaches to lead her team to multiple Final Four appearances.
- Eight NCAA Sweet 16 trips, all in the past 14 seasons (1997-2010). The Irish are one of only 10 programs in the nation that can make that claim.
- 20 seasons with 20-or-more victories, including 16 in the past 17 years (1993-2010). Notre Dame also has posted seven 25win seasons and two 30-win campaigns in the past 14 years (1997-2010).
- 17 NCAA Tournament appearances, including a current string of 15 consecutive NCAA Tournament berths. During the first 15 years of this current streak (1996-2010), Notre Dame has won at least one NCAA postseason game 13 times.
- 66 wins over ranked opponents, including 56 in the past 12plus seasons alone (1998-2011). In addition, 20 of those wins have come against top-10 opponents.
- 204 appearances in the Associated Press Top 25 poll, putting McGraw 13th among active Division I coaches and 22nd alltime on that list (through the Dec. 20, 2010 poll). Notre Dame also has spent 95 weeks ranked among the top 10 teams in the nation, all in the past 13-plus seasons (1997-2011).
- 12 top-four finishes in the BIG EAST Conference during Notre Dame's first 15 years in that league (1995-96 through 2009-10). The Irish also won a share of the 2001 BIG EAST regular-season title.
- 15 consecutive top-20 recruiting classes, dating to the incoming class of 1997. Notre Dame is one of just three programs in the nation that owns an active streak of that length.
- Ranks among the top 20 active NCAA Division I coaches with 622 career wins (reaching the 600-win milestone on Jan. 19, 2010, at Louisville in her 839th game, tying for 10th-fastest to 600 wins in Division I history) and a .715 all-time winning percentage.
- One of only five coaches in the 124-year history of Fighting Irish athletics to win 500 games at Notre Dame, joining fencing's Michael DeCicco and Yves Auriol, men's tennis/wrestling coach Tom Fallon and baseball's Jake Kline.
- Far and away the winningest basketball coach (men's or women's) in school history, with noted men's skipper **Richard** "Digger" Phelps second on that list (393 wins).
- A perfect 100-percent graduation rate for all players entering the program since 1987 who have completed their athletic and academic eligibility at Notre Dame (a spotless 62-for-62 success rate). The Irish have posted a perfect 100-percent NCAA Graduation Success Rate (GSR) score in each of the past four years, and they are one of only five programs in the country to combine a perfect GSR score with a trip to the NCAA Sweet 16 twice within the past three seasons (2008 and 2010).

Add it all up and you have the framework for a Hall of Fame career. And, on July 10, 2010, that's exactly what McGraw became, as she was named to the six-person Women's Basketball Hall of Fame Class of 2011. McGraw officially will become the Hall's first Notre Dame representative when she is inducted during Enshrinement Weekend activities June 10-12, 2011, in Knoxville, Tenn.

Still, with all of those accomplishments in hand, McGraw has shown no signs of slowing down any time soon. In July 2008, the veteran head coach signed a contract extension that will keep her patrolling the Irish sidelines through the 2014-15 campaign.

"For more than 20 years, Muffet has led our program with integrity and passion, and, of course, to much success," said **Rev. John I. Jenkins, C.S.C.**, Notre Dame's president. "As we look forward to many more years together, I am confident that the excellence she has achieved on and off the court will continue."

Under McGraw's guidance, the past 16 seasons (1995-96 to 2010-11) have been the most successful in Notre Dame's history. The Irish have compiled an impressive 375-126 (.748) record, including a sparkling 190-60 (.759) regular-season mark in BIG EAST play, the second-best winning percentage in league history. Notre Dame also has averaged more than 24 victories per year during that span, with two 30-win seasons and seven 25-win campaigns to its credit. The Irish have won at least one NCAA Tournament game 13 times in the past 15 years, advancing to the Sweet 16 eight times (1997, 1998, 2000, 2001, 2003, 2004, 2008, 2010) and the Final Four twice (1997 and 2001).

Success for McGraw also has meant coaching great players. During her illustrious career, the Notre Dame skipper has coached 11 All-Americans, including 2001 consensus National Player of the Year **Ruth Riley**. She also has worked with five players who have been selected for USA Basketball National Teams, with those players going on to win a total of nine medals (highlighted by Riley's gold with the '04 U.S. Olympic Team). In addition, McGraw has coached 22 players who have earned all-conference recognition a total of 48 times, including 15 first-team picks who have been chosen a total of 27 times, and has helped shape several other national award winners, namely two Frances Pomeroy Naismith award recipients (**Niele Ivey** in 2001, **Megan Duffy** in 2006) and 2002 United States Basketball Writers Association (USBWA) National Freshman of the Year **Jacqueline Batteast**.

Another sign of McGraw's success has been her ability to prepare her players for the next level. No less than 21 Notre Dame cagers have gone on to play professionally (domestically or overseas), including nine who either have been drafted or signed as free agents with WNBA teams. The past decade has seen the greatest influx of Irish talent into the WNBA, with seven Notre Dame players having been selected in the league's annual draft since 2001. Four of those players — Riley, Ivey, **Kelley Siemon** and **Ericka Haney** — were starters on the '01 Irish NCAA championship team, and five of the recent Irish WNBA draftees (Riley, Ivey, Batteast, Duffy and **Charel Allen**) earned All-America status during their careers at Notre Dame.

Dedicated to helping grow and further the sport in any way possible, McGraw has groomed 10 of her former players and/or assistant coaches who currently are serving as coaches at either the high school or college level. Of those 10 proteges, five presently are Division I head coaches — 1988 Notre Dame graduate **Sandy Botham** (Wisconsin-Milwaukee), 1997 Notre Dame graduate and the school's all-time leading scorer **Beth** (Morgan) **Cunningham** (Virginia Commonwealth), **Bill Fennelly** (lowa State), **Kevin McGuff** (Xavier) and 1991 Notre Dame graduate **Coquese Washington** (Penn State). McGuff and Washington (along with current Irish associate coach **Carol Owens**) comprised McGraw's assistant coaching staff on the 2001 Irish NCAA national championship squad, while McGuff and Owens also were on staff for Notre Dame's run to the 1997 NCAA Final Four.

A native of West Chester, Pa., McGraw received her bachelor's degree in sociology from Saint Joseph's University (Pa.) in 1977. Following graduation, she coached for two seasons at Philadelphia's Archbishop Carroll High School (50-3 record) and two more at her alma mater as an assistant coach under **Jim Foster** (now the head coach at Ohio State). In 1982, McGraw was named head coach at Lehigh University, her teams finishing 88-41 (.683) during her five-year tenure.

McGraw and her husband, **Matt**, celebrated their 33rd wedding anniversary in 2010 and make their home in Granger, Ind. They are the proud parents of 20-year-old son **Murphy**, who is a junior at Indiana University.



Women's Basketball Hall of Fame, 2011 Consensus National Coach of the Year, 2001

Naismith National Coach of the Year Finalist, 1997, 1998, 2001, 2005

Conference Coach of the Year, 1983, 1988, 1991, 2001

NCAA National Champion, 2001

NCAA Final Four 1997, 2001

NCAA Tournament 1992, 1994, 1996-2010

NIT 1989, 1991, 1995

NOTE: McGraw's complete bio, including year-by-year records/ results can be found on 64-69 of this year's Notre Dame women's basketball media guide.



***1 Erica Solomon**

Forward • 6-2 • Jr.-1V

Charleston, W.Va. (Detroit (Mich.) Country Day School)

Did You Know?

♦ Nickname is "Roc" after her middle name (Raquel).

 Graduated from same high school that produced NBA standouts Chris Webber and Shane Battier, as well as former Irish All-America women's soccer player/ two-time U.S. Olympic gold medalist Kate (Sobrero) Markgraf, among others.
 One of nine Irish players who also competed in another sport in high

school — successful high jumper, setting school record with a 5-6 jump.

♦ Ranks ninth in school history with 1.10 career blocks average.

Honors & Awards

WBCA Classic All-Tournament Team

2010-11 Highlights

- Averaging 6.4 points and 4.6 rebounds per game with .475 field goal percentage ... 13 blocks ranks second among Irish players.
- Led Irish reserves with 11 points (4-6 FG, 3-3 FT) in season opener against New Hampshire; was first double-figure scoring game since Feb. 17, 2009, at South Florida (10 points).
- Chipped in seven points against Morehead State while tying career highs with three assists and three steals.
- Averaged 10.6 points and 7.0 rebounds in three contests during the WBCA Classic, including her first career double-double against IUPUI (12 points, 12 rebounds).
- Six points and nine boards came during a loss at #2/3 Baylor.

Second double-double of season came at Providence with 11 points and 10 rebounds ... added to all-around performance with three assists, two blocks and career-high five steals in 19 minutes.

Career Highs

Field Goals6 at Pittsburgh (2/3/09)

Field Goal Attempts...... 11 at Pittsburgh (2/3/09)

3-Point Field Goals None

3-Point Field Goal Att. 1 vs. Charlotte (12/20/09)

Free Throw Attempts....... 10 at Eastern Michigan (12/2/08)

Steals.....5 at Providence (12/8/10)

Miscellaneous

Double-doubles	2
Double-figure scoring games	11
20-point games	0
Double-figure rebound games.	3
5-block games	0
5-steal games	1

Solomon Game-by-Game

Opponent	Date	GS M	n	FG	FGA	Pct	3FG	FGA	Pct	FT	FTA	Pct	Off	Def	Tot	Ava	PF	FO	Α	то	Blk	Stl	Pts	Avg
NEW HAMPSHIRE	11/12/10	1.		4	6	.667	0	0	.000	3	3	1.000	0	1	1	1.0	2	0	0	2	0	2	11	11.0
MOREHEAD STATE	11/15/10	10	6	2	5	.400	0	0	.000	3	4	.750	1	0	1	1.0	2	0	3	2	1	3	7	9.0
UCLA	11/18/10	1)	1	2	.500	0	0	.000	1	2	.500	0	2	2	1.3	2	0	0	3	1	2	3	7.0
at Kentucky	11/21/10	g		1	3	.333	0	0	.000	0	0	.000	1	2	3	1.8	0	0	0	1	1	0	2	5.8
IUPUI	11/26/10	2)	5	8	.625	0	0	.000	2	5	.400	5	7	12	3.8	4	0	0	1	3	3	12	7.0
WAKE FOREST	11/27/10	1	5	4	5	.800	0	0	.000	6	6	1.000	1	4	5	4.0	3	0	1	2	2	1	14	8.2
BUTLER	11/28/10	1;	3	2	6	.333	0	0	.000	2	2	1.000	2	2	4	4.0	2	0	2	1	1	0	6	7.9
at Baylor	12/01/10	2)	3	5	.600	0	0	.000	0	0	.000	4	5	9	4.6	5	1	0	1	1	1	6	7.6
PURDUE	12/05/10	1:	2	2	4	.500	0	0	.000	1	1	1.000	0	3	3	4.4	1	0	2	0	0	0	5	7.3
at Providence	12/08/10	1	9	4	10	.400	0	0	.000	3	6	.500	6	4	10	5.0	2	0	3	2	2	5	11	7.7
CREIGHTON	12/11/10	1		0	0	.000	0	0	.000	0	0	.000	0	0	0	4.5	0	0	0	0	0	0	0	7.0
at Valparaiso	12/20/10	1	7	0	5	.000	0	0	.000	0	0	.000	2	3	5	4.6	1	0	1	1	1	1	0	6.4
TOTAL		0 16	6	28	59	.475	0	0	.000	21	29	.724	22	33	55	4.6	24	1	12	16	13	18	77	6.4

Solomon's Career Statistics — All Games

Year	GP	GS	Min	Avg	FG	FGA	Pct	FG	FGA	Pct	FT	FTA	Pct	Off	Def	Tot	Avg	PF	FO	Ast	то	Blk	Stl	Pts	Avg
2008-09	31	0	512	16.5	66	154	.429	0	0	.000	53	86	.616	70	68	138	4.5	75	0	21	44	38	17	185	6.0
2009-10	11	0	107	9.7	12	31	.387	0	1	.000	13	19	.684	7	7	14	1.3	18	0	10	9	7	7	37	3.4
2010-11	12	0	166	13.8	28	59	.475	0	0	.000	21	29	.724	22	33	55	4.6	24	1	12	16	13	18	77	6.4
TOTAL	54	0	785	14.5	106	244	.434	0	1	.000	87	134	.649	99	108	207	3.8	117	1	43	69	58	42	299	5.5

Solomon's Career Statistics — BIG EAST Games

Year	GP	GS	Min	Avg	FG	FGA	Pct	FG	FGA	Pct	FT	FTA	Pct	Off	Def	Tot	Avg	PF	FO	Ast	то	Blk	Stl	Pts	Avg
2008-09	16	0	260	16.3	33	73	.452	0	0	.000	18	35	.514	39	33	72	4.5	50	0	10	26	20	8	84	5.3
2009-10	1	0	10	10.0	2	4	.500	0	0	.000	0	0	.000	0	0	0	0.0	1	0	2	1	0	2	4	4.0
2010-11	1	0	19	19.0	4	10	.400	0	0	.000	3	6	.500	6	4	10	10.0	2	0	3	2	2	5	11	11.0
TOTAL	18	0	289	16.1	39	87	.448	0	0	.000	21	41	.512	45	37	82	4.6	53	0	15	29	22	15	99	5.5



***2 Veronica Badway**

Guard • 5-7 • Jr.-HS Pittsburgh, Pa. (Fox Chapel Area HS)

Overview

- Officially added as a walk-on player during preseason.
- Gritty, hard-working guard who adds depth to Notre Dame roster.
- Cerebral player who makes significant contributions during practices and games.
- Nickname is "V".

High School

- Three-year starter and two-year captain at Fox Chapel Area High School in Pittsburgh, Pa.
- Averaged 9.0 points, 7.0 assists, 3.0 rebounds and 3.0 assists per game as a senior in 2007-08, leading team to the first WPIAL Class 4A sectional title.
- Played in the A-K Valley Cager Classic (all-star game) following her senior season.
- ♦ Also played for a trio of successful AAU programs in western Pennsylvania Pennsylvania Hoopstars, Pittsburgh Press and SMAC PA Elite.
- National Honor Society member who graduated as a senior scholar and was among the top five percent in her graduating class.

Personal Data

- Born June 4, 1990, in Pittsburgh, Pa. ... second of four children (older brother Aaron, younger brother Blaise and younger sister Gabriella) born to Andrea and David Badway ... father is a 1978 graduate of Notre Dame.
- One of three Pennsylvania residents on this year's Fighting Irish roster, joining freshman guard Kayla McBride (Erie) and fellow walk-on, senior forward Mary Forr (Altoona).
- Enrolled in the Mendoza College of Business, as an accounting major ... dean's list honoree each semester ... recipient of Notre Dame Accountancy Excellence Scholarship ... member of Notre Dame's Beta Alpha Psi international honorary society (accounting/finance).
- Only the second Fighting Irish player ever to wear No. 2, following in the footsteps of two-time honorable mention All-America guard (and Monessen, Pa., native) Charel Allen.

2010-11 Highlights

- Made college debut late in season opener vs. New Hampshire, hitting a three-pointer and grabbing a rebound in four minutes.
- Also played four minutes against Morehead State, converting 1-of-2 free throws and adding a steal.

Badway Game-by-Game

Buanay Maine																								
Opponent	Date	GS N	lin	FG	FGA	Pct	3FG	FGA	Pct	FT	FTA	Pct	Off	Def	Tot	Avg	PF	FO	Α	то	Blk	Stl	Pts	Avg
NEW HAMPSHIRE	11/12/10		4	1	1	1.000	1	1	1.000	0	0	.000	0	1	1	1.0	0	0	0	1	0	0	3	3.0
MOREHEAD STATE	11/15/10		4	0	0	.000	0	0	.000	1	2	.500	0	0	0	0.5	1	0	0	0	0	1	1	2.0
IUPUI	11/26/10		6	0	3	.000	0	0	.000	0	0	.000	1	1	2	1.0	0	0	0	1	0	0	0	1.3
WAKE FOREST	11/27/10		2	0	1	.000	0	0	.000	0	0	.000	0	0	0	0.8	0	0	0	0	0	0	0	1.0
BUTLER	11/28/10		1	0	0	.000	0	0	.000	0	0	.000	0	0	0	0.6	0	0	0	0	0	0	0	0.8
PURDUE	12/05/10		0	0	0	.000	0	0	.000	0	0	.000	0	0	0	0.5	0	0	0	0	0	0	0	0.7
CREIGHTON	12/11/10		2	0	1	.000	0	0	.000	0	0	.000	0	0	0	0.4	0	0	0	0	0	0	0	0.6
at Valparaiso	12/20/10		3	0	0	.000	0	0	.000	0	0	.000	0	0	0	0.4	0	0	0	0	0	0	0	0.5
TOTAL		0 2	22	1	6	.167	1	1	1.000	1	2	.500	1	2	3	0.4	1	0	0	2	0	1	4	0.5

Badway's Career Statistics — All Games

Duuvvu	y	Jui U		LULIO	103			103																	
Year	GP	GS	Min	Avg	FG	FGA	Pct	FG	FGA	Pct	FT	FTA	Pct	Off	Def	Tot	Avg	PF	FO	Ast	то	Blk	Stl	Pts	Avg
2010-11	8	0	22	2.8	1	6	.167	1	1	1.000	1	2	.500	1	2	3	0.4	1	0	0	2	0	1	4	0.5
TOTAL	8	0	22	2.8	1	6	.167	1	1	1.000	1	2	.500	1	2	3	0.4	1	0	0	2	0	1	4	0.5

Points
Rebounds2 vs. IUPUI (11/26/10)
Assists None
Field Goals1 vs. New Hampshire (11/12/10)
Field Goal Attempts3 vs. IUPUI (11/26/10)
3-Point Field Goals
3-Point Field Goal Att
Free Throws1 vs. Morehead State (11/15/10)
Free Throw Attempts2 vs. Morehead State (11/15/10)
Steals
Blocked Shots None
Minutes Played6 vs. IUPUI (11/26/10)
Miscellaneous
Double-doubles0 Double-figure scoring games0 20-point games0 Double-figure rebound games0
5-assist games0

5-steal games0

Career Highs



***4 Skylar Diggins**

Guard • 5-9 • So.-1V South Bend, Ind. (Washington HS)

Did You Know?

♦ One of three McDonald's All-Americans (McBride, Peters) on 2010-11 Fighting Irish roster.

◆ Received NCAA waiver to participate in the inaugural ESPNW Retreat Sept. 30-Oct. 1, 2010, in La Jolla, Calif. ... took part in panel discussion entitled "The Future: The Journey To Becoming A World-Class Athlete", joining 16-year-old snowboard phenom Maddy Schaffrick and USA Hockey forward Kendall Coyne

for the session ... some other notable female sports figures who participated in the ESPNW Retreat included 39-time Grand Slam tennis champion and women's sports pioneer Billie Jean King, Olympic gold medalists Jennie Finch (softball), Julie Foudy (soccer), Shannon Miller (gymnastics), Jessica Mendoza (President of the Women's Sports Foundation and former Olympic softball silver medalist), champion boxer Laila Ali (daughter of the legendary Muhammad Ali), multi-time X Games champion snowboarder Gretchen Bleiler and ESPN Sportscenter anchor/1983 Notre Dame graduate Hannah Storm.

Honors & Awards

- State Farm/WBCA Wade Trophy Watch List
- Preseason John R. Wooden Award Watch List
- Preseason Naismith Trophy Watch List
- Preseason All-BIG EAST Team (unanimous)
- BIG EAST Weekly Honor Roll (Dec. 6)

2010-11 Highlights

- Ranks second on team in scoring (13.0 ppg) ... tops in assists (4.5 apg) ... third in steals (2.0 spg).
- Collected 12 points, four assists and four steals in season opener against New Hampshire.
- Tallied nine points and game-high eight assists vs. Morehead State.
- Led all scorers with 22 points and added team-high five assists in career-best 47 minutes of double overtime loss vs. #15 UCLA.
- Went for 18 points and three boards at #9 Kentucky.

- Posted a pair of seven-assists games during the WBCA Classic against IUPUI and Butler.
- Matched All-American Brittney Griner for gamehigh honors with 21 points (including 15 in a 17-2 second-half run that pulled Irish within six with 5:00 left) during a road defeat at #2/3 Baylor ... tied a career-best mark with a quartet of three-pointers ... added five assists and four steals against the Bears.
- Scored all 14 of her points in the first half against Purdue, including six in the first three minutes ... also handed out a game-high six assists.
- Averaged 17.5 ppg, 5.5 apg and 2.5 spg while shooting .484 (15-of-31) from the floor during a two-game jaunt from Dec. 1-5 (Baylor and Purdue) to earn BIG EAST Honor Roll honors (Dec. 6).
- Drained 5-of-11 shots for 10 points at Providence.
- Scorched Creighton for game-high 18 points.

Career Highs vs. Vermont (3/23/10) Rebounds 10 vs. Pittsburgh (2/6/10) Assists......9 vs. Marguette (2/23/10) vs. Vermont (3/23/10) Field Goal Attempts......21 (2) last vs. UCLA (11/18/10) 3-Point Field Goals 4 (3) last at Baylor (12/1/10) 3-Point Field Goal Att.9 at Syracuse (1/30/10) Free Throws 10 at St. John's (2/16/10) Free Throw Attempts......12 at St. John's (2/16/10) vs. Vermont (3/23/10) vs. San Diego St. (11/26/09) Minutes Played47 vs. UCLA (11/18/10) Miscellaneous Double-doubles1

Double-figure scoring games	33
20-point games	.9*
Double-figure rebound games.	1
5-assist games	14
5-steal games	3
* - includes one 30-point game	

Diggins Game-by-Game

			-																					
Opponent	Date	GS	Min	FG	FGA	Pct	3FG	FGA	Pct	FT	FTA	Pct	Off	Def	Tot	Avg	PF	FO	Α	то	Blk	Stl	Pts	Avg
NEW HAMPSHIRE	11/12/10	*	19	4	11	.364	0	1	.000	4	6	.667	2	0	2	2.0	1	0	4	3	0	4	12	12.0
MOREHEAD STATE	11/15/10	*	21	4	9	.444	0	1	.000	1	2	.500	2	1	3	2.5	1	0	8	2	0	2	9	10.5
UCLA	11/18/10	*	47	10	21	.476	0	4	.000	2	3	.667	0	1	1	2.0	4	0	5	6	0	3	22	14.3
at Kentucky	11/21/10	*	34	7	17	.412	0	2	.000	4	5	.800	0	3	3	2.3	4	0	1	6	1	1	18	15.3
IUPUI	11/26/10	*	22	2	6	.333	0	1	.000	3	5	.600	0	4	4	2.6	1	0	7	2	0	2	7	13.6
WAKE FOREST	11/27/10	*	29	3	9	.333	0	1	.000	5	7	.714	0	2	2	2.5	3	0	2	3	0	3	11	13.2
BUTLER	11/28/10	*	27	3	6	.500	0	2	.000	5	5	1.000	3	2	5	2.9	2	0	7	2	2	1	11	12.9
at Baylor	12/01/10	*	39	8	17	.471	4	7	.571	1	3	.333	0	1	1	2.6	1	0	5	7	0	4	21	13.9
PURDUE	12/05/10	*	34	7	14	.500	0	2	.000	0	0	.000	3	0	3	2.7	2	0	6	2	0	1	14	13.9
at Providence	12/08/10	*	29	5	11	.455	0	0	.000	0	1	.000	1	4	5	2.9	1	0	3	2	1	1	10	13.5
CREIGHTON	12/11/10	*	27	7	13	.538	2	3	.667	2	2	1.000	0	1	1	2.7	1	0	1	2	0	0	18	13.9
at Valparaiso	12/20/10	*	16	1	3	.333	1	3	.333	0	2	.000	0	2	2	2.7	0	0	5	1	0	2	3	13.0
TOTAL		12	344	61	137	.445	7	27	.259	27	41	.659	11	21	32	2.7	21	0	54	38	4	24	156	13.0

Diggins' Career Statistics — All Games

Year	GP	GS	Min	Ava	FG	FGA	Pct	FG	FGA	Pct	FT	FTA	Pct	Off	Def	Tot	Ava	PF	FO	Ast	то	Blk	Stl	Pts	Ava
2009-10				29.4	169	385	.439		100	.350					95		~ ~								<u> </u>
2010-11	12	12	344	28.7	61	137	.445	7	27	.259	27	41	.659	11	21	32	2.7	21	0	54	38	4	24	156	13.0
TOTAL	47	42	1372	29.2	230	522	.441	42	127	.331	138	183	.754	59	116	175	3.7	101	0	166	135	27	114	640	13.6

Diggins' Career Statistics — BIG EAST Games

Year	GP	GS	Min	Avg	FG	FGA	Pct	FG	FGA	Pct	FT	FTA	Pct	Off	Def	Tot	Avg	PF	FO	Ast	то	Blk	Stl	Pts	Avg
2009-10	16	15	479	29.9	76	172	.442	17	49	.347	53	70	.757	21	38	59	3.7	41	0	50	39	7	36	222	13.9
2010-11	1	1	29	29.0	5	11	.455	0	0	.000	0	1	.000	1	4	5	5.0	1	0	3	2	1	1	10	10.0
TOTAL	17	16	508	29.9	81	183	.443	17	49	.347	53	71	.746	22	42	64	3.8	42	0	53	41	8	37	232	13.6



***11 Natalie Achonwa**

Forward • 6-3 • Fr.-HS Guelph, Ontario (St. Mary's Catholic)

Did You Know?

- ◆ Last name is pronounced "uh-CHAWN-wuh" ... nicknames are "Ace" (short ened version of last name and/or her jersey numbers) or "Canada".
- First international player in the 34-year history of the Notre Dame women's basketball program.
- Youngest player ever to suit up for Canadian Senior National Team, doing so at age 16 in September 2009.

◆ Has already held her own against some of world's top players, facing off with three-time WNBA MVP (and Australian National Team forward) Lauren Jackson and 2010 WNBA Rookie of the Year (and USA center) Tina Charles, among others, while helping to represent Canada at the 2010 FIBA World Championships in the Czech Republic.

Honors & Awards

BIG EAST Freshman of the Week (Dec. 13)

2010-11 Highlights

- Averaging 9.1 ppg ... holds team-high honors with 5.7 rpg ... paces Irish with .634 field goal percentage ... four straight double-figure scoring outputs.
- Nearly chalked up "5-5-5" game in her college debut against New Hampshire, finishing with seven points, four rebounds and game-high five assists before fouling out in 16 minutes.
- One of four Fighting Irish players in double figures against Morehead State with 10 points (5-8 FG).
- Grabbed career-high 13 boards including eight on the offensive end - and scored four points at #9 Kentucky.
- Dropped in 11 points during win over Wake Forest in WBCA Classic.
- Posted a season-high 12 points during a home win over Purdue while snatching seven caroms with four assists and two steals in 24 minutes.

- Made quick work of Providence with a team- and career-high 13 points on 5-of-6 shooting in only nine minutes (weakened by flu).
- Averaged 13.5 points and 4.0 rebounds per game, scoring better than a point per minute (27 points in 26 minutes), and registered an astronomical .857 field goal percentage (12-of-14) during a two-game stretch (Dec. 8-11) to earn BIG EAST Freshman of the Week honors.
- Tallied a personal-best 14 points (on 7-of-8 shooting), the highest production by a Notre Dame reserve on the season, and added five rebounds during a home victory over Creighton.
- One of three Irish players to score in double figures (12 points) against Valparaiso while successfully draining her first career three-point attempt.

Career Highs
Points14 vs. Creighton (12/11/10)
Rebounds
Assists5 vs. New Hampshire (11/12/10)
Field Goals7 vs. Creighton (12/11/10)
Field Goal Attempts
3-Point Field Goals
3-Point Field Goal Att. 1 at Valparaiso (12/20/10)
Free Throws
Free Throw Attempts
Steals
Blocked Shots1 (6) last vs. Creighton (12/11/10)
Minutes Played
Miscellaneous
Double-doubles0 Double-figure scoring games6

Double-doubles0
Double-figure scoring games 6
20-point games0
Double-figure rebound games1
5-block games0
5-assist games1

Achonwa Game-hy-Game

AUIUIIWa aali	IU NJ	aan	10																					
Opponent	Date	GS I	Min	FG	FGA	Pct	3FG	FGA	Pct	FT	FTA	Pct	Off	Def	Tot	Avg	PF	FO	Α	то	Blk	Stl	Pts	Avg
NEW HAMPSHIRE	11/12/10		16	2	4	.500	0	0	.000	3	4	.750	2	2	4	4.0	5	1	5	2	0	2	7	7.0
MOREHEAD STATE	11/15/10		17	5	8	.625	0	0	.000	0	1	.000	0	3	3	3.5	2	0	1	3	1	1	10	8.5
UCLA	11/18/10		28	4	5	.800	0	0	.000	1	2	.500	3	6	9	5.3	1	0	0	6	1	0	9	8.7
at Kentucky	11/21/10		22	2	4	.500	0	0	.000	0	0	.000	8	5	13	7.3	4	0	1	0	0	2	4	7.5
IUPUI	11/26/10		16	3	5	.600	0	0	.000	3	3	1.000	3	2	5	6.8	2	0	0	1	0	3	9	7.8
WAKE FOREST	11/27/10		15	3	5	.600	0	0	.000	5	6	.833	3	2	5	6.5	0	0	3	2	0	2	11	8.3
BUTLER	11/28/10		19	3	4	.750	0	0	.000	0	0	.000	0	4	4	6.1	0	0	2	0	1	1	6	8.0
at Baylor	12/01/10)	16	1	3	.333	0	0	.000	0	0	.000	2	1	3	5.8	2	0	0	2	1	0	2	7.3
PURDUE	12/05/10)	24	5	10	.500	0	0	.000	2	4	.500	4	3	7	5.9	3	0	4	2	1	2	12	7.8
at Providence	12/08/10)	9	5	6	.833	0	0	.000	3	4	.750	1	2	3	5.6	2	0	0	0	0	1	13	8.3
CREIGHTON	12/11/10		17	7	8	.875	0	0	.000	0	0	.000	2	3	5	5.5	0	0	2	0	1	1	14	8.8
at Valparaiso	12/20/10)	14	5	9	.556	1	1	1.000	1	3	.333	5	2	7	5.7	1	0	0	2	0	1	12	9.1
TOTAL		0 2	213	45	71	.634	1	1	1.000	18	27	.667	33	35	68	5.7	22	1	18	20	6	16	109	9.1

Achonwa's Career Statistics — All Games

Year	GP	GS	Min	Avg	FG	FGA	Pct	FG	FGA	Pct	FT	FTA	Pct	Off	Def	Tot	Avg	PF	FO	Ast	то	Blk	Stl	Pts	Avg
2010-11	12	0	213	17.8	45	71	.634	1	1	1.000	18	27	.667	33	35	68	5.7	22	1	18	20	6	16	109	9.1
TOTAL	12	0	213	17.8	45	71	.634	1	1	1.000	18	27	.667	33	35	68	5.7	22	1	18	20	6	16	109	9.1

Achonv	ıa's	Car	eer :	Stati	stics	s — B	BIG E	AST	Gam	es															
Year	GP	GS	Min	Avg	FG	FGA	Pct	FG	FGA	Pct	FT	FTA	Pct	Off	Def	Tot	Avg	PF	FO	Ast	то	Blk	Stl	Pts	Avg
2010-11	1	0	9	9.0	5	6	.833	0	0	.000	3	4	.750	1	2	3	3.0	2	0	0	0	0	1	13	13.0
TOTAL	1	0	9	9.0	5	6	.833	0	0	.000	3	4	.750	1	2	3	3.0	2	0	0	0	0	1	13	13.0



***12 Fraderica Miller**

Guard • 5-10 • Jr.-2V Atlanta, Ga. (The Marist School)

Did You Know?

- ♦ First name is pronounced "fruh-DARE-uh-kuh" ... nickname is "Fred".
- ◆ Also strong in the classroom, earning dean's list honors in spring 2009 with 3.667 semester GPA (she is enrolled in Notre Dame's Mendoza College of Business as an accounting major with a secondary major in film, television & theater through the College of Arts and Letters).
- ♦ One of nine Fighting Irish basketball players who also competed in another sport

in high school — ran track & field, competing primarily in sprints (100m/200m/400m).

2010-11 Highlights

- Has swiped 17 steals (1.4 spg) this season while shooting .538.
- Nabbed three steals, two rebounds and two assists in season opener against New Hampshire.
- Nearly tallied first career "5-5-5" game with five points, career-high-tying five steals and four rebounds against Morehead State.
- Provided a huge spark while coming off the bench against Creighton with six boards, four points and three steals in 16 minutes.
- Eight points, three assists and five steals at Valparaiso.

Career Highs

Rebounds......7 vs. Ark.-Pine Bluff (11/15/09)

Field Goals5 vs. Ark.-Pine Bluff (11/15/09)

Field Goal Attempts......8 vs. Ark.-Pine Bluff (11/15/09)

3-Point Field Goals None

3-Point Field Goal Att. .. None

Free Throw Attempts......5 vs. Loyola-Chicago (12/20/08)

Blocked Shots......1 (2) last vs. IPFW (12/8/09)

Minutes Played20 vs. Ark.-Pine Bluff (11/15/09)

Miscellaneous

Double-doubles0
Double-figure scoring games 1
20-point games0
Double-figure assist games0
5-assist games0
5-steal games3

Miller Game-by-Game

Opponent	Date	GS	Min	FG	FGA	Pct	3FG	FGA	Pct	FT	FTA	Pct	Off	Def	Tot	Avg	PF	FO	Α	то	Blk	Stl	Pts	Avg
NEW HAMPSHIRE	11/12/10		12	0	2	.000	0	0	.000	1	2	.500	2	0	2	2.0	1	0	2	3	0	3	1	1.0
MOREHEAD STATE	11/15/10		15	2	3	.667	0	0	.000	1	2	.500	0	4	4	3.0	1	0	1	0	0	5	5	3.0
UCLA	11/18/10		2	0	0	.000	0	0	.000	0	0	.000	0	0	0	2.0	0	0	0	0	0	0	0	2.0
at Kentucky	11/21/10		3	0	1	.000	0	0	.000	0	0	.000	0	0	0	1.5	2	0	0	0	0	0	0	1.5
PURDUE	12/05/10		0	0	0	.000	0	0	.000	0	0	.000	0	0	0	1.2	1	0	0	0	0	0	0	1.2
at Providence	12/08/10		15	0	1	.000	0	0	.000	3	4	.750	2	0	2	1.3	1	0	1	1	0	1	3	1.5
CREIGHTON	12/11/10		16	2	2	1.000	0	0	.000	0	0	.000	1	5	6	2.0	3	0	0	0	0	3	4	1.9
at Valparaiso	12/20/10		12	3	4	.750	0	0	.000	2	4	.500	2	1	3	2.1	3	0	3	2	0	5	8	2.6
TOTAL		0	75	7	13	.538	0	0	.000	7	12	.583	7	10	17	2.1	12	0	7	6	0	17	21	2.6

Miller's Career Statistics — All Games

Year	GP	GS	Min	Avg	FG	FGA	Pct	FG	FGA	Pct	FT	FTA	Pct	Off	Def	Tot	Avg	PF	FO	Ast	то	Blk	Stl	Pts	Avg
2008-09	23	0	92	4.0	8	11	.727	0	0	.000	1	5	.200	6	7	13	0.6	25	0	8	5	0	15	17	0.7
2009-10	15	0	118	7.9	16	23	.696	0	0	.000	5	10	.500	16	14	30	2.0	13	0	9	17	2	16	37	2.5
2010-11	8	0	75	9.4	7	13	.538	0	0	.000	7	12	.583	7	10	17	2.1	12	0	7	6	0	17	21	2.6
TOTAL	46	0	285	6.2	31	47	.660	0	0	.000	13	27	.481	29	31	60	1.3	50	0	24	28	2	48	75	1.6

Miller's Career Statistics — BIG EAST Games

Year	GP	GS	Min	Avg	FG	FGA	Pct	FG	FGA	Pct	FT	FTA	Pct	Off	Def	Tot	Avg	PF	FO	Ast	то	Blk	Stl	Pts	Avg
2008-09	13	0	43	3.3	2	3	.667	0	0	.000	0	0	.000	2	4	6	0.5	10	0	5	2	0	7	4	0.3
2009-10	1	0	5	5.0	0	1	.000	0	0	.000	2	2	1.000	0	0	0	0.0	0	0	0	0	0	2	2	2.0
2010-11	1	0	15	15.0	0	1	.000	0	0	.000	3	4	.750	2	0	2	2.0	1	0	1	1	0	1	3	3.0
TOTAL	15	0	63	4.2	2	5	.400	0	0	.000	5	6	.833	4	4	8	0.5	11	0	6	3	0	10	9	0.6



***14 Devereaux Peters**

Forward • 6-2 • Sr.-3V Chicago, III. (Fenwick HS)

Did You Know?

- ◆ First name pronounced "DEV-er-OH" ... nickname is "Dev".
- ◆ Has a 77-inch (6-foot-5) wingspan.

◆ Peters' alma mater, Fenwick High School in Oak Park, Ill., holds a special place in Notre Dame athletics history, having produced numerous Irish greats in several sports — the most notable is 1953 Heisman Trophy John Lattner.

 One of two Irish players who had an uncle play professional football — Peters' uncle, Tom Seabron, played linebacker at Michigan and was a fifth-round draft pick of the San Francisco

uncle, Tom Seabron, played linebacker at Michigan and was a fifth-round draft pick of the San Francisco 49ers in 1979; Ashley Barlow's uncle, Ron, was a fullback at Kansas State and was selected by the New York Jets in the 1965 America Football League redshirt draft.

- ♦ Has registered three career "5-5-5" games.
- ♦ Ranks third in school history with 1.49 career blocked shots average.

Honors & Awards

WBCA Classic All-Tournament Team

2010-11 Highlights

- Third on team in scoring (9.2 ppg) and tied for second in rebounding (5.3 rpg) ... third in field goal percentage (.536) ... team-high 16 blocks (1.3 bpg).
- Made big splash in season opener vs. New Hampshire with career-high 23 points (career-high 11 FGM on 13 FGA), eight rebounds four steals and two blocks in only 16 minutes ... her first career "point-a-minute" game.
- Collected eight points, four rebounds and four steals against Morehead State.
- ◆ Tied career high with four assists against #15 UCLA.
- Great outing on the glass at #9 Kentucky with six

Peters Game-by-Game

· · · · · · · · · · · · · · ·	,																							
Opponent	Date	GS	Min	FG	FGA	Pct	3FG	FGA	Pct	FT	FTA	Pct	Off	Def	Tot	Avg	PF	FO	Α	то	Blk	Stl	Pts	Avg
NEW HAMPSHIRE 1	11/12/10	*	16	11	13	.846	0	0	.000	1	1	1.000	8	0	8	8.0	0	0	0	2	2	4	23	23.0
MOREHEAD STATE 1	11/15/10	*	18	3	5	.600	0	0	.000	2	3	.667	1	3	4	6.0	2	0	2	2	0	4	8	15.5
UCLA 1	11/18/10	*	18	1	9	.111	0	0	.000	1	2	.500	2	0	2	4.7	3	0	4	2	0	1	3	11.3
at Kentucky 1	11/21/10	*	13	1	3	.333	0	0	.000	0	0	.000	3	3	6	5.0	5	1	1	1	1	0	2	9.0
IUPUI 1	11/26/10	*	20	7	12	.583	0	0	.000	4	4	1.000	2	4	6	5.2	0	0	0	0	1	4	18	10.8
WAKE FOREST 1	11/27/10	*	21	4	5	.800	0	0	.000	4	4	1.000	1	4	5	5.2	3	0	2	3	1	2	12	11.0
BUTLER 1	11/28/10	*	27	4	6	.667	0	0	.000	3	3	1.000	3	4	7	5.4	4	0	3	2	0	0	11	11.0
at Baylor 1	12/01/10	*	16	3	7	.429	0	0	.000	2	2	1.000	3	3	6	5.5	4	0	1	2	2	0	8	10.6
PURDUE 1	12/05/10	*	22	3	6	.500	0	0	.000	1	1	1.000	2	7	9	5.9	3	0	0	4	1	2	7	10.2
at Providence 1	12/08/10	*	16	3	7	.429	0	0	.000	2	2	1.000	2	1	3	5.6	3	0	4	1	2	3	8	10.0
CREIGHTON 1	12/11/10	*	17	2	4	.500	0	0	.000	0	0	.000	0	3	3	5.4	2	0	6	1	2	1	4	9.5
at Valparaiso 1	12/20/10	*	15	3	7	.429	0	0	.000	0	0	.000	1	3	4	5.3	0	0	3	2	4	2	6	9.2
TOTAL		12	219	45	84	.536	0	0	.000	20	22	.909	28	35	63	5.3	29	1	26	22	16	23	110	9.2
WAKE FOREST1BUTLER1at Baylor1PURDUE1at Providence1CREIGHTON1at Valparaiso1	11/27/10 11/28/10 12/01/10 12/05/10 12/08/10 12/11/10	* * * * * *	21 27 16 22 16 17 15	7 4 3 3 3 2 3 45	5 6 7 6 7 4 7	.800 .667 .429 .500 .429 .500 .429 .500	0 0 0 0 0 0 0 0 0 0 0	0	.000 .000 .000 .000 .000 .000 .000	4 3 2 1 2 0 0	4 3 2 1 2 0 0	1.000 1.000 1.000 1.000 1.000 1.000 .000 .000	3 2 2 0 1	3	5 7 6 9 3 3 4	5.2 5.4 5.5 5.9 5.6 5.4 5.3	0 3 4 3 3 2 0 29	0 0 0 0 0 0 0 0 0 1	2 3 1 0 4 6 3	2 2 4 1 1 2	1 0 2 1 2 2 4 16	2 0 2 3 1 2	12 11 8 7 8 4 6	

Peters' Career Statistics — All Games

Year	GP	GS	Min	Avg	FG	FGA	Pct	FG	FGA	Pct	FT	FTA	Pct	Off	Def	Tot	Avg	PF	FO	Ast	то	Blk	Stl	Pts	Avg
2007-08	23	2	468	20.3	82	157	.522	0	0	.000	42	56	.750	57	72	129	5.6	78	5	23	40	45	39	206	9.0
2008-09	3	1	61	20.3	11	16	.688	0	0	.000	0	3	.000	3	10	13	4.3	6	0	5	4	6	5	22	7.3
2009-10	25	0	455	18.2	67	139	.482	0	1	.000	33	60	.550	48	91	139	5.6	69	0	27	30	30	34	167	6.7
<u>2010-11</u>	12	12	219	18.3	45	84	.536	0	0	.000	20	22	.909	28	35	63	5.3	29	1	26	22	16	23	110	9.2
TOTAL	63	15	1203	19.1	205	396	.518	0	1	.000	95	141	.674	136	208	344	5.5	182	6	81	96	97	101	505	8.0

Peters' Career Statistics — BIG EAST Games

Year	GP	GS	Min	Avg	FG	FGA	Pct	FG	FGA	Pct	FT	FTA	Pct	Off	Def	Tot	Avg	PF	FO	Ast	то	Blk	Stl	Pts	Avg
2007-08	9	2	161	17.9	30	58	.517	0	0	.000	22	29	.759	18	34	52	5.8	37	4	8	15	13	16	82	9.1
2009-10	16	0	297	18.6	42	84	.500	0	1	.000	25	39	.641	30	62	92	5.8	45	0	12	20	18	19	109	6.8
2010-11	1	1	16	16.0	3	7	.429	0	0	.000	2	2	1.000	2	1	3	3.0	3	0	4	1	2	3	8	8.0
TOTAL	26	3	474	18.2	75	149	.503	0	1	.000	49	70	.700	50	97	147	5.7	85	4	24	36	33	38	199	7.7

rebounds (three offensive/three defensive).

- Recorded three-straight double-digit scoring performances at the WBCA Classic while shooting .652 from the floor ... also drained each of her 11 free throws and pulled down 18 rebounds during the three-game stretch.
- One of her two blocks at #2/3 Baylor was a secondhalf rejection of 6-foot-8 Brittney Griner, which is believed to be the first time the sophomore center has been stuffed during her college career.
- Solid with seven points and nine boards against Purdue.
- Posted a tremendous 'hustle stat line' at Providence with four assists, two blocks and three steals.
- Had career-high six assists vs. Creighton.
- Rejected a season-high four shots at Valparaiso.

vs. New Hampshire (11/12/10)
Rebounds14 at St. John's (2/16/10)
Assists
Field Goals
Field Goal Attempts15 at Maryland (11/16/07)
3-Point Field Goals None
3-Point Field Goal Att. 1 at Syracuse (1/30/10)
Free Throws
Free Throw Attempts10 at Richmond (1/2/08)
Steals 7 vs. Villanova (1/16/08)
Blocked Shots
Minutes Played34 at Maryland (11/16/07)
Miscellaneous
Double-doubles 1 Double-figure scoring games 24 20-point games 0 Double-figure rebound games 2 5-block games 2 5-steal games 1

Career Highs



***15 Kaila Turner**

Guard • 5-8 • So.-1V Joliet, III. (Marian Catholic HS)

Did You Know?

One of 12 Illinois natives who have played for Notre Dame through the years, with 11 of those players (including Turner) coming from the Chicagoland area.
From the "if you can't beat 'em, join 'em" files, Turner's high school team

advanced to the Illinois Class AA semifinals during her junior year (2007-08), only to be defeated by eventual champion Fenwick High School, which was led

by her new Notre Dame teammate, senior forward Devereaux Peters (Turner's team came back to win the state third-place game).

2010-11 Highlights

- Second on team in assists (2.7 apg) ... third in free throw percentage (.833).
- Logged two points and three assists (no turnovers) in season opener against New Hampshire.
- Posted one of best nights of career (and nearly first "5-5-5" game) against Morehead State with 10 points, and career highs for assists (5), rebounds (tied-4) and minutes (25).
- Totaled seven points at #9 Kentucky with a pair of rebounds in 18 minutes.
- Dished out five assists with five steals and scored eight points against IUPUI (including career-high two three-pointers) ... also tallied first career "5-5-5" game.
- Posted 5.5 assist/turnover ratio (11 assists, two turnovers) during three-game WBCA Classic.
- Matched a career-high after draining a pair of three-pointers at Providence.
- Third five-assist outing came during a home rout of Creighton.
- Totaled eight points including a pair of treys at Valparaiso with five steals.

Turner Game-by-Game

Turner Game-	by-Gan	ne																					
Opponent	Date	GS M	n F(G FG/	Pct	3FG	FGA	Pct	FT	FTA	Pct	Off	Def	Tot	Avg	PF	FO	Α	то	Blk	Stl	Pts	Avg
NEW HAMPSHIRE	11/12/10	2	2 0	3	.000	0	3	.000	2	2	1.000	0	1	1	1.0	3	0	3	0	0	1	2	2.0
MOREHEAD STATE	11/15/10	2	5 3	7	.429	1	3	.333	3	3	1.000	0	4	4	2.5	3	0	5	3	0	2	10	6.0
UCLA	11/18/10	7	C	1	.000	0	1	.000	0	0	.000	0	0	0	1.7	2	0	0	1	0	0	0	4.0
at Kentucky	11/21/10	18	3 3	6	.500	1	3	.333	0	0	.000	0	2	2	1.8	4	0	0	3	0	2	7	4.8
IUPUI	11/26/10	2	3 2	6	.333	2	5	.400	2	2	1.000	0	2	2	1.8	2	0	5	0	0	5	8	5.4
WAKE FOREST	11/27/10	2	3 C	3	.000	0	2	.000	2	2	1.000	1	1	2	1.8	1	0	3	2	0	0	2	4.8
BUTLER	11/28/10	1	51	4	.250	0	2	.000	1	2	.500	0	0	0	1.6	0	0	3	0	0	1	3	4.6
at Baylor	12/01/10	g	C	0	.000	0	0	.000	0	0	.000	0	0	0	1.4	2	0	3	1	0	2	0	4.0
PURDUE	12/05/10	14	+ C	3	.000	0	2	.000	0	1	.000	0	0	0	1.2	1	0	1	1	0	0	0	3.6
at Providence	12/08/10	1	6 3	3	1.000	2	2	1.000	0	0	.000	0	0	0	1.1	1	0	1	2	0	0	8	4.0
CREIGHTON	12/11/10	1	71	2	.500	1	1	1.000	0	0	.000	0	1	1	1.1	2	0	5	0	0	2	3	3.9
at Valparaiso	12/20/10	2) 3	6	.500	2	4	.500	0	0	.000	0	1	1	1.1	0	0	3	0	0	0	8	4.3
TOTAL		0 21	4 1	6 44	.364	9	28	.321	10	12	.833	1	12	13	1.1	21	0	32	13	0	15	51	4.3

Turner's Career Statistics — All Games

Year	GP	GS	Min	Avg	FG	FGA	Pct	FG	FGA	Pct	FT	FTA	Pct	Off	Def	Tot	Avg	PF	FO	Ast	то	Blk	Stl	Pts	Avg
2009-10	21	0	128	6.1	15	36	.417	3	16	.188	6	10	.600	1	14	15	0.7	8	0	18	12	0	7	39	1.9
2010-11	12	0	214	17.8	16	44	.364	9	28	.321	10	12	.833	1	12	13	1.1	21	0	32	13	0	15	51	4.3
TOTAL	33	0	342	10.4	31	80	.388	12	44	.273	16	22	.727	2	26	28	0.8	29	0	50	25	0	22	90	2.7

Turner's Career Statistics — BIG EAST Games

						DIM	LAU		11100																
Year	GP	GS	Min	Avg	FG	FGA	Pct	FG	FGA	Pct	FT	FTA	Pct	Off	Def	Tot	Avg	PF	FO	Ast	то	Blk	Stl	Pts	Avg
2009-10	11	0	31	2.8	3	10	.300	0	4	.000	1	2	.500	0	5	5	0.5	2	0	4	2	0	1	7	0.6
2010-11	1	0	16	16.0	3	3	1.000	2	2	1.000	0	0	.000	0	0	0	0.0	1	0	1	2	0	0	8	8.0
TOTAL	12	0	47	3.9	6	13	.462	2	6	.333	1	2	.500	0	5	5	0.4	3	0	5	4	0	1	15	1.3

 Career Highs

 Points
 11

 vs. Charlotte (12/20/09)
 4 (3)

 Rebounds
 4 (3)

 last vs. Morehead St. (11/15/10)
 4

 Assists
 5 (3)

 last vs. Creighton (12/11/10)
 5

Field Goal Attempts......7 (2) last vs. Morehead St. (11/15/10)

3-Point Field Goals2 (3) last at Valparaiso (12/20/10)

3-Point Field Goal Att......5 vs. IUPUI (11/26/10)

Free Throw Attempts......4 vs. Charlotte (12/20/09)

Blocked Shots..... None

Miscellaneous

Double-doubles0
Double-figure scoring games 2
20-point games0
Double-figure rebound games0
5-assist games3
5-steal games1



***21 Natalie Novosel**

Guard • 5-11 • Jr.-2V Lexington, Ky. (Lexington Catholic HS)

Did You Know?

Last name is pronounced "KNOW-vuh-sell" ... nickname is "Nasty".
First Notre Dame women's basketball player ever to come from the state of Kentucky.

♦ Has twin brother, Nathan, who is a two-time all-conference forward on men's basketball team at Division III University of Rochester (N.Y.); older sister, Shan non, completed career at University of Evansville in 2008-09.

Honors & Awards

- WBCA Classic MVP
- BIG EAST Weekly Honor Roll (Nov. 29)

2010-11 Highlights

- Leads team in scoring (15.4 ppg) and steals (2.3 spg) ... second in three-point percentage (.294); also averages 3.7 rebounds and 2.1 assists per game.
- Dropped in 11 points and swiped career-high seven steals in season opener against New Hampshire.
- Chalked up 13 points, including career-high-tying 6-of-8 FT in 15 minutes against Morehead State.
- Enjoyed career night against #15 UCLA, tying personal high with 19 points (career bests of 7 FG and 2 3FG) in career-high 39 minutes ... also hit two big shots in final 1:15 of regulation to give team four-point lead, as well as putback shot with 8.6 seonds left in first overtime that nearly stood up as game-winner.

- In front of her hometown crowd, dropped 21 points and eight boards at #9 Kentucky ... added three assists and a pair of blocks.
- Averaged a team-high 18.3 ppg while going 18-22 from the charity stripe during the WBCA Classic en route to being named the tournament's MVP ... back-to-back 20-point efforts against Wake Forest (career-high 23) and Butler (20).
- Stretched her streak of contests with 10+ points to eight games on the season after posting a 12-piece at #2/3 Baylor.
- Tied for game-high honors with 16 points during a home win over Purdue on 6-of-12 shooting from the field while connecting on each of her three tosses from the charity stripe.
- Contributed 11 points against Creighton.
- Steadied the Irish against Valparaiso with a gamehigh 18 points on 6-of-7 shooting with four swipes.

Career Highs

Points......23 vs. Wake Forest (11/27/10)

Field Goal Attempts......24 at Kentucky (11/21/10)

3-Point Field Goals2 vs. UCLA (11/18/10)

3-Point Field Goal Att.....7 at Kentucky (11/21/10)

Blocked Shots.....2 at Kentucky (11/21/10)

Miscellaneous

Novosel Game-by-Game

Opponent	Date	GS	Min	FG	FGA	Pct	3FG	FGA	Pct	FT	FTA	Pct	Off	Def	Tot	Avg	PF	FO	Α	то	Blk	Stl	Pts	Avg
NEW HAMPSHIRE	11/12/10	*	18	4	5	.800	0	0	.000	3	3	1.000	1	1	2	2.0	0	0	1	0	0	7	11	11.0
MOREHEAD STATE	11/15/10	*	15	3	5	.600	1	1	1.000	6	8	.750	1	3	4	3.0	1	0	0	4	0	0	13	12.0
UCLA	11/18/10	*	39	7	12	.583	2	4	.500	3	6	.500	3	3	6	4.0	4	0	4	4	0	1	19	14.3
at Kentucky	11/21/10	*	35	8	24	.333	1	7	.143	4	6	.667	3	5	8	5.0	2	0	3	4	2	0	21	16.0
IUPUI	11/26/10	*	23	4	7	.571	2	3	.667	2	2	1.000	0	1	1	4.2	1	0	2	1	2	1	12	15.2
WAKE FOREST	11/27/10	*	28	5	9	.556	2	5	.400	11	12	.917	1	2	3	4.0	1	0	3	3	0	4	23	16.5
BUTLER	11/28/10	*	30	7	14	.500	1	5	.200	5	8	.625	1	4	5	4.1	1	0	3	6	0	2	20	17.0
at Baylor	12/01/10	*	26	3	10	.300	0	4	.000	6	8	.750	1	2	3	4.0	5	1	1	1	0	4	12	16.4
PURDUE	12/05/10	*	27	6	12	.500	1	2	.500	3	3	1.000	1	3	4	4.0	2	0	3	5	1	1	16	16.3
at Providence	12/08/10	*	23	3	6	.500	0	2	.000	3	4	.750	1	1	2	3.8	0	0	2	1	0	1	9	15.6
CREIGHTON	12/11/10	*	28	4	7	.571	0	0	.000	3	4	.750	2	2	4	3.8	0	0	1	1	1	2	11	15.2
at Valparaiso	12/20/10	*	20	6	7	.857	0	1	.000	6	6	1.000	1	1	2	3.7	0	0	2	1	0	4	18	15.4
TOTAL		12	312	60	118	.508	10	34	.294	55	70	.786	16	28	44	3.7	17	1	25	31	6	27	185	15.4

Novosel's Career Statistics — All Games

Year	GP	GS	Min	Avg	FG	FGA	Pct	FG	FGA	Pct	FT	FTA	Pct	Off	Def	Tot	Avg	PF	FO	Ast	то	Blk	Stl	Pts	Avg
2008-09	31	0	638	20.6	74	150	.493	1	10	.100	65	90	.722	44	45	89	2.9	57	0	47	60	3	45	214	6.9
2009-10	35	4	527	15.1	59	138	.428	7	20	.350	51	67	.761	26	51	77	2.2	48	0	61	60	7	47	176	5.0
2010-11	12	12	312	26.0	60	118	.508	10	34	.294	55	70	.786	16	28	44	3.7	17	1	25	31	6	27	185	15.4
TOTAL	78	16	1477	18.9	193	406	.475	18	64	.281	171	227	.753	86	124	210	2.7	122	1	133	151	16	119	575	7.4

Novosel's Career Statistics — BIG EAST Games

Year	GP	GS	Min	Avg	FG	FGA	Pct	FG	FGA	Pct	FT	FTA	Pct	Off	Def	Tot	Avg	PF	FO	Ast	то	Blk	Stl	Pts	Avg
2008-09	16	0	341	21.3	42	85	.494	0	1	.000	34	48	.708	22	22	44	2.8	34	0	28	30	2	29	118	7.4
2009-10	16	0	233	14.6	28	61	.459	2	5	.400	16	21	.762	10	18	28	1.8	16	0	23	23	2	13	74	4.6
<u>2010-11</u>	1	1	23	23.0	3	6	.500	0	2	.000	3	4	.750	1	1	2	2.0	0	0	2	1	0	1	9	9.0
TOTAL	33	1	597	18.1	73	152	.480	2	8	.250	53	73	.726	33	41	74	2.2	50	0	53	54	4	43	201	6.1



***22 Brittany Mallory**

Guard • 5-10 • Sr.-3V Baltimore, Md. (McDonogh School)

Did You Know?

- ♦ Nickname is "Chip", which she gained during summer school prior to her
- freshman year after an encounter with a chipmunk while biking across campus.
 - ◆ Earned certificate of merit for participation in Notre Dame's Rosenthal
 - Leadership Institute in 2007-08 academic year.

◆ One of two ND players (along with Devereaux Peters) coming off torn ACLs in their left knees suffered in first month of 2008-09 season.

♦ One of seven Irish basketball players who also competed in another sport in high school — was a two-time honorable mention All-America lacrosse midfielder and was named to the 2006 high school All-Tewaaraton Team; in fact, she was actively recruited by several Division I schools to play lacrosse, but chose to focus on basketball at Notre Dame.

2010-11 Highlights

- Averaging 6.6 points and 2.1 steals per game with team-high .381 three-point percentage.
- Notched nine points and five steals in season opener against New Hampshire.
- Delivered seven points and game-high five steals vs. Morehead State.
- In her first start in nearly two weeks (sprained ankle vs. UCLA), posted eight points and six boards at #2/3 Baylor.
- Dished out a game-high seven assists to match a career-best against Creighton.
- Dominated Valparaiso with 12 points, four assists and five steals in 23 minutes.

Career Highs

varver migne	
Points	.22
vs. Valparaiso (12/12/09)	

Assists......7 (2) vs. Creighton (12/11/10)

Field Goal Attempts......17 at St. John's (2/16/10)

3-Point Field Goal Att.......8 at St. John's (3/3/08)

Blocked Shots......1 (7) last vs. Marquette (2/23/10)

Miscellaneous

Double-doubles0 Double-figure scoring games 17 20-point games......1 Double-figure rebound games.0 5-assist games5 5-steal games6

Mallory Game-by-Game

<u></u>			-																					
Opponent	Date	GS	Min	FG	FGA	Pct	3FG	FGA	Pct	FT	FTA	Pct	Off	Def	Tot	Avg	PF	FO	A	то	Blk	Stl	Pts	Avg
NEW HAMPSHIRE	11/12/10	*	20	3	8	.375	1	4	.250	2	2	1.000	0	1	1	1.0	0	0	3	1	0	5	9	9.0
MOREHEAD STATE	11/15/10	*	18	1	2	.500	1	1	1.000	4	6	.667	1	1	2	1.5	0	0	2	0	0	5	7	8.0
UCLA	11/18/10	*	22	1	4	.250	1	3	.333	1	2	.500	1	0	1	1.3	1	0	1	1	0	1	4	6.7
WAKE FOREST	11/27/10		15	1	2	.500	1	2	.500	0	0	.000	0	1	1	1.3	3	0	1	0	0	0	3	5.8
BUTLER	11/28/10		13	2	3	.667	2	3	.667	0	0	.000	0	2	2	1.4	1	0	0	1	0	1	6	5.8
at Baylor	12/01/10	*	22	3	7	.429	2	3	.667	0	0	.000	2	4	6	2.2	3	0	2	4	0	1	8	6.2
PURDUE	12/05/10	*	23	1	4	.250	0	2	.000	2	3	.667	0	0	0	1.9	1	0	3	2	0	2	4	5.9
at Providence	12/08/10	*	23	3	5	.600	0	1	.000	0	1	.000	0	0	0	1.6	1	0	2	0	0	3	6	5.9
CREIGHTON	12/11/10	*	27	3	4	.750	0	0	.000	1	1	1.000	0	3	3	1.8	2	0	7	2	0	2	7	6.0
at Valparaiso	12/20/10	*	23	3	5	.600	0	2	.000	6	7	.857	2	1	3	1.9	1	0	4	3	0	5	12	6.6
TOTAL		8	206	21	44	.477	8	21	.381	16	22	.727	6	13	19	1.9	13	0	25	14	0	25	66	6.6

Mallory's Career Statistics — All Games

Year	GP	GS	Min	Avg	FG	FGA	Pct	FG	FGA	Pct	FT	FTA	Pct	Off	Def	Tot	Avg	PF	FO	Ast	то	Blk	Stl	Pts	Avg
2007-08	33	0	533	16.2	64	187	.342	34	122	.279	46	57	.807	26	46	72	2.2	52	0	29	36	3	42	208	6.3
2008-09	7	3	154	22.0	21	45	.467	7	20	.350	8	13	.615	5	18	23	3.3	15	0	20	9	1	11	57	8.1
2009-10	35	2	676	19.3	76	206	.369	28	91	.308	49	66	.742	32	74	106	3.0	62	0	79	56	5	61	229	6.5
2010-11	10	8	206	20.6	21	44	.477	8	21	.381	16	22	.727	6	13	19	1.9	13	0	25	14	0	25	66	6.6
TOTAL	85	13	1569	18.5	182	482	.378	77	254	.303	119	158	.753	69	151	220	2.6	142	0	153	115	9	139	560	6.6

Mallory's Career Statistics — BIG EAST Games

Year	GP	GS	Min	Avg	FG	FGA	Pct	FG	FGA	Pct	FT	FTA	Pct	Off	Def	Tot	Avg	PF	FO	Ast	то	Blk	Stl	Pts	Avg
2007-08	16	0	246	15.4	30	73	.411	21	55	.382	24	30	.800	9	15	24	1.5	24	0	14	20	2	16	105	6.6
<u>2009-10</u>	16	2	320	20.0	25	90	.278	10	40	.250	26	32	.813	13	29	42	2.6	29	0	36	26	3	30	86	5.4
<u>2010-11</u>	1	1	23	23.0	3	5	.600	0	1	.000	0	1	.000	0	0	0	0.0	1	0	2	0	0	3	6	6.0
TOTAL	33	3	589	17.8	58	168	.345	31	96	.323	50	63	.794	22	44	66	2.0	54	0	52	46	5	49	197	6.0



***23 Kayla McBride**

Guard • 5-11 • Fr.-HS Erie, Pa. (Villa Maria Academy)

Did You Know?

Nickname is "K-Mac".

♦ One of three McDonald's All-Americans (Diggins, Peters) and two Gatorade state high school players of the year (Diggins - Indiana) on this year's Fighting Irish roster.

♦ One of three current Notre Dame players (Achonwa, Diggins) to have earned

a medal in international basketball competition, having started last summer for gold medal-winning USA side at 2010 FIBA U18 Americas Championships in Colorado Springs.

2010-11 Highlights

- Ranks sixth on team in scoring (8.2 ppg) and assists (1.8 apg) ... second in field goal percentage (.539).
- Collected eight points and three steals in college debut against New Hampshire.
- Dropped in game-high 14 points (7-11 FG) while adding six rebounds and two steals against Morehead State.
- Played season-high 33 minutes against #15 UCLA, tallying 11 points (2-3 3FG), four rebounds and season-best three assists.
- Made first career start at #9 Kentucky, dishing out career-high four assists while pouring in 10 points against the Wildcats.
- Filled the stat sheet against Butler with 11 points, five boards, three assists and a pair of steals.
- Knocked down each of her three field goal attempts for six points against Purdue.
- Steady outing with nine points vs. Creighton.
- Tied a season-best with six boards at Valparaiso while adding seven points.

Career Highs

Points.....14 vs. Morehead State (11/15/10)

Field Goals7 vs. Morehead State (11/15/10)

Field Goal Attempts...... 11 vs. Morehead State (11/15/10)

3-Point Field Goals2 vs. UCLA (11/18/10)

3-Point Field Goal Att.....3 (2) at Baylor (12/1/10)

Free Throw Attempts......4 vs. Butler (11/28/10)

Blocked Shots.....1 (3) last vs. Creighton (12/11/10)

Miscellaneous

Double-doubles	0
Double-figure scoring games	4
20-point games	0
Double-figure rebound games.	
5-assist games	
5-steal games	0

McBride Game-by-Game

Opponent	Date	GS	Min	FG	FGA	Pct	3FG	FGA	Pct	FT	FTA	Pct	Off	Def	Tot	Avq	PF	FO	Α	то	Blk	Stl	Pts	Avg
NEW HAMPSHIRE	11/12/10		23	3	9	.333	0	1	.000	2	2	1.000	0	2	2	2.0	0	0	2	2	0	3	8	8.0
MOREHEAD STATE	11/15/10		21	7	11	.636	0	0	.000	0	0	.000	2	4	6	4.0	2	0	1	2	1	2	14	11.0
UCLA	11/18/10		33	4	8	.500	2	3	.667	1	2	.500	4	0	4	4.0	2	0	3	1	0	1	11	11.0
at Kentucky	11/21/10	*	34	5	9	.556	0	2	.000	0	0	.000	0	2	2	3.5	1	0	4	1	0	0	10	10.8
IUPUI	11/26/10	*	26	4	6	.667	0	0	.000	0	0	.000	1	1	2	3.2	1	0	2	1	0	3	8	10.2
WAKE FOREST	11/27/10	*	20	3	4	.750	0	1	.000	0	0	.000	0	2	2	3.0	2	0	0	5	0	2	6	9.5
BUTLER	11/28/10	*	30	4	7	.571	0	1	.000	3	4	.750	2	3	5	3.3	0	0	3	1	1	2	11	9.7
at Baylor	12/01/10		24	2	6	.333	0	3	.000	2	2	1.000	1	2	3	3.3	1	0	0	1	0	0	6	9.3
PURDUE	12/05/10		22	3	3	1.000	0	0	.000	0	0	.000	0	1	1	3.0	1	0	3	1	0	0	6	8.9
at Providence	12/08/10		21	1	4	.250	0	0	.000	0	0	.000	0	1	1	2.8	0	0	1	1	0	0	2	8.2
CREIGHTON	12/11/10		17	3	4	.750	0	0	.000	3	3	1.000	0	2	2	2.7	0	0	1	1	1	0	9	8.3
at Valparaiso	12/20/10		25	2	5	.400	1	2	.500	2	2	1.000	1	5	6	3.0	0	0	1	2	0	1	7	8.2
TOTAL		4	296	41	76	.539	3	13	.231	13	15	.867	11	25	36	3.0	10	0	21	19	3	14	98	8.2

McBride's Career Statistics — All Games

Year	GP	GS	Min	Avg	FG	FGA	Pct	FG	FGA	Pct	FT	FTA	Pct	Off	Def	Tot	Avg	PF	FO	Ast	то	Blk	Stl	Pts	Avg
2010-11	12	4	296	24.7	41	76	.539	3	13	.231	13	15	.867	11	25	36	3.0	10	0	21	19	3	14	98	8.2
TOTAL	12	4	296	24.7	41	76	.539	3	13	.231	13	15	.867	11	25	36	3.0	10	0	21	19	3	14	98	8.2

McBride's Career Statistics — BIG EAST Games

Year	GP	GS	Min	Avg	FG	FGA	Pct	FG	FGA	Pct	FT	FTA	Pct	Off	Def	Tot	Avg	PF	FO	Ast	то	Blk	Stl	Pts	Avg
2010-11	1	0	21	21.0	1	4	.250	0	0	.000	0	0	.000	0	1	1	1.0	0	0	1	1	0	0	2	2.0
TOTAL	1	0	21	21.0	1	4	.250	0	0	.000	0	0	.000	0	1	1	1.0	0	0	1	1	0	0	2	2.0



***32 Becca Bruszewski**

Forward • 6-1 • Sr.-3V Valparaiso, Ind. (Wheeler HS)

Did You Know?

♦ Last name is pronounced "broo-SHEFF-skee" ... nickname is "Bruiser", due to her fearless, physical style of play and her penchant for leaving teammates and opponents black and blue after a practice or game.

♦ One of seven Irish basketball players who also competed in another sport in high school — was a three-time all-state volleyball middle blocker and still holds school records for career kills (2,042) and blocks (452), and single-season kills

Creighton.

Poured in season-high 17 points with six rebounds

in 25 minutes of action during a home win over

(657) and blocks (139).

◆ First Notre Dame women's basketball player from northwest Indiana, hailing from same area of state as former Irish men's basketball All-America power forward Luke Harangody.

2010-11 Highlights

- Tied for second in rebounding (5.3 rpg) while adding 8.6 ppg on .512 shooting.
- Dished out three assists in season opener against New Hampshire.
- Tallied seven points (including six in game-opening 20-2 run) and game-high seven rebounds against Morehead State.
- Posted third career double-double with 12 points and career-high 13 rebounds in career-best 44 minutes against #15 UCLA.
- Narrowly missed out on back-to-back doubledoubles with 12 points and eight caroms at #9 Kentucky.
- Solid at the WBCA Classic with 9.0 ppg and 3.7 rpg while going 10-for-19 (.526) from the floor over the three game stretch.
- Eight points and six boards against Purdue.

Bruszewski Game-by-Game

DIUSZGWSKI UC		y v		6																				
Opponent	Date	GS	Min	FG	FGA	Pct	3FG	FGA	Pct	FT	FTA	Pct	Off	Def	Tot	Avg	PF	FO	Α	то	Blk	Stl	Pts	Avg
NEW HAMPSHIRE	11/12/10	*	15	0	1	.000	0	0	.000	1	2	.500	0	0	0	0.0	0	0	3	1	0	1	1	1.0
MOREHEAD STATE	11/15/10	*	18	3	6	.500	0	0	.000	1	2	.500	2	5	7	3.5	2	0	0	2	1	1	7	4.0
UCLA	11/18/10	*	44	6	12	.500	0	0	.000	0	0	.000	4	9	13	6.7	5	1	3	3	0	2	12	6.7
at Kentucky	11/21/10	*	31	5	9	.556	0	1	.000	2	5	.400	5	3	8	7.0	5	1	1	1	0	0	12	8.0
IUPUI	11/26/10	*	19	3	5	.600	0	0	.000	3	4	.750	0	3	3	6.2	1	0	2	1	1	2	9	8.2
WAKE FOREST	11/27/10	*	19	3	8	.375	0	2	.000	2	4	.500	3	4	7	6.3	3	0	4	2	0	2	8	8.2
BUTLER	11/28/10	*	20	4	6	.667	0	0	.000	2	3	.667	1	0	1	5.6	3	0	1	1	1	0	10	8.4
at Baylor	12/01/10	*	28	1	7	.143	0	1	.000	0	0	.000	1	1	2	5.1	4	0	0	3	0	0	2	7.6
PURDUE	12/05/10	*	22	4	6	.667	0	1	.000	0	0	.000	1	5	6	5.2	4	0	1	3	0	0	8	7.7
at Providence	12/08/10	*	25	3	7	.429	0	0	.000	3	4	.750	1	5	6	5.3	2	0	1	0	1	1	9	7.8
CREIGHTON	12/11/10	*	25	8	13	.615	0	0	.000	1	2	.500	1	5	6	5.4	2	0	0	2	1	0	17	8.6
at Valparaiso	12/20/10	*	20	4	6	.667	0	0	.000	0	0	.000	2	2	4	5.3	1	0	1	2	0	0	8	8.6
TOTAL		12	286	44	86	.512	0	5	.000	15	26	.577	21	42	63	5.3	32	2	17	21	5	9	103	8.6

Bruszewski's Career Statistics — All Games

Year	GP	GS	Min	Avg	FG	FGA	Pct	FG	FGA	Pct	FT	FTA	Pct	Off	Def	Tot	Avg	PF	FO	Ast	то	Blk	Stl	Pts	Avg
2007-08	32	0	423	13.2	58	104	.558	1	2	.500	42	54	.778	37	43	80	2.5	58	0	13	31	10	16	159	5.0
2008-09	31	31	842	27.2	132	271	.487	21	56	.375	48	71	.676	31	125	156	5.0	88	2	52	53	15	33	333	10.7
<u>2009-10</u>	34	26	629	18.5	129	261	.494	8	31	.258	42	64	.656	46	60	106	3.1	92	3	48	42	18	23	308	9.1
<u>2010-11</u>	12	12	286	23.8	44	86	.512	0	5	.000	15	26	.577	21	42	63	5.3	32	2	17	21	5	9	103	8.6
TOTAL	109	69	2180	20.0	363	722	.503	30	94	.319	147	215	.684	135	270	405	3.7	270	7	130	147	48	81	903	8.3

Bruszewski's Career Statistics — BIG EAST Games

Year	GP	GS	Min	Avg	FG	FGA	Pct	FG	FGA	Pct	FT	FTA	Pct	Off	Def	Tot	Avg	PF	FO	Ast	то	Blk	Stl	Pts	Avg
2007-08	14	0	171	12.2	21	35	.600	1	2	.500	21	24	.875	14	18	32	2.3	26	0	5	12	5	4	64	4.6
2008-09	16	16	458	28.6	73	158	.462	12	34	.353	30	40	.750	17	70	87	5.4	46	0	24	20	9	15	188	11.8
2009-10	16	14	323	20.2	64	133	.481	3	13	.231	17	25	.680	17	27	44	2.8	44	1	23	14	10	10	148	9.3
2010-11	1	1	25	25.0	3	7	.429	0	0	.000	3	4	.750	1	5	6	6.0	2	0	1	0	1	1	9	9.0
TOTAL	47	31	977	20.8	161	333	.483	16	49	.327	71	93	.763	49	120	169	3.6	118	1	53	46	25	30	409	8.7

Career Highs Rebounds13 vs. UCLA (11/18/10) Assists...7 at Louisville (1/19/10) Field Goal Attempts......17 vs. DePaul (2/14/10) 3-Point Field Goals 2 (7) last vs. lona (11/22/09) 3-Point Field Goal Att.6 vs. Minnesota (3/22/09) Free Throws8 at South Florida (2/17/09) Free Throw Attempts......12 vs. Syracuse (2/24/09) at Pittsburgh (2/3/09) Minutes Played44 vs. UCLA (11/18/10) Miscellaneous Double-doubles3 Double-figure scoring games 41 20-point games......3 Double-figure rebound games .3 5-assist games2 5-steal games0

***41 Mary Forr**

Forward • 5-11 • Sr.-HS Altoona, Pa. (Bishop Guilfoyle)

Overview

♦ Officially added as a walk-on player during preseason.

Previously spent parts of three seasons as a member of Notre Dame's "Sixth Man Team" (practice squad), a role also held by former walk-on guard and 2010 graduate Alena Christiansen.

♦ Has been active in Notre Dame's RecSports program, winning a total of 11 team/individual intramural championships and being named the Notre Dame

RecSports Female Athlete of the Year in 2009.

Determined, fundamentally-sound post player who adds depth to Fighting Irish front line corps, both in practices and games.

High School

- Four-year starter at Bishop Guilfoyle High School in Altoona, Pa.
- Averaged 17.0 points and 6.0 rebounds per game as a senior in 2006-07, leading team to a 30-1 record and the Pennsylvania Interscholastic Athletic Association (PIAA) Class A state championship.
- First-team all-state selection, as well as Mountain Athletic Conference Player of the Year and Blair County Sports Hall of Fame Scholar-Athlete of the Year in 2006-07.
- Also played tennis in high school, twice earning second-team all-state honors.

Personal Data

- ◆ Born Nov. 3, 1988, in Altoona, Pa. ... youngest of three children (older sister Marita and older brother Tommy, a 2007 Notre Dame graduate) born to Patricia and R. Thomas Forr, Jr.
- One of three Pennsylvania residents on this year's Fighting Irish roster, joining freshman guard Kayla McBride (Erie) and fellow walk-on, junior guard Veronica Badway (Pittsburgh).
- Enrolled in the College of Arts and Letters as a double major in political science and philosophy.
- Worked three summers at Helen Diller Home for the Blind and can read grade one braille.
- Spent time as basketball coach for St. Joseph County (Ind.) Special Olympics, and sister of former Special Olympian of the Month, Marita Forr.
- Just the third Fighting Irish player to wear No. 41, following Imani Dunbar (1997-2001) and Courtney LaVere (2002-06).

2010-11 Highlights

- Saw first collegiate action in season opener against New Hampshire, piling up six points (3-4 FG), two rebounds and an assist in nine minutes.
- Played six minutes against Morehead State, finishing with an assist and rebound.
- Each of her two shots at Valparaiso found the bottom of the net for four points in six minutes.

Forr Game-by-Game

Opponent	Date	GS I	Min	FG	FGA	Pct	3FG	FGA	Pct	FT	FTA	Pct	Off	Def	Tot	Avg	PF	FO	Α	то	Blk	Stl	Pts	Avg
NEW HAMPSHIRE	11/12/10		9	3	4	.750	0	0	.000	0	0	.000	1	1	2	2.0	1	0	1	1	0	0	6	6.0
MOREHEAD STATE	11/15/10		6	0	1	.000	0	0	.000	0	0	.000	0	1	1	1.5	2	0	1	0	0	0	0	3.0
IUPUI	11/26/10		7	1	5	.200	0	0	.000	0	0	.000	1	0	1	1.3	0	0	0	0	0	0	2	2.7
WAKE FOREST	11/27/10		3	0	1	.000	0	0	.000	0	0	.000	0	0	0	1.0	0	0	0	0	1	0	0	2.0
BUTLER	11/28/10		2	0	0	.000	0	0	.000	0	0	.000	0	1	1	1.0	0	0	0	0	0	0	0	1.6
PURDUE	12/05/10		0	0	0	.000	0	0	.000	0	0	.000	0	0	0	0.8	0	0	0	0	0	0	0	1.3
CREIGHTON	12/11/10		3	1	1	1.000	0	0	.000	0	0	.000	1	0	1	0.9	0	0	0	1	0	0	2	1.4
at Valparaiso	12/20/10		6	2	2	1.000	0	0	.000	0	0	.000	0	0	0	0.8	0	0	0	0	0	0	4	1.8
TOTAL		0	36	7	14	.500	0	0	.000	0	0	.000	3	3	6	0.8	3	0	2	2	1	0	14	1.8

Forr's Career Statistics — All Games

Year	GP	GS	Min	Avg	FG	FGA	Pct	FG	FGA	Pct	FT	FTA	Pct	Off	Def	Tot	Avg	PF	FO	Ast	то	Blk	Stl	Pts	Avg
2010-11	8	0	36	4.5	7	14	.500	0	0	.000	0	0	.000	3	3	6	0.8	3	0	2	2	1	0	14	1.8
TOTAL	8	0	36	4.5	7	14	.500	0	0	.000	0	0	.000	3	3	6	0.8	3	0	2	2	1	0	14	1.8



Career Highs

vs. New Hampshire (11/12/10)

Rebounds.....2 vs. New Hampshire (11/12/10)

Assists......1 (2) last vs. Morehead St. (11/15/10)

vs. New Hampshire (11/12/10)

Field Goal Attempts......4 vs. New Hampshire (11/12/10)

3-Point Field Goals None

3-Point Field Goal Att. .. None

Free Throws None

Free Throw Attempts None

Steals None

Blocked Shots.....1 vs. Wake Forest (11/27/10)

Minutes Played9 vs. New Hampshire (11/12/10)

Miscellaneous

Double-doubles0
Double-figure scoring games 0
20-point games0
Double-figure rebound games0
5-assist games0
5-steal games0



***44 Ariel Braker**

Forward • 6-1 • Fr.-HS Grosse Pointe Woods, Mich. (Grosse Pointe North)

Did You Know?

- Nickname is "Rell".
- ◆ One of nine Fighting Irish basketball players who also competed in another sport in high school like fellow Michigan prep standout (and Notre Dame junior forward Erica Solomon), Braker was a star high jumper in high school, qualifying for the state meet as a sophomore.
- Also competed in gymnastics for four years during her formative years.
- + Has read every book in the "Twilight" series.

2010-11 Highlights

- Nearly had "5-5-5" game in her college debut against New Hampshire, registering five points, five rebounds and four steals in 12 minutes.
- Grabbed four rebound in six minutes against Morehead State.
- Came off the bench to net 10 points in 13 minutes with six boards against IUPUI ... also blocked a pair of Jaguar shots.
- Rejected two Creighton shots in three minutes.
- Finished 4-for-4 from the field with eight points and three steals in nine minutes at Valparaiso.

Career Highs

vs. New Hampshire (11/12/10)

Field Goal Attempts......6 vs. IUPUI (11/26/10)

3-Point Field Goals None

3-Point Field Goal Att. .. None

Blocked Shots......2 vs. Creighton (12/11/10)

Minutes Played 13 vs. IUPUI (11/26/10)

Miscellaneous

Double-doubles0
Double-figure scoring games 1
20-point games0
Double-figure rebound games0
5-block games0
5-steal games0

Braker Game-by-Game

Opponent	Date	GS	Min	FG	FGA	Pct	3FG	FGA	Pct	FT	FTA	Pct	Off	Def	Tot	Avg	PF	FO	Α	то	Blk	Stl	Pts	Avg
NEW HAMPSHIRE	11/12/10		12	2	5	.400	0	0	.000	1	4	.250	3	2	5	5.0	2	0	2	1	1	4	5	5.0
MOREHEAD STATE	11/15/10		6	0	1	.000	0	0	.000	0	0	.000	1	3	4	4.5	1	0	0	0	0	0	0	2.5
at Kentucky	11/21/10		1	0	0	.000	0	0	.000	0	0	.000	0	0	0	3.0	0	0	0	0	0	0	0	1.7
IUPUI	11/26/10		13	4	6	.667	0	0	.000	2	3	.667	2	4	6	3.8	0	0	0	1	2	0	10	3.8
WAKE FOREST	11/27/10		10	0	0	.000	0	0	.000	2	2	1.000	1	2	3	3.6	1	0	1	1	1	0	2	3.4
BUTLER	11/28/10		3	0	3	.000	0	0	.000	1	2	.500	2	1	3	3.5	0	0	0	1	0	0	1	3.0
at Providence	12/08/10		4	0	0	.000	0	0	.000	0	0	.000	0	1	1	3.1	0	0	1	0	0	0	0	2.6
CREIGHTON	12/11/10		3	0	1	.000	0	0	.000	2	2	1.000	0	0	0	2.8	1	0	0	0	2	0	2	2.5
at Valparaiso	12/20/10		9	4	4	1.000	0	0	.000	0	0	.000	2	1	3	2.8	0	0	0	0	0	3	8	3.1
TOTAL		0	61	10	20	.500	0	0	.000	8	13	.615	11	14	25	2.8	5	0	4	4	6	7	28	3.1

Braker's Career Statistics — All Games

Year	GP	GS	Min	Avg	FG	FGA	Pct	FG	FGA	Pct	FT	FTA	Pct	Off	Def	Tot	Avg	PF	FO	Ast	то	Blk	Stl	Pts	Avg
2010-11	9	0	61	6.8	10	20	.500	0	0	.000	8	13	.615	11	14	25	2.8	5	0	4	4	6	7	28	3.1
TOTAL	9	0	61	6.8	10	20	.500	0	0	.000	8	13	.615	11	14	25	2.8	5	0	4	4	6	7	28	3.1

Braker's Career Statistics — BIG EAST Games

Year	GP	GS	Min	Avg	FG	FGA	Pct	FG	FGA	Pct	FT	FTA	Pct	Off	Def	Tot	Avg	PF	FO	Ast	то	Blk	Stl	Pts	Avg
2010-11	1	0	4	4.0	0	0	.000	0	0	.000	0	0	.000	0	1	1	1.0	0	0	1	0	0	0	0	0.0
TOTAL	1	0	4	4.0	0	0	.000	0	0	.000	0	0	.000	0	1	1	1.0	0	0	1	0	0	0	0	0.0