

Notre Dame 2007-08 Men's Basketball

2007-08 Schedule

NOVEMBER							
2	ST. AMBROSE (IA) - Exhibition	W, 109-53					
7	ST. EDWARD'S (TX) - Exhibition	W, 71-56					
12	LONG ISLAND	W. 82-50					

U.S. VIRGIN ISLANDS PARADISE JAM -University of Virgin Islands - 5th place

		c p.a.c.
(UVI	Sports and Fitness Center - C	harlotte Amalie, St. Thomas
16	Monmouth	W, 76-33
18	Baylor	L, 64-68
19	Georgia Tech	L ,69-70
24	YOUNGSTOWN STATE	W. 87-57
26	COLGATE	W. 94-63

<u>DECEMBER</u>							
1	EASTERN MICHIGAN	W, 76-65					
4	Kansas State! (ESPN)	W, 68-59					
8	NORTHERN ILLINOIS	7:00 p.m. (EST)					
22	SAN FRANCISCO	4:00 p.m. (EST)					
29	BROWN	7:00 p.m. (EST)					
31	NORTH FLORIDA	1:00 p.m. (EST)					

JANUARY

0/1110/1	i vi	
3	WEST VIRGINIA* (ESPN2)	7:00 p.m. (EST)
5	CONNECTICUT* (ESPN)	9:00 p.m. (EST)
12	at Marquette*	2:00 p.m. (EST)
15	CINCINNATI* (ESPNU)	7:00 p.m. (EST)
19	at Georgetown*	12:00 p.m. (EST)
26	at Villanova*	12:00 p.m. (EST)
31	PROVIDENCE* (ESPN/ESPN2)	7:00 p.m. (EST)

FEBRUARY

2	DEPAUL* (ESPNC)	6:00 p.m. (EST)
6	at Seton Hall*	7:30 p.m. (EST)
9	MARQUETTE* (ESPN)	12:00 p.m. (EST)
13	at Connecticut* (ESPNÚ)	7:00 p.m. (EST)
17	at Rutgers*	12:00 p.m. (EST)
21	PITTSBURGH* (ESPN/ESPN2)	7:00 p.m. (EST)
24	SYRACUSE* (CBS)	2:00 p.m. (EST)
28	at Louisville* (ESPN/ESPN2)	7:00 p.m. (EST)

MARCH

2	at DEPAUL*	1:00 p.m. (EST)					
5	ST. JOHN'S*	7:30 p.m. (EST)					
8	at USF* (ESPN360)	7:00 p.m. (EST)					
12-15	BIG EAST Championship	Madison Square Garden					
		(New York, NY)					
20-23	NCAA Championship - First	t and Second Rounds					
27-30	NCAA Championship - Regionals						

APRIL		
5	NCAA Final Four - Semifinals	Alamo Dome
		(San Antonio, TX)
7	NCAA Championship - Final	

! - Jimmy V Classic (Madison Square Garden)

* - BIG EAST Conference game

() - indicates Associated Press and ESPN/USA Today poll rankings at time of game

Notre Dame (6-2, 0-0 BIG EAST) Northern Illinois (2-6, 0-0 MAC)

Saturday, December 8, 2007 • 7:00 p.m. (EST) Joyce Center (11,418) • Notre Dame, Ind.

MEDIA INFORMATION

Television: None

Radio: Jack Nolan (play-by-play analyst) LaPhonso Ellis (color analyst)

Notre Dame Sports Properties originates the Notre Dame Radio Network which includes: WLS 890 AM in Chicago, III. (Chicagoland area and Midwest); WZOW 97.7 FM and 102.3 FM in South Bend, Ind.; ESPN 950 AM in Indianapolis, Ind.; WLYV 1450 AM in Fort Wayne, Ind. and Northeast, Ind.; WLUV 96.7 AM in Rockford and DeKalb, Ill., and Beloit and Janesville, Wis.; WLUV 1520 AM in Rockford and DeKalb, Ill., and Beloit and Janesville, Wis.; WEFM 95.9 FM in Michigan City and Gary, Ind.; ESPN (WRSW) 1480 AM in Warsaw, Ind.; WAMW 107.9 FM and 1580 AM in Washington, Ind., Sirius Satellite Radio Channel 159 and www.und.com.

Real-Time Stats: Live in-game statistics are available for all home games, via the Notre Dame athletic website (www.und.com).

Notre Dame vs. Northern Illinois

- · Notre Dame looks to make history when it goes after its record-setting 25th consecutive win at the Joyce Center. The Irish have not lost at the Joyce Center since an 80-72 setback to Marquette on February 25, 2006.
- Notre Dame heads into the contest having won four straight, including its most recent win, a 68-59 victory over Kansas State in the Jimmy V Classic.
- Tonight's contest begins a six-game homestand for the Irish their longest of the season. Following this evening's game, Notre Dame will be off for two weeks before taking on San Francisco on Saturday, December 22 at 4:00 p.m.
- Notre Dame will not be on the road again until Saturday, January 12 when it travels to Milwaukee, Wis., to face Marquette.
- For the second straight Saturday evening, Notre Dame is facing an opponent from the Mid-American Conference. One week ago (Dec. 1), the Irish defeated Eastern Michigan 76-65.

Series Record vs. Northern Illinois

• The Irish and Huskies will meet for the fourth time with Notre Dame holding a 2-1 advantage in the series. All three of the previous meetings have been played at the Joyce Center. The first matchup was played December 10, 1969 as the Irish came away with a 101-92 victory. The second meeting took place on December 12, 1981 with the Huskies earning a 70-65 win. The only other, and the series' most recent meeting, took place on November 24, 2003 with the Irish producing a 74-65 win..

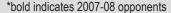


Associated Press (Poll 5)	ESPN/USA Today (Poll 5)
1. North Carolina 2. Memphis 3. Kansas	1. North Carolina 2. Memphis 3. Kansas
4. Texas 5. Georgetown	4. Georgetown5. Texas
6. Duke 7. UCLA	6. Washington State7. Duke
8. Washington State	8. UCLA
9. Michigan State10. Tennessee	9. Pittsburgh10. Michigan State
11. Marquette 12. Pittsburgh	11. Louisville 12. Tennessee
13. Butler 14. Louisville	13. Butler 14. Texas A&M
15. Indiana	15. Indiana
16. Texas A&M 17. Gonzaga	Marquette 17. Clemson
18. Clemson	18. Oregon
19. Oregon20. Brigham Young	19. Gonzaga 20. Xavier
21. Xavier 22. Arizona	21. Villanova 22. Brigham Young

23. Wisconsin

25. Vanderbilt

24. Arizona



23. Vanderbilt

25. Villanova

24. USC



Irish vs. Mid-American Conference

• Irish teams are 52-17 (.754) all-time versus teams that now comprise the Mid-American Conference.

Now That's Something To Talk About

• Notre Dame's current 24-game home win streak current spans three seasons — the final two games played during the 2005-06 campaign, the entire 2006-07 season and four games in 2007-08. Here's a look at the dominance of the Irish during its present win streak:

	Notre Dame	<u>Opponents</u>
FG Percentage	684-1398 (.490)	555-1415 (.392)
3-FG Percentage	209-516 (.405)	151-441 (.342)
Points/Avg.	2,015 (83.6 ppg.)	1,517 (63.2 ppg.)
Margin of Victory	+498 points (+20.8)	

Notes: Notre Dame has shot .500 or better in 13 of 24 games

Notre Dame opponents have shot .500 or better in 3 of 24 games

19 wins by 10-plus points 11 win by 20-plus points 7 wins by 30-plus points 4 wins by 40-plus points 1 win by 50-plus points

Hot Stuff

· Since returning from the three games in the Virgin Islands where Notre Dame shot 33.9 percent against Baylor and 40.7 percent versus Georgia Tech in its final two games, Notre Dame has shot 119-244 (.488) from the field and 35-80 (.438) from threepoint range. Against Eastern Michigan last Saturday night, the Irish connected on 56.3 percent (25-52) from the field and 62.5 percent (10-16) from three-point range — both season bests.

Valuing The Basketball

 In its two wins over Colgate and Eastern Michigan, Notre Dame committed just eight and nine turnovers, respectively, marking the first time this season that the Irish had fewer than 10 turnovers in back-to-back contests. Two of the strengths of Notre Dame basketball teams under head coach Mike Brey have been distributing and taking

TONIGHT'S PROBABLE STARTING LINEUP

2007-08 Statistics

No.	Player	Pos	Ht.	Wt.	Yr.	PPG.	RPG	Notes
31	Rob Kurz	F	6-9	232	Sr.	12.9	6.9	Third-leading scorer and second-leading rebounder
44	Luke Harnagody	F	6-8	251	Jr.	17.5	8.9	19 points and career-high 14 rebounds vs. Kansas State
2	Tory Jackson	G	5-11	193	So.	6.9	4.0	12 points, 5 asists and two steals vs. Kansas State
23	Kyle McAlarney	G	6-0	196	Jr.	14.6	2.5	Scored Notre Dame's final nine points in Notre Dam's win over KSU
42	Ryan Ayers	G/F	6-8	210	Jr.	8.1	3.1	Fourth-leading scorer and netted double figures in two games

OFF THE BENCH

2007-08 Statistics

No.	Player	Pos	Ht.	Wt.	Yr.	PPG.	RPG	Notes
1	Tyrone Nash	G	6-8	220	Fr	8.0	2.3	Has played in three games
5	Tom Kopko	G	6-2	180	Fr.	0.0	1.0	First year walk-on
13	Ty Proffitt	G	6-4	206	Fr.	1.0	0.0	Missed the first four games with a groin injury
20	Jonathan Peoples	G	6-3	215	So.	3.4	2.0	Has played in all eight games and averaging 15.4 minutes per game
21	Tim Abromaitis	F	6-8	224	Fr.	1.3	1.0	Scored three points and grabbed three rebounds vs. Monmouth
33	Zach Hillesland	F	6-9	233	Jr.	6.3	5.9	Season-high nine rebounds versus Kansas State
34	Carleton Scott	F	6-7	198	Fr.			Has not played in a game this season
40	Luke Zeller	F/C	6-10	239	Jr.	5.9	2.4	Matched career-high with 14 points versus Colgate
41	Tim Andree	F	6-8	210	So.	1.0	0.0	Second-year walk-on; Father Tim played basketball at ND (1979-83)

2007-08 BIG EAST Preseason Coaches' Poll

	Pts.
1. Georgetown (8)	217
Louisville (8)	217
3. Marquette	191
4. Pittsburgh	170
5. Syracuse	153
6. Connecticut	149
7. Villanova	143
8. Providence	141
9. NOTRE DAME	122
10. West Virgnia	112
11. DePaul	79
12. Cincinnati	62
13. Seton Hall	56
14. St. John's	52
15. Rutgers	32
16. USF	23

First-place votes in parentheses



2007-08 Preseason All-BIG EAST Team

*Roy Hibbert, Georgetown
Jeff Adrien, Connecticut
Jonathan Wallace, Georgetown
David Padgett, Louisville
Terrence Williams, Louisville
Dominic James, Marquette
Jerel McNeal, Marquette
Geoff McDermott, Providence
Kentrell Gransberry, USF
Eric Devendorf, Syracuse
*Scottie Reynolds, Villanova
*unanimous

2007-08 Preseason All-BIG EAST Honorable Mention

Edgar Sosa, Louisville Levance Fields, Pittsburgh

2007-08 BIG EAST Players of the Year

Roy Hibbert, Georgetown

2006-07 Preseason BIG EAST Co-Rookies of the Year

Donte Green, Syracuse Jonny Flynn, Syracuse

care of the basketball. The Irish are averaging 18.8 assists per game and 13.1 turnovers for a 1.4 assists-to-turnover ratio.

McAlarney Named To BIG EAST Weekly Honor Roll

• **Kyle McAlarney** was one of four players named to the BIG EAST Weekly Honor Roll after averaging 20.3 points and 4.5 assists in wins over Colgate and Eastern Michigan. The junior guard also averaged a blistering 72.7 percent (16-22) from the field and 70.6 (12-17) from three-point range. He netted a career-high 25 points in Notre Dame's 94-63 win over Colgate as he finished 8-12 from the field and 7-10 from three-point range (the seven three-pointers matched a career best). In the 76-65 win over Eastern Michigan, McAlarney registered his third consecutive 20-plus point outing as he netted 21 points, hitting 8-10 shots from the field, including 5-7 from beyond the arc.

McAlarney Shines On The Big Stage

• Staten Island native **Kyle McAlarney** made his return to New York City and Madison Square Garden a happy one on Tuesday night as he led his Irish to a 68-59 victory over Kansas State. McAlarney finished with 18 points in the contest on 6-13 shooting from the field (2-5 from three-point range). He scored 14 points in the second, including nine straight in the final 2:10 of the contest. McAlarney nailed a three-pointer with 1:30 to play and converted four key free throws down the stretch.

Unstoppable Luke

• Luke Harangody leads the Irish in scoring and rebounding averaging 17.5 points and 8.9 rebounds. Harangody had a career outing in Notre Dame's 87-75 win against Youngstown State as he netted a personal best 25 points and grabbed 13 rebounds. Harangody was 12-17 from the field in addition to dishing off four assists in 27 minutes. In the last three games, the 6-8 forward has been unstoppable averaging 23.0 points and 10.7 boards. Harangody netted 20-plus points in three consecutive outings for the first time in his career against Baylor (22 points), Georgia Tech (22 points) and Youngstown State (25 points) and had back-to-back double-doubles for the first time in his career versus Yellow Jackets (22 points, 11 rebounds) and the Penguins. In the win over Eastern Michigan, he finished with 18 points and seven rebounds and then recorded his third double-double of the season with 19 points and a career-high 14 boards versus Kansas State.

Twenty Something

- Luke Harangody's string of three consecutive games with 20-plus points ended against Colgate when he finished with 11 points and seven rebounds in 19 minutes of action. Prior to that game, he had registered 20-plus points in three consecutive games Baylor (22), Georgia Tech (22) and Youngstown State (25) for the first time in his career.
- **Kyle McAlarney** also had a three-game 20-plus point outing streak of his own that came to end against Kansas State. McAlarney registered his first 20-point outing of the season against Youngstown State when he tallied 23 points (a then career best). He followed that up with another career-high outing for the second time in as many games when tallied 25 points versus Colgate. In the Eastern Michigan outing, McAlarney led the Irish for the second straight game with a 21-point outing.
- The last Irish player to score 20-plus points in three consecutive outings was Russell Carter during the 2006-07 campaign when he netted 27 against Alabama, 21 versus Elon and 28 against Portland.
- The last Irish player to net 20-plus points in four consecutive outings was Chris Thomas in 2003-04 (his junior year) versus Pittsburgh (23 points), Connecticut (31 points), Seton Hall (26 points) and Syracuse (25 points).

McAlarney Finds The Range



2007-08 Notre Dame Men's Basketball Teleconferences

10:00 a.m. (EST) Phone Number: (317) 263-8800 Passcode: 401575

Thursday, December 20, 2007 Thursday, December 27, 2007 Wednesday, January 2, 2008 Thursday, January 10, 2008 Thursday, January 24, 2008 Tuesday, January 29, 2008 Thursday, February 7, 2008 Wednesday, February 20, 2008 Tuesday, February 26, 2008 Tuesday, March 4, 2008

2007-08 BIG EAST Teleconferences

Call: (913) 381-5533

Jan. 10, Jan. 24, Feb. 7 and Feb. 21

11:00 a.m. Tom Crean (Marquette)

11:08 a.m. Bob Huggins
(West Virginia)

11:16 a.m. Stan Heath (South Florida)

11:24 a.m. Jim Clahoun (Connecticut)

11:32 a.m. Norm Roberts (St. John's)

11:40 a.m. Tim Welch (Providence)

(Seton Hall)

11:48 a.m.

11:56 a.m. Rick Pitino (Louisville)

Jan. 17, Jan. 31, Feb. 14 and Feb. 28

Bobby Gonzalez

11:00 a.m. Jay Wright (Villanova)
11:08 a.m. Mike Brey (Notre Dame)

11:16 a.m. Jerry Wainwright (DePaul)

11:24 a.m. John Thompson, III

(Georgetown)

11:32 a.m. Mick Cronin (Cincinnati)11:40 a.m. Jamie Dixon (Cincinnati)11:48 a.m. Jim Boeheim (Syracuse)

11:56 a.m. Fred Hill (Rutgers)

• Since returning from St. Thomas, USVI, no Irish player is playing better than **Kyle McAlarney**. In the last four games, the Irish junior guard is averaging 21.8 points (87 points) and 3.5 assists. He has shot 28-48 (.583) percent from the field and 19-32 (.594) from three-point range. In back-to-back wins over Youngstown State and Colgate, McAlarney recorded back-to-back career-highs. In the 87-75 victory over the Penguins, he connected on 6-13 shots from the field and was 5-10 from three-points en route to a then personal best 23-point performance. He followed that up with a career-high 25-point effort against Colgate in the 94-63 win as he connected on 8-12 shots from the field and was 7-10 from three-point range and then was 8-10 from the field and 5-7 from beyond the stripe in the victory over Eastern Michigan. His current four-game double-figure scoring streak is the longest of his career.

Prior to these two contests, McAlarney was just 9-31 (.290) from the field and 5-17 (.294) from three-point range in Notre Dame's three games at the Paradise Jam.

One Is A Lonely Number

• Rob Kurz is the lone senior among the 14 players on this year's Irish roster. The last time Notre Dame had only one senior on the roster was during the 1983-84 when Cecil Rucker was the only senior member of that team that consisted of four juniors, five sophomores and three freshmen. The 1988-89 Irish squad featured no seniors on that team and was comprised of five juniors, two sophomores and five freshmen.

Elite Company

• Notre Dame joined an elite group last year when it registered its 1,600th win against Providence on February 15, 2007. In its 103rd season, Notre Dame has 1,610 victories. Only 12 other schools have reached the mark: Kentucky, North Carolina, Kansas, Duke, Syracuse, Temple, St. John's, Pennsylvania, Indiana, Utah and UCLA.

Eight Straight Postseason Appearances

• Notre Dame's appearance in last year's NCAA tournament field marks the fourth NCAA berth for the Irish in seven years. Since 2000, Notre Dame has appeared in either the NCAA or NIT tournaments each of the last eight years. The Irish played in the 2000 NIT and then earned consecutive NCAA tournament berths — 2001, '02, '03 — followed by NIT appearances in '04, '05 and '06. This current postseason streak matches the longest stretch since making eight straight from 1983-90 (NIT in 1983 and '84 and NCAA from 1985-90).

Four 20-Win Seasons Under His Belt

• Notre Dame's 24-8 campaign a year ago marked the fourth time in seven seasons under head coach Mike Brey that the Irish won 20-plus games. The 24 wins also equaled the most for Notre Dame during the Brey era. Notre Dame's 20-win campaigns under Brey have been in 2000-01 (20-10), 2001-02 (22-11) and 2002-03 (24-10). In the 102-year history of the program, Notre Dame teams have won 20 or more games on 31 occasions.

"D" The Key Against Monmouth

• En route to its 76-33 victory over Monmouth on November 16, Notre Dame held the Hawks without a point in the final 10:31 of the contest and outscored Monmouth 23-0 down the stretch. In fact, the Irish held the Hawks to just eight points in the second half and just 11 points overall in the final 24:52 of the contest. Notre Dame also limited Monmouth to just nine field goal attempts (all misses) in the final 8:17 of the game.

Monmouth Notables

- The 33 points allowed by Notre Dame were the fewest ever under head coach Mike Brey and the eight points in the second half were the fewest ever by an Irish team in a half since the inception of the three-point shot.
 - The 33 points allowed were also the fewest given up by a Notre Dame team since



Notre Dame's Records in 2007-08 when ...

Played at the Joyce Center	.4-0
Played on the road	.0-0
Played at a neutral site	.2-2
BIG EAST Conference record (all games)	.0-0
Non-Conference record	.6-2
Leading at halftime	.6-2
Trailing at halftime	
Tied at halftime	
Playing an overtime game	
Shoots .500 or better	
Shoots .500 or less	
Opponent shoots .500 or less	
Shoots better than opponent	
Shoots worse than opponent	
Shoots same as opponent	
Makes more free throws than opponent	
Makes less free throws than opponent	
Same number of free throws	
Outrebounds opponents	
Outrebounded by opponents	
Has more turnovers than opponent	
Has fewer turnovers than opponent	
Had same number of turnovers	
Bench outscores opponent's bench	
Outscored by opponent's bench	
Bench points are the same	
Plays a ranked opponent	
Makes 10 or more three-pointers	
No Notre Dame player fouls out	
One Notre Dame player fouls out	
Two or more Notre Dame players foul out	
Wears White Uniforms	.6-2
Wears Blue Uniforms	
Wears Gold Uniforms	.0-0
Wears Black Uniforms	
Plays in an In-Season Tournament	
Plays on Television	.0-2
Plays in November	.4-2
Plays in December	.2-0
Plays in January	.0-0
Plays in February	.0-0
Plays in March	
Plays in Day Games.	.0-0
Plays in Night Games.	
Plays on Sundays	
Plays on Mondays	
Plays on Tuesdays	
Plays on Wednesdays	
Plays on Thursdays	
Plays on Fridays	
Plays on Saturdays	
Final Margin is 5 points or less	
Final Margin is 6-10 points	
Final Margin is 11-20 points	
Final Margin is more than 20 points	
Has a player score 20-plus points	
Has a player score 30-plus points	
Scores 59 points or less	
Scores 60-69 points	
Scores 70-79 points	
Scoring 80-89 points	
Scoring 90-plus points	
OOOTHING JU-plub pullito	. 1-0

January 4, 1950 in a 54-33 win at home against Butler. It also marked the fewest points scored by an Irish opponent in a road or neutral site game since Kentucky's 34-28 win over the Irish on December 29, 1981 in Louisville, Ky.

• The 43-point margin of victory was the matched the seventh-highest for an Irish team under Mike Brey.

Defense Shines In First Two Games ...

• While offense has always been a staple under head coach Mike Brey, Notre Dame's defense keyed Notre Dame's first two wins. The Irish allowed just 41.5 points per game and held opponents to 27.2 percent shooting from the field and 20.5 percent from three-point range. Notre Dame owned a +19.5 advantage on the boards and outscored its first two opponents a combined 82-35 in the second half.

But Defense Struggles Against Baylor And Georgia Tech

• In Notre Dame's last two outings, which resulted in losses to Baylor and Georgia Tech, the Irish allowed 138 points (69.0 ppg.) and allowed the Bears and Yellow Jackets to shoot a combined 51-115 (.443) from the field and 18-39 (.462) from three-point range. The Irish also were outrebounded in both contests.

Irish Offense Struggled Against Bears and Yellow Jackets

- Notre Dame struggled on offense in its two losses versus Baylor and Georgia Tech. Against the Yellow Jackets, the Irish were just 20-59 from the field (.339) and connected on just 7-19 (.368) from three-point range. In the second half, Notre Dame was only 8-28 from the field (.286).
- In the loss to Georgia Tech, the Irish hit on 40.7 percent of its shots (22-54) and were only 5-16 (.313) from three-point range.
- Notre Dame averaged just 12.0 assists in the two games and turned the ball over 29 times (14.5).

Lost Leads Down The Stretch

- In its first two wins of the season, Notre Dame never trailed in either contest. In fact, the Irish have only trailed 6:40 of a possible 320 minutes this season.
- Against Baylor, the Irish led by as many as 14 points in the first half after jumping out to a 8-0 lead. The Bears took their first lead (61-60) of the contest with 3:15 remaining in the contest. It also marked the first time Notre Dame had trailed in a game all season long. The Irish regained the lead briefly at 62-61 with 1:33 left on the clock before the Bears closed the game with a 7-2 run to close the game.
- In the loss to Georgia Tech, the Yellow Jackets grabbed a four-point lead early on, but Notre Dame's basket at the 16:54 mark would give the Irish the advantage until the final two seconds of the contest. The Yellow Jackets trailed by nine (62-53) with 5:11 to play before outscoring Notre Dame 17-7 down the stretch.
- In Notre Dame's win over Youngstown State, the Irish led by 25 with 11:41 left in the game, but were outscored 31-18 in the final 11-plus minutes of the contest before holding on for the 87-75 victory.

Quietly Goes About His Business

• Perhaps no player in the Irish lineup is as steady as **Rob Kurz**. The senior forward is the team's third-leading scorer and second-leading rebounder and has scored in double figures in all but three contests. He has recorded two double-doubles and had a season-high 20-point performance against Colgate on 7-10 shooting from the field. In addition, he grabbed 10 boards. Kurz is shooting 52.4 percent (33-63) from the field and 43.8 (7-16) from three-point range.

Gody A Force





Notre Dame 2007-08 Men's Basketball

Miscellaneous Irish Stats...

Career Games In Double Figures: Rob Kurz31
Luke Harangody29 Kyle McAlarney16
Tory Jackson11
Zach Hillesland
Ryan Ayers
Career Games With 20-Plus Points: Luke Harangody6
Rob Kurz4 Kyle McAlarney4
Tory Jackson2
Career Games With 10-Plus Rebounds: Rob Kurz15
Luke Harangody9
Zach Hillesland3
Career Games With 10-Plus Assists: Tory Jackson1
Career Double-Doubles: Rob Kurz13
Luke Harangody9
Zach Hillesland
Rob Kurz
Scoring
Blocks
Steals
Luke Zeller
Rebounds
Steals 2
Kyle McAlarney Assists
Scoring4
Steals 9
Ryan Ayers Steals5
Blocks
Rebounds1 Zach Hillesland
Rebounds5
Blocks 6 Steals 3
Luke Harangody
Scoring
Steals7
Blocks 7 Steals 2
Tory Jackson
Assists 23 Steals 21
Rebounds
Jonathan Peoples Steals2
Tyrone Nash
Steals 1 Blocks 1
Tim Abromaitis Blocks1

• Seven games into the 2007-08 campaign, **Luke Harangody** is averaging a team-leading 17.5 points and 8.9 rebounds (both career bests). He has scored in double figures in seven of eight contests. He also is shooting 55.5 percent (61-110) from the field. Harangody recorded his first double-double of the season against the Yellow Jackets when he finished with 22 points and 11 rebounds and then followed that up with 25 points and 13 rebounds against Youngstown State. He registered his third double-double of the season against Kansas State as he finished with 19 points and a personal best 14 boards.

Zach Attack Off The Bench

• As he was a year ago, junior forward **Zach Hillesland** has been a spark for the Irish off the bench. He is averaging 6.9 points and 5.9 rebounds and has scored in double figures in two games and grabbed five or more rebounds in all eght games. He recorded back-to-back double-figure scoring outings for the first time in his career against Georgia Tech (12 points) and Youngstown State (10 points). He had a season-high nine boards in the win over Kansas State. Hillesland is shooting 47.4 percent (18-38) from the field.

'AYERS' Ball

• Junior **Ryan Ayers** is off to the best start in his career shooting 45.1 percent from the field (23-51) and 53.3 percent (16-30) from three-point range. His 8.1 points per game also marks a career best. Last year, he began the season 0-12 from the field before hitting his first field goal in the sixth game of the year. Heading into this season, he owned a 38.5 career field goal percentage and 37.5 percent mark from three-point range. Ayers netted a career-high 13 points against Monmouth.

Zeller Matches Career High Against Colgate

• Luke Zeller is coming off his second double-figure scoring outing of the season and the sixth of his career in Notre Dame's win over Colgate. He matched his career-high with 14 points as he finished 5-8 from the field and 4-5 from three-point range in 16 minutes off the bench. In addition, Zeller grabbed four rebounds in the contest. He is averaging 6.3 points and 2.7 rebounds this season.

Home Cookin'

- Notre Dame's 18-0 record at home last season marked just the third time since the opening of the Joyce Center in 1968-69 that an Irish team finished undefeated at home during the regular season. It also marked the most wins ever for a Notre Dame team in a single season. Only two other Notre Dame squads ever completed a season undefeated at home the 1973-74 and 1985-86 squads both finished their campaigns with identical 15-0 records. The Irish were the only BIG EAST team to finish the season undefeated at home. Dating back to 2005-06 campaign, Notre Dame has won 24 consecutive games at home following the win over Eastern Michigan one week ago an active streak that is fourth among all Division I teams and matches the longest in school history as well as the longest during Mike Brey's tenure.
- Notre Dame's current streak dates back to the final two games of the 2005-06 campaign as Irish defeated DePaul (66-61) in the regular-season finale and Vanderbilt (79-69) in the first round of the NIT. Notre Dame's last loss at home was an 80-72 setback to Marquette on February 25, 2006.

Current NCAA Division I Home Court Win Streaks:

1. Memphis	36	Indiana	22
2. BYU	34	7. Louisiana-Monroe	15
3. Wisconsin	28	8. Akron	13
4. NOTRE DAME	24		
5. Tennessee	22		

Joyce Center Streakin'

· Notre Dame tied the Joyce Center home win streak mark on Saturday night with its



Free-Throw Shooting in Final Five Minutes and Overtime:

Tim Andree	0-0 (.000)
Tim Abromaitis	1-1 (1.000)
Ryan Ayers	
Luke Harangody	0-0 (.000)
Zach Hillesland	0-1 (.000)
Tory Jackson	
Rob Kurz	10-11 (.909)
Tom Kopko	0-1 (.000)
Kyle McAlarney	5-6 (.500)
Tyrone Nash	
Jonathan Peoples	2-2 (1.000)
Ty Proffitt	0-0 (.000)
Carleton Scott	
Luke Zeller	0-0 (.000)
Total	20-28 (.714)
Opponents	12-14 (.857)

Irish On The Road Under Brey

	<u>Away</u>	<u>Neutral</u>	Overall
2007-08	0-0	2-2	3-2
2006-07	3-5	3-3	6-8
2005-06	4-7	0-2	4-9
2004-05	4-6	0-1	4-7
2003-04	6-5	2-1	8-6
2002-03	4-5	6-3	10-8
2001-02	8-4	5-3	13-7
2000-01	6-4	2-2	8-6
Totals	35-36	20-17	55-53
	(.492)	(.541)	(.509)

Live on UND.Com

During the 2007-08 basketball campaign, 10 men's basketball home games (exhibition and non-conference) will be televised live and free of charge on the school's official athletics web site through its Fighting Irish All-Access multimedia package. Each broadcast will originate from the Joyce Center with the video supplemented by the live radio feed from the Notre Dame Radio Network.

Remaining Games scheduled for und.com:

Dec. 8	Northern Illinois	7:00 p.m.
Dec. 22	San Francisco	4:00 p.m.
Dec. 29	Brown	7:00 p.m
Dec. 31	North Florida	1:00 p.m.

win over Eastern Michigan. The current 24-game win streak is the second-longest streak at the Joyce Center and longest during the Mike Brey era. Here's a look at the Joyce Center streaks:

- **24** Began with a 94-68 win over Xavier on 2/3/73 and ended with a 94-84 loss to Indiana on 12/11/74
 - 24 Began with a 66-61 win over DePaul on 3/4/06 (current streak)
- **22** Began with an 88-68 win over Pittsburgh on 1/26/77 and ended with a 69-68 overtime loss to DePaul on 2/12/78
- 16 Began with a 92-70 win over Fairfield on 12/9/82 and ended with a 51-47 loss to UCLA on 12/3/83
- **16** Began with an 89-76 win over West Virginia on 2/20/02 and ended with a 87-79 loss to Connecticut on 2/24/03.

What A Difference A Year Makes

• With its 11-5 record in BIG EAST play last season, Notre Dame's win total was five more than the 2005-06 team which finished with a 6-10 conference mark after beginning league play 1-8. Notre Dame's 24 wins also were eight more its total of 16 the previous season.

Irish Roll Under Brey In November

• Irish teams have traditionally played well under Irish head coach Mike Brey. Notre Dame completed the month of November in 2006 with a 5-1 record. The Irish are 30-5 (.857) all-time in games played during the month of November. The five November losses have been to Creighton 80-75 in the championship game of the Guardians Classic on Nov. 26, 2002; to North Carolina State (61-48) at the John R. Wooden Tradition at Conseco Fieldhouse in Indianapolis on Nov. 26, 2005; against Butler (71-69) on Nov. 13, 2006 in the first round of the NIT Season Tip-Off; and to Baylor (68-64) and Georgia Tech (70-69) this season. This is the first season that an Irish team has lost more than one game during the month of November under Brey.

The Irish All-Time

• The 2007-08 men's basketball campaign marks the 103rd season of basketball and 13th as a member of the BIG EAST Conference. In 102-plus seasons, Irish teams have posted a 1611-887 record for a .645 winning percentage. In BIG EAST play, Notre Dame owns a 101-99 (.505) record all-time in conference regular-season play.

Always In It

• Since the 2005-06 campaign, Notre Dame's 24 losses have been by a combined 121 points for an average of 5.0 points per game. The 14 setbacks in '05-'06 were by a total of 59 points (4.2 points). The only double-digit loss was to North Carolina State (61-47). The Irish suffered 10 BIG EAST losses during the regular season and those were by a combined 35 points (3.5).

Putting Up The Points And Winning Impressively

• Notre Dame averaged 81.0 points per game last season, the best points per game average ever under Mike Brey. With its 82 points against Long Island in the season opener, the Irish proved once again that they can score points. Ten of the 24 victories a year ago were by 24 or more points, while six of those games were by 30 points or better.

Keeping It Close

• In the 80 losses suffered by Irish teams in Mike Brey's seven seasons, only 19 have been by 10 or more points and have been by a combined 520 for an average of 6.5 points per game. Notre Dame's 18-point loss (66-48) to Georgetown in 2006-07 was the largest ever for an Irish team under Brey.

18-Game BIG EAST Slate



2007-08 BIG EAST STANDINGS

(through games of Dec. 6)

Overall Record 8-0	BIG EAST Record 0-0
6-0	0-0
7-1	0-0
6-1	0-0
6-1	0-0
5-1	0-0
5-1	0-0
4-1	0-0
6-2	0-0
6-2	0-0
6-2	0-0
6-2	0-0
6-3	0-0
5-3	0-0
4-3	0-0
2-2	0-0
	Record 8-0 6-0 7-1 6-1 6-1 5-1 5-1 4-1 6-2 6-2 6-2 6-2 6-3 5-3 4-3

Players of the Week

Nov. 19 - Sam Young (PU) Nov. 26 - Brian Laing (SHU) Dec. 3 - Draelon Burns (DU)

Rookies of the Week

Nov. 19 - Donte Green (SU) Nov. 19 - Donte Green (SU)

Notre Dame Weekly Honor Roll Honorees

Luke Harangody (Nov. 26) Kyle McAlarney (Dec. 3)

Northern Illinois Series Record Notre Dame leads 2-1

Home: 2-1, Away: 0-0, Neutral: 0-0

<u>Date</u>	Site	Result	<u>Score</u>
12-10-69	Notre Dame, IN	W	101-92
12-12-81	Notre Dame, IN	L	65-70
11-24-03	Notre Dame, IN	W	74-65

Scoring	Total	Average
Notre Dame	240	80.0
Northern Illinois	227	75.7

Current Win Streak: Notre Dame, 1 game

Brey vs. Northern Illinois: 1-0

ND Biggest Win: 9 (101-92 on 12-10-69 and 74-65

on 11-24-03)

Northern Illinois Biggest Win: 5 (70-65 on 12-12-

81)

ND Biggest Win Streak: 1 (1969 and 2003) Northern Illinois Biggest Win Streak: 1 (1981) Prior to Brey's arrival at Notre Dame, Irish teams had a 35-53 (.398) regular-season record since joining the league in 1995-96.

278 And Counting

• Heading into tonight's game against Northern Illinois, Notre Dame has hit at least one three-pointer in 278 straight games, a mark that dates back to the 1998-99 campaign. The last time an Irish team failed to hit a three-pointer was a 101-70 loss to Connecticut at the Hartford Civic Center on Jan. 12, 1999 as Notre Dame finished 0-7 from beyond the arc in the game. The 2005-06 Irish squad set the single-season record with 288 three-pointers and fell just one field goal short of that mark (287) in 2006-07.

Home Sweet Home

• Since the inaugural season in 1968-69 at the Joyce Center, Notre Dame owns a 478-141 record all-time for a .772 winning percentage. The Irish are 93-27 (.775) at the Joyce Center during Mike Brey's seven-plus seasons, and since the 1996-97 campaign, they own a 140-43 mark for a .765 winning percentage. Notre Dame's 18 wins at home last season marked the ninth time in 10 years that the Irish won 10 or more home games. The Irish played their 600th game at the Joyce Center on Nov. 27, 2006 versus Lehigh.

Over The Century Mark

 Notre Dame topped the 100-point mark twice during the 2006-07 campaign and eight times under Irish head coach Mike Brey.

Road Warriors

• In Mike Brey's seven-plus seasons, his Irish teams have compiled a road record of 55-53 (.509) that includes a 35-36 (.492) in true road games and a 20-17 mark (.541) in neutral site contests.

Team Basketball

• Under Irish head coach Mike Brey, Notre Dame always has done a good job of distributing the basketball and shown great unselfishness as a team. That was again evident against Long Island in the season opener when the Irish dished off 28 assists on 35 baskets (a 0.8 assists-to-basket ratio). Notre Dame also enjoyed a strong assist-to-basket ratio against Youngstown State with 24 assists credited to 32 baskets and against Colgate (25 assists on 32 baskets). Through eight games, the Irish are averaging 18.8 assists per game and have dished off 150 assists on 225 baskets for a .67 assist-to-basket ratio.

Zeller Down Under

• For the second straight summer in 2007, forward **Luke Zeller** played with Athletes In Action, joining them this year for an eight-game Australian tour. During the exhibition tour, he averaged 11.3 points and 6.6 rebounds and scored in double figures in five of those contests. The previous year, he traveled to Taipei City, Taiwan and was a member of the AIA squad that captured the gold medal at the 2006 William Jones Cup.

A BIG EAST Family

• The Kurz family name is family in BIG EAST circles this season. **Rob Kurz'** younger Laura is a member of the Villanova women's basketball team. She played for two years 2004-06 at Duke before tranferring to Villanova. After sitting out last season, the junior forward is posting identical numbers as her older brother Rob. Rob is currently the third-leading scorer for the Irish (13.9 ppg.) and second-leading rebounder (7.4), while Laura is the Wildcats' second-leading scorer (13.9 ppg.) and top rebounder (7.4).





The Joyce Center Renovation

On October 6, 2006, plans for the renovation of the Joyce Center arena — home to Notre Dame basketball — were announced and are scheduled to begin in September 2008.

The University has selected the architects for the project, and they currently are in the process of completing final design plans.

The first phase of the project, to begin next September, involves construction of a new three-story structure at the south end of the arena. That structure will include a new two-story lobby, the Notre Dame ticket operations (approximately 4,500 square feet) and a varsity shop to sell apparel and souvenirs (approximately 3,000 square feet), in addition to a new club seating and hospitality area.

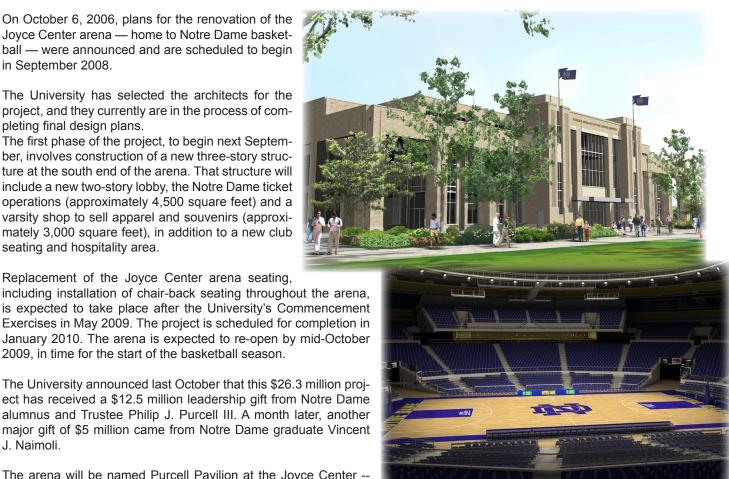
Replacement of the Joyce Center arena seating, including installation of chair-back seating throughout the arena.

is expected to take place after the University's Commencement Exercises in May 2009. The project is scheduled for completion in January 2010. The arena is expected to re-open by mid-October 2009, in time for the start of the basketball season.

The University announced last October that this \$26.3 million project has received a \$12.5 million leadership gift from Notre Dame alumnus and Trustee Philip J. Purcell III. A month later, another

J. Naimoli.

The arena will be named Purcell Pavilion at the Joyce Center -and the new club/hospitality area and two outdoor patios will be named for the Naimoli family.



A New Addition To The Irish Basketball Family

 Assistant coach Rod Balanis and his wife Liz welcomed their second son, Lukas Lowell, into their family on Tues., November 27 at 11:43 a.m. joining older brother Andrew George (now two years old). The baby was delivered just over 14 hours after the Irish had beaten Colgate 94-63 on Monday night.

Paradise Jam Recap

- Notre Dame finished fifth at the Paradise Jam in the eight-team field and Luke Harangody was named to the all-tournament team after averaging 17.3 points and 8.0 rebounds.
- The Irish opened up tournament play with an impressive 76-33 victory over Monmouth as Notre Dame shot 50.9 percent from the field and limited the Hawks to just 26.5 percent (13-49). Notre Dame also held a 46-18 advantage on the boards. Rob Kurz led all scorers with 15 points, while Kyle McAlarney and Ryan Ayers each added 13. Ayers' 13 points marked a career-high as he connected on 5-6 shots from the field and was 3-4 from three-point range.
- Luke Harangody scored a game-high and matched his career-high with a 22-point effort against Baylor as he finished 9-14 from the field and grabbed eight rebounds. The only other Irish player in double figures was **Rob Kurz** as he finished with 13 points and five rebounds. Notre Dame shot just 28.6 percent in the second half and 33.9 percent for the contest, while the Bears connected on 41.4 percent.
- Notre Dame led for all but the first three minutes of the game and the final two seconds when Georgia Tech's three-pointer lifted the Yellow Jackets to the win. Luke Harangody notched the fifth 20-plus point outing of his career and matched a his personal best for the second time in as many nights as he finished with 22 points and 11 rebounds. Harangody was one of four Irish players in double figures. Rob Kurz finished with 15 points and grabbed five rebounds, while **Zach Hillesland** added 12 points and **Tory Jackson** finished with 10 points as he netted double figures for the first time in four outings. Notre Dame shot 40.7 percent from the field, but allowed Georgia Tech to connect on 47.4 percent for the game and 58.8 percent (10-17) from three-point range.







Head Coach Mike Brey 2007 BIG EAST Coach of the Year

8th season at Notre Dame • 148-80 (.649) 13th season as a head coach • 246-132 (.651)

- · Named the 17th head coach at the University of Notre Dame on July 14, 2000
- A 21-year veteran of the college ranks...
 - University of Notre Dame (head coach) 2000-07 (seven seasons)
 - University of Delaware (head coach) 1995-2000 (five seasons)
 - Duke University (assistant coach) 1987-95 (eight seasons)

	<u>Overall</u>	BIG EAST (regular season)
2000-01	20-10	11-5 (1st place-West Division)
2001-02	22-11	10-6 (2nd place-West Division)
2002-03	24-10	10-6 (t3rd place-West Division)
2003-04	19-13	9-7 (7th place)
2004-05	17-12	9-7 (6th place)
2005-06	16-14	6-10 (t11th place)
2006-07	24-8	11-5 (4th place)
2007-08	6-2	0-0
	148-80 (.649)	66-46 (.589)

- · Has guided six of his 12 teams to NCAA tournament play; 10 of those teams have advanced to the postseason (four NIT appearances)
- In his first season, led Notre Dame to the 2000-01 BIG EAST West Division championship (its first league regular-season title in school history). In 2002-03, guided the Irish to their first Sweet 16 appearance since 1987
- · He is only coach in the program's history to lead his teams to three consecutive 20-win seasons and three straight NCAA tournament appearances in his first three seasons
- Spent eight years as an assistant coach under Mike Krzyzewski at Duke and during that time the Blue Devils advanced to the Final Four six times and won national championships in both 1991 and '92. While there, Duke compiled a 216-65 record
- · Played at DeMatha High School under legendary coach Morgan Wootten and graduated from there in 1977. Also served as an assistant coach for Wootten from 1982-87
- · Received DeMatha High School's Distinguished Alumnus Award in October 2003
- · Awarded an honorary monogram by the Notre Dame Monogram Club in December of 2006 and inducted in University of Delaware Athletic Hall of Fame in November of 2007

- Recipient of 2003 Coaches vs. Cancer Champion Award in recognition of his fund-raising efforts for the Coaches vs. Cancer Program and a member of the CVC National Council
- Along with wife Tish received the Distinguised Service Award and the 2007 March of Dimes Franklin D. Roosvelt Award in 2,000. The couple has raised more than \$1 million for the South Bend/Michiana area.

Mike Brey vs. Ranked Opponents:

Overall: 21-43 at Notre Dame: 21-37

(2006-07: 4-2; 2005-06: 1-7; 2004-05: 2-5; 2003-04: 2-8; 2002-03: 5-6;

2001-02: 3-6; 2000-01: 4-3)

at Delaware: 0-6

Mike Brey in Overtime Games at Notre Dame:

Overall: 3-5	
at Georgetown (2/9/02)	116-111 (4 OT)
at Boston College (1/25/03)	101-96
vs. Georgetown (2/1/03)	93-92 (2OT)
at Pittsburgh (1/4/06)	97-100 (2OT)
vs. Georgetown (1/24/06)	82-85 (2OT)
at Louisville (2/4/06)	86-89
at Connecticut (2/21/06)	
at Michigan (3/20/06)	

Mike Brey Among BIG EAST's Best

Since his arrival, Mike Brey has compiled a 69-53 (.566) record in BIG EAST games (66-46 in regular season and 3-7 in tournament contests). Here's how the Irish coach ranks against some of the BIG EAST's best (both past and present)....

Jim Calhoun (UConn: 1986-)	254-141 (.643)
Mick Cronin (UC: 2006-	2-14 (.125)
Jerry Wainwright (DU: 2005-)	14-19 (.424)
John Thompson (GU: 1979-99)	231-123 (.653)
John Thompson III (GU: 2004-)	37-19 (.661)
Rick Pitino (PC: 1985-87 and UL (2005-)	55-50 (.523)
Paul Evans (UP: 1986-94)	76-70 (.524)
Ben Howland (UP: 1999-03)	46-29 (.613)
Jamie Dixon (UP: 2003-)	52-23 (.693)
Tom Crean (MU: 2005-)	21-14 (.600)
Pete Gillen (PC: 1994-98)	38-43 (.469)
Tim Welsh (PC: 1998-)	66-88 (.452)
Fred Hill (RU: 2006-)	3-13 (.188)
Lou Carnesecca (SJU: 1979-92)	139-80 (.635)
Mike Jarvis (SJU: 1998-03)	57-36 (.613)
Norm Roberts (2004-)	15-34 (.306)
P.J. Carlesimo (SH: 1982-94)	90-130 (.409)
Tommy Amaker (SH: 1997-01)	35-39 (.473)
Louis Orr (SH: 2001-06)	39-47 (.453)
Bobby Gonzalez (SH: 2000-	4-12 (.250)
Robert McCullum (USF: 2005-)	4-28 (.125)
Jim Boeheim (SU: 1979-)	333-181 (.648)
Rollie Massimino (VU: 1979-92)	123-92 (.572)
Steve Lappas (VU: 1992-01)	96-79 (.559)
Jay Wright (VU: 2001-)	61-47 (.565)
John Beilien (WVU: 2002-)	40-44 (.476)
Gale Catlett (WVU: 1995-02)	49-78 (.386)





Notre Dame Under Brey ...

•		
	Overall	2007-08
Overall	148-80 (.649)	6-2 (.750)
At Home	93-27 (.775)	4-0 (1.000)
On the Road	35-36 (.493)	0-0 (.000)
Neutral Site	20-17 (.541)	2-2 (.500)
vs. BIG EAST (all games)	68-53 (.561)	0-0 (.000)
BIG EAST GAMES (regular season)	66-46 (.589)	0-0 (.000)
Home	40-16 (.714)	0-0 (.000)
Road	26-30 (.464)	0-0 (.000)
Non-Conference Teams (regular season)	72-20 (.783)	6-2 (.750)
Home	52-9 (.852)	4-0 (1.000)
Road	8-5 (.615)	0-0 (.000)
Neutral	12-6 (.667)	1-2 (.333)
Notre Dame Shoots 50% or better	58-2 (.967)	4-0 (1.000)
Notre Dame Shoots less than 50%	90-78 (.536)	1-2 (500)
Hold opponent to less than 50%	129-61 (.679)	6-2 (.750)
Hold opponent to less than 40%	83-10 (.892)	3-0 (1.000)
Outrebounds opponent	85-28 (.752)	6-0 (1.000)
Plays an overtime game	3-5 (.375)	0-0 (.000)
Plays a ranked opponent	21-37 (.362)	0-0 (.000)
Plays in November	30-5 (.857)	4-2(.667)
Plays in December	40-10 (.800)	2-0 (1.000)
Plays in January	31-26 (.544)	0-0 (.000)
Plays in February	29-21 (.580)	0-0 (.000)
Plays in March	18-18 (.500)	0-0 (.000)
Scores 50 points or less	0-3 (.000)	0-0 (.000)
Scores 50+ points	145-76 (.656)	6-2(.750)
Scores 60+ points	140-63 (.690)	6-2 (.750)
Scores 70+ points	118-38 (.756)	5-0 (1.000)
Scores 80+ points	72-12 (.857)	3-0 (1.000)
Scores 90+ points	32-1 (.970)	1-0 (1.000)
Scores 100+ points	8-0 (1.000)	0-0 (.000)
Season openers	8-0 (1.000)	1-0 (1.000)
Season openers at the Joyce Center	8-0 (1.000)	1-0 (1.000)
Record in first home game	8-0 (1.000)	1-0 (1.000)
Records in first road game (includes neutral)	4-4 (.500)	1-0 (1 .000)
Records in BIG EAST openers at home	2-1 (.667)	0-0 (.000)
Records in BIG EAST openers on the road	1-3 (.250)	0-0 (.000)
Best Record	24-8 (.750) (2006-07)	
Worst Record	16-14 (.533) (2005-06)	
Most BIG EAST wins in a season	12 (2000-01)	
(regular season and tournament)		
Most BIG EAST losses in a season	11 (2005-06)	
Longest home winning streak	24 (2006-07)	
Longest road winning streak (includes neutral) 5 (2000-01)	
Longest home losing streak	3 (2001-02)	
Longest road losing streak (includes neutral)	5 (2005-06)	

Irish Record Under Brey In Games Decided By

1 point	9-8
2 points	4-7
3 points	
4 points	
5 points	
6 points	7-3
7 points	
8 points	
9 points	
10 points	6-4
11-15 points	33-12
16-20 points	16-3
21-30 points	17-0
31-40 points	14-0
41-50 points	9-0
50+points	0-0
Total	147-80

Winning BIG EAST Regular Seasons Since 2000-01

Team	# of Winning Seasons	NCAA Bids
NOTRE DAME	6	4
Pittsburgh	6	6
Syracuse	6	5
Connecticut	5	5
*Marquette	5	4
*Cincinnati	5	5
Georgetown	4	3
*Louisville	4	4
Villanova	3	3
Seton Hall	3	2
Providence	2	2
*DePaul	2	1
West Virginia	2	1
St. John's	1	1
*USF	1	0
Rutgers	0	0

^{*} includes years in Conference USA

10-Win BIG EAST Regular Seasons Since 2000-01

Team	# of Winning Seasons
Pittsburgh	6
Syracuse	5
Connecticut	5
NOTRE DAME	4
Georgetown	3
*Marquette	2
Villanova	2
Providence	2
Seton Hall	2
Louisville	1
West Virginia	1

^{*} joined BIG EAST in 2005-06





Notre Dame Highs and Lows Under Mike Brey

Notre Dame – Team Game High	(1st Half)
	24 vs. IPFW (11/10/06)*
i leid Goals Made	24 vs. Syracuse (1/30/07)
Field Cools Attempted	
rieid Goals Attempted	
Field Cool Developtors	43 vs. Syracuse (11/30/07) 67.7% (21-31) vs. Pittsburgh (1/30/02)*
rield Goal Percentage	67.7% (21-31) VS. PITISDURGN (1/30/02)"
3 PT Fleid Goals Made	
0.55.51.10.1.10.1.11	10 vs. Rider (12/28/06) * 21 vs. Rider (12/28/06)*
3 PT Field Goals Attempted	21 vs. Rider (12/28/06)*
	80.0% (8-10) vs. Eastern Michigan (12/1/07)*
	11 vs. Connecticut (2/9/04)*
	17 vs. Columbia (12/23/05)*
Free Throw Percentage	100.0% on four occasions
Total Rebounds	27 vs. Army (12/19/04)*
Offensive Rebounds	14 vs. Army (12/19/04)*
	14 vs. Providence (2/19/05)
Defensive Rebounds	
Assists	19 vs. Canisius (12/19/00)*
Steals	
1 Ouis	11 vs. vilialiova (1/0/05)
Notre Dame – Team Game High	(2nd Half)
	24 vs. Pittsburgh (1/4/06)
	72.0% vs. Lafayette (11/14/06)
2 DT Field Cools Made	
2 PT Field Goals Manual	
3 PT Field Goals Attempted	24 vs. Pittsburgh (1/4/06)
3 PT Field Goals Percentage	
Free Throws Attempted	
Free Throw Percentage	
100	0.0% (15-15) vs. Winston-Salem St. (11/29/06)*
	34 vs. Seton Hall (1/8/01)
Offensive Rebounds	15 vs. Army (12/19/04)*
Defensive Rebounds	25 vs. Sacred Heart (11/18/00)*
Assists	16 vs. Army (12/19/04)*
Steals	14 vs. New Hampshire (11/16/01)*
	6 vs. Belmont (11/17/02)
	13 vs. Niagara (12/21/05)*
	16 vs. Winthrop (3/16/07)*
	10 vs. willtiliop (5/10/07)
Notre Dame – Team Game High	(Total)
Points	
	42 vs. Canisius (12/19/00)*
Field Goals Attempted	94 vs. Georgetown (2/9/02)
Field Goal Percentage	66.7% (34-51) vs. Pittsburgh (1/30/02)*
3 DT Field Coals Made	
3 FT FIEIU Goals Made	
2 DT Field Cools Attacked	17 vs. Louisville (2/4/06)# 44 vs. Canisius (12/22/00)
3 PT Field Goals Attempted	
3 PT Fleid Goals Percentage	72.7% (16-22) vs.Loyola-Chicago (11/22/00)*#
Free Throws Attempted	45 vs. Columbia (12/23/05)*
Free Throw Percentage	
	100% (19-19) vs. Villanova (1/8/05)#*
Total Rebounds	64 vs. Georgetown (2/9/02)
Offensive Rebounds	24 vs. Seton Hall (1/8/01)
Defensive Rebounds	
Assists	32 vs. Canisius (12/19/00)*
Steals	
Blocked Shots	19 vs. Belmont (12/17/02)*#
Turnovers	20, on two occasions

Notre Dame – Team Game Lows (1st Half) Points	N . B . T . C . L	1.10
Field Goals Made	Notre Dame – Team Game Lows (1st F	10 vs. Connections (2/21/04)*
Field Goals Attempted		
Field Goal Percentage. 18.8% (6-32) vs. Connecticut (2/21/04) 3 PT Field Goals Made. 0 vs. West Virginia (1/7/04) 3 PT Field Goals Attempted. 5 vs. Virginia Tech (1/20/04) 7 vs. West Virginia (1/7/04) 0.0% (0-10) vs. Michigan (12-3-05)* 7 vs. West Virginia (1/7/04) 0 on five occasions Free Throw Percentage 0.0% on five occasions Total Rebounds. 10 vs. Pittsburgh (2/9/03)* 0 vs. Pittsburgh (2/9/03)* 1 vs. Pittsburgh (2/9/03)* 1 vs. Pittsburgh (2/9/03)* 1 vs. Pittsburgh (2/12/05) 2 vs. Villanova (1/27/07)* Steals. 1 vs. Villanova (1/27/07)* Steals. 1 on three occasions Blocked Shots. 0 on 13 occasions Turnovers 1 vs. Georgetown (1/27/07)* Fouls. 0 vs. Samford (1/2/30/04)* Notre Dame – Team Game Lows (2nd Half) 7 vs. Valparaiso (1/5/03) 7 vs. Samford (1/2/30/04)* Notre Dame – Team Game Lows (2nd Half) 9 vs. Valparaiso (1/5/03) 7 vs. Purdue (3/17/04)* 6 vs. Harvard (11/19/04)* 19 vs. West Virginia (1/19/07)* Field Goals Made 6 vs. Harvard (11/19/07)* Field Goals Attempted 19 vs. Georgetown (2/16/05)* 19 vs. West Virginia (1/19/07)* 7 vs. Field Goals Made 1 on six occasions 3 PT Field Goals Made 1 on six occasions 3 PT Field Goals Percentage 10.0% (1-10) vs. Seton Hall (1/12/03)* Pree Throws Made 0 vs. Pittsburgh (1/12/04)* 2 vs. West Virginia (2/10/03)* Pree Throws Made 0 vs. Pittsburgh (1/12/04)* 2 vs. West Virginia (2/10/03)* Pree Throws Made 0 vs. Pittsburgh (1/12/04)* 2 vs. West Virginia (2/10/03)* Pree Throws Made 0 vs. Pittsburgh (1/12/04)* 2 vs. West Virginia (2/10/03)* Pree Throws Made 0 vs. Pittsburgh (1/12/04)* 2 vs. West Virginia (3/10/03)* Pree Throws Made 1 vs. Rutgers (3/10/03)* 3 vs. Hofstra (1/12/05)* Notre Dame – Team Game Lows (Total)* 3 vs. We		
3 PT Field Goals Made		
3 PT Field Goals Attempted. 5 vs. IPFW (11/23/04)* 5 vs. IPFW (11/23/04)* 3 PT Field Goals Percentage 0.0% (0-10) vs. West Virginia (17/04)* 0.0% (0-10) vs. Michigan (12-3-05)* Free Throws Made. 7 on six occasions Free Throws Attempted. 0 on five occasions Free Throw Percentage. 0.0% on five occasions Total Rebounds. 10 vs. Pittsburgh (2/9/03)* Offensive Rebounds. 11 vs. Pittsburgh (2/9/03)* 12 vs. Rutgers (3/2/05)* Defensive Rebounds. 8 vs. Pittsburgh (2/12/05)* Defensive Rebounds. 13 vs. Pittsburgh (2/12/05)* Steals. 14 vs. Pittsburgh (2/12/05)* Steals. 15 vs. Rutgers (3/2/05)* Steals. 16 vs. Pittsburgh (2/12/05)* Steals. 17 vs. Villanova (1/27/07)* Steals. 18 vs. Vallanova (1/27/07)* Steals. 19 vs. Valparaiso (1/2/30/04)* Fouls. 19 vs. Valparaiso (1/5/03) Field Goals Made 19 vs. Valparaiso (1/5/03) Field Goals Made 19 vs. Georgetown (2/16/05)* 19 vs. West Virginia (1/9/07)* Field Goals Attempted 19 vs. Georgetown (2/16/05)* 19 vs. West Virginia (1/9/07)* Field Goals Attempted. 3 vs. Indiana (1/2/04)* 3 PT Field Goals Attempted. 3 vs. Indiana (1/2/04)* 3 PT Field Goals Percentage 21.4% (6-28) vs. Harvard (11/19/04)* 3 PT Field Goals Percentage 21.4% (6-28) vs. Harvard (11/19/04)* Free Throws Made 9 vs. Pittsburgh (1/12/04)* Free Throws Attempted. 2 vs. West Virginia (1/2/04)* Free Throws Attempted. 2 vs. Vietsburgh (1/12/04) Free Throw Percentage. 0.0% (0-2) vs. Pittsburgh (1/12/04) Free Throw Percentage. 0.0% (0-2) vs. Pittsburgh (1/12/04) Free Throw Percentage. 0 vs. Paravard (1/19/04) Steals. 0 vs. Harvard (1/19/04) Steals. 0 vs. Harvard (1/19/04) Steals. 0 vs. Harvard (1/19/04) Free Throw Percentage. 10.5% vs. Rutgers (3/1/03) Assists 0 vs. Harvard (1/19/04) Free Throw Percentage. 10.5% vs. Rutgers (3/1/03) Assists 0 vs. Harvard (1/19/04) Free Throws Attempted. 48 vs. Reorgetown (1/6/07) Field Goals Percentage. 19.7% (19-64) vs. Connecticut (2/2/06) Free Throws Attempted. 48 vs. Pittsburgh (2/3/01) 3 PT Field Goals Percentage. 10.5% vs. Rutgers (2/14/02) Free Throws	Field Goal Percentage	. 18.8% (6-32) vs. Connecticut (2/21/04)
\$ vs. IPFW (11/23/04)* 3 PT Field Goals Percentage		
3 PT Field Goals Percentage	3 PT Field Goals Attempted	
D.0% (0-10) vs. Michigan (12-3-05)* Free Throws Made		5 vs. IPFW (11/23/04)*
Free Throws Made	3 PT Field Goals Percentage	0.0% (0-7) vs. West Virginia (1/7/04)*
Free Throw Attempted		0.0% (0-10) vs. Michigan (12-3-05)*
Free Throw Percentage	Free Throws Made	0 on six occasions
Total Rebounds	Free Throws Attempted	0 on five occasions
Total Rebounds	Free Throw Percentage	0.0% on five occasions
1 vs. Pittsburgh (2/9/03)* 1 vs. Rutgers (3/2/05)* 1 vs. Rutgers (3/2/05)* 1 vs. Rutgers (3/2/05)* 2 vs. Pittsburgh (2/12/05) Assists		
1 vs. Rutgers (3/2/05)* Assists		
Defensive Rebounds		1 vs. Rutgers (3/2/05)*
Assists	Defensive Rebounds	8 vs. Pittsburgh (2/12/05)
Steals	Assists	1 vs. Villanova (1/27/07)*
Blocked Shots.	Steals	1 on three occasions
Turnovers		
Notre Dame - Team Game Lows (2nd Half) Points		
Notre Dame – Team Game Lows (2nd Half) Points	Fouls	0 vs. Samford (12/30/04)*
Points	1 Ouis	vs. Samora (12/30/04)
Points	Notre Dame – Team Game Lows (2nd	Half
Field Goals Made	Points	19 vs Valnaraiso (1/5/03)
6 vs. Harvard (11/19/04)* Field Goals Attempted	Field Goals Made	6 ve Purdua (3/17/07)*
Field Goals Attempted	i leiu Goals Maue	
19 vs. West Virgnia (1/9/07)* Field Goal Percentage	Field Goals Attempted	10 vs. Goorgotown (2/16/05)*
Field Goal Percentage	Field Goals Attempted	10 vs. Woot Virgnia (1/0/07)*
3 PT Field Goals Made	Field Cool Parcentage	
3 PT Field Goals Attempted	2 DT Field Cools Mode	21.4% (0-20) VS. Halvalu (11/19/04)
3 PT Field Goals Percentage	2 DT Field Cools Attempted	2 vo. Indiano (12/9/04)
Free Throws Made	2 DT Field Cools Descentage	
Free Throws Attempted	5 PT Fleid Goals Percentage	10.0% (1-10) VS. Seton Hall (1/12/03)
2 vs. West Virginia (2/1/06) Free Throw Percentage		
Free Throw Percentage 0.0% (0-2) vs. Pittsburgh (1/12/04) Total Rebounds 7 vs. Rutgers (3/1/03) Offensive Rebounds 2 vs. Charleston Southern (11/26/04) Defensive Rebounds 4 vs. Rutgers (3/1/03) Assists 0 vs. Harvard (11/19/04) Steals 0 vs. Georgetown (3/4/04)* 0 vs. Villanova (1/26/05) 0 on seven occasions Turnovers 0 vs. West Virginia (3/10/04)* Fouls 3 vs. West Virginia (1/7/04)* 3 vs. Hofstra (11/22/05)* 48 vs. Georgetown (1/6/07) Notre Dame – Team Game Lows (Total) 48 vs. Georgetown (1/6/07) Points 48 vs. Georgetown (1/6/07) Field Goals Made 13 vs. Rutgers (3/1/03) Field Goals Attempted 43 vs. West Virginia (1/9/07) Field Goal Percentage 29.7% (19-64) vs. Connecticut (2/21/04) 3 PT Field Goals Made 1 vs. Pittsburgh (2/3/01) 3 PT Field Goals Attempted 8 vs. Pittsburgh (2/3/01) 3 PT Field Goals Attempted 8 vs. Pittsburgh (2/3/01) 3 PT Field Goals Attempted 4 vs. Pittsburgh (2/3/01) 3 PT Field Goals Attempted 4 vs. Pittsburgh (3/8/01) Free Throws M	Free Throws Attempted	
Total Rebounds	E	2 vs. vvest virginia (2/1/06)
Offensive Rebounds 2 vs. Charleston Southern (11/26/04) Defensive Rebounds 4 vs. Rutgers (3/1/03) Assists 0 vs. Harvard (11/19/04) Steals 0 vs. Villanova (1/26/05) Blocked Shots 0 on seven occasions Turnovers 0 vs. West Virginia (3/10/04) Fouls 3 vs. West Virginia (1/7/04)* 3 vs. Hofstra (11/22/05)* 48 vs. Roergetown (1/6/07) Notre Dame – Team Game Lows (Total) 48 vs. Georgetown (1/6/07) Pield Goals Made 13 vs. Rutgers (3/1/03) Field Goals Attempted 43 vs. West Virginia (1/9/07) Field Goal Percentage 29.7% (19-64) vs. Connecticut (2/21/04) 3 PT Field Goals Made 1 vs. Pittsburgh (2/3/01) 3 PT Field Goals Attempted 8 vs. Pittsburgh (2/3/01) 3 PT Field Goals Percentage 10.5% vs. Rutgers (2/14/02) Free Throws Made 2 vs. Syracuse (1/14/02) Free Throws Attempted 4 vs. Pittsburgh (3/8/01) Free Throw Percentage 35.6% (6-17) vs. Syracuse (2/5/05) Total Rebounds 21 vs. Rutgers (3/1/03)	Free Inrow Percentage	0.0% (0-2) vs. Pittsburgh (1/12/04)
Defensive Rebounds	lotal Rebounds	/ vs. Rutgers (3/1/03)
Assists		
Steals		
O vs. Villanova (1/26/05) Blocked Shots	Assists	0 vs. Harvard (11/19/04)
Blocked Shots	Steals	0 vs. Georgetown (3/4/04)*
Turnovers		
Fouls	Blocked Shots	0 on seven occasions
Fouls	Turnovers	0 vs. West Virginia (3/10/04)
Notre Dame – Team Game Lows (Total) Points	Fouls	3 vs. West Virginia (1/7/04)*
Points		3 vs. Hofstra (11/22/05)*
Points		
48 vs. Georgetown (1/6/07) Field Goals Made		
Field Goals Made 13 vs. Rutgers (3/1/03) Field Goals Attempted 43 vs. West Virginia (1/9/07) Field Goal Percentage 29.7% (19-64) vs. Connecticut (2/21/04) 3 PT Field Goals Made 1 vs. Pittsburgh (2/3/01) 3 PT Field Goals Attempted 8 vs. Pittsburgh (2/3/01) 3 PT Field Goals Percentage 10.5% vs. Rutgers (2/14/02) Free Throws Made 2 vs. Syracuse (1/14/02) Free Throws Attempted 4 vs. Pittsburgh (3/8/01) Free Throw Percentage 35.6% (6-17) vs. Syracuse (2/5/05) Total Rebounds 21 vs. Rutgers (3/1/03)	Points	
Field Goals Attempted		48 vs. Georgetown (1/6/07)
Field Goal Percentage 29.7% (19-64) vs. Connecticut (2/21/04) 3 PT Field Goals Made 1 vs. Pittsburgh (2/3/01) 3 PT Field Goals Attempted 8 vs. Pittsburgh (2/3/01) 3 PT Field Goals Percentage 10.5% vs. Rutgers (2/14/02) Free Throws Made 2 vs. Syracuse (1/14/02) Free Throws Attempted 4 vs. Pittsburgh (3/8/01) Free Throw Percentage 35.6% (6-17) vs. Syracuse (2/5/05) Total Rebounds 21 vs. Rutgers (3/1/03)		
3 PT Field Goals Made	Field Goals Attempted	43 vs. West Virginia (1/9/07)
3 PT Field Goals Made	Field Goal Percentage	29.7% (19-64) vs. Connecticut (2/21/04)
3 PT Field Goals Percentage 10.5% vs. Rutgers (2/14/02) Free Throws Made 2 vs. Syracuse (1/14/02) Free Throws Attempted 4 vs. Pittsburgh (3/8/01) Free Throw Percentage 35.6% (6-17) vs. Syracuse (2/5/05) Total Rebounds 21 vs. Rutgers (3/1/03)	3 PT Field Goals Made	1 vs. Pittsburgh (2/3/01)
3 PT Field Goals Percentage 10.5% vs. Rutgers (2/14/02) Free Throws Made 2 vs. Syracuse (1/14/02) Free Throws Attempted 4 vs. Pittsburgh (3/8/01) Free Throw Percentage 35.6% (6-17) vs. Syracuse (2/5/05) Total Rebounds 21 vs. Rutgers (3/1/03)	3 PT Field Goals Attempted	8 vs. Pittsburgh (2/3/01)
Free Throws Made 2 vs. Syracuse (1/14/02) Free Throws Attempted 4 vs. Pittsburgh (3/8/01) Free Throw Percentage 35.6% (6-17) vs. Syracuse (2/5/05) Total Rebounds 21 vs. Rutgers (3/1/03)	3 PT Field Goals Percentage	10.5% vs. Rutgers (2/14/02)
Free Throws Attempted 4 vs. Pittsburgh (3/8/01) Free Throw Percentage 35.6% (6-17) vs. Syracuse (2/5/05) Total Rebounds 21 vs. Rutgers (3/1/03)	Free Throws Made	2 vs. Syracuse (1/14/02)
Free Throw Percentage		
Total Rebounds		

^{*} Indicates game played at the Joyce Center, Notre Dame, Ind. # Indicates school record





Opponent Highs and Lows Under Mike Brey

3	,
Opponent – Team Game High (1st Half)	
Points	53 Arizona (3/27/03)
Field Goals Made	
Field Goals Attempted	
Field Goal Percentage	
3 PT Field Goals Made	
OT THOSE GOLD MICCO	
3 PT Field Goals Attempted	
3 PT Field Goal Percentage	
Free Throws Made	
Free Throws Attempted	
Free Throw Percentage	
Total Rebounds	
Offensive Rebounds	
Defensive Rebounds	
Assists	
Steals	
Blocked Shots	
Turnovers	
Fouls	,
1 Oui5	10, Rutgers (2/14/01)
Opponent – Team Game High (2nd Half)	
Points	
Field Goals Made	
Field Goals Attempted	
Field Goal Percentage	
3 PT Field Goals Made	
3 PT Field Goals Attempted	
3 PT Field Goals Attempted	
Free Throws Made	
Free Throws Attempted	
Free Throw Percentage100.0%	
Total Rebounds	
Offensive Rebounds	
Defensive Rebounds	
Assists	
Steals	
Blocked Shots	
Turnovers	
Fouls	
rouis	20, Seton Hall (2/10/00)
Opponent – Team Game High (Total)	
Points	111 Georgetown (4 OT) (2/9/02)
Field Goals Made	
Field Goals Attempted	
Field Goal Percentage	
3 PT Field Goals Made	
2 DT Field Cools Attempted	14, Lenigh (11/27/06)
	25 Tannagana Tanh (12/17/00) *
	35, Tennessee Tech (12/17/00) *
3 PT Field Goal Percentage	73.7% (14-19), Lehigh (11/27/06)*
3 PT Field Goal PercentageFree Throws Made	73.7% (14-19), Lehigh (11/27/06)*30, Pittsburgh (2 OT) (1/4/06)
3 PT Field Goal Percentage Free Throws Made Free Throws Attempted	73.7% (14-19), Lehigh (11/27/06)* 30, Pittsburgh (2 OT) (1/4/06) 46, Pittsburgh (2 OT) (1/4/06)
3 PT Field Goal Percentage	73.7% (14-19), Lehigh (11/27/06)*30, Pittsburgh (2 OT) (1/4/06)46, Pittsburgh (2 OT) (1/4/06) (16-17), Morehead State (12/28/03)*
3 PT Field Goal Percentage	73.7% (14-19), Lehigh (11/27/06)*30, Pittsburgh (2 OT) (1/4/06)46, Pittsburgh (2 OT) (1/4/06) (16-17), Morehead State (12/28/03)*59, Connecticut (2/21/04)
3 PT Field Goal Percentage	73.7% (14-19), Lehigh (11/27/06)*30, Pittsburgh (2 OT) (1/4/06)46, Pittsburgh (2 OT) (1/4/06) (16-17), Morehead State (12/28/03)*59, Connecticut (2/21/04)27, Loyola (Chicago) (11/22/00)*
3 PT Field Goal Percentage	73.7% (14-19), Lehigh (11/27/06)*30, Pittsburgh (2 OT) (1/4/06)46, Pittsburgh (2 OT) (1/4/06) (16-17), Morehead State (12/28/03)*59, Connecticut (2/21/04)27, Loyola (Chicago) (11/22/00)*38, Pittsburgh (2 OT) (1/4/06)
3 PT Field Goal Percentage Free Throws Made Free Throws Attempted Free Throw Percentage	73.7% (14-19), Lehigh (11/27/06)*30, Pittsburgh (2 OT) (1/4/06)46, Pittsburgh (2 OT) (1/4/06) (16-17), Morehead State (12/28/03)*59, Connecticut (2/21/04)27, Loyola (Chicago) (11/22/00)*38, Pittsburgh (2 OT) (1/4/06)30, Pittsburgh (2 OT) (1/4/06)
3 PT Field Goal Percentage Free Throws Made Free Throws Attempted Free Throw Percentage	73.7% (14-19), Lehigh (11/27/06)*30, Pittsburgh (2 OT) (1/4/06)46, Pittsburgh (2 OT) (1/4/06) (16-17), Morehead State (12/28/03)*59, Connecticut (2/21/04)27, Loyola (Chicago) (11/22/00)*38, Pittsburgh (2 OT) (1/4/06)30, Pittsburgh (2 OT) (1/4/06)13, Niagara (12/21/05)*
3 PT Field Goal Percentage Free Throws Made Free Throws Attempted Free Throw Percentage	73.7% (14-19), Lehigh (11/27/06)*30, Pittsburgh (2 OT) (1/4/06)46, Pittsburgh (2 OT) (1/4/06) (16-17), Morehead State (12/28/03)*59, Connecticut (2/21/04)27, Loyola (Chicago) (11/22/00)*38, Pittsburgh (2 OT) (1/4/06)30, Pittsburgh (2 OT) (1/4/06)13, Niagara (12/21/05)*19, Connecticut (OT) (2/21/06)

Fouls......31, Columbia (12/23/05)*

Opponent – Team Game Lows (1st Half)	
Points	12, The Citadel (11/19/06)*
Field Goals Made	5, The Citadel (11/19/06)*
Field Goals Attempted	19, Army (12/21/06)*
Field Goal Percentage	
3 PT Field Goals Made	
3 PT Field Goals Attempted	
3 PT Field Goal Percentage	
Free Throws Made	
Free Throws Attempted	0, on seven occasions
Free Throw Percentage	
Total Rebounds	
Offensive Rebounds	0, Lafayette (11/14/06)
Defensive Rebounds	
Assists	
Steals	
Blocked Shots	0, on 15 occasions
Turnovers	
Fouls	
	,
Opponent – Team Game Lows (2nd Half	•
Points	
Field Goals Made	
Field Goals Attempted	
Field Goal Percentage	
3 PT Field Goals Made	
3 PT Field Goals Attempted	
3 PT Field Goal Percentage	
Free Throws Made	
Free Throws Attempted	
Free Throw Percentage	
Total Rebounds	
Offensive Rebounds	
Defensive Rebounds	
Assists	
Steals	
Blocked Shots	
Turnovers	,
Fouls	4, Syracuse (1/14/02)
Opponent – Team Game Lows (Total)	
Points	33, Monmouth (11/16/07)
Field Goals Made	
Field Goals Attempted	
Field Goal Percentage	21.1% (12-57), Bucknell (11/22/02)*
3 PT Field Goals Made	
3 PT Field Goals Attempted	
3 PT Field Goal Percentage	
Free Throws Made	
Free Throws Attempted	
Free Throw Percentage 0.0% (0	
Total Rebounds	
Offensive Rebounds	
Defensive Rebounds	13, Fordham (12/28/05)*
	· · · · · · · · · · · · · · · · · · ·

Blocked Shots......0, on eight occasions



^{*} Indicates game played at the Joyce Center, Notre Dame, Ind.







The Last Time ...

Notre Dame recorded a	
	was on 11/26/06 - ND 94, Colgate 63 (31 points)*
40-Point win	was on 11/16/07 - ND 76, Monmouth 33 (43 points)
	was on 12/28/06 - ND 101, Rider 51 (50 points)
30-Point loss	was on 1/7/99 - ND 62, Villanova 93 (31 points)*
Notre Dame shot	
60% on FGs	was on 12/14/02 - 60.0% (30-50) vs, DePaul (ND 102 - DePaul 71)
65% on FGs	was on 1/30/02 - 66.7% (34-51) vs. Pittsburgh (ND 89 - Pittsburgh 76)*
90% on FTs	
Notre Dame	
	was from 11/14/06 thru 1/3/07 - 12 straight
	never
- Scored 100 points at a neutr	ad
- Scored 100 points and lost	was on 3/20/71 (ND 106 - Houston 119) (NCAA Regional Semi-finals at Wichita, KS)
Allowed less than 50 points	was on 11/16/07 vs. Monmouth (ND 76 - Monmouth 33)
	was on 3/20/06 vs. Michigan (ND 87 – Michigan 84 - 2OT)
- Played in a Multi-Overtime G	Samewas on 3/20/06 vs. Michigan (ND 87 – Michigan 84 - 2OT)
Had 5 double figure scorers	was on 2/20/07 vs. DePaul (ND 78 – DePaul 54)* Colin Falls 19, Rob Kurz 15, Luke Harangody 13, Tory Jackson 13, Russell Carter 13 ras on 12/14/03 vs. DePaul (ND 82 - DePaul 69) Jordan Cornette 17, Chris Thomas 13, Colin Falls 12, Torin Francis 12, Chris Quinn 12, Rick Cornett 10
	das on 12/14/03 vs. Deraul (ND 02 - Deraul 09) Jordan Connette 17, Chins Thomas 13, Collin Fails 12, Chins Quillin 12, Rick Connett 10
Had two double-figure rebounders	was on 11/24/07 vs. Youngstown State (ND 87 - Youngtown State 75) Luke Harangody 13, Rob Kurz 11*
Had two players with double-double	eswas on 1/30/07 vs. Syracuse (ND 103 - Syracuse 91) Russell Carter (21 pts, 13 rebs), Zach Hillesland (14 pts, 10 rebs)
Had three players with double-double	olesnever
	was on 2/18/06 vs. Seton Hall (ND 102 - Seton Hall 91) Chris Quinn - 34, Colin Falls - 32
Had two 20-point scorers	was on was on 11/26/07 vs. Colgate (ND 94 - Colgate 63) Kyle McAlarney - 25, Rob Kurz - 20*
Had three 20-point scorers	was on 3/8/07 vs. Syracuse (ND 89 - Syracuse 83) Russell Carter 24, Luke Harangody 20, Colin Falls 23
Made 10 three-point field goals	
	was on 12/1/07 – 9 turnovers vs. Eastern Michigan (ND 76 - Eastern Michigan 65)*was on 2/21/06 - 4 turnovers vs. Connecticut (ND 74 - Connecticut 75 - OT)
Committed 25 turnovers	was on 2/8/00 - 26 turnovers vs. Villanova (ND 69 - Villanova 86)
Forced 25 turnovers	
An Irish player had	
25+ noints	
30+ points	was on 1/23/07 - Russell Carter (32) vs. St. John's (ND 68 - St. John's 71)
	was on 1/4/06 – Chris Quinn (37) vs. Pittsburgh (ND 97 – Pittsburgh 100 2OT)
40+ points	was on 11/28/93 - Monty Williams (42) vs. Valparaiso (ND 96 - Valparaiso 74)*
15 or more rebounds	was on 1/20/04 - Torin Francis (16) vs. Virginia Tech (ND 74 - Virginia Tech 63)
20 rebounds	
a "double-double	
	was on 11/16/01 - Chris Thomas (24 pts, 11 ast, 11 steals) vs. New Hampshire (ND 99 - New Hampshire 53)*was on 11/24/07 – Luke Harangody (23 pts, 13 rebs) vs. Youngstown State (ND 87 – Youngstown State 75)*
	was on 17724707 – Luke Harangody (25 pts, 10 rebs) vs. Todingstown State (ND 67 – 10dingstown State 75)
10 assists	was on 2/3/07 - Tory Jackson (11) vs. South Florida (ND 63 - South Florida 69)
10 blocks	was on 11/17/02 - Jordan Cornette (11) vs. Belmont (ND 76 - Belmont 48)*#
10 steals	was on 11/16/01 - Chris Thomas (11) vs. New Hampshire (ND 99, New Hampshire 53)*#
An opposing player had	
	was on 12/1/07 – Justin Dobbins (265), Eastern Michigan (ND 76 – Eastern Michigan 65)*
30+ points	
35+ points	was on 2/1/03 - Mike Sweetney (38), Georgetown (ND 93 - Georgetown 92 2OT)
40+ points	was on 2/8/87 - Danny Manning (40), Kansas (ND 60 - Kansas 70)
15 rebounds	
2U rebounds	was on 3/8/07 - Terrance Roberts (20), Syracuse (ND 89 - Syracuse 83)
a double-double	
20 noints and 10 rehounds	was on 2/21/06 - Marcus Williams (18 pts, 10 rebs, 13 asts) Connecticut (ND 74 - Connecticut 75 - OT)was on 3/16/07 - Torrell Martin (20 pts, 11 rebs)Winthrop (ND 64 - Winthrop 74)
20 points and 20 rehounds	was on 2/9/02 - Mike Sweetney (35 pts,20 rebs)Georgetown (ND 116 - Georgetown 111 - 4OT)
10 assists	was on 3/16/07 – Michael Jenkins (11), Winthrop (ND 64 – North Carolina 74)
10 blocks	was on 1/27/73 - Bill Walton (10), UCLA (ND 63 - UCLA 82)*
10 steals	was on 1/29/89 - Mark Macon (11), Temple (ND 64 - Temple 60)*
*indicates Notre Dame home game	e; #school record; @Joyce Center record







Rob Kurz #31 Forward • Senior • 6-9 • 232 Lower Gwynedd, Pa. (Penn Charter)

SENIOR SEASON (2007-08):

Has started all eight contests for the Irish this season ... netted a season high 20 points against Colgate (11/26) ... also brought down 10 rebounds

against the Raiders to mark his second double-double of the season ... grabbed season high 11 rebounds vs. Youngstown State (11/24) ... played season high 31 minutes vs. Georgia Tech (11/19) ... was 3-of-5 behind the arc against the Yellow Jackets ... was perfect from the line (6-6) against Tech ... recorded 15 points against Monmouth in only 24 minutes of play (11/16) ... played 28 minutes vs. Long Island in season opener with a season high 19 points (11/12) ... recorded first double-double of the season (12th of career) ... was 8-of-12 from the field, tying career high eight field goals ... also had season high 10 rebounds vs. the Blackbirds ... recorded four blocked shots against Long Island, another season-high.

Career Stats vs. The BIG EAST											
0	0.00		F0	3Pt.		D.L		PF	DC	СТ	Dt-
Opponent	G-GS	Min.	FG- FGA	FG- FGA	FT- FTA	Reb.	Α	PF	BS	ST	Pts.
Cincinnati	1-1	29/29.0	1-3	0-0	3-5	7/7.0	0	3	0	0	5/5.0
Connecticut	2-0	27/13.5	2-5	2-2	0-2	7/3.5	0	2	0	1	6/6.0
DePaul	4-2	112/28.0	15-24	7-8	5-8	25/6.3	7	7	4	3	42/10.5
Georgetown	5-4	127/25.4	12-29	4-9	15-15	30/6.0	4	10	4	4	40/8.0
Louisville	2-1	47/23.5	2-11	1-4	8-10	13/6.5	7	8	3	0	13/6.5
Marquette	3-2	80/26.7	7-19	0-4	2-3	10/3.3	1	5	3	1	16/5.3
Pittsburgh	1-0	15/15.0	2-2	0-0	2-2	2/2.0	0	3	0	0	6/6.0
Providence	4-2	77/19.3	10-23	0-3	5-12	19/4.8	1	7	5	1	28/7.0
Rutgers	2-1	40/20.0	5-9	1-1	4-5	8/4.0	3	5	1	0	15/7.5
St. John's	1-1	27/27.0	1-8	0-3	5-6	9/9.0	0	3	2	1	7/7.0
Seton Hall	2-1	46/23.0	5-7	1-2	15-19	10/5.0	2	6	3	0	26/13.0
South Florida	3-1	75/25.0	8-16	3-3	12-14	22/7.3	1	7	7	2	31/10.3
Syracuse	2-2	53/26.5	5-17	1-2	12-15	11/5.5	1	2	2	1	17/8.5
Villanova	3-3	67/22.3	7-19	0-3	7-10	21/7.0	0	9	2	3	21/7.0
West Virginia	3-1	42/14 0	2-5	0-0	4-7	12/4.0	1	3	1	0	8/2 7

Ca	reer Highs
Points	25 vs. Lehigh (11-27-06)
Field Goals8 vs.	Lafayette (11-20-05) and Long Island (11-12-07)
Field Goals Attempted	13 vs. Alabama (12-7-06) and DePaul (2-8-07)
Field-Goal Percentage	1.000 on four occasions
Three-Point Field Goals	3 on three occasions
Three-Point Field Goals Attempted	5 vs. Georgia Tech (11-19-07)
Three-Point Field Goal Percentage	1.000 on eight occasions
Free Throws	12 vs. Lehigh (11-27-06)
Free Throws Attempted	13 vs. Lehigh (11-27-06) and Rider (12-28-06)
Free-Throw Percentage	1.000 on 20 occasions
Rebounds	12 on three occasions
Assists	7 vs. Elon (12-16-06)
Blocked Shots	5 vs. Wofford (12-30-05)
Steals	3 on three occasions
Minutes	43 vs. Georgetown (1-24-06)

		Total Rebounds														
Орр.	Min.	FG-FGA	Pct.	3FG-FGA	Pct.	FT-FTA	Pct.	Off.	Def.	Total	PF	Α	TO	BLK	Stl.	Pts.
Long Island (S)	28	8-12	.667	1-3	.333	2-2	1.000	2	8	10	2	3	0	4	0	19
Monmouth (S)	24	5-9	.556	1-1	1.000	4-7	.571	2	3	5	2	3	4	1	0	15
Baylor (S)	27	2-11	.182	2-4	.500	7-8	.875	1	4	5	4	0	2	0	1	13
Georgia Tech (S)	31	3-6	.500	3-5	.600	6-6	1.000	2	3	5	4	4	3	2	1	15
Youngstown State (S)	26	3-5	.600	0-0	.000	2-3	.667	1	10	11	2	4	0	2	0	8
Colgate (S)	28	7-10	.700	0-2	.000	6-6	1.000	5	5	10	2	4	2	1	1	20
Eastern Michigan (S)	27	2-5	.400	0-0	.000	3-7	.429	2	4	6	3	4	2	3	0	7
Kansas State (S)	21	3-5	.600	0-1	.000	0-0	.000	0	3	3	2	0	4	1	1	6

Career Statistics																	
					3-Point												
YEAR	G-S	MIN/AVG	FG-FGA	PCT.	FG-FGA	PCT.	FT-FTA	PCT.	0	D	TOT	AVG.	AST.	STL	BLK	PF-D	PTS/AVG
2004-05	14-0	66/4.7	5-14	.357	1-3	.333	8-14	.571	8	8	16	1.1	3	1	2	9-1	19/1.4
BIG EAST	4-0	4/1.0	0-0	.000	0-0	.000	0-0	.000	0	0	0	0.0	0	0	0	0-0	0/0.0
2005-06	30-12	638/21.3	61-131	.466	11-25	.440	58-75	.773	55	97	152	5.1	19	15	26	76-3	191/6.4
BIG EAST	16-5	339/21.2	32-71	.451	6-13	.462	33-44	.750	25	50	75	4.7	6	7	11	37-1	103/6.5
2006-07	31-30	868/28.0	113-226	.500	21-49	.429	145-179	.810	94	154	248	8.0	53	24	46	85-1	392/12.6
BIG EAST	15-14	434/28.9	45-107	.421	10-25	.400	56-77	.727	43	64	107	7.1	19	6	23	41-0	156/10.4
2007-08	8-8	212/26.5	33-63	.524	7-16	.438	30-39	.769	15	40	55	6.9	22	4	14	21-0	103/12.9
BIG EAST	0-0	0/0.0	0-0	.000	0-0	.000	0-0	.000	0	0	0	0.0	0	0	0	0-0	0/0.0.0
TOTALS	83-50	1784/21.5	212-434	.488	40-93	.430	241-307	.785	172	299	471	5.7	97	44	88	191-5	705/8.5
BIG EAST	35-19	777/22.2	77-178	.432	16-38	.421	89-121	.735	68	115	182	5.2	25	13	34	78-1	259/7.4







Ryan Ayers #42 Guard/Forward • Junior • 6-7 • 210 Blue Bell, Pa. (Germantown Academy)

JUNIOR SEASON (2007-08):

Has been in the starting lineup for all eight games ... netted a personalbest 13 points and five field goals against Monmouth (11/16) in addtion

to grabbing a career-high seven rebounds ... posted season-high 32 minutes against the Hawks ... registered second double-figure scoring effort of the season (and third of his career) against Eastern Michigan (12/1) when he finished with 12 points, hitting 4-5 shots from the field, including 3-4 from three-point range ... made first career season-opener start with the Irish against Long Island (11/12) and second of his career ... matched career-high with three assists vs. Youngstown State (11/24).

Career Stats vs. The BIG EAST													
Opponent	G-GS	Min.	FG- FGA	3Pt. FG- FGA	FT- FTA	Reb.	Α	PF	BS	ST	Pts.		
Cincinnati	1-0	30/30.0	4-4	4-4	0-0	1/1.0	0	1	1	0	12/12.0		
Connecticut	0-0	0/0.0	0-0	0-0	0-0	0/0.0	0	0	0	0	0/0.0		
DePaul	3-0	28/9.3	2-4	2-4	0-0	3/3.0	1	0	0	0	3/1.0		
Georgetown	2-0	14/7.0	0-1	0-1	0-0	0/0.0	0	0	0	1	0/0.0		
Louisville	1-0	3/3.0	0-0	0-0	0-0	0/0.0	0	1	0	0	0/0.0		
Marquette	3-0	18/6.0	1-3	0-2	2-2	2/0.7	0	1	0	2	4/1.3		
Pittsburgh	1-0	6/6.0	0-0	0-0	0-0	0/0.0	0	1	0	0	0/0.0		
Providence	2-1	21/10.5	2-4	1-1	0-0	2/1.0	1	2	0	1	5/2.5		
Rutgers	2-0	13/6.5	2-3	2-3	0-0	1/0.5	0	1	0	0	6/3.0		
St. John's	0-0	0/0.0	0-0	0-0	0-0	0/0.0	0	0	0	0	0/0.0		
Seton Hall	2-0	17/8.5	2-2	2-2	0-0	1/0.5	1	0	0	0	6/3.0		
South Florida	2-0	21/10.5	2-6	1-3	0-1	4/2.0	0	0	0	2	5/2.5		
Syracuse	2-0	20/10.0	2-5	1-4	2-2	1/0.5	0	3	1	0	7/3.5		
Villanova	2-0	18/9.0	2-5	2-5	2-3	1/1.0	0	1	1	0	8/4.0		
West Virginia	2-0	5/2.5	1-1	1-1	0-0	0/0.0	0	0	0	0	3/1.5		

Career Hig	ıhs
Points	13 vs. Monmouth (11-16-07)
Field Goals	5 vs. Monmouth (11-16-07)
Field Goals Attempted	8 on three occasions
Field-Goal Percentage	1.000 on five occasions
Three-Point Field Goals	4 vs. Cincinnati (2-18-07)
Three-Point Field Goals Attempted	4 on five occasions
Three-Point Field Goal Percentage	1.000 on seven occasions
Free Throws	3 vs. Stony Brook (12-30-06)
Free Throws Attempted	4 vs. Stony Brook (12-30-06)
Free-Throw Percentage	1.000 on six occasions
Rebounds 7 vs. Winston-Salem St.	(11-29-06) and Monmouth (11-16-07)
Assists 3 vs. Monmouth (11-16-	07) and Youngstown State (11-24-07)
Blocked Shots	2 vs. Monmouth (11-16-07)
Steals	5 vs. Winthrop (3-16-07)
Minutes	34 vs. Michigan (3-20-06)

		Total						Rebo	unds							
Орр.	Min.	FG-FGA	Pct.	3FG-FGA	Pct.	FT-FTA	Pct.	Off.	Def.	Total	PF	Α	TO	BLK	Stl.	Pts.
Long Island (S)	24	3-8	.375	2-4	.500	0-0	.000	0	4	4	3	1	0	1	1	8
Monmouth (S)	32	5-6	.833	3-4	.750	0-0	.000	2	5	7	0	3	1	2	0	13
Baylor (S)	27	3-6	.500	3-5	.600	0-0	.000	1	2	3	3	1	1	0	0	9
Georgia Tech (S)	18	1-3	.333	1-2	.500	0-0	.000	1	1	2	0	0	0	0	1	3
Youngstown State (S)	26	2-8	.250	2-5	.400	0-0	.000	2	1	3	1	3	2	0	1	6
Colgate (S)	20	3-7	.429	1-4	.250	2-2	1.000	0	2	2	1	0	1	0	1	9
Eastern Michigan (S)	27	4-5	.800	3-4	.750	1-1	1.000	0	1	1	0	0	0	0	0	12
Kansas State (S)	30	2-8	.250	1-2	.500	0-1	.000	1	2	3	2	2	0	1	2	5

	Career Statistics																
VEAD	0.0	MINIANO	FO FOA	рот	3-Point				Rebo	ounds	тот	41/0	ACT	CTI	DI K	DE D	DTC/AVO
YEAR	<u>G-S</u>	MIN/AVG	FG-FGA	PCT.	FG-FGA	PCT.	FT-FTA	PCT.	<u> </u>	<u> </u>	TOT	AVG.	AST.	STL	BLK ∩	PF-D	PTS/AVG
2005-06	18-0	123/6.8	6-22	.273	3-12	.250	4-4	1.000	3	9	12	0.7	3	3	2	11-0	19/1.1
BIG EAST	8-0	27/3.4	2-5	.400	1-2	.500	0-0	.000	0	1	1	0.3	0	3	0	5-0	5/0.6
2006-07	30-1	358/11.9	28-67	.418	18-48	.375	14-18	.778	9	32	41	1.4	13	15	5	29-0	88/2.9
BIG EAST	15-1	175/11.7	18-30	.600	15-25	.600	6-8	.750	2	11	13	.09	3	3	3	12-0	57/3.8
2007-08	8-8	204/25.5	23-51	.451	16-30	.533	3-4	.750	7	18	25	3.1	10	6	4	10-0	65/8.1
BIG EAST	0-0	0/0	0-0	.000	0-0	.000	0-0	.000	0	0	0	0.0	0	0	0	0-0	0/0.0
TOTAL	56-9	685/12.2	57-140	.407	37-90	.411	21-26	.808	19	59	78	1.4	26	24	11	50-0	172/3.1
BIG EAST	23-1	190/8.2	20-35	.5757	15-25	.600	6-8	.750	2	11	13	0.4	3	6	3	17-0	59/2.7





Zach Hillesland #33 Forward • Junior • 6-9 • 233 Toledo, Ohio (St. John's Jesuit)

JUNIOR SEASON (2007-08):

Versatile player that brings spark to the Irish off the bench ... netted 12 points for the Irish against Georgia Tech (11/19) while playing a season-

high 27 minutes ... followed that up with a 10-point performance vs. Youngtown State (11/24) to record first back-to-back double-figure scoring effort of his career grabbed a seasonhigh nine rebounds versus scored eight points and grabbed a season-high seven rebounds vs. Long Island (11/12) ... finished with nine points and six rebounds in win over Monmouth (11/16) ... has grabbed five or more rebounds in all eight contests.

Career Stats vs. The BIG EAST													
				3Pt.									
Opponent	G-GS	Min.	FG- FGA	FG- FGA	FT- FTA	Reb.	Α	PF	BS	ST	Pts.		
Cincinnati	1-0	19/19.0	3-5	0-0	1-2	3/3.0	3	5	0	1	7/7.0		
Connecticut	0-0	0/0.0	0-0	0-0	0-0	0/0.0	0	0	0	0	0/0.0		
DePaul	2-0	32/16.0	2-6	0-0	0-0	4/2.0	5	4	1	2	4/2.0		
Georgetown	2-0	36/18.0	4-6	0-0	1-2	9/4.5	0	3	0	3	9/4.5		
Louisville	1-0	9/9.0	2-2	0-0	2-3	2/2.0	1	0	0	1	6/6.0		
Marquette	2-0	22/11.0	2-3	0-0	1-4	5/2.5	2	4	1	1	5/2.5		
Pittsburgh	1-0	1/1.0	0-0	0-0	0-0	0/0.0	0	0	0	0	0/0.0		
Providence	2-0	36/18.0	7-11	0-0	0-3	8/4.0	3	3	0	2	14/7.0		
Rutgers	2-0	23/11.5	2-4	0-0	0-0	8/4.0	3	4	0	0	4/2.0		
St. John's	1-0	32/32.0	3-8	0-0	0-3	6/6.0	1	2	0	1	6/6.0		

10/5.0

14/7.0

5

13/6.5

18/9.0

8/4.0

2/2.0

	Career Highs
Points	14 vs. Syracuse (1-30-07) and Provdience (2-15-07)
	7 vs. Providence (2-15-07)
Field Goals Attempted	11 vs. Providence (2-15-07)
Field-Goal Percentage	1.000 on eight occasions
Three-Point Field Goals	
Three-Point Field Goals Attempte	d—
Three-Point Field Goal Percentag	e—
Free Throws	6 vs. Syracuse (1-30-07)
Free Throws Attempted	6 on three occasions
	1.000 on seven occasions
Rebounds	12 vs. IPFW (11-10-06)
Assists	8 vs. Seton Hall (1-14-07)
Blocked Shots	2 vs. South Florida (1-21-07)
Steals	3 vs. Lafayette (11-14-06)
Minutes	34 vs. Syracuse (1-30-07) and Providence (2-15-07)

Season Stats

Seton Hall

Syracuse

Villanova

South Florida 2-1

West Virginia 1-0

2-1

2-0 37/18.5

25/12.5

40/20.0

47/23.5

14/14.0

6-10 0-0 0-1

5-8

6-10

1-7 0-0 6-9 9/4.5

0-0 3-4 6/3.0

0-0

0-0

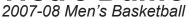
6-6

0-0 3/3.0

		Total						Rebo	unds							
Орр.	Min.	FG-FGA	Pct.	3FG-FGA	Pct.	FT-FTA	Pct.	Off.	Def.	Total	PF	Α	TO	BLK	Stl.	Pts.
Long Island	24	4-9	.444	0-0	.000	0-1	.000	2	5	7	1	3	1	1	1	8
Monmouth	15	3-6	.500	0-0	.000	3-3	1.000	3	3	6	1	0	2	0	2	9
Baylor	16	1-3	.333	0-0	.000	1-2	.500	2	3	5	1	1	1	0	0	3
Georgia Tech	27	4-5	.800	0-0	.000	4-6	.667	1	4	5	4	2	4	0	2	12
Youngstown State	18	4-5	.800	0-0	.000	2-3	.667	3	2	5	3	3	4	2	1	10
Colgate	18	0-3	.000	0-0	.000	4-4	1.000	2	2	4	3	2	2	0	0	4
Eastern Michigan	24	2-3	.667	0-0	.000	0-0	.000	2	4	6	0	1	0	0	0	4
Kansas State	22	0-4	.000	0-0	.000	0-0	.000	5	4	9	1	2	0	1	1	0

Career Statistics																	
YEAR	G-S	MIN/AVG	FG-FGA	PCT.	3-Point FG-FGA	PCT.	FT-FTA	PCT.	Reb O	ounds D	тот	AVG.	AST.	STL	BLK	PF-D	PTS/AVG
2005-06	13-0	29/2.2	3-6	.500	0-0	.000	2-2	1.000	0	3	3	0.2	3	0	0	5-0	8/0.6
BIG EAST	5-0	7/1.4	1-1	1.000	0-0	.000	0-0	.000	0	0	0	0.0	1	0	0	1-0	2/0.4
2006-07	32-4	628/19.6	70-121	.579	0-0	.000	44-76	.579	41	112	153	4.8	71	33	13	81-1	184/5.8
BIG EAST	16-2	339/21.2	40-76	.526	0-0	.000	20-36	.556	21	60	81	5.1	42	14	8	44-1	100/6.3
2007-08	8-0	164/20.5	18-38	.474	0-0	.000	14-19	.737	20	27	47	5.9	14	7	4	14-0	50/6.3
BIG EAST	0-0	0/0.0	0-0	.000	0-0	.000	0-0	.000	0	0	0	0.0	0	0	0	0-0	0/0.0
TOTALS	53-4	821/15.5	91-165	.552	0-0	.000	60-97	.619	61	142	203	3.8	88	40	17	100-1	242/4.6
BIG EAST	21-2	346/16.8	41-77	.532	0-0	.000	20-36	.555	21	60	81	3.8	45	14	8	41-1	102/4.8







Kyle McAlarney #23 Guard • Junior • 6-0 • 196 Staten Island, N.Y. (Moore Catholic)

JUNIOR SEASON (2007-08):

Set career-high 25 points, just two days after 23-point contest against Colgate (11/26) ... was seven-of-10 from behind the arc against the Raiders

... scored 23 points on 5-10 shooting from three-point range vs. Youngstown State (11/24) ... recorded third consecutive 20-plus point outing vs. Eastern Michigan (12/1) hitting 8-10 from the field and 5-7 from beyond the arc ... scored Notre Dame's final nine points and finished with 18 points against Kansas State (12/4) ... played 39 minutes against Baylor, a career high (11/18) ... posted 13 points against Monmouth (11/16) ... played 30-plus minutes in all eight games ... named to the BIG EAST Weekly Honor Roll (Dec. 3).

Career Stats vs. The BIG EAST													
				3Pt.									
Opponent	G-GS	Min.	FG- FGA	FG- FGA	FT- FTA	Reb.	Α	PF	BS	ST	Pts.		
Cincinnati	0-0	0/0.0	0-0	0-0	0-0	0/0.0	0	0	0	0	0/0.0		
Connecticut	1-1	10/10.0	1-2	0-1	0-0	1/1.0	2	1	0	0	2/2.0		
DePaul	2-0	32/16.0	3-7	2-5	0-0	3/1.5	2	2	0	0	8/4.0		
Georgetown	2-0	27/13.5	1-7	0-4	0-0	2/1.0	1	0	0	0	2/1.0		
Louisville	1-1	33/33.0	2-7	2-6	2-2	3/3.0	4	3	0	0	8/8.0		
Marquette	2-2	73/36.5	9-19	3-8	1-1	8/4.0	12	6	0	3	22/11.0		
Pittsburgh	1-0	18/18.0	1-2	1-2	0-0	1/1.0	1	5	0	0	3/3.0		
Providence	2-1	59/29.5	7-10	6-7	3-3	5/2.5	6	1	0	0	23/11.5		
Rutgers	1-1	34/34.0	2-6	2-6	0-0	2/2.0	8	1	0	2	6/6.0		
St. John's	0-0	0/0.0	0-0	0-0	0-0	0/0.0	0	0	0	0	0/0.0		
Seton Hall	1-1	15/15.0	0-0	0-0	0-0	2/2.0	4	2	0	0	0/0.0		
South Florida	1-1	26/26.0	1-4	1-3	3-4	1/0.0	2	0	0	1	6/6.0		
Syracuse	1-0	20/20.0	1-3	1-2	0-0	3/3.0	3	0	0	0	3/3.0		
Villanova	1-0	22/22.0	3-7	3-5	4-4	3/3.0	0	2	0	0	13/13.0		
West Virginia	1-0	27/27.0	1-2	1-2	0-0	1/1.0	3	0	0	0	3/3.0		

	Career Highs
Points	25 vs. Colgate (11-26-07)
Field Goals	8 vs. Colgate (11-26-07) and Eastern Michigan (12-1-07)
Field Goals Attempted	13 vs. Youngstown State (11-24-07) and Kansas State (12-4-07)
Field-Goal Percentage	1.000 on three occasions
Three-Point Field Goals	7 vs. Rider (12-28-06) and Colgate (11-26-07)
Three-Point Field Goals At	tempted 10 vs. Youngstown State (11-24-07) and Colgate (11-26-07)
Three-Point Field Goal Per	rcentage1.000 on three occasions
Free Throws	6 vs. Elon (12-16-06) and Youngstown State (11-24-07)
Free Throws Attempted	8 vs. Youngstown State (11-24-07)
Free-Throw Percentage	1.000 on 15 occasions
Rebounds	5 vs. Kansas State (12-4-07)
Assists	12 vs. Lafayette (11-14-06)
Blocked Shots	1 vs. IPFW (12-18-05)
Steals	
Minutes	

		Total						Rebo	unds							
Орр.	Min.	FG-FGA	Pct.	3FG-FGA	Pct.	FT-FTA	Pct.	Off.	Def.	Total	PF	Α	TO	BLK	Stl.	Pts.
Long Island (S)	32	2-5	.400	1-3	.333	2-2	1.000	0	1	1	2	7	2	0	0	7
Monmouth (S)	30	5-12	.417	3-9	.333	0-0	.000	1	3	4	0	3	3	0	1	13
Baylor (S)	39	1-11	.091	1-4	.250	0-1	.000	0	4	4	4	3	2	0	0	3
Georgia Tech (S)	36	3-8	.375	1-4	.250	0-0	.000	1	1	2	1	4	3	0	2	7
Youngstown State (S)	33	6-13	.462	5-10	.500	6-8	.750	0	1	1	1	3	2	0	1	23
Colgate (S)	32	8-12	.667	7-10	.700	2-2	1.000	0	2	2	0	5	0	0	1	25
Eastern Michigan (S)	34	8-10	.800	5-7	.714	0-0	.000	0	1	1	2	4	2	0	1	21
Kansas State (S)	36	6-13	.462	2-5	.400	4-4	1.000	1	4	5	2	2	2	0	2	18

Career Statistics																	
YEAR	G-S	MIN/AVG	FG-FGA	PCT.	3-Point FG-FGA	PCT.	FT-FTA	PCT.	Rebo	ounds D	тот	AVG.	AST.	STL	BLK	PF-D	PTS/AVG
2005-06	29-10	649/22.4	61-131	.466	40-93	.430	30-33	.909	11	37	48	1.7	72	16	1	37-1	192/6.6
BIG EAST	16-9	390/24.4	32-75	.427	22-55	.400	13-14	.929	8	27	35	2.2	48	6	0	23-1	99/6.2
2006-07	12-12	358/29.8	42-86	.488	26-56	.464	14-17	.824	7	20	27	2.3	65	13	0	6-0	124/10.3
BIG EAST	0-0	0/0.0	0-0	.000	0-0	.000	0-0	.000	0	0	0	0.0	0	0	0	0-0	0/0.0
2007-08	8-8	272/34.0	39-84	.464	25-52	.481	14-17	.824	3	17	20	2.5	31	8	0	12-0	117/14.6
BIG EAST	0-0	0/0.0	0-0	.000	0-0	.000	0-0	.000	0	0	0	0.0	0	0	0	0-0	0/0.0
TOTALS	49-30	1279/26.1	142-301	.472	91-201	.453	58-67	.866	21	74	95	1.9	168	37	1	55-1	433/8.8
BIG EAST	16-9	390/24.4	32-75	.427	22-55	.400	13-14	.929	8	27	35	2.2	48	6	0	23-1	99/6.2

0 5

0 0

14/4.7 2/1.0





Luke Zeller #40 Forward/Center • Junior • 6-10 • 239 Washington, Ind. (Washington)

JUNIOR SEASON (2007-08):

Matched career high 14 points in just 16 minutes of play against Colgate (11/26) ... knocked down four-of-five three point shots vs. the Raiders ...

was five-of-six (.833) against Long Island in the season opener, posting 12 points for the Irish (11/12) ... nailed two key three-pointers in second half of win versus Kansas State (12/4) ... comes off the bench to provide help down low, while also being able to find an outside shot.

	Career Stats vs. The BIG EAST													
				3Pt.										
Opponent	G-GS	Min.	FG- FGA	FG- FGA	FT- FTA	Reb.	Α	PF	BS	ST	Pts.			
Cincinnati	1-0	4/4.0	0-0	0-0	0-0	0/0.0	0	1	0	0	0/0.0			
Connecticut	1-0	6/6.0	2-4	1-3	0-0	2/2.0	0	0	0	0	5/5.0			
DePaul	3-1	39/9.8	0-5	0-4	1-2	10/5.0	2	5	0	3	1/0.3			
Georgetown	4-1	47/11.8	3-11	1-7	1-2	4/1.0	1	8	0	2	8/2.0			
Louisville	2-1	25/12.5	4-8	2-5	0-0	7/3.5	2	5	0	0	10/5.0			
Marquette	3-0	12/4.0	1-3	1-2	0-0	3/1.0	0	2	0	0	0/0.0			
Pittsburgh	1-1	38/38.0	4-12	3-10	0-0	5/5.0	3	3	1	0	11/11.0			
Providence	2-0	16/8.0	0-2	0-1	0-0	1/0.5	3	2	0	0	0/0.0			
Rutgers	2-0	8/4.0	1-1	0-0	0-0	2/1.0	0	2	0	0	2/1.0			
St. John's	1-0	9/9.0	0-1	0-1	0-0	1/1.0	0	3	0	0	0/0.0			
Seton Hall	2-0	6/3.0	1-2	0-1	0-0	0/0.0	1	1	0	0	2/0.5			
South Florida	3-0	32/10.7	3-8	1-6	0-0	8/2.7	1	0	1	0	7/2.3			
Syracuse	3-0	43/14.3	4-11	5-8	0-0	12/4.0	2	6	3	0	13/4.3			

Career H	ghs
Points	Elon (12-16-06) and Colgate (11-26-07)
Field Goals	5 on four occasions
Field Goals Attempted	
Field-Goal Percentage	1.000 on seven occasions
Three-Point Field Goals	
Three-Point Field Goals Attempted	
Three-Point Field Goal Percentage	1.000 on seven occasions
Free Throws	4 vs. Florida International (12-10-05)
Free Throws Attempted4 vs. Florida Intern	ational (12-10-05) and Lehigh (11-27-06)
Free-Throw Percentage	1.000 on four occasions
Rebounds	9 on three occasions
Assists	3 on four occasions
Blocked Shots	2 on three occasions
Steals	2 on three occasions
Minutes	

Season Stats

Villanova

West Virginia 2-2

3-0 29/9.7

18/9.0

5-12 3-9 1-2 3/1.0

1-2 0-1 0-0 2/1.0

		Total						Rebo	unds							
Орр.	Min.	FG-FGA	Pct.	3FG-FGA	Pct.	FT-FTA	Pct.	Off.	Def.	Total	PF	Α	TO	BLK	Stl.	Pts.
Long Island	17	5-6	.833	2-3	.667	0-0	.000	0	3	3	0	1	0	0	1	12
Monmouth	19	1-4	.250	0-1	.000	0-0	.000	1	3	4	2	2	1	0	0	2
Baylor	15	2-4	.500	1-1	1.000	1-2	.500	1	2	3	0	0	0	0	0	6
Georgia Tech	8	0-1	.000	0-1	.000	0-0	.000	0	0	0	0	0	0	0	0	0
Youngstown State	15	2-4	.500	0-1	.000	0-0	.000	0	2	2	3	0	0	1	0	4
Colgate	16	5-8	.625	4-5	.800	0-0	.000	3	1	4	2	0	0	0	2	14
Eastern Michigan	13	1-2	.500	1-1	1.000	0-0	.000	0	2	2	2	0	1	0	0	3
Kansas State	9	2-4	.500	2-4	.500	0-0	.000	1	0	1	0	0	0	0	0	6

Career Statistics																	
YEAR	G-S	MIN/AVG	FG-FGA	PCT.	3-Point FG-FGA	PCT.	FT-FTA	PCT.	Rebo	ounds D	тот	AVG.	AST.	STL	BLK	PF-D	PTS/AVG
2005-06	27-9	371/13.7	32-88	.364	20-59	.339	8-17	.471	22	63	85	3.1	28	3	7	40-1	92/3.4
BIG EAST	14-3	165/11.8	13-42	.310	8-30	.267	2-4	.500	11	21	32	2.3	13	1	3	20-0	36/2.6
2006-07	32-16	398/12.4	46-94	.489	17-43	.395	12-18	.667	24	45	69	2.2	16	8	12	67-1	121/3.8
BIG EAST	16-3	150/9.4	14-33	.424	6-22	.273	1-2	.500	6	20	26	1.6	4	3	3	22-0	35/2.2
2007-08	8-0	112/14.0	18-33	.545	10-17	.588	1-2	.500	6	13	19	2.4	3	3	1	11-0	47/5.9
BIG EAST	0-0	0/0.0	0-0	.000	0-0	.000	0-0	.000	0	0	0	0.0	0	0	0	0-0	0/0.0
TOTALS	67-25	881/13.1	96-215	.447	47-119	.395	21-37	.568	52	121	173	2.6	47	14	20	118-2	260/3.9
BIG EAST	30-6	315/10.5	27-75	.360	14-52	.269	3-6	.500	17	41	58	1.9	17	4	6	42-0	71/2.4









Luke Harangody #44 Forward • Sophomore • 6-8 • 251 Schererville, Ind. (Andrean)

SOPHOMORE SEASON (2007-08):

Leads team in scoring (17.5) and rebounding (8.9) ... despite suffering a torn ligament in his right thumb at the beginning of the season, has

been strong force inside for Notre Dame ... currently has a six-game double-figure scoring ... finished with third double-double of season as he finished with 19 points and career-high 14 rebounds vs. Kansas State (12/4) ... tallied 18 points and grabbed seven rebounds against Eastern Michigan (12/1) ... recorded third consecutive 20-plus point outing vs. Youngstown State (11/24) ... with a career-high 25 points and registered second consecutive doubledouble with 13 boards vs. the Penguins ... scored 22 points in back-to-back outings against Baylor (11/18) and Georgia Tech (11/19) at the Paradise Jam ... recorded first double-double of the season against the Yellow Jackets with 11 rebounds ... also played 35 minutes for a career high against Georgia Tech ... led the Irish in points (22), rebounds (11), steals (3) and blocked shots (3) vs. the Yellow Jackets ... started first career home-opener against Long Island, posting 15 points ... named to all-tournament team at Paradise Jam ... named to the BIG EAST Weekly Honor Roll (Nov. 26).

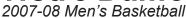
Career Stats vs. The BIG EAST													
				3Pt.									
Opponent	G-GS	Min.	FG-	FG-	FT-	Reb.	Α	PF	BS	ST	Pts.		
			FGA	FGA	FTA								
Cincinnati	1-1	27/27.0	5-8	0-0	1-2	8/8.0	4	2	0	1	11/11.0		
Connecticut	0-0	0/0.0	0-0	0-0	0-0	0/0.0	0	0	0	0	0/0.0		
DePaul	2-2	43/21.5	7-22	0-0	4-6	16/8.0	3	2	0	3	18/9.0		
Georgetown	2-1	36/18.0	4-12	0-0	8-10	5/2.5	3	9	0	2	16/8.0		
Louisville	1-0	21/21.0	7-11	0-0	1-1	6/6.0	0	1	0	0	15/15.0		
Marquette	1-1	29/29.0	6-12	1-1	8-11	7/7.0	7	2	0	2	21/21.0		
Pittsburgh	0-0	0/0.0	0-0	0-0	0-0	0/0.0	0	0	0	0	0/0.0		
Providence	1-1	12/12.0	3-5	0-0	0-0	2/2.0	1	4	0	0	6/6.0		
Rutgers	1-1	28/28.0	4-13	0-0	2-3	7/7.0	1	4	1	2	10/10.0		
St. John's	1-1	12/12.0	0-2	0-0	1-2	3/3.0	0	3	0	0	1/1.0		
Seton Hall	1-1	22/22.0	5-11	0-0	2-4	5/5.0	1	3	1	0	12/12.0		
South Florida	2-2	41/20.5	5-13	0-0	4-5	14/7.0	1	7	1	0	14/7.0		
Syracuse	2-2	63/31.5	15-33	0-0	11-12	24/12.0	0	7	1	1	41/20.5		
Villanova	2-2	56/28.0	6-14	0-0	5-6	11/5.5	1	6	2	2	17/8.5		
West Virginia	1-0	19/19.0	4-7	0-0	3-4	5/5.0	1	0	0	0	11/11.0		

Career Highs												
Points	25 vs. Youngtown State (11-24-07)											
Field Goals	12 vs. Youngstown State (11-24-07)											
Field Goals Attempted	20 vs. Marquette (2-24-07)											
Field-Goal Percentage												
Three-Point Field Goals												
Three-Point Field Goals Attempt	ted											
Three-Point Field Goal Percenta	ge—											
Free Throws	8 vs. Portland (12-19-06) and Marquette (2-24-07)											
Free Throws Attempted	9 on three occasions											
Free-Throw Percentage	1.000 on 14 occasions											
Rebounds	14 vs. Kansas State (12-4-07)											
Assists4 vs	s. Army (12-21-06) and Youngstown State (11-24-07)											
	3 vs. Georgia Tech (11-19-07)											
Steals	3 on four occasions											
Minutes												

		Total						Rebo	unds							
Орр.	Min.	FG-FGA	Pct.	3FG-FGA	Pct.	FT-FTA	Pct.	Off.	Def.	Total	PF	Α	TO	BLK	Stl.	Pts.
Long Island (S)	24	7-12	.583	0-0	.000	1-4	.250	1	5	6	3	3	5	2	1	15
Monmouth (S)	22	4-6	.667	0-0	.000	0-0	.000	1	4	5	2	2	0	0	0	8
Baylor (S)	29	9-14	.643	0-0	.000	4-5	.800	5	3	8	3	0	4	0	1	22
Georgia Tech (S)	35	8-19	.421	0-0	.000	6-9	.667	5	6	11	2	1	3	3	3	22
Youngstown State (S)	27	12-17	.706	0-0	.000	1-2	.500	1	12	13	2	4	1	0	1	25
Colgate (S)	19	5-11	.455	0-0	.000	1-1	1.000	2	5	7	3	1	0	0	1	11
Eastern Michigan (S)	25	7-12	.583	0-0	.000	4-4	1.000	3	4	7	3	3	1	1	1	18
Kansas State (S)	31	9-19	.474	0-0	.000	1-1	1.000	7	7	14	3	1	2	0	1	19

Career Statistics																	
					3-Point				Reb	ounds							
YEAR	G-S	MIN/AVG	FG-FGA	PCT.	FG-FGA	PCT.	FT-FTA	PCT.	0	D	TOT	AVG.	AST.	STL	BLK	PF-D	PTS/AVG
2006-07	32-16	658/20.6	133-290	.459	0-1	.000	93-114	.816	85	112	197	6.2	38	28	15	83-3	359/11.2
BIG EAST	16-13	354/22.1	62-149	.416	0-0	.000	39-52	.750	46	60	106	6.6	13	13	7	45-1	163/10.2
2007-08	8-8	212/26.5	61-110	.555	0-0	.000	18-26	.692	25	46	71	8.9	15	9	6	21-0	140/17.5
BIG EAST	0-0	0/0.0	0-0	.000	0-0	.000	0-0	.000	0	0	0	0.0	0	0	0	0-0	0/0.0
TOTALS	40-24	870/21.8	194-400	.485	0-1	.000	111-140	.793	110	158	268	6.7	53	37	21	104-3	499/12.5
BIG EAST	16-13	354/22.1	62-149	.416	0-0	.000	39-52	.750	46	60	106	6.6	13	13	7	45-1	163/10.2









Tory Jackson #2 Guard • Sophomore • 5-11 • 193 Saginaw, Mich. (Buena Vista)

SOPHOMORE SEASON (2007-08):

Has started 28 consecutive games ... despite struggling with his shot, has continued to put in quallity minutes for the Irish at guard ... had a season-

high 12 points vs. Kansas State (12/4) ... recorded seven assists against Colgate (11/26) ... had one of his best all-around outings to date with nine points, six rebounds and six assists vs. Youngstown State (11/24) ... scored 10 points against Georgia Tech (11/19) ... did not commit any turnovers against Baylor (11/18) ... started in first season-opener against Long Island, leading the Irish with eight assists.

Career Stats vs. The BIG EAST														
				3Pt.										
Opponent	G-GS	Min.	FG- FGA	FG- FGA	FT- FTA	Reb.	Α	PF	BS	ST	Pts.			
Cincinnati	1-1	34/34.0	3-9	2-4	2-2	2/2.0	6	3	0	0	10/10.0			
Connecticut	0-0	0/0.0	0-0	0-0	0-0	0/0.0	0	0	0	0	0/0.0			
DePaul	2-2	76/38.0	11-18	1-3	2-4	13/6.5	9	2	0	2	25/12.5			
Georgetown	2-2	74/37.0	10-24	1-3	4-5	12/6.0	8	5	0	1	25/12.5			
Louisville	1-1	35/35.0	5-8	0-2	4-7	5/5.0	4	2	0	3	14/14.0			
Marquette	1-1	40/40.0	6-12	1-1	8-11	7/2.0	7	2	0	2	21/21.0			
Pittsburgh	0-0	0/0.0	0-0	0-0	0-0	0/0.0	0	0	0	0	0/0.0			
Providence	1-1	35/35.0	3-7	1-3	3-4	1/1.0	4	4	1	4	10/10.0			
Rutgers	1-1	37/37.0	1-5	0-2	4-4	6/6.0	9	3	0	1	6/6.0			
St. John's	1-1	38/38.0	3-9	0-1	0-2	2/2.0	8	2	0	4	6/6.0			
Seton Hall	1-1	36/36.0	2-6	0-1	0-0	4/4.0	5	4	0	1	4/4.0			
South Florida	2-2	68/34.0	7-17	0-2	3-7	9/4.4	16	8	0	2	17/8.5			
Syracuse	2-2	75/37.5	6-13	1-4	14-18	8/4.0	16	6	0	7	27/13.5			
Villanova	2-2	65/32.5	3-12	1-6	6-6	4/2.0	12	7	0	4	13/6.5			
West Virginia	1-1	26/26.0	0-2	0-1	0-0	2/2.0	6	1	0	3	0/0.0			

Career Highs	
Points	21 vs. Marquette (2-24-07)
Field Goals	8 vs. Georgetown (3-9-07)
Field Goals Attempted	16 vs. Georgetown (3-9-07)
Field-Goal Percentage1.000 vs. Lehigh	(11-27-06) and Rider (11-28-06)
Three-Point Field Goals	2 vs. Cincinnati (2-18-07)
Three-Point Field Goals Attempted	4 on four occasions
Three-Point Field Goal Percentage	1.000 on three occasions
Free Throws	11 vs. Syracuse (1-30-07)
Free Throws Attempted	14 vs. Syracuse (1-30-07)
Free-Throw Percentage	1.000 on five occasions
Rebounds	9 vs. DePaul (2-20-07)
Assists	11 vs. South Florida (2-3-07)
Blocked Shots	1 on three occasions
Steals 5 vs. Winston-Salem St. (1	1-29-06) and Maryland (12-3-06)
Minutes	40 on three occsions

		Total						Rebo	unds							
Орр.	Min.	FG-FGA	Pct.	3FG-FGA	Pct.	FT-FTA	Pct.	Off.	Def.	Total	PF	Α	TO	BLK	Stl.	Pts.
Long Island (S)	28	2-4	.500	0-1	.000	0-0	.000	0	6	6	1	8	3	1	2	4
Monmouth (S)	33	1-6	.167	1-4	.250	0-1	.000	1	5	6	1	4	3	1	3	3
Baylor (S)	27	2-8	.250	0-4	.000	2-3	.667	0	2	2	3	3	0	0	3	6
Georgia Tech (S)	37	3-11	.273	0-3	.000	4-8	.500	1	3	4	3	3	5	0	2	10
Youngstown State (S)	33	2-4	.500	0-0	.000	5-8	.625	4	2	6	2	6	6	0	1	9
Colgate (S)	28	2-3	.667	0-0	.000	0-0	.000	1	2	3	2	7	1	0	3	4
Eastern Michigan (S)	34	3-10	.300	1-3	.333	0-1	.000	1	1	2	1	4	1	0	0	7
Kansas State (S)	36	5-14	.357	0-4	.000	2-4	.500	1	2	3	1	5	7	0	2	12

Career Statistics																	
				3-Point Rebounds													
YEAR	G-S	MIN/AVG	FG-FGA	PCT.	FG-FGA	PCT.	FT-FTA	PCT.	0	D	TOT	AVG.	AST.	STL	BLK	PF-D	PTS/AVG
2006-07	32-20	891/27.8	84-202	.416	13-54	.241	68-108	.630	35	70	105	3.3	139	59	11	80-1	249/7.8
BIG EAST	16-16	560/35.0	50-121	.413	7-31	.226	43-61	.705	20	42	62	3.9	96	28	1	44-1	150/9.4
2007-08	8-8	256/32.0	20-60	.333	2-19	.105	13-25	.520	9	23	32	4.0	40	16	2	14-0	55/6.9
BIG EAST	0-0	0/0	0-0	.000	0-0	.000	0-0	.000	0	0	0	0.0	0	0	0	0-0	0/0
TOTALS	40-28	1147/28.7	104-262	.397	15-73	.205	81-133	.609	44	93	137	3.4	179	75	3	93-1	304/7.6
BIG EAST	16-16	560/35.0	50-121	.413	7-31	.226	43-61	.705	20	42	62	3.9	96	28	1	44-1	150/9.4





Jonathan Peoples #20 Guard Sophomore • 6-3 • 215 Bellwood, III. (St. Joseph)

SOPHOMORE SEASON (2007-08):

Reserve guard off the bench and serves as backup to McAlarney and Jackson ... set career high assists with four against Colgate (11/26) ...

posted career high 20 minutes against Baylor (11/18) ... was 3-of-4 from the field (2-of-2 from behind the arc) against Monmouth, posting a season high eight points (11/16).

Career Stats vs. The BIG EAST														
Opponent	G-GS	Min.	FG- FGA	3Pt. FG- FGA	FT- FTA	Reb.	Α	PF	BS	ST	Pts.			
Cincinnati	1-1	29/29.0	1-3	0-0	3-5	7/7.0	0	3	0	0	5/5.0			
Connecticut	2-0	27/13.5	2-5	2-2	0-2	7/3.5	0	2	0	1	6/6.0			
DePaul	4-2	112/28.0	15-24	7-8	5-8	25/6.3	7	7	4	3	42/10.5			
Georgetown	5-4	127/25.4	12-29	4-9	15-15	30/6.0	4	10	4	4	40/8.0			
Louisville	2-1	47/23.5	2-11	1-4	8-10	13/6.5	7	8	3	0	13/6.5			
Marquette	3-2	80/26.7	7-19	0-4	2-3	10/3.3	1	5	3	1	16/5.3			
Pittsburgh	1-0	15/15.0	2-2	0-0	2-2	2/2.0	0	3	0	0	6/6.0			
Providence	4-2	77/19.3	10-23	0-3	5-12	19/4.8	1	7	5	1	28/7.0			
Rutgers	2-1	40/20.0	5-9	1-1	4-5	8/4.0	3	5	1	0	15/7.5			
St. John's	1-1	27/27.0	1-8	0-3	5-6	9/9.0	0	3	2	1	7/7.0			
Seton Hall	2-1	46/23.0	5-7	1-2	15-19	10/5.0	2	6	3	0	26/13.0			
South Florida	3-1	75/25.0	8-16	3-3	12-14	22/7.3	1	7	7	2	31/10.3			
Syracuse	2-2	53/26.5	5-17	1-2	12-15	11/5.5	1	2	2	1	17/8.5			
Villanova	3-3	67/22.3	7-19	0-3	7-10	21/7.0	0	9	2	3	21/7.0			
West Virginia	3-1	42/14.0	2-5	0-0	4-7	12/4.0	1	3	1	0	8/2.7			

Career Highs	3
Points	9 vs. Seton Hall (1-14-07)
Field Goals	3 vs. Monmouth (11-16-07)
Field Goals Attempted	
Field-Goal Percentage	1.000 on seven occasions
Three-Point Field Goals2 vs. Seton Hall (1-	-14-07) and Monmouth (11-16-07)
Three-Point Field Goals Attempted	4 vs. Colgate (11-26-07)
Three-Point Field Goal Percentage	1.000 on six occasions
Free Throws	3 vs. Eastern Michigan (12-1-07)
Free Throws Attempted	4 on three occasions
Free-Throw Percentage	1.000 on three occasions
Rebounds	5 vs. South Florida (1-21-07)
Assists	4 vs. Colgate (11-26-07)
Blocked Shots	
Steals	3 vs. Villanova (1-17-07)
Minutes	

		Total						Rebo	unds							
Орр.	Min.	FG-FGA	Pct.	3FG-FGA	Pct.	FT-FTA	Pct.	Off.	Def.	Total	PF	Α	TO	BLK	Stl.	Pts.
Long Island	15	2-6	.333	1-3	.333	0-0	.000	3	0	3	0	1	0	0	1	5
Monmouth	13	3-4	.750	2-2	1.000	0-0	.000	0	1	1	2	1	0	0	0	8
Baylor	20	0-2	.000	0-1	.000	22	1.000	2	1	3	3	2	0	0	1	2
Georgia Tech	8	0-1	.000	0-1	.000	0-0	.000	0	0	0	0	0	1	0	0	0
Youngstown State	18	1-2	.500	0-1	.000	0-2	.000	0	2	2	0	1	1	0	1	2
Colgate	18	1-8	.125	1-4	.250	1-2	.500	2	1	3	0	4	0	0	0	4
Eastern Michigan	16	0-1	.000	0-1	.000	4-4	1.000	1	0	1	1	2	1	0	0	4
Kansas State	15	1-5	.200	0-3	.000	0-0	.000	1	2	3	0	0	0	0	0	2

Career Statistics																	
YEAR	G-S	MIN/AVG	FG-FGA	PCT.	3-Point FG-FGA	PCT.	FT-FTA	PCT.	Reb	ounds	тот	AVG.	AST.	STL	BLK	PF-D	PTS/AVG
														SIL	DLN		
2006-07	26-0	166/6.4	16-34	.471	8-17	.471	8-10	.800	2	18	20	0.8	19	8	1	10-0	48/1.8
BIG EAST	16-0	110/6.9	9-19	.474	5-10	.500	3-4	.750	2	11	13	0.9	15	6	1	8-0	26/1.6
2007-08	8-0	123/15.4	8-29	.276	4-16	.250	7-8	.875	9	7	16	2.0	11	3	0	6-0	27/3.4
BIG EAST	0-0	0/0.0	0-0	.000	0-0	.000	0-0	.000	0	0	0	0.0	0	0	0	0-0	0/0.0
TOTALS	34-0	289/8.5	24-63	.381	12-33	.364	15-18	.833	11	25	36	1.1	30	11	1	16-0	75/2.2
BIG EAST	16-0	110/6.9	9-19	.474	5-10	.500	3-4	.750	2	11	13	0.9	15	6	1	8-0	26/1.6









Tim Abromaitis #21 Forward • Freshman • 6-8 • 224 Unionville, Conn. (Farmington)

FRESHMAN SEASON (2007-08):

Has seen game action three times as a newcomer \dots recorded three points and three rebounds in only four minutes of play against Monmouth

(11/16) ... scored first collegiate points on only field goal attempt in season opener vs. Long Island (11/12).

Career Stats vs. The BIG EAST													
				3Pt.		ъ.		D.F.	-	0 T	D:		
Opponent	G-GS	Min.	FG- FGA	FG- FGA	FT- FTA	Reb.	Α	PF	BS	ST	Pts.		
Cincinnati	0-0	00/00	0-0	0-0	0-0	0-0	0	0	0	0	0/0		
Connecticut	0-0	00/00	0-0	0-0	0-0	0-0	0	0	0	0	0/0		
DePaul	0-0	00/00	0-0	0-0	0-0	0-0	0	0	0	0	0/0		
Georgetown	0-0	00/00	0-0	0-0	0-0	0-0	0	0	0	0	0/0		
Louisville	0-0	00/00	0-0	0-0	0-0	0-0	0	0	0	0	0/0		
Marquette	0-0	00/00	0-0	0-0	0-0	0-0	0	0	0	0	0/0		
Pittsburgh	0-0	00/00	0-0	0-0	0-0	0-0	0	0	0	0	0/0		
Providence	0-0	00/00	0-0	0-0	0-0	0-0	0	0	0	0	0/0		
Rutgers	0-0	00/00	0-0	0-0	0-0	0-0	0	0	0	0	0/0		
St. John's	0-0	00/00	0-0	0-0	0-0	0-0	0	0	0	0	0/0		
Seton Hall	0-0	00/00	0-0	0-0	0-0	0-0	0	0	0	0	0/0		
South Florida	0-0	00/00	0-0	0-0	0-0	0-0	0	0	0	0	0/0		
Syracuse	0-0	00/00	0-0	0-0	0-0	0-0	0	0	0	0	0/0		
Villanova	0-0	00/00	0-0	0-0	0-0	0-0	0	0	0	0	0/0		
West Virginia	0-0	00/00	0-0	0-0	0-0	0-0	0	0	0	0	0/0		

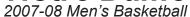
Career Highs	
Points3 vs. Monmouth (11-16-07)	
Field Goals1 vs. Long Island (11-12-07) and Monmouth (11-16-07)	
Field Goals Attempted2 vs. Monmouth (11-16-07)	
Field-Goal Percentage1.000 vs Long Island (11-12-07)	
Three-Point Field Goals	
Three-Point Field Goals Attempted1 vs. Monmouth (11-16-07)	
Three-Point Field Goal Percentage—	
Free Throws1 vs. Monmouth (11-16-07)	
Free Throws Attempted1 vs. Monmouth (11-16-07)	
Free-Throw Percentage	
Rebounds3 vs. Monmouth (11-16-07)	
Assists—	
Blocked Shots	
Steals—	
Minutes4 on three occasions	

		Total						Rebo	unds							
Орр.	Min.	FG-FGA	Pct.	3FG-FGA	Pct.	FT-FTA	Pct.	Off.	Def.	Total	PF	Α	TO	BLK	Stl.	Pts.
Long Island	4	1-1	1.000	0-0	.000	0-0	.000	0	0	0	0	0	0	0	0	2
Monmouth	4	1-2	.500	0-1	.000	1-1	1.000	1	2	3	0	0	1	0	0	3
Baylor	DNP															
Georgia Tech	DNP															
Youngstown State	1	0-0	.000	0-0	.000	0-0	.000	0	0	0	0	0	1	0	0	0
Colgate	4	0-3	.000	0-2	.000	0-0	.000	1	1	2	0	0	1	1	1	0
Eastern Michigan	DNP															
Kansas State	DNP															

							Career Sta	atistics									
YEAR	G-S	MIN/AVG	FG-FGA	PCT.	3-Point FG-FGA	PCT.	FT-FTA	PCT.	Reb O	ounds D	тот	AVG.	AST.	STL	BLK	PF-D	PTS/AVG
2007-08	4-0	13/3.3	2-6	.333	0-3	.000	1-1	1.000	2	3	5	1.3	0	1	1	0-0	5/1.3
BIG EAST	0-0	0/0.0	0-0	.000	0-0	.000	0-0	.000	0	0	0	0.0	0	0	0	0-0	0/0.0
TOTALS	4-0	13/3.3	2-6	.333	0-3	.000	1-1	1.000	2	3	5	1.3	0	1	1	0-0	5/1.3
BIG EAST	0-0	0/0.0	0-0	.000	0-0	.000	0-0	.000	0	0	0	0.0	0	0	0	0-0	0/0.0









Tyrone Nash #1 Guard • Freshman • 6-7 • 220 Queens, N.Y. (Lawrence Woodmere Academy/ **Northfield Mount Hermon)**

FRESHMAN SEASON (2007-08):

Recorded 11 minutes of play against Colgate (11/26) ... had one blocked shot and two assists (season highs) vs. the Raiders ... recorded six rebounds in just four minutes of play in the season opener against Long Island (11/12) .. also scored a basket in the final minutes of the contest with the Blackbirds.

Career Stats vs. The BIG EAST													
				3Pt.									
Opponent	G-GS	Min.	FG- FGA	FG- FGA	FT- FTA	Reb.	Α	PF	BS	ST	Pts.		
Cincinnati	0-0	00/00	0-0	0-0	0-0	0-0	0	0	0	0	0/0		
Connecticut	0-0	00/00	0-0	0-0	0-0	0-0	0	0	0	0	0/0		
DePaul	0-0	00/00	0-0	0-0	0-0	0-0	0	0	0	0	0/0		
Georgetown	0-0	00/00	0-0	0-0	0-0	0-0	0	0	0	0	0/0		
Louisville	0-0	00/00	0-0	0-0	0-0	0-0	0	0	0	0	0/0		
Marquette	0-0	00/00	0-0	0-0	0-0	0-0	0	0	0	0	0/0		
Pittsburgh	0-0	00/00	0-0	0-0	0-0	0-0	0	0	0	0	0/0		
Providence	0-0	00/00	0-0	0-0	0-0	0-0	0	0	0	0	0/0		
Rutgers	0-0	00/00	0-0	0-0	0-0	0-0	0	0	0	0	0/0		
St. John's	0-0	00/00	0-0	0-0	0-0	0-0	0	0	0	0	0/0		
Seton Hall	0-0	00/00	0-0	0-0	0-0	0-0	0	0	0	0	0/0		
South Florida	0-0	00/00	0-0	0-0	0-0	0-0	0	0	0	0	0/0		
Syracuse	0-0	00/00	0-0	0-0	0-0	0-0	0	0	0	0	0/0		
Villanova	0-0	00/00	0-0	0-0	0-0	0-0	0	0	0	0	0/0		
West Virginia	0-0	00/00	0-0	0-0	0-0	0-0	0	0	0	0	0/0		

Career High	ns
Points	2 vs. Long Island (11-12-07)
Field Goals	
Field Goals Attempted	5 vs. Long Island (11-12-07)
Field-Goal Percentage	200 vs. Long Island (11-12-07)
Three-Point Field Goals	
Three-Point Field Goals Attempted	
Three-Point Field Goal Percentage	
Free Throws	1 vs. Colgate (11-26-07)
Free Throws Attempted	2 vs. Colgate (11-26-07)
Free-Throw Percentage	
Rebounds	6 vs. Long Island (11-12-07)
Assists	2 vs. Colgate (11-26-07)
Blocked Shots	1 vs. Colgate (11-26-07)
Steals	
Minutes	11 vs. Colgate (11-26-07)

	Coulon State															
		Total						Rebo	unds							
Орр.	Min.	FG-FGA	Pct.	3FG-FGA	Pct.	FT-FTA	Pct.	Off.	Def.	Total	PF	Α	TO	BLK	Stl.	Pts.
Long Island	4	1-5	.200	0-0	.000	0-0	.000	4	2	6	0	1	0	0	0	2
Monmouth	4	0-0	.000	0-0	.000	0-0	.000	0	0	0	0	1	0	0	0	0
Baylor	DNP															
Georgia Tech	DNP															
Youngstown State	3	0-0	.000	0-0	.000	0-0	.000	0	0	0	0	0	0	0	1	0
Colgate	11	0-2	.000	0-0	.000	1-2	.500	0	3	3	3	2	0	1	0	1
Eastern Michigan	DNP															
Kansas State	DNP															

							Career Sta	atistics									
YEAR	G-S	MIN/AVG	FG-FGA	PCT.	3-Point FG-FGA	PCT.	FT-FTA	PCT.	Reb O	ounds D	тот	AVG.	AST.	STL	BLK	PF-D	PTS/AVG
2007-08	4-0	22/5.5	1-7	.143	0-0	.000	1-2	.500	4	5	9	2.3	4	1	1	3-0	3/.08
BIG EAST	0-0	0/0.0	0-0	.000	0-0	.000	0-0	.000	0	0	0	0.0	0	0	0	0-0	0/0.0
TOTALS	4-0	22/5.5	1-7	.143	0-0	.000	1-2	.500	4	5	9	2.3	4	1	1	3-0	3/.08
BIG EAST	0-0	0/0.0	0-0	.000	0-0	.000	0-0	.000	0	0	0	0.0	0	0	0	0-0	0/0.0









Ty Proffitt #13 Guard • Freshman • 6-4 • 206 London, Ky. (South Laurel)

FRESHMAN SEASON (2007-08):

Missed the first four games of the season after suffering a groin injury in practice ... scored two points in four minutes of play against Colgate

(11/26) ... played in his first collegaite game vs. Youngstown State (11/24).

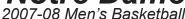
		Ca	areer S	tats v	/s. Th	ne BIG	EA:	ST			
				3Pt.							
Opponent	G-GS	Min.	FG- FGA	FG- FGA	FT- FTA	Reb.	Α	PF	BS	ST	Pts.
Cincinnati	0-0	00/00	0-0	0-0	0-0	0-0	0	0	0	0	0/0
Connecticut	0-0	00/00	0-0	0-0	0-0	0-0	0	0	0	0	0/0
DePaul	0-0	00/00	0-0	0-0	0-0	0-0	0	0	0	0	0/0
Georgetown	0-0	00/00	0-0	0-0	0-0	0-0	0	0	0	0	0/0
Louisville	0-0	00/00	0-0	0-0	0-0	0-0	0	0	0	0	0/0
Marquette	0-0	00/00	0-0	0-0	0-0	0-0	0	0	0	0	0/0
Pittsburgh	0-0	00/00	0-0	0-0	0-0	0-0	0	0	0	0	0/0
Providence	0-0	00/00	0-0	0-0	0-0	0-0	0	0	0	0	0/0
Rutgers	0-0	00/00	0-0	0-0	0-0	0-0	0	0	0	0	0/0
St. John's	0-0	00/00	0-0	0-0	0-0	0-0	0	0	0	0	0/0
Seton Hall	0-0	00/00	0-0	0-0	0-0	0-0	0	0	0	0	0/0
South Florida	0-0	00/00	0-0	0-0	0-0	0-0	0	0	0	0	0/0
Syracuse	0-0	00/00	0-0	0-0	0-0	0-0	0	0	0	0	0/0
Villanova	0-0	00/00	0-0	0-0	0-0	0-0	0	0	0	0	0/0
West Virginia	0-0	00/00	0-0	0-0	0-0	0-0	0	0	0	0	0/0

Career Highs	
Points	2 vs. Colgate (11-26-07)
Field Goals	1 vs. Colgate (11-26-07)
Field Goals Attempted	2 vs. Colgate (11-26-07)
Field-Goal Percentage	500 vs. Colgate (11-26-07)
Three-Point Field Goals	—
Three-Point Field Goals Attempted	1 vs. Colgate (11-26-07)
Three-Point Field Goal Percentage	
Free Throws	
Free Throws Attempted	
Free-Throw Percentage	
Rebounds	
Assists	
Blocked Shots	
Steals	
Minutes	

Stl. Pts.
0 0
0 2

							Career Sta	atistics									
YEAR	G-S	MIN/AVG	FG-FGA	PCT.	3-Point FG-FGA	PCT.	FT-FTA	PCT.	Reb O	ounds D	тот	AVG.	AST.	STL	BLK	PF-D	PTS/AVG
2007-08	2-0	4/2.0	1-2	.500	0-1	.000	0-0	.000	0	0	0	0.0	0	0	0	0-0	2/1.0
BIG EAST	0-0	0/0.0	0-0	.000	0-0	.000	0-0	.000	0	0	0	0.0	0	0	0	0-0	0/0.0
TOTALS	2-0	4/2.0	1-2	.500	0-1	.000	0-0	.000	0	0	0	0.0	0	0	0	0-0	2/1.0
BIG EAST	0-0	0/0.0	0-0	.000	0-0	.000	0-0	.000	0	0	0	0.0	0	0	0	0-0	0/0.0









Carleton Scott #34 Forward • Freshman • 6-7 • 194 San Antonio, Texas (James Madison)

FRESHMAN SEASON (2007-08):
Has not seen game time with the Irish this season.

		Ca	areer S	tats v	/s. Tł	ne BIG	EAS	ST			
				3Pt.							
Opponent	G-GS	Min.	FG-	FG-	FT-	Reb.	Α	PF	BS	ST	Pts.
			FGA	FGA	FTA						
Cincinnati	0-0	00/00	0-0	0-0	0-0	0-0	0	0	0	0	0/0
Connecticut	0-0	00/00	0-0	0-0	0-0	0-0	0	0	0	0	0/0
DePaul	0-0	00/00	0-0	0-0	0-0	0-0	0	0	0	0	0/0
Georgetown	0-0	00/00	0-0	0-0	0-0	0-0	0	0	0	0	0/0
Louisville	0-0	00/00	0-0	0-0	0-0	0-0	0	0	0	0	0/0
Marquette	0-0	00/00	0-0	0-0	0-0	0-0	0	0	0	0	0/0
Pittsburgh	0-0	00/00	0-0	0-0	0-0	0-0	0	0	0	0	0/0
Providence	0-0	00/00	0-0	0-0	0-0	0-0	0	0	0	0	0/0
Rutgers	0-0	00/00	0-0	0-0	0-0	0-0	0	0	0	0	0/0
St. John's	0-0	00/00	0-0	0-0	0-0	0-0	0	0	0	0	0/0
Seton Hall	0-0	00/00	0-0	0-0	0-0	0-0	0	0	0	0	0/0
South Florida	0-0	00/00	0-0	0-0	0-0	0-0	0	0	0	0	0/0
Syracuse	0-0	00/00	0-0	0-0	0-0	0-0	0	0	0	0	0/0
Villanova	0-0	00/00	0-0	0-0	0-0	0-0	0	0	0	0	0/0
West Virginia	0-0	00/00	0-0	0-0	0-0	0-0	0	0	0	0	0/0

Career Highs
Points
Field Goals
Field Goals Attempted
Field-Goal Percentage
Three-Point Field Goals
Three-Point Field Goals Attempted
Three-Point Field Goal Percentage
Free Throws
Free Throws Attempted
Free-Throw Percentage
Rebounds
Assists
Blocked Shots
Steals
Minutes

		Total						Rebo	unds							
Орр.	Min.	FG-FGA	Pct.	3FG-FGA	Pct.	FT-FTA	Pct.	Off.	Def.	Total	PF	Α	TO	BLK	Stl.	Pts.
Long Island	DNP															
Monmouth	DNP															
Baylor	DNP															
Georgia Tech	DNP															
Youngstown State	DNP															
Colgate	DNP															
Eastern Michigan	DNP															
Kansas State	DNP															

							Career Sta	atistics									
YEAR	G-S	MIN/AVG	FG-FGA	PCT.	3-Point FG-FGA	PCT.	FT-FTA	PCT.	Reb O	ounds D	тот	AVG.	AST.	STL	BLK	PF-D	PTS/AVG
2007-08	0-0	0/0.0	0-0	.000	0-0	.000	0-0	.000	0	0	0	0.0	0	0	0	0-0	0/0.0
BIG EAST	0-0	0/0.0	0-0	.000	0-0	.000	0-0	.000	0	0	0	0.0	0	0	0	0-0	0/0.0
TOTALS	0-0	0/0.0	0-0	.000	0-0	.000	0-0	.000	0	0	0	0.0	0	0	0	0-0	0/0.0
BIG EAST	0-0	0/0.0	0-0	.000	0-0	.000	0-0	.000	0	0	0	0.0	0	0	0	0-0	0/0.0









Tim Andree #41 Forward • Sophomore • 6-7 • 210 Colts Neck, N.J. (Christian Brothers Academy)

SOPHOMORE SEASON (2007-08):

Returns as second-year walk-on ... saw game time against Monmouth at the Paradise Jam, scoring two points in only two minutes of play (11/16).

A 117.1
Career Highs
oints2 vs. Army (2-21-06) and Monmouth (11-16-07)
ield Goals1 vs. Army (2-21-06) and Monmouth (11-16-07)
ield Goals Attempted2 vs. Army (2-21-06)
ield-Goal Percentage1.000 vs. Monmouth (11-16-07)
hree-Point Field Goals
hree-Point Field Goals Attempted
hree-Point Field Goal Percentage
ree Throws
ree Throws Attempted
ree-Throw Percentage
ebounds
ssists
locked Shots
teals
linutes

Season Stats

		Total						Rebo	unds							
Орр.	Min.	FG-FGA	Pct.	3FG-FGA	Pct.	FT-FTA	Pct.	Off.	Def.	Total	PF	Α	TO	BLK	Stl.	Pts.
Monmouth	2	1-1	1.000	0-0	.000	0-0	.000	0	0	0	0	0	0	0	0	2
Colgate	1	0-0	.000	0-0	.000	0-0	.000	0	0	0	0	0	0	0	0	0

							Career Sta	atistics									
					3-Point				Rebo	unds					D. 16		
YEAR	G-S	MIN/AVG	FG-FGA	PCT.	FG-FGA	PCT.	FT-FTA	PCT.	0	<u> </u>	TOT	AVG.	AST.	STL	BLK	PF-D	PTS/AVG
2006-07	5-0	9/1.8	1-2	.500	0-0	.000	0-2	.000	1	0	1	0.2	0	0	0	1-0	2/0.4
BIG EAST	0-0	0/0.0	0-0	.000	0-0	.000	0-0	.000	0	0	0	0.0	0	0	0	0-0	0/0.0
2007-08	2-0	3/1.5	1-1	1.000	0-0	.000	0-0	.000	0	0	0	0.0	0	0	0	0-0	2/1.0
BIG EAST	0-0	0/0.0	0-0	.000	0-0	.000	0-0	.000	0	0	0	0.0	0	0	0	0-0	0/0.0
TOTALS	7-0	12/1.7	2-3	.667	0-0	.000	0-2	.000	1	0	1	0.1	0	0	0	1-0	4/0.6
BIG EAST	0-0	0/0.0	0-0	.000	0-0	.000	0-0	.000	0	0	0	0.0	0	0	0	0-0	0/0.0



Tom Kopko #5 Guard • Freshman • 6-7 • 210 Chicago, III. (St. Laurence)

FRESHMAN SEASON (2007-08):

First-year walk on ... saw game time against Monmouth at the Paradise Jam, recording two rebounds in just two minutes of play (11/16).

Career High	าร
Points	
Field Goals	
Field Goals Attempted	1 vs. Monmouth (11-16-07)
Field-Goal Percentage	<u> </u>
Three-Point Field Goals	
Three-Point Field Goals Attempted	1 vs. Monmouth (11-16-07)
Three-Point Field Goal Percentage	<u> </u>
Free Throws	
Free Throws Attempted	1 vs. Monmouth (11-16-07)
Free-Throw Percentage	<u> </u>
Rebounds	2 vs. Monmouth (11-16-07)
Assists	<u> </u>
Blocked Shots	
Steals	
Minutes	

		iolai						Keno	unus							
Орр.	Min.	FG-FGA	Pct.	3FG-FGA	Pct.	FT-FTA	Pct.	Off.	Def.	Total	PF	Α	TO	BLK	Stl.	Pts.
Monmouth	2	0-1	.000	0-1	.000	0-1	.000	1	1	2	0	0	0	0	0	0
Colgate	1	0-0	.000	0-0	.000	0-0	.000	0	0	0	0	0	0	0	0	0

							Career Sta	atistics									
YEAR	G-S	MIN/AVG	FG-FGA	PCT.	3-Point FG-FGA	PCT.	FT-FTA	PCT.	Rebo	ounds D	тот	AVG.	AST.	STL	BLK	PF-D	PTS/AVG
2007-08	2-0	3/1.5	0-1	.000	0-1	.000	0-1	.000	1	1	2	1.0	0	0	0	0-0	0/0.0
BIG EAST	0-0	0/0	0-0	.000	0-0	.000	0-0	.000	0	0	0	0.0	0	0	0	0-0	0/0.0
TOTALS	2-0	3/1.5	0-1	.000	0-1	.000	0-1	.000	1	1	2	1.0	0	0	0	0-0	0/0.0
BIG EAST	0-0	0/0.0	0-0	.000	0-0	.000	0-0	.000	0	0	0	0.0	0	0	0	0-0	0/0.0



2007-08 Box Scores

Notre Dame 82, Long Island 50 Joyce Center - Notre Dame, Ind.

Game 1

Baylor 68, Notre Dame 64 November 18, 2007

Game 3

University of the Virgin Islands Sports & Fitness Center — St. Thomas, USVI

PF	TP	Α	TO	BK	ST	MIN
2	14	1	2	0	1	27
5	2	1	3	1	2	13
3	12	1	1	1	1	18
0	17	2	4	1	1	30
0	4	1	3	0	0	17
4	6	1	1	0	2	22
2	2	0	0	1	0	27
4	0	2	1	0	0	22
1	11	2	0	0	1	24
21	68	11	15	4	8	200
	2 5 3 0 0 4 2 4	2 14 5 2 3 12 0 17 0 4 4 6 2 2 4 0 1 11	2 14 1 5 2 1 3 12 1 0 17 2 0 4 1 4 6 1 2 2 0 4 0 2 1 11 2	2 14 1 2 5 2 1 3 3 12 1 1 0 17 2 4 0 4 1 3 4 6 1 1 2 2 0 0 4 0 2 1 1 11 2 0	2 14 1 2 0 5 2 1 3 1 3 12 1 1 1 0 17 2 4 1 0 4 1 3 0 4 6 1 1 0 2 2 0 0 1 4 0 2 1 0	2 14 1 2 0 1 5 2 1 3 1 2 10 17 2 4 1 1 0 17 2 4 1 1 0 4 1 3 0 0 4 6 1 1 0 2 2 2 0 0 1 0 4 0 2 1 0 0 1 1 1 2 0 0 1

FG%: 1st Half 12-30, .400; 2nd Half 12-28, .429; Game .414; 3-PT%: 1st Half 5-14, .357; 2nd Half 3-8, .375; Game .364; FT%: 1st Half 3-8, .375; 2nd Half 9-12, .750; Game .600; Deadball: 4.

		3-pt									
Notre Dame	FG-A	FG-A	FT-A	REB	PF	TP	Α	TO	BK	ST	MIN
Rob Kurz	2-11	2-4	7-8	1-4-5	4	13	0	2	0	1	27
Luke Harangody	9-14	0-0	4-5	5-3-8	3	22	0	4	0	1	29
Tory Jackson	2-8	0-4	2-3	0-2-2	3	6	3	0	0	3	27
Kyl e McAlarney	1-11	1-4	0-1	0-4-4	4	3	3	2	0	0	39
Ryan Ayers	3-6	3-5	0-0	1-2-3	3	9	1	1	0	0	27
Jonathan Peoples	0-2	0-1	2-2	2-1-3	3	2	2	0	0	1	20
Zach Hillesland	1-3	0-0	1-2	2-3-5	1	3	1	1	0	0	16
Luke Zeller	2-4	1-1	1-2	1-2-3	0	6	0	0	0	0	15
Team				4-1-5							
TOTALS	320-59	7-19	17-23	16-22-38	21	64	10	10	0	6	200
FG%: 1st Half 12-31,	.387; 2nd Hal	f 8-28,	.286; Game	.339; 3-P1	%: 1st	Half 6	5-12, .5	500; 2	2nd Ha	alf 1-7	7, .143; G

.368: FT%: 1st Half 8-9. .889: 2nd Half 9-144. .643: Game .739: Deadball: 3.

SCORE BY PERIODS	1	2	F
Baylor	32	36	68
Notre Dame	38	26	64
OFFICIALS: Jamie Luckie, Jim I	Hanev. Tim	Kellv	

TECHNICALS: None

ATTENDANCE: 2, 339
Notes: Luke Harangody matched his career-high with 22-point effort with a career-high nine field goals ... It marked the fourth 20-plus point outing of his career ... Notre Dame led for the entire game until the Bears took the lead with 3:15 remaining before the Irish regained the lead briefly ... With the score tied at 62-62, Baylor outscored the Irish 8-2 in the final 1:19 of the contest.

November 12, 2007

Long Island
Eugene Kotorobai
Ron Manigault 1-5 0-0 0-0 0-4 0-6 3-4 1-1 1-4 26 12 10 28 27 31 10 0-0 0-0 2-2 0-0 3-3 0-0 0-0 006212332 0 0 Aurimas Adomaitis Jaytornah Wisseh 0-3 2-9 2-0-2 0 1-10 3-8 1-1 1-5 1-3 0-1-1 0 David Hicks Kyle Johnson Alan Mozee 0-0-0 Tyrone Mattison 0-2-2 1-0-1 0 2 0 17 0 2 0 0 0 lke Udanoh 15 24 Ŏ 2 Kellen Allen 0-0 2-2 4-2-6 16 Team TOTALS

TURLS 18-65 6-24 8-9 13-24-37 12 50 13 12 4 3 200 FG%: 1st Half 9-34, .265; 2nd Half 9-31, .290; Game .277; 3-PT%: 1st Half 3-16, .188; 2nd Half 3-8, .375; Game .250; FT%: 1st Half 2-2, 1.000; 2nd Half 6-7, .857; Game .889; Deadball: 0.

REB 2-8-10 1-5-6 Notre Dame Rob Kurz <u>TP</u> 19 15 8-12 7-12 28 24 28 32 24 4 0-0 Luke Harangody 3 5 0-1 1-3 2-4 0-0 Tory Jackson Kyl e McAlarney 3 2 0 2-4 2-5 3-8 1-5 2-6 1-1 0-0 2-2 0-0 0-0 0-0 0-0 0-1 0-6-6 4 8 0-1-1 0-4-4 4-2-6 2 Ryan Ayers 8 2 5 2 Tyrone Nash ŏ Ó 000 0 0 0 1 1-3 0-0 3-0-3 15 4 Jonathan Peoples 0 1 Ö Ó Tim Abromaitis Zach Hillesland 4-9 0-0 2-5-7 8 0-3-3 Luke Zeller 5-6 2-3 0-0 0 12 1 0 0 1 Team TOTALS <u>leam</u> 1-1-∠
TOTALS 35-68 7-17 5-9 13-35-48 12 82 28 11 9 7 200
FG%: 1st Half 17-33, .515; 2nd Half 18-35, .514; Game .515; 3-PT%: 1st Half 3-8, .375; 2nd Half 4-9, .444; Game

.412; FT%: 1st Half 2-5, .400; 2nd Half 3-4, .750; Game .556; Deadball: 0.

SCORE BY PERIODS 1 2 Long Island 23 39 27 43 50 82 Notre Dame OFFICIALS: Mike Roberts, Glenn Mayborg, Doug Simmons TECHNICALS: None

ATTENDANCE: 8,873

Notes: Notre Dame extended its home win streak dating back to the 2005-06 campaign to 21 games ... Rob Kurz recorded his 12th career double-double with his 19 points and 10 rebounds ... Ryan Ayers made his second career start ... Luke Zeller scored in double figures for the fourth time in his career ... Note Dame improved to 8-0 under head coach Mike Brey and to 85-18 (.852) all-time ... Luke Harangody netted double figures for the 21st time in his career.

Notre Dame 76, Monmouth 33 November 16, 2007

Game 2

University of the Virgin Islands Sports & Fitness Center — St. Thomas, USVI Paradise Jam

		o-pt										
Monmouth	FG-A	FG-A	FT-A	REB	PF	TP	Α	TO	BK	ST	MIN	
J Hett	1-4	0-2	0-0	1-1-2	2	2	2	3	0	1	30	
George Barbour	0-2	0-0	0-0	0-1-1	3	0	0	0	0	0	15	
Dutch Gaitley	0-0	0-0	0-0	0-2-2	0	0	1	1	1	1	17	
Jhamar Youngblood	4-10	0-3	0-0	1-1-2	1	8	0	2	0	4	28	
Whitney Coleman	2-7	1-5	2-2	0-0-0	1	7	2	5	0	0	28	
Yaniv Šimpson	0-1	0-1	0-0	0-0-0	1	0	0	0	0	0	3	
Alex Nunner	2-6	2-4	0-0	0-3-3	1	6	1	0	0	1	18	
K Schaefer	0-1	0-1	0-0	0-0-0	1	0	0	0	0	0	4	
Rickie Crews	2-6	0-2	0-0	1-0-1	1	4	0	2	0	0	12	
R.J. Rutledge	0-4	0-2	0-0	0-1-1	2	0	0	2	0	0	25	
Nick DelTufo	2-6	00	2-3	0-1-1	2	6	0	0	1	0	14	
Shawn Barlow	0-0	0-0	0-0	0-1-1	1	0	0	0	0	0	3	
Adam Dobriansky	0-2	0-0	0-0	0-1-1	0	0	0	0	0	0	3	
Team				1-2-3				1				
TOTALS	13-49	3-20	4-5	4-14-18	16	33	6	16	2	7	200	

FG%: 1st Half 10-26, .385; 2nd Half 3-23, .130; Game .265; 3-PT%: 1st Half 2-9, .222; 2nd Half 1-11, .091; Game .150; FT%: 1st Half 3-3, 1.000; 2nd Half 1-2, .500; Game .800; Deadball: 1.

		3-pt										
Notre Dame	FG-A	FG-A	FT-A	REB	PF	TP	Α	TO	BK	ST	MIN	
Rob Kurz	5-9	1-1	4-7	2-3-5	2	14	3	4	1	0	24	
Luke Harangody	4-6	0-0	0-0	1-4-5	2	8	2	0	0	0	22	
Tory Jackson	1-6	1-4	0-1	1-5-6	1	3	4	3	1	3	33	
Kyle McAlarney	5-12	3-9	0-0	1-3-4	0	13	3	3	0	1	30	
Ryan Ayers	5-6	3-4	0-0	2-5-7	0	13	3	1	2	0	32	
Tyrone Nash	0-0	0-0	0-0	0-0-0	0	0	1	0	0	0	4	
Tóm Kopko	0-1	0-1	0-1	1-1-2	0	0	0	0	0	0	2	
Jonathan Peoples	3-4	2-2	0-0	0-1-1	2	8	1	0	0	0	13	
Tim Abromitis	1-2	0-1	1-1	1-2-3	0	3	0	1	0	0	4	
Zach Hillesland	3-6	0-0	3-3	3-3-6	1	9	0	2	0	2	15	
Luke Zeller	1-4	0-1	0-0	1-3-4	2	2	2	1	0	0	19	
Tim Andree	1-1	0-0	0-0	0-0-0	0	2	0	0	0	0	2	
Team				2-1-3								
TOTALS	29-57	10-23	8-13	15-31-46	10	76	19	15	4	6	200	

FG%: 1st Half 13-27, .481; 2nd Half 16-30, .533; Game .509; 3-PT%: 1st Half 7-12, .583; 2nd Half 3-11, .273; Game .435; FT%: 1st Half 4-8, .500; 2nd Half 4-5, .800; Game .615; Deadball: 2.

SCORE BY PERIODS Monmouth Notre Dame 25 37 33 76 39 OFFICIALS: NA TECHNICALS: None

ATTENDANCE: 2,132

Notes: Notre Dame held Monmouth without a field goal in the final 10:31 of the contest and outscored the Hawks 23-0 down the stretch ... The Irish also held the Hawks to just 11 points in the final 24:52 of the game ... The 33 points were the fewest ever allowed under head coach Mike Brey and the fewest given up by a Notre Dame team since January 4, 1950 in a 54-33 win at home against Butler ... The 43-point margin of victory matched the seventh-highest for an Irish team under Brey.

Georgia Tech 70, Notre Dame 69 Game 4 November 19, 2007 University of the Virgin Islands Sports & Fitness Center - St. Thomas, USVI Paradise Jam

		3-pt										
Georgia Tech	FG-A	FG-A	FT-A	REB	PF	TP	Α	TO	BK	ST	MIN	
Jeremis Smith	4-9	0-0	4-6	3-10-13	2	12	5	3	1	4	31	
Alade Aminu	5-11	0-0	1-3	3-2-5	4	11	1	4	0	0	28	
Lewis Clinch	4-7	4-5	0-0	0-1-1	2	12	1	2	0	0	25	
D'Andre Bell	2-3	0-0	0-0	0-0-0	4	4	3	1	0	0	17	
Anthony Morrow	5-12	2-5	0-0	1-4-5	1	12	1	0	0	2	29	
Matt Causey	4-7	3-5	0-0	0-0-0	3	11	5	3	0	2	23	
Lance Storrs	1-2	1-1	0-0	1-1-2	3	3	0	4	0	0	14	
Mouhammad Faye	1-4	0-1	0-0	0-0-0	1	2	0	1	0	0	13	
Gani Lawal	0-0	0-0	1-2	0-1-1	3	1	1	1	0	0	17	
Brad Sheehan	1-2	0-0	0-0	0-1-1	3	2	0	1	0	0	3	
Team				2-3-5								
TOTALS	27-57	10-17	6-11	10-23-33	26	70	17	20	1	8	200	
EOU/ . 4 - 1 1 - 15 40 00	464, 2nd 11n	14 4 4 00	102. 0	171.2 D	T0/. 4.	4 1 1 4 1 4	26 4	າາາ. າ	اللم	rit O ·	14 707	7.

FG%: 1st Half 13-28, 464; 2nd Half 14-29, 483; Game .474; 3-PT%: 1st Half 2-6, .333; 2nd Half 8-11, .727; Game .588; FT%: 1st Half 2-5, .400; 2nd Half 4-6, .667; Game .545; Deadball: 6.

		3-pt									
Notre Dame	FG-A	FG-A	FT-A	REB	PF	TP	Α	TO	BK	ST	MIN
Rob Kurz	3-6	3-5	6-6	2-3-5	4	15	4	3	2	1	31
Luke Harangody	8-19	0-0	6-9	5-6-11	2	22	1	3	3	3	35
Tory Jackson	3-11	0-3	4-8	1-3-4	3	10	3	5	0	2	37
Kyl e McAlarney	3-8	1-4	0-0	1-1-2	1	7	4	3	0	2	36
Ryan Ayers	1-3	1-2	0-0	1-1-2	0	3	0	0	0	1	18
Jónathán Peoples	0-1	0-1	0-0	0-0-0	0	0	0	1	0	0	8
Zach Hillesland	4-5	0-0	4-6	1-4-5	4	12	2	4	0	2	27
Luke Zeller	0-1	0-1	0-0	0-0-0	2	0	0	0	0	0	8
Team				2-1-3							
TOTALS	22-54	5-16	20-29	13-19-32	16	69	14	19	5	11	200

FG%: 1st Half 10-27, .370; 2nd Half 12-27, .444; Game .407; 3-PT%: 1st Half 3-9, .333; 2nd Half 2-7, .286; Game .313; FT%: 1st Half 9-12, .750; 2nd Half 11-17, .647; Game .690; Deadball: 2

SCORE BY PERIODS 2 Georgia Tech 30 40
Notre Dame 32 37
OFFICIALS: Ray Perone, Tony Dawkins, Tim Kelly
TECHNICALS: None 70 69

Notes: For the second consecutive game, Luke Harangody tossed in 22 points (matching his career-high) and grabbed 11 rebounds to record his seventh career double-double... Rob Kurz is the only Irish player who has scored in double figures in all four games... Georgia Tech's three-pointer with two seconds remaining in the contest was just its second lead of the game... Up to that point, the Yellow Jackets had not led since the 16-54 mark of the first half wheem Notre Dame went up 7-6.

Game 7



2007-08 Box Scores

Notre Dame 87, Youngstown State 75 Game 5 November 24, 2007 Joyce Center - Notre Dame, Ind.

-												
Youngstown State	FG-A	3-pt FG-A	FT-A	REB	PF	TP	Α	то	вк	ST	MIN	
John Barber	7-14	3-4	2-2	2-10-12	1	19	3	3	0	1	35	
Jack Liles	7-11	0-0	3-8	3-5-8	4	17	2	1	0	0	26	
Vance Cooksey	5-15	3-6	0-0	0-2-2	2	13	8	4	0	2	36	
Byron Davis	5-17	3-6	1-2	1-3-4	2	14	2	2	0	0	34	
Vvtas Sulskis	0-3	0-1	0-0	1-1-2	2	0	2	0	0	0	17	
Dwight Holmes	1-1	0-0	0-0	0-0-0	1	2	0	1	0	0	5	
George Cotal	0-0	0-0	0-0	1-0-1	1	0	Ó	0	0	0	5	
Mikko Nieme	0-0	0-0	0-0	0-0-0	1	0	1	0	0	0	4	
Alek Mrozik	0-0	0-0	0-0	0-0-0	1	0	0	Ó	0	0	1	
Dan Boulder	1-3	0-0	0-2	1-1-2	2	2	1	Ó	0	0	14	
Mel Johnson	3-6	2-4	0-0	2-0-2	4	8	1	1	0	4	23	
Team				1-0-1		- 1			-		-	
TOTALC	20.70	44 24	6 4 4	42 22 24	24	75	20	42	Λ.	7	200	-

TOTALS 29-70 11-21 6-14 12-22-34 21 75 20 12 0 7 200 FG%: 1st Half 11-31, .355; 2nd Half 18-39, .462; Game .414; 3-PT%: 1st Half 6-13, .462; 2nd Half 5-8, .625; Game .524; FT%: 1st Half 3-6, .500; 2nd Half 3-8, .375; Game .429; Deadball: 4.

Notre Dame	FG-A	3-pt FG-A	FT-A	REB	PF	TP	Α	TO	BK	ST	MIN
Rob Kurz	3-5	0-0	2-3	1-10-11	-11	8	$\frac{2}{4}$	0	2	0	26
Luke Harangody	12-17	0-0	1-2	1-12-13	2	25	4	ĭ	ō	ĭ	27
Tory Jackson	2-4	0-0	5-8	4-2-6	2	9	6	6	Ŏ	1	33
Kyl e McAlarney	6-13	5-10	6-8	0-1-1	1	23	3	2	0	1	33
Ryan Ayers	2-8	2-5	0-0	2-1-3	1	6	3	2	0	1	26
Týrone Nash	0-0	0-0	0-0	0-0-0	0	0	0	0	0	0	3
Ty Proffitt	0-0	0-0	0-0	0-0-0	0	0	0	0	0	0	1
Jonathan Peoples	1-2	0-1	0-0	0-2-2	0	2	1	1	0	1	18
Tim Abromaitis	0-0	0-0	0-0	0-0-0	0	0	0	1	0	0	1
Zach Hillesland	4-5	0-0	2-3	3-2-5	3	10	3	4	2	1	18
Luke Zeller	2-4	0-1	0-0	0-2-2	3	4	0	0	1	0	16
Team				0-1-1							
TOTALS	32-58	7-17	16-24	11-33-44	14	87	24	.17	. 5	. 7	200
FG%: 1st Half 21-346	18: 2nd Hal	f 11-24.	.458: Gar	ne .552: 3-P	T%: 1s	t Half	6-10.	.600:	2nd F	lalf 1	-7143:

.412; FT%: 1st Half 5-8, .625; 2nd Half 11-16, .688; Game .667; Deadball: 1.

SCORE BY PERIODS 2 44 Youngstown State 31 44
Notre Dame 53 34
OFFICIALS: Bob Donato, Paul Faia, Bill Laubenstein
TECHNICALS: None
ATTENDANCE: 7,461 75 87

AT LENDANCE: 7,461

Motes: Note Dame extended its home win streak dating back to the 2005-06 campaign to 22 games ... Luke Harangody's 25 points were a career high and marked the third straight game with 20-plus points (a first in his career) ... His 13 boards were one shy of a personal high as he recorded a double-double for the second consecutive outing ... Kyle McAlarmey's 23 points were a career-high as he hit on a personal best five three-pointers ... Zach Hillesland registered double figures for the second time in as many games (the first time that he has registered back-to-back double-figure scoring outings).

Notre Dame 94, Colgate 63 November 26, 2007	Game 6
lovce Center — Notre Dame Ind	

3-pt

Colgate	FG-A	FG-A	FT-A	REB	PF	TP	Α	TO	BK	ST	MIN
Kendall Chones	4-7	0-0	0-0	1-0-1	3	8	1	0	2	0	19
Kyle Roemer	3-7	3-6	4-6	1-2-3	1	13	3	2	0	1	31
Peter Minchella	2-5	0-0	2-2	0-2-2	3	6	0	2	1	0	21
Tim Pounds	0-1	0-0	1-2	0-0-0	3	1	1	1	0	0	11
Daniel Waddy	4-7	1-3	1-1	1-3-4	0	10	3	6	0	1	26
Kyle Chones	3-4	2-3	0-0	0-3-3	1	8	1	0	0	0	11
Alex Woodhouse	0-5	0-0	2-2	1-3-4	1	2	1	1	3	1	20
Joe Hoban	0-0	0-0	0-0	0-0-0	0	0	0	1	0	0	3
Trevaron Vinson	0-2	0-0	0-0	0-2-2	0	0	1	1	0	0	14
Willie Morse	2-6	2-5	0-0	0-2-2	1	6	1	1	0	0	24
Ben Jonson	1-3	0-0	2-2	1-2-3	1	4	1	0	1	0	15
Alex English	2-4	0-0	1-2	2-1-3	0	5	0	1	0	0	5
Team				1-0-1							
TOTALS	21-51	8-17	13-17	8-20-28	14	63	13	17	7	3	200

FG%: 1st Half 12-26, 462; 2nd Half 9-25, 360; Game .412; 3-PT%: 1st Half 6-11, .545; 2nd Half 2-6, .333; Game .471; FT%: 1st Half 3-5, .600; 2nd Half 10-12, .833; Game .765; Deadball: 2.

		3-pt									
Notre Dame	FG-A	FG-A	FT-A	REB	PF	TP	Α	TO	BK	ST	MIN
Rob Kurz	7-10	0-2	6-6	5-5-10	2	20	4	2	1	1	28
Luke Harangody	5-11	0-0	1-1	2-5-7	3	11	1	0	0	1	19
Tory Jackson	2-3	0-0	0-0	1-2-3	2	4	7	1	0	3	28
Kyl e McAlarney	8-12	7-10	2-2	0-2-2	0	25	5	0	0	1	32
Ryan Ayers	3-7	1-4	2-2	0-2-2	1	9	0	1	0	1	20
Tyrone Nash	0-2	0-0	1-2	0-3-3	3	1	2	0	1	0	11
Tom Kopko	0-0	0-0	0-0	0-0-0	0	0	0	0	0	0	1
Ty Proffitt	1-2	0-1	0-0	0-0-0	0	2	0	0	0	0	4
Jonathan Peoples	1-8	1-4	1-2	2-1-3	0	4	4	0	0	0	18
Tim Abromaitis	0-3	0-2	0-0	1-1-2	0	0	0	1	1	1	4
Zach Hillesland	0-3	0-0	4-4	2-2-4	3	4	2	2	0	0	18
Luke Zeller	5-8	4-5	0-0	3-1-4	2	14	0	0	0	2	16
Tim Andree	0-0	0-0	0-0	0-0-0	0	0	0	0	0	0	1
Team				2-0-2							
TOTALS	32-69	13-28	17-19	18-24-42	16	94	25	8	3	10	200

FG%: 1st Half 15-32, .469; 2nd Half 17-37, .459; Game .464; 3-PT%: 1st Half 6-13, .462; 2nd Half 7-15, .467; Game .464; FT%: 1st Half 10-11, .909; 2nd Half 7-8, .875; Game .895; Deadball: 1

SCORE BY PERIODS 1 2 33 46 63 94 Colgate 30 Notre Dame 46 48
OFFICIALS: Tony Green, Wally Rutecki, Tim Cloughtery
TECHNICALS: None

ATTENDANCE: 8,977

Notes: Kyle McAlarney scored a career-high 25 points as he connected on a career-high eight field goals and matched his career-best with seven three-pointers ... Luke Zeller scored in double figures for the second time as he matched his career-best with 14 points ... Rob Kurz posted second double-double of the season and 13th of his career as he netted 20-plus points for the first time this season .. Notre Dame won its 23rd straight game at home — second-longest win streak since the opening of the Joyce Center.

Notre Dame 78, Eastern Michigan 65	
December 1, 2007	

Joyce Center — Notre Dame, Ind.

		3-pt										
Eastern Michigan	FG-A	FG-A	FT-A	REB	PF	TP	Α	TO	BK	ST	MIN	
Justin Dobbins	12-19	0-0	2-5	1-0-1	1	28	1	1	0	0	34	
Carlos Medlock	3-8	2-6	0-0	1-2-3	0	8	6	0	0	0	33	
William Cooper	0-5	0-0	0-0	1-1-2	0	0	1	2	1	0	13	
Wendale Farrow	1-2	0-0	0-0	1-1-2	2	2	1	0	0	0	12	
Jesse Bunkley	2-4	2-4	0-0	0-1-1	3	6	2	2	0	0	32	
Tyler Jones	0-3	0-0	2-4	3-1-4	3	2	1	1	0	0	14	
Jarred Axon	1-4	1-3	0-0	0-0-0	2	3	1	0	0	0	17	
Zane Gay	5-5	2-2	2-2	2-2-4	2	14	1	0	0	1	23	
Travis Lewis	0-0	0-0	2-2	1-3-4	1	2	1	1	0	0	16	
Kyle Dodd	1-2	0-0	0-0	0-1-1	1	2	0	1	1	0	6	
<u>Team</u>				1-3-4				1				
TOTALS	25-52	7-15	8-13	11-15-26	15	65	15	9	2	1	200	
FG%: 1st Half 13-25	520: 2nd Hal	f 12-27	444: Gar	ne 461: 3-P	T%: 1s	t Half	2-6 5	533-2	nd Ha	alf 5-9	556	Ga

т Э.ю. ты паш тэ-гэ, ээги; 2nd нап 12-27, .444; Game .461; 3-PT%: 1st Half 2-6, .533; 2nd Half 5-9, .556; Game .467; FT%: 1st Half 4-4, 1.000; 2nd Half 4-9, .444; Game .615; Deadball: 2.

		3-pt									
Notre Dame	FG-A	FG-A	FT-A	REB	PF	TP	Α	TO	BK	ST	MIN
Rob Kurz	2-5	0-0	3-7	2-4-6	3	7	4	2	3	0	27
Luke Harangody	7-12	0-0	4-4	3-4-7	3	18	3	1	1	1	25
Tory Jackson	3-10	1-3	0-1	1-1-2	1	7	4	1	0	0	34
Kyl e McAlarney	8-10	5-7	0-0	0-1-1	2	21	4	2	0	1	34
Ryan Ayers	4-5	3-4	1-1	0-1-1	0	12	0	0	0	0	27
Jonathan Peoples	0-1	0-1	4-4	1-0-1	1	4	2	1	0	0	16
Zach Hillesland	2-3	0-0	0-0	2-4-6	0	4	1	0	0	0	24
Luke Zeller	1-2	1-1	0-0	0-2-2	2	3	0	1	0	0	13
Team				0-2-2							
TOTALS	27-48	10-16	12-17	9-19-28	12	76	18	9	4	2	200

FG%: 1st Half 16-26, .615; 2nd Half 11-22, .500; Game .563; 3-PT%; 1st Half 8-10, .800; 2nd Half 2-6, .333; Game .625; FT%: 1st Half 3-4, .750; 2nd Half 9-13, .692 Game .706; Deadball: 2.

SCORE BY PERIODS	1	2	F
Eastern Michigan	32	33	65
Notre Dame	43	33	76
OFFICIAL O. P. II. I. C.O.		1111	

OFFICIALS: Jim Haney, Jeff Clark, Todd Williams TECHNICALS: None ATTENDANCE: 9,277

Notes: Note Dame tied the school record for consecutive wins at the Joyce Center with its 24th straight victory ... Kyle McAlamey topped the 20-plus point mark for the third straight game with his 21-point effort ... Luke Harangody recorded double figures for the sixth time in seven games ... Ryan Ayers netted double figures for the second time in 2007-08 with his 12-point performance ... Notre Dame's 62.5 percent shooting from three-point range was the best for an Irish team under Mike Brey ... The Irish turned the ball over fewer than 10 times for the second straight game.

e Dame 68, Kansas State 59 ember 4, 2007	Game 8
son Square Garden — New York, NY	

,	•	3-pt									
Kansas State	FG-A	FG-A	FT-A	REB	PF	TP	Α	TO	BK	ST	MIN
Andre Gilbert	2-7	0-3	0-0	2-1-3	5	4	3	2	0	1	28
Michael Beasley	8-20	0-3	3-5	3-10-13	1	19	1	5	3	1	35
Ron Anderson [*]	1-2	0-0	0-0	1-0-1	1	2	0	0	0	0	8
Jacob Pullen	1-4	0-1	0-0	0-1-1	0	2	1	1	0	0	17
Blake Young	4-10	2-6	1-2	1-3-4	1	11	1	1	0	1	32
Fred Brown	0-1	0-1	0-0	0-0-0	0	0	0	0	0	0	3
Clent Stewart	2-7	1-5	0-0	2-4-6	2	5	3	2	0	1	30
Bill Walker	6-11	0-1	2-2	2-4-6	4	14	0	5	2	2	33
Chris Merriewether	1-1	0-0	0-0	1-0-1	0	2	0	0	0	0	5
Darren Kent	0-0	0-0	0-0	0-1-1	0	0	1	1	0	0	7
Luis Colon	0-1	0-0	0-0	0-0-0	0	0	0	0	0	0	2
Team				3-2-5				1			
TOTALS	25-64	3-20	6-9	15-26-41	14	59	10	17	5	6	200
EC0/, 1at Half 1E 27	40E, 2nd Hal	410 07	270. 0	aa 204.2 D	T0/ . 4	4 I I alf	2 4 2	OEO.	2041	I alf O	0 00

FG%: 1st Half 15-37, .405; 2nd Half 10-27, .370; Game .391; 3-PT%: 1st Half 3-12, .250; 2nd Half 0-8, .000; Game .150; FT%: 1st Half 1-3, .333; 2nd Half 5-6, .833; Game .667; Deadball: 3.

		3-pt									
Notre Dame	FG-A	FG-A	FT-A	REB	PF	TP	Α	TO	BK	ST	MIN
Rob Kurz	3-5	0-1	0-0	0-3-3	2	6	0	4	1	1	21
Luke Harangody	9-19	0-0	1-1	7-7-14	3	19	1	2	0	1	31
Tory Jackson	5-14	0-4	2-4	1-2-3	1	12	5	7	0	2	36
Kyl e McAlarney	6-13	2-5	4-4	1-4-5	2	18	2	2	0	2	36
Ryan Ayers	2-8	1-2	0-1	1-2-3	2	5	2	0	1	2	30
Jónathán Peoples	1-5	0-3	0-0	1-2-3	0	2	0	0	0	0	15
Zach Hillesland	0-4	0-0	0-0	5-4-9	1	0	2	0	1	1	22
Luke Zeller	2-4	2-4	0-0	1-0-1	0	6	0	0	0	0	9
Team				2-1-3							
TOTAL S	28-72	5-19	7-10	19-25-44	11	68	12	15	3	9	200

FG%: 1st Half 16-42, .615; 2nd Half 12-30, .400; Game .389; 3-PT%: 1st Half 1-11, .091; 2nd Half 4-8, .500; Game .263; FT%: 1st Half 3-3, 1.000; 2nd Half 4-7, .571 Game .700; Deadball: 1.

SCORE BY PERIODS 1 2 Kansas State 34 36 25 32 Notre Dame 36 32 OFFICIALS: Mike Kitts, Bryan Kersly, Gary Maxwell 68

TECHNICALS: Kansas State-Michael Beasley; Notre Dame-None ATTENDANCE: 8,300

Notes: Klyle McAlarney scored Notre Dame's final nine points and registered double figures for the fourth straight game ... Luke Harangody registered his third double-double of the season with 19 points and a career-high 14 boards ... Zach Hillesland finished with a season-high nine rebounds ... Notre Dame improved to 51-38 (.573) all-time at Madison Square Garden.





2007-08 Game-By-Game Statistics

	Overall		3-Point										
Opponent	FG-A	Pct.	FG-A	Pct.	FT-A	Pct.	O-D-Tot.	PF	Α	TO	В	S	Pts
Long Island	18-65	.277	6-24	.250	8-9	.889	13-24-37	12	13	12	4	3	50
Notre Dame	35-68	.515	7-17	.412	5-9	.556	13-35-48	12	28	11	9	7	82
Monmouth	13-49	.265	3-20	.150	4-5	.800	4-14-18	16	6	16	2	7	33
Notre Dame	29-57	.509	10-23	.432	8-13	.615	15-31-46	10	15	15	4	6	76
Baylor	24-58	.414	8-22	.364	12-20	.600	15-26-41	21	11	15	4	8	68
Notre Dame	20-59	.339	7-19	.368	17-23	.739	16-22-38	21	10	10	0	6	64
Georgia Tech	27-57	.474	10-17	.588	6-11	.546	10-23-33	26	17	20	1	8	70
Notre Dame	29-57	.509	10-23	.432	20-29	.690	13-19-32	16	14	19	5	11	69
Youngstown State	29-70	.414	11-21	.524	6-14	.429	12-22-34	21	20	12	0	7	75
Notre Dame	32-58	.552	7-17	.412	16-24	.667	11-33-44	14	24	17	5	7	87
Colgate	21-51	.412	8-17	.471	13-17	.766	8-20-28	14	13	17	7	3	63
Notre Dame	32-69	.464	13-28	.464	17-19	.895	18-24-42	16	25	8	3	10	94
Eastern Michigan	25-52	.481	7-15	.467	8-13	.615	11-15-26	15	15	9	2	1	65
Notre Dame	27-48	.563	10-16	.625	12-17	.706	9-19-28	12	18	9	4	2	76