

# NOTRE DAME

**FOOTBALL** 



# **GAME NINE**

# **WAKE FOREST DEMON DEACONS**

GAME INFORMATION				
Saturday, November 4 3:41 p.m. ET	Notre Dame Stadium Notre Dame, IN // FieldTurf			
NBC (national) NBCSports.com NBC Sports Live Extra app	Mike Tirico (play-by-play) Doug Flutie (analysis) Kathryn Tappen (sideline) Josh Freedenberg (producer) Doug Grabert (director)			
IMG College Sports (117 affiliates) SiriusXM (Channel 129) 96.1 FM, 101.5 FM & 960 AM (South Bend)	Don Criqui (play-by-play) Allen Pinkett (analysis) Joe Weil (pre- and post-game) Jack Nolan (interviews)			
UND.com/BuyTickets Capacity: 77,622	Notre Dame Ticket Exchange powered by VividSeats.com			

THE SERIES				
All-Time	ND leads 3-0	Last: 28-7 ND, Nov. 14, 2015 (Notre Dame Stadium)		
At ND	ND leads 2-0	Last: 28-7 ND, Nov. 14, 2015 (Notre Dame Stadium)		

THE COACHES						
	Head Coach At School Overall vs. Oppone					
ND	Brian Kelly	66-32 (eighth year)	236-89-2 (27th year)	3-0		
WFU	Dave Clawson	18-27 (fourth year)	108-106 (18th year)	0-1		

	WHAT'S INSIDE
2	Covering the Irish
3	Depth Chart
4	Alphabetical Roster
5	Numerical Roster & Pronunciations
6	#33Trucking
7-12	Game Notes
13	On This Date
13	Irish in the NFL
14	The Wake Forest Demon Deacons
14	Irish Connections
14	Irish vs. The ACC
15	Top 25 Polls
15	Opponent Update
16	Brian Kelly
17	The Record When & Starts By Position
18	Player Honors & Awards
18	Starter Sheet
19-24	Player Mini-Bios
25-28	The Last Time
29	Team Statistics
30-33	Individual Season & Career Stats

	WHAT'S INSIDE
34	Team Game-by-Game Statistics
35	Opponent Game-by-Game Statistics
36	Team Game-by-Game Comparison
37	Game Highs
38	Conversions & Time of Possession
39	Red Zone Statistics
40	Game-by-Game Participation
41	Game-by-Game All-Purpose Yards
42	Game-by-Game Passing
43	Game-by-Game Rushing & Receiving
43	Game-by-Game Returns
44	Game-by-Game Tackles & TFLs
45	Game-by-Game Sacks & Fumbles
46	NCAA Team Ranking Summary
47	NCAA Individual Ranking Summary
48	Turnover Battle
48	Drive Charts
48	Third Down Conversions by Distance
49	Big Plays & Explosive Runs
50	Explosive Passes & Longest Plays
51	Scoring Drives

2017 SCHEDULE (7-1)						
Date	ND Rk	Opp Rk	Opponent	Location	TV	Time/Score
Sep. 2	RV/RV	/RV	Temple	Notre Dame, IN	<b>1</b>	W, 49-16
Sep. 9	24/25	15/15	Georgia	Notre Dame, IN	<b>1</b>	L, 19-20
Sep. 16	RV/RV		at Boston College	Chestnut Hill, MA	ESTN	W, 49-20
Sep. 23	RV/RV	RV/RV	at Michigan State	East Lansing, MI	FOX	W, 38-18
Sep. 30	22/RV		Miami (Ohio)	Notre Dame, IN	<b>SNBC</b>	W, 52-17
0ct. 7	21/22		at North Carolina	Chapel Hill, NC	abc	W, 33-10
0ct. 21	13/16	11/10	USC	Notre Dame, IN	<b>1</b>	W, 49-14
Oct. 28	9/10	14/15	NC State	Notre Dame, IN	<b>1</b>	W, 35-14
Nov. 4	3/5/8		Wake Forest	Notre Dame, IN	<b>1</b> 2	3:30 p.m.
Nov. 11		10/9/6	at Miami (Fla.)	Miami Gardens, FL		TBA
Nov. 18		//RV	Navy	Notre Dame, IN	<b>1</b>	3:30 p.m.
Nov. 25		21/18/18	at Stanford	Stanford, CA		TBA

Rankings: (CFP/)AP/Coaches (current for upcoming opponents, at time of game for past opponents) | All times Eastern

	COUNTDOWN TO KICKOFF
515	With 515 rushing yards at Boston College, it marked the third-most by any Irish team in a game since 1969 when they ran for a modern school-record 597 yards against Navy. It was good for a 10.1 yards per rush average, breaking the modern Notre Dame record (10.0) set against Great Lakes in 1942.
10	Notre Dame's scoring defense ranks 10th in the nation, allowing 16.1 points per game. The Irish have held every opponent this season to 20 points or fewer, with four of those past opponents currently ranked among the AP Top 25. Notre Dame is the only team in FBS to have held every opponent to 20 points or fewer.
9	Notre Dame has three players among the top-nine nationally in fumbles recovered. Drue Tranquill has three fumbles recovered, while Shaun Crawford and Daelin Hayes each have two recoveries. Only 71 players in FBS have multiple recoveries this season and Tranquill is one of eight players in the country with three or more recoveries.
8	CB Julian Love became the eighth player to return two interceptions for touchdowns in a season when he recorded a pick-six against NC State to join his earlier INT return for a TD against Michigan State. Tom Zibkowski was the most recent to do so in 2005. Love's pick was the first by NC State QB Ryan Finley in 339 pass attempts.
7	Heisman candidate Josh Adams leads the nation with seven runs of at least 60 yards this season. In addition, he has a run of at least 70 yards in each of the last four games.
6	NC State's rushing defense entered last week's game ranked sixth nationally in rushing defense (91.3 yards per game) and had not allowed a 100-yard rusher all season. In Notre Dame's 35-14 win, the Irish ran for 318 yards, including 136 by halftime, eclipsing the Wolfpack's previous high for rushing yards allowed in a game of 133.
5.6	Heisman candidate Josh Adams leads the nation with 5.6 yards per carry after contact. He has totaled 736 yards after contact this season, a mark which on its own would rank 31st in the country in rushing yards.
5	Irish RB Josh Adams ranks fifth nationally with 1,169 rushing yards this season. He is one of just 10 players in the country to reach 1,000 yards before the end of October and Adams has fewer rushes than any of the 10 with 132.
4	Notre Dame has not committed a turnover in four games this season. The Irish rank 15th nationally with just seven turnovers on the year and 11th nationally in turnovers gained with 18, good for a turnover margin which ranks seventh in FBS. Notre Dame has outscored opponents 101–10 off turnovers this season.
3	Brandon Wimbush is the third QB in school history to eclipse both 500 rushing yards and 1,000 passing yards in the same season. He joins Tony Rice (1988 and '89) and DeShone Kizer (2015).
2	Heisman trophy candidate Josh Adams is one of just two players in Notre Dame history to reach 1,000 rushing yards for the season in eight games. He passed the mark against NC State, matching Vagas Ferguson who hit 1,000 in eight games in 1979. Adams was the fastest to 1,000 in terms of carries in school history.
1	RB Josh Adams is the only player in FBS since at least 1996 to break a TD run of at least 70 yards in four consecutive games. Per STATS, he passed four players since '96 who had TD runs of 70-plus in three straight games, including Heisman trophy winner Ricky Williams.
0	Not a single ticket has remained for a Notre Dame home game since 1973. The NC State game was the 260th

consecutive sellout at Notre Dame Stadium. Tickets remain for the Wake Forest and Navy games, which can be

purchased at UND.com/BuyTickets.



COACHING STAFF GAMEDAY LOCATIONS					
Coach Position Location					
Brian Kelly	Head Coach	Sideline			
Mike Elko	Defensive Coordinator	Press Box			
Chip Long	Offensive Coordinator	Sideline			
Mike Elston	Defensive Line	Sideline			
Autry Denson	Running Backs	Sideline			
Harry Hiestand	Offensive Line	Sideline			
Todd Lyght	Defensive Backs	Sideline			
Brian Polian	Special Teams Coordinator	Sideline			
Clark Lea	Linebackers	Sideline			
Del Alexander	Wide Receivers	Sideline			
Tom Rees	Quarterbacks	Press Box			

FIGHTING IRISH MEDIA COMMUNICATIONS STAFF				
Director of Football	Michael Bertsch	Email	mbertsc1@nd.edu	
<b>Media Relations</b> Credentialing		Office	574-631-8642	
Women's Lacrosse		Cell	574-532-4154	
Assistant Director	Michael Scholl	Email	mscholl@nd.edu	
Secondary Football Baseball		Office	574-631-4780	
		Cell	574-876-6248	
Director of Communications	Dan Colleran	Email	dcollera@nd.edu	
Hockey Women's Golf		Office	574-631-7519	
Associate Director	Alan Wasielewski	Email	awasiele@nd.edu	
Men's Basketball Rowing		Office	574-631-8458	
Associate Director	Josh Bates	Email	jbates2@nd.edu	
Women's Basketball Men's Golf		Office	574-631-6453	
Assistant Director Volleyball	Robby Hamman	Email	rhamman@nd.edu	
Men's Lacrosse Secondary Men's Basketball		Office	574-631-8032	
<b>Assistant Director</b> Women's Soccer	Megan Golden	Email	mgolden@nd.edu	
Cross Country/Track & Field Secondary Women's Basketball		Office	574-631-2664	
<b>Assistant Director</b> Football Gameday Magazine	Joanne Norell	Email	jnorell@nd.edu	
Fencing Men's & Women's Tennis		Office	574-631-3397	
Assistant Director Men's Soccer	Tony Jones	Email	ajones25@nd.edu	
Softball Swimming & Diving		Office	574-631-1762	
Senior Admin. Assistant	Carol Copley	Email	ccopley1@nd.edu	
		Office	574-631-7516	

# UND.COM/PRESSBOX

In an effort to move toward an environmentally friendly press box, the majority of gameday media materials will be available digitally at UND.com/pressbox. This includes weekly game notes from both teams, game statistics, postgame notes, press conference transcripts from both coaches and audio recordings of postgame interviews with Notre Dame student-athletes. Flip cards will be provided to all media, but paper copies of any other material must be requested in-person at the press box copy room. In addition, an updated statistical supplement and Brian Kelly Era Record Book are on the site.

# **ISBAN AUDITORIUM**

The Isban Auditorium is located in the Guglielmino Athletics Complex, northeast of the Joyce Center and directly north of the LaBar Practice Complex. Access to the auditorium is through the main entrance on the west side of "The Gug". Parking is available in the Baseball Lot, just south of the LaBar Practice Complex and Alumni Stadium (soccer).

	BRIAN KELL	Y AVAILAB	ILITY
Sunday	Recap of previous	Time	2-2:30 p.m. ET
	day's game (No recap after Stanford	Location	Teleconference
	game)	Notes	Contact Michael Bertsch Archive transcript on UND.com
Monday	None		
Tuesday	Press conference	Time	Noon ET
	preview of upcoming game	Location	Isban Auditorium Guglielmino Athletics Complex
		Notes	Video and transcript archive on UND.com. Satellite available. Coordinates: Galaxy 19 C; Transponder: 2 Slot #6, 6MHz; Symbol Rate: 3.9787; Data Rate: 5.500; FEC: ¾; Downlink: 3755 - Horizontal (Available from 11:45 a.m12:45 p.m. ET)
Wednesday	ACC Teleconference	Time	10:20 a.m. ET
	(ONLY if the week's opponent is an ACC member)	Location	Teleconference
	,	Notes	Contact ACC for details
Thursday	Post-Practice Press	Time	Approx. 6 p.m. ET
	Conference	Location	Isban Auditorium Guglielmino Athletics Complex
		Notes	Video archive on UND.com
Friday	None		
Saturday	Post-Game Press Conference	Notes	Video and transcript archive on UND.com

STUDENT-ATHLETE AVAILABILITY				
Wednesday	Captains Press Conference	Time	Noon ET	
		Location	Isban Auditorium Guglielmino Athletics Complex	
		Notes	Video archive on UND.com	
Wednesday	Post-Practice Player Interviews	Time	Approx. 6:30 p.m. ET	
		Location	Isban Auditorium Guglielmino Athletics Complex	
		Notes	Requests submitted to Michael Bertsch by 5 p.m. Sunday	
Saturday	Post-Game Press Conference	Notes	Audio archive on UND.com/pressbox	

**y** @NDFootball f /NDFootball @@NDFootball @NDFBRecruiting UND.COM



	NOTRE DAME OFFENSE						
Pos.	No.	Name	Ht.	Wt.	CI./Elg.	2017 GP-GS	
WR	6	**EQUANIMEOUS ST. BROWN	6-5	203	Jr./3	8-8	
	81	*Miles Boykin	6-4	225	Jr./2	7-0	
WR	83	*Chase Claypool	6-4 %	228	So./2	8-5	
	10	*Chris Finke	5-9 ½	181	Jr./2	8-0	
or	15	Cam Smith	5-10 ½	202	Gr./4	5-4	
LT	68	***MIKE MCGLINCHEY	6-8	315	Gr./4	8-8	
	74	Liam Eichenberg	6-6	300	So./1	5-0	
LG	56	**QUENTON NELSON	6-5	330	Sr./3	8-8	
	75	Josh Lugg	6-7	300	Fr./1	0-0	
C	53	**SAM MUSTIPHER	6-2 ½	305	Sr./3	8-8	
	57	Trevor Ruhland	6-4	302	Jr./2	5-0	
RG	71	**ALEX BARS	6-6	312	Sr./3	8-8	
	70	** Hunter Bivin	6-6	315	Gr./4	8-0	
RT	78	Tommy Kraemer	6-6	314	So./1	8-8	
	72	Robert Hainsey	6-5	290	Fr./1	8-0	
TE	80	***DURHAM SMYTHE	6-5 ½	257	Gr./4	8-8	
	86	*Alizé Mack	6-4 3/4	251	Jr./3	8-5	
	82	**Nic Weishar	6-4 3/4	243	Sr./3	8-0	
or	89	Brock Wright	6-4 1/2	254	Fr./1	7-0	
or	84	Cole Kmet	6-5 ½	256	Fr./1	8-0	
WR	29	Kevin Stepherson	6-0 1/4	185	So./2	4-1	
	15	Cam Smith	5-10 ½	202	Gr./4	5-4	
	87	Michael Young	5-10	190	Fr./1	8-0	
QB	7	*Brandon Wimbush	6-1 3/4	228	Jr./2	7-7	
	12	Ian Book	6-0 1/8	208	So./1	6-1	
	4	*Montgomery VanGorder	6-1 %	222	Sr./3	8-0	
RB	33	**JOSH ADAMS	6-2 1/8	225	Jr./3	8-8	
	2	*Dexter Williams	5-11	215	Jr./3	5-0	
or	34	Tony Jones	5-11	225	So./1	7-0	
	38	Deon McIntosh	5-10 %	193	So./1	6-0	

	NOTRE DAME DEFENSE									
Pos.	No.	Name	Ht.	Wt.	Cl./Elg.	2017 GP-GS				
DE	9	*Daelin Hayes	6-3 3/4	258	So./2	8-8				
or	98	***ANDREW TRUMBETTI	6-4	263	Sr./4	8-0				
	42	Julian Okwara	6-4 1/2	240	So./2	8-0				
DT	55	**Jonathan Bonner	6-3 3/4	291	Sr./3	8-8				
	95	Myron Tagovailoa-Amosa	6-2 ½	293	Fr./1	8-0				
	97	Micah Dew-Treadway	6-4 1/8	305	Jr./2	5-0				
NG	99	**JERRY TILLERY	6-6 3/4	306	Jr./3	8-8				
	41	Kurt Hinish	6-1 3/4	298	Fr./1	8-0				
	77	Brandon Tiassum	6-4	305	Jr./2	3-0				
DE	93	*Jay Hayes	6-3 %	290	Sr./3	8-8				
or	98	***ANDREW TRUMBETTI	6-4	263	Sr./4	8-0				
	53	Khalid Kareem	6-4	266	So./2	8-0				
	91	Adetokunbo Ogundeji	6-4 %	256	So./1	5-0				
BUCK	48	***Greer Martini	6-3 %	236	Sr./4	7-5				
or	4	*TE'VON CONEY	6-1 1/8	240	Jr./3	8-3				
MIKE	5	***NYLES MORGAN	6-1	235	Sr./4	8-8				
	44	Jamir Jones	6-3 1/8	240	So./1	8-0				
ROV	23	***DRUE TRANQUILL	6-2	231	Sr./3	8-8				
	22	*Asmar Bilal	6-2	230	Jr./2	8-0				
СВ	27	*JULIAN LOVE	5-11	193	So./2	8-8				
	20	Shaun Crawford	5-9 1/8	176	Jr./2	8-0				
	18	*Troy Pride Jr.	5-11½	187	So./2	7-0				
FS	24	**Nick Coleman	6-0 1/8	192	Jr./2	8-8				
	17	Isaiah Robertson	6-1 ½	195	Fr./1	8-0				
SS	21	*Jalen Elliott	6-0 ½	205	So./2	8-8				
or	14	*DEVIN STUDSTILL	6-0 1/4	195	So./2	7-0				
СВ	7	*Nick Watkins	6-1	207	Sr./3	8-8				
	8	*Donte Vaughn	6-2 3/4	206	So./2	7-0				

	NOTRE DAME SPECIAL TEAMS									
Pos.	No.	Name	Ht.	Wt.	CI./Elg.	2017 GP-GS				
KO	19	**Justin Yoon	5-10	192	Jr./3	8-0				
	39	Jonathan Doerer	6-3	193	Fr./1	2-0				
PK	19	**Justin Yoon	5-10	192	Jr./3	8-0				
	39	Jonathan Doerer	6-3	193	Fr./1	2-0				
P	85	**Tyler Newsome	6-2 1/2	210	Sr./3	8-0				
	42	Jeff Riney	5-10 3/4	180	Jr./3	1-0				
LS	54	John Shannon	6-2	230	So./1	8-0				
	82	**Nic Weishar	6-4 3/4	243	Sr./3	8-0				

	NOTRE DAME SPECIAL TEAMS										
Pos.	No.	Name	Ht.	Wt.	CI./Elg.	2017 GP-GS					
HLD	4	*Montgomery VanGorder	6-1%	222	Sr./3	8-0					
	85	**Tyler Newsome	6-2 ½	210	Sr./3	8-0					
PR	10	*Chris Finke	5-9 ½	181	Jr./2	8-0					
	3	**C.J. Sanders	5-8	181	Jr./3	8-0					
KR	3	**C.J. Sanders	5-8	181	Jr./3	8-0					
	87	Michael Young	5-10	190	Fr./1	8-0					

Class (academic year)/Eligibility (athletic season)

\* Number of monograms earned

ALL CAPS - returning starter from 2016 Positions with "or" are listed alphabetically

UND.COM **y** @NDFootball f /NDFootball @ @NDFootball @NDFBRecruiting



No. Name	₩	Pos.	Ht.	Wt.	Cl./Elg.	
35 David Adams		LB	6-0 34	234	Fr./1	Pittsburgh, PA/Central Catholic
33 Josh Adams	*	RB	6-21/8	225	Jr./3	Warrington, PA/Central Bucks South
31 Temitope Agoro		СВ	6-03/8	202	So./2	Riverdale, MD/Parkdale
25 Jafar Armstrong		WR	6-0 34	214	Fr./1	Lee's Summit, MO/Bishop Miege
24 Mick Assaf		WR	5-11	207	So./2	Atlanta, GA/Pace Academy
43 Brian Ball		CB	5-10 1/8	196	Jr./2	Indianapolis, IN/Bishop Chatard
69 Aaron Banks		0L	6-5 ¾	325	Fr./1	Hayward, CA/El Cerrito
71 Alex Bars	**	0L	6-61/8	312	Sr./3	Nashville, TN/Montgomery Bell Academy
22 Asmar Bilal	*	LB	6-2	230	Jr./2	Indianapolis, IN/Ben Davis
70 Hunter Bivin	**	0L	6-6 1/8	315	Gr./4	Owensboro, KY/Apollo
55 Jonathan Bonner	**	DL	6-3 ¾	291	Sr./3	Chesterfield, MO/Parkway Central
12 Ian Book		QB	6-01/8	208	So./1	El Dorado Hills, CA/Oak Ridge
81 Miles Boykin	*	WR	6-4	225	Jr./2	Tinley Park, IL/Providence Catholic
63 Sam Bush		0L	6-4	287	Sr./3	Newport Beach, CA/Mater Dei
46 Matt Bushland		LS	6-2	190	So./1	Dallas, TX/John Paul II
47 Chris Bury		TE	6-1	242	Sr./1	Brookline, NH/Bishop Guertin
67 Jimmy Byrne		0L	6-4 1/4	294	Sr./3	Cleveland, OH/St. Ignatius
11 Freddy Canteen		WR	6-0	194	Gr./3	Elkton, MD/Eastern Christian
14 J.D. Carney		QB	5-10	170	Fr./1	San Diego, CA/Cathedral Catholic
9 Keenan Centlivre		WR	6-6	226	Sr./3	Fort Wayne, IN/Bishop Dwenger
83 Chase Claypool	*	WR	6-43/8	228	So./2	Abbotsford, BC/Abbotsford
24 Nick Coleman	**	S	6-0 1/8	192	Jr./3	Dayton, OH/Archbishop Alter
4 Te'von Coney	*	LB	6-1 1/8	240	Jr./3	Palm Beach Gardens, FL/Palm Beach Gardens
20 Shaun Crawford		СВ	5-91/8	176	Jr./2	Lakewood, OH/St. Edward
13 Avery Davis		QB	5-11	202	Fr./1	Cedar Hill, TX/Cedar Hill
97 Micah Dew-Treadway		DL	6-41/8	305	Jr./2	Bolingbrook, IL/Bolingbrook
39 Jonathan Doerer		K/P	6-3	193	Fr./1	Charlotte, NC/South Mecklenburg
74 Liam Eichenberg		OL.	6-61/8	300	So./1	Cleveland, OH/Saint Ignatius
18 Cameron Ekanayake		QB	6-0	200	Fr./1	Niles, MI/Edwardsburg
21 Jalen Elliott	*	S	6-01/2	205	So./2	Richmond, VA/Lloyd C. Bird
94 Darnell Ewell		DL	6-3	321	Fr./1	Norfolk, VA/Lake Taylor
54 Lincoln Feist		DL	6-21/2	326	Jr./3	Rapid City, SD/St. Thomas More
28 Nicco Fertitta	**	S	5-9	175	Jr./3	
10 Chris Finke	*	WR	5-91/2	181	Jr./2	Las Vegas, NV/Bishop Gorman
39 Brandon Garcia						Dayton, OH/Archbishop Alter
			5-814	186	So./1	Casa Grande, AZ/Seton Catholic Prep
13 Jordan Genmark-Heath		S	6-0 34	220	Fr./1	San Diego, CA/Cathedral Catholic
76 Dillan Gibbons		0L	6-4	294	Fr./1	Clearwater, FL/Clearwater Central Catholic
12 Alohi Gilman		S	5-10 ½	199	So./2	Laie, HI/Kahuku
61 Colin Grunhard		0L	6-01/2	266	Fr./1	Mission, KS/BishopMiege
72 Robert Hainsey		0L	6-4 5/8	290	Fr./1	Pittsburgh, PA/IMG Academy (FL)
31 Grant Hammann		WR	6-0	183	Sr./3	Dyersville, IA/Beckman
9 Daelin Hayes	*	DL	6-3 ¾	258	So./2	Belleville, MI/Skyline
93 Jay Hayes	*	DL	6-3 5/8	290	Sr./3	Brooklyn, NY/Poly Prep Country Day
49 Jack Henige		TE	6-5	205	Fr./1	Hinsdale, IL/Fenwick
17 Nolan Henry		QB	6-0	195	Jr./3	Vancouver, WA/Union
41 Kurt Hinish		DL	6-1 3/4	298	Fr./1	Pittsburgh, PA/Central Catholic
16 C.J. Holmes		RB	6-0 1/8	208	Fr./1	Hamden, CT/Cheshire Academy
49 Brandon Hutson		LB	6-3	240	Jr./3	Battle Creek, MI/Harper Creek Community
44 Jamir Jones		LB	6-3 1/8	240	So./2	Rochester, NY/Aquinas Institute
45 Jonathan Jones		LB	5-11 ½	223	So./1	Ocoee, FL/Oak Ridge
34 Tony Jones Jr.		RB	5-11	225	So./1	St. Petersburg, FL/IMG Academy
53 Khalid Kareem		DL	6-4	266	So./2	Pontiac, MI/Harrison
64 Ryan Kilander		DL	6-01/2	305	Sr./3	Rancho Santa Margarita, CA/Santa Margarita
84 Cole Kmet		TE	6-5 ½	256	Fr./1	Lake Barrington, IL/St. Viator
29 Sam Kohler		K	6-0	193	Sr./3	Lincoln, NE/East
78 Tommy Kraemer		OL	6-5 5/8	314	So./1	Cincinnati, OH/Elder
27 Julian Love	*	СВ	5-11	193	So./2	Westchester, IL/Nazareth Academy
						,

No	Name	₩.	Pos.	Ht.	Wt.	Cl./Elg.	Hometown/High School
75	Josh Lugg		0L	6-67/8	300	Fr./1	Wexford, PA/North Allegheny Sr.
92	Jonathon MacCollister		DL	6-3 1/4	233	Fr./1	DeLand, FL/Bishop Moore
86	Alizé Mack	*	TE	6-43/4	251	Jr./3	Las Vegas, NV/Bishop Gorman
15	John Mahoney		DB	6-0	190	Fr./1	West Des Moines, IA/Valley
48	Greer Martini	***	LB	6-3 5/8	236	Sr./4	Cary, NC/Woodberry Forest (VA)
68	Mike McGlinchey	***	0L	6-8 1/4	315	Gr./4	Philadelphia, PA/William Penn Charter
38	Deon McIntosh		RB	5-10 5/8	193	So./1	Pompano Beach, FL/Cardinal Gibbons
88	Javon McKinley		WR	6-2	221	So./2	Corona, CA/Centennial
96	Pete Mokwuah		DL	6-3 ½	325	Sr./3	Staten Island, NY/St. Joseph by-the-Sea
32	D.J. Morgan		S	6-21/8	209	So./1	Norwalk, CA/Saint John Bosco
5	Nyles Morgan	***	LB	6-1	235	Sr./4	Crete, IL/Crete-Monee
59	Kier Murphy		LB	6-1 3/4	232	Jr./3	Rock Island, IL/Alleman
53	Sam Mustipher	**	0L	6-21/2	305	Sr./3	Olney, MD/Good Counsel
56	Quenton Nelson	**	0L	6-5	330	Sr./3	Holmdel, NJ/Red Bank Catholic
85	Tyler Newsome	**	Р	6-21/2	210	Sr./3	Carrollton, GA/Carrollton
91	Adetokunbo Ogundeji		DL	6-43/8	256	So./1	West Bloomfield, MI/Walled Lake Central
42	Julian Okwara		DL	6-41/2	240	So./2	Charlotte, NC/Ardrey Kell
30	Jeremiah Owusu-Koramoah		LB	6-1 1/2	204	Fr./1	Hampton, VA/Bethel
10	Patrick Pelini		DB	6-1	181	Fr./1	Youngstown, OH/Cardinal Mooney
62	Logan Plantz		0L	6-23/8	285	Jr./3	Frankfort, IL/Providence Catholic
18	Troy Pride Jr.	*	СВ	5-11 ½	183	So./2	Greer, SC/Greer Senior
37	Robert Regan		LB	6-23/8	216	Jr./3	Darien, IL/Hinsdale South
42	Jeff Riney		Р	5-10 3/4	185	Jr./3	Katy, TX/Seven Lakes
17	Isaiah Robertson	_	S	6-11/2	195	Fr./1	Bolingbrook, IL/Neugua Valley
57	Trevor Ruhland		0L	6-3 5/8	302	Jr./2	Cary, IL/Cary-Grove Community
3	C.J. Sanders	**	WR	5-8	181	Jr./3	Granada Hills, CA/Notre Dame
38	Christopher Schilling		S	5-11 1/8	211	So./2	Overland Park, KS/St. Thomas Aquinas
54	John Shannon		LS	6-2	230	So./1	Lake Forest, IL/Loyola Academy
85	Arion Shinaver		WR	6-1 1/4	184	So./2	Carmel, IN/Guerin Catholic
15	Cam Smith		WR	5-10 1/2	202	Gr./4	Coppell, TX/Coppell
80	Durham Smythe	**	TE	6-5 1/2	257	Gr./4	Belton, TX/Belton
51	Devyn Spruell		LB	6-2 1/4	241	Jr./3	Warren, NJ/Watchung Hills
6	Equanimeous St. Brown	**	WR	6-5	203	Jr./3	Anaheim, CA/Servite
29	Kevin Stepherson		WR	6-01/4	185	So./2	Jacksonville, FL/First Coast
14	Devin Studstill	*	S	6-0 1/4	195	So./2	Riviera Beach, FL/Palm Beach Gardens
95	Myron Tagovailoa-Amosa		DL	6-21/2	293	Fr./1	Ewa Beach, HI/Kapolei
_	Elijah Taylor		DL	6-3	275	Jr./2	Cincinnati, OH/Moeller
_	Jimmy Thompson	_	LB	6-0	220	Jr./3	Hinsdale, IL/Central
77	Brandon Tiassum		DL	6-4	305	Jr./2	Indianapolis, IN/Park Tudor
99	Jerry Tillery	**	DL	6-63/4	306	Jr./3	Shreveport, LA/Evangel Christian Academy
23	Drue Tranguill	***	LB	6-2	231	Sr./3	Fort Wayne, IN/Carroll
98	Andrew Trumbetti	***	DL	6-4	263	Sr./4	Demarest, NJ/Northern Valley Regional
4	Montgomery VanGorder	*	QB	6-13/8	222	Sr./3	Buford, GA/Buford
8	Donte Vaughn	*	CB	6-2 3/4	206	So./2	Memphis, TN/Whitehaven
47	Kofi Wardlow		DL	6-2 1/4	234	Fr./1	Washington, DC/St. John's College
7	Nick Watkins	*	CB	6-1	207	Sr./3	DeSoto, TX/Bishop Dunne
26	Austin Webster		WR	5-11 1/4	192	Sr./3	Beverly Hills, CA/Windward
82	Nic Weishar	**	TE	6-434	243	Sr./3	Midlothian, IL/Marist
_	Drew White		LB	6-0 1/4	227	Fr./1	Boca Raton, FL/St. Thomas Aquinas
2	Dexter Williams	*	RB	5-11	215	Jr./3	Winter Garden, FL/West Orange
7	Brandon Wimbush	*	QB	6-134	228	Jr./2	Teaneck, NJ/St. Peter's Prep
89	Brock Wright		TE	6-41/2	254	Fr./1	Cypress, TX/Cy-Fair
19	Justin Yoon	**	K	5-10	192	Jr./3	Nashville, TN/Milton Academy (MA)
87	Michael Young		WR	5-10	190	Fr./1	Saint Rose, LA/Destrehan
-	miciaci roung		1411	J 10	170	11./1	Junit nose, En Desticitati

M Indicates number of monograms earned

Class (academic year)/Eligibility (athletic season) for the 2017 campaign

f /NDFootball @@NDFootball UND.COM **y** @NDFootball @NDFBRecruiting



<u>No.</u> 2	Name *Dexter Williams	Pos.
3	**C.J. Sanders	WR
4	*Te'von Coney	LB
	*Montgomery VanGorder	QB
5	***Nyles Morgan	LB
4 5 6	**Equanimeous St. Brown	WR
7	*Nick Watkins	CB
<u>/</u> 7	*Brandon Wimbush	QB
8	*Donte Vaughn	CB
<u> </u>	Keenan Centlivre	WR
9 9	*Daelin Hayes	DL
10	*Chris Finke	WR
10	Patrick Pelini	DB
11		WR
12	Freddy Canteen	
	lan Book Alohi Gilman	QB S
12		
13	Avery Davis	QB
13	Jordan Genmark-Heath	S
14	J.D. Carney	QB
14	*Devin Studstill	S
15 1 <i>E</i>	John Mahoney	DB
15	Cam Smith	WR
16	C.J. Holmes	RB
17	Nolan Henry	QB
17	Isaiah Robertson	S
18	Cameron Ekanayake	QB
18	*Troy Pride Jr.	CB
19	**Justin Yoon	K
20	Shaun Crawford	CB
21	*Jalen Elliott	S
22	*Asmar Bilal	LB
23	***Drue Tranquill	LB
24	Mick Assaf	WR
24	**Nick Coleman	S
25	Jafar Armstrong	WR
26	Austin Webster	WR
27	*Julian Love	CB
28	**Nicco Fertitta	S
29	Sam Kohler	K
29	Kevin Stepherson	WR
30	Jeremiah Owusu-Koramoah	LB
31	Temitope Agoro	CB
31	Grant Hammann	WR
32	D.J. Morgan	S
33	*Josh Adams	RB
34	Tony Jones Jr.	RB
35	David Adams	LB
37	Robert Regan	LB
38	Deon McIntosh	RB
38	Christopher Schilling	S
39	Jonathan Doerer	K/P
39	Brandon Garcia	CB/WI
40	Drew White	LB
41	Kurt Hinish	DL
42	Julian Okwara	DL
42	Jeff Riney	P
43	Brian Ball	СВ
44	Jamir Jones	LB

No.	Name	Pos.
45	Jonathan Jones	LB
46	Matt Bushland	LS
46	Jimmy Thompson	LB
47	Chris Bury	TE
47	Kofi Wardlow	DL
48	***Greer Martini	LB
49	Jack Henige	TE
49	Brandon Hutson	LB
51	Devyn Spruell	LB
53	Khalid Kareem	DL
53	**Sam Mustipher	OL.
54	Lincoln Feist	DL
54	John Shannon	LS
55	**Jonathan Bonner	DL
56	**Quenton Nelson	OL OL
57	Trevor Ruhland	OL OL
58	Elijah Taylor	DL
59	Kier Murphy	I B
61	Colin Grunhard	01
62	Logan Plantz	01
63	Sam Bush	OL OL
64	Ryan Kilander	DL
67		01
	Jimmy Byrne  ***Mike McGlinchey	01
68		
69	Aaron Banks  **Hunter Bivin	OL OL
70		0L
71	**Alex Bars	OL_
72	Robert Hainsey	OL_
74	Liam Eichenberg	OL_
75	Josh Lugg	OL
76	Dillan Gibbons	OL
77	Brandon Tiassum	DL
78	Tommy Kraemer	OL
80	**Durham Smythe	TE
81	*Miles Boykin	WR
82	**Nic Weishar	TE
83	*Chase Claypool	WR
84	Cole Kmet	TE
85	**Tyler Newsome	Р
85	Arion Shinaver	WR
86	*Alizé Mack	TE
87	Michael Young	WR
88	Javon McKinley	WR
89	Brock Wright	TE
91	Adetokunbo Ogundeji	DL
92	Jonathon MacCollister	DL
93	*Jay Hayes	DL
94	Darnell Ewell	DL
95	Myron Tagovailoa-Amosa	DL
96	Pete Mokwuah	DL
97	Micah Dew-Treadway	DL
98	***Andrew Trumbetti	DL
00	VVI TIII	0.1

99 \*\*Jerry Tillery

Temitope Agoro	Tee-mo-tep Uh-go-row
Jafar Armstrong	luh-far
Mick Assaf	Ace-saf
Asmar Bilal	az-MAR bill-LAWL
Hunter Bivin	biy-un
Keenan Centlivre	CENT-liver
Te'von Coney	tay-von
Jonathan Doerer	Door-er
Liam Eichenberg	Ike-n-burg
Cameron Ekanayake	Eck-uh-ny-uh-kuh
Darnell Ewell	Youll
Lincoln Feist	fyst
Nicco Fertitta	KNEE-coh fur-TEE-tah
Chris Finke	fink
Jordan Genmark-Heath	Jen-mark Heath
Dillan Gibbons	Dillon
Alohi Gillman	Uh-low-hee
Grant Hammann	ham-in
Daelin Hayes	DAY-lun
Kurt Hinish	High-nish
Jamir Jones	Juh-mear
Khalid Kareem	Kah-lid
Cole Kmet	Kuh-met
Alizé Mack	al-Lih-zaye
Mike McGlinchey	muh-GLINCH-ee
Javon McKinley	Juh-yonn
Peter Mokwuah	mock-wuh
Kier Murphy	keer
Sam Mustipher	Mus-tuh-fur
Adetokunbo Ogundeji	Ah-duh-kun-bo O-kin-day-jay
Julian Okwara	Oak-wara
Jeremiah Owusu-Koramoah	0-woo-sue Cora-moe-uhh
Robert Regan	ree-ginn
Jeff Riney	ryenee
Arion Shinaver	R-E-on Shin-uh-ver
Equanimeous St. Brown	eck-wah-nihm-ee-ous
Devyn Spruell	spru-well
Myron Tagovailoa-Amosa	Tounge-oh-vie-oh-la Uh-moe-suh
Brandon Tiassum	tee-ah-sum
Donte Vaughn	Don-tay
Kofi Wardlow	Ko-fee Ward-low
Nic Weishar	wish-err
THE TTEISHUI	WISH CII

**UND**.COM 

DL





# #33Trucking

Long Drives, Reliably Delivered

### **JOSH ADAMS AMONG NATIONAL LEADERS**

Category	FBS Rank	Among RBs	No.
Yards Per Carry After Contact	1	1	5.6
Rushes of 60+ yards	1	1	7
Rush yards vs. ranked teams (current AP)	1	1	502
Rush Yards Per Carry	3	2	8.86
Rushing Yards	5	5	1,169
Rushing Yards Per Game	6	4	146.1
All-Purpose Yards	8	6	156.38
Rushing TDs	21	12	9
Total Touchdowns	30	15	11

### HITTING THE BIG ONE

- Heisman candidate Josh Adams has a TD rush of over 70 yards in each of the last four
- Per STATS, he is the first player in college football since at least 1996 to have such a run in four consecutive games.
- The STATS database going back to 1996 found four players who have hit a 70-yard TD run in three straight games. The list includes Texas Heisman Trophy winner Ricky Williams, Northern Illinois' Garrett Wolfe, Matt Breida from Georgia Southern and Arizona's Khalil Tate.
- Against NC State, the nation's sixth-ranked rushing defense entering the Oct. 28 game, Adams had a 77-yard TD scamper in the third quarter to put the game away. He totaled 202 rushing yards against a Wolfpack defense which was allowing 91.3 rushing yards per game going in and had not conceded a 100-yard rusher all season.
- Adams' longest rush of the season came against rival Southern Cal, an 84-yard TD run in the third quarter which also put the game out of reach. He gashed the Trojans for 191 yards and three TDs.
- At North Carolina, Adams hit paydirt on a 73-yard run in the second quarter to put the Irish up 14-0. He finished with 118 yards on just 13 carries.
- The streak began against Miami (Ohio), when Adams 73-yard TD rush on the second play from scrimmage opened the scoring in a 52-17 Notre Dame win. He finished with 159 yards and 2 TDs against the RedHawks.

# FIGHTING AFTER CONTACT

- Heisman candidate Josh Adams leads the nation with 5.6 yards per rush after contact.
- He's totaled 736 rushing yards after contact this season. Only 30 players in FBS have more total rushing yards this season than Adams has after contact.
- His per game average of 92.0 yards after contact would rank 35th nationally in rushing yards per game.

# NATIONAL STATEMENT

- Heisman candidate Josh Adams has established himself as a Heisman Trophy candidate and one of the best running backs in Notre Dame history.
- Adams is third nationally in yards per carry, with his 8.86 mark trailing only Arizona QB Khalil Tate (13.42) and Stanford RB Bryce Love (10.27). Adams averaged 10.1 yards per carry in the win over USC, topping Love's mark of 9.4 against the Trojans this year.
- He is slotted sixth nationally in yards per game, coming in at 146.1 per contest, a mark which ranks fourth among running backs
- In total rushing yards, Adams checks-in at seventh in the country with 1,169 yards on the year. He is one of 10 players in the nation over 1,000 yards by the end of October and one of just six players from a major program (Power 5+ND) to hit that milestone before November and one of eight running backs in FBS to reach the mark.
- Adams owns eight runs of 59 yards or longer, while four of his rushing TDs this season have come on rushes of at least 70 yards.
- He has eclipsed the century mark in all but two games this year, reaching 100 yards in the first half of five contests.
- Adams paces an Irish rushing attack which ranks sixth in the country at 317.9 rushing yards per game. Notre Dame is second in the nation among non-option teams, trailing only Arizona's 338.6 per game.
- Georgia Tech, Arizona and Notre Dame are the only major programs (Power 5+ND) averaging better than 300 yards per game rushing.
- For his career, Adams now stands at 2,937 rushing yards, sixth all-time at Notre Dame. He would next move up the list just after eclipsing 3,000 yards, as fifth is Julius Jones at 3.018.
- His career number ranks 18th among active FBS players and fifth among active juniors.

# TAKING HIS PLACE IN IRISH LORE

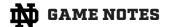
- In addition to rushing for over 200 yards for the first time in his career at Boston College, Heisman candidate Josh Adams became the 17th player in school history to eclipse the 2,000 career rushing yards mark. Doing so in 316 carries, Adams hit the mark quicker than any player in school history.
- Through the NC State game, Adams now totals 2,937 career yards. That total slots him sixth in school history. Next in his sights is Julius Jones (3,018).
- At his current pace of 146.1 yards per game, Adams would finish the regular season at 3,521 career yards, a mark which would slot him third all-time.

### NOTRE DAME CAREER RUSHING LIST

Rk.	Player	Years	Yards	Avg.	TDs
1.	Autry Denson	1995-98	4,318	5.1	43
2.	Allen Pinkett	1982-85	4,131	4.6	49
3.	Vagas Ferguson	1976-79	3,472	5.2	32
4.	Darius Walker	2004-06	3,249	4.7	23
5.	Julius Jones	1999-03	3,018	4.8	26
6.	Josh Adams	2015-	2,937	7.2	20
7.	Jerome Heavens	1975-78	2,682	4.5	15

- If the season ended after the NC State game, Adams would own single-season records in yards per game (130.6 by Vagas Ferguson in 1979) and yards per rush (8.11 by George Gipp in 1920).
- Adams owns the Notre Dame record for rushing yards as a freshman (835) and is the first back in school history to eclipse 800 yards in each of his first two seasons.
- In terms of guickest to the 2,000-yard club, Adams edged out George Gipp, who hit the mark in 323 carries. In terms of games, Adams was seventh-quickest. Allen Pinkett made it to 2,000 in 22 games, but on 384 carries.

/NDFootball @ @NDFootball @NDFBRecruiting UND COM



# **BEATING THE BEST, SOUNDLY**

- With the victory over NC State, Notre Dame beat opponents in the AP Top 15 in consecutive weeks for the first time since 1989.
- The Irish took down No. 14 NC State, 35-14, a week after defeating No. 11 Southern Cal,
- In 1989, Lou Holtz's team beat No. 9 Southern Cal, 28–24, on Oct. 21, before downing No. 7 Pittsburgh, 45-7, on Oct. 28.
- With the two victories coming by at least 20 points, it marked the first time since 1944 the Irish won by 20 points over top-15 foes in consecutive weeks. That season, Notre Dame beat No. 10 Georgia Tech, 21-0, on Nov. 25, before beating No. 12 Great Lakes Naval Station, 28-7, on Dec. 2. Great Lakes was coached by the legendary Paul Brown.

# **SOMETHING GAVE**

- No. 14 NC State entered the Oct. 28 contest ranked sixth in the nation in rushing defense, allowing just 91.3 rushing yards per game. The Wolfpack had not allowed an individual rusher to go over 100 yards and had not allowed a team to go beyond 133 yards in a game.
- The Irish flipped the script, rushing for 136 yards in the first half. Notre Dame finished with 318 yards on the ground, its sixth game with at least 300 rushing yards this
- Heisman candidate Josh Adams didn't just become the first 100-yard rusher against the Wolfpack this season, he broke the 200-yard mark, finishing with 202 yards and a TD

# **PUTTING IT AWAY**

- While the Irish rushing attack helped Notre Dame salt away its 35-14 victory over No. 14 NC State with a 15-play, 76-yard drive over the final 8:40 of the contest, the Irish defense did its part, as well.
- Mike Elko's defense force four straight three-and-outs to end the game. The other two second-half possessions by the Wolfpack ended in a 69-yard interception return for a TD by Notre Dame's Julian Love and a turnover on downs.
- It was one of two fourth down stops by the defense, making Irish opponents 3-for-13 on fourth down this season.
- The Irish defense held the Wolfpack to 50 rushing yards, while QB Ryan Finley was intercepted for the first time this season when Love delivered his pick-six.

### STEPPING UP WHEN IT MATTERS MOST

- Notre Dame has scored points on 30-of-33 trips to the red zone this season, good for a percentage of 90.9 which ranks 21st in the nation.
- The Irish were perfect in their first 22 red zone trips this season before failing to score for the first time against North Carolina. They have been perfect in six of eight games this year, with the only red zone failure in the NC State came coming as the Irish took a knee to end to run out the clock from the Wolfpack five-yard line.
- The area was a point of emphasis for the Irish after scoring at an 83.3 clip last season to rank 72nd in FBS.
- On the flip side, the Notre Dame defense has halted opponents on seven trips inside the red zone to rank 15th nationally in red zone defense. In addition, Notre Dame has allowed a TD on just nine of the 25 red zone trips.
- Notre Dame is the only team in the country to have not allowed more than one red zone rushing touchdown.
- Notre Dame is one of four major programs (Power 5+ND) to rank in the top 25 nationally in both red zone offense and red zone defense, joining Alabama, Georgia and Northwestern.

# HERE COME THE IRISH

- The Irish defense has gotten off to a fast start in each game this season, forcing either a punt or a turnover on the opponents' first drive in each game.
- Notre Dame forced a punt on the first defensive series against Temple, Georgia and Boston College.
- Against Michigan State and Miami (Ohio), the defense has gotten interceptions from Julian Love and Greer Martini, respectively.
- Notre Dame forced USC QB Sam Darnold to fumble on the Trojans' first offensive play.
- The defense forced NC State to go three-and-out, one of six three-and-outs the Irish forced in the contest.
- The defense extended their dominance even further at North Carolina, forcing the Tar Heels to go three-and-out on their first five drives of the game.


# FRESH TURNOVERS

- Notre Dame ranks seventh nationally in turnover margin, having created 18 opponent turnovers while giving the ball away seven times.
- Just as importantly, the Irish have taken advantage of opponent's miscues, scoring 101 points off those 18 turnovers. Three games this season (Boston College, Michigan State and USC) have seen the Irish score 21 points off turnovers.
- Notre Dame's 18 turnovers break into 10 fumble recoveries and eight interceptions. The fumble recovery total ranks eighth nationally and third among major programs (Power
- With just seven turnovers of their own, the Irish are 15th in the nation. In four games (Michigan State, Miami Ohio, USC and NC State), the Irish have not turned the ball over
- Perhaps most impressively, the Irish defense has allowed just 10 points all season after the turnovers, a field goal by Boston College and a TD by North Carolina.

### LIGHTING UP THE SCOREBOARD

- Notre Dame's 35–14 victory over NC State on Oct. 28 gave the Irish six consecutive victories of 20 points or more for the first time since 1966. That year the Irish scored consecutive wins over Northwestern, Army, North Carolina, Oklahoma, Navy, Pitt and Duke (the streak was snapped by the famous 10-10 tie at Michigan State).
- The previous weeks saw Notre Dame defeat Boston College (49–20), Michigan State (38-18), Miami (Ohio) (52-17), North Carolina (33-10) and USC (49-14).
- With over 38 points those first three games of the streak, Notre Dame eclipsed that number in three straight games for the first time since 2006. That season, Notre Dame beat North Carolina (45–26), Air Force (39–17) and Army (41–9).
- The Irish scored 45 of their 52 points against Miami (Ohio) in the first half, marking the highest scoring opening half under Brian Kelly. It was the most first-half points since the Irish hung 49 on Pitt in the first two periods on Nov. 9, 1968.
- The 28-point first quarter against the RedHawks was the highest scoring quarter for the Irish since Sept. 3, 2005, when they scored 28 points in the second quarter of a 42-21 victory at Pitt.
- With wins by over 20 points in seven of eight games, Notre Dame has six wins by at least 20 points in the same season for the first time since 2005.

UND.COM @NDFootball /NDFootball @@NDFootball @NDFBRecruiting



# **LOVE THE END ZONE**

- When Irish CB Julian Love returned an interception 59-yards for a touchdown on Michigan State's first drive, he became the first Irish player with a pick six since 2015 when Andrew Trumbetti returned an interception for a score against Wake Forest.
- Love was the first player to accomplish the feat in a true road game since 2013 when Bennett Jackson had a pick six against Purdue. Jackson's return was also the last time an Irish CB had an interception return for a TD.
- He had his second pick-six of the year against NC State, when he recorded the first interception of Wolfpack QB Ryan Finley on Oct. 28, then returned it 69 yards for a TD.
- Love became the eighth player in school history to return two interceptions for a TD in the same season, the first since Tom Zbikowski in 2005.

# WIMBUSH ON THE RUN

- With 207 rushing yards and four TDs in the win at Boston College, QB Brandon Wimbush had a recording setting day for Irish signal callers.
- He is the first quarterback in school history to put together a 200-yard rushing performance, as he topped the school record of 146 set by Bill Etter against Navy on Nov. 1, 1969.
- With four rushing TDs, it was the first time any Irish player went for four scores on the ground since Emmett Mosley scored four rushing TDs against Navy on Oct. 22, 1994. He was the first QB in school history to score four times on the ground.
- Wimbush now totals 11 rushing TDs on the season, a school record for rushing TDs in a season by a QB. That total ranks 10th in the nation and sixth among FBS QBs.
- His 75.6 rushing yards per game ranks sixth nationally among non-option QBs.

# COMPLETE PERFORMANCE CAPTURES **JEWELED SHILLELAGH**

- Notre Dame secured a 49–19 victory in the latest installment of the USC rivalry, scoring the most points against the Trojans since 1977.
- The Irish held a 28-0 halftime lead, the largest since holding a 31-0 advantage at intermission of a 51-0 win in 1966.
- RB Josh Adams and QB Brandon Wimbush led an Irish rushing attack which went for 377 yards, the most against USC in the modern era. The previous high was 373 yards in a 23-17 win over the Trojans in 1954.
- The victory gives the Irish four of their five competitive trophies, following earlier wins this season over Boston College (Leahy Bowl) and Michigan State (Megaphone), as well as a win over Purdue (Shillelagh) in the last meeting in 2014. Notre Dame will have a chance to possess all five in the regular season finale at Stanford on Nov. 25 when the Legends Trophy is on the line versus the Cardinal.

# **ROAD WARRIORS**

- Notre Dame secured its third road victory over a Power 5 opponent on Oct. 7 at North Carolina. The Irish had earlier victories at Boston College and Michigan State.
- Notre Dame was the third FBS team to reach three road wins over Power 5 foes this season, joining Washington and Georgia as the only programs to accomplish the feat over the first six weeks of the season.
- It marks the first time Notre Dame had three consecutive road wins over Power 5 teams since 2012 when a four-game winning streak included Michigan State, Oklahoma, Boston College and USC.

- Additionally, it is the first time since 1967 Notre Dame has scored three Power 5 road wins by at least 20 points each. That year, the Irish won at Illinois (47-7), Pitt (38-0) and Georgia Tech (36-3).
- It marks the first streak of three straight games at any point since 1973-74 when Notre Dame won at Miami (Fla.), 44-0, in the '73 season finale before winning 31-7 at Georgia Tech and 49–3 at Northwestern in the first two road games of '74.

### WIMBUSH & BOOK WIN DEBUTS

- This season, Brandon Wimbush and Ian Book have become the sixth and seventh consecutive Notre Dame signal callers to win their first career starts.
- Wimbush scored a win in the season opener against Temple, while Book started for an injured Wimbush at North Carolina.
- The duo joins Dayne Crist (2010 vs. Purdue), Tommy Rees (2010 vs. No. 15 Utah), Everett Golson (2012 vs. Navy), Malik Zaire (2014 vs. No. 22 LSU) and DeShone Kizer (2015 vs. No. 14 Georgia Tech).
- Including his tenure at Cincinnati, head coach Brian Kelly has now seen each of the last 10 quarterbacks he has started emerge victorious from their debut starts.
- Wimbush not only completed 17 of 30 passes for 184 yards and two TDs, but the signal caller rushed for 106 yards on 12 carries and one TD. Wimbush became the first Irish quarterback responsible for three or more touchdowns (two passing, one rushing) in his first career start since Rees (three passing) against No. 15 Utah in 2010. Since 1985, only Wimbush, Rees, Matt LoVecchio (two passing, one rushing against Stanford in 2000) and Ron Powlus (four passing against Northwestern in 1994) can claim that distinction in their first career start.
- Book was the first Irish QB to make his first start on the road since Jimmy Clausen at Penn State in 2007 (Malik Zaire and Everett Golson made their first starts in neutral site games at the Music City Bowl and in Dublin, Ireland, respectively). Book is the first Notre Dame signal caller to win when his first career start came in a road game since Tom Krug won at Air Force, 44-14, in 1995.
- He was 17-for-31 passing for 146 yards and a TD, while rushing for 45 yards at UNC.
- Book was Notre Dame's 26th different starting quarterback since 1985. The Irish are 20-6 (.769) in those games featuring a first-time starter under center. Notre Dame is 10-2 (.833) in such games at Notre Dame Stadium.
- From 1985-98, Notre Dame was victorious in nine straight games in which an Irish guarterback was making his first career start, including four coming in a season opener. Those openers were won by Rick Mirer (No. 1 Notre Dame def. No. 4 Michigan 28-24 in '90), Kevin McDougal (No. 7 Notre Dame def. Northwestern 27-12 in '93), Powlus (No. 3 Notre Dame def. Northwestern 42–12 in '95) and Jarious Jackson (No. 22 Notre Dame def. No. 5 Michigan 36-20 in '98).
- Notre Dame's nine-game, first-start streak ended in the 10-0 loss at USC on Nov. 28, 1998, when Eric Chappell started in place of the injured starter Jackson (then-freshman Arnaz Battle also played a large chunk of that game).
- Following the 1998 meeting with USC, the Irish won three consecutive games under first-time signal callers. In fact, all three came during the same season, 2000, and occurred over the year's first five contests. Battle (Notre Dame def. No. 24 Texas A&M, 24-10), Gary Godsey (Notre Dame def. Purdue, 23-21) and Matt LoVecchio (No. 25 Notre Dame def. Stanford, 20-14).
- The Irish then dropped four straight contests with a first-time starting quarterback under center.
- Notre Dame used a trio of first-time signal callers in 2007, including one in each of the first two games of the season. Demetrius Jones (Georgia Tech def. Notre Dame, 33-3), Jimmy Clausen (No. 14 Penn State def. Notre Dame, 31-10) and Evan Sharpley (No. 13 USC def. Notre Dame, 38-0) all failed to walk away with a victory.
- Dayne Crist snapped that five-game skid with a victorious debut against Purdue on Sept. 4, 2010.

@NDFootball /NDFootball @ @NDFootball @NDFBRecruiting UND.COM



### **LAST 26 NOTRE DAME QUARTERBACK STARTING DEBUTS**

Name, CI.	Date	Орр.	Score	C-A-I	Yds	TD	Rush-Yds	TD
Terry Andrysiak, So.	11/9/85	Mississippi	W, 37-14	4-8-0	60	1	2-(-7)	0
Tony Rice, So.	10/17/87	at Air Force	W, 35-14	1-5-1	10	0	9-70	2
Kent Graham, Fr.	11/7/87	Boston College	W, 32-25	6-8-1	11	0	3-7	0
Rick Mirer, So.	9/15/90	Michigan	W, 28-24	14-23-1	165	1	10-12	1
Paul Failla, Fr.	9/28/91	at Purdue	W, 45-20	1-1-0	10	0	2-11	0
Kevin McDougal, Sr.	9/4/93	Northwestern	W, 27-12	6-8-0	135	0	5-(-16)	0
Ron Powlus, So.	9/3/94	Northwestern*	W, 42-15	18-24-0	291	4	2-6	0
Tom Krug, Jr.	11/18/95	at Air Force	W, 44-14	8-13-1	96	0	3-13	0
Jarious Jackson, Sr.	9/5/98	Michigan	W, 36-20	4-10-1	96	2	16-62	0
Eric Chappell, Jr.	11/28/98	at USC	L, 0-10	0-3-2	0	0	7-33	0
Arnaz Battle, Jr.	9/2/00	Texas A&M	W, 24-10	10-16-0	133	0	12-50	0
Gary Godsey, So.	9/16/00	Purdue	W, 23-21	14-25-1	158	0	7-3	1
Matt LoVecchio, Fr.	10/7/00	Stanford	W, 20-14	10-18-0	100	2	13-36	1
Carlyle Holiday, So.	9/29/01	at Texas A&M	L, 3-24	6-13-2	73	0	12-23	0
Pat Dillingham, So.	10/5/02	Stanford	W, 31-7	14-27-1	129	0	2-(-20)	0
Brady Quinn, Fr.	9/27/03	at Purdue	L, 10-23	29-59-4	297	1	8-25	0
Demetrius Jones, So.	9/1/07	Georgia Tech	L, 3-33	1-3-0	4	0	12-28	0
Jimmy Clausen, Fr.	9/8/07	at Penn State	L, 10-31	17-32-1	144	0	10-(-25)	0
Evan Sharpley, So.	10/20/07	USC	L, 0-38	17-33-1	117	0	8-(-31)	0
Dayne Crist, Jr.	9/4/10	Purdue	W, 23-12	19-26-0	205	1	9-6	0
Tommy Rees, Fr.	11/13/10	Utah	W, 28-3	13-20-0	129	3	2-(-7)	0
Everett Golson, Fr.	9/1/12	Navy#	W, 50-10	12-18-1	144	1	1-(-8)	0
Malik Zaire, So.	12/30/14	LSU&	W, 31-28	12-15-0	96	1	22-96	1
DeShone Kizer, So.	9/19/15	Georgia Tech	W, 30-22	21-30-1	242	1	5-6	0
Brandon Wimbush, Jr.	9/2/17	Temple	W, 49-16	17-30-1	184	2	12-106	1
lan Book, So.	10/7/17	at North Carolina	W, 33-10	17-31-2	146	1	12-48	0

<sup>\* -</sup> Soldier Field, Chicago, Illinois

# **SPARTAN SHUTDOWN**

- In Notre Dame's 38–18 victory to claim the Megaphone Trophy versus Michigan State last week, the Irish stepped-up in a rivalry game.
- Notre Dame put up 28 points in the first half, marking the most first-half by the Irish in the series with the Spartans since 1992.
- With a 21-point halftime lead, it was the largest deficit at intermission for Michigan State since the Capital One Bowl on Jan. 1, 2011, when the Spartans trailed Alabama 28-0 at the break.
- Notre Dame scored on the opening drive and followed with a pick six on Michigan State's first drive, en route to never trailing. It marked the first time Michigan State never had a lead in a game since Sept. 15, 2012, when Notre Dame took a 20-3 decision at Spartan Stadium.
- Coupled with Notre Dame's 49-20 win at Boston College the previous week, it marked the first time since 1983 the Irish scored wins by at least 20 points on the road in consecutive weeks. That year, Gerry Faust's teams won 27-3 at Colorado and 30-6 at South Carolina.
- In the game, the Irish ran for 182 yards, the most allowed on the ground by a Spartan defense which ranks eighth nationally in rushing defense.
- Notre Dame has now won five of its last seven games in East Lansing, Michigan.

# CRAWFORD MAKING THE MOST

Notre Dame junior CB Shaun Crawford returned with a vengeance in his first six games of the season. He missed his entire freshman season (2015) with a torn ACL and then suffered a torn Achilles in the first quarter of the second game of his sophomore season (2016). In that limited time he:

- Returned a blocked PAT for a two-point conversion to tie Texas, 37-37, with just over three minutes remaining
- Three interceptions
- Two fumble recoveries
- A forced fumble at the goal line to negate a certain touchdown
- Four passes defended
- 1.5 sacks and 20 total tackles

# RUNNING DOWN RECORDS

- Notre Dame ran for over 400 yards in two of the season's first three games. Prior to this year, that number had been reach once previously in the Brian Kelly era.
- At Boston College, the Irish went for 515 on the ground. It was the third-most since Notre Dame ran for 597 against Navy on Nov. 1, 1969, while also trailing a 545-yard day against Army in 1974 and a 526-yard performance against Navy in 1972.
- The 515 on 51 carries was good for an average of 10.1 yards per rush, setting a modern-day record. The previous top mark was 10.0 yards per rush against Great Lakes Naval Station on Dec. 5, 1942.
- The BC game was the first time in school history the Irish had a pair of runners eclipse 200 yards on the ground in the same game. RB Josh Adams went for 229 yards on 18 carries, while QB Brandon Wimbush picked-up 207 yards and ran for four scores.
- They were the first players to eclipse 200 yards since Julius Jones ran for 218 at Stanford in 2003.
- Adams led the charge against Temple in the opener, as three Notre Dame players eclipsed 100 yards on the ground for what is believed to be the first time in school history (confirmed since at least 1954). Adams led the charge with 161 yards, followed by Dexter Williams at 124 and Wimbush at 106. As a team, the Irish totaled 422 yards
- Against Miami (Ohio), Adams set a personal best by eclipsing 100 yards on just his fifth carry of the day. He finished with 162 yards on eight carries with two TDs against the RedHawks


# **DOUBLE DOMERS**

- The duo of RB Josh Adams and QB Brandon Wimbush each breaking 200 yards rushing at Boston College was not only the first time the feat had been accomplished in school history, it was just the seventh time in FBS history and only the fourth time the feat had been accomplished against a major program (ND+Power Five).
- It marked the first time the feat had been accomplished against a major program since the 2012 Big Ten Championship Game, when Melvin Gordon and Montee Ball both eclipsed 200 against Nebraska.
- It last happened in college football last season, when Middle Tennessee had I'Tavius Mathers and Richie James break the mark against Florida Atlantic.

/NDFootball (C) @NDFootball ♣ @NDFBRecruiting UND.COM

<sup># -</sup> Aviva Stadium, Dublin, Ireland

<sup>&</sup>amp; - Music City Bowl, Nashville, Tennessee



### TWO 200-YARD RUSHERS IN THE SAME GAME

Team	Players	Yards	Opponent	Date
Notre Dame	Josh Adams Brandon Wimbush	234 207	Boston College	Sept. 16, 2017
MTSU	I'Tavius Mathers Richie James	213 207	Florida Atlantic	Nov. 26, 2016
Wisconsin	Melvin Gordon Montee Ball	216 202	Nebraska (B1G Champ Game)	Dec. 1, 2012
Ball State	MiQuale Lewis Cory Sykes	301 203	Eastern Michigan	Oct. 24, 2009
West Virginia	Patrick White Steve Slaton	220 215	Pittsburgh	Nov. 16, 2006
Michigan State	Sedrick Irvin Marc Renaud	238 203	Penn State	Nov. 29, 1997
Tulsa	Gordon Brown Steve Gage	214 207	Wichita State	Nov. 2, 1985

# YOON HITS FOR FOUR

- K Justin Yoon made all four of his field goal attempts against No. 15 Georgia, connecting from 39, 42, 37 and 28 yards.
- It was the a career-best performance by Yoon, who is a career 35-for-44 on field goals and 137-for-141 on PATs.
- It was the first time an Irish kicker connected for four field goals in a game since 2008 when Brandon Walker hit four in a four-overtime loss to Pittsburgh. Walker was 4-for-5, making his first four kicks before missing a 38-yarder in the fourth extra frame.

# **IRISH OPEN 2017 WITH QUICK STRIKE**

- The Irish recorded their quickest offensive touchdown to open the season since at least 1963 (when records consistently show times of scores).
- Josh Adams broke a 37-yard run to the end zone just 33 seconds into the opener against Temple.
- It marked the quickest points of any kind by Notre Dame to open a season since 1993 when Pete Bercich returned an interception for a touchdown on the first play from scrimmage against Northwestern. That score occurred in just eight seconds.

### **WIMBUSH WINS BY LAND AND AIR**

- In passing for 184 yards and rushing for 114 in the season opener, Irish QB Brandon Wimbush proved his potential as a dual threat guarterback.
- Wimbush is believed to be the first Irish QB since at least 1942 to break 100 yards in both passing and rushing in his first career start.
- He is just the sixth different Notre Dame quarterback to hit the century mark in both
- Paul Hornung, Joe Theismann and Tony Rice were the first three to accomplish the feat, while Jarious Jackson and DeShone Kizer each hit the mark twice.
- Kizer's first such performance also came against Temple in 2015.
- Wimbush scored Notre Dame's only TD in the one-point loss to No. 15 Georgia on a one-yard run.

# **COIN TOSS CAPTAINS**

Head coach Brian Kelly has named seven team captains for the 2017 campaign, but NCAA rules limit teams to sending four student-athletes to the middle of the field for the coin toss. The captains include:

- · RB Josh Adams
- I B Greer Martini
- · OL Mike McGlinchev
- · LB Nyles Morgan
- · OL Quenton Nelson
- LB Drue Tranquill
- · WR Austin Webster

The Irish are 5-2 on the toss this season. Martini and Morgan are both 2-0 when taking part in the coin toss.

### **NOTRE DAME'S COIN TOSS CAPTAINS**

Game	Captains	W/L Toss	Election
Temple	Martini, McGlinchey, Morgan	Won	Received
Georgia	Adams, Nelson, Tranquill	Loss	UGA Deferred
Boston College	Martini, Morgan, Tranquill	Won	Deferred
Michigan State	Adams, McGlinchey, Nelson, Webster	Loss	MSU Deferred
Miami (Ohio)	Martini, Morgan, Nelson, Webster	Won	Received
North Carolina	Adams, Martini, McGlinchey, Tranquill	Won	Received
USC	McGlinchey, Morgan	Won	Received
NC State	Adams, Martini	Loss	NCST Deferred

# POSITIONAL BREAKDOWN

### **OUARTERBACKS**

- Brandon Wimbush has emerged as one of the most successful rushing guarterbacks in the nation in the early going. He is sixth among non-option QBs at 75.6 rushing yards per game. His 11 rushing TDs this season rank 10th in the country as well as being a school record for rushing TDs in a season by a QB. Against BC he became the first Irish QB in modern history to rush for over 200 yards and score four rushing TDs.
- lan Book is the backup for Wimbush. The sophomore saw limited action before making his first career start at North Carolina in place of an injured Wimbush. Book became the sixth straight Notre Dame QB to win his starting debut by going 17-for-31 for 146 yards and a TD while also rushing for 45 yards.

# **RUNNING BACKS**

- Heisman candidate Josh Adams leads a dominant Irish rushing game with 1,169 yards on the year. He's third nationally at 8.86 yards per carry. Against BC, he became the 17th back in school history to reach 2,000 career yards now stands sixth on the Notre Dame career rushing list at 2,937 yards.
- Dexter Williams, Tony Jones Jr. and Deon McIntosh provide depth at the position. The trio has combined for 690 yards and 10 TDs on the year.
- The Irish rushing attack ranks sixth nationally at 317.9 yards per game. The only nonoption team with more rushing yards per game this season is Arizona at 347.9.

### WIDE RECEIVERS

- Equanimeous St. Brown leads a group of wide outs looking to grow in experience in 2017. St. Brown leads the team with 20 catches for 253 yards and three TDs. He led the team with nine TD grabs last season, ranking sixth nationally among freshmen and sophomores.
- Chase Claypool, Cam Smith, Chris Finke, Miles Boykin and Kevin Stepherson have emerged as the next threats. Claypool and Boykin both had TD receptions against

@@NDFootball @NDFootball /NDFootball @NDFBRecruiting UND.COM



- Miami (Ohio), while Smith had a TD catch at North Carolina.
- Stepherson and St. Brown both had TD receptions in the win over Southern Cal., while Stepherson added another against NC State.
- The group took a hit entering the BC game when transfer Freddy Canteen was lost for the year (labrum).

### **TIGHT ENDS**

- Notre Dame maintains its legacy as Tight End U with five tight ends who have seen action the first six weeks.
- Durham Smythe has started every game this season. He's made 10 catches for 182 yards and a TD. Alizé Mack has returned after missing the 2016 season and has 17 catches for 154 yards as the team's leading receiver. Senior Nic Weishar has one TD among three catches for 20 yards.
- The Irish welcomed in arguably the best tight end class in the country and both true freshmen have seen action. Brock Wright entered as the No. 1 tight end according to ESPN and Rivals, while Cole Kmet was ranked No. 3 by both groups. Both have played in all three games, with Wright occasionally lining up at fullback and Kmet seeing heavy action on special teams.

### **OFFENSIVE LINE**

- With four returning starters, Notre Dame's offensive line has paved the way for the Irish to go for over 300 rushing yards in four of seven games.
- Led by preseason All-Americans Mike McGlinchey (tackle) and Quenton Nelson (quard) on the left side, the group also returns center Sam Mustipher and Alex Bars, who has moved from right tackle to right guard. Tommy Kraemer and Robert Hainsey have split time at right tackle.
- Led by offensive line coach Harry Hiestand, the offensive line has helped the Irish to a rank of sixth nationally in rushing offense (317.9 per game), while they have been especially adept at helping the offense convert on red zone opportunities. While the Irish are 30-for-33 in the red zone this season, 20 of the 33 trips have ended with rushing TDs.

### **DEFENSIVE LINE**

- Under the tutelage of assistant head coach Mike Elston, the defensive line has thrived in defensive coordinator Mike Elko's system. Jerry Tillery, Jay Hayes, Jonathan Bonner and Daelin Hayes have been the starters, while Andrew Trumbetti, Julian Okwara, Khalid Kareem, Myron Tagovailoa-Amosa and Kurt Hinish see heavy action, as well.
- Against No. 15 Georgia, the group totaled three TFLs and a sack while holding the Bulldogs to two or fewer yards rushing on 21 of their 43 rushing attempts.
- The group stepped-up against No. 11 Southern Cal, as well, with Khalid Kareem recording two sacks and Jay and Daelin Hayes each getting one sack, while holding USC to its second-lowest rushing total of the season (78 yards).
- On the year, the line has 13.0 sacks, a forced fumble, two fumble recoveries and an interception.

### **LINEBACKERS**

- The Irish linebackers also have seen a new level of play under position coach Clark Lea and defensive coordinator Mike Elko.
- Greer Martini (buck), Nyles Morgan (mike) and Drew Tranquill (rover) have been the primary starters, while Te'Von Coney has seen a large share of playing time, as well.
- Those four are the team leaders in tackles, as Coney leads the way with 62, followed by Morgan at 57, Tranquill at 48 and Martini at 40.
- In addition, Coney has two sacks, 5.5 TFLs, a forced fumble and fumble recovery, while Tranquill has the team lead at 6.5 TFLs and three forced fumbles.

# **SECONDARY**

 Julian Love and Nick Watkins have started all eight games at cornerback. Love, a 247 Freshman All-American in 2016, has two interceptions (both returned for a TD), 30 tackles and 11 pass break-ups, while Watkins has 25 tackles to go along with seven break-ups.

- Shaun Crawford has provided depth at corner and had a breakout performance at BC. He had two interceptions and a fumble recovery in the win over the Eagles, while also registering two tackles and a pass break-up. Crawford followed with a forced fumble and fumble recovery at Michigan State.
- At safety, it's been Nick Coleman and Jalen Elliot as starters for all eight games. Coleman has made 26 tackles with two PBUs, while Elliott has contributed 23 tackles and a PBU.

### **SPECIAL TEAMS**

- On special teams, the Irish return veterans at kicker, punter and holder, while breaking in a new long snapper.
- Justin Yoon has been the kicker since stepping on campus. He had his first four-for-four FG performance against Georgia this season and owns a career long of 52 yards.
- Tyler Newsome is in his third year as the Irish punter. He ranks 18th in the nation in punting with an average kick of 44.4 vards.
- Senior QB Montgomery VanGorder continues as the team's holder.
- The Irish welcome a new long snapper to the mix this season, as John Shannon has made his debut at the position after not playing as a freshman.

# FRESH LOOK FOR STAFF

- The Dick Corbett Head Football Coach Brian Kelly welcomes six new staff members to the fold in 2017.
- The group includes new coordinators for all three phases (OC Chip Long, DC Mike Elko and ST Brian Polian), with new position group coaches for the wide receivers (Del Alexander), quarterbacks (Tom Rees) and linebackers (Clark Lea).
- As part of the staff changes, Mike Elston has shifted to coaching the defensive line while also being promoted to assistant head coach.
- Polian has taken over the role of recruiting coordinator in addition to his special teams responsibilities.
- Holdovers on Kelly's staff include Elston, running backs coach Autry Denson, offensive line coach Harry Hiestand and the Pat and Jana Eilers Family Defensive Backs Coach, Todd Lyght.
- · With the addition of Rees, Kelly's staff now includes three former Notre Dame football players, as he joins Denson and Lyght.
- Read on for some notes on the new assistant coaches, while full bios on all staff members can be found in the Notre Dame Football Media Guide from pages 16-35.

Coach	Position	Notes
Del Alexander	Wide Receivers	Helped Arizona State passing game average 299.1 yds/ game in 2015     Contributed to school-record 3,280 passing yards at Wisconsin in 2011
Mike Elko	Defensive Coordinator	One of two DCs in the nation to rank in the top-40 of total defense in FBS each of the last five years In 2017, Wake was one of just four schools in FBS among the top-20 in turnovers forced, sacks and scoring defense, with the other three (Alabama, Clemson & Washington) all making the College Football Playoff.
Clark Lea	Linebackers	Coached All-American Akeem Ayers at UCLA     Mentored Marquel Lee at Wake Forest, the only FBS linebacker with at least 100 tackles, 20 TFLs and 7.5 sacks last season
Chip Long	Offensive Coordinator	Had Memphis ranked among the FBS top-20 in passing offense, scoring offense, completion percentage, passing efficiency and first downs gained last year     As TE coach and recruiting coordinator at Arizona State in 2013 and 2014, helped Sun Devils post consecutive 10-win seasons while averaging 37.0 points per game.

/NDFootball @@NDFootball @NDFBRecruiting UND COM



Coach	Position	Notes
Brian Polian	Special Teams Coordinator & Recruiting Coordinator	Second stint at Notre Dame (2005-09)     Head coach at Nevada (2013-16)     Led Wolfpack to consecutive bowl games in 2014 & 2015, including school's fifth bowl win in 2015     Helped 2008 Irish lead nation in kick return defense
Tom Rees	Quarterbacks	Played QB at Notre Dame from 2010-13 Posted a 23-8 record as a starting QB for Irish Second all-time at Notre Dame in touchdown passes, third all-time in yards Spent 2016 as an offensive assistant with the San Diego Chargers, helping Phillip Rivers rank fourth in the NFL in passing yards and third in touchdowns

# **BIGGER THAN BRICK**

Notre Dame Stadium enters a new era in 2017 with renovations and the additions of Corbett Family Hall, O'Neill Hall and Duncan Student Center.

### **STADIUM UPGRADES**

- Renovated home and visitor locker room space and Schivarelli Lounge
- New videoboard boasting the highest resolution at any NCAA outdoor venue
- Upgraded concessions and restrooms
- 1930's art deco look to main concourse
- Addition 150 television monitors on the concourse
- Improved wifi and cell service

### **CORBETT FAMILY HALL**

- Martin Media Center & Notre Dame Studios
- Departments of Anthropology and Psychology
- Downes Club hospitality space
- Press box and radio broadcast locations

# **DUNCAN STUDENT CENTER**

- Restaurants, including Hagerty Family Cafe, Midfield Commons and Innovation Lounge
- · Grojean Family Loft, student media center and climbing wall
- Smith Center for RecSports
- 1842 Club
- Dahnke Ballroom & Rasmus Family Club
- New NBC Sports broadcast position, game management locations and coaches booths

### O'NEILL HALL

- LaBar Family Recital & Performance Halls
- Michuda Family Rehearsal Hall & music library
- · Music department offices and practice rooms
- South Club hospitality space

For a full look at the upgrades in and around Notre Dame Stadium, visit: und.com/biggerthanbrick.

# SIZE IT UP

Prior to the Temple game, Notre Dame Stadium's capacity was officially announced as 77,622. This becomes the sixth official capacity in Stadium history.

### **PAST NOTRE DAME STADIUM CAPACITIES**

•	1930-96	59,075
•	1997	80,225
•	1998-99	80,012
•	2000	80,232
•	2001-16	80,795

# **FOLLOWING THE IRISH**

- Fans can follow Notre Dame football via multiple outlets and around the world.
- NBC Sports has been the exclusive home to Notre Dame football since 1991. All seven home games in 2017 can be seen on NBC or NBCSN, as well as on the NBC Sports Live Extra App.
- Irish football games are available internationally via NBC Sports Gold. For \$49.99, fans in 13 countries (Austria, Canada, Denmark, Germany, Ireland, Italy, Japan, Luxembourg, Netherlands, Spain, Sweden, Switzerland and the United Kingdom) can purchase access to all seven home games at NBCSportsGold.com.
- Weekly replays and Inside Notre Dame Football with Brian Kelly are available nationwide.

Market	Station	Replay	INDFB
NY/NJ/PA/CT	SNY	Yes	Yes
Chicago/IL/IN/IA/WI	NBC Sports Chicago	Yes	Yes
Florida	Sun Sports		Yes
Washington, D.C./NC/PA/MD/DE/VA/WV	NBC Sports Washington	Yes	Yes
Saint Louis/IL/IN/MO/NE/KA/IA	FOX Sports Midwest		Yes
Houston/TX/LA/AR/NM	Root Sports Southwest	Yes	Yes
Boston/Providence/New England	NESN	Yes	Yes
San Francisco/Bay Area	NBC Sports California	Yes	Yes
Philadelphia	NBC Sports Philadelphia	Yes	Yes
Philadelphia/Harrisburg/Pittsburgh	The Comcast Network	Yes	Yes
Detroit/MI/NW Ohio/No. Indiana	FOX Sports Detroit		Yes
Oregon	NBC Sports Northwest	Yes	Yes
Colorado	Comcast Entertainment TV	Yes	
New Orleans/LA/TX/GA/MS/VA/AR/FL	Cox Sports TV New Orleans	Yes	Yes
Denver	KETD-TV 53.2 Digital	Yes	Yes
Cleveland	SportsTime Ohio		Yes
Pittsburgh/PA/WV/NY/MD/0H	Root Sports Pitt		Yes
Indianapolis	WHMB-TV 40	Yes	Yes
Indianapolis	Xfinity Channel 81		Yes
Las Vegas	KEEN-TV 17	Yes	Yes
New Orleans	WHNO-TV 20	Yes	Yes
Wilkes Barre/Scranton	WQMY-TV MyTV	Yes	Yes
Tulsa	KWHB-TV 47	Yes	Yes
Wichita-Hutchinson	KGPT 49 & KSMIT 41	Yes	Yes
Honolulu	KWHW-TV 14	Yes	Yes
Toledo	WMNT-TV	Yes	Yes
Toledo	Buckeye SportsNetwork	Yes	
Huntsville	WYAM TV51	Yes	Yes
Madison, Wisconsin	CW57 Sports	Yes	Yes
Colorado Springs-Pueblo	KWHS-TV 51	Yes	Yes
South Bend	WNDU-TV 16		Yes
South Bend	CW25	Yes	
Jasper, Indiana	WJTS TV27	Yes	Yes
Binghamton, NY	WBPN TV My 8	Yes	Yes
Clarksburg/Mannington, WV	TKMI Broadcasting		Yes
St. Criox, U.S. Virgin Islands	WCVI-TV 23	Yes	
METV	25 Middle East Countries	Yes	
Family Entertainment Television	United States	Yes	
On Demand from Xfinity			Yes
UND.com			Yes

@@NDFootball f /NDFootball @NDFBRecruiting UND.COM



# ON THIS DATE // IRISH IN THE NFL

NOVEMBER 4										
Year	ND Rank	Team	Opp Rank	W/L/T	Score (N	ID-Opp.)	Site			
1899		Rush Medical		W	17	0	Н			
1905		DePauw		W	71	0	Н			
1911		Pittsburgh		T	0	0	А			
1916		Army		L	10	30	А			
1922		Indiana		W	27	0	Н			
1933		Navy		L	0	7	N			
1939	4	Army		W	14	0	N			
1944	2	Navy	6	L	13	32	N			
1950		Navy		W	19	10	N			
1961		Navy		L	10	13	Н			
1967	10	Navy		W	43	14	Н			
1972	12	Navy		W	42	23	N			
1978	15	Navy	11	W	27	7	N			
1989	1	Navy		W	41	0	Н			
1995	8	Navy		W	35	17	Н			
2006	11	North Carolina		W	45	26	Н			

# **ON THIS DATE**

- Notre Dame owns an all-time record of 11-4 on Nov. 4, including a six-game winning streak on this date. All four Nov. 4 losses have come to service academies.
- The first Nov. 4 game was in 1899, a 17-0 victory over Rush Medical.
- The Irish were handed their first defeat on Nov. 4 in 1916 when Army handed the Irish a 30-10 setback at West Point. The other three defeats came to Navy in 1933 (7-0), 1944 (32-13), and 1961 (13-10).
- Since the loss to the Mids in '61, Notre Dame has won six straight on Nov. 4 while being ranked for all six of those games. The first five in the active streak were also against the Naval Academy.
- The most recent Nov. 4 contest was a 45–26 win over North Carolina at Notre Dame Stadium. QB Brady Quinn led the 11th-ranked Irish, completing 23-of-35 passes for 346 yards and four TDs. Darius Walker ran for 88 yards and a score while Rhema McKnight had two TD catches with Jeff Samardzija and John Carlson grabbing the other two TD receptions.
- With most of the Nov. 4 games coming against Navy, Notre Dame has not played a true road game on this date since visiting Army in 1916.

IRISH IN THE NFL (Through Week Eight)								
Player	Team	Pos.	Notes					
Sheldon Day	Jacksonville	DT	One sack, one pass defended in six games					
Tyler Eifert	Cincinnati	TE	Injured reserve (back surgery)					
Matthias Farley	Indianapolis	S	28 tackles, 17 assists, 4 PD, INT in 8 games					
Anthony Fasano	Miami	TE	Three receptions, TD in seven games					
Michael Floyd	Minnesota	WR	37 catches for 488 and 5 TDs in 2016					
Will Fuller V	Houston	WR	7 TDs on 13 receptions in four games					
J.J Jansen	Carolina	LS	Played in every game since 2009					
T.J. Jones	Detroit	WR	17 Rec for 261 yards in seven games					
DeShone Kizer	Cleveland	QB	Made seven starts					
Ben Koyack	Jacksonville	TE	Two receptions, 28 yards in seven games					
Cole Luke	Carolina	СВ	Injured Reserve (ankle)					
Zack Martin	Dallas	0G	Played 55 consecutive games					
Nick Martin	Houston	C	Started all seven games					
Troy Niklas	Arizona	TE	4 Rec for 46 yards and TD in seven games					
Romeo Okwara	NY Giants	DE	IR (knee) after 1 tackle, 2 assists in 5 GP					
James Onwualu	LA Chargers	LB	Played in all seven games					
C.J. Prosise	Seattle	RB	Eight rushes for 20 yards in four games					
Theo Riddick	Detroit	RB	25 rec., TD for 204 yards in seven games					
Isaac Rochell	LA Chargers	DE	1 tackle in NFL debut; On practice squad					
Kyle Rudolph	Minnesota	TE	32 catches with 3 TD for 271 yards in 8 GP					
KeiVarae Russell	Cincinnati	СВ	Five tackles in four games played					
Harrison Smith	Minnesota	S	3 INT, 1.5 sacks, 34 tackles in eight GP					
Jaylon Smith	Dallas	LB	Sack, 2 FF, 23 tackles, 21 assists in 7 GP					
Ronnie Stanley	Baltimore	OT	Started all eight games					
John Sullivan	LA Rams	C	Started all seven games					
Golden Tate	Detroit	WR	43 REC, 449 YDS, 2 TD (caught 78.2% of targets)					
Manti Te'o	New Orleans	LB	14 tackles, 8 assists in seven games					
Stephon Tuitt	Pittsburgh	DE	6 tackles, 1 assists, 1 break-up in 4 games					
Ishaq Williams	NY Giants	DE	Injured Reserve (knee)					

**y** @NDFootball f /NDFootball @@NDFootball @NDFBRecruiting UND.COM



# THE WAKE FOREST DEMON DEACONS

	LAST 10 MEETINGS									
Year	Month	Date	ND Rank	Opp Rank	W/L/T	Score (N	Site			
2011	November	5			W	24	17	А		
2012	November	17	3		W	38	0	Н		
2015	November	14	15		W	28	7	Н		

2017 WAKE FOREST FOOTBALL SCHEDULE (5-3, 2-3 ACC Atlantic)									
Date	Opponent	Site	Time -TV/F	Result-Score					
Thur. Aug. 31	Presbyterian	Winston-Salem, NC	W	51-7					
Sept. 9	at Boston College	Chestnut Hill, MA	W	34-10					
Sept. 16	Utah State	Winston-Salem, NC	W	46-10					
Sept. 23	at App. State	Boone, NC	W	20-19					
Sept. 30	Florida State	Winston-Salem, NC	L	19-26					
0ct. 7	at Clemson	Clemson, SC	L	14-28					
Oct. 21	at Georgia Tech	Atlanta, GA	L	24-38					
Oct. 28	Louisville	Winston-Salem, NC	W	42-32					
Nov. 4	at Notre Dame	Notre Dame, IN	3:30 p.m.	NBC					
Nov. 11	at Syracuse	Syracuse, NY							
Nov. 18	NC State	Winston-Salem, NC							
Nov. 25	Duke	Winston-Salem, NC							

	THE IRISH CONNECTIONS								
Notre Dame Student-Athlete	Hometown/High School	Wake Forest Student-Athlete							
WR Kevin Stepherson	Jacksonville, FL	WR Chuck Wade Jr. QB John Wolford							
QB Montgomery VanGorder	Buford, GA/Buford	LB Jake Simpson							
WR Keenan Centlivre LB Drue Tranquill	Ft. Wayne, IN	DB Jessie Bates II							
DL Julian Okwara K/P Jonathan Doerer	Charlotte, NC/Ardrey Kelly Charlotte, NC	OL Taleni Suhren LB Connor Miller RB Isaiah Robinson DB Amari Henderson							
OL Tommy Kraemer DL Elijah Taylor	Cincinnati, OH/Elder Cincinnati, OH	TE Devin Pike							
LB David Adams DL Kurt Hinish OL Robert Hainsey	Pittsburgh, PA/Central Catholic Pittsburgh, PA	LB Jack Reilly							
CB Donte Vaughn	Memphis, TN	DL Elontae Batem							
P Jeff Riney	Katy, TX	DB Thomas Dillon							
S Jalen Elliott	Richmond, VA	DL Sulaiman Kamara WR Greg Dortch WR Willy Bemiss TE Jack Freudenthal							

# THE WAKE FOREST SERIES

- Notre Dame and Wake Forest square off for the fourth time on Saturday with the Irish having won the first three meetings by a combined score of 90-24.
- Notre Dame has been ranked in all three meetings, with the two most recent contests being played at Notre Dame Stadium to a total score of 66-7.
- The first meeting, a 24–17 win by the fifth-ranked Irish in Winston-Salem, North Carolina, came in 2011. QB Tommy Rees threw a pair of touchdown passes as the Irish defense shutout the Deacons in the second half in the win. Notre Dame trailing 17-10 at halftime, but went on a six-play, 62-yard drive early in the third quarter to tie the game, then Rees hit Michael Floyd for a 16-yard TD pass on the next drive for the game-winning score. Jonas Gray ran for 92 yards and a TD, while Cierre Wood ran for 87 yards in the win. Tyler Eifert had three catches for 60 yards and a score.
- The 2012 meeting was the home finale for the lrish, as they won 38-0 and ascended to No. 1 in the national polls thenext day. Everett Golson threw three TD passes and Cierre Wood broke a 68-yard RD run in the win. Manti Te'o had six tackles in his final game at Notre Dame Stadium.
- In 2015, it was again senior day, as DeShone Kizer ran for two scores while RB Josh Adams had the longest rush in Notre Dame Stadium, going 98-yards to pay dirt in the second quarter. The 28-7 win capped Notre Dame's second undefeated home season in four years.
- Notre Dame defensive coordinator Mike Elko held the same position at Wake Forest from 2014-16 before joining Brian Kelly's staff this season.
- Irish linebackers coach Clark Lea joined Elko at Notre Dame after spending the 2016 season also mentoring linebackers
- Notre Dame Director of Football Media Relations Michael Bertsch worked in the sports information office at Wake Forest from 2003-06 before his time with the Irish.
- Leo Driscoll, the father of Wake Forest players Kyle and Ian Driscoll, was on Notre Dame's 1977 national title team.

	IRISH VS. THE ACC															
Team		Ног	те		Away			Neutral			Overall					
	W	L	T	%	W	L	T	%	W	L	T	%	W	L	T	%
Boston College	7	5	0	.583	5	4	0	.556	3	0	0	1.000	15	9	0	.625
Clemson	0	1	0	.000	1	1	0	.500	0	0	0		1	2	0	.333
Duke	3	1	0	.750	0	1	0	.000	0	0	0		3	2	0	.600
Florida State	1	2	0	.333	1	1	0	.500	0	3	0	.000	2	6	0	.250
Georgia Tech	16	3	0	.842	12	2	1	.833	0	1	0	.000	28	6	1	.814
Louisville	0	1	0	.000	0	0	0		0	0	0		0	1	0	.000
Miami, Fla.	9	1	0	.900	6	6	1	.500	3	0	0	1.000	18	7	1	.712
North Carolina	12	0	0	1.000	5	2	0	.714	1	0	0	1.000	18	2	0	.900
N.C. State	1	0	0		0	1	0	.000	0	1	0	.000	1	2	0	.333
Pittsburgh	21	10	0	.677	27	11	1	.705	0	0	0		48	21	1	.693
Syracuse	2	1	0	.667	1	1	0	.500	2	1	0	.667	5	3	0	.625
Virginia	0	0	0		1	0	0	1.000	1	0	0	1.000	2	0	0	1.000
Virginia Tech	0	1	0	.000	0	0	0		0	0	0		0	1	0	.000
Wake Forest	2	0	0	1.000	1	0	0	1.000	0	0	0		3	0	0	1.000
TOTAL	74	26	0	.740	60	30	3	.661	10	6	0	.625	144	62	3	.696

**y** @NDFootball f /NDFootball @@NDFootball @NDFBRecruiting



COLLEGE FOOTBALL PLAYOFF (Oct. 31)						
Rk	Team	Record	Trend			
1	Georgia	8-0	NR			
2	Alabama	8-0	NR			
3	Notre Dame	7-1	NR			
4	Clemson	7-1	NR			
5	Oklahoma	7-1	NR			
6	Ohio State	7-1	NR			
7	Penn State	7-1	NR			
8	TCU	7-1	NR			
9	Wisconsin	8-0	NR			
10	Miami	7-0	NR			
11	Oklahoma State	7-1	NR			
12	Washington	7-1	NR			
13	Virginia Tech	7-1	NR			
14	Auburn	6-2	NR			
15	Iowa State	6-2	NR			
16	Mississippi State	6-2	NR			
17	USC	7-2	NR			
18	UCF	7-0	NR			
19	LSU	6-2	NR			
20	NC State	6-2	NR			
21	Stanford	6-2	NR			
22	Arizona	6-2	NR			
23	Memphis	7-1	NR			
24	Michigan State	6-2	NR			
25	Washington State	7-2	NR			

	ASSOCIATED PRESS	5 TOP 2	5 (Oct. 2	2)
Rk	Team (1st Place Votes)	Record	Points	Trend
1	Alabama(59)	8-0	1523	_
2	Georgia(2)	8-0	1465	+1
3	Ohio State	7-1	1332	+3
4	Wisconsin	8-0	1256	+1
5	Notre Dame	7-1	1254	+4
6	Clemson	7-1	1196	+1
7	Penn State	7-1	1189	- 5
8	Oklahoma	7-1	1147	+2
9	Miami	7-0	1075	-1
10	TCU	7-1	942	- 6
11	Oklahoma State	7-1	936	_
12	Washington	7-1	874	_
13	Virginia Tech	7-1	837	_
14	Iowa State	6-2	670	+11
15	UCF	7-0	654	+3
16	Auburn	6-2	576	+3
17	USC	7-2	562	+4
18	Stanford	6-2	434	+2
19	LSU	6-2	338	+4
20	NC State	6-2	333	_6
21	Mississippi State	6-2	279	NR
22	Memphis	7-1	270	+2
23	Arizona	6-2	204	NR
24	Michigan State	6-2	136	- 8
25	Washington State	7-2	122	- 10

Others receiving votes: South Florida 98, Michigan 73, Toledo 19, West Virginia 13, South Carolina 11, San Diego State 3, Army 2, Boise State 2

COACHES POLL (Oct. 22)								
Rk	Team (1st Place Votes)	Rec.	Points	Trend				
1	Alabama(65)	8-0	1625	_				
2	Georgia	8-0	1549	+1				
3	Ohio State	7-1	1426	+3				
4	Wisconsin	8-0	1418	+1				
5	Clemson	7-1	1295	+2				
6	Miami	7-0	1238	+2				
7	Penn State	7-1	1221	- 5				
8	Notre Dame	7-1	1212	+2				
9	Oklahoma	7-1	1192	_				
10	Oklahoma State	7-1	1000	+2				
11	Washington	7-1	977	_				
12	TCU	7-1	944	- 8				
13	Virginia Tech	7-1	878	_				
14	UCF	7-0	727	+3				
15	Auburn	6-2	622	+4				
16	Iowa State	6-2	571	NR				
17	USC	7-2	560	+4				
18	Stanford	6-2	494	+2				
19	NC State	6-2	382	- 4				
20	LSU	6-2	372	+3				
21	Memphis	7-1	288	NR				
22	Mississippi State	6-2	210	NR				
23	South Florida	7-1	193	- 9				
24	Michigan	6-2	176	+1				
25	Arizona	6-2	153	NR				

Others receiving votes: Michigan State 145, Washington State 127, South Carolina 53, Kentucky 33, Toledo 10, West Virginia 9, Boise State 8, San Diego State 6, Texas A&M 4, Navy 3, Troy 3, Iowa 1

	2017 NOTRE DAME OPPONENT UPDATE										
Rk	Team	Record	Last Week	This Week	Next Week (11/11)						
	T	3-5 1-3 American East	ldle	vs. Navy 8 p.m. Thursday	at Cincinnati 7 p.m. Friday						
1/ 2/ 2		8-0 5-0 SEC East	W, 42-7 vs. Florida	vs. South Carolina 3:30 p.m.	at Auburn						
		5-4 3-3 ACC Atlantic	W, 35-3 vs. Florida State	ldle	vs. NC State						
		6-2 4-1 B1G East	L, 31-39 (30T) at Northwestern	vs. Penn State	at Ohio State						
		3-5 2-2 MAC East	ldle	at Ohio 8 p.m. Tuesday	vs. Akron 7:30 p.m. Tuesday						
		1-8 0-6 ACC Coastal	L, 19-24 vs. Miami	ldle	at Pitt 7:30 p.m. Thurs.						

	2017 NOTRE DAME OPPONENT UPDATE										
Rk	Team	Record	Last Week	This Week	Next Week (11/11)						
17/ 17/ 17	Trojans	7-2 5-1 Pac 12 South	W, 48-17 at Arizona State	vs. Arizona 10:45 p.m.	at Colorado						
20/ 20/ 19		6-2 4-0 ACC Atlantic	L, 14-35 at Notre Dame	vs. Clemson	at Boston College						
	WIT:	5-3 2-3 ACC Atlantic	W, 42-32 vs. Louisville	at Notre Dame 3:30 p.m.	at Syracuse						
10/ 9/ 6	IJ,	7-0 5-0 ACC Coastal	W, 24-19 at North Carolina	vs. Virginia Tech	vs. Notre Dame						
/ / RV	NAVY	5-2 3-2 American West	ldle	at Temple 8 p.m. Thursday	vs. SMU 3:30 p.m.						
21/ 18/ 18		6-2 5-1 Pac 12 North	W, 15-14 at Oregon State	at Washington St.	vs. Washington 10:30 p.m. Friday						



#### THE BRIAN KELLY FILE 35th year in coaching // 27th year as head coach // Eighth year at Notre Dame Alma Mater: Assumption College (1983) School Seasons Record Pct. Grand Valley State 13 118 35 2 .769 Central Michigan 3 19 0 .543 16 3 Cincinnati 34 6 0 .850 Notre Dame 8 66 32 0 .673 **TOTALS** 27 237 89 2 .726

	HONORS AND ACCOLADES				
Year	Award				
2012	AP National Coach of the Year				
2012	Walter Camp National Coach of the Year				
2012	Sporting News National Coach of the Year				
2012	Home Depot National Coach of the Year				
2012	Liberty Mutual National Coach of the Year				
2012	AFCA National Coach of the Year				
2009	Home Depot National Coach of the Year				

	WINNINGEST ACTIVE FBS COACHES (By victories)										
Rk.	Coach	School	Years		Record		Pct.				
1.	Brian Kelly	Notre Dame	27	237	89	2	.726				
2.	Nick Saban	Alabama	22	213	61	1	.776				
3.	Bill Snyder	Kansas State	26	206	109	1	.653				
4.	Paul Johnson	Georgia Tech	21	181	90	0	.668				
5.	Urban Meyer	Ohio State	16	172	30	0	.851				
6.	Terry Bowden	Akron	24	168	104	2	.617				
7.	Rich Rodriguez	Arizona	23	162	115	2	.584				
8.	Mark Richt	Miami (Fla.)	17	161	55	0	.745				
9.	Gary Patterson	TCU	18	156	55	0	.739				
10.	Kirk Ferentz	lowa	22	152	116	0	.567				

	WINNINGEST ACTIVE FBS COACHES (By percentage)											
Rk.	Coach	School	Years		Record		Pct.					
1.	Urban Meyer	Ohio State	16	172	30	0	.851					
2.	Jimbo Fisher	Florida State	8	80	22	0	.784					
3.	Chris Petersen	Washington	12	126	27	0	.824					
4.	David Shaw	Stanford	7	70	19	0	.787					
5.	Nick Saban	Alabama	22	213	61	1	.776					
6.	Dabo Swinney	Clemson	10	96	29	0	.768					
7.	Mark Richt	Miami (Fla.)	17	161	55	0	.745					
8.	Gary Patterson	TCU	18	156	55	0	.739					
9.	Brian Kelly	Notre Dame	27	237	89	2	.726					
10.	Bobby Petrino	Louisville	13	114	47	0	.708					

# **BRIAN KELLY -**THE DICK CORBETT HEAD FOOTBALL COACH

- Active winningest coach in FBS (237 wins)
- Fifth in wins at Notre Dame with 66
- Only two-time winner of The Home Depot Coach of the Year Award
- First coach in Notre Dame history to take Irish to a bowl game in each of his first six
- Fourth among active FBS coaches in wins since 2001 (159), trailing only Urban Meyer, Nick Saban and Mark Richt
- Second-youngest coach to reach 200 career victories at a major school
- Only coach since 1994 to lead Notre Dame to any four-year span with a winning percentage of at least .700, which he has done three times
- Only coach in school history with at least eight wins in his first six seasons at the school, and just the 20th at a major school (ND+Power Five)
- First coach at Notre Dame to take Irish to six straight bowl games since Lou Holtz
- Joins Knute Rockne, Ara Parseghian and Holtz as the only coaches to twice reach double-digit wins at Notre Dame
- Led Notre Dame to its first undefeated season in 24 years in 2012
- That team finished the year ranked No. 4/3, the highest for an Irish squad since 1993
- Oversaw the first football program to ever be ranked No. 1 in the AP & Coaches polls, first in NCAA Graduation Success Rate and reach the national title game
- Only the second coach in school history to win 12 games in a season (Lou Holtz in
- Has led his team to a bowl game in 10 of the last 11 seasons (first six at Notre Dame, all three at Cincinnati and final team at Central Michigan)
- Has finished .500 or better in 24 of 26 seasons as a head coach
- Boasts a 16-8 record in postseason as a head coach

WINNINGEST ACTIVE FBS COACHES SINCE 2001									
Rk.	Coach	School	Record		Pct.				
1.	Urban Meyer	Ohio State	172	30	.851				
2.	Mark Richt	Miami (Fla.)	161	55	.745				
3.	Nick Saban	Alabama	162	31	.839				
4.	Gary Patterson	TCU	156	54	.743				
5.	Brian Kelly	Notre Dame	160	56	.741				
6.	Kirk Ferentz	lowa	136	76	.642				
7.	Paul Johnson	Georgia Tech	132	82	.617				
8.	Chris Petersen	Washington	126	27	.824				
9.	Frank Solich	Ohio	121	81	.599				
10.	Rich Rodriguez	Arizona	117	79	.597				

	RECORD vs. AP TOP 25 (Min. 10 Games)									
Rk.	Coach	School	Record		Pct.					
1.	Urban Myer	Ohio State	36	15	.706					
2.	Nick Saban	Alabama	73	38	.658					
3.	David Shaw	Stanford	21	11	.656					
4.	Jimbo Fisher	Florida State	17	12	.586					
5.	Dabo Swinney	Clemson	21	17	.553					
6.	Brian Kelly	Notre Dame	23	19	.548					
7.	Gary Patterson	TCU	24	20	.545					
8.	Jim Mora	UCLA	13	12	.520					
9.	Mark Richt	Miami (Fla.)	39	36	.520					
10.	Chris Petersen	Washington	14	13	.519					

@@NDFootball f /NDFootball @NDFBRecruiting UND.COM



THE RECORD WHEN								
	К	Kelly's Career			Kelly at ND		17	
Stat	Re	cord (W-L	T)	Record	1 (W-L)	Record (W-L)		
Home	128	33	1	35	14	4	1	
Away	93	48	1	18	15	3	0	
Neutral	16	6	0	13	4	0	0	
In overtime	6	5	0	2	3	0	0	
Coming off a loss	52	29	0	18	13	1	0	
Coming off a win	168	49	1	44	19	4	1	
Coming off an open date	20	2	0	9	1	1	0	
vs. AP Top 25	23	19	0	13	15	2	1	
Both teams are in the AP Top 25	13	14	0	9	12	2	1	
Neither team is in the AP Top 25	54	28	0	22	12	3	0	
Team is ranked higher	58	13	0	36	10	3	0	
Opponent is ranked higher	9	14	0	6	10	1	1	
vs. In-State Opponents	75	22	2	5	0	0	0	
In August	5	2	0	2	0	0	0	
In September	73	34	0	21	11	4	1	
In October	83	24	2	23	7	3	0	
In November	65	24	0	17	11	0	0	
In December	11	2	0	3	1	0	0	
In January	0	3	0	0	2	0	0	
On TV (except GVSU regular season)	95	39	0	65	31	7	1	
On NBC	40	13	0	40	13	3	1	
On NBCSN	2	0	0	2	0	1	0	
On ABC	15	9	0	13	9	1	0	
On ESPN	13	7	0	5	5	1	0	
On ESPN2	8	2	0	1	0	0	0	
On CBS	3	2	0	3	2	0	0	
On FOX	1	3	0	1	3	1	0	
On CBS Sports Network	1	0	0	1	0	0	0	
Afternoon Games	159	61	2	41	17	5	0	
Night Games (6 p.m. or later)	78	28	0	25	15	2	1	
Decided by three points or fewer	43	23	2	10	11	0	1	
Decided by seven points or fewer	76	38	2	21	15	0	1	
Scoring first	163	36	0	49	18	5	1	
Opponent scores first	72	53	2	17	14	2	0	

THE RECORD WHEN									
	K	Kelly's Career			Kelly at ND		2017		
Stat	Re	Record (W-L-T)			1 (W-L)	Record (W-L)			
Leading at halftime	188	20	0	55	10	7	1		
Tied at halftime	15	3	0	4	1	0	0		
Trailing at halftime	32	66	2	7	21	0	0		
Leading after three quarters	199	16	0	54	8	7	0		
Tied after three quarters	12	6	1	4	5	0	0		
Trailing after three quarters	23	68	1	8	19	0	1		
Scoring 40+ points	88	3	0	20	2	4	0		
Scoring 30-39 points	67	11	0	21	7	3	0		
Scoring 20-29 points	59	35	1	17	13	0	0		
Scoring 0-19 points	23	40	1	8	10	0	1		
Allowing 40+ points	7	22	0	1	8	0	0		
Allowing 30-39 points	17	34	0	6	13	0	0		
Allowing 20-29 points	60	26	1	12	9	1	1		
Allowing 0-19 Points	152	8	1	46	3	6	0		
Outrushing opponent	188	28	1	50	7	7	0		
Getting outrushed	45	59	1	14	25	0	1		
Passing for more yards	153	59	1	40	26	0	1		
Passing for fewer yards	83	29	1	26	6	7	0		
Outgaining opponent	199	30	1	54	13	6	0		
Outgained by opponent	36	56	1	12	19	1	1		
Wining time of possession battle	127	28	0	38	6	2	0		
Losing time of possession battle	108	59	2	28	26	5	1		
Scoring a DEF or ST touchdown	72	9	0	13	5	2	0		
Allowing a DEF or ST touchdown	22	29	0	8	10	1	0		
Fewer penalty yards	74	42	1	35	17	5	1		
More penalty yards	154	44	1	29	14	2	0		
Winning turnover battle	138	15	0	35	4	6	0		
Losing turnover battle	60	50	1	19	22	1	0		
Having indiv. 100-yd rusher	110	26	1	27	9	6	0		
Having indiv. 100-yd receiver	89	32	0	19	15	0	0		
Having indiv. 200-yd passer	155	48	1	41	23	0	1		
Allowing indiv. 100-yd rusher	44	48	1	12	20	1	0		
Allowing indiv. 100-yd receiver	67	38	0	11	13	2	0		
Allowing indiv. 200-yd passer	94	47	1	27	23	6	0		
	•								

CAREER STARTS BY POSITION										
WR	LT	LG	C	RG	RT	TE	WR	QB	WR	RB
Holmes (3)	McGlinchey (20)	Nelson (31)	Mustipher (20)	Bars (8)	McGlinchey (14)	Smythe (23)	St. Brown (20)	Wimbush (7)	Sanders (8)	Adams (20)
Stepherson (4)		Bars (2)		Bivin (1)	Bars (12)	Mack (10)	Claypool (5)	Book (1)	Smith (4)	
Canteen (1)					Kraemer (8)	Wieshar (3)				
DL	DL	DL	DL	LB	LB	LB	СВ	S	S	СВ
Trumbetti (11)	Bonner (9)	Tillery (19)	Daelin Hayes (8)	Martini (15)	Morgan (24)	Coney (12)	Pride (3)	Tranquill (23)	Studstill (9)	Love (15)
Jay Hayes (8)						Tranquill (8)	Crawford (2)	Love (1)	Elliott (8)	Watkins (10)
								Coleman (8)		Coleman (2)
										Vaughn (3)



	201	7 HON	ORS & AWARDS
Player	Year	Pos.	Awards
Team			FWAA Team of the Week - USC
Brian Kelly			Paul "Bear" Bryant Coach of the Year Award Watch List Bobby Dodd Coach of the Year Midseason Watch List
Offensive Line			Joe Moore Award Midseason Watch List
Josh Adams	Jr.	RB	Team Captain Maxwell Award Semifinalist (Announced Oct. 30) Sports Illustrated Midseason 2nd Team All-American Walter Camp National Offensive POTW - NC State Maxwell Award Watch List Game Ball - Temple
Te'von Coney	Jr.	LB	Game Ball - NC State
Shaun Crawford	Jr.	СВ	Game Ball - Michigan State
Khalid Kareem	So.	DL	Game Ball - USC
Alizé Mack	Jr.	TE	Mackey Award Watch List
John Mahoney	Fr.	WR	National Football Foundation Chapter Scholar-Athlete
Green Martini	Sr.	LB	Team Captain William V. Campbell Trophy Semifinalist
Mike McGlinchey	Sr.	OL	Team Captain Sports Illustrated Midseason 1st Team All-American Associated Press Midseason 2nd Team All-American College Football News Preseason 1st Team All-American Associated Press Preseason 2nd Team All-American Sports Illustrated Preseason 2nd Team All-American Maxwell Award Watch List Outland Trophy Watch List
Deon McIntosh	So.	RB	Game Ball - North Carolina
Nyles Morgan	Sr.	LB	Team Captain Bednarik Award Watch List Nagurski Award Watch List Butkus Award Watch list
Sam Mustipher	Sr.	OL	Rimington Trophy Watch List
Quenton Nelson	Sr.	OL	Team Captain Associated Press Midseason 1st Team All-American Sports Illustrated Midseason 1st Team All-American The All-American's Midseason 1st Team All-American Sporting News Midseason 1st Team All-American ESPN Midseason 1st Team All-American CBS Sports Midseason 1st Team All-American Associated Press Preseason 1st Team All-American Sports Illustrated Preseason 1st Team All-American College Football News Preseason 1st Team All-American Outland Trophy Watch List
Tyler Newsome	Sr.	Р	Wuerffel Trophy Watch List
Durham Smythe	Gr.	TE	Game Ball – NC State Mackey Award Watch List
Equanimeous St. Brown	Jr.	WR	Biletnikoff Award Watch List
Jerry Tillery	Jr.	DL	Game Ball - Miami (Ohio)
Drue Tranquill	Sr.	S	Team Captain Lott Trophy Quarterfinalist Wuerffel Trophy Watch List Senior CLASS Award Nominee
Austin Webster	Sr.	WR	Team Captain
Nic Wieshar	Sr.	TE	Wuerffel Trophy Watch List
Brandon Wimbush	Jr.	QB	Game Ball - Boston College Manning Award Star of the Week - USC

	.LO WIIKI	TORLOGIA		.   01100
	STARTE	R SHEET		
OFFENSE	Pos.	2017	Streak	Career
Mike McGlinchey	RT/LT	8	34	34
Quenton Nelson	LG	8	26	31
Durham Smythe	TE	8	21	23
Alex Bars	LG/RT	8	19	22
Equanimeous St. Brown	WR	8	20	20
Sam Mustipher	С	8	20	20
Josh Adams	RB	8	16	20
Alizé Mack	TE	5	3	10
C.J. Sanders	WR	0	0	8
Tommy Kraemer	RT	8	8	8
Brandon Wimbush	QB	7	2	7
Chase Claypool	WR	5	0	5
C.J. Holmes	WR	0	0	4
Cam Smith	WR	4	0	4
Kevin Stepherson	WR	1	1	4
Nic Weishar	TE	0	0	3
Hunter Bivin	RG	0	0	1
Freddy Canteen	WR	1	0	1
DEFENSE	Pos.	2017	Streak	Career
Drue Tranquill	S	8	20	24
Nyles Morgan	LB	8	20	24
				1

DEFENSE	Pos.	2017	Streak	Career
Drue Tranquill	S	8	20	24
Nyles Morgan	LB	8	20	24
Jerry Tillery	DL	8	20	22
Julian Love	СВ	8	16	16
Greer Martini	LB	5	0	15
Te'von Coney	LB	3	3	12
Andrew Trumbetti	DL	0	0	11
Devin Studstill	S	0	0	10
Nick Coleman	СВ	8	8	10
Nick Watkins	СВ	8	8	9
Jonathan Bonner	DL	8	9	9
Daelin Hayes	DL	8	8	8
Jalen Elliott	S	8	8	8
Jay Hayes	DL	8	8	8
Donte Vaughn	СВ	0	0	4
Troy Pride Jr.	СВ	0	0	3
Shaun Crawford	СВ	0	0	2

**梦**@NDFootball ■ /NDFootball @@NDFootball ♣@NDFBRecruiting **UND**.COM



#### 2 **DEXTER WILLIAMS**

JR RB

- Had one rushing and one receiving touchdown at Michigan State
- Rushed for two TDs at Boston College
- Had first career 100-yard rushing game against Temple
- Ran for 124 yards and a TD on six attempts versus the Owls

#### 3 C.J. SANDERS

JR WR

- Posted a season-long 38-yard kick return at Michigan State
- Third on the team with 317 all-purpose yards
- Actor as a child, played a young Ray Charles in movie "Ray" while also appearing on TV shows "Grey's Anatomy," "Cold Case," and "Judging Amy,"
- Father played football at Ohio State while mother played basketball at Michigan

#### **TE'VON CONEY** 4

JR LB

- Leads team with 62 tackles
- Earned game ball versus NC State with 9 tackles, 1.0 TFL and QBH
- Made 100th career tackle at Boston College

#### **MONTGOMERY VANGORDER** 4

SR **0B** 

- Serves as the primary holder on field goals and extra points
- Took first career snaps at QB against Miami (Ohio)
- Older siblings all played collegiate athletics (brother Malloy football at Georgia, sister Morgan ran at Georgia, brother Mack played football at Auburn)

#### 5 **NYLES MORGAN**

SR LB

- · Team captain
- Second on team with 57 tackles and 5.0 TFLs
- Made 200th career tackle at North Carolina (now 215 total)
- Named to Butkus, Bednarik and Nagurski watch lists in 2017

# **EQUANIMEOUS ST. BROWN**

WR JR

- Leads team with 20 catches, 253 receiving yards and three TDs
- Led team in catches (58), receiving yards (961) and receiving touchdowns (nine) a season ago
- Was sixth in the nation among freshman and sophomores in touchdown catches last year
- Biletnikoff Watch List in 2017

#### 7 **NICK WATKINS**

SR CB

- Second on the team with seven pass break-ups
- Made 25 tackles on the season

#### 7 **BRANDON WIMBUSH**

JR **0B** 

- Ranks 10th nationally in rushing TDs (11) and holds school record for rushing TDs by a QB in one season
- First QB in modern ND history to rush for four TDs in one game (at Boston College)
- Was part of first tandem to each eclipse 200 rushing yards in one game (at Boston College with RB Josh Adams)
- Sixth nationally among non-option QBs with 75.6 rushing yards per
- Believed to be the first ND QB to ever eclipse 100 passing AND rushing in first start

# **DONTE VAUGHN**

**SO** 

CB

Has six tackles in six games on the year

- Played in 10 games as a true freshman in 2016, one of 10 true freshmen on the team to play in at least eight games
- Recorded 22 tackles and seven pass break-ups last year

# **KEENAN CENTLIVRE**

SR

WR

 Scout team member attended same high school as former Irish players John Goodman & Tyler Eifert

# **DAELIN HAYES**

**SO** 

DL

- Had a fumble recovery in each game against Georgia and Michigan State, with one TFL against Miami (Ohio)
- Posted five tackles and half a TFL at BC
- Recorded a sack against USC

#### **CHRIS FINKE** 10

JR WR

- Starting punt returner
- Played in 10 games last year after not seeing the field as a freshman
- Scored a touchdown in each of the final two games of the season against Virginia Tech and USC

#### **PATRICK PELINI** 10

FR DB

• Son of former Nebraska and current Youngstown St. coach Bo Pelini

#### FREDDY CANTEEN 11

GR WR

- Out for season after two games (labrum)
- Transfer from Michigan made first catch at Notre Dame in opener
- Had a touchdown reception against Ohio State in 2014

#### **IAN BOOK** 12

**SO** 

QB

- Made first career start for an injured Brandon Wimbush at UNC
- Was 17-31 for 146 yards with 1 TD passing, ran for 45 yards in win
- Sixth consecutive ND QB to win starting debut

@NDFootball

f /NDFootball

@@NDFootball

@NDFBRecruiting

UND COM



#### **SO** S 12 **ALOHI GILMAN**

- Transfer from Naval Academy will sit 2017 campaign
- Had a career-best 12 tackles for the Mids against the Irish in 2016

#### 13 **AVERY DAVIS** FR **0B**

- 2016 UnderArmour All-American
- Rated the No. 7 dual-threat quarterback by ESPN.com

#### S 13 **JORDAN GENMARK-HEATH** FR

- Made three tackles at Michigan State
- Rated No. 39 safety by 247Sports.com

#### J.D. CARNEY FR **QB**

• Son of former Notre Dame kicker John Carney, the fifth-leading point-scorer in Irish football history

#### **DEVIN STUDSTILL** 14

S **SO** 

- Made four tackles at Boston College
- Recorded four tackles in the opener against Temple
- Snared an interception against Michigan State a year ago

#### 15 **JOHN MAHONEY** FR DB

Father, Craig, played football at lowa State

#### **CAM SMITH** GR WR

- Had first Notre Dame TD reception at North Carolina
- Graduate transfer from Arizona State had three catches in Irish debut against Temple
- Had 908 receiving yards and six touchdowns in three years of playing time at ASU (missed 2015 season due to injury)
- Led Sun Devils with 67 receiving yards and a TD against Notre Dame in 2015

#### C.J. HOLMES 15 FR RB

- Early enrollee joined program in January 2017
- Made collegiate debut at UNC, rushing eight times for 33 yards
- Rated nation's No. 5 all-purpose back by Scout as well as No. 2 player in Connecticut by Scout, 247 Sports, ESPN and Rivals

#### 17 **NOLAN HENRY** JR **0B**

- Scout team guarterback yet to see the field
- Established the Titans Youth Foundation Food Drive to "Tackle Hunger," which is now the second-largest one-day food drive in the **Pacific Northwest**

#### **ISAIAH ROBERTSON** FR S 17

- Had two tackles at Michigan State
- Early enrollee joined the team in January 2017

#### 18 **CAMERON EKANAYAKE** FR **0B**

• Walk-on helped Edwardsburg High School to 12-1-1 record in 2016

#### **SO** TROY PRIDE JR. CB

- Had one tackle in opener against Temple
- Made 12 tackles last year, highlighted by five in win over Miami (FL)
- Recovered a fumble in season finale at Southern Cal

#### **JUSTIN YOON** K 19 JR

- Has been primary place kicker since freshman year
- Made season-long 46-yard field goal on only attempt at Michigan State
- Had first career 4-for-4 field goal game of career against Georgia
- Perfect (43-for-43) on PATs this season
- Hit a career long field goal of 52 yards against Navy in 2015, the third-longest in school history and longest by any freshman kicker that season

#### 20 SHAUN CRAWFORD JR CB

- Had a forced fumble and recovery at Michigan State
- · Recorded a sack at North Carolina
- Made two picks and a fumble recovery at BC, the first ND defender to force three TOs in a game since 2010 Sun Bowl
- Played in just two games during first two seasons at Notre Dame
- Tore Achilles in second game of 2016 against Nevada after tearing his ACL in 2015 fall camp

#### **JALEN ELLIOTT** S 21 **SO**

- Has started all eight games with 23 tackles and a pass break-up
- Made 14 tackles as a freshman in 2016, including four each against Army and Syracuse

#### 22 **ASMAR BILAL** JR LB

• Has 13 tackles and 0.5 TFL with action in all eight games

#### 23 **DRUE TRANQUILL** SR S

- Team Captain
- Leads team with 6.5 TFLs
- Wuerffel Trophy Watch List in 2017
- Recorded interception and TFL against Georgia
- Had a forced fumble and fumble recovery at North Carolina
- Recovered a muffed punt while adding a hurry and TFL versus USC
- First Team CoSIDA Academic All-American in 2016

#### 24 **MICK ASSAF SO** WR

• Scout team member did not see the field as a freshman

@NDFootball f /NDFootball @@NDFootball ♣ @NDFBRecruiting

S



#### JR S 24 **NICK COLEMAN**

- Saw the field in all but one game in 2016 with a pair of starts
- · Made five tackles each against Temple and Boston College

#### **JAFAR ARMSTRONG** WR FR

- Rated the No. 68 wide receiver by 247 Sports
- Helped Bishop Miege to three consecutive Kansas state titles

#### **AUSTIN WEBSTER** 26 SR WR

- · Team captain
- As a walk-on at captaincy selection, was the first walk-on to be named a captain at Notre Dame
- Awarded a scholarship during 2017 fall camp
- Has seen action in all seven games, mostly on special teams

#### **JULIAN LOVE** 27

**SO** CB

- Returned interceptions for TDs versus both Michigan State and NC State, the first Irish player with two pix-sixes in the same season since Tom Zbikowski.
- Has 30 tackles and a team-best 11 PBUs on the year
- 247 Sports Freshman All-American in 2016

#### 28 **NICCO FERTITTA**

JR

S

WR

- Played in 29 career games, primarily on special teams
- · Has five tackles on the year
- Attended same high school as Alizé Mack

#### SR K SAM KOHLER

- Reserve place kicker yet to see game action
- Scored 29 on the ACT as 7th grader (with high score of 36 as junior)

#### **KEVIN STEPHERSON SO** 29

- Made 2017 debut against Miami (Ohio)
- Has a touchdown catch in each of the last two games (USC & NC State)
- Played in all 12 games as a true freshman in 2016, starting three
- Was third on team in both receptions (25) and yards (462) in '16
- Five receiving TDs were the second-most ever by freshman at ND

#### **JEREMIAH OWUSU-KORAMOAH** FR LB

- · Rated No. 28 safety by ESPN.com
- First team Virginia High School League All-State

#### 31 **TEMITOPE AGORO SO** CB

Walk-on joined team in fall 2016

#### 31 **GRANT HAMMAN** SR WR

Walk-on who's father, Gregg, played for Hayden Fry at lowa

#### 32 D.J. MORGAN **SO**

- One of nine scholarship freshmen who did not see action in 2016
- · Was his the No. 23 ranked safety by Rivals in his class

#### 33 **JOSH ADAMS**

JR RB

- Team captain
- Maxwell Award semifinalist
- Leads nation in yards per carry after contact (5.6), rushes of 60+ yards (seven) and rush yards versus currently ranked teams (502)
- Third nationally in yards per carry (8.86)
- Fifth nationally in total rush yards (1,169)
- Sixth nationally in yards per game (146.1)
- · Had 14th career 100-yard game and second career 200-yard game versus NC State
- Has eclipsed 100 yards in six of eight games this season.
- Went for 229 rush yards against Boston College, becoming part of the first tandem to go for over 200 in one game (along with QB Brandon Wimbush at 207 yards) and was the first Irish player to hit 200 on the ground since Julius Jones in 2003.
- Was the first RB to go for over 150 yards against BC since Sept. 2014
- Was the first RB this season to go over 100 yards against NC State this season
- Owns Notre Dame record for rushing yards by a freshman at 835 and is the only back in school history to go for over 800 rushing yards each of his first two years

# TONY JONES JR.

**SO** RB

- Reserve RB has 139 yards and 2 TDs on 27 carries this year
- 2015 U.S. Army All-American

#### 35 **DAVID ADAMS**

FR LB

- · Rated No. 4 inside linebacker by Scout
- Named the 2016 PA Football News 6-A Defensive Player of the Year

# **ROBERT REGAN**

JR LB

· Walk-on linebacker

#### 38 **DEON MCINTOSH**

**SO** RB

- Had first multi-TD game of career at UNC, earning game ball after going for 124 yards and 2 TDs on 12 carries.
- Second all-time in scoring and rushing at Cardinal Gibbons
- No. 18 running back in class by Rivals

#### CHRISTOPHER SCHILLING **SO** S

• Did not see action in 2016

# **JONATHAN DOERER**

FR K/P

- Made collegiate debut, kicking off eight times at Boston College
- · Registered a touch back on 92% of kickoffs in high school

■ @NDFootball

f /NDFootball

@@NDFootball

♣ @NDFBRecruiting

UND COM

DL

LB



#### CB/WR **SO** 39 **BRANDON GARCIA**

 Walk-on was the running back for Stanford Hall, men's interhall football champion in 2016

#### **DREW WHITE** 40

FR LB

- Rated the No. 17 inside linebacker by ESPN.com
- Helped St. Thomas Aguinas to five shutouts during senior season

#### **KURT HINISH** 41

FR DL

- No. 26 defensive tackle by ESPN.com
- Helped Pittsburgh Central Catholic to 14-2 record as a senior

# **JULIAN OKWARA**

**SO** 

DL

- Owns 11 tackles and 2.5 TFLs (1.5 sacks)
- Had interception at North Carolina
- Moved to the U.S. from Nigeria in third grade
- Younger brother of former Notre Dame player and current New York Giants DL Romeo Okwawra

#### 42 **JEFF RINEY**

JR

Punter made collegiate debut with a punt against Miami (Ohio)

#### **BRIAN BALL** 43

JR CB

P

Class valedictorian at Indianapolis Bishop Chatard; yet to play

#### 44 JAMIR JONES

**SO** LB

- Has played in all eight games with three tackles
- Played in 10 games during rookie campaign in 2016
- Led team with eight kickoff return tackles

#### **JONATHAN JONES** 45

**SO** LB

- Has nine tackles, one TFL and a pass break-up on the season
- One of nine scholarship freshman to not see the field in 2016
- Second Team AP All-Florida selection in 2015

# MATT BUSHLAND

**SO** 

LS

· One of two long snappers on the Irish roster

# **JIMMY THOMPSON**

JR LB

- Has not seen the field during first two seasons at Notre Dame
- Led Hinsdale Central High School with 116 tackles as senior in 2014

#### 47 **CHRIS BURY**

JR TE

- Transfer from Stonehill College (Mass.) joined team as walk-on in spring 2017
- Stonehill offers dual-degree engineer program which allows student to earn a science degree in three years, then transfer to Notre Dame for two years to complete bachelor's in engineering

#### **KOFI WARDLOW** 47

FR

- Has only played football for two years
- Had 84 tackles, 28.5 TFLs and 9.5 sacks as a senior in high school

# **GREER MARTINI**

- Returned versus NC State after missing USC game (meniscus)
- Fourth on the team with 40 tackles, 2.0 TFLs & two forced fumbles
- Notched first career interception versus Miami (Ohio)
- Considered one of the team's best against the option, recorded a career-best 11 tackles against Navy while adding nine versus Army

#### **JACK HENIGE** 49

FR

TE

- All-Illinois performer on 11-2 Fenwick High team
- Attended same high school as 1953 Notre Dame Heisman winner John Lattner

#### 49 **BRANDON HUTSON**

JR LB

· Has not seen the field while playing for defensive scout team

#### 51 **DEVYN SPRUELL**

JR

LB

Has not had game action while member of defensive scout team

#### **KHALID KAREEM** 53

**SO** 

DL

- Earned game ball versus USC after posting two sacks
- Registered a sack, QB hurry and pass break-up against Miami (Ohio)

#### 53 **SAM MUSTIPHER**

SR

0L

- Rimington Award Watch List in 2017
- Has started 20 straight games
- Helped Irish rush for over 400 yards in two games, while team ranks sixth nationally in rushing offense

# **LINCOLN FEIST**

JR

DL

· Yet to see action while playing on the scout team

# **JOHN SHANNON**

**SO** 

LS

DL

- Saw first career action against Temple in season opener
- Considered the top long snapper in the 2015 recruiting class

#### 55 **JONATHAN BONNER**

SR

- Made second career start against Temple in opener, making four tackles
- · Had first sack of the season against Georgia

#### **QUENTON NELSON** 56

SR

0L

- Team captain
- · Has started 27 straight games
- Helped Irish ground game go for over 400 yards in two games, while team ranks sixth nationally in rushing yards
- Midseason All-American (AP, SI, The Athletics, Sporting News, ESPN & CBS)



#### TREVOR RUHLAND JR 0L 57 Saw action as a reserve offensive lineman in nine contests in 2016

# **ELIJAH TAYLOR** DL

Played in four games last year, making three tackles at USC

# **KIER MURPHY** LB

· Yet to see action while playing on defensive scout team

#### **COLIN GRUNHARD** 0L

- Made 50 consecutive starts at Bishop Miege High School
- Father, Tim, played for Irish from 1986-89 and was starting guard for 1988 national championship team before playing center for the **Kansas City Chiefs**
- Twin sister, Cailey, is on the Notre Dame swimming team

#### **LOGAN PLANTZ** 0L 62 JR

- Walk-on transferred to Notre Dame from Holy Cross College in January 2016
- Saw action against Miami (Ohio)

#### **SAM BUSH** SR DL

Yet to see game action while playing on the scout team

### RYAN KILANDER DL

• Has not seen the field while playing on the scout team

#### 67 **JIMMY BYRNE** SR 0L

Saw the field against Miami (Ohio)

#### **MIKE McGLINCHEY** SR 0L 68

- 22nd two-time captain in Notre Dame history
- AP Second Team All-American in 2016
- Outland and Maxwell Trophy Watch Lists in 2017
- Made 34th consecutive start against NC State
- Has helped Irish rushing attack go for over 400 yards in two games this season, while team ranks sixth nationally in rushing yards

#### **AARON BANKS** FR **0**L

- Early enrollee joined team in January 2017
- · Rated No. 9 offensive guard by Scout
- Named First Team All-NorCal by MaxPreps

#### **HUNTER BIVIN** 70

GS 0L

- Has appeared in all but one game over the past three seasons as a reserve offensive lineman and special teams player
- Won the 2012 Kentucky 3-A state title in shot put

#### **ALEX BARS** 71

SR 0L

- Has started 20 straight games
- Paved the way for team's rushing attack to eclipse 400 yards in two of the first three games this season
- Helped team rank sixth nationally in rushing offense

#### **ROBERT HAINSEY** 72

FR

**0**L

- Early enrollee joined Irish program in January 2017
- Has played in all eight games, rotating with Tommy Kraemer
- Helped Irish rush for over 400 yards in two contests and rank sixth nationally in rushing offense
- · Rated No. 1 offensive guard by ESPN.com

#### 74 **LIAM EICHENBERG**

**SO** 0L

- One of nine scholarship freshmen to not see the field in 2016
- AP All-Ohio First Team in 2015 and the No. 6 rated offensive tackle according to ESPN.com

#### **JOSH LUGG 75**

FR

0L

- Helped North Allegheny go 9-3 while rushing for 3,303 yards and 50 touchdowns in 2015
- Recorded 18 tackles, four TFL and three sacks while playing both ways

#### 76 **DILLAN GIBBONS**

FR

0L

DL

- Was the first commitment of Notre Dame's 2017 freshman class
- · No. 26 offensive guard according to Scout

#### **77 BRANDON TIASSUM**

JR

Saw first action against Miami (Ohio)

#### **TOMMY KRAEMER 78**

**SO** 0L

- Has started all eight games this season, helping the Irish rushing game go for over 400 yards in two contests while ranking sixth nationally in rushing yards
- Was the first commitment of Notre Dame's 2016 freshman class
- 2015 Gatorade Ohio Player of the year, the first offensive lineman to win the award since 2006
- 2015 U.S. Army All-American
- Attended Cincinnati Elder, the same school as former Irish TE and Minnesota Viking Kyle Rudolph

# **DURHAM SMYTHE**

GS

TE

- Mackey Award Watch List in 2017
- Made 22st consecutive start versus NC State, collecting a 25-yard TD catch
- Has eight catches for 182 yards
- Father, Roy, won the 1980 Southwest Conference title at Baylor as an offensive lineman

@NDFootball

/NDFootball

@@NDFootball

♣ @NDFBRecruiting

UND COM

DL



#### **MILES BOYKIN** JR WR 81

- Had a 54-yard TD reception against Miami (Ohio)
- Played in all 12 games as a sophomore with six catches for 81 yards

#### **NIC WEISHAR** SR TE

- Wuerffel Trophy Watch List in 2017
- Had first career touchdown catch in win over Temple

#### **CHASE CLAYPOOL** 83

**SO** WR

- · Eighth Canadian to play football at Notre Dame
- Made four catches for 56 yards at Michigan State
- Had first career TD reception against Miami (Ohio)

#### **COLE KMET** 84

FR TE

- Has seen the field in all seven games this season
- Had a kickoff return and a special teams tackle versus Miami (Ohio)
- No. 2 tight end in signing class by Tom Lemming
- U.S. Army All-American

#### 85 **TYLER NEWSOME**

SR

P

- Ranks 18th in the nation in punting at 44.37 yards per boot
- Wuerffel Trophy Watch List and Allstate AFCA Good Works Team Nominee in 2017
- Has been the Irish punter since start of the 2015 season
- Owns program record for single-game punt average (52.4 yards per punt against UMass in 2015)

# **ARION SHINAVER**

**SO** WR

Did not see game action as a freshman while on scout team

# **ALIZÉ MACK**

JR

TE

- Had five catches for 43 yards at BC
- Second on team with 17 catches for 154 yards
- DNP in 2016, but saw action in all 13 games as a freshman in 2015, making 13 catches for 190 yards

# **MICHAEL YOUNG**

FR WR

- Has played in all seven games this season with two receptions
- Helped Destrehan to an 11-1 record in 2016, making 34 catches for 507 yards and six touchdowns

#### **JAVON MCKINLEY** 88

**SO** WR

- Saw action in six games during freshman season in 2016
- Had the third-most receiving yards in CIF Southern Section history during prep career, totaling 3,752 over four years

#### 89 **BROCK WRIGHT**

FR TE

- Has played in all seven games this season
- Early enrollee joined program in January 2017
- Rated the No. 1 TE in signing class by Rivals, ESPN & Tom Lemming

#### ADETOKUNBO OGUNDEJI **SO**

- Has seen action in five games this season
- · Enrolled at Notre Dame as a 17-year-old
- Played in just four games as a senior due to injury after making 68 tackles and nine sacks as a junior in 2014

#### **JONATHON MACCOLLISTER** FR DL

- Helped Bishop Moore to a 25-3 record over the last two years, including a Florida Class 5-A state title in 2015
- Rated the No. 37 defensive end in class by ESPN

#### **JAY HAYES** 93

SR

DL

- Has started all eight games with 18 tackles, 2.5 TFL 1 sack, 2 PBU and a fumble recovery
- Recorded Notre Dame's first defensive safety since 2003 at UNC

# **DARNELL EWELL**

FR

DL

DL

- Rated the No. 7 offensive guard by Scout
- Helped Lake Taylor to an 11-2 record as a senior

#### **MYRON TAGOVAIOLA-AMOSA** FR 95

- Has seven tackles and 2.0 TFL with action in all seven games
- Had 34 TFLs and 18 sacks as a senior, helping Kapolei to a 10-3 record and earning Honolulu Star-Advertiser All-State honors

#### **PETE MOKWUAH** 96

SR

DL

Saw the field in four games as a junior

# MICAH DEW-TREADWAY • Made collegiate debut at Boston College

JR DL

- Was one of 10 scholarship freshmen to not play in 2015 before suffering a broken foot that held him out in 2016
- Made 50 tackles, 12 for loss and eight sacks, as a senior at Bolingbrook High School

# **ANDREW TRUMBETTI**

SR

DL

DL

- Has 20 tackles and 3.5 TFLs on the year
- Was fourth among defensive linemen in 2016 with 26 tackles

# **JERRY TILLERY**

JR

- Ranks fifth on the team and leads defensive line with 35 tackles. including 5.0 sacks and 3.0 TFLs
- Earned the game ball versus Miami (Ohio) with 1.5 sacks, a QB hurry and a forced fumble
- Has played in all but one game during his first two seasons at Notre Dame, starting 21 of those contests
- Has 84 career tackles, 10.0 for loss and 4.0 sacks



# Rushing

Had 500 or more yards:	at Boston College, 2017 (515)
Had 450-499 or more yards:	vs. Massachusetts, 2015 (457)
Had 400-449 or more yards:	vs. Temple, 2017 (422)
Had 300-399 or more yards:	vs. NC State, 2017 (318)
Had 70 or more rushing attempts:	vs. Michigan State, 1991 (76)
Had 60 or more rushing attempts:	vs. Navy, 2007 (63)
Had 50 or more rushing attempts:	vs. NC State, 2017 (54)
Had eight or more rush TDs:	vs. Pittsburgh, 1965 (9)
Had seven rush TDs:	at Boston College, 2017 (7)
Had six rush TDs:	vs. Massachusetts, 2015 (6)
Had five rush TDs:	vs. USC, 2017 (5)
Had four rush TDs:	vs. Miami (Ohio), 2017 (4)
Had two players with 200 rush yards in a game:	at Boston College, 2017
	(Josh Adams 229, Brandon Wimbush 207)
Had three players with 100 rush yards in a game:	vs. Temple, 2017
(Josh Adams 16	61, DeShone Kizer 124, Brandon Wimbush 106)
Had two players with 100 rush yards in a game:	vs. USC, 2017
	(Josh Adams 191, Brandon Wimbush 106)

### Passing

i assing	
Had 500 or more yards:	at USC, 1970 (526)
Had 400-499 yards:	vs. Syracuse, 2016 (471)
Had 300-399 yards:	vs. Duke, 2016 (381)
Had 50 or more pass attempts:	at Florida State, 2014 (52)
Had 40-49 pass attempts:	vs. Georgia, 2017 (40)
Had 30-39 pass attempts:	at North Carolina, 2017 (31)
Had 35-39 pass completions:	at Clemson, 2015 (35)
Had 30-34 pass completions:	at Florida State, 2014 (31)
Had 25-29 pass completions:	vs. Purdue, 2014 (25)
Had six or more passing TDs	vs. BYU, 2005 (6)
Had five or more passing TDs:	at Texas, 2016 (5)
Had four or more passing TDs:	vs. Syracuse, 2014 (4)
Had three or more passing TDs:	vs. Miami (Ohio), 2017 (3)
Had five or more passes intercepted:	vs. USC, 1967 (7)
Had four or more passes intercepted:	at Arizona State, 2014 (4)
Had three or more passes intercepted:	vs. Boston College, 2015 (3)

### Receiving

Had two players with 100 receiving yards in a game:

vs. Boston College, 2015 (Chris Brown - 104, Amir Carlisle - 101)

Had a player with over 150 receiving yards in a game:

vs. Syracuse, 2016 (Equanimeous St. Brown - 182)

Had two players with 10 catches in a game:

vs. BYU, 2005 (Maurice Stovall - 14, Jeff Samardzija - 10)

### **Combination Offense**

Had a 400-yard passer and 100-yard rusher in a game:

vs. Syracuse, 2016 (DeShone Kizer - 471, Josh Adams - 102)

Had a 300-yard passer and 100-yard rusher in a game:

vs. Syracuse, 2016 (DeShone Kizer - 471, Josh Adams - 102)

Had a 400-yard passer and 100-yard receiver in a game:

vs. Syracuse, 2016 (DeShone Kizer - 471, Equanimeous St. Brown - 182)

Had a 300-yard passer and 100-yard receiver in a game:

vs. Syracuse, 2016 (DeShone Kizer - 471, Equanimeous St. Brown - 182)

Had a 400-yard passer, 100-yard rusher and 100-yard receiver in a game:

vs. Syracuse, 2016 (DeShone Kizer - 471, Josh Adams - 102, Equanimeous St. Brown - 182)

Had a 300-yard passer, 100-yard rusher and 100-yard receiver in a game:

vs. Syracuse, 2016 (DeShone Kizer - 471, Josh Adams - 102, Equanimeous St. Brown - 182) Had a 200-yard passer, 100-yard rusher and 100-yard receiver in a game:

vs. Syracuse, 2016 (DeShone Kizer - 471, Josh Adams - 102, Equanimeous St. Brown - 182)

Had a 400-yard passer and 100-yard rusher in a game:

vs. Syracuse, 2016 (DeShone Kizer - 471, Josh Adams - 102)

Had a 300-yard passer and 100-yard rusher in a game:

vs. Syracuse, 2016 (DeShone Kizer - 471, Josh Adams - 102)

Had a 200-yard passer and 100-yard rusher in a game:

at USC, 2016 (DeShone Kizer - 220, Josh Adams - 180)

Had a 100-yard receiver and 100-yard rusher in a game:

vs. Syracuse, 2016 (Equanimeous St. Brown - 182, Josh Adams - 102)

### **Total Offense**

Had 650 or more yards total offense:	vs. Syracuse, 2016 (654)
Had 600 or more yards total offense:	at Boston College, 2017 (611)
Had 500-599 yards total offense:	vs. Miami (Ohio), 2017 (503)
Had 400-499 yards total offense:	vs. NC State, 2017 (422)
Had 100 or more plays total offense:	vs. Pittsburgh, 2012 (104)
Had 85-99 plays total offense:	at North Carolina, 2017 (88)
Had 75-84 plays total offense:	at Boston College, 2017 (78)

**y** @NDFootball f /NDFootball @@NDFootball @NDFBRecruiting UND.COM



Scoring	
Scored 60 or more points:	vs. Massachusetts, 2015 (62)
Scored 50-59 points:	vs. Miami (Ohio), 2017 (52)
Scored 40-49 points:	vs. USC, 2017 (49)
Scored 30–39 points:	vs. NC State, 2017 (35)
Scored a two-point conversion:	at Virginia, 2015
Allowed 60 or more points:	Neve
Allowed 50-59 points:	at Texas, 2016 (50)
Allowed 40-49 points:	at USC, 2016 (45)
Allowed 30-39 points:	vs. Syracuse, 2016 (33)
Was held scoreless:	at Boston College, 2008 (17-0)
Was held scoreless at home:	USC, 2007 (38-0)
Was held scoreless on the road:	at Boston College, 2008 (17-0)
Was held without offensive touchdown:	at NC State, 2016 (10-3)
Was held without offensive touchdown on the road:	at NC State, 2016 (10-3)
Was held without offensive touchdown at home:	vs. USC, 2007 (38-0)
Held opponent scoreless:	vs. Michigan, 2014 (31-0)
Held opponent scoreless at home:	vs. Michigan, 2014 (31-0)
Held opponent scoreless on the road:	at Purdue, 1993 (17-0)
Held opponent without offensive touchdown:	at NC State, 2016 (10-3)
Held opponent without offensive touchdown on the road:	at NC State, 2016 (10-3)
Held opponent without offensive touchdown at home:	vs. Texas, 2015 (38-3)
Held opponent scoreless at neutral site:	
vs. Maryland (Giants Stad	ium - East Rutherford, NJ), 2002 (22-0)
Held two or more opponents scoreless in a season:	
2002	vs. Maryland (22-0) vs. Rutgers (42-0)
Held three or more opponents scoreless in a season:	, , , , , , , , , , , , , , , , , , ,
1976 vs. Purdue (23-0) at N	Northwestern (49–0), vs. Oregon (41–0)
Held four or more opponents scoreless in a season:	
1966 vs. Army (35-0) vs. Nort	th Carolina (32-0), at Oklahoma (38-0)
	h (40-0) vs. Duke (64-0), at USC (51-0)
Held five or more opponents scoreless in a season:	
1966 vs. Army (35-0) vs. Nort	th Carolina (32-0), at Oklahoma (38-0)
	h (40-0) vs. Duke (64-0), at USC (51-0)
Held six or more opponents scoreless in a season:	
	th Carolina (32–0), at Oklahoma (38–0)
	h (40-0) vs. Duke (64-0), at USC (51-0)
Had multiple players with multiple TDs in a game:	
	Brandon Wimbush - 4, Josh Adams - 2)
Turnovers	

Committed six or more turnovers: vs. Navy, 1984 (6 Committed five turnovers: vs. Boston College, 2015 (5
Committed five turnovers: vs. Boston College, 2015 (5
Lost four or more fumbles: vs. Michigan State, 1999 (4
Lost three fumbles: at Clemson, 2015 (3
Recorded six or more takeaways: vs. Michigan, 2012 (6
Recorded five takeaways: vs. Boston College, 2009 (5
Returned two or more interceptions for TDs: vs. Stanford, 2002 (2
(Shane Walton - 18 yards, Courtney Watson - 34 yards
Returned an interception for a TD: vs. NC State, 2017 (1
(Julian Love - 69 yards
Returned a fumble for a TD: vs. Northwestern, 2012 (1
(Austin Collinsworth – 32 yards

# Defense

Held opponent 50 or fewer rushing yards:	vs. NC State, 2017 (50)
Held opponent to 100 or fewer passing yards:	at NC State, 2016 (41)
Held opponent to 101–200 passing yards:	at North Carolina, 2017 (179)
Held opponent to 201-300 yards total offense:	vs. NC State, 2017 (263)
Held opponent to 200 or fewer yards total offense:	at NC State, 2016 (198)
Intercepted five or more passes:	vs. Michigan, 2012 (5)
Intercepted four passes:	vs. Rutgers (Pinstripe Bowl), 2013 (4)
Intercepted three passes:	vs. Michigan, 2014 (3)
Forced five or more fumbles:	vs. Washington, 2004 (5)
Forced four fumbles:	at UCLA, 2007 (4)
Forced three fumbles:	at NC State, 2016 (3)
Scored a safety:	at North Carolina, 2017
Recorded nine or more sacks:	vs. Rutgers, 1996 (9)
Recorded eight sacks:	vs. Hawai'i (Hawai'i Bowl), 2008 (8)
Recorded seven sacks:	at Stanford, 2005 (7)
Recorded six sacks:	vs. Arizona State, 2013 (6)
Recorded five sacks:	vs. USC, 2017 (5)
Held opponent to 10 or fewer first downs:	vs. Texas, 2015 (8)

# **Special Teams**

Returned a punt for a TD:	vs. Massachusetts, 2015 (C.J. Sanders, 50 yards)
Returned a blocked punt for a TD:	vs. USC, 2015 (Amir Carlisle, 5 yards)
Returned a kickoff for a TD:	vs. Syracuse, 2016 (C.J. Sanders, 93 yards)
Returned a blocked FG for a TD	at Air Force, 2006 (Terrail Lambert, 76 yards)
Blocked a punt:	vs. USC, 2015 (Equinameous St. Brown)
Punted 10 or more times:	USC, 2007 (10)
Did not punt:	vs. Navy, 2013
Blocked a field goal:	vs. LSU (Music City Bowl), 2014 (Isaac Rochell)
Had a field goal blocked:	at Texas, 2016
Blocked a PAT kick:	vs. Syracuse, 2016 (Jarron Jones)
Scored on a blocked PAT attempt:	vs. Syracuse, 2016 (Cole Luke)
Missed a kicking PAT:	vs. Nevada, 2016
Had a kicking PAT blocked:	vs. Northwestern, 2014
Opponent scored on a blocked PAT attempt:	vs. Northwestern, 2014
Had a punt blocked:	vs. NC State, 2017

# Miscellaneous

Had 30 or more first downs:	vs. Massachusetts, 2015 (30)
Had 25-29 first downs:	vs. NC State, 2017 (25)
Had 20-24 first downs:	vs. USC, 2017 (23)
Was not penalized:	at LSU, 1997
Had 10 or more penalties:	at North Carolina, 2017 (10)
Had 120 or more yards in penalties:	at Rutgers, 2000 (120)
Had 40 minutes or more of possession time:	vs. Washington State, 2009 (40:54)
Had 35-40 minutes of possession time:	at North Carolina, 2017 (36:32)
Was involved in a tie game:	at USC, 1994 (17-17)
Was involved in an overtime game:	at Texas, 2016 (47–50)
Was involved in a double overtime game:	at Texas, 2016 (47-50)
Was involved in a triple overtime game:	vs. Pittsburgh, 2012 (29-26)
Was involved in a quadruple overtime game:	vs. Pittsburgh, 2008 (33-36)

@NDFBRecruiting **y** @NDFootball f /NDFootball @@NDFootball **UND**.COM



# A NOTRE DAME PLAYER

-				٠			
υ	ш	•	h	п	n	~	
n	u	3			••	u	

Rushed for 250–299 yards:	Julius Jones at Pittsburgh, 2003 (262)
Rushed for 200-249 yards:	Josh Adams vs. NC State, 2017 (202)
Rushed for 175-199 yards:	Josh Adams vs. USC, 2017 (191)
Rushed for 150-174 yards:	Josh Adams vs. Miami (Ohio), 2017 (159)
Rushed for 125-149 yards:	DeShone Kizer at Stanford, 2015 (128)
Rushed for 100-124 yards:	Brandon Wimbush vs. USC, 2017 (106)
Quarterback rushed for 200 or more yards:	Brandon Wimbush at Boston College, 2017 (207)
Quarterback rushed for 100–199 or more yards:	Brandon Wimbush vs. USC, 2017 (106)
Rushed 40 or more times:	Allen Pinkett at LSU, 1984 (40)
Rushed 35-39 times:	Julius Jones vs. BYU, 2003 (35)
Rushed 30-34 times:	James Aldridge vs. Navy, 2007 (32)
Rushed 25-29 times:	Josh Adams vs. NC State, 2017 (27)
Rushed for four or more TDs:	Brandon Wimbush at Boston College, 2017 (4)
Rushed for three TDs:	Josh Adams vs. USC, 2017 (3)
Rushed for two TDs:	Deon McIntosh at North Carolina, 2017 (2)
Had a run of 90 yards or more:	Josh Adams vs. Wake Forest, 2015 (98)
Had a run of 80-89 yards:	Josh Adams vs. USC, 2017 (84)
Had a run of 70-79 yards:	Josh Adams vs. NC State, 2017 (77)
Had a run of 60-69 yards:	Josh Adams at Boston College, 2017 (65)
	Brandon Wimbush at Boston College, 2017 (65)
	Josh Adams at Boston College, 2017 (64)
Had a run of 50–59 yards:	Josh Adams vs. Miami (Ohio), 2017 (59)

# **Passing**

Passed for 500 or more yards:	Joe Theismann at USC, 1970 (526)
Passed for 400-499 yards:	DeShone Kizer vs. Syracuse, 2016 (471)
Passed for 300-399 yards:	DeShone Kizer vs. Duke, 2016 (381)
Attempted 50 or more passes:	Everett Golson at Florida State, 2014 (52)
Attempted 40-49 passes:	Brandon Wimbush vs. Georgia, 2017 (40)
Attempted 30–39 passes:	lan Book at North Carolina, 2017 (31)
Completed 30 or more passes:	Everett Golson at Florida State, 2014 (31)
Completed 20–29 passes:	Brandon Wimbush vs. Georgia, 2017 (20)
Threw six TDs:	Brady Quinn vs. BYU, 2005 (6)
Threw five or more TDs:	DeShone Kizer at Texas, 2016 (5)
Threw four or more TDs:	Everett Golson vs. Syracuse, 2014 (4)
Threw three or more TDs	Brandon Wimbush vs. Miami (Ohio), 2017 (3)
Threw five or more interceptions:	Terry Hanratty vs. USC, 1967 (5)
Threw four interceptions:	Everett Golson at Arizona State, 2014 (4)
Threw three interceptions:	Tommy Rees vs. Boston College, 2015 (3)
Completed a pass of 90 yards or more:	Dayne Crist vs. Michigan, 2010 (95)
Completed a pass of 80-89 yards:	DeShone Kizer vs. Ohio State (Fiesta Bowl), 2015 (81)
Completed a pass of 70-79 yards:	DeShone Kizer vs. Syracuse, 2016 (79)
Completed a pass of 60-69 yards:	DeShone Kizer vs. Syracuse, 2016 (67)
Completed a pass of 50-59 yards:	Brandon Wimbush vs. Miami (Ohio), 2017 (54)

# Receiving

Caught 15 or more passes:	Never
Caught 10-14 passes:	Michael Floyd vs. Boston College, 2011 (10)
Caught seven to nine passes:	Amir Carlisle vs. Boston College, 2015 (7)
Had 200 or more yards receiving:	Golden Tate at Stanford, 2009 (201)
Had 175-199 yards receiving:	Equanimeous St. Brown vs. Syracuse, 2016 (182)
Had 150-174 yards receiving:	Will Fuller at Pittsburgh, 2015 (152)
Had 100-149 yards receiving:	Equanimeous St. Brown vs. Duke, 2016 (116)
Caught four or more TDs:	Maurice Stovall vs. BYU, 2005 (4)
Caught three TDs:	Will Fuller at Pittsburgh, 2015 (3)
Caught two TDs:	Equanimeous St. Brown vs. Syracuse, 2016 (2)

# **Total Offense**

Had 500 or more yards total offense:	Joe Theismann at USC, 1970 (512)
Had 400-499 yards total offense:	DeShone Kizer vs. Syracuse, 2016 (472)
Had 100 yards both passing and rushing:	
	Brandon Wimbush vs. USC, 2017 (120 passing, 106 rushing)

# Scoring

Accounted for six or more touchdowns:	DeShone Kizer at Texas, 2016 (1 rushing, 5 passing)
Accounted for five touchdowns:	Everett Golson vs. Rice, 2014 (3 rushing, 2 passing)
Accounted for four touchdowns:	Brandon Wimbush vs. USC, 2017 (2 passing, 2 rushing)
Accounted for three touchdowns:	Brandon Wimbush vs. NC State, 2017 (1 rushing, 2 passing)

### Defense

Detelise	
Intercepted three or more passes:	Harrison Smith vs. Miami (Fla.), 2010 (3)
Intercepted two passes:	Shaun Crawford at Boston College, 2017 (2)
Recovered three or more fumbles:	Never
Forced two fumbles:	Maurice Crum, Jr. at UCLA, 2007 (2)
Recovered two fumbles:	Brian Smith vs. Michigan, 2008 (2)
Recorded 20 or more tackles:	Manti Te'o vs. Stanford, 2010 (21)
Recorded 15-20 tackles:	Dan Fox at Stanford, 2013 (15)
Recorded 10-14 tackles:	Te'Von Coney vs. USC, 2017 (11)
Recorded 4.0 or more sacks:	Victor Abiamiri at Stanford, 2005 (4.0)
Recorded 3.0-3.5 sacks:	Romeo Okwara vs. Wake Forest, 2015 (3.0)
Recorded 2.0-2.5 sacks:	Kahlid Kareem vs. USC, 2017 (2.0)

### **Special Teams**

special realis	
Scored 17 or more points kicking:	Kyle Brindza vs. Rutgers (Pinstripe Bowl), 2013 (17)
Scored 15–16 points kicking:	Kyle Brindza at USC, 2012 (16)
Scored 10–14 points kicking:	Justin Yoon vs. Miami (Ohio), 2017 (10)
Kicked five or more field goals:	Kyle Brindza vs. Rutgers (Pinstripe Bowl), 2013 (5)
Kicked four field goals:	Justin Yoon vs. Georgia, 2017 (4)
Kicked two field goals of 50 or more yards:	Never
Kicked a field goal of 50 or more yards:	Justin Yoon vs. Navy, 2015 (52)
Kicked a punt 70 or more yards:	Tyler Newsome vs. Michigan State, 2016 (71)
Kicked a punt 60-69 yards:	Tyler Newsome at USC, 2016 (62)
Punted 10 or more times:	Geoff Price vs. USC, 2007 (10)
Totaled 175 or more kickoff return yards:	C.J. Sanders at Stanford, 2015 (182)
Totaled 100 or more punt return yards:	Golden Tate at Pittsburgh, 2009 (101)

# AN OPPOSING TEAM

# Rushing

Had 400 or more yards:	Pittsburgh, 1975 (411)
Had 300-399 yards:	Navy, 2015 (318)
Had 200-299 yards:	at USC, 2016 (207)
Had 50 or more rushing attempts:	at NC State, 2016 (51)
Had five or more rush TDs:	Texas, 2016 (5)
Had four rush TDs:	Ohio State (Fiesta Bowl), 2015 (4)
Had two or more players with 100 rush yards in a game:	BYU, 2013
	(Taysom Hill - 101, Paul Lasike - 101)

# Passing

Had 400 or more yards:	USC, 2015 (440)
Had 300-399 yards:	Michigan State, 2017 (345)
Had 60 or more pass attempts:	Tennessee, 1990 (60)
Had 50-59 pass attempts:	Michigan State, 2017 (51)
Had 40–49 pass attempts:	North Carolina, 2017 (42)
Had 30 or more pass completions:	Michigan State, 2017 (31)
Had five or more passing TDs:	USC, 2014 (6)
Had four passing TDs:	Stanford, 2015 (4)
Had three passing TDs:	Duke, 2016 (3)

f /NDFootball @@NDFootball ♣ @NDFBRecruiting UND.COM **y** @NDFootball



Receiving		Rushed for 100-149 yards:	Jonathan Hilliman, at Boston College, 2017 (122)
Had two players with 100 receiving yards in a game:	USC, 2009	Rushed 40 or more times:	Craig Heyward, Pittsburgh, 1987 (42)
That two players with 100 receiving yards in a game.	(Anthony McCoy 153, Damien Williams 108)	Rushed 30-39 times:	Tyler Gaffney, Stanford, 2013 (33)
	(Allthony McCoy 155, Daniell Williams 100)	Rushed 25-29 times:	Ezekiel Elliott, Ohio State (Fiesta Bowl), 2015 (27)
Total Offense		Rushed for five or more TDs:	Walter Reyes, Syracuse, 2003 (5)
Had 600 or more yards total offense:	Ohio State, 2006 Fiesta Bowl (617)	Rushed for four TDs:	Ezekiel Elliott, Ohio State (Fiesta Bowl), 2015 (4)
Had 500-599 yards total offense:	Michigan State, 2016 (501)	Rushed for three TDs:	Tyrone Swoopes, Texas, 2016 (3)
Had 400-499 yards total offense:	at Michigan State, 2017 (496)	Rushed for two TDs:	Gerald Holmes, Michigan State, 2016 (2)
Had 90 or more plays:	USC, 2014 (93)	Had a run of 80 yards or more:	Jeff Smith, Boston College, 2015 (80)
Had 80-89 plays:	at Michigan State, 2017 (85)	Had a run of 70-79 yards:	Gerald Holmes, Michigan State, 2016 (73)
Had 75-79 plays:	Michigan State, 2016 (78)	Had a run of 60–69 yards:	Ronald Jones II, USC, 2015 (65)
1100 75 75 plays.	Michigan State, 2010 (70)	Had a run of 50–59 yards:	Brian Lewerke, at Michigan State, 2017 (52)
Scoring		ilad a rail of 50 55 Janus.	Shan zerreme, actinengan state, 20 m (52)
Scored 60 or more points:	Never	Passing	
Scored 50-59 points:	Texas, 2016 (50)	Passed for 500 or more yards:	Never
Scored 40-49 points:	Ohio State (Fiesta Bowl), 2015 (44)	Passed for 400–499 yards:	Matt Leinart, USC, 2004 (400)
Scored 30-39 points:	Syracuse, 2016 (33)	Passed for 300-399 yards:	Brian Lewerke, at Michigan State, 2017 (340)
Scored a two-point conversion:	Georgia Tech, 2015	Attempted 60 or more passes:	Andy Kelly, Tennessee, 1990 (60)
		Attempted 50–59 passes:	Brian Lewerke, at Michigan State, 2017 (51)
Turnovers		Attempted 40-49 passes:	Chazz Surratt, North Carolina, 2017 (42)
Did not commit a turnover:	Stanford, 2015	Completed 30 or more passes:	Brian Lewerke, at Michigan State, 2017 (31)
Had three or more fumbles lost:	Navy, 2012 (3)	Completed 20-29 passes:	Sam Darnold, USC, 2017 (20)
Intercepted five or more passes:	USC, 1967 (7)	Threw six or more TDs:	Cody Kessler, USC, 2014 (6)
Intercepted four passes:	Arizona State, 2014 (4)	Threw five TDs:	Matt Leinart, USC, 2004 (5)
Intercepted three passes:	Boston College, 2015	Threw four TDs:	Kevin Hogan, Stanford, 2015 (4)
Returned an interception for a TD:	at USC, 2016	Threw three TDs:	Daniel Jones, Duke, 2016 (3)
	(Ajene Harris - 33 yards)	Completed a pass of 90 yards or more:	Kyle Orton, Purdue, 2004 (97)
Returned a fumble for a TD:	Pittsburgh, 2015	Completed a pass of 80-89 yards:	Cody Kessler, USC, 2015 (83)
	(Ejuan Price – 32 yards)	Completed a pass of 70-79 yards:	Eric Dungey, Syracuse, 2016 (72)
		Completed a pass of 60-69 yards:	Daniel Jones, Duke, 2016 (64)
Defense		Completed a pass of 50-59 yards:	Sam Darnold, at USC, 2016 (52)
Held ND to 10 or fewer first downs:	at NC State, 2016 (10)		
Scored a safety:	vs. Stanford, 2016	Receiving	
Held ND to 50 or fewer rushing yards:	at Arizona State, 2014 (41)	Caught 15 or more passes:	Jalen Saunders, Oklahoma, 2012 (15)
Held ND to 101-200 passing yards:	vs. NC State, 2017 (104)	Caught 10-14 passes:	Canaan Severin, Virginia, 2015 (11)
Held ND to 100 or fewer passing yards:	at Boston College, 2017 (96)	Caught seven to nine passes:	Kelvin Harmon, USC, 2017 (7)
Held ND to 201–300 yards total offense:	vs. Georgia, 2017 (265)	Had 200 or more yards receiving:	Selwyn Lymon, Purdue, 2006 (238)
Held ND to 200 or fewer yards total offense:	at NC State, 2016 (113)	Had 150-199 yards receiving:	Canaan Severin, Virginia, 2015 (153)
		Had 100-149 yards receiving: .	Deontay Burnett, USC, 2017 (113)
Special Teams		Caught three or more TD passes:	Jeremy Gallon, Michigan, 2013 (3)
Returned a punt for a TD:	at USC, 2016 (Adore Jackson – 55 yards)	Caught two TD passes:	James Gardner, Miami (Ohio), 2017 (2)
Returned a blocked punt for a TD:	NC State, 2017		
	(Germaine Pratt – 0 yards)	Scoring	
Returned a kickoff for a TD:	at USC, 2016 (Adore Jackson - 97 yards)	Accounted for six or more touchdowns:	Cody Kessler, USC, 2014 (6 passing, 0 rushing)
Returns a punt for TD and kickoff for TD in same game:	at USC, 2016	Accounted for five touchdowns:	Eric Dungey, Syracuse, 2016 (2 passing, 3 rushing)
D., at al 10	(Adore Jackson – 55 yd PR; 97 yd TD)	Accounted for four touchdowns:	Kevin Hogan, Stanford, 2015 (4 passing, 0 rushing)
Punted 10 or more times:	Boston College, 2010 (11)	Accounted for three touchdowns:	Adore Jackson, at USC, 2016 (1 receiving, 1 PR, 1 KR)
Did not punt:	Miami (Fla.), 1985	Defense	
Missed a kicking PAT:	Massachusetts, 2015	Defense	Dad Johann North Coulting Costs 2002 (2)
Missallanaous		Intercepted three or more passes:	Rod Johnson, North Carolina State, 2003 (3)
Miscellaneous Had 30 or more first downs:	USC, 2014 (35)	Intercepted two passes: Recorded three or more sacks:	Justin Simmons, Boston College, 2015 (2) Bradley Chubb, NC State, 2016 (3.0)
Had 20-29 first downs:		Recorded three or more sacks:  Recorded two sacks:	Darron Lee, Ohio State (Fiesta Bowl), 2015 (2.0)
Had 10 or more penalties:	at Michigan State, 2017 (26) NC State, 2017 (12)	חבנטועבע נאט אלנגא.	Daiton Lee, Onio State (Fiesta Down), 2015 (2.0)
Had 100 or more yards in penalties:	Georgia, 2017 (127)	Special Teams	
Had 100 or more yards in penalties: Had 35 minutes or more of possession time:	Georgia, 2017 (127) Miami (Ohio), 2017 (35:33)	Kicked four or more field goals:	Jack Mitchell, Northwestern, 2014 (4)
Had one 100-yard receiver and one 100-yard rusher:	Texas, 2016	Kicked a field goal 50 or more yards:	Matt Payne, BYU, 2004 (53)
	can, 121 rushing; Anthony Nash, 123 receiving)	Kicked a punt of 65 or more yards:	Jared Armstrong, Purdue, 2006 (69)
	can, 12 i tushing, Allulony Nasil, 123 leceivilly)	Totaled 100 or more kick return yards:	Jared Affistiong, Puldue, 2006 (69) Jaylen Samuels, NC State, 2017 (116)
AN OPPOSING PLAYER		Totalea 100 of Hibre Nick Ictuill yalus.	Jayicii Jailiucis, 190 State, 2017 (110)
Rushing			
Rushed for 300 or more yards:	Tony Dorsett, Pittsburgh, 1975 (303)		
Rushed for 200-299 yards:	Alexander Teich, Navy, 2010 (210)		
Rushed for 150–199 yards:	Tyler Gaffney, Stanford, 2013 (189)		
nashea idi 150-177 yaras.	Tylei dainiey, Stailloid, 2015 (109)		



<b>Team Statistics</b>	ND	OPP
SCORING	324	129
Points Per Game	40.5	16.1
Points Off Turnovers	101	10
FIRST DOWNS	180	146
Rushing	98	50
Passing	58	84
Penalty	24	12
RUSHING YARDAGE	2543	933
Yards gained rushing	2686	1152
Yards lost rushing	143	219
Rushing Attempts	369	272
Average Per Rush	6.9	3.4
Average Per Game	317.9	116.6
TDs Rushing	317.9	110.0
PASSING YARDAGE	1203	1860
	108-212-4	171-310-8
Comp-Att-Int		
Average Per Pass	5.7	6.0
Average Per Catch	11.1	10.9
Average Per Game	150.4	232.5
TDs Passing	11	13
TOTAL OFFENSE	3746	2793
Total Plays	581	582
Average Per Play	6.4	4.8
Average Per Game	468.2	349.1
KICK RETURNS: #-Yards	20-430	38-900
PUNT RETURNS: #-Yards	19-91	17-157
INT RETURNS: #-Yards	8-189	4-63
KICK RETURN AVERAGE	21.5	23.7
PUNT RETURN AVERAGE	4.8	9.2
INT RETURN AVERAGE	23.6	15.8
FUMBLES-LOST	6-3	13-10
PENALTIES-Yards	49-413	71-624
Average Per Game	51.6	78.0
PUNTS-Yards	45-1928	53-2261
Average Per Punt	42.8	42.7
Net punt average	37.6	39.1
KICKOFFS-Yards	58-3590	31-1880
Average Per Kick	61.9	60.6
Net kick average	39.1	40.3
TIME OF POSSESSION/Game	29:05	30:55
3RD-DOWN Conversions	52/120	45/132
3rd-Down Pct	43%	34%
4TH-DOWN Conversions	7/10	3/13
4th-Down Pct	70%	23%
SACKS BY-Yards	19-115	12-65
MISC YARDS	0	0
TOUCHDOWNS SCORED	43	15
FIELD GOALS-ATTEMPTS	7-10	8-11
ON-SIDE KICKS	0-0	0-1
RED-ZONE SCORES	(30-33) 91%	(18-25) 72%
RED-ZONE TOUCHDOWNS	(27-33) 82%	(10-25) 40%
PAT-ATTEMPTS	(43-43) 100%	(13-13) 100%
ATTENDANCE	388110	175523
Games/Avg Per Game	5/77622	
Neutral Site Games	3/ / / 022	3/58508 0/0

<b>Score by Quarters</b>	1st	2nd	3rd	4th	ОТ	Total
Notre Dame	94	99	69	62	0	324
Opponents	30	42	30	27	0	129



		SEA	ASON									CA	AREEF	₹					
Rushing ADAMS, Josh	<b>gp</b> 8	<b>att</b> 132	<b>gain</b> 1202	loss 33	net 1169	<b>avg</b> 8.9	<b>td</b>	<b>Ig</b> 84	<b>avg/g</b> 146.1		<b>gp</b> 33	<b>att</b> 407	gain 3026	loss 89	net 2937	<b>avg</b> 7.2	<b>td</b>	<b>lg</b> 98	<b>avg/g</b> 89.0
WIMBUSH, Brandon	7	89	608	79	529			65	75.6		9	96	717	92	625	6.5	12	65	69.4
McINTOSH, Deon	6	55	313	9	304	5.5		35	50.7		6	55	313	9	304	5.5	4	35	50.7
WILLIAMS, Dexter	5	28	248	1	247	8.8	4	66	49.4		24	88	544	16	528	6.0	8	66	22.0
JONES JR, Tony	7	27	141	2	139	5.1	2	32	19.9		7	27	141	2	139	5.1	2	32	19.9
BOOK, lan	6	19	99	3	96	5.1	0	26	16.0		6	19	99	3	96	5.1	0	26	16.0
HOLMES, C.J.	4	8	33	1	32	4.0	0	10	8.0		4	8	33	1	32	4.0	0	10	8.0
STEPHERSON, Kevin	4	2	24	0	24 ′	12.0	0	13	6.0		16	2	24	0	24	12.0	0	13	1.5
YOUNG, Michael	8	1	6	0	6	6.0	0	6	8.0		8	1	6	0	6	6.0	0	6	8.0
SMITH, Cam	5	2	12	7	5	2.5		12	1.0		5	2	12	7	5	2.5	0	12	1.0
SANDERS, C.J.	8	1	0	0	0	0.0	0	0	0.0		33	5	22	0	22	4.4	0	12	0.7
CLAYPOOL, Chase	8	1	0	2		-2.0	0	0	-0.2		20	2	9	2	7	3.5	0	9	0.3
TEAM	4	4	0	6		-1.5	0	0	-1.5										
Total	8	369	2686		2543			84	317.9										
Opponents	8	272	1152	219	933	3.4	1	52	116.6										
Passing	gp			p-att-int			ds t		lg avg/g		gp	effi		p-att-int	pct	yds		lç	
WIMBUSH, Brandon	7	118.5		-170-2	51.		06 1		54 143.7		9	117.6		175-2	52.0	1023		54	
BOOK, lan	6	87.4		)-41-2	48.		97		48 32.8		6	87.4	3 20	-41-2	48.8	197	7 1	48	32.8
TEAM Total	<u>4</u> 8	0.0		)-1-0 3-212-4	50.9		0 0	01	0 0.0 54 150.4										
Opponents	8			1-310-8	55.		60 1		42 232.5										
Opponents	0	114.2	24 17	1-310-0	55.	2 10	100	J	42 232.3										
Receiving	<b>gp</b> 8	<b>no.</b> 20	<b>yds</b> 253	<b>avg</b> 12.6	<b>td</b> 3	<b>lg</b> 40	avg/g 31.6				<b>gp</b> 27	<b>no.</b> 79	<b>yds</b> 1222	<b>avg</b> 15.5	td 12	<b>lg</b> 79	avg/g 45.3		
ST. BROWN, E. MACK, Alize	8	17	154	9.1	0	32	19.2				21	30	344	11.5	0	45	16.4		
CLAYPOOL, Chase	8	15	174	11.6	1	27	21.8				20	20	255	12.8	1	33	12.8		
SMYTHE, Durham	8	10	182	18.2	1	33	22.8				36	23	319	13.9	6	33	8.9		
ADAMS, Josh	8	10	82	8.2	0	32	10.2				33	38	317	8.3	2	44	9.6		
SMITH, Cam	5	8	60	7.5	1	29	12.0				5	8	60	7.5	1	29	12.0		
STEPHERSON, Kevin	4	6	79	13.2	2	23	19.8				16	31	541	17.5	7	54	33.8		
FINKE, Chris	8	5	84	16.8	0	48	10.5				18	15	206	13.7	2	48	11.4		
BOYKIN, Miles	7	4	84	21.0	1	54	12.0				19	10	165	16.5	2	54	8.7		
WEISHAR, Nic	8	3	20	6.7	1	12	2.5				32	9	86	9.6	1	18	2.7		
JONES JR, Tony	7	3	9	3.0	0	8	1.3				7	3	9	3.0	0	8	1.3		
YOUNG, Michael	8	2	10	5.0	0	6	1.2				8	2	10	5.0	0	6	1.2		
McINTOSH, Deon	6	2	-3	-1.5	0	2	-0.5				6	2	-3	-1.5	0	2	-0.5		
WILLIAMS, Dexter	5	1	8	8.0	1	8	1.6				24	5	24	4.8	1	8	1.0		
CANTEEN, Freddy	3	1	7	7.0	0	7	2.3				3	1	7	7.0	0	7	2.3		
SANDERS, C.J.	8	1	0	0.0	0	0	0.0				33	26	293	11.3	2	34	8.9		
Total	8		1203	11.1	11		150.4												
Opponents	8	171	1860	10.9	13	42	232.5												
Total Offense	g	plays	rush	pass	total	avg/				g	pl		rush	pass	total	avg/g	1		
WIMBUSH, Brandon	7	259	529	1006	1535	219.	3			9	2	271	625	1023	1648	183.1	Ī		
ADAMS, Josh	8	132	1169	0	1169	146.				33	4		2937	0	2937	89.0			
McINTOSH, Deon	6	55	304	0	304	50.				6		55	304	0	304	50.7			
BOOK, lan	6	60	96	197	293	48.				6		60	96	197	293	48.8			
WILLIAMS, Dexter	5	28	247	0	247	49.				24		88	528	0	528	22.0			
JONES JR, Tony	7	27	139	0	139	19.				7		27	139	0	139	19.9			
HOLMES, C.J.	4	8	32	0	32	8.				4		8	32	0	32	8.0			
STEPHERSON, Kevin	4	2	24	0	24					16		2	24	0	24	1.5			
YOUNG, Michael	8 5	1	6	0	6	0.				8 5		1	6	0	6 5	0.8			
SMITH, Cam		1	5 -2	0	5 -2	1. -0.				20		2	5 7	0	5 7	1.0			
CLAYPOOL, Chase TEAM	8	5	-2 -6	0	-2 -6	-0. -1.				20		۷	I	U	1	0.5	)		
Total	8	581	2543	1203	3746														
Opponents	8	582	933	1860	2793														
Орропопа	U	JUZ	333	1000	2130	J <del>1</del> ∃.	1												



**SEASON CAREER** 

			ı															
		_	l	PAT			١.				_		PA				_	
Scoring	td	fg	kick	rush	rcv	pass	dxp	saf	pts	td	fg	kick	rusl	n rcv	pass	dxp	saf	pts
WIMBUSH, Brandon	11	-	-	-	-	-	-	-	66	12	-	-	-	-	-	-	-	72
YOON, Justin	-	7-10	43-43	-	-	-	-	-	64	-	35-44	137-141	-	-	-	-	-	242
ADAMS, Josh	9	-	-	-	-	-	-	-	54	22	-	-	-	-	-	-	-	132
WILLIAMS, Dexter	5	-	-	-	-	-	-	-	30	9	-	-	0-1	-	-	-	-	54
McINTOSH, Deon	4	-	-	-	-	-	-	-	24	4	-	-	-	-	-	-	-	24
ST. BROWN, E.	3	-	-	-	-	-	-	-	18	12	-	-	-	-	-	-	-	72
STEPHERSON, Kevin	2	-	-	-	-	-	-	-	12	7	-	-	-	-	-	-	-	42
LOVE, Julian	2	-	-	-	-	-	-	-	12	2	-	-	-	-	-	-	-	12
JONES JR, Tony	2	-	-	-	-	-	-	-	12	2	-	-	-	-	-	-	-	12
SMITH, Cam	1	-	-	-	-	-	-	-	6	1	-	-	-	-	-	-	-	6
WEISHAR, Nic	1	-	-	-	-	-	-	-	6	1	-	-	-	-	-	-	-	6
SMYTHE, Durham	1	-	-	-	-	-	-	-	6	6	-	-	-	-	-	-	-	36
CLAYPOOL, Chase	1	-	-	-	-	-	-	-	6	1	-	-	-	-	-	-	-	6
BOYKIN, Miles	1	-	-	-	-	-	-	-	6	2	-	-	-	-	-	-	-	12
HAYES, Jay	-	-	-	-	-	-	-	1	2	-	-	-	-	-	-	-	1	2
Total	43	7-10	43-43	-	-		-	1	324									
Opponents	15	8-11	13-13	-	1	1-2	-	-	129									
Punt Returns	no			td lo	1					no.	yds	avg	td	<u>Ig</u> 23				
FINKE, Chris	19			0 23						28	161	5.8	0	23				
Total	19			0 23														
Opponents	17	157	9.2	1 28	3													
Kick Returns	no	vde	2)/0	td Ig						no	vde	2)/0	td	la				
SANDERS, C.J.	<b>no</b> .		23.4	<b>td lg</b> 0 38	<u> </u>					<b>no.</b> 73	<b>yds</b> 1739	<b>avg</b> 23.8	3	<b>lg</b> 93				
JONES JR, Tony	1			0 16						1	16	16.0	0	16				
STEPHERSON, Kevin	1		11.0	0 10						1	11	11.0	0	11				
YOUNG, Michael	1		18.0	0 18						1	18	18.0	0	18				
KMET, Cole	1		11.0	0 11						1	11	11.0	0	11				
Total	20		21.5	0 38						- 1	- 11	11.0	U	11				
	38		23.7	0 58														
Opponents	30	900	23.1	0 30	)													
Interceptions	no	. yds	avg	td lg	1					no.	yds	avg	td	lg				
LOVE, Julian	2			2 69						3	130	43.3	2	<u>69</u>				
CRAWFORD, Shaun	2			0 0						3	22	7.3	0	22				
MARTINI, Greer	1		42.0	0 42						1	42	42.0	0	42				
TRANQUILL, Drue	1			0 0						3	-2	-0.7	0	0				
OKWARA, Julian	1			0 5						1	5	5.0	0	5				
WATKINS, Nick	1		14.0	0 14						1	14	14.0	0	14				
Total	8		23.6	2 69						•		1 1.0	•					
Opponents	4		15.8	0 43														
Оррополю	7	00	10.0	0 10	,													
Fumble Returns	no	. vds	avg	td lg	1					no.	yds	avg	td	lg				
KAREEM, Khalid	1		16.0	0 16						1	16	16.0	0	<b>Ig</b> 16				
TRANQUILL, Drue	1		15.0	0 15						2	20	10.0	0	15				
Total	2	31	15.5	0 16	3													
Opponents	0		0.0	0 0														

avg/g

98.6

69.4

71.5

50.2

26.6

45.9

8.9

25.1

13.1

23.4

16.4

6.5

36.0

16.0

8.6

13.0

0.9

4.2

8.0

2.7

0.5

1.4

2.3

0.3



DOERER, Jonathan 8 465 58.1 2 1

Total Opponents 58 3590 61.9 17 3 31 1880 60.6 8 1

			SEA	SON							CAREE	R			
All Purpose	g	rush	rcv	pr	kr	ir	total	avg/g	g	rush	rcv	pr	kr	ir	total
ADAMS, Josh	8	1169	82	0	0	0	1251	156.4	33		317	0	0	0	3254
WIMBUSH, Bran	7	529	0	0	0	0	529	75.6	9	625	0	0	0	0	625
SANDERS, C.J.	8	0	0	0	374	0	374	46.8	33	22		307	1739	0	2361
McINTOSH, Deo	6	304	-3	0	0	0	301	50.2	6	304	-3	0	0	0	301
WILLIAMS, Dext	5	247	8	0	0	0	255	51.0	24	528		0	87	0	639
ST. BROWN, E.	8	0	253	0	0	0	253	31.6	27	0		18	0	0	1240
SMYTHE, Durha	8	0	182	0	0	0	182	22.8	36			0	0	0	319
FINKE, Chris	8	0	84	91	0	0	175	21.9	18			161	85	0	452
CLAYPOOL, Cha	8	-2	174	0	0	0	172	21.5	20			0	0	0	262
JONES JR, Tony	7	139	9	0	16	0	164	23.4	7			0	16	0	164
MACK, Alize	8	0	154	0	0	0	154	19.2	21	0		0	0	0	344
LOVE, Julian	8	0	0	0	0	128	128	16.0	20			0	0	130	130
STEPHERSON,	4	24	79	0	11	0	114	28.5	16			0	11	0	576
BOOK, lan	6	96	0	0	0	0	96	16.0	6	96		0	0	0	96
BOYKIN, Miles	7	0	84	0	0	0	84	12.0	19			-2	0	0	163
SMITH, Cam	5	5	60	0	0	0	65	13.0	5			0	0	0	65
MARTINI, Greer	7	0	0	0	0	42	42	6.0	45		-	0	0	42	42
YOUNG, Michael	8	6	10	0	18	0	34	4.2	8			0	18	0	34
HOLMES, C.J.	4	32	0	0	0	0	32	8.0	4			0	0	0	32
WEISHAR, Nic	8	0	20	0	0	0	20	2.5	32		• • •	0	0	0	86
WATKINS, Nick	8	0	0	0	0	14	14	1.8	31			0	0	14	14
KMET, Cole	8	0	0	0	11	0	11	1.4	8			0	11	0	11
CANTEEN, Fred	3	0	7	0	0	0	7	2.3	3			0	0	0	7
OKWARA, Julian	8	0	0	0	0	5	5	0.6	19	0	0	0	0	5	5
TEAM	<u>4</u> 8	-6 2543	1203	91	430	0 189	-6	-1.5							
Total	8		1860	157	900	63	4456	557.0 489.1							
Opponents	0	933	1000	157	900	03	3913	409.1							
Field Goals		а	itt goo	d lon	g blk	d			att			blkd			
YOON, Justin			•	7 4		0			44	35	52	1			
Total				7 4		0									
Opponents		1	11	8 4	1	0									
Punting				no.	yds a	avg Ig	ı blk		no.	yds	avg l	j blk			
NEWSOME, Tyler				43 1		4.4 59			152	6701	44.1 7				
TEAM				1		0.0									
RINEY, Jeff				1	20 2				1	20	20.0 20	0 (			
Total				45 1		2.8 59									
Opponents					2261 4										
Kickoffs		no	vde 4	avg tb	oh				no	vde	avg tl	s ob			
YOON, Justin		<b>no</b> .	<b>yds</b> 8						<b>no</b> . 105	<b>yds</b> 6530	62.2 39				
i OON, Justiii		JU ,	0120 0	را ب. <u>.</u>	_				100	0000	02.2 03	, ,			

**y** @NDFootball ¶ /NDFootball 

@ @NDFootball 

♣ @NDFBRecruiting UND.COM

8 465 58.1 2 1



		SE	ASOI	N									(	CARE	ER								
##	Defensive Leaders	gp	ua		total		sack	int	bu	fr	ff	blk	gp	ua	а	total	tfl	sack	int p	bu	fr	ff k	olk_
4	CONEY, Te'von	8	28	34	62	5.5	2.0			1	1		<b>gp</b> 32	67	70	137	7.5	2.0			1	1	_
5	MORGAN, Nyles	8	21	36	57	5.0	1.0				1		45	102	113	215	14.5	5.5		4	1	2	
23	TRANQUILL, Drue	8	25	23	48	6.5	1.5	1	2	3	1		34	99	70	169	12.0	2.0	3	6	4	1	1
48	MARTINI, Greer	7	22	18	40	2.0		1			2		45	87	69	156	13.5	5.0	1	1		2	
99	TILLERY, Jerry	8	13	22	35	5.0	3.0				1		32	39	45	84	10.0	4.0				1	
27	LOVE, Julian	8	20	10	30	0.0		2	11				20	52	23	75	2.0		3	14	1	1	
24	COLEMAN, Nick	8	18	8	26	1.0			2				32	33	15	48	2.0			5			
7A		8	20	5	25	0.0		1	7				31	25	8	33	0.0		1	8			
9	HAYES, Daelin	8	14	10	24	5.5	3.0		1	2			20	19	16	35	5.5	3.0		2	2	1	
21	ELLIOTT, Jalen	8	14	9	23	0.0			1				20	21	16	37	0.0			1			
98	TRUMBETTI, Andrew	8	8	12	20	3.5	0.5						44	44	39	83	12.0	2.5	1				
93	HAYES, Jay	8	8	10	18	2.5	1.0		2	1			21	11	19	30	3.0	1.0		2	1		
20	CRAWFORD, Shaun	8	11	7	18	1.5	1.5	2	5	2	1		10	16	8	24	1.5	1.5	3	5	2	1	_
55	BONNER, Jonathan	8	7	9	16	1.5	1.0						30	11	19	30	2.5	2.0				2	
14	STUDSTILL, Devin	7	5	8	13	0.0							19	33	18	51	1.0		1			1	
22	BILAL, Asmar	8	8	5	13	0.5							20	20	22	42	3.5	1.0					
42	OKWÁRA, Julian	8	7	4	11	2.5	1.5	1			1		19	9	6	15	2.5	1.5	1			1	
5A	KAREEM, Khalid	8	7	3	10	4.0	3.0		1	1			12	7	3	10	4.0	3.0		1	1		
45	JONES, Jonathan	8	6	3	9	1.0			1				8	6	3	9	1.0			1			
13	GENMARK-HEATH, J.	8	4	5	9	0.0							8	4	5	9	0.0						
18	PRIDE JR, Troy	7	6	2	8	0.0							15	16	4	20	0.0				1		
34	JONES JR, Tony	7	4	3	7	0.0							7	4	3	7	0.0						
95	TAGOVAILOA-AMOSA	8	3	4	7	2.0							8	3	4	7	2.0						
8	VAUGHN. Donte	6	4	2	6	0.0							16	17	11	28	0.0		1	6			ij
17	ROBERTSON, Isaiah	8	3	3	6	0.0							8	3	3	6	0.0						
41	HINISH, Kurt	7		5	5	0.5							7		5	5	0.5						ij
37	REGAN, Robert	6	3	2	5	0.0							6	3	2	5	0.0						
28	FERTITTA, Nicco	6	5		5	0.0							29	14	9	23	0.5			2		1	ij
19	YOON, Justin	8	3	1	4	0.0		·	·				33	4	1	5	0.0		·				
44	JONES, Jamir	8	1	2	3	0.0							18	8	3	11	0.0						ij
2	WILLIAMS, Dexter	5	1	2	3	0.0		·	·				24	3	4	7	0.0		·				
32	MORGAN, D.J.	2	2		2	0.0							2	2		2	0.0					·	ij
84	KMET, Cole	8	1	1	2	0.0	•	•	•	•	•	•	8	1	1	2	0.0	•	•	•	•	•	•
16	HOLMES, C.J.	4	•	2	2	0.0			•				4	•	2	2	0.0		•				
77	TIASSUM, Brandon	3	1	1	2	0.0	•	•	•	•	•	•	3	1	1	2	0.0	•	•	•	•	•	
82	WEISHAR, Nic	8	1		1	0.0					•		32	1	1	2	0.0						i
68	McGLINCHEY, Mike	8	1		1	0.0	•	•	•	•	•	•	46	1		1	0.0	•	•	•	•	•	1
83	CLAYPOOL, Chase	8	1		1	0.0		•		•	•	•	20	8	4	12	0.0			•	•	•	
72	HAINSEY, Robert	8	1		1	0.0	•	•	•	•	•	•	8	1		1	0.0	•	•	•	•	•	
54	SHANNON, John	8		1	1	0.0		•	•	•	•	•	8	'	1	1	0.0			•	•	•	
-	TEAM	4	1		1	0.0	•	•	•		•		U				0.0				•		•
80		8	1		1	0.0					•		36	2		2	0.0						
00	Total	8	309	272	581	50	19	8	33	10	8		50				0.0					•	•
	Opponents	8	304	284	588	45	12	4	25	3	3	1											
	Орропень	U	JU4	204	500	+0	12	+	20	J	J	- 1											



			Rushin	g		ı	Receivir	ng		Pas	sing			Kic	k Ret	urns		Pu	nt Ret	urns		tot
Date	Opponent	no.	yds	td	lg	no.	yds	td	lg	cmp-att-int	yds	td	lg	no.	yds	td	lg	no.	yds	td	lg	off
Sep 02	TEMPLE	44	422	5	66	17	184	2	34	17-30-1	184	2	34	2	48	0	30	1	0	0	0	606
Sep 09	GEORGIA	37	55	1	8	20	210	0	32	20-40-0	210	0	32	4	84	0	36	3	-3	0	1	265
Sep 16	at Boston College	51	515	7	65	11	96	0	33	11-27-1	96	0	33	0	0	0	0	4	5	0	4	611
Sep 23	at Michigan State	40	182	3	32	14	173	1	40	14-20-0	173	1	40	3	83	0	38	1	0	0	0	355
Sep 30	MIAMI (OHIO)	39	333	4	73	10	170	3	54	10-23-0	170	3	54	2	26	0	15	0	0	0	0	503
Oct 07	at North Carolina	57	341	3	73	17	146	1	23	17-31-2	146	1	23	3	63	0	26	4	44	0	23	487
Oct 21	USC	47	377	5	84	9	120	2	26	9-22-0	120	2	26	3	53	0	32	3	34	0	18	497
Oct 28	NC STATE	54	318	2	77	10	104	2	25	10-19-0	104	2	25	3	73	0	32	3	11	0	15	422
Notre Dan	ne	369	2543	30	84	108	1203	11	54	108-212-4	1203	11	54	20	430	0	38	19	91	0	23	3746
		272	933	1	52	171	1860	13	42	171-310-8	1860	13	42	38	900	0	58	17	157	1	28	2793

 $Games: 8 \bullet Avg/rush: 6.9 \bullet Avg/catch: 11.1 \bullet Pass effic: 111.96 \bullet KR avg: 21.5 \bullet PR avg: 4.8 \bullet All purpose avg/game: 557.0 \bullet Total offense avg/gm: 468.2$ 

			Ta	ckles		Sacks	Fun	nble	Pass I	Defens	е	blkd	PAT A	Attempt	s		off	
Date	Opponent	ua	а	total	tfl-yds	no-yds	ff	fr-yds	int-yds	qbh	brup	kick	kick	rush	rcv	saf	t/o	pts
Sep 02	TEMPLE	44	36	80	11.0-39	3.0-20	1	1-15	0-0	4	3	0	7-7	0	0	0	7	49
Sep 09	GEORGIA	40	34	74	6.0-17	2.0-8	0	1-0	1-0	5	2	0	1-1	0	0	0	7	19
Sep 16	at Boston College	44	48	92	5.0-12	1.0-6	2	1-0	2-0	3	3	0	7-7	0	0	0	21	49
Sep 23	at Michigan State	36	44	80	4.0-16	2.0-12	2	2-0	1-59	5	3	0	5-5	0	0	0	21	38
Sep 30	MIAMI (OHIO)	41	26	67	4.0-18	3.0-16	1	1-0	1-42	5	6	0	7-7	0	0	0	14	52
Oct 07	at North Carolina	34	22	56	5.0-25	2.0-19	1	2-16	1-5	11	7	0	4-4	0	0	1	3	33
Oct 21	USC	41	34	75	10.0-38	5.0-28	1	2-0	1-14	7	2	0	7-7	0	0	0	21	49
Oct 28	NC STATE	29	28	57	5.0-22	1.0-6	0	0-0	1-69	6	7	0	5-5	0	0	0	7	35
Notre D	ame	309	272	581	50.0-187	19.0-115	8	10-31	8-189	46	33	0	43-43	0	0	1	101	324
		304	284	588	45.0-139	12.0-65	3	3-0	4-63	33	24	1	13-13	0	1	0	10	129

					Pun		Field	Goals			Ki	ckoffs						
Date	Opponent	no.	yds	avg	long	blkd	tb	fc	50+	i20	md-att	long	blkd	no.	yds	avg	tb	ob
Sep 02	TEMPLE	2	104	52.0	54	0	0	0	2	0	0-2	0	0	8	505	63.1	2	0
Sep 09	GEORGIA	9	424	47.1	59	0	1	3	4	2	4-4	42	0	6	379	63.2	2	0
Sep 16	at Boston College	7	323	46.1	57	0	0	3	4	3	0-0	0	0	8	486	60.8	3	1
Sep 23	at Michigan State	4	153	38.2	56	0	1	2	1	3	1-1	46	0	7	441	63.0	2	1
Sep 30	MIAMI (OHIO)	4	132	33.0	43	0	0	2	0	0	1-2	43	0	9	545	60.6	2	0
Oct 07	at North Carolina	6	300	50.0	57	0	1	0	3	2	1-1	29	0	6	364	60.7	4	0
Oct 21	USC	6	250	41.7	50	0	0	0	1	2	0-0	0	0	8	511	63.9	2	0
Oct 28	NC STATE	7	242	34.6	47	1	1	2	0	1	0-0	0	0	6	359	59.8	0	1
Notre D	ame	45	1928	42.8	59	1	4	12	15	13	7-10	46	0	58	3590	61.9	17	3
		53	2261	42.7	60	0	5	17	13	22	8-11	41	0	31	1880	60.6	8	1



			Rushin	g		Receiving			Pas	sing			Kid	k Ret	urns		Pu	nt Ret	urns		tot	
Date	Opponent	no.	yds	td	lg	no.	yds	td	lg	cmp-att-int	yds	td	lg	no.	yds	td	lg	no.	yds	td	lg	off
Sep 02	TEMPLE	37	85	0	17	19	245	2	29	19-35-0	245	2	29	6	142	0	30	2	2	0	2	330
Sep 09	GEORGIA	43	185	1	40	16	141	1	31	16-29-1	141	1	31	4	111	0	38	3	21	0	28	326
Sep 16	at Boston College	44	185	0	29	24	215	2	22	24-41-2	215	2	22	4	80	0	30	2	19	0	13	400
Sep 23	at Michigan State	32	151	0	52	32	345	2	25	32-53-1	345	2	25	4	106	0	32	0	0	0	0	496
Sep 30	MIAMI (OHIO)	33	115	0	27	19	262	2	34	19-37-1	262	2	34	7	163	0	34	0	0	0	0	377
Oct 07	at North Carolina	28	86	0	16	19	179	1	25	19-42-1	179	1	25	2	36	0	24	4	45	0	20	265
Oct 21	USC	31	76	0	18	25	260	2	34	25-36-1	260	2	34	6	144	0	38	4	48	0	21	336
Oct 28	NC STATE	24	50	0	14	17	213	1	42	17-37-1	213	1	42	5	118	0	58	2	22	1	11	263
Opponent	ts	272	933	1	52	171	1860	13	42	171-310-8	1860	13	42	38	900	0	58	17	157	1	28	2793
		369	2543	30	84	108	1203	11	54	108-212-4	1203	11	54	20	430	0	38	19	91	0	23	3746

Games: 8 • Avg/rush: 3.4 • Avg/catch: 10.9 • Pass effic: 114.24 • KR avg: 23.7 • PR avg: 9.2 • All purpose avg/game: 489.1 • Total offense avg/gm: 349.1

			Ta	ckles		Sacks	Fur	nble	Pass I	Defens	е	blkd	PAT A	Attempt	s		off	
Date	Opponent	ua	а	total	tfl-yds	no-yds	ff	fr-yds	int-yds	qbh	brup	kick	kick	rush	rcv	saf	t/o	pts
Sep 02	TEMPLE	37	32	69	4.0-12	2.0-7	0	0-0	1-43	6	3	0	1-1	0	0	0	0	16
Sep 09	GEORGIA	42	34	76	9.0-33	3.0-24	3	2-0	0-0	7	3	0	2-2	0	0	0	0	20
Sep 16	at Boston College	38	40	78	2.0-7	0.0-0	0	1-0	1-18	3	3	0	2-2	0	0	0	3	20
Sep 23	at Michigan State	28	44	72	7.0-18	1.0-5	0	0-0	0-0	3	1	0	1-1	0	1	0	0	18
Sep 30	MIAMI (OHIO)	32	20	52	4.0-16	2.0-10	0	0-0	0-0	1	3	0	2-2	0	0	0	0	17
Oct 07	at North Carolina	49	46	95	5.0-12	1.0-2	0	0-0	2-2	8	5	0	1-1	0	0	0	7	10
Oct 21	USC	35	28	63	5.0-16	1.0-10	0	0-0	0-0	4	2	0	2-2	0	0	0	0	14
Oct 28	NC STATE	43	40	83	9.0-25	2.0-7	0	0-0	0-0	1	4	1	2-2	0	0	0	0	14
Oppone	nts	304	284	588	45.0-139	12.0-65	3	3-0	4-63	33	24	1	13-13	0	1	0	10	129
		309	272	581	50.0-187	19.0-115	8	10-31	8-189	46	33	0	43-43	0	0	1	101	324

					Pun	iting				Field	Goals			Ki	ckoffs			
Date	Opponent	no.	yds	avg	long	blkd	tb	fc	50+	i20	md-att	long	blkd	no.	yds	avg	tb	ob
Sep 02	TEMPLE	6	226	37.7	46	0	0	3	0	2	1-2	36	0	4	232	58.0	1	0
Sep 09	GEORGIA	8	352	44.0	56	0	0	4	1	4	2-3	30	0	5	313	62.6	1	0
Sep 16	at Boston College	8	307	38.4	51	0	0	3	1	7	2-2	41	0	5	325	65.0	5	0
Sep 23	at Michigan State	3	147	49.0	57	0	2	0	1	0	1-1	40	0	3	189	63.0	0	0
Sep 30	MIAMI (OHIO)	5	179	35.8	49	0	1	2	0	2	1-1	38	0	4	185	46.2	0	1
Oct 07	at North Carolina	9	436	48.4	60	0	1	1	6	3	1-1	34	0	4	270	67.5	1	0
Oct 21	USC	6	258	43.0	53	0	1	2	1	1	0-1	0	0	3	187	62.3	0	0
Oct 28	NC STATE	8	356	44.5	56	0	0	2	3	3	0-0	0	0	3	179	59.7	0	0
Oppone	nts	53	2261	42.7	60	0	5	17	13	22	8-11	41	0	31	1880	60.6	8	1
		45	1928	42.8	59	1	4	12	15	13	7-10	46	0	58	3590	61.9	17	3



			First I	Downs		Rushing	Passing		Total Offense	Return	Turn-
Opponent	Score	Total	Rush	Pass	Pen	Number-Yards	Comp-Att-Int	Yards	Plays-Yards	Yards	Overs
TEMPLE	49 - 16	26 / 18	16 / 4	7 / 13	3 / 1	44-422 / 37-85	17-30-1 / 19-35-0	184 / 245	74-606 / 72-330	63 / 187	1 / 1
GEORGIA	19 - 20	18 / 16	3 / 9	8 / 3	7 / 4	37-55 / 43-185	20-40-0 / 16-29-1	210 / 141	77-265 / 72-326	81 / 132	2 / 2
Boston College	49 - 20	19 / 22	14 / 10	5 / 12	0 / 0	51-515 / 44-185	11-27-1 / 24-41-2	96 / 215	78-611 / 85-400	5 / 117	2 / 3
Michigan State	38 - 18	21 / 26	7 / 6	10 / 17	4 / 3	40-182 / 32-151	14-20-0 / 32-53-1	173 / 345	60-355 / 85-496	142 / 106	0 / 3
MIAMI (OHIO)	52 - 17	21 / 19	10 / 6	7 / 11	4 / 2	39-333 / 33-115	10-23-0 / 19-37-1	170 / 262	62-503 / 70-377	68 / 163	0 / 2
North Carolina	33 - 10	27 / 13	16 / 6	9 / 6	2 / 1	57-341 / 28-86	17-31-2 / 19-42-1	146 / 179	88-487 / 70-265	128 / 83	2 / 3
USC	49 - 14	23 / 18	17 / 5	6 / 13	0 / 0	47-377 / 31-76	9-22-0 / 25-36-1	120 / 260	69-497 / 67-336	101 / 192	0 / 3
NC STATE	35 - 14	25 / 14	15 / 4	6 / 9	4 / 1	54-318 / 24-50	10-19-0 / 17-37-1	104 / 213	73-422 / 61-263	153 / 140	0 / 1
Totals	324 - 129	180 / 146	98 / 50	58 / 84	24 / 12	369-2543 / 272-933	108-212-4 / 171-310-8	1203 / 1860	581-3746 / 582-2793	741 / 1120	7 / 18

	3rd Down	4th Down	Time of	ТОР	Avg	Avg	Avg	Punting	Penalties	
Opponent	Conversions	Conversions	Possession	Margin	Yds/Rush	Yds/Pass	Yds/Play	Number-Avg	Number-Yards	Sacks
TEMPLE	6-13 / 5-17	1-2 / 0-2	26:11 / 33:49	-7:38	9.6 / 2.3	6.1 / 7.0	8.2 / 4.6	2-52.0 / 6-37.7	4-20 / 6-42	3 / 2
GEORGIA	3-17 / 4-17	1-1 / 0-0	27:18 / 32:42	-5:24	1.5 / 4.3	5.2 / 4.9	3.4 / 4.5	9-47.1 / 8-44.0	8-63 / 12-127	2 / 3
Boston College	9-18 / 4-17	0-1 / 1-2	29:35 / 30:25	-0:50	10.1 / 4.2	3.6 / 5.2	7.8 / 4.7	7-46.1 / 8-38.4	5-45 / 6-35	1 / 0
Michigan State	8-14 / 11-19	0-0 / 1-2	25:57 / 34:03	-8:06	4.6 / 4.7	8.6 / 6.5	5.9 / 5.8	4-38.2 / 3-49.0	6-65 / 9-97	2 / 1
MIAMI (OHIO)	5-13 / 6-15	2-2 / 0-2	24:27 / 35:33	-11:06	8.5 / 3.5	7.4 / 7.1	8.1 / 5.4	4-33.0 / 5-35.8	5-60 / 9-90	3 / 2
North Carolina	5-16 / 6-18	3-4 / 0-1	36:32 / 23:28	13:04	6.0 / 3.1	4.7 / 4.3	5.5 / 3.8	6-50.0 / 9-48.4	10-80 / 10-104	2 / 1
USC	7-13 / 4-13	0-0 / 1-2	28:24 / 31:36	-3:12	8.0 / 2.5	5.5 / 7.2	7.2 / 5.0	6-41.7 / 6-43.0	7-51 / 7-40	5 / 1
NC STATE	9-16 / 5-16	0-0 / 0-2	34:17 / 25:43	8:34	5.9 / 2.1	5.5 / 5.8	5.8 / 4.3	7-34.6 / 8-44.5	4-29 / 12-89	1 / 2
Totals	52-120 / 45-132	7-10 / 3-13	232:41 / 247:19	-14:38	6.9 / 3.4	5.7 / 6.0	6.4 / 4.8	45-42.8 / 53-42.7	49-413 / 71-624	19 / 12

Note: Game totals are displayed in the format TEAM/OPPONENT for each category



	NOTRE	DAME INDIVIDUAL GAME HIGHS
Rushes	27	ADAMS, Josh vs NC State (Oct 28, 2017)
Yards Rushing	229	ADAMS, Josh at Boston College (Sep 16, 2017)
TD Rushes	4	WIMBUSH, Brandon at Boston College (Sep 16, 2017)
Long Rush	84	ADAMS, Josh vs USC (Oct 21, 2017)
Pass attempts	40	WIMBUSH, Brandon vs Georgia (Sep 09, 2017)
Pass completions	20	WIMBUSH, Brandon vs Georgia (Sep 09, 2017)
Yards Passing	210	WIMBUSH, Brandon vs Georgia (Sep 09, 2017)
TD Passes	3	WIMBUSH, Brandon vs Miami (Ohio) (Sep 30, 2017)
Long Pass	54	WIMBUSH, Brandon vs Miami (Ohio) (Sep 30, 2017)
Receptions	6	ADAMS, Josh vs Georgia (Sep 09, 2017)
·	6	MACK, Alize at North Carolina (Oct 07, 2017)
Yards Receiving	80	ST. BROWN, E. vs Temple (Sep 02, 2017)
TD Receptions	1	ST. BROWN, E. vs Temple (Sep 02, 2017)
·	1	WEISHAR, Nic vs Temple (Sep 02, 2017)
	1	WILLIAMS, Dexter at Michigan State (Sep 23, 2017)
	1	ST. BROWN, E. vs Miami (Ohio) (Sep 30, 2017)
	1	BOYKIN, Miles vs Miami (Ohio) (Sep 30, 2017)
	1	CLAYPOOL, Chase vs Miami (Ohio) (Sep 30, 2017)
	1	SMITH, Cam at North Carolina (Oct 07, 2017)
	1	STEPHERSON, Kevin vs USC (Oct 21, 2017)
	1	ST. BROWN, E. vs USC (Oct 21, 2017)
	1	SMYTHE, Durham vs NC State (Oct 28, 2017)
	1	STEPHERSON, Kevin vs NC State (Oct 28, 2017)
Long Reception	54	BOYKIN, Miles vs Miami (Ohio) (Sep 30, 2017)
Field Goals	4	YOON, Justin vs Georgia (Sep 09, 2017)
Long Field Goal	46	YOON, Justin at Michigan State (Sep 23, 2017)
Punts	9	NEWSOME, Tyler vs Georgia (Sep 09, 2017)
Punting Avg	52.0	NEWSOME, Tyler vs Temple (Sep 02, 2017)
Long Punt	59	NEWSOME, Tyler vs Georgia (Sep 09, 2017)
Punts inside 20	3	NEWSOME, Tyler at Boston College (Sep 16, 2017)
	3	NEWSOME, Tyler at Michigan State (Sep 23, 2017)
Long Punt Return	23	FINKE, Chris at North Carolina (Oct 07, 2017)
Long Kickoff Return	38	SANDERS, C.J. at Michigan State (Sep 23, 2017)
Tackles	13	CONEY, Te'von at Boston College (Sep 16, 2017)
Sacks	2.0	KAREEM, Khalid vs USC (Oct 21, 2017)
Tackles For Loss	2.0	CONEY, Te'von vs USC (Oct 21, 2017)
	2.0	KAREEM, Khalid vs USC (Oct 21, 2017)
Interceptions	2	CRAWFORD, Shaun at Boston College (Sep 16, 2017)

	OPPO	NENT INDIVIDUAL GAME HIGHS
Rushes	22	Hilliman, J, at Boston College (Sep 16, 2017)
Yards Rushing	122	Hilliman, J, at Boston College (Sep 16, 2017)
TD Rushes	1	Sony Michel, vs Georgia (Sep 09, 2017)
Long Rush	52	Lewerke, Brian, at Michigan State (Sep 23, 2017)
Pass attempts	51	Lewerke, Brian, at Michigan State (Sep 23, 2017)
Pass completions	31	Lewerke, Brian, at Michigan State (Sep 23, 2017)
Yards Passing	340	Lewerke, Brian, at Michigan State (Sep 23, 2017)
TD Passes	2	MARCHI,Logan, vs Temple (Sep 02, 2017)
	2	Brown,A, at Boston College (Sep 16, 2017)
	2	Lewerke, Brian, at Michigan State (Sep 23, 2017)
	2	RAGLAND, Gus, vs Miami (Ohio) (Sep 30, 2017)
	2	Darnold, Sam, vs USC (Oct 21, 2017)
Long Pass	42	Finley, R., vs NC State (Oct 28, 2017)
Receptions	8	Burnett, Deonta, vs USC (Oct 21, 2017)
Yards Receiving	115	GARDNER, James, vs Miami (Ohio) (Sep 30, 2017)
TD Receptions	2	Callinan,C, at Boston College (Sep 16, 2017)
	2	GARDNER, James, vs Miami (Ohio) (Sep 30, 2017)
Long Reception	42	Louis, S., vs NC State (Oct 28, 2017)
Field Goals	2	R. Blankenship, vs Georgia (Sep 09, 2017)
	2	Lichtenberg,C, at Boston College (Sep 16, 2017)
Long Field Goal	41	Lichtenberg,C, at Boston College (Sep 16, 2017)
Punts	8	C. Nizialek, vs Georgia (Sep 09, 2017)
	8	Knoll,M, at Boston College (Sep 16, 2017)
	8	Cole, A.J., vs NC State (Oct 28, 2017)
Punting Avg	53.0	Sheldon, T, at North Carolina (Oct 07, 2017)
Long Punt	60	Lent, H, at North Carolina (Oct 07, 2017)
Punts inside 20	7	Knoll,M, at Boston College (Sep 16, 2017)
Long Punt Return	28	Mecole Hardman, vs Georgia (Sep 09, 2017)
Long Kickoff Return	58	Samuels, J., vs NC State (Oct 28, 2017)
Tackles	15	Collins, C, at North Carolina (Oct 07, 2017)
Sacks	1.0	RANDALL, Delvon, vs Temple (Sep 02, 2017)
	1.0	ROCHE, Quincy, vs Temple (Sep 02, 2017)
	1.0	Roquan Smith, vs Georgia (Sep 09, 2017)
	1.0	Lorenzo Carter, vs Georgia (Sep 09, 2017) Davin Bellamy, vs Georgia (Sep 09, 2017)
	1.0	Frey, Chris, at Michigan State (Sep 23, 2017)
	1.0	KOENIG, Brad, vs Miami (Ohio) (Sep 30, 2017)
	1.0	ALLEN, Ikeem, vs Miami (Ohio) (Sep 30, 2017)
	1.0	Carney, M, at North Carolina (Oct 07, 2017)
	1.0	Hawkins, Chris, vs USC (Oct 21, 2017)
	1.0	Chubb, B., vs NC State (Oct 28, 2017)
	1.0	Street, K., vs NC State (Oct 28, 2017)
Tackles For Loss	3.0	Chubb, B., vs NC State (Oct 28, 2017)
Interceptions	2	Dorn, M, at North Carolina (Oct 07, 2017)
merceptions	2	Dom, m, at North Carolina (Oct 07, 2017)

	NOTRE DAM	NE TEAM GAME HIGHS
Rushes	57	at North Carolina (Oct 07, 2017)
Yards Rushing	515	at Boston College (Sep 16, 2017)
Yards Per Rush	10.1	at Boston College (Sep 16, 2017)
TD Rushes	7	at Boston College (Sep 16, 2017)
Pass attempts	40	vs Georgia (Sep 09, 2017)
Pass completions	20	vs Georgia (Sep 09, 2017)
Yards Passing	210	vs Georgia (Sep 09, 2017)
Yards Per Pass	8.6	at Michigan State (Sep 23, 2017)
TD Passes	3	vs Miami (Ohio) (Sep 30, 2017)
Total Plays	88	at North Carolina (Oct 07, 2017)
Total Offense	611	at Boston College (Sep 16, 2017)
Yards Per Play	8.2	vs Temple (Sep 02, 2017)
Points	52	vs Miami (Ohio) (Sep 30, 2017)
Sacks By	5	vs USC (Oct 21, 2017)
First Downs	27	at North Carolina (Oct 07, 2017)
Penalties	10	at North Carolina (Oct 07, 2017)
Penalty Yards	80	at North Carolina (Oct 07, 2017)
Turnovers	2	vs Georgia (Sep 09, 2017)
	2	at Boston College (Sep 16, 2017)
	2	at North Carolina (Oct 07, 2017)
Interceptions By	2	at Boston College (Sep 16, 2017)
Punts	9	vs Georgia (Sep 09, 2017)
Punting Avg	52.0	vs Temple (Sep 02, 2017)
Long Punt	59	vs Georgia (Sep 09, 2017)
Punts inside 20	3	at Boston College (Sep 16, 2017)
	3	at Michigan State (Sep 23, 2017)
Long Punt Return	23	at North Carolina (Oct 07, 2017)

	OPPON	ENT TEAM GAME HIGHS
Rushes	44	at Boston College (Sep 16, 2017)
Yards Rushing	185	vs Georgia (Sep 09, 2017)
	185	at Boston College (Sep 16, 2017)
Yards Per Rush	4.7	at Michigan State (Sep 23, 2017)
TD Rushes	1	vs Georgia (Sep 09, 2017)
Pass attempts	53	at Michigan State (Sep 23, 2017)
Pass completions	32	at Michigan State (Sep 23, 2017)
Yards Passing	345	at Michigan State (Sep 23, 2017)
Yards Per Pass	7.2	vs USC (Oct 21, 2017)
TD Passes	2	vs Temple (Sep 02, 2017)
	2	at Boston College (Sep 16, 2017)
	2	at Michigan State (Sep 23, 2017)
	2	vs Miami (Ohio) (Sep 30, 2017)
	2	vs USC (Oct 21, 2017)
Total Plays	85	at Boston College (Sep 16, 2017)
	85	at Michigan State (Sep 23, 2017)
Total Offense	496	at Michigan State (Sep 23, 2017)
Yards Per Play	5.8	at Michigan State (Sep 23, 2017)
Points	20	vs Georgia (Sep 09, 2017)
	20	at Boston College (Sep 16, 2017)
Sacks By	3	vs Georgia (Sep 09, 2017)
First Downs	26	at Michigan State (Sep 23, 2017)
Penalties	12	vs Georgia (Sep 09, 2017)
	12	vs NC State (Oct 28, 2017)
Penalty Yards	127	vs Georgia (Sep 09, 2017)
Turnovers	3	at Boston College (Sep 16, 2017)
	3	at Michigan State (Sep 23, 2017)
	3	at North Carolina (Oct 07, 2017)
	3	vs USC (Oct 21, 2017)
Interceptions By	2	at North Carolina (Oct 07, 2017)
Punts	9	at North Carolina (Oct 07, 2017)
Punting Avg	49.0	at Michigan State (Sep 23, 2017)
Long Punt	60	at North Carolina (Oct 07, 2017)
Punts inside 20	7	at Boston College (Sep 16, 2017)
Long Punt Return	28	vs Georgia (Sep 09, 2017)

¶ /NDFootball 

@ @NDFootball 

♣ @NDFBRecruiting **UND**.COM **y** @NDFootball



### **3rd-Down Conversions**

Date	Opponent		Score	Overa	all	1st Q	tr	2nd C	Qtr	3rd (	Qtr	4th C	(tr	Overtime	<u> </u>
Sep 02, 2017	TEMPLE	W	49-16	6-13	46.2	1-2	50.0	2-4	50.0	2-4	50.0	1-3	33.3		
Sep 09, 2017	GEORGIA	L	19-20	3-17	17.6	0-4	0.0	0-4	0.0	1-4	25.0	2-5	40.0		
Sep 16, 2017	at Boston College	W	49-20	9-18	50.0	1-4	25.0	2-5	40.0	4-5	80.0	2-4	50.0		
Sep 23, 2017	at Michigan State	W	38-18	8-14	57.1	1-2	50.0	4-6	66.7	1-2	50.0	2-4	50.0		
Sep 30, 2017	MIAMI (OHIO)	W	52-17	5-13	38.5	2-4	50.0	1-3	33.3	0-2	0.0	2-4	50.0		
Oct 07, 2017	at North Carolina	W	33-10	5-16	31.2	2-6	33.3	1-4	25.0	1-3	33.3	1-3	33.3		
Oct 21, 2017	USC	W	49-14	7-13	53.8	0-2	0.0	5-7	71.4	1-1	100.0	1-3	33.3		
Oct 28, 2017	NC STATE	W	35-14	9-16	56.2	0-3	0.0	5-6	83.3	0-1	0.0	4-6	66.7		
	Notre Dame			52-120	43.3	7-27	25.9	20-39	51.3	10-22	45.5	15-32	46.9	0-0	0.0
	Opponents			45-132	34.1	10-30	33.3	15-35	42.9	10-35	28.6	10-32	31.2	0-0	0.0

### 4th-Down Conversions

Date	Opponent		Score	Over	all	1st (	Qtr	2nd	Qtr	3rd	Qtr	4th C	Qtr	Overtin	ne
Sep 02, 2017	TEMPLE	W	49-16	1-2	50.0	0-0	0.0	0-0	0.0	0-0	0.0	1-2	50.0		
Sep 09, 2017	GEORGIA	L	19-20	1-1	100.0	0-0	0.0	0-0	0.0	1-1	100.0	0-0	0.0		
Sep 16, 2017	at Boston College	W	49-20	0-1	0.0	0-0	0.0	0-1	0.0	0-0	0.0	0-0	0.0		
Sep 23, 2017	at Michigan State	W	38-18	0-0	0.0	0-0	0.0	0-0	0.0	0-0	0.0	0-0	0.0		
Sep 30, 2017	MIAMI (OHIO)	W	52-17	2-2	100.0	1-1	100.0	1-1	100.0	0-0	0.0	0-0	0.0		
Oct 07, 2017	at North Carolina	W	33-10	3-4	75.0	1-2	50.0	0-0	0.0	0-0	0.0	2-2	100.0		
Oct 21, 2017	USC	W	49-14	0-0	0.0	0-0	0.0	0-0	0.0	0-0	0.0	0-0	0.0		
Oct 28, 2017	NC STATE	W	35-14	0-0	0.0	0-0	0.0	0-0	0.0	0-0	0.0	0-0	0.0		
	Notre Dame			7-10	70.0	2-3	66.7	1-2	50.0	1-1	100.0	3-4	75.0	0-0	0.0
	Opponents			3-13	23.1	0-0	0.0	0-1	0.0	1-5	20.0	2-7	28.6	0-0	0.0

#### Time of Possession

Date	Opponent		Score	Overall	1st Qtr	2nd Qtr	3rd Qtr	4th Qtr	Overtime
Sep 02, 2017	TEMPLE	W	49-16	26:11	5:39	7:09	7:34	5:49	
Sep 09, 2017	GEORGIA	L	19-20	27:18	7:52	6:29	5:39	7:18	
Sep 16, 2017	at Boston College	W	49-20	29:35	6:30	7:17	7:56	7:52	
Sep 23, 2017	at Michigan State	W	38-18	25:57	5:27	7:13	6:31	6:46	
Sep 30, 2017	MIAMI (OHIO)	W	52-17	24:27	6:36	7:02	3:34	7:15	
Oct 07, 2017	at North Carolina	W	33-10	36:32	11:37	6:30	6:09	12:16	
Oct 21, 2017	USC	W	49-14	28:24	7:42	9:12	4:13	7:17	
Oct 28, 2017	NC STATE	W	35-14	34:17	6:54	9:44	4:50	12:49	
	Notre Dame		Total	232:41	58:17	60:36	46:26	67:22	0:00
			Avg.	29:05	7:17	7:34	5:48	8:25	0:00
	Opponents		Total	247:19	61:43	59:24	73:34	52:38	0:00
			Avg.	30:54	7:42	7:25	9:11	6:34	0:00

f /NDFootball @@NDFootball UND.COM **y** @NDFootball @NDFBRecruiting



### Notre Dame Inside Opponent Red-Zone

				Times	Times	Total		Rush	Pass	FGs		Failed	to sco	re inside	RZ	
Date	Opponent		Score	In RZ	Scored	Pts	TDs	TDs	TDs	Made	FGA	Down	Int	Fumb	Half	Game
Sep 02, 2017	TEMPLE	W	49-16	6	6	42	6	4	2	0	0	0	0	0	0	0
Sep 09, 2017	GEORGIA	L	19-20	3	3	13	1	1	0	2	0	0	0	0	0	0
Sep 16, 2017	at Boston College	W	49-20	6	6	42	6	6	0	0	0	0	0	0	0	0
Sep 23, 2017	at Michigan State	W	38-18	4	4	28	4	3	1	0	0	0	0	0	0	0
Sep 30, 2017	MIAMI (OHIO)	W	52-17	3	3	21	3	1	2	0	0	0	0	0	0	0
Oct 07, 2017	at North Carolina	W	33-10	4	2	10	1	0	1	1	0	0	1	0	1	0
Oct 21, 2017	USC	W	49-14	4	4	28	4	4	0	0	0	0	0	0	0	0
Oct 28, 2017	NC STATE	W	35-14	3	2	14	2	1	1	0	0	0	0	0	1	0
	Totals			33	30	198	27	20	7	3	0	0	1	0	2	0
	30 of 33 (90.9%)															

### Opponents Inside Notre Dame Red-Zone

				Times	Times	Total		Rush	Pass	FGs		Failed	to sco	re inside	RZ	
Date	Opponent		Score	In RZ	Scored	Pts	TDs	TDs	TDs	Made	FGA	Down	Int	Fumb	Half	Game
Sep 02, 2017	TEMPLE	W	49-16	4	3	16	2	0	2	1	1	0	0	0	0	0
Sep 09, 2017	GEORGIA	L	19-20	4	4	20	2	1	1	2	0	0	0	0	0	0
Sep 16, 2017	at Boston College	W	49-20	3	3	13	1	0	1	2	0	0	0	0	0	0
Sep 23, 2017	at Michigan State	W	38-18	5	2	10	1	0	1	1	0	1	0	1	1	0
Sep 30, 2017	MIAMI (OHIO)	W	52-17	2	2	10	1	0	1	1	0	0	0	0	0	0
Oct 07, 2017	at North Carolina	W	33-10	2	1	3	0	0	0	1	0	0	0	1	0	0
Oct 21, 2017	USC	W	49-14	3	2	14	2	0	2	0	1	0	0	0	0	0
Oct 28, 2017	NC STATE	W	35-14	2	1	7	1	0	1	0	0	1	0	0	0	0
	Totals			25	18	93	10	1	9	8	2	2	0	2	1	0
	18 of 25 (72 0%)									•						

f /NDFootball @@NDFootball UND.COM **y** @NDFootball @NDFBRecruiting



##	PLAYER	GP-GS	TEM	UGA	ВС	MSU	MIAMI	NC	USC	NCST
33	ADAMS, Josh	8/8	START	START	START	START	START	START	START	START
31	AGORO	2/-					XXX		XXX	
43	BALL	1/-					XXX			
71	BARS	8/7	START	START	START	START	START	START	START	XXX
22	BILAL	8/-	XXX	XXX	XXX	XXX	XXX	XXX	XXX	XXX
70	BIVIN	8/-	XXX	XXX	XXX	XXX	XXX	XXX	XXX	XXX
55	BONNER	8/8	START	START	START	START	START	START	START	START
12	BOOK	6/1		XXX	XXX	XXX	XXX	START	XXX	
81	BOYKIN CT DDOWN	7/- 8/8	START	XXX	XXX	XXX	XXX START	XXX	XXX START	XXX START
6 63	ST. BROWN BUSH	1/-		START	START	START		START	XXX	
67	BYRNE	3/-				XXX	XXX		XXX	
11	CANTEEN	3/1	XXX	START	XXX					
9A	CENTLIVRE	2/-					XXX		XXX	
83	CLAYPOOL	8/5	XXX	XXX	START	START	START	START	START	XXX
24	COLEMAN	8/8	START	START	START	START	START	START	START	START
4	CONEY	8/3	XXX	XXX	XXX	XXX	XXX	START	START	START
20	CRAWFORD	8/-	XXX	XXX	XXX	XXX	XXX	XXX	XXX	XXX
97	DEW-TREADWAY	5/-			XXX	XXX	XXX	XXX	XXX	
39	DOERER	2/-			XXX		XXX			
74	EICHENBERG	5/-			XXX	XXX	XXX	XXX	XXX	
21	ELLIOTT	8/8	START	START	START	START	START	START	START	START
5B	FEIST	1/-					XXX			
28	FERTITTA	6/-			XXX	XXX	XXX	XXX	XXX	XXX
10	FINKE	8/- 8/-	XXX	XXX	XXX	XXX	XXX	XXX	XXX	XXX
13 72	GENMARK-HEATH HAINSEY	6/- 8/1	XXX	XXX	XXX	XXX	XXX	XXX	XXX	START
9	HAYES, Daelin	8/8	START	START	START	START	START	START	START	START
93	HAYES, Jay	8/8	START	START	START	START	START	START	START	START
41	HINISH	7/-	XXX	XXX	XXX	XXX	XXX	XXX	XXX	
16	HOLMES, C.J.	4/-			XXX			XXX	XXX	XXX
44	JONES, Jamir	8/-	XXX	XXX	XXX	XXX	XXX	XXX	XXX	XXX
45	JONES, Jonathan	8/-	XXX	XXX	XXX	XXX	XXX	XXX	XXX	XXX
34	JONES, T.	7/-	XXX	XXX	XXX		XXX	XXX	XXX	XXX
5A	KAREEM	8/-	XXX	XXX	XXX	XXX	XXX	XXX	XXX	XXX
64	KILANDER	1/-					XXX			
84	KMET	8/-	XXX	XXX	XXX	XXX	XXX	XXX	XXX	XXX
78	KRAEMER	8/8	START	START	START	START	START	START	START	START
27	LOVE	8/8	START	START	START	START	START	START	START	START
86	MACK, Alize	8/5	START	XXX	START	XXX	XXX	START	START	START
48	MARTINI	7/5	START	START	START	START	START	XXX		XXX
68	McGLINCHEY	8/8	START	START	START	START	START	START	START	START
38 32	McINTOSH MORGAN D I	6/- 2/-			XXX	XXX	XXX	XXX	XXX	XXX
5	MORGAN, D.J. MORGAN, Nyles	8/8	START	START	START	START	START	START	START	START
53	MUSTIPHER	8/8	START	START	START	START	START	START	START	START
56	NELSON	8/8	START	START	START	START	START	START	START	START
85	NEWSOME	8/-	XXX	XXX	XXX	XXX	XXX	XXX	XXX	XXX
91	OGUNDEJI	5/-	XXX		XXX	XXX	XXX		XXX	
42	OKWARA, J.	8/-	XXX	XXX	XXX	XXX	XXX	XXX	XXX	XXX
62	PLANTZ, Logan	2/-					XXX		XXX	
18	PRIDE	7/- 6/-	XXX	 VVV	XXX	XXX	XXX	XXX	XXX	XXX
37 4B	REGAN RINEY	1/-	XXX	XXX		•••	XXX	XXX	XXX	XXX
17	ROBERTSON, I.	8/-	XXX	XXX	XXX	XXX	XXX	XXX	XXX	XXX
57	RUHLAND	5/-			XXX	XXX	XXX	XXX	XXX	
3	SANDERS	8/-	XXX	XXX	XXX	XXX	XXX	XXX	XXX	XXX
54	SHANNON	8/-	XXX	XXX	XXX	XXX	XXX	XXX	XXX	XXX
15	SMITH, Cam	6/4	START	START		START	START	XXX	XXX	
80	SMYTHE	8/8	START	START	START	START	START	START	START	START
29 14	STEPHERSON STUDSTILL	4/1 7/-	XXX	XXX	XXX	XXX	XXX	XXX	XXX	START
95	TAGOVAILOA-AMOS	8/-	XXX	XXX	XXX	XXX	XXX	XXX	XXX	XXX
77	TIASSUM	3/-	XXX			XXX	XXX			
99	TILLERY	8/8	START	START	START	START	START	START	START	START
23	TRANQUILL	8/8	START	START	START	START	START	START	START	START
98	TRUMBETTI	8/-	XXX	XXX	XXX	XXX	XXX	XXX	XXX	XXX
4A	VANGORDER	8/- 6/-	XXX	XXX	XXX	XXX	XXX	XXX	XXX	XXX
8 7A	VAUGHN WATKINS	8/8	START	START	XXX START	XXX START	XXX START	XXX START	XXX START	 START
26	WEBSTER	8/-	XXX	XXX	XXX	XXX	XXX	XXX	XXX	XXX
82	WEISHAR	8/-	XXX	XXX	XXX	XXX	XXX	XXX	XXX	XXX
2	WILLIAMS	5/-	XXX	XXX	XXX	XXX				XXX
7	WIMBUSH	7/7	START	START	START	START	START		START	START
89	WRIGHT	7/-	XXX	XXX	XXX	XXX	XXX		XXX	XXX
19 87	YOON YOUNG, Michael	8/- 8/-	XXX	XXX	XXX	XXX	XXX	XXX	XXX	XXX
U/	I COING, IVIICITAEI	0/-	$\wedge \wedge \wedge$	$\wedge \wedge \wedge$	^^^	^^^	^^^	$\wedge \wedge \wedge$	^^^	^^^



# M GAME-BY-GAME ALL-PURPOSE YARDS

ALL-PURPOSE YARDS	Total	TEM	UGA	ВС	MSU	MIAMI	NC	USC	NCST
ADAMS, Josh	1251	161	113	238	56	159	133	191	200
WIMBUSH	529	106	1	207	52	36	DNP	106	21
SANDERS	374	48	84	-	65	15	63	42	57
McINTOSH	301	DNP	DNP	24	35	42	126	11	63
WILLIAMS	255	124	-	50	48	DNP	DNP	DNP	33
ST. BROWN	253	80	16	3	61	42	9	29	13
SMYTHE	182	34	-	33	21	-	22	20	52
FINKE	175	-	33	5	-	48	44	34	11
CLAYPOOL	172	16	-	8	54	28	36	13	17
JONES, T.	164	19	8	5	DNP	48	31	37	16
MACK, Alize	154	17	41	43	15	-	38	-	-
LOVE	128	-	-	-	59	-	-	-	69
STEPHERSON	114	DNP	DNP	DNP	DNP	-3	-	93	24
BOOK	96	DNP	2	-	1	37	45	11	DNP
BOYKIN	84	DNP	-	-	12	54	18	-	-
SMITH, Cam	65	22	44	DNP	-	-	-1	-	DNP
MARTINI	42	-	-	-	-	42	-	DNP	-
YOUNG, Michael	34	-	4	-	18	12	-	-	-
HOLMES, C.J.	32	DNP	DNP	-	DNP	DNP	32	-	-
WEISHAR	20	20	-	-	-	-	-	-	-
WATKINS	14	-	-	-	-	-	-	14	-
KMET	11	-	-	-	-	11	-	-	-
CANTEEN	7	7	-	-	DNP	DNP	DNP	DNP	DNP
OKWARA, J.	5	-	-	-	-	-	5	-	-
TEAM	-6	-	-	-	-	-	-2	-3	-1



#7 WIMBUSH	Comp	Att	Int	Pct	Yards	TD	Long	Sacked	Effic
Temple	17	30	1	56.7	184	2	34	2-7	123.52
Georgia	20	40	0	50.0	210	0	32	3-24	94.10
Boston College	11	24	1	45.8	96	0	33	0-0	71.10
Michigan State	14	20	0	70.0	173	1	40	1-5	159.16
Miami (Ohio)	7	18	0	38.9	119	3	54	2-10	149.42
USC	9	19	0	47.4	120	2	26	1-10	135.16
NC State	10	19	0	52.6	104	2	25	2-7	133.35
TOTALS	88	170	2	51.8	1006	10	54	11-63	118.53
#12 BOOK	Comp	Att	Int	Pct	Yards	TD	Long	Sacked	Effic
#12 BOOK Boston College	<b>Comp</b> 0	<b>Att</b> 3	<b>Int</b> 0	<b>Pct</b> 0.0	<b>Yards</b> 0	<b>TD</b>	<b>Long</b> 0	<b>Sacked</b> 0-0	0.00
Boston College	0	3	0	0.0	0	0	0	0-0	0.00
Boston College Miami (Ohio)	0	3 5	0 0	0.0 60.0	0 51	0	0 48	0-0 0-0	0.00 145.68
Boston College Miami (Ohio) North Carolina	0 3 17	3 5 31	0 0 2	0.0 60.0 54.8	0 51 146	0 0 1	0 48 23	0-0 0-0 1-2	0.00 145.68 92.14
Boston College Miami (Ohio) North Carolina USC	0 3 17 0	3 5 31 2	0 0 2 0	0.0 60.0 54.8 0.0	0 51 146 0	0 0 1 0 1	0 48 23 0	0-0 0-0 1-2 0-0	0.00 145.68 92.14 0.00
Boston College Miami (Ohio) North Carolina USC TOTALS	0 3 17 0 20	3 5 31 2 41	0 0 2 0 2	0.0 60.0 54.8 0.0 48.8	0 51 146 0 197	0 0 1 0 1	0 48 23 0 48	0-0 0-0 1-2 0-0 1-2	0.00 145.68 92.14 0.00 87.43



RUSHING	No-Yds/TD	TEM	UGA	ВС	MSU	MIAMI	NC	USC	NCST
ADAMS, Josh	132-1169/9	19-161/2	19-53/0	18-229/0	9-56/0	8-159/2	13-118/1	19-191/3	27-202/
WIMBUSH	89-529/11	12-106/1	16-1/1	21-207/4	8-52/1	11-36/1	DNP	14-106/2	7-21/1
McINTOSH	55-304/4	DNP	DNP	4-24/0	12-35/1	12-47/1	12-124/2	4-11/0	11-63/0
WILLIAMS	28-247/4	6-124/1	-	6-50/2	8-40/1	DNP	DNP	DNP	8-33/0
JONES, T.	27-139/2	6-19/1	11/0	2-5/1	DNP	4-48/0	9-31/0	5-37/0	-
BOOK	19-96/0	DNP	1-2/0	-	1-1/0	3-37/0	12-45/0	2-11/0	DNP
HOLMES, C.J.	8-32/0	DNP	DNP	-	DNP	DNP	8-32/0	-	-
STEPHERSON	2-24/0	DNP	DNP	DNP	DNP	-	-	2-24/0	-
YOUNG, Michael	1-6/0	-	-	-	-	1-6/0	-	-	-
SMITH, Cam	2-5/0	1-12/0	-	DNP	-	-	17/0	-	DNP
SANDERS	1-0/0	-	-	-	1-0/0	-	-	-	-
CLAYPOOL	12/0	-	-	-	12/0	-	-	-	-
TEAM	46/0	DNP	DNP	DNP	-	DNP	22/0	13/0	11/0
RECEIVING	No-Yds/TD	TEM	UGA	ВС	MSU	MIAMI	NC	USC	NCST
ST. BROWN	20-253/3	4-80/1	2-16/0	1-3/0	4-61/0	3-42/1	1-9/0	3-29/1	2-13/0
SMYTHE	10-182/1	2-34/0	-	1-33/0	1-21/0	-	2-22/0	1-20/0	3-52/1
CLAYPOOL	15-174/1	1-16/0	-	2-8/0	4-56/0	2-28/1	3-36/0	1-13/0	2-17/0
MACK, Alize	17-154/0	2-17/0	2-41/0	5-43/0	2-15/0	-	6-38/0	-	-
BOYKIN	4-84/1	DNP	-	-	1-12/0	1-54/1	2-18/0	-	-
FINKE	5-84/0	-	3-36/0	-	-	1-48/0	-	1-0/0	-
ADAMS, Josh	10-82/0	-	6-60/0	2-9/0	-	-	1-15/0	-	12/0
STEPHERSON	6-79/2	DNP	DNP	DNP	DNP	13/0	-	3-58/1	2-24/1
SMITH, Cam	8-60/1	3-10/0	4-44/0	DNP	-	-	1-6/1	-	DNP
WEISHAR	3-20/1	3-20/1	-	-	-	-	-	-	-
YOUNG, Michael	2-10/0	-	1-4/0	-	-	1-6/0	-	-	-
JONES, T.	3-9/0	1-0/0	2-9/0	-	DNP	-	-	-	-
WILLIAMS	1-8/1	-	-	-	1-8/1	DNP	DNP	DNP	-
CANTEEN	1-7/0	1-7/0	-	-	DNP	DNP	DNP	DNP	DNP
CANDEDO	4 0/0				4 0/0				

### **GAME-BY-GAME RETURNS**

1-0/0

2--3/0

DNP

DNP

SANDERS

McINTOSH

PUNT RETURNS	No-Yds	TEM	UGA	ВС	MSU	MIAMI	NC	USC	NCST
FINKE	19-91	1-0	33	4-5	1-0	-	4-44	3-34	3-11
KICK RETURNS	No-Yds	TEM	UGA	ВС	MSU	MIAMI	NC	USC	NCST
SANDERS	16-374	2-48	4-84	-	2-65	1-15	3-63	2-42	2-57
YOUNG, Michael	1-18	-	-	-	1-18	-	-	-	-
JONES, T.	1-16	-	-	-	DNP	-	-	-	1-16
STEPHERSON	1-11	DNP	DNP	DNP	DNP	-	-	1-11	-
KMET	1-11	-	-	-	-	1-11	-	-	-
INT. RETURNS	No-Yds	TEM	UGA	ВС	MSU	MIAMI	NC	USC	NCST
ODAMEODD	0.0	_	_	0.0	_			_	_

1-0/0

1--5/0

1-2/0

INT. RETURNS	No-Yds	TEM	UGA	ВС	MSU	MIAMI	NC	USC	NCST
CRAWFORD	2-0	-	-	2-0	-	-	-	-	-
LOVE	2-128	-	-	-	1-59	-	-	-	1-69
WATKINS	1-14	-	-	-	-	-	-	1-14	-
MARTINI	1-42	-	-	-	-	1-42	-	DNP	-
OKWARA, J.	1-5	-	-	-	-	-	1-5	-	-
TRANQUILL	1-0	-	1-0	-	-	-	-	-	-

FUMBLE RETURNS	No-Yds	TEM	UGA	ВС	MSU	MIAMI	NC	USC	NCST
KAREEM	1-16	-	-	-	-	-	1-16	-	-
TRANQUILL	1-15	1-15	-	-	-	-	-	-	-

**y** @NDFootball f /NDFootball @ @NDFootball @NDFBRecruiting **UND**.COM



Total Tackles	UA-A	Total	TEM	UGA	BC	MSU	MIAMI	NC	USC	NCST
CONEY	28-34	62	3-3	4-2	5-8	3-4	3-1	1-5	4-7	5-4
MORGAN, Nyles	21-36	57	4-4	3-4	2-8	2-7	3-4	2-1	3-4	2-4
TRANQUILL	25-23	48	1-3	1-4	4-1	3-3	2-5	6-1	5-2	3-4
MARTINI	22-18	40	1-5	4-2	4-6	5-2	2-3	5-0	DNP	1-0
TILLERY	13-22	35	3-1	1-4	4-3	0-3	1-2	2-3	1-3	1-3
LOVE	20-10	30	4-0	4-2	1-0	2-4	3-1	3-3	1-0	2-0
COLEMAN	18-8	26	4-1	3-1	3-2	1-0	2-1	1-2	2-1	2-0
HAYES, Daelin	14-10	24	3-1	1-0	1-4	0-1	1-0	1-1	5-0	2-3
WATKINS	19-5	24	1-0	5-2	4-1	1-2	1-0	1-0	4-0	2-0
ELLIOTT	14-9	23	2-1	0-1	2-1	3-1	3-2	2-2	1-0	1-1
TRUMBETTI	8-12	20	1-1	2-3	2-1	2-2	1-1		0-2	0-2
CRAWFORD	11-7	18	1-0	-	0-2	1-3	1-1	5-0	1-1	2-0
HAYES, Jay	8-10	18	1-4	5-2	-	1-1	0-1	0-1	1-1	
BONNER	7-9	16	2-2	2-2	1-1	0-3	1-1	1-0	-	-
BILAL	8-5	13	2-0		2-2	1-1	2-0	1-1	0-1	-
STUDSTILL	5-8	13	0-4	2-1	2-2	-	DNP	0-1	1-0	-
OKWARA, J.	7-4	11	1-0		2-1	0-1		2-0	1-1	1-1
KAREEM	7-3	10	1-0	_	1-1	0-1	2-0	-	2-0	1-1
GENMARK-HEATH	4-5	9	1-0	1-1	1-1	1-2	0-1	-		
JONES, Jonathan	6-3	9	-	· · ·	0-1		4-0	_	2-1	0-1
PRIDE	6-2	8	1-0	DNP	-	2-0	-	_	3-1	0-1
TAGOVAILOA-AMOS	3-4	7	2-1	0-1	-	1-1	-	-	-	0-1
JONES, T.	4-3	7	2-1	1-1	-	DNP	-	-	0-1	1-0
ROBERTSON, I.	3-3	6	0-1	-	0-1	1-1	1-0	-	1-0	-
VAUGHN	4-2	6	1-0	DNP	-	3-0	0-1	-	0-1	DNP
REGAN	3-2	5	-	-	DNP	DNP	1-1	_	1-1	1-0
FERTITTA	5-0	5	DNP	DNP	1-0	-	2-0	_		2-0
HINISH	0-5	5	0-1	0-1	-	_		_	0-3	DNP
YOON	3-1	4	-	-	0-1	1-0	1-0	-	1-0	-
JONES, Jamir	1-2	3	-	-	-	0-1	-	-	1-1	_
WILLIAMS	1-2	3	0-1	1-0	_	-	DNP	DNP	DNP	0-1
KMET	1-1	2	-	-	-	-	1-0	-	0-1	-
MORGAN, D.J.	2-0	2	DNP	DNP	-	DNP	2-0	DNP	DNP	DNP
HOLMES, C.J.	0-2	2	DNP	DNP	-	DNP	DNP	0-1	-	0-1
TIASSUM	1-1	2	0-1	DNP	DNP	-	1-0	DNP	DNP	DNP
SHANNON	0-1	1	-	-	-	-	-	-	0-1	-
SMYTHE	1-0	i	_	_	1-0	_	_	-	-	_
WEISHAR	1-0	i	-	-	-	_	-	1-0	_	-
McGLINCHEY	1-0	i	-	-	1-0	-	-	-	-	-
CLAYPOOL	1-0	1	1-0	-	-	_	-	-	_	-
WIMBUSH	1-0	i	1-0	-	-	1-0	-	DNP	-	-
HAINSEY	1-0	1	1-0	-	-	1-0		- DIVI	-	-
TEAM	1-0	1	-	-	-	1-0	-	-	-	-
	1-0	ı	-	-	-	1-0	-	-	-	-

## **GAME-BY-GAME TACKLES FOR LOSS**

TACKLES FOR LOSS	UA-A	Total	TEM	UGA	ВС	MSU	MIAMI	NC	USC	NCST
TRANQUILL	4-5	6.5	1.0-1	1.5-5	1.0-1	1.0-10	-	-	1.0-3	1.0-5
CONEY	2-7	5.5	1.5-11	-	-	0.5-1	-	0.5-1	2.0-8	1.0-2
HAYES, Daelin	5-1	5.5	1.0-6	-	0.5-1	-	1.0-2	1.0-11	1.0-1	1.0-3
MORGAN, Nyles	3-4	5.0	1.0-1	1.5-3	0.5-1	0.5-1	-	1.0-3	0.5-1	-
TILLERY	2-6	5.0	-	0.5-1	1.0-6	0.5-1	1.5-6	1.0-1	0.5-2	-
KAREEM	4-0	4.0	1.0-2	-	-	-	1.0-8	-	2.0-17	-
TRUMBETTI	2-3	3.5	1.5-6	0.5-1	-	1.0-2	-	-	-	0.5-3
HAYES, Jay	1-3	2.5	1.0-2	-	-	-	-	0.5-1	1.0-4	-
OKWARA, J.	2-1	2.5	1.0-4	-	1.0-2	0.5-1	-	-	-	-
MARTINI	2-0	2.0	1.0-1	-	1.0-1	-	-	-	DNP	-
TAGOVAILOA-AMOS	1-2	2.0	1.0-5	0.5-1	-	-	-	-	-	0.5-1
BONNER	1-1	1.5	-	1.5-6	-	-	-	-	-	-
CRAWFORD	1-1	1.5	-	-	-	-	0.5-2	1.0-8	-	-
JONES, Jonathan	1-0	1.0	-	-	-	-	-	-	1.0-1	-
COLEMAN	1-0	1.0	-	-	-	-	-	-	-	1.0-8
BILAL	0-1	0.5	-	-	-	-	-	-	0.5-0	-
HINISH	0-1	0.5	-	-	-	-	-	-	0.5-1	DNP



SACKS	UA-A	Total	TEM	UGA	ВС	MSU	MIAMI	NC	USC	NCST
TILLERY	2-2	3.0	-	-	1.0-6	0.5-1	1.5-6	-	-	-
HAYES, Daelin	3-0	3.0	1.0-6	-	-	-	-	1.0-11	1.0-1	-
KAREEM	3-0	3.0	-	-	-	-	1.0-8	-	2.0-17	-
CONEY	2-0	2.0	1.0-10	-	-	-	-	-	1.0-6	-
CRAWFORD	1-1	1.5	-	-	-	-	0.5-2	1.0-8	-	-
TRANQUILL	1-1	1.5	-	-	-	1.0-10	-	-	-	0.5-3
OKWARA, J.	1-1	1.5	1.0-4	-	-	0.5-1	-	-	-	-
MORGAN, Nyles	1-0	1.0	-	1.0-2	-	-	-	-	-	-
HAYES, Jay	1-0	1.0	-	-	-	-	-	-	1.0-4	-
BONNER	1-0	1.0	-	1.0-6	-	-	-	-	-	-
TRUMBETTI	0-1	0.5	_	_	_	_	-	-	-	0.5-3

## **GAME-BY-GAME FUMBLES**

FUMBLES	No-Lost	TEM	UGA	ВС	MSU	MIAMI	NC	USC	NCST
WIMBUSH	4-3	-	3-2	1-1	-	-	DNP	-	-
MUSTIPHER	1-0	-	-	-	-	-	1-0	-	-
SMITH, Cam	1-0	_	_	DNP	_	_	1-0	_	DNP

FUMBLES FORCED	Number	TEM	UGA	ВС	MSU	MIAMI	NC	USC	NCST
MARTINI	2	1	-	-	1	-	-	DNP	-
CONEY	1	-	-	-	-	-	-	1	-
TRANQUILL	1	-	-	-	-	-	1	-	-
CRAWFORD	1	-	-	-	1	-	-	-	-
OKWARA, J.	1	-	-	1	-	-	-	-	-
TILLERY	1	-	-	-	-	1	-	-	-
MORGAN, Nyles	1	-	-	1	-	-	-	-	-

<b>FUMBLES RECOVERED</b>	Number	TEM	UGA	BC	MSU	MIAMI	NC	USC	NCST
TRANQUILL	3	1	-	-	-	-	1	1	-
HAYES, Daelin	2	-	1	-	1	-	-	-	-
CRAWFORD	2	-	-	1	1	-	-	-	-
KAREEM	1	-	-	-	-	-	1	-	-
HAYES, Jay	1	-	-	-	-	1	-	-	-
CONEY	1	-	-	-	-	-	-	1	-

**梦**@NDFootball ■ /NDFootball @@NDFootball ♣@NDFBRecruiting UND.COM



Statistic	National Rank	Conference Rank	Value	National Leader	Value	Conference Leader	Value
3rd Down Conversion Pct (129 ranked)	39		0.433	Wisconsin	0.535	Army West Point	
3rd Down Conversion Pct Defense (129 ranked)	40		0.341	Michigan	0.236	Notre Dame	0.341
4th Down Conversion Pct (129 ranked)	15		0.700	Alabama	1.000	Army West Point	0.700
						Notre Dame	0.700
4th Down Conversion Pct Defense (129 ranked)	6	1	0.231	San Diego St.	0.000	Notre Dame	0.231
Blocked Kicks (48 ranked)				Hawaii	5	Army West Point	4
Blocked Kicks Allowed (129 ranked)	44	3	1	43 teams tied	0	BYU Massachusetts	0
Blocked Punts (12 ranked)				Utah St.	4	Army West Point	1
Blocked Punts Allowed (129 ranked)	86	4	1	85 teams tied	0	Army West Point BYU Massachusetts	0 0 0
Completion Percentage (129 ranked)	116	3	0.509	UCF	0.744	Massachusetts	0.611
Defensive TDs (24 ranked)	24	1	2	Texas	5	Notre Dame Army West Point	2 2
Fewest Penalties (129 ranked)	57	3	49	Georgia Tech	25	Army West Point	35
Fewest Penalties Per Game (129 ranked)	61	3	6.13	Georgia Tech	3.57	Army West Point	4.38
Fewest Penalty Yards (129 ranked)	51	2	413	Georgia Tech	201	Army West Point	291
Fewest Penalty Yards Per Game (129 ranked)	55	3	51.63	Georgia Tech	28.71	Army West Point	36.38
First Downs Defense (129 ranked)	40	1	146	UTSA Mississippi St.	101 101	Notre Dame	146
First Downs Offense (129 ranked)	38	2	180	Louisville	246	Massachusetts	181
Fumbles Lost (129 ranked)	16	2	3	SMU	0	Army West Point	2
Fumbles Recovered (127 ranked)	5	1	10	lowa St.	12	Notre Dame	10
rumoies recovered (127 ranked)				Bowling Green Memphis	12	Notre Dame	
Kickoff Return Defense (129 ranked)	108		23.68	Florida	0.00	Army West Point	18.57
Kickoff Returns (129 ranked)	57		21.50	Wyoming	30.79	Notre Dame	21.50
Net Punting (129 ranked)	71	3	37.58	Texas	44.95	BYU	40.87
Passes Had Intercepted (128 ranked)	18	1	4	Georgia Tech	0	Massachusetts Notre Dame	4
Passes Intercepted (125 ranked)	39	1	8	South Fla.	16	Notre Dame	8
Passing Offense (129 ranked)	118	3	150.4	Washington St.	386.7	Massachusetts	296.3
Passing Yards Allowed (129 ranked)	77	4	232.5	Tennessee	148.6	Massachusetts	195.1
Passing Yards per Completion (129 ranked)	104	3	11.14	Navy	30.09	Army West Point	16.63
Punt Return Defense (129 ranked)	88	2	9.24	Utah	-1.00	BYU	3.06
Punt Returns (129 ranked)	100	2	4.79	Kentucky	20.80	Army West Point	9.44
Red Zone Defense (128 ranked)	15	2	0.720	Troy	0.577	Army West Point	0.650
Red Zone Offense (129 ranked)	21	1	0.909	Georgia FIU Louisiana	1.000 1.000 1.000	Notre Dame	0.909
Rushing Defense (129 ranked)	16	1	116.6	Alabama	66.4	Notre Dame	116.6
Rushing Offense (129 ranked)	6	2	317.9	Navy	376.1	Army West Point	362.1
Sacks Allowed (129 ranked)	42	3	1.63	Army West Point	0.13	Army West Point	0.13
Scoring Defense (129 ranked)	10	1	16.1	Alabama	9.8	Notre Dame	16.1
Scoring Offense (129 ranked)	11	1	40.5	UCF	51.0	Notre Dame	40.5
Tackles for Loss Allowed (127 ranked)	51	3	5.63	Missouri	3.13	Army West Point	3.25
Team Passing Efficiency (129 ranked)	110	2	111.96	Oklahoma	199.96	Massachusetts	143.54
Team Passing Efficiency Defense (129 ranked)	33	1	114.24	Wisconsin	95.96	Notre Dame	114.24
Team Sacks (126 ranked)	38	1	2.38	Clemson	4.00	Notre Dame	2.38
Team Tackles for Loss (129 ranked)	55	2	6.3	Wake Forest	9.3	Massachusetts	7.0
Time of Possession (129 ranked)	87	3	29:05	Navy	35:44	Army West Point	34:00
Total Defense (129 ranked)	34	1	349.1	Alabama	236.0	Notre Dame	349.1
Total Offense (129 ranked)	22	1	468.3	Oklahoma	586.1	Notre Dame	468.3
Turnover Margin (129 ranked)	7	1	1.38	Wyoming	2.00	Notre Dame	1.38
						Army West Point	
Winning Percentage (127 ranked)	6	1	0.875	5 teams tied	1.000	Notre Dame	0.875



# M NCAA INDIVIDUAL RANKING SUMMARY

		National	Conference				Conference	
Statistic	Player	Rank	Rank	Value	National Leader	Value	Leader	Value
All Purpose (200 ranked)	Josh Adams	8	1	156.38	Saquon Barkley, Penn St.	206.25	Josh Adams, Notre Dame	156.38
Blocked Kicks (1 ranked)					15 players tied	2	Wunmi Oyetuga, Army West Point	2
Combined Kick Returns (200 ranked)	C.J. Sanders	45	2	374	Michael Walker, Boston College	912	Kell Walker, Army West Point	387
Completion Percentage (119 ranked)	Brandon Wimbush	110	3	0.518	Mckenzie Milton, UCF	0.729	Andrew Ford, Massachusetts	0.643
Completions Per Game (100 ranked)	Brandon Wimbush	92	3	12.57	Tyler Rogers, New Mexico St.	29.13	Andrew Ford, Massachusetts	18.88
Field Goal Percentage (105 ranked)	Justin Yoon	68	1	0.700	Dominik Eberle, Utah St.	0.933	Justin Yoon, Notre Dame	0.700
Field Goals Per Game (130 ranked)	Justin Yoon	76	2	0.88	Matt Gay, Utah	2.38	Rhett Almond, BYU	1.13
Forced Fumbles (47 ranked)	Greer Martini	36	2	0.29	Dante Sawyer, South Carolina	0.57	Cole McCubrey, Massachusetts	0.33
Fumbles Recovered (72 ranked)	Drue Tranquill	2	1	3	Brian Keyes, UNLV	4	Drue Tranquill, Notre Dame	3
	Shaun Crawford	9	2	2	Brian royou, oner	ľ	Brao Tranquii, Notio Barro	
	Daelin Hayes Te'Von Coney	9 72	5	2				
	Jay Hayes	72	5	1				
	Khalid Kareem	72	-	1	D 1 5 T			-
Interceptions Per Game (97 ranked)	Shaun Crawford Julian Love	97 97	2	0.3	Deshon Elliott, Texas	0.8	Lee Moses, Massachusetts	0.3
Kickoff Return TDs (10 ranked)					Tony Pollard, Memphis	3		
					Isaiah Harper, Old Dominion	3		
Kickoff Returns (98 ranked)	C.J. Sanders	40	1	23.4	Tony Pollard, Memphis	41.9	C.J. Sanders, Notre Dame	23.4
Passes Defended (31 ranked)	Julian Love	4	1	1.6	Joshua Jackson, Iowa	2.1	Julian Love, Notre Dame	1.6
Passing Efficiency (119 ranked)	Brandon Wimbush	95	2	118.5	Mckenzie Milton, UCF	199.7	Andrew Ford, Massachusetts	151.1
Passing TDs (129 ranked)	Brandon Wimbush	57	2	10	Will Grier, West Virginia	28	Andrew Ford, Massachusetts	13
					Drew Lock, Missouri	28		
Passing Yards (130 ranked)	Brandon Wimbush	99	3	1,006	Mason Rudolph, Oklahoma St.	2,866	Andrew Ford, Massachusetts	1,990
Passing Yards Per Game (130 ranked)	Brandon Wimbush	94	3	143.7	Mason Rudolph, Oklahoma St.	358.3	Andrew Ford, Massachusetts	248.8
Passing Yards per Completion (119 ranked)	Brandon Wimbush	78	2	11.43	Jake Fromm, Georgia	15.99	Andrew Ford, Massachusetts	13.18
Points Responsible For (196 ranked)	Brandon Wimbush	19	1	126	Lamar Jackson, Louisville	194	Brandon Wimbush, Notre Dame	126
	Justin Yoon Josh Adams	127 173	3	64 54				
Points Responsible For Per Game (199 ranked)	Brandon Wimbush	11	1	18.0	Will Grier, West Virginia	23.0	Brandon Wimbush, Notre Dame	18.0
	Justin Yoon	125	3	8.0	_			
	Josh Adams	186	5	6.8	B . B W			
Punt Return TDs (8 ranked)					Dante Pettis, Washington	3		
Punt Returns (58 ranked)	Chris Finke	48	1	4.8	Mike Hughes, UCF	20.5	Chris Finke, Notre Dame	4.8
Punting (105 ranked)	Tyler Newsome	18	1	44.4	Johnny Townsend, Florida	49.5	Tyler Newsome, Notre Dame	44.4
Receiving TDs (122 ranked)	Equanimeous St. Brown	122	2	3	David Sills, West Virginia	15	Andy Isabella, Massachusetts	4
Receiving Yards (200 ranked)					Michael Gallup, Colorado St.	1,167	Adam Breneman, Massachusetts	605
Receiving Yards Per Game (199 ranked)					Michael Gallup, Colorado St.	129.7	Adam Breneman, Massachusetts	86.4
Receptions Per Game (199 ranked)					Trey Quinn, SMU	9.9	Adam Breneman, Massachusetts	6.7
Rush Yards Per Carry (177 ranked)	Josh Adams Brandon Wimbush	3 37	1	8.86 5.94	Khalil Tate, Arizona	13.42	Josh Adams, Notre Dame	8.86
Rushing TDs (185 ranked)	Brandon Wimbush	10	1	11	Davin Singletory Ele Atlantic	18	Prondon Wimbush Notro Dama	11
Rushing TDs (165 ranked)	Josh Adams	21	2	9	Devin Singletary, Fla. Atlantic	10	Brandon Wimbush, Notre Dame	''
	Deon McIntosh Dexter Williams	135 135	6	4				
Rushing Yards (200 ranked)		5	1	_	Bryce Love, Stanford	1 207	Josh Adama Notro Domo	1 160
Hushing Yards (200 ranked)	Josh Adams Brandon Wimbush	81	4	1,169 529	bryce Love, Staniord	1,387	Josh Adams, Notre Dame	1,169
Rushing Yards Per Game (200 ranked)	Josh Adams	6	1	146.1	Bryce Love, Stanford	198.1	Josh Adams, Notre Dame	146.1
	Brandon Wimbush Deon McIntosh	68 156	3	75.6 50.7				
Cooks (92 vontend)	Deon McIntosn	156	0	30.7	Inn Cotmon Control Mich	1.05	Alay Aylyaman Army West Daint	0.00
Sacks (83 ranked)					Joe Ostman, Central Mich.	1.25	Alex Aukerman, Army West Point Da'Sean Downey, Massachusetts	0.63 0.63
Scoring (197 ranked)	Brandon Wimbush	19	1	9.4	Kerryon Johnson, Auburn	14.0	Brandon Wimbush, Notre Dame	9.4
	Justin Yoon	49 94	2	8.0				
Only Tarables (54 years)	Josh Adams	94	3	6.8	La Diagram In Managa	0.0		-
Solo Tackles (51 ranked)					Joe Dineen Jr., Kansas	8.0		
Tackles For Loss (37 ranked)					Sutton Smith, Northern III.	2.5	Da'Sean Downey, Massachusetts	1.9
Total Interceptions (68 ranked)	Shaun Crawford Julian Love	68 68	1	2	Deshon Elliott, Texas	6	4 players tied	2
Total Offense (200 ranked)	Brandon Wimbush	65	2	219.3	Lamar Jackson, Louisville	426.3	Andrew Ford, Massachusetts	239.8
	Josh Adams	109	4	146.1				L
Total Points Scored (150 ranked)	Brandon Wimbush	38	1	66	Devin Singletary, Fla. Atlantic	108	Brandon Wimbush, Notre Dame	66
	Justin Yoon Josh Adams	49 88	3	64 54				
Total Tackles (143 ranked)	Te'Von Coney	98	3	7.8	Frank Ginda, San Jose St.	13.8	Bryton Barr, Massachusetts	9.4
					!		1	
Total Touchdowns (106 ranked)	Brandon Wimbush Josh Adams	12 30	1 2	11	Devin Singletary, Fla. Atlantic	18	Brandon Wimbush, Notre Dame	11
Yards per Pass Attempt (119 ranked)	Brandon Wimbush	108	3	5.92	Mckenzie Milton, UCF	11.28	Andrew Ford, Massachusetts	8.47
Yards per Reception (200 ranked)					Aaron Cephus, Rice	28.57	Andy Isabella, Massachusetts	14.75



				THE TURNOV	ER BATTLE				
	NOTRE	DAME				OPPON	NENT		
Game	FUM (lost)	INT	TOTAL.	Opp. Pts Off	Game	FUM (lost)	INT	ТОТ	ND Pts OFF
Temple	0	2	2	0	Temple	1	0	1	7
Georgia	2	0	2	0	Georgia	1	1	2	7
at Boston College	1	1	2	3	at Boston College	1	2	3	21
at Michigan State	0	0	0	0	at Michigan State	2	1	3	21
Miami (OH)	0	0	0	0	Miami (OH)	1	1	2	14
at North Carolina	0	2	2	7	at North Carolina	2	1	3	3
USC	0	0	0	0	USC	2	1	3	21
NC State	0	0	0	0	NC State	0	1	1	7
Wake Forest					Wake Forest				
at Miami (FL)					at Miami (FL)				
Navy					Navy				
at Stanford					at Stanford				
TOTALS	3	5	8	10	TOTALS	10	8	18	101

							DRIVE (	CHARTS							
·		NOTRE DA	AME				·	OPPONENT							
Game	No.	3&0ut	Pct.	Score	Pct.	TD	Pct.	Game	No.	3&0ut	Pct.	Score	Pct.	TD	Pct.
Temple	13	1	7.7	7	53.8	7	53.8	Temple	14	4	28.6	3	21.4	2	14.3
Georgia	16	7	43.8	5	31.3	1	6.3	Georgia	17	7	41.2	4	23.5	2	11.7
at Boston College	17	5	29.4	7	41.2	7	41.2	at Boston College	18	3	16.7	4	22.2	2	22.2
at Michigan State	11	1	9.1	6	54.5	5	45.5	at Michigan State	11	1	9.1	3	27.3	2	18.2
Miami (OH)	13	3	23.1	8	61.5	7	53.8	Miami (OH)	14	1	7.1	3	21.4	2	14.3
at North Carolina	16	3	18.8	5	31.3	4	25.0	at North Carolina	15	8	53.3	2	13.3	1	6.7
USC	14	2	14.3	7	50.0	7	50.0	USC	14	3	21.4	2	14.3	2	14.3
NC State	14	3	21.4	5	35.7	5	35.7	NC State	13	6	46.2	2	15.4	2	15.4
Wake Forest								Wake Forest							
at Miami (FL)								at Miami (FL)							
Navy								Navy							
at Stanford								at Stanford							
TOTALS	114	25	21.9	50	43.9	40	35.1	TOTALS	116	33	28.4	23	19.8	16	13.8

							THIE	RD DOWN	CONVERSIONS								
			NOTRE DA	AME.								OPPONEN	T				
Game	1-3	4-6	7-9	10-14	15-19	20+	Tot	Pct.	Game	1-3	4-6	7-9	10-14	15-19	20+	Tot	Pct.
Temple	4-6	1-1	1-2	0-4			6-13	46.2	Temple	3-4	0-4	0-1	2-6	0-2		5-17	29.4
Georgia	0-2	1-4	2-6	0-5			3-17	17.6	Georgia	3-5	1-4	0-4	0-4			4-17	23.5
at Boston College	5-7	2-6	1-2	1-2	0-1		9-18	50.0	at Boston College	2-2	1-4	0-7	1-4			4-17	23.5
at Michigan State	2-2	3-4	2-5	1-3			8-14	57.1	at Michigan State	5-6	4-8	1-2	1-1	0-2		11-19	57.9
Miami (OH)	3-3	1-5	0-2	1-3			5-13	38.5	Miami (OH)	3-5	0-3	2-4	1-2	0-1		6-15	40.0
at North Carolina	4-6	0-3	1-3	0-2		0-2	5-16	31.3	at North Carolina	2-4	3-8	0-2	1-2	0-2		6-18	33.3
USC	3-3	2-3	1-2	1-5			7-13	53.8	USC	1-3	2-4	0-1	1-4	0-1		4-13	30.8
NC State	5-6	2-2	1-3	1-4	0-1		9-16	56.3	NC State	1-1	2-3	0-4	2-7	0-1		5-16	31.3
Wake Forest									Wake Forest								
at Miami (FL)									at Miami (FL)								
Navy									Navy								
at Stanford									at Stanford								
TOTALS	26-35	12-28	9-25	5-24	0-2	0-2	52-120	43.3	TOTALS	20-30	13-38	3-25	9-30	0-9		45-132	34.1



		NO	TRE DAME'S BIG PLAYS (35+ Yard	s)
Yards	Туре	TD	Player(s)	Opponent
84	Rush	Yes	Josh Adams	USC
77	Rush	Yes	Josh Adams	NC State
73	Rush	Yes	Josh Adams	North Carolina
73	Rush	Yes	Josh Adams	Miami (Ohio)
69	INT Ret	Yes	Julian Love	NC State
66	Rush		Dexter Williams	Temple
65	Rush		Josh Adams	Boston College
65	Rush	Yes	Brandon Wimbush	Boston College
64	Rush		Josh Adams	Boston College
60	Rush		Josh Adams	Temple
59	Rush	Yes	Josh Adams	Miami (Ohio)
59	INT Ret	Yes	Julian Love	Michigan State
54	Pass	Yes	Brandon Wimbush to Myles Boykin	Miami (Ohio)
48	Pass		lan Book to Chris Finke	Miami (Ohio)
46	Rush		Brandon Wimbush	Boston College
40	Pass		Brandon Wimbush to Equanimeous St. Brown	Michigan State
40	Rush		Dexter Williams	Temple
38	KR		C.J. Sanders	Michigan State
37	Rush	Yes	Josh Adams	Temple
36	Rush		Josh Adams	Boston College
35	Rush		Josh Adams	NC State
35	Rush	Yes	Deon McIntosh	North Carolina

	OPPONENT BIG PLAYS (35+ Yards)									
Yards	Туре	TD	Player(s)	Opponent						
52	Rush		Brian Lewerke	Michigan State						
40	Rush		D'Andre Swift	Georgia						
38	KR		Velus Jones	USC						
29	Rush		Jon Hillman	Boston College						
42	Pass		Ryan Finley to Jaylen Samuels	NC State						

		OPPONENT EXPLOSIVE RUNS (15-	+ Yards)
Yards	TD	Player(s)	Opponent
52		Brian Lewerke	Michigan State
40		D'Andre Swift	Georgia
30		Nick Chubb	Georgia
29		Jon Hillman	Boston College
27		Alonzo Smith	Miami (Ohio)
20		Kenny Young	Miami (Ohio)
17		Ryquell Armstead	Temple
17		Sony Michel	Georgia
16		Chazz Surratt	North Carolina
16		Jordon Brown	North Carolina
18		Ronald Jones	USC
18		Sam Darnold	USC
18		Matt Fink	USC

		NOTRE DAME'S EXPLOSIVE	RUNS (15+ Yards)
Yards	TD	Player(s)	Opponent
84	Yes	Josh Adams	USC
77	Yes	Josh Adams	NC State
73	Yes	Josh Adams	North Carolina
73	Yes	Josh Adams	Miami (Ohio)
66		Dexter Williams	Temple
65		Josh Adams	Boston College
65	Yes	Brandon Wimbush	Boston College
64		Josh Adams	Boston College
60		Josh Adams	Temple
59	Yes	Josh Adams	Miami (Ohio)
46		Brandon Wimbush	Boston College
40		Dexter Williams	Temple
37	Yes	Josh Adams	Temple
36		Josh Adams	Boston College
35		Josh Adams	NC State
35	Yes	Deon McIntosh	North Carolina
32		Tony Jones Jr.	Miami (Ohio)
32		Brandon Wimbush	Michigan State
32		Brandon Wimbush	Boston College
30		Josh Adams	Michigan State
26		lan Book	Miami (Ohio)
24		Brandon Wimbush	USC
24	Yes	Deon McIntosh	North Carolina
24		Brandon Wimbush	Temple
23		Brandon Wimbush	USC
22		Josh Adams	Temple
21		Josh Adams	NC State
21		Josh Adams	USC
20		Brandon Wimbush	NC State
19		Brandon Wimbush	Miami (Ohio)
17		Deon McIntosh	North Carolina
17		Brandon Wimbush	Temple
16	Yes	Brandon Wimbush	Michigan State
16		Brandon Wimbush	Temple
15	Yes	Dexter Williams	Boston College



	N	OTRE DAME'S EXPLOSIVE PASSING PI	LAYS (20+ Yards)
Yards	Score	Player(s)	Opponent
54	Yes	Brandon Wimbush to Miles Boykin	Miami (Ohio)
48		lan Book to Chris Finke	Miami (Ohio)
40		Brandon Wimbush to Equanimeous St. Brown	Michigan State
34		Brandon Wimbush to Equanimeous St. Brown	Temple
33		Brandon Wimbush to Equanimeous St. Brown	Temple
33		Brandon Wimbush to Durham Smythe	Boston College
32		Brandon Wimbush to Josh Adams	Georgia
32		Brandon Wimbush to Alize Mack	Georgia
29		Brandon Wimbush to Cam Smith	Georgia
27		Brandon Wimbush to Chase Claypool	Michigan State
25		Brandon Wimbush to Durham Smythe	Temple
23		lan Book to Chase Claypool	North Carolina
21		Brandon Wimbush to Chase Claypool	Miami (Ohio)
21		Brandon Wimbush to Durham Smythe	Michigan State
21		Brandon Wimbush to Josh Adams	Georgia
26	Yes	Brandon Wimbush to Equanimeous St. Brown	USC
23	Yes	Brandon Wimbush to Kevin Stepherson	USC
23		Brandon Wimbush to Kevin Stepherson	USC
20		Brandon Wimbush to Durham Smythe	USC

N	OTRE DA	ME'S LONGEST PLAYS OF THE SEASO	N		
Туре	Yards	Player	Opponent		
Rushing	84 (TD)	Josh Adams	USC		
Rushing Touchdown	84	Josh Adams	USC		
Passing	54	Brandon Wimbush to Miles Boykin	Miami (Ohio)		
Passing Touchdown 54		Brandon Wimbush to Miles Boykin	Miami (Ohio)		
Punt Return	23	Chris Finke	North Carolina		
Kick Return	38	C.J. Sanders	Michigan State		
Interception Return	69 (TD)	Julian Love	NC State		
Fumble Return 15		Drue Tranquill	Temple		
Punt	59	Tyler Newsome	Georgia		
Field Goal	46	Justin Yoon	Michigan State		

	(	OPPONENT EXPLOSIVE PASSING PLAYS	(20+ Yards)
Yards	Score	Player(s)	Opponent
42		Ryan Finley to Jaylen Samuels	NC State
34	Yes	Gus Ragland to James Gardner	Miami (Ohio)
33		Gus Ragland to James Gardner	Miami (Ohio)
31		Jake Fromm to Terry Godwin	Georgia
31		Jake Fromm to Javon Wims	Georgia
29		Logan Marchi to Isaiah Wright	Temple
25	Yes	Chazz Surratt to Anthony Ratliff	North Carolina
25	Yes	Brian Lewerke to Gerald Holmes	Michigan State
25		Logan Marchi to Isaiah Wright	Temple
24		Ryan Finley to Kelvin Harmon	NC State
24		Chazz Surratt to Roscoe Johnson	North Carolina
24		Gus Ragland to Ryan Smith	Miami (Ohio)
24		Brian Lewerke to Hunter Rison	Michigan State
23		Brian Lewerke to Hunter Rison	Michigan State
22		Gus Ragland to Ryan Smith	Miami (Ohio)
22	Yes	Anthony Brown to Charlie Callinan	Boston College
21		Gus Ragland to James Gardner	Miami (Ohio)
20		Ryan Finley to Kelvin Harmon	NC State
20		Brian Lewerke to Trishton Jackson	Michigan State
20		Brian Lewerke to Trishton Jackson	Michigan State
20		Brian Lewerke to Hunter Rison	Michigan State
20		Logan Marchi to Adonis Jennings	Temple
20		Anthony Brown to Chris Garrison	Boston College

	OPPON	ENT LONGEST PLAYS OF THE SE <i>I</i>	ASON
Туре	Yards	Player	Opponent
Rushing	52	Brian Lewerke	Michigan State
Rushing Touchdown	6	Sony Michel	Georgia
Passing	34	Gus Ragland to James Gardner Sam Darnold to Deonta Burnett	Miami (Ohio) USC
Passing Touchdown	34	Gus Ragland to James Gardner	Miami (Ohio)
Punt Return	28	Mecole Hardman	Georgia
Kick Return	58	Jaylen Samules	NC State
Interception Return	43	Mike Jones	Temple
Fumble Return			
Punt	60	Hunter Lent	North Carolina
Field Goal	44	Rodrgio Blankenship	Georgia



NOTRE DAME SCORING DRIVES								
Game	Qtr	Pts	PI.	Yds	TOP	Scoring Play		
TEM	1	7	2	70	0:33	Josh Adams 37-yard rush		
TEM	1	7	7	59	2:44	Brandon Wimbush eight-yard rush		
TEM	1	7	3	72	1:10	Nic Weishar 12-yard pass from Brandon Wimbush		
TEM	2	7	8	76	3:40	Equanimeous St. Brown 5-yard pass from Brandon Wimbush		
TEM	3	7	8	80	3:03	Tony Jones Jr. seven-yard rush		
TEM	4	7	6	34	2:27	Josh Adams one-yard rush		
TEM	4	7	3	69	0:53	Dexter Williams one-yard rush		
UGA	1	3	7	53	2:12	Justin Yoon 39-yard field goal		
UGA	2	7	4	32	0:53	Brandon Wimbush one-yard rush		
UGA	2	3	6	40	2:31	Justin Yoon 42-yard field goal		
UGA	3	3	9	33	2:16	Justin Yoon 37-yard field goal		
UGA	3	3	17	73	4:43			
BC		7	4			Justin Yoon 28-yard field goal		
	1			75	1:24	Brandon Wimbush 2-yard rush		
BC	2	7	7	92	1:55	Brandon Wimbush 1-yard rush		
BC	3	7	9	70	2:36	Tony Jones Jr. 1-yard rush		
BC	3	7	4	75	1:34	Brandon Wimbush 3-yard rush		
BC	3	7	5	83	1:59	Brandon Wimbush 65-yard rush		
BC	4	7	2	35	0:28	Dexter Williams 3-yard rush		
BC	4	7	5	33	1:16	Dexter Williams 15-yard rush		
MSU	1	7	7	78	1:55	Brandon Wimbush 16-yard rush		
MSU	1	7	0	0	0:00	Julian Love 59-yard interception return		
MSU	2	7	6	24	2:23	Dexter Williams eight-yard pass from Brandon Wimbush		
MSU	2	7	5	80	1:34	Dexter Williams 14-yard rush		
MSU	3	7	8	62	3:19	Deon McIntosh nine-yard rush		
MSU	4	3	10	66	5:01	Justin Yoon 46-yard field goal		
MIA-OH	1	7	2	73	0:25	Josh Adams 73-yard rush		
MIA-OH	1	7	7	36	1:43	Brandon Wimbush one-yard rush		
MIA-OH	1	7	4	71	1:53	Josh Adams 59-yard rush		
MIA-OH	1	7	5	30	1:35	Chase Claypool seven-yard pass from Brandon Wimbush		
MIA-OH	2	7	5	57	1:20	Equanimeous St. Brown 14-yard pass from Brandon Wimbush		
MIA-OH	2	3	8	44	4:00	Justin Yoon 43-yard field goal		
MIA-OH	2	7	5	81	1:42	Miles Boykin 54-yard pass from Brandon Wimbush		
MIA-OH	4	7	7	87	2:20	Deon McIntosh 26-yard rush		
UNC	1	7	15	80		Cam Smith six-yard pass from Ian Book		
		_			4:57	, 1		
UNC	1	7	2	73	0:17	Josh Adams 73-yard rush		
UNC	1	2			2.47	Jay Hayes safety		
UNC	3	3	7	5	2:47	Justin Yoon 29-yard field goal		
UNC	3	7	2	46	0:28	Deon McIntosh 35-yard rush		
UNC	4	7	11	75	5:06	Deon McIntosh 24-yard rush		
USC	1	7	3	51	1:04	Equanimeous St. Brown 26-yard pass from Brandon Wimbush		
USC	1	7	10	79	3:19	Kevin Stepherson 23-yard pass from Brandon Wimbush		
USC	2	7	3	9	0:36	Josh Adams three-yard rush		
USC	2	7	7	59	3:08	Brandon Wimbush four-yard rush		
USC	3	7	8	65	3:54	Brandon Wimbush seven-yard rush		
USC	3	7	1	84	0:19	Josh Adams 84-yard rush		
USC	4	7	5	52	1:37	Josh Adams 14-yard rush		
NCST	1	7	2	60	0:29	Durham Smythe 25-yard pass from Brandon Wimbush		
NCST	2	7	14	72	5:11	Brandon Wimbush three-yard rush		
NCST	2	7	8	60	2:18	Kevin Stepherson 11-yard pass from Brandon Wimbush		
NCST	3	7				Julian Love 69-yard interception return		
	3	7	2	77	0:16	Josh Adams 77-yard rush		

OPPONENT SCORING DRIVES						
Game	Qtr	Pts	Plays	Yds	TOP	Scoring Play
TEM	1	3	9	57	3:27	Austin Jones 36-yard field goal
TEM	2	7	11	75	5:00	Keith Kirkwood 12-yard pass from Logan Marchi
TEM	3	7	11	70	4:17	Brodrick Yancy 11-yard pass from Logan Marchi
UGA	1	3	6	71	2:33	Rodrigo Blankenship 27-yard field goal
UGA	2	7	12	62	5:39	Terry Godwin five-yard pass from Jake Fromm
UGA	3	7	7	75	1:48	Sony Michel six-yard rush
UGA	4	3	9	63	3:13	Rodrigo Blankenship 30-yard field goal
BC	1	3	10	32	4:16	Colton Lichtenberg 38-yard field goal
BC	2	7	9	85	3:01	Charlie Callinan 22-yard pass from Anthony Brown
BC	3	3	5	9	2:19	Colton Lichtenberg 41-yard field goal
BC	4	7	14	74	4:39	Charlie Callinan 14-yard pass from Anthony Brown
MSU	1	7	7	75	4:00	Darrell Stewart four-yard pass from Brian Lewerke
MSU	3	3	9	53	3:38	Matt Coghlin 40-yard field goal
MSU	4	7	7	71	1:35	Gerald Holmes 25-yard pass from Brian Lewerke
MIA-OH	1	7	8	73	3:37	James Gardner 34-yard pass from Gus Ragland
MIA-OH	2	7	5	57	2:41	James Gardner 14-yard pass from Gus Ragland
MIA-OH	3	3	9	49	3:36	Sam Sloman 38-yard field goal
UNC	1	7	6	47	1:49	Anthony Ratliff 25-yard pass from Chazz Surratt
UNC	4	3	16	56	4:31	Freeman Jones 34-yard field goal
USC	3	7	12	77	5:00	Steve Mitchell five-yard pass from Sam Darnold
USC	3	7	6	73	2:40	Deonta Burnett 16-yard pass from Sam Darnold
NCST	1	7				Germaine Pratt zero-yard blocked punt return
NCST	2	7	7	71	2:46	Kelvin Harmon 15-yard pass from Ryan Finley