

# 2009-10 NOTRE DAME MEN'S BASKETBALL

# **2009-10 Schedule**

Date         Opponent         Time           11/1         LEWIS COLLEGE#         W, 70-54           11/6         QUINCY#         W, 75-54           11/14         NORTH FLORIDA         W, 86-65           11/16         SAINT FRANCIS (PA)         W, 95-72           11/19         LONG BEACH STATE         W, 82-62           11/122         LIBERTY!         W, 91-72           11/24         (23/-) KENNESAW STATE!         W, 80-62           11/27         (23/-) Northwestern!         L, 58-72           11/28         (23/-) Saint Louis!         W, 64-52           12/1         IDAHO STATE         W, 80-70           12/6         UCF         W, 90-72           12/9         IUPUI         W, 93-70           12/12         LOYOLA MARYMOUNT         L, 85-87           12/19         UCLA (CBS)         W, 84-73           12/22         BUCKNELL         W, 101-69           12/30         PROVIDENCE* (BEN)         W, 93-78           1/2         at Connecticut* (10/10) (ESPNU)         L, 70-82           1/5         at USF* (ESPNU)         W, 70-68           1/16         at Cincinnati* (ESPNU)         W, 70-68           1/18         SYRACUSE* (	D 4		
11/6       QUINCY#       W, 75-54         11/14       NORTH FLORIDA       W, 86-65         11/16       SAINT FRANCIS (PA)       W, 95-72         11/19       LONG BEACH STATE       W, 82-62         11/22       LIBERTY!       W, 91-72         11/24       (23/-) KENNESAW STATE!       W, 80-62         11/27       (23/-) Saint Louis!       W, 64-52         11/28       (23/-) Saint Louis!       W, 64-52         12/1       IDAHO STATE       W, 80-70         12/6       UCF       W, 90-72         12/9       IUPUI       W, 93-70         12/12       LOYOLA MARYMOUNT       L, 85-87         12/19       UCLA (CBS)       W, 84-73         12/22       BUCKNELL       W, 101-69         12/30       PROVIDENCE* (BEN)       W, 93-78         1/2       at Connecticut* (10/10) (ESPNU)       L, 70-82         1/5       at USF* (ESPNU)       W, 74-73         1/9       WEST VIRGINIA* (8/8) (ESPNU)       W, 70-68         1/16       at Cincinnati* (ESPNU)       L, 58-60         1/18       SYRACUSE* (5/5) (ESPN)       L, 71-84         1/23       DEPAUL* (BEN)       L, 73-74         2/4       CINCI			- 1
11/14       NORTH FLORIDA       W, 86-65         11/16       SAINT FRANCIS (PA)       W, 95-72         11/19       LONG BEACH STATE       W, 82-62         11/22       LIBERTY!       W, 91-72         11/24       (23/-) KENNESAW STATE!       W, 80-62         11/27       (23/-) Saint Louis!       W, 64-52         11/28       (23/-) Saint Louis!       W, 64-52         12/1       IDAHO STATE       W, 80-70         12/6       UCF       W, 90-72         12/9       IUPUI       W, 93-70         12/12       LOYOLA MARYMOUNT       L, 85-87         12/19       UCLA (CBS)       W, 84-73         12/22       BUCKNELL       W, 101-69         12/30       PROVIDENCE* (BEN)       W, 70-68         1/5       at Connecticut* (10/10) (ESPNU)       L, 70-82         1/5       at USF* (ESPNU)       W, 74-73         1/9       WEST VIRGINIA* (8/8) (ESPNU)       W, 70-68         1/16       at Cincinnati* (ESPNU)       L, 58-60         1/18       SYRACUSE* (5/5) (ESPN)       L, 71-84         1/23       DEPAUL* (BEN)       W, 87-77         1/27       at Villanova* (3/3) (ESPN)       L, 72-90         1/30<			
11/16       SAINT FRANCIS (PA)       W, 95-72         11/19       LONG BEACH STATE       W, 82-62         11/22       LIBERTY!       W, 91-72         11/24       (23/-) KENNESAW STATE!       W, 80-62         11/27       (23/-) Saint Louis!       W, 64-52         11/28       (23/-) Saint Louis!       W, 64-52         12/1       IDAHO STATE       W, 80-70         12/6       UCF       W, 90-72         12/9       IUPUI       W, 93-70         12/12       LOYOLA MARYMOUNT       L, 85-87         12/19       UCLA (CBS)       W, 84-73         12/22       BUCKNELL       W, 101-69         12/30       PROVIDENCE* (BEN)       W, 93-78         1/2       at Connecticut* (10/10) (ESPNU)       L, 70-82         1/5       at USF* (ESPNU)       W, 74-73         1/9       WEST VIRGINIA* (8/8) (ESPNU)       W, 70-68         1/16       at Cincinnati* (ESPNU)       L, 58-60         1/18       SYRACUSE* (5/5) (ESPN)       L, 71-84         1/23       DEPAUL* (BEN)       W, 87-77         1/27       at Villanova* (3/3) (ESPN)       L, 72-90         1/30       at Rutgers* (ESPN2)       L, 73-74		*	
11/19       LONG BEACH STATE       W, 82-62         11/22       LIBERTY!       W, 91-72         11/24       (23/-) KENNESAW STATE!       W, 80-62         11/27       (23/-) Northwestern!       L, 58-72         11/28       (23/-) Saint Louis!       W, 64-52         12/1       IDAHO STATE       W, 80-70         12/6       UCF       W, 90-72         12/9       IUPUI       W, 93-70         12/12       LOYOLA MARYMOUNT       L, 85-87         12/19       UCLA (CBS)       W, 84-73         12/12       BUCKNELL       W, 93-78         12/21       at Connecticut* (10/10) (ESPNU)       L, 70-82         1/5       at USF* (ESPNU)       W, 74-73         1/9       WEST VIRGINIA* (8/8) (ESPNU)       W, 74-73         1/16       at Cincinnati* (ESPNU)       L, 73-74         1/2       at Villanova* (3/3) (ESPN) <td></td> <td></td> <td></td>			
11/22       LIBERTY!       W, 91-72         11/24       (23/-) KENNESAW STATE!       W, 80-62         11/27       (23/-) Northwestern!       L, 58-72         11/28       (23/-) Saint Louis!       W, 64-52         12/1       IDAHO STATE       W, 80-70         12/6       UCF       W, 90-72         12/9       IUPUI       W, 93-70         12/12       LOYOLA MARYMOUNT       L, 85-87         12/19       UCLA (CBS)       W, 84-73         12/22       BUCKNELL       W, 101-69         12/30       PROVIDENCE* (BEN)       W, 93-78         1/2       at Connecticut* (10/10) (ESPNU)       L, 70-82         1/5       at USF* (ESPNU)       W, 74-73         1/9       WEST VIRGINIA* (8/8) (ESPNU)       W, 70-68         1/16       at Cincinnati* (ESPNU)       L, 58-60         1/18       SYRACUSE* (5/5) (ESPN)       L, 71-84         1/23       DEPAUL* (BEN)       W, 87-77         1/27       at Villanova* (3/3) (ESPN)       L, 72-90         1/30       at Rutgers* (ESPN2)       L, 73-74         2/4       CINCINNATI* (ESPN)       Noon         2/11       at Seton Hall* (ESPNU)       7:00 p.m. <td< td=""><td></td><td></td><td>′  </td></td<>			′
11/24       (23/-) KENNESAW STATE!       W, 80-62         11/27       (23/-) Northwestern!       L, 58-72         11/28       (23/-) Saint Louis!       W, 64-52         12/1       IDAHO STATE       W, 80-70         12/6       UCF       W, 90-72         12/9       IUPUI       W, 93-70         12/12       LOYOLA MARYMOUNT       L, 85-87         12/19       UCLA (CBS)       W, 84-73         12/22       BUCKNELL       W, 101-69         12/30       PROVIDENCE* (BEN)       W, 93-78         1/2       at Connecticut* (10/10) (ESPNU)       L, 70-82         1/5       at USF* (ESPNU)       W, 74-73         1/9       WEST VIRGINIA* (8/8) (ESPNU)       W, 74-73         1/16       at Cincinnati* (ESPNU)       L, 58-60         1/18       SYRACUSE* (5/5) (ESPN)       L, 71-84         1/23       DEPAUL* (BEN)       W, 87-77         1/27       at Villanova* (3/3) (ESPN)       L, 72-90         1/30       at Rutgers* (ESPN2)       L, 73-74         2/4       CINCINNATI* (ESPN)       Noon         2/11       at Seton Hall* (ESPNU)       7:00 p.m.         2/14       ST. JOHN'S* (BEN)       7:30 p.m.			
11/27       (23/-) Northwestern!       L, 58-72         11/28       (23/-) Saint Louis!       W, 64-52         12/1       IDAHO STATE       W, 80-70         12/6       UCF       W, 90-72         12/9       IUPUI       W, 93-70         12/12       LOYOLA MARYMOUNT       L, 85-87         12/19       UCLA (CBS)       W, 84-73         12/22       BUCKNELL       W, 101-69         12/30       PROVIDENCE* (BEN)       W, 93-78         1/2       at Connecticut* (10/10) (ESPNU)       L, 70-82         1/5       at USF* (ESPNU)       W, 74-73         1/9       WEST VIRGINIA* (8/8) (ESPNU)       W, 70-68         1/16       at Cincinnati* (ESPNU)       L, 58-60         1/18       SYRACUSE* (5/5) (ESPN)       L, 71-84         1/23       DEPAUL* (BEN)       W, 87-77         1/27       at Villanova* (3/3) (ESPN)       L, 72-90         1/30       at Rutgers* (ESPN2)       L, 73-74         2/4       CINCINNATI* (ESPN)       Noon         2/11       at Seton Hall* (ESPNU)       7:00 p.m.         2/14       ST. JOHN'S* (BEN)       7:30 p.m.         2/14       ST. JOHN'S* (BEN)       7:00 p.m.			· · · · · · · · · · · · · · · · · · ·
11/28       (23/-) Saint Louis!       W, 64-52         12/1       IDAHO STATE       W, 80-70         12/6       UCF       W, 90-72         12/9       IUPUI       W, 93-70         12/12       LOYOLA MARYMOUNT       L, 85-87         12/19       UCLA (CBS)       W, 84-73         12/22       BUCKNELL       W, 101-69         12/30       PROVIDENCE* (BEN)       W, 93-78         1/2       at Connecticut* (10/10) (ESPNU)       L, 70-82         1/5       at USF* (ESPNU)       W, 74-73         1/9       WEST VIRGINIA* (8/8) (ESPNU)       W, 74-73         1/16       at Cincinnati* (ESPNU)       L, 58-60         1/18       SYRACUSE* (5/5) (ESPN)       L, 71-84         1/23       DEPAUL* (BEN)       W, 87-77         1/27       at Villanova* (3/3) (ESPN)       L, 72-90         1/30       at Rutgers* (ESPN2)       L, 73-74         2/4       CINCINNATI* (ESPN)       W, 83-65         2/7       USF* (BEN)       Noon         2/11       at Seton Hall* (ESPN2)       7:00 p.m.         2/14       ST. JOHN'S* (BEN)       7:30 p.m.         2/24       PITTSBURGH* (ESPN2)       7:00 p.m.         3/9-1		•	, , , , , , , , , , , , , , , , , , ,
12/1         IDAHO STATE         W, 80-70           12/6         UCF         W, 90-72           12/9         IUPUI         W, 93-70           12/12         LOYOLA MARYMOUNT         L, 85-87           12/19         UCLA (CBS)         W, 84-73           12/22         BUCKNELL         W, 101-69           12/30         PROVIDENCE* (BEN)         W, 93-78           1/2         at Connecticut* (10/10) (ESPNU)         L, 70-82           1/5         at USF* (ESPNU)         W, 74-73           1/9         WEST VIRGINIA* (8/8) (ESPNU)         W, 70-68           1/16         at Cincinnati* (ESPNU)         L, 58-60           1/18         SYRACUSE* (5/5) (ESPN)         L, 71-84           1/23         DEPAUL* (BEN)         W, 87-77           1/27         at Villanova* (3/3) (ESPN)         L, 72-90           1/30         at Rutgers* (ESPN2)         L, 73-74           2/4         CINCINNATI* (ESPN)         W, 83-65           2/7         USF* (BEN)         Noon           2/11         at Seton Hall* (ESPNU)         7:00 p.m.           2/14         ST. JOHN'S* (BEN)         7:30 p.m.           2/24         PITTSBURGH* (ESPN2)         7:00 p.m.			
12/6         UCF         W, 90-72           12/9         IUPUI         W, 93-70           12/12         LOYOLA MARYMOUNT         L, 85-87           12/19         UCLA (CBS)         W, 84-73           12/22         BUCKNELL         W, 101-69           12/30         PROVIDENCE* (BEN)         W, 93-78           1/2         at Connecticut* (10/10) (ESPNU)         L, 70-82           1/5         at USF* (ESPNU)         W, 74-73           1/9         WEST VIRGINIA* (8/8) (ESPNU)         W, 70-68           1/16         at Cincinnati* (ESPNU)         L, 58-60           1/18         SYRACUSE* (5/5) (ESPN)         L, 71-84           1/23         DEPAUL* (BEN)         W, 87-77           1/27         at Villanova* (3/3) (ESPN)         L, 72-90           1/30         at Rutgers* (ESPN2)         L, 73-74           2/4         CINCINNATI* (ESPN)         W, 83-65           2/7         USF* (BEN)         Noon           2/11         at Seton Hall* (ESPNU)         7:00 p.m.           2/14         ST. JOHN'S* (BEN)         7:30 p.m.           2/24         PITTSBURGH* (ESPN2)         7:00 p.m.           2/24         PITTSBURGH* (ESPNU)         7:00 p.m.			
12/9         IUPUI         W, 93-70           12/12         LOYOLA MARYMOUNT         L, 85-87           12/19         UCLA (CBS)         W, 84-73           12/22         BUCKNELL         W, 101-69           12/30         PROVIDENCE* (BEN)         W, 93-78           1/2         at Connecticut* (10/10) (ESPNU)         L, 70-82           1/5         at USF* (ESPNU)         W, 74-73           1/9         WEST VIRGINIA* (8/8) (ESPNU)         W, 70-68           1/16         at Cincinnati* (ESPNU)         L, 58-60           1/18         SYRACUSE* (5/5) (ESPN)         L, 71-84           1/23         DEPAUL* (BEN)         W, 87-77           1/27         at Villanova* (3/3) (ESPN)         L, 72-90           1/30         at Rutgers* (ESPN2)         L, 73-74           2/4         CINCINNATI* (ESPN)         W, 83-65           2/7         USF* (BEN)         Noon           2/11         at Seton Hall* (ESPNU)         7:00 p.m.           2/14         ST. JOHN'S* (BEN)         7:30 p.m.           2/24         PITTSBURGH* (ESPN2)         7:00 p.m.           2/24         PITTSBURGH* (ESPN2)         7:00 p.m.           3/9-13         BIG EAST Championship			
12/12         LOYOLA MARYMOUNT         L, 85-87           12/19         UCLA (CBS)         W, 84-73           12/22         BUCKNELL         W, 101-69           12/30         PROVIDENCE* (BEN)         W, 93-78           1/2         at Connecticut* (10/10) (ESPNU)         L, 70-82           1/5         at USF* (ESPNU)         W, 74-73           1/9         WEST VIRGINIA* (8/8) (ESPNU)         W, 70-68           1/16         at Cincinnati* (ESPNU)         L, 58-60           1/18         SYRACUSE* (5/5) (ESPN)         L, 71-84           1/23         DEPAUL* (BEN)         W, 87-77           1/27         at Villanova* (3/3) (ESPN)         L, 72-90           1/30         at Rutgers* (ESPN2)         L, 73-74           2/4         CINCINNATI* (ESPN)         W, 83-65           2/7         USF* (BEN)         Noon           2/11         at Seton Hall* (ESPNU)         7:00 p.m.           2/14         ST. JOHN'S* (BEN)         7:30 p.m.           2/24         PITTSBURGH* (ESPN2)         7:00 p.m.           2/24         PITTSBURGH* (ESPN)         7:00 p.m.           3/3         CONNECTICUT* (ESPN)         7:00 p.m.           3/9-13         BIG EAST Championship <td></td> <td></td> <td></td>			
12/19         UCLA (CBS)         W, 84-73           12/22         BUCKNELL         W, 101-69           12/30         PROVIDENCE* (BEN)         W, 93-78           1/2         at Connecticut* (10/10) (ESPNU)         L, 70-82           1/5         at USF* (ESPNU)         W, 74-73           1/9         WEST VIRGINIA* (8/8) (ESPNU)         W, 70-68           1/16         at Cincinnati* (ESPNU)         L, 58-60           1/18         SYRACUSE* (5/5) (ESPN)         L, 71-84           1/23         DEPAUL* (BEN)         W, 87-77           1/27         at Villanova* (3/3) (ESPN)         L, 72-90           1/30         at Rutgers* (ESPN2)         L, 73-74           2/4         CINCINNATI* (ESPN)         W, 83-65           2/7         USF* (BEN)         Noon           2/11         at Seton Hall* (ESPNU)         7:00 p.m.           2/14         ST. JOHN'S* (BEN)         7:30 p.m.           2/17         at Louisville* (ESPN2)         7:00 p.m.           2/24         PITTSBURGH* (ESPN2)         7:00 p.m.           2/27         at Georgetown* (CBS)         Noon           3/3         CONNECTICUT* (ESPN)         7:00 p.m.           3/9-13         BIG EAST Championship			
12/22         BUCKNELL         W, 101-69           12/30         PROVIDENCE* (BEN)         W, 93-78           1/2         at Connecticut* (10/10) (ESPNU)         L, 70-82           1/5         at USF* (ESPNU)         W, 74-73           1/9         WEST VIRGINIA* (8/8) (ESPNU)         W, 70-68           1/16         at Cincinnati* (ESPNU)         L, 58-60           1/18         SYRACUSE* (5/5) (ESPN)         L, 71-84           1/23         DEPAUL* (BEN)         W, 87-77           1/27         at Villanova* (3/3) (ESPN)         L, 72-90           1/30         at Rutgers* (ESPN2)         L, 73-74           2/4         CINCINNATI* (ESPN)         W, 83-65           2/7         USF* (BEN)         Noon           2/11         at Seton Hall* (ESPNU)         7:00 p.m.           2/14         ST. JOHN'S* (BEN)         7:30 p.m.           2/17         at Louisville* (ESPN2)         7:00 p.m.           2/24         PITTSBURGH* (ESPN2)         7:00 p.m.           2/27         at Georgetown* (CBS)         Noon           3/3         CONNECTICUT* (ESPN)         7:00 p.m.           3/9-13         BIG EAST Championship           3/18-21         NCAA First & Second Rounds			, ,
12/30         PROVIDENCE* (BEN)         W, 93-78           1/2         at Connecticut* (10/10) (ESPNU)         L, 70-82           1/5         at USF* (ESPNU)         W, 74-73           1/9         WEST VIRGINIA* (8/8) (ESPNU)         W, 70-68           1/16         at Cincinnati* (ESPNU)         L, 58-60           1/18         SYRACUSE* (5/5) (ESPN)         L, 71-84           1/23         DEPAUL* (BEN)         W, 87-77           1/27         at Villanova* (3/3) (ESPN)         L, 72-90           1/30         at Rutgers* (ESPN2)         L, 73-74           2/4         CINCINNATI* (ESPN)         W, 83-65           2/7         USF* (BEN)         Noon           2/11         at Seton Hall* (ESPNU)         7:00 p.m.           2/14         ST. JOHN'S* (BEN)         7:30 p.m.           2/17         at Louisville* (ESPN2)         7:00 p.m.           2/24         PITTSBURGH* (ESPN2)         7:00 p.m.           2/27         at Georgetown* (CBS)         Noon           3/3         CONNECTICUT* (ESPN)         7:00 p.m.           3/9-13         BIG EAST Championship           3/18-21         NCAA First & Second Rounds           3/25-28         NCAA Championship           <			
1/2       at Connecticut* (10/10) (ESPNU)       L, 70-82         1/5       at USF* (ESPNU)       W, 74-73         1/9       WEST VIRGINIA* (8/8) (ESPNU)       W, 70-68         1/16       at Cincinnati* (ESPNU)       L, 58-60         1/18       SYRACUSE* (5/5) (ESPN)       L, 71-84         1/23       DEPAUL* (BEN)       W, 87-77         1/27       at Villanova* (3/3) (ESPN)       L, 72-90         1/30       at Rutgers* (ESPN2)       L, 73-74         2/4       CINCINNATI* (ESPN)       W, 83-65         2/7       USF* (BEN)       Noon         2/11       at Seton Hall* (ESPNU)       7:00 p.m.         2/14       ST. JOHN'S* (BEN)       7:30 p.m.         2/17       at Louisville* (ESPN2)       7:00 p.m.         2/24       PITTSBURGH* (ESPN2)       7:00 p.m.         2/27       at Georgetown* (CBS)       Noon         3/3       CONNECTICUT* (ESPN)       7:00 p.m.         3/9-13       BIG EAST Championship         3/18-21       NCAA First & Second Rounds         3/25-28       NCAA Championship         4/3       NCAA Final Four - Semifinals			
1/5       at USF* (ESPNU)       W, 74-73         1/9       WEST VIRGINIA* (8/8) (ESPNU)       W, 70-68         1/16       at Cincinnati* (ESPNU)       L, 58-60         1/18       SYRACUSE* (5/5) (ESPN)       L, 71-84         1/23       DEPAUL* (BEN)       W, 87-77         1/27       at Villanova* (3/3) (ESPN)       L, 72-90         1/30       at Rutgers* (ESPN2)       L, 73-74         2/4       CINCINNATI* (ESPN)       W, 83-65         2/7       USF* (BEN)       Noon         2/11       at Seton Hall* (ESPNU)       7:00 p.m.         2/14       ST. JOHN'S* (BEN)       7:30 p.m.         2/17       at Louisville* (ESPN2)       7:00 p.m.         2/24       PITTSBURGH* (ESPN2)       7:00 p.m.         2/27       at Georgetown* (CBS)       Noon         3/3       CONNECTICUT* (ESPN)       7:00 p.m.         3/9-13       BIG EAST Championship       2:00 p.m.         3/9-13       BIG EAST Championship         3/18-21       NCAA First & Second Rounds         3/25-28       NCAA Championship         4/3       NCAA Final Four - Semifinals			· · · · · · · · · · · · · · · · · · ·
1/9       WEST VIRGINIA* (8/8) (ESPNU)       W, 70-68         1/16       at Cincinnati* (ESPNU)       L, 58-60         1/18       SYRACUSE* (5/5) (ESPN)       L, 71-84         1/23       DEPAUL* (BEN)       W, 87-77         1/27       at Villanova* (3/3) (ESPN)       L, 72-90         1/30       at Rutgers* (ESPN2)       L, 73-74         2/4       CINCINNATI* (ESPN)       W, 83-65         2/7       USF* (BEN)       Noon         2/11       at Seton Hall* (ESPNU)       7:00 p.m.         2/14       ST. JOHN'S* (BEN)       7:30 p.m.         2/17       at Louisville* (ESPN2)       7:00 p.m.         2/24       PITTSBURGH* (ESPN2)       7:00 p.m.         2/27       at Georgetown* (CBS)       Noon         3/3       CONNECTICUT* (ESPN)       7:00 p.m.         3/9-13       BIG EAST Championship         3/18-21       NCAA First & Second Rounds         3/25-28       NCAA Championship         4/3       NCAA Final Four - Semifinals			
1/16       at Cincinnati* (ESPNU)       L, 58-60         1/18       SYRACUSE* (5/5) (ESPN)       L, 71-84         1/23       DEPAUL* (BEN)       W, 87-77         1/27       at Villanova* (3/3) (ESPN)       L, 72-90         1/30       at Rutgers* (ESPN2)       L, 73-74         2/4       CINCINNATI* (ESPN)       W, 83-65         2/7       USF* (BEN)       Noon         2/11       at Seton Hall* (ESPNU)       7:00 p.m.         2/17       at Louisville* (ESPN2)       7:00 p.m.         2/24       PITTSBURGH* (ESPN2)       7:00 p.m.         2/27       at Georgetown* (CBS)       Noon         3/3       CONNECTICUT* (ESPN)       7:00 p.m.         3/9-13       BIG EAST Championship       2:00 p.m.         3/9-13       BIG EAST Championship       NCAA First & Second Rounds         3/25-28       NCAA Championship         4/3       NCAA Final Four - Semifinals			
1/18         SYRACUSE* (5/5) (ESPN)         L, 71-84           1/23         DEPAUL* (BEN)         W, 87-77           1/27         at Villanova* (3/3) (ESPN)         L, 72-90           1/30         at Rutgers* (ESPN2)         L, 73-74           2/4         CINCINNATI* (ESPN)         W, 83-65           2/7         USF* (BEN)         Noon           2/11         at Seton Hall* (ESPNU)         7:00 p.m.           2/14         ST. JOHN'S* (BEN)         7:30 p.m.           2/17         at Louisville* (ESPN2)         7:00 p.m.           2/24         PITTSBURGH* (ESPN2)         7:00 p.m.           2/27         at Georgetown* (CBS)         Noon           3/3         CONNECTICUT* (ESPN)         7:00 p.m.           3/9-13         BIG EAST Championship         2:00 p.m.           3/9-13         BIG EAST Championship           3/18-21         NCAA First & Second Rounds           3/25-28         NCAA Championship           4/3         NCAA Final Four - Semifinals	1/9		
1/23         DEPAUL* (BEN)         W, 87-77           1/27         at Villanova* (3/3) (ESPN)         L, 72-90           1/30         at Rutgers* (ESPN2)         L, 73-74           2/4         CINCINNATI* (ESPN)         W, 83-65           2/7         USF* (BEN)         Noon           2/11         at Seton Hall* (ESPNU)         7:00 p.m.           2/14         ST. JOHN'S* (BEN)         7:30 p.m.           2/17         at Louisville* (ESPN2)         7:00 p.m.           2/24         PITTSBURGH* (ESPN2)         7:00 p.m.           2/27         at Georgetown* (CBS)         Noon           3/3         CONNECTICUT* (ESPN)         7:00 p.m.           3/9-13         BIG EAST Championship         2:00 p.m.           3/9-13         BIG EAST Championship         NCAA First & Second Rounds           3/25-28         NCAA Championship           4/3         NCAA Final Four - Semifinals			, , , , , , , , , , , , , , , , , , ,
1/27       at Villanova* (3/3) (ESPN)       L, 72-90         1/30       at Rutgers* (ESPN2)       L, 73-74         2/4       CINCINNATI* (ESPN)       W, 83-65         2/7       USF* (BEN)       Noon         2/11       at Seton Hall* (ESPNU)       7:00 p.m.         2/14       ST. JOHN'S* (BEN)       7:30 p.m.         2/17       at Louisville* (ESPN2)       7:00 p.m.         2/24       PITTSBURGH* (ESPN2)       7:00 p.m.         2/27       at Georgetown* (CBS)       Noon         3/3       CONNECTICUT* (ESPN)       7:00 p.m.         3/6       at Marquette* (BEN)       2:00 p.m.         3/9-13       BIG EAST Championship         3/18-21       NCAA First & Second Rounds         3/25-28       NCAA Championship         4/3       NCAA Final Four - Semifinals	1/18		
1/30       at Rutgers* (ESPN2)       L, 73-74         2/4       CINCINNATI* (ESPN)       W, 83-65         2/7       USF* (BEN)       Noon         2/11       at Seton Hall* (ESPNU)       7:00 p.m.         2/14       ST. JOHN'S* (BEN)       7:30 p.m.         2/17       at Louisville* (ESPN2)       7:00 p.m.         2/24       PITTSBURGH* (ESPN2)       7:00 p.m.         2/27       at Georgetown* (CBS)       Noon         3/3       CONNECTICUT* (ESPN)       7:00 p.m.         3/6       at Marquette* (BEN)       2:00 p.m.         3/9-13       BIG EAST Championship         3/18-21       NCAA First & Second Rounds         3/25-28       NCAA Championship         4/3       NCAA Final Four - Semifinals	1/23		W, 87-77
2/4         CINCINNATI* (ESPN)         W, 83-65           2/7         USF* (BEN)         Noon           2/11         at Seton Hall* (ESPNU)         7:00 p.m.           2/14         ST. JOHN'S* (BEN)         7:30 p.m.           2/17         at Louisville* (ESPN2)         7:00 p.m.           2/24         PITTSBURGH* (ESPN2)         7:00 p.m.           2/27         at Georgetown* (CBS)         Noon           3/3         CONNECTICUT* (ESPN)         7:00 p.m.           3/6         at Marquette* (BEN)         2:00 p.m.           3/9-13         BIG EAST Championship           3/18-21         NCAA First & Second Rounds           3/25-28         NCAA Championship           4/3         NCAA Final Four - Semifinals	1/27		L, 72-90
2/7         USF* (BEN)         Noon           2/11         at Seton Hall* (ESPNU)         7:00 p.m.           2/14         ST. JOHN'S* (BEN)         7:30 p.m.           2/17         at Louisville* (ESPN2)         7:00 p.m.           2/24         PITTSBURGH* (ESPN2)         7:00 p.m.           2/27         at Georgetown* (CBS)         Noon           3/3         CONNECTICUT* (ESPN)         7:00 p.m.           3/6         at Marquette* (BEN)         2:00 p.m.           3/9-13         BIG EAST Championship           3/18-21         NCAA First & Second Rounds           3/25-28         NCAA Championship           4/3         NCAA Final Four - Semifinals	1/30		L, 73-74
2/11 at Seton Hall* (ESPNU) 7:00 p.m.  2/14 ST. JOHN'S* (BEN) 7:30 p.m.  2/17 at Louisville* (ESPN2) 7:00 p.m.  2/24 PITTSBURGH* (ESPN2) 7:00 p.m.  2/27 at Georgetown* (CBS) Noon  3/3 CONNECTICUT* (ESPN) 7:00 p.m.  3/6 at Marquette* (BEN) 2:00 p.m.  3/9-13 BIG EAST Championship  3/18-21 NCAA First & Second Rounds  3/25-28 NCAA Championship  4/3 NCAA Final Four - Semifinals	2/4	CINCINNATI* (ESPN)	W, 83-65
2/14       ST. JOHN'S* (BEN)       7:30 p.m.         2/17       at Louisville* (ESPN2)       7:00 p.m.         2/24       PITTSBURGH* (ESPN2)       7:00 p.m.         2/27       at Georgetown* (CBS)       Noon         3/3       CONNECTICUT* (ESPN)       7:00 p.m.         3/6       at Marquette* (BEN)       2:00 p.m.         3/9-13       BIG EAST Championship         3/18-21       NCAA First & Second Rounds         3/25-28       NCAA Championship         4/3       NCAA Final Four - Semifinals	2/7		Noon
2/17 at Louisville* (ESPN2) 7:00 p.m.  2/24 PITTSBURGH* (ESPN2) 7:00 p.m.  2/27 at Georgetown* (CBS) Noon  3/3 CONNECTICUT* (ESPN) 7:00 p.m.  3/6 at Marquette* (BEN) 2:00 p.m.  3/9-13 BIG EAST Championship  3/18-21 NCAA First & Second Rounds  3/25-28 NCAA Championship  4/3 NCAA Final Four - Semifinals	2/11		7:00 p.m.
2/24 PITTSBURGH* (ESPN2) 7:00 p.m. 2/27 at Georgetown* (CBS) Noon 3/3 CONNECTICUT* (ESPN) 7:00 p.m. 3/6 at Marquette* (BEN) 2:00 p.m. 3/9-13 BIG EAST Championship 3/18-21 NCAA First & Second Rounds 3/25-28 NCAA Championship 4/3 NCAA Final Four - Semifinals	2/14		7:30 p.m.
2/27 at Georgetown* (CBS) Noon 3/3 CONNECTICUT* (ESPN) 7:00 p.m. 3/6 at Marquette* (BEN) 2:00 p.m. 3/9-13 BIG EAST Championship 3/18-21 NCAA First & Second Rounds 3/25-28 NCAA Championship 4/3 NCAA Final Four - Semifinals	2/17	at Louisville* (ESPN2)	7:00 p.m.
3/3 CONNECTICUT* (ESPN) 7:00 p.m. 3/6 at Marquette* (BEN) 2:00 p.m. 3/9-13 BIG EAST Championship 3/18-21 NCAA First & Second Rounds 3/25-28 NCAA Championship 4/3 NCAA Final Four - Semifinals	2/24	PITTSBURGH* (ESPN2)	7:00 p.m.
3/6 at Marquette* (BEN) 2:00 p.m. 3/9-13 BIG EAST Championship 3/18-21 NCAA First & Second Rounds 3/25-28 NCAA Championship 4/3 NCAA Final Four - Semifinals	2/27	at Georgetown* (CBS)	Noon
3/9-13 BIG EAST Championship 3/18-21 NCAA First & Second Rounds 3/25-28 NCAA Championship 4/3 NCAA Final Four - Semifinals	3/3	CONNECTICUT* (ESPN)	7:00 p.m.
3/18-21 NCAA First & Second Rounds 3/25-28 NCAA Championship 4/3 NCAA Final Four - Semifinals	3/6	at Marquette* (BEN)	2:00 p.m.
3/25-28 NCAA Championship 4/3 NCAA Final Four - Semifinals	3/9-13	BIG EAST Championship	.
3/25-28 NCAA Championship 4/3 NCAA Final Four - Semifinals			
4/3 NCAA Final Four - Semifinals	3/25-28		
4/5 NCAA FInal Four - Final	4/3		
	4/5	NCAA FInal Four - Final	

- # Exhibition Game
- ! Chicago Invitational Challenge
- \* BIG EAST Conference Game

Home games in **BOLD CAPS** 

All times are EST

( ) - indicates Associated Press and ESPN/USA Today rankings at time of game

# Game 24





Notre Dame (16-7, 5-5) vs. USF (15-7, 5-5) Sunday, Feb. 7, 2010 • 12:00 p.m. Purcell Pavilion at the Joyce Center (9,154) Notre Dame, Ind.

TV: BIG EAST Network Game of the Week Lou Canellis (play-by-play analyst)
Tim Welsh (color analyst)

**Radio:** Jack Nolan (play-by-play analyst)

Notre Dame Sports Properties originates the Notre Dame Radio Network which includes: WSBT AM 960 (South Bend, Ind.); WLS AM 890 (Chicago, Ill.); WXNT-AM 1420 in Indianapolis, Ind.; WEFM FM 95.9 (Michigan City, Ind.); WLYV AM 1450 (Ft. Wayne, Ind.); ESPN AM 1480 – WRSW (Warsaw, Ind.); WLUV AM 1520 (Rockford, Ill.); WVIL FM 101.3 (Jacksonville, Ill.); KWOC AM 930 (Poplar Bluff, Mo.); WJLS AM 560 (Beckley, W. Va.); WKKX AM 1600 (Wheeling, W. Va.); SIRIUS Satellite (159) and XM Radio (117); and www.und.com.

**Real-Time Stats:** Live in-game statistics are available for all home games via the Notre Dame athletic website (www.und.com).

#### Notre Dame vs. USF

- Coming off an 83-65 victory over Cincinnati that ended a two-game skid, the Irish men's basketball team (16-7, 5-5) finishes out a two-game homestand on Sunday afternoon (Feb. 7) when it entertains the USF Bulls (15-7, 5-5).
- This will be the second meeting of the season between the two teams. USF is one of Notre Dame's three repeat opponents in 2009-10. The Irish will be looking for a sweep of the Bulls in Sunday's matchup after posting a one-point decision, 74-73, on Jan. 5 in Tampa.
- Notre Dame is 3-2 versus its repeat opponents this season. With the win over the Bearcats on Thursday, the Irish split their series with Cincinnati. Notre Dame's third repeat opponent this year is Connecticut. The Irish fell to the Huskies 82-70 on Jan. 2 in Hartford. Notre Dame and Connecticut face each other again on March 3 in the regular-season home finale for the Irish.
- Notre Dame leads the all-time series 5-1 and are 3-0 against the Bulls at Purcell Pavilion. Mike Brey is 5-1 all-time against USF in his coaching career.
- With the win over Cincinnati, Mike Brey collected his 97th BIG EAST win (includes conference regular-season and championship contests) and is now tied for sixth with Steve Lappas for most career wins in the league.

					PI	ROBABI	E STAR	TING LINEUP
						20	009-10 St	tatistics
No.	Player	Pos	Ht.	Wt.	Yr.	PPG.	RPG	Notes
1	Tyrone Nash	F	6-8	220	Jr.	7.6	5.3	Averaging career-high figures in points and rebounds
44	Luke Harangody	F	6-8	246	Sr.	24.8	9.9	Scored a season-high 37 points versus Cincinnati
21	Tim Abromaitis	F	6-8	235	Jr.	16.9	4.7	Has scored 20+ points in six games this season
3	Tory Jackson	G	5-11	195	Sr.	7.7	2.8	Carries a 3.59 assist-to-turnover ratio
23	Ben Hansbrough	G	6-3	206	Sr.	11.7	3.6	Tallied 12 pts., nine assts. & eight rebs. against Cincinnati
						O	FF THE B	BENCH
						20	009-10 St	tatistics
No.	Player	Pos	Ht.	Wt.	Yr.	PPG.	RPG	Notes
5	Tom Kopko	G	6-2	183	Jr.	1.0	0.0	Matched a season-high total with three points vs. Bucknell
14	Scott Martin	G	6-8	219	Jr.			Will miss entire season with a torn ACL
20	Jonathan Peoples	G	6-3	207	Sr.	4.6	2.2	Scored a career-high 23 points against Providence on Dec. 30
25	Tom Knight	F	6-9	251	Fr.			Has not played this season
32	Joey Brooks	G	6-5	215	Fr.	2.4	0.5	Scored five points versus West Virginia
33	Mike Broghammer	F	6-9	245	Fr.	2.0	1.2	Matched a career-high total with five points versus Bucknell
34	Carleton Scott	F	6-7	217	Jr.	3.2	3.5	Averaging career-high figures in points and rebounds
41	Tim Andree	F	6-8	210	Sr.	0.6	0.4	Fourth-year walk-on; father Tim played basketball at ND (1979-83)
45	Jack Cooley	F	6-9	244	Fr.	0.8	1.6	Notched career-highs in points (5) and rebounds (8) vs. Bucknell

With three more conference wins, Brey would become just the sixth coach in BIG EAST history win 100 victories.

- Notre Dame has won 66 of its last 71 (.930) home games and is 28-4 (.875) in its last 32 BIG EAST regular-season home contests.
- Notre Dame is 1-3 versus ranked teams this season. The Irish produced a 70-68 win over then No. 8 West Virginia at Purcell Pavilion on Jan. 8. The other losses have come against No. 10 Connecticut (70-62) and No. 3 Villanova (90-72) on the road and to No. 5 Syracuse (84-71) at home.
- In its win over Cincinnati, **Luke Harangody** registered the 62nd double-double of his career and 11th of the season with a season-high 37 points and 14 rebounds. **Tim Abromaitis** topped the 20-point mark for the sixth time this season and third time in the last five games. **Ben Hansbrough** nearly pulled off a triple-double with 12 points, nine assists and eight rebounds. After getting outrebounded by 19 boards in the first game, the Irish posted a 41-32 advantage in this contest. Notre Dame also dished off 25 assists and committed just nine turnovers in the game.
- Notre Dame is 3-11 in its last 14 BIG EAST regular-season road games.

### **Checking The National Statistics**

- Luke Harangody currently is second nationally with a 24.8 scoring average and is tied for 22nd in rebounding (9.9).
- Tory Jackson is second nationally in assist-to-turnover ratio (3.59, while **Ben Hansbrough** is third at 3.50. Jackson is tied for 17th in assists (5.8).
- **Tim Abromaitis** is second nationally in three-point field goal percentage (.486) and 26th in free-throw percentage (.872).
- As a team in the national statistics, Notre Dame ranks first in assist-to-turnover ratio (1.82), third in assists (18.7), 26th in field goal percentage (.478), 20th in scoring offense (80.0) and 26th in three-point field goal percentage (.478).

#### Notre Dame Basketball Raises \$250,000 For Haiti

• Fundraising efforts held in conjunction with the Notre Dame men's basketball game against DePaul (Jan. 23) and women's basketball contest versus West Virginia (Jan. 24) raised more than \$250,000 in donations for the relief efforts in Haiti in the aftermath of the devastating earthquake. Notre Dame donated full gate receipts and net concession revenue from both

games. In addition, a collection organized by the Notre Dame Student-Athlete Advisory Council raised more than \$25,000 from fans and alumni who contributed during the games. The Notre Dame Monogram Club also added a \$10,000 matching gift to the student total.

# Brey Gets Wins No. 200, No. 300

- Notre Dame's win over Providence on Dec. 30 gave head coach Mike Brey his 200th win with the Irish. In his 10th season along the Irish sidelines, he owns a 204-108 (.654) record. He is one of only three coaches in school history with 200 career wins. George Keogan (1923-43) won 327 games during his tenure, while Digger Phelps (1971-91) earned 393 victories during his 20-year tenure. Brey's 100th win with the Irish came on Feb. 16, 2005 in a 70-64 victory at home against Georgetown.
- Brey picked up his 300th career win against USF on Jan. 5. He owns a 303-160 (.654) ledger in 15 seasons as head coach.

# **Another Honor For Harangody**

• Luke Harangody was named as one of 10 finalists for the Lowe's Senior CLASS Award this week. To be eligible, a student-athlete must be classified as an NCAA Division I senior and have notable achievements in four areas of excellence — classroom, character, community service and competition. An acronym for Celebrating Loyalty and Achievement for Staying in School, the Lowe's Senior CLASS award focuses on the total student-athlete and encourages students to use their platform in athletics to make a positive impact as teachers in

	Series vs. USF		
Notre Dam			
Home: 3-0,	Away: 2-1, Neutral: 0-0		
Date	Site	Result	Score
2-15-06	Notre Dame, IN	W	62-55
1-21-07	Notre Dame, IN	W	82-58
2-3-07	Tampa, FL	L	63-69
3-8-08	Tampa, FL	W	67-60
2-15-09	Notre Dame, IN	W	67-57
1-5-10	Tampa, FL	W	74-73



their communities.

- Joining Harangody as one of the 10 finalists are Matt Bouldin (Gonzaga), Da'Sean Butler (West Virginia), Marquis Hall (Lehigh), Damion James (Texas), Adam Koch (Northern Iowa), Chris Kramer (Purdue), Raymar Morgan (Michigan State), Jon Scheyer (Duke) and Josh Young (Drake).
- The winner will be announced at the 2010 Men's Final Four in April.

#### **Abromaitis Earns Academic All-District Honors**

- Tim Abromaitis was selected to the 2010 ESPN The Magazine/CoSIDA (College Sports Information Directors of America Academic All-District V First Team and is now among 40 individuals whose names will appear on the national ballot. He is a finance major in the Mendoza College of Business and owns a 3.72 grade points average. A three-time Dean's List honoree, he will graduate in May 2010 (one full year ahead of his class) and will enroll in Notre Dame's one-year intensified MBA program during the 2010-11 school year.
- Also named to the District V team were Gordon Hayward and Matt Howard of Butler, E'Twaun Moore of Purdue and David Nurse of Western Illinois.

#### **Check Out This Stat Line**

- In Notre Dame's win against DePaul on Jan. 23, the Irish dished off 22 assists and turned the ball over just twice. The two turnovers were the fewest ever for Notre Dame during Mike Brey's tenure and the fewest for an Irish team in a BIG EAST game. The Irish did not commit a turnover until the 10:31 mark of the second half.
- Notre Dame did not turn the ball over in the first half. It was the first time that an Irish team under Brey did not commit a turnover in the first half and it was the second non-turnover half for the Irish in the Brey era.
- The Fighting Irish have had nine games this season with 20plus assists.

# **Double Duty**

- It's been a busy last few weeks for first-year assistant men's basketball coach Martin Ingelsby as he and his wife Colleen became first-time parents. The couple welcomed twins (William Thomas and Kate Elizabeth) on Tuesday, Dec. 15 at 9:30 a.m. Ingelsby, who played point guard for the Irish from 1997-2001 and served as Notre Dame's coordinator of basketball operations for six years, was promoted to his current position in July 2009.
- During the week the twins were born, Ingelsby was the assistant responsible for the UCLA scout on Dec. 19.

#### **Hot Shots**

- Notre Dame shot a season-best 60.7 percent against Bucknell on Dec. 22.
- Notre Dame shot 53.8 percent from the field against West Virginia on Jan. 9 which marked the second time this season that the Irish shot better than 50.0 percent.
- The Irish shot 75.0 percent (18-24) in the first half against the Mountaineers and that was the best-ever shooting percentage by a Notre Dame team in a half under head coach Mike Brey. In that contest, the Irish also finished the game by hitting 53.8 percent (7-13) from beyond the three-point arc. The Irish have shot better than 50.0 percent from three-point range in six contests.

### Streaking Along

- Luke Harangody, who has scored in double figures in all 23 games this season, has a 28-game double-figure scoring streak heading into the USF game. That is the second-longest streak of his career. The longest double-figure scoring streak of his career is 50 games.
- Harangody has scored in double figures in all but 13 of the 122 games he has played in during his college career.

### **Moving Up The Charts**

• Luke Harangody reached the 2,000-point plateau against Idaho State (Dec. 1) with the game's first basket to become the program's seventh 2,000-point scorer and joined Austin Carr - 2,560 points (1968-71); Adrian Dantley - 2,223 (1973-76); Chris Thomas - 2,195 points (2001-05); Pat Garrity -2,085 (1994-98) and Troy Murphy - 2,058 (1998-01) in that illustrious group. He currently is second in program history with 2,393 career points. Harangody also is the first player in school history to score 2,000 points and grab 1,000 rebounds. Harangody reached the 1,000-rebound mark against Kennesaw State on Nov. 24 and now has 1,177 career rebounds, which ranks second in school history. He is just the fifth player in Notre Dame basketball history to grab 1,000 rebounds.

#### Ironmen

- Irish seniors Luke Harangody, Tory Jackson and Jonathan **Peoples** have logged heavy playing time in their Irish careers. The trio has played in a combined 364 contests and been in the starting lineup on 226 occasions.
- Harangody has made 106 consecutive starts in the 122 contests he has played as he earned a spot in the starting lineup in the 16th game of his freshman season. He has averaged 29.5 minutes per game throughout his playing career. He missed the only two games of his career last season when

# National Polls (Feb. 1)

#### AP Top 25

- 1. Kansas
- 2. Villanova
- 3. Syracuse
- 4. Kentucky
- 5. Michigan State
- 6. West Virginia
- 7. Georgetown
- 8. Purdue
- 9. Texas
- 10. Kansas State Duke
- 12. BYU
- 13. Ohio State
- 14. Tennessee
- 15. New Mexico
- 16. Wisconsin
- 17. Gonzaga
- 18. Vanderbilt
- 19. Temple
- 20. Baylor
- 21. Georgia Tech
- 22. Pittsburgh
- 23. Butler
- 24. Northern Iowa
- 25. Mississippi

# ESPN/USA Today Coaches Poll

- 1. Kansas
- 2. Villanova
- 3. Kentucky
- 4. Syracuse
- 5. Michigan State
- 6. West Virginia
- 7. Purdue

#### 8. Georgetown

- 9. Duke
- 10. Texas
- 11. Kansas State
- 12. BYU
- 13. Gonzaga
- 14. Tennessee
- 15. Butler
- 16. Wisconsin
- 17. Temple
- 18. Ohio State
- 19. Georgia Tech 20. Vanderbilt
- 21. Pittsburgh
- 22. Northern Iowa
- 23. New Mexico
- 24. Baylor
- 25. Cornell



he was diagnosed with pneumonia. His 106 starts ranks eighth all-time.

- Jackson has never missed a game during his collegiate career (124 contests) and has started 110 games (sixth all-time) while averaging 32.4 minutes per game.
- Harangody and Jackson are two of eight players in Notre Dame history with 100 or more career starts.
- Peoples has played in 118 career games. He started the first eight games of this season and has earned 10 starts overall during his career.

### **Thirty Something Guys**

- Luke Harangody's season-high 37-point outing against Cincinnati on Thursday night marked the fifth time this season that he scored 30-plus points in a game.
- Harangody's 36-point outing against USF on Jan. 5 marked his second straight 30-point performance after finishing with 31 in Notre Dame's loss at Connecticut on Jan. 2. It marked the second time in his career that he has produced back-to-back 30-point outings. Last year against Georgetown, he scored 31 points and followed that up with 30-point outing against Seton Hall.
- The last Notre Dame player to score 30-plus points in three consecutive games was Adrian Dantley as he scored 30-plus points in six straight games in 1976 34 vs. Pittsburgh (1-13-76), 33 vs. Ball State (1-14-76), 35 vs. Xavier (1-17-76), 30 vs. St. Joseph's (1-21-76), 30 vs. UCLA (1-24-76) and 31 vs. DePaul (1-28-76).
- Harangody's other two 30-point outings have come against Liberty (32 points) and Syracuse (31 points).
- Tim Abromaitis has two 30-point outings of his own this season. He scored 31 points against Central Florida on Dec. 6 and netted 30 points against DePaul on Jan. 23 which marked a career-high in BIG EAST play for the Irish junior.

#### **Terrific Tory**

- Tory Jackson dished off a career-high 15 assists against Syracuse on Jan. 18, including 10 in the first half. It marked the seventh time in his career that he dished off 10 or more assists.
- The 15 assists were the most for an Irish player in a BIG EAST game and the most since Tim Singleton dished off 14 against Dayton on Feb. 21, 1989.
- Jackson has turned the ball over just 37 times this season and has had six games this season in which he hasn't turned the ball over.

# **Block Party**

- Notre Dame's 10 blocked shots against IUPUI on Dec. 9 were the most for the Irish since they blocked 10 against Mt. St. Mary's on Nov. 29, 2003.
- Luke Harangody and Carleton Scott both registered career-high block totals with five and three, respectively, against the Jaguars. Jonathan Peoples and Tim Abromaitis also added blocks in the contest.
- Harangody currently ranks eighth in Notre Dame history with 93 career blocks.

#### **Double Trouble**

• Luke Harangody has posted 11 double-doubles this season. He has 62 in his career and eclipsed the program mark of 56 set by LaPhonso Ellis from 1988-92. Harangody notched 25 double-doubles one season ago after registering 19 as a sophomore. He had seven double-doubles during his freshman campaign.

#### **Double The Pleasure Three Times**

• Notre Dame got double-doubles from three players in its win over DePaul on Jan. 23. **Luke Harangody** netted 24 points and grabbed 11 rebounds. **Ben Hansbrough** scored 15 points and grabbed a career-best 10 rebounds. **Tyrone Nash** was the third Irish player to produce a double-double as he matched his career with 13 points along with collecting 10 boards. It marked the first double-double of his career.

BIG EAST Conference All-Time Leaders							
Points (league games on	Points (league games only)						
1. Lawrence Moten	Syracuse	1991-95	1,405				
2. Troy Bell	Boston College	1999-03	1,388				
3. Terry Dehere	Seton Hall	1989-93	1,320				
4. Luke Harangody	<b>Notre Dame</b>	2006-	1,292				
5. Chris Mullin	St. John's	1981-85	1,290				
6. Kerry Kittles	Villanova	1992-96	1,288				
7. Dana Barros	Boston College	1985-89	1,257				
8. Felipe Lopez	St. John's	1994-98	1,222				
9. Bill Curley	Boston College	1990-94	1,177				
10. Ryan Gomes	Providence	2001-05	1,173				
11. John Wallace	Syracuse	1992-96	1,170				
12. Malik Sealy	St. John's	1988-92	1,165				
13. Zendon Hamilton	St. John's	1994-98	1,152				
14. Danya Abrams	Boston College	1993-97	1,148				
15. Eric Murdock	Providence	1987-91	1,145				
16. Chris Smith	Connecticut	1988-92	1,140				
17. Jamel Thomas	Providence	1995-99	1,135				
18. Andre McCloud	Seton Hall	1982-86	1,113				
19. Pat Garrity	Notre Dame	1995-98	1,107				
20. Chris Thomas	Notre Dame	2001-05	1,099				
21. Tim James	Miami	1995-99	1,062				
22. Darius Rice	Miami	2000-04	1,060				
23. Charles Smith	Pittsburgh	1984-88	1,047				
24. Richard Hamilton	Connecticut	1996-99	1,046				
25. Jerel McNeal	Marquette	2005-09	1,038				
Rebounds (league game.	s only)						
1. Derrick Coleman	Syracuse	1986-90	701				
2. Luke Harangody	Notre Dame	2006-	639				
3. Michael Smith	Providence	1991-94	630				
4. Danya Abrams	Boston College	1993-97	609				
5. Geoff McDermott	Providence	2005-09	598				
6. Patrick Ewing	Georgetown	1981-85	597				
7. John Wallace	Syracuse	1992-96	582				
8. Zendon Hamilton	St. John's	1994-98	580				
Jeff Adrien	Connecticut	2005-09	580				
10. Bill Curley	Boston College	1990-94	561				

• The last time Notre Dame had three players register double-doubles was on Feb. 9, 2002 when the Irish had four players record double-doubles in a 116-111 victory at Georgetown that was decided in four overtimes.

# A New Era In Notre Dame Basketball — Purcell Pavilion at the Joyce Center

- Notre Dame basketball received a facelift in 2009-10 as the largest renovation in Joyce Center history signaled the opening of Purcell Pavilion. The \$26.3-million project, which began with groundbreaking ceremonies in September 2008, was made possible by lead gifts from Philip J. Purcell III, Vincent J. Naimoli and Mike Leep, Sr. The renovation encompassed construction of a new three-story structure at the south end of the arena that includes a new three-story lobby, the Notre Dame ticket operations (approximately 4,500 square feet) and a varsity shop to sell apparel and souvenirs (approximately 3,000 square feet), in addition to a new club seating and hospitality area. Replacement of the existing Joyce Center arena seating, including the installation of chair-back seating throughout the arena, took place during the summer of 2009 following Commencement Exercises in May.
- The arena is Purcell Pavilion at the Joyce Center and the new club/hospitality area (and two outdoor patios) will be named the Naimoli Family Sports Club Room. The new varsity shop will be named the Mike Leep Sr. Varsity Shop, while the three-story atrium is named after former Notre Dame athletic director Dick Rosenthal.

# Class of 2010 Aims For History

• The Irish senior class of **Luke Harangody**, **Tory Jackson**, **Jonathan Peoples** and **Tim Andree** is looking to become the all-time winningest class in career and BIG EAST Conference regularseason victories at Notre Dame. The quartet has an 86-38 record for a .694 winning percentage and is 38-24 (.613) overall in BIG EAST play. They need seven wins to surpass the 92 wins from the 1975-79 and 1977-81 classes. The most BIG EAST wins are 40 set by Irish teams from 2000-04 and 2004-08.

# **Andrean Honors Harangody**

- Luke Harangody was honored by his alma mater, Andrean High School, in a special ceremony on Dec. 5 as the school designated the evening *Luke Harangody Night*. Harangody's No. 40 jersey that he wore in high school was honored by the school in a pre-game ceremony and was the first-ever to be recognized in this special ceremony.
- Harangody led Andrean to a 67-29 record, won two Athletic Conference crowns (2005 and 2006) and three sectional titles. A two-time all-state and all-conference honoree, he finished his career with 1,527 points (18.8 ppg.) and 850 rebounds (10.5 rpg.).

#### Harangody Tabbed As National Player of the Week

• Luke Harangody was honored by the United States Basketball Writers Association (USBWA) as the Oscar Robertson National Player of the Week on Jan. 12 after averaging 30.0 points and 5.5 rebounds and shooting 57.9 percent (22-38) in Notre Dame's wins over USF and West Virginia. He topped the 30-point mark for the third time this season when he scored 36 points and grabbed six rebounds in the 74-73 victory against USF. He followed that up with 24 points and five rebounds in the win over the Mountaineers. Harangody also was named the BIG EAST Player of the Week for the fifth time in his career.

#### **Teleconference Schedules**

#### **2009-10 Notre Dame**

#### Men's Basketball Teleconference

Phone Number: 877-674-0006

Passcode: 517886

Tues., Feb. 16 10:00 a.m. (ET) Mon., Mar. 1 10:00 a.m. (ET)

#### 2009-10 BIG EAST Teleconferences

(Contact the BIG EAST Conference for teleconference number information) Feb. 18

11:00 a.m. Jay Wright, Villanova 11:08 a.m. Keno Davis, Providence Stan Heath, USF 11:16 a.m. 11:24 a.m. Iim Calhoun, Connecticut Norm Roberts, St. John's 11:32 a.m. 11:40 a.m. Jerry Wainwright, DePaul John Thompson, III, Georgetown 11:48 a.m. Bobby Gonzalez, Seton Hall 11:56 a.m.

# Feb. 11 and Feb. 25

11:56 a.m.

Buzz Williams, Marquette
Mike Brey, Notre Dame
Bob Huggins, West Virginia
Fred Hill, Rutgers
Jamie Dixon, Pittsburgh
Mick Cronin, Cincinnati
Jim Boeheim, Syracuse

# Harangody Tops Associated Press Preseason All-America Team

Rick Pitino, Louisville

- Luke Harangody was the leading vote-getter on the Associated Press Preseason All-America Team that was announced Nov. 2. Harangody received 57 votes from the 65-member media panel. Joining him on the preseason AP All-America team was junior Cole Aldrich of Kansas (49 votes), senior Sherron Collins of Kansas (39 votes), junior Patrick Patterson of Kentucky (35 votes) and junior Kyle Singler of Duke (30 votes).
- Harangody also was one of nine BIG EAST players named to the 50-person 2009-10 Naismith Trophy Preseason Watch List that was announced by the Atlanta Tipoff Club.
- He was recently named to the Wooden Award Midseason 30 List.

# Same Game, New Number

• Irish fans and opponents will not see the familiar No. 2 worn by **Tory Jackson** in his first three seasons as he has switched jersey numbers and is wearing No. 3 in 2009-10.

# **Points a Plenty**

- Notre Dame has scored 80-plus points in 14 of 23 contests this season and scored 90-plus points on six occasions.
- The Irish topped the 90-point mark for the second time in as many outings in the 93-78 win over Providence on Dec. 30.
- In a 101-69 victory over Bucknell on Dec. 22, the Irish topped the 100-point mark for the first time this season and the 12th time during Mike Brey's tenure.
- Currently, Notre Dame is averaging 80.0 ppg.



# Notre Dame's Records in 2009-10 when ... Played at the Purcell Pavilion......14-2 Played on the road......1-4 Played at a neutral site.....1-1 BIG EAST Conference record (all games) ......5-5 Non-conference record ......11-2 Leading at halftime......14-3 Trailing at halftime......0-4 Tied at halftime.....2-0 Playing an overtime game......0-0 Shoots .500 or less......6-7 Shoots better than opponent......14-2 Shoots worse than opponent.....2-5 Shoots same as opponent ......0-0 Makes more free throws than opponent......14-1 Makes less free throws than opponent ......1-6 Same number of free throws ......1-0 Outrebounds opponents......14-1 Outrebounded by opponent ......2-6 Same number of rebounds......0-0 Has more turnovers than opponent......6-2 Has fewer turnovers than opponent ...... 10-4 Has same number of turnovers ......0-1 Bench outscores opponent's bench......10-0 Outscored by opponent's bench ......6-7 Bench points are the same......0-0 Plays a ranked opponent.....1-3 Makes 10 or more three-pointers.....5-1 No Notre Dame player fouls out......15-3 One Notre Dame player fouls out......1-4 Two or more Notre Dame players foul out......0-0 Wears Blue Uniforms ......2-3 Wears Gold Uniforms......0-0 Wears Black Uniforms ......0-1 Plays in an In-Season Tournament......3-1 Plays on Television ......6-6 Plays in November ......6-1 Plays in December ......6-1 Plays in January ......3-5 Plays in February ......1-0 Plays in March......0-0 Plays in Day Games.....5-2 Plays in Night Games ......11-5 Plays on Sundays ......2-0 Plays on Mondays......1-1 Plays on Tuesdays ......4-0 Plays on Wednesdays .....2-1 Plays on Thursdays.....2-0 Plays on Fridays......0-1 Plays on Saturdays.....5-4 Final Margin is 5 points or less ......2-3 Final Margin is 6-10 points ......2-0 Final Margin is 20-plus points.....5-0 Has a player score 20-plus points ......14-5 Has a player score 30-plus points ......5-2 Scores 59 points or less ......0-2 Scores 60-69 points......1-0 Scores 70-79 points......2-4 Scores 90-plus points.....6-0

- Through its first five games, Notre Dame was averaging 86.8 points per game and yielding just 66.6 to its opponents. The Irish opened up the season scoring 80 or more points in all five games. The last time Notre Dame topped the 80-point mark in the first five games of a season was in 1978-79.
- The Irish averaged just 61.0 ppg. in the final two games of the Chicago Invitational Challenge at the UIC Pavilion. The 58 points in a 72-58 loss to Northwestern were the fewest scored by Notre Dame since a 66-48 loss to Georgetown on Jan. 6, 2007.

# Irish Aim For Fourth Straight 20-Win Season

• Notre Dame will be looking for its fourth straight 20-win season in 2009-10. The Irish recorded a 24-8 record in 2006-07, finished 25-8 in 2008-09 and posted a 21-15 mark in 2008-09. Notre Dame last had three consecutive 20-win campaigns in head coach Mike Brey's first three seasons from 2000-03. The last time Irish teams reached the 20-win mark in four straight campaigns was from 1983-89 when those Notre Dame squads under former head coach Digger Phelps had six consecutive 20-win seasons.

#### **Postseason Stretch**

- Notre Dame has earned appearances in the postseason in each of the last 10 years it's the longest stretch in school history. The Irish have been in the NCAA Tournament on five occasions and in the National Invitation Tournament five times during this current stretch.
- Under 10th-year head coach Mike Brey, Notre Dame has played in the NCAA five times and NIT four times. The Irish advanced to the NCAA Sweet 16 in 2003.

### Non-Conference Home Win Streak Snapped

• Notre Dame had its 41-game non-conference home win streak snapped on Dec. 12 in its 87-85 loss to Loyola Marymount. The Irish last lost to a non-conference opponent at home when they suffered a 71-57 setback to Michigan on Dec. 3, 2005.

#### The Captains

• Seniors **Luke Harangody**, **Tory Jackson** and **Jonathan Peoples** have been voted captains for the 2009-10 season.

### Harangody Tabbed as BIG EAST Preseason Player of the Year

• For the second straight year, **Luke Harangody** was named the 2009-10 Preseason BIG EAST player of the year by a vote of the league's head coaches. Harangody was chosen for the honor prior to his junior season after earning the conference's player-of-the-year accolade in 2008. Last season, he became the first player in league history to lead the conference in both scoring (25.2) and rebounding (12.8).

#### The One And Only

- Luke Harangody reached a milestone never before achieved by an Irish basketball player 2,000 points and 1,000 rebounds on Dec. 1 against Idaho State. He scored his 2,000th career point against the Bengals and reached the 1,000-rebound mark with his 15 boards against Kennesaw State on Nov. 24 to become only the fifth player in the 105-year history of the program to accomplish that feat.
- Harangody currently ranks second all-time in Notre Dame history with 2,393 points along with standing second with 1,177 rebounds.
- While he is the only player in Notre Dame basketball history with 2,000 points and 1,000 rebounds, he is one of only five players to have scored 1,000 points and grabbed 1,000 rebounds, The others are:

Tom Hawkins (1956-59): 1,746 points, 1,318 rebounds Bob Whitmore (1966-69): 1,580 points, 1,043 rebounds LaPhonso Ellis (1988-92): 1,505 points, 1,075 rebounds Walter Sahm (1962-65): 1,077 points, 1,146 rebounds

**Jackson Tops 600 Career Assists** 

• Tory Jackson became the second player in school history to reach 600 career assists with his three assists against Cincinnati on Jan. 16. He has 642 in 124 career outings to rank second all-time in that category. Chris Thomas (2001-05) is Notre Dame's career assists leader with 833.

#### **Elder Statesman**

• Mike Brey is in his 10th season along the Irish sidelines and is the third-longest tenured coach in the BIG EAST, behind only Jim Boeheim of Syracuse and Jim Calhoun of Connecticut. Brey stands seventh all-time in the BIG EAST with 97 victories (97-74 overall that includes regular-season and tournament contests). He needs just one win to move ahead of Steve Lappas, who coached at Villanova, on the career wins list and is three wins shy of becoming just the sixth coach in BIG EAST history to record 100 conference wins.

# BIG EAST All-Time Winningest Coaches By Victories (Includes conference regular-season and championship games)

Mike Brey, Notre Dame	97
6. Steve Lappas, Villanova	97
5. Rollie Massimino, Villanova	123
4. Lou Carnesecca, St. John's	139
3. John Thompson, Georgetown	231
2. Jim Calhoun, Connecticut	285
1. Jim Boeheim, Syracuse	363

# Jackson Becomes 50th 1,000-Point Scorer in Notre Dame History

- Tory Jackson became the 50th player in program history to score 1,000 career points when he reached that mark against Bucknell on Dec. 22. He owns a scoring average of 8.6 points and has played in all 124 games of his Irish career.
- With 642 career assists, he is just the fourth player in school history with 1,000 career points and 500 assists.
- The three other Irish players with 1,000 points and 500 assists are:

Chris Thomas (2001-05): 2,195 points, 833 assists David Rivers (1984-88): 2,011 points, 586 assists Elmer Bennett (1956-59): 1,488 points, 516 assists

# A BEN-e-ful Debut

- Senior guard **Ben Hansbrough** had a successful debut in an Irish uniform against North Florida in the season opener as he scored 19 points and dished off four assists in 31 minutes. Hansbrough was 5-6 from the field in the contest.
- He finished 5-5 from three-point range and in the process tied a Purcell Pavilion record for three-point field goal percentage.
- Hansbrough followed that performance up with 18 points and seven assists against St. Francis.
- Hansbrough has scored in double figures 15 times this season. He deposited a season-high 22 points against IUPUI on Dec. 9.
- He had a career-best nine-game double-figure scoring streak snapped against USF when he scored just three points against the Bulls on Jan. 5.

# 2009-10 BIG EAST STANDINGS

(as of games played on Feb. 4)

	Overall Record	BIG EAST Record
Villanova	20-1	9-0
Syracuse	22-1	9-1
West Virginia	18-3	7-2
Georgetown	16-5	6-4
Pittsburgh	16-6	6-4
Louisville	14-8	5-4
Notre Dame	16-7	5-5
USF	15-7	5-5
Cincinnati	14-8	5-5
Marquette	14-8	5-5
Providence	12-10	4-6
Seton Hall	12-8	3-6
Connecticut	13-9	3-6
St. John's	12-9	2-7
Rutgers	11-11	2-8
DePaul	8-14	1-9

### Players of the Week

Nov. 23 - Wes Johnson (Syracuse)

Nov. 30 - Da'Sean Butler (West Virginia)

Dec. 7 - Scottie Reynolds (Villanova)

Dec. 14 - Greg Monroe (Georgetown)

Dec. 21 - Dominique Jones (USF)

Dec. 28 - Devin Ebanks (West Virginia)

Jan. 4 - Ashton Gibbs (Pittsburgh)

# Jan. 11 - Luke Harangody (Notre Dame)

Jan. 18 - Scottie Reynolds (Villanova)

Jan. 25 - Dominique Jones (USF)

Feb. 1 - Dominique Jones (USF)

#### **Rookies of the Week**

Nov. 23 - Lance Stephenson (Cincinnati)

Nov. 30 - Hollis Thompson (Georgetown)

Dec. 7 - Brandon Triche (Syracuse)

Dec. 14 - Lance Stephenson (Cincinnati)

Dec. 21 - Maalik Wayns (Villanova)

Dec. 28 - Brandon Triche (Syracuse)

Jan. 4 - Maalik Wayns (Villanova)

Jan. 11 - Alex Oriakhi (Connecticut)

Jan. 18 - Vincent Council (Providence)

Jan. 25 - Maalik Wayns (Villanova)

Feb. 1 - Cashmere Wright (Cincinnati)

# **Notre Dame Weekly Honor Roll Honorees**

Luke Harangody (Nov. 23, Dec. 21, Jan. 4) Tim Abromaitis (Dec. 7, Jan. 25)



• Hansbrough has notched two double-doubles this season. He registered his first career double-double with 10 points and 10 assists against Providence in the BIG EAST opener on Dec. 30. Hansbrough was one of three Irish players to record a double-double against DePaul on Jan. 23. He had 15 points and a career-high 10 rebounds versus the Blue Demons.

#### **BIG EAST Debut**

- **Ben Hansbrough** didn't display any jitters in his BIG EAST debut as he recorded his first career double-double against Providence on Dec. 30 with 10 points and career-high 10 assists. He also had a then career-high eight rebounds in the contest. Hansbrough followed that up with 14 points against Connecticut on Jan. 2.
- In Notre Dame's win over West Virginia, Hansbrough matched his career high with 10 assists while not committing a turnover in 39 minutes. He also grabbed a then personal best nine rebounds. He also did not commit a turnover in 39 minutes of action against Cincinnati.
- In Notre Dame's last eight games, spanning 312 minutes, he as turned the ball over just 12 times.

### **Making It Count**

- Junior forward **Tim Abromaitis**, who played in just 12 games as a freshman in 2007-08 and did not play at all during the 2008-09 campaign, has had more than timely contributions in Notre Dame's 23 games as he is averaging 16.9 points (second leading scorer) and 4.7 rebounds this season.
- Abromaitis has scored in double figures in all but two games and topped the 20-point mark on six occasions. His current eight-game double-figure scoring streak is the longest of his career.
- Making his first career start in Notre Dame's win over UCF on Dec. 6, he scored a career-high 31 points as he connected on 10-17 shots from the field, 3-7 from three-point range and was 8-9 from the charity stripe.
- Abromaitis registered the second 30-plus outing of his career on Jan. 23 as he led the Irish with 30 points versus De-Paul as he connected on 9-16 shots from the field and was 5-9 from three-point range. It marked the most points ever for Abromaitis in a BIG EAST game and came off a 26-point effort against Syracuse in which he connected on 10 field goals (five from three-point range).
- He recorded his first career double-double eight days ago against Rutgers when he scored 17 points and grabbed a career-high 10 rebounds.
- He is shooting 52.9 percent from the field (128-242) and 48.5 from three-point range (65-134) and 87.2 percent from the free-throw line (68-78). He leads the Irish in both three-point and free-throw percentage.
- Abromaitis scored in double figures in Notre Dame's first seven games and in 21 games overall.
- Abromaitis stands second nationally in three-point field goal percentage (.485).

#### **Nearly Perfect**

- **Tim Abromaitis** went 8-9 from the charity stripe against UCF on Dec. 6 and missed not only his first free throw of the season, but also the first one of his career.
- Overall in his career, he has converted on 75 of 85 attempts (.882). Prior to the miss against UCF, he had been good on all 21 of his free throw attempts.

#### **Rock Solid**

- Notre Dame's backcourt tandem of seniors **Tory Jackson** and **Ben Hansbrough** have combined for 252 assists and they have turned the ball over just 71 times.
- Jackson owns a 3.59 assist-to-turnover ratio (133 assists, 37 turnovers), while Hansbrough stands at 3.50 (119 assists, 34 turnovers). Jackson is second nationally in that category, while Hansbrough is third. Notre Dame is the only school in the country with two players in the top 10 in assist-to-turnover ratio.
- Jackson is averaging a turnover every 22.3 minutes, while Hansbrough is averaging a turnover every 22.6 minutes.
- Against Providence, they dished off 17 of the team's 21 assists and accounted for 17 of the team's 21 assists against West Virgnia.
- In Notre Dame's 10 conference games, they have combined for 123 of the team's 185 assists (.665) and have turned the ball over just 35 times while playing a combined 739 minutes.

# The Peoples' Choice

- Senior guard **Jonathan Peoples** scored a career-high 23 points and matched his personal best with six rebounds against Providence on Dec. 30. He was 6-7 from the field and 5-5 from three-point range. He connected on his first five shots (all from three-point range) and had already eclipsed his career high with 17 first-half points.
- Peoples started the first eight games of the 2009-10 campaign and has made 10 starts during his career. In the season-opening win over North Florida, he played a career-high 30 minutes in the contest and notched his third career double-figure outing as he scored 11 points on 4-7 shooting, including a 3-5 performance from three-point range. Peoples also reached double figures against Long Beach State as he scored 10 points.
- Overall in his career he has scored in double figures in five games.

# **A Coming Out Party**

- Junior forward **Carleton Scott** had his best outing in an Irish uniform against Kennesaw State on Nov. 24 as he notched seven points and two assists along with grabbing a career-high 11 rebounds in 22 minutes.
- He put together another solid effort against Northwestern as he played a career-high 26 minutes and had seven points and eight rebounds.
- Scott scored a career-high eight points on 4-4 shooting in 21 minutes against Idaho State.
- He had a career-high four blocks against Bucknell on Dec. 22.

# **Hitting The Boards**

- Tyrone Nash had one of the most complete outings of the season against DePaul on Jan. 23 as he recorded his first career double-double with 13 points and 10 rebounds.
- Nash has hauled in 10 or more rebounds two times this season and he has scored in double-figures on nine occasions, including five times in the past seven games.
- His recent string of three straight games in double figures is the longest of his career. He matched his career-high with 13 points against West Virginia (Jan. 9) after scoring 11 points in both the Connecticut (Jan. 2) and USF (Jan. 5) contests.
- He scored a career-high 13 points against Loyola Marymount on Dec. 12 and also finished with nine rebounds to



post one of the best outings of his career. He followed that up with an 11-point performance against UCLA.

• In Notre Dame's win over Saint Louis on Nov. 28 as he finished with 10 boards.

#### **Hammer Time**

- Freshman **Mike Broghammer** has become a crowd favorite and has been affectionately dubbed "The Hammer" by the Irish student body.
- Broghammer played a career-high nine minutes against Idaho State on Dec. 1 and finished with three points and three rebounds. He tallied four points in seven minutes of play against IUPUI on Dec. 9.

# **Getting In The Act**

• Joey Brooks and Jack Cooley had "coming out parties" of their own on Dec. 22 against Bucknell. Both played careerhigh minutes with Brooks seeing action for 12 minutes off the bench and Cooley playing 11 minutes. Brooks scored 12 points and dished off two assists, while Cooley scored five points, grabbed eight rebounds and blocked two shots.

### Now That's Something To Talk About

• Notre Dame has won 66 of its last 71 home games that included a school-record 45-game win streak from 2006-09. The Irish also tied a BIG EAST mark by winning 20 straight conference home games during that time period. Notre Dame became the first BIG EAST team in conference history to record back-to-back undefeated seasons at home after finishing 17-0 in '06-'07 and 18-0 in '07-'08. Here's a look at the dominance of the Irish over the course of the last 71 contests at home:

	Notre Dame	Opponents
FG Pct.	2011-4254 (.473)	1777-4365 (.407)
3-FG Pct.	621-1527 (.407)	489-1474 (.332)
Points/Avg.	5,871 (82.7 ppg.)	4,708 (66.3 ppg.)
Margin of Vict	tory +1,163 points (+16.	.4 per game)

Notre Dame has shot .500 or better in 29 of 71 games; opponents have shot .500 or better in 7 of 71 games. There have been 48 wins by 10-plus points; 24 wins by 20-plus points; 15 wins by 30-plus points; 5 wins by 40-plus points; and 1 win by 50-plus points.

#### **Statistical Champions**

- Notre Dame finished first nationally in 2008-09 in two statistical categories turnovers (9.5) and assist to turnovers (1.75).
- In 2007-08, the Irish led the nation in assists with 18.4 per game.

#### **105 Years Young**

• The 2009-10 campaign marks the 105th season of basketball at Notre Dame and the 15th season as a member of the BIG EAST Conference. Notre Dame teams have posted a 1667-915 record for a .646 winning percentage. In 15 seasons as a member of the BIG EAST, the Irish own a 128-118 (.520) record all-time in conference regular-season play.

# **BIG EAST Turnaround**

• During head coach Mike Brey's tenure, Notre Dame has had only two losing seasons in BIG EAST play — 6-10 in 2005-06 and 8-10 in 2008-09. Since the '05-'06 campaign when the Irish finished 6-10 after beginning the BIG EAST campaign

with a 1-8 record, Notre Dame has gone 43-26 (.623) over the last 69 regular-season league games.

#### **BIG EAST Formula For Success**

• Since his arrival at Notre Dame, Mike Brey has led the Irish to a 93-65 (.589) record in BIG EAST regular-season games and a 4-9 mark in tournament play for an overall record of 97-74 (.567) against league foes. In Brey's first season, the Irish posted their first-ever winning record in BIG EAST play and won the league's West Division title with an 11-5 mark. Prior to Brey's arrival at Notre Dame, Irish teams had a 35-53 (.398) regular-season record from 1995-2000.

### **362 And Counting**

• Entering today's contest against USF, Notre Dame has hit at least one three-pointer in 362 straight games, a mark that dates back to the 1998-99 campaign. The last time an Irish team failed to hit a three-pointer in a game was in a 101-70 loss to Connecticut at the Hartford Civic Center on Jan. 12, 1999 as Notre Dame finished 0-7 from beyond the arc. In 2008-09, the Irish set a single-season three-point record with 319.

# **Living Large At The Line**

• Notre Dame is shooting 71.4 percent from the free throw line, led by **Tim Abromaitis**' 87.2 percent accuracy as he has connected on 68-78 from the charity stripe. As a team, the Irish have outscored their opponents 360-269 from the line, while attempting 143 more free throws (6.2 per game). Notre Dame is 360-505 from the free-throw line, while opponents have made 74.5 percent (269-361).

<b>Free-Throw Shooting</b>	in
<b>Final Five Minutes an</b>	d Overtime:
Tim Abromaitis	7-10 (.700)
Tim Andree	0-0 (.000)
Joey Brooks	2-4 (.500)
Mike Broghammer	3-7 (.429)
Jack Cooley	3-8 (.375)
Luke Harangody	18-24 (.750)
Ben Hansbrough	12-18 (.667)
Tory Jackson	9-13 (.692)
Tom Knight	0-0 (.000)
Tom Kopko	0-0 (.000)
Tyrone Nash	7-11 (.636)
Jonathan Peoples	6-6 (1.000)
Carleton Scott	0-0 (.000)
Total	67-101 (.663)
Opponents	79-99 (.798)



### In the Spotlight

• Notre Dame will appear on national television 14 times during the 2009-10 campaign and that includes two games on CBS (UCLA and Georgetown), seven contests on either ESPN or ESPN2 and five games on ESPNU. The Irish appeared on national television a school-record 23 times in 2008-09.

Irish Sign Three Guards In Early Signing Period

 Irish head coach Mike Brey signed a trio of guards during the early signing period in November: Eric Atkins (Columbia, Md./Mount St. Joseph/6-1, 170); Alex Dragicevich (Northbrook, Ill./Glenbrook North/6-6, 210) and Jerian Grant (Bowie, Md./DeMatha/6-5, 180). Atkins averaged 23.4 points, 6.0 assists, 5.1 rebounds and 3.2 steals en route to earning Baltimore Catholic League player-of-the-year honors and first team all-Baltimore Metro honors. Dragicevich led his Glenbrook North squad to a 23-5 record in 2008-09 while averaging 20.9 points, 6.9 rebounds and 3.5 assists and being selected as the Central Suburban League North Player of the Year. Grant will be one of three members from the current Notre Dame men's basketball family who attended DeMatha, which also is the alma mater of Brey and assistant Rod Balanis. As a junior, he averaged 7.1 points, 6.2 rebounds and 6.0 assists and led his team to a final 32-4 mark and the Washington Catholic Athletic Conference regular-season and tournament titles.

#### It's Academic

- The Irish finished the 2009 fall semester with a 2.966 grade point average. The Irish starting five posted a GPA of 3.150 with four of five starters earning better than a 3.00. **Tim Abromaitis** led the way with 3.834, while **Luke Harangody** had a 3.133.
- Notre Dame has achieved a GPA of 3.00 and above in nine of the last 12 semesters and its cumulative grade index has been above a 3.00 in 11 consecutive semeters spanning five-and-a-half years.
- Members of the 2008-09 Irish squad earned a 3.151 following the 2008 fall semester, and, for the academic year, produced a 3.165 GPA.
- Notre Dame won the BIG EAST Academic Sport Excellence Award for men's basketball for the second time in as many years last season. The BIG EAST began recognizing the highest collective grade-point averages in each conference sport in 2008. The Irish men's basketball team has won it each of the two years it has been presented and joined two other Notre Dame squads (men's swimming and diving and women's tennis) as recipients in 2009.
- Seven players were named to the 2008-09 BIG EAST Academic All-Star Team, while 10 of the 14 members of the squad earned a grade point average of 3.00 or better in the spring semester.

### **Trends Under Brey**

• Under Irish head coach Mike Brey, Notre Dame always has been a team that has had a high number of assists and very few turnovers. Here's a look a the Irish under Brey:

	<b>FGs</b>	Assts	TOs	Asst/Bskt	Asst/TO
2000-01	814	527	434	.647	1.21
2001-02	934	629	435	.673	1.45
2002-03	917	558	446	.609	1.25
2003-04	766	434	329	.567	1.32
2004-05	671	415	341	.618	1.22
2005-06	772	468	364	.606	1.29
2006-07	869	552	414	.635	1.33
2007-08	914	608	429	.665	1.42
2008-09	988	601	343	.608	1.75
2009-10	650	429	236	.660	1.81

	Irish On Th	e Road Under	Brey	
	Away	Neutral	Overall	
2009-10	1-4	1-1	2-5	
2008-09	3-8	3-4	6-12	
2007-08	5-4	3-4	8-8	
2006-07	3-5	3-3	6-8	
2005-06	4-7	0-2	4-9	
2004-05	4-6	0-1	4-7	
2003-04	6-5	2-1	8-6	
2002-03	4-5	6-3	10-8	
2001-02	8-4	5-3	13-7	
2000-01	6-4	2-2	8-6	
Totals	44-52	25-24	69-76	
	(.458)	(.510)	(.476)	



# **Irish Record Watch (Career)**

		misii keedid	Water (eareer)		
SCORING			REBOUNDS		
1. Austin Carr	1968-71	2,560	1. Tom Hawkins	1956-59	1,318
2. Luke Harangody	2006-present	2,393	2. Luke Harangody	2006-present	1,177
3. Adrian Dantley	1973-76	2,223	3. Walter Sahm	1962-65	1,146
4. Chris Thomas	2001-05	2,195	4. LaPhonso Ellis	1988-92	1,075
5. Pat Garrity	1994-98	2,085	5. Robert Whitmore	1966-69	1,043
SCORING AVERAGE			REBOUNDING AVERA	AGE	
1. Austin Carr	1968-71	34.6	1. Walter Sahm	1962-65	16.9
2. Adrian Dantley	1973-76	25.8	2. Tom Hawkins	1956-59	16.7
3. Tom Hawkins	1956-59	23.0	3. Ron Reed	1962-65	14.3
4. John Shumate	1972-74	22.6	4. Michael Graney	1957-60	13.3
5. Troy Murphy	1998-01	21.4	5. Robert Whitmore	1966-69	12.4
6. Bob Arnzen	1966-69	20.3	6. John Shumate	1972-74	11.6
7. Luke Harangody	2006-present	19.6	7. Bob Arnzen	1966-69	11.5
8. Ron Reed	1962-65	18.9	8. LaPhonso Ellis	1988-92	11.1
9. Pat Garrity	1994-98	18.8	9. Collis Jones	1968-71	10.4
Robert Whitmore	1966-69	18.8	10. Ryan Humphrey	2000-02	10.0
			11. Troy Murphy	1998-01	9.8
FIELD GOALS MADE			Adrian Dantley	1973-76	9.8
1. Austin Carr	1968-71	1,017	13. Luke Harangody	2006-present	9.6
2. Luke Harangody	2006-present	908	14. Armand Reo	1959-62	9.3
3. Adrian Dantley	1973-76	804	14. Aimand Reo	1333-02	9.3
4. Pat Garrity	1994-98	748	ASSISTS		
5. Chris Thomas	2001-05	713	1. Chris Thomas	2001-05	022
5. Chilis monius	2001 03	713			833 <b>642</b>
FIELD GOALS ATTEMI	PTFD		2. Tory Jackson	2006-present	
1. Austin Carr	1968-71	1,925	3. David Rivers	1984-88	586
2. Luke Harangody	2006-present	1,899	4. Tim Singleton	1987-91	549
3. Chris Thomas	2000-present 2001-05	1,863	5. Martin Ingelsby	1997-01	526
4. Tom Hawkins	1956-59	1,636	A COLOTO ANIEDA CE		
5. David Rivers	1984-88	1,593	ASSISTS AVERAGE	2004.05	
J. David Rivers	1304-00	1,333	1. Chris Thomas	2001-05	6.5
			2. Doug Gottlieb	1995-96	5.7
FREE THROWS MADE			3. Jackie Meehan	1968-71	5.3
1. Adrian Dantley	1973-76	615	4. Tory Jackson	2006-present	5.2
2. Troy Murphy	1998-01	587	5. David Rivers	1984-88	5.0
3. David Rivers	1984-88	583	6. Tim Singleton	1987-91	4.9
4. Luke Harangody	2006-present	539	7. Martin Ingelsby	1997-01	4.3
5. Austin Carr	1968-71	526	8. Elmer Bennett	1988-92	4.2
6. Pat Garrity	1994-98	489	9. Rich Branning	1976-80	4.1
7. Chris Thomas	2001-05	467	10. John Paxson	1979-83	3.7
8. Kelly Tripucka	1977-81	461			
9. Donald Royal	1983-87	449	THREE-POINT FIELD		
10. Jack Stephens	1952-55	426	1. Joe Fredrick  2. Tim Abromaitis	1986-90	.490
			3. Kyle McAlarney	<b>2007-present</b> 2005-09	<b>.465</b> .434
FREE THROWS ATTEM		760	4. Ryan Ayers	2005-09	.424
1. Adrian Dantley	1973-76	769	Martin Ingelsby	1997-01	.424
2. Troy Murphy	1998-01	755	6. Chris Quinn	2002-06	.417
3. David Rivers	1984-88	717	7. David Graves	1998-02	.417 .411
4. Luke Harangody	2006-present	693			
5. Jack Stephens	1952-55	686	8. Rob Kurz	2004-08	.409
6. Pat Garrity	1994-98	655	9. David Rivers	1984-88	.406
7. Austin Carr	1968-71	646	Russell Carter	2003-07	.406
8. Tom Hawkins	1956-59	583			
	1956-59 1977-81	583 578			



BLOCKED SHOTS			
1. Jordan Cornette	2001-05		201
<ol><li>LaPhonso Ellis</li></ol>	1988-92		200
<ol><li>Ryan Humphrey</li></ol>	2000-02		166
4. Torin Francis	2002-06		157
5. Troy Murphy	1998-91		126
6. Rob Kurz	2004-08		122
7. Matt Gotsch	1993-97		97
8. Luke Harangody	2006-present		93
9. Phil Hickey	1995-99		84
BLOCKED SHOT AVER	RAGE		
1. Ryan Humphrey	2000-02		2.8
2. LáPhonso Éllis ´	1988-92		2.1
3. Jordan Cornette	2001-04		1.6
4. Torin Francis	2002-05		1.4
5. Troy Murphy	1998-01		1.3
6. Rob Kurz	2004-08		1.1
7. Matt Gotsch	1993-97		1.0
8. Phil Hickey	1995-99		0.8
Luke Harangody	2006-present		0.8
10. Tracy Jackson	1977-81		0.7
STEALS			
1. Chris Thomas	2001-05		244
2. David Graves	1998-02		202
3. David Rivers	1984-88		201
4. Tory Jackson	2006-present		185
5. Chris Quinn	2002-06		155
CTEALC AVEDACE			
STEALS AVERAGE  1. Chris Thomas	2001-04		1.9
2. David Rivers	1984-88		1.7
3. David Graves	1998-02		1.6
4. Tory Jackson	2006-present		1.5
5. Doug Gottlieb	1995-96		1.3
Ryan Hoover	1992-96		1.3
Chris Quinn	2002-05		1.3
Tim Singleton	1987-91		1.3
Bill Hanzlik	1976-80		1.3
CAMECCTARTER			
Chris Thomas	2001.05	120	
<ol> <li>Chris Thomas</li> <li>Matt Carroll</li> </ol>	2001-05 1999-03	128 125	
3. David Rivers			
4. Torin Francis	1984-88 2002-06	116 113	
5. Pat Garrity	1994-98	111	
6. Tory Jackson	2006-present	110	
7. David Graves	1998-02	107	
8. Luke Harangody	<b>2006-present</b>	106	
	•		
GAMES PLAYED  1. Matt Carroll	1000 02	122	
2. David Graves	1999-03 1998-02	133 130	
3. Chris Thomas	2001-05	128	
Luke Zeller	2001-03	128	
5. Harold Swanagan	1998-02	127	
6. Jordan Cornette	2001-05	126	
7. Elmer Bennett	1988-92	124	
Tory Jackson	2006-present	124 124	
9. Martin Ingelsby	1997-01	123	
Torrian Jones	2000-04	123	
Chris Quinn	2002-06	123	
12. Jimmy Dillon	1996-00	122	
Daimon Sweet	1988-92	122	
Luke Harangody	2006-present	122	
£ 7	-		

# Miscellaneous Irish Stats...

Career Games In Doub	le Figures
Luke Harangody	109
Tory Jackson '	48
Ben Hansbrough	41 (15 at Notre Dame)
Tim Abromaitis	21
Tyrone Nash	10
Jónathan Peoples	5
Joey Brooks	1
Career Games With 30-	Plus Points

#### Career Games With 30-Plus Points Luke Harangody 14

Tim Abromaitis

Tim Abromaitis

<b>Career Games With 20</b>	-Plus Points
Luke Harangody	63
Tim Abromaitis	6
Ben Hansbrough	5 (1 at Notre Dame)

Tory Jackson 3
Jonathan Peoples 1

Career Games With 20-Plus Rebounds

# Luke Harangody 1

<b>Career Games With</b>	10-Plus Rebounds
Luke Harangody	63
Tyrone Nash	3
Tory Jackson	1
Carleton Scott	1
Ben Hansbrough	1 (1 at Notre Dame)
Tim Abromaitis	1

# **Career Games With 10-Plus Assists**

lory Jackson	7
Ben Hansbrough	2 (2 at Notre Dame)

# Career Double-Doubles Luke Harangody 62 Tory Jackson 3 Ben Hansbrough 2 (2 at Notre Dame) Tyrone Nash 1

# Number of Career Games ... Led Irish In

Nullibe	ei di Careei C	Jailles Leu il is	
<b>Tim Abromaitis</b>	i	Tory Jackson	
Scoring	3	Scoring	5
Blocks	3	Assists	87
Steals	4	Steals	60
Assists	1	Rebounds	3
Rebounds	1	Blocks	10
Joey Brooks		Tyrone Nash	
Steals	1	Steals	6
		Blocks	12
Ben Hansbroug	gh	Rebounds	5
Scoring	2		
Rebounds	1	Jonathan Peopl	es
Assists	12	Scoring	1
Steals	9	Steals	16
Blocks	2	Assists	5
		Blocks	5
Luke Harangod	ly		
Scoring	69	Carleton Scott	
Rebounds	76	Blocks	13
Blocks	40	Steals	2
Steals	17	Rebounds	1

5

Assists



# Notre Dame Highs and Lows Under Mike Brey

Notice Daine Highs and Lows Office Mike Dicy
Notre Dame – Team Game Highs (1st Half) Points
24 vs. Syracuse (1/30/07) Field Goals Attempted
Field Goal Percentage
Free Throws Attempted 24 vs. Liberty (11/22/09)* Free Throw Percentage 100.0% on 15 occasions Total Rebounds 30 vs. Savannah State (12/22/08)*
Offensive Rebounds
Assists
Turnovers
Notre Dame – Team Game Highs (2nd Half) Points
Field Goals Made
Field Goals Attempted 63 vs. Georgetown (2/9/02)
Field Goal Percentage
3 PT Field Goals Attempted 24 vs. Pittsburgh (1/4/06)
3 PT Field Goals Percentage . 75.0% (6-8) vs. Connecticut (2/21/05)
Free Throws Made
Free Throw Percentage
Total Rebounds 34 vs. Seton Hall (1/8/01) Offensive Rebounds 15 vs. Army (12/19/04)*
Offensive Rebounds
Defensive Rebounds
Assists
Blocked Shots
6 vs. IUPUI (12/9/09)*
Turnovers
13 vs. Marquette (1/12/08) Fouls
<u> </u>
Notre Dame – Team Game Highs (Total)
Points
Field Goals Attempted94 vs. Georgetown (2/9/02)
Field Goal Percentage 66.7% (34-51) vs. Pittsburgh (1/30/02)*
3 PT Field Goals Made
3 PT Field Goals Attempted
(11/22/00)*# Free Throws Made
Free Throws Attempted45 vs. Columbia (12/23/05)*
Free Throw Percentage
Offensive Rebounds
Defensive Rebounds 41 vs. Northern Illinois (12/8/07)*
Assists
Steals
Blocked Shots
Turnovers
1001320 vs. Georgetowii (2/3/02)

Notre Dame – Team Game Lows (1st Half)
Points 18 vs West Virginia (3/11/09)
Points
6 vs. Cincinnati (1/15/08)*
Field Goals Attempted21 vs. Canisius College (12/22/01)
Field Goal Percentage 18.8% (6-32) vs. Connecticut (2/21/04)
3 PT Field Goals Made 0 vs. West Virginia (1/7/04)
3 PT Field Goals Attempted4 vs. St. Louis (11/28/09)
3 PT Field Goals Percentage 0.0% (0-7) vs. West Virginia (1/7/04)*
0.0% (0-10) vs. Michigan (12/3/05)*
0.0% (0-10) vs. Michigan (12/3/05)* Free Throws Made
Free Throws Attempted
Free Throw Percentage
Total Rebounds
Total Rebounds
Defensive Rebounds7 vs. St. John's (1/23/07)
Assists
Steals
Blocked Shots
Turnovers
Fouls
Notre Dame – Team Game Lows (2nd Half)
Points
Field Goals Made
Field Goals Attempted
Field Goal Percentage21.4% (6-28) vs. Harvard (11/19/04)*
3 PT Field Goals Made 0 vs. Loyola Marymount (11/22/08)
3 PT Field Goals Attempted 3 vs. Loyola Marymount (11/22/08)
3 vs. Indiana (12/8/04)
3 PT Field Goals Percentage 0.0% (0-6) vs. Providence (1/31/08)*
Free Throws Made 0 vs. Pittsburgh (1/12/04)
Free Throws Attempted 0 vs. Indiana (11/24/08)
Free Throw Percentage
Total Rebounds
Offensive Rebounds
Defensive Rebounds
Assists
Steals
Blocked Shots
Turnovers
Fouls
Notre Dame – Team Game Lows (Total)
Points
Field Goals Made 13 vs. Rutgers (3/1/03)
Field Goals Made
Field Goals Attempted
43 vs. West Virginia (1/9/10)*
Field Goal Percentage 24.5% (13-53) vs. Washington State (3/22/08)
3 PT Field Goals Made
2 PT F LLC   A
3 PT Field Goals Attempted 8 vs. Pittsburgh (2/3/01)
3 PT Field Goals Attempted
3 PT Field Goals Percentage 10.5% vs. Rutgers (2/14/02)
3 PT Field Goals Percentage

<sup>\*</sup> Indicates game played at the Purcell Pavilion, Notre Dame, Ind. # Indicates school record

Fouls...... 6 on three occasions



# Opponent Highs and Lows Under Mike Brey

Opponent – Team Game Highs (1st Half)
Points
Field Goals Made23, Arizona (3/27/03)
Field Goals Attempted 44, Georgetown (3/4/01)*
Field Goal Percentage
3 PT Field Goals Made
9, Lehigh (11/27/06)*
3 PT Field Goals Attempted
3 PT Field Goal Percentage81.8% (9-11), Lehigh (11/26/06)*
Free Throws Made
Free Throws Attempted
Free Throw Percentage
Total Rebounds
Offensive Rebounds
Assists
Steals 9, Miami (Fla.) (2/23/02)
9, Marquette (1/12/08)
Blocked Shots
Turnovers
Fouls
Touis
Opponent – Team Game Highs (2nd Half)
Points
Field Goals Made21, Syracuse (2/24/08)*
Field Goals Attempted49, Syracuse (2/24/08)*
Field Goal Percentage 68.2% (15-22), American (12/21/03)*
3 PT Field Goals Made
3 PT Field Goals Attempted 22, Tennessee Tech (12/17/00)*
3 PT Field Goal Percentage 100.0% (3-3), Seton Hall (2/5/03)
Free Throws Made24, Pittsburgh (2 OT) (1/4/06)
Free Throws Attempted39, Pittsburgh (2 OT) (1/4/06)
Free Throw Percentage
Total Rebounds
Offensive Rebounds
Defensive Rebounds
Assists
Steals
Blocked Shots
Turnovers
rouis20, Seton Haii (2/18/06)
Opponent - Team Came Highs (Total)
Opponent – Team Game Highs (Total) Points 111 Georgetown (4 OT) (2/9/02)
Points
Points
Points
Points
Points       111, Georgetown (4 OT) (2/9/02)         Field Goals Made       41, Syracuse (3/4/03)*         Field Goals Attempted       82, Syracuse (2/24/08)*         Field Goal Percentage       63.0% (29-46), American (12/21/03)*         3 PT Field Goals Made       14, Texas (12/7/02)
Points

Opponent – Team Game Lows (1st Half)
Points
Field Goals Made 5, The Citadel (11/19/06)*
Field Goals Attempted
Field Goal Percentage
3 PT Field Goals Made
3 PT Field Goals Attempted
3 PT Field Goal Percentage
Free Throws Attempted
Free Throw Percentage
Total Rebounds
Offensive Rebounds
Defensive Rebounds
Assists
Steals
Blocked Shots
Turnovers
Fouls
O
Opponent – Team Game Lows (2nd Half) Points
Field Goals Made
Field Goals Attempted
Field Goal Percentage 13.0% (3-23), Monmouth (11/16/07)
3 PT Field Goals Made
3 PT Field Goals Attempted
3 PT Field Goal Percentage
Free Throws Made0, Monmouth (1/25/01)
Free Throws Attempted
Free Throw Percentage
Total Rebounds
Offensive Rebounds
Assists
Steals
Blocked Shots
Turnovers
Fouls4, on four occasions
Opponent – Team Game Lows (Total)
Points
Field Goals Made
Field Goals Attempted
Field Goal Percentage 21.1% (12-57), Bucknell (11/22/02)*
3 PT Field Goals Made
3 PT Field Goal Percentage
Free Throws Made
Free Throws Attempted
Free Throw Percentage 0.0% (0-0), Charleston Southern (11/26/04)*
Total Rebounds
Offensive Rebounds
3, West Virginia (2/1/06)
3, West Virginia (2/1/06) Defensive Rebounds
13, Winston-Salem St. (11/29/06)
Assists
Steals
Blocked Shots
Turnovers

<sup>\*</sup> Indicates game played at the Purcell Pavilion, Notre Dame, Indi



### Notre Dame Highs and Lows in a BIG EAST Game

Notre Dame – BIG EAST Team C	Same Highs (1st Half)
Points	61 vs. Syracuse (1/30/07)
Field Goals Made	24 vs. Syracuse (1/30/07)
Field Goals Attempted	
Field Goal Percentage 75.0%	6 (18-24) vs. West Virginia (1/9/10)*
3 PT Field Goals Made	
3 PT Field Goals Attempted	22 vs. Pittsburgh (1/31/09)
3 PT Field Goals Percentage . 85.	7% (6-7) vs. West Virginia (1/9/10)*
Free Throws Made	
Free Throws Attempted	
Free Throw Percentage	
Total Rebounds	29 vs. Connecticut (1/5/08)
Offensive Rebounds	
Defensive Rebounds	
Assists	
Steals	7 on four occasions
	7 vs. West Virginia (1/19/05)
Turnovers	12 vs. St. John's (1/23/07)
Fouls	
10013	
Notre Dame – BIG EAST Team C	Game Highs (2nd Half)
Points	68 vs. Georgetown (2/9/02)
Field Goals Made	24 vs. Pittsburgh (1/4/06)
Field Goals Attempted	63 vs. Georgetown (2/9/02)
Field Goal Percentage	69.2% vs. Cincinnati (1/25/08)*
3 PT Field Goals Made	11 vs. St. John's (3/6/04)
3 PT Field Goals Attempted	24 vs. Pittsburgh (1/4/06)
3 PT Field Goals Percentage 71	.4% (6-8) vs. Connecticut (2/21/05)
Free Throws Made	
Free Throws Attempted	
Free Throw Percentage 100	0.0% (13-13) vs. Villanova (1/8/05)*
10	0.0% (4-4) vs. Marquette (1/26/09)*
Total Rebounds	
Defensive Rebounds	27 vs. Georgetown (3/4/04)*
Assists	14 vs. Cinncinnati (1/15/08)*
Assists	14 vs. Cinncinnati (1/15/08)*
AssistsSteals	
Assists	14 vs. Cinncinnati (1/15/08)*
Assists	14 vs. Cinncinnati (1/15/08)*
Assists	14 vs. Cinncinnati (1/15/08)*
Assists	
Assists	14 vs. Cinncinnati (1/15/08)*

<sup>\*</sup>Indicates game played at the Joyce Center, Notre Dame, Ind. #Indicates school record

Notre Dame – BIG EAST Team Game Lows (1st Half)
Points
Field Goals Made
Field Goals Attempted
Field Goal Percentage 18.8% (6-32) vs. Connecticut (2/21/04)
Field Goal Percentage 18.8% (6-32) vs. Connecticut (2/21/04)
3 PT Field Goals Made 0 vs. West Virginia (1/7/04)
0 vs. Connecticut (1/12/99) 3 PT Field Goals Attempted
3 PT Field Goals Attempted5 on three occasions
3 PT Field Goals Percentage 8.3% (1-12) vs. Providence (1/21/03)
Free Throws Made
Free Throws Attempted 0 on six occasions
Free Throw Percentage
Total Rebounds
Offensive Rebounds
Defensive Rebounds
Assists
Steals 0 on four occasions
Blocked Shots
Turnovers
Fouls
Notre Dame – BIG EAST Team Game Lows (2nd Half)
Points
Field Goals Made5 vs. West Virginia (1/9/10)*
Field Goals Attempted
Field Goal Percentage 26.3% (5-19) vs. West Virginia (1/9/10)*
Field Goal Percentage 26.3% (5-19) vs. West Virginia (1/9/10)* 3 PT Field Goals Made vs. Connecticut (1/12/99)
0 D : 1 (1/21/00)*
3 PT Field Goals Attempted 5 vs. Pittsburgh (1/31/09)
5 FT Field Goals Attempted 5 Vs. Fittsburgh (1/51/09)
5 vs. ÜSF (1/5/10)
3 PT Field Goals Percentage 0.0% (0-6) vs. Providence(1/31/08)*
Free Throws Made 0 vs. Pittsburgh (1/12/04)
Free Throws Attempted
Free Throw Percentage0.0% (0-2) vs. Pittsburgh (1/12/04)
Total Rebounds
Offensive Rebounds
Offensive Rebounds 3 on eight occasions
Offensive Rebounds
Offensive Rebounds
Offensive Rebounds 3 on eight occasions Defensive Rebounds 4 vs. Rutgers (3/1/03) Assists 2 vs. Boston College (2/4/04) Steals 0 on nine occasions
Offensive Rebounds 3 on eight occasions Defensive Rebounds 4 vs. Rutgers (3/1/03) Assists 2 vs. Boston College (2/4/04) Steals 0 on nine occasions Blocked Shots 0 on 13 occasions
Offensive Rebounds 3 on eight occasions Defensive Rebounds 4 vs. Rutgers (3/1/03) Assists 2 vs. Boston College (2/4/04) Steals 0 on nine occasions Blocked Shots 0 on 13 occasions Turnovers 0 vs. West Virginia (3/10/04)
Offensive Rebounds 3 on eight occasions Defensive Rebounds 4 vs. Rutgers (3/1/03) Assists 2 vs. Boston College (2/4/04) Steals 0 on nine occasions Blocked Shots 0 on 13 occasions
Offensive Rebounds 3 on eight occasions Defensive Rebounds 4 vs. Rutgers (3/1/03) Assists. 2 vs. Boston College (2/4/04) Steals 0 on nine occasions Blocked Shots 0 on 13 occasions Turnovers 0 vs. West Virginia (3/10/04) Fouls 3 vs. West Virginia (1/7/04)*
Offensive Rebounds 3 on eight occasions Defensive Rebounds 4 vs. Rutgers (3/1/03) Assists 2 vs. Boston College (2/4/04) Steals 0 on nine occasions Blocked Shots 0 on 13 occasions Turnovers 0 vs. West Virginia (3/10/04) Fouls 3 vs. West Virginia (1/7/04)*  Notre Dame – BIG EAST Team Game Lows (Total)
Offensive Rebounds 3 on eight occasions Defensive Rebounds 4 vs. Rutgers (3/1/03) Assists 2 vs. Boston College (2/4/04) Steals 0 on nine occasions Blocked Shots 0 on 13 occasions Turnovers 0 vs. West Virginia (3/10/04) Fouls 3 vs. West Virginia (1/7/04)*  Notre Dame – BIG EAST Team Game Lows (Total) Points 48 vs. Georgetown (1/7/06)
Offensive Rebounds 3 on eight occasions Defensive Rebounds 4 vs. Rutgers (3/1/03) Assists 2 vs. Boston College (2/4/04) Steals 0 on nine occasions Blocked Shots 0 on 13 occasions Turnovers 0 vs. West Virginia (3/10/04) Fouls 3 vs. West Virginia (1/7/04)*  Notre Dame – BIG EAST Team Game Lows (Total) Points 48 vs. Georgetown (1/7/06) Field Goals Made 13 vs. Rutgers (3/1/03)
Offensive Rebounds 3 on eight occasions Defensive Rebounds 4 vs. Rutgers (3/1/03) Assists 2 vs. Boston College (2/4/04) Steals 0 on nine occasions Blocked Shots 0 on 13 occasions Turnovers 0 vs. West Virginia (3/10/04) Fouls 3 vs. West Virginia (1/7/04)*  Notre Dame – BIG EAST Team Game Lows (Total) Points 48 vs. Georgetown (1/7/06) Field Goals Made 13 vs. Rutgers (3/1/03) Field Goals Attempted 42 vs. Miami (2/26/00)
Offensive Rebounds 3 on eight occasions Defensive Rebounds 4 vs. Rutgers (3/1/03) Assists 2 vs. Boston College (2/4/04) Steals 0 on nine occasions Blocked Shots 0 on 13 occasions Turnovers 0 vs. West Virginia (3/10/04) Fouls 3 vs. West Virginia (1/7/04)*  Notre Dame – BIG EAST Team Game Lows (Total) Points 48 vs. Georgetown (1/7/06) Field Goals Made 13 vs. Rutgers (3/1/03) Field Goals Attempted 42 vs. Miami (2/26/00) Field Goal Percentage 29.7% (19-64) vs. Connecticut (2/21/04)
Offensive Rebounds 3 on eight occasions Defensive Rebounds 4 vs. Rutgers (3/1/03) Assists 2 vs. Boston College (2/4/04) Steals 0 on nine occasions Blocked Shots 0 on 13 occasions Turnovers 0 vs. West Virginia (3/10/04) Fouls 3 vs. West Virginia (1/7/04)*  Notre Dame – BIG EAST Team Game Lows (Total) Points 48 vs. Georgetown (1/7/06) Field Goals Made 13 vs. Rutgers (3/1/03) Field Goals Attempted 42 vs. Miami (2/26/00) Field Goal Percentage 29.7% (19-64) vs. Connecticut (2/21/04)
Offensive Rebounds 3 on eight occasions Defensive Rebounds 4 vs. Rutgers (3/1/03) Assists 2 vs. Boston College (2/4/04) Steals 0 on nine occasions Blocked Shots 0 on 13 occasions Turnovers 0 vs. West Virginia (3/10/04) Fouls 3 vs. West Virginia (1/7/04)*  Notre Dame – BIG EAST Team Game Lows (Total) Points 48 vs. Georgetown (1/7/06) Field Goals Made 13 vs. Rutgers (3/1/03) Field Goals Attempted 42 vs. Miami (2/26/00) Field Goal Percentage 29.7% (19-64) vs. Connecticut (2/21/04) 3 PT Field Goals Made 0 vs. Connecticut (1/12/99)
Offensive Rebounds 3 on eight occasions Defensive Rebounds 4 vs. Rutgers (3/1/03) Assists 2 vs. Boston College (2/4/04) Steals 0 on nine occasions Blocked Shots 0 vs. West Virginia (3/10/04) Fouls 3 vs. West Virginia (1/7/04)*  Notre Dame – BIG EAST Team Game Lows (Total) Points 48 vs. Georgetown (1/7/06) Field Goals Made 13 vs. Rutgers (3/1/03) Field Goals Attempted 42 vs. Miami (2/26/00) Field Goal Percentage 29.7% (19-64) vs. Connecticut (2/21/04) 3 PT Field Goals Made 0 vs. Connecticut (1/12/99) 3 PT Field Goals Attempted 6 vs. Seton Hall (2/6/99)
Offensive Rebounds 3 on eight occasions Defensive Rebounds 4 vs. Rutgers (3/1/03) Assists 2 vs. Boston College (2/4/04) Steals 0 on nine occasions Blocked Shots 0 on 13 occasions Turnovers 0 vs. West Virginia (3/10/04) Fouls 3 vs. West Virginia (1/7/04)*  Notre Dame – BIG EAST Team Game Lows (Total) Points 48 vs. Georgetown (1/7/06) Field Goals Made 13 vs. Rutgers (3/1/03) Field Goals Attempted 42 vs. Miami (2/26/00) Field Goal Percentage 29.7% (19-64) vs. Connecticut (2/21/04) 3 PT Field Goals Attempted 6 vs. Seton Hall (2/6/99) 3 PT Field Goals Percentage 10.5% vs. Rutgers (2/14/02)
Offensive Rebounds 3 on eight occasions Defensive Rebounds 4 vs. Rutgers (3/1/03) Assists 2 vs. Boston College (2/4/04) Steals 0 on nine occasions Blocked Shots 0 vs. West Virginia (3/10/04) Fouls 3 vs. West Virginia (1/7/04)*  Notre Dame – BIG EAST Team Game Lows (Total) Points 48 vs. Georgetown (1/7/06) Field Goals Made 13 vs. Rutgers (3/1/03) Field Goals Attempted 42 vs. Miami (2/26/00) Field Goal Percentage 29.7% (19-64) vs. Connecticut (2/21/04) 3 PT Field Goals Attempted 6 vs. Seton Hall (2/6/99) 3 PT Field Goals Percentage 10.5% vs. Rutgers (2/14/02) Free Throws Made 1 vs. Connecticut (2/28/09)
Offensive Rebounds 3 on eight occasions Defensive Rebounds 4 vs. Rutgers (3/1/03) Assists 2 vs. Boston College (2/4/04) Steals 0 on nine occasions Blocked Shots 0 vs. West Virginia (3/10/04) Fouls 3 vs. West Virginia (1/7/04)*  Notre Dame – BIG EAST Team Game Lows (Total) Points 48 vs. Georgetown (1/7/06) Field Goals Made 13 vs. Rutgers (3/1/03) Field Goals Attempted 42 vs. Miami (2/26/00) Field Goal Percentage 29.7% (19-64) vs. Connecticut (2/21/04) 3 PT Field Goals Made 0 vs. Connecticut (1/12/99) 3 PT Field Goals Attempted 6 vs. Seton Hall (2/6/99) 3 PT Field Goals Percentage 10.5% vs. Rutgers (2/14/02) Free Throws Made 1 vs. Connecticut (2/28/09) Free Throws Attempted 4 vs. Pittsburgh (3/8/01)
Offensive Rebounds 3 on eight occasions Defensive Rebounds 4 vs. Rutgers (3/1/03) Assists 2 vs. Boston College (2/4/04) Steals 0 on nine occasions Blocked Shots 0 vs. West Virginia (3/10/04) Fouls 3 vs. West Virginia (1/7/04)*  Notre Dame – BIG EAST Team Game Lows (Total) Points 48 vs. Georgetown (1/7/06) Field Goals Made 13 vs. Rutgers (3/1/03) Field Goals Attempted 42 vs. Miami (2/26/00) Field Goal Percentage 29.7% (19-64) vs. Connecticut (2/21/04) 3 PT Field Goals Made 0 vs. Connecticut (1/12/99) 3 PT Field Goals Attempted 6 vs. Seton Hall (2/6/99) 3 PT Field Goals Percentage 10.5% vs. Rutgers (2/14/02) Free Throws Made 1 vs. Connecticut (2/28/09) Free Throws Attempted 4 vs. Pittsburgh (3/8/01) 4 vs. Connecticut (1/24/09)*
Offensive Rebounds 3 on eight occasions Defensive Rebounds 4 vs. Rutgers (3/1/03) Assists 2 vs. Boston College (2/4/04) Steals 0 on nine occasions Blocked Shots 0 on 13 occasions Turnovers 0 vs. West Virginia (3/10/04) Fouls 3 vs. West Virginia (1/7/04)*  Notre Dame – BIG EAST Team Game Lows (Total) Points 48 vs. Georgetown (1/7/06) Field Goals Made 13 vs. Rutgers (3/1/03) Field Goals Attempted 42 vs. Miami (2/26/00) Field Goal Percentage 29.7% (19-64) vs. Connecticut (2/21/04) 3 PT Field Goals Made 0 vs. Connecticut (1/2/99) 3 PT Field Goals Attempted 6 vs. Seton Hall (2/6/99) 3 PT Field Goals Percentage 10.5% vs. Rutgers (2/14/02) Free Throws Made 1 vs. Connecticut (2/28/09) Free Throws Attempted 4 vs. Pittsburgh (3/8/01)  4 vs. Connecticut (1/24/09)* Free Throw Percentage 20.0% (1-5) vs. Connecticut (2/28/09)
Offensive Rebounds 3 on eight occasions Defensive Rebounds 4 vs. Rutgers (3/1/03) Assists 2 vs. Boston College (2/4/04) Steals 0 on nine occasions Blocked Shots 0 on 13 occasions Turnovers 0 vs. West Virginia (3/10/04) Fouls 3 vs. West Virginia (1/7/04)*  Notre Dame – BIG EAST Team Game Lows (Total) Points 48 vs. Georgetown (1/7/06) Field Goals Made 13 vs. Rutgers (3/1/03) Field Goals Attempted 42 vs. Miami (2/26/00) Field Goal Percentage 29.7% (19-64) vs. Connecticut (2/21/04) 3 PT Field Goals Attempted 6 vs. Seton Hall (2/6/99) 3 PT Field Goals Attempted 5 vs. Seton Hall (2/6/99) 3 PT Field Goals Percentage 10.5% vs. Rutgers (2/14/02) Free Throws Made 1 vs. Connecticut (2/28/09) Free Throws Attempted 4 vs. Pittsburgh (3/8/01)  4 vs. Connecticut (1/24/09)* Free Throw Percentage 20.0% (1-5) vs. Connecticut (2/28/09) Total Rebounds 21 vs. Rutgers (3/1/03)
Offensive Rebounds 3 on eight occasions Defensive Rebounds 4 vs. Rutgers (3/1/03) Assists 2 vs. Boston College (2/4/04) Steals 0 on nine occasions Blocked Shots 0 vs. West Virginia (3/10/04) Fouls 3 vs. West Virginia (1/7/04)*  Notre Dame – BIG EAST Team Game Lows (Total) Points 48 vs. Georgetown (1/7/06) Field Goals Made 13 vs. Rutgers (3/1/03) Field Goals Attempted 42 vs. Miami (2/26/00) Field Goal Percentage 29.7% (19-64) vs. Connecticut (2/21/04) 3 PT Field Goals Attempted 6 vs. Seton Hall (2/6/99) 3 PT Field Goals Attempted 5 vs. Seton Hall (2/6/99) 3 PT Field Goals Percentage 10.5% vs. Rutgers (2/14/02) Free Throws Made 1 vs. Connecticut (2/28/09) Free Throws Attempted 4 vs. Pittsburgh (3/8/01)  4 vs. Connecticut (1/24/09)* Free Throw Percentage 20.0% (1-5) vs. Connecticut (2/28/09) Total Rebounds 21 vs. Rutgers (3/1/03) Offensive Rebounds 4 on three occasions
Offensive Rebounds 3 on eight occasions Defensive Rebounds 4 vs. Rutgers (3/1/03) Assists 2 vs. Boston College (2/4/04) Steals 0 on nine occasions Blocked Shots 0 on 13 occasions Turnovers 0 vs. West Virginia (3/10/04) Fouls 3 vs. West Virginia (1/7/04)*  Notre Dame – BIG EAST Team Game Lows (Total) Points 48 vs. Georgetown (1/7/06) Field Goals Made 13 vs. Rutgers (3/1/03) Field Goals Attempted 42 vs. Miami (2/26/00) Field Goal Percentage 29.7% (19-64) vs. Connecticut (2/21/04) 3 PT Field Goals Made 0 vs. Connecticut (2/21/04) 3 PT Field Goals Attempted 6 vs. Seton Hall (2/6/99) 3 PT Field Goals Percentage 10.5% vs. Rutgers (2/14/02) Free Throws Made 1 vs. Connecticut (2/28/09) Free Throws Attempted 4 vs. Pittsburgh (3/8/01)
Offensive Rebounds 3 on eight occasions Defensive Rebounds 4 vs. Rutgers (3/1/03) Assists 2 vs. Boston College (2/4/04) Steals 0 on nine occasions Blocked Shots 0 on 13 occasions Turnovers 0 vs. West Virginia (3/10/04) Fouls 3 vs. West Virginia (1/7/04)*  Notre Dame – BIG EAST Team Game Lows (Total) Points 48 vs. Georgetown (1/7/06) Field Goals Made 13 vs. Rutgers (3/1/03) Field Goals Attempted 42 vs. Miami (2/26/00) Field Goals Percentage 29.7% (19-64) vs. Connecticut (2/21/04) 3 PT Field Goals Made 0 vs. Connecticut (1/12/99) 3 PT Field Goals Attempted 6 vs. Seton Hall (2/6/99) 3 PT Field Goals Percentage 10.5% vs. Rutgers (2/14/02) Free Throws Made 1 vs. Connecticut (2/28/09) Free Throws Attempted 4 vs. Pittsburgh (3/8/01)
Offensive Rebounds 3 on eight occasions Defensive Rebounds 4 vs. Rutgers (3/1/03) Assists 2 vs. Boston College (2/4/04) Steals 0 on nine occasions Blocked Shots 0 on 13 occasions Turnovers 0 vs. West Virginia (3/10/04) Fouls 3 vs. West Virginia (1/7/04)*  Notre Dame – BIG EAST Team Game Lows (Total) Points 48 vs. Georgetown (1/7/06) Field Goals Made 13 vs. Rutgers (3/1/03) Field Goals Attempted 42 vs. Miami (2/26/00) Field Goal Percentage 29.7% (19-64) vs. Connecticut (2/21/04) 3 PT Field Goals Made 0 vs. Connecticut (1/12/99) 3 PT Field Goals Attempted 6 vs. Seton Hall (2/6/99) 3 PT Field Goals Percentage 10.5% vs. Rutgers (2/14/02) Free Throws Made 1 vs. Connecticut (2/28/09) Free Throws Attempted 4 vs. Pittsburgh (3/8/01) Free Throw Percentage 20.0% (1-5) vs. Connecticut (2/28/09) Total Rebounds 21 vs. Rutgers (3/1/03) Offensive Rebounds 18 on four occasions Defensive Rebounds 18 on four occasions Assists 7 vs. Rutgers (3/1/03)
Offensive Rebounds 3 on eight occasions Defensive Rebounds 4 vs. Rutgers (3/1/03) Assists 2 vs. Boston College (2/4/04) Steals 0 on nine occasions Blocked Shots 0 on 13 occasions Turnovers 0 vs. West Virginia (3/10/04) Fouls 3 vs. West Virginia (1/7/04)*  Notre Dame – BIG EAST Team Game Lows (Total) Points 48 vs. Georgetown (1/7/06) Field Goals Made 13 vs. Rutgers (3/1/03) Field Goals Attempted 42 vs. Miami (2/26/00) Field Goal Percentage 29.7% (19-64) vs. Connecticut (2/21/04) 3 PT Field Goals Made 0 vs. Connecticut (2/21/04) 3 PT Field Goals Attempted 6 vs. Seton Hall (2/6/99) 3 PT Field Goals Percentage 10.5% vs. Rutgers (2/14/02) Free Throws Made 1 vs. Connecticut (2/28/09) Free Throws Attempted 4 vs. Pittsburgh (3/8/01)



<sup>\*</sup>Indicates game played at the Purcell Pavilion, Notre Dame, Ind. #Indicates school record

# Opponent Highs and Lows in a BIG EAST Game

Opponent – BIG EAST Team Game High (1st Half)
Points 54, Connecticut (1/12/99)
Field Goals Made22, Syracuse (3/4/03)*
Field Goals Attempted44, Georgetown (3/4/01)*
Field Goal Percentage65.2% (15-23), Providence (2/21/96)*
3 PT Field Goals Made
3 PT Field Godis Made 3 Oil tillee occasions 3 PT Field Godis Made
3 PT Field Goals Attempted
19, Syracuse (1/11/06)*
3 PT Field Goals Percentage 100.0% (5-5), Connecticut (2/8/97)*
Free Throws Made
Free Throws Attempted23, Connecticut (1/12/99)
Free Throw Percentage
Total Rebounds33, Connecticut (2/21/04)
Offensive Rebounds14, Georgetown (3/8/03)
Defensive Rebounds21, on three occasions
Assists
Steals
Blocked Shots
Turnovers
Fouls
100000000000000000000000000000000000000
Opponent – BIG FAST Team Game High (2nd Half)
Opponent – BIG EAST Team Game High (2nd Half) Points 68 Georgetown (2/9/02)
Points
Points 68, Georgetown (2/9/02) Field Goals Made 23, Georgetown (2/9/02)
Points 68, Georgetown (2/9/02) Field Goals Made 23, Georgetown (2/9/02) Field Goals Attempted 60, Georgetown (2/9/02)
Points 68, Georgetown (2/9/02) Field Goals Made 23, Georgetown (2/9/02) Field Goals Attempted 60, Georgetown (2/9/02) Field Goal Percentage 66.7 % (20-30), Pittsburgh (3/5/05)*
Points
Points 68, Georgetown (2/9/02) Field Goals Made 23, Georgetown (2/9/02) Field Goals Attempted 60, Georgetown (2/9/02) Field Goal Percentage 66.7 % (20-30), Pittsburgh (3/5/05)* 3 PT Field Goals Made 9, Pittsburgh (1/29/97) 9, West Virginia (1/9/10)*
Points 68, Georgetown (2/9/02) Field Goals Made 23, Georgetown (2/9/02) Field Goals Attempted 60, Georgetown (2/9/02) Field Goal Percentage 66.7 % (20-30), Pittsburgh (3/5/05)* 3 PT Field Goals Made 9, Pittsburgh (1/29/97) 9, West Virginia (1/9/10)* 3 PT Field Goals Attempted 20, Miami (2/23/02)
Points 68, Georgetown (2/9/02) Field Goals Made 23, Georgetown (2/9/02) Field Goals Attempted 60, Georgetown (2/9/02) Field Goal Percentage 66.7 % (20-30), Pittsburgh (3/5/05)* 3 PT Field Goals Made 9, Pittsburgh (1/29/97) 9, West Virginia (1/9/10)* 3 PT Field Goals Attempted 20, Miami (2/23/02) 3 PT Field Goals Percentage 83.3% (5-6), Boston College (3/1/97)
Points 68, Georgetown (2/9/02) Field Goals Made 23, Georgetown (2/9/02) Field Goals Attempted 60, Georgetown (2/9/02) Field Goal Percentage 66.7 % (20-30), Pittsburgh (3/5/05)* 3 PT Field Goals Made 9, Pittsburgh (1/29/97) 9, West Virginia (1/9/10)* 3 PT Field Goals Attempted 20, Miami (2/23/02) 3 PT Field Goals Percentage 83.3% (5-6), Boston College (3/1/97) Free Throws Made 24, Pittsburgh (1/4/06)
Points 68, Georgetown (2/9/02) Field Goals Made 23, Georgetown (2/9/02) Field Goals Attempted 60, Georgetown (2/9/02) Field Goal Percentage 66.7 % (20-30), Pittsburgh (3/5/05)* 3 PT Field Goals Made 9, Pittsburgh (1/29/97) 9, West Virginia (1/9/10)* 3 PT Field Goals Attempted 20, Miami (2/23/02) 3 PT Field Goals Percentage 83.3% (5-6), Boston College (3/1/97) Free Throws Made 24, Pittsburgh (1/4/06) Free Throws Attempted 39, Pittsburgh (1/4/06)
Points 68, Georgetown (2/9/02) Field Goals Made 23, Georgetown (2/9/02) Field Goals Attempted 60, Georgetown (2/9/02) Field Goal Percentage 66.7 % (20-30), Pittsburgh (3/5/05)* 3 PT Field Goals Made 9, Pittsburgh (1/29/97) 9, West Virginia (1/9/10)* 3 PT Field Goals Attempted 20, Miami (2/23/02) 3 PT Field Goals Percentage 83.3% (5-6), Boston College (3/1/97) Free Throws Made 24, Pittsburgh (1/4/06) Free Throw Percentage 100.0% (14-14), Miami (1/28/00)*
Points 68, Georgetown (2/9/02) Field Goals Made 23, Georgetown (2/9/02) Field Goals Attempted 60, Georgetown (2/9/02) Field Goal Percentage 66.7 % (20-30), Pittsburgh (3/5/05)* 3 PT Field Goals Made 9, Pittsburgh (1/29/97) 9, West Virginia (1/9/10)* 3 PT Field Goals Attempted 20, Miami (2/23/02) 3 PT Field Goals Percentage 83.3% (5-6), Boston College (3/1/97) Free Throws Made 24, Pittsburgh (1/4/06) Free Throw Percentage 100.0% (14-14), Miami (1/28/00)*
Points 68, Georgetown (2/9/02) Field Goals Made 23, Georgetown (2/9/02) Field Goals Attempted 60, Georgetown (2/9/02) Field Goal Percentage 66.7 % (20-30), Pittsburgh (3/5/05)* 3 PT Field Goals Made 9, Pittsburgh (1/29/97) 3 PT Field Goals Attempted 20, Miami (2/23/02) 3 PT Field Goals Percentage 83.3% (5-6), Boston College (3/1/97) Free Throws Made 24, Pittsburgh (1/4/06) Free Throw Percentage 39, Pittsburgh (1/4/06) Free Throw Percentage 100.0% (14-14), Miami (1/28/00)* Total Rebounds 31, Syracuse (2/24/08)*
Points       68, Georgetown (2/9/02)         Field Goals Made       23, Georgetown (2/9/02)         Field Goals Attempted       60, Georgetown (2/9/02)         Field Goal Percentage       66.7 % (20-30), Pittsburgh (3/5/05)*         3 PT Field Goals Made       9, Pittsburgh (1/29/97)         3 PT Field Goals Attempted       20, Miami (2/23/02)         3 PT Field Goals Percentage       83.3% (5-6), Boston College (3/1/97)         Free Throws Made       24, Pittsburgh (1/4/06)         Free Throws Attempted       39, Pittsburgh (1/4/06)         Free Throw Percentage       100.0% (14-14), Miami (1/28/00)*         Total Rebounds       31, Syracuse (2/24/08)*         Offensive Rebounds       16, Syracuse (2/24/08)*
Points 68, Georgetown (2/9/02) Field Goals Made 23, Georgetown (2/9/02) Field Goals Attempted 60, Georgetown (2/9/02) Field Goal Percentage 66.7 % (20-30), Pittsburgh (3/5/05)* 3 PT Field Goals Made 9, Pittsburgh (1/29/97) 9, West Virginia (1/9/10)* 3 PT Field Goals Attempted 20, Miami (2/23/02) 3 PT Field Goals Percentage 83.3% (5-6), Boston College (3/1/97) Free Throws Made 24, Pittsburgh (1/4/06) Free Throw Percentage 39, Pittsburgh (1/4/06) Free Throw Percentage 100.0% (14-14), Miami (1/28/00)* Total Rebounds 31, Syracuse (2/24/08)* Offensive Rebounds 26, Connecticut (2/21/04)
Points
Points       68, Georgetown (2/9/02)         Field Goals Made       23, Georgetown (2/9/02)         Field Goals Attempted       60, Georgetown (2/9/02)         Field Goal Percentage       66.7 % (20-30), Pittsburgh (3/5/05)*         3 PT Field Goals Made       9, Pittsburgh (1/29/97)         3 PT Field Goals Attempted       20, Miami (2/23/02)         3 PT Field Goals Percentage       83.3% (5-6), Boston College (3/1/97)         Free Throws Made       24, Pittsburgh (1/4/06)         Free Throws Attempted       39, Pittsburgh (1/4/06)         Free Throw Percentage       100.0% (14-14), Miami (1/28/00)*         Total Rebounds       31, Syracuse (2/24/08)*         Offensive Rebounds       16, Syracuse (2/24/08)*         Defensive Rebounds       26, Connecticut (2/21/04)         Assists       19, Pittsburgh (1/4/06)         Steals       8, Marquette (1/12/08)
Points
Points       68, Georgetown (2/9/02)         Field Goals Made       23, Georgetown (2/9/02)         Field Goals Attempted       60, Georgetown (2/9/02)         Field Goal Percentage       66.7 % (20-30), Pittsburgh (3/5/05)*         3 PT Field Goals Made       9, Pittsburgh (1/29/97)         3 PT Field Goals Attempted       20, Miami (2/23/02)         3 PT Field Goals Percentage       83.3% (5-6), Boston College (3/1/97)         Free Throws Made       24, Pittsburgh (1/4/06)         Free Throws Attempted       39, Pittsburgh (1/4/06)         Free Throw Percentage       100.0% (14-14), Miami (1/28/00)*         Total Rebounds       31, Syracuse (2/24/08)*         Offensive Rebounds       16, Syracuse (2/24/08)*         Defensive Rebounds       26, Connecticut (2/21/04)         Assists       19, Pittsburgh (1/4/06)         Steals       8, Marquette (1/12/08)

# **Opponent – BIG EAST Team Game High (Total)**

Oppoliciii - bio LAST Icalii Ga	ille High (Total)
Points	111, Georgetown (2/9/02)
Field Goals Made	41, Syracuse (3/4/03)*
Field Goals Attempted	87, Georgetown (1/7/97)
	56.5% (34-60), Syracuse (1/17/04)*
3 PT Field Goals Made	14, Syracuse (1/16/00)
	37, West Virginia (1/9/10)*
	71.4% (5-7), Seton Hall (2/5/03)
Free Throws Made	32, Connecticut (1/12/99)
Free Throws Attempted	
	94.4% (17-18), Miami (1/25/00)*
	59, Connecticut (2/21/04)
	32, Georgetown (1/7/97)
	30, Pittsburgh (1/4/06)
	24, Georgetown (2/10/99)*
	19, Connecticut (OT) (2/21/06)
	23, Villanova (1/6/02)*
	G

# **Opponent – BIG EAST Team Game Lows (1st Half)**

16, Georgetown (3/4/04)*
6, Georgetown (2/16/05)*
19, Georgetown (2/16/05)*
20.7% (6-29), Pittsburgh (1/12/02)
0 on eight occasions
2, Georgetown (2/1/03)*
0.0% on three occasions
0 on eight occasions
0.0% on eight occasions
10, West Virginia (2/1/06)
0, Virginia Tech (1/20/04)
6, West Virginia (1/9/10)*
2, South Florida (2/15/06)*
0 on five occasions
0 on eight occasions
urgh (1/12/04) & DePaul (1/23/10)*
1, DePaul (12/31/08)

#### Opponent – BIG EAST Team Game Lows (2nd Half)

Opponent – BIG EAST Team Game Lows (2nd Half)				
21, Rutgers (1/14/03)*				
5, West Virginia (1/9/02)				
17, Boston College (1/9/96)				
22.7%, West Virginia (1/9/02)				
0.0% (0-3), Connecticut (2/26/01)				
0, on three occasions				
0, St. John's (1/23/07)				
0.0% on three occasions				
9, Virginia Tech (2/22/03)*				
3, Virginia Tech (2/22/03)*				
0, on nine occasions				
0, West Virginia (3/10/04)				
2, Connecticut (2/21/05)				

# Opponent - BIG EAST Team Game Lows (Total)

Opponent Bid E/151 feath dame tows (lotal)
Points
Field Goals Made
Field Goals Attempted
Field Goal Percentage28.1% (18-64), Georgetown (3/4/04)*
3 PT Field Goals Made
1, South Florida (2/15/06)*
3 PT Field Goals Attempted
3 PT Field Goals Percentage 9.5% (2-21), Seton Hall (2/6/99)
Free Throws Made
Free Throws Attempted 3, Connecticut (2/12/00)*
Free Throw Percentage
Total Rebounds22, West Virginia (2/1/06)
Offensive Rebounds4, West Virginia (2/18/03)
Defensive Rebounds16, Pittsburgh (1/30/02)*
Assists
Steals
Blocked Shots 0 on four occasions
Turnovers
Fouls

<sup>\*</sup> Indicates game played at the Purcell Pavilion, Notre Dame, Ind.



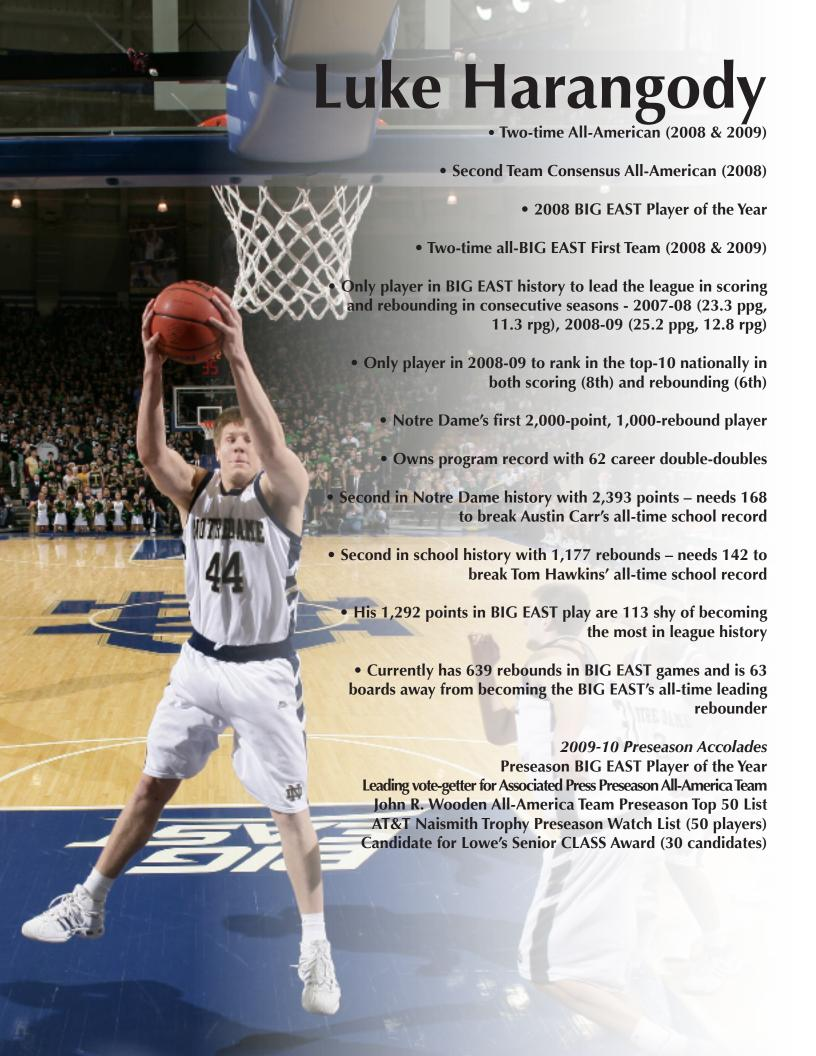
# The Last Time ...

Notre Dame recorded a	ast fine
30-Point win.	was on 12/22/09 - ND 101, Bucknell 69 (32 points)*
40-Point win	was on 12/8/07 - ND 108, Northern Illinois 62 (46 points)*
50-Point win	was on 12/28/06 - ND 101, Rider 51 (50 points)
30-Point loss	was on 1/7/99 - ND 62, Villanova 93 (31 points)*
	, , , , , , , , , , , , , , , , , , , ,
Notre Dame shot	
60% on FGs	was on 12/22/09 - 60.7% (37-61) vs. Bucknell (ND 101 - Bucknell 69)*
65% on FGs	was on 1/30/02 - 66.7% (34-51) vs. Pittsburgh (ND 89 - Pittsburgh 76)*
90% on FTs	was on 1/30/10 – 90.0% (9-10) vs. Rutgers (ND 73 - Rutgers 74)
Notre Dame	
Won 10 games in a row	was from 11/24/07 thru 1/5/08 (10 straight) was from 12/31/53 thru 3/9/54 (18 straight)
Won 15 games in a row	was from 12/31/53 thru 3/9/54 (18 straight)
Won 20 games in a row	never
Lost 5 games in a row	was from 1/12/09 thru 2/7/09 (7 straight)
Scored 100 points	was on 12/22/09 (ND 101 - Bucknell 69)*
- Scored 100 points on the road	
- Scored 100 points at a neutral site	was on 3/12/78 (ND 100 - Houston 77) (NCAA First Round, Tulsa, OK)
- Scored 100 points and lost was on 3/20	1/71 (ND 106 - Houston 119) (NCAA Regional Semi-finals at Wichita, KS)
Allowed 100 points	was on 11/26/08 vs. North Carolina (ND 87 – North Carolina 102)
Scored less than 50 points	was on 3/22/08 vs. Washington State (ND 41 - Washington State 61)
Allowed less than 50 points	was on 12/22/08 vs. Savannah State (ND 81 - Savannah State 49)*
Played an Overtime Game	was on 1/12/09 vs. Louisville (ND 73 - Louisville 87)
- Played in a Multi-Overtime Game	
Won on a "last second" shotwas on 3/19/0	9 vs. New Mexico (ND 70 - Pittsburgh 68 - Tory Jackson layup at 00:02)*
Had 5 double figure scorerswas on 12/30/09 vs. Providence (ND 93	3 – Providence 78) Jonathan Peoples 23, Tim Abromaitis 22, Luke Harangody 19,
11 1 6 1 11 C	Tory Jackson 11, Ben Hansbrough 10*
Had 6 double figure scorerswas on 12/14/03 vs. Deraul (ND 82 - L	DePaul 69) Jordan Cornette 17, Chris Thomas 13, Colin Falls 12, Torin Francis 12, Chris
Had 7 dauble figure searces	Quinn 12, Rick Cornett 10
Had two double figure rehounders, was an 1/22/10 vs. DePaul (ND)	never 87 - DePaul 77) Luke Harangody 11, Tyrone Nash 10, Ben Hansbrough 10*
Had two players with double doubles was on 1/23/10 vs. DePaul (ND)	aul (ND 87 - DePaul 77) Luke Harangody (11, Tyrone Nash 10, Ben Hansbrough
Had two players with double-doubleswas on 1/25/10 vs. Der	(15 pts, 10 rebs), Tyrone Nash (13 pts, 10 rebs)*
Had three players with double doubles, was on 1/22/10 vs. DePaul	(ND 87 - DePaul 77) Luke Harangody (24 pts, 11 rebs), Ben Hansbrough (15
riad tillee players with double-doubles . Was on 1/25/10 vs. Deraul	pts, 10 rebs), Tyrone Nash (13 pts, 10 rebs)*
Had two 20 point scorers	rs. Seton Hall (ND 102 - Seton Hall 91) Chris Quinn - 34, Colin Falls - 32
Had two 30-point scorers was on 2/4/10 vs. Cir	ncinnati (ND 83 - Cincinnati 65) Luke Harangody 37, Tim Abromaitis 22*
Had three 20-point scorers was on 3/8/07 vs. Syracuse (NI	D 89 - Syracuse 83) Russell Carter 24, Luke Harangody 20, Colin Falls 23
Made 10 three-point field goals	vas on 12/30/09 – 11-22 (.500) vs. Providence (ND 93 – Providence 78)*
Committed 10 turnovers or less	was on 2/4/10 – 9 turnovers vs. Cincinnati (ND 83 – Cincinnati 65)*
Committed 5 turnovers or less	
Committed 25 turnovers	was on 1/23/10 = 2 turnovers vs. Der auf (ND 67 = Der auf 77)
Forced 25 turnovers was on 1	1/16/01 - 30 turnovers vs. New Hampshire (ND 95 - New Hampshire 53)
Toreca 25 tarriovers	1710/01 30 tamovers vs. New Hampshire (ND 33 New Hampshire 33)
An Irish player had	
25+ pointswas	on 2/4/10 - Luke Harangody (37) vs. Cincinnati (ND 83 - Cincinnati 65)*
30+ pointswas	on 2/4/10 - Luke Harangody (37) vs. Cincinnati (ND 83 - Cincinnati 65)*
35+ pointswas	on 2/4/10 - Luke Harangody (37) vs. Cincinnati (ND 83 - Cincinnati 65)*
	s on 2/28/08 - Luke Harangody (40) vs. Louisville (ND 85 - Louisville 90)
15 or more reboundswas on 11/24/09	- Luke Harangody (15) vs. Kennesaw State (ND 80 - Kennesaw State 62)*
20 rebounds was on 3/22/08 - L	uke Harangody (22) vs. Washington State (ND 41 - Washington State 61)
a "double-double" was on 2/4/10	- Luke Harangody (37 pts., 14 rebs.) vs. Cincinnati (ND 83 - Cincinnati 65)*
a "triple-double" was on 11/16/01 - Chris Thomas (24)	pts, 11 ast, 11 steals) vs. New Hampshire (ND 99 - New Hampshire 53)*
20 points and 10 reboundswas on 2/4/10	- Luke Harangody (37 pts., 14 rebs.) vs. Cincinnati (ND 83 - Cincinnati 65)*
20 points and 20 reboundswas on 1/8/	01 - Troy Murphy (25 pts, 20 rebs) vs. Seton Hall (ND 76 - Seton Hall 78)
10 assists	was on 1/18/10 - Tory Jackson (15) vs. Syracuse (ND 71 - Syracuse 84)*
10 blockswas	s on 11/17/02 - Jordan Cornette (11) vs. Bélmont (ND 76 - Bélmont 48)*# - Chris Thomas (11) vs. New Hampshire (ND 99, New Hampshire 53)*#
10 steals was on 11/16/01	- Chris Thomas (11) vs. New Hampshire (ND 99, New Hampshire 53)*#
An opposing player had	1/22/10 M/HM/-H /25/ D. D. L/M/D.07 D. D. L. ETY
30+ points	
33∓ μαιτιδ	was on 1/23/10 - Will Walker (35), DePaul (ND 87 - DePaul 77)* was on 2/8/87 - Danny Manning (40), Kansas (ND 60 - Kansas 70)
15 robounds	on 1/2/10 - Stanley Robinson (16), Connecticut (ND 70 - Connecticut 82)
20 rehoundsWas (	was on 1/31/09 - DeJuan Blair (22), Pittsburgh (ND 80 - Pittsburgh 93)
20 repourius	on 1/30/10 - Dana Miller (12 nts - 10 robs ) Putagra (ND 72 - Putagra 74)
a uoubie-uoubie	on 1/30/10 - Dane Miller (12 pts., 10 rebs.), Rutgers (ND 73 - Rutgers 74) ams (18 pts, 10 rebs, 13 asts) Connecticut (ND 74 - Connecticut 75 - OT)
20 noints and 10 rehounds was on 2/21/00 - Marcus Williams and 10 rehounds	anley Robinson (22 pts., 16 rebs.), Connecticut (ND 70 - Connecticut 82)
20 points and 20 rehounds was on 1/2/10 - 30	1/09 - DeJuan Blair (23 pts., 22 rebs.), Pittsburgh (ND 80 - Pittsburgh 93)
10 assists was on 1/2/10 - larom	e Dyson (10), Kemba Walker (10), Connecticut (ND 70 - Connecticut 82)
10 blocks was on 1/2/10 - jerom	1/5/08 - Hasheem Thabeet (10), Connecticut (ND 73 - Connecticut 67)*
*indicates Notre Dame home game; #school record; @Purcell Pavi	ilion record
- 0 - 7 - 1 - 1 - 2 - 2 - 2 - 2 - 2 - 2 - 2 - 2	



# The Last Time In A BIG EAST Game...

Notre Dame Recorded a	The Last Time In A BIG EAST Game
	was on 2/12/09 - ND 90, Louisville 57 (33 point
	ne\
0-Point win	ne\
0-Point loss	was on 1/7/99 – ND 62, Villanova 93 (31 poin
Notre Dame Shot	
	was on 1/6/01 – 60.8% (31-51) vs. Rutgers (ND 87 - Rutgers 80
5% on FGs	was on 1/30/02 – 66.7% (34-51) vs. Pittsburgh (ND 89 - Pittsburgh 76
0% on FTs	
lotre Dame	
Von 5 BIG EAST games in a ro	wwas from 1/26/08 thru 2/9/08 (5 straig
Von 10 BIG EAST games in a r	ownev
ost 5 BIG EAST games in a rov	v
cored 100 points	was on 2/21/09 (ND 103 - Providence 8
- Scored 100 points on the	road
-Scored 100 points on the	neutral sitenev
llowed 100 points and ios	t
cored less than 50 points	was on 1/6/07 vs. Georgetown (ND 48 - Georgetown 6
llowed less than 50 points	
laved an Overtime Game	was on 1/12/09 vs. Louisville (ND 73 - Louisville 87 - C
-Played in a Multi-Overtim	e Game
Von on a "last second" shot	was on 2/9/03 vs. Pittsburgh (ND 66 - Pittsburgh 64 - Torin Francis layup at 00:00.6
ad 5 double figure scorers	was on 12/30/09 vs. Providence (ND 93 – Providence 78) Jonathan Peoples 23, Tim Abromaitis 22, Luke Harangody 1
lad 6 double figure scorers	Tory Jackson 11, Ben Hansbrough 1
lad / double figure scorers	nev
lad two double-figure rebound	ers-was on 1/23/10 vs. DePaul (ND 87 - DePaul 77) Luke Harangody 11, Tyrone Nash 10, Ben Hansbrough 1
lad two players with double-d	oubleswas on 1/23/10 vs. DePaul (ND 87 - DePaul 77) Luke Harangody (24 pts, 11 rebs), Ben Hansbrou
	(15 pts, 10 rebs), Tyrone Nash (13 pts, 10 reb
lad three players with double-	doubles . was on 1/23/10 vs. DePaul (ND 87 - DePaul 77) Luke Harangody (24 pts, 11 rebs), Ben Hansbrough (
	pts, 10 rebs), Tyrone Nash (13 pts, 10 reb
lad four players with double-c	oubleswas on 2/9/02 vs. Georgetown (Notre Dame 116, Georgetown 111 - 4OT) - Matt Carroll (30 pts,
	rebs. Ryan Humphrey ((23 pts, 14 rebs), Chris Thomas (22 pts, 12 asts,), Harold Swanagan (11 pts, 10 rel
lad two 30-point scorers	was on 2/18/06 vs. Seton Hall (ND 102 – Seton Hall 91) - Chris Quinn - 34, Colin Falls -
lad two 20-point scorers	
lad three 20-point scorers	was on 3/8/07 vs. Syracuse (ND 89 - Syracuse 83) - Russell Carter 24, Luke Harangody 20, Colin Falls
Made 10 three-point field goals	was on 12/30/09 – 11-22 (.500) vs. Providence (ND 93 – Providence 78
Committed TO turnovers or less	was on 2/4/10 – 9 turnovers vs. Cincinnati (ND 83 – Cincinnati 65 was on 1/23/10 – 2 turnovers vs. DePaul (ND 87 – DePaul 77
Committed 3 turnovers of less.	was on 1723/10 – 2 turnovers vs. Deraut (ND 67 – Deraut 77was on 2/8/00 - 26 turnovers vs. Villanova (ND 69 - Villanova 8
	nev
An Irish player had	
5+ points	
0+ points	was on 2/4/10 - Luke Harangody (37) vs. Cincinnati (ND 83 - Cincinnati 65
5+ points	was on 2/4/10 - Luke Harangody (37) vs. Cincinnati (ND 83 - Cincinnati 65
0+ points	
5 or more rebounds	
0 rebounds	was on 1/8/01 - Troy Murphy (20) ys. Seton Hall (ND 76 - Seton Hall 7
"double-double"	was on 1/8/01 - Troy Murphy (20) vs. Seton Hall (ND 76 - Seton Hall 7was on 2/4/10 - Luke Harangody (37 pts., 14 rebs.) vs. Cincinnati (ND 83 - Cincinnati 6!
"triple-double"	ne\
0 points and 10 rebounds	was on 2/4/10 - Luke Harangody (37 pts., 14 rebs.) vs. Cincinnati (ND 83 - Cincinnati 6!
0 points and 20 rebounds	was on 1/8/01 - Troy Murphy (25 pts, 20 rebs) vs. Seton Hall (ND 76 - Seton Hall 7
0 assists	was on 1/18/10 - Tory Jackson (15) vs. Syracuse (ND 71 - Syracuse 8-
	ne
) steals	nev
n opposing player had	
5+ points	was on 1/23/10 - Will Walker (35), DePaul (ND 87 - DePaul 77 was on 1/23/10 - Will Walker (35), DePaul (ND 87 - DePaul 77 - De
0+ points	was on 1/23/10 - Will Walker (35), DePaul (ND 87 - DePaul 7
o+ points	was on 1/23/10 - will walker (35), Depaul (ND 87 - Depaul / 2
) is a linta	ne\
J+ points	
5 rebounds	
5 rebounds D rebounds	was on 1/31/09 - DeJuan Blair (22), Pittsburgh (ND 80 - Pittsburgh 9
5 rebounds 0 rebounds "double-double"	
5 rebounds 0 rebounds "double-double" "triple-double"	was on 1/30/10 - Dane Miller (12 pts., 10 rebs.), Rutgers (ND 73 - Rutgers 7 was on 2/21/06 - Marcus Williams (18 pts, 10 rebs, 13 asts), Connecticut (ND 74 - Connecticut 75 - C
5 rebounds 0 rebounds "double-double" "triple-double" 0 points and 10 rebounds	
5 rebounds	was on 1/30/10 - Dane Miller (12 pts., 10 rebs.), Rutgers (ND 73 - Rutgers 7 was on 2/21/06 - Marcus Williams (18 pts, 10 rebs, 13 asts), Connecticut (ND 74 - Connecticut 75 - Cwas on 1/2/10 - Stanley Robinson (22 pts., 16 rebs.), Connecticut (ND 70 - Connecticut 8 was on 1/31/09 - DeJuan Blair (23 pts., 22 rebs.), Pittsburgh (ND 80 - Pittsburgh 9
5 rebounds	
5 rebounds	was on 1/31/09 - DeJuan Blair (22), Pittsburgh (ND 80 - Pittsburgh 9 - Was on 1/30/10 - Dane Miller (12 pts., 10 rebs.), Rutgers (ND 73 - Rutgers 7 - Connecticut (ND 74 - Connecticut 75 - Connecticut (ND 74 - Connecticut 75 - Connecticut (ND 70 - Connecticut 8 - Was on 1/2/10 - Stanley Robinson (22 pts., 16 rebs.), Connecticut (ND 70 - Connecticut 8 - Was on 1/31/09 - DeJuan Blair (23 pts., 22 rebs.), Pittsburgh (ND 80 - Pittsburgh 9 - Was on 1/2/10 - Jerome Dyson (10), Kemba Walker (10), Connecticut (ND 70 - Connecticut 8 - Was on 1/5/08 - Hasheem Thabeet (10), Connecticut (ND 73 - Connecticut 67 - Was on 1/5/08 - Hasheem Thabeet (10), Connecticut (ND 73 - Connecticut 67 - Was on 1/5/08 - Was
5 rebounds	
5 rebounds	was on 1/30/10 - Dane Miller (12 pts., 10 rebs.), Rutgers (ND 73 - Rutgers 75 - Was on 2/21/06 - Marcus Williams (18 pts, 10 rebs, 13 asts), Connecticut (ND 74 - Connecticut 75 - Connecticut (ND 70 - Stanley Robinson (22 pts., 16 rebs.), Connecticut (ND 70 - Connecticut 8 was on 1/2/10 - DeJuan Blair (23 pts., 22 rebs.), Pittsburgh (ND 80 - Pittsburgh 9 was on 1/2/10 - Jerome Dyson (10), Kemba Walker (10), Connecticut (ND 70 - Connecticut 8 was on 1/5/08 - Hasheem Thabeet (10), Connecticut (ND 73 - Connecticut 6 was on 1/5/08 - Washeem Thabeet (10), Connecticut (ND 73 - Connecticut 6 washeem Thabeet (10), Connecticut (ND 73 - Connecticut 6 washeem Thabeet (10), Connecticut (ND 73 - Connecticut 6 washeem Thabeet (10), Connecticut (ND 73 - Connecticut 6 washeem Thabeet (10), Connecticut (ND 73 - Connecticut 6 washeem Thabeet (10), Connecticut (ND 73 - Connecticut 6 washeem Thabeet (10), Connecticut (ND 73 - Connecticut 6 washeem Thabeet (10), Connecticut (ND 73 - Connecticut 6 washeem Thabeet (10), Connecticut (ND 73 - Connecticut 6 washeem Thabeet (10), Connecticut (ND 73 - Connecticut 6 washeem Thabeet (10), Connecticut (ND 73 - Connecticut 6 washeem Thabeet (10), Connecticut (ND 73 - Connecticut 6 washeem Thabeet (10), Connecticut (ND 74 - Connecticut 6 washeem Thabeet (10), Connecticut (ND 74 - Connecticut 6 washeem Thabeet (10), Connecticut (ND 74 - Connecticut 6 washeem Thabeet (10), Connecticut (ND 74 - Connecticut 6 washeem Thabeet (10), Connecticut (ND 74 - Connecticut 6 washeem Thabeet (10), Connecticut (ND 74 - Connecticut 6 washeem Thabeet (10), Connecticut (ND 74 - Connecticut 6 washeem Thabeet (10), Connecticut (ND 74 - Connecticut 6 washeem Thabeet (10), Connecticut (ND 74 - Connecticut 6 washeem Thabeet (10), Connecticut (ND 74 - Connecticut 6 washeem Thabeet (10), Connecticut (ND 74 - Connecticut 6 washeem Thabeet (10), Connecticut (ND 74 - Connecticut 6 washeem Thabeet (10), Connecticut (ND 74 - Connecticut 6 washeem Thabeet (10), Connecticut (ND 74 - Connecticut 6 washeem Thabeet (10), Co



# **Harangody Record Watch**

SCORING			REBOUNDS			
1. Austin Carr	1968-71	2,560	1. Tom Hawkins	1956-59		1,318
2. Luke Harangody	2006-present	2,393	2. Luke Harangody	2006-present		1,177
3. Adrian Dantley	1973-76	2,223	3. Walter Sahm	1962-65		1,146
4. Chris Thomas	2001-05	2,195	4. LaPhonso Ellis	1988-92		1,075
5. Pat Garrity	1994-98	2,085	5. Robert Whitmore	1966-69		1,043
SCORING AVERAGE			REBOUNDING AVERA	AGF		
1. Austin Carr	1968-71	34.6	1. Walter Sahm	1962-65		16.9
2. Adrian Dantley	1973-76	25.8	2. Tom Hawkins	1956-59		16.7
3. Tom Hawkins	1956-59	23.0	3. Ron Reed	1962-65		14.3
4. John Shumate	1972-74	22.6	4. Michael Graney	1957-60		13.3
5. Troy Murphy	1998-01	21.4	5. Robert Whitmore	1966-69		12.4
6. Bob Arnzen	1966-69	20.3	6. John Shumate	1972-74		11.6
7. Luke Harangody	<b>2006-present</b>	19.6	7. Bob Arnzen	1966-69		11.5
8. Ron Reed	1962-65	18.9	8. LaPhonso Ellis	1988-92		11.3
9. Pat Garrity	1994-98	18.8	9. Collis Jones	1968-71		10.4
Robert Whitmore	1966-69	18.8	10. Ryan Humphrey	2000-02		10.4
	1962-65	18.7				
11. Larry Sheffield 12. David Rivers	1984-88	17.4	11. Troy Murphy Adrian Dantley	1998-01 1973-76		9.8 9.8
12. David Rivers	1904-00	17.4				
FIFED COALS MADE			13. Luke Harangody	<b>2006-present</b>		9.6
FIELD GOALS MADE	1060.71	1.017	_ 14. Armand Reo	1959-62		9.3
1. Austin Carr	1968-71	1,017	DI OCKED SHOTS			
2. Luke Harangody	2006-present	908	BLOCKED SHOTS	2001.05		201
3. Adrian Dantley	1973-76	804	1. Jordan Cornette	2001-05		201
4. Pat Garrity	1994-98	748	2. LaPhonso Ellis	1988-92		200
5. Chris Thomas	2001-05	713	3. Ryan Humphrey	2000-02		166
FIELD COALS ATTELLS	TED		4. Torin Francis	2002-06		157
FIELD GOALS ATTEMI		4.005	_ 5. Troy Murphy	1998-91		126
1. Austin Carr	1968-71	1,925	6. Rob Kurz	2004-08		122
2. Luke Harangody	2006-present	1,899	7. Matt Gotsch	1993-97		97
3. Chris Thomas	2001-05	1,863	8. Luke Harangody	2006-present		93
4. Tom Hawkins	1956-59	1,636	9. Phil Hickey	1995-99		84
5. David Rivers	1984-88	1,593	10. Tracy Jackson	1977-81		75
FREE THROWS MADE			BLOCKED SHOT AVE	RAGE		
1. Adrian Dantley	1973-76	615	1. Ryan Humphrey	2000-02		2.8
2. Troy Murphy	1998-01	587	2. LaPhonso Ellis	1988-92		2.1
3. David Rivers	1984-88	583	3. Jordan Cornette	2001-04		1.6
4. Luke Harangody	2006-present	539	4. Torin Francis	2002-05		1.4
5. Austin Carr	1968-71	526	5. Troy Murphy	1998-01		1.3
6. Pat Garrity	1994-98	489	6. Rob Kurz	2004-08		1.1
7. Chris Thomas	2001-05	467	7. Matt Gotsch	1993-97		1.0
8. Kelly Tripucka	1977-81	461	8. Luke Harangody	2006-present		8.0
9. Donald Royal	1983-87	449	Phil Hickey	1995-99		0.8
10. Jack Stephens	1952-55	426	10. Tracy Jackson	1977-81		0.7
FREE THROWS ATTEM	IPTED		GAMES STARTED			
1. Adrian Dantley	1973-76	769	1. Chris Thomas	2001-05	128	
2. Troy Murphy	1998-01	755	2. Matt Carroll	1999-03	125	
3. David Rivers	1984-88	717	3. David Rivers	1984-88	116	
4. Luke Harangody	2006-present	693	4. Torin Francis	2002-06	113	
5. Jack Stephens	1952-55	686	5. Pat Garrity	1994-98	111	
6. Pat Garrity	1994-98	655	6. Tory Jackson	2006-present	110	
7. Austin Carr	1968-71	646	7. David Graves	1998-02	107	
, , , would call	1956-59	583	8. Luke Harangody	2006-present	106	
8 Tom Hawkins		. 1 ( ) . 1	U. Lunc Haidiiguuy	-υυυ-pi C3Ciil	100	
			0 /	•		
8. Tom Hawkins 9. Kelly Tripucka 10. Donald Royal	1977-81 1983-87	578 576		•		





GAMES PLAYED		
1. Matt Carroll	1999-03	133
2. David Graves	1998-02	130
3. Chris Thomas	2001-05	128
Luke Zeller	2005-09	128
5. Harold Swanagan	1998-02	127
6. Jordan Cornette	2001-05	126
7. Elmer Bennett	1988-92	124
Tory Jackson	2006-present	124
9. Martin Ingelsby	1997-01	123
Torrian Jones	2000-04	123
Chris Quinn	2002-06	123
12. Jimmy Dillon	1996-00	122
Daimon Sweet	1988-92	122
Luke Harangody	2006-present	122

<u>Double-Doubles (Career)</u>				
Player	Games	Seasons		
1. Luke Harangody	62	2006-present		
2. LaPhonso Ellis	56	1988-92		
3. Robert Whitmore	53	1966-69		
4. Bob Arnzen	52	1966-69		
5. Troy Murphy	45	1998-2001		
Collis Jones	45	1968-71		

Double-Doubles (Season)		
Player	Games	Season
1. Luke Harangody	25	2008-09
2. Robert Whitmore	24	1967-68
3. LaPhonso Ellis	23	1991-92
Collis Jones	23	1970-71
5. Ryan Humphrey	22	2001-02
6. Troy Murphy	20	1999-00
7. Luke Harangody	19	2007-08
Bob Arnzen	19	1966-67
Collis Jones	19	1969-70
10. Robert Whitmore	18	1966-67

20+ Point Performances (C	areer)	
Player	Games	Seasons
1. Austin Carr	70	1968-71
2. Adrian Dantley	63	1973-76
Luke Harangody	63	2006-present
4. Troy Murphy	53	1998-2001
5. Pat Garrity	48	1994-98
6. David Rivers	47	1984-88
Bob Arnzen	47	1966-69
8. Chris Thomas	46	2001-05
9. John Shumate	40	1972-74
10. Robert Whitmore	35	1966-69
20+ Point Performances (Se	eason)	

20+ Point Performances (S	Season)	
Player	Games	Season
1. Austin Carr	29	1969-70
Austin Carr	29	1970-71
3. Adrian Dantley	25	1974-75
Adrian Dantley	25	1975-76
Luke Harangody	25	2008-09
6. Troy Murphy	24	1999-00
7. John Shumate	22	1973-74
Collis Jones	22	1970-71
9. David Rivers	18	1987-88
Pat Garrity	18	1996-97
Pat Garrity	18	1997-98
Luke Harangody	18	2007-08

30+ Point Performances	(Career)	
Player	Games	Seasons
1. Austin Carr	48	1968-71
2. Adrian Dantley	33	1973-76
3. Troy Murphy	17	1998-01
4. Luke Harangody	14	2006-present
5. Bob Arnzen	12	1966-69
6. Monty Williams	7	1989-90, 1992-94
Pat Garrity	7	1994-98
8. Collis Jones	6	1968-71
Bob Whitmore	6	1966-68
10. David Rivers	5	1984-88
Chris Thomas	5	2001-05
John Shumate	5	1972-74
Kyle McAlarney	5	2005-2009

30+ Point Performances	(Season)	
Player	Games	Seasons
1. Austin Carr	23	1969-70
Austin Carr	23	1970-71
3. Adrian Dantley	19	1974-75
4. Adrian Dantley	13	1975-76
5. Troy Murphy	8	1999-00
6. Bob Arnzen	7	1966-67
7. Troy Murphy	6	2000-01
Luke Harangody	6	2008-09
9. David Rivers	5	1987-88
Bob Whitmore	5	1967-68



# **Head Coach Mike Brey**


2007 & 2008 BIG EAST Coach of the Year Third Longest Tenured Coach in BIG EAST Record at Notre Dame: 204-108 (.654)

Overall Record: 303-160 (.654)

22-year veteran of the college ranks...
 University of Notre Dame (head coach)
 2000-10 (10th season)
 University of Delaware (head coach)
 1995-2000 (five seasons)
 Duke University (assistant coach)
 1987-95 (nine seasons)

	Overall	<b>BIG EAST</b> (regular season)
2000-01	20-10	11-5 (1st place-West Division)
2001-02	22-11	10-6 (2nd place-West Division)
2002-03	24-10	10-6 (t3rd place-West Division)
2003-04	19-13	9-7 (7th place)
2004-05	17-12	9-7 (6th place)
2005-06	16-14	6-10 (t11th place)
2006-07	24-8	11-5 (4th place)
2007-08	25-8	14-4 (t2nd place)
2008-09	21-15	8-10 (t9th place)
2009-10	16-7	5-5
	204-108 (.654)	93-65 (.589)

- Has guided seven of his 14 teams to NCAA tournament play; 10 of those teams have advanced to the postseason (five NIT appearances)
- Has mentored two BIG EAST Player of the Year honorees Troy Murphy (2001) and Luke Harangody (2008) and nine first-team all-BIG EAST honorees
- Spent eight years as an assistant coach under Mike Krzyzewski at Duke and during that time the Blue Devils advanced to the Final Four six times and won national championships in both 1991 and '92
- Played at DeMatha High School under legendary coach Morgan Wootten and graduated from there in 1977. Also served as an assistant coach for Wootten from 1982-87
- Received DeMatha High School's Distinguished Alumnus Award in October 2003
- Awarded an honorary monogram by the Notre Dame Monogram Club in December of 2006 and inducted in University of Delaware Athletic Hall of Fame in November of 2007
- Recipient of 2003 Coaches vs. Cancer Champion Award in recognition of his fund-raising efforts for the Coaches vs. Cancer Program and a member of the CVC National Council
- Along with wife Tish received the Distinguished Service Award and the 2007 March of Dimes Franklin D. Roosvelt Award. The couple has raised nearly \$2 million for the South Bend/Michiana area



# Mike Brey vs. Ranked Opponents:

**Overall: 27-61** 

at Notre Dame: 27-54

(2009-10: 1-3; 2008-09: 3-9; 2007-08: 2-6; 2006-07: 4-2; 2005-06: 1-7; 2004-05: 2-5; 2003-04: 2-8; 2002-03: 5-6;

2001-02: 3-6; 2000-01: 4-3)

at Delaware: 0-6

# Mike Brey in Overtime Games at Notre Dame:

# Overall: 4-6

at Georgetown (2/9/02)	116-111 (4 OT)
at Boston College (1/25/03)	101-96
vs. Georgetown (2/1/03)	93-92 (2OT)
at Pittsburgh (1/4/06)	97-100 (2OT)
vs. Georgetown (1/24/06)	82-85 (2OT)
at Louisville (2/4/06)	86-89
at Connecticut (2/21/06)	74-75
at Michigan (3/20/06)	84-87 (2OT)
vs. Providence (1/31/08)	81-74
vs. Louisville (1/12/09)	73-87

# ded By ....

Irish Record Under Brey In G	ames Decided B
1 point	11-9
2 points	6-9
3 points	12-15
4 points	3-6
5 points	4-7
6 points	10-5
7 points	15-7
8 points	4-10
9 points	6-4
10 points	12-6
11-15 points	40-20
16-20 points	27-8
21-30 points	22-2
31-40 points	22-0
41-50 points	10-0
50+points	0-0
Total	204-108



# **BIG EAST Coaching Percentage** Regular Season and BIG EAST Tournament

Regular Season and Drd E/151 Tournament										
	W-L	Pct.	Yrs.	Tour						
1. Jamie Dixon, Pittsburgh	87-39	.690	7	11-5	.688					
2. John Thompson, Georgetown	231-123	.653	20 3	3-13	.717					
3. Jim Calhoun, Connecticut	285-157	.645	24 2	8-17	.622					
Jim Boeheim, Syracuse	365-201	.645	31 4	<b>15-25</b>	.643					
5. Lou Carnesecca, St. John's	139-80	.635	13 1	12-11	.522					
6. John Thompson III, Georgetown	67-39	.632	6	8-4	.667					
7. Rick Pitino, Providence/Louisville	75-44	.630	7	5-5	.500					
8. Bob Huggins, West Virginia	32-19	.627	3	4-2	.667					
9. Mike Jarvis, St. John's	57-36	.613	5	7-4	.636					
10. Tom Crean, Marquette	34-22	.607	3	3-3	.500					
11. Jay Wright, Villanova	94-63	.599	9	8-8	.500					
12. Ben Howland, Pittsburgh	43-29	.597	4	8-3	.727					
13. Rollie Massimino, Villanova	123-92	.572	12 1	13-12.	.520					
14. Mike Brey, Notre Dame	97-74	.567	10	4-9	.308					

# **BIG EAST Coaching Wins Regular Season and BIG EAST Tournament**

	W-L	Pct.	Yrs.	. Toui	ſ <b>.</b>
1. Jim Boeheim, Syracuse	365-201	.645	31	45-25	.643
2. Jim Calhoun, Connecticut	285-157	.645	24	28-17	.622
3. John Thompson, Georgetown	231-123	.653	20	33-13	.717
4. Lou Carnesecca, St. John's	139-80	.635	13	12-11	.522
<ol><li>Rollie Massimino, Villanova</li></ol>	123-92	.572	12	13-12	.520
6. Steve Lappas, Villanova	97-79	.551	9	10-8	.556
Mike Brey, Notre Dame	97-74	.567	10	4-9	.308
8. Jay Wright, Villanova	94-63	.599	9	8-8	.500
9. P.J. Carlesimo, Seton Hall	90-130	.409	9	13-10	.565
10. Jamie Dixon, Pittsburgh	87-39	.690	7	11-5	.688





# 41 • TIM ANDREE

# 6-8 • 214 • Forward • Sr.





# As a Senior (2009-10)

- Played two minutes in season opener against North Florida
- Saw two minutes of action against Liberty
- Added two points against Kennesaw State
- Notched one rebound and one steal against IUPUI
- $\bullet$  Matched career-high totals in points (2) and assists (1) versus Bucknell

		(	Career S	Stats vs	. The I	BIG EAST					
Opponent	GP-GS	Min.	FG-A	3PT-A	FT-A	Reb.	Α	PF	В	S	Pts.
Cincinnati	0-0	0	0-0	0-0	0-0	0/0.0	0	0	0	0	0/0.0
Connecticut	2-0	2	0-0	0-0	0-0	0/0.0	0	0	0	0	0/0.0
DePaul	0-0	0	0-0	0-0	0-0	0/0.0	0	0	0	0	0/0.0
Georgetown	0-0	0	0-0	0-0	0-0	0/0.0	0	0	0	0	0/0.0
Louisville	1-0	1	0-0	0-0	0-0	0/0.0	0	0	0	0	0/0.0
Marquette	0-0	0	0-0	0-0	0-0	0/0.0	0	0	0	0	0/0.0
Pittsburgh	0-0	0	0-0	0-0	0-0	0/0.0	0	0	0	0	0/0.0
Providence	1-0	0	0-0	0-0	0-0	0/0.0	0	0	0	0	0/0.0
Rutgers	0-0	0	0-0	0-0	0-0	0/0.0	0	0	0	0	0/0.0
St. John's	1-0	1	0-0	0-0	0-0	0/0.0	0	0	0	0	0/0.0
Seton Hall	1-0	1	0-0	0-0	0-0	0/0.0	0	0	0	0	0/0.0
USF	0-0	0	0-0	0-0	0-0	0/0.0	0	0	0	0	0/0.0
Syracuse	0-0	0	0-0	0-0	0-0	0/0.0	0	0	0	0	0/0.0
Villanova	0-0	0	0-0	0-0	0-0	0/0.0	0	0	0	0	0/0.0
West Virginia	a 0-0	0	0-0	0-0	0-0	0/0.0	0	0	0	0	0/0.0

2	2009-1	10 Ga	ıme	-By-Ga	me	Stati	stic	CS			
Opponent	FG	3FG	FT	O-D-R	PF	Pts.	Α	TO	В	S	Min.
North Florida	0-0	0-0	0-0	0-0-0	0	0	0	1	0	0	2
Saint Francis	DNP										
Long Beach State	DNP										
Liberty	0-1	0-0	0-0	0-0-0	0	0	0	0	0	0	2
Kennesaw State	1-1	0-0	0-0	1-1-2	0	2	0	0	0	0	2
Northwestern	DNP										
Saint Louis	DNP										
Idaho State	0-0	0-0	0-0	0-0-0	0	0	0	0	0	0	1
UCF	0-0	0-0	0-0	0-0-0	0	0	0	0	0	0	1
IUPUI	0-1	0-0	0-0	1-0-1	0	0	0	1	0	1	3
Loyola Marymount	DNP										
UCLA	DNP										
Bucknell	1-2	0-0	0-0	0-0-0	0	2	1	1	0	0	3
Providence	DNP										
Connecticut	DNP										
USF	DNP										
West Virginia	DNP										
Cincinnati	DNP										
Syracuse	DNP										
DePaul	DNP										
Villanova	DNP										
Rutgers	DNP										
Cincinnati	DNP										
USF											
C . IIII											

Seton Hall St. John's Louisville Pittsburgh Georgetown Connecticut Marquette

# **Career Highs**

Points
Field Goals
FG Att2, twice
FG Pct1.000, five times
3-Pt. Field Goals
3-Pt.FG Att
3-Pt. FG Pct
Free Throws
FT Att2, twice
FT Pct1.000 vs. Brown, 12/29/07
Rebounds . 3 vs. Northern Illinois, 12/8/07
Assists1, twice
Blocks 1 vs. Northern Illinois, 12/8/07
Steals1, twice
Minutes 6 vs. Northern Illinois, 12/8/07

#### Career Statistics

TOTAL 28-0	53	8-14	.571	0-0	.000	2-4	.500	11/0.4	2	2	1	6-0	18/0.6
2009-10 7-0	14	2-5	.400	0-0	.000	0-0	.000	3/0.4	1	1	0	0-0	4/0.6
2008-09 11-0	17	3-5	.600	0-0	.000	0-0	.000	3/0.3	0	1	0	3-0	6/0.5
2007-08 5-0	13	2-2	1.000	0-0	.000	2-2	1.000	4/0.8	1	0	1	2-0	6/1.2
2006-07 5-0	9	1-2	.500	0-0	.000	0-2	.000	1/0.2	0	0	0	1-0	2/0.4
Season GP-GS	MP	FG-FGA	PCI.	3P I-A	PCI.	FI-FIA	PCI.	KEB./AVG.	Α	5	В	PF-D	PTS/AVG.



# 23 • BEN HANSBROUGH

6-3 • 206 • Guard • Sr.
Poplar Bluff, Mo. (Poplar Bluff)



#### As a Senior (2009-10)

- Scored 19 points in Irish debut vs. North Florida and tied a Purcell Pavilion record by going 5-5 from three-point range
- Tallied 18 points and seven assists against Saint Francis
- Scored 11 points on 5-6 shooting against Long Beach State
- Totaled six points, two rebounds and two assists against Liberty
- Added five points and four assists against Ender
- Notched 14 points against Saint Louis and Idaho State
- Has scored in double figures in six of nine games
- Totaled 11 points and four assists against UCF
- Led the Irish with 22 points and five assists against IUPUI
- Added 14 points and a career-high nine assists against Loyola Marymount
- Played a season-high 39 minutes and tallied 14 points and a season-best three steals vs. UCLA
- Reached double figures for the seventh straight game with 16 points against Bucknell
  ... also had five assists
- Notched first career double-double with 10 points and 10 assists versus Providence... also had a career-high eight rebounds
- Scored in double figures for the ninth straight game with 14 points against Connecticut
- Totaled three points and three assists against USF
- Set a then-career-high with nine rebounds, tied a career-high with 10 assists and added six points against West Virginia
- Added eight points and five assists against Cincinnati
- Scored nine points against Syracuse
- Set new career high with 10 rebounds, en route to second double-double against DePaul (15 points, 10 rebs.)
- Notched 18 points, five rebounds, five assists and four steals against Rutgers
- Was a triple-double threat again in second game vs. Cincinnati with 12 points, eight rebounds and nine assists

		(	Career !	Stats vs	. The B	SIG EAST				
Opponent	GP-GS	Min.	FG-A	3PT-A	FT-A	Reb.	A P	F B	S	Pts.
Cincinnati	2-2	78	7-17	3-12	3-6	9/4.5	14 (	6 0	2	20/10.0
Connecticut	1-1	38	4-11	3-5	3-4	3/3.0	2 !	5 0	2	14/14.0
DePaul	1-1	34	4-9	2-4	5-7	10/10.0	7	1 0	0	15/15.0
Georgetown	0-0	0	0-0	0-0	0-0	0/0.0	0 (	0 0	0	0/0.0
Louisville	0-0	0	0-0	0-0	0-0	0/0.0	0 (	0 0	0	0/0.0
Marquette	0-0	0	0-0	0-0	0-0	0/0.0	0 (	0 0	0	0/0.0
Pittsburgh	0-0	0	0-0	0-0	0-0	0/0.0	0 (	0 0	0	0/0.0
Providence	1-1	39	3-8	1-5	3-5	8/8.0	10 2	2 1	0	10/10.0
Rutgers	1-1	37	6-12	3-4	3-3	5/5.0	5 3	3 0	4	18/18.0
St. John's	0-0	0	0-0	0-0	0-0	0/0.0	0 (	0 0	0	0/0.0
Seton Hall	0-0	0	0-0	0-0	0-0	0/0.0	0 (	0 0	0	0/0.0
USF	1-1	36	1-6	0-2	1-2	2/2.0	3 3	3 0	0	3/3.0
Syracuse	1-1	31	2-7	2-7	3-3	1/1.0	2 4	4 0	0	9/9.0
Villanova	1-1	19	2-3	1-2	2-2	1/1.0	2 !	5 0	1	7/7.0
West Virginia	a 1-1	39	2-4	1-2	1-4	9/9.0	10	1 0	1	6/6.0

### 2009-10 Game-By-Game Statistics

-	-005			2, 00		June					
Opponent	FG	3FG	FT	O-D-R	PF	Pts.	Α	TO	В	S	Min.
North Florida*	5-6	5-5	4-4	0-2-2	0	19	4	2	0	1	31
Saint Francis*	5-10	4-6	4-8	2-2-4	1	18	7	1	0	0	36
Long Beach State	*5-6	1-2	0-0	0-3-3	2	11	7	1	0	2	22
Liberty*	1-4	1-3	3-3	0-2-2	3	6	2	2	0	1	21
Kennesaw State*	1-3	1-2	2-4	0-2-2	2	5	4	0	0	0	30
Northwestern*	1-10	0-7	2-2	0-4-4	4	4	5	1	0	0	38
Saint Louis*	6-9	0-0	2-2	2-1-3	1	14	5	4	0	2	36
Idaho State*	4-10	1-4	5-7	1-2-3	1	14	3	0	0	0	30
UCF*	2-6	2-6	5-7	0-1-1	1	11	4	3	1	3	35
IUPUI*	6-8	3-5	7-9	1-2-3	2	22	5	1	0	0	32
Loyola Marymoun	t* 5-8	4-6	0-1	1-2-3	1	14	9	1	0	1	37
UCLA*	5-7	3-4	1-1	0-3-3	2	14	4	0	0	3	39
Bucknell*	5-8	2-3	4-4	2-0-2	2	16	5	2	0	1	17
Providence*	3-8	1-5	3-5	1-7-8	2	10	10	4	1	0	39
Connecticut*	4-11	3-5	3-4	1-2-3	5	14	2	0	0	2	38
USF*	1-6	0-2	1-2	0-2-2	3	3	3	2	0	0	36
West Virginia*	2-4	1-2	1-4	0-9-9	1	6	10	0	0	1	39
Cincinnati*	3-7	0-3	2-4	1-0-1	3	8	5	0	0	0	39
Syracuse*	2-7	2-7	3-3	0-1-1	4	9	2	2	0	0	31
DePaul*	4-9	2-4	5-7	3-7-10	1	15	7	1	0	0	34
Villanova*	2-3	1-2	2-2	0-1-1	5	7	2	3	0	1	19
Rutgers*	6-12	3-4	3-3	1-4-5	3	18	5	2	0	4	37
Cincinnati* USF	4-10	3-9	1-2	2-6-8	3	12	9	2	0	2	39
00.											

Seton Hall St. John's Louisville Pittsburgh Georgetown Connecticut Marquette

# Career Highs

i.
1
:
1
1
1
1
١.
ŀ
1
1

#### **Career Statistics**

season	GP-G5	MP	ru-rua	PCI.	3PI-A	PCI.	FI-FIA	PCI.	KEB./AVG.	А	3 B	Pr-D	PIS/AVG.
2006-07	35-9	827	75-175	.429	47-114	.440	58-74	.784	98/2.8	112	35 0	60-1	255/7.3
2007-08	30-28	1005	98-236	.415	62-173	.358	56-71	.789	115/3.5	77	31 2	68-2	314/10.5
2008-09	Did Not	t Play (	NCAA Trar	nsfer Ru	ıles)								
2009-10	23-23	767	82-172	.477	43-96	.448	63-88	.716	83/3.6	119	24 2	52-2	270/11.7
TOTAL	87-29	2553	253-580	.436	151-38	1.396	175-23	1 .758	295/3.4	306	89 4	175-3	832/9.6

# **Career SEC Statistics**

Season	GP-GS	MP	FG-FGA	PCT.	3PT-A	PCT.	FT-FTA	PCT.	REB./AVG	. A	S	В	PF-D	PTS/AVG.
2006-07	7 16-1	337	27-69	.391	21-50	.420	13-18	.722	31/1.9	48	11	0	20-0	88/5.5
2007-08	3 12-10	421	40-93	.430	27-69	.391	20-26	.769	47/3.9	29	9	0	25-1	127/10.6
TOTAL	28-11	758	67-162	414	48-119	403	33-44	750	78/2 8	77	20	2	45-1	215/7 7

2	Season	GP-GS	MP	FG-FGA	PC I.	3PI-A	PC I.	FI-FIA	PC I.	KEB./AV	G. A	8 B	PF-D	PIS/AVG.
;	2008-09	Did not	play	(NCAA Tran	isfer Ru	ıles)								
s	2009-10	10-10	351	31-77	.403	16-43	.372	24-36	.667	48/4.8	55	10 1	30-2	102/10.2
3	TOTAL	10-10	351	31-77	.403	16-34	.382	23-34	.676	40/4.4	46	8 1	27-2	90/10.0

<sup>\*</sup> indicates games started



# **44** • LUKE HARANGODY

6-8 • 246 • FORWARD • SR. SCHERERVILLE, IND. (ANDREAN)



#### As a Senior (2009-10)

- BIG EAST Player of the Week (1/11)
- BIG EAST Weekly Honor Roll (11/23, 12/21 & 1/4)
- Oscar Robertson National Player of the Week (week of 1/11)
- AP Preseason All-American
- Named to Naismith Trophy Midseason List
- Candidate for Lowe's Senior CLASS Award
- Currently ranks second all-time in program history with 3,393 points
- Ranks second in Notre Dame history with 1,177 rebounds
- Has made 106 consecutive starts
- Earned 10th career 30+-point performance with 32 points against Liberty
- Became Notre Dame's fifth player to record 1,000 rebounds against Kennesaw State
- Became Notre Dame's first player to score 2,000 points and grab 1,000 rebounds against Idaho State
- Tallied 16 points and 11 rebounds against IUPUI; also added a career-high tying five blocks
- Reached the 20-plus point plateau for the ninth time this season and the 55th time in his career with 23 points against UCLA
- Had 20 points and 11 rebounds versus Bucknell
- Notched program-record 58th career double-double with 19 points and 13 rebounds against Providence
- Tallied 31 points against Connecticut
- Reached the 30-point plateau for the second straight game and third time this season with a season-high 36 points against USF
- Notched his eighth double-double of the season with 14 points and 11 rebounds against Cincinnati
- Recorded 60th double-double and 13th 30+-point performance of his career against Syracuse
- Registered 24 points and 11 rebounds against DePaul, his 10th double-double of the season
- Tallied 21 points and nine rebounds against Villanova
- Added 19 points and seven rebounds against Rutgers
- Eclipsed the 30-point mark for the fifth time on the campaign against Cincinnati (Feb. 4), finishing with 37 points and 14 rebounds

		(	Career S	tats vs	. The B	IG EAST					
Opponent	GP-GS	Min.	FG-A	3PT-A	FT-A	Reb.	Α	PF	В	S	Pts.
Cincinnati	5-5	172	41-88	3-8	30-41	54/10.8	13	14	1	2	115/23.0
Connecticut	5-5	174	49-115	3-10	14-17	55/11.0	5	15	4	1	115/23.0
DePaul	6-6	172	46-100	0-3	29-38	66/11.0	12	10	5	4	121/20.2
Georgetown	4-3	96	18-44	0-0	24-27	24/6.0	6	18	1	4	60/15.0
Louisville	4-3	133	50-88	3-5	12-17	48/12.0	8	13	5	4	115/28.8
Marquette	5-5	159	38-83	1-3	34-42	60/12.0	7	17	6	3	111/22.2
Pittsburgh	2-2	70	19-44	0-2	12-14	23/11.5	5	3	2	3	50/25.0
Providence	4-4	106	25-57	0-2	24-34	37/9.3	5	15	2	3	74/18.5
Rutgers	5-5	155	27-97	1-5	11-16	48/9.6	7	13	4	5	66/13.2
St. John's	4-4	110	34-60	2-4	10-16	35/8.8	5	12	2	4	80/20.0
Seton Hall	3-3	94	23-49	0-0	18-24	34/8.5	7	4	3	4	64/16.0
USF	5-5	152	33-64	5-6	19-22	48/9.6	7	15	4	1	90/18.0
Syracuse	5-5	173	43-100	2-8	23-27	68/13.6	6	15	3	2	111/22.2
Villanova	5-5	159	30-58	0-2	21-33	37/7.4	5	12	5	3	81/16.2
West Virginia	a 5-4	163	45-80	3-8	24-31	47/9.4	5	5	4	2	117/23.4

#### 2009-10 Game-By-Game Statistics

Opponent	FG	3FG	FT	O-D-R	PF	Pts.	Α	TO	В	S	Min.
North Florida*	5-13	0-3	9-9	1-6-7	0	19	4	0	2	0	26
Saint Francis*	8-17	3-6	8-11	3-6-9	3	27	2	4	2	0	36
Long Beach State	*13-23	0-2	3-3	1-11-12	0 2	29	2	5	0	0	37
Liberty*	10-14	2-2	10-1	10 3-6-9	2	32	1	0	0	2	28
Kennesaw State*	11-22	0-3	7-8	5-10-15	3	29	4	3	0	0	35
Northwestern*	7-19	0-6	7-9	1-8-9	4	21	0	0	1	1	39
Saint Louis*	8-16	1-2	1-3	4-5-9	4	18	3	4	0	2	35
Idaho State*	12-17	2-2	1-2	1-11-12	2.1	27	1	2	1	2	31
UCF*	11-16	0-2	7-7	1-6-7	3	29	1	1	0	1	29
IUPUI*	7-12	1-1	1-2	3-8-11	2	16	4	1	5	0	32
Loyola Marymoun	t* 8-20	1-4	7-10	3-8-11	1	24	2	1	0	0	40
UCLA*	9-19	0-3	5-7	1-6-7	3	23	1	3	0	0	39
Bucknell*	8-12	0-2	4-4	0-11-11	2	20	5	3	1	0	25
Providence*	6-21	0-2	7-14	15-8-13	3	19	1	2	1	1	36
Connecticut*	14-27	1-4	2-2	3-6-9	2	31	0	3	0	1	39
USF*	13-23	1-3	4-4	3-3-6	3	36	1	2	0	1	40
West Virginia*	9-15	2-3	4-4	1-4-5	2	24	0	1	1	0	37
Cincinnati*	5-20	2-5	2-6	0-11-11	4	14	1	4	0	0	38
Syracuse*	13-26	1-5	4-4	5-9-14	4	31	0	2	0	1	40
DePaul*	8-20	0-2	8-11	3-8-11	3	24	2	1	2	0	38
Villanova*	8-14	0-2	5-9	3-6-9	2	21	1	4	1	1	37
Rutgers*	8-26	1-5	2-2	1-6-7	0	19	2	1	1	0	39
Cincinnati*	15-25	0-2	7-8	6-8-14	1	37	2	0	0	0	38
USF Seton Hall											

Seton Hall St. John's Louisville Pittsburgh

Georgetown Connecticut

Connectict

Marquette

# Career Highs

#### **Career Statistics**

Season	GP-GS	MP	FG-FGA	PCT.	3PT-A	PCT.	FT-FTA	PCT.	REB./AVG.	Α	S	В	PF-D	PTS/AVG.
2006-07	32-16	658	133-290	.459	0-1	.000	93-114	.816	197/6.2	38	28	15	83-3	359/11.2
2007-08	33-33	958	259-518	.500	3-9	.333	39-52	.750	351/10.6	55	26	29	85-2	672/20.4
2008-09	34-34	1164	300-653	.459	14-38	.368	178-229	.777	401/11.8	70	31	31	77-2	792/23.3
2009-10	23-23	814	216-437	.494	21-73	.288	117-152	.770	228/9.9	40	13	18	52-0	570/24.8
TOTAL	122-106	3593	908-1899	.478	38-121	.314	539-693	.778	1177/9.6	203	98	93	297-7	2393/19.6

TOTAL 62-	9 1947	492-1055	.466	22-64	.344	286-376	.761	639/10.3	99	44 50	167-4	1296/20.8
2009-10 10-1	0 382	99-217	.456	11-35	.314	47-67	.701	99/9.9	10	5 6	24-0	256/25.6
2008-09 18-	18 656	176-377	.467	8-21	.381	94-119	.790	231/12.8	45	12 17	53-2	454/25.2
2007-08 18-	18 556	155-311	.498	3-8	.375	106-138	.768	203/11.3	31	14 20	45-1	419/23.3
2006-07 16-	354	62-149	.416	0-0	.000	39-52	.750	106/6.6	13	13 7	45-1	163/10.2
Season GP-	GS MP	FG-FGA	PCT.	3PT-A	PCT.	FT-FTA	PCT.	REB./AVG.	Α	S B	PF-D	PTS/AVG.

<sup>\*</sup> indicates games started



# 3 • Tory Jackson

5-11 • 195 • GUARD • SR.

SAGINAW, MICH. (BUENA VISTA)



#### As a Senior (2009-10)

- Has played in all 119 games during his career
- One of only eight players in Notre Dame history with 100-plus career starts
- Stands second on all-time career assists list with 642
- Totaled nine points, nine assists and seven rebounds against Saint Francis
- Scored 13 points and added four assists against Long Beach State
- Recorded nine points, four rebounds, four assists and three steals against Liberty
- Notched eight points, five rebounds and five assists against Kennesaw State
- Scored 11 points and added four assists against Northwestern
- Added seven points against Saint Louis
- · Recorded eight points and three assists against Idaho State
- Totaled four points and nine rebounds against UCF
- Added five points and four assists against IUPUI
- Reached double figures for the third time this season with 10 points vs. UCLA ... also had seven assists and six boards in the game
- Became 50th player in Notre Dame history to score 1,000 points as he did so against Bucknell ... is just the fourth Irish player to notch 1,000 points and 500 assists
- Played a season-high 40 minutes and scored 11 points and dished out seven assists against Providence
- Played all 40 minutes and had eight assists versus Connecticut ... made his 102nd career start against the Huskies
- Notched 11 points and three assists against USF
- Totaled five points and seven assists against the Mountaineers
- Added 12 points and three assists against Cincinnati ... dished out his 600th career assist in the contest
- Notched a career-high 15 assists against Syracuse
- Put up five points along with dishing out seven assists against DePaul
- Recorded third straight game with 5+ assists, notching seven against Villanova
- Added 11 points, six rebounds and three assists against Rutgers
- Dished out eight assists against Cincinnati (Feb. 4)

		(	Career	Stats vs	. The I	BIG EAS	T			
Opponent	GP-GS	Min.	FG-A	3PT-A	FT-A	Reb.	A PF	В	S	Pts.
Cincinnati	5-5	175	14-38	2-9	8-9	9/1.8	31 13	0	3	38/7.6
Connecticut	5-5	182	19-45	8-16	5-7	29/5.8	32 15	1	7	51/10.2
DePaul	5-5	182	23-47	1-4	7-12	29/5.8	27 9	0	8	54/10.8
Georgetown	4-4	143	15-37	2-8	8-11	24/6.0	18 11	1	3	40/10.0
Louisville	4-4	146	15-40	2-8	8-13	19/4.8	19 10	1	9	40/10.0
Marquette	5-5	176	21-58	7-18	12-22	28/5.6	34 17	2	10	61/12.2
Pittsburgh	2-2	68	6-14	1-4	3-4	17/8.5	11 4	1	3	16/8.0
Providence	4-4	122	13-27	1-7	10-14	10/2.5	19 11	1	7	37/9.3
Rutgers	5-5	186	24-44	5-10	12-16	29/5.8	30 17	0	6	64/12.8
St. John's	4-4	140	14-32	2-6	3-6	16/4.0	23 10	1	6	33/8.3
Seton Hall	3-3	110	11-37	0-1	9-10	18/4.5	21 7	0	5	31/7.8
USF	5-5	185	15-47	3-9	8-16	21/4.2	29 16	1	6	41/8.2
Syracuse	5-5	180	11-36	3-14	21-28	16/3.2	38 12	0	12	46/9.2
Villanova	5-5	173	8-31	3-11	13-19	12/2.5	32 18	0	8	32/6.4
West Virginia	a 5-5	158	10-33	4-14	5-13	10/2.0	17 14	0	6	29/5.8

#### 2009-10 Game-By-Game Statistics

4	-005	10 0	unic	-Dy-Gu	IIIIC	Juli	Sti	L3			
Opponent	FG	3FG	FT	O-D-R	PF	Pts.	Α	TO	В	S	Min.
North Florida*	3-4	3-4	0-0	1-1-2	0	9	7	1	0	0	27
Saint Francis*	4-8	1-3	0-0	3-4-7	1	9	9	1	0	3	37
Long Beach State	*4-11	1-4	4-6	1-3-4	2	13	4	3	1	3	36
Liberty*	3-8	0-1	3-6	0-4-4	1	9	4	2	0	3	32
Kennesaw State*	3-7	1-3	1-3	1-4-5	1	8	5	0	1	0	37
Northwestern*	4-9	3-5	0-0	1-1-2	2	11	4	0	0	1	40-
Saint Louis*	1-5	0-1	5-7	0-2-2	0	7	2	3	1	1	35
Idaho State*	3-7	1-3	1-1	0-1-1	1	8	3	0	0	2	31
UCF*	2-4	0-1	0-0	1-1-2	1	4	9	0	0	0	27
IUPUI*	1-6	0-2	3-6	0-2-2	1	5	4	1	0	1	30
Loyola Marymoun	t* 2-9	1-4	2-4	0-1-1	3	7	5	1	0	0	38
UCLA*	4-12	2-5	0-0	2-4-6	0	10	7	5	0	1	39
Bucknell*	2-3	2-3	0-0	0-2-2	2	6	2	1	0	0	26
Providence*	4-7	0-2	3-4	0-2-2	2	11	7	0	0	1	40
Connecticut*	2-7	2-5	0-1	0-3-3	4	6	8	2	0	1	40
USF*	3-12	1-3	4-4	0-3-3	3	11	3	1	0	1	40
West Virginia*	1-7	0-3	3-4	0-2-2	2	5	7	4	0	0	38
Cincinnati*	6-8	0-0	0-0	0-3-3	1	12	3	1	0	2	37
Syracuse*	0-7	0-3	2-2	0-1-1	1	2	15	3	0	2	40
DePaul*	1-4	0-1	3-4	1-1-2	3	5	7	0	0	0	37
Villanova*	2-6	2-4	0-2	0-0-0	3	6	7	3	0	2	38
Rutgers*	5-8	1-2	0-1	1-5-6	5	11	3	2	0	1	40
Cincinnati*	0-6	0-3	1-2	0-3-3	2	1	8	3	0	0	38
USF											

Seton Hall St. John's

Louisville Pittsburgh

Georgetown Connecticut

Connectict

Marquette

#### Career Highs

Ca	icci iligiis
Points	21, twice
Field Goals	. 10 vs. Indiana, 11/24/08
FG Att	. 17 vs. Indiana, 11/24/08
FG Pct	1.000, three times
3-Pt. Field Goals	3 vs. Northwestern,
	11/27/08
3-Pt.FG Att	6 vs. Marquette, 3/13/08
3-Pt. FG Pct	1.000, seven times
Free Throws	. 11 vs. Syracuse, 1/30/07
FT Att	. 14 vs. Syracuse, 1/30/07
FT Pct	1.000, 16 times
Reb	. 13 vs. Pittsburgh, 2/2/08
Assists	. 15 vs. Syracuse, 1/18/10
	1, 10 times
Steals	5, three times
Minutes	43 vs. Louisville, 1/12/09

Career Statistics

Season GP-GS	MP	FG-FGA	PCT.	3PT-A	PCT.	FT-FTA	PCT.	REB./AVG.	Α	S	В	PF-D	PTS/AVG.
2006-07 32-20	891	84-202	.416	13-54	.241	68-108	.630	105/3.3	139	59	1	80-1	249/7.8
2007-08 33-33	1083	97-251	.386	19-63	.302	52-100	.520	168/5.1	193	58	8	79-2	365/8.0
2008-09 36-34	1220	142-340	.418	29-81	.358	67-105	.638	158/4.4	177	43	5	100-1	380/10.6
2009-10 23-23	822	60-165	.364	21-65	.323	35-57	.614	65/2.8	133	25	3	41-1	176/7.7
TOTAL 124-110	0 4016	383-960	.399	82-264	.311	222-370	0.600	496/4.0	642	185	5 17	7 300-5	1070/8.6

Season GP	-GS MI	P FG-FG	A PCT.	3PT-A	PCT.	FT-FTA	PCT.	REB./AVC	i. A	S B	PF-D	PTS/AVG.
2006-07 16-	-16 56	0 50-121	.413	7-31	.226	43-61	.705	62/3.9	96	28 1	44-1	150/9.4
2007-08 18-	-18 61	6 60-143	.420	12-30	.400	32-59	.542	99/5.5	107	35 4	47-1	164/9.1
2008-09 18-	-17 61	6 65-172	.378	14-41	.241	34-47	.723	83/4.6	88	14 4	55-0	178/8.9
2009-10 10	-10 38	8 24-72	.333	6-26	.231	16-24	.667	25/2.5	68	10 0	26-1	70/7.0
TOTAL 62-	-61 21	80 199-50	9 .391	39-128	3.305	125-19	1.654	269/4.3	359	87 9	172-3	562/9.1

<sup>\*</sup> indicates games started



# 20 · JONATHAN PEOPLES

6-3 • 207 • GUARD • SR. BELLWOOD, ILL. (ST. JOSEPH)

Opponent

Liberty\*

UCF

IUPUI

North Florida\*

Saint Francis\*

Kennesaw State\*

Northwestern\*

Saint Louis\*

Idaho State\*

Long Beach State\*4-7

Loyola Marymount 0-2

FG

4-7

2-4

3-6

3-5

0-4

2-3

0-2

0-2

3-6

0-1

1-3

1-3

2-3

0-2

1-2

0-0

0-1



0

0

0

0

1

5

0 0

1 0

24

34 29

25

20

21

16

22

26

12

10

1 12 0 20

1 14 0 25

0 13

#### As a Senior (2009-10)

- Registered double figures for third time in his career with 11 points in season opener against North Florida
- Tied a career high with three steals against Saint Francis
- Scored 10 points in a career-high 34 minutes Long Beach State
- Notched eight points against Liberty
- Added eight points and three rebounds against Kennesaw State
- Grabbed two rebounds and added three assists against Northwestern
- Posted five points and six rebounds against Saint Louis
- Added four assists against Idaho State
- Notched one assist against UCF
- Recorded six points and a career-high tying six rebounds against IUPUI
- Registered nine points and three rebounds vs. UCLA
- Tallied seven points, six assists and three rebounds vs. Bucknell ... was 3-3 from the field against the Bison
- Scored a career-high 23 points and matched a career-high with six rebounds against Providence ... was 5-5 from three-point range
- Notched three points against Cincinnati
- Recorded eight points and three rebounds against Villanova

UCLA	3-5	1-1	2-2 3-0-3	1	9	1	2
Bucknell	3-3	1-1	0-0 0-3-3	0	7	6	0
Providence	6-7	5-5	6-8 2-4-6	1	23	2	0
Connecticut	0-2	0-1	0-0 0-1-1	1	0	1	3
USF	0-1	0-1	0-0 1-0-1	2	0	1	0
West Virginia	0-2	0-0	0-0 1-0-1	1	0	1	1
Cincinnati	1-5	1-2	0-0 1-0-1	0	3	0	0
Syracuse	0-2	0-2	0-0 0-2-2	3	0	0	1
DePaul	0-2	0-1	0-0 0-0-0	2	0	1	0
Villanova	3-7	2-5	0-0 1-2-3	2	8	2	3
Rutgers	0-3	0-1	2-2 1-0-1	4	2	1	0
Cincinnati	1-4	0-0	0-0 0-1-1	0	2	1	1
USF							
Seton Hall							
St. John's							
Louisville							
Pittsburgh							
Georgetown							
Connecticut							
Marquette							
* indicates game	s starte	ed					

2009-10 Game-By-Game Statistics

0-0 1-2-3

0-0 1-0-1

1-2 2-2-4

1-2 0-1-1

0-2 0-3-3

0-0 1-1-2

0-0 0-6-6

0-0 0-0-0

0-0 1-0-1

0-0 0-0-0

0-3 0-0 2-4-6

3FG FT O-D-R PF Pts. A TO B

0 11

1

0

2 5

0 0

1 6

8

3 2 0

2

3

		(	Career	Stats vs	. The I	BIG EAST					
Opponent	GP-GS	Min.	FG-A	3PT-A	FT-A	Reb.	Α	PF	В	S	Pts.
Cincinnati	4-1	62	6-15	2-3	3-4	6/1.5	2	1	0	2	17/4.3
Connecticut	5-0	56	4-12	1-4	2-2	7/1.4	2	4	0	3	11/2.2
DePaul	6-0	48	3-10	0-4	1-1	8/1.3	7	2	0	2	7/1.2
Georgetown	3-0	30	7-11	3-4	0-0	5/1.3	0	0	0	0	17/8.5
Louisville	4-0	35	0-3	0-1	2-4	5/1.3	5	1	0	1	2/0.5
Marquette	5-1	57	4-10	3-4	8-8	11/2.2	4	2	1	0	19/3.8
Pittsburgh	2-1	18	2-3	2-3	0-0	1/0.5	2	1	0	0	6/3.0
Providence	4-0	64	11-15	7-8	8-11	10/2.5	11	4	1	3	37/9.3
Rutgers	5-0	61	2-10	0-3	2-2	9/1.8	4	2	0	0	6/1.2
St. John's	4-0	33	3-7	1-4	0-0	2/0.5	4	3	0	2	7/1.8
Seton Hall	3-0	32	4-6	2-3	3-4	4/1.3	4	2	0	0	13/3.6
USF	5-0	41	1-5	0-2	0-0	6/1.2	4	4	1	0	2/0.4
Syracuse	4-0	39	5-9	2-4	0-1	7/1.8	3	4	0	0	13/3.3
Villanova	5-0	76	5-19	2-13	2-4	11/2.2	4	5	2	3	14/2.8
West Virginia	a 5-0	57	4-10	1-2	1-2	8/1.6	4	5	1	2	10/2.0

### Career Highs

Points 23, vs. Providence, 12/30/09
Field Goals6, vs. Providence, 12/30/09
FG Att
FG Pct1.000, 17 times
3-Pt. Field Goals5, vs. Providence, 12/30/09
3-Pt.FG Att
3-Pt. FG Pct1.000, 18 times
Free Throws 6, vs. Providence, 12/30/09
FT Att 8, vs. Providence, 12/30/09
FT Pct1.000, 11 times
Reb
Assists
Blocks 2, vs. Villanova 1/27/10
Steals
Minutes 34 vs. Long Beach St., 11/19/09

		Career	<b>Statistics</b>	

Season	GP-GS	MP	FG-FGA	PCT.	3PT-A	PCT.	FT-FTA	PCT.	REB./AVG.	Α	S	В	PF-D	PTS/AVG.
2006-07	26-0	166	16-34	.471	8-17	.471	8-10	.800	20/0.8	19	8	1	10-0	48/1.8
2007-08	33-0	381	34-77	.442	13-36	.361	27-32	.844	52/1.6	37	7	1	24-0	108/3.3
2008-09	36-2	508	45-119	.378	17-50	.340	9-16	.563	82/2.3	43	15	5	28-0	116/3.2
2009-10	23-8	461	38-91	.418	18-43	.419	12-18	.667	50/2.2	40	17	5	29-0	106/4.6
TOTAL	118-10	1524	133-321	.414	56-146	.384	56-76	.737	204/1.7	139	47	12	91-0	378/3.2

Season	GP-GS	MP	FG-FGA	PCT.	3PT-A	PCT.	FT-FTA	PCT.	REB./AVG	i. A	S	В	PF-D	PTS/AVG.
2006-07	16-0	110	9-19	.474	5-10	.500	3-4	.750	13/0.9	15	6	1	8-0	26/1.6
2007-08	18-0	175	18-33	.545	5-11	.455	13-15	.867	31/1.7	15	3	1	11-0	54/3.0
2008-09	18-2	234	23-53	.434	8-21	.381	8-12	.667	37/2.1	20	4	0	13-0	62/3.4
2009-10	10-0	161	11-35	.314	8-18	.444	8-10	.800	17/1.7	10	5	3	16-0	38/3.8
TOTAL	62-2	689	61-140	.436	26-60	.433	32-14	.780	98/1.6	59	18	3 5	48-0	180/2.9



# 21 • TIM ABROMAITIS

6-8 • 235 • FORWARD • JR. Unionville, Conn. (Farmington)



#### As a Junior (2009-10)

- BIG EAST Weekly Honor Roll (12/7, 1/25)
- Has scored double figures in 19 of 21 games
- Posted 13 points and four rebounds vs. North Florida
- Had 17 points and five rebounds against Saint Francis
- Scored 11 points against Long Beach State
- Scored 12 points in 20 minutes against Liberty
- Added 14 points against Kennesaw State
- Notched 13 points and five rebounds against Northwestern
- Totaled 12 points and four rebounds against Saint Louis
- Scored nine points against Idaho State
- Along with Luke Harangody, was the only Irish player who scored in double figures in first seven games
- Earned his first career start against UCF, scoring a career-high 31 points
- Added 18 points and three assists against IUPUI ... hit a career-high four three-
- Matched a career-high with four treys and totaled 23 points and five rebounds against Loyola Marymount
- Had 17 points and matched a career-high with five boards vs. UCLA
- Deposited 15 points against Bucknell
- Reached the 20-point plateau for the third time this season with 22 points against
- Held to single digits for just the second time all season with eighth points against Connecticut
- Totaled 10 points and three assists against USF
- Added 17 points and a career-high eight rebounds against West Virginia
- Notched 16 points and matched a career-high with eight rebounds versus Cincinnati
- Netted 26 points against Syracuse in a career-high 38 minutes
- Recorded 30 points along with six rebounds in the victory over DePaul
- Registered sixth straight game with 10+ points, scoring 16 against Villanova
  Notched a career-high 10 rebounds with 17 points in a career-high 39 minutes
- against Rutgers ... that was his first career double-double
- Eclipsed 20 points for the third time in five games against Cincinnati (Feb. 4), scoring 22 points, shooting 6-10 from the field and 7-7 from the foul line

		(	Career	Stats vs	. The I	BIG EAST					
Opponent	GP-GS	Min.	FG-A	3PT-A	FT-A	Reb.	Α	PF	В	S	Pts.
Cincinnati	2-2	66	11-20	4-5	12-15	11/5.5	4	6	1	3	38/19.0
Connecticut	1-1	32	3-9	2-6	0-0	4/4.0	1	4	0	1	8/8.0
DePaul	1-1	33	9-16	5-9	7-8	6/6.0	3	0	0	1	30/30.0
Georgetown	1-0	0	0-0	0-0	2-2	0/0.0	0	0	0	0	2/2.0
Louisville	0-0	0	0-0	0-0	0-0	0/0.0	0	0	0	0	0/0.0
Marquette	1-0	3	1-2	0-1	0-0	0/0.0	1	0	0	0	2/2.0
Pittsburgh	0-0	0	0-0	0-0	0-0	0/0.0	0	0	0	0	0/0.0
Providence	1-1	30	8-14	5-8	1-2	7/7.0	1	2	0	0	22/22.0
Rutgers	1-1	39	6-13	3-7	2-2	10/10.0	2	4	0	0	17/17.0
St. John's	0-0	0	0-0	0-0	0-0	0/0.0	0	0	0	0	0/0.0
Seton Hall	1-0	1	0-0	0-0	0-0	0/0.0	0	1	0	0	0/0.0
USF	1-1	35	4-10	1-4	1-1	4/4.0	3	0	0	1	10/10.0
Syracuse	1-1	38	10-17	5-11	1-2	2/2.0	3	4	1	0	26/26.0
Villanova	1-1	37	3-13	2-8	8-10	5/5.0	2	3	0	0	16/16.0
West Virginia		34	4-7	3-4	6-6	8/8.0	2	2	0	0	17/17.0
	C	aau L	liaba								

2009-10 Game-By-0	Game	<b>Statistics</b>
-------------------	------	-------------------

Min.
21
27
22
20
19
27
25
23
35
22
36
26
27
30
32
35
34
36
38
33
37
39
30

St. John's Louisville Pittsburgh Georgetown Connecticut

Marquette

Seton Hall

\* indicates games started

Career Highs Points ......31 vs. UCF, 12/6/09| Field Goals ...... 10, twice FG Pct. .... 1.000 vs. Long Island, 11/12/07 3-Pt. Field Goals......5, three times 3-Pt.FG Att. ............ 11 vs. Syracuse, 1/18/10 3-Pt. FG Pct....1.000 vs. Long Beach State, 11/14/09 Free Throws ...... 8, twice FT Att. ...... 10 at Villanova, 1/27/10 FT Pct......1.000, 14 times Assists......3, twice Blocks ......1, five times Steals...... 2 vs. UCF, 12/6/09 Minutes ...... 39 vs. Rutgers, 1/30/10

**Career Statistics** 

	Season	GP-GS	MP	FG-FGA	PCT.	3PT-A	PCT.	FT-FTA	PCT.	REB./AVG.	Α	S	В	PF-D	PTS/AVG.
	2007-08	3 12-0	40	6-21	.286	1-8	.125	7-7	1.000	12/1.0	3	1	1	5-0	20/1.7
7	2008-09	Did not	play												
,	2009-10	23-15	674	128-242	.529	65-134	.485	68-78	.872	107/4.7	37	12	6	53-1	389/16.9
)	TOTAL	35-15	714	134-263	.510	66-142	.465	<b>75-85</b>	.882	119/3.4	40	13	7	58-1	409/11.7

Season	GP-GS	MP	FG-FGA	PCT.	3PT-A	PCT.	FT-FTA	PCT.	REB./AVG.	Α	S	В	PF-D	PTS/AVG.
2007-08	3-0	5	1-2	.500	0-1	.000	2-2	1.000	0/0.0	1	0	0	1-0	4/1.3
2008-09	Did not	play												
2009-10	10-10	344	58-119	.487	30-65	.462	38-46	.826	57/5.7	21	6	2	25-1	184/18.4
TOTAL	13-10	349	59-121	.488	30-66	.455	40-48	.833	57/4.4	22	6	2	26-1	188/14.5



# 5 • Том Корко

6-2 • 183 • Guard • Jr. Chicago, Ill. (St. Laurence)



# As a Junior (2009-10)

- Third-year walk-on played in season opener against North Florida
- Scored two points in two minutes against Liberty
- Saw one minute of action against Kennesaw State
- Saw playing time against Idaho State and UCF
- Added three points against IUPUI
- Matched season-high with three points versus Bucknell

			Caroor (	State ve	The I	BIG EAST					
Opponent	GP-GS	Min.	FG-A	3PT-A	FT-A	Reb.	Α	PF	В	S	Pts.
Cincinnati	0-0	0	0-0	0-0	0-0	0/0.0	0	0	0	0	0/0.0
Connecticut	0-0	0	0-0	0-0	0-0	0/0.0	0	0	0	0	0/0.0
DePaul	0-0	0	0-0	0-0	0-0	0/0.0	0	0	0	0	0/0.0
Georgetown	0-0	0	0-0	0-0	0-0	0/0.0	0	0	0	0	0/0.0
Louisville	0-0	0	0-0	0-0	0-0	0/0.0	0	0	0	0	0/0.0
Marquette	0-0	0	0-0	0-0	0-0	0/0.0	0	0	0	0	0/0.0
Pittsburgh	0-0	0	0-0	0-0	0-0	0/0.0	0	0	0	0	0/0.0
Providence	0-0	0	0-0	0-0	0-0	0/0.0	0	0	0	0	0/0.0
Rutgers	0-0	0	0-0	0-0	0-0	0/0.0	0	0	0	0	0/0.0
St. John's	0-0	0	0-0	0-0	0-0	0/0.0	0	0	0	0	0/0.0
Seton Hall	1-0	1	0-0	0-0	0-0	0/0.0	0	0	0	0	0/0.0
South Florida	a 0-0	0	0-0	0-0	0-0	0/0.0	0	0	0	0	0/0.0
Syracuse	0-0	0	0-0	0-0	0-0	0/0.0	0	0	0	0	0/0.0
Villanova	0-0	0	0-0	0-0	0-0	0/0.0	0	0	0	0	0/0.0
West Virginia	a 0-0	0	0-0	0-0	0-0	0/0.0	0	0	0	0	0/0.0

FG	3FG	FT	O-D-R	PF	Pts.	Α	TO	В	S	Min
0-0	0-0	0-0	0-0-0	0	0	0	1	0	0	2
DNP										
DNP										
1-1	0-0	0-0	0-0-0	0	2	0	0	0	0	2
0-1	0-1	0-0	0-0-0	0	0	0	0	0	0	1
0-0	0-0	0-0	0-0-0	0	0	0	0	0	0	0 +
DNP										
0-0	0-0	0-0	0-0-0	0	0	0	0	0	0	2
0-0	0-0	0-0	0-0-0	0	0	0	0	0	0	1
1-2	1-2	0-0	0-0-0	2	3	0	0	0	0	2
t DNP										
DNP										
1-2	1-1	0-0	0-0-0	0	3	0	0	0	0	3
DNP										
DNP										
DNP										
DNP										
DNP										
DNP										
	0-0 DNP DNP 1-1 0-1 0-0 DNP 0-0 0-0 1-2 tt DNP DNP DNP DNP DNP	0-0 0-0 DNP DNP 1-1 0-0 0-1 0-1 0-0 0-0 DNP 0-0 0-0 1-2 1-2 t DNP DNP 1-2 1-1 DNP	0-0 0-0 0-0 DNP 1-1 0-0 0-0 0-1 0-1 0-0 0-0 0-0 0-0 DNP 0-0 0-0 0-0 0-0 1-2 1-2 0-0 t DNP	0-0 0-0 0-0 0-0-0 0-0-0 DNP 1-1 0-0 0-0 0-0 0-0-0 0-0 0-0 0-0 0-0 0-	0-0	0-0	0-0 0-0 0-0 0-0-0 0 0 0 0 0 DNP	0-0 0-0 0-0 0-0-0-0 0 0 0 1 DNP DNP 1-1 0-0 0-0 0-0-0 0 2 0 0 0-1 0-1 0-1 0-0 0-0-0 0 2 0 0 0-0 0-0 0-0 0-0 0-0 0 0 0 0 0 DNP 0-0 0-0 0-0 0-0 0-0-0 0 0 0 0 0 0-0 0-0	0-0	0-0

2009-10 Game-By-Game Statistics

FT Att. .....2 vs. Savannah St., 12/22/08
FT Pct. .....500 vs. Savannah St., 12/22/08
Reb. .....2 vs. Monmouth, 11/16/07
Assists ......1, twice
Blocks .....-

**Career Highs** 

 Career Statistics

						•	uicci	Julisti	CS						
7	Season	GP-GS	MP	FG-FGA	PCT.	3PT-A	PCT.	FT-FTA	PCT.	REB./AVG.	Α	S	В	PF-D	PTS/AVG.
7	2007-08	5-0	11	2-4	.500	1-3	.333	0-1	.000	2/0.4	0	0	0	1-0	5/1.0
	2008-09	6-0	12	3-7	.429	0-3	.000	1-2	.500	0/0.0	3	2	0	0-0	7/1.2
•	2009-10	0-8	13	3-6	.500	2-4	.500	0-0	.000	0/0.0	0	0	0	2-0	8/1.0
•	TOTAL	19-0	36	8-17	.471	3-10	.300	1-3	.333	2/0.1	3	2	0	3-0	20/1.1

Season GP-GS	MP	FG-FGA	PCT.	3PT-A	PCT.	FT-FTA	PCT.	REB./AVG.	Α	S	В	PF-D	PTS/AVG.
2007-08 1-0	1	0-0	.000	0-0	.000	0-0	.000	0/0.0	0	0	0	0-0	0/0.0
2008-09 0-0	0	0-0	.000	0-0	.000	0-0	.000	0/0.0	0	0	0	0-0	0/0.0
2009-10													
TOTAL 1-0	1	0-0	.000	0-0	.000	0-0	.000	0/0.0	0	0	0	0-0	0/0.0



# • TYRONE NASH

6-8 • 232 • FORWARD • JR. QUEENS, N.Y. (LAWRENCE WOODMERE/ NORTHFIELD MT. HERMON)



#### As a Junior (2009-10)

- Made second career start in season opener against North Florida and matched career high with three steals
- Scored a career-high 11 points against Saint Francis
- Totaled six points and three rebounds against Long Beach State
- Set a new career high with 12 points against Liberty
- · Added three points, four rebounds and a career-high three assists against Kennesaw State
- Totaled two points and five rebounds against Northwestern
- Grabbed 10 rebounds against Saint Louis.
- Scored seven points against Idaho State
- Added seven points and five rebounds against UCF
- Totaled eight points and five rebounds against IUPUI
- Notched a career-high 13 points and nine rebounds against Loyola Mary-
- Scored 11 points and grabbed eight rebounds in a career-high 33 minutes vs. **UCLA**
- Tallied eight points and eight rebounds versus Providence
- Reached double figures for the fifth time on the season with 11 points versus Connecticut ... also had eight rebounds
- Totaled 11 points and seven rebounds against USF
- Matched career high with 13 points and added six rebounds against West Virginia ... the three-game double-figure scoring streak was the longest of his
- Recorded first double-double of career against DePaul, scoring 13 points along with grabbing 10 rebounds
- Scored 12 points along with getting six rebounds against Villanova
- Added six points and three steals against Rutgers
- Picked up four points and six rebounds against Cincinnati (Feb. 4)

Career Stats vs. The BIG EAST														
Opponent GP-GS Min. FG-A 3PT-A FT-A Reb. A PF B S Pts.														
Cincinnati	2-2	39	1-2	0-0	2-5	6/3.0	2	9	0	1	4/2.0			
Connecticut	3-1	43	11-20	0-0	1-5	19/6.3	3	4	0	3	23/7.7			
DePaul	2-1	34	4-6	0-0	5-7	10/5.0	2	2	0	0	13/6.5			
Georgetown	2-0	0	0-0	0-0	0-0	0/0	0	0	0	0	0/0.0			
Louisville	1-0	14	0-1	0-0	0-2	6/6.0	1	1	0	0	0/0.0			
Marquette	2-0	11	1-1	0-0	0-0	2/1.0	0	2	0	0	2/1.0			
Pittsburgh	1-0	12	0-1	0-0	0-0	1/1.0	0	3	1	1	0/0.0			
Providence	2-1	38	8-13	0-0	0-0	10/5.0	0	6	1	1	16/8.0			
Rutgers	2-1	34	6-8	0-0	1-4	3/1.5	2	5	0	3	13/4.3			
St. John's	2-0	27	0-2	0-0	0-0	5/2.5	3	1	1	2	0/0.0			
Seton Hall	1-0	4	0-1	0-1	2-4	2/2.0	0	0	0	0	2/2.0			
USF	3-1	42	6-11	0-0	7-8	10/3.3	2	5	0	1	19/6.3			
Syracuse	3-1	21	0-3	0-0	1-2	2/0.7	0	4	0	1	1/0.3			
Villanova	2-2	48	5-8	0-0	6-13	17/8.5	3	8	0	1	16/8.0			
West Virginia	3-1	60	5-8	0-0	4-8	17/5.7	4	7	1	0	14/4.7			

# 2009-10 Game-By-Game Statistics

Opponent	FG	3FG	FT	O-D-R	PF	Pts.	Α	TO	В	S	Min.
North Florida*	1-2	0-0	2-4	0-3-3	2	4	1	1	1	3	24
Saint Francis*	5-6	0-0	1-1	2-1-3	4	11	0	3	0	1	18
Long Beach State'	*2-3	0-0	2-3	0-3-3	3	6	2	2	0	1	27
Liberty*	4-7	0-0	4-8	1-1-2	3	12	1	2	1	0	17
Kennesaw State*	0-3	0-0	3-4	1-3-4	1	3	3	0	1	0	18
Northwestern*	1-2	0-0	0-2	1-4-5	3	2	1	2	1	0	15
Saint Louis*	1-2	0-0	4-8	3-7-10	4	6	1	2	2	0	26
Idaho State*	3-5	0-0	1-2	2-2-4	2	7	1	1	0	0	21
UCF*	3-6	0-0	1-2	3-2-5	3	7	1	1	1	0	23
IUPUI*	4-6	0-0	0-0	1-4-5	1	8	1	1	0	0	26
Loyola Marymount	*6-10	0-0	1-1	5-4-9	4	13	3	0	0	0	32
UCLA*	4-8	0-0	3-5	5-3-8	2	11	2	1	0	2	33
Bucknell*	2-3	0-0	1-1	3-4-7	1	5	2	4	0	0	24
Providence*	4-7	0-0	0-0	5-3-8	1	8	0	2	1	1	26
Connecticut*	5-11	0-0	1-1	6-2-8	2	11	2	1	0	2	21
USF*	3-8	0-0	5-6	6-1-7	2	11	2	1	0	0	31
West Virginia*	5-5	0-0	3-6	2-4-6	4	13	1	0	1	0	31
Cincinnati*	0-0	0-0	0-0	0-0-0	5	0	1	0	0	1	13
Syracuse*	0-3	0-0	1-2	1-1-2	4	1	0	1	0	1	19
DePaul*	4-6	0-0	5-7	4-6-10	2	13	2	0	0	0	34
Villanova*	4-5	0-0	4-7	2-4-6	4	12	2	1	0	0	23
Rutgers*	3-5	0-0	0-0	0-1-1	4	6	2	1	0	3	26
Cincinnati*	1-2	0-0	2-5	2-4-6	4	4	1	2	0	0	26
USF											

USF Seton Hall

St. John's Louisville

Pittsburgh

Georgetown

Connecticut

Marquette

Career Highs
Points
Field Goals 6 vs. Loyola Marymount,
12/12/09
FG Att 11 vs. Connecticut,
1/2/10
FG Pct1.000, eight times
3-Pt. Field Goals
3-Pt.FG Att1 vs. Seton Hall, 2/6/08
3-Pt. FG Pct
Free Throws6 vs. Delaware St., 12/20/08
FT Att
FT Pct1.000, six times
Reb11 vs. Villanova, 3/2/09
Assists3, twice
Blocks 2 vs. Saint Louis, 11/28/09
Steals
Minutes 34 vs. DePaul, 1/23/10

#### **Career Statistics**

:5	Season	GP-GS	MP	FG-FGA	PCT.	3PT-A	PCT.	FT-FTA	PCT.	REB./AVG.	Α	S	B PF-D	PTS/AVG.
ι, Ω	2007-08	15-0	59	6-13	.462	0-1	.000	3-11	.273	20/1.3 121/3.6	5	2	1 6-0	15/1.0
ツ +	2008-09	34-1	384	37-73	.507	0-0	.000	27-50	.540	121/3.6	23	15	6 52-2	101/3.0
ι, Λ	2009-10	23-23	554	65-115	.565	0-0	.000	44-75	.587	122/5.3	32	14	9 65-1	174/7.6
s	TOTAL	72-24	995	108-201	.537	0-1	.000	74-136	.544	263/3.7	60	31	16132-3	290/4.0

Season	GP-GS	MP	FG-FGA	PCT.	3PT-A	PCT.	FT-FTA	PCT.	REB./AVG	. A	S	В	PF-D	PTS/AVG.
2007-08	6-0	9	1-2	.500	0-1	.000	2-4	.500	2/0.4	0	0	0	0-0	4/0.7
2008-09	16-1	148	17-30	.567	0-0	.000	5-18	.278	47/2.9	7	6	2	25-1	39/2.4
2009-10	10-10	250	29-52	.558	0-0	.000	21-34	.618	54/5.4	13	7	2	32-1	79/7.9
TOTAL	32-11	404	47-84	560	0-1	000	28-56	500	103/3 2	20	13	4	57-2	122/3 8

<sup>\*</sup> indicates games started



# 34 • CARLETON SCOTT

6-7 • 217 • FORWARD • JR. SAN ANTONIO, TEXAS (JAMES MADISON)



21/1.1

2 9

16-0

#### As a Junior (2009-10)

- Scored four points in season opener vs. North Florida
- Totaled five points on 2-2 shooting against Saint Francis and had four rebounds
- Scored two points against Long Beach State
- Notched four points and six rebounds against Liberty
- Set career-highs with 11 rebounds against Kennesaw State
- Tied a career-high with seven points in a career-high 26 minutes against Northwestern
- Scored two points and grabbed two rebounds against Saint Louis
- Scored eight points on 4-4 shooting against Idaho State
- · Added six points and seven rebounds against UCF
- Recorded four points, four rebounds and a career-high three blocks against IUPUI
- Added four points against Loyola Marymount
- Hauled in three rebounds versus UCLA
- Notched career-highs in blocks (4) and assists (3) against Bucknell ... also added five points and five rebounds vs. the Bison
- Totaled three points and five rebounds against USF
- Was not in attendance for West Virginia game after taking personal leave of absense
- Added five points and three rebounds against Cincinnati
- Recorded nine rebounds and two points against Syracuse
- Blocked three shots versus Villanova

		(	Career S	Stats vs.	. The E	BIG EAST					
Opponent	GP-GS	Min.	FG-A	3PT-A	FT-A	Reb.	Α	PF	В	S	Pts.
Cincinnati	3-0	35	5-10	1-4	0-1	7/2.3	0	6	2	1	11/3.7
Connecticut	3-0	17	0-4	0-2	0-0	2/0.7	2	1	1	0	0/0.0
DePaul	1-0	8	0-2	0-1	0-0	1/1.0	0	0	0	0	0/0.0
Georgetown	0-0	0	0-0	0-0	0-0	0/0	0	0	0	0	0/0.0
Louisville	2-0	3	0-0	0-0	0-0	1/0.5	0	0	1	0	0/0.0
Marquette	0-0	0	0-0	0-0	0-0	0/0	0	0	0	0	0/0.0
Pittsburgh	0-0	0	0-0	0-0	0-0	0/0	0	0	0	0	0/0.0
Providence	2-0	3	0-0	0-0	0-0	1/0.5	0	2	0	0	0/0.0
Rutgers	1-0	0	0-0	0-0	0-0	0/0	0	0	0	0	0/0.0
St. John's	1-0	1	1-1	0-0	0-0	0/0	0	0	0	0	2/2.0
Seton Hall	0-0	0	0-0	0-0	0-0	0/0	0	0	0	0	0/0.0
USF	1-0	8	1-1	1-1	0-0	5/5.0	1	1	2	0	3/3.0
Syracuse	2-0	20	1-5	0-2	0-0	9/4.5	2	3	0	0	2/1.0
Villanova	2-0	13	0-1	0-1	0-0	2/1.0	1	3	3	1	0/0.0

2009-10 Game-By-Game Statistics											
Opponent	FG		FT		PF	Pts.	Α	TO	В	S	Min.
North Florida	2-6	0-3	0-0	0-1-1	2	4	1	3	0	0	15
Saint Francis	2-2	1-1	0-0	0-4-4	1	5	0	1	0	1	16
Long Beach State	1-2	0-1	0-0	0-0-0	2	2	0	1	0	1	7
Liberty	2-5	0-2	0-0	3-3-6	2	4	2	0	0	2	17
Kennesaw State	2-3	0-0	3-4	6-5-11	0	7	2	2	1	1	22
Northwestern	2-5	1-2	2-2	4-4-8	0	7	1	0	1	1	26
Saint Louis	1-3	0-1	0-0	0-2-2	1	2	1	2	2	0	14
Idaho State	4-4	0-0	0-0	1-1-2	2	8	1	1	0	0	21
UCF	3-5	0-0	0-0	3-4-7	3	6	1	0	1	0	21
IUPUI	2-3	0-1	0-0	2-2-4	1	4	1	0	3	0	15
Loyola Marymount	1-2	0-0	2-2	0-1-1	2	4	0	0	1	0	7
UČLA	0-0	0-0	0-0	0-3-3	0	0	1	0	0	0	8
Bucknell	2-5	1-2	0-0	0-5-5	0	5	3	2	4	0	21
Providence	0-1	0-0	0-0	0-0-0	2	0	0	0	0	0	3
Connecticut	0-3	0-1	0-0	0-1-1	1	0	2	0	1	0	15
USF	1-1	1-1	0-0	2-3-5	1	3	1	1	2	0	8
West Virginia	DNP (	Person	al Le	eave)							
Cincinnati	2-4	1-3	0-1	0-3-3	1	5	0	0	1	1	15
Syracuse	1-5	0-2	0-0	6-3-9	3	2	2	1	0	0	19
DePaul	0-2	0-1	0-0	1-0-1	0	0	0	0	0	0	8
Villanova	0-1	0-1	0-0	1-1-2	3	0	1	0	3	1	11
Rutgers	0-0	0-0	0-0	0-0-0	0	0	0	0	0	0	0+
Cincinnati	1-3	0-1	0-0	1-1-2	2	2	0	0	1	0	14
USF											
Seton Hall											
St. John's											
Louisville											
Pittsburgh											
Georgetown											

. . . . . . .

Marquette	0-0	0	0-0	0-0	0-0	0/0	0	0	0	0	0/0.0
Pittsburgh	0-0	0	0-0	0-0	0-0	0/0	0	0	0	0	0/0.0
Providence	2-0	3	0-0	0-0	0-0	1/0.5	0	2	0	0	0/0.0
Rutgers	1-0	0	0-0	0-0	0-0	0/0	0	0	0	0	0/0.0
St. John's	1-0	1	1-1	0-0	0-0	0/0	0	0	0	0	2/2.0
Seton Hall	0-0	0	0-0	0-0	0-0	0/0	0	0	0	0	0/0.0
USF	1-0	8	1-1	1-1	0-0	5/5.0	1	1	2	0	3/3.0
Syracuse	2-0	20	1-5	0-2	0-0	9/4.5	2	3	0	0	2/1.0
Villanova	2-0	13	0-1	0-1	0-0	2/1.0	1	3	3	1	0/0.0
West Virginia	1-0	1	1-1	1-1	0-0	0/0	0	0	0	0	3/3.0
vvcst viigiilia	1-0	'	1-1	1=1	0-0	0/0	0	U	U	0	3/3.0

TOTAL 20-0

110

9-26

_	C 4 4 4 4 4 4 4 4 4 4 4 4 4 4 4 4 4 4 4	
( areer	<b>Statistics</b>	

Connecticut Marquette

Season	GP-GS	MP	FG-FGA	PCT.	3PT-A	PCT.	FT-FTA	PCT.	REB./AVG.	Α	S	В	PF-D	PTS/AVG.
2007-08	Did not	play												
2008-09	20-0	91	20-31	.645	3-7	.429	7-9	.778	23/1.2	7	5	3	10-0	50/2.5
2009-10	22-0	303	29-65	.446	5-23	.217	7-9	.778	77/3.5	20	8	21	29-0	70/3.2
TOTAL	42-0	394	49-96	.510	8-30	.267	14-18	.778	100/2.4	27	13	24	39-0	120/2.9

FG Pct 1.000, seven times
3-Pt. Field Goals1,seven times
3-Pt.FG Att 3 vs. Furman, 11/30/08
3-Pt. FG Pct1.000, three times
Free Throws 3 vs. Kennesaw State,
11/24/09
FT Att 4 vs. Kennesaw State, 11/24/09
FT Pct 1.000, three times
Reb11 vs. Kennesaw State, 11/24/09
Assists3, vs. Bucknell, 12/22/09
Blocks4, vs. Bucknell, 12/22/09
Steals2 vs. Liberty, 11/22/09
Minutes 26 vs. Northwestern, 11/27/09

**Career Highs** Points ......8 vs. Idaho State, 12/1/09 Field Goals ......4 vs. Idaho State, 12/1/09 FG Att.....7 vs. UCLA, 2/7/09

#### **Career BIG EAST Statistics** Season GP-GS MP FG-FGA PCT. 3PT-A PCT. FT-FTA PCT. REB./AVG. A S B PF-D PTS/AVG. 2007-08 Did not play 2008-09 11-0 1-2 .500 0-0 .000 5/0.5 9/0.8 16 2009-10 9-0 5-20 2-10 .200 0-1 23/2.6 13-0 12/1.3 93 .250 .000 8

.000 28/1.4

.250 0-1

3-12

.346



# 33 • MIKE BROGHAMMER

6-9 • 243 • FORWARD • FR. ORONO, MINN. (HOPKINS)

Opponent



# As a Freshman (2009-10)

- Played nine minutes in first collegiate outing and finished with five points and two rebounds versus North Florida
- Scored two points against Saint Francis
- Saw one minute of action against Long Beach State
- Grabbed three rebounds in 11 minutes against Liberty
- Scored one point against Kennesaw State
- Added three points and three rebounds against Idaho State
- Totaled two points and one rebound against UCF
- Tallied four points against IUPUI
- Matched career-high totals in points (5) and rebounds (3) against Bucknell ... also had first career blocked shot

Орронен	10	JI G	• •	O-D-K	• •	1 13.	^	10	U	3	/ * * * * * * * * * * * * * * * * * * *
North Florida	2-3	0-0	1-2	2-0-2	1	5	0	0	0	0	9
Saint Francis	1-1	0-0	0-0	0-0-0	0	2	0	0	0	0	2
Long Beach State	0-0	0-0	0-0	0-0-0	0	0	0	0	0	0	1
Liberty	0-5	0-1	0-0	2-1-3	2	0	0	0	0	1	11
Kennesaw State	0-1	0-0	1-2	1-0-1	0	1	0	0	0	0	5
Northwestern	0-0	0-0	0-0	0-0-0	0	0	0	1	0	0	0+
Saint Louis	DNP										
Idaho State	1-2	0-1	1-2	2-1-3	3	3	1	0	0	1	9
UCF	1-1	0-0	0-0	0-1-1	0	2	0	1	0	0	4
IUPUI	2-3	0-0	0-0	0-0-0	1	4	1	0	0	0	7
Loyola Marymount	DNP										
UCLA	DNP										
Bucknell	2-3	1-2	0-1	0-3-3	1	5	0	1	1	0	9
Providence	DNP										
Connecticut	0-0	0-0	0-0	0-0-0	0	0	0	0	0	0	1
USF	DNP										
West Virginia	DNP										
Cincinnati	DNP										
Syracuse	DNP										
DePaul	DNP										
Villanova	DNP										
Rutgers	DNP										
Cincinnati	DNP										
USF											
Seton Hall											
St. John's											
Louisville											
Pittsburgh											
Georgetown											
Connecticut											

2009-10 Game-By-Game Statistics

3FG FT O-D-R PF Pts. A TO B S

		(	Career S	Stats vs	. The	BIG EAST					
Opponent	GP-GS	Min.	FG-A	3PT-A	FT-A	Reb.	Α	PF	В	S	Pts.
Cincinnati	0-0	0	0-0	0-0	0-0	0/0.0	0	0	0	0	0/0.0
Connecticut	1-0	1	0-0	0-0	0-0	0/0.0	0	0	0	0	0/0.0
DePaul	0-0	0	0-0	0-0	0-0	0/0.0	0	0	0	0	0/0.0
Georgetown	0-0	0	0-0	0-0	0-0	0/0.0	0	0	0	0	0/0.0
Louisville	0-0	0	0-0	0-0	0-0	0/0.0	0	0	0	0	0/0.0
Marquette	0-0	0	0-0	0-0	0-0	0/0.0	0	0	0	0	0/0.0
Pittsburgh	0-0	0	0-0	0-0	0-0	0/0.0	0	0	0	0	0/0.0
Providence	0-0	0	0-0	0-0	0-0	0/0.0	0	0	0	0	0/0.0
Rutgers	0-0	0	0-0	0-0	0-0	0/0.0	0	0	0	0	0/0.0
St. John's	0-0	0	0-0	0-0	0-0	0/0.0	0	0	0	0	0/0.0
Seton Hall	0-0	0	0-0	0-0	0-0	0/0.0	0	0	0	0	0/0.0
USF	0-0	0	0-0	0-0	0-0	0/0.0	0	0	0	0	0/0.0
Syracuse	0-0	0	0-0	0-0	0-0	0/0.0	0	0	0	0	0/0.0
Villanova	0-0	0	0-0	0-0	0-0	0/0.0	0	0	0	0	0/0.0
West Virginia	a 0-0	0	0-0	0-0	0-0	0/0.0	0	0	0	0	0/0.0


# **Career Statistics**

Career Highs	Season	GP-GS	MP	FG-FGA	PCT.	3PT-A	PCT.	FT-FTA	PCT.	REB./AVG	. A	S	B PF-D	PTS/AVG.
oints	2009-10	11-0	58	9-19	.474	1-4	.250	3-7	.429	13/1.2	2	2	1 8-0	22/2.2
leid Goals, three times	TOTAL	11-0	58	9-19	.474	1-4	.250	3-7	.429	13/1.2	2	2	1 8-0	22/2.2
G Att 5 vs. Liberty, 11/22/09														

Marquette

											0	_	11-0	PIS/AVG.
1	0	1-0 1	0-0	.000	0-0	.000	0-0	.000	0/0.0	0	0	0	0-0	0/0.0
(		1-0 1	0-0	.000	0-0	.000	0-0	.000	0/0.0	0	0	0	0-0	0/0.0
										-		-	0 -	0 0 2 2

Career Highs
Points5, twice
Field Goals2, three times
FG Att 5 vs. Liberty, 11/22/09
FG Pct 1.000 vs. Saint Francis, 11/16/09
3-Pt. Field Goals.1, vs. Bucknell,12/22/09
3-Pt.FG Att 2 vs. Bucknell, 12/22/09
3-Pt. FG Pct500 vs. Bucknell, 12/22/09
Free Throws1, twice
FT Att2, twice
FT Pct500, twice
Reb3, three times
Assists1, twice
Blocks 1 vs. Bucknell, 12/22/09
Steals1, twice
Minutes 11 vs. Liberty, 11/22/09



# 32 • JOEY BROOKS

6-5 • 215 • Guard • Fr. Houston, Texas (Strake Jesuit)



# As a Freshman (2009-10)

- Scored two points in first career outing vs. North Florida
- Notched two points against Saint Francis
- Recorded a steal in one minute against Long Beach State
- Had four points and four rebounds in 12 minutes against Liberty
- Scored one point in three minutes against Kennesaw State
- Added four points against Idaho State
- Notched five points against IUPUI
- Scored a career-high 12 points versus Bucknell ... matched a career-high in playing time with 12 minutes off the bench
- Tallied five points against West Virginia
- Scored two points against Villanova
- Picked up three points against Cincinnati (Feb. 4)

Career Stats vs. The BIG EAST													
Opponent	GP-GS	Min.	FG-A	3PT-A	FT-A	Reb.	Α	PF	В	S	Pts.		
Cincinnati	2-0	3	1-1	1-1	0-0	1/0.5	0	0	0	0	3/1.5		
Connecticut	1-0	1	0-0	0-0	0-0	1/1.0	1	1	0	0	0/0.0		
DePaul	1-0	2	0-0	0-0	0-0	1/1.0	0	0	0	0	0/0.0		
Georgetown	0-0	0	0-0	0-0	0-0	0/0.0	0	0	0	0	0/0.0		
Louisville	0-0	0	0-0	0-0	0-0	0/0.0	0	0	0	0	0/0.0		
Marquette	0-0	0	0-0	0-0	0-0	0/0.0	0	0	0	0	0/0.0		
Pittsburgh	0-0	0	0-0	0-0	0-0	0/0.0	0	0	0	0	0/0.0		
Providence	0-0	0	0-0	0-0	0-0	0/0.0	0	0	0	0	0/0.0		
Rutgers	1-0	3	0-1	0-0	0-0	0/0.0	0	0	0	1	0/0.0		
St. John's	0-0	0	0-0	0-0	0-0	0/0.0	0	0	0	0	0/0.0		
Seton Hall	0-0	0	0-0	0-0	0-0	0/0.0	0	0	0	0	0/0.0		
USF	0-0	0	0-0	0-0	0-0	0/0.0	0	0	0	0	0/0.0		
Syracuse	0-0	0	0-0	0-0	0-0	0/0.0	0	0	0	0	0/0.0		
Villanova	1-0	7	1-2	0-0	0-0	0/0.0	1	0	0	1	2/2.0		
West Virginia	a 1-0	9	2-3	1-1	0-0	0/0.0	0	1	0	0	5/5.0		

Opponent	FG	3FG	FT	O-D-R	PF	Pts.	Α	TO	В	S	Min.
North Florida	1-2	0-1	0-0	0-0-0	1	2	0	0	0	1	4
Saint Francis	1-1	0-0	0-0	0-0-0	0	2	0	0	0	0	2
Long Beach State	0-0	0-0	0-0	0-0-0	0	0	0	1	0	1	1
Liberty	2-4	0-1	0-2	3-1-4	0	4	0	1	0	2	12
Kennesaw State	0-2	0-0	1-2	1-0-1	0	1	0	0	0	0	3
Northwestern	0-1	0-0	0-0	0-0-0	1	0	0	0	0	0	0+
Saint Louis	DNP										
Idaho State	1-2	1-1	1-2	0-0-0	1	4	0	1	0	0	4
UCF	0-1	0-0	0-0	0-0-0	1	0	0	0	0	0	2
IUPUI	2-5	1-1	0-0	1-0-1	0	5	0	1	0	1	6
Loyola Marymount	DNP										
UČLA	DNP										
Bucknell	3-5	0-1	6-6	0-0-0	3	12	2	0	0	1	12
Providence	DNP										
Connecticut	0-0	0-0	0-0	0-1-1	1	0	1	0	0	0	1
USF	DNP										
West Virginia	2-3	1-1	0-0	0-0-0	1	5	0	0	0	0	9
Cincinnati	0-0	0-0	0-0	0-1-1	0	0	0	0	0	0	2
Syracuse	DNP										
DePaul	0-0	0-0	0-0	0-1-1	0	0	0	0	0	0	2
Villanova	1-2	0-0	0-0	0-0-0	0	2	1	0	0	1	7
Rutgers	0-1	0-0	0-0	0-0-0	0	0	0	0	0	1	3
Cincinnati	1-1	1-1	0-0	0-0-0	0	3	0	0	0	0	1
USF											
Seton Hall											
St. John's											
Louisville											
Pittsburgh											
Georgetown											
Connecticut											

2009-10 Game-By-Game Statistics

Points12 vs. Bucknell, 12/22/09
Field Goals 3 vs. Bucknell, 12/22/09
FG Att5, twice
FG Pct1.000 vs. Saint Francis, 11/16/09
3-Pt. Field Goals
3-Pt.FG Att
3-Pt. FG Pct 1.000, three times
Free Throws 6 vs. Bucknell, 12/22/09
FT Att 6 vs. Bucknell, 12/22/09
FT Pct1.000 vs. Bucknell, 12/22/09
Reb4, vs. Liberty, 11/22/09
Assists2 vs. Bucknell, 12/22/09
Blocks
Steals2 vs. Liberty, 11/22/09
Minutes12, twice

**Career Statistics** 

Marquette

Season	GP-GS	MP	FG-FGA	PCT.	3PT-A	PCT.	FT-FTA	PCT.	REB./AVG	. A	S	В	PF-D	PTS/AVG.
2009-10	17-0	71	14-30	.467	4-7	.571	8-12	.667	9/0.5	4	8	0	9-0	40/2.4
TOTAL	17-0	71	14-30	.467	4-7	.571	8-12	.667	9/0.5	4	8	0	9-0	40/2.4

Season	GP-GS	MP	FG-FGA	PCT.	3PT-A	PCT. FT-FTA	PCT.	REB./AVG.	Α	S	В	PF-D	PTS/AVG.
2009-10	7-0	25	4-7	.571	2-2	1.000 0-0	.000	3/0.4	2	2	0	2-0	10/1.4
TOTAL	7-0	25	4-7	.571	2-2	1.000 0-0	.000	3/0.4	2	2	0	2-0	10/1.4



# 45 • JACK COOLEY

6-9 • 244 • FORWARD • FR.
GLENVIEW, ILL. (GLENBROOK SOUTH)



# As a Freshman (2009-10)

- Made collegiate debut vs. North Florida and grabbed two rebounds
- Scored the first two points of his Irish career against Liberty
- Added two points and four rebounds against Kennesaw State
- Totaled two points and two rebounds against IUPUI
- Tallied career-high totals in points (5), rebounds (8), blocks (2) and minutes (11) versus Bucknell

2009-10 Game-by-Game Statistics												
Opponent	FG	3FG	FT	O-D-R	PF	Pts.	Α	TO	В	S	Min.	
North Florida	0-1	0-0	0-0	1-1-2	1	0	1	0	1	1	9	
Saint Francis	0-2	0-0	0-0	1-0-1	0	0	0	0	0	0	2	
Long Beach State	0-0	0-0	0-0	0-0-0	0	0	0	0	0	0	1	
Liberty	1-4	0-0	0-0	2-1-3	2	2	0	0	0	0	9	
Kennesaw State	1-2	0-0	0-2	3-1-4	0	2	0	1	0	0	3	
Northwestern	0-0	0-0	0-0	1-0-1	0	0	0	0	0	0	0+	
Saint Louis	DNP											
Idaho State	0-1	0-0	0-0	0-0-0	0	0	0	0	0	0	3	
UCF	0-0	0-0	0-0	0-0-0	0	0	0	0	0	0	2	
IUPUI	0-0	0-0	2-4	2-0-2	0	2	0	1	0	0	4	
Loyola Marymount	DNP											
UČLA	DNP											
Bucknell	2-4	0-0	1-2	4-4-8	2	5	0	1	2	0	11	
Providence	DNP											
Connecticut	0-0	0-0	0-0	0-0-0	0	0	0	0	0	0	1	
USF	DNP											
West Virginia	DNP											
Cincinnati	DNP											
Syracuse	DNP											
DePaul	DNP											
Villanova	0-0	0-0	0-0	0-0-0	0	0	0	0	0	0	3	
Rutgers	DNP											
Cincinnati	0-0	0-0	0-0	0-0-0	0	0	0	0	0	0	1	
USF												
Seton Hall												
St. John's												
Louisville												
Pittsburgh												
Georgetown												
Connecticut												
Marquette												
arquette												

2009-10 Game-By-Game Statistics

	Career Stats vs. The BIG EAST													
Opponent	GP-GS	Min.	FG-A	3PT-A	FT-A	Reb.	Α	PF	В	S	Pts.			
Cincinnati	1-0	1	0-0	0-0	0-0	0/0.0	0	0	0	0	0/0.0			
Connecticut	1-0	1	0-0	0-0	0-0	0/0.0	0	0	0	0	0/0.0			
DePaul	0-0	0	0-0	0-0	0-0	0/0.0	0	0	0	0	0/0.0			
Georgetown	0-0	0	0-0	0-0	0-0	0/0.0	0	0	0	0	0/0.0			
Louisville	0-0	0	0-0	0-0	0-0	0/0.0	0	0	0	0	0/0.0			
Marquette	0-0	0	0-0	0-0	0-0	0/0.0	0	0	0	0	0/0.0			
Pittsburgh	0-0	0	0-0	0-0	0-0	0/0.0	0	0	0	0	0/0.0			
Providence	0-0	0	0-0	0-0	0-0	0/0.0	0	0	0	0	0/0.0			
Rutgers	0-0	0	0-0	0-0	0-0	0/0.0	0	0	0	0	0/0.0			
St. John's	0-0	0	0-0	0-0	0-0	0/0.0	0	0	0	0	0/0.0			
Seton Hall	0-0	0	0-0	0-0	0-0	0/0.0	0	0	0	0	0/0.0			
USF	0-0	0	0-0	0-0	0-0	0/0.0	0	0	0	0	0/0.0			
Syracuse	0-0	0	0-0	0-0	0-0	0/0.0	0	0	0	0	0/0.0			
Villanova	1-0	3	0-0	0-0	0-0	0/0.0	0	0	0	0	0/0.0			
West Virginia	a 0-0	0	0-0	0-0	0-0	0/0.0	0	0	0	0	0/0.0			

# **Career Statistics**

C 11' I						C	areer	Statist	ics						
Career Highs	Season	GP-GS	MP	FG-FGA	PCT.	3PT-A	PCT.	FT-FTA	PCT.	REB./AV	G. A	S	В	PF-D	PTS/AVG.
Points	2009-10	13-0	49	4-14	.286	0-0	.000	3-8	.375	21/1.6	1	1	3	5-0	11/0.8
Field Goals2 vs. Bucknell, 12/22/09	TOTAL	13-0	49	4-14	.286	0-0	.000	3-8	.375	21/1.6	1	1	3	5-0	11/0.8
FG Att4, twice											-	-	_		
EG Pct 500 twice															

3-Pt. Field Goals			
3-Pt. FG Pct2 vs. IUPUI, 12/9/09	Season	GP-GS	М
FT Att 4 vs. IUPUI, 12/9/09	2009-10	3-0	5
FT Pct	TOTAL	3-0	5

Season	GP-GS	MP	FG-FGA	PCT.	3PT-A	PCT.	FT-FTA	PCT.	REB./AVG.	Α	S	В	PF-D	PTS/AVG.
2009-10	3-0	5	0-0	.000	0-0	.000	0-0	.000	0/0.0	0	0	0	0-0	0/0.0
TOTAL	3-0	5	0-0	.000	0-0	.000	0-0	.000	0/0.0	0	0	0	0-0	0/0.0



# 25 • Tom Knight

6-9 • 251 • FORWARD • FR. DIXFIELD, ME. (DIRIGO)



# As a Freshman (2009-10)

- Has not played in a game this season
- Missed first four games with a sprained ankle

# 2009-10 Game-By-Game Statistics

2005-10 Gaine-by-Gaine Statistics												
Opponent	FG	3FG	FT	O-D-R	PF	Pts.	Α	TO B	S	Min.		
North Florida	DNP-	Inj.										
Saint Francis	DNP-	Inj.										
Long Beach State	DNP-	Inj.										
Liberty	DNP-											
Kennesaw State	DNP											
Northwestern	DNP											
Saint Louis	DNP											
Idaho State	DNP											
UCF	DNP											
IUPUI	DNP											
Loyola Marymount	DNP											
UČLA	DNP											
Bucknell	DNP											
Providence	DNP											
Connecticut	DNP											
USF	DNP											
West Virginia	DNP											
Cincinnati	DNP											
Syracuse	DNP											
DePaul	DNP											
Villanova	DNP											
Rutgers	DNP											
Cincinnati	DNP											
USF												
Seton Hall												
St. John's												
Louisville												
Pittsburgh												
Georgetown												
Connecticut												

Career Stats vs. The BIG EAST											
Opponent	GP-GS	Min.	FG-A	3PT-A	FT-A	Reb.	Α	PF	В	S	Pts.
Cincinnati	0-0	0	0-0	0-0	0-0	0/0.0	0	0	0	0	0/0.0
Connecticut	0-0	0	0-0	0-0	0-0	0/0.0	0	0	0	0	0/0.0
DePaul	0-0	0	0-0	0-0	0-0	0/0.0	0	0	0	0	0/0.0
Georgetown	0-0	0	0-0	0-0	0-0	0/0.0	0	0	0	0	0/0.0
Louisville	0-0	0	0-0	0-0	0-0	0/0.0	0	0	0	0	0/0.0
Marquette	0-0	0	0-0	0-0	0-0	0/0.0	0	0	0	0	0/0.0
Pittsburgh	0-0	0	0-0	0-0	0-0	0/0.0	0	0	0	0	0/0.0
Providence	0-0	0	0-0	0-0	0-0	0/0.0	0	0	0	0	0/0.0
Rutgers	0-0	0	0-0	0-0	0-0	0/0.0	0	0	0	0	0/0.0
St. John's	0-0	0	0-0	0-0	0-0	0/0.0	0	0	0	0	0/0.0
Seton Hall	0-0	0	0-0	0-0	0-0	0/0.0	0	0	0	0	0/0.0
USF	0-0	0	0-0	0-0	0-0	0/0.0	0	0	0	0	0/0.0
Syracuse	0-0	0	0-0	0-0	0-0	0/0.0	0	0	0	0	0/0.0
Villanova	0-0	0	0-0	0-0	0-0	0/0.0	0	0	0	0	0/0.0
West Virginia	a 0-0	0	0-0	0-0	0-0	0/0.0	0	0	0	0	0/0.0

**TOTAL** 

Reb.....-

Assists.....Blocks -Steals...Minutes --

#### **Career Statistics**

#### **Career Highs** Season GP-GS MP FG-FGA PCT. 3PT-A PCT. FT-FTA PCT. REB./AVG. A S B PF-D PTS/AVG. Points ..... 2009-10 **TOTAL** 3-Pt. Field Goals.....-3-Pt.FG Att. ....-3-Pt. FG Pct....--Free Throws ..... -**Career BIG EAST Statistics** FT Att. ..... -Season GP-GS MP FG-FGA PCT. 3PT-A PCT. FT-FTA PCT. REB./AVG. A S B PF-D PTS/AVG. FT Pct.....-2009-10

Marquette

2009-10 Game-By-Game Statistics

			20	09-10	Game-	By-Gan	ne Statistics	5					
	Overall FG-A	Pct.	3-Point FG-A	Pct.	FT-A	Pct.	O-D-Tot.	PF	A	ТО	В	S	Pts
North Florida <b>Notre Dame</b>	27-55 <b>28-50</b>	.491 <b>.560</b>	7-15 <b>14-25</b>	.467 <b>.560</b>	4-5 <b>16-19</b>	.800 <b>.842</b>	7-15-22 <b>8-21-29</b>	14 <b>8</b>	16 <b>21</b>	12 <b>11</b>	1 <b>4</b>	6 <b>7</b>	65 <b>86</b>
Saint Francis	26-54	.481	13-19	.684	7-10	.700	6-15-21	24	16	16	1	7	72
Notre Dame	34-61	<b>.</b> 557	12-23	.522	15-22	.682	16-24-40	13	20	13	4	8	95
Long Beach State <b>Notre Dame</b>	26-63 <b>33-57</b>	.413 <b>.579</b>	4-15 <b>6-15</b>	.267 <b>.400</b>	6-11 <b>10-14</b>	.545 <b>.714</b>	12-21-33 <b>5-27-32</b>	15 <b>11</b>	13 <b>19</b>	17 <b>16</b>	0 <b>1</b>	9 <b>8</b>	62 <b>82</b>
Liberty <b>Notre Dame</b>	25-51 <b>31-65</b>	.490 <b>.477</b>	7-18 <b>6-16</b>	.389 <b>.375</b>	15-20 <b>23-33</b>	.750 <b>.697</b>	7-25-32 <b>15-23-38</b>	22 <b>19</b>	12 <b>15</b>	19 <b>10</b>	3 <b>1</b>	4 <b>14</b>	72 <b>91</b>
Kennesaw State <b>Notre Dame</b>	24-67 <b>27-59</b>	.358 <b>.458</b>	9-28 <b>6-17</b>	.321 <b>.353</b>	5-8 <b>20-33</b>	.625 <b>.606</b>	11-20-31 <b>20-33-53</b>	22 <b>12</b>	13 <b>19</b>	7 <b>12</b>	1 <b>3</b>	6 <b>2</b>	62 <b>80</b>
Northwestern <b>Notre Dame</b>	24-56 <b>20-63</b>	.429 <b>.317</b>	10-25 <b>7-31</b>	.400 <b>.226</b>	14-16 <b>11-15</b>	.875 <b>.733</b>	7-29-36 <b>17-26-43</b>	16 <b>19</b>	17 <b>15</b>	5 <b>7</b>	6 <b>3</b>	6 <b>3</b>	72 <b>58</b>
Saint Louis <b>Notre Dame</b>	21-62 <b>22-44</b>	.339 <b>.500</b>	3-17 <b>3-9</b>	.176 <b>.333</b>	7-9 <b>17-25</b>	.778 <b>.680</b>	15-18-33 <b>10-27-37</b>	18 <b>12</b>	8 <b>14</b>	10 <b>15</b>	1 <b>6</b>	8 <b>5</b>	52 <b>64</b>
Notice Daine	22-44		3-9	.333	17-23		10-27-37	12	14				04
ldaho State <b>Notre Dame</b>	26-51 <b>32-58</b>	.510 <b>.552</b>	6-13 <b>6-14</b>	.462 <b>.429</b>	12-15 <b>10-16</b>	.800 <b>.625</b>	4-19-23 <b>8-23-31</b>	13 <b>14</b>	16 <b>14</b>	11 <i>7</i>	2 <b>1</b>	3 <b>5</b>	70 <b>80</b>
											•		
UCF <b>Notre Dame</b>	29-57 <b>32-58</b>	.509 <b>.552</b>	5-13 <b>5-17</b>	.385 <b>.294</b>	9-14 <b>21-25</b>	.643 <b>.840</b>	8-20-28 <b>9-23-32</b>	22 <b>14</b>	13 <b>19</b>	13 <b>9</b>	1 <b>3</b>	7 <b>7</b>	72 <b>90</b>
	32-30				21-23						3	,	
IUPUI <b>Notre Dame</b>	24-61 <b>34-63</b>	.393 <b>.540</b>	7-18 <b>10-23</b>	.389 <b>.435</b>	15-17 <b>15-23</b>	.882 <b>.652</b>	13-19-32 <b>16-25-41</b>	20 <b>14</b>	10 <b>22</b>	12 <b>10</b>	1 <b>10</b>	7 <b>6</b>	70 <b>93</b>
Loyola Marymount <b>Notre Dame</b>	33-64 <b>29-64</b>	.516 <b>.453</b>	6-16 <b>10-22</b>	.375 <b>.455</b>	15-20 <b>17-24</b>	.750 <b>.708</b>	12-28-40 <b>11-22-33</b>	19 <b>14</b>	17 <b>20</b>	8 <b>6</b>	5 <b>1</b>	1 <b>3</b>	87 <b>85</b>
UCLA	28-57	.491	9-18	.500	8-12	.667	9-18-27	17	16	11	3	11	73
Notre Dame	<b>30-59</b>	.508	9-10 9-17	.529	15-19	.789	13-23-36	11	18	12	0	7	84
Bucknell <b>Notre Dame</b>	25-73 <b>37-61</b>	.342 <b>.607</b>	9-26 <b>11-21</b>	.346 <b>.524</b>	10-16 <b>16-18</b>	.625 <b>.889</b>	14-16-30 <b>9-37-46</b>	16 <b>16</b>	12 <b>28</b>	9 <b>17</b>	2 <b>9</b>	10 <b>3</b>	69 <b>101</b>
Providence	31-76	.408	7-26	.269	9-13	.692	19-22-41	23	9	11	6	5	78
Notre Dame	31-65	.477	11-22	.500	<b>20-33</b>	.606	20-28-48	13	21	13	4	5	<b>93</b>
Connecticut	30-60	.500	3-12	.250	19-23	.826	12-30-42	13	22	13	11	6	82
Notre Dame	<b>28-70</b>	.400	8-22	.364	6-8	.750	14-21-35	20	17	12	1	8	70
USF	27-51	.529	5-13	.385	14-17	.824	8-22-30	14	9	11	8	6	73
Notre Dame	25-61	.410	7-16	.438	17-20	.850	16-18-34	14	14	9	2	3	74
West Virginia	27-72	.375	12-37	.324	2-4	.500	19-20-39	19	19	5	1	5	68
Notre Dame	23-43	.535	7-13	.538	17-24	.708	4-28-32	13	21	9	2	2	70
Cincinnati <b>Notre Dame</b>	21-65 <b>22-54</b>	.323 <b>.407</b>	5-21 <b>5-17</b>	.238 <b>.294</b>	13-18 <b>9-19</b>	.722 <b>.474</b>	18-32-50 <b>4-27-31</b>	17 <b>15</b>	7 <b>10</b>	8 <b>5</b>	0 <b>2</b>	2 <b>5</b>	60 <b>58</b>
Syracuse	26-53	.491	8-17	.471	24-31	.774	13-25-38	14	19	11	5	5	84
Notre Dame	26-67	.388	8-30	.267	11-13	.846	16-19-35	23	22	11	1	4	71
DePaul <b>Notre Dame</b>	31-68 <b>26-59</b>	.456 <b>.441</b>	10-26 <b>7-18</b>	.385 <b>.389</b>	5-8 <b>28-37</b>	.625 <b>.757</b>	10-25-35 <b>13-29-42</b>	25 <b>11</b>	14 <b>22</b>	5 <b>2</b>	5 <b>2</b>	2 <b>2</b>	77 <b>87</b>
Villanova <b>Notre Dame</b>	29-60 <b>23-51</b>	.483 <b>.451</b>	10-24 <b>7-22</b>	.417 <b>.318</b>	22-28 <b>19-30</b>	.786 <b>.633</b>	16-21-37 <b>14-19-33</b>	23 <b>22</b>	20 <b>18</b>	11 <b>14</b>	2 <b>6</b>	7 <b>6</b>	90 <b>72</b>
2009-10 Notre Dam													

2009-10 Notre Dame Men's Basketball



# 2009-10 Game-By-Game Statistics

Rutgers <b>Notre Dame</b>	Overall FG-A 24-60 28-68	Pct400 .412	3-Point FG-A 8-22 8-19	Pct. .364 .421	<b>FT-A</b> 18-26 <b>9-10</b>	Pct. .692 .900	<b>O-D-Tot.</b> 15-31-46 <b>10-27-37</b>	<b>PF</b> 11 <b>20</b>	<b>A</b> 10 <b>15</b>	<b>TO</b> 12 <b>7</b>	<b>B</b> 8	<b>S</b> 5 <b>9</b>	Pts 74 73
Cincinnati <b>Notre Dame</b>	21-55	.382	7-28	.250	16-20	.800	8-24-32	21	14	10	3	5	65
	<b>29-61</b>	<b>.475</b>	<b>7-20</b>	<b>.350</b>	<b>18-24</b>	<b>.750</b>	<b>14-27-41</b>	<b>17</b>	<b>25</b>	<b>9</b>	<b>1</b>	<b>3</b>	<b>83</b>



Notre Dame 86, North Florida 65 November 14, 2009 Purcell Pavilion at the Joyce Center - Notre Dame, Ind.

North Florida	FG-A	3-FG-A	FT-A	REB	PF	TP	Α	TO	BK	ST	MIN
Andy Diaz	5-10	0-0	0-0	2-0-2	4	10	3	1	0	1	21
Davíd Jeune	3-5	0-1	0-0	0-2-2	1	6	1	1	0	0	19
Brad Haugabrook	2-5	0-0	0-0	1-3-4	0	4	0	2	0	0	21
Jeron Granberry	5-9	2-3	1-1	0-0-0	1	13	3	2	0	0	25
Stan Januska '	5-6	4-5	0-0	0-2-2	4	14	3	1	0	0	17
William Wilson	3-4	1-1	0-0	1-2-3	0	7	3	0	0	5	26
Matt Sauev	1-3	0-0	3-4	0-1-1	3	5	2	1	1	0	14
Eni Cuka '	0-6	0-4	0-0	0-1-1	1	0	0	1	0	0	16
Germaine Sparks	1-3	0-0	0-0	0-1-1	0	2	1	0	0	0	17
Zach Riggins	1-3	0-1	0-0	0-0-0	0	2	0	1	0	0	16
Kyle Groothius	1-1	0-0	0-0	1-2-3	0	2	0	0	0	0	8
Téam				2-1-3				2			
TOTALS	27-55	7-15	4-5	7-15-22	14	65	15	12	1	6	200
FG%: 1st Half 7-24	4 292	2nd Ha	df 20-1	31 645: (	lame	49	1 · 3 -	PT%	· 1st	t Ĥa	If 2-7

20/0. ISL Figure 7-24, .292; 2nd Half 20-31, .645; Game .491; 3-PT%: 1st Half 2-7, .286; 2nd Half 5-8, .625; Game .467; FT%: 1st Half 0-0, .00; 2nd Half 4-5, .800; Game .800; Deadball: 1.

Notre Dame	FG-A	3-FG-A	FT-A	REB	PF	TP	Α	TO	BK	ST	MIN	
Tyrone Nash	1-2	0-0	2-4	0-3-3	2	4	1	1	1	3	24	
<u>L</u> uke Harangody	5-13	0-3	9-9	1-6-7	0	19	4	0	2	0	26	
lory Jackson	3-4	3-4	0-0	1-1-2	0	9	7	1	0	0	27	
Jonathan Peoples	4-7	3-5	0-0	1-2-3	0	11	3	2	0	1	30	
Ben Hansbrough	5-6	5-5	4-4	0-2-2	0	19	4	2	0	1	31	
Tom Kopko	0-0	0-0	0-0	0-0-0	0	0	0	1	0	0	2	
Tim Abromaitis	5-6	3-4	0-0	2-2-4	1	13	0	0	0	0	21	
Joev Brooks	1-2	0-1	0-0	0-0-0	1	2	0	0	0	1	4	
Mike Broghammer	2-3	0-0	1-2	2-0-2	1	5	0	0	0	0	9	
Carleton Scott	2-6	0-3	0-0	0-1-1	2	4	1	3	0	0	15	
Tim Andree	0-0	0-0	0-0	0-0-0	0	0	0	1	0	0	2	
Jack Cooley	0-1	0-0	0-0	1-1-2	1	0	1	0	1	1	9	
Team '				0-3-3								
TOTALS	28-50	14-25	16-10	8_21_20	Ω	26	21	11	4	7	200	

FG%: 1st Half 14-23, 609; 2nd Half 14-27, 519; Game .560; 3-PT%: 1st Half 8-13, .615; 2nd Half 6-12, .500; Game .560; FT%: 1st Half 11-13, .846; 2nd Half 5-6, .833; Game .842; Deadball: 2.

SCORE BY PERIODS

1

2

\*\*Total Control of the Control o

North Florida Notre Dame 16 47

Notre Dame

47

39

86

OFFICIALS: Mike Stuart, Brent Hampton, Todd Williams

TECHNICALS: North Florida - None. Notre Dame - None

ATTENDANCE: 8,048

Notes: Notre Dame improved to 2-0 versus North Florida and 7-0 versus teams from the Atlantic Sun Conference ... The Irish improved to 87-18 (829) all-time in season openers and 36-6 (.857) at Purcell Pavilion at the Joyce Center ... Notre Dame is 10-0 in season openers under Mike Brey ... Ben Hansbrough tied a Purcell Pavilion record as he went 5-5 from three-point range en route to a 19-point performance in his Notre Dame debut ... Tim Abromaitis scored a career-high 13 points and registered double figures for the first time in his career ... Luke Harangody scored in double figures for the 87th time in his career ... Tory Jackson's seven assists moved him into a tie for fifth-place on the all-time career assist list with 516.

Game 2
Notre Dame 95, Saint Francis (PA) 72
November 16, 2009
Purcell Pavilion at the Joyce Center - Notre Dame, Ind.

Saint Francis	FG-A	3-FG-A	FT-A	REB	PF	TP	Α	TO	BK	ST	MIN
Cedric Latimer	5-7	1-3	1-1	2-0-2	5	12	2	4	0	0	18
Kurt Hoffman	0-1	0-0	2-2	1-3-4	3	2	2	4	0	1	22
Devin Sweeney	6-13	2-2	2-5	0-4-4	4	16	2	4	1	1	30
Chris Johnson '	0-4	0-0	0-0	0-1-1	1	0	6	0	0	2	18
Sorena Orandi	2-4	2-3	2-2	0-1-1	0	8	1	0	0	1	18
Chris McFarland	0-0	0-0	0-0	0-0-0	0	0	0	0	0	0	1
Austin Fowler	1-2	1-1	0-0	0-0-0	0	3	1	0	0	2	10
Umar Shannon	7-11	4-6	0-0	0-0-0	1	18	0	0	0	0	25
Anthony Ervin	4-8	2-3	0-0	0-0-0	2	10	1	1	0	0	22
Tony Peters	0-1	0-0	0-0	1-1-2	3	0	0	0	0	0	13
Will Felder	1-3	1-1	0-0	1-3-4	5	3	1	3	0	0	21
Ron Johnson	0-0	0-0	0-0	0-1-1	0	0	0	0	0	0	2
Team				1-1-2				2			
TOTALS	26-54	13-19	7-10	6-15-21	24	72	16	16	1	7	200
FG%: 1st Half 13-	26, .500	); 2nd F	lalf 13	-28, .464;	Gan	ne .4	81; 3	3-PT	%: 1	st ⊦	lalf 7-11,

. 13 (-34); 13-20, 300, 210 (141); 13-20, 404; Qdffle .401; 3-11%; 15t Half 7-11, 636; 2nd Half 6-8, .750; Game .684; FT%: 1st Half 5-8 .625; 2nd Half 2-2, 1.000; Game .700; Deadball: 1

Notre Dame	FG-A	3-FG-A	FT-A	REB	PF	TP	Α	TO	BK	ST	MIN
Tyrone Nash	5-6	0-0	1-1	2-1-3	4	11	0	3	0	1	18
Luke Harangody	8-17	3-6	8-11	3-6-9	3	27	2	4	2	0	36
lory Jackson	4-8	1-3	0-0	3-4-7	1	9	9	1	0	3	37
Jonathan Peoples	2-4	0-1	0-0	1-0-1	1	4	0	1	1	3	24
Ben Hansbrough	5-10	4-6	4-8	2-2-4	1	18	7	1	0	0	36
Tim Abromaitis	6-10	3-6	2-2	2-3-5	2	17	2	1	1	0	27
Joey Brooks	1-1	0-0	0-0	0-0-0	0	2	0	0	0	0	2
Mike Broghammer	1-1	0-0	0-0	0-0-0	0	2	0	0	0	0	2
Carleton Scott	2-2	1-1	0-0	0-4-4	1	5	0	1	0	1	16
Jack Cooley	0-2	0-0	0-0	1-0-1	0	0	0	0	0	0	2
Team '				2-4-6							

TOTALS 34-61 12-23 15-22 16-24-40 13 95 20 13 4 8 200 FG%: 1st Half 14-26, 538; 2nd Half 20-35, 571; Game .557; 3-PT%: 1st Half 7-13, .538; 2nd Half 5-10, .500; Game .522; FT%: 1st Half 10-13, .769; 2nd Half 5-9, .556; Game .682; Deadball: 3

SCORE BY PERIODS 38 Saint Francis 34

Saint Francis 38 34 72
Notre Dame 45 50 95
OFFICIALS: Ed Corbett, Chris Beaver, Evon Burroughs
TECHNICALS: Saint Francis - None. Notre Dame - None
ATTENDANCE: 7,512
Notes: With the victory, Notre Dame now leads the all-time series 11-0 ...The Irish improved to 23-0 all-time versus teams from the Northeast Conference ... Notre Dame extended it non-conference win streak to 39 games ... Luke Harangody moved into seventh on the all-time career scoring list with 1,869 career points ... Tim Abromaitis registered his second consecutive double-figure outing (first time in his career) ... Tyrone Nash's 11 points marked a career high and was the second time in his career in double figures.

### Game 3

Notre Dame 82, Long Beach State 62 November 19, 2009

Purcell Pavilion at the Joyce Center - Notre Dame, Ind.

Long Beach State	FG-A	3-FG-A	FT-A	REB	PF	TP	Α	TO	BK	ST	MIN
Eugene Phelps	4-9	0-0	1-2	10-8-18	4	9	2	5	0	0	36
T.J. Robinson	7-10	0-0	2-4	0-6-6	2	16	0	2	0	0	32
Larry Anderson	9-15	1-2	1-3	1-3-4	1	20	5	4	0	3	37
Casper Ware	2-10	0-0	2-2	0-2-2	3	6	3	3	0	1	36
Stephan Gilling	0-4	0-3	0-0	0-0-0	4	0	1	0	0	0	15
Greg Plater	4-13	3-10	0-0	0-0-0	1	11	1	2	0	4	30
Arturas Lazdauskas	0-2	0-0	0-0	1-1-2	0	0	1	0	0	0	9
Lin Chang	0-0	0-0	0-0	0-1-1	0	0	0	0	0	0	2
Jerramy King	0-0	0-0	0-0	0-0-0	0	0	0	0	0	1	1
Kyle Richardson	0-0	0-0	0-0	0-0-0	0	0	0	1	0	0	1
Andrew Fleming	0-0	0-0	0-0	0-0-0	0	0	0	0	0	0	1
Team				0-0-0							
TOTALC	26 62	4 1 -	( 11	10 01 00	1 =	(3	10	17	•	0	200

**TÖTALS**26-63
4-15
6-11
12-21-33
15
62
13
17
0
9
200
FG%: 1st Half 15-34, .441; 2nd Half 11-29, .379; Game .413; 3-PT%: 1st Half 3-7, .429; 2nd Half 1-8, .125; Game .267; FT%: 1st Half 2-3, .667; 2nd Half 4-8, .500; Game .545; Deadball: 3.

Notre Dame	FG-A	3-FG-A	FT-A	REB	PF	TP	Α	TO	BK	ST	MIN
Tyrone Nash	2-3	0-0	2-3	0-3-3	3	6	2	2	0	1	27
<u>L</u> uke Harangody	13-23	0-2	3-3	1-11-12	0	29	2	5	0	0	37
lory Jackson	4-11	1-4	4-6	1-3-4	2	13	4	3	1	3	36
Jonathan Peoples	4-7	1-3	1-2	2-2-4	0	10	3	2	0	0	34
Ben Hansbrough	5-6	1-2	0-0	0-3-3	2	11	7	1	0	2	34
Tim Abromaitis	4-5	3-3	0-0	1-3-4	2	11	1	1	0	0	22
Joey Brooks	0-0	0-0	0-0	0-0-0	0	0	0	1	0	1	1
Mike Broghammer	0-0	0-0	0-0	0-0-0	0	0	0	0	0	0	1
Carleton Scott	1-2	0-1	0-0	0-0-0	2	2	0	1	0	1	7
Jack Cooley	0-0	0-0	0-0	0-0-0	0	0	0	0	0	0	1
Team				0-2-2							
TOTALS	22 57	6 15	10 14	F 27 22	11	02	10	16	1	0	200

**TOTALS**33-57 6-15 10-14 5-27-32 11 82 19 16 1 8 200 FG%: 1st Half 15-29, .517; 2nd Half18-28, .643; Game .579; 3-PT%: 1st Half 4-10, .400; 2nd Half 2-5, .400; Game .400; FT%: 1st Half 3-5, .600; 2nd Half 7-9, .778; Game .714; Deadball: 2.

Game .714; Deadball: 2.

SCORE BY PERIODS 1 2 F
Long Beach State 35 27 62
Notre Dame 37 45 82

OFFICIALS: Jim Burr, J.D. Collins, Mike Roberts
TECHNICALS: Long Beach State - None. Notre Dame - None
ATTENDANCE: 7,876
Notes: This was the first-ever meeting between the Irish and Long Beach State ... Notre Dame extended its home streak against non-conference opponents to 40 games ...
Notre Dame improved to 4-0 versus teams from the Big West Conference ... Luke
Harangody moved into fourth on the all-time career field goals made list with 718 ...
Harangody also notched his 48th career game with 20-plus points ... Tory Jackson
moved into fourth on the all-time career assist list with 529 ... Tyrone Nash's 27 minutes
of playing time marked a personal best.

#### Game 4

Notre Dame 91, Liberty 72 November 22, 2009 Purcell Pavilion at the Joyce Center - Notre Dame, Ind.

Liberty	FG-A	3-FG-A	FT-A	REB	PF	TP	Α	TO	BK	ST	MIN
Patrick Konan	4-4	0-0	2-4	3-2-5	- 5	10	0	1	0	1	22
Carter McMasters	2-9	1-3	5-6	2-5-7	4	10	2	0	1	0	30
Kyle Ohman	5-12	3-6	0-0	0-5-5	3	13	0	6	0	1	21
David Minaya	4-6	1-3	2-3	0-0-0	3	11	0	3	0	1	25
Jesse Sanders	2-3	0-0	0-0	0-6-6	1	4	8	4	0	1	36
Chris Perez	1-3	0-0	2-2	1-1-2	0	4	0	2	1	0	12
Johnny Stephene	0-0	0-0	0-0	0-0-0	0	0	0	1	0	0	7
James Spencer	0-0	0-0	0-0	0-1-1	0	0	0	0	0	0	1
Evan Gordan	5-10	2-5	0-0	0-3-3	0	12	2	2	0	0	26
Jeremy Anderson	0-1	0-1	2-3	0-1-1	4	2	0	0	1	0	13
Antwán Burrus	2-3	0-0	2-2	0-1-1	2	6	0	0	0	0	4
Bill Weaver	0-0	0-0	0-0	0-0-0	0	0	0	0	0	0	3
Team				1-0-1							
TOTALS	25-51	7-18	15-20	7-25-32	22	72	12	19	3	4	200

FG%: 1st Half 14-27, .519; 2nd Half 11-24, .458; Game .490; 3-PT%: 1st Half 6-11, .545; 2nd Half 1-7, .143; Game .389; FT%: 1st Half 5-7, .714; 2nd Half 10-13, .769; Game .750; Deadball: 1.

Notre Dame	FG-A	3-FG-A	FT-A	REB	PF	TP	Α	TO	BK	ST	MIN
Tyrone Nash	4-7	0-0	4-8	1-1-2	3	12	1	2	1	0	17
Luke Harangody	10-14	2-2	10-10	3-6-9	2	32	1	0	0	2	28
lory lackson	3-8	0-1	3-6	0-4-4	1	9	4	2	0	3	32
Jonathan Peoples	3-6	1-3	1-2	0-1-1	1	8	3	1	0	2	29
Ben Hansbrough	1-4	1-3	3-3	0-2-2	3	6	2	2	0	1	21
Tom Kopko	1-1	0-0	0-0	0-0-0	0	2	0	0	0	0	2
Tim Abromaitis	4-6	2-3	2-2	0-2-2	3	12	2	2	0	1	20
Joev Brooks	2-4	0-1	0-2	3-1-4	0	4	0	1	0	2	12
Mike Broghammer	0-5	0-1	0-0	2-1-3	2	0	0	0	0	1	11
Carleton Scott	2-5	0-2	0-0	3-3-6	2	4	2	0	0	2	17
Tim Andree	0-1	0-0	0-0	0-0-0	0	0	0	0	0	0	2
Jack Cooley	1-4	0-0	0-0	2-1-3	2	2	0	0	0	0	9
Team '				1-1-2							
TOTALS	21-65	6-16	33-33	15-22-28	10	01	15	10	1	1/1	200

FG%: 1st Half 12-23, .522; 2nd Half 19-42, .452; Game .477; 3-PT%: 1st Half 5-10, .500; 2nd Half 1-6, .167; Game .375; FT%: 1st Half 18-24, .750; 2nd Half 5-9, .556; Game .697; Deadball 4.

SCORE BY PERIODS F 72 91 SCORE BY PERIODS
Liberty 39 33
Notre Dame
OFFICIALS: Tim Kelly, Tim Corner, Jerry Heater
TECHNICALS: Liberty - Konan, Patrick Notre Dame - None
ATTENDANCE: 7,682

**ATTENDANCE:** 7,682 **Notes:** Notre Dame is 4-0 for the second consecutive year ... With the win over Liberty, the Irish have now won 41 straight games against non-conference foes ... Luke Harangody topped the 30-point mark in his career for the 10th time ... Notre Dame is now 3-1 versus teams from the Big South Conference ... This is the first time that an Irish team has opened the season scoring 80-plus points since the 1978-79 campaign ... Harangody was the 13th player in Notre Dame history to shoot 1.000 from the free-throw line in a single game (minimum 10 attempts) ... Tyrone Nash's 12 points marked a career high ... Carleton Scott six rebounds were a career best.

Purcell Pavilion at the Joyce Center - Notre Dame, Ind.

Kennesaw State	FG-A	3-FG-A	FT-A	REB	PF	TP	Α	TO	BK	ST	MIN
Markeith Cumming	gs5-16	0-4	2-3	1-0-1	4	12	3	1	0	2	30
Matt Heramb	4-8	2-4	0-0	2-1-3	4	10	0	1	1	0	24
Jon-Michael Nickerso	n 3-10	0-1	1-3	2-7-9	2	7	3	2	0	1	31
Kurtis Woods	6-15	4-9	2-2	1-3-4	0	18	1	1	0	0	36
Kelvin McConnell	1-4	1-3	0-0	0-0-0	3	3	4	0	0	2	28
Spencer Dixon	2-5	1-3	0-0	0-0-0	0	5	0	0	0	0	12
LaDaris Dreen	1-3	0-0	0-0	1-6-7	5	2	0	1	0	0	15
Cortez Irby	0-2	0-2	0-0	1-1-2	1	0	0	0	0	0	5
Artie Marine	0-0	0-0	0-0	0-0-0	0	0	0	0	0	0	0+
Jonathan Whipple	2-4	1-2	0-0	1-1-2	2	5	2	1	0	1	19
Team				2-1-3							
TOTALS	24-67	9-28	5-8	11-20-31	22	62	13	7	1	6	200

FG%: 1st Half 10-32, .313; 2nd Half 14-35, .400; Game .358; 3-PT%: 1st Half 4-14, .286; 2nd Half 5-14, .357; Game .321; FT%: 1st Half 0-1, .000; 2nd Half 5-7, .714; Game .625; Deadball: 2.

Notre Dame	FG-A	3-FG-A	FT-A	REB	PF	TP	Α	TO	BK	ST	MIN
Tyrone Nash	0-3	0-0	3-4	1-3-4	1	3	3	0	1	0	18
<u>L</u> uke Harangody	11-22	0-3	7-8	5-10-15	3	29	4	3	0	0	35
lory Jackson	3-7	1-3	1-3	1-4-5	1	8	5	0	1	0	37
Jonathan Peoples	3-5	2-3	0-2	0-3-3	3	8	1	5	0	1	25
Ben Hansbrough	1-3	1-2	2-4	0-2-2	2	5	4	0	0	0	30
Tom Kopko	0-1	0-1	0-0	0-0-0	0	0	0	0	0	0	1
Tim Abromaitis	5-9	2-5	2-2	1-1-2	2	14	0	1	0	0	19
Joey Brooks	0-2	0-0	1-2	1-0-1	0	1	0	0	0	0	3
Mike Broghammer	0-1	0-0	1-2	1-0-1	0	1	0	0	0	0	5
Carleton Scott	2-3	0-0	3-4	6-5-11	0	7	2	2	1	1	22
Tim Andree	1-1	0-0	0-0	1-1-2	0	2	0	0	0	0	2
Jack Cooley	1-2	0-0	0-2	3-1-4	0	2	0	1	0	0	3
Team '				0-2-2							
TOTALC	O= =0		~~ ~~	00 00 =0	40	~~	40	40	•	^	000

TOTALS 27-59 6-17 20-33 20-33-53 12 80 19 12 3 2 200 FG%: 1st Half 11-27, 407; 2nd Half 16-32, 500; Game .458; 3-PT%: 1st Half 3-10, 300; 2nd Half 3-7, .429; Game .353; FT%: 1st Half 8-15, .533; 2nd Half 12-18, .667; Game .606; Deadball: 5.

Kennesaw State Notre Dame
37
47
48
OFFICIALS: J.D. Collins, Bob Testa, Michael Berry
TECHNICALS: Kennesaw State - TEAM. Notre Dame - None
ATTENDANCE: 7,015 80

ATTENDANCE: 7,015
Notes: Luke Harangody became the fifth player in school history to reach 1,000
rebounds ... Harangody recorded his 50th career outing with 20-plus points ... Notre
Dame played its second Atlantic Sun Conference opponent and improved to 8-0 alltime versus those teams ... The Irish have scored 80-plus points in the first five games of
the season for the first time since 1978-79 ... Notre Dame has made at least five threepointers in 20 consecutive games ... Carleton Scott matched his career-high with seven
points and established a personal best with 11 rebounds.

#### Game 6

Northwestern 72, Notre Dame 58 November 27, 2009 Purcell Pavilion at the Joyce Center - Notre Dame, Ind.

Northwestern	FG-A	3-FG-A	FT-A	REB	PF	TP	Α	TO	BK	ST	MIN
Drew Crawford	0-1	0-1	0-0	1-1-2	3	0	2	1	0	1	20
John Shurna	9-18	3-5	4-4	3-6-8	2	25	4	2	2	1	38
Kyle Rowley	0-3	0-0	0-0	0-1-1	2	0	0	0	0	0	12
Michael Thompson	n 6-14	2-6	6-6	0-3-3	1	20	1	0	0	0	40
Jeremy Nash '	2-7	2-6	0-0	1-5-6	5	6	5	0	1	2	39
Luka Mirkovic	3-5	0-0	2-4	1-4-5	0	8	3	1	3	0	28
Ivan Peljusic	0-0	0-0	0-0	0-1-1	0	0	0	0	0	0	3
Alex Márcotullio	4-8	3-7	2-2	0-3-3	3	13	2	0	0	2	20
Team				2-5-7							
TOTALS	24-56	10-25	14-16	7-29-36	16	72	17	5	6	6	200
ECOV 4 + 11 16 40				25 400			`.'`	DT	., •		116440

FG%: 1st Half 12-31, .387; 2nd Half 12-25, .480; Game .429; 3-PT%: 1st Half 4-13, .308; 2nd Half 6-12, .500; Game .400; FT%: 1st Half 2-2, 1.000; 2nd Half 12-14, .857; Game .875; Deadball: 1.

A IO BK SI MI	IN
1 2 1 0 1.	5
0 0 1 1 3	9
3 2 0 0 1.	5
5 1 0 0 3	8
4 0 0 1 40	)-
1 1 0 0 2	7
0 0 0 0 0	+
0 1 0 0 0	+
1 0 1 1 2	6
0 0 0 0 0	+
0 0 0 0 0	+
	0 0 1 1 3 3 3 2 0 0 1 1 5 1 0 0 3 4 0 0 0 1 4 1 1 1 0 0 2 2 0 0 0 0 0 0 0 0 1 1 0 1 1 0 1 1 0 0 1 1 0 1 1 0 1 1 0 1 0 1 1 0 1 0 1 0 1 0

TOTALS 20-63 7-31 11-15 17-26-43 19 58 15 7 3 3 200 FG%: 1st Half 10-28, .357; 2nd Half 10-35, .286; Game .317; 3-PT%: 1st Half 4-11, .364; 2nd Half 3-20, .150; Game .226; FT%: 1st Half 3-6, .500; 2nd Half 8-9, .889; Game .733; Deadball: 1.

SCORE BY PERIODS 30 27 Northwestern

Notre Dame 27 31
OFFICIALS: Ray Natili, Alan Spainhour, Ron Tyburski
TECHNICALS: Northwestern - None. Notre Dame - None

ATTENDANCE: 3,308

Notes: Notre Dame won its fifth straight over the Billikins in the first meeting between the two schools since 2004 ... Tyrone Nash grabbed a season-high 10 rebounds (second time in his career with 10-plus boards) ... Notre Dame had more turnovers than assists fro the first time his season ... The Irish outrebounded an opponent for the sixth time in seven games ... Ben Hansbrough netted double figures for the fourth time in seven contests ... Jonathan Peoples matched his career-high with six rebounds ... Tim Abromaitis record in double figures for the seventh trainble contents. scored in double figures for the seventh straight game.

### Game 7

Notre Dame 64, Saint Louis 52 November 28, 2009 UIC Pavilion - Chicago, III.

Notre Dame	FG-A	3-FG-A	FT-A	REB	PF	TP	Α	TO	BK	ST	MIN
Tyrone Nash	1-2	0-0	4-8	3-7-10	4	6	1	2	2	0	26
Luke Harangody	8-16	1-2	1-3	4-5-9	4	18	3	4	0	2	35
Jonathan Peoples	2-3	1-2	0-0	0-6-6	2	5	2	0	0	0	29
Ben Hansbrough	6-9	0-0	2-2	2-1-3	1	14	5	4	0	2	36
Tory Jackson	1-5	0-1	5-7	0-2-2	0	7	2	3	1	1	35
Tim Abromaitis	3-6	1-3	5-5	0-4-4	0	12	0	0	1	0	25
Carleton Scott	1-3	0-1	0-0	0-2-2	1	2	1	2	2	0	14
Team				1-0-1							
TOTALS	22-44	3-9	17-25	10-27-37	12	64	14	15	6	5	200

22-94 3-9 17-25 10-27-3/ 12 64 14 15 6 5 200 FG%: 1st Half 10-23, .435; 2nd Half 12-21, .571; Game .500; 3-PT%: 1st Half 1-4, .250; 2nd Half 2-5, .400; Game .333; FT%: 1st Half 6-8, .750; 2nd Half 11-17, .647; Game .680; Deadball: 2.

ı	Saint Louis	FG-A	3-FG-A	FT-A	REB	PF	TP	Α	TO	BK	ST	MIN
ı	Brian Conklin	5-11	0-0	0-0	2-3-5	2	10	1	1	0	0	32
ı	Willie Reed	7-19	0-0	6-8	9-6-15	2	20	0	1	0	3	32
ı	Christian Salecich	0-6	0-4	0-0	0-0-0	3	0	0	0	1	1	28
ı	Kyle Cassity	0-5	0-4	0-0	0-0-0	0	0	2	1	0	0	22
ı	Kwamain Mitchell	6-14	1-6	1-1	0-1-1	3	14	3	4	0	1	33
ı	Justin Jordan	1-2	1-2	0-0	0-1-1	1	3	1	1	0	2	13
ı	Femi John	1-2	1-1	0-0	0-1-1	5	3	0	1	0	1	19
ı	Jon Smith	1-1	0-0	0-0	1-1-2	0	2	1	0	0	0	5
ı	Jeff Reid	0-0	0-0	0-0	0-0-0	1	0	0	0	0	0	4
ı	Cory Remekun	0-2	0-0	0-0	0-1-1	1	0	0	1	0	0	12
ı	Team				3-4-7							
ı	TOTALC	21 (2	2 17	7.0	15 10 22	10	25	0	10	-1	0	200

TOTALS 21-62 3-17 7-9 15-18-33 18 25 8 10 1 8 200 FG%: 1st Half 10-33, 303; 2nd Half 11-29, 379; Game .339; 3-PT%: 1st Half 1-8, 125; 2nd Half 2-9, .222; Game .176; FT%: 1st Half 3-3, 1.000; 2nd Half 4-6, .667; Game .778; Deadball: 1. SCORE BY PERIODS 1 2 F

Notre Dame 1 7 37 64
Saint Louis 24 28 52
OFFICIALS: Bernard Clinton, Tony Dawkins, Freddie Williams
TECHNICALS: Notre Dame - None. Saint Louis - Kwamain Mitchell
ATTENDANCE: 3,308
Notes: Notre Dame - Waller

ATTENDANCE: 3,308
Notes: Notre Dame won its fifth straight over the Billikins in the first meeting between the two schools since 2004 ... Tyrone Nash grabbed a season-high 10 rebounds (second time in his career with 10-plus boards) ... Notre Dame had more turnovers than assists for the first time his season ... The Irish outrebounded an opponent for the sixth time in seven games ... Ben Hansbrough netted double figures for the fourth time in seven contests ... Jonathan Peoples matched his career-high with six rebounds ... Tim Abromaitis scored in double figures for the seventh straight game.

### Game 8

Notre Dame 80, Idaho State 70 December 1, 2009 Purcell Pavilion at the Joyce Center - Notre Dame, Ind.

Idaho State	FG-A	3-FG-A	FT-A	REB	PF	TP	Α	то	BK	ST	MIN
Demetrius Monroe	8-9	0-0	2-2	1-3-4	2	18	1	1	2	1	34
Deividas Busma	0-1	0-0	0-0	0-1-1	0	0	0	2	0	0	12
Amorrow Morgan	2-9	0-2	3-4	0-3-3	2	7	2	1	0	0	27
Broderick Gilchrest	5-8	1-3	1-1	0-3-3	3	12	5	5	0	0	37
Donnie Carson	1-6	0-1	0-0	1-4-5	1	2	2	1	0	0	21
Rolando Little	3-6	0-0	3-4	2-1-3	1	9	1	1	0	0	24
Mike Lacev	0-0	0-0	2-2	0-0-0	0	2	0	0	0	0	4
Todd Starks	1-1	1-1	0-0	0-1-1	0	3	1	0	0	0	1
Sherrod Baldwin	0-1	0-0	1-2	0-0-0	0	1	1	0	0	1	7
Austin Kilpatrick	4-7	4-6	0-0	0-2-2	2	12	3	0	0	0	24
Chron Tatum	2-3	0-0	0-0	0-0-0	2	4	0	0	0	1	9
Team				0-1-1							
	26-51	6-13	12-15	4-19-23	13	70	16	11	2	3	200
FG%: 1st Half 16-2	9552	2: 2nd F	lalf 10	-22455:	Gan	ne .5	10:3	-PT	%: 1	st F	lalf 3-8
375: 2nd Half 3-5	600.	Game 4	462: F	T%: 1st H	alf 2-	2 1	non:	2nd	Hal	lf 10	)-13

Notre Dame	FG-A	3-FG-A	FT-A	REB	PF	TP	Α	то	BK	ST	MIN
Tyrone Nash	3-5	0-0	1-2	2-2-4	2	7	1	1	0	0	21
<u>L</u> uke Harangody	12-17	2-2	1-2	1-11-12	1	27	1	2	1	2	31
lory lackson	3-7	1-3	1-1	0-1-1	1	8	3	0	0	2	30
Jonathan Peoples	0-2	0-0	0-0	0-0-0	3	0	4	1	0	0	25
Ben Hansbrough	4-10	1-4	5-7	1-2-3	1	14	3	0	0	0	30
Tom Kopko	0-0	0-0	0-0	0-0-0	0	0	0	0	0	0	2
Tim Abromaitis	4-8	1-3	0-0	0-4-4	0	9	0	1	0	0	23
Joev Brooks	1-2	1-1	1-2	0-0-0	1	4	0	1	0	0	4
Mike Broghammer	1-2	0-1	1-2	2-1-3	3	3	1	0	0	1	9
Carleton Scott	4-4	0-0	0-0	1-1-2	2	8	1	1	0	0	21
Tim Andree	0-0	0-0	0-0	0-0-0	0	0	0	0	0	0	1
Jack Cooley	0-1	0-0	0-0	0-0-0	0	0	0	0	0	0	3
Team				1-1-2							
Jack Cooley	0-1	0-0	0-0		0	0	0	0	0	0	3

TOTALS 32-58 6-14 10-16 8-23-31 14 80 14 7 1 5 200 FG%: 1st Half 16-30, .533; 2nd Half 16-28, .571; Game .552; 3-PT%: 1st Half 3-6, .500; 2nd Half 3-8, .375; Game .429; FT%: 1st Half 5-9, .556; 2nd Half 5-7, .714; Game .625; Deadball: 5.

SCORE BY PERIODS

Game .800; Deadball: 1.

SCORE BY PERIODS

1 2 F

Idaho State
37 33 70

Notre Dame
40 40 80

OFFICIALS: John Cahill, Jamie Luckie, Gene Steratore
TECHNICALS: Idaho State - None. Notre Dame - None
ATTENDANCE: 8,300

Notes: Luke Harangody scored the first basket of the game to become the seventh player in Notre Dame history to score 2,000 points and the first player in school history to record 2,000 points and 1,000 rebounds ... Carleton Scott's eight points on 4-4 shooting marked personal bests in both categories ... Harangody moved into sixth and past Troy Murphy on the all-time career scoring list with 2,025 points ... Harangody's 27 points and 12 rebounds marked his 53rd career double-double and the 52nd time in his career with 20-plus points ... Notre Dame surpassed the 80-point mark for the sixth time in eight games.

Notre Dame 90, UCF 72 December 6, 2009

Purcell Pavilion at the Joyce Center - Notre Dame, Ind.

UCF	FG-A	3-FG-A	FT-A	REB	PF	TP	Α	TO	BK	ST	MIN
Dave Diakite	2-3	0-0	0-0	2-1-3	4	4	1	0	0	0	17
P.J. Gaynor	0-2	0-0	0-0	0-1-1	5	0	1	1	0	0	14
A.J. Tyler	6-12	0-0	1-2	2-3-5	2	13	0	1	0	1	31
A.J. Kompza	5-9	2-3	1-2	0-1-1	4	13	2	1	0	5	27
Isáac Sosa	3-9	1-4	1-2	0-2-2	2	8	2	1	0	1	26
R.J. Scott	1-2	1-2	0-0	0-0-0	0	3	0	0	0	0	2
Bén O'Donnell	0-0	0-0	0-0	0-1-1	0	0	0	0	0	0	1
Marcus Jordan	4-4	1-1	0-0	2-4-6	1	9	2	2	0	0	20
Drew Speraw	0-0	0-0	0-0	0-0-0	0	0	1	0	0	0	3
Taylor Young	2-7	0-3	2-3	0-1-1	1	6	4	1	0	0	25
lakub Kusmieruk	1-1	0-0	0-0	0-0-0	1	2	0	2	0	0	6
Keith Clanton	5-8	0-0	4-5	2-5-7	2	14	0	4	1	0	28
Team				0-1-1							
TOTALS	29-57	5-13	9-14	8-20-28	22	72	13	13	1	7	200
FG%: 1st Half 16-2	26, .61	5; 2nd F	Half 13	-31, .419;	Gan	ne .5	09; 3	-PT	%: 1	st F	lalf 1-4
250. 2-111-164.0											

.250; 2nd Half 4-9, .444; Game .385; FT%: 1st Half 8-12, .667; 2nd Half 1-2, .500; Game .643; Deadball: 2.

Notre Dame	FG-A	3-FG-A	FT-A	REB	PF	TP	Α	TO	BK	ST	MIN
Tyrone Nash	3-6	0-0	1-2	3-2-5	3	7	1	1	1	0	23
Tim Abromaitis	10-17	3-7	8-9	0-4-4	2	31	2	2	0	2	35
Luke Harangody	11-16	0-2	7-7	1-6-7	3	29	1	1	0	1	29
lory Jackson	2-4	0-1	0-0	1-1-2	1	4	9	0	0	0	27
Ben Hansbrough	2-6	2-6	5-7	0-1-1	1	11	4	3	1	3	35
Tom Kopko	0-0	0-0	0-0	0-0-0	0	0	0	0	0	0	1
Jonathan Peoples	0-2	0-1	0-0	1-0-1	0	0	1	1	0	1	20
Joey Brooks	0-1	0-0	0-0	0-0-0	1	0	0	0	0	0	2
Mike Broghammer	1-1	0-0	0-0	0-1-1	0	2	0	1	0	0	4
Carleton Scott	3-5	0-0	0-0	3-4-7	3	6	1	0	1	0	21
Tim Andree	0-0	0-0	0-0	0-0-0	0	0	0	0	0	0	1
Jack Cooley	0-0	0-0	0-0	0-0-0	0	0	0	0	0	0	2
Team '				0-4-4							
TOTALS	32-58	5-17	21-25	9-23-32	14	90	19	9	3	7	200

52.50 51.7 21-23 3-25 14 90 19 3 7 200 FG%: 1st Half 15-25, 600; 2nd Half 17-33, 515; Game .552; 3-PT%: 1st Half 3-9, .333; 2nd Half 2-8, .250; Game .294; FT%: 1st Half 8-10, .800; 2nd Half 13-15, .867; Game .840; Deadball: 1.

SCORE BY PERIODS UCF 41 41 Notre Dame 49

OFFICIALS: J.D. Collins, Todd Williams, Brent Hampton TECHNICALS: UCF - None. Notre Dame - None ATTENDANCE: 8,004

**ATIENDANCE:** 8,004 **Notes:** Tim Abromaitis scored a career-high 31 points in his first career start as he connected on 10 of his 17 field goal attempts (both field goals made and attempts were a career-high)... Abromaitis missed the first free throw of his career as he went 8-9 in the game from the charity stripe ... He made the first 21 free throws of his career ... The contest marked the first-ever meeting between the Irish and UCF ... Notre Dame surpassed the 80-point mark for the seventh time this season ... Notre Dame has shot better than 50.0 percent in six games ... Luke Harangody recorded scored 20-plus points for the 53rd time in his career.

### Game 10

Notre Dame 93, IUPUI 70 December 9, 2009 Purcell Pavilion at the Joyce Center - Notre Dame, Ind.

IUPUI	FG-A	3-FG-A	FT-A	REB	PF	TP	Α	TO	BK	ST	MIN
Alex Young	6-17	3-7	3-4	1-1-2	2	18	2	1	0	2	34
Robert Glenn	8-18	0-0	3-3	5-3-8	4	19	1	2	0	1	27
Billy Pettiford	3-5	0-0	7-7	2-5-7	5	13	2	3	0	2	34
Leróv Nobles	6-12	3-6	1-1	0-4-4	2	16	2	3	0	0	36
John'Ashworth	1-6	1-4	0-0	0-2-2	1	3	2	2	0	1	30
Sean Esposito	0-1	0-1	0-0	1-1-2	1	0	0	0	0	1	10
Jon Avery	0-2	0-0	1-2	2-2-4	2	1	1	1	1	0	25
Christian Siakam	0-0	0-0	0-0	0-0-0	3	0	0	0	0	0	4
Team				2-1-3							
TOTALS	24-61	7-18	15-17	13-19-32	20	70	10	12	1	7	200

FG%: 1st Half 7-27, .259; 2nd Half 17-34, .500; Game .393; 3-PT%: 1st Half 3-9, .333; 2nd Half 4-9, .444; Game .389; FT%: 1st Half 5-6, .833; 2nd Half 10-11, .909; Game .882; Deadball: 1.

Notre Dame	FG-A	3-FG-A	FT-A	REB	PF	TP	Α	TO	BK	ST	MIN
Tyrone Nash	4-6	0-0	0-0	1-4-5	1	8	1	1	0	0	26
Tím Abromaitis	6-11	4-8	2-2	0-2-2	3	18	3	2	1	1	22
Luke Harangody	7-12	1-1	1-2	3-8-11	2	16	4	1	5	0	32
Tory Jackson '	1-6	0-2	3-6	0-2-2	1	5	4	1	0	1	30
Beń Hansbrough	6-8	3-5	7-9	1-2-3	2	22	5	1	0	0	32
Tom Kopko	1-2	1-2	0-0	0-0-0	2	3	0	0	0	0	2
Jonathan Peoples	3-6	0-3	0-0	2-4-6	1	6	3	1	1	2	21
Joev Brooks	2-5	1-1	0-0	1-0-1	0	5	0	1	0	1	6
Mike Broghammer	2-3	0-0	0-0	0-0-0	1	4	1	0	0	0	7
Carleton Scott	2-3	0-1	0-0	2-2-4	1	4	1	0	3	0	15
Tim Andree	0-1	0-0	0-0	1-0-1	0	0	0	1	0	1	3
Jack Cooley	0-0	0-0	2-4	2-0-2	0	2	0	1	0	0	4
Team '				3-1-4							
TOTALS	24 62	10 22	15 22	16 25 41	1.4	0.2	22	10	10	c	200

**TOTALS**34-63 10-23 15-23 16-25-41 14 93 22 10 10 6 200 FG%: 1st Half 17-32, .531; 2nd Half 17-31, .548; Game .540; 3-PT%: 1st Half 6-15, 400; 2nd Half 4-8, .500; Game .435; FT%: 1st Half 5-7, .714; 2nd Half 10-16, .625; Game .652; Deadball: 2.

48

Notre Dame 45 48
OFFICIALS: Ed Hightower, Chris Beaver, Doug Shows
TECHNICALS: IUPUI - None. Notre Dame - None
ATTENDANCE: 7,605

ATTENDANCE: 7,605
Notes: Notre Dame's 10 blocks were the most since Nov. 23, 2003 when that Irish team had 10 blocks versus Mt. St. Mary's ... Notre Dame improved to 12-0 all-time versus teams from the Summit League ... The Irish scored 90-plus points for the fourth time this eason and hit the 80-point mark for the eighth time ... The 22 assists marked a season-high ... Luke Harangody moved into fifth place on the all-time career scoring list and stands fourtht in career rebounds ... Jonathan Peoples tied a career-high with six rebounds ... Harangody recorded his 54th career double-double.

70 93

### Game 11

Loyola Marymount 87, Notre Dame 85 December 12, 2009

Purcell Pavilion at the Joyce Center - Notre Dame, Ind.

Loyola Marymount	FG-A	3-FG-A	FT-A	REB	PF	TP	Α	то	BK	ST	MIN
Tim Diederichs	0-0	0-0	0-0	0-0-0	1	0	0	0	0	0	2
Drew Viney	5-15	1-5	7-8	3-6-9	0	18	4	2	2	0	35
Kevin Young	6-8	0-1	0-0	1-4-5	3	12	0	0	3	0	34
Jarred DuBois	4-10	4-7	0-0	0-3-3	0	12	4	2	0	0	40-
Vernon Teel	10-17	0-1	4-8	3-8-11	3	24	6	2	0	1	39
Ashley Hamilton	3-5	0-0	4-4	2-2-4	4	10	0	0	0	0	16
Brad Śweezy	0-0	0-0	0-0	1-0-1	1	0	0	0	0	0	1
Alex Osborne	1-2	0-0	0-0	0-2-2	5	2	1	1	0	0	14
Larry Davis	4-7	1-2	0-0	1-2-3	2	9	2	0	0	0	19
Team				1-1-2				1			
TOTALS	33-64	6-16	15-20	12-28-40	19	87	17	8	5	1	200
FG%: 1st Half 16-	31 516	5: 2nd F	lalf 17	-33 515:	Gan	ne 5	16: 3	-PT	%· 1	st L	lalf 4-8

. 578. 136 Hali 10-51, 1516, 2110 Hali 17-33, 1515; Game .516; 3-PT%: 1st Half 4-8, 1500; 2nd Half 2-8, 1250; Game .375; FT%: 1st Half 8-12, 1667; 2nd Half 7-8, 1875; Game .750; Deadball: 2.

Notre Dame	FG-A	3-FG-A	FT-A	REB	PF	TP	Α	TO	BK	ST	MIN
Tyrone Nash	6-10	0-0	1-1	5-4-9	4	13	3	0	0	0	32
Tim Abromaitis	7-13	4-8	5-6	0-5-5	3	23	1	1	0	1	36
Luke Harangody	8-20	1-4	7-10	3-8-11	1	24	2	1	0	0	40
Tory Jackson '	2-9	1-4	2-4	0-1-1	3	7	5	1	0	0	38
Ben Hansbrough	5-8	4-6	0-1	1-2-3	1	14	9	1	0	1	37
Jonathan Peoples	0-2	0-0	0-0	0-0-0	0	0	0	1	0	1	10
Carleton Scott	1-2	0-0	2-2	0-1-1	2	4	0	0	1	0	7
Team				2-1-3				1			
TOTALC	20.64	10.22	17 24	11 22 22	1.4	0.5	20	•	4	3	200

**TOTALS** 29-64 10-22 17-24 11-22-33 14 85 20 6 1 3 200 FG%: 1st Half 16-32, .500; 2nd Half 13-32, .406; Game .453; 3-PT%: 1st Half 3-6, .500; 2nd Half 7-16, .438; Game .455; FT%: 1st Half 10-12, .833; 2nd Half 7-12, .583; Game .708; Deadball: 3.

SCORE BY PERIODS	1	2	F
Loyola Marymount	44	43	87
Notre Dame	45	40	85

OFFICIALS: Tom Wood, Mike Greenstein, Tony Padilla

**TECHNICALS:** Loyola Marymount - None. Notre Dame - None **ATTENDANCE:** 8,574

Notes: Notre Dame had its 41-game non-conference home win streak snapped ... Prior to the loss, the Irish had not been beaten by a non-conference team at home since a 71-67 setback to Michigan on Dec. 3, 2005 ... Notre Dame topped the 80-point mark for the ninth time in 11 games ... Tyrone Nash set a career-high with his 13-point performance ... Notre Dame's six turnovers were the fewest in a game this season ... Luke Harangody moved into fourth on the all-time career scoring list ... Ben Hansbrough's nine assists were a career best.

#### Game 12

Notre Dame 84, UCLA 73 December 19, 2009

Purcell Pavilion at the Joyce Center - Notre Dame, Ind.

UCLA	FG-A	3-FG-A	FT-A	REB	PF	TP	Α	TO	BK	ST	MIN
Reeves Nelson	5-8	0-0	1-2	2-6-8	4	11	0	2	0	2	30
Nikola Dragovic	4-12	0-2	1-1	1-7-8	2	9	1	2	0	1	35
Malcolm Lee	11-17	4-6	3-4	0-1-1	0	29	4	1	1	2	37
Jerime Anderson	0-2	0-0	1-2	1-0-1	4	1	5	2	0	2	28
Michael Roll	7-10	5-8	0-0	0-1-1	2	19	5	3	0	3	37
Brendan Lane	0-1	0-1	0-0	0-1-1	1	0	0	0	0	0	5
J'mison Morgan	1-4	0-0	0-0	0-0-0	3	2	0	0	1	0	10
Tyler Honeycutt	0-3	0-1	2-3	3-1-4	1	2	1	0	1	1	18
Team				2-1-3				1			
TOTALS	28-57	9-18	8-12	9-18-27	17	73	16	11	3	11	200
FG%: 1st Half 15-	26 577	7: 2nd F	falf 13	-31 419	Gan	ne 49	91:3	-PT	%· 1	st I	lalf 4-9

13/6. 1st Edui 15-26, .57/; 2nd Half 13-31, .419; Game .491; 3-PT%: 1st Half 4-9 .444; 2nd Half 5-9, .556; Game .500; FT%: 1st Half 2-4, .500; 2nd Half 6-8, .750; Game .667; Deadball: 1.

Notre Dame	FG-A	3-FG-A	FT-A	REB	PF	TP	Α	TO	BK	ST	MIN	
Tyrone Nash	4-8	0-0	3-5	5-3-8	2	11	2	1	0	2	33	
Tim Abromaitis	5-8	3-4	4-4	1-4-5	3	17	2	1	0	1	26	
Luke Harangody	9-19	0-3	5-7	1-6-7	3	23	1	3	0	0	39	
Tory Jackson	4-12	2-5	0-0	2-4-6	0	10	7	5	0	1	39	
Ben Hansbrough	5-7	3-4	1-1	0-3-3	2	14	4	0	0	3	39	
Jonathan Peoples	3-5	1-1	2-2	3-0-3	1	9	1	2	0	0	16	
Carleton Scott	0-0	0-0	0-0	0-3-3	0	0	1	0	0	0	8	
Team				1-0-1								
TOTALS	30-59	9-17	15-19	13-23-36	11	84	18	12	0	7	200	

50-57 5-17 15-19 15-25-36 11 84 18 12 0 7 200 FG%: 1st Half 15-34, .441; 2nd Half 15-25, .600; Game .508; 3-PT%: 1st Half 5-11, .455; 2nd Half 4-6, .667; Game .529; FT%: 1st Half 5-8, .625; 2nd Half 10-11, .909; Game .789; Deadball: 2.

SCORE BY PERIODS 36 40 37 44 73 84 Notre Dame

OFFICIALS: Jim Burr, John Cahill, Michael Stephens TECHNICALS: UCLA - None. Notre Dame - None

ATTENDANCE: 9.149

**ATTENDANCE:** 9,149 **Notes:** Luke Harangody topped the 20-plus point mark for the 55th time in his career ... Notre Dame improved to 20-28 all-time against UCLA and 12-11 against the Bruins at Purcell Pavilion ... The victory marked Notre Dame's first over UCLA at home since a 79-63 victory on Feb . 5, 1994 ... The Irish shot 50.0 percent or better for the eighth time in 12 games ... Five players scored in double figures for the second time this season ... Ben Hansbrough scored Notre Dame's first nine points of the game ... Tim Abromaitis notched his 11th double-figure scoring effort of the season ... Tyrone Nash scored in double figures for the fourth time this season ... Notre Dame scored 80-plus points for the 10th time ... Abromaitis tied a career-high with five rebounds.

Notre Dame 101, Bucknell 69 December 22, 2009

Purcell Pavilion at the Joyce Center - Notre Dame, Ind.

Bucknell	FG-A	3-FG-A	FT-A	REB	PF	TP	Α	TO	BK	ST	MIN
Joe Willman	3-4	0-0	0-0	1-0-1	5	6	0	0	0	2	17
Patrick Behan	2-10	0-0	0-0	1-1-2	2	4	1	2	0	0	20
Darryl Shazier	3-11	1-5	1-2	0-3-3	1	8	3	1	0	1	29
Stephen Tyree	6-9	2-3	1-1	4-2-6	2	15	1	3	0	1	24
Bryan Cohen	3-8	1-5	0-2	0-1-1	3	7	3	2	0	1	27
Probese Leo	0-1	0-0	0-0	0-0-0	0	0	0	0	0	0	1
Colin Klebon	0-9	0-0	1-2	3-1-4	1	1	1	0	1	1	13
Matt Fiery	1-1	1-1	0-0	0-0-0	0	3	0	0	0	0	1
D.J. Rowe	0-0	0-0	0-0	0-0-0	0	0	0	0	0	0	3
Bryson Johnson	4-9	3-8	6-6	0-5-5	1	17	1	0	0	2	22
G.W. Boon	1-4	1-4	1-3	2-1-3	1	4	0	1	0	1	16
Mike Muscala	2-6	0-0	0-0	2-0-2	0	4	1	0	1	0	21
Enoch Andoh	0-0	0-0	0-0	0-1-1	0	0	0	0	0	1	3
Zach Evans	0-1	0-0	0-0	0-0-0	0	0	1	0	0	0	3
Team				1-1-2							
TOTAL	~							_	-		

**TOTALS** 25-73 9-26 10-16 14-16-30 16 69 12 9 2 10 200 FG%: 1st Half 8-33, .242; 2nd Half 17-40, .425; Game .342; 3-PT%: 1st Half 3-12, .250; 2nd Half 6-14, .429; Game .346; FT%: 1st Half 3-4, .750; 2nd Half 7-12, .583; Game .625; Deadball: 3.

Notre Dame	FG-A	3-FG-A	FT-A	REB	PF	TP	Α	TO	BK	ST	MIN
Tyrone Nash	2-3	0-0	1-1	3-4-7	1	5	2	4	0	0	24
Tim Abromaitis	6-11	3-6	0-0	0-4-4	3	15	2	2	1	0	27
Luke Harangody	8-12	0-2	4-4	0-11-11	2	20	5	3	1	0	25
Tory Jackson '	2-3	2-3	0-0	0-2-2	2	6	2	1	0	0	26
Ben Hansbrough	5-8	2-3	4-4	2-0-2	2	16	5	2	0	1	17
Tom Kopko	1-2	1-1	0-0	0-0-0	0	3	0	0	0	0	3
Jonathan Peoples	3-3	1-1	0-0	0-3-3	0	7	6	0	0	1	22
Joey Brooks	3-5	0-1	6-6	0-0-0	3	12	2	0	0	1	12
Mike Broghammer	2-3	1-2	0-1	0-3-3	1	5	0	1	1	0	9
Carleton Scott	2-5	1-2	0-0	0-5-5	0	5	3	2	4	0	21
Tim Andree	1-2	0-0	0-0	0-0-0	0	2	1	1	0	0	3
Jack Cooley	2-4	0-0	1-2	4-4-8	2	5	0	1	2	0	11
Team				0-1-1							

O-1-1
TOTALS 37-61 11-21 16-18 9-37-46 16 101 28 17 9 3 200
FG%: 1st Half 17-27, .630; 2nd Half 20-34, .588; Game .607; 3-PT%: 1st Half 9-15, .600; 2nd Half 2-6, .333; Game .524; FT%: 1st Half 6-6, 1.000; 2nd Half 10-12, .833; Game .889; Deadball: 1.

SCORE BY PERIODS Bucknell 49 101 Notre Dame

OFFICIALS: Bob Donato, James Breeding, Earl Walton TECHNICALS: Bucknell - None. Notre Dame - None ATTENDANCE: 8,612

**ATTENDANCE:** 8,612 **Notes:** Tory Jackson became the 50th player in Notre Dame history to score 1,000 career points ... Jackson also made the 100th start of his career ... Harangody moved into third on the Notre Dame career rebounding list with 1,078 rebounds ... Notre Dame topped the 100-point mark for the 12th time during the Mike Brey era ... Harangody has scored 20-plus ponts 56 times during his career ... Notre Dame's 28 assists marked a season-high ... Joey Brooks netted double figures for the first time in his career ... Jack Cooley's five points and eight rebounds were both career bests ... The 46-30 rebounding advantage was the second-largest of the season ... Notre Dame's 60.7 percent field goal shooting was the highest of the season and the ninth time this season that they Irish have shot 50.0 percent or better in a game percent or better in a game.

#### Game 14

Notre Dame 93, Providence 78 December 30, 2009

Purcell Pavilion at the Joyce Center - Notre Dame, Ind.

Providence	FG-A	3-FG-A	FT-A	REB	PF	TP	Α	то	BK	ST	MIN
Marshon Brooks	6-16	0-5	0-1	4-2-6	4	12	3	0	0	1	26
Jamine Peterson	8-17	1-4	7-10	2-7-9	1	24	1	1	1	1	30
Bilal Dixon	3-6	0-0	2-2	2-6-8	3	8	0	2	3	0	25
Sharaud Curry	10-21	3-7	0-0	3-4-7	4	23	2	2	0	1	34
Brian McKenźie	1-4	1-3	0-0	1-2-3	3	3	1	2	0	0	23
Duke Mondy	2-4	1-3	0-0	1-0-1	2	5	0	0	0	0	13
Johnnie Lacý	0-0	0-0	0-0	0-0-0	1	0	0	0	0	0	3
Kyle Wright	1-2	1-2	0-0	0-0-0	2	3	0	1	0	0	7
Vincent Čouncil	0-5	0-2	0-0	2-0-2	2	0	2	1	1	2	24
Russ Permenter	0-1	0-0	0-0	1-0-1	0	0	0	1	1	0	3
James Still	0-0	0-0	0-0	1-1-2	0	0	0	1	0	0	3
Ray Hall	0-0	0-0	0-0	0-0-0	1	0	0	0	0	0	9
Team				2-0-2							
TOTALS	31-76	7-26	9-13	19-22-41	23	<b>78</b>	9	11	6	5	200
EC0/ . 1 at 11 alf 12	20 21/	C. and I	Talf 10	20 500.	Can	00 11	no. 1	DTO	)/ . 1	ct I	Lalf E 1

FG%: 1st Half 12-38, .316; 2nd Half 13-38, .500; Game .408; 3-PT%: 1st Half 5-17, .294; 2nd Half 2-9, .222; Game .269; FT%: 1st Half 3-4, .750; 2nd Half 6-9, .667; Game .692; Deadball: 2.

Notre Dame	FG-A	3-FG-A	FT-A	REB	PF	TP	A	TO	BK	ST	MIN	
Tyrone Nash	4-7	0-0	0-0	5-3-8	1	8	0	2	1	1	26	
Tim Abromaitis	8-14	5-8	1-2	4-3-7	2	22	1	5	0	0	30	
Luke Harangody	6-21	0-2	7-14	5-8-13	3	19	1	2	1	1	36	
Tory Jackson '	4-7	0-2	3-4	0-2-2	2	11	7	0	0	1	40	
Ben Hansbrough	3-8	1-5	3-5	1-7-8	2	10	10	4	1	0	39	
Jonathan Peoples	6-7	5-5	6-8	2-4-6	1	23	2	0	1	2	26	
Carleton Scott	0-1	0-0	0-0	0-0-0	2	0	0	0	0	0	3	
Team				3-1-4								

TOTALS 31-65 11-22 20-33 20-24-84 13 93 21 13 4 5 200 FG%: 1st Half 20-36, .556; 2nd Half 11-29, .379; Game .477; 3-PT%: 1st Half 9-16, .563; 2nd Half 2-6, .333; Game .500; FT%: 1st Half 4-10, .400; 2nd Half 16-23, .696; Game .606; Deadball: 5.

93

SCORE BY PERIODS Providence 32 78 Notre Dame 53 40

OFFICIALS: Mike Kitts, Chris Beaver, Brian O'Connell TECHNICALS: Providence - None. Notre Dame - None

ATTENDANCE: 9,149

ATTENDANCE: 9,149
Notes: Mike Brey won his 200th game at Notre Dame and became just the third coach in Notre Dame history to win 200 games ... Notre Dame improved to 14-9 against the Friars in winning their seventh straight versus Providence ... Notre Dame's 53 first-half points were the highest point total of any half this season ... The Irish's 15 first-half assists were the most ever by a Notre Dame team in a BIG EAST games ... Jonathan Peoples scored a career-high 23 points on a personal best five three-pointers ... Tim Abromaitis scored 20-plus points for the third time this season while making a personal-best five three-pointers ... Ben Hansbrough recorded his first career double-double in his BIG EAST debut ... He also grabbed a career-high seven rebounds ... Notre Dame had five players in double figures for the third time this season ... The Irish improved to 9-6 all-time in BIG EAST openers ... Notre Dame scored 90-plus points for the sixth time this season.



Connecticut 82, Notre Dame 70 January 2, 2010 XL Center - Hartford, Conn.

Notre Dame	FG-A	3-FG-A	FT-A	REB	PF	TP	Α	то	BK	ST	MIN
Tyrone Nash	5-11	0-0	1-1	6-2-8	2	11	2	1	0	2	21
Tim Abromaitis	3-9	2-6	0-0	1-3-4	4	8	1	2	0	1	32
Luke Harangody	14-27	1-4	2-2	3-6-9	2	31	0	3	0	1	39
Tory Jackson '	2-7	2-5	0-1	0-3-3	4	6	8	2	0	1	40
Ben Hansbrough	4-11	3-5	3-4	1-2-3	5	14	2	0	0	2	38
Jonathan Peoples	0-2	0-1	0-0	0-1-1	1	0	1	3	0	1	12
Joey Brooks	0-0	0-0	0-0	0-1-1	1	0	1	0	0	0	1
Mike Broghammer	0-0	0-0	0-0	0-0-0	0	0	0	0	0	0	1
Carleton Scott	0-3	0-1	0-0	0-1-1	1	0	2	0	1	0	15
Jack Cooley	0-0	0-0	0-0	0-0-0	0	0	0	0	0	0	1
Team				3-2-5				1			

TOTALS 28-70 8-22 6-8 14-21-35 20 70 17 12 1 8 200 FG%: 1st Half 12-31, .387; 2nd Half 16-39, .410; Game .400; 3-PT%: 1st Half 3-7, .429; 2nd Half 5-15, .333; Game .364; FT%: 1st Half 5-5, 1.000; 2nd Half 1-3, .333; Game .750: Deadball: 0.

Connecticut	FG-A	3-FG-A	FT-A	REB	PF	TP	Α	TO	BK	ST	MIN
Ater Majok	0-0	0-0	0-0	0-1-1	2	0	0	1	1	0	4
Stanley Robinson	9-19	3-6	1-2	4-12-16	1	22	1	2	2	2	36
Alex Óriakhi	1-6	0-0	2-2	4-5-9	1	4	0	1	4	0	24
Jerome Dyson	6-13	0-3	8-10	0-2-2	4	20	10	0	2	2	39
Kemba Walker	3-5	0-1	5-6	0-4-4	0	11	10	6	1	1	37
Donnell Beverly	0-0	0-0	0-0	0-1-1	0	0	0	0	0	0	3
J. Coombs-McDanie	el 0-2	0-2	2-2	0-0-0	1	2	0	1	0	0	16
Gavin Edwards	6-10	0-0	1-1	1-1-2	2	13	1	1	0	1	27
Charles Okwandu	5-5	0-0	0-0	3-2-5	2	10	0	1	1	0	14
Team				0-2-2							

TOTALS 30-60 3-12 19-23 12-30-42 13 82 22 13 11 6 200 FG%: 1st Half 16-32, .500; 2nd Half 14-28, .500; Game .500; 3-PT%: 1st Half 1-6, .167; 2nd Half 2-6, .333; Game .250; FT%: 1st Half 1-1, 1.000; 2nd Half 18-22, .818;

Game .826; Deadball: 1. SCORE BY PERIODS Notre Dame Connecticut 34 48
OFFICIALS: Jim Burr, James Breeding, John Gaffney
TECHNICALS: Notre Dame - None. Connecticut - None 82

ATTENDANCE: 16,294

Notes: Connecticut improved to 16-6 all-time against the Irish and have won four straight Notes: Connecticut improved to 16-6 all-time against the Irish and have won four straight in the series and six of the last seven meetings ... Luke Harangody recorded the 11th 30-plus performance of his career with his 31-point performance ... The Huskies' 11 blocked shots were a season-high against the Irish ... Tyrone Nash reached double figures for the fifth time this season with an 11-point effort ... With his eight rebounds, Nash also grabbed seven-plus rebounds for the sixth time this season ... Tim Abromaitis failed to score in double figures for just the second time this season ... Ben Hansbrough netted double digits for the ninth straight game.

### Game 16

Notre Dame 74, USF 73 January 5, 2010 Sun Dome - Tampa, Fla.

Notre Dame	FG-A	3-FG-A	FT-A	REB	PF	TP	Α	TO	BK	ST	MIN
Tyrone Nash	3-8	0-0	5-6	6-1-7	2	11	2	1	0	0	31
Tim Abromaitis	4-10	1-4	1-1	1-3-4	0	10	3	2	0	1	35
Luke Harangody	13-23	4-5	6-7	3-3-6	3	36	1	2	0	1	40
Tory Jackson	3-12	1-3	4-4	0-3-3	3	11	3	1	0	1	40
Ben Hansbrough	1-6	0-2	1-2	0-2-2	3	3	3	2	0	0	36
Jonathan Peoples	0-1	0-1	0-0	1-0-1	2	O	1	0	0	0	10
Carleton Scott	1-1	1-1	0-0	2-3-5	1	3	1	1	2	0	8
Team				3-3-6							
TOTALS	25-61	7-16	17-20	16-18-34	14	74	14	9	2	3	200

FG%: 1st Half 12-32, .375; 2nd Half 13-29, .448; Game .410; 3-PT%: 1st Half 4-11, .364; 2nd Half 3-5, .600; Game .438; FT%: 1st Half 5-6, .833; 2nd Half 12-14, .857; Game .850; Deadball: 1.

USF	FG-A	3-FG-A	FT-A	REB	PF	TP	Α	TO	BK	ST	MIN
Jarrid Famous	7-10	0-0	0-0	3-3-6	4	14	0	4	4	0	36
Toarlyn Fitzpatrick	4-5	0-0	5-7	2-4-6	3	13	0	2	3	0	36
Chris Howard	2-6	2-4	2-2	1-2-3	2	8	4	1	0	1	40-
Dominique Jones	9-20	3-7	5-6	1-3-4	1	26	5	3	0	1	40
Mike Mercer	4-9	0-2	2-2	1-9-10	3	10	0	1	1	4	36
Ryan Kardok	0-0	0-0	0-0	0-0-0	0	0	0	0	0	0	1
Mike Burwell	1-1	0-0	0-0	0-0-0	1	2	0	0	0	0	11
Team				0-1-1							
TOTALS	27-51	5-13	14-17	8-22-30	14	73	9	11	R	6	200

FG%: 1st Half 13-27, .481; 2nd Half 14-24, .583; Game .529; 3-PT%: 1st Half 3-8, .375; 2nd Half 2-5, .400; Game .385; FT%: 1st Half 4-5, .800; 2nd Half 10-12, .833; Game .824; Deadball: 1.

SCORE BY PERIODS

1 2 F

Notre Dame

OFFICIALS: Mike Kitts, Tim Clougherty, Joe Lindsay TECHNICALS: Notre Dame - None. USF - None

ATTENDANCE: 5,107

Notes: Mike Brey won his 300th career game ... Luke Harangody recorded the 12th 30-point performance of his career with a season-high 36 points ... Ben Hansbrough had his career-best nine game double-figure scoring streak snapped ... Harangody moved into a tie for second (with Adrian Dantley) on the all-time career scoring list with 2,223 career points ... The Irish improved to 5-1 all-time against USF.

### **Game 17**

Notre Dame 70, West Virginia 68 January 9, 2010 Purcell Pavilion at the Joyce Center - Notre Dame, Ind.

FG-A	3-FG-A	FT-A	REB	PF	TP	Α	TO	BK	ST	MIN
4-20	3-12	2-2	4-5-9	2	13	3	1	0	2	36
0-4	0-1	0-0	1-2-3	1	0	2	1	0	0	19
8-11	1-3	0-0	8-2-10	2	17	2	0	0	0	34
3-10	2-5	0-1	5-2-7	2	8	3	0	0	1	30
4-11	3-6	0-0	0-2-2	4	11	1	1	0	0	27
n 0-0	0-0	0-0	0-0-0	1	0	0	0	0	0	4
3-3	0-0	0-1	0-3-3	4	6	1	0	0	2	14
				2	4	0	0	1	0	6
2-6	2-5	0-0	0-1-1	0	6	3	1	0	0	12
1-4	1-4	0-0	0-0-0	0	3	0	0	0	0	9
0-1	0-1	0-0		1	0	4	0	0	0	9
			1-0-1							
	4-20 0-4 8-11 3-10 4-11 0-0 3-3 2-2 2-6	4-20 3-12 0-4 0-1 8-11 1-3 3-10 2-5 4-11 3-6 0-0 0-0 3-3 0-0 2-2 0-0 2-6 2-5 1-4 1-4	4-20         3-12         2-2           0-4         0-1         0-0           8-11         1-3         0-0           3-10         2-5         0-1           4-11         3-6         0-0           0-0         0-0         0-0           3-3         0-0         0-1           2-2         0-0         0-0           2-6         2-5         0-0           1-4         1-4         0-0	4-20         3-12         2-2         4-5-9           0-4         0-1         0-0         1-2-3           8-11         1-3         0-0         8-2-10           3-10         2-5         0-1         5-2-7           4-11         3-6         0-0         0-2-2           0-0         0-0         0-0         0-0           3-3         0-0         0-1         0-3-3           2-2         0-0         0-0         0-1-1           2-6         2-5         0-0         0-1-1           1-4         1-4         0-0         0-0-0	4-20         3-12         2-2         4-5-9         2           0-4         0-1         0-0         1-2-3         1           8-11         1-3         0-0         8-2-10         2           3-10         2-5         0-1         5-2-7         2           4-11         3-6         0-0         0-2-2         4           4-0-0         0-0         0-0-0         1         3-3         0-0         0-1         0-3-3         4           2-2         0-0         0-0         0-1-1         2         2-6         2-5         0-0         0-1-1         0           1-4         1-4         0-0         0-0-0         0         0-1         0-0-0         0           0-1         0-1         0-0         0-2-2         1         0         0-2-2         1	4-20         3-12         2-2         4-5-9         2         13           0-4         0-1         0-0         1-2-3         1         0           8-11         1-3         0-0         8-2-10         2         1         7           3-10         2-5         0-1         5-2-7         2         8           4-11         3-6         0-0         0-2-2         4         11         0           10-0         0-0         0-0         0-0-0         1         0         3-3         4         6           2-2         0-0         0-0         0-1-1         2         4         4         2-6         2-5         0-0         0-1-1         0         6           1-4         1-4         0-0         0-0-0         0-1         0         3         0	$ \begin{array}{cccccccccccccccccccccccccccccccccccc$	$ \begin{array}{cccccccccccccccccccccccccccccccccccc$	$ \begin{array}{cccccccccccccccccccccccccccccccccccc$	$ \begin{array}{cccccccccccccccccccccccccccccccccccc$

TOTALS 27-72 12-37 2-4 19-20-39 19 68 19 5 1 5 200 FG%: 1st Half 10-40, .250; 2nd Half 17-32, .531; Game .375; 3-PT%: 1st Half 3-18, 167; 2nd Half 9-19, .474; Game .324; FT%: 1st Half 2-3, .667; 2nd Half 0-1, .000; Game .500; Deadball: 0.

FG-A	3-FG-A	FT-A	REB	PF	TP	Α	TO	BK	ST	MIN
5-5	0-0	3-6	2-4-6	4	13	1	0	1	0	31
4-7	3-4	6-6	0-8-8	2	17	2	3	0	0	34
9-15	2-3	4-4	1-4-5	2	24	0	1	1	0	37
1-7	0-3	3-4	0-2-2	2	5	7	4	0	0	38
2-4	1-2	1-4	0-9-9	1	6	10	0	0	1	39
0-2	0-0	0-0	1-0-1	1	0	1	1	0	1	12
2-3	1-1	0-0	0-0-0	1	5	0	0	0	0	9
			0-1-1							
	5-5 4-7 9-15 1-7 2-4 0-2	5-5 0-0 4-7 3-4 9-15 2-3 1-7 0-3 2-4 1-2 0-2 0-0	4-7 3-4 6-6 9-15 2-3 4-4 1-7 0-3 3-4 2-4 1-2 1-4 0-2 0-0 0-0	5-5 0-0 3-6 2-4-6 4-7 3-4 6-6 0-8-8 9-15 2-3 4-4 1-4-5 1-7 0-3 3-4 0-2-2 2-4 1-2 1-4 0-9-9 0-2 0-0 0-0 1-0-1 2-3 1-1 0-0 0-0-0	5-5 0-0 3-6 2-4-6 4 4-7 3-4 6-6 0-8-8 2 9-15 2-3 4-4 1-4-5 2 1-7 0-3 3-4 0-2-2 2 2-4 1-2 1-4 0-9-9 1 0-2 0-0 0-0 1-0-1 1 2-3 1-1 0-0 0-0-0 1	5-5 0-0 3-6 2-4-6 4 13 4-7 3-4 6-6 0-8-8 2 17 9-15 2-3 4-4 1-4-5 2 24 1-7 0-3 3-4 0-2-2 2 5 2-4 1-2 1-4 0-9-9 1 6 0-2 0-0 0-0 1-0-1 1 0 2-3 1-1 0-0 0-0-0 1 5	5-5         0-0         3-6         2-4-6         4         13         1           4-7         3-4         6-6         0-8-8         2         17         2           9-15         2-3         4-4         1-4-5         2         24         0           1-7         0-3         3-4         0-2-2         2         5         7           2-4         1-2         1-4         0-9-9         1         6         10           0-2         0-0         0-0         1-0-1         1         0         1           2-3         1-1         0-0         0-0-0         1         5         0	5-5         0-0         3-6         2-4-6         4         13         1         0           4-7         3-4         6-6         0-8-8         2         17         2         3           9-15         2-3         4-4         1-4-5         2         24         0         1           1-7         0-3         3-4         0-2-2         2         5         7         4           2-4         1-2         1-4         0-9-9         1         6         10         0           0-2         0-0         0-0         1-0-1         1         0         1         1           2-3         1-1         0-0         0-0-0         1         5         0         0	5-5         0-0         3-6         2-4-6         4         13         1         0         1           4-7         3-4         6-6         0-8-8         2         17         2         3         0           9-15         2-3         4-4         1-4-5         2         24         0         1         1           1-7         0-3         3-4         0-2-2         2         5         7         4         0           2-4         1-2         1-4         0-9-9         1         6         10         0         0           0-2         0-0         0-0         1-0-1         1         0         1         1         1         0         0           2-3         1-1         0-0         0-0-0         1         5         0         0         0	5-5         0-0         3-6         2-4-6         4         13         1         0         1         0           4-7         3-4         6-6         0-8-8         2         17         2         3         0         0           9-15         2-3         4-4         1-4-5         2         24         0         1         1         0           1-7         0-3         3-4         0-2-2         2         5         7         4         0         0           2-4         1-2         1-4         0-9-9         1         6         10         0         0         1           0-2         0-0         0-0         1-0-1         1         0         1         1         0         0         0           2-3         1-1         0-0         0-0-0         1         5         0         0         0         0

TOTALS 23-43 7-13 17-24 4-28-32 13 70 21 9 2 2 200 FG%: 1st Half 18-24, .750; 2nd Half 5-19, .263; Game .535; 3-PT%: 1st Half 6-7, .857; 2nd Half 1-6, .167; Game .538; FT%: 1st Half 3-4, .750; 2nd Half 14-20, .700; Game .708; Deadball: 3.

SCORE BY PERIODS 1 25 45 Notre Dame

OFFICIALS: John Cahill, Gary Prager, Michael Stephens TECHNICALS: West Virginia - None. Notre Dame - None

TECHNICALS: West Virginia - None. Notre Dame - None
ATTENDANCE: 9,149
Notes: Notre Dame posted its first win over a top-10 team since defeating Louisville 9057 on Feb. 12, 2009 ... The Irish's 75.0 percent field goal shooting percentage (18-24) was
the best in a half under Mike Brey ... Notre Dame's 85.7 percent three-point field goal
percentage (6-7) in the first half was best in a half ever under Brey ... Notre Dame's 17
assists in the first half were the most ever by an Irish team in a half in a BIG EAST game ..
Notre Dame led the game for the final 39:21 of the contest ... Luke Harangody took over
sole possession of second place on the all-time career scoring list with 2,247 points ...
Harangody recorded 20-plus points for the 59th time in his career ... Harangody made his
100th career start ... Ben Hansbrough set a career high with nine rebounds and matched
his career best with 10 assists ... Tim Abromaitis scored in double figures for the fifth time
... Tyrone Nash matched his career high and scored in double figures for a personal best
third consecutive contest. third consecutive contest.

### Game 18

Cincinnati 60, Notre Dame 58 January 16, 2010 Fifth Third Arena - Cincinnati, Ohio

Notre Dame	FG-A	3-FG-A	FT-A	REB	PF	TP	Α	TO	BK	ST	MIN
Tyrone Nash	0-0	0-0	0-0	0-0-0	5	0	1	0	0	1	13
Tim Abromaitis	5-10	1-4	5-8	0-8-8	1	16	0	0	1	2	36
Luke Harangody	5-20	2-5	2-6	0-11-11	4	14	1	4	0	0	38
Tory Jackson '	6-8	0-0	0-0	0-3-3	1	13	3	1	0	2	37
Ben Hansbrough	3-7	0-3	2-4	1-0-1	3	8	5	0	0	0	39
Jonathan Peoples	1-5	1-2	0-0	1-0-1	0	3	0	0	0	0	20
Joey Brooks	0-0	0-0	0-0	0-1-1	0	0	0	0	0	0	2
Carleton Scott	2-4	1-3	0-1	0-3-3	1	5	0	0	1	1	15
Team				2-1-3							
TOTALS	22-54	5-17	9-19	4-27-31	15	58	10	5	2	5	200
FG%: 1st Half 12-	30, .400	); 2nd H	lalf 10	-24, .417;	Gan	ne .40	07; 3	-PT	%: 1	st ⊦	lalf 2-1

.200; 2nd Half 3-7, .429; Game .294; FT%: 1st Half 6-9, .667; 2nd Half 3-10, .300; Game .474; Deadball: 6, 2.

Cincinnati	FG-A	3-FG-A	FT-A	REB	PF	TP	Α	TO	BK	ST	MIN
Yancy Gates	5-11	0-0	1-2	6-7-13	2	11	0	0	0	0	32
Stevé Toyloy	0-2	0-0	0-0	0-2-2	1	0	0	0	0	0	13
Deonta Vaughn	5-13	3-9	2-2	0-7-7	3	15	0	1	0	0	36
Larry Davis	0-5	0-4	0-0	1-1-2	2	0	1	3	0	0	19
Lance Stephenson	3-9	0-1	3-5	2-3-5	1	9	2	3	0	1	25
Dion Dixon	2-9	0-2	3-3	2-3-5	0	7	2	0	0	0	24
Darnell Wilks	1-4	0-0	0-0	2-6-8	3	2	0	0	0	0	12
Rashad Bishop	3-7	1-2	3-4	3-2-5	2	10	1	1	0	1	24
Ibrahima Thomas	0-1	0-0	1-2	0-1-1	0	1	0	0	0	0	3
Jaquon Parker	2-4	1-3	0-0	0-0-0	2	5	1	0	0	0	12
Team				0-1-1							

TOTALS 21-65 5-21 13-18 18-32-50 17 60 7 8 0 2 200 FG%: 1st Half 10-34, .294; 2nd Half 11-31, .355; Game .323; 3-PT%: 1st Half 3-13, .231; 2nd Half 2-8, .250; Game .238; FT%: 1st Half 2-5, .400; 2nd Half 11-13, .846; Game .722; Deadball: 2.

SCORE BY PERIODS 58 60 Notre Dame Cincinnati

Cincinnati
OFFICIALS: Karl Hess, Pat Driscoll, Brian O'Connell
TECHNICALS: Notre Dame - None, Cincinnati - TEAM
ATTENDANCE: 11,589
Notes: Notre Dame lost at Cincinnati for the second straight year ... Tory Jackson dished
off his 600th career assist in the game to become just the second player in school history to reach that milestone ... The Irish committed a season-low live turnovers in the
game and has nine or fewer turnovers in three consecutive contests ... Ben Hansbrough
did not commit a turnover for the second straight game spanning 78 minutes ... It was
the sixth contest this season that he did not commit a turnover in a game ... Luke Harangody recorded his 59th career double-double ... Tim Abromaitis matched his career
high with eight rebounds ... Cincinnati's 32.3 shooting percentage was the lowest by
an Irish opponent this season ... The rebounding margin (+19) for the Bearcats was the
largest against Notre Dame this season.

Syracuse 84, Notre Dame 71 January 18, 2010 Purcell Pavilion at the Joyce Center - Notre Dame, Ind.

Syracuse	FG-A	3-FG-A	FT-A	REB	PF	TP	Α	TO	BK	ST	MIN
Rick Jackson	2-4	0-0	2-2	2-2-4	0	6	2	3	3	0	25
Wesley Johnson	8-15	2-4	4-6	1-7-8	4	22	3	0	0	1	40
Arinzé Ónuaku	4-7	0-0	5-9	3-4-7	3	13	1	2	1	1	33
Andy Rautins	5-9	5-9	6-6	1-3-4	3	21	2	5	0	1	38
Brańdon Triche	2-8	1-4	3-3	0-1-1	2	8	4	1	1	1	27
Scoop Jardine	2-4	0-0	2-2	1-2-3	0	6	6	1	0	0	15
Kris Joseph	3-6	0-0	2-3	3-2-5	2	8	1	0	0	1	22
Team '				2-4-6							
TOTALS	26-53	8-17	24-31	13-25-38	14	84	19	11	5	5	200
FG%: 1st Half 14-2	26, .538	3; 2nd ⊢	lalf 12	-27, .444;	Gan	ne .49	1; 3	3-PT	%: 1	st ⊢	lalf 7-11,
.636; 2nd Half 1-6	, .167;	Ġame .₄	471; F	T%: 1st Ha	alf 4-	6, .66	57; 2	2nd I	Half	20-	25, .800;
Game .774; Deadl	ball: 2.										

Notre Dame	FG-A	3-FG-A	FT-A	REB	PF	TP	Α	ТО	BK	ST	MIN
Tyrone Nash	0-3	0-0	1-2	1-1-2	4	1	0	1	0	1	19
Tim Abromaitis	10-17	5-11	1-2	2-0-2	4	26	3	1	1	0	38
Luke Harangody	13-26	1-5	4-4	5-9-14	4	31	0	2	0	1	40
Tory Jackson '	0-7	0-3	2-2	0-1-1	1	2	15	3	0	2	40
Ben Hansbrough	2-7	2-7	3-3	0-1-1	4	9	2	2	0	0	31
Jonathan Peoples	0-2	0-2	0-0	0-2-2	3	0	0	1	0	0	13
Carleton Scott	1-5	0-2	0-0	6-3-9	3	2	2	1	0	0	19
Team				2 2 4							

TOTALS 26-67 8-30 11-13 16-19-35 23 71 22 11 1 4 200 FG%: 1st Half 13-34, .382; 2nd Half 13-33, .394; Game .388; 3-PT%: 1st Half 5-15, .333; 2nd Half 3-15, .200; Game .267; FT%: 1st Half 1-2, .500; 2nd Half 10-11, .909; Game .846; Deadball: 2.

SCORE BY PERIODS Styracuse 39 45
Notre Dame 32 39
OFFICIALS: Tim Higgins, Ed Hightower, Tim Clougherty
TECHNICALS: Syracuse - None. Notre Dame - None
ATTENDANCE: 9,149

ATTENDANCE: 9,149
Notes: Luke Hariangody notched his fourth 30-plus point performance and 13th of his career his with his 31-point performance ... He also registered his 60th career double-double and ninth of the season ... Tim Abromaitis topped the 20-point mark for the fourth time with his 26 points (personal best in a BIG EAST game) ... Syracuse improved to 23-18 in the 41 meetings between the two teams ... Tory Jackson's 15 assists were a career high and marked the most-ever by an Irish player in a BIG EAST game ... Jackson has dished off 10-plus career assists in seven career outings ... Notre Dame has dished off 20-plus assists in eight contests this season.

#### Game 20

Notre Dame 87, DePaul 77 January 23, 2010 Purcell Pavilion at the Joyce Center - Notre Dame, Ind.

DePaul	FG-A	3-FG-A	FT-A	REB	PF	TP	Α	TO	BK	ST	MIN	
Devin Hill	6-11	1-3	2-4	3-5-8	5	15	1	0	4	0	38	
Krys Faber	1-5	0-0	2-2	2-2-4	4	4	1	1	0	0	18	
Jeremiah Kelly	0-6	0-4	0-0	2-0-2	0	0	4	1	0	1	40	
Éric Wallace '	3-6	0-1	0-1	1-2-3	3	6	0	0	1	0	19	
Will Walker	15-30	4-13	1-1	0-5-5	1	35	4	1	0	1	40	
Mike Stovall	5-9	4-4	0-0	0-3-3	4	14	4	0	0	0	25	
Nate Rogers	1-1	1-1	0-0	1-3-4	3	3	0	1	0	0	12	
Tony Freeland	0-0	0-0	0-0	0-1-1	2	0	0	0	0	0	3	
Jimmy Drew	0-0	0-0	0-0	0-0-0	1	0	0	0	0	0	1	
Kene Obi	0-0	0-0	0-0	0-2-2	2	0	0	1	0	0	4	
Team				1-2-3								
TOTALS	31-68	10-26	5-8	10-25-35	25	77	14	5	5	2	200	

FG%: 1st Half 12-33, 364; 2nd Half 19-35, 543; Game .456; 3-PT%: 1st Half 5-1, .273; 2nd Half 7-15, .467; Game .385; FT%: 1st Half 0-1, .000; 2nd Half 5-7, .714; Game .625; Deadball: 1.

Notre Dame	FG-A	3-FG-A	FT-A	REB	PF	TP	Α	то	BK	ST	MIN
Tyrone Nash	4-6	0-0	5-7	4-6-10	2	13	2	0	0	0	34
Tim Abromaitis	9-16	5-9	7-8	0-6-6	0	30	3	0	0	1	33
Luke Harangody	8-20	0-2	8-11	3-8-11	3	24	2	1	2	0	38
Tory Jackson '	1-4	0-1	3-4	1-1-2	3	5	7	0	0	0	37
Beń Hansbrough	4-9	2-4	5-7	3-7-10	1	15	7	1	0	0	34
Jonathan Peoples	0-2	0-1	0-0	0-0-0	2	0	1	0	0	1	14
loev Brooks	0-0	0-0	0-0	0-1-1	0	0	0	0	0	0	2
Carleton Scott	0-2	0-1	0-0	1-0-1	0	0	0	0	0	0	8
Team				1-0-1							
TOTALS	26.50	7-19	28-27	12-20-42	11	27	22	2	2	2	200

 IOIALS
 26-59
 7-18
 28-37 13-29-42
 11
 87
 22
 2
 2
 2
 200

 FG%: 1st Half 14-31, .452; 2nd Half 12-28, .429; Game. .441; 3-PT%: 1st Half 4-11, .364; 2nd Half 3-7, .429; Game .389; FT%: 1st Half 5-10, .500; 2nd Half 23-27, .852; Game..757; Deadball: 4.

 SCORE BY PERIODS
 1
 2
 F
 F

DePaul 27 50
Notre Dame 37 50
OFFICIALS: Mike Kitts, Wally Rutecki, Bill McCarthy
TECHNICALS: DePaul - None. Notre Dame - None

TECHNICALS: DePaul - None. Notre Dame - None
ATTENDANCE: 9,149
Notes: Notre Dame and DePaul met for the 100th time ... Notre Dame now leads the
all-time series 56-44 and has won five straight over the Blue Demons ... Luke Harangody
registered his 61st career double-double and 10th of the season ... It also marked the 61st
time in his career with 20-plus points ... Harangody moved into second on Notre Dame's
all-time career rebounding list with 1,147 ... Ben Hansbrough's 10 rebounds was a new
career high and the double-double was the second of his career ... Tyrone Nash notched
his first career double-double .. Tim Abromaitis topped the 30-point mark for the second
time this season and his 30 points marked a BIG EAST career-high ... Abromaitis won the
Wendell Smith Award which is given annually to the game's most outstanding player ...
Notre Dame finished the first half with no turnovers, the first time in the Mike Brey era
that the Irish did not have a turnover in the first half ... The two turnovers were the fewest
ever under Brey ... Notre Dame's three players with double-doubles were the most since
the Irish had four with double-doubles on Feb. 9, 2002 in a 116-111 quadruple overtime
win against at Georgetown.

### Game 21

Villanova 90, Notre Dame 72 January 27, 2010 Wachovia Center - Philadelphia, Pa.

NI 4 B	FC 4	0.50	FT 4	DED	DE	TD		т0	DI/	CT	
Notre Dame	FG-A	3-FG-A	FI-A	REB	PF	11	A_	TO	BK	<u> 51</u>	MIN
Tyrone Nash	4-5	0-0	4-7	2-4-6	4	12	2	1	0	0	23
Tim Abromaitis	3-13	2-8	8-10	2-3-5	3	16	2	0	0	0	37
Luke Harangody	8-14	0-2	5-9	3-6-9	2	21	1	4	1	1	37
Tory Jackson '	2-6	2-4	0-2	0-0-0	3	6	7	3	0	2	38
Beń Hansbrough	2-3	1-2	2-2	0-1-1	5	7	2	3	0	1	19
Jonathan Peoples	3-7	2-5	0-0	1-2-3	2	8	2	3	2	0	25
Joey Brooks	1-2	0-0	0-0	0-0-0	0	2	1	0	0	1	7
Carleton Scott	0-1	0-1	0-0	1-1-2	3	0	1	0	3	1	11
Jack Cooley	0-0	0-0	0-0	0-0-0	0	0	0	0	0	0	3
Team '				5-2-7							
TOTALS	22 51	7 22	10 20	1/10/22	22	72	10	1/	6	6	200

IUIALS 23-51 7-22 19-30 14-19-33 22 72 18 14 6 6 200 FG%: 1st Half 13-30, 433; 2nd Half 10-21, 476; Game .451; 3-PT%: 1st Half 2-11, .182; 2nd Half 5-11, .455; Game .318; FT%: 1st Half 12-19, .632; 2nd Half 7-11, .636; Game .633; Deadball: 4.

Villanova	FG-A	3-FG-A	FT-A	REB	PF	TP	Α	TO	BK	ST	MIN
Antonio Pena	5-8	0-0	4-6	2-8-10	2	14	3	1	0	0	32
Scottie Reynolds	6-13	1-4	4-4	1-0-1	3	17	1	1	0	3	23
Corey Fisher	5-7	2-3	5-5	1-1-2	2	17	6	3	0	1	27
Reggie Redding	3-4	1-2	2-3	2-2-4	3	9	3	0	0	3	20
Corey Stokes	3-8	2-6	1-2	1-3-4	2	9	2	1	1	0	27
Maalik Wayns	2-6	1-1	5-6	0-1-1	3	10	4	3	0	0	21
Mouphtaoú Yarou	1-1	0-0	0-0	0-1-1	1	2	1	1	0	0	9
Mouphtaoú Yarou Domic Cheek	1-3	1-2	1-2	2-1-3	0	4	0	0	0	0	10
Maurice Sutton	0-1	0-0	0-0	0-0-0	0	0	0	0	0	0	3
Taylor King	3-9	2-6	0-0	2-2-4	3	8	0	1	1	0	22
Isaiah Armwwod	0-0	0-0	0-0	0-0-0	4	0	0	0	0	0	6
Team				5-2-7							

TOTALS 29-60 10-24 22-28 16-21-37 23 90 20 11 2 7 20 FG%: 1st Half 14-31, .452; 2nd Half 15-29, .517; Game .483; 3-PT%: 1st Half 6-15, .400; 2nd Half 4-9, .444; Game .417; FT%: 1st Half 7-11, .636; 2nd Half 15-17, .882; Game .786; Deadball: 25 CORF RY PEPIDE:

SCORE BY PERIODS Notre Dame 40 32
Villanova 41 49
OFFICIALS: John Cahill, Earl Walton, Brian O'Connell
TECHNICALS: Notre Dame - None. Villanova - None
ATTENDANCE: 17,619

Notes: Notre Dame fell to 1-3 against ranked opponents as the Irish faced their fourth top-10 team of the season ... The Irish are now 2-11 in their last 13 BIG EAST regular-season road games ... Notre Dame is 14-18 all-time against Villanova ... Luke Harangody topped the 20-point mark for the 62nd time in his career ... Tyrone Nash reached double figures for the ninth time this season ... Tim Abromaitis extended his double-figure scoring streak to six games.

#### Game 22

Rutgers 74, Notre Dame 73 January 30, 2010 Louis Brown Athletic Center - Piscataway, N.J.

Notre Dame	FG-A	3-FG-A	FT-A	REB	PF	TP	Α	TO	BK	ST	MIN
Tyrone Nash	3-5	0-0	0-0	0-1-1	4	6	2	1	0	3	26
Tim Abromaitis	6-13	3-7	2-2	3-7-10	4	17	2	1	0	0	39
Luke Harangody	8-26	1-5	2-2	1-6-7	0	19	2	1	1	0	39
Tory Jackson '	5-8	1-2	0-1	1-5-6	5	11	3	2	0	1	39
Beń Hansbrough	6-12	3-4	3-3	1-4-5	3	18	5	2	0	4	37
Jonathan Peoples	0-3	0-1	2-2	1-0-1	4	2	1	0	0	0	16
Joey Brooks	0-1	0-0	0-0	0-0-0	0	0	0	0	0	1	3
Carleton Scott	0-0	0-0	0-0	0-0-0	0	0	0	0	0	0	1
Team				3-4-7							

TOTALS

26-68

8-19

9-10

10-27-37

20

73

15

7

1

9

200

FG%: 1st Half 14-32, .438; 2nd Half 14-36, .389; Game .412; 3-PT%: 1st Half 2-7, .286; 2nd Half 6-12, .500; Game .421; FT%: 1st Half 5-5, 1.000; 2nd Half 4-5, .800; Game .900; Deadball: 0.

Rutgers	FG-A	3-FG-A	FT-A	REB	PF	TP	Α	TO	BK	ST	MIN	
Dane Miller	4-15	1-5	3-5	5-5-10	1	12	2	5	0	1	35	
Jonathan Mitchell	5-14	2-5	0-0	4-3-7	1	12	0	0	0	1	34	
Hamady Ndiaye	3-6	0-0	4-5	1-4-5	3	10	0	1	6	0	38	
Mike Rósario '	8-15	4-8	4-4	2-5-7	2	24	1	2	0	0	33	
James Beatty	3-6	1-2	3-6	1-8-9	1	10	5	2	0	3	33	
Austin Johnson	0-0	0-0	0-0	0-2-2	3	0	0	1	1	0	8	
Patrick Jackson	0-1	0-1	0-0	0-2-2	0	0	0	1	1	0	5	
Mike Coburn	1-3	0-1	4-6	0-1-1	0	6	2	0	0	0	14	
Team				2-1-3								
TOTALC	24 (0	0.33	10 26	15 21 46	44	7.4	10	10	0	_	200	

TOTALS 24-60 8-22 18-26 15-31-46 11 74 10 12 8 5 200 FG%: 1st Half 12-33, .364; 2nd Half 12-27, .444; Game .400; 3-PT%: 1st Half 6-16, .375; 2nd Half 2-6, .333; Game .364; FT%: 1st Half 3-5, .600; 2nd Half 15-21, .714; Game .692; Deadball: 2. SCORE BY PERIODS 1 2 F

Notre Dame 38 Rutgers 33 41
OFFICIALS: Bob Donato, John Gaffney, Gary Prager
TECHNICALS: Notre Dame - None. Rutgers - None

Notes: Tim Abromaitis recorded his first career double-double with 17 points and a career-high 10 rebounds ... Luke Harangody extended his double-figure scoring streak to 27 straight games ... Notre Dame's nine steals were the second most this season and most in a BIG EAST game ... Notre Dame has dished off 10-plus assists in all 22 games ... The loss snapped a five-game win streak for the Irish against Rutgers.



Game 23

Notre Dame 83, Cincinnati 65
February 4, 2010
Purcell Pavilion at the Joyce Center - Notre Dame, Ind.

Cincinnati	FG-A	3-FG-A	FT-A	REB	PF	TP	Α	TO	BK	ST	MIN
Rashad Bishop	4-9	0-2	0-0	3-3-6	3	8	2	1	1	0	28
Ibrahima Thomas	1-4	1-2	2-4	1-3-4	4	5	0	0	0	0	19
Yancy Gates	4-8	0-0	2-3	1-5-6	4	10	2	4	0	0	26
Cashmere Wright	1-9	0-6	2-2	0-1-1	3	4	1	0	0	3	24
Deonta Vaughn	2-8	2-8	5-5	0-2-2	2	11	6	2	1	1	29
Dion Dixon	0-1	0-1	0-0	0-2-2	0	0	0	0	0	0	1
Larry Davis	4-8	4-8	0-0	0-1-1	0	12	0	0	0	0	20
Darnell Wilks	1-2	0-1	0-0	0-0-0	1	2	0	2	0	0	10
Lance Stephenson	2-4	0-0	4-4	1-5-6	2	8	1	0	1	0	21
Steve Toyloy	2-2	0-0	0-0	1-1-2	0	4	1	0	0	1	12
Jaguon Parker	0-0	0-0	1-2	1-0-1	2	1	1	1	0	0	10
Team				0-1-1							
TOTALS	21-55	7-28	16-20	8-24-32	21	65	14	10	3	5	200
FG%: 1st Half 9-28	3 321	2nd Ha	alf 12-2	7 444 (	lame	383	) · 3-	PT%	· 1st	Ha	If 3-11

гч»: 1st Half 9-28, .321; 2nd Half 12-27, .444; Game .382; 3-РТ»: 1st Half 3-11, .273; 2nd Half 4-17, .235; Game .250; FT»: 1st Half 6-9, .667; 2nd Half 10-11, .909; Game .800; Deadball: 3.

Notre Dame	FG-A	3-FG-A	FT-A	REB	PF	TP	Α	TO	BK	ST	MIN
Tyrone Nash	1-2	0-0	2-5	2-4-6	4	4	1	2	0	0	26
Tim Abromaitis	6-10	3-4	7-7	0-3-3	5	22	4	0	0	1	30
Luke Harangody	15-25	0-2	7-8	6-8-14	1	37	2	0	0	0	38
Tory Jackson '	0-6	0-3	1-2	0-3-3	2	1	8	3	0	0	38
Ben Hansbrough	4-10	3-9	1-2	2-6-8	3	12	9	2	0	2	39
Jonathan Peoples	1-4	0-0	0-0	0-1-1	0	2	1	1	0	0	13
Joey Brooks	1-1	1-1	0-0	0-0-0	0	3	0	0	0	0	1
Carleton Scott	1-3	0-1	0-0	1-1-2	2	2	0	0	1	0	14
Jack Cooley	0-0	0-0	0-0	0-0-0	0	0	0	0	0	0	1
Team				3-1-4				1			
TOTALC	20 (1	7 20	10 24	14 27 41	17	02	25	0	1	2	200

Team 3.1.4 1

TOTALS 29-61 7-20 18-24 14-27-41 17 83 25 9 1 3 200

FG%: 1st Half 14-33 , 424; 2nd Half 15-28 , .536; Game .475; 3-PT%: 1st Half 3-10, .300; 2nd Half 4-10 , .400; Game .350; FT%: 1st Half 9-11 , .818; 2nd Half 9-13 , .692; Game .750; Deadball: 0.

SCORE BY PERIODS 1 2 F

Cincinnati 27 38 65

Notre Dame 40 43 83

OFFICIALS: Ed Corbett, Tim Clougherty, Wally Rutecki
TECHNICALS: Notre Dame - None. Cincinnati - None

ATTENDANCE: 8,530

Notes: Notre Dame improved to 6-3 all-time against Cincinnati and 3-0 against the Bearcats at Purcell Pavilion ... The Irish's 25 assists were the most ever in a BIG EAST game by a Notre Dame squad ... It also marked the 11th time this season with 20-plus points for the Irish ... Luke Harangody moved into second place all-time on the BIG EAST career rebounding list with 639 and stands fourth with 1,292 points ... His 37 points marked a season high ... Harangody recorded 30-plus points for the 14th time during his career and recorded his 62nd career double-double ... He also topped the 20-point mark for the 63rd time ... Harangody extended his double-figure scoring streak to 28 games ... Ben Hansbrough scored in double figures for the 15th time ... Tim Abromaitis hit the 20-point mark for the sixth time and registered double figures for the 21st time ... Abromaitis registered a career-high four assists.

### 2009-10 Notre Dame Men's Basketball Notre Dame Combined Team Statistics (as of Feb 04, 2010) All games

RECORD:	OVERALL	HOME	AWAY	NEUTRAL
ALL GAMES	16-7	14-2	1-4	1-1
CONFERENCE	5-5	4-1	1-4	0-0
NON-CONFERENCE	11-2	10-1	0-0	1-1

					Total		3-Poir	nt	F-Thro	W	Rebounds		Rebounds									
##	Player	gp-gs	min	avg	fg-fga	fg%	3fg-fga	3fg%	ft-fta	ft%	off	def	tot	avg	pf	dq	a	to	blk	stl	pts	avg
44	HARANGODY, Luke	23-23	814	35.4	216-437	.494	21-73	.288	117-152	.770	57	171	228	9.9	52	0	40	47	18	13	570	24.8
21	ABROMAITIS, Tim	23-15	674	29.3	128-242	.529	65-134	.485	68-78	.872	24	83	107	4.7	53	1	37	29	6	12	389	16.9
23	HANSBROUGH, Ben	23-23	767	33.3	82-172	.477	43-96	.448	63-88	.716	18	65	83	3.6	52	2	119	34	2	24	270	11.7
03	JACKSON, Tory	23-23	822	35.7	60-165	.364	21-65	.323	35-57	.614	12	53	65	2.8	41	1	133	37	3	25	176	7.7
01	NASH, Tyrone	23-23	554	24.1	65-115	.565	0-0	.000	44-75	.587	55	67	122	5.3	65	1	32	29	9	14	174	7.6
20	PEOPLES, Jonathan	23-8	461	20.0	38-91	.418	18-43	.419	12-18	.667	18	32	50	2.2	29	0	40	28	5	17	106	4.6
34	SCOTT, Carleton	22-0	303	13.8	29-65	.446	5-23	.217	7-9	.778	30	47	77	3.5	29	0	20	14	21	8	70	3.2
32	BROOKS, Joey	17-0	71	4.2	14-30	.467	4-7	.571	8-12	.667	5	4	9	0.5	9	0	4	4	0	8	40	2.4
33	BROGHAMMER, Mike	11-0	58	5.3	9-19	.474	1-4	.250	3-7	.429	7	6	13	1.2	8	0	2	3	1	2	22	2.0
45	COOLEY, Jack	13-0	49	3.8	4-14	.286	0-0	.000	3-8	.375	14	7	21	1.6	5	0	1	3	3	1	11	0.8
05	KOPKO, Tom	8-0	13	1.6	3-6	.500	2-4	.500	0-0	.000	0	0	0	0.0	2	0	0	1	0	0	8	1.0
41	ANDREE, Tim	7-0	14	2.0	2-5	.400	0-0	.000	0-0	.000	2	1	3	0.4	0	0	1	3	0	1	4	0.6
	Team										40	41	81					4				
	Total	23	4600		650-1361	.478	180-449	.401	360-504	.714	282	577	859	37.3	345	5	429	236	68	125	1840	80.0
	Opponents	23	4600		605-1391	.435	170-467	.364	269-361	.745	263	515	778	33.8	418	11	322	247	76	133	1649	71.7

TEAM STATISTICS	ND	OPP	Da	te	0
SCORING	1840	1649	11.	-14-09	N
Points per game	80.0	71.7		-16-09	S
Scoring margin	+8.3	-	11-	-19-09	L(
FIELD GOALS-ATT	650-1361	605-1391		-22-09	LI
Field goal pct	.478	.435	^ 11-	-24-09	K
3 POINT FG-ATT	180-449	170-467	^ 11-	-27-09	VS
3-point FG pct	.401	.364	^ 11-	-28-09	VS
3-pt FG made per game	7.8	7.4	12-	-1-09	ID
FREE THROWS-ATT	360-504	269-361	12-	-6-09	U
Free throw pct	.714	.745	12-	-9-09	ΙU
F-Throws made per game	15.7	11.7	12-	-12-09	L(
REBOUNDS	859	778	12-	-19-09	U
Rebounds per game	37.3	33.8	12-	-22-09	В
Rebounding margin	+3.5	-	* 12-	-30-09	Ы
ASSISTS	429	322	* 1-2	2-10	at
Assists per game	18.7	14.0	* 1-5	5-10	at
TURNOVERS	236	247	* 1-9	9-10	W
Turnovers per game	10.3	10.7	* 1-1	6-10	at
Turnover margin	+0.5	-	* 1-1	8-10	S'
Assist/turnover ratio	1.8	1.3	* 1-2	23-10	D
STEALS	125	133	* 1-2	27-10	at
Steals per game	5.4	5.8	* 1-3	30-10	at
BLOCKS	68	76	* 2-4	I-10	С
Blocks per game	3.0	3.3			
ATTENDANCE	133236	64274	* = Co	onference	gan
Home games-Avg/Game	16-8327	5-11532		nicago Inv	
Neutral site-Avg/Game	-	2-3308		-	

	Date	Opponent		Score	Att.
	11-14-09	NORTH FLORIDA	W	86-65	8048
	11-16-09	ST. FRANCIS (PA)	W	95-72	7512
	11-19-09	LONG BEACH STATE	W	82-62	7876
٨	11-22-09	LIBERTY	W	91-72	7682
٨	11-24-09	KENNESAW STATE	W	80-62	7015
٨	11-27-09	vs Northwestern	L	58-72	3308
٨	11-28-09	vs St. Louis	W	64-52	3308
	12-1-09	IDAHO STATE	W	80-70	8033
	12-6-09	UCF	W	90-72	8004
	12-9-09	IUPUI	W	93-70	7605
	12-12-09	LOYOLA MARYMOUNT	L	85-87	8574
	12-19-09	UCLA	W	84-73	9149
	12-22-09	BUCKNELL	W	101-69	8612
*	12-30-09	PROVIDENCE	W	93-78	9149
*	1-2-10	at Connecticut	L	70-82	16294
*	1-5-10	at USF	W	74-73	5107
*	1-9-10	WEST VIRGINIA	W	70-68	9149
*	1-16-10	at Cincinnati	L	58-60	11589
*	1-18-10	SYRACUSE	L	71-84	9149
*	1-23-10	DEPAUL	W	87-77	9149
*	1-27-10	at Villanova	L	72-90	17619
*	1-30-10	at Rutgers	L	73-74	7049
*	2-4-10	CINCINNATI	W	83-65	8530

me

itional Challenge

Score by Periods
Notre Dame 1st 2nd Totals 902 938 1840 Opponents 724 925 1649

# 2009-10 Notre Dame Men's Basketball Notre Dame Season Box Score (as of Feb 04, 2010) All games

RI	ECORD:			٥٧	ERALL			HOM	ΙE		A	WA	Υ			NE	UTR	AL		_		
Αl	L GAMES				16-7			14-2	2			1-4					1-1			_		
C	ONFERENCE				5-5			4-1				1-4					0-0					
N	ON-CONFERENCE	Ε			11-2			10-1	1			0-0					1-1					
					Total		3-Poir	nt	F-Thro	W		Rebou	ınds									
##	Player	gp-gs	min	avg	fg-fga	fg%	3fg-fga	3fg%	ft-fta	ft%	off	def	tot	avg	pf	dq	a	to	blk	stl	pts	avg
44	HARANGODY, Luke	23-23	814	35.4	216-437	.494	21-73	.288	117-152	.770	57	171	228	9.9	52	0	40	47	18	13	570	24.8
21	ABROMAITIS, Tim	23-15	674	29.3	128-242	.529	65-134	.485	68-78	.872	24	83	107	4.7	53	1	37	29	6	12	389	16.9
23	HANSBROUGH, Ben	23-23	767	33.3	82-172	.477	43-96	.448	63-88	.716	18	65	83	3.6	52	2	119	34	2	24	270	11.7
03	JACKSON, Tory	23-23	822	35.7	60-165	.364	21-65	.323	35-57	.614	12	53	65	2.8	41	1	133	37	3	25	176	7.7
01	NASH, Tyrone	23-23	554	24.1	65-115	.565	0-0	.000	44-75	.587	55	67	122	5.3	65	1	32	29	9	14	174	7.6
20	PEOPLES, Jonathan	23-8	461	20.0	38-91	.418	18-43	.419	12-18	.667	18	32	50	2.2	29	0	40	28	5	17	106	4.6
34	SCOTT, Carleton	22-0	303	13.8	29-65	.446	5-23	.217	7-9	.778	30	47	77	3.5	29	0	20	14	21	8	70	3.2
32	BROOKS, Joey	17-0	71	4.2	14-30	.467	4-7	.571	8-12	.667	5	4	9	0.5	9	0	4	4	0	8	40	2.4
33	BROGHAMMER, Mike	11-0	58	5.3	9-19	.474	1-4	.250	3-7	.429	7	6	13	1.2	8	0	2	3	1	2	22	2.0
45	COOLEY, Jack	13-0	49	3.8	4-14	.286	0-0	.000	3-8	.375	14	7	21	1.6	5	0	1	3	3	1	11	0.8
05	KOPKO, Tom	8-0	13	1.6	3-6	.500	2-4	.500	0-0	.000	0	0	0	0.0	2	0	0	1	0	0	8	1.0
41	ANDREE, Tim	7-0	14	2.0	2-5	.400	0-0	.000	0-0	.000	2	1	3	0.4	0	0	1	3	0	1	4	0.6
	Team										40	41	81					4				
	Total	23	4600	_	650-1361	.478	180-449	.401	360-504	.714	282	577	859	37.3	345	5	429	236	68	125	1840	80.0
	Opponents	23	4600		605-1391	.435	170-467	.364	269-361	.745	263	515	778	33.8	418	11	322	247	76	133	1649	71.7

Score by Periods	1st	2nd	Totals
Notre Dame	902	938	1840
Opponents	724	925	1649

# 2009-10 Notre Dame Men's Basketball Notre Dame Season Box Score (as of Feb 04, 2010) Conference games

RE	ECORD:			οv	ERALL	•		НОМ	E		Δ	WA	Υ			NE	UTR	AL				
ΑL	L GAMES				5-5			4-1				1-4					0-0					
C	ONFERENCE				5-5			4-1				1-4					0-0					
NO	ON-CONFERENCE	E			0-0			0-0				0-0					0-0					
					Total		3-Poi	nt	F-Thro	W		Rebou	nds									
##	Player	gp-gs	min	avg	fg-fga	fg%	3fg-fga	3fg%	ft-fta	ft%	off	def	tot	avg	pf	dq	a	to	blk	stl	pts	avg
44	HARANGODY, Luke	10-10	382	38.2	99-217	.456	11-35	.314	47-67	.701	30	69	99	9.9	24	0	10	20	6	5	256	25.6
21	ABROMAITIS, Tim	10-10	344	34.4	58-119	.487	30-65	.462	38-46	.826	13	44	57	5.7	25	1	21	14	2	6	184	18.4
23	HANSBROUGH, Ben	10-10	351	35.1	31-77	.403	16-43	.372	24-36	.667	9	39	48	4.8	30	2	55	16	1	10	102	10.2
01	NASH, Tyrone	10-10	250	25.0	29-52	.558	0-0	.000	21-34	.618	28	26	54	5.4	32	1	13	9	2	7	79	7.9
03	JACKSON, Tory	10-10	388	38.8	24-72	.333	6-26	.231	16-24	.667	2	23	25	2.5	26	1	68	19	0	10	70	7.0
20	PEOPLES, Jonathan	10-0	161	16.1	11-35	.314	8-18	.444	8-10	.800	7	10	17	1.7	16	0	10	9	3	5	38	3.8
34	SCOTT, Carleton	9-0	93	10.3	5-20	.250	2-10	.200	0-1	.000	11	12	23	2.6	13	0	6	2	8	2	12	1.3
32	BROOKS, Joey	7-0	25	3.6	4-7	.571	2-2	1.000	0-0	.000	0	3	3	0.4	2	0	2	0	0	2	10	1.4
45	COOLEY, Jack	3-0	5	1.7	0-0	.000	0-0	.000	0-0	.000	0	0	0	0.0	0	0	0	0	0	0	0	0.0
33	BROGHAMMER, Mike	1-0	1	1.0	0-0	.000	0-0	.000	0-0	.000	0	0	0	0.0	0	0	0	0	0	0	0	0.0
	Team										25	17	42					2				
	Total	10	2000		261-599	.436	75-199	.377	154-218	.706	125	243	368	36.8	168	5	185	91	22	47	751	75.1
	Opponents	10	2000		267-620	.431	75-226	.332	142-188	.755	138	252	390	39.0	180	1	143	97	49	48	751	75.1

Score by Periods	1st	2nd	Totals
Notre Dame	379	372	751
Opponents	316	435	751

### 2009-10 Notre Dame Men's Basketball Notre Dame Season Schedule/Results & Leaders (as of Feb 04, 2010) All games

RECORD:	OVERALL	HOME	AWAY	NEUTRAL
ALL GAMES	16-7	14-2	1-4	1-1
CONFERENCE	5-5	4-1	1-4	0-0
NON-CONFERENCE	11-2	10-1	0-0	1-1

Date	Opponent		Score		Att.	High Points	High Rebounds
11-14-09	NORTH FLORIDA	W	86-65		8048	(19)HANSBROUGH, Ben	(7)HARANGODY, Luke
						(19)HARANGODY, Luke	
11-16-09	ST. FRANCIS (PA)	W	95-72		7512	(27)HARANGODY, Luke	(9)HARANGODY, Luke
11-19-09	LONG BEACH STATE	W	82-62		7876	(29)HARANGODY, Luke	(12)HARANGODY, Luke
11-22-09	^LIBERTY	W	91-72		7682	(32)HARANGODY, Luke	(9)HARANGODY, Luke
11-24-09	^KENNESAW STATE	W	80-62		7015	(29)HARANGODY, Luke	(15)HARANGODY, Luke
11-27-09	^vs Northwestern		58-72	L	3308	(21)HARANGODY, Luke	(9)HARANGODY, Luke
11-28-09	^vs St. Louis	W	64-52		3308	(18)HARANGODY, Luke	(10)Nash, Tyrone
12-1-09	IDAHO STATE	W	80-70		8033	(27)HARANGODY, Luke	(12)HARANGODY, Luke
12-6-09	UCF	W	90-72		8004	(31)ABROMAITIS, Tim	(7)SCOTT, Carleton
							(7)HARANGODY, Luke
12-9-09	IUPUI	W	93-70		7605	(22)HANSBROUGH, Ben	(11)HARANGODY, Luke
12-12-09	LOYOLA MARYMOUNT		85-87	L	8574	(24)HARANGODY, Luke	(11)HARANGODY, Luke
12-19-09	UCLA	W	84-73		9149	(23)HARANGODY, Luke	(8)NASH, Tyrone
12-22-09	BUCKNELL	W	101-69		8612	(20)HARANGODY, Luke	(11)HARANGODY, Luke
12-30-09	*PROVIDENCE	W	93-78		9149	(23)PEOPLES, Jonathan	(13)HARANGODY, Luke
1-2-10	*at Connecticut		70-82	L	16294	(31)HARANGODY, Luke	(9)HARANGODY, Luke
1-5-10	*at USF	W	74-73		5107	(36)HARANGODY, Luke	(7)NASH, Tyrone
1-9-10	*WEST VIRGINIA	W	70-68		9149	(24)HARANGODY, Luke	(9)HANSBROUGH, Ben
1-16-10	*at Cincinnati		58-60	L	11589	(16)ABROMAITIS, Tim	(11)HARANGODY, Luke
1-18-10	*SYRACUSE		71-84	L	9149	(31)HARANGODY, Luke	(14)HARANGODY, Luke
1-23-10	*DEPAUL	W	87-77		9149	(30)ABROMAITIS, Tim	(11)HARANGODY, Luke
1-27-10	*at Villanova		72-90	L	17619	(21)HARANGODY, Luke	(9)HARANGODY, Luke
1-30-10	*at Rutgers		73-74	L	7049	(19)HARANGODY, Luke	(10)ABROMAITIS, Tim
2-4-10	*CINCINNATI	W	83-65		8530	(37)HARANGODY, Luke	(14)HARANGODY, Luke

<sup>\* =</sup> Conference game
^ = Chicago Invitational Challenge

Attendance Summary	Games	Attend	Avg/Game
Home	16	133236	8327
Away	5	57658	11532
Neutral	2	6616	3308
Total	23	197510	8587

### 2009-10 Notre Dame Men's Basketball Notre Dame Extended Season Box Score (as of Feb 04, 2010) All games

RECORD:		OV	/ERA	LL		HOME	•		AWA	Υ			NEU	TRA	L										
ALL GAMES			16-7			14-2			1-4				1	-1											
CONFERENCE			5-5			4-1			1-4				(	)-0											
NON-CONFERENCE			11-2			10-1			0-0	)			1	-1											
				Total		3-Poin	t	F-Thro	V		Rebo	unds													
## Player	gp-gs	min	avg	fg-fga	fg%	3fg-fga	3fg%	ft-fta	ft%	off	def	tot	avg	pf	dq	a	a/g	to	to/g	a/to	blk	blk/g	stl stl/g	pts	avg
44 HARANGODY, Luke	23-23	814	35.4	216-437	.494	21-73	.288	117-152	.770	57	171	228	9.9	52	0	40	1.74	47	2.04	0.85	18	0.78	13 0.57	570	24.8
21 ABROMAITIS, Tim	23-15	674	29.3	128-242	.529	65-134	.485	68-78	.872	24	83	107	4.7	53	1	37	1.61	29	1.26	1.28	6	0.26	12 0.52	389	16.9
23 HANSBROUGH, Ben	23-23	767	33.3	82-172	.477	43-96	.448	63-88	.716	18	65	83	3.6	52	2	119	5.17	34	1.48	3.50	2	0.09	24 1.04	270	11.7
03 JACKSON, Tory	23-23	822	35.7	60-165	.364	21-65	.323	35-57	.614	12	53	65	2.8	41	1	133	5.78	37	1.61	3.59	3	0.13	25 1.09	176	7.7
01 NASH, Tyrone	23-23	554	24.1	65-115	.565	0-0	.000	44-75	.587	55	67	122	5.3	65	1	32	1.39	29	1.26	1.10	9	0.39	14 0.61	174	7.6
20 PEOPLES, Jonathan	23-8	461	20.0	38-91	.418	18-43	.419	12-18	.667	18	32	50	2.2	29	0	40	1.74	28	1.22	1.43	5	0.22	17 0.74	106	4.6
34 SCOTT, Carleton	22-0	303	13.8	29-65	.446	5-23	.217	7-9	.778	30	47	77	3.5	29	0	20	0.91	14	0.64	1.43	21	0.95	8 0.36	70	3.2
32 BROOKS, Joey	17-0	71	4.2	14-30	.467	4-7	.571	8-12	.667	5	4	9	0.5	9	0	4	0.24	4	0.24	1.00	0	0.00	8 0.47	40	2.4
33 BROGHAMMER, Mike	11-0	58	5.3	9-19	.474	1-4	.250	3-7	.429	7	6	13	1.2	8	0	2	0.18	3	0.27	0.67	1	0.09	2 0.18	22	2.0
45 COOLEY, Jack	13-0	49	3.8	4-14	.286	0-0	.000	3-8	.375	14	7	21	1.6	5	0	1	0.08	3	0.23	0.33	3	0.23	1 0.08	11	0.8
05 KOPKO, Tom	8-0	13	1.6	3-6	.500	2-4	.500	0-0	.000	0	0	0	0.0	2	0	0	0.00	1	0.13	0.00	0	0.00	0 0.00	8	1.0
41 ANDREE, Tim	7-0	14	2.0	2-5	.400	0-0	.000	0-0	.000	2	1	3	0.4	0	0	1	0.14	3	0.43	0.33	0	0.00	1 0.14	4	0.6
Total	23	4600		650-1361	.478	180-449	.401	360-504	.714	282	577	859	37.3	345	5	429	18.65	236	10.26	1.82	68	2.96	125 5.43	1840	80.0
Opponents	23	4600		605-1391	.435	170-467	.364	269-361	.745	263	515	778	33.8	418	11	322	14.00	247	10.74	1.30	76	3.30	133 5.78	1649	71.7

Score by Periods	1st	2nd	Totals
Notre Dame	902	938	1840
Opponents	724	925	1649

# 2009-10 Notre Dame Men's Basketball Notre Dame Overall Team Statistics (as of Feb 04, 2010) All games

TEAM STATISTICS	ND	OPP
SCORING	1840	1649
Points per game	80.0	71.7
Scoring margin	+8.3	-
FIELD GOALS-ATT	650-1361	605-1391
Field goal pct	.478	.435
3 POINT FG-ATT	180-449	170-467
3-point FG pct	.401	.364
3-pt FG made per game	7.8	7.4
FREE THROWS-ATT	360-504	269-361
Free throw pct	.714	.745
F-Throws made per game	15.7	11.7
REBOUNDS	859	778
Rebounds per game	37.3	33.8
Rebounding margin	+3.5	-
ASSISTS	429	322
Assists per game	18.7	14.0
TURNOVERS	236	247
Turnovers per game	10.3	10.7
Turnover margin	+0.5	-
Assist/turnover ratio	1.8	1.3
STEALS	125	133
Steals per game	5.4	5.8
BLOCKS	68	76
Blocks per game	3.0	3.3
WINNING STREAK	1	-
Home win streak	2	-
ATTENDANCE	133236	64274
Home games-Avg/Game	16-8327	5-11532
Neutral site-Avg/Game	-	2-3308

Score by Periods	1st	2nd	Totals
Notre Dame	902	938	1840
Opponents	724	925	1649

### 2009-10 Notre Dame Men's Basketball Notre Dame Team Game-by-Game Comparison (as of Feb 04, 2010) All games

Opponent	1st	2nd	Score	Mar	Total FG	FG Pct	3-Pointers	3FG Pct	Free Throws	FT Pct	Rebo	unds	Assist	T/Over	Block	Steal	Fouls
NORTH FLORIDA	47/16	39/49	86-65	+21	28-50/27-55	.560/.491	14-25/7-15	.560/.467	16-19/4-5	.842/.800	29/22	+7	21/16	11/12	4/1	7/6	8/14
ST. FRANCIS (PA)	45/38	50/34	95-72	+23	34-61/26-54	.557/.481	12-23/13-19	.522/.684	15-22/7-10	.682/.700	40/21	+19	20/16	13/16	4/1	8/7	13/24
LONG BEACH STATE	37/35	45/27	82-62	+20	33-57/26-63	.579/.413	6-15/4-15	.400/.267	10-14/6-11	.714/.545	32/33	(1)	19/13	16/17	1/0	8/9	11/15
LIBERTY	47/39	44/33	91-72	+19	31-65/25-51	.477/.490	6-16/7-18	.375/.389	23-33/15-20	.697/.750	38/32	+6	15/12	10/19	1/3	14/4	19/22
KENNESAW STATE	33/24	47/38	80-62	+18	27-59/24-67	.458/.358	6-17/9-28	.353/.321	20-33/5-8	.606/.625	53/31	+22	19/13	12/7	3/1	2/6	12/22
Northwestern	27/30	31/42	58-72	(14)	20-63/24-56	.317/.429	7-31/10-25	.226/.400	11-15/14-16	.733/.875	43/36	+7	15/17	7/5	3/6	3/6	19/16
St. Louis	27/24	37/28	64-52	+12	22-44/21-62	.500/.339	3-9/3-17	.333/.176	17-25/7-9	.680/.778	37/33	+4	14/8	15/10	6/1	5/8	12/18
IDAHO STATE	40/37	40/33	80-70	+10	32-58/26-51	.552/.510	6-14/6-13	.429/.462	10-16/12-15	.625/.800	31/23	+8	14/16	7/11	1/2	5/3	14/13
UCF	41/41	49/31	90-72	+18	32-58/29-57	.552/.509	5-17/5-13	.294/.385	21-25/9-14	.840/.643	32/28	+4	19/13	9/13	3/1	7/7	14/22
IUPUI	45/22	48/48	93-70	+23	34-63/24-61	.540/.393	10-23/7-18	.435/.389	15-23/15-17	.652/.882	41/32	+9	22/10	10/12	10/1	6/7	14/20
LOYOLA MARYMOUNT	45/44	40/43	85-87	(2)	29-64/33-64	.453/.516	10-22/6-16	.455/.375	17-24/15-20	.708/.750	33/40	(7)	20/17	6/8	1/5	3/1	14/19
UCLA	40/36	44/37	84-73	+11	30-59/28-57	.508/.491	9-17/9-18	.529/.500	15-19/8-12	.789/.667	36/27	+9	18/16	12/11	0/3	7/11	11/17
BUCKNELL	49/22	52/47	101-69	+32	37-61/25-73	.607/.342	11-21/9-26	.524/.346	16-18/10-16	.889/.625	46/30	+16	28/12	17/9	9/2	3/10	16/16
PROVIDENCE	53/32	40/46	93-78	+15	31-65/31-76	.477/.408	11-22/7-26	.500/.269	20-33/9-13	.606/.692	48/41	+7	21/9	13/11	4/6	5/5	13/23
Connecticut	32/34	38/48	70-82	(12)	28-70/30-60	.400/.500	8-22/3-12	.364/.250	6-8/19-23	.750/.826	35/42	(7)	17/22	12/13	1/11	8/6	20/13
USF	33/33	41/40	74-73	+1	25-61/27-51	.410/.529	7-16/5-13	.438/.385	17-20/14-17	.850/.824	34/30	+4	14/9	9/11	2/8	3/6	14/14
WEST VIRGINIA	45/25	25/43	70-68	+2	23-43/27-72	.535/.375	7-13/12-37	.538/.324	17-24/2-4	.708/.500	32/39	(7)	21/19	9/5	2/1	2/5	13/19
Cincinnati	32/25	26/35	58-60	(2)	22-54/21-65	.407/.323	5-17/5-21	.294/.238	9-19/13-18	.474/.722	31/50	(19)	10/7	5/8	2/0	5/2	15/17
SYRACUSE	32/39	39/45	71-84	(13)	26-67/26-53	.388/.491	8-30/8-17	.267/.471	11-13/24-31	.846/.774	35/38	(3)	22/19	11/11	1/5	4/5	23/14
DEPAUL	37/27	50/50	87-77	+10	26-59/31-68	.441/.456	7-18/10-26	.389/.385	28-37/5-8	.757/.625	42/35	+7	22/14	2/5	2/5	2/2	11/25
Villanova	40/41	32/49	72-90	(18)	23-51/29-60	.451/.483	7-22/10-24	.318/.417	19-30/22-28	.633/.786	33/37	(4)	18/20	14/11	6/2	6/7	22/23
Rutgers	35/33	38/41	73-74	(1)	28-68/24-60	.412/.400	8-19/8-22	.421/.364	9-10/18-26	.900/.692	37/46	(9)	15/10	7/12	1/8	9/5	20/11
CINCINNATI	40/27	43/38	83-65	+18	29-61/21-55	.475/.382	7-20/7-28	.350/.250	18-24/16-20	.750/.800	41/32	+9	25/14	9/10	1/3	3/5	17/21

Note: Game totals are displayed in the format TEAM/OPPONENT for each category

# 2009-10 Notre Dame Men's Basketball Notre Dame Points-Rebounds-Assists (as of Feb 04, 2010) All games

				01	03	05	20	21	23	32
Opponent	Date	Score		NASH,TYRON	JACKSON,TO	KOPKO,TOM	PEOPLES,JO	ABROMAITIS	HANSBROUGH	BROOKS,JOE
NORTH FLORIDA	11-14-09	86-65	W	4-3-1	9-2-7	0-0-0	11-3-3	13-4-0	19-2-4	2-0-0
ST. FRANCIS (PA)	11-16-09	95-72	W	11-3-0	9-7-9	DNP	4-1-0	17-5-2	18-4-7	2-0-0
LONG BEACH STATE	11-19-09	82-62	W	6-3-2	13-4-4	DNP	10-4-3	11-4-1	11-3-7	0-0-0
LIBERTY	11-22-09	91-72	W	12-2-1	9-4-4	2-0-0	8-1-3	12-2-2	6-2-2	4-4-0
KENNESAW STATE	11-24-09	80-62	W	3-4-3	8-5-5	0-0-0	8-3-1	14-2-0	5-2-4	1-1-0
vs Northwestern	11-27-09	58-72	L	2-5-1	11-2-4	0-0-0	0-2-3	13-5-1	4-4-5	0-0-0
vs St. Louis	11-28-09	64-52	W	6-10-1	7-2-2	DNP	5-6-2	12-4-0	14-3-5	DNP
IDAHO STATE	12-1-09	80-70	W	7-4-1	8-1-3	0-0-0	0-0-4	9-4-0	14-3-3	4-0-0
UCF	12-6-09	90-72	W	7-5-1	4-2-9	0-0-0	0-1-1	31-4-2	11-1-4	0-0-0
IUPUI	12-9-09	93-70	W	8-5-1	5-2-4	3-0-0	6-6-3	18-2-3	22-3-5	5-1-0
LOYOLA MARYMOUNT	12-12-09	85-87	L	13-9-3	7-1-5	DNP	0-0-0	23-5-1	14-3-9	DNP
UCLA	12-19-09	84-73	W	11-8-2	10-6-7	DNP	9-3-1	17-5-2	14-3-4	DNP
BUCKNELL	12-22-09	101-69	W	5-7-2	6-2-2	3-0-0	7-3-6	15-4-2	16-2-5	12-0-2
PROVIDENCE	12-30-09	93-78	W	8-8-0	11-2-7	DNP	23-6-2	22-7-1	10-8-10	DNP
at Connecticut	1-2-10	70-82	L	11-8-2	6-3-8	DNP	0-1-1	8-4-1	14-3-2	0-1-1
at USF	1-5-10	74-73	W	11-7-2	11-3-3	DNP	0-1-1	10-4-3	3-2-3	DNP
WEST VIRGINIA	1-9-10	70-68	W	13-6-1	5-2-7	DNP	0-1-1	17-8-2	6-9-10	5-0-0
at Cincinnati	1-16-10	58-60	L	0-0-1	12-3-3	DNP	3-1-0	16-8-0	8-1-5	0-1-0
SYRACUSE	1-18-10	71-84	L	1-2-0	2-1-15	DNP	0-2-0	26-2-3	9-1-2	DNP
DEPAUL	1-23-10	87-77	W	13-10-2	5-2-7	DNP	0-0-1	30-6-3	15-10-7	0-1-0
at Villanova	1-27-10	72-90	L	12-6-2	6-0-7	DNP	8-3-2	16-5-2	7-1-2	2-0-1
at Rutgers	1-30-10	73-74	L	6-1-2	11-6-3	DNP	2-1-1	17-10-2	18-5-5	0-0-0
CINCINNATI	2-4-10	83-65	W	4-6-1	1-3-8	DNP	2-1-1	22-3-4	12-8-9	3-0-0
				33	34	41	44	45		

				33	34	41	44	45
Opponent	Date	Score		BROGHAMME	SCOTT,CARL	ANDREE,TIM	HARANGODY,	COOLEY,JAC
NORTH FLORIDA	11-14-09	86-65	W	5-2-0	4-1-1	0-0-0	19-7-4	0-2-1
ST. FRANCIS (PA)	11-16-09	95-72	W	2-0-0	5-4-0	DNP	27-9-2	0-1-0
LONG BEACH STATE	11-19-09	82-62	W	0-0-0	2-0-0	DNP	29-12-2	0-0-0
LIBERTY	11-22-09	91-72	W	0-3-0	4-6-2	0-0-0	32-9-1	2-3-0
KENNESAW STATE	11-24-09	80-62	W	1-1-0	7-11-2	2-2-0	29-15-4	2-4-0
vs Northwestern	11-27-09	58-72	L	0-0-0	7-8-1	DNP	21-9-0	0-1-0
vs St. Louis	11-28-09	64-52	W	DNP	2-2-1	DNP	18-9-3	DNP
IDAHO STATE	12-1-09	80-70	W	3-3-1	8-2-1	0-0-0	27-12-1	0-0-0
UCF	12-6-09	90-72	W	2-1-0	6-7-1	0-0-0	29-7-1	0-0-0
IUPUI	12-9-09	93-70	W	4-0-1	4-4-1	0-1-0	16-11-4	2-2-0
LOYOLA MARYMOUNT	12-12-09	85-87	L	DNP	4-1-0	DNP	24-11-2	DNP
UCLA	12-19-09	84-73	W	DNP	0-3-1	DNP	23-7-1	DNP
BUCKNELL	12-22-09	101-69	W	5-3-0	5-5-3	2-0-1	20-11-5	5-8-0
PROVIDENCE	12-30-09	93-78	W	DNP	0-0-0	DNP	19-13-1	DNP
at Connecticut	1-2-10	70-82	L	0-0-0	0-1-2	DNP	31-9-0	0-0-0
at USF	1-5-10	74-73	W	DNP	3-5-1	DNP	36-6-1	DNP
WEST VIRGINIA	1-9-10	70-68	W	DNP	DNP	DNP	24-5-0	DNP
at Cincinnati	1-16-10	58-60	L	DNP	5-3-0	DNP	14-11-1	DNP
SYRACUSE	1-18-10	71-84	L	DNP	2-9-2	DNP	31-14-0	DNP
DEPAUL	1-23-10	87-77	W	DNP	0-1-0	DNP	24-11-2	DNP
at Villanova	1-27-10	72-90	L	DNP	0-2-1	DNP	21-9-1	0-0-0
at Rutgers	1-30-10	73-74	L	DNP	0-0-0	DNP	19-7-2	DNP
CINCINNATI	2-4-10	83-65	W	DNP	2-2-0	DNP	37-14-2	0-0-0

# 2009-10 Notre Dame Men's Basketball Notre Dame Team High/Low Analysis (as of Feb 04, 2010) All games

### **Notre Dame - TEAM GAME HIGHS**

95 ST. FRANCIS (PA) (11-16-09) 93 PROVIDENCE (12-30-09) 93 PROVIDENCE (12-30-09) 94 LIBERTY (11-22-09) 95 LIBERTY (11-22-09) 96 LIBERTY (11-22-09) 97 LIBERTY (11-22-09) 98 LIBERTY (11-22-09) 99 LIBERTY (11-22-09) 90 LIBERTY (11-22-09) 91 LIBERTY (11-22-09) 91 LIBERTY (11-22-09) 92 ST. FRANCIS (PA) (11-16-09) 93 AST. FRANCIS (PA) (11-16-09) 94 AST. FRANCIS (PA) (11-16-09) 95 AST. FRANCIS (PA) (11-16-09) 96 AST. FRANCIS (PA) (11-14-09) 97 STELD GOAL SMADE 14 NORTH FLORIDA (11-14-09) 97 STELD GOALS MADE 12 ST. FRANCIS (PA) (11-16-09) 98 SYRACUSE (1-18-10) 98 SYRACUSE (1-18-10) 98 SYRACUSE (1-18-10) 99 LIBERTY (11-22-09) 90 AST. FRANCIS (12-30-09) 91 AST. FRANCIS (12-30-09) 91 AST. FRANCIS (11-24-09) 91 AST. FRANCIS (11-24-09) 91 AST. FRANCIS (11-24-09) 92 AST. FRANCIS (11-24-09) 93 AST. FRANCIS (11-24-09) 94 AST. FRANCIS (11-24-09) 95 AST. FRANCIS (11-24-09) 95 AST. FRANCIS (11-24-09) 96 AST. FRANCIS (11-24-09) 97 AST. FRANCIS (11-24-09) 98 AST. FRANCIS (11-24-09) 99 AST. FRANCIS (11-24-09) 100 AST. FRANCIS (11-24-09) 101 AST. FRANCIS (11-24-09) 102 AST. FRANCIS (11-24-09) 103 AST. FRANCIS (11-24-09) 104 AST. FRANCIS (11-24-09) 105 AST. FRANCIS (11-24-09) 106 AST. FRANCIS (11-24-09) 107 AST. FRANCIS (11-24-09) 108 AST. FRANCIS (11-24-09) 109 AST. FRANCIS (11-24-09) 109 AST. FRANCIS (11-24-09) 100 AST	POINTS	101		BUCKNELL (12-22-09)
93 PROVIDENCE (12-30-09) 93 IUPUI (12-9-09) 91 LIBERTY (11-22-09) 92 JUPUI (12-9-09) 93 BUCKNELL (12-22-09) 94 Connecticut (1-2-10) 95 at Connecticut (1-2-10) 96 at Connecticut (1-2-10) 97 at Connecticut (1-2-10) 98 at Rutgers (1-30-10) 98 LOKANELL (1-2-209) 99 LOKANELL (1-2-209) 90 LONG BEACH STATE (11-19-09) 90 ST. FRANCIS (PA) (11-16-09) 91 PT FIELD GOALS MADE 14 NORTH FLORIDA (11-14-09) 91 ST. FRANCIS (PA) (11-16-09) 91 ST. FRANCIS (PA) (PA) (PA) (PA) (PA) (PA) (PA) (PA)		95		
93		93		, , ,
STEELD GOALS MADE   37   BUCKNELL (12-22-09)				· · ·
FIELD GOALS MADE  34 IUPUI (12-9-09)  34 ST. FRANCIS (PA) (11-16-09)  FIELD GOAL ATTEMPTS  70 at Connecticut (1-2-10)  81 at Rutgers (1-30-10)  FIELD GOAL PERCENTAGE  607 (37-61) BUCKNELL (12-22-09)  3 PT FIELD GOALS MADE  14 NORTH FLORIDA (11-14-09)  3 PT FIELD GOALS MADE  12 ST. FRANCIS (PA) (11-16-09)  3 PT FG ATTEMPTS  31 vs Northwestern (11-27-09)  3 PT FG PERCENTAGE  50 (14-25) NORTH FLORIDA (11-14-09)  3 PT FG PERCENTAGE  50 (14-25) NORTH FLORIDA (11-14-09)  578 (7-13) WEST VIRGINIA (1-9-10)  FREE THROWS MADE  23 LIBERTY (11-22-09)  FREE THROW ATTEMPTS  33 PROVIDENCE (12-30-09)  33 KENNESAW STATE (11-24-09)  FREE THROW PERCENTAGE  900 (9-10) at Rutgers (1-30-10)  889 (16-18) BUCKNELL (12-22-09)  FREBOUNDS  53 KENNESAW STATE (11-24-09)  ASSISTS  28 BUCKNELL (12-22-09)  ASSISTS  29 at Rutgers (1-30-10)  STEALS  14 LIBERTY (11-22-09)  FUNDOVERS  10 BUCKNELL (12-22-09)  TURNOVERS  11 BUCKNELL (12-22-09)  TURNOVERS  12 SYRACUSE (1-18-10)		91		,
34   IUPUI (12-9-09)	FIELD GOALS MADE	37		,
FIELD GOAL ATTEMPTS 70 at Connecticut (1-2-10) 68 at Rutgers (1-30-10) FIELD GOAL PERCENTAGE .607 (37-61) BUCKNELL (12-22-09) .579 (33-57) LONG BEACH STATE (11-19-09) 3 PT FIELD GOALS MADE 14 NORTH FLORIDA (11-14-09) 3 PT FIELD GOALS MADE 12 ST. FRANCIS (PA) (11-16-09) 3 PT FG ATTEMPTS 31 vs Northwestern (11-27-09) 3 PT FG PERCENTAGE .560 (14-25) NORTH FLORIDA (11-14-09) 538 (7-13) WEST VIRGINIA (1-14-09) FREE THROWS MADE 28 DEPAUL (1-23-10) 23 LIBERTY (11-22-09) FREE THROW ATTEMPTS 37 DEPAUL (1-23-10) 23 LIBERTY (11-22-09) FREE THROW PERCENTAGE .900 (9-10) at Rutgers (1-30-10) .889 (16-18) BUCKNELL (12-22-09) REBOUNDS 53 KENNESAW STATE (11-24-09) ASSISTS 28 BUCKNELL (12-22-09) BLOCKED SHOTS 10 IUPUI (12-9-09) BLOCKED SHOTS 10 IUPUI (12-9-09)  BLOCKED SHOTS 17 BUCKNELL (12-22-09) TURNOVERS 17 BUCKNELL (12-22-09) FOULS 23 SYRACUSE (1-18-10) FROULS 17 BUCKNELL (11-22-09) FOULS 57RACUSE (11-18-10) FREE (11-19-09) FOULS 57RACUSE (11-18-10) FREE (11-19-09) FOULS 57RACUSE (11-18-10) FOULS 57RACUSE (1-18-10) FOULS 57RACUSE (1-18-10) FOULS 57RACUSE (1-18-10) FOULS 57RACUSE (1-18-10) FOULS 57RACUSE (11-18-10) FOULS 57RACUSE (1-18-10)		34		,
FIELD GOAL PERCENTAGE		34		ST. FRANCIS (PA) (11-16-09)
FIELD GOAL PERCENTAGE	FIELD GOAL ATTEMPTS	70		at Connecticut (1-2-10)
FIELD GOAL PERCENTAGE		68		at Rutgers (1-30-10)
S79   (33-57)   LONG BEACH STATE (11-19-09)     3 PT FIELD GOALS MADE	FIELD GOAL PERCENTAGE	.607	(37-61)	• ,
3 PT FIELD GOALS MADE 12 ST. FRANCIS (PA) (11-14-09) 3 PT FG ATTEMPTS 31 vs Northwestern (11-27-09) 3 PT FG PERCENTAGE 560 (14-25) NORTH FLORIDA (11-14-09) 538 (7-13) WEST VIRGINIA (1-9-10) FREE THROWS MADE 28 DEPAUL (1-23-10) 538 (7-13) WEST VIRGINIA (1-9-10) FREE THROW ATTEMPTS 37 DEPAUL (1-23-10) 39 PROVIDENCE (12-30-09) 30 SYRACUSE (11-24-09) FREE THROW PERCENTAGE 30 LIBERTY (11-22-09) FREE THROW PERCENTAGE 30 (9-10) at Rutgers (1-30-10) 889 (16-18) BUCKNELL (12-22-09) FREBOUNDS 48 PROVIDENCE (12-30-09) ASSISTS 48 PROVIDENCE (12-30-09) ASSISTS 50 CINCINNATI (2-4-10) STEALS 14 LIBERTY (11-22-09) BLOCKED SHOTS 10 IUPUI (12-9-09) BLOCKED SHOTS 11 BUCKNELL (12-22-09) TURNOVERS 17 BUCKNELL (12-22-09) FOULS 50 SYRACUSE (1-18-10)		.579		LONG BEACH STATE (11-19-09)
3 PT FG ATTEMPTS 30 SYRACUSE (1-18-10) 3 PT FG PERCENTAGE 560 (14-25) NORTH FLORIDA (11-14-09) 538 (7-13) WEST VIRGINIA (19-10) FREE THROWS MADE 28 DEPAUL (1-23-10) 23 LIBERTY (11-22-09) FREE THROW ATTEMPTS 37 DEPAUL (1-23-10) 38 PROVIDENCE (12-30-09) 39 KENNESAW STATE (11-24-09) FREE THROW PERCENTAGE 900 (9-10) at Rutgers (1-30-10) 889 (16-18) BUCKNELL (12-22-09) REBOUNDS 53 KENNESAW STATE (11-24-09) ASSISTS 28 BUCKNELL (12-22-09) ASSISTS 28 BUCKNELL (12-22-09) STEALS 14 LIBERTY (11-22-09) STEALS 14 LIBERTY (11-22-09) BLOCKED SHOTS 10 IUPUI (12-9-09) BUCKNELL (12-22-09) TURNOVERS 17 BUCKNELL (12-22-09) TURNOVERS 16 LONG BEACH STATE (11-19-09) FOULS 57 SYRACUSE (1-18-10)	3 PT FIELD GOALS MADE	14	,	NORTH FLORIDA (11-14-09)
30 SYRACUSE (1-18-10) 3 PT FG PERCENTAGE .560 (14-25) NORTH FLORIDA (11-14-09) .538 (7-13) WEST VIRGINIA (1-9-10) FREE THROWS MADE 28 DEPAUL (1-23-10) FREE THROW ATTEMPTS 37 DEPAUL (1-23-10) 33 PROVIDENCE (12-30-09) 34 KENNESAW STATE (11-24-09) FREE THROW PERCENTAGE .900 (9-10) at Rutgers (1-30-10) .889 (16-18) BUCKNELL (12-22-09)  REBOUNDS 53 KENNESAW STATE (11-24-09) ASSISTS 28 BUCKNELL (12-22-09) ASSISTS 28 BUCKNELL (12-22-09) STEALS 14 LIBERTY (11-22-09) BLOCKED SHOTS 10 IUPUI (12-9-09) BLOCKED SHOTS 10 IUPUI (12-9-09) TURNOVERS 17 BUCKNELL (12-22-09) TURNOVERS 17 BUCKNELL (12-22-09) FOULS 23 SYRACUSE (1-18-10)		12		ST. FRANCIS (PA) (11-16-09)
3 PT FG PERCENTAGE	3 PT FG ATTEMPTS	31		vs Northwestern (11-27-09)
3 PT FG PERCENTAGE		30		SYRACUSE (1-18-10)
FREE THROWS MADE 28 DEPAUL (1-23-10) 23 LIBERTY (11-22-09) FREE THROW ATTEMPTS 37 DEPAUL (1-23-10) 33 PROVIDENCE (12-30-09) 33 KENNESAW STATE (11-24-09) 33 LIBERTY (11-22-09) FREE THROW PERCENTAGE 900 (9-10) at Rutgers (1-30-10) 889 (16-18) BUCKNELL (12-22-09) REBOUNDS 53 KENNESAW STATE (11-24-09)  REBOUNDS 48 PROVIDENCE (12-30-09) ASSISTS 28 BUCKNELL (12-22-09) 25 CINCINNATI (2-4-10) STEALS 14 LIBERTY (11-22-09) BLOCKED SHOTS 10 IUPUI (12-9-09)  BLOCKED SHOTS 10 IUPUI (12-9-09) TURNOVERS 17 BUCKNELL (12-22-09) TURNOVERS 17 BUCKNELL (12-22-09) FOULS 23 SYRACUSE (1-18-10)	3 PT FG PERCENTAGE	.560	(14-25)	
FREE THROWS MADE 28 DEPAUL (1-23-10) 23 LIBERTY (11-22-09) FREE THROW ATTEMPTS 37 DEPAUL (1-23-10) 33 PROVIDENCE (12-30-09) 33 KENNESAW STATE (11-24-09) 33 LIBERTY (11-22-09) FREE THROW PERCENTAGE 900 (9-10) at Rutgers (1-30-10) 889 (16-18) BUCKNELL (12-22-09) REBOUNDS 53 KENNESAW STATE (11-24-09)  REBOUNDS 48 PROVIDENCE (12-30-09) ASSISTS 28 BUCKNELL (12-22-09) 25 CINCINNATI (2-4-10) STEALS 14 LIBERTY (11-22-09) BLOCKED SHOTS 10 IUPUI (12-9-09)  BLOCKED SHOTS 10 IUPUI (12-9-09) TURNOVERS 17 BUCKNELL (12-22-09) TURNOVERS 17 BUCKNELL (12-22-09) FOULS 23 SYRACUSE (1-18-10)		.538	(7-13)	WEST VIRGINIA (1-9-10)
FREE THROW ATTEMPTS 37 DEPAUL (1-23-10) 33 PROVIDENCE (12-30-09) 33 KENNESAW STATE (11-24-09) 33 LIBERTY (11-22-09) FREE THROW PERCENTAGE .900 (9-10) at Rutgers (1-30-10) .889 (16-18) BUCKNELL (12-22-09) REBOUNDS 53 KENNESAW STATE (11-24-09) 48 PROVIDENCE (12-30-09) ASSISTS 28 BUCKNELL (12-22-09) CINCINNATI (2-4-10) STEALS 14 LIBERTY (11-22-09) 9 at Rutgers (1-30-10) BLOCKED SHOTS 10 IUPUI (12-9-09) TURNOVERS 17 BUCKNELL (12-22-09) TURNOVERS 17 BUCKNELL (12-22-09) FOULS 23 SYRACUSE (1-18-10)	FREE THROWS MADE	28	,	DEPAUL (1-23-10)
33 PROVIDENCE (12-30-09) 33 KENNESAW STATE (11-24-09)  FREE THROW PERCENTAGE .900 (9-10) at Rutgers (1-30-10) .889 (16-18) BUCKNELL (12-22-09)  REBOUNDS 53 KENNESAW STATE (11-24-09)  ASSISTS 28 BUCKNELL (12-22-09)  STEALS 14 LIBERTY (11-22-09)  BLOCKED SHOTS 10 IUPUI (12-9-09)  TURNOVERS 17 BUCKNELL (12-22-09)  TURNOVERS 17 BUCKNELL (12-22-09)  FOULS 23 SYRACUSE (1-18-10)		23		LIBERTY (11-22-09)
33 KENNESAW STATE (11-24-09) 33 LIBERTY (11-22-09) FREE THROW PERCENTAGE .900 (9-10) at Rutgers (1-30-10) .889 (16-18) BUCKNELL (12-22-09) REBOUNDS 53 KENNESAW STATE (11-24-09) ASSISTS 28 BUCKNELL (12-22-09) .25 CINCINNATI (2-4-10) STEALS 14 LIBERTY (11-22-09) .9 at Rutgers (1-30-10) BLOCKED SHOTS 10 IUPUI (12-9-09) TURNOVERS 17 BUCKNELL (12-22-09) TURNOVERS 17 BUCKNELL (12-22-09) FOULS 23 SYRACUSE (1-18-10)	FREE THROW ATTEMPTS	37		DEPAUL (1-23-10)
33		33		PROVIDENCE (12-30-09)
FREE THROW PERCENTAGE       .900       (9-10)       at Rutgers (1-30-10)         .889       (16-18)       BUCKNELL (12-22-09)         REBOUNDS       53       KENNESAW STATE (11-24-09)         48       PROVIDENCE (12-30-09)         ASSISTS       28       BUCKNELL (12-22-09)         25       CINCINNATI (2-4-10)         STEALS       14       LIBERTY (11-22-09)         9       at Rutgers (1-30-10)         BLOCKED SHOTS       10       IUPUI (12-9-09)         0       BUCKNELL (12-22-09)         TURNOVERS       17       BUCKNELL (12-22-09)         TOULS       23       SYRACUSE (1-18-10)		33		KENNESAW STATE (11-24-09)
REBOUNDS       53       KENNESAW STATE (11-24-09)         ASSISTS       48       PROVIDENCE (12-30-09)         ASSISTS       28       BUCKNELL (12-22-09)         25       CINCINNATI (2-4-10)         STEALS       14       LIBERTY (11-22-09)         9       at Rutgers (1-30-10)         BLOCKED SHOTS       10       IUPUI (12-9-09)         TURNOVERS       17       BUCKNELL (12-22-09)         TURNOVERS       16       LONG BEACH STATE (11-19-09)         FOULS       23       SYRACUSE (1-18-10)		33		LIBERTY (11-22-09)
REBOUNDS       53       KENNESAW STATE (11-24-09)         48       PROVIDENCE (12-30-09)         ASSISTS       28       BUCKNELL (12-22-09)         25       CINCINNATI (2-4-10)         STEALS       14       LIBERTY (11-22-09)         9       at Rutgers (1-30-10)         BLOCKED SHOTS       10       IUPUI (12-9-09)         9       BUCKNELL (12-22-09)         TURNOVERS       17       BUCKNELL (12-22-09)         FOULS       23       SYRACUSE (1-18-10)	FREE THROW PERCENTAGE	.900	(9-10)	
48 PROVIDENCE (12-30-09)  ASSISTS 28 BUCKNELL (12-22-09)  25 CINCINNATI (2-4-10)  STEALS 14 LIBERTY (11-22-09)  9 at Rutgers (1-30-10)  BLOCKED SHOTS 10 IUPUI (12-9-09)  9 BUCKNELL (12-22-09)  TURNOVERS 17 BUCKNELL (12-22-09)  16 LONG BEACH STATE (11-19-09)  FOULS 23 SYRACUSE (1-18-10)		.889	(16-18)	BUCKNELL (12-22-09)
ASSISTS  28  BUCKNELL (12-22-09)  25  CINCINNATI (2-4-10)  STEALS  14  LIBERTY (11-22-09)  9  at Rutgers (1-30-10)  BLOCKED SHOTS  10  IUPUI (12-9-09)  9  BUCKNELL (12-22-09)  TURNOVERS  17  BUCKNELL (12-22-09)  LONG BEACH STATE (11-19-09)  FOULS  23  SYRACUSE (1-18-10)	REBOUNDS	53		KENNESAW STATE (11-24-09)
25 CINCINNATI (2-4-10)  STEALS 14 LIBERTY (11-22-09) 9 at Rutgers (1-30-10)  BLOCKED SHOTS 10 IUPUI (12-9-09) 9 BUCKNELL (12-22-09)  TURNOVERS 17 BUCKNELL (12-22-09) 16 LONG BEACH STATE (11-19-09)  FOULS 23 SYRACUSE (1-18-10)		48		PROVIDENCE (12-30-09)
STEALS       14       LIBERTY (11-22-09)         9       at Rutgers (1-30-10)         BLOCKED SHOTS       10       IUPUI (12-9-09)         9       BUCKNELL (12-22-09)         TURNOVERS       17       BUCKNELL (12-22-09)         16       LONG BEACH STATE (11-19-09)         FOULS       23       SYRACUSE (1-18-10)	ASSISTS			BUCKNELL (12-22-09)
9 at Rutgers (1-30-10)  BLOCKED SHOTS 10 IUPUI (12-9-09)  9 BUCKNELL (12-22-09)  TURNOVERS 17 BUCKNELL (12-22-09)  16 LONG BEACH STATE (11-19-09)  FOULS 23 SYRACUSE (1-18-10)		25		CINCINNATI (2-4-10)
BLOCKED SHOTS  10  10 IUPUI (12-9-09)  9  BUCKNELL (12-22-09)  TURNOVERS  17  BUCKNELL (12-22-09)  16  LONG BEACH STATE (11-19-09)  FOULS  23  SYRACUSE (1-18-10)	STEALS			LIBERTY (11-22-09)
9 BUCKNELL (12-22-09) TURNOVERS 17 BUCKNELL (12-22-09) 16 LONG BEACH STATE (11-19-09) FOULS 23 SYRACUSE (1-18-10)		9		at Rutgers (1-30-10)
TURNOVERS         17         BUCKNELL (12-22-09)           16         LONG BEACH STATE (11-19-09)           FOULS         23         SYRACUSE (1-18-10)	BLOCKED SHOTS	10		IUPUI (12-9-09)
16 LONG BEACH STATE (11-19-09) FOULS 23 SYRACUSE (1-18-10)		9		<b>,</b>
FOULS 23 SYRACUSE (1-18-10)	TURNOVERS			,
,				
22 at Villanova (1-27-10)	FOULS			
22 (17)		22		at Villanova (1-27-10)

# 2009-10 Notre Dame Men's Basketball Notre Dame High/Low Analysis (as of Feb 04, 2010) All games

# Opponent - GAME HIGHS

POINTS	90		at Villanova (1-27-10)
	87		LOYOLA MARYMOUNT (12-12-09)
	84		SYRACUSE (1-18-10)
	82		at Connecticut (1-2-10)
	78		PROVIDENCE (12-30-09)
FIELD GOALS MADE	33		LOYOLA MARYMOUNT (12-12-09)
	31		DEPAUL (1-23-10)
	31		PROVIDENCE (12-30-09)
FIELD GOAL ATTEMPTS	76		PROVIDENCE (12-30-09)
	73		BUCKNELL (12-22-09)
FIELD GOAL PERCENTAGE	.529	(27-51)	at USF (1-5-10)
	.516	(33-64)	LOYOLÀ MARYMOUNT (12-12-09)
3 PT FIELD GOALS MADE	13	,	ST. FRANCIS (PA) (11-16-09)
	12		WEST VIRGINIA (1-9-10)
3 PT FG ATTEMPTS	37		WEST VIRGINIA (1-9-10)
	28		CINCINNATI (2-4-10)
	28		KENNESAW STATE (11-24-09)
3 PT FG PERCENTAGE	.684	(13-19)	ST. FRANCIS (PA) (11-16-09)
	.500	(9-18)	UCLA (12-19-09)
FREE THROWS MADE	24		SYRACUSE (1-18-10)
	22		at Villanova (1-27-10)
FREE THROW ATTEMPTS	31		SYRACUSE (1-18-10)
	28		at Villanova (1-27-10)
FREE THROW PERCENTAGE	.882	(15-17)	IUPUI (12-9-09)
	.875	(14-16)	vs Northwestern (11-27-09)
REBOUNDS	50		at Cincinnati (1-16-10)
	46		at Rutgers (1-30-10)
ASSISTS	22		at Connecticut (1-2-10)
	20		at Villanova (1-27-10)
STEALS	11		UCLA (12-19-09)
	10		BUCKNELL (12-22-09)
BLOCKED SHOTS	11		at Connecticut (1-2-10)
	8		at Rutgers (1-30-10)
	8		at USF (1-5-10)
TURNOVERS	19		LIBERTY (11-22-09)
	17		LONG BEACH STATE (11-19-09)
FOULS	25		DEPAUL (1-23-10)
	24		ST. FRANCIS (PA) (11-16-09)

# 2009-10 Notre Dame Men's Basketball Notre Dame High/Low Analysis (as of Feb 04, 2010) All games

### **Notre Dame - GAME LOWS**

DOINTO	<b>50</b>		va Nanthuva atawa (44.07.00)
POINTS	58		vs Northwestern (11-27-09)
	58		at Cincinnati (1-16-10)
	64		vs St. Louis (11-28-09)
	70		at Connecticut (1-2-10)
FIELD COALC MADE	70		WEST VIRGINIA (1-9-10)
FIELD GOALS MADE	20		vs Northwestern (11-27-09)
	22		vs St. Louis (11-28-09)
FIELD COAL ATTEMPTO	22		at Cincinnati (1-16-10)
FIELD GOAL ATTEMPTS	43		WEST VIRGINIA (1-9-10)
FIELD COAL DEDOCATAGE	44	(00,00)	vs St. Louis (11-28-09)
FIELD GOAL PERCENTAGE	.317	(20-63)	vs Northwestern (11-27-09)
O DT FIELD COAL O MADE	.388	(26-67)	SYRACUSE (1-18-10)
3 PT FIELD GOALS MADE	3		vs St. Louis (11-28-09)
	5		UCF (12-6-09)
O DT EO ATTEMETO	5		at Cincinnati (1-16-10)
3 PT FG ATTEMPTS	9		vs St. Louis (11-28-09)
0 DT 50 D5D05NTA05	13	(7.04)	WEST VIRGINIA (1-9-10)
3 PT FG PERCENTAGE	.226	(7-31)	vs Northwestern (11-27-09)
	.267	(8-30)	SYRACUSE (1-18-10)
FREE THROWS MADE	6		at Connecticut (1-2-10)
	9		at Cincinnati (1-16-10)
	9		at Rutgers (1-30-10)
FREE THROW ATTEMPTS	8		at Connecticut (1-2-10)
	10	4	at Rutgers (1-30-10)
FREE THROW PERCENTAGE	.474	(9-19)	at Cincinnati (1-16-10)
	.606	(20-33)	KENNESAW STATE (11-24-09)
	.606	(20-33)	PROVIDENCE (12-30-09)
REBOUNDS	29		NORTH FLORIDA (11-14-09)
	31		IDAHO STATE (12-1-09)
	31		at Cincinnati (1-16-10)
ASSISTS	10		at Cincinnati (1-16-10)
	14		vs St. Louis (11-28-09)
	14		IDAHO STATE (12-1-09)
	14		at USF (1-5-10)
STEALS	2		KENNESAW STATE (11-24-09)
	2		WEST VIRGINIA (1-9-10)
	2		DEPAUL (1-23-10)
BLOCKED SHOTS	0		UCLA (12-19-09)
	1		LONG BEACH STATE (11-19-09)
	1		LIBERTY (11-22-09)
	1		IDAHO STATE (12-1-09)
	1		LOYOLA MARYMOUNT (12-12-09)
	1		at Connecticut (1-2-10)
	1		SYRACUSE (1-18-10)
	1		at Rutgers (1-30-10)
	1		CINCINNATI (2-4-10)
TURNOVERS	2		DEPAUL (1-23-10)
	5		at Cincinnati (1-16-10)
FOULS	8		NORTH FLORIDA (11-14-09)
	11		LONG BEACH STATE (11-19-09)
	11		UCLA (12-19-09)
	11		DEPAUL (1-23-10)

# 2009-10 Notre Dame Men's Basketball Notre Dame High/Low Analysis (as of Feb 04, 2010) All games

# Opponent - GAME LOWS

POINTS	52		vs St. Louis (11-28-09)
	60		at Cincinnati (1-16-10)
	62		LONG BEACH STATE (11-19-09)
	62		KENNESAW STATE (11-24-09)
	65		NORTH FLORIDA (11-14-09)
	65		CINCINNATI (2-4-10)
FIELD GOALS MADE	21		vs St. Louis (11-28-09)
TIEED GOTTES WITTEE	21		at Cincinnati (1-16-10)
	21		CINCINNATI (2-4-10)
FIELD GOAL ATTEMPTS	51		LIBERTY (11-22-09)
TIELD GONE MITEMITO	51		IDAHO STATE (12-1-09)
	51		at USF (1-5-10)
FIELD GOAL PERCENTAGE	.323	(21-65)	at Cincinnati (1-16-10)
TIEED CONET ENCEIVINGE	.339	(21-62)	vs St. Louis (11-28-09)
3 PT FIELD GOALS MADE	3	(21 02)	vs St. Louis (11-28-09)
OT THEED GOALG WADE	3		at Connecticut (1-2-10)
3 PT FG ATTEMPTS	12		at Connecticut (1-2-10)
31 11 3 ATTEMI 18	13		IDAHO STATE (12-1-09)
	13		UCF (12-6-09)
	13		at USF (1-5-10)
3 PT FG PERCENTAGE	.176	(3-17)	vs St. Louis (11-28-09)
OT THE ENGLISTAGE	.238	(5-21)	at Cincinnati (1-16-10)
FREE THROWS MADE	.200	(0 21)	WEST VIRGINIA (1-9-10)
TREE THROWS WINDE	4		NORTH FLORIDA (11-14-09)
FREE THROW ATTEMPTS	4		WEST VIRGINIA (1-9-10)
TREE THROW ATTENUTO	5		NORTH FLORIDA (11-14-09)
FREE THROW PERCENTAGE	.500	(2-4)	WEST VIRGINIA (1-9-10)
TREE THROW I ERGENTAGE	.545	(6-11)	LONG BEACH STATE (11-19-09)
REBOUNDS	21	(0 11)	ST. FRANCIS (PA) (11-16-09)
112331133	22		NORTH FLORIDA (11-14-09)
ASSISTS	7		at Cincinnati (1-16-10)
7.661616	8		vs St. Louis (11-28-09)
STEALS	1		LOYOLA MARYMOUNT (12-12-09)
012,120	2		at Cincinnati (1-16-10)
	2		DEPAUL (1-23-10)
BLOCKED SHOTS	0		LONG BEACH STATE (11-19-09)
DECORED CITOTO	0		at Cincinnati (1-16-10)
TURNOVERS	5		vs Northwestern (11-27-09)
101111012110	5		WEST VIRGINIA (1-9-10)
	5		DEPAUL (1-23-10)
FOULS	11		at Rutgers (1-30-10)
. 5 5 2 5	13		IDAHO STATE (12-1-09)
	13		at Connecticut (1-2-10)
	10		at John John (1 Z 10)

# 2009-10 Notre Dame Men's Basketball Notre Dame Player High/Low Analysis (as of Feb 04, 2010) All games

### **Notre Dame - INDIVIDUAL GAME HIGHS**

Points	37		HARANGODY, Luke vs Cincinnati (2-4-10)
Olito	36		HARANGODY, Luke at USF (1-5-10)
	32		HARANGODY, Luke vs Liberty (11-22-09)
	31		HARANGODY, Luke vs Syracuse (1-18-10)
	31		HARANGODY, Luke at Connecticut (1-2-10)
	31		ABROMAITIS, Tim vs UCF (12-6-09)
Field Goals Made	15		HARANGODY, Luke vs Cincinnati (2-4-10)
i leid Goals Made	14		HARANGODY, Luke at Connecticut (1-2-10)
Field Goal Att.	27		HARANGODY, Luke at Connecticut (1-2-10)
Fleid Goal Att.	26		HARANGODY, Luke at Rutgers (1-30-10)
	26		HARANGODY, Luke vs Syracuse (1-18-10)
EC Bot (min 5 made)	1.000	(E E)	
FG Pct (min 5 made)		(5-5)	NASH, Tyrone vs West Virginia (1-9-10)
2 Point EC Made	.857	(6-7)	PEOPLES, Jonathan vs Providence (12-30-09)
3-Point FG Made	5		ABROMAITIS, Tim vs DePaul (1-23-10)
	5		ABROMAITIS, Tim vs Syracuse (1-18-10)
	5		PEOPLES, Jonathan vs Providence (12-30-09)
	5		ABROMAITIS, Tim vs Providence (12-30-09)
O Delint EO Att	5		HANSBROUGH, Ben vs North Florida (11-14-09)
3-Point FG Att.	11		ABROMAITIS, Tim vs Syracuse (1-18-10)
	9		HANSBROUGH, Ben vs Cincinnati (2-4-10)
	9		ABROMAITIS, Tim vs DePaul (1-23-10)
0.51.50.51.41.50.41.	9	(5.5)	ABROMAITIS, Tim vs Northwestern (11-27-09)
3-Pt FG Pct (min 2 made)	1.000	(5-5)	PEOPLES, Jonathan vs Providence (12-30-09)
	1.000	(5-5)	HANSBROUGH, Ben vs North Florida (11-14-09)
	1.000	(3-3)	ABROMAITIS, Tim vs Long Beach State (11-19-09)
	1.000	(2-2)	HARANGODY, Luke vs Idaho State (12-1-09)
	1.000	(2-2)	HARANGODY, Luke vs Liberty (11-22-09)
Free Throws Made	10		HARANGODY, Luke vs Liberty (11-22-09)
5 TI A	9		HARANGODY, Luke vs North Florida (11-14-09)
Free Throw Att.	14		HARANGODY, Luke vs Providence (12-30-09)
	11		HARANGODY, Luke vs DePaul (1-23-10)
	11	(40.40)	HARANGODY, Luke vs St. Francis (PA) (11-16-09)
FT Pct (min 3 made)	1.000	(10-10)	HARANGODY, Luke vs Liberty (11-22-09)
	1.000	(9-9)	HARANGODY, Luke vs North Florida (11-14-09)
	1.000	(7-7)	ABROMAITIS, Tim vs Cincinnati (2-4-10)
	1.000	(7-7)	HARANGODY, Luke vs UCF (12-6-09)
	1.000	(6-6)	ABROMAITIS, Tim vs West Virginia (1-9-10)
	1.000	(6-6)	BROOKS, Joey vs Bucknell (12-22-09)
	1.000	(5-5)	ABROMAITIS, Tim vs St. Louis (11-28-09)
	1.000	(4-4)	HARANGODY, Luke vs Syracuse (1-18-10)
	1.000	(4-4)	HARANGODY, Luke vs West Virginia (1-9-10)
	1.000	(4-4)	JACKSON, Tory at USF (1-5-10)
	1.000	(4-4)	HANSBROUGH, Ben vs Bucknell (12-22-09)
	1.000	(4-4)	HARANGODY, Luke vs Bucknell (12-22-09)
	1.000	(4-4)	ABROMAITIS, Tim vs UCLA (12-19-09)
	1.000	(4-4)	HANSBROUGH, Ben vs North Florida (11-14-09)
	1.000	(3-3)	HANSBROUGH, Ben at Rutgers (1-30-10)
	1.000	(3-3)	HANSBROUGH, Ben vs Syracuse (1-18-10)
	1.000	(3-3)	HANSBROUGH, Ben vs Liberty (11-22-09)
	1.000	(3-3)	HARANGODY, Luke vs Long Beach State (11-19-09)
Rebounds	15		HARANGODY, Luke vs Kennesaw State (11-24-09)
	14		HARANGODY, Luke vs Cincinnati (2-4-10)
	14		HARANGODY, Luke vs Syracuse (1-18-10)

Assists	15	JACKSON, Tory vs Syracuse (1-18-10)
	10	HANSBROUGH, Ben vs West Virginia (1-9-10)
	10	HANSBROUGH, Ben vs Providence (12-30-09)
Steals	4	HANSBROUGH, Ben at Rutgers (1-30-10)
	3	NASH, Tyrone at Rutgers (1-30-10)
	3	HANSBROUGH, Ben vs UCLA (12-19-09)
	3	HANSBROUGH, Ben vs UCF (12-6-09)
	3	JACKSON, Tory vs Liberty (11-22-09)
	3	JACKSON, Tory vs Long Beach State (11-19-09)
	3	JACKSON, Tory vs St. Francis (PA) (11-16-09)
	3	PEOPLES, Jonathan vs St. Francis (PA) (11-16-09)
	3	NASH, Tyrone vs North Florida (11-14-09)
Blocked Shots	5	HARANGODY, Luke vs IUPUI (12-9-09)
	4	SCOTT, Carleton vs Bucknell (12-22-09)
Turnovers	5	ABROMAITIS, Tim vs Providence (12-30-09)
	5	JACKSON, Tory vs UCLA (12-19-09)
	5	PEOPLES, Jonathan vs Kennesaw State (11-24-09)
	5	HARANGODY, Luke vs Long Beach State (11-19-09)
Fouls	5	ABROMAITIS, Tim vs Cincinnati (2-4-10)
	5	JACKSON, Tory at Rutgers (1-30-10)
	5	HANSBROUGH, Ben at Villanova (1-27-10)
	5	NASH, Tyrone at Cincinnati (1-16-10)
	5	HANSBROUGH, Ben at Connecticut (1-2-10)

# 2009-10 Notre Dame Men's Basketball Notre Dame Opponent High/Low Analysis (as of Feb 04, 2010) All games

# **OPPONENT INDIVIDUAL GAME HIGHS**

Points 35 WALKER, Will vs DePaul (1-23-10)  LEE, Malcolm vs UCLA (12-19-09)  26 JONES, Dominique at USF (1-5-10)  27 Shurna, John vs Northwestern (11-27-09)  28 ROSARIO, Mike at Rutgers (1-30-10)  29 PETERSON, Jamine vs Providence (12-30-09)  20 TEEL, Vernon vs Loyola Marymount (12-12-09)  Field Goals Made 15 WALKER, Will vs DePaul (1-23-10)  11 LEE, Malcolm vs UCLA (12-19-09)  Field Goal Att. 30 WALKER, Will vs DePaul (1-23-10)  21 CURRY, Sharaud vs Providence (12-30-09)  FG Pct (min 5 made) 1.000 (5-5) OKWANDU, Charles at Connecticut (1-2-10)  3-Point FG Made 5 RAUTINS, Andy vs Syracuse (1-18-10)  3-Point FG Att. 13 WALKER, Will vs DePaul (1-23-10)  3-Point FG Att. 13 WALKER, Will vs DePaul (1-23-10)  3-Pt FG Pct (min 2 made) 1.000 (4-4) STOVALL, Mike vs DePaul (1-23-10)  3-Pt FG Pct (min 2 made) 1.000 (4-4) STOVALL, Mike vs DePaul (1-23-10)  5 WEETNEY, Devin vs St. Francis (PA) (11-16-09)
26
25
24   ROSARIO, Mike at Rutgers (1-30-10)     24   PETERSON, Jamine vs Providence (12-30-09)     24   TEEL, Vernon vs Loyola Marymount (12-12-09)     Field Goals Made
24   PETERSON, Jamine vs Providence (12-30-09)
TEEL, Vernon vs Loyola Marymount (12-12-09)         Field Goals Made       15       WALKER, Will vs DePaul (1-23-10)         11       LEE, Malcolm vs UCLA (12-19-09)         Field Goal Att.       30       WALKER, Will vs DePaul (1-23-10)         21       CURRY, Sharaud vs Providence (12-30-09)         FG Pct (min 5 made)       1.000       (5-5)       OKWANDU, Charles at Connecticut (1-2-10)         889       (8-9)       MONROE, Demetrius vs Idaho State (12-1-09)         3-Point FG Made       5       RAUTINS, Andy vs Syracuse (1-18-10)         5       ROLL, Michael vs UCLA (12-19-09)         3-Point FG Att.       13       WALKER, Will vs DePaul (1-23-10)         3-Pt FG Pct (min 2 made)       1.000       (4-4)       STOVALL, Mike vs DePaul (1-23-10)         3-Pt FG Pct (min 2 made)       1.000       (4-4)       STOVALL, Mike vs DePaul (1-23-10)         1.000       (2-2)       SWEETNEY, Devin vs St. Francis (PA) (11-16-09)
Field Goals Made       15       WALKER, Will vs DePaul (1-23-10)         11       LEE, Malcolm vs UCLA (12-19-09)         Field Goal Att.       30       WALKER, Will vs DePaul (1-23-10)         21       CURRY, Sharaud vs Providence (12-30-09)         FG Pct (min 5 made)       1.000       (5-5)       OKWANDU, Charles at Connecticut (1-2-10)         .889       (8-9)       MONROE, Demetrius vs Idaho State (12-1-09)         3-Point FG Made       5       RAUTINS, Andy vs Syracuse (1-18-10)         5       ROLL, Michael vs UCLA (12-19-09)         3-Point FG Att.       13       WALKER, Will vs DePaul (1-23-10)         3-Pt FG Pct (min 2 made)       1.000       (4-4)       STOVALL, Mike vs DePaul (1-23-10)         3-Pt FG Pct (min 2 made)       1.000       (4-4)       STOVALL, Mike vs DePaul (1-23-10)         1.000       (2-2)       SWEETNEY, Devin vs St. Francis (PA) (11-16-09)
Till   LEE, Malcolm vs UCLA (12-19-09)
Field Goal Att. 30 WALKER, Will vs DePaul (1-23-10) 21 CURRY, Sharaud vs Providence (12-30-09) FG Pct (min 5 made) 1.000 (5-5) OKWANDU, Charles at Connecticut (1-2-10) 889 (8-9) MONROE, Demetrius vs Idaho State (12-1-09) 3-Point FG Made 5 RAUTINS, Andy vs Syracuse (1-18-10) FOUL, Michael vs UCLA (12-19-09) 3-Point FG Att. 13 WALKER, Will vs DePaul (1-23-10) BUTLER, Da'Sean vs West Virginia (1-9-10) 3-Pt FG Pct (min 2 made) 1.000 (4-4) STOVALL, Mike vs DePaul (1-23-10) 1.000 (2-2) SWEETNEY, Devin vs St. Francis (PA) (11-16-09)
FG Pct (min 5 made)  1.000 (5-5) OKWANDU, Charles at Connecticut (1-2-10)  .889 (8-9) MONROE, Demetrius vs Idaho State (12-1-09)  3-Point FG Made  5 RAUTINS, Andy vs Syracuse (1-18-10)  5 ROLL, Michael vs UCLA (12-19-09)  3-Point FG Att.  13 WALKER, Will vs DePaul (1-23-10)  12 BUTLER, Da'Sean vs West Virginia (1-9-10)  3-Pt FG Pct (min 2 made)  1.000 (4-4) STOVALL, Mike vs DePaul (1-23-10)  1.000 (2-2) SWEETNEY, Devin vs St. Francis (PA) (11-16-09)
.889 (8-9) MONROE, Demetrius vs Idaho State (12-1-09)  3-Point FG Made 5 RAUTINS, Andy vs Syracuse (1-18-10)  5 ROLL, Michael vs UCLA (12-19-09)  3-Point FG Att. 13 WALKER, Will vs DePaul (1-23-10)  12 BUTLER, Da'Sean vs West Virginia (1-9-10)  3-Pt FG Pct (min 2 made) 1.000 (4-4) STOVALL, Mike vs DePaul (1-23-10)  1.000 (2-2) SWEETNEY, Devin vs St. Francis (PA) (11-16-09)
3-Point FG Made 5 RAUTINS, Andy vs Syracuse (1-18-10) 5 ROLL, Michael vs UCLA (12-19-09) 3-Point FG Att. 13 WALKER, Will vs DePaul (1-23-10) 12 BUTLER, Da'Sean vs West Virginia (1-9-10) 3-Pt FG Pct (min 2 made) 1.000 (4-4) STOVALL, Mike vs DePaul (1-23-10) 1.000 (2-2) SWEETNEY, Devin vs St. Francis (PA) (11-16-09)
5 ROLL, Michael vs UCLA (12-19-09)  3-Point FG Att. 13 WALKER, Will vs DePaul (1-23-10)  12 BUTLER, Da'Sean vs West Virginia (1-9-10)  3-Pt FG Pct (min 2 made) 1.000 (4-4) STOVALL, Mike vs DePaul (1-23-10)  1.000 (2-2) SWEETNEY, Devin vs St. Francis (PA) (11-16-09)
3-Point FG Att.  13 WALKER, Will vs DePaul (1-23-10)  12 BUTLER, Da'Sean vs West Virginia (1-9-10)  3-Pt FG Pct (min 2 made)  1.000 (4-4) STOVALL, Mike vs DePaul (1-23-10)  1.000 (2-2) SWEETNEY, Devin vs St. Francis (PA) (11-16-09)
12 BUTLER, Da'Sean vs West Virginia (1-9-10) 3-Pt FG Pct (min 2 made) 1.000 (4-4) STOVALL, Mike vs DePaul (1-23-10) 1.000 (2-2) SWEETNEY, Devin vs St. Francis (PA) (11-16-09)
3-Pt FG Pct (min 2 made) 1.000 (4-4) STOVALL, Mike vs DePaul (1-23-10) 1.000 (2-2) SWEETNEY, Devin vs St. Francis (PA) (11-16-09)
1.000 (2-2) SWEETNEY, Devin vs St. Francis (PA) (11-16-09)
Free Throws Made 8 DYSON, Jerome at Connecticut (1-2-10)
7 PETERSON, Jamine vs Providence (12-30-09)
7 VINEY, Drew vs Loyola Marymount (12-12-09)
7 PETTIFORD, Billy vs IUPUI (12-9-09)
Free Throw Att. 10 DYSON, Jerome at Connecticut (1-2-10)
10 PETERSON, Jamine vs Providence (12-30-09)
FT Pct (min 3 made) 1.000 (7-7) PETTIFORD, Billy vs IUPUI (12-9-09)
1.000 (6-6) RAUTINS, Andy vs Syracuse (1-18-10)
1.000 (6-6) Johnson, Bryson vs Bucknell (12-22-09)
1.000 (6-6) Thompson, Michael vs Northwestern (11-27-09)
1.000 (5-5) VAUGHN, Deonta vs Cincinnati (2-4-10)
1.000 (5-5) FISHER, Corey at Villanova (1-27-10)
1.000 (4-4) STEPHENSON, Lance vs Cincinnati (2-4-10)
1.000 (4-4) ROSARIO, Mike at Rutgers (1-30-10)
1.000 (4-4) REYNOLDS, Scottie at Villanova (1-27-10)
1.000 (4-4) HAMILTON, Ashley vs Loyola Marymount (12-12-09)
1.000 (4-4) Shurna, John vs Northwestern (11-27-09)
1.000 (3-3) TRICHE, Brandon vs Syracuse (1-18-10)
1.000 (3-3) DIXON, Dion at Cincinnati (1-16-10)
1.000 (3-3) GLENN, Robert vs IUPUI (12-9-09)
Rebounds 18 Phelps, Eugene vs Long Beach State (11-19-09)
16 ROBINSON, Stanley at Connecticut (1-2-10)
Assists 10 DYSON, Jerome at Connecticut (1-2-10)
10 WALKER, Kemba at Connecticut (1-2-10)
Steals 5 ROMPZA, A.J. vs UCF (12-6-09)
5 WILSON, William vs North Florida (11-14-09)
Blocked Shots 6 NDIAYE, Hamady at Rutgers (1-30-10)
4 HILL, Devin vs DePaul (1-23-10)
4 FAMOUS, Jarrid at USF (1-5-10)
4 ORIAKHI, Alex at Connecticut (1-2-10)
Turnovers 6 WALKER, Kemba at Connecticut (1-2-10)
6 OHMAN, Kyle vs Liberty (11-22-09)
Fouls 5 HILL, Devin vs DePaul (1-23-10)
5 Willman, Joe vs Bucknell (12-22-09)

	5	OSBORNE, Alex vs Loyola Marymount (12-12-09)
	5	PETTIFORD, Billy vs IUPUI (12-9-09)
	5	GAYNOR, P.J. vs UCF (12-6-09)
	5	John, Femi vs St. Louis (11-28-09)
	5	Nash, Jeremy vs Northwestern (11-27-09)
	5	DREEN, LaDaris vs Kennesaw State (11-24-09)
9	5	KONAN, Patrick vs Liberty (11-22-09)
	5	LATIMER, Cedric vs St. Francis (PA) (11-16-09)
	5	FELDER, Will vs St. Francis (PA) (11-16-09)