

2001 NCAA Champton • 2011 NCAA National Finalist 1997 NCIA Final Four • 9 NCIA Sweet 16 Berths

2011-12 ND Women's Basketball: Game 26 #2/2 Notre Dame Fighting Irish (24-1 / 11-0 BIG EAST) vs.

West Virginia Mountaineers (17-6 / 7-3 BIG EAST)

♦DATE:	February 12, 2012	♦TV:
♦TIME:	3:30 p.m. ET	
♦AT:	Notre Dame, Ind.	
	Purcell Pavilion (9,149)	◆RADIO:
♦SERIES:	ND leads 18-2	
♦1ST MTG:	ND 73-55 (2/26/96)	♦LIVE STATS
♦LAST MTG:	ND 72-60 (2/22/11)	♦TWITTER:

Storylines

- Notre Dame will hold its fourth annual Pink Zone (Play4Kay) game on Sunday, as the Fighting Irish take part in the national women's basketball initiative to raise funds for breast cancer research.
- Beginning Sunday, Notre Dame plays three of its next four at home, with the Fighting Irish having won 20 consecutive games at Purcell Pavilion (the fifth-longest active streak in the country entering the weekend).

ith a little more than two weeks to go in the regular season, the BIG EAST Conference race continues to heat up, as No. 2 Notre Dame welcomes West Virginia to Purcell Pavilion at 3:30 p.m. (ET) Sunday for a nationally-televised league matchup on ESPNU.

The Fighting Irish (24-1, 11-0) maintained their spot atop the BIG EAST standings on Tuesday with a wire-to-wire 74-55 victory at Syracuse. Notre Dame used a 24-8 run midway through the first half to grab control and never led the homestanding Orange get closer than 10 points the remainder of the night.

Fifth-year senior forward Devereaux Peters continued her remarkable late-season surge, chalking up her fourth double-double in five games with a season-high 21 points and 16 rebounds, while sophomore guard Kayla Mc-Bride added a season-best 19 points.

Rankings

- Notre Dame is No. 2 in this week's Associated Press and ESPN/USA Today polls.
- West Virginia is receiving votes in this week's Associated Press and ESPN/USA Today polls.

Notre Dame's Possible Starting Lineup (G = capitain)

No	Name	Pos	Ht	Yr*	PPG	RPG	Other	Notes
14	Devereaux Peters (C)	F	6-2	5th	12.3	8.6	2.1 spg	 Averaging 15.8 ppg., 10.4 rpg., last 9 gms
4	Skylar Diggins	G	5-9	Jr.	16.5	3.0	5.8 apg	 Top 20 NCAA in asst., A/TO ratio (2.35)
21	Natalie Novosel (C)	G	5-11	Sr.	14.9	3.7	2.3 apg	 Game-high 21 pts vs. DPU (made 1st 6 FG)
22	Brittany Mallory (C)	G	5-10	5th	5.9	2.4	2.4 spg	 137 career games played (ND record)
23	Kayla McBride	G	5-11	So.	11.9	5.0	2.0 apg	 Tied season high w/ 19 pts at Syracuse
Off	the Bench For the I	Fighti	ng Iri	ish				
3	Whitney Holloway	G	5-4	Fr.	1.2	1.2	1.0 apg	 1 of 10 ND players w/ dbl-fig steals this yr
5	Madison Cable	G	5-11	Fr.	-	_		 Out for season (stress fracture - left foot)
11	Natalie Achonwa	F	6-3	So.	8.9	4.7	1.3 apg	 BE Weekly Honor Roll (15.5 ppg., 6.0 rpg.)
12	Fraderica Miller	G	5-10	Sr.	2.2	3.0	1.9 spg	• 1 steal per 7.1 min. played in career
15	Kaila Turner	G	5-8	Jr.	4.0	1.4	1.2 apg	 Averaging career highs in points/rebounds
34	Markisha Wright	F	6-2	Fr.	4.5	2.9	0.4 apg	 2nd among ND reserves w/ 4 dbl-fig gms
44	Ariel Braker	F	6-1	So.	3.0	2.8	0.5 spg	Tied career high with 10 pts vs. Villanova
* - pla	wara listad by acadomic alass (N	lollon or	d Deter	0.00 66		lave whee e	a una al Ala a in una	developed into develope and eveloped in every direct of idias)

= players listed by academic class (Mallory and Peters are fifth-year seniors who earned their undergraduate degrees and are enrolled in graduate studies) nunciations: Achonwa (uh-CHAWN-wuh); Fraderica (fruh-DARE-uh-kuh); Kaila (KAY-luh); Markisha (marr-KEY-shuh); Novosel (KNOW-vuh-sell)





ESPNU (live) Anne Marie Anderson, p-b-p Kayte Christensen, color Pulse FM (96.9/92.1) (live) Bob Nagle, p-b-p UND.com @ndwbbsid

- Notre Dame:
- West Virginia:
- ♦ BIG EAST:

www.UND.com www.msnsportsnet.com www.bigeast.org

Setting The Standard

Under the guidance of 25th-year head coach Muffet McGraw, Notre Dame has evolved into one of the country's leading women's basketball powers. The Irish have appeared in 18 NCAA Tournaments (including a current streak of 16 in a row) and advanced to the NCAA Sweet 16 nine times in the past 15 seasons. Notre Dame also has reached the NCAA Women's Final Four three times, winning college basketball's ultimate prize with the 2001 national championship.

In its history, Notre Dame has developed 13 All-Americans, 10 WNBA players (including seven draft picks in the past 11 years) and 14 international basketball veterans (24 medals won). Now in their 35th season in 2011-12, the Irish own an all-time record of 744-311 (.705).

Notre Dame Head Coach Muffet McGraw

Saint Joseph's '77

- ♦ 25th season at Notre Dame
 - 580-212 (.732) at Notre Dame
- 668-253 (.725) in 30th season overall
- ◆ 2011 Women's Basketball Hall of Fame inductee
- 2001 consensus National Coach of the Year
- Four-time Naismith Coach of the Year finalist
- ◆ Four-time conference Coach of the Year
- ◆ 2011-12 NCAA D-I Issues Committee (chair)
- 2009 WBCA Carol Eckman Award recipient

24- 1	1 / 11-0 BIG EAST	
N2	(2/2) Windsor (exhibition)	W, 83-34
N11	(2/2) Akron ¹	W, 81-61
N13	(2/2) Indiana State ¹	W, 99-34
N17		W, 98-43
N20	(2/2) @ Baylor (1/1) ^{1-CBSSN}	L, 81-94
N25	(4/3) vs. USC ²	W, 80-58
N26	(4/3) vs. Duke (7/6) ²	W, 56-54
D2	(3/3) Penn	W, 69-38
D4	(3/3) @ Creighton	W, 76-48
D7	(3/3) • Marquette	W, 95-42
D10	(3/3) @ Purdue (12/14) ^{BTN}	W, 66-38
D18	(3/3) Kentucky (8/7) ^{ESPNU}	W, 92-83
D20	(3/3) UCF	W, 90-38
D28	(3/3) Longwood	W, 92-26
D30	(3/3) @ Mercer	W, 128-42
J4	(3/3) • @ Seton Hall	W, 74-36
J7	(3/3) • Connecticut (2/2) ^{CBS}	W, 74-67°
J10	(2/2) • @ Georgetown (18/17) ^{CBSSN}	W, 80-60
J14	(2/2) • @ Cincinnati	W, 76-50
J17	(2/2) • Pittsburgh	W, 120-44
J21	(2/2) • Villanova	W, 76-43
J23	(2/2) Tennessee (7/9)ESPN2-BM	W, 72-44
J28	(2/2) • @ St. John's ^{BETV}	W, 71-56
J31	(2/2) • @ Rutgers (13/14) ^{CBSSN}	W, 71-4 ⁻
F5	(2/2) • DePaul (RV/23) ESPNU	W, 90-70
F7	(2/2) • @ Syracuse	W, 74-58
F12	(2/2) • West Virginia	3:30 E1
F14	Providence	7:00 E
F20	• @ Louisville	2:00 ET
F25	South Florida	2:00 ET
F27	@ Connecticut ^{ESPN2-BM}	9:00 ET
M2	BIG EAST 1st Round ³	TBA
M3	BIG EAST 2nd Round ^{3-BETV}	TBA
M4	BIG EAST Quarterfinal ^{3-ESPNU}	TBA
M5	BIG EAST Semifinal ^{3-ESPNU}	6/8:00 ET
M6	BIG EAST Final ^{3-ESPN/ESPN2}	7:00 ET
M18		TBA
M20		TBA
	NCAA Regionals ^{5-ESPN}	TBA
A1	NCAA National Semifinals6-ESPN	TBA
	NCAA Championship Game ^{6-ESPN}	TBA

(x) = numbers before opponent name indicate ND rank in Associated Press/ESPN-USA Today polls: numbers after are opponent rank: when only one ranking is shown, it is from the AP poll.

- BIG EAST Conference game
- 1 = Preseason WNIT (campus sites)
- 2 = Junkanov Jam (St. Georges High School Freeport, Bahamas) 3 = BIG EAST Championship (XL Center Hartford, Conn.) 4 = NCAA 1st/2nd rounds (Purcell Pavilion Notre Dame, Ind.)
- 5 = NCAA Regionals (at Des Moines, Fresno, Kingston, Raleigh)
- 6 = NCAA Women's Final Four (Pepsi Center Denver, Colo.)

BM = Games to be televised as part of ESPN's Big Monday package CBSSN = Games televised on CBS Sports Network BETV = Games to be televised on BIG EAST Network (syndicated) BTN = Game televised on Big Ten Network

NOTE: All home games not scheduled for commercial TV will be webcast live and free of charge on www.UND.com

All games will be broadcast live on South Bend's Pulse FM (96.9/92.1) and worldwide on the Internet at www.UND.com

1

All times Eastern // Dates and times subject to change



2011-12 Schedule

5

ring

the

ris

Quick Hitters

Notre Dame appears in the top 20 of 11 different NCAA statistical categories, including nine top-10 appearances. The Fighting Irish lead the nation in scoring offense (83.2 ppg.) and field goal percentage (.487), rank second in assists (19.7 apg.) and scoring margin (+32.6 ppg.), while placing fourth in steals (14.0 spg.), fifth in turnover margin (+7.64), sixth in scoring defense (50.6 ppg.), seventh in rebounding margin (+10.9 rpg.), ninth in assist/turnover ratio (1.20), 14th in field goal percentage defense (.340) and 16th in free throw percentage (.764).

[]]]];{]=]][]!][][][][]][]

- Notre Dame's current 21-game winning streak is the second-longest in school history and is its longest since a school-record 23-game run to open the 2000-01 season.
- The Fighting Irish have matched the best record after 25 games in school history (24-1), also set in 2000-01.
- Notre Dame has reached the 20-win mark for the 18th time in 19 seasons and 22nd time in the 25-year tenure of head coach **Muffet McGraw**. What's more, the Fighting Irish reached that total quicker than any team in school history, doing so eight days faster than the 2000-01 squad.
- The Fighting Irish have opened BIG EAST play with an 11-0 record for the first time in 11 seasons (2000-01), and the fourth time since joining the conference in 1995-96.
- Notre Dame is 8-1 against Top 25 opponents this season (4-1 away from home), including four victories in five outings against teams in the top 10.
- This marks the third time in school history

LAST IRISH GAME

.

#2 Notre Dame 74, Syracuse 55 February 7, 2012 Carrier Dome (Syracuse, N.Y.)

Notre Dame (74)

Player	min	fg-a	3fg-a	ft-a	reb	ast	pf	tp
Peters	26	8-13	0-0	5-7	16	2	4	21
Diggins	32	3-9	0-4	5-6	6	5	2	11
Novosel	30	3-12	1-3	0-0	4	3	1	7
Mallory	38	3-7	1-5	0-0	1	2	1	7
McBride	37	8-15	0-1	3-3	4	1	1	19
Achonwa	23	3-8	0-0	1-2	8	1	3	7
Miller	2 7	0-0	0-0	0-0	0	0	0	0
Turner		1-4	0-3	0-0	1	0	0	2
Wright	5	0-0	0-0	0-0	1	0	2	0
Team Totals	200	29-68	2-16	14-18	6 47	14	44	74
Iotais	200	29-00	2-10	14-10	47	14	14	14
Syracuse	(55)							
		f	of	~				
Player	min	fg-a	3fg-a	ft-a	reb	ast	pf	tp
Hemingway	33	2-13	0-0	11-12	5	2	2	15
Hemingway Tyson-Thoma	33 s 37	2-13 3-15	0-0 0-5	11-12 2-2	5 8	2 1	2 3	15 8
Hemingway Tyson-Thoma Alexander	33 s 37 21	2-13 3-15 5-10	0-0 0-5 0-0	11-12 2-2 1-1	5 8 5	2 1 0	2 3 4	15 8 11
Hemingway Tyson-Thoma Alexander Hall	33 s 37 21 27	2-13 3-15 5-10 0-4	0-0 0-5 0-0 0-1	11-12 2-2 1-1 0-0	5 8 5 5	2 1 0 2	2 3 4 2	15 8 11 0
Hemingway Tyson-Thoma Alexander Hall Coffey	33 s 37 21 27 34	2-13 3-15 5-10 0-4 1-3	0-0 0-5 0-0 0-1 1-1	11-12 2-2 1-1 0-0 0-0	5 8 5 5 0	2 1 0 2 1	2 3 4 2 3	15 8 11 0
Hemingway Tyson-Thoma Alexander Hall Coffey Taft	33 s 37 21 27 34 7	2-13 3-15 5-10 0-4 1-3 1-3	0-0 0-5 0-0 0-1 1-1 1-3	11-12 2-2 1-1 0-0 0-0 0-0	5 8 5 5 0 0	2 1 2 1 1	2 3 4 2 3 1	15 8 11 0 3 3
Hemingway Tyson-Thoma Alexander Hall Coffey Taft Williams	33 s 37 21 27 34 7 1	2-13 3-15 5-10 0-4 1-3 1-3 0-0	0-0 0-5 0-0 0-1 1-1 1-3 0-0	11-12 2-2 1-1 0-0 0-0 0-0 0-0	5 8 5 5 0 0 0	2 1 2 1 1 0	2 3 4 2 3 1 0	15 8 11 0 3 3 0
Hemingway Tyson-Thoma Alexander Hall Coffey Taft Williams Bullard	33 s 37 21 27 34 7 1 21	2-13 3-15 5-10 0-4 1-3 1-3 0-0 3-5	0-0 0-5 0-0 1-1 1-3 0-0 0-0	11-12 2-2 1-1 0-0 0-0 0-0 0-0 1-2	5 8 5 0 0 2	2 1 2 1 1 0	2 3 4 2 3 1 0 1	15 8 11 0 3 3 0 7
Hemingway Tyson-Thoma Alexander Hall Coffey Taft Williams Bullard Leary	33 s 37 21 27 34 7 1	2-13 3-15 5-10 0-4 1-3 1-3 0-0	0-0 0-5 0-0 0-1 1-1 1-3 0-0	11-12 2-2 1-1 0-0 0-0 0-0 0-0	5 8 5 5 0 0 2 6	2 1 2 1 1 0	2 3 4 2 3 1 0	15 8 11 0 3 3 0
Hemingway Tyson-Thoma Alexander Hall Coffey Taft Williams Bullard Leary Team	33 s 37 21 27 34 7 1 21 19	2-13 3-15 5-10 0-4 1-3 1-3 0-0 3-5 3-8	0-0 0-5 0-0 1-1 1-1 1-3 0-0 0-0 0-0	11-12 2-2 1-1 0-0 0-0 0-0 0-0 1-2 2-2	5 8 5 5 0 0 2 6 6	2 1 2 1 1 0 1 0	2 3 4 2 3 1 0 1 1	15 8 11 0 3 0 7 8
Hemingway Tyson-Thoma Alexander Hall Coffey Taft Williams Bullard Leary	33 s 37 21 27 34 7 1 21	2-13 3-15 5-10 0-4 1-3 1-3 0-0 3-5	0-0 0-5 0-0 1-1 1-3 0-0 0-0	11-12 2-2 1-1 0-0 0-0 0-0 0-0 1-2	5 8 5 5 0 0 2 6	2 1 2 1 1 0	2 3 4 2 3 1 0 1	15 8 11 0 3 0 7 8
Hemingway Tyson-Thoma Alexander Hall Coffey Taft Williams Bullard Leary Team	33 s 37 21 27 34 7 1 21 19 200	2-13 3-15 5-10 0-4 1-3 1-3 0-0 3-5 3-8 18-61 38 36	0-0 0-5 0-0 1-1 1-1 1-3 0-0 0-0 0-0	11-12 2-2 1-1 0-0 0-0 0-0 1-2 2-2 17-19 74	5 8 5 5 0 0 2 6 6	2 1 2 1 1 0 1 0	2 3 4 2 3 1 0 1 1	15 8 11 0 3 0 7 8
Hemingway Tyson-Thoma Alexander Hall Coffey Taft Williams Bullard Leary Team Totals	33 s 37 21 27 34 7 1 21 19 200	2-13 3-15 5-10 0-4 1-3 1-3 0-0 3-5 3-8 18-61	0-0 0-5 0-0 1-1 1-1 1-3 0-0 0-0 0-0	11-12 2-2 1-1 0-0 0-0 0-0 1-2 2-2 17-19	5 8 5 5 0 0 2 6 6	2 1 2 1 1 0 1 0	2 3 4 2 3 1 0 1 1	15 8 11 0 3 0 7 8

FG Pct: Notre Dame 42.6, Syracuse 29.5. <u>3-PT FG Pct</u>: Notre Dame 12.5, Syracuse 20.0. FT Pct: Notre Dame 77.8, Syracuse 89.5. <u>Turnovers</u>: Notre Dame 20, Syracuse 23. <u>Blocked Shots</u>: Notre Dame 7 (Peters 4), Syracuse 1. <u>Steals</u>: Notre Dame 16 (Mallory 5), Syracuse 13 (Tyson-Thomas 6). <u>Attendance</u>: 998. Notre Dame has posted four top-10 wins (AP poll) in the regular season, having also done so in 2000-01 and 2004-05.

- Notre Dame is just the second school ever to defeat both Connecticut and Tennessee in consecutive seasons, matching the feat first pulled off by North Carolina in 2005-06 and 2006-07.
- Five of the eight Fighting Irish victories against Top 25 opponents this season have been by 20 points or more, including a 30-point win at No. 13/14 Rutgers on Jan. 31 (Notre Dame's largest margin of victory ever on the road at a ranked opponent) and a 28-point win over No. 7/9 Tennessee on Jan. 23 (the largest margin of victory ever and fewest points ever allowed by Notre Dame against a top-10 team).
- Of the 24 Fighting Irish wins, 19 have come by 20+ points, and 11 by at least 30 points. In 21 victories this year, Notre Dame has held its opponent to 61 points or fewer, with a school-record 15 when the opponent had 50 points or fewer (and a school-record six of 40 or fewer).
- The Fighting Irish have scored at least 100 points twice this year, while going over 90 points a school-record nine times (including a school-record four in a row from Dec. 18-30) and topping the 80-point mark 13 times.
- Notre Dame is ranked No. 2 in this week's Associated Press and ESPN/USA Today polls, marking the 14th consecutive week the Fighting Irish appeared in the top five of both major national polls. That's the secondlongest uninterrupted streak of consensus top-five poll appearances in school history behind only the final 18 weeks of the 2000-01 season (Notre Dame was ranked sixth in the preseason AP poll that year).
- With this week's No. 2 ranking in the AP poll, Notre Dame has appeared in the media rankings for 91 consecutive weeks, extending a program record that dates back to the 2007-08 preseason poll. In fact, every current Fighting Irish player has competed for a ranked Notre Dame squad throughout her career, with more than half that time (53 weeks) spent in the AP Top 10.

With 580 victories in 25 seasons at Notre Dame, head coach **Muffet McGraw** ranks second on the Fighting Irish athletics alltime coaching wins list (across all sports), trailing only men's/women's fencing coach **Michael DeCicco** (774-80 from 1962-95).

McGraw is just the ninth Fighting Irish coach in the 125-year history of Notre Dame athletics to lead her team for 25 seasons, and the first to solely coach a women's sport (**Joe Piane** is in his 37th year as men's/women's track & field coach, while **Michael DeCicco** guided both Fighting Irish fencing teams during his 34-year career). Four of the nine members of this Silver Anniversary coaching club currently are active at Notre Dame — Piane (37 years), **Tim Welsh** (28th year with men's swimming & diving), McGraw and **Bob Bayliss** (25th year with men's tennis).

Other Notre Dame Notables

Notre Dame is among the nation's win-

Notre Dame Athletic Media Relations

C112 Joyce Center, Second Floor Notre Dame, IN 46556 phone (574) 631-7516 // fax (574) 631-7941 Chris Masters, Associate Media Relations Director (WBB) masters.5@nd.edu // cell (574) 532-4166

Media Services

The official Notre Dame athletics web site contains schedules, rosters, updated statistics and some historical information from previous seasons. High-resolution color headshots and action photos of Fighting Irish players, coaches and staff are available upon request. Official Notre Dame athletics web site: http://www.UND.com

In-Season Interview Policy

All requests for Notre Dame player, coach or staff interviews must be made through **Chris Masters** and 24 hours' notice is appreciated. Please be aware that student-athletes' academic obligations always take precedence before any interview requests.

Media members also may speak to Fighting Irish team personnel before or after practice sessions. While most practices are open to the media, some may be closed at the coaching staff's discretion — contact **Chris Masters** for the latest practice schedule and availability.

On game days, no interviews will be granted with any Notre Dame player or coach prior to competition.

Credentials / Parking

Season credentials will be issued to all media covering the Fighting Irish on a regular basis. Please note – all Notre Dame basketball season credentials offer access to <u>both</u> Fighting Irish women's <u>and</u> men's basketball games.

For single-game credentials, contact **Chris Masters** no later than 24 hours before tipoff. Credential requests may be submitted via phone, fax or e-mail. Passes will be left at the media will call entrance (Gate 8) of Purcell Pavilion.

Parking is free for all Fighting Irish women's basketball games in the large lot south of Purcell Pavilion. Media members may park in the Gold Lot (adjacent to the baseball/ soccer stadia southeast of the arena). Broadcast media may temporarily stop at the Gate 6 (loading dock) arena entrance to unload/load their equipment, but then must park in the designated media lot.

Credentials remain the property of the University of Notre Dame and may be revoked at any time.

Game Notes

Notre Dame's game notes package is made available on-line through the official Fighting Irish athletics web site during the season, usually at least one day prior to tipoff. Notre Dame's game notes are in Adobe PDF format and will be distributed via *electronic means only* (e-mail or web).

Please contact **Chris Masters** if you wish to be added to the e-mail distribution list for Notre Dame's regular women's basketball releases.

Gameday Services

Gameday packages containing game notes, programs and other information will be available prior to all home contests. A pre-game meal also will be served in the Monogram Room media area (exit through stands above Gate 6 to right of press row, entrance on right after exiting outer concourse doors) beginning one hour before tipoff.

A bank of statistics monitors is located on press row for the media's convenience. Final statistics books include an official NCAA box score and play-by-play. Purcell Pavilion also offers wireless Internet capability — check with **Chris Masters** for access.

Post-Game Interviews

Following each Notre Dame home game, Fighting Irish head coach **Muffet McGraw** and selected players, as well as the visiting head coach and selected players, will be available to speak with the media. Post-game press conferences are held in the Hammes Auditorium, located between Gates 1 & 2 on the first floor of Purcell Pavilion (exit court via Gate 1 ramp on opposite end of court from press row, go straight and turn right at the Notre Dame women's basketball office; auditorium entrance will be on your left).

Media members should submit player requests for post-game interviews to **Chris Masters** at the final media timeout of the second half.





2011-12 Standings (thru Feb. 10)

	BIG EAST Overall				
	w	L	w	L	
♦(2/2) NOTRE DAME	11	0	24	1	
3/3) Connecticut	10	1	22	2	
14/13) Georgetown	8	3	19	5	
St. John's	8	3	16	8	
Nest Virginia	7	3	17	6	
17/16) Rutgers	6	4	17	6	
RV/22) DePaul	6	5	18	7	
20/17) Louisville	6	5	17	7	
fillanova	5	6	15	9	
larquette	4	6	13	10	
yracuse	4	7	15	10	
rovidence	4	7	12	12	
ISF	4	7	12	13	
incinnati	3	8	12	12	
ittsburgh	0	10	8	15	
Seton Hall	0	11	7	18	

BIG FAST Player of the Week

DIG LAUT TIUYU	
Nov. 21	Skylar Diggins, Notre Dame
Nov. 28	Jasmine Crew, Seton Hall
Dec. 5	Laura Sweeney, Villanova
Dec. 12	Sugar Rodgers, Georgetown
Dec. 19	Natalie Novosel, Notre Dame
Dec. 26	Sugar Rodgers, Georgetown
Jan. 2	Sugar Rodgers, Georgetown
Jan. 9	Skylar Diggins, Notre Dame
Jan. 16	Anna Martin, DePaul
Jan. 23	Devereaux Peters, Notre Dame
Jan. 30	Tiffany Hayes, Connecticut
Feb. 6	Iasia Hemingway, Syracuse

BIG EAST Freshman of the Week

Nov. 21	Kaleena Mosqueda-Lewis, Connecticut
Nov. 28	Kaleena Mosqueda-Lewis, Connecticut
Dec. 5	Kaleena Mosqueda-Lewis, Connecticut
Dec. 12	Kaleena Mosqueda-Lewis, Connecticut
Dec. 19	Brittany Hrynko, DePaul
Dec 26	Brianna Kiesel, Pittsburgh
D00. L0	Briania raccon, raccougr
	Markisha Wright, Notre Dame
Jan. 2	, 0
Jan. 2 Jan. 9	Markisha Wright, Notre Dame
Jan. 2 Jan. 9 Jan. 16	Markisha Wright, Notre Dame Bria Smith, Louisville
Jan. 2 Jan. 9 Jan. 16 Jan. 23	Markisha Wright, Notre Dame Bria Smith, Louisville Kaleena Mosqueda-Lewis, Connecticut
Jan. 2 Jan. 9 Jan. 16 Jan. 23 Jan. 30	Markisha Wright, Notre Dame Bria Smith, Louisville Kaleena Mosqueda-Lewis, Connecticut Kaleena Mosqueda-Lewis, Connecticut

Upcoming BIG EAST Games

Saturday, February 11

Pittsburgh at Cincinnati	2:00p
 Syracuse at Louisville 	2:00p
 Seton Hall at Providence (Cox Sports) 	2:00p
 Georgetown at Connecticut (@Storrs-BETV) 	4:00p
Villanova at USF	7:00p
Sunday, February 12	
 Marquette at DePaul (ESPN2) 	2:30p
 West Virginia at Notre Dame (ESPNU) 	3:30p
 St. John's at Rutgers (ESPN2) 	5:00p
Monday, February 13	
Connecticut at Oklahoma (ESPN2)	9:00p
Tuesday, February 14	
 Providence at Notre Dame 	7:00p
 Georgetown at Villanova 	7:00p
Louisville at Pittsburgh (Comcast Pittsburgh)	7:00p
USF at Marquette (CBS SN)	7:00p
Wednesday, February 15	
 Rutgers at West Virginia 	7:00p
- indicates BIG EAST Conference game	

All times Eastern and subject to change



ningest programs during the past 16 seasons (1996-97 to present), ranking fourth with 398 victories. Notre Dame has

ranked among the top 20 in the nation in attendance

	ingest Teams 97 to present)
531	Connecticut
492	Tennessee
453	Duke
\$398	NOTRE DAME
397	Louisiana Tech
384	Purdue
378	Old Dominion
<u>NOTE</u> : throu	ugh games of Feb. 10.

each of the past 11 seasons. The Fighting Irish currently are averaging 8,780 fans per home game (good for fourth in the nation) after the program finished fifth in the NCAA attendance rankings with a school-record 8,553 fans a night. The Fighting Irish also have drawn 5,000-or-more fans to 171 of their last 173 home games, logging 23 Purcell Pavilion sellouts, including 17 in the past three seasons alone, and a school record-tying six this year (most recently on Feb. 5 vs. DePaul).

- The Fighting Irish have become a regular fixture in the WNBA Draft in recent years, as seven Notre Dame players have been selected in the past 11 seasons. Charel Allen was the most recent Fighting Irish player to be chosen, going to the Sacramento Monarchs in the third round (43rd overall pick) of the 2008 WNBA Draft. Ruth Rilev (San Antonio) was active in the league during the '11 season, helping the Silver Stars return to the playoffs for the fifth consecutive season. Three of Notre Dame's eight WNBA alums have won a total of four league championships - Riley won a pair of crowns with the Detroit Shock (2003 Finals MVP, 2006), Coquese Washington toiled for the 2000 Houston Comets, while Jacqueline Batteast was Riley's teammate on the 2006 title-winning squad in Detroit.
- For the fifth year in a row, the Fighting Irish posted a perfect 100-percent Graduation Success Rate (GSR), according to figures released by the NCAA in October. What's more, since Muffet McGraw became head coach in 1987, every Notre Dame women's basketball player who has completed her athletic and academic eligibility at the University has earned her bachelor's degree (a 64-for-64 success rate). The Fighting Irish also are one of only four schools in the past four years to record a 100-percent GSR and play for a national championship in the same season.

A Quick Look At West Virginia

After an early adjustment period brought on by the loss of four starters from last year's 24-win club that reached the second round of the NCAA Championship, West Virginia has begun to find its footing at exactly the right time, winning seven of its last nine games, including the past three in a row.

The Mountaineers (17-6, 7-3) should be well-rested coming in town, having not played since Feb. 4, when they rolled past No. 14/12 Louisville, 66-50 in Morgantown, W.Va. Junior center Asya Bussie led WVU with a doubledouble (18 points, 11 rebounds), while a pair of guards also played major roles, with freshman

LAST IRISH GAME vs. WEST VIRGINIA

#8/7 Notre Dame 72, #19/18 West Virginia 60 February 22, 2011 WVU Coliseum (Morgantown, W.Va.)

E

Notre Dan	ne (72	2)							
Player	min	fg-a	3fg-a	ft-a	reb	ast	pf	tp	
Peters	22	8-10	0-0	0-0	5	1	4	16	
Bruszewski	37	5-8	0-0	0-0	9	0	3	10	
Diggins	29	4-11	1-1	1-4	7	7	2	10	
Novosel	36	7-13	0-1	8-8	7	0	1	22	
Mallory	32	4-4	1-1	0-0	1	4	3	9	
Achonwa	21	1-2	0-0	1-2	2	1	4	3	
Miller	5	0-1	0-0	0-0	1	0	2	0	
Turner	18	1-3	0-0	0-0	4	2	2	2	
Team					4				
Totals	200	30-52	2-3	10-14	40	15	21	72	
West Virgi	nia (6	60)							
Player	min	fg-a	3fg-a	ft-a	reb	ast	pf	tp	
Campbell	27	3-7	0-1	0-0	4	0	1	6	
Ali	17	4-7	1-1	3-4	3	1	4	12	
Bussie	22	3-8	0-0	1-5	5	0	4	7	
Miles	38	8-21	0-0	0-0	4	5	2	16	

Notre Dame West Virgini			34 35	Ξ	72 60					
Totals	200	24-6	8	2-8	10-18	31	10	18	60	
Team						3				
Burton	7	2-4	Ļ	0-0	0-1	3	0	2	4	
Dunning	14	1-2	2	0-0	2-2	1	0	2	4	
Harlee	11	0-1		0-0	1-2	1	0	1	1	
House	21	0-3	5	0-1	2-2	1	1	0	2	
Hampton	2	0-0)	0-0	0-0	0	0	0	0	
Palmer	1	0-0)	0-0	0-0	0	0	0	0	
Repella	40	3-15	5	1-5	1-2	6	3	2	8	
Miles	38	8-2	1	0-0	0-0	4	5	2	16	
Bussie	22	3-8	;	0-0	1-5	5	0	4	7	
All	17	4-7		1-1	3-4	ა		4	12	

FG Pct: Notre Dame 57.7, West Virginia 35.3. 3-PT FG Pct: Notre Dame 66.7, West Virginia 25.0. FT Pct: Notre Dame 71 West Virginia 55.6. <u>Turnovers:</u> Notre Dame 30, West Virginia 23. <u>Blocked Shots</u>: Notre Dame 5 (Peters 3), West Virginia 3. Steals: Notre Dame 5 (Turner 2), West Virginia 16 (Miles 6). Attendance: 2,593.

Linda Stepney scoring 14 points and redshirt sophomore Christal Caldwell adding 12 points and eight rebounds.

Sophomore guard Taylor Palmer leads West Virginia in scoring (12.6 ppg.), while Bussie is second in scoring (11.7 ppg.), tops in both field goal percentage (.566) and blocks (2.5 bpg.) and third in rebounding (6.7 rpg.). Caldwell chips in with 11.6 points and 6.8 rebounds per game, while redshirt junior center Ayana Dunning grabs a team-best 8.1 rebounds per game.

Head coach Mike Carey is in his 11th season at WVU with a 221-123 (.641) record. He also has a 24-year career mark of 509-225 (.693), that includes a 2-10 record against Notre Dame.

The Notre Dame-West Virginia Series

Notre Dame and West Virginia will square off for the 21st time on Sunday, with the Fighting Irish holding an 18-2 edge in the all-time series with the Mountaineers, including a 10-0 advantage at Purcell Pavilion. Notre Dame also has won the past three games in the series, all by 12 points or fewer.

The Last Time Notre Dame And West Virginia Met

Natalie Novosel scored 22 points and the No. 8/7 Fighting Irish overcame 30 turnovers to beat the No. 19/18 Mountaineers 72-60 on Feb. 22, 2011, at WVU Coliseum in Morgantown, W.Va.

The Fighting Irish hit 58 percent of their field goals to make those turnovers seem less painful.

Twenty-two of Notre Dame's 30 baskets came on layups and one of the nation's top 10

National



offenses more than handled one of the country's top scoring defenses.

Devereaux Peters added 16 points, and Skylar Diggins and Becca Bruszewski each scored 10 for the Fighting Irish.

Sarah Miles scored 16 points and Madina Ali added 12 for West Virginia, which trailed by double digits for most of the second half.

The Fighting Irish didn't need any help from their bench. The starters scored all but five points and Notre Dame outrebounded West Virginia, 40-31.

WVU had 16 steals but committed 23 turnovers, shot just 35 percent (24 of 68) from the floor and made only 10 of 18 free throws.

Notre Dame kept its attack-the-basket mantra going after building a 13-point halftime lead.

Ali played just four minutes in the first half, but answered after the break with a three-pointer and a layup 27 seconds apart to bring West Virginia within 53-44 with 11 minutes left.

Peters then made a layup, Brittany Mallory followed with a three-pointer and Notre Dame kept its double-digit lead the rest of the game.

Peters scored the final six points of a 13-1 run that put the Fighting Irish ahead 28-14 with 5:54 left in the half. West Virginia went six minutes between field goals before Miles hit the Mountaineers' final three baskets and they trailed 38-25 at halftime.

Notre Dame shot 65 percent (15 of 23) from the floor in the first half and beat West Virginia for the 18th time in 20 all-time meetings.

The Last Time Notre Dame And West Virginia Met At Purcell Pavilion

Lindsay Schrader went 6 for 8 from the floor in the second half and scored eight of her 16 points during a decisive run as the No. 4/5 Fighting Irish rallied for a 74-66 victory on Jan. 24, 2010, at Purcell Pavilion.

Notre Dame trailed 44-31 after Madina Ali scored the opening basket of the second half, and trailed 49-39 when Vanessa House hit a 3 for the Mountaineers. But the Fighting Irish responded with a 16-3 run led by Schrader, who repeatedly scored baskets inside. Natalie Novosel capped it with a baseline runner that gave Notre Dame a 55-52 lead.

The Fighting Irish then put the game away with a 10-1 burst late to take a 74-63 lead.

Liz Repella led the Mountaineers with a game-high 24 points.

Skylar Diggins added 15 points for the Fighting Irish, Melissa Lechlitner had 12 and Ashley Barlow had 10 points and a career-high seven assists. Korinne Campbell had 12 points and nine rebounds for West Virginia.

After being outscored 16-10 in the paint in the first half and outrebounded 18-17, Notre Dame had a 20-16 rebounding advantage in the second half and outscored the Mountaineers 20-14 in the paint.

The Fighting Irish also turned the ball over only three times in the second half after having 14 turnovers in the first half.

Other Notre Dame-West Virginia Series Tidbits

The Fighting Irish are 13-1 in the series with

Notre Dame In the Polls

Associated	Press	Poll

Associated Press Poll					
			Weeks	Ranked	SIIO
Week	Pts	Rank	11-12	All-Time	S
Oct. 29, 2011 (Pre)	934 (6)	2	1	217	•••
Nov. 14, 2011	935 (4)	2	2	218	
Nov. 21, 2011	888	4	3	219	
Nov. 28, 2011	902	3	4	220	< l>
Dec. 5, 2011	895	3	5	221	/
Dec. 12, 2011	896	3	6	222	
Dec. 19, 2011	926	3	7	223	
Dec. 26, 2011	927	3	8	224	
Jan. 2, 2012	903	3	9	225	
Jan. 9, 2012	935	2	10	226	
Jan. 16, 2012	936	2	11	227	
Jan. 23, 2012	960	2	12	228	
Jan. 30, 2012	960	2	13	229	
Feb. 6, 2012	960	2	14	230	
SEASON HIGHS	960 (6)	2	14*	91*	

ESPN/USA Today/WBCA Coaches' Poll

			Weeks	s Ranked
Week	Pts	Rank	11-12	All-Time
Nov. 1, 2011 (Pre)	728 (5)	2	1	210
Nov. 15, 2011	734 (2)	2	2	211
Nov. 22, 2011	701	3	3	212
Nov. 29, 2011	704	3	4	213
Dec. 6, 2011	711	3	5	214
Dec. 13, 2011	713	3	6	215
Dec. 20, 2011	717	3	7	216
Dec. 27, 2011	715	3	8	217
Jan. 3, 2012	714	3	9	218
Jan. 10, 2012	743	2	10	219
Jan. 17, 2012	741	2	11	220
Jan. 24, 2012	742	2	12	221
Jan. 31, 2012	742	2	13	222
Feb. 7, 2012	743	2	14	223
SEASON HIGHS	743 (5)	2	14*	54*
* = current streak of poll appearances // first-place votes in parentheses				

West Virginia when entering the game as a ranked team, including a 7-0 record when appearing in the AP Top 10.

- After Notre Dame won the first eight games in the series, seven by at least 13 points, 11 of the past 12 games between the Fighting Irish and Mountaineers have been decided by 13 points or fewer (the lone exception being an 82-57 Notre Dame win on Feb. 26, 2005, at Purcell Pavilion).
- Notre Dame has scored at least 70 points against West Virginia 16 times in the 20game series. On the other hand, the Mountaineers have reached the 70-point plateau twice against the Fighting Irish and have been limited to fewer than 60 points nine times.
- In 18 of its 20 games against Notre Dame, WVU has scored exactly in a 13-point window (54-67 points), including three 64-point nights.
- The Fighting Irish have scored 100 points in a game twice against West Virginia, making the Mountaineers the only BIG EAST opponent to see Notre Dame crack triple digits more than once.
- The greater Baltimore area will be wellrepresented on Sunday with three residents suiting for the game. Notre Dame fifth-year senior guard/tri-captain Brittany Mallory is a 2007 graduate of the McDonogh School in Owings Mills, Md., while West Virginia junior center Asya Bussie attended Seton Keough High School on Baltimore's southwest side

Associated Press Poll

	Team (First-Place Votes)	Rec	Pts	LW
1	◆Baylor (40)	23-0	1,000	1
2	NOTRE DAME	23-1	960	2
3	♦Connecticut	21-2	917	2
4	Stanford	20-1	882	4 5 7
5	♦Duke	18-3	805	5
6	Miami (Fla.)	20-3	803	
7	♦Kentucky	21-3	728	6
8	Maryland	19-3	709	9
9	Wisconsin-Green Bay	20-0	659	10
10	Ohio State	20-2	651	11
<u>11</u>	◆Tennessee	17-6	582	8
12	Delaware	20-1	556	12
13	Nebraska	19-3	507	16
14	♦Georgetown	18-5	444	17
15	Texas A&M	16-5	417	18
16	♦Purdue	19-5	385	15
17	♦Rutgers	17-6	334	13
18	Penn State	18-5	307	19
19	Gonzaga	21-3	268	20
20	♦Louisville	17-6	217	14
21	Georgia	18-6	207	21
22	(tie) Georgia Tech	17-6	128	24
	(tie) North Carolina	17-5	128	23
24	South Carolina	18-5	123	_
25	St. Bonaventure	22-2	82	_
	ers Receiving Votes: ◆DePa 25. Texas Tech 24. Oklahoma			

John's 12, Princeton 12, Florida Gulf Coast 8, Kansas State 7, UTEP 7, Fresno State 6, **West Virginia 1**, Bowling Green 1.

ESPN/USA Today/WBCA Coaches' Poll

• February 7, 2012; Poll #14

• -	ebruary 7, 2012: Poll #14			
	Team (First-Place Votes)	Rec	Pts	LW
1	◆Baylor (31)	24-0	775	1
2	NOTRE DAME	23-1	743	2
3	♦Connecticut	21-2	710	3
4	Stanford	20-1	685	3 4 6
5	◆Duke	19-3	650	6
6	Miami (Fla.)	20-3	604	7
7	♦Kentucky	21-3	584	5
8	Maryland	20-3	534	10
9	Wisconsin-Green Bay	20-0	530	9
10	Ohio State	21-2	483	11
11	◆Tennessee	17-5	476	8
12	Delaware	20-1	434	13
13	♦Georgetown	18-5	379	15
14	Texas A&M	16-5	378	16
15	Nebraska	19-3	309	18
16	♦Rutgers	17-6	290	14
17	♦Louisville	17-6	276	12
18	Gonzaga	21-3	234	19
19	♦Purdue	19-5	222	17
20	Georgia	18-6	202	20
21	Penn State	18-5	176	21
22	♦DePaul	17-7	92	23
23	Georgia Tech	17-7	83	22
24	South Carolina	18-5	46	_
25	Vanderbilt	18-5	45	_
Oth	ners Receiving Votes: St. Bona	venture 34,	North (Caro-

lina 19, California 18, Florida Gulf Coast 16, Middle Tennessee 15, UTEP 8, Texas Tech 5, **St. John's 4**, BYU 4, Fresno State 4, Princeton 3, **West Virginia 2**, Oklahoma 2. Kansas State 1.

LW = last week

♦ = 2011-12 Notre Dame opponent



fighting irish women's basketball 2011-12

West Virginia Series



Notre Dame Leads Series 18-2

Site	Result	Score
Morgantown	W	73-55
Notre Dame	W	103-58
Morgantown	W	80-67
Notre Dame	W	86-78
Notre Dame	W	111-90
Morgantown	W	89-54
Notre Dame	W	75-54
Morgantown	W	87-64
Notre Dame	W	72-63
Morgantown	W	66-59
Notre Dame	W	69-64
Morgantown	L	51-64
Notre Dame	W	82-57
Hartford, Conn. ¹	W	70-59
Morgantown	W	70-58
Notre Dame	W	77-67
Morgantown	L	50-56
Notre Dame	W	72-66
Notre Dame	W	74-66
Morgantown	W	72-60
	Morgantown Notre Dame Morgantown Notre Dame Morgantown Notre Dame Morgantown Notre Dame Morgantown Notre Dame Hartford, Conn. ¹ Morgantown Notre Dame Morgantown Notre Dame Morgantown Notre Dame Morgantown Notre Dame Notre Dame	Morgantown W Notre Dame W Morgantown W Notre Dame W Notre Dame W Morgantown W Morgantown W Notre Dame W Morgantown W Notre Dame W Morgantown W Notre Dame W Morgantown L Notre Dame W Morgantown L Notre Dame W Morgantown W Morgantown L Notre Dame W Morgantown L Notre Dame W Morgantown L Notre Dame W Notre Dame W Notre Dame W Notre Dame W Notre Dame W

1 = BIG EAST Championship (quarterfinal)

Series Scoring	Total	Average
Notre Dame	1,529	76.5
West Virginia	1.259	63.0

Current Win Streak: Notre Dame - 3 games Muffet McGraw vs. West Virginia: 18-2 Mike Carey vs. Notre Dame: 2-10 McGraw vs. Carey: McGraw leads 10-2 ND Biggest Win: 45 (103-58 on 1/9/97) WVU Biggest Win: 13 (64-51 on 1/17/04) ND Longest Win Streak: 11 (1996-2003) WVU Longest Win Streak: 1, twice (2004; 2008)

THE TALE OF THE TAPE

	ND	WVU
Overall/BIG EAST record	24-1/11-0	17-6/7-3
AP/ESPN-USA Today poll	2/2	RV/RV
SCORING		
Points scored per game	83.2	66.6
Points allowed per game	50.6	49.2
Field goal percentage	.487	.417
Three-point percentage	.343	.315
Free throw percentage	.764	.678
REBOUNDING		
Rebounds per game	42.3	43.1
Opponent rebs. per game	31.4	33.1
Rebounding margin	+10.9	+10.0
OTHER		
Assists per game	19.7	14.3
Turnovers per game	16.4	18.0
Assist/turnover ratio	1.20	0.79
Blocked shots per game	4.2	5.2
Steals per game	14.0	9.9
orears per game	14.0	9.9

(she actually hails from Randallstown) and WVU sophomore forward **Jessica Harlee** (a Bel Air, Md., native) matriculated from Fallston High School, about 45 minutes northeast of Baltimore. The Mountaineers added a third native of "Charm City" to their roster this season when freshman guard **Akilah Bethel** (a 2011 graduate of Academy of Holy Cross) arrived on campus.

 Mallory and Bussie played against one another er several times in the 2005-06 and 2006-07 seasons, with the McDonogh-Seton Keough rivalry among the best in the city (and state) at that time.

Peaking When It Counts

When the regular season enters its stretch run in the month of February, Notre Dame historically seems to raise its level of play. Since joining the BIG EAST Conference in 1995-96, the Fighting Irish are 95-27 (.779) in February games, including a 54-5 (.915) mark at home.

In the 25-year **Muffet McGraw** era (1987-present), the Fighting Irish are 143-42 (.773) in the month of February, including a 76-11 (.874) home record. In that time, Notre Dame has not had a losing February (including this year's 6-1 record), and only once did the Fighting Irish end the month at .500 (4-4 in 1988-89, McGraw's second season in South Bend).

In The (Pink) Zone

Notre Dame will play host to its fourth annual Pink Zone game (now known nationally as Play4Kay), with the driving

ink Zone

focus being to raise funds for breast cancer research. The Fighting Irish players will

wear special white uniforms with pink and navy blue trim, as well as pink sneakers, while the Notre Dame coaching staff also will be outfitted in various pink items.

The Fighting Irish have won their first three Pink Zone games and raised nearly \$275,000 in donations during those three seasons, including a school-record \$130,633 last year (among the most in the nation by a Division I program).

This season, Notre Dame has set a fundraising goal of \$201,200, having already generated more than \$150,000 in advanced donations prior to Sunday's game. Some of these pregame events included a 48-hour Spin-A-Thon (riding stationary bikes for a 24-hour period at two locales in South Bend area), monetary pledges for each three-pointer made by the Fighting Irish this year, sales of commemorative t-shirts and blankets, and the purchase of \$1 memory cards to remember those affected by cancer.

On Sunday, Notre Dame will hold a luncheon in Club Naimoli at Purcell Pavilion to recognize members of the College of Science who are on the front lines in the fight to find a cure for cancer (the keynote speaker is the first Fighting Irish women's basketball coach, **Sharon Petro**, who herself is a cancer survivor), while there will be a gameday silent auction in the Monogram Room at Purcell Pavilion, featuring numerous Notre Dame women's basketball items including a variety of memorabilia from the program's 2011 NCAA Women's Final Four appearance.

What's more, each of the Notre Dame players and student managers will be donating their per diem for Sunday to the Pink Zone initiative.

Once again this year, all funds raised by Notre Dame during its 2011-12 Pink Zone campaign will be divided between a local recipient (the Foundation of St. Joseph Regional Medical Center) and a national charity (the Kay Yow Cancer Fund).

Start Me Up

For the second time in school history, Notre Dame has opened with a 23-1 record.

In their 2000-01 national championship sea-

son, the Fighting Irish opened with a schoolrecord 23-game winning streak before losing in the 24th game (54-53 at Rutgers on Feb. 17, 2001). Notre Dame then

Notre Dame Record Through 25 Games			
♦24-1	2011-12		
24-1	2009-10		
23-2	2000-01		
23-2	1999-2000		

would win its next five in a row before losing at Connecticut, 78-76 in the BIG EAST Championship title game, the only other time the Fighting Irish would fall during their 34-2 run to the national championship.

Beyond The Midpoint

Notre Dame is off to a 11-0 start in BIG EAST Conference play for the first time in 11 seasons and the fourth time since the program joined the BIG EAST in 1995-96.

The last time the Fighting Irish opened the conference season with 11 consecutive wins (or had any sort of 11-game league winning streak) was 2000-01

Notre Dame			
Best BIG EAST Starts			
15-0	1999-2000		
12-0	2000-01		
12-0	1996-97		
♦11-0	2011-12		
6-0	1995-96		

when they began the BIG EAST slate with a 12-0 record on the way to earning a share of their first regular season conference title with a 15-1 record.

The school record for the best start to a BIG EAST season is 15-0, set back in 1999-2000.

Streak Stats

Notre Dame's current 21-game winning streak is the second-longest success string in program history, and it's the longest since the Fighting Irish opened their 2000-01 national championship season

N	D Longest
Wini	ning Streaks
23	2000-01
♦ 21	2011-present
20	1999-2000
15	2009-10
15	1990-91

on a school-record 23-game winning streak.

Conference Call

For the 16th time in its 17-year membership in the BIG EAST Conference, Notre Dame has posted double-digit league wins. With the exception of 2005-06 (when they went 8-8), the Fighting Irish have never posted fewer than 10 BIG EAST wins in a season, finishing among the top four in the conference 13 times in their first 16 seasons in the league.

Taking it a step further, Notre Dame now has registered double-digit conference wins in 22

2011-12

Trends

of head coach **Muffet McGraw's** 25 seasons under the Golden Dome, with the only other exceptions coming in 1987-88 (her first season when the Fighting Irish went 7-3 in the nowdefunct North Star Conference) and 1991-92 (when Notre Dame went 8-4 in the Midwestern Collegiate Conference/Horizon League, then won three in a row at the conference tournament to earn the program's first-ever NCAA Championship berth, despite a losing overall record of 14-16, becoming the first school ever to pull off that feat).

100:3507401

Twenty Questions

Notre Dame reached the 20-win mark for the 18th time in the past 19 seasons with its 72-44 victory over No. 7/9 Tennessee on Jan. 23 at Purcell Pavilion. It was the earliest (in terms of the calendar) that the Fighting Irish have ever earned their 20th win, eight days faster than the 2000-01 club, which did so on Jan. 31 with a 64-44 victory over Providence, also at Purcell Pavilion.

Notre Dame now has registered 20-or-more wins 22 times in the 25-year **Muffet McGraw** era and 26 times in the program's 35-year history.

McGraw herself has coached 24 20-win seasons (adding in two during her five-year tenure at Lehigh from 1982-87), placing her ninth all-time among NCAA Division I coaches.

Fighting Irish Scoring Early TKOs

Part of Notre Dame's success this season can be traced to its penchant for jumping out to huge

early leads and then keep its foot on the gas the rest of the way.

Ιn 12 games this year, the Fighting Irish have charged to a 20-point lead inside the opening 13 minutes of the game, going on to win all 12 of those contests by an average of 50.9 points per game.

Overall, Notre Dame is outscoring its opponents in the first hal Indiana State 22-2 (13:59 left) (led 39-9 with 9:35 left in 1st half) Hartford 31-10 (9:46) (led 42-12 with 5:41 left in 1st half) (led 32-7 with 6:32 left in 1st half) at Creighton......23-3 (10:56) (led 30-3 with 5:38 left in 1st half) Marquette 34-14 (8:21) (led 49-21 with 1:29 left in 1st half) at #12/14 Purdue...... 25-5 (10:14) (led 35-11 with 4:48 left in 1st half) (led 39-7 with 6:58 left in 1st half) Longwood 27-0 (12:33) (led 45-12 with 1:15 left in 1st half) at Mercer 33-6 (12:11) (led 55-15 with 4:55 left in 1st half) at Seton Hall 29-9 (7:11) (led 49-16 with 0:00 left in 1st half) Pittsburgh 30-9 (8:27) (led 54-19 with 0:32 left in 1st half) (led 44-16 with 0:06 left in 1st half)

ND Game-Opening Runs

in the first half this season by nearly a 2-to-1 margin (1,094-577), with an average halftime score of 44-23.

Born To Run

In the latest NCAA statistics report, Notre Dame leads the nation in scoring offense, averaging 83.2 points per game this season. That's just one of six NCAA offensive categories in which the Fighting Irish rank among the top 20, along with field goal percentage (first at .487), scoring margin (second at +32.6 ppg.), assists (second

at 19.7 apg.), assist/turnover ratio (ninth at 1.20) and free throw percentage (16th at .764).

Notre Dame also has topped the 100-point mark twice (first time since 1998-99, second time in school history), and has scored at least 90 points in a game eight times this year, tying the school record set last season.

What's more, Notre Dame has done an excellent job of putting teams away, recording 19 20-point wins, and 11 victories by at least 30 points (second-most in school history behind the 12 30-point wins last year).

Century City

Twice this season, Notre Dame has gone "over the top", scoring 100 points in a game during victories at Mercer (128-42 on Dec. 30) and at home against BIG EAST Conference rival Pittsburgh (120-44 on Jan. 17).

Prior to this season, the Fighting Irish had never scored more than 113 points in a game (113-35 win over Liberty on Nov. 24, 1989, at the UCF Rotary Classic in Orlando, Fla.), and had scored in triple digits just 13 times in the program's first 34 seasons.

What's more, this marks just the second time Notre Dame has ever posted multiple 100-point games in the same season — in 1998-99, the Fighting Irish defeated No. 25/23 Illinois, 101-93, on Nov. 24 at Purcell Pavilion, before defeating West Virginia, 111-90, on Jan. 7, also at home.

As one might expect, Notre Dame's two offensive explosions rank as the top two single-game point totals in the nation in 2011-12. Oklahoma is third with a 117-point night against visiting Sacramento State on Nov. 13.

Lock It Up

Notre Dame ranks among the top 15 in the nation in five NCAA defensive statistical categories — steals (fourth at 14.0 spg.), turnover margin (fifth at +7.64), scoring defense (sixth at 50.6 ppg.), rebound margin (seventh at +10.9 rpg.) and field goal percentage defense (14th at .340).

The Fighting Irish have held 21 of their 25 opponents to 61 points or fewer, with a schoolrecord 15 failing to score more than 50 points against Notre Dame — last year's Fighting Irish squad had 14 games in which it allowed 50 points or fewer.

Notre Dame's defensive effort has extended to smaller increments as well. In their last 39 halves of basketball (dating back to the second half against No. 7/6 Duke on Nov. 26), the Fighting Irish have held their opponents to 25 points or fewer 25 times, including 16 halves when the opposition didn't crack 20 points.

<u>'Tis The Season For Taking</u>

Fueled by its aggressive defense, Notre Dame has been in the taking mood this year, forcing its opponents into at least 20 turnovers in 17 games thus far, with Fighting Irish foes averaging 24.1 giveaways per game, and Notre Dame chalking up a +7.64 turnover margin that is fifth-best in the nation.

The Fighting Irish wasted little time in setting the tone this season, forcing a combined 112 turnovers in their first three games, an average of 37.3 per night, and converting those into 142 points (47.3 ppg.). That run was highlighted by

Day of the Week	
Sunday	4-1
Monday	1-0
Tuesday	5-0
Wednesday	<u>3-0</u> 1-0
Thursday Friday	4-0
Saturday	6-0
-	
Time of Game	
Day games (before 6 p.m local time) Night games (6 p.m. or later local time)	<u>11-1</u> 13-0
Night games (0 p.m. of later local time)	10-0
Location	
Home games	<u>13-0</u> 9-1
Road games Neutral site games	2-0
Noural one gamee	
Halftime score	
Leading at the half Tied at the half	<u>22-0</u> 1-0
Trailing at the half	1-1
X	
Individual scoring	
Two or fewer double-figure scorers	<u>2-0</u> 9-1
Three double-figure scorers Four double-figure scorers	6-0
Five or more double-figure scorers	7-0
Rebounding margin	21-0
Grab more rebounds than opponents Grab same number of rebounds	1-0
Grab fewer rebounds than opponents	2-1
Field goal shooting	23-0
Higher pct. than opponent Same pct. as opponent	0-0
Lower pct. than opponent	1-1
Shoot 45% or better	13-0
Shoot less than 45%	11-1
Hold opponent under 40%	19-0
Free throw margin	
Make more free throws	19-0
Make same number of free throws	<u>3-0</u> 2-1
Make fewer free throws	2-1
Turnovers	
Commit fewer turnovers	18-0
Commit same number of turnovers Commit more turnovers	<u>2-1</u> 4-0
	4-0
Miscellaneous	
Vs. Top 25 (AP or ESPN/USA Today polls)	
On commercial television In white iersevs	<u>8-1</u> 11-0
In alternate white jerseys (green trim)	3-0
In alternate white jerseys (pink trim)	0-0
In blue jerseys	10-1
In green jerseys	0-0
Margin of Victory	
1-5 points	1-0
6-10 points	2-0
11-15 points	1-1
16-20 points 21+ points	
In overtime games	1-0
Conference Affiliation	
America East Atlantic Coast	1-0
Atlantic Coast Atlantic Sun	
BIG EAST	11-0
Big Ten	1-0
Big 12	0-1
Conference USA	1-0
Independent	<u> </u>
Ivy League Mid-American	
Missouri Valley	2-0
Pac-12	1-0
Southeastern	2-0

Month	
November	5-1
December	8-0
January	9-0
February	2-0
March	0-0
April	0-0





Notre Dame Quick Facts	
Official Name: University of Notre Dame	
Location: Notre Dame, Ind.	
Enrollment: 8,372 (undergraduate) / 11,985 (over	all)
Founded: 1842	
Colors: Gold and Blue	
Nickname: Fighting Irish	
School Fight Song: Notre Dame Victory March	
Conference: BIG EAST	
Arena: Purcell Pavilion at the Joyce Center (cap.	9,149)
President: Rev. John I. Jenkins, C.S.C.	
Provost: Thomas G. Burish	
Executive Vice President: John Affleck-Graves	
NCAA Faculty Representative: Patricia Bellia	
Director of Athletics: Jack Swarbrick	
Senior Deputy Athletics Director/SWA: Missy C	onboy
Associate Athletics Director (WBB): Jill Bodens	teiner
Head Coach: Muffet McGraw (Saint Joseph's (Pa Record: 668-253 (.725) - 30th season At Notre Dame: 580-212 (.732) - 25th seaso At Purcell Pavilion: 290-54 (.843)	
Associate Head Coach:	
Associate Head Coach: Jonathan Tsipis (North Carolina '96) - 9th sea	son
Associate Coach:	
Jonathan Tsipis (North Carolina '96) - 9th sea	
Jonathan Tsipis (North Carolina '96) - 9th sea Associate Coach: Carol Owens (Northern Illinois '90) - 12th sea Assistant Coach:	
Jonathan Tsipis (North Carolina '96) - 9th sea Associate Coach: Carol Owens (Northern Illinois '90) - 12th sea Assistant Coach: Niele Ivey (Notre Dame '00) - 5th season	
Jonathan Tsipis (North Carolina '96) - 9th sea Associate Coach: Carol Owens (Northern Illinois '90) - 12th sea Assistant Coach: Niele Ivey (Notre Dame '00) - 5th season Coordinator of Basketball Operations:	son
Jonathan Tsipis (North Carolina '96) - 9th sea Associate Coach: Carol Owens (Northern Illinois '90) - 12th sea Assistant Coach: Niele Ivey (Notre Dame '00) - 5th season Coordinator of Basketball Operations: Stephanie Menio (Pittsburgh '04) - 7th season	son
Jonathan Tsipis (North Carolina '96) - 9th sea Associate Coach: Carol Owens (Northern Illinois '90) - 12th sea Assistant Coach: Niele Ivey (Notre Dame '00) - 5th season Coordinator of Basketball Operations: Stephanie Menio (Pittsburgh '04) - 7th seaso Associate Director of Operations & Technology	son
Jonathan Tsipis (North Carolina '96) - 9th sea Associate Coach: Carol Owens (Northern Illinois '90) - 12th sea Assistant Coach: Niele Ivey (Notre Dame '00) - 5th season Coordinator of Basketball Operations: Stephanie Menio (Pittsburgh '04) - 7th season Associate Director of Operations & Technolog Angie Potthoff (Penn State '97) - 7th season	son
Jonathan Tsipis (North Carolina '96) - 9th sea Associate Coach: Carol Owens (Northern Illinois '90) - 12th sea Assistant Coach: Niele Ivey (Notre Dame '00) - 5th season Coordinator of Basketball Operations: Stephanie Menio (Pittsburgh '04) - 7th seaso Associate Director of Operations & Technology	son
Jonathan Tsipis (North Carolina '96) - 9th sea Associate Coach: Carol Owens (Northern Illinois '90) - 12th sea Assistant Coach: Niele Ivey (Notre Dame '00) - 5th season Coordinator of Basketball Operations: Stephanie Menio (Pittsburgh '04) - 7th season Associate Director of Operations & Technology Angie Potthoff (Penn State '97) - 7th season Athletic Trainer: Anne Marquez Strength & Conditioning Coach: Craig Cheek	son
Jonathan Tsipis (North Carolina '96) - 9th sea Associate Coach: Carol Owens (Northern Illinois '90) - 12th sea Assistant Coach: Niele Ivey (Notre Dame '00) - 5th season Coordinator of Basketball Operations: Stephanie Menio (Pittsburgh '04) - 7th season Associate Director of Operations & Technolog Angie Potthoff (Penn State '97) - 7th season Athletic Trainer: Anne Marquez Strength & Conditioning Coach: Craig Cheek Academic Counselor: Chad Grotegut	son
Jonathan Tsipis (North Carolina '96) - 9th sea Associate Coach: Carol Owens (Northern Illinois '90) - 12th sea Assistant Coach: Niele Ivey (Notre Dame '00) - 5th season Coordinator of Basketball Operations: Stephanie Menio (Pittsburgh '04) - 7th season Associate Director of Operations & Technology Angie Potthoff (Penn State '97) - 7th season Athletic Trainer: Anne Marquez Strength & Conditioning Coach: Craig Cheek Academic Counselor: Chad Grotegut Equipment Manager: Kathy Speybroeck	son
Jonathan Tsipis (North Carolina '96) - 9th sea Associate Coach: Carol Owens (Northern Illinois '90) - 12th sea Assistant Coach: Niele Ivey (Notre Dame '00) - 5th season Coordinator of Basketball Operations: Stephanie Menio (Pittsburgh '04) - 7th season Associate Director of Operations & Technology Angie Potthoff (Penn State '97) - 7th season Athletic Trainer: Anne Marquez Strength & Conditioning Coach: Craig Cheek Academic Counselor: Chad Grotegut Equipment Manager: Kathy Speybroeck Student Managers:	son
Jonathan Tsipis (North Carolina '96) - 9th sea Associate Coach: Carol Owens (Northern Illinois '90) - 12th sea Assistant Coach: Niele Ivey (Notre Dame '00) - 5th season Coordinator of Basketball Operations: Stephanie Menio (Pittsburgh '04) - 7th season Associate Director of Operations & Technolog Angie Potthoff (Penn State '97) - 7th season	son

Women's Basketball History

35th Season: 1st game, Dec. 3, 1977 vs. Valparaiso (W, 48-41) All-Time Record: 744-311 (.705) **Record At Purcell Pavilion:** 35th season, 367-88 (.807) Record In The BIG EAST (regular season): 17th season, 212-63 (.771) Conference/Membership Affiliations: AIAW D-III independent (1977-78 through 1979-80) AIAW D-I independent (1980-81) NCAA D-I independent (1981-82 through 1982-83) North Star (1983-84 through 1987-88) *Midwestern Collegiate (1988-89 through 1994-95) BIG EAST (1995-96 to present) **Regular-Season Conference Championships (8):** North Star - 1985, 1986 *Midwestern Collegiate - 1989, 1990, 1991, 1994, 1995 BIG EAST - 2001 **Conference Tournament Championships (5):** North Star - N/A *Midwestern Collegiate - 1989, 1990, 1991, 1992, 1994 BIG EAST - None NCAA Championship Appearances (18): National Champion - 2001 National Finalist - 2011 Final Four - 1997, 2001, 2011 Elite 8 - 1997, 2001, 2011 Sweet 16 - 1997, 1998, 2000, 2001, 2003, 2004, 2008, 2010, 2011 Berths - 1994, 1996-2011 **Consecutive NCAA Championship Appearances:** 16 (1996-present) NIT Appearances (4): 1986 (3rd place), 1989 (7th place), 1991 (8th place), 1995 (3rd place) **Consecutive Postseason Appearances:** 18 (1994-present); 17 NCAAs, 1 NIT * - now known as the Horizon League



an opponent season-high 46 turnovers against Akron on Nov. 11 at Purcell Pavilion, the thirdmost takeaways in school history, and secondmost in the program's Division I era (49 vs. New Hampshire on Nov. 12, 2010).

The Fighting Irish have been especially hard on opponents in their 13 home games this season, forcing 27.8 turnovers per game and collecting at least 19 in each Purcell Pavilion contest thus far.

The Five-Finger Discount

Notre Dame comes into Sunday's game ranked fourth in the nation in steals with 14.0 thefts per game. The Fighting Irish also have recorded double-digit steals in 19 games this season, including three contests with 20-plus steals.

Highlighting this year's takeaway brigade for Notre Dame was a season-high 29-steal performance in the opening night victory against Akron on Nov. 11 at Purcell Pavilion. The Fighting Irish followed that up two days later with 25 thefts in a win over Indiana State, and nabbed 26 steals in a Dec. 28 win over Longwood.

Prior to last season, Notre Dame had posted 23 steals in a game just seven times in the first 33 years (and 991 games) of the Fighting Irish women's basketball program, and only three games with 25-plus steals in that time, none since a then-record tying 29 steals at Saint Louis on Jan. 31, 1991. What's more, Notre Dame had not earned a conference steals title since 1989-90, when it led the Midwestern Collegiate Conference (now the Horizon League) with 10.9 spa

Yet, in the past two years (64 games), the Fighting Irish have had eight 23-steal games, with five outings of at least 25 thefts, and they claimed last year's BIG EAST steals crown with 11.8 steals per game during regular-season league play.

Individually, Notre Dame has 10 different players with double-digit steals this season (including three with at least 50 thefts), led by junior guard Skylar Diggins and fifth-year senior guard Brittany Mallory, who are tied for fourth in the BIG EAST at 2.4 steals per game.

Helping Hands

Continuing a trend from last season, Notre Dame has shared the basketball very well during the first 25 games of the year.

In the latest NCAA statistics report, the Fighting Irish are second in the nation (and second in the BIG EAST) at 19.7 assists per game, including a season-high 33 assists against Pittsburgh on Jan. 17 (one of 13 games with 20-or-more assists this year, including six with 25 assists).

Individually, junior guard Skylar Diggins is 14th in the nation in assists (BIG EAST-best 5.8 apg.) and 12th in the country with a 2.35 assist/ turnover ratio (also tops in the conference).

What's more, Notre Dame has assisted on 65.1 percent of its field goals this season (492 of 756), compared to last year when the Fighting Irish registered assists on 60.9 percent of their baskets (669 of 1,099), with 16 games of at least 20 assists.

Experience Matters

Notre Dame has benefited from an experienced

2011-12 Notre Dame Top Bench Scorers

Player	Points	Opponent/Date
Markisha Wright	24	at Mercer, 12/30/11
Natalie Achonwa	20	at Creighton, 12/4/11
Natalie Achonwa	19	Pittsburgh, 1/17/12
Kaila Turner	17	at Mercer, 12/30/11
Natalie Achonwa	16	DePaul, 2/5/12
Natalie Achonwa	15	at Rutgers, 1/31/12
Natalie Achonwa	15	Kentucky, 12/18/11
Kaila Turner	14	Pittsburgh, 1/17/12
Markisha Wright	14	Indiana State, 11/13/11
Natalie Achonwa	13	at Mercer, 12/30/11
Kaila Turner	13	UCF, 12/20/11
Natalie Achonwa	12	UCF, 12/20/11
Markisha Wright	12	Akron, 11/11/11
Markisha Wright	11	Pittsburgh, 1/17/12
Kayla McBride	11	at Mercer, 12/30/11
Natalie Achonwa	11	at Purdue, 12/10/11
Ariel Braker	10	Villanova, 1/21/12
Kayla McBride	10	Connecticut, 1/7/12
Fraderica Miller	10	Longwood, 12/28/11
Fraderica Miller	10	Indiana State, 11/13/11
Game-high scorers in italics	5	

lineup this season, using the same starting five (guards Skylar Diggins, Brittany Mallory, Kayla McBride and Natalie Novosel, and forward Devereaux Peters) for all but two games this year (Dec. 30 at Mercer, when senior guard and Atlanta-area native Fraderica Miller earned the nod in her homecoming game; Jan. 7 vs. No. 2 Connecticut).

The foundation of this stable lineup has been the quartet of Diggins, Mallory, Novosel and Peters, who also started 34 of 39 games last year (Mallory missed two games with an ankle injury and came off the bench for two more, while Diggins relinquished her starting spot for Senior Day last year to allow walk-on forward Mary Forr to make the start). In the four games Mallory was not in the lineup last year, McBride earned the first starts of her college career.

Collectively, the current Notre Dame lineup has started 320 games in their careers (Diggins-93, Novosel-68, Peters-67, Mallory-65, McBride-27).

Spread The Wealth

Notre Dame has featured a balanced offense thus far, with at least three players scoring in double figures in 22 games, and at least four double-digit scorers in 13 games, including a season-high (and school record-tying) eight with at least 10 points against Pittsburgh on Jan. 17.

During the past three seasons (2009-10 to present), Notre Dame is 47-4 (.922) when it has at least four players score in double figures, with two of those losses coming in overtime (March 28. 2010 - 77-72 vs. Oklahoma in NCAA Sweet 16 at Kansas City; Nov. 18, 2010 - 86-83 in double overtime vs. UCLA at Purcell Pavilion) and a third by a single point (Feb. 28, 2011 -70-69 at DePaul).

The Fighting Irish also have had six different players lead them in scoring this season. Five of the six leading scorers this year also have registered at least one 20-point game to date, while 10 different Notre Dame players (of the 11 healthy Fighting Irish who have seen action to date) have scored in double figures at least once this year.

perlatives

(BBC)

EAST

Fra

Improvement Continues On The Glass

After averaging 37.2 rebounds in its first six games (and holding the upper hand in that category only three times, with an aggregate minus-2 rebounding margin), Notre Dame has featured a marked improvement on the boards since its return from the Bahamas after the Thanksgiving weekend.

In their last 19 games, the Fighting Irish are averaging 43.9 rebounds a night, with an average rebounding margin of +14.4 rpg., winning the rebounding battle all but once in that span (43-43 against Connecticut on Jan. 7). Furthermore, Notre Dame has grabbed at least 40 rebounds 16 times in the past 19 games after not reaching that mark once in its first six contests.

According to the latest NCAA statistics report, Notre Dame ranks seventh in the country in rebounding margin (+10.9 rpg.) this year.

Irish Trio On USBWA Player Of The Year Midseason Watch List

For the fourth time this year, three Notre Dame women's basketball players — junior guard **Skylar Diggins**, senior guard/tri-captain **Natalie Novosel** and fifth-year senior forward/tri-captain **Devereaux Peters** — have received recognition on a national player of the year award watch list, as the trio are among a group of 20 players chosen for the 2011-12 Midseason Watch List for the United States Basketball Writers Association (USBWA) Women's National Player of the Year, it was announced Wednesday by the USBWA.

Beginning with the 1987-88 season, the USBWA annually has named a Women's National Player of the Year. This year's watch list was compiled by the Association's Board of Directors, which lists the leading contenders for the 2012 award (although all Division I players remain eligible for postseason honors from the USBWA). The 20 players on this year's watch list represent 13 different schools and eight separate conferences.

In mid-March, the USBWA will announce its 2012 Women's All-America Team, while also choosing the finalists for the Women's National Player of the Year award. Once those finalists are named, the entire USBWA membership (consisting of more than 900 members worldwide) will vote for the recipient of this year's award, which will be presented during the USBWA Women's College Basketball Awards Breakfast on April 3 during the NCAA Women's Final Four in Denver.

This marks the first time the USBWA has released a Midseason Watch List for its Women's National Player of the Year honor. The BIG EAST Conference had the most selections on the rundown with seven, followed by the Atlantic Coast Conference (4). No other league in the country had more than two players named to the list.

Earlier this season, Diggins, Novosel and Peters were named to three other watch lists for national player of the year awards -- they were among a group of 25 players named to the "Wade Watch" list for the Women's Basketball Coaches Association (WBCA)/State Farm Wade Trophy, as well as part of the 30-player preseason roster for the John R. Wooden Award (Diggins and Novosel subsequently made that award's midseason list), presented by the Los Angeles Athletic Club. In addition, they were among 51 players tapped for the preseason candidate list for the Naismith Trophy, given annually by the Atlanta Tipoff Club.

The Fighting Irish trio (who helped the United States win the gold medal and post a 6-0 record at the 2011 World University Games in Shenzhen, China) also were tapped as 2011-12 preseason All-Americans in college basketball preview issues by a variety of publications, including *The Sporting News* (Diggins-first team; Novosel-second team; Peters-third team) and *Athlon Sports* (Diggins-first team). They went on to be recognized by the BIG EAST coaches during the league's annual Media Day in New York back in October, with Diggins being voted the BIG EAST Preseason Player of the Year, while Novosel and Peters joined her on the preseason all-conference team.

Windy City Warrior

Fifth-year senior forward **Devereaux Peters** is in the midst of one of the best stretches of her college career, averaging 15.8 points, 10.4 rebounds and 2.6 blocks per game with a .625 field goal percentage (60-of-96) and four double-doubles in her last nine outings.

Here's a look at some of the rare feats Peters (the Jan. 23 BIG EAST Player of the Week and a member of last week's BIG EAST Honor Roll) has been accomplished in the past three weeks:

- Peters chalked up consecutive doubledoubles against No. 7/9 Tennessee (16 points, 16 rebounds), at St. John's (18 points, 15 rebounds), and at No. 13/14 Rutgers (10 points, career-high 17 rebounds) while adding a career high-tying six assists vs. UT and a season-best five blocks at St. John's.
- Peters is the first Notre Dame player with three consecutive 15-rebound games since Feb. 16-24, 1979, when Jane Politiski had four consecutive games with at least 15 rebounds during the program's AIAW Division III era (21 at Marion, 15 vs. Valparaiso, 18 vs. Saint Mary's-Ind., 16 vs. St. Joseph's-Ind.).
- Peters then added a season-high 21 points and 16 rebounds on Feb. 7 in a win at Syracuse, giving her four 15-rebound games and four 15-point/15-rebound outings in a fivegame span.
- Peters is the fifth Fighting Irish player with four 15-rebound games in a single <u>season</u>, with **Katryna Gaither** the last to do so (four in 1996-97). The others in this elite club are **Jane Politiski** (school-record seven in 1977-78, four in 1978-79), **Shari Matvey** (five in 1979-80) and **Letitia Bowen** (four in 1993-94).
- Peters became the first Notre Dame player in nearly 20 years to record back-to-back 15-point/15-rebound games. Letitia Bowen was the last to pull that off, doing so on Dec. 21, 1992, vs. No. 20 Georgia (16 points, 15 rebounds) and then again on Dec. 30, 1992, vs. Georgetown (16 points, 18 rebounds).
- Peters is the first Fighting Irish player with three 15-point/15-rebound games in a single season since 1996-97, when Katryna Gaither had four such outings, tying the school record also held by Jane Politiski (1977-78) and Shari Matvey (1979-80). Letitia Bowen is the only other Notre Dame player with

Notre Dame Superlatives In The BIG EAST Era (1995-96 to present)

- Longest winning streak: 23 games (Nov. 17, 2000-Feb. 14, 2001)
- Longest BIG EAST winning streak: 15 games (Jan. 5-Feb. 22, 2000)
- Longest losing streak: 3 games, four times (most recently: Feb. 24-March 3, 2007)
- Longest BIG EAST losing streak: 3 games, twice (most recently: Feb. 24-March 3, 2007)
- *Most points scored in a game: 128 at Mercer, Dec. 30, 2011
- *Most points scored in a BIG EAST game: 120 vs. Pittsburgh, Jan. 17, 2012
- Fewest points scored in a game: 38 vs. Villanova, Jan. 24, 2004
- Fewest points scored in a non-BIG EAST game: 39 vs. Villanova, March 9, 2003 (tournament)
- Most points allowed in a game: 106 by Connecticut, Dec. 8, 1998
- Most points allowed in a non-BIG EAST game: 96 by Connecticut, March 2, 1999 (tournament)
- Fewest points allowed in a game: 21 by Southeast Missouri State, Jan. 2, 2011
- Fewest points allowed in a BIG EAST game: 31 by St. John's, Feb. 13, 2002
- *Largest margin of victory: 86 at Mercer (128-42), Dec. 30, 2011
- *Largest margin of victory in BIG EAST game: 76 vs. Pittsburgh, Jan. 17, 2012
- *Largest margin of victory in home game: 76, twice (MR: vs. Pittsburgh, Jan. 17, 2012)
- *Largest margin of victory in road game: 86 at Mercer (128-42), Dec. 30, 2011
- Largest losing margin: 39 at Tennessee (89-50), March 17, 2002
- Most points allowed in a win: 93 by Illinois (101-93), Nov. 24, 1998
- Most points scored in a loss: 84 vs. Texas A&M (88-84, ot), Dec. 3, 1995
- Fewest points scored in a win: 38 vs. Villanova (38-36), Jan. 24, 2004
- Fewest points allowed in a loss: 48 vs. Villanova (48-45). Feb. 26, 2002
- *Largest deficit overcome to win a game: 18, twice (MR: vs. Duke (56-54), Nov. 26, 2011)
- Largest deficit overcome to win a home game: 15 vs. Pittsburgh (72-65), Feb. 28, 2006
- Largest lead given up in a loss: 17 vs. Texas Tech (69-65), March 25, 2000
- Most consecutive points scored: 36 vs. Southeast Missouri State (97-21), Jan. 2, 2011
- Most consecutive points scored (start of game): 36 vs. Southeast Missouri State (97-21), Jan. 2, 2011
- *Largest halftime lead: 43 vs. Indiana State (58-15), Nov. 13. 2011
- Largest halftime deficit: 26 at Tennessee (53-27), March 17, 2002
- *Highest field goal percentage: .702 (40-57) at Mercer,
- Dec. 30, 2011 Lowest field goal percentage: .220 (13-59) at Seton
- Hall, March 1, 2005
- Highest three-point percentage: 1.000 (5-5) vs. Duke, Nov. 17, 2004
- Highest free throw percentage: 1.000 (18-18) at Valparaiso, Nov. 30, 2004
- Most three-point field goals made: 13, twice (most recently: at Miami (Fla.), Jan. 2, 2002)
- *Most free throws made: 43 at Mercer, Dec. 30, 2011
- Most rebounds: 67 vs. Duke, Nov. 21, 1998 *Most assists: 33 vs. Pittsburgh, Jan. 17, 2012
- Most blocked shots: 16 vs. Boston College, Feb. 10, 2002
- Most steals: 36 vs. New Hampshire, Nov. 12, 2010 Most turnovers forced: 49 vs. New Hampshire,
- Nov. 12, 2010 Fewest turnovers committed: 3 at Maryland,
- Nov. 16, 2007

* - mark set during 2011-12 season





2011-12

Awards

F Natalie Achonwa BIG EAST Weekly Honor Roll (Feb. 6)

G Skylar Diggins

u əkyidi Diyyiliə
USBWA Player of the Year Midseason Watch List
John R. Wooden Award Midseason Top 20 List
BIG EAST Player of the Week (Jan. 9)
BIG EAST Player of the Week (Nov. 21)
BIG EAST Weekly Honor Roll (Jan. 30)
BIG EAST Weekly Honor Roll (Jan. 2)
BIG EAST Weekly Honor Roll (Nov. 28)
Junkanoo Jam (Freeport Division) All-Tournament Team
Preseason WNIT All-Tournament Team
Associated Press Preseason All-American
ESPN.com Preseason All-American
Sporting News Preseason First-Team All-American
Athlon Sports Preseason First-Team All-American
WBCA/State Farm Wade Trophy Watch List
Naismith Trophy Watch List
BIG EAST Preseason Player of the Year
Preseason All-BIG EAST (unanimous)

G Natalie Novosel

Lowe's Senior CLASS Award Finalist
USBWA Player of the Year Midseason Watch List
John R. Wooden Award Midseason Top 20 List
Junkanoo Jam (Freeport Division) MVP
BIG EAST Player of the Week (Dec. 19)
BIG EAST Weekly Honor Roll (Jan. 16)
Preseason WNIT All-Tournament Team
Sporting News Preseason Second-Team All-American
WBCA/State Farm Wade Trophy Watch List
Naismith Trophy Watch List
Preseason All-BIG EAST

F Devereaux Peters

USBWA Player of the Year Midseason Watch List
BIG EAST Player of the Week (Jan. 23)
BIG EAST Weekly Honor Roll (Jan. 30)
Associated Press Preseason All-American (hon. mention)
Sporting News Preseason Third-Team All-American
WBCA/State Farm Wade Trophy Watch List
John R. Wooden Award Watch List
Naismith Trophy Watch List
Preseason All-BIG EAST

F Markisha Wright

BIG EAST Freshman of the Week (Jan. 2)

Top Purcell Pavilion Crowds

T1. 1/15/01 #1 Connecticut W, 92-76 T1. 2/24/01 Georgetown W, 65-53 T1. 12/31/05 #1 Tennessee L, 51-62 T1. 1/5/08 #3 Tennessee L, 63-87 T1. 1/27/08 #1 Connecticut L, 64-81 T1. 12/7/08 #17 Purdue W, 62-51	11,418* 11,418* 11,418* 11,418* 11,418* 11,418* 10,825
T1. 2/24/01 Georgetown W, 65-53 T1. 12/31/05 #1 Tennessee L, 51-62 T1. 1/5/08 #3 Tennessee L, 63-87 T1. 1/27/08 #1 Connecticut L, 64-81 T1. 1/27/08 #17 Purdue W, 62-51	11,418* 11,418* 11,418* 11,418* 11,418* 10,825
T1. 1/5/08 #3 Tennessee L, 63-87 T1. 1/27/08 #1 Connecticut L, 64-81 T1. 12/7/08 #17 Purdue W, 62-51	<u>11,418*</u> <u>11,418*</u> <u>11,418*</u> <u>11,418*</u> <u>10,825</u>
T1. 1/5/08 #3 Tennessee L, 63-87 T1. 1/27/08 #1 Connecticut L, 64-81 T1. 12/7/08 #17 Purdue W, 62-51	11,418* 11,418* 10,825
T1. 1/27/08 #1 Connecticut L, 64-81 T1. 12/7/08 #17 Purdue W, 62-51	11,418* 11,418* 10,825
T1. 12/7/08 #17 Purdue W, 62-51	10,825
	10,825
7. 12/2/07 Michigan W, 77-46	10.000
8. 1/27/09 Rutgers L, 68-78	10,082
7. 12/2/07 Michigan W, 77-46 8. 1/27/09 Rutgers L, 68-78 9. 2/8/09 #25 DePaul W, 62-59 10. 2/10/02 #16 Boston College W, 60-44	10,011
10. 2/10/02 #16 Boston College W, 60-44	
11. 3/19/01 Michigan (NCAA) W, 88-54	
12. 12/3/06 Indiana L, 51-54	9,494
13. 1/4/03 #7 Purdue L, 54-71	
T14. 12/31/09 #18 Vanderbilt W, 74-69	
T14. 1/24/10 #16 West Virginia W, 74-66	
T14. 2/6/10 Pittsburgh W, 86-76	
T14. 2/14/10 DePaul W, 90-66	
T14. 2/23/10 Marquette W, 82-67	
T14. 3/1/10 #1 Connecticut L, 51-76	
T14. 12/5/10 Purdue W, 72-51	9,149*
T14. 1/8/11 #2 Connecticut L, 76-79	9,149*
T14. 1/23/11 St. John's W, 69-36	
T14. 2/12/11 Rutgers W, 71-49	9,149*
T14. 2/26/11 Cincinnati W, 66-48	
T14. 12/18/11 #8 Kentucky W, 92-83	9,149*
T14. 12/28/11 Longwood W, 92-26	6 9,149*
T14. 1/7/12 #2 Connecticut W, 74-67 (ot) 9,149*
T14. 1/21/12 Villanova W, 76-43	9,149*
T14. 1/23/12 #7 Tennessee W, 72-44	9,149*
T14. 2/5/12 DePaul W, 90-70	

* = indicates sellout crowd (11,418 thru '08-09; currently 9,149) Rankings from AP poll // Boldface games played in 2011-12

BIG	
EAST	

three 15/15 games in a single season, doing so during the 1992-93 campaign.

Peters became the first Fighting Irish player with three consecutive double-doubles since the 2004 NCAA Championship, when Jacqueline Batteast did so against Missouri State (17p/11r), Middle Tennessee (22p/12r) and No. 5/7 Penn State (22p/12r) from March 21-27, 2004.

The Diggins Factor

Notre Dame has posted an 84-15 (.848) record

in the past three seasons, a mark that can be traced in no small part to the arrival of guard Skylar Diggins. The South Bend native has helped lead the Fighting Irish to a spot in the 2011 NCAA national championship game and a berth in the 2010 NCAA Sweet 16. as well as a 13-9 record against AP Top 25 teams (7-7 vs. the AP

ND Before & Since Skylar Diggins' Arrival		
	'07-09	<u>'10-12</u>
PPG	72.7	78.6
90p gms	11	21
30p wins	15	31
Opp <40p	2	12
Opp <50p	14	34
FG%	.434	.472
APG	14.8	18.1
A/TO ratio	0.94	1.07
SPG	10.7	13.1
Opp TO/gm	20.5	22.8
NOTE: ND played 97 games in three years prior to Diggins' arrival for 2009- 10 season, has played 99 games since.		

Top 10) and an active 63-game winning streak against unranked opponents (not appearing in the AP poll) since the start of the 2009-10 season.

Upon closer examination, Notre Dame's 15 losses in Diggins' career primarily have been verdicts that could have gone either way, with nine decided by single digits (five that were in doubt inside the final minute), and two that went to overtime.

With Diggins in uniform, the Fighting Irish have posted two of the top 10 most prolific offensive seasons in school history, averaging 77.0 ppg. last year after logging 77.1 ppg. in her freshman season (and Notre Dame is on pace to go well beyond those figures this year).

In addition, thanks to Diggins' penchant for steals (she has a 2.28 spg. career mark), the Fighting Irish have recorded the top two singleseason steal marks in program history with 495 thefts last year and 450 steals the season before. Last season also saw Notre Dame post the third-best defensive scoring average in school history, allowing just 56.2 ppg. (the best since the 2000-01 Fighting Irish yielded 55.8 ppg. en route to the national championship).

A Rally To Remember

record by digging Notre Dame tied a ut of an 18-point s 6 Duke, 56-54

on Nov. 26 in the Junkanoo Jam Freeport Division championship game at St. Georges High School in Freeport, Bahamas.

	chool record by digging ou d-half hole to defeat No. 7/6
N	D Largest Comeback Wins
18	vs. Duke (11/26/11) - W, 56-54 (trailed 38-20 - 19:15 left in 2nd)
18	at Vanderbilt (12/30/08) - W, 59-57 (trailed 46-28 - 15:56 left in 2nd)
16	vs. Connecticut (3/30/01) - W, 90-75 (trailed 47-31 - 2:02 left in 1st)
15	vs. Pittsburgh (2/28/06) - W, 72-65 (trailed 38-23 - 2:26 left in 1st)

Nearly three years earlier on Dec. 30, 2008, the Fighting Irish trailed 46-28 at No. 20/19 Vanderbilt with 15:56 left and came back to win, 59-57 at Memorial Gym in Nashville, Tenn.

This year's comeback victory over Duke marked the fourth time in program history Notre Dame has ralled from a deficit of 15 points or more to post a victory, with all four of these comebacks occurring in the past 11 seasons.

Beat The Clock

Senior guard Natalie Novosel hit a running bank shot at the foul line as the buzzer sounded to give Notre Dame a 56-54 win over No. 7/6 Duke on Nov. 26 in the Junkanoo Jam Freeport Division championship game at St. Georges High School in

Freeport, Bahamas. Novosel's buzzer-beater was the first winning shot at the horn by a Notre Dame player since Jan. 10, 2006,

Novosel In Crunch Time 11/15/10 vs. #15 UCLA (go-ahead FG at :08.6 of 1st OT) 1/8/11 vs. #2 Connecticut (go-ahead FG with :30.8 left) 2/28/11at #12/11 DePaul (assist on go-ahead FG by Devereaux Peters with :30 left) 11/26/11 vs. #7/6 Duke (winning FG with :00 left)

when Megan Duffy scored the last of her career-high 32 points with an off-handed layup at the overtime siren to earn a 67-65 win over Marguette at Purcell Pavilion.

Notre Dame also has had several players nail winning shots in the final minute of games during recent seasons. Prior to Novosel, Ashley Barlow was the last Fighting Irish player to pull off such late-game heroics, canning a three-pointer with 34.2 seconds remaining to help Notre Dame take a 74-73 win at Syracuse on Jan. 30, 2010.

Another notable recent "beat-the-clock" moment for Notre Dame occurred on Dec. 5, 2007, when Charel Allen sank a foul-line jumper with 0.8 seconds remaining in overtime, lifting the Fighting Irish to an 86-84 win at Bowling Green.

The Model Of Consistency

The Jan. 23 win over No. 7/9 Tennessee marked the end to a remarkable streak, as senior quard/ tri-captain Natalie Novosel was held to four points, her first single-digit point total since March 7, 2011, when she had eight points in

76 Katryna Gaither

24 Beth Morgan

22 Sandy Botham

22 Ruth Riley

27 ♦Natalie Novosel

ND Consecutive Games

Scoring In Double Figures

(Dec. 28, 1994-Jan. 21, 1997)

(March 8, 2011-Jan. 21, 2012)

(Feb. 10, 1994-Jan. 19, 1995)

(Dec. 3, 2000-Feb. 27, 2001)

(Dec. 4, 1987-Feb. 25, 1988)

Notre Dame's 71-67 BIG EAST Championship semifinal win over No. 9/13 DePaul at the XL Center in Hartford, Conn. Novosel's

27-game double-digit

scoring streak is the second-longest in school history, and was the longest by a Fighting Irish player in 15 seasons.

Katryna Gaither staked an ironclad claim to the school record with a remarkable 76-game double-figure scoring streak from 1994-97.

A Grand Trio

Notre Dame has had two of its captains score their 1,000th career point this season - senior

Heart

2

The

guard **Natalie Novosel** hit the milestone on a free throw with 14:20 remaining on Nov. 13 against Indiana State, while fifth-year senior forward **Devereaux Peters** reached the landmark on a layup 16:52 left on Dec. 28 vs. Longwood.

Novosel currently ranks 16th in school history with 1,350 points, while Peters became the

30th member of the Fighting Irish 1,000-Point Club and presently stands 23rd with 1,168 points. Together

with junior

	ND 1,000-Point Scorers
8.	Charel Allen ('04-'08) 1,566
9.	Ashley Barlow ('06-'10) 1,492
10.	Skylar Diggins ('09-pres.) 1,482
14.	Lindsay Schrader ('05-'10) 1,429
15.	Shari Matvey ('79-'83) 1,373
16.	♦Natalie Novosel ('08-pres.) 1,350
21.	Heidi Bunek ('85-'89) 1,202
22.	Krissi Davis ('87-'91) 1,194
23.	Devereaux Peters ('07-pres.) 1,168

guard **Skylar Diggins** (10th with 1,482 points), Notre Dame has three active players in that elite Fighting Irish club for the third time in school history. In both 2000-01 and 2009-10, Notre Dame also had three 1,000-point players on the roster, with the third reaching that total in her final career game (**Kelley Siemon** in 2001 NCAA national championship game vs. Purdue, **Melissa Lechlitner** in 2010 NCAA Sweet 16 game vs. Oklahoma).

The Fighting Irish could have a fourth player reach the scoring millennium later this season — fifth-year senior guard **Brittany Mallory** has 903 career points. Should Mallory hit the 1,000-point mark, it would be the first time in the 35-year history of Notre Dame women's basketball that a quartet of active 1,000-point scorers were on the roster at the same time.

What's more, Peters became the seventh player from Notre Dame's 2009-10 NCAA Sweet 16 team to reach the 1,000-point plateau during her career, along with Diggins, Novosel, Lechlitner, **Ashley Barlow** (ninth at 1,492), **Lindsay Schrader** (14th at 1,429) and **Becca Bruszewski** (25th at 1,148) — and that doesn't even include Mallory, who also was part of that season's 13-player roster.

More Than Tough Enough

Fifth-year senior guard/tri-captain **Brittany Mallory** reached a somewhat-overlooked and key career milestone on Feb. 7 at Syracuse, as she set a school record with 137 career games played, topping the total of her former teammate and co-captain **Becca Bruszewski**, who played in 137 games from 2007-11.

Aside from the 2008-09 season that Mallory largely missed after injuring her knee in the seventh game at Michigan, she has missed only three other games in her career to date — one as a freshman in 2007-08 (at Richmond) due to an acute illness and two last season (at Kentucky, vs. IUPUI) following an ankle injury suffered against UCLA.

Not bad for a player who also was an All-America lacrosse standout coming from the McDonogh School in suburban Baltimore. In fact, head coach **Muffet McGraw** foreshadowed Mallory's endurance at Notre Dame way back on Signing Day, when she said — "You know she's going to be tough when she's used to getting beat in the head with a lacrosse stick every day."

Game #25 Recap: Syracuse

After the final horn sounded in the Carrier Dome and Notre Dame had its 21st straight victory, Fighting Irish head coach **Muffet McGraw** grimaced when she looked at the stat sheet.

Sure, **Devereaux Peters** had 21 points and **Kayla McBride** added 19, season-highs for both players, in No. 2 Notre Dame's 74-55 win over Syracuse on Tuesday night, but McGraw wasn't happy with all the missed long-range shots and the three shot-clock violations.

Still, Notre Dame (24-1, 11-0 BIG EAST) improved its road record to 12-1 against Syracuse (15-10, 4-7), which lost at home by 41 points to No. 3 Connecticut two weeks earlier.

Skylar Diggins, the Fighting Irish's leading scorer, finished with 11 points, all in the second half, and they were key. She scored five straight points to get the Fighting Irish going after the Orange had pulled within 49-39 on a 3-pointer by Rachel Coffey and two free throws by Shakeya Leary midway through the half.

Brittany Mallory had seven points in the 137th game of her Notre Dame career, a school record. Former star **Becca Bruszewski** played in 136 games from 2007-11.

Iasia Hemingway had 15 points to lead the Orange, but 11 came from the free throw line as she finished 2 of 13 from the field. **Kayla Alexander** added 11 points for Syracuse.

After a slow start — both teams combined to shoot 5 of 22 in the first five minutes — the Fighting Irish settled down and pulled away with a 16-4 run despite little help from Diggins. McBride more than made up for that with six points in the spurt, her jumper from the right wing giving Notre Dame a 20-8 lead midway through the period.

The lead ballooned to 30-12 with 4:39 left on consecutive layups by McBride and Peters. The Orange were held scoreless for nearly five minutes until Leary's follow with 3:26 left and trailed 38-19 at halftime. Syracuse shot 18.8 percent (6 of 32) in the half, repeatedly misfiring from in close, and finished the game 18 of 61 (29.5 percent).

After Mallory hit a three-pointer to open the second half, the Orange ran off 11 consecutive points, two baskets coming on follows by Hemingway and Alexander as Syracuse began to assert itself on the glass. A pullup jumper in the lane by **Phylesha Bullard** and a three-point play by Alexander moved the Orange within 41-30 with 15:20 left.

Diggins' layup, her first points of the game, stopped the surge and Mallory's layup gave Notre Dame a 45-30 lead with 13:52 to go.

The Fighting Irish put the game out of reach with a 13-4 run keyed by Diggins, who scored five consecutive points, the last on a rebound of her missed free throw. Consecutive three-point plays by McBride and Peters gave Notre Dame a 62-43 lead with 7:30 left.

Beyond The Box Score — Syracuse

- Notre Dame earns its ninth consecutive road win, its longest success string on opponents' home courts since a 10-game road winning streak from Nov. 17, 2000-Feb. 14, 2001.
- Notre Dame improves to 7-0 this season when playing the second of two games in

For the third consecutive year, the Notre Dame women's basketball team will be front and center in the South Bend and greater Michiana communities with its groundbreaking outreach program (renamed "Heart of the Irish"), which will involve numerous interactive events during the 2011-12 season. The goal of this year's "Heart of the Irish" program is to highlight community leaders who are making a difference, as well as encourage fans to give back to their community and make an impact through a variety of special initiatives.

The first of five cornerstone events for the 2011-12 "Heart of the Irish" drive took place on **Dec. 2**, when Notre Dame played host to Penn at Purcell Pavilion. During that game, the Fighting Irish held their seventh annual **Teddy Bear Toss**, collecting new teddy bears and other stuffed animals for patients at Riley Children's Hospital, which serves many Michiana children, as well as local youth patients. The highlight of the event came at halftime, when fans were invited to toss their stuffed animals onto the court, where they were then collected by volunteers, including member of the U.S. Marine Corps.

Notre Dame's second outreach event, called **Food For Friends**, was held in conjunction with the Fighting Irish BIG EAST Conference opener against Marquette on **Dec. 7** at Purcell Pavilion. Fans were invited to bring to the game a variety of non-perishable food items that were collected and subsequently delivered as part of the Food Drive for the St. Joseph County chapter of the Saint Vincent de Paul Society.

Notre Dame's third special "Heart of the Irish" event was entitled **Reading One on One** and it took place **Jan. 17**, when the Fighting Irish played host to Pittsburgh at Purcell Pavilion. That evening, the team collected children's books for the South Bend Community School Corporation in support of the Public Education Foundation.

The Fighting Irish will hold their annual fund-raising game in support of breast cancer awareness and research this Sunday, Feb. 12 (3:30 p.m. ET vs. West Virginia) at Purcell Pavilion. Known locally as the Pink Zone game (and nationally renamed as Play4Kay), it will feature numerous informational booths and donation opportunities for fans to contribute to the fight against breast cancer, with the highlight being the always-memorable halftime ceremony to honor those who have been touched by (and in many cases, conquered) the disease. Last year, Notre Dame raised more than \$130,000 through its Pink Zone game for the Foundation of Saint Joseph Regional Medical Center and the Kay Yow Cancer Fund, lifting its threeyear donation total to more than a guarter of a million dollars.

The last event in the "Heart of the Irish" series comes on Valentine's Day (Feb. 14), when Notre Dame welcomes Providence to Purcell Pavilion for a 7 p.m. (ET) tipoff. This will be the inaugural **Splish Splash**, in which fans can bring towels, wash cloths or toiletries such as small bottles of shampoo, soap or toothpaste for the YWCA of St. Joseph County.

Throughout the season, the Fighting Irish also will recognize community leaders who have made exceptional contributions.

In addition to this five-event series, Notre Dame women's basketball will take part in a cooperative effort with the University's Office of Sustainability as the Fighting Irish encourage all fans to recycle in their daily lives, particularly when they attend Notre Dame basketball games at Purcell Pavilion.

Originally called the "Spirit of Giving" program, Notre Dame's community outreach efforts began in earnest during the summer of 2009. Since then, Fighting Irish players, coaches, staff and fans have taken part in hundreds of hours of service projects designed to give back to the South Bend and greater Michiana communities.

The Notre Dame women's basketball team was honored for its community outreach efforts in 2008-09, receiving the Trophy Award (symbolic of the Fighting Irish program with the most service hours in one academic year) from the Notre Dame athletics department.





Record

INDIVIDUAL CAREER RECORDS

Scoring Average

Sc	oring Average	BOG
1.	Beth Morgan (1993-97)18.6	旲
2.		
3.	Ruth Riley (1997-2001)15.8	pdate
4.	Jacqueline Batteast (2001-05)15.2	a
5.	◆Skylar Diggins (2009-p)15.0	e

Career 20-Point Games

- Jacqueline Batteast (2001-05)32 5 Charel Allen (2004-08).....29
- Trena Keys (1982-86)29 7. ♦Skylar Diggins (2009-p)27

Highest Field Goal Percentage (min. 400 att.)

З.	Heidi Bunek (1985-89)	
4.	Sandy Botham (1984-88)	588 (594-1010)
5.	Krissi Davis (1987-91)	

- 7.

Most 3-Point Field Goals Made

3.	Beth Morgan (1993-97)	231
4.	Niele Ivey (1996-2001)	
5.	Megan Duffy (2002-06)	

6. ♦Brittany Mallory (2007-p)......140

Most Free Throws Made

1.	Ruth Riley (1997-2001)518
2.	Beth Morgan (1993-97)447
З.	Megan Duffy (2002-06)403
4.	♦Natalie Novosel (2008-p)

Most Rebounds

5.	Mary Beth Schueth (1981-85)	853
6.	Lindsay Schrader (2005-10)	828
7.	Margaret Nowlin (1988-92)	826
8.	Devereaux Peters (2010-11)	790

Me	ost Assists	
4.	Karen Robinson (1987-91)	.579
5.	Coquese Washington (1989-93)	.554
-		

Skylar Diggins (2009-p)444 7.

Most Blocked Shots

1.	Ruth Riley (1997-2001)	370
2.	Devereaux Peters (2007-p)	185
3.	Amanda Barksdale (1999-2002)	170

Most Steals

3.	Ashley Barlow (2006-10)	281
	Mary Gavin (1984-88)	281
5.	Brittany Mallory (2007-p)	252
6.	Karen Robinson (1987-91)	228
7.	Skylar Diggins (2009-p)	226
	Krissi Davis (1987-91)	226

Games Played

uu		
1.	Brittany Mallory (2007-p)	137
2.	Becca Bruszewski (2007-11)	136
3.	Niele Ivey (1996-2001)	132
4.	Melissa Lechlitner (2006-10)	131
	Ruth Riley (1997-2001)	131
	Sheila McMillen (1995-99)	131
7.	Natalie Novosel (2008-p)	130
	Ashley Barlow (2006-10)	130
	Alicia Ratay (1999-2003)	130
	Julie Henderson (1996-2000)	130
	◆Devereaux Peters (2007-p)	115

three days (the Fighting Irish won 90-70 over No. RV/23 DePaul on Feb. 5 at Purcell Pavilion).

- Notre Dame is 52-5 (.912) all-time against New York schools, including a 20-4 (.833) record on the road.
- Notre Dame moves to 25-2 all-time against Syracuse (21-0 in BIG EAST regular-season play) and picks up its 12th consecutive win over the Orange, matching the longest winning streak in the series (also 1990-2002).
- The Fighting Irish are 12-1 all-time against Syracuse on the road, having won the past 12 visits to central New York (including all four at the Carrier Dome).
- Syracuse becomes the third opponent against which Notre Dame has at least 25 series wins, joining Marquette (31) and Georgetown (25).
- Tuesday's margin of victory was the largest for the Fighting Irish at Syracuse since Jan. 21, 2004, when Notre Dame defeated the Orange, 64-35 at old Manley Field House (this was the largest winning margin for the Fighting Irish in four visits to the Carrier Dome).
- Notre Dame has scored at least 70 points in 22 of the 27 series games against Syracuse, including eight of the past nine.
- Notre Dame has won its last nine games by at least 15 points with only opponent managing to score more than 60 points in that span (DePaul on Feb. 5).
- The Fighting Irish finished with a +10 rebounding margin against the top rebounding squad in the BIG EAST and one of the top-10 board crews in the country (Syracuse entered with a league-leading 47.7 rpg. second-best in the nation - and a +11.7 rebounding margin that was seventh-best in the nation according to Monday's NCAA statistics report).
- Syracuse's 11-0 run in the second half was the longest string of consecutive points against Notre Dame this season, topping Kentucky's 9-0 run on Dec. 18.
- McBride tied her season high with 19 points, having first hit that mark on Dec. 7 against Marquette at Purcell Pavilion.
- Sophomore forward Natalie Achonwa tied her season best with eight rebounds, a figure she also posted on Dec. 20 against UCF at Purcell Pavilion.

Polling Station

Notre Dame is ranked No. 2 in this week's Associated Press poll, its 14th consecutive week in the top five of the media balloting. The Fighting Irish also earned a preseason No. 2 ranking that was their highest since the final 2000-01 poll (taken before the the NCAA Championship), and also was the highest Notre Dame had ever been ranked in the AP preseason poll, topping its No. 4 debut in 2009-10.

Notre Dame received six first-place votes in the 2011-12 AP preseason poll (and four the following week), the first time it received consideration for the top spot since March 11, 2001, when the Fighting Irish earned five first-place votes (they were ranked No. 2 after falling at Connecticut, 79-76 in the BIG EAST tournament final). The previous week, Notre Dame had 33 first-place votes in its sixth week with the No. 1 ranking in the AP poll.

▯▯▯ॾॎॖॗॗॗॗॗॎढ़ॗॗॗॗॗॗॗॗ

This week's No. 2 ranking marks the 91st consecutive AP poll appearance for the Fighting Irish, extending the program record that started with the AP preseason poll in 2007-08 (the old record was 59 consecutive weeks from 1998-2001). In fact, every current Notre Dame player has competed for a ranked Fighting Irish squad throughout her career, spending more than half (53) of those appearances in the AP Top 10.

This year's No. 2 preseason ranking also represents the 12th time in the past 13 years (starting with the 1999-2000 campaign) that Notre Dame has ap-

peared in the initial AP poll, something only nine schools in the nation have done -Connecticut, Duke and Tennessee have shown up in all 13 during that span, while Georgia, North Carolina, Oklahoma and Stanford join the Fighting Irish with 12 preseason AP poll berths.

Notre Dame has been ranked in the AP poll for 230 weeks during the program's

35-year history, with every one of those appearances coming in the Muffet McGraw era (since 1987-88). McGraw ranks 11th among all active NCAA Division I head coaches for weeks in the AP poll, and 20th all-time in that category.

In addition, the Fighting Irish are No. 2 in this week's ESPN/USA Today/WBCA coaches' poll, holding that spot for the fifth consecu-

tive week after they also held it for the first two weeks of the season. Like the AP poll, Notre Dame earned its best-ever preseason ranking (second) in the coaches' poll, topping its No. 5 placement to begin the 2000-01 campaign. The Fighting Irish also collected five first-place votes in this year's preseason coaches' survey (and two a week later), their first nods for the top spot since the final '00-01 balloting, when they received all 40 first-place votes after winning the national championship.

Notre Dame has been ranked in the

coaches' poll for 92 of the past 93 weeks, falling just outside the Top 25 in the final poll of the 2008-09 season. Nevertheless, the Fighting Irish have appeared in the coaches' poll for a total of 223 weeks during their history (all coming during McGraw's tenure).



1. Summitt (Tenn) 613 Landers (UGa) 2. 474 VanDerveer (Stan) 421 3. 10. Blair (TAMU) 260 11. ♦McGraw (ND) 230 All-Time D-I Coaches 1. Summitt (Tenn) 613 2. Landers (UGa) 474 VanDerveer (Stan) 421 3 19. Blair (TAMU) 260 20. ♦McGraw (ND) 230 21. Weller (Md) 227 NOTE: through Feb. 6 AP poll; most

AP Poll Appearances

As Player & Coach

(active coaches only)

Sylvia Crawley (Boston Coll.)

June Daugherty (Wash. St.)

MaChelle Joseph (Ga. Tech)

Joanne McCallie (Duke)

Muffet McGraw (ND)

Katie Meier (Miami-Fla.)

Jennifer Rizzotti (Hartford)

Dawn Staley (S. Carolina)

Charli Turner-Thorne (Ariz. St.)

Coquese Washington (Penn St.)

Terri Williams-Flournoy (G'town)

coaches shown have made AP poll

with current teams except Daugherty

(did so at Boise State and Washing

Olivier are coaching at their alma

. Turner-Thorne is on sab-

Butler and

on) and Olivier (UCLA)

batical for the 2011-12 season

NOTES: Current teams listed ...

Kim Mulkey (Baylor)

Kathy Olivier (UNLV)

Amanda Butler (Florida)

Cori Close (UCLA)

Nell Fortner (Auburn)

AP Poll Appearances

Active D-I Coaches

This marks the fourth consecutive season Notre Dame has been ranked in the top 10 of the ESPN/USA Today/WBCA poll, as well as 10 of the past 14 campaigns (1998-99 to present).

More Polling Data

Notre Dame head coach **Muffet McGraw** is one of 31 people in NCAA Division I women's basketball history who have both played for and coached a team that has appeared in the Associated Press Top 25 poll.

Besides her 230 AP poll appearances while coaching at Notre Dame, McGraw was the starting point guard at Saint Joseph's (Pa.) as a senior in 1977, helping the Hawks to No. 3 in the nation.

Of the 31 people on this list, 16 currently are NCAA Division I head coaches (see accompanying chart), with McGraw and Baylor's **Kim Mulkey** are the only active skippers to play for and coach a team in the AP poll, and coach that team to a national title (McGraw in 2001, Mulkey in 2005).

Half And Half

During the past 11 seasons, Notre Dame has been nearly unbeatable when it has the lead at halftime. The Fighting Irish are 238-18 (.930) since the start of the 2000-01 campaign when they go into the dressing room with the lead, including wins in 166 of their last 178 such contests (.933).

What's more, in the past three seasons (2009-10 to present), Notre Dame is 75-1 (.987) when leading at the half, with the only loss coming on April 5, 2011, in the NCAA national championship game at Conseco Fieldhouse in Indianapolis (Notre Dame led Texas A&M, 35-33 at intermission before falling 76-70).

The Best Offense Is A Good Defense...

During the past 17 seasons, Notre Dame has discovered that a solid defensive effort can almost certainly guarantee a victory. In fact, since the beginning of the 1995-96 season (Notre Dame's first in the BIG EAST Conference), the Fighting Irish have an amazing 250-15 (.943) record when they hold their opponents below 60 points in a game, including 20 contests this year.

...But Sometimes You Have To Score If You Want To Win

Not resting solely on its defensive laurels, Notre Dame also seemingly has found the magic mark when it comes to outscoring its opponents. During the past 17 seasons (since 1995-96), the Fighting Irish are 165-6 (.965) when they score at least 80 points in a game. The only blemishes on that record are three overtime losses to Texas A&M (88-84) and Michigan State (87-83) in 1995 and UCLA (86-83 in double OT) in 2010, as well as a 106-81 loss to Connecticut in 1998, an 81-80 loss to DePaul in 2008, and a 94-81 setback at Baylor in 2011.

In the past three years (2009-10 to present), Notre Dame is 42-2 (.955) when topping the 80-point mark, having reached that level in 13 games this season and winning 12 times.

12

Now That's A Home Court Advantage

One of the hallmarks of Notre Dame's success has been its stellar play at home. In fact, the Fighting Irish have been virtually untouchable at home in recent years, winning 217 of their last 244 games (.889) at the 9,149-seat Purcell Pavilion, including winning streaks of 51 and 25 games in that span (and an active run of 20 in a row). Notre Dame also has a 118-19 (.861) record in BIG EAST Conference play at the former Joyce Center, sporting a programrecord 31-game league winning streak at home before it ended with a 48-45 loss to Villanova in the '02 home finale.

The Fighting Irish have been particularly strong when it comes to non-conference games at home, winning 101 of their last 109 non-BIG EAST contests (.927) at Purcell Pavilion, dating back to the 1994-95 season. Five of the eight losses in that span came at the hands of Big Ten Conference opponents (four by 12 points or less) - Wisconsin in 1996 (81-69), Purdue in 2003 (71-54), Michigan State in 2004 (82-73 OT), Indiana in 2006 (54-51) and Minnesota in 2009 (79-71) - with the other defeats coming to Tennessee in 2005 (62-51) and 2008 (87-63), and to UCLA in 2010 (86-83 in 2OT). The Purdue loss also snapped a 33-game nonconference home winning streak which began after the UW setback.

Since its inaugural season in 1977-78, Notre Dame has played all of its games at the former Joyce Center, posting a 367-88 (.807) record at the venerable facility. Three times (1999-2000, 2000-01 and 2003-04), the Fighting Irish went a perfect 15-0 at home, which was the school record for home victories in a season prior to the 2009-10 campaign, when Notre Dame went 16-1, capped by an 84-66 triumph over Vermont in the second round of the NCAA Championship.

Irish Are The Hottest Ticket In Town

The past two seasons have seen an unprecedented surge in fan support for Notre Dame women's basketball, as the Fighting Irish set new program records for the highest year-end NCAA attendance ranking (fourth in 2009-10), highest average attendance (8,553 fans per game in 2010-11) and most sellouts in a single season (six in 2009-10). And, as the old saying goes — "you ain't seen nothin' yet."

For the third consecutive year, Notre Dame fans exhausted the program's season ticket packages (7,500) and have snapped up singlegame ducats at a rate that helped the Fighting Irish already sell out a school record-tying six games (Dec. 18 vs. Kentucky, Dec. 28 vs. Longwood, Jan. 7 vs. Connecticut, Jan. 21 vs. Villanova, Jan. 23 vs. Tennessee, Feb. 5 vs. DePaul), and put two others (Sunday vs. West Virginia and Feb. 25 vs. USF) within striking distance of a sellout.

What's more, through its first 13 home games this season, Notre Dame is averaging 8,780 fans per game (good for fourth in the nation), including those aforementioned six sellouts (9,149). The Fighting Irish now have posted 17 sellouts in the past three seasons and 23 in program history.

While some additional tickets may be avail-

2011-12 Signees



Notre Dame head women's basketball coach **Muffet McGraw** announced Nov. 9 that three of the country's top high school student-athletes have chosen to continue their academic and athletic careers with the Fighting Irish, each signing a National Letter of Intent to attend Notre Dame beginning in the fall of 2012.

Hannah Huffman, a 5-9 guard from Diablo, Calif. (Carondelet High School), Jewell Loyd, a 5-10 guard from Lincolnwood, Ill. (Niles West High School) and Michaela Mabrey, a 5-10 guard from Belmar, N.J. (Manasquan High School) all made their official commitments to the Fighting Irish during the early signing period.

All three student-athletes are rated among the top 40 players in the country by various national recruiting services. As a group, this trio currently is ranked No. 3 by multiple recruiting outlets and is a consensus top-10 class by all major services, giving Notre Dame a Top 25 class for the 16th consecutive year, a streak only two other schools in the country (Connecticut and Tennessee) can match.

A capsule look at the newest additions to the Notre Dame women's basketball program follows:

HANNAH HUFFMAN, 5-9, G (Diablo, Calif./Carondelet)

Statistics/Records: Beginning fourth year at Carondelet (combined record of 85-14, 859) ... career per-game statistical averages of 11.8 points, 4.5 rebounds, 3.5 assists and 2.7 steals ... coming off best season to date in 2010-11, helping Carondelet to 29-4 record and No. 20 national ranking by MaxPreps while averaging 16.3 ppg., 6.3 rpg., 3.6 apg., 3.5 apg. and 1.2 bpg. (led team in scoring assists and steals, finished second in rebounds and blocks) ... shot 53-percent from the floor, including 48-percent from three-point line, both of which also were team highs ... averaged 31.0 ppg. in final three games of state tournament, including a game-high 30 points in NorCal Division I championship game vs. Berkeley ... also played for high-powered East Bay Xplosion AAU team.

Awards/Honors: Sporting News honorable mention All-American (2011)... NorCal Preps/Rivals.com Northern California Division I Player of the Year (2011) ... consensus all-state selection in 2011 ... three-time first-team all-state choice in her class ... 2011 first-team all-region pick ... 2011 San Francisco Chronicle Contra Costa/Tri-Valley Player of the Year ... 2011 first-team all-metro selection ... ranked 27th by All-Star Girls Report ... ranked 52nd by ESPN Hoopgurlz ... ranked 63rd by Blue Star Basketball.

JEWELL LOYD, 5-10, G (Lincolnwood, III./Niles West)

Statistics/Records: Entering fourth year as starter at Niles West (combined record of 71-22, .763) ... career per-game statistical averages of 25.0 points, 11.7 rebounds, 4.7 assists, 4.0 steals and 3.3 steals ... begins senior year with 2,241 career points, and could become just seventh player in Illinois girls' basketball history to score 3,000 points (only the third in 20 years) ... as a junior in 2010-11, averaged 30.1 ppg., 15.0 rpg., 4.5 spg., 4.1 apg. and 3.2 bpg., while registering 24 double-doubles (including one triple-double) and shooting 53-percent from the field ... played AAU ball for Midwest Elite with career per-game statistical averages of 24.0 points, 11.0 rebounds, 5.3 assists, 4.3 steals and 3.0 blocks ... member of 2010 USA Basketball Under-17 World Championship Team that went 8-0 and captured the gold medal in Toulouse, France ... averaged 8.6 points and 4.0 rebounds per game while shooting .460 from the field and .353 from the three-point line.

Awards/Honors: Naismith Player of the Year Watch List (2012) ... MaxPreps honorable mention All-American (2011) ... ESPN Rise Underclass All-American (2010) ... three-time all-state, all-area and all-conference selection ... ranked No. 3 in Class of 2012 by Blue Star Basketball, All-Star Girls Report and Collegiate Girls Basketball Report ... ranked No. 4 by ESPN Hoopgurtz.

MICHAELA MABREY, 5-10, G (Belmar, N.J./Manasquan)

Statistics/Records: Beginning fourth prep season (third at Manasquan)... career per-game statistical averages in two seasons at Manasquan of 24.8 points, 7.3 rebounds, 3.2 assists and 1.8 steals... as a junior in 2010-11, averaged 23.4 ppg., 9.0 rpg., 5.9 apg. and 3.8 spg., while knocking down 42 three-pointers and .883 from the free throw line ... sparkled on AAU circuit, playing for New Jersey Demons.

Awards/Honors: 2011 second-team all-state selection ... 2011 all-metro (tri-state) first-team pick ... 2011 Coast Star Offensive Player of the Year ... 2010 Newark Star-Ledger Sophomore of the Year ... three-time all-region and all-conference choice ... ranked 20th by Blue Star Basketball ... ranked 32nd by ESPN Hoopgurtz ... ranked 36th by All-Star Girls Report ... ranked 76th by Collegiate Girls Basketball Report.

Notre Dame Incoming Class of 2012

Nou'c Burne moonning	
Hannah Huffman	5-9, G, Diablo, Calif. (Carondelet)
Jewell Loyd	5-10, G, Lincolnwood, III. (Niles West)
Michaela Mabrey	5-10, G, Belmar, N.J. (Manasquan)



S

ē



Notre Dame women's basketball incoming freshmen guards Jewell Loyd (Lincolnwood, III./Niles West HS) and Michaela Mabrey (Belmar, N.J./Manasquan HS) have been selected to participate in the McDonald's and Women's Basketball Coaches Association (WBCA) High School All-America games next month. In addition, the third Fighting Irish signee for next season - guard Hannah Huffman (Diablo, Calif./Carondelet HS) - was chosen as a WBCA high school honorable mention All-American, making her an alternate for this year's WBCA game.

Loyd and Mabrey will be the first pair of future Fighting Irish women's basketball players (and the sixth and seventh overall) to compete in the same McDonald's game since its inception in 2002, joining the likes of Courtney LaVere (2002), Crystal Erwin (2003), Lindsay Schrader (2005) and current Fighting Irish All-Americans Devereaux Peters (2007) and Skylar Diggins (2009). Loyd will play for the West team and Mabrey will suit up for the East squad in this year's McDonald's High School All-America Game, which will be played at 7:30 p.m. (ET) March 28 and will be televised live nationally by ES-PNU from the United Center in Chicago.

Diggins was named the Most Valuable Player of the 2009 game, and also took home the title in the Powerade Jam Fest Three-Point Shootout, defeating current Georgetown guard Sugar Rodgers, 14-13 in the finals.

Like the McDonald's game, Loyd and Mabrey will be the first Notre Dame duo (and the seventh and eighth Fighting Irish women's basketball signees overall) to take part in the same WBCA High School All-America Game, following the footsteps of Alicia Ratay (1999), Katy Flecky (2001), La-Vere (2002), Schrader (2005), Ashley Barlow (2006) and Diggins (2009). The 21st annual WBCA contest is slated for 6:30 p.m. (ET) on March 31 from the Pepsi Center in Denver, the site of this year's NCAA Women's Final Four and host city for the 2012 WBCA National Convention.

Diggins also garnered MVP honors in the 2009 WBCA High School All-America Game, making her just the second player ever to be named the Most Valuable Player in both postseason high school all-star games, a feat only former Tennessee guard Alexis Hornbuckle was able to duplicate, doing so in 2004.



able on the day or week of the game for individual contests this season (depending on returned inventory by visiting teams and other constituencies), it's possible that Notre Dame will flirt with a sell out for every one of its home games during the 2011-12 regular season.

Fighting Irish On Your Radio Dial

Beginning with the 2008-09 athletics year, the Notre Dame athletics department announced it had partnered with the LeSEA Broadcasting Network, making Pulse FM (96.9/92.1) the new radio home of Notre Dame women's basketball in the South Bend market.

LeSEA originates all Notre Dame women's basketball games, with those events carried on Pulse FM (96.9/92.1), marking a return to the FM side of the dial for the first time since the 1998-99 season. Combined, these two stations blanket the nation's No. 91 media market (South Bend-Elkhart), covering a 21-county area in northern Indiana and southwest Michigan that contains more than 1.4 million listeners (more than 800,000 in the greater South Bend area alone). All told, Notre Dame's women's basketball network stretches from Kalamazoo, Mich., to the north, North Judson, Ind., to the west, Macy, Ind., (home of former All-America center Ruth Riley) to the south, and LaGrange, Ind., to the east.

Women's basketball game broadcasts also continue to be streamed live and free of charge on Notre Dame's official athletics web site (www.UND.com) through the Fighting Irish Digital Media package.

Bob Nagle, the voice of Notre Dame women's basketball from 1996-97 through 1998-99 (including the program's first NCAA Final Four berth in 1997), is now in the fourth season of his second stint as the radio play-by-play broadcaster for the Fighting Irish.

Notre Dame On The Small Screen

Notre Dame will have at least 23 regular season games televised during the 2011-12 season. Highlighting this year's broadcast schedule are 11 nationally- or regionally-televised Fighting Irish women's basketball contests, including the program's fifth-ever appearance on network television, and second in as many years (Jan. 7 vs. Connecticut on CBS) and six showings on the ESPN family of networks, including three appearances on that entity's famed "Big Monday" telecast.

In addition, Notre Dame continues to expand its broadcast reach globally on the Internet. For the sixth consecutive season, all Fighting Irish regular-season home games not selected for commercial TV coverage (as well as the Nov. 2 exhibition vs. Windsor) will be webcast live on the official Notre Dame athletics web site, www.UND.com, via the site's free Fighting Irish Video Channel.

This year's TV slate continues a trend that has seen the Fighting Irish become a regular fixture on television. Beginning with the NCAA championship season of 2000-01 and continuing through the Feb. 5 game against DePaul (televised live on ESPNU), Notre Dame has played in 219 televised games, including 163 that were broadcast nationally.

Oh Captain, My Captain

Fifth-year senior guard Brittany Mallory, senior guard Natalie Novosel and fifth-year senior forward Devereaux Peters are serving as Notre Dame's team captains for the 2011-12 season. Mallory is in her second season as team captain, while Novosel and Peters received the captain's honor for the first time in their respective careers following a preseason vote by their teammates.

Irish Fans Crave Another Big Mac Attack

It's year five of Notre Dame's wildly-successful "Big Mac" promotion, offering fans a coupon for a free Big Mac from South Bend-area

<u>2011-12</u>

Hartford

Marquette

Kentucky

Longwood

Pittsburgh

DePaul

2010-11

IUPUI

Creighton

Seton Hall

Valparaiso

DePaul

2008-09

*Gannon

Evansville

Syracuse

2007-08

*Hillsdale

Miami (Ohio)

Boston Coll.

Canisius

Valparaiso

Marquette

- exhibition game

USF

2009-10

UAPB

IPFW

Morehead State

UCF

Indiana State

ND's "Big Mac Baskets"

*Michigan Tech McBride FG

New Hampshire McBride FG

Wake Forest Solomon FT

SE Missouri St. Badway 3FG

*Indianapolis Solomon FT

Charlotte Christiansen 3FG

Lovola-Chicago Novosel FG

*So. Indiana Williamson FG

Braker FT

Wright FG

Turner 3FG

Diggins FT

Braker FT

Wright FT

Miller FG

Wright FG

Turner FG

Forr FG

Mallory FT

Bruszewski FT

Williamson FG

Novosel 3FG

Bruszewski FT

Novosel FT

Solomon FG

Lechlitner FG

Mallory FT

Barlow FG

Mallory FG

Mallory 3FG

Schrader FG

Mallory FT

Allen FG

Achonwa FT

McDonald's restaurants if the Fighting Irish score at least 88 points in a home dame.

In the five-year history of the promotion (and counting exhibition games), Notre Dame has hit the 88-point mark 34 times, most recently in the Feb. 5 win over DePaul.

It should come as no surprise that in the short history of the promotion, the Notre Dame player with the most "Big Mac" baskets shares the same initials with the tasty burger fifth-year senior quard Brittany Mallory, who has sent the crowd home happy (and presumably with full bellies) five times, including four during the promotion's inaugural run in 2007-08.

And for those tracking such things (or perhaps falling under the heading of "the media rela-

tions director has way too much time on his hands"), 19 different players have converted the "burger ball", including eight current members of the Fighting Irish roster.

What's more, of the 34 Big Mac games, 16 have been reached on two-point baskets, 13 on free throws, and five on three-pointers.

Next Game: Providence

The Fighting Irish will celebrate the color pink for a different reason, as they host to Providence at 7 p.m. (ET) Tuesday in a Valentine's Day matchup at Purcell Pavilion.

Providence (12-12, 4-7) had lost a seasonhigh three in a row, as the Friars welcomed Seton Hall to town on Saturday before heading to South Bend early next week.



0		BIG EAST - All Games		NCAA Division I		ST - Conference Games Only
Category		Leader	Rank	Leader	Rank	Leader
Scoring (Top 30 BIG EAST / Top			00	00.0 Flore Delle Derre Delevere	15 0 0	00.4 Curren Bederere, Old
Skylar Diggins		19.9, Sugar Rodgers, GU	83	28.0, Elena Delle Donne, Delaware		20.4, Sugar Rodgers, GU
Natalie Novosel	14.9 t-9		_		14.4, 10	
Devereaux Peters	12.3 25 11.9 26		_		13.8, 12	
Kayla McBride			_		12.0, 24	
Rebounding (Top 20 BIG EAST		JAA) 1. O.E. Katharing Harry DDH	00		05.0	11.0 Ketherine Herm, DDH
Devereaux Peters Field Goal Percentage (Top 15 I	8.6 4	1 9.5, Katherine Harry, DPU	62	12.7, Courtney Hurt, VCU	9.5, 2	11.0, Katherine Harry, DPU
				600 Tianna Hawking Mandand	600.0	607 Tiffeny Llaves LICONN
Natalie Achonwa Devereaux Peters		3 .601, Stefanie Dolson, UCONN	ـــــــــــــــــــــــــــــــــــــ	.628, Tianna Hawkins, Maryland		.607, Tiffany Hayes, UCONN
Skylar Diggins	.524 10	•	5 33		.604, 2 .496, 12	
		-	33			
Kayla McBride Natalie Novosel	.507 13 .461 –				.485, 13 .450	
Assists (Top 15 BIG EAST / Top		-	95		.430, -	
		5.8. Skylar Diggins, ND	44	90 Angel Coedrich Kenece	E 0 4	E.O. Skudov Diagino ND
Skylar Diggins Brittany Mallory	5.8 - 2.4 -	I 5.8, Skylar Diggins, ND	14	8.0, Angel Goodrich, Kansas	3.6, 1 2.8, t-15	5.8, Skylar Diggins, ND
Natalie Novosel	2.4 -	-	_		2.8, 1-15	
Free Throw Percentage (Top 15					2.9, 14	
Kayla McBride	.866 2	2 .877, Devon Kane, VU	_	.952, Abby Oliver, Richmond	012 1	.912, Kayla McBride, ND
Skylar Diggins		3		.952, Abby Oliver, Richmond	.833, 6	.912, Rayla WCDIIUe, ND
Natalie Novosel			69		.902. 2	
Steals (Top 15 BIG EAST / Top)	03		.302, 2	
Skylar Diggins	2.4 t-4	2.8, Jasmine Wynne, USF	92	4.6, Felicia Barron, Quinnipiac	23 t-5	2.9, Magee, GU/Rodgers, GU
Brittany Mallory	2.4 t-4		92	4.0, 1 cilcia Darton, Quinniplac	1.9, t-14	2.0, Magee, 00/100ger3, 00
Devereaux Peters	2.1 14		52		1.8, -	
Three-Point Percentage (Top 15	BIG FAST /				1.0,	
Natalie Novosel	.448	.448. Natalie Novosel. ND	_	.500, Alexys Vazquez, Fairfield	542 2	.545, Tiffany Hayes, UCONN
Brittany Mallory	.338 14		_	.000, Alexys Vazquez, I alfield	.361.12	.040, finally hayes, 000 Min
Blocked Shots (Top 15 BIG EAS	ST / Top 100				.001, 12	
Devereaux Peters		1 2.5, Kayla Alexander, SU	_	5.3, Brittney Griner, Baylor	193	3.2, Asya Bussie, WVU
Assist/Turnover Ratio (Top 15 B		100 NCAA)		e.e, Britiley annel, Baylor	1.0, 0	0.2, 7634 20006, 7770
Skylar Diggins	2.4	2.4, Skylar Diggins, ND	12	3.32, Jonae Ervin, Cal Poly	2.6.1	2.6, Skylar Diggins, ND
Offensive Rebounds (Top 15 Bl						
Devereaux Peters		5 4.3, Teya Wright, PC	_	not kept	3.5. t-4	3.9, Tajay Ashmeade, SHU
Defensive Rebounds (Top 15 B					0.0, 1 4	
Devereaux Peters		6.6, Katherine Harry, DPU	_	not kept	6.1.4	8.1, Katherine Harry, DPU

Conference stats through Feb. 10 // NCAA stats through Feb. 9 **bold** = BIG EAST leader OR NCAA Top 25

336 Division I teams

Toom Statistics

leam Statistics							
		В	IG EAST - All Games	1	NCAA Division I	BIG EA	ST - Conference Games Only
Category		Rank	Leader	Rank	Leader	Rank	Leader
Scoring Offense	83.2	1	83.2, Notre Dame	1	83.2, Notre Dame	81.9, 1	81.9, Notre Dame
Scoring Defense	50.6	3	44.7, Connecticut	6		51.3, 2	48.4, Connecticut
Scoring Margin	+32.6	2	+34.1, Connecticut	2	+34.1, Connecticut		+30.6, Notre Dame
FT Percentage	.764 (465-609)	2	.766, Syracuse	16	.819, Delaware	.819 (195-238), 1	.819, Notre Dame
FG Percentage	.487 (756-1553)	1	.487, Notre Dame	1	.487, Notre Dame		.495, Notre Dame
FG Pct. Defense	.340 (455-1337)	4	.298, Connecticut	14	.298, Connecticut	.346 (208-601), 4	.318, Connecticut
3-Point FG Pct.	.343 (104-303)	4	.360, Connecticut	44	.395, Richmond	.375 (48-128), 2	
3-Point FG Pct. Def	269 (86-320)	4	.251, Georgetown	33	.202, South Carolina	.225 (31-138), 1	
3-Point FG Made	4.2	11	8.4, Villanova	224	11.3, Florida Gulf Coast	4.4, 10	9.2, Villanova
Rebounding	42.3	4	47.3, Syracuse		not kept	42.5, 1	42.5, Notre Dame
Opponent Rebound	ling 31.4	2	30.6, Connecticut		not kept	28.8, 1	28.8, Notre Dame
Rebounding Margin		2	+12.0, Connecticut	7	+15.1, California		+13.7, Notre Dame
Offensive Rebounds		4	21.2, Syracuse		not kept	14.2, 4	18.4, Syracuse
Defensive Rebound		3	28.4, Connecticut		not kept	28.4, 1	28.4, Notre Dame
Blocked Shots	4.2		5.2, West Virginia	89	8.3, Baylor		5.1, Connecticut
Assists	19.7	2	20.0, Connecticut	2	20.0, Connecticut	20.5, 1	20.5, Notre Dame
Steals	14.0	1	14.0, Notre Dame		14.7, Oral Roberts		12.2, Georgetown
Turnover Margin	+7.6	1	+7.6, Notre Dame		+11.92, Kentucky	+5.1, 3	+6.9, Georgetown
Turnover Average	16.4		not kept	105	11.7, Villanova		not kept
Assist/Turnover Rat		3	1.3, Connecticut	9	1.38, Connecticut	1.2, 1	1.2, Notre Dame
Personal Fouls	17.0		not kept				not kept
Won-Loss Percenta	age .960		not kept	2	1.000, Baylor		not kept

Conference stats through Feb. 10 // NCAA stats through Feb. 9 bold = BIG EAST leader OR NCAA Top 25

336 Division I teams





2011-12 University of Notre Dame Women's Basketball Results Overall Record: 24-1 (Home: 13-0, Away: 9-1, Neutral: 2-0); BIG EAST Conference Record: 11-0

————— Notre Dame Highs ————												
Date	ND NR	Opp NR	Opponent	Time/Re	sult/Score	Streak	Record	Conf	Scorer	Rebounder	Assists	Attendance
Nov. 11	2/2		(1) AKRON	W	81-61	W1	1-0		Diggins-21	Peters-8	Diggins-8	8,516
Nov. 13	2/2		(1) INDIANA STATE	W	99-34	W2	2-0		McBride-16	Wright-11	Diggins-7	8,157
Nov. 17	2/2		(1) HARTFORD	W	98-43	W3	3-0		Diggins-22	Peters-8	Diggins-6	8,292
Nov. 20	2/2	1/1	(1) at Baylor ^{CBSSN}	L	81-94	L1	3-1		Novosel-28	Peters-8	Mallory-4	9,477
Nov. 25	4/3		(2) vs. USC	W	80-58	W1	4-1		Diggins-22	Wright-8	Diggins-3	271
Nov. 26	4/3	7/6	(2) vs. Duke	W	56-54	W2	5-1		Diggins-19	Diggins-8	Diggins-3	435
Dec. 2	3/3		PENN	W	69-38	W3	6-1		Peters-16	McBride-9	Diggins-5	8,463
Dec. 4	3/3		at Creighton	W	76-48	W4	7-1		Achonwa-20	Peters-9	1,312	
Dec. 7	3/3		 MARQUETTE 	W	95-42	W5	8-1	1-0	McBride-19	Peters-10	Diggins-7	8,450
Dec. 10	3/3	12/14	at Purdue ^{BTN}	W	66-38	W6	9-1		Novosel-17	Peters-11	8,992	
Dec. 18	3/3	8/7	KENTUCKYESPNU	W	92-83	W7	10-1		Novosel-23	Peters-13	Diggins-11	9,149 (s)
Dec. 20	3/3		UCF	W	90-38	W8	11-1		Diggins-14	Achonwa-8	Turner-4	8,766
Dec. 28	3/3		LONGWOOD	W	92-26	W9	12-1		Peters-19	Peters-10	Diggins-10	9,149 (s)
Dec. 30	3/3		at Mercer	W	128-42	W10	13-1		Wright-24	Miller-11	Diggins-4	2,387
Jan. 4	3/3		 at Seton Hall 	W	74-36	W11	14-1	2-0	two with 14	Peters-10	three with 3	637
Jan. 7	3/3	2/2	CONNECTICUT CBS	W	74-67 (ot)	W12	15-1	3-0	Diggins-22	McBride-12	Peters-5	9,149 (s)
Jan. 10	2/2	18/17	 at Georgetown^{CBSS} 	N W	80-60	W13	16-1	4-0	Diggins-22	Peters-8	Novosel-5	2,119
Jan. 14	2/2		 at Cincinnati 	W	76-50	W14	17-1	5-0	Novosel-21	two with 7	Diggins-11	2,906
Jan. 17	2/2		 PITTSBURGH 	W	120-44	W15	18-1	6-0	Peters-20	Achonwa-7	Diggins-9	8,600
Jan. 21	2/2		 VILLANOVA 	W	76-43	W16	19-1	7-0	Diggins-20	three with 6	Diggins-4	9,149 (s)
Jan. 23	2/2	7/9	TENNESSEE	W	72-44	W17	20-1		Diggins-27	Peters-16	Peters-6	9,149 (s)
Jan. 28	2/2		 at St. John's^{BETV} 	W	71-56	W18	21-1	8-0	Diggins-24	Peters-15	Diggins-6	1,808
Jan. 31	2/2	13/14	 at Rutgers^{CBSSN} 	W	71-41	W19	22-1	9-0	Diggins-18	Peters-17	three with 4	3,530
Feb. 5	2/2	RV/23	DePAUL ^{ESPNU}	Ŵ	90-70	W20	23-1	10-0	Novosel-21	Peters-7	Diggins-10	9,149 (s)
Feb. 7	2/2		at Syracuse	Ŵ	74-55	W21	24-1	11-0	Peters-21	Peters-16	Diggins-5	998
Feb. 12	2/2		WEST VIRGINIA		3:30 p.m.		- · ·				2.99	
Feb. 14	<u></u> , <u></u>		PROVIDENCE		7 p.m.							
Feb. 20			• at Louisville		2 p.m.							
Feb. 25			SOUTH FLORIDA		2 p.m.							
Feb. 27			at Connecticut ^{ESPN2}	2-BM	9 p.m.							
	ST Chamr	vionebin (H	artford, Conn. – XL (Contor)								
March 2			First Round	zenterj	TBA							
March 3			Second Round ^{BETV}		TBA							
March 4					TBA							
March 5			Semifinals		6/8 p.m.							
March 6			Final ^{ESPN/ESPN2}		7 p.m.							
Marchio			i inai		7 p.m.							
		ship — Firs	t & Second Rounds (Notre Da		urcell Pavil	lion)					
March 1			First Round	-	TBA							
March 2	0		Second Round	SPN2	TBA							
NCAA F	legionals	(Des Moine	es Iowa; Fresno, Calif	.; Kingsto	on, R.I.; Ralei	gh, N.C.)						
March 2			Regional Semifinals ^E	SPN/ESPN2	TBA	-						
March 2	6-27		Regional Final ESPN/ESF		TBA							
	Vomen's F	inal Four (Denver, Colo. – Peps	i Center								
April 1			National Semifinals ^E		TBA							
April 3 National Championship ^{ESPN}				TBA								
• = indicates BIG EAST Conference game NR = national ranking (listed as Associated Press/ESPN-USA Today) (s) = indicates sellout crowd (t) = Conserver Will (clowed et compute sites)												
		T (played at ca Freeport. Bah	ampus sites) namas - St. Georges High	School)				All Gan	nes: 149,01		9,477 (11/20-B	aylor)
			s part of ESPN's Big Mon		ge -			Home:	114,13		9,149 (six times	
CBSSN =	Games tele	evised live on	CBS Sports Network (for	merly CBS	College Sports)			Away:	34,166		9,477 (11/20-B	,
			ised live as part of BIG EA	AST Netwo	rk (check local li	stings)		Neutra			435 (11/26-Duk	
BIN = Ga	ame televise	ed live on Big	Ien Network								•	

NOTE: All home games not scheduled for commercial TV will be webcast live at www.UND.com

Home games listed in ALL CAPS and played inside Purcell Pavilion at the Joyce Center (capacity 9,149) All times Eastern // Dates and times subject to change





All Games: 24-1 (Home: 13-0, Away: 9-1, Neutral: 2-0)

					-,		,												
Player	GP-GS	MinAvg.	FG-A	Pct.	3FG-A	Pct.	FT-A	Pct.	OR	DR	Tot.	Avg.	PF-DQ	Α	Т	В	S	Pts.	Avg.
Diggins, Skylar	25-25	705-28.2	143-273	.524	21-56	.375	106-128	.828	26	48	74	3.0	42-0	146	62	12	61	413	16.5
Novosel, Natalie	25-25	621-24.8	125-271	.461	26-58	.448	96-117	.821	30	62	92	3.7	39-1	57	54	10	31	372	14.9
Peters, Devereaux	25-25	552-22.1	129-222	.581	0-0	.000	50-74	.676	82	134	216	8.6	60-2	51	51	36	52	308	12.3
McBride, Kayla	25-23	670-26.8	115-227	.507	9-30	.300	58-67	.866	39	86	125	5.0	48-0	51	46	4	37	297	11.9
Achonwa, Natalie	22-1	368-16.7	76-129	.589	2-8	.250	41-60	.683	41	63	104	4.7	41-0	28	35	19	12	195	8.9
Mallory, Brittany	25-25	683-27.3	52-128	.406	26-77	.338	18-26	.692	6	54	60	2.4	46-0	60	46	5	61	148	5.9
Wright, Markisha	25-0	311-12.4	38-80	.475	0-0	.000	36-53	.679	28	44	72	2.9	26-0	11	18	7	9	112	4.5
Turner, Kaila	25-0	379-15.2	35-111	.315	19-67	.284	10-11	.909	8	27	35	1.4	38-0	29	15	1	20	99	4.0
Braker, Ariel	21-0	180-8.6	14-31	.452	0-0	.000	34-44	.773	28	30	58	2.8	17-0	7	21	9	10	62	3.0
Miller, Fraderica	23-1	339-14.7	19-46	.413	0-0	.000	12-19	.632	29	41	70	3.0	56-2	31	34	2	43	50	2.2
Holloway, Whitney	21-0	217-10.3	10-35	.286	1-7	.143	4-10	.400	5	20	25	1.2	13-0	21	21	0	15	25	1.2
Team									62	65	127	5.1			8				
Notre Dame	25	5025	756-1553	.487	104-303	.343	465-609	.764	384	674	1058	42.3	426-5	492	411	105	351	2081	83.2
Opponents	25	5025	455-1337	.340	86-320	.269	269-426	.631	294	491	785	31.4	498-10	258	602	80	216	1265	50.6

BIG EAST Games: 11-0 (Home: 5-0, Away: 6-0)

Player	GP-GS	MinAvg.	FG-A	Pct.	3FG-A	Pct.	FT-A	Pct.	OR	DR	Tot.	Avg.	PF-DQ	Α	Т	В	S	Pts.	Avg.
Diggins, Skylar	11-11	323-29.4	58-117	.496	8-26	.308	50-60	.833	10	25	35	3.2	15-0	64	25	5	25	174	15.8
Novosel, Natalie	11-11	282-25.6	54-120	.450	13-24	.542	37-41	.902	13	33	46	4.2	16-0	32	23	5	11	158	14.4
Peters, Devereaux	11-11	270-24.5	61-101	.604	0-0	.000	30-40	.750	38	67	105	9.5	25-0	23	25	21	20	152	13.8
McBride, Kayla	11-10	303-27.5	48-99	.485	5-11	.455	31-34	.912	17	46	63	5.7	21-0	22	19	3	16	132	12.0
Achonwa, Natalie	11-1	191-17.4	39-65	.600	2-5	.400	14-20	.700	20	30	50	4.5	18-0	14	20	8	7	94	8.5
Mallory, Brittany	11-11	317-28.8	29-59	.492	13-36	.361	5-5	1.000	1	27	28	2.5	23-0	31	20	2	21	76	6.9
Braker, Ariel	8-0	60-7.5	10-14	.714	0-0	.000	12-16	.750	8	8	16	2.0	12-0	2	9	3	2	32	4.0
Turner, Kaila	11-0	150-13.6	15-46	.326	7-25	.280	2-2	1.000	5	9	14	1.3	18-0	8	5	0	4	39	3.5
Wright, Markisha	11-0	107-9.7	10-19	.526	0-0	.000	12-14	.857	8	18	26	2.4	5-0	5	7	2	6	32	2.9
Miller, Fraderica	10-0	147-14.7	4-15	.267	0-0	.000	1-2	.500	10	14	24	2.4	17-0	14	18	0	14	9	0.9
Holloway, Whitney	9-0	75-8.3	1-9	.111	0-1	.000	1-4	.250	0	10	10	1.1	7-0	10	10	0	4	3	0.3
Team									26	25	51	4.6			4				
Notre Dame	11	2225	329-664	.495	48-128	.375	195-238	.819	156	312	468	42.5	177-0	225	185	49	130	901	81.9
Opponents	11	2225	208-601	.346	31-138	.225	117-178	.657	120	197	317	28.8	201-2	114	241	30	102	564	51.3

__ _ _

All Games			ND		Opp
SCORING					
Points per game			83.2.	50.6	
Scoring margin		4	+32.6		
FIELD GOALS-ATT		756-	1553.	455-1337	
Field goal pct			.487.		
3 POINT FG-ATT		104	-303.		86-320
3-point FG pct			.343.		
3-pt FG made per g	jame		4.2.		3.4
FREE THROWS-ATT		465	5-609.		269-426
Free throw pct			.764.		631
F-Throws made per					
REBOUNDS			1058.	785	
Rebounds per gam	e		42.3.		31.4
Rebounding margin		4	+10.9		
ASSISTS			. 492.	258	
Assists per game			19.7.	10.3	
TURNOVERS					
Turnovers per game	ə		16.4.	24.1	
Turnover margin			+7.7		
Assist/turnover ratio	o o		1.2.		0.4
STEALS			. 351.		216
Steals per game			14.0.		8.6
BLOCKS			. 105.		80
Blocks per game			4.2.		3.2
Score by Periods	1st	2nd	от	Total	
Notre Dame	1094	976		2081	
Opponents	577	684	4	1265	

Notre Dame's Largest
LEAD
Overall: 86 (128-42 (0:31 - 2nd) at Mercer, 12/30)
BIG EAST: 78 (120-42 (0:36 - 2nd) vs. Pittsburgh, 1/17)
DEFICIT
Overall: 19 (90-71 (1:48 - 2nd) at Baylor, 11/20)
BIG EAST: 8, twice (MR: 53-45 (9:19 - 2nd) vs. Connecticut, 1/7)
MARGIN OF VICTORY
Overall: 86 (128-42 at Mercer, 12/30) (school record)
BIG EAST: 76 (120-44 vs. Pittsburgh, 1/17)
MARGIN OF DEFEAT
Overall: 13 (94-81 at Baylor, 11/20)
BIG EAST:
HALFTIME LEAD
Overall: 43 (58-15 vs. Indiana State, 11/13) (school record)
BIG EAST: 35 (54-19 vs. Pittsburgh, 1/17)
HALFTIME DEFICIT
Overall: 16 (36-20 vs. Duke, 11/26)
BIG EAST:
HOME CROWD
Overall: 9,149 (sellout), six times (MR: vs. DePaul, 2/5)
BIG EAST: 9,149 (sellout), three times (MR: vs. DePaul, 2/5)
ROAD CROWD
Overall: 9,477 (at Baylor, 11/20)
BIG EAST: 3,530 (at Rutgers, 1/31)
NEUTRAL CROWD
Overall: 435 (vs. Duke, 11/26)
BIG EAST: N/A

DIC EAST Comos		•
BIG EAST Games		
SCORING		
Points per game		
Scoring margin		000.001
FIELD GOALS-ATT		
Field goal pct		
3 POINT FG-ATT		
3-point FG pct		
3-pt FG made per game		
FREE THROWS-ATT		
Free throw pct		
F-Throws made per game		
REBOUNDS		
Rebounds per game		
Rebounding margin		
ASSISTS		
Assists per game		
TURNOVERS		
Turnovers per game		21.9
Turnover margin		
Assist/turnover ratio		
STEALS		
Steals per game		
BLOCKS		
Blocks per game	4.5.	2.7
Score by Periods 1st	2nd OT	Total
Notre Dame 485	405 11	901

238 322

4 564

Opponents





2011-12 Notre Dame Points-Rebounds-Assists

Opponent	Holloway	Diggins	Cable	Achonwa	Miller	Peters	Turner	Novosel	Mallory	McBride	Wright	Braker
(1) AKRON	0-0-2	21-2-8	DNP	DNP	4-1-2	10-8-4	2-1-2	13-3-1	2-2-2	15-7-1	12-7-2	2-2-0
(1) INDIANA STATE	5-1-0	14-1-7	DNP	DNP	10-6-3	14-4-3	5-0-2	10-2-6	8-1-0	16-1-2	14-11-2	3-5-0
(1) HARTFORD	6-2-1	22-0-6	DNP	DNP	1-3-2	7-8-2	6-3-4	20-2-0	12-3-1	14-7-3	6-2-0	4-4-2
(1) at #1 Baylor	DNP	27-4-3	DNP	0-4-0	1-6-0	6-8-2	0-0-0	28-5-1	2-4-4	13-4-0	4-0-1	DNP
(2) vs. USC	2-1-0	22-0-3	DNP	8-1-1	2-0-1	8-7-0	5-0-0	17-3-1	7-3-1	6-5-2	1-8-0	2-2-0
(2) vs. #7/6 Duke	DNP	19-8-3	DNP	0-7-0	0-2-0	4-2-0	0-1-0	15-4-0	6-4-1	12-1-1	0-2-0	0-0-0
PENN	2-2-0	8-2-5	DNP	7-7-0	0-2-0	16-6-2	0-5-1	14-0-2	2-4-0	10-9-3	7-2-0	3-2-0
at Creighton	1-1-1	8-0-8	DNP	20-4-1	DNP	10-9-2	0-0-5	17-4-1	3-2-4	9-2-2	4-4-0	4-2-0
MARQUETTE	0-4-4	17-3-7	DNP	6-1-1	2-2-3	9-10-1	8-2-3	11-3-3	11-2-3	19-4-1	6-3-2	6-3-1
at #12/14 Purdue	0-2-0	9-6-7	DNP	11-6-2	3-2-2	16-11-0	2-3-0	17-5-3	2-2-2	6-4-3	0-0-0	0-0-0
#8/7 KENTUCKY	0-0-0	16-2-11	DNP	15-5-2	0-2-0	13-13-2	2-0-1	23-7-1	6-4-2	17-3-3	0-0-0	0-0-0
UCF	4-1-2	14-4-2	DNP	12-8-2	2-4-1	11-7-1	13-2-4	12-2-3	7-1-3	11-6-3	0-1-0	4-7-1
LONGWOOD	2-2-2	11-5-10	DNP	8-5-1	10-5-3	19-10-2	8-3-1	11-3-2	3-0-4	8-6-1	8-4-0	4-9-0
at Mercer	0-3-3	21-0-4	DNP	13-4-2	8-11-2	6-2-2	17-3-1	13-5-1	11-1-3	11-1-0	24-4-1	4-8-2
at Seton Hall	1-1-1	14-2-3	DNP	7-4-1	0-3-2	8-10-1	3-4-1	13-3-2	5-5-3	14-2-3	5-2-1	4-2-0
#2/2 CONNECTICUT	DNP	22-2-2	DNP	4-4-3	DNP	9-7-5	0-0-0	20-5-3	9-3-1	10-12-4	0-3-0	DNP
at #18/17 Georgetown	0-0-0	22-3-4	DNP	7-7-1	2-0-0	10-8-1	0-0-1	21-7-5	2-3-4	16-7-2	0-0-0	DNP
 at Cincinnati 	0-2-2	4-7-11	DNP	8-1-1	0-1-2	17-6-2	4-0-0	21-4-1	2-3-0	7-1-2	6-7-0	7-2-0
PITTSBURGH	2-3-3	11-4-9	DNP	19-7-3	3-6-3	20-3-1	14-2-3	13-4-4	11-3-4	11-2-0	11-4-2	5-2-1
• VILLANOVA	0-0-0	20-3-4	DNP	1-3-1	0-6-1	19-6-2	2-1-0	10-3-2	4-2-3	8-6-2	2-2-0	10-5-0
#7/9 TENNESSEE	0-0-0	27-5-5	DNP	7-3-3	0-2-1	16-16-6	0-0-0	4-1-3	1-1-2	17-6-5	0-1-0	0-1-0
• at St. John's	0-0-0	24-2-6	DNP	4-3-0	0-1-0	18-15-2	0-0-0	15-5-2	2-3-3	8-11-2	0-0-0	0-0-0
• at #13/14 Rutgers	0-0-0	18-1-3	DNP	15-7-0	0-2-2	10-17-4	0-3-0	6-3-2	9-2-4	13-10-4	0-3-0	0-1-0
• #RV/23 DePAUL	0-0-0	11-2-10	DNP	16-5-2	2-3-1	11-7-2	6-1-0	21-5-5	14-1-4	7-4-1	2-1-0	0-1-0
at Syracuse	DNP	11-6-5	DNP	7-8-1	0-0-0	21-16-2	2-1-0	7-4-3	7-1-2	19-4-1	0-1-0	DNP
WEST VIRGINIA												
DDO///DENOE												

PROVIDENCE

at Louisville

• SOUTH FLORIDA

• at Connecticut

Games started in **boldface** // home games in ALL CAPS // • = BIG EAST game

1 = Preseason WNIT (campus sites) // 2 = Junkanoo Jam (Freeport, Bahamas)



ΟΤΓ ΒΕΤΟ ΑΛΥΓΕ

Specialty Stats (ND/Opp)



	Starting	Lineups
--	----------	---------

Date	Opponent	F	G	G	G	G
N11	AKRON	Peters	McBride	Diggins	Mallory	Novosel
N13	INDIANA STATE	Peters	McBride	Diggins	Mallory	Novosel
N17	HARTFORD	Peters	McBride	Diggins	Mallory	Novosel
N20	at #1 Baylor	Peters	McBride	Diggins	Mallory	Novosel
N25	vs. USC	Peters	McBride	Diggins	Mallory	Novosel
N26	vs. #7/6 Duke	Peters	McBride	Diggins	Mallory	Novosel
D2	PENN	Peters	McBride	Diggins	Mallory	Novosel
D4	at Creighton	Peters	McBride	Diggins	Mallory	Novosel
D7	MARQUETTE	Peters	McBride	Diggins	Mallory	Novosel
D10	at #12/14 Purdue	Peters	McBride	Diggins	Mallory	Novosel
D18	#8/7 KENTUCKY	Peters	McBride	Diggins	Mallory	Novosel
D20	UCF	Peters	McBride	Diggins	Mallory	Novosel
D28	LONGWOOD	Peters	McBride	Diggins	Mallory	Novosel
D30	at Mercer	Peters	Miller	Diggins	Mallory	Novosel
J4	at Seton Hall	Peters	McBride	Diggins	Mallory	Novosel
J7	#2 CONNECTICUT	Peters	Achonwa (F)	Diggins	Mallory	Novosel
J10	at #18/17 Georgetown	Peters	McBride	Diggins	Mallory	Novosel
J14	at Cincinnati	Peters	McBride	Diggins	Mallory	Novosel
J17	PITTSBURGH	Peters	McBride	Diggins	Mallory	Novosel
J21	VILLANOVA	Peters	McBride	Diggins	Mallory	Novosel
J23	#7/9 TENNESSEE	Peters	McBride	Diggins	Mallory	Novosel
J28	at St. John's	Peters	McBride	Diggins	Mallory	Novosel
J31	at #13/14 Rutgers	Peters	McBride	Diggins	Mallory	Novosel
F5	#RV/23 DePAUL	Peters	McBride	Diggins	Mallory	Novosel
F7	at Syracuse	Peters	McBride	Diggins	Mallory	Novosel

<u>vp</u>	coluity otats	-				
Date	Opponent	Paint	OffTO	2ndCh	FBreak	Bench
N11	AKRON	52/28	50/15	22/14	10/8	20/20
N13	INDIANA STATE	52/8	51/2	18/3	22/0	37/6
N17	HARTFORD	44/12	41/9	12/12	6/2	23/15
N20	at #1 Baylor	40/52	16/14	9/21	4/4	5/32
N25	vs. USC	40/10	24/8	5/6	10/2	20/12
N26	vs. #7/6 Duke	28/26	11/8	14/12	8/0	0/15
D2	PENN	42/22	34/6	25/11	8/0	19/22
D4	at Creighton	46/14	32/8	8/9	10/2	29/16
D7	MARQUETTE	52/16	46/10	4/10	16/0	28/5
D10	at #12/14 Purdue	30/12	26/12	13/6	*	16/17
D18	#8/7 KENTUCKY	52/38	21/27	22/21	10/2	17/14
D20	UCF	44/22	41/18	21/6	10/2	35/6
D28	LONGWOOD	58/10	42/10	25/8	16/2	40/11
D30	at Mercer	60/10	55/4	15/3	18/2	69/15
J4	at Seton Hall	30/14	19/13	10/3	4/7	20/11
J7	#2 CONNECTICUT	36/34	29/16	8/10	8/14	10/9
J10	at #18/17 Georgetown	34/26	12/15	7/13	4/3	9/11
J14	at Cincinnati	40/24	20/7	9/6	6/15	25/13
J17	PITTSBURGH	68/30	45/4	22/1	8/0	54/15
J21	VILLANOVA	46/30	32/10	17/9	10/0	15/12
J23	#7/9 TENNESSEE	48/20	26/13	11/8	12/2	7/14
J28	at St. John's	42/24	17/20	15/9	14/2	4/15
J31	at #13/14 Rutgers	30/30	19/14	19/13	8/6	15/12
F5	#RV/23 DePAUL	40/38	27/28	16/21	6/8	26/6
F7	at Syracuse	48/24	27/18	21/19	20/2	9/18
* - not t	racked by home statistics crew					





2011-12 Single Game Highs & Lows

Team Superlatives

OPPONENT LOW	OPPONENT HIGH	CATEGORY	NOTRE DAME LOW	NOTRE DAME HIGH
26 by Longwood (12/28/11)	94 by Baylor (11/20/11)	Points/Game	56 vs. Duke (11/26/11)	128 at Mercer (12/30/11)
11 (1st) by Creighton (12/4/11)	47 (1st/2nd) by Baylor (11/20/11)	Points/Half	20 (1st) vs. Duke (11/26/11)	72 (1st) at Mercer (12/30/11)
11, twice (MR: by Longwood, 12/28/11)	31, twice (MR: by Kentucky, 12/18/11)	Field Goals Made	18 vs. Duke (11/26/11)	48 vs. Pittsburgh (1/17/12)
36 by Indiana State (11/13/11)	72 by Georgetown (1/10/12)	Field Goal Attempts	44 at Georgetown (1/10/12)	87 vs. Longwood (12/28/11)
.239 by Longwood (12/28/11)	.470 by Baylor (11/20/11)	FG Percentage	.327 vs. Duke (11/26/11)	.702 at Mercer (12/30/11)
0 by Pittsburgh (1/17/12)	8 by Akron (11/11/11)	3-Point FG Made	0 vs. Villanova (1/21/12)	9, twice (MR: vs. DePaul, 2/5/12)
7 by Rutgers (1/31/12)	23, twice (MR: by Georgetown, 1/10/12)	3-Point FG Attempts	5 vs. Villanova (1/21/12)	21 vs. Longwood (12/28/11)
.000 by Pittsburgh (1/17/12)	.500, twice (MR: by USC, 11/25/11)	3-Point FG Percentage	.000 vs. Villanova (1/21/12)	.600 vs. DePaul (2/5/12)
2, twice (MR: by Villanova, 1/21/12)	29 by Baylor (11/20/11)	Free Throws Made	7 vs. Tennessee (1/23/12)	43 at Mercer (12/30/11)
6, three times (MR: by Villanova, 1/21/12)	38 by Baylor (11/20/11)	Free Throw Attempts	11 vs. Tennessee (1/23/12)	52 at Mercer (12/30/11)
.222 by Hartford (11/17/11)	.895 by Syracuse (2/7/12)	FT Percentage	.593 vs. UCF (12/20/11)	.895 at Creighton (12/4/11)
17 by Pittsburgh (1/17/12)	52 by Baylor (11/20/11)	Rebounds	31 vs. DePaul (2/5/12)	58 vs. Longwood (12/28/11)
4 by Seton Hall (1/4/12)	19 by DePaul (2/5/12)	Assists	5 vs. Duke (11/26/11)	33 vs. Pittsburgh (1/17/12)
4, five times (MR: by Pittsburgh, 1/17/12)	14 by Akron (11/11/11)	Steals	4 at Georgetown (1/10/12)	29 vs. Akron (11/11/11)
0, twice (MR: by UCF, 12/20/11)	9 by Duke (11/26/11)	Blocked Shots	0 vs. USC (11/25/11)	9, twice (MR: at St. John's, 1/28/12)
12 by Georgetown (1/10/12)	46 by Akron (11/11/11)	Turnovers	9, twice (MR: vs. Villanova, 1/21/12)	27 vs. Akron (11/11/11)
12, twice (MR: by DePaul, 2/5/12)	37 by Mercer (12/30/11)	Fouls	8 vs. Longwood (12/28/11)	30 at Baylor (11/20/11)

Individual Superlatives

NOTRE DAME OPPONENT Points Scored 28 by Natalie Novosel at Baylor (11/20/11) 32 by Brittney Griner of Baylor (11/20/11) 10, twice (MR: by Skylar Diggins vs. Tennessee, 1/23/12) Field Goals Made 14 by Brittney Griner of Baylor (11/20/11) **Field Goal Attempts** 20, three times (MR: by Natalie Novosel vs. Connecticut, 1/7/12) 19 by Bria Hartley of Connecticut (1/7/12) Highest FG Percentage (min. 5 made) 1.000 (8-8) by Skylar Diggins at Mercer (12/30/11) .778 (14-18) by Brittney Griner of Baylor (11/20/11) 3-Point Field Goals Made 5 by Skylar Diggins vs. Tennessee (1/23/12) 3, three times (MR: by Ally Jensen of Creighton, 12/4/11) **3-Point Field Goal Attempts** 9 by Kaila Turner vs. Longwood (12/28/11) 11 by Sugar Rodgers of Georgetown (1/10/12) 3-Point FG Percentage (min. 2 made) 1.000 (4-4) by Brittany Mallory vs. Hartford (11/17/11) 1.000 (2-2), twice (MR: by Ry'van Buchanan of Mercer, 12/30/11) Free Throws Made 11, twice (MR: by Natalie Novosel vs. USC, 11/25/11) 12 by Odyssey Sims of Baylor (11/20/11) Free Throw Attempts 15 by Natalie Novosel at Baylor (11/20/11) 14 by Odyssey Sims of Baylor (11/20/11) 1.000 (4-4), three times (MR: by Marguel Davis of Pittsburgh, 1/17/12) Free Throw Percentage (min. 3 made) 1.000 (8-8) by Natalie Novosel vs. Kentucky (12/18/11) 17 by Devereaux Peters at Rutgers (1/31/12) 14 by Brittney Griner of Baylor (11/20/11) Rebounds Assists 11, twice (MR: by Skylar Diggins at Cincinnati, 1/14/12) 9 by Brittany Hrynko of DePaul (2/5/12) Steals 7 by Fraderica Miller vs. Akron (11/11/11) 6, twice (MR: by Carmen Tyson-Thomas of Syracuse, 2/7/12) **Blocked Shots** 5 by Devereaux Peters at St. John's (1/28/12) 7 by Elizabeth Williams of Duke (11/26/11) 8 by Natalie Novosel vs. Kentucky (12/18/11) 10 by Crystal Smith of Longwood (12/28/11) Turnovers Minutes Played 42 by Skylar Diggins vs. Connecticut (1/7/12) 45 by Bria Hartley of Connecticut (1/7/12)



[I]] ; { E] I] <u>;</u> { E] [] ;] E



2011-12 Game-By-Game Team Statistics

Dat-	Oppoport	W/L	Score	Ove FG-A	erall Pct.	3-P FG-A	oint Pct.	FT-A	Pct.	Rebs. Off-Def-Tot			то	вs	1-2-OT	
	Opponent													-	-	
111	NOTRE DAME	h1W	81-61	33-74	.446	2-12	.167	13-21	.619	19-19-38	18-0	24	27	3 29	44-37	
10	AKRON	1.414/	00.04	23-56	.411	8-23	.348	7-11	.636	17-27-44	20-1	16	46	3 14	30-31	
113	NOTRE DAME	h1W	99-34	36-62	.581	8-14	.571	19-28	.679	15-19-34	13-0	25	11	4 25	58-41	
14 -	INDIANA STATE	1 4147		11-36	.306	4-13	.308	8-10	.800	6-17-23	22-0	9	36	2 4	15-19	
117	NOTRE DAME	h1W	98-43	32-57	.561	8-14	.571	26-35	.743	14-23-37	15-0	21	14	4 15	50-48	
100	HARTFORD			17-43	.395	5-10	.500	4-18	.222	9-15-24	25-1	10	30	3 9	20-23	
120	NOTRE DAME	a1L	81-94	28-72	.389	3-18	.167	22-28	.786	17-20-37	30-2	11	17	3 9	36-45	
	at #1/1 Baylor			31-66	.470	3-9	.333	29-38	.763	20-32-52	19-0	18	17	5 13	47-47	
125	NOTRE DAME	n2W	80-58	25-58	.431	3-15	.200	27-33	.818	10-28-38	22-0	9	11	0 11	42-38	
	vs. USC			17-51	.333	7-14	.500	17-26	.654	9-26-35	23-0	6	21	2 4	30-28	
126	NOTRE DAME	n2W	56-54	18-55	.327	3-12	.250	17-26	.654	12-27-39	21-1	5	12	2 8	20-36	
	vs. #7/6 Duke			18-56	.321	2-10	.200	16-24	.667	15-32-47	22-0	7	15	94	36-18	
02	NOTRE DAME	hW	69-38	25-66	.379	1-12	.083	18-26	.692	21-28-49	13-0	13	12	1 15	40-29	
	PENN			15-52	.288	3-16	.188	5-6	.833	10-24-34	22-1	10	23	64	15-23	
04	NOTRE DAME	aW	76-48	29-53	.547	1-7	.143	17-19	.895	8-24-32	17-0	24	15	6 15	41-35	
	at Creighton			16-43	.372	5-14	.357	11-18	.611	10-18-28	17-0	12	25	0 7	11-37	
07	NOTRE DAME	hW	95-42	37-64	.578	7-13	.538	14-17	.824	11-29-40	22-0	29	22	6 18	51-44	
	MARQUETTE			13-44	.295	2-11	.182	14-25	.560	11-17-28	19-0	6	37	2 12	23-19	
010	NOTRE DAME	aW	66-38	27-62	.435	1-9	.111	11-14	.786	15-32-47	19-1	19	21	3 14	36-30	
	at #12/14 Purdue			13-54	.241	1-10	.100	11-18	.611	12-20-32	14-0	5	24	4 10	17-21	
018	NOTRE DAME	hW	92-83	32-62	.516	3-8	.375	25-36	.694	21-23-44	23-1	22	22	7 6	46-46	
	#8/7 KENTUCKY			31-70	.443	4-11	.364	17-23	.739	20-16-36	27-1	13	19	2 13	40-43	
020	NOTRE DAME	hW	90-38	34-65	.523	6-12	.500	16-27	.593	22-24-46	14-0	22	17	5 18	51-39	_
	UCF			14-49	.286	1-12	.083	9-15	.600	13-15-28	21-0	9	25	0 11	16-22	
028	NOTRE DAME	hW	92-26	38-87	.437	7-21	.333	9-15	.600	30-28-58	8-0	26	10	9 26	45-47	_
	LONGWOOD		02 20	11-46	.239	2-11	.182	2-6	.333	9-23-32	12-0		33	8 6	14-12	
030	NOTRE DAME	aW	128-42	40-57	.702	5-9	.556	43-52	.827	13-34-47	20-0	21	18	4 19	72-56	
/00	at Mercer	aw	120 42	13-53	.245	7-21	.333	9-19	.474	9-9-18	37-4	9	28	2 7	30-12	
4	NOTRE DAME	aW	74-36	24-46	.522	6-11	.545	20-25	.800	10-31-41	17-0	18	21	1 9	49-25	
4	at Seton Hall	avv	74-50	12-43	.279	2-14	.143	10-20	.500	5-13-18	22-1	4	19	3 13	49-23 16-20	
7	NOTRE DAME	hW	74-67 (OT)	24-67	.358	3-11	.273	23-29	.793	12-31-43	15-0	18	20	4 14	31-32-11	
1	#2/2 CONNECTICUT	1100	74-67 (01)	24-67 24-59	.358 .407	3-11 7-18	.273 .389	23-29 12-20	.793	9-34-43	15-0 23-1	17	20 27	2 12	31-32-11	
10		-\\\/	00.00									18				
10	NOTRE DAME	aW	80-60	25-44	.568	2-9	.222	28-32	.875	6-34-40	23-0		18		37-43	
	at #18/17 Georgetown			20-72	.278	5-23	.217	15-25	.600	22-14-36	24-0	12	12	1 9	16-44	
14	NOTRE DAME	aW	76-50	29-61	.475	2-8	.250	16-20	.800	14-23-37	18-0	21	12	5 12	42-34	
	at Cincinnati			19-50	.380	3-8	.375	9-16	.563	11-19-30	16-0	11	22	3 7	21-29	
17	NOTRE DAME	hW	120-44	48-74	.649	9-17	.529	15-18	.833	15-31-46	14-0	33	9	1 14	54-66	
	PITTSBURGH			17-48	.354	0-10	.000	10-13	.769	3-14-17	17-0	6	26	1 4	19-25	
121	NOTRE DAME	hW	76-43	26-58	.448	0-5	.000	24-29	.828	17-25-42	15-0	15	9	4 10	44-32	
	VILLANOVA			19-47	.404	3-15	.200	2-6	.333	7-18-25	18-0	14	20	2 6	16-27	
23	NOTRE DAME	hW	72-44	30-59	.508	5-12	.417	7-11	.636	11-33-44	16-0	25	19	5 11	28-44	
	#7/9 TENNESSEE			17-61	.279	3-8	.375	7-16	.438	15-20-35	16-0	12	19	4 8	18-26	
28	 NOTRE DAME 	aW	71-56	28-64	.438	2-7	.286	13-16	.813	14-35-49	16-0	15	19	9 11	43-28	
	at St. John's			22-62	.355	4-10	.400	8-10	.800	7-22-29	17-0	11	17	69	23-33	
131	NOTRE DAME	aW	71-41	24-58	.414	6-16	.375	17-21	.810	23-29-52	11-0	19	17	2 9	40-31	
	at #13/14 Rutgers			16-53	.302	1-7	.143	8-10	.800	10-14-24	16-0	6	17	89	23-18	
5	NOTRE DAME	hW	90-70	35-60	.583	9-15	.600	11-13	.846	12-19-31	12-0	25	18	5 13	56-34	
	#RV/23 DePAUL			28-62	.452	2-12	.167	12-14	.857	16-14-30	12-0	19	21	18	31-39	
7	NOTRE DAME	aW	74-55	29-68	.426	2-16	.125	14-18	.778	22-25-47	14-0	14	20	7 16	38-36	
	at Syracuse			18-61	.295	2-10	.200	17-19		19-18-37	17-0	8	23	1 13		
12	NOTRE DAME					-		-			-			-		
	WEST VIRGINIA															
14	NOTRE DAME															
17	PROVIDENCE															
20	NOTRE DAME															_
20	at Louisville															
05																
25	NOTRE DAME															
	SOUTH FLORIDA															
	 NOTRE DAME 															
27	at Connecticut															





Miscellaneous Notre Dame Statistics

S

ł

Ν

A

E

LEADING SCORER

Skylar Diggins	12 (39)
Natalie Novosel	5 (20)
Devereaux Peters	4 (17)
Kayla McBride	3 (6)
Natalie Achonwa	1 (2)
Markisha Wright	1
Brittany Mallory	0 (4)

LEADING REBOUNDER

16 (51)
3 (4)
3
2 (9)
2 (6)
2 (3)
0 (2)
0 (1)

LEADER IN ASSISTS

Skylar Diggins	19 (56)
Brittany Mallory	3 (14)
Devereaux Peters	3 (5)
Kayla McBride	2 (3)
Natalie Novosel	1 (12)
Kaila Turner	1 (2)
Natalie Achonwa	0 (1)

GAMES STARTED

Skylar Diggins	25 (93)
Brittany Mallory	25 (65)
Natalie Novosel	25 (68)
Devereaux Peters	25 (67)
Kayla McBride	23 (27)
Natalie Achonwa	1 (1)
Fraderica Miller	1 (1)

CHARGES TAKEN

Opponents	23
Notre Dame	30

Natalie Achonwa	11 (14)
Natalie Novosel	7 (12)
Brittany Mallory	4 (15)
Skylar Diggins	2 (8)
Devereaux Peters	2 (6)
Kaila Turner	2 (3)
Markisha Wright	2

20-POINT SCORING GAMES	
Opponents	6
Notre Dame	20

Skylar Diggins	9 (27)
Natalie Novosel	7 (14)
Natalie Achonwa	1 (1)
Devereaux Peters	1 (5)
Markisha Wright	1
Brittany Mallory	0 (2)
Kayla McBride	0 (1)

30-POINT SCORING GAMES

Opponents	1
Notre Dame	0

TECHNICAL FOULS Opponents Notre Dame

2

0

0

0

20

51

FOUR-POINT PLAYS Opponents Notre Dame

THREE-POINT PLAYS Opponents Notre Dame

Skylar Diggins	11
Kayla McBride	9
Natalie Novosel	7
Devereaux Peters	7
Natalie Achonwa	4
Varkisha Wright	4
Ariel Braker	3
Brittany Mallory	3
Fraderica Miller	2
Kaila Turner	1

ND'S FIRST SUBSTITUTION Natalie Achonwa 14

7
5
4
1

BENCH POINTS 342 (13.7 ppg.) **Opponents** 553 (22.1 ppg.) Notre Dame

SHOT CLOCK VIOLATIONS	
FORCED	
Opponents	8
Notre Dame	16

JUMP BALLS CON Opponents	ITROLLED 9
Notre Dame	17
Devereaux Peters	17/26 (.654)
FIRST SCORE	
Opponents	6
Notre Dame	19
Skylar Diggins	6
Natalie Novosel	5
Brittany Mallory	3
Kayla McBride	3

RUNS OF 10-0 OR BETTER Opponents 1 Notre Dame 42

2

Devereaux Peters

LARGEST HALFTIME LEAD 43, 58-15 vs. Indiana State (11/13/11) (school record)

LARGEST HALFTIME DEFICIT 16, 36-20 vs. Duke (11/26/11)

LARGEST LEAD 86, 128-42 (0:31 - 2nd) at Mercer (12/30/11)

LARGEST DEFICIT 19, 90-71 (1:48 - 2nd) at Baylor (11/20/11)

LARGEST WIN 86, 128-42 at Mercer (12/30/11)

(school record)

LARGEST DEFEAT 13, 94-81 at Baylor (11/20/11)

MOST CONSECUTIVE PTS

27 (20:00 - 1st to 12:33 - 1st) vs. Longwood (12/28/11)

MOST CONSECUTIVE OPP PTS 11 (19:23 - 2nd to 15:20 - 1st) by Syracuse (2/7/12)

LONGEST WINNING STREAK 21 (11/25-present)

LONGEST LOSING STREAK 1 (11/20)

LARGEST HOME CROWD 9,149 (sellout), six times (MR: vs. DePaul, 2/5/12)

LARGEST ROAD CROWD 9,477 at Baylor (11/20/11)

LARGEST NEUTRAL CROWD 435 vs. Duke (11/26/11)

NOTE: totals may not add up to games played due to ties ... figures in parentheses by player totals are career totals (charges taken first tracked in '08-09)

Double-Figure Points

[] ; {] [] [] [] []

	2011-12	Career
Natalie Achonwa	8	21
Ariel Braker	1	2
Skylar Diggins	21	77
Brittany Mallory	5	30
Kayla McBride	17	<u>24</u> 3
Fraderica Miller	2	3
Natalie Novosel	22	69
Devereaux Peters	17	69 62 5
Kaila Turner	3	5
Markisha Wright	4	4

Double-Figure Rebounds/Assists

•	2011-12	Career
Natalie Achonwa	0	2
Skylar Diggins	0/4*	2/5*
Brittany Mallory	0/0*	0/1*
Kayla McBride	3	3
Fraderica Miller	1	2
Devereaux Peters	9	22
Markisha Wright	1	1
* - assists		

5-5-5 Games (aka "Stat Sheet Stuffers")

	2011-12	Career
Skylar Diggins	8	25
Brittany Mallory	0	5
Kayla McBride	1	1
Natalie Novosel	2	5
Devereaux Peters	3	9
Fraderica Miller	1	1
Kaila Turner	0	1
NOTE: At least 5 in three of	f five statistical ca	tegories (points,
rebounds, assists, steals or b	olocks)	

Double-Doubles

	2011-12	Career
Natalie Achonwa	0	1
Skylar Diggins	3	5
	vs. Kentucky, 12/1	
11 pts., 10 asst.	vs. Longwood, 12/	/28
11 pts., 10 asst.	vs. DePaul, 2/5	
Brittany Mallory	0	1 2
Kayla McBride	2	_
	vs. Connecticut, 1	/7
13 pts., 10 rebs.	at Rutgers, 1/31	
Devereaux Peters	7	18
	at Purdue, 12/10	
	vs. Kentucky, 12/1	
	vs. Longwood, 12/	
	vs. Tennessee, 1/2	
	at St. John's, 1/28	
10 pts., 17 rebs.		
	at Syracuse, 2/7	
Markisha Wright	1	1
14 pts., 11 rebs.	vs. Indiana State,	11/13

Clutch Free Throws (final 5 min. + 0T)

	FT-FTA	Pct.
Natalie Novosel	20-25	.800
Fraderica Miller	7-9	.778
Devereaux Peters	3-4	.750
Kayla McBride	8-11	.727
Skylar Diggins	13-18	.722
Ariel Braker	18-26	.692
Markisha Wright	13-20	.650
Natalie Achonwa	6-10	.600
Brittany Mallory	1-2	.500
Kaila Turner	1-2	.500
Whitney Holloway	0-2	.000
'11-12 Team Totals	90-129	.698





The Last Time Notre Dame...

SCORING Player scored 25 points: Skylar Diggins (27) vs. Tennessee, 1/23/12 Player scored 30 points: Skylar Diggins (31) vs. Vermont, 3/23/10 Player scored 35 points: Charel Allen (35) vs. Oklahoma, 3/25/08 (@ West Lafayette, Ind.) Player scored 40 points: Ruth Riley (41) at Providence, 1/30/99 Player came off bench and scored 20 points: Markisha Wright (24) at Mercer, 12/30/11 Two players scored 20 points: Skylar Diggins (22) and Natalie Novosel (21) at Georgetown, 1/10/12 Three players scored 20 points: Danielle Green (28), Sheila McMillen (26), Ruth Riley (23) vs. West Virginia, 1/7/99 Two players scored 25 points: Natalie Novosel (28) and Skylar Diggins (27) at Baylor, 11/20/11 Player scored 25 points/3 consecutive games: Charel Allen (25 vs. DePaul, 2/11/07; 25 at Villanova, 2/13/07; 26 at Providence, 2/17/07) None in double figures: at Seton Hall, 2/8/04 One in double figures: Skylar Diggins (10) at Connecticut, 3/8/10 Six in double figures: see eight in double figures Seven in double figures: see eight in double figures Eight in double figures: Devereaux Peters (20), Natalie Achonwa (19), Kaila Turner (14), Natalie Novosel (13), Skylar Diggins (11), Brittany Mallory (11), Kayla McBride (11) and Markisha Wright (11) vs. Pittsburgh, 1/17/12 ND scored 50 points/half: see 55 points/half ND scored 55 points/half: 56 (1st half) vs. DePaul, 2/5/12 ND scored 60 points/half: 66 (2nd half) vs. Pittsburgh, 1/17/12 ND scored 100 points/game: 120 vs. Pittsburgh, 1/17/12 ND scored 100 points/road game: 128 at Mercer, 12/30/11 ND scored 100 points/BIG EAST game: 120 vs. Pittsburgh, 1/17/12 ND scored fewer than 15 points/half: 11 (1st half) at West Virginia, 1/13/08 ND scored fewer than 20 points/half: 19 (1st half) at Connecticut, 1/16/10 ND scored fewer than 50 points/game: 44 at Connecticut, 3/8/10 FIELD GOAL SHOOTING Player made every shot from the field (min. 7): Skylar Diggins (8-8) at Mercer, 12/30/11 ND shot 55 percent/game: 58.3 (35-60) vs. DePaul, 2/5/12 ND shot 55 percent/consecutive games: 58.1 (36-62) vs. Indiana State, 11/13/11; and 56.1 (32-57) vs. Hartford, 11/17/11 ND shot 60 percent/game: 64.9 (48-74) vs. Pittsburgh, 1/17/12 ND shot 65 percent/game: see 70 percent/game ND shot 70 percent/game: 70.2 (40-57) at Mercer, 12/30/11 ND shot below 25 percent/game: 24.5 (13-53) at West Virginia, 1/13/08 ND shot below 30 percent/game: 26.9 (18-67) at Connecticut, 1/16/10 ND shot below 35 percent/game: 32.7 (18-55) vs. Duke, 11/26/11 (@ Freeport, Bahamas) ND shot below 35 percent/game and won: see below 35 percent/game ND shot 55 percent/half: see 70 percent/half ND shot 60 percent/half: see 70 percent/half ND shot 65 percent/half: see 70 percent/half ND shot 70 percent/half: 71.9 (23-32), 1st half vs. DePaul, 2/5/12 ND shot 55 percent/both halves: 60.5 (23-38) and 69.4 (25-36) vs. Pittsburgh, 1/17/12 ND shot below 25 percent/half: 23.1 (6-26), 1st half vs. Duke, 11/26/11 (@ Freeport, Bahamas) ND shot below 30 percent/half: see below 25 percent/half THREE-POINT SHOOTING Player made 4 three-pointers/half: Brittany Mallory (1st half) vs. Hartford, 11/17/11 Player made 5 three-pointers/half: Kellie Watson (1st half) vs. Michigan State, 11/29/08 Player made 5 three-pointers: Skylar Diggins vs. Tennessee, 1/23/12 Player made 6 three-pointers: Brittany Mallory vs. Oklahoma, 3/26/11 (@ Dayton, Ohio) Player made 7 three-pointers: Alicia Ratay at Providence, 2/16/03 Player made 8 three-pointers: Sheila McMillen vs. St. John's, 2/28/98 (@ Piscataway, N.J.) Player attempted 10 three-pointers: Brittany Mallory vs. Oklahoma, 3/26/11 (@ Dayton, Ohio) ND made 10 three-pointers: 10 at Syracuse, 1/30/10 ND did not make a three-pointer: vs. Villanova, 1/21/12 ND attempted 20 three-pointers: 21 vs. Longwood, 12/28/11 ND shot 60 percent 3FG (min. 5 att.): 60.0 (6-10) vs. DePaul, 2/5/12 FREE THROW SHOOTING Player made 10 for 10 or better: 12-12 by Charel Allen vs. Oklahoma, 3/25/08 (@ West Lafayette, Ind.) ND shot 90 percent (min. 10 att.): 91.7 (11-12) vs. Evansville, 11/19/08 ND shot below 50 percent (min. 10 att.): 33.3 (4-12) vs. Cincinnati, 1/31/09 ND made 30 free throws: 43 (attempted 52) at Mercer, 12/30/11 ND made fewer than five FTs: 2 (attempted 2) vs. Connecticut, 3/8/10 (@ Hartford, Conn.) ND attempted 40 free throws: 52 (made 43) at Mercer, 12/30/11 ND attempted fewer than 5 FTs: 2 (made 2) vs. Connecticut, 3/8/10 (@ Hartford, Conn.) REBOUNDS Player had 15 rebounds: Devereaux Peters (16) at Syracuse, 2/7/12 Player had 20 rebounds: Heidi Bunek (20) at DePaul, 1/20/88 Two players had double-figure rebounds: Devereaux Peters (17) and Kayla McBride (10) at Rut-

gers, 1/31/12 Three players had double-figure rebounds: Katryna Gaither (14), Beth Morgan (11) and Carey Poor (10) at Michigan State, 12/21/95

ND had 60 rebounds: 66 vs. Southeast Missouri State, 1/2/11

ND had 20 offensive rebounds: 22 at Syracuse, 2/7/12

ND had 25 offensive rebounds: see 30 offensive rebounds

22

ND had 30 offensive rebounds: 30 vs. Longwood, 12/28/11

DOUBLE-DOUBLES

Points & rebounds: Devereaux Peters (21/16) at Syracuse, 2/7/12

Points & rebounds/consecutive games: see 3 consecutive games

Points & rebounds/3 consecutive games: Devereaux Peters (16/16) vs. Tennessee, 1/23/12; (18/15) at St. John's, 1/28/12; (10/17) at Rutgers, 1/31/12

Points & rebounds/4 consecutive games: Jacqueline Batteast (14/11) vs. Virginia Tech, 1/10/04; (23/11) vs. Connecticut, 1/13/04; (22/10) at West Virginia, 1/17/04; (12/10) at Syracuse, 1/21/04

Points & rebounds/5 consecutive games: Jacqueline Batteast (20/10) vs. Western Michigan, 12/12/01; (11/12) vs. Marquette, 12/22/01; (23/10) at Rice, 12/28/01; (25/14) vs. DePaul, 12/31/01; (12/13) at Miami (Fla.), 1/2/02

Points & assists: Skylar Diggins (11/10) vs. DePaul, 2/5/12

Points & assists/consecutive games: Niele Ivey (12/10) at Valparaiso, 11/17/00; (14/11) vs. Arizona, 11/20/00 Two players had double-doubles: Devereaux Peters (10p/17r) and Kayla McBride (13p/10r) at Rutgers, 1/31/12

Three players had double-doubles: Crystal Erwin (14p/10r), Megan Duffy (14p/10a) and Jacqueline Batteast (10p/10r) vs. St. John's, 1/26/05

15 points and 15 rebounds: Devereaux Peters (21/16) at Syracuse, 2/7/12 20 points and 10 rebounds: Devereaux Peters (21/16) at Syracuse, 2/7/12

20 points and 20 rebounds: Heidi Bunek (25/20) at DePaul, 1/20/88

TRIPLE-DOUBLES (only two in school history)

Points, rebounds, assists: Sara Liebscher (17p/12r/10a) vs. Detroit, 2/15/90 Points, assists, steals: Mary Gavin (11p/14a/10s) vs. Marquette, 1/31/87

ASSISTS

Player had 10 assists: Skylar Diggins (10) vs. DePaul, 2/5/12 Player had 10 assists/consecutive games: Megan Duffy (11 vs. Rutgers, 1/23/05; 10 vs. St. John's. 1/26/05) Player had 15 assists: Mary Gavin (17) at Marquette, 2/28/87

ND had 30 assists: 33 vs. Pittsburgh, 1/17/12

ND had fewer than 10 assists: 5 vs. Duke, 11/26/11 (@ Freeport, Bahamas)

ND had fewer than 5 assists: 3 vs. Villanova, 3/8/09 (@ Hartford, Conn.)

BLOCKED SHOTS

Player blocked 5 shots: Devereaux Peters at St. John's, 1/28/12 Player blocked 6 shots: Devereaux Peters vs. Louisville, 3/6/11 (@ Hartford, Conn.) Player blocked 10 shots: Amanda Barksdale (11) vs. Boston College, 2/10/02 ND blocked 10 shots: 10 at St. John's, 2/16/10 ND blocked 15 shots: 16 vs. Boston College, 2/10/02

ND blocked 0 shots: vs. USC, 11/25/11 (@ Freeport, Bahamas)

STEALS

Player had 7 steals: Fraderica Miller vs. Akron, 11/11/11 Player had 8 steals: Ashley Barlow vs. Cincinnati, 1/31/09 ND had 20 steals: 26 vs. Longwood, 12/28/11

TURNOVERS

ND committed 25 or more: 27 vs. Akron, 11/11/11

ND committed 25 or more and won: see 25 or more

ND committed 30 or more: 30 at West Virginia. 2/22/11

ND committed 10 or fewer: 9 vs. Villanova, 1/21/12

ND committed 10 or fewer/consecutive games: 9 vs. Pittsburgh, 1/17/12; 9 vs. Villanova, 1/21/12 ND committed 5 or fewer: 3 at Maryland, 11/16/07

MISCELLANEOUS

Led ND in points/rebounds/assists: Skylar Diggins (19p/8r/3a) vs. Duke, 11/26/11 (@ Freeport, Bahamas) Hit "final minute" game-winning shot: Natalie Novosel (FG/0:00) vs. Duke, 11/26/11 (@ Freeport, Bahamas) Four-point play: Ashley Barlow (0:08.4, 1st half) at Syracuse, 1/30/10

Made shot from midcourt or beyond: Breona Gray (48 feet at 0:00, 1st half) at Seton Hall, 1/2/07 Played every minute: Melissa Lechlitner (40) vs. St. John's, 1/17/09

Played more than 40 minutes: Skylar Diggins (42) & Natalie Novosel (41) vs. Connecticut, 1/7/12 ND rallied from 10-point deficit to win: see rallied from 15-point deficit to win

ND rallied from 15-point deficit to win: trailed vs. Duke, 20-38 (19:15 - 2nd); won 56-54, 11/26/11 (@ Freeport, Bahamas) ND scored 20 straight points: 22-0 run at Mercer, 12/30/11

ND scored 25 straight points: 27-0 run vs. Longwood, 12/28/11

ND scored 30 straight points: 36-0 run vs. Southeast Missouri State, 1/2/11

OVERTIME

ND played an OT game: vs. Connecticut (W, 74-67), 1/7/12 ND played two overtimes: vs. UCLA (L, 86-83), 11/18/10

ND won an OT game: see played an OT game

ND won an OT game at home: see played an OT game ND won an OT game on the road: at Bowling Green (86-84), 12/5/07

ND lost an OT game: see played two overtimes

RANKINGS

Played the No. 1 team in the AP poll: lost at Baylor (94-81), 11/20/11 Played the No. 1 team in the ESPN/USA Today/WBCA poll: see played No. 1 team in AP poll Defeated top-10 opponent: vs. #7/9 Tennessee (72-44), 1/23/12 Defeated top-10 opponent at home: see defeated top-10 opponent Defeated top-10 opponent on the road: at #9/10 Connecticut (65-59), 1/30/05 Defeated top-10 opponent by double digits: vs. #7/9 Tennessee (72-44), 1/23/12





The Last Time An Opponent...

SCORING

Player scored 25 points: Bria Hartley (25), Connecticut, 1/7/12

Player scored 30 points: Brittney Griner (32) at Baylor, 11/20/11

Player scored 35 points: Maya Moore (36), Connecticut, 4/3/11 (@ Indianapolis, Ind.)

Two players scored 20 points: Jasmine Penny (24) and Katherine Harry (20), DePaul, 2/5/12 Three players scored 20 points: Angela Simpson (37), Bridgette Williams (24) and Stephanie Shaw

(22), Northwestern State, 3/24/95 (@ Amarillo, Texas) Two players scored 25 points: Brittney Griner (32) and Odyssey Sims (25) at Baylor, 11/20/11

None in double figures: Longwood, 12/28/11 (Brittanni Billups - 8 pts)

One in double figures: Monique Oliver (17) at Rutgers, 1/31/12

Five in double figures: Brittney Griner (21), Brooklyn Pope (20), Kimetria Hayden (14), Odyssey Sims (11) and Melissa Jones (10) at Baylor, 12/1/10

Six in double figures: Jannon Roland (21), Danielle McCulley (14), Jennifer Jacoby (12), Stacey Lovelace (12), Nicole Erickson (11) and Shannon Lindsey (11), Purdue, 11/30/94

Scored 50 points/half: 50 (2nd half), San Diego State, 11/26/09 (@ St. Thomas, U.S. Virgin Islands) Scored 55 points/half: see 60 points/half

Scored 60 points/half: 63 (2nd half), Northwestern State, 3/24/95 (@ Amarillo, Texas)

Scored 100 points/game: 106, Connecticut, 12/8/98

Scored 100 points/non-conference game: 103, Northwestern State, 3/24/95 (@ Amarillo, Texas) Scored fewer than 15 points/half: 12 (2nd half) at Mercer, 12/30/11

Scored fewer than 15 points/half: 12 (2nd half) at Mercer, 12/30/11 Scored fewer than 20 points/half: 18 (2nd half) at Rutgers, 1/31/12

Scored fewer than 40 points/game: 36 at Seton Hall, 1/4/12

FIELD GOAL SHOOTING

Shot 50 percent/game: 54.7 (29-53), Texas A&M, 4/5/11 (@ Indianapolis, Ind.) Shot 55 percent/game: 55.6 (30-54), Connecticut, 3/1/10 Shot 56 percent/game: 60.0 (30-50), DePaul, 1/22/08 Shot below 25 percent/game: 24.5 (13-53) at Mercer, 12/30/11 Shot below 30 percent/game: 25.6 (18-61) at Syracuse, 2/7/12 Shot 50 percent/half: 50.0 (12-24), 2nd half, Vilianova, 1/21/12 Shot 55 percent/half: 56.5 (13-23), 2nd half at Creighton, 12/4/11 Shot 60 percent/half: see 65 percent/half Shot 65 percent/half: 82. (15-22), 2nd half by Texas A&M, 4/5/11 (@ Indianapolis, Ind.) Shot 70 percent/half: 70.0 (14-20), 2nd half by New Hampshire, 11/12/10 Shot 50 percent/half: 18.8 (6-32), 1st half at Syracuse, 2/7/12 Shot below 20 percent/half: see below 20 percent/half Shot below 30 percent/half: see below 20 percent/half

THREE-POINT SHOOTING

Player made 5 three-pointers: Maya Moore, Connecticut, 4/3/11 (@ Indianapolis, Ind.) Player made 6 three-pointers: Anne Boese, IPFW, 12/8/09 Player made 7 three-pointers: Angie Bjorklund, Tennessee, 1/5/08 Player attempted 10 three-pointers: Sugar Rodgers (11) at Georgetown, 1/10/12 Made 10 three-pointers: 11 by IPFW, 12/8/09 Did not make a three-pointer: Pittsburgh, 1/17/12 Shot 50 percent 3FG (min. 5 att.): 50.0 (7-14) by USC, 11/25/11 (@ Freeport, Bahamas) Shot 60 percent 3FG (min. 5 att.): 61.5 (8-13) by Temple, 3/21/11 (@ Salt Lake City, Utah)

FREE THROW SHOOTING

Player made 10 free throws: lasia Hemingway (11) at Syracuse, 2/7/12 Player made 15 free throws: Nok Duany (15) at Georgetown, 2/23/02 Player attempted 15 free throws: Candace Parker (17), Tennessee, 3/30/08 (@ Oklahorna City, Okla.) Player made 10 for 10 or better: Kelly Faris (10-10), Connecticut, 1/8/11 Shot 90 percent (min. 10 att.): 96.3 (26-27), Connecticut, 1/8/11

Shot below 50 percent (min. 10 att.): 43.8 (7-16), Tennessee, 1/23/12 Made 30 free throws: 32 (attempted 37) by Illinois, 11/24/98 Made fewer than five FTs: 2 (attempted 6), Villanova, 1/21/12 Attempted 40 free throws: 45 (made 28) at South Florida, 1/13/07 Attempted fewer than 5 FTs: 2 (made 1), Southeast Missouri State, 1/2/11

REBOUNDS

Player had 15 rebounds: Michelle Harrison (16) at Utah, 3/19/11

Player had 20 rebounds: Wendy Scholtens (20) at Vanderbilt, 1/8/89

Two players had double-figure rebounds: Brittney Griner (14) and Destiny Williams (13) at Baylor, 11/20/11

Three players had double-figure rebounds: Aurora Adams (16), Brenda McCunn (11) and Paula Langseth (10), Hawaii, 3/22/81 (@ Anchorage, Alaska)

Had 50 or more rebounds: 52 at Baylor, 11/20/11

Out-rebounded ND by 10 or more: 15 at Baylor, 11/20/11 (BU 52, ND 37)

DOUBLE-DOUBLES

Points & rebounds: Elizabeth Williams (16/13), Duke, 11/26/11 (@ Freeport, Bahamas) Points & assists: Liad Suez-Karni (14/10), Villanova, 2/7/06

Two players had double-doubles: Brittney Griner (32/14) and Destiny Williams (15/13) at Baylor, 11/20/11

Three players had double-doubles: Mary Raese (24p/10r), Mary Westerwelle (11p/10r) and Netra McGrew (10p/10a), Idaho, 3/21/86 (@ Amarillo, Texas)

15 points and 15 rebounds: Tina Charles (16/17), Connecticut, 3/8/10 (@ Hartford, Conn.) 20 points and 10 rebounds: Brittney Griner (32/14) at Baylor, 11/20/11

20 points and 20 rebounds: Wendy Scholtens (29/20) at Vanderbilt, 1/8/89



TRIPLE-DOUBLES

Points, rebounds, assists: Liad Suez-Karni (14p/10r/10a), Villanova, 2/7/06 Points, rebounds, steals: Diana Vines (23p/11r/12s) at DePaul, 1/24/89

ASSISTS

Player had 10 assists: Ketia Swanier (11), Connecticut, 1/27/08 Player had 15 assists: Veronica Pettry (16) at Loyola-Chicago, 2/18/89 Had 25 assists: 27, Connecticut, 3/2/99 (@ Piscataway, N.J.) Had 30 assists: 30 at Loyola-Chicago, 2/18/89 Had fewer than 10 assists: 8 at Syracuse, 2/7/12

BLOCKED SHOTS

Player blocked 5 shots: Elizabeth Williams (7), Duke, 11/26/11 (@ Freeport, Bahamas) Blocked 10 shots: see blocked 15 shots Blocked 15 shots: 16 at Connecticut, 1/27/07 Blocked 0 shots: UCF, 12/20/11

STEALS

Player had 5 steals: Carmen Tyson-Thomas (6) at Syracuse, 2/7/12 Player had 7 steals: Courtnay Pilypaitis, Vermont, 3/23/10 Player had 10 steals: Katie Smrcka-Duffy, Georgetown, 1/29/00 Had 15 steals: 15, Louisville, 3/6/11 (@ Hartford, Conn.) Had 20 steals: 24, Georgetown, 1/29/00

TURNOVERS

Player committed 10 turnovers: Crystal Smith (10), Longwood, 12/28/11 Committed 20 turnovers or more and won: 24 at DePaul, 2/26/11 Committed 25 turnovers or more: 26, Pittsburgh, 1/17/12 Committed 30 turnovers or more: 37, Marquette, 12/28/11 Committed 35 turnovers or more: 46, Akron, 11/11/11 Committed 40 turnovers or more: 46, Akron, 11/11/11 Committed 5 turnovers or fewer: 5 at Villanova, 1/25/03 Committed 10 turnovers or fewer: 10, Georgetown, 2/20/10

MISCELLANEOUS

Led team in points/rebounds/assists: Ashlee Anderson (14p/3r/2a), Pittsburgh, 1/17/12 Hit "final minute" game-winning shot: Felicia Chester (layup/0:05.9) at DePaul, 2/26/11 Played every minute: Bria Hartley (40), Connecticut, 4/3/11 (@ Indianapolis, Ind.) Played more than 40 minutes: Bria Hartley (45-), Connecticut, 1/7/12 Rallied from 10-point deficit to win: Villanova, 3/8/09 (ND led 15-5 with 9:18 left in 1st half, VU won 58-47) (@ Hartford, Conn.) Led ND by 10 or more at halftime: see led by 15 or more

Led ND by 15 or more at halftime: 16 by Duke (36-20), 11/26/11 (@ Freeport, Bahamas) Led ND by 25 or more points: 30 by Connecticut (71-41 at 2:58 of 2nd half), 3/1/10

SCORING MARGINS — The Last Time...

ND won by 30-plus points: 30 — ND 71, at Rutgers 41, 1/31/12 ND won by 30-plus points at home: 33 — at ND 76, Villanova 43, 1/21/12 ND won by 30-plus points: see 70 ND won by 40-plus points: see 70 ND won by 50-plus points: see 70 ND won by 60-plus points: see 70 ND won by 70-plus points: 76 — at ND 120, Pittsburgh 44, 1/17/12

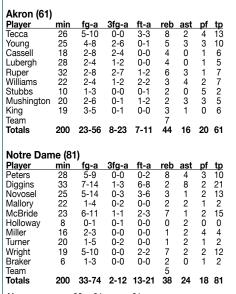
ND lost by 10-19 points: 13- at Baylor 94, ND 81, 11/20/11 ND lost by 10-19 points at home: 10- Rutgers 78, at ND 68, 1/27/09 ND lost by 10-19 points on the road: see 10-19 ND lost by 20-29 points: 21- at Connecticut 78, ND 57, 2/19/11 ND lost by 20-29 points at home: 25- Connecticut 76, at ND 51, 3/1/10 ND lost by 20-29 points on the road: see 20-29 ND lost by 30-plus points: 39- at Tennessee 89, ND 50, 3/17/02





#2 Notre Dame 81, Akron 61 Preseason WNIT — First Round November 11, 2011 Purcell Pavilion (Notre Dame, Ind.)

`{``D`D`;`{`E```J`!]!```



Akron 30 31 - 61 Notre Dame 44 37 - 81

FG Pct: Akron 41.1, Notre Dame 44.6. <u>3-PT FG Pct</u>: Akron 34.8, Notre Dame 16.7. <u>FT Pct</u>: Akron 63.6, Notre Dame 61.9.3 <u>Turnovers</u>: Akron 46, Notre Dame 27. <u>Blocked Shots</u>: Akron 14 (Fecca 2), Notre Dame 3 (Diggins 2). <u>Steals</u>: Akron 14 (Fecca, Cassell, Stubbs 3), Notre Dame 29 (Miller 7). <u>Attendance</u>: 8,516.

NOTES: Notre Dame improves to 27-8 (.771) all-time in season openers, including a 22-3 (.880) record in the 25-year Muffet McGraw era ... the Fighting Irish have won 17 consecutive season openers, matching up exactly with their membership in the BIG EAST Conference ... the Fighting Irish move to 74-16 (.822) all-time against schools from the state of Ohio, including a 38-7 (.844) record at Purcell Pavilion and an active 18-game home winning streak against Ohio schools, stretching back to March 1993 ... Notre Dame improves to 36-14 (.720) against the current Mid-American Conference membership and extends its winning streak against MAC opponents to 19 games ... the Fighting Irish have a 22-4 (.846) record against the MCC at Purcell Pavilion, as well as a 21-5 (.808) mark in the McGraw era and 13-1 (.929) home record vs. the MAC since McGraw came to Notre Dame in 1987-88 ... for the third time in four Preseason WNIT appearances, Notre Dame oppend at home against a MAC opponent, having won all three times (66-41 vs. Kent State in 1996; 98-50 vs. Miami-Ohio in 2007) ... the Fighting Irish forced 46 Akron turnovers, third-most by a Fighting Irish opponent in school history behind the 49 giveaways by New Hampshire in last year's season opener (Nov. 12, 2010 at Purcell Pavilion), and 48 turnovers by SIU-Edwardsville on Jan. 11, 1980 (in DeKalb, Ill.) ... the 29 Notre Dame steals set a new Preseason WNIT record (previous: 20 by Northwestern State vs. Arkansas in 1995) and tied for second in school history (record: 36 in last year's win steals (previous was five on four occasions, the last on Jan. 2, 2011 at Purcell Pavilion), and 48 seven steals in the win over New Hampshire ... Kayla McBride registered a career-high seven rebounds (previous was six on four occasions, the last on Jan. 2, 2011 at Purcell Pavilion), the most by a Notre Dame player in a season opener since Nov. 18, 2005, when Megan Duffy had eight assists, the most by a Notre Dame player in a season opener since Nov. 18, 2005, when Megan Duffy had eight



#2 Notre Dame 99, Indiana State 34 Preseason WNIT – Quarterfinal November 13, 2011 Dursell Deville (Notre Dame, Ind.)

Purcell Pavilion (Notre Dame, Ind.)

Indiana St	ate (3	34)						
Player	min	fg-a	3fg-a	ft-a	reb	ast	pf	tp
Thomas	31	2-2	0-0	3-4	5	1	2	Ż
Oyer	21	0-3	0-1	0-0	0	1	4	0
Zurek	16	0-0	0-0	3-4	4	4	0	3
Schoen	32	1-4	1-4	2-2	1	0	3	5
Munn	27	5-13	3-6	0-0	3	0	4	13
Valley	23	1-7	0-1	0-0	0	2	4	2
Gunning	2	0-0	0-0	0-0	0	0	0	0
Mattox	22	1-4	0-1	0-0	2	1	3	2
Rademacher	⁻ 14	0-1	0-0	0-0	1	0	2	0
Franklin	12	1-2	0-0	0-0	1	0	0	2
Team					6			
Totals	200	11-36	4-13	8-10	23	9	22	34

Notre Dan	Notre Dame (99)							
Player	min	fg-a	3fg-a	ft-a	reb	ast	pf	tp
Peters	16	6-9	0-0	2-2	4	3	2	14
Diggins	20	6-9	1-1	1-1	1	7	1	14
Novosel	21	3-10	1-3	3-4	2	6	0	10
Mallory	14	2-3	2-2	2-2	1	0	1	8
McBride	20	6-7	2-2	2-2	1	2	2	16
Holloway	22	2-6	1-3	0-0	1	0	3	5
Miller	20	4-5	0-0	2-4	6	3	3	10
Turner	21	1-4	1-3	2-2	0	2	0	5
Wright	29	6-9	0-0	2-7	11	2	1	14
Braker	17	0-0	0-0	3-4	5	0	0	3
Team					2			
Totals	200	36-62	8-14	19-28	34	25	13	99
Indiana Sta Notre Damo		15 19 58 41	-	34 99				

FG Pct: Indiana State 30.6, Notre Dame 58.1. <u>3-PT FG Pct</u>: Indiana State 30.8, Notre Dame 57.1. <u>FT Pct</u>: Indiana State 80.0, Notre Dame 67.9. <u>Turnovers</u>: Indiana State 36, Notre Dame 11. <u>Blocked Shots</u>: Indiana State 2, Notre Dame 4 (Wright, Braker 2). <u>Steals</u>: Indiana State 4 (Schoen, Munn 2), Notre Dame 25 (Peters, Diggins 6). <u>Attendance</u>: 8,157.

NOTES: Notre Dame's 25 steals are second-most in a Preseason WNIT game, topped only by the 29 Fighting Irish thefts recorded two days earlier vs. Akron ... the Fighting Irish set a school record with their 43-point halftime lead (previous: 53-12 vs. New Hampshire on Nov. 12, 2010) ... Notre Dame has advanced to the semifinals of the Preseason WNIT for the fourth time in as many appearances (also 1996, 2004 and 2007) ... Notre Dame so 65-point margin of victory is the fourth-largest in school history, and third 65-point win in less than a calendaryear ... the Fighting Irish scored 58 points in the first half, tying for the third-most points in one half in school history (and matching the second-most in the first half of a game) – Notre Dame last scored that many points in a lafl on Nov. 15, 2009, with a similar 58-point first half in 102-54 win over visiting Arkansas-Pine Bluff ... the Fighting Irish had six double-figure scores for the first time since they also had six in last year's Seton Hall win (Feb. 8, 2011) ... Notre Dame last 52-2 (.931) against the current Missouri Valley Conference alignment (18-1 in the 25-year Muffet McGraw era), including a 14-1 (.933) record at home and an active 17-game winning streak against the Hoosier State ... ISU is the eighth of the other nine NCAA Division I schools in Indiana that Notre Dame has played, with the lone exception being Ball State ... Natalie Noxosel became the 29th player in school history to score 1,000 points, passing the milestone on a pair of free throws with 14:20 remaining ... Markisha Wright registered her first career double-double (14 points/11 rebounds) in her second college game, the earliest a Fighting Irish rookie has posted a double-double in her career since Nov. 13, 2006, when Ashley Barlow chalked up 19 points and 10 rebounds in an 85-81 overtime win over Bowling Green



#2 Notre Dame 98, Hartford 43 Preseason WNIT — Semifinal November 17, 2011 Purcell Pavilion (Notre Dame, Ind.)

Hartford (43)							
Player	min	fg-a	3fg-a	ft-a	reb	ast	pf	tp
Doherty	22	4-11	0-1	0-6	2	3	2	8
Smith	21	1-2	0-0	0-0	3	1	3	2
Elliott	31	3-7	2-4	1-2	2	3	4	9
Hall	18	1-3	0-0	2-4	3	0	5	4
Bepko	24	2-3	1-1	0-0	0	0	3	5
Clark	17	0-1	0-0	0-2	3	0	2	0
Gilbert	20	2-4	0-0	0-0	5	1	4	4
Bultron	9	0-3	0-2	1-2	0	0	1	1
Englert	17	2-3	1-1	0-0	1	2	0	5
Moore	21	2-6	1-1	0-2	1	0	1	5
Team					4			
Totals	200	17-43	5-10	4-18	24	10	25	43

Notre Dar	ne (9	B)						
Player	min	fg-a	3fg-a	ft-a	reb	ast	pf	tp
Peters	18	Ĩ-6	0-0	5-8	8	2	2	Ż
Diggins	23	9-14	0-2	4-4	0	6	2	22
Novosel	22	6-7	2-2	6-6	2	0	1	20
Mallory	26	4-4	4-4	0-0	3	1	1	12
McBride	24	6-9	0-1	2-3	7	3	0	14
Holloway	14	2-3	0-1	2-2	2	1	0	6
Miller	19	0-0	0-0	1-2	3	2	4	1
Turner	22	2-6	2-4	0-0	3	4	3	6
Wright	22	1-6	0-0	4-6	2	0	1	6
Braker	10	1-2	0-0	2-4	4	2	1	4
Team					3			
Totals	200	32-57	8-14	26-35	37	21	15	98
Hartford Notre Dame		20 23 50 48	Ξ	43 98				

FG Pct: Hartford 39.5, Notre Dame 56.1. <u>3-PT FG Pct</u>: Hartford 50.0, Notre Dame 57.1. FT Pct: Hartford 22.2, Notre Dame 74.3. Turnovers: Hartford 30, Notre Dame 14. Blocked Shots: Hartford 3 (Clark 2), Notre Dame 4 (Novose) 2). <u>Steals</u>: Hartford 9 (Doherty 5), Notre Dame 15 (Diggins 4). <u>Attendance</u>: 8,292.

NOTES: Notre Dame advances to the Preseason WNIT championship game for the second time in four tournament appearances, having won the 2004 crown ... this marks the eighth time in the 17-year history of the tournament that a BIG EAST team has reached the Preseason WNIT final, with DePaul the most recent league school to advance that far in 2010 (BIG EAST teams are 4-3 in the Preseason WNIT championship game after the Blue Demons' 67-58 loss at Purdue last year) ... for the first time in the 35-year history of Fighting Irish women's basketball, Notre Dame scored at least 98 points in consecutive games ... the combined 197 points in the past two games are the most scored by the Fighting Irish in a two-game span since Nov. 19-23, 2008, when they piled up 198 points in a home win over Evansville (96-61) and aroad victory at Boston College (102-54) ... Notre Damergo-67 and store with the start of the store of the st Niele Ivey knocked down all four of her long-distance tries in an 83-56 victory at No. 19/RV Wisconsin in the Coaches vs. Cancer Challenge ... Mallory is fourth Notre Dame player to go 4-for-4 or better on three-pointers at Purcell Pavilion, and the first since Dec. 8, 1998, when Sheila McMillen set an arena record by going 5-for-5 in a 106-81 loss to Connecticut ... the Fighting Irish held their opponent without a double-figure scorer for the first time since Jan. 23, 2011, in a 69-36 win over No. RV/23 St. John's at Purcell Pavilion ... Notre Dame had at least four double-digit at Purceil Pavilion ... Notre Dame had at least four double-digit scorers for the third time in as many games this year, improving to 37-4 in such outings during the past three seasons (2009-10 to present) ... the Fighting Irish have won 29 of their last 32 regular-season tournament games, and rise to 12-2 all-time in the Preseason WNIT, including a 10-0 record at home ... Notre Dame Preseason WN1, including a 10-0 record at home ... Notre Dame is 49-7 (.875) against first-time opponents since joining the BIG EAST in 1995-96, including a 29-3 (.906) mark against new foes since the start of the 2000-01 season ... the Fighting Irish have won 26 consecutive home games against first-time opponents dating back to January 1996. ... the victory was No. 559 of head coach Muffet McGraw's career, giving her sole possession of third place on the Notre Dame all-time coaching wins list (for all ported) experient packadel coach luck Kline (569 from 1024, 75) sports), passing baseball coach Jake Kline (558 from 1934-75) ... prior to the game, a banner was raised at Purcell Pavilion to recognize McGraw's induction into the Women's Basketball Hall of Fame in June 2011.









#1 Baylor 94, #2 Notre Dame 81 Preseason WNIT – Championship November 20, 2011 Ferrell Center (Waco, Texas)

Notre Dame (81)

Player	min	fg-a	3fg-a	ft-a	reb	ast	pf	tp
Peters	26	3-10	0-0	0-0	8	2	4	6
Diggins	36	9-20	1-3	8-9	4	3	4	27
Novosel	35	8-18	1-5	11-15	5	1	5	28
Mallory	32	1-6	0-5	0-0	4	4	4	2
McBride	27	6-13	1-3	0-0	4	0	3	13
Achonwa	12	0-2	0-1	0-0	4	0	2	0
Miller	16	0-1	0-0	1-2	6	0	5	1
Turner	3	0-1	0-1	0-0	0	0	1	0
Wright	13	1-1	0-0	2-2	0	1	2	4
Team					2			
Totals	200	28-72	3-18	22-28	37	11	30	81

Baylor (94)

Daylor (or	,							
Player	min	fg-a	3fg-a	ft-a	reb	ast	pf	tp
Williams	29	5-10		5-9	13	1	2	15
Pope	13	1-7	0-0	2-4	8	1	2	4
Griner	40-	14-18	3 0-0	4-5	14	0	2	32
Hayden	37	2-10	1-3	4-4	6	1	2	9
Madden	12	1-1	0-0	0-0	0	3	3	2
Sims	38	6-15	1-3	12-14	0	6	4	25
Robertson	0+	0-0	0-0	0-0	0	0	0	0
Condrey	31	2-5	1-3	2-2	6	6	3	7
Agbuke	0+	0-0	0-0	0-0	0	0	0	0
Field	0+	0-0	0-0	0-0	0	0	0	0
Palmer	0+	0-0	0-0	0-0	0	0	1	0
Team					5			
Totals	200	31-66	5 3-9	29-38	52	18	19	94
Notre Dame Baylor	•	36 4 47 4		81 94				

FG Pct: Notre Dame 38.9, Baylor 47.0. 3-PT FG Pct: Notre To pare 16.7, Baylor 33.3, ET pet: Notre Dame 78.6, Baylor 76.3. Turnovers: Notre Dame 17, Baylor 17. <u>Blocked Shots</u>: Notre Dame 3 (Peters 2), Baylor 15 (Griner 5). <u>Steals</u>: Notre Dame 9 (Mallory, McBride 2), Baylor 13 (Sims 6). <u>Technical Foul</u>: Sims (BU). <u>Attendance</u>: 9,477.

NOTES: Notre Dame finished the Preseason WNIT with a recordsetting 78 steals, easily smashing the old mark of 58 steals set by Rutgers in 1998 ... the Fighting Irish lost for only the fourth time in their last 33 regular-season tournament games, with three of those four defeats coming away from home in the Preseason WNIT against opponents ranked in the top three (also 72-59 vs. No. 3/2 Tennessee in 1996 semifinals at Ruston, La.; 75-59 at No. 3/2⁻Tennessee in 1996 semifinals at Ruston, La.; 75-59 at No. 3 Maryland in 2007 semifinals) ... the Fighting Irish are 1-2 all-time in "1-vs-2" matchups, having previously split a pair of contests with Connecticut in 2000-01 (lost to No. 2 UConn, 78-76 in BIG EAST final; won 90-75 vs. No. 1 UConn in NCAA national semifinals at St. Louis) ... Notre Dame falls to 8-9 against the current Big 12 alignment, with its last five losses to Big 12 teams coming by 13 points or fewer ... the BIG EAST now is 4-4 all-time in Preseason WNIT title games, with Notre Dame falls to 2004 championship, 66-62 over No. 10/9 Ohio State) ... the home team now has won 10 of the past 11 Preseason WNIT championship games. won 10 of the past 11 Preseason WNIT championship games ... Notre Dame had two players score at least 25 points in the same game for the first time since Feb. 19, 2000, when Alicia Ratay and Ruth Riley each scored 26 points in a 78-74 overtime win at Rutgers ... Notre Dame's 81 points tied for the 10th-most points prevail in a least in a check bittery, and most but the Eichting points scored in a loss in school history, and most by the Fighting Irish in a regulation defeat since Dec. 8, 1998 (a 106-81 loss to Connecticut) ... for only the sixth time in 162 games since join-ing the BIG EAST Conference 17 seasons ago (1995-96), and only the second time in 35 games during the past three seasons (2009-10 to present), Notre Dame lost when scoring at least 80 points ... the Fighting Irish were whistled for 30 fouls, tying for ninth-most in school history, and most in a regulation game since Dec. 8, 1997, when they were called for 32 fouls at Wisconsin ... Baylor's 52 rebounds were the most by a Note Dame opponent since Feb. 10, 2008, when Pittsburgh had 56 rebounds ... the Lady Bears were also the first Fighting Irish opponent with two 25-point scorers in the same game since Nov. 26, 2009, vs. San Diego State at the Paradise Jamin St. Thomas, U.S. Virgin Islands ... Natalie Novosel scored a career-high 28 points, one more than her previous high set on Dec. 29, 2010, against Gonzaga at the State Farm Holiday Hoops Classic in Seattle ... Novosel's 15 free throw attempts tied for eighth in school history, and were the most by a Fighting Irish player in a single game since Jan. 25, 2003, when Courtney LaVere went 12-for-16 at Villanova ... Novosel and Skylar Diggins represented Notre Dame on the Preseason WNIT All-Tournament Team.



#4/3 Notre Dame 80, USC 58 Junkanoo Jam — Freeport Division November 25, 2011

St. Georges High School (Freeport, Bahamas)

USC (58)								
Player	min	fg-a	3fg-a	ft-a	reb	ast	pf	tp
Marinacci	23	Ĩ-3	0-0	0-0	5	0	1	Ż
Harberts	18	1-5	0-0	1-2	1	0	4	3
Gilbreath, B.	24	2-5	1-1	6-12	2	1	4	11
Gemelos	36	3-11	1-2	6-8	8	1	1	13
Corral	32	6-12	3-6	2-2	1	2	1	17
Bradley	9	3-3	2-2	0-0	2	0	2	8
Cook	10	0-3	0-2	2-2	0	1	2	2
Gilbreath, S.	14	0-2	0-1	0-0	1	1	2	0
Vaioletama	20	1-5	0-0	0-0	4	0	3	2
Southall	14	0-2	0-0	0-0	4	0	3	0
Team					7			
Totals	200	17-51	7-14	17-26	35	6	23	58
Notre Dan	ne (8())						

Noure Dan	ie (o	0)							
Player	min	fg	I-a	3fg-a	ft-a	reb	ast	pf	tp
Peters	13	4	-5	0-0	0-0	7	0	3	8
Diggins	30	7-	14	1-3	7-7	0	3	2	22
Novosel	23	3-	10	0-2	11-14	3	1	3	17
Mallory	33	1	-2	1-2	4-4	3	1	1	7
McBride	32	2-	10	0-4	2-2	5	2	3	6
Holloway	4	1	-3	0-0	0-0	1	0	0	2
Achonwa	19	4	-6	0-0	0-0	1	1	3	8
Miller	6	1	-2	0-0	0-0	0	1	2	2
Turner	20	2	-5	1-4	0-0	0	0	2	5
Wright	15	0	-0	0-0	1-4	8	0	2	1
Braker	5	0	-1	0-0	2-2	2	0	1	2
Team						8			
Totals	200	25	-58	3-15	27-33	38	9	22	80
USC		30	28	_	58				
Notre Dame		42	38	_	80				

FG Pct: USC 33.3, Notre Dame 43.1. <u>3-PT FG Pct</u>: USC 50.0, Notre Dame 20.0. <u>FT Pct</u>: USC 65.4, Notre Dame 81.8. <u>Turn-overs</u>: USC 21, Notre Dame 11. <u>Blocked Shots</u>: USC 2, Notre Dame 0. <u>Steals</u>: USC 4 (B. Gilbreath 2), Notre Dame 11 (Diggins D. Attor dama 20.3) 5). Attendance: 271.

NOTES: Notre Dame improves to 8-2 all-time against USC earning its first win over the Trojans since Nov. 27, 2005 (a 73-62 victory in South Bend) ... the 22-point margin was the largest by victory in South Bend) ... the 22-point margin was the largest by either side in the 10-game series (previous was 16 by USC in a 69-53 win on Jan. 2, 1985, in Fullerton, Calif.) ... the 80 points scored by the Fighting Irish also were a series best, while the 58 points were the fewest allowed by Notre Dame to USC since Nov. 26, 2004 (a 60-56 Fighting Irish win over the Trojans at the Los Angeles Sports Arena) ... Notre Dame is 22-13 (.629) when playing its first game after Thanksgiving, including an 18-7 (.720) record in the 25-year Muffet McGraw era ... the Fighting Irish moveto 23-15 (.605) all-time against California schools, including a 14-11 (.560) record away from home and a 21-7 (.750) mark a 14-11 (.560) record away from home and a 21-7 (.750) mark in the McGraw era ... Notre Dame also improves to 22-20 (.524) against the current Pac-12 Conference alignment, winning for against the current Pac-12 Conference alignment, winning for the 19th time in its last 26 games against that league ... Natalie Novosel moved into 25th place on the Fighting Irish career scoring list with 1,066 points, passing Carrie Bates (1,060 points from 1981-85) ... Novosel has gone 22-of-29 at the foul line in her last two games ... as a team, Notre Dame shot a season-best .818 (27-of-33) from the free throw stripe, with the Fighting Irish averaging 31 trips to the line (and 23.5 free throws made) in their last four games.



#4/3 Notre Dame 56, #7/6 Duke 54 Junkanoo Jam — Freeport Division Final November 26, 2011 St. Georges High School (Freeport, Bahamas)

		0	0			,		
Notre Da	me (56	5)						
Player	min	fg-a	3fg-a	ft-a	reb	ast	pf	tp
Peters	11	1-2	0-0	2-2	2	0	5	4
Diggins	37	5-12	1-3	8-10	8	3	3	19
Novosel	32	6-20	1-3	2-5	4	0	1	15
Mallory	37	2-7	1-4	1-2	4	1	3	6
McBride	33	4-9	0-2	4-5	1	1	2	12
Achonwa	21	0-3	0-0	0-1	7	0	3	0
Miller	12	0-0	0-0	0-0	2	0	2	0
Turner	4	0-0	0-0	0-0	1	0	0	0
Wright	12	0-2	0-0	0-1	2	0	2	0
Braker	1	0-0	0-0	0-0	0	0	0	0
Team					8			
Totals	200	18-55	3-12	17-26	39	5	21	56

Duke (54) Player	min	fg-a	3fg-a	ft-a	reb	ast	pf	tp
Peters	28	3-6	0-1	2-2	4	0	3	8
Williams	34	5-11	0-0	6-11	13	2	4	16
Selby	25	1-5	0-1	2-2	2	0	3	4
Wells	15	0-6	0-0	0-0	2	0	3	0
Gray	36	4-14	1-5	2-2	6	2	2	11
Jackson	23	0-5	0-0	3-4	6	1	2	3
Scheer	1	0-0	0-0	0-0	1	0	0	0
Liston	23	2-5	1-3	0-0	3	1	2	5
Vernerey	15	3-4	0-0	1-3	5	1	3	7
Team					5			
Totals	200	18-56	5 2-10	16-24	47	7	22	54
Notre Dame Duke		20 3 36 1		56 54				

FG Pct: Notre Dame 32.7, Duke 32.1. <u>3-PT FG Pct</u>: Notre Dame 25.0, Duke 20.0. FT Pct: Notre Dame 65.4, Duke 66.7. Turnovers: Notre Dame 12, Duke 15. <u>Blocked Shots</u>: Notre Dame 2, Duke 9 (Williams 7). <u>Steals</u>: Notre Dame 8 (Mallory 3), Duke 14.1. Duke Duke 4. Attendance: 435.

NOTES: Notre Dame tied a school record for the largest comeback victory in school history, matching the 18-point rally it posted in a 59-57 win at No. 20/18 Vanderbilt on Dec. 30, 2008, in Nashville, Tenn. (the Fighting Irish trailed 46-28 with 15:56 to play in that game before coming back to earn the victory) ... Natalie Novosel's shot was the first buzzer-beating game-winner by a Notre Dame player since Jan. 10, 2006, when Megan Duffy hit an off-handed layup at the buzzer in overtime for a 67-65 win over Marquette at Purcell Pavilion ... the Fighting Irish won their ninth regular-season tournament title in the past 11 tries, dating back to the 1996-97 season, and their first since last year's State Farm Holiday Hoops Classic in Seattle ... the Fighting Irish have won 31 of their last 35 regular-season tournament games, including the aforementioned nine tournament titles ... Notre Dame is 5-0 all-time when playing in the Caribbean (the Fighting Irish won three in a row to claim the 2009 Paradise Jam title in the U.S. Virgin Islands), and 10-0 all-time in tournament sponsored by Basketball Travelers, Inc. (adding in three wins at the 2010 WBCA Classic and two at the 2005 Duel in the Desert) ... Notre Dame earns its first win over a top-10 opponent this season ... the Fighting Irish finish with a 5-1 record in the month of November, improving to 71-14 (.835) all-time in the opening month of the season ... Notre Dame is 5-1 all-time against Duke and has defeated the Blue Devils in their as three series matchups, all when Duke was ranked seventh or higher in the Associated Press poll ... the 54 points are the fewest Notre Dame has allowed to the Blue Devils in the six-game series ... Notre Dame allowed its fewest points against a top-10 opponent since Jan. 23, 2005, when it defeated No. 6/7 Rutgers, opponent since Jan. 23, 2005, when it defeated No. 67 Rutgers, 63-47 at Purcell Pavilion ... it's also the fewest points the Fight-ing Irish have allowed to a top-10 foe away from home (road or neutral sites) since March 27, 2004, when Notre Dame fell to No. 5/7 Penn State, 55-49 in the NCAA East Regional semifinals at the XL Center in Hartford, Conn. ... Skylar Diggins moved into a tie for 20th place on the Fighting Irish all-time scoring list with 1,194 points, matching Krissi Davis' total from 1987-91 ... Dig-ins also collected a season-biok eight rebounds in the win over gins also collected a season-high eight rebounds in the win over Duke ... Novosel was named the Freeport Division Most Valuable Player for the Junkanoo Jam, while Diggins was named to the Junkanoo Jam Freeport Division All-Tournament Team ... Notre Dame earned the 725th win in the program's 35-year history.







#3 Notre Dame 69, Penn 38 December 2, 2011 Purcell Pavilion (Notre Dame, Ind.)

▝▋▋₫▝₹▌₽Ĵ₽Ĵ₽Ĭ₽Ĭ₽Ĺ

Penn (38) Player	min	fg-a	3fg-a	ft-a	reb	ast	pf	tn
Knapp	20	2-5	0-2	0-0	2	<u>ası</u> 1	4	<u>tp</u> 4
Banks	14	1-3	0-2	0-0		ò		2
Baron	35	3-15	1-3	0-1	2 5	1	3 3	2 7
McCullough		1-3	1-2	0-0	1	i	5	3
Busch	10	0-3	0-2	0-0	1	1	1	Ō
Roche	13	0-2	0-2	0-0	3		Ó	Ō
Bradford	13	1-5	1-2	0-0	1	2 2	2	3
Kates	21	0-3	0-2	2-2	1	1	0	3 2 2
Kody	12	1-2	0-1	0-0	2	0	0	
Bonenberge	r 22	3-7	0-0	3-3	7	0	4	9
Allen	20	3-4	0-0	0-0	4	1	0	6
Wilson	4	0-0	0-0	0-0	1	0	0	0
Team					4			
Totals	200	15-52	3-16	5-6	34	10	22	38
Notre Dan	ne (69	9)						
Player	min	fg-a	3fg-a	ft-a	reb	ast	pf	tp
Peters	18	6-9	0-0	4-4	6	2	0	16
Diggins	22	3-8	0-2	2-3	2	5	1	8
Novosel	23	5-9	1-3	3-4	0	2	1	14
Mallory	22	1-3	0-2	0-3	4	0	1	2
McBride	24	5-11	0-0	0-0	9	3	4	10
Holloway	17	1-5	0-1	0-0	2	0	0	2
Achonwa	13	3-8	0-1	1-2	7	0	1	7
Miller	11	0-1	0-0	0-0	2 5	0	1	0
Turner	25	0-6	0-3	0-0	5	1	2	0 7
Wright Braker	15 10	1-3 0-3	0-0 0-0	5-6 3-4	2 2	0	2 0	3

Penn Notre Dame	•	15 23 40 29	Ξ	38 69			
Team Totals	200	25-66	1-12	18-26	8 49	13	13 69
Braker	10	0-3	0-0	3-4	2	0	03
Wright	15	1-3	0-0	5-6	2	ò	2 7
Turner	25	0-6	0-3	0-0	5	1	2 0
Achonwa Miller	13 11	3-8 0-1	0-1 0-0	1-2 0-0	7 2	0 0	1 7 1 0
Holloway	17	1-5	0-1	0-0	2	0	0 2
McBride	24	5-11	0-0	0-0	9	3	4 10
Mallory	22	1-3	0-2	0-3	4	0	1 2
Novosel	23	5-9	1-3	3-4	0	2	1 14
Diggins	22	3-8	0-2	2-3	2	5	1 8
Peters	18	6-9	0-0	4-4	6	2	0 16

FG Pct: Penn 28.8, Notre Dame 37.9. <u>3-PT FG Pct</u>: Penn 18.8, Notre Dame 8.3. FT Pct: Penn 83.3, Notre Dame 69.2. <u>Turn-overs:</u> Penn 23, Notre Dame 12. <u>Blocked Shots</u>: Penn 6 (Baron, Bonenberger 2), Notre Dame 1. <u>Steals</u>: Penn 4 (Baron 2), Notre Dame 15 (Diggins 5). <u>Attendance</u>: 8,463.

NOTES: Notre Dame posts its third 30-point win of the season, while holding an opponent to fewer than 40 points for the sec-ond time this year ... the Fighting Irish held Penn to 15 first-half points, marking the fifth time in 14 halves this year that Notre Dame has limited an opponent to 20 points or fewer in a single half ... for the second time this season, the Fighting Irish did not allow an opposing player to score in double figures, having also pulled off that feat on Nov. 17 in a 98-43 win over Hartford in the Preseason WNIT semifinals at Purcell Pavilion ... Notre Dame chalked up double-digit steals for the fifth time in seven games this season, nabbing 15 or more thefts for the fourth time the Eirsting kind workbod or concert bit do rebound and ... the Fighting Irish grabbed a season-high 49 rebounds and ended up with a season-best +15 rebounding margin ... Notre Dame also held Penn to an opponent season-low .288 field goal percentage (previous was .306 by Indiana State on Nov. 13) ... the Fighting Irish were charged with only 12 turnovers, the fifth time in seven games this year they have had 14 giveaways or fewer, including each of the past three contests (season-low is 11 turnovers on Nov. 13 vs. Indiana State, as well as Nov. 25 vs. USC) ... Notre Dame is 2-0 all-time against Penn, having faced build be and the service of the serv for Notre Dame against an Ivy League opponent (the Fighting Irish are 3-0) ... Notre Dame improves to 27-18 (.600) all-time against Philadelphia Big Five schools, with a 13-4 (.765) record at home ... Kavla McBride snared a career-high nine rebounds. two more than her previous best set earlier this year against Akron on Nov. 11) ... Kaila Turner added a personal-high five rebounds after grabbing four rebounds on four occasions, the last on Feb. 22, 2011, at West Virginia ... Skylar Diggins chalked up her first "5-5-5" game of the season (and 19th of her career) with eight points and game-highs of five assists and five steals... Diggins also topped the 1,200-point mark for her career (now at 1,202) and moved into a tie with Heidi Bunek (1985-89) for 19th place on the Fighting Irish all-time scoring list; in the process, Diggins broke out of a tie with Krissi Davis for 20th place (1,194 from 1987 01). Head paced Muffet MeConvurse the 66th same of 1987-91) ... head coach Muffet McGraw won the 650th game of her coaching career, improving to 650-253 (.720) in 30 seasons, including a 562-212 (.726) record in 25 years at Notre Dame.

ш	#3 Notre Dame 76, Creighton 48
E()	December 4, 2011
	D.J. Sokol Arena (Omaha, Neb.)





FG Pct: Notre Dame 54.7, Creighton 37.2. <u>3-PT FG Pct</u>: Notre Dame 14.3, Creighton 35.7. <u>FT Pct</u>: Notre Dame 89.5, Creighton 61.1. <u>Turnovers</u>: Notre Dame 15, Creighton 25. <u>Blocked Shots</u>: Notre Dame 6 (Diggins, Achonwa 2), Creighton 0. <u>Steals</u>: Notre Dame 15 (Mallory 6), Creighton 7 (Moore 3). Attendance: 1,312

NOTES: Notre Dame set or tied nine team and individual opponent records at Creighton's D.J. Sokol Arena including: largest margin of victory, fewest points allowed in a half, lowest field goal percent age allowed in a half (CU shot .150 in the first 20 minutes), most turnovers forced, highest field goal percentage, most free throws made, assists, assists by individual and steals by individual ... the 28-point margin was the largest winning spread for Notre Dame on the road since Jan. 15, 2011, when it posted an 82-50 victory at Pittsburgh ... the Fighting Irish held Creighton to an opponent season-low six points in the favest by a Notre Dame foe since Jan. 2, 2011, when Southeast Missouri State scored an opponent record-low six points in the first half of a 97-21 Fighting Irish win at Purcell Pavilion ... dating back to the start of the 2008-09 season, the Fighting Irish are 19-7 (.731) when playing for the second time in a 48-hour span ... Notre Dame improves to 28-2 (.933) all-time against the current Missouri Valley Conference membership, with a 14-1 (.933) mark away from Purcell Pavilion (road/neutral sites combined) ... the Fighting Irish have won 10 consecutive games against MVC schools and are 19-1 (.950) against that conference in the 25-year Muffet McGraw era (1987-present) ... Notre Dame is 3-0 all-time against Creighton, with this marking not only its first visit to Omaha, but its first-ever game in the state of Nebraska ... Notre Dame shot a season-high .895 (17-of-19) from the free throw line, its best performance at the charity stripe (with a minimum of 10 attempts) since Nov. 19, 2008, when the Fighting Irish made 11 of 12 foul shots (.917) in a 96-61 wine over Evansville at Purcell Pavilion ... Achonwa eas-ily topped her old career scoring high of 14 points that she set twice as a rookie last season, including the 91-54 Fighting Irish win over Creighton last Dec. 11 at Purcell Pavilion (more recently on Feb. 5, 2011, at South Florida)... Achonwa (who also set a career high with eight field goals and tied another with 11 field goal attempts) became the fifth different Notre Dame player to lead the team in scoring at least once this season ... she also is the third Fighting Irish player to notch a 20-point game this year ... Achonwa scored her 20 points in only 18 minutes, notching her first career "point-a-minute" game and the first by a Notre Dame player since Nov. 12, 2010, when Devereaux Peters scored

a career-high 23 points in 16 minutes against New Hampshire ... Achonwa's 20 points are the most by a Fighting Irish reserve Actobility as 20 points are the most by a righting instruction to solve a righting instruction of the solve as a solve a right and a career-high 20 points in a 91-47 victory over Loyola Marymount ... Diggins and Turner tied their season high for assists ... Mallory tied her career high with six steals ... Novosel moved into 24th place on the Fighting Irish all-time scoring list with 1,112 points, passing Danielle Green (1,106 from 1995-2000).



#3 Notre Dame 95, Marquette 42 December 7, 2011 Purcell Pavilion (Notre Dame, Ind.)

Marquett	e (42)							
Player	min	fg-a	3fg-a	ft-a	reb	ast	pf	tp
Plouffe	25	3-7	0-0	3-4	4	0	2	9
Simmons	28	5-12	2-4	2-4	5	0	3	14
Ojulu	34	2-5	0-0	2-4	2	0	1	6
Morse	26	1-6	0-2	2-3	1	2	2	4
Minix	28	1-4	0-0	2-4	3	3	1	4
Young	8	0-4	0-3	0-0	0	0	2	0
Dupuy	10	0-2	0-2	2-2	0	0	2	2
Butler	19	0-3	0-0	1-2	3	0	3	1
Bigica	22	1-1	0-0	0-2	3	1	3	2
Team					7			
Totals	200	13-44	2-11	14-25	28	6	19	42

Notre Dame (95) 3fg-a Player min ft-a reb ast pf fg-a tp 23 25 4-8 9 17 Peters 0-0 1-2 4-4 10 3 1 Diggins Ó 6-11 3 2 3 1 11 23 20 15 15 17 22 17 Novosel 5-9 0-1 1-1 3 3 11 Mallory 4-4 3-3 0-0 11 McBride 8-9 1-1 2-2 4 4 1 1 4 1 3 4 2 19 0 6 2 8 0-3 3-5 0-0 Holloway 0-1 0-1 0-0 Achonwa 1-2 3-8 Miller 0-0 0-0 3 3 2 2 2 2 3 0-0 Turner 2-4 1-3 0-0 2 0 Wright 4-4 6 Braker 12 2-2 0-0 2-4 3 1 4 6 Team 200 37-64 7-13 14-17 29 22 95 Totals 40 Marquette 23 19 42 Ξ Notre Dame 51 44 95

FG Pct: Marquette 29.5, Notre Dame 57.8. 3-PT FG Pct: Marquette 18.2, Notre Dame 53.8. <u>FT Pct:</u> Marquette 56.0, Notre Dame 82.4. <u>Turnovers:</u> Marquette 37, Notre Dame 22. <u>Blocked</u> Shots: Marquette 2, Notre Dame 6 (Wright 2). Steals: Marquette 12 (Ojulu 4), Notre Dame 18 (Diggins 6). <u>Attendance</u>: 8,450.

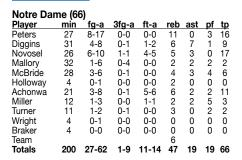
NOTES: Notre Dame is 13-4 (.765) in BIG EAST openers since joining the conference in 1995-96, including wins in 11 of its last 13 league lidlifters ... the 53-point margin of victory was Last 13 league liditters ... the 53-point margin of victory was the largest for the Fighting Irish in a BIG EAST regular-season game since Jan. 31, 1998, when Notre Dame defeated Seton Hall, 91-35 at Purcell Pavilion (the program record for largest winning margin in a BIG EAST regular-season game) ... the last time Notre Dame knocked off a conference opponent by 53 points or more came on March 4, 2001, when the Fighting Irish downed Georgetown, 89-33, in the quarterfinals of the BIG EAST charmionethin at Gemeal Pavilion in Storre Coop. Championship at Gampel Pavilion in Storrs, Conn. ... this was the largest margin of victory for Notre Dame in any conference opener (regardless of affiliation) since the Fighting Irish first joined a league for women's basketball in 1983-84 with the now-defunct North Star Conference – the previous largest win in a conference North Star Conference — the previous largest win in a conference opener was an 81-46 victory over Villanova on Jan. 9, 2010, at Purcell Pavilion ... the margin also tied the largest spread in the 37-game series between Notre Dame and Marquette (109-56 ND win on Dec. 21, 1990, at Purcell Pavilion), a rivalry that dates back to the first season of Fighting Irish women's basketball in 1977-78 ... the Fighting Irish lead the all-time series with the Golden Eagles, 31-6, including a 19-1 record at home (and an active 18-game winning streak at Purcell Pavilion, starting with the 1981-82 season ... Notre Dame topped the 50-point mark in the first half for the third time this season. in the first half for the third time this season ... the Fighting Irish notch their third 50-point win of the season ... Notre Dame's 29 assists tied for eighth on the Fighting Irish single-game list, and are the most they have logged in a game since Nov. 15, 2009, when they had 31 handouts in a 102-57 win over Arkansas-Pine Bluff at Purcell Pavilion ... Notre Dame forced its opponent into at least 30 turnovers for the fourth time this year ... the Fighting Irish had four double-digit scorers for the fourth time ... McBride finished one point shy of her career high, set on Dec. 30, 2010, vs. Loyola Marymount at the State Farm Holiday Hoops Classic vs. Loyola Marymount at the State Farm Holiday Hoops Classic in Seattle... Diggins tied her season high with six steals (also vs. Indiana State on Nov. 13) ... Diggins moved into 18th place on the Notre Dame all-time scoring list with 1,227 points, passing Lettita Bowen (1,219 from 1991-95)... Holloway had season highs of four assists and four rebounds ... Turner and Braker registered season-best point totals ... for the second game in a row, Notre Dame had a player post a "point-a-minute" performance with Novosel chalking up 11 points in 11 minutes ... for the second time this season, Mallory went perfect from the three-point line with a minimum of three attempts with a minimum of three attempts.







#3 Notre Dame 66, #12/14 Purdue 38 December 10, 2011 Mackey Arena (West Lafayette, Ind.)



Purdue (38)

Player	min	fg-a	a 3fg-	a ft-a	reb	ast	pf	tp
Ostarello	20	0-6			3	1	2	Ó
Jones	22	0-2	0-0	0-0	2	0	2	0
Rayburn	24	1-7	0-1	2-2	2	0	2	4
Moses	27	5-1	3 0-4	4-4	4	0	1	14
Houser	14	1-4	1-2	0-0	0	1	0	3
Howard	21	4-8	0-1	5-7	4	1	1	13
Thornton	7	0-1	0-0	0-0	0	0	1	0
Williams	21	0-1	0-0	0-4	3	1	0	0
Clemons	4	0-0	0-0	0-0	0	0	1	0
Guyton	15	2-4	0-0	0-0	2	1	3	4
Poston	14	0-6	0-1	0-1	5	0	0	0
Woods	11	0-2	0-1	0-0	1	0	1	0
Team					6			
Totals	200	13-5	64 1-10) 11-18	32	5	14	38
Notre Dame Purdue	•		30 – 21 –	66 38				

FGPct: Notre Dame 43.5, Purdue 24.1. <u>3-PT FGPct</u>: Notre Dame 11.1, Purdue 10.0. FT Pct: Notre Dame 78.6, Purdue 61.1. <u>Turn-overs</u>: Notre Dame 21, Purdue 24. <u>Blocked Shots</u>: Notre Dame 3 (Achonwa 2), Purdue 4 (Ostarello 2). <u>Steals</u>: Notre Dame 14 (Mallory 4), Purdue 10 (Ostarello, Howard 3). <u>Attendance</u>: 8,992.

NOTES: Notre Dame registers its largest win over an AP Top 25 opponent since Feb. 25, 2004, when it downed No. 21/19 Miami (Fla.), 93-58, at Purcell Pavilion ... it's the largest win on the home floor of an AP Top 25 opponent for the Fighting Irish in school history, eclipsing the 83-56 victory at No. 19 Wisconsin on Nov. 22, 2000 ... the 38 points are the fewest Notre Dame has allowed to an AP Top 25 opponent since Jan. 24, 2004, when the Fighting Irish edged No. 23/25 Villanova, 38-36 at Purcell Pavilion ... the Insh edged No. 23/25 Villanova, 38-36 at Purcell Pavilion ... the 38 points also are a school record for fewest points allowed on an AP Top 25 opponent's home court, erasing a 54-47 win at No. 25/22 Boston College on Feb. 15, 2005 ... Notre Dame improves to 11-14 all-time against Purdue and earns its sixth consecutive victory over the Boilermakers, matching the longest winning streak by either side in the 25-game series ... the Fighting Irish held the Boilermakers to 38 points, the fewest by either team in the series, and king for the fourth favort here the point Purdue have over coverd Boilemakers to so points, the revest oy either team in the series, and tying for the fourth-fewest points Purdue has ever scored in a game (matching lowest Boilermaker point total at Mackey Arena in past 35 seasons)... the 28-point margin of victory is the largest for Notre Dame in the series, topping last year's 72-51 win at Purcell Pavilion, and it's the sixth-largest margin of defeat for Purdue at Mackey Arena in school history (second-largest in past 32 seasons) ... the Fighting Irish earn their fifth consecutive victory at Mackey Arena (third in a row over Purdue) after not winning in their first eight visits to West Lafayette ... Notre Dame improves to 43-49 (467) all-time against Big Ten Conference opponents, including 16 26/2010 paradicationed to 43-49 (.467) all-time against Big len Conference opponents, including a 16-26 (.381) record on the road — in the 25-year Muffet McGraw era, the Fighting Irish are 36-34 (.514) vs. the Big Ten, with a 14-15 (.483) road record ... Notre Dame has won 15 of its last 21 games against Big Ten teams, including its last four in a row ... the Fighting Irish rise to 123-32 (.794) all-time against in-state opponents (62-21, .747 on the road), extending their current winning streak against Indiana schools to 18 consecutive games Purdue shot opnoant season lows of 241 (13-of-54) from

... Purdue shot opponent season lows of .241 (13-of-54) from the floor — the fifth-lowest in Boilermaker history — and .100 (1-of-10) from the three-point line, while its 13 made field goals tied for third-fewest in Purdue history ... Notre Dame matched its season high with a +15 rebound margin (47-32), having also hit that mark on Dec. 2 vs. Penn at Purcell Pavilion ... Devereaux Peters chalked up her first double-double of the year (and 12th f here one with 14 be noted and concerne high forms here 11 of her career) with 16 points and a season-hig/sea (and Eval rebounds ... Skylar Diggins moved up to 17th place on the Notre Dame career scoring list with 1,236 points, passing Mary Beth Schueth (1,233 from 1981-85).





#3 Notre Dame 92, #8/7 Kentucky 83 December 18, 2011 Purcell Pavilion (Notre Dame, Ind.)

Player	min	fg-a	3fg-a	ft-a	reb	ast	pf	tp
Drake	22	8-11	0-0	5-7	4	0	4	21
Mathies	21	5-8	2-3	5-6	3	3	5	17
Goss	35	6-17	0-1	2-2	5	2	3	14
Smith	33	5-8	1-2	2-2	4	4	4	13
Evans	32	1-7	0-2	2-2	3	2	3	4
Riley	3	0-1	0-0	0-0	1	0	1	0
Snowden	5	0-0	0-0	0-0	1	0	1	0
Pinkett	17	2-6	1-2	0-2	4	2	1	5
Conwright	9	0-5	0-1	0-0	0	0	0	0
Walker	12	3-5	0-0	1-2	7	0	4	7
Henderson	7	0-0	0-0	0-0	0	0	0	0
Bishop	4	1-2	0-0	0-0	0	0	1	2
Team					4			
Totals	200	31-70	4-11	17-23	36	13	27	83

Notre Dame (92)

Player	min	fg-a	3fg-a	ft-a	reb	ast	pf	tp
Peters	27	5-8	0-0	3-8	13	2	5	13
Diggins	37	5-12	1-1	5-8	2	11	2	16
Novosel	30	7-13	1-2	8-8	7	1	4	23
Mallory	37	2-10	1-3	1-2	4	2	3	6
McBride	35	7-10	0-1	3-4	3	3	3	17
Holloway	0+	0-0	0-0	0-0	0	0	0	0
Achonwa	19	5-6	0-0	5-6	5	2	3	15
Miller	8	0-1	0-0	0-0	2	0	2	0
Turner	7	1-2	0-1	0-0	0	1	1	2
Wright	0+	0-0	0-0	0-0	0	0	0	0
Braker	0+	0-0	0-0	0-0	0	0	0	0
Team					8			
Totals	200	32-62	3-8	25-36	44	22	23	92
Kentucky Notre Dame	•	40 43 46 46	-	83 92				

FG Pct: Kentucky 44.3, Notre Dame 51.6. 3-PT FG Pct: Kentucky 36.4, Notre Dame 37.5. <u>FT Pct</u>: Kentucky 73.9, Notre Dame 69.4. Turnovers: Kentucky 19, Notre Dame 22. <u>Blocked Shots</u>: Kentucky 2, Notre Dame 7 (Peters 3). <u>Steals</u>: Kentucky 13 (Pinkett 3), Notre Dame 6 (Mallory, Turner 2). <u>Attendance</u>: 9,149 (sellout).

NOTES: Notre Dame earns its third win against a Top 25 opponent Note Darne earlies that win against a top 25 opported in four tries this season, while also picking up its second victory over a top-10 foe this year ... this marks the third time in four years the Fighting Irish have collected three wins over ranked opponents prior to Christmas... Notre Dame registers two top-10 wins before Christmas for the fifth time in school history and first eines the 2004 05 exects when it decated here Chuk first since the 2004-05 season, when it defeated No. 6 Duke (76-65) and No. 10/9 Ohio State (66-62) at Purcell Pavilion in the semifinals and final of the Preseason WNIT ... the Fighting Irish post their first win at home against a top-10 opponent since Jan. 23, 2005, when they defeated No. 6/7 Rutgers, 63-47 ... Notre Dame's 92 points are the most it has scored against a ranked opponent since Feb. 25, 2003 (93-58 vs. No. 21/19 Miami-Fla. at Purcell Pavilion), and the most against a top-10 foe since Jan. 15, 2001 (92-76 vs. No. 1 Connecticut, also at Purcell Pavilion)... the Fighting Irish have won 24 consecutive games when coming off their mid-December final exam break ... the Fighting Irish have won six of their last seven games against Southeastern Conference teams ... Notre Dame had five double-figure scorers for the third time this season ... Notre Dame had two players post double-doubles in the same game for the first time since Dec. 29, 2010, in a 70-61 win over Gonzaga in Seattle, Wash. (Skylar Diggins - 19 pts/11 rebs; Devereaux Peters - 10 pts/10 rebs) ... Diggins notched her third career double-double with a season-high 11 assists, becoming the first Fighting Irish player to tally a points/assists double-double since Feb. 12, 2011, when Brittany Mallory had 10 points and 10 assists vs. Rutgers ... Diggins posted her second career double-digit assist game, logging a career-high 12 assists on March 26, 2011, against No. 21/20 Oklahoma in a 78-53 victory in the NCAA Dayton Regional semifinals in Dayton, Ohio ... Diggins has dished out at least seven assists in the past four games (33 total), the first time a Notre Dame assists in the pastfour games (33 total), the first time a Notre Lame player has had four consecutive seven-assist outings since Jan. 13-24, 2001, when current Fighting Irish assistant coach Niele Ivey pulled off a similar feat ... Peters collected her 13th career double-double, and second in as many games ... Peters was the last Notre Dame player with double-doubles in consecutive games, doing so against Temple (17 pts/12 rebs) and Oklahoma (17 pts/13 rebs) in the second round and regional semifinals of last wark NCAA Championship. Notre Dame velocomed its last year's NCAA Championship ... Notre Dame welcomed its first women's basketball sellout crowd of the season, as well as the 12th in the past three years and 18th in school history (first since Feb. 26, 2011, vs. Cincinnati).

\[[]]];{]]]]{]]]

#3 Notre Dame 90, UCF 38 December 20, 2011 Purcell Pavilion (Notre Dame, Ind.)

UCF (38)								
Player	min	fg-a	3fg-a	ft-a	reb	ast	pf	tp
Kelly	24	2-5	1-3	2-2	2	0	4	7
Keough, K.	32	3-8	0-0	0-0	5	2	3	6
Hines	33	1-8	0-2	5-6	2	1	0	7
Carter	7	1-4	0-2	0-0	0	0	2	2
Patrick	23	5-10	0-1	0-1	1	3	3	10
Montalvo	21	1-5	0-4	1-3	1	2	0	3
Blair	10	0-1	0-0	1-2	1	0	1	1
Keough, M.	9	0-1	0-0	0-0	0	0	2	0
Davis	8	1-1	0-0	0-0	1	0	1	2
Green	11	0-3	0-0	0-0	3	0	2	0
Taylor	4	0-1	0-0	0-0	0	1	1	0
Jones	18	0-2	0-0	0-1	2	0	2	0
Team					10			
Totals	200	14-49	1-12	9-15	28	9	21	38

Notre Dame (90)

Player	min	fg-a	3fg-a	ft-a	reb	ast	pf	tp
Peters	14	5-11	0-0	1-4	7	1	2	11
Diggins	16	4-5	0-0	6-6	4	2	1	14
Novosel	17	4-7	2-2	2-2	2	3	1	12
Mallory	18	3-5	1-2	0-2	1	3	0	7
McBride	18	5-6	0-0	1-1	6	3	0	11
Holloway	21	2-3	0-0	0-0	1	2	2	4
Achonwa	18	5-9	0-0	2-6	8	2	2	12
Miller	16	1-3	0-0	0-0	4	1	2	2
Turner	27	5-12	3-8	0-0	2	4	1	13
Wright	15	0-3	0-0	0-0	1	0	2	0
Braker	20	0-1	0-0	4-6	7	1	1	4
Team					3			
Totals	200	34-65	6-12	16-27	46	22	14	90
UCF Notre Dame	•	16 22 51 39	-	38 90				

FG Pct: UCF 28.6, Notre Dame 52.3. 3-PT FG Pct: UCF 8.3, Notre Dame 50.0. FT Pct: UCF 60.0, Notre Dame 59.3. Turn-overs: UCF 25, Notre Dame 17. Blocked Shots: UCF 0, Notre Dame 5. Steals: UCF 11 (Montaivo 3), Notre Dame 18 (Braker A), Tacheida Envil, Bieje (UCE), Attachanege 8, 256 4). Technical Foul: Blair (UCF). Attendance: 8,766.

NOTES: Notre Dame tops the 90-point mark for the fifth time this NOTES: Note bank tops the 90-point mark for the first hold season, and the third time in four games ... the Fighting firsh hold their opponent to fewer than 40 points for the fourth time this year, and below 50 points for the season, and seventh by at least 25 points ... the Fighting Irish scored at least 50 points in the first hold for the fourth time this property. the first half for the fourth time this season, and held its opponent to 23 points or fewer in a half for the 12th time this year after UCF to 23 points or fewer in a half for the 12th time this year after UCF failed to reach that total in either half ... UCF shot an opponent season-low .083 from the three-point line and tied an opponent season-low with one made three-pointer, and that triple came courtesy of Ashia Kelly with 1:56 left in the game ... Notre Dame matched its season high with six players in double figures, a feat they first pulled off against Indiana State on Nov. 13 ... Notre Dame forced at least 20 turnovers and logged double-digit steals for the ninth time this season ... the Fighting Irish recorded their season-bid 22 offensive rabounds and tonged the 40-rebound the 20 the season high and the season of the 20 the player of the double the season of the 20 the player of the double the player of the double double the season high with at least 20 assists ... Notre Dame grabbed a season-bid 22 offensive rabounds and tonged the 40-rebound the flayer of the double double the season of the 20 the season of the double the season the season bide and tonged the 40-rebound the flayer bad the season and the flayer bad the season the season bide and tonged the 40-rebound the flayer bad the season season the season the season bad the 40-rebound the flayer bad the season season bad the 40-rebound the flayer bad the season season season the season bad the flayer bad season-high 22 offensive rebounds and topped the 40-rebound mark for the fourth consecutive game, and fifth time in the past six outings ... the Fighting Irish stretch their winning streak in the final game before Christmas to 16 consecutive games and move to 26-9 (.743) all-time in their last contest before the holiday break

... Notre Dame is 4-0 this season when playing its second game in a 48-hour span, and 20-7 (.741) in such outings during the past four years ... the Fighting Irish move to 3-0 all-time against UCF, notching the largest margin of victory, most points scored and fewest points allowed in the abbreviated series with the Knights ... Notre Dame is 9-2 (.818) all-time against the current Conference USA membership, with a 4-0 record at Purcell Pavilion (UCF was USA membership, with a 4-0 record at Purcell Pavilion (UCF was the first C-USA school to visit South Bend since Dec. 31, 2000, when the Fighting Irish defeated Rice, 80-40) ... Notre Dame moves to 25-5 (.833) all-time against Florida schools, including a 12-3 (.800) record at Purcell Pavilion ... Kaila Turner scored career-high 13 points, besting here previous high of 11 points vs. Charlotte on Dec. 20, 2009 (it was Turner's third career double-figure scoring game) ... Ariel Braker tied her career high with four steals, having first set that standard on Nov. 12, 2010, vs. New Hampshire ... Natalie Novosel extended herstreak of consecutive Hampshire ... Natalie Novosel extended her streak of consecutive double-figure scoring games to 19 in a row, the longest such run by a Fighting Irish player since Ruth Riley had 22 consecutive double-digit games from Dec. 3, 2000-Feb. 27, 2001





#3 Notre Dame 92, Longwood 26 December 28, 2011 Purcell Pavilion (Notre Dame, Ind.)

Longwoo			0fm a	4 -	uah			4
Player Billups	<u>min</u> 29	fg-a 4-10	3fg-a 0-0	<u>ft-a</u> 0-0	<u>reb</u> 3	<u>ast</u> 0	_ pf 1	<u>tp</u> 8
Smith. M.	29	0-3	0-0	0-0	2	0	4	Ő
Coward	26	2-13	0-5	0-0	5	2	Ō	4
Smith. C.	28	0-5	0-2	0-0	1	4	1	ō
Frazer	22	1-2	1-1	0-0	3	1	i	3
Elkington	20	1-5	0-1	1-3	6	i	i	3
Oliver	2	0-1	0-0	0-0	õ	ò	ò	ŏ
Tobeck	19	1-4	0-0	0-1	3	õ	ĭ	2
Sullivan	2	0-0	0-0	0-0	Ō	Õ	Ó	0
Baltzell	22	2-3	1-1	1-2	4	0	3	6
Long	4	0-0	0-0	0-0	0	0	0	0
Team					5			
Totals	200	11-46	2-11	2-6	32	8	12	26
Notre Dar	ne (92	2)						
Player	min	Íg-a	3fg-a	ft-a	reb	ast	pf	tp
Peters	18	9-13	0-0	1-2	10	2	1	19
Diggins	18	4-10	1-2	2-3	5	10	1	11
Novosel	20	4-7	3-5	0-0	3	2	0	11
Mallory	17	1-6	1-4	0-0	0	4	1	3
McBride	21	4-8	0-1	0-0	6	1	0	8
Holloway	18	1-2	0-0	0-0	2 5	2	0	2
Achonwa	13	4-5	0-0	0-2		1	0	8
Miller	20	4-8	0-0 2-9	2-2	5	3	3	10
-				0-0	3	1	2	8
	25	3-13		0 1		ò		
Wright	14	3-12	0-0	2-4	4	Ó	0	8
Turner Wright Braker				2-4 2-2	4 9	0		
Wright Braker Team	14 16	3-12 1-3	0-0 0-0	2-2	4 9 6	Ō	0 0	8 4
Wright Braker	14	3-12	0-0		4 9		0	8
Wright Braker Team	14 16 200	3-12 1-3	0-0 0-0	2-2	4 9 6	Ō	0 0	8 4

FG Pct: Longwood 23.9, Notre Dame 43.7. <u>3-PT FG Pct</u>: Longwood 18.2, Notre Dame 33.3. <u>FT Pct</u>: Longwood 33.3, Notre Dame 60.0. <u>Turnovers</u>: Longwood 33, Notre Dame 10. <u>Blocked</u> Shots: Longwood 8 (Billups, Tobeck 3), Notre Dame 9 (Braker 3). <u>Steals</u>: Longwood 6 (C. Smith 2), Notre Dame 26 (Miller 5). <u>Attendance</u>: 9,149 (sellout).

NOTES: Notre Dame posted its largest margin of victory (66 points) this season while tying the third-largest margin in school history... this was the fourth 60-point win for the Fighting Irish in the past 13 months (first since Jan. 2, 2011, when they defeated Southeast Missouri, 97-21 at Purcell Pavilion) after recording three 60-point margins in the program's first 33 seasons of existence ... Notre Dame tied a school record with its third consecutive 90-point game, the first time the Fighting Irish have done that since Jan. 23-30, 1999 ... the 26 points allowed were the third-fewest in Notre Dame history, exceeded only by the aforementioned win last year over Southeast Missouri, as well as a 68-25 win over Grace College on Jan. 31, 1978, at Purcell Pavilion ... the Fighting Irish held an opponent to 40 points or fewer for the fifth time this year, tying the school record set last season ... Notre Dame's 30 offensive rebounds are believed to be a school record to a school record in school history and most since Feb. 19, 1991, when the Fighting Irish made 39-of-88 shots in an 87-47 win over Saint Louis at Purcell Pavilion ... Notre Dame's 30 opponent turovers for the fifth time the Fighting Irish made 39-of-88 shots in an 87-47 win over Saint Louis at Purcell Pavilion ... Notre Dame's 30 opponent turovers for the fifth time the Fighting Irish made 39-of-88 shots in an 87-47 win over Saint Louis at Purcell Pavilion ... Notre Dame's 30 opponent turovers for the fifth time the Fighting Irish hade up 26 states, tying for sixth-most in school history ... Notre Dame held Longwood to an opponent season lows of 11 made field goals and a .239 field goal percentage ... the Fighting Irish hade BIG EAST Conference in 1995-96 ... Notre Dame has

joining the BIG EAST Conference in 1995-96 ... Notre Dame has won 27 consecutive home games against first-time opponents ... the Fighting Irish are 24-11 (.686) in their first game after the Christmas break, including an active nine-game winning streak ... Peters logged her third double-double of the season while Diggins picked up her second double-double this year ... Peters

Diggins picked up her second double-double of this year. ... Peters became the 30th player in school history to score 1,000 career points, reaching the mark on a layup with 16:52 to play in the game ... Novosel scored in double figures for the 20th consecutive game, good for the sixth-longest run in school history and longest since Ruth Riley's22-game streak from Dec. 3, 2000-Feb. 27, 2001 ... Notre Dame piled up a season-high nine blocked shots ... the game was the second sellout this year and 13th in the past three seasons (19th time in school history) Notre Dame has played before a capacity crowd.

28



#3 Notre Dame 128, Mercer 42 December 30, 2011 University Center (Macon, Ga.)

Notre Da	me (12	28)						
Player	min	fg-a	3fg-a	ft-a	reb	ast	pf	tp
Peters	10	2-2	0-0	2-2	2	2	3	6
Diggins	16	8-8	1-1	4-4	0	4	2	21
Miller	27	2-4	0-0	4-6	11	2	3	8
Novosel	19	6-10	0-0	1-1	5	1	0	13
Mallory	18	3-5	1-3	4-4	1	3	2	11
Holloway	20	0-2	0-0	0-2	3	3	0	0
Achonwa	12	2-2	0-0	9-10	4	2	1	13
Turner	23	4-6	3-4	6-7	3	1	3	17
McBride	17	3-5	0-1	5-7	1	0	3	11
Wright	20	10-12	0-0	4-5	4	1	2	24
Braker	18	0-1	0-0	4-4	8	2	1	4
Team					5			
Totals	200	40-57	5-9	43-52	47	21	20	128

Mercer (42	2)							
Player	min	fg-a	3fg-a	ft-a	reb	ast	pf	tp
Buchanan	18	3-7	2-2	1-2	2	1	5	9
Smith	18	3-3	0-0	0-0	6	0	5	6
Williams, A.	33	2-13	1-4	2-2	3	3	2	7
Bridges	11	0-1	0-0	0-0	1	0	4	0
Bradshaw	25	2-7	1-5	0-2	0	0	3	5
Williams, B.	23	2-12	2-6	4-5	0	3	5	10
Phillips	28	0-3	0-1	1-2	4	0	4	1
Blakemore	13	0-2	0-0	1-2	1	0	5	1
Barnes	28	1-5	1-3	0-2	0	2	4	3
Robinson	3	0-0	0-0	0-2	0	0	0	0
Team					1			
Totals	200	13-53	7-21	9-19	18	9	37	42
Notre Dame Mercer	•	72 56 30 12	Ξ	128 42				
	_						_	

FG Pct: Notre Dame 70.2, Mercer 24.5. <u>3-PT FG Pct</u>: Notre Dame 55.6, Mercer 33.3. <u>FT Pct</u>: Notre Dame 82.7, Mercer 47.4. Turnovers: Notre Dame 18, Mercer 28. <u>Blocked Shots</u>: Notre Dame 4 (Achonwa 3), Mercer 2. <u>Steals</u>: Notre Dame 19 (Mallory 4), Mercer 7 (Bradshaw 2). <u>Attendance</u>: 2,387.

NOTES: Notre Dame set or tied eight school records — points in a game, points in a road game, margin of victory, points in a single half, points in the first half, field goal percentage, free throws made and free throws attempted ... Notre Dame's 128 points also tied for 17th-most in a single game in NCAA Division I history, and most since Nov. 29, 2002 (Tennessee scored 136 points against Puerto Rico-Mayaguez) ... the 72 points in the first half tied for eighth-most in a single half in NCAA Division history and most since Nov. 30, 1996 (Richmond scored 73 in a half against Delaware State) ... the Fighting Irish shot 80 percent (24-of-30) from the floor in the first half, the fourth-highest singlehalf field goal percentage in school history and best since Jan. 25, 1990 (second-best in a first half behind record. 824 on Dec. 4, 1987, at Wisconsin-Green Bay) ... Notre Dame set a school record with its fourth consecutive 90-point game, topping the old mark of three in a row set from Jan. 23-30, 1999 ... Diggins' 8-for-8 shooting night was the best by a Fighting Irish player (minimum seven attempts) since Dec. 11, 2004, when Crystal Erwin made all nine of her shots in a win over Washington at Purcell Pavilion ... Mercer set a Notre Dame opponent record with 37 fouls, topping the old mark of 35 fouls set by Xavier on Feb. 8, 1986, at Purcell Pavilion ... Norosel extended her Uo-game winning streak is its longest since a 15-game run to open the 2009-10 season ... the Fighting Irish are off to a 13-1 start or better for the fifth time in school history, and the third 10-game winning streak when closing out the month of December ... Meire rearned her first career start and finished with a career-high 11 rebounds ... Wright scored a career-high 24 points, bacconing the fourth different Fighting Irish player to thaly 20 points in a game this season ... for the second time in three games, Turner posted a career-high point total, finishing with 17 points and tying her career best with three three-pointers ... Achonwa b **15**

#3 Notre Dame 74, Seton Hall 36 January 4, 2012 Walsh Gymnasium (South Orange, N.J.)

Notre Dar	ne (74	4)						
Player	min	fg-a	3fg-a	ft-a	reb	ast	pf	tp
Peters	24	2-3	0-0	4-4	10	1	1	8
Diggins	21	3-6	2-2	6-6	2	3	0	14
Novosel	17	6-10	1-1	0-0	3	2	0	13
Mallory	25	2-5	1-4	0-0	5	3	2	5
McBride	26	6-7	1-1	1-1	2	3	2	14
Holloway	11	0-0	0-0	1-4	1	1	0	1
Achonwa	13	3-6	0-0	1-1	4	1	2	7
Miller	21	0-0	0-0	0-0	3	2	4	0
Turner	22	1-5	1-3	0-0	4	1	3	3
Wright	11	0-3	0-0	5-6	2	1	1	5
Braker	9	1-1	0-0	2-3	2	0	2	4
Team					3			
Totals	200	24-46	6-11	20-25	41	18	17	74

Seton Hal	(36)								
Player	min	fg-	а	3fg-a	ft-a	reb	ast	pf	tp
Henry	22	Ő-:	3	0-1	0-0	1	0	2	Ó
Ashmeade	22	0-2	2	0-0	1-2	7	1	0	1
Morris	25	2-8	В	1-5	0-4	0	0	1	5
Brown	32	1-6	6	0-0	0-2	5	0	3	2
Crew	35	5-1	4	0-3	7-9	3	2	3	17
Ekedigwe	8	0-0	C	0-0	2-2	0	0	3	2
Maseko	11	3-3	3	0-0	0-0	1	0	5	6
Johnson	13	0-	1	0-0	0-0	0	1	1	0
Green	25	1-6	6	1-5	0-1	0	0	3	3
Jones	7	0-0	0	0-0	0-0	1	0	1	0
Team						0			
Totals	200	12-4	43	2-14	10-20	18	4	22	36
Notre Dame Seton Hall	•		25 20	-	74 36				

FG Pct: Notre Dame 52.2, Seton Hall 27.9. <u>3-PT FG Pct</u>: Notre Dame 54.5, Seton Hall 14.3. <u>FT Pct</u>: Notre Dame 80.0, Seton Hall 50.0. <u>Turnovers</u>: Notre Dame 21, Seton Hall 19. <u>Blocked</u> <u>Shots</u>: Notre Dame 1, Seton Hall 3. <u>Steals</u>: Notre Dame 9 (Peters 3), Seton Hall 13 (Brown 4). <u>Attendance</u>: 637.

NOTES: For the 10th time this season, Notre Dame held its opponent to fewer than 50 points, with this marking the sixth time the Fighting Irish have held a team to fewer than 40 points (including three of the past four and four of six) ... Notre Dame also has held its opponent to 23 points or fewer in 15 of its last 19 halves of basketball, dating back to the second half against No. 7/6 Duke on Nov. 26 in Freeport, Bahamas ... the Fighting Irish had at least three double-figure scorers for the 13th time this year ... Notre Dame registered its eighth 30-point win of the season, and fourth in a row ... for the seventh time this year (all in the past nine games), the Fighting Irish held their opponent to a sub-300 field goal percentage ... Notre Dame grabbed at time this year after not reaching that total in its first six outlings

time online year with five offensive boards in robine data and the open set of the set o







#3 Notre Dame 74, #2 Connecticut 67 (OT) January 7, 2012 Purcell Pavilion (Notre Dame, Ind.)

•								
Connectio			04	4 .	rah			4
Player	min	fg-a	3fg-a	ft-a	reb	ast	pf	tp
Dolson	36	4-8	0-0	1-2	10	4	3	9
Hayes	23	2-7	0-1	6-8	5	1	4	10
Doty	29	2-8	1-3	0-0	1	1	2	5
Hartley	45-	10-19	2-4	3-6	9	6	5	25
Faris	43	3-7	2-4	1-2	1	2	4	9
Banks	4	0-1	0-1	0-0	2	0	0	0
Mosqueda-Lewi	s 33	2-7	2-5	1-2	4	3	2	7
Stokes	12	1-2	0-0	0-0	7	0	3	2
Team					4			
Totals	225	24-59	7-18	12-20	43	17	23	67

Notre Dame (74)

Player	min	íg-a	3fg-a	ft-a	reb	ast	pf	tp
Achonwa	20	2-2	0-0	0-0	4	3	2	4
Peters	30	3-7	0-0	3-5	7	5	4	9
Diggins	42	7-19	2-5	6-8	2	2	1	22
Novosel	41	5-20	0-1	10-11	5	3	2	20
Mallory	40	3-5	1-2	2-2	3	1	4	9
Turner	8	0-2	0-1	0-0	0	0	0	0
McBride	35	4-12	0-2	2-3	12	4	2	10
Wright	9	0-0	0-0	0-0	3	0	0	0
Team					7			
Totals	225	24-67	3-11	23-29	43	18	15	74
Connecticu		31 32	4	- 67				
Notre Dame	е ;	31 32	11	- 74	1			

FG Pct: Connecticut 40.7, Notre Dame 35.8. 3-PT FG Pct: Connecticut 38.9, Notre Dame 27.3. FT Pet: Connecticut 60.0, Notre Dame 79.3. Turnovers: Connecticut 27, Notre Dame 20. Blocked Shots: Connecticut 2, Notre Dame 4. <u>Steals</u>: Connecticut 12 (Hayes, Faris 3), Notre Dame 14 (Diggins 4). Attendance: 9,149 (sellout).

NOTES: Notre Dame improves to 4-1 against ranked opponents this season (all five teams were ranked 12th or higher in the Asthis season (an live teams were ranked 12th of higher in the As-sociated Press poll), including a 3-1 record against the AP Top 10 (all four teams were ranked eighth or higher in the media poll)... this win was the sixth all-time for the Fighting Irish against an AP top-five opponent, and first since last year's 72-63 win over top-ranked Connecticut in the NCAA national semifinals at Conseco Fieldhouse in Indianapolis ... Notre Dame posts consecutive wins over Connecticut for the first time in the 34-game series Rutgers ... the Fighting Irish have more wins over Connecticut since 2000-01 (six) than any other team in the nation (Rutgers is next with five) ... this was the first game between the Fighting Irish and Huskies to go to overtime ... Notre Dame earns its first win over Connecticut at Purcell Pavilion since Jan. 13, 2004... Notre Dame registers its first overtime win since March 25, 2008, when it defeated No. 14/13 Oklahoma, 79-75, in the second round when it defeated No. 14/13 Oklahoma, 79-75, in the second round of the NCAA Championship (Oklahoma City Region) at West Lafayette, Ind. ... the Fighting Irish collect their first overtime win at Purcell Pavilion since Nov. 13, 2006, when they ousted Bowling Green, 85-81 ... Notre Dame is 8-6 all-time in OT games at home, and evens its all-time overtime record at 17-17 ... Notre Dame forced at least 20 opponent turnovers for the 12th time this year, topping the 25-takeawy mark for the ninth time ... Connecticut's 27 turnovers were the most it has committed in a game since Dec. 21, 2007 (28 at San Diego State), and third-most in that program's bistory. Novosel extended her streak and a paints since bec. 21, 2001 (20 at Sail Diego State), and units most in that program's history... Novosel extended her streak of consecutive double-figure scoring games to 23, taking sole possession of third on the all-time Fighting Irish list ... Novosel moved to 19th place on the Notre Dame all-time scoring chart with 1,232 points, passing Letitia Bowen (1,219 from 1991-95). ... Diggins took over sole possession of 15th place on the Notre Dame career scoring list with 1,334 points, breaking out of a tie with Margaret Nowlin (1,312 from 1988-92)... McBride registered her first career double-double with 10 points and a career-high 12 rebounds (previous high was nine rebounds vs. Penn on Dec. 2) ... McBride is the fourth Fighting Irish player to record a double-double this year ... Notre Dame posted its third women's basketball sellout of the season, as well as its 14th in the past three years and 20th in program history ... several members of the 1997 Fighting frish team that made the program's first-ever NCAA Women's Final Four appearance returned to campus to celebrate the 15th anniversary of that memorable season, with those players and support staff recognized in an on-court ceremony during a first-half timeout.





#2 Notre Dame 80, #18/17 Georgetown 60 January 10, 2012 McDonough Arena (Washington, D.C.)

Notre Dar	ne (80))						
Player	min	fg-a	3fg-a	ft-a	reb	ast	pf	tp
Peters	24	3-4	0-0	4-4	8	1	4	10
Diggins	35	7-12	0-3	8-10	3	4	4	22
Novosel	36	6-8	2-4	7-8	7	5	4	21
Mallory	34	1-4	0-2	0-0	3	4	4	2
McBride	36	5-11	0-0	6-6	7	2	2	16
Holloway	0+	0-0	0-0	0-0	0	0	0	0
Achonwa	18	2-4	0-0	3-4	7	1	2	7
Miller	12	1-1	0-0	0-0	0	0	1	2
Turner	4	0-0	0-0	0-0	0	1	2	0
Wright	1	0-0	0-0	0-0	0	0	0	0
Team					5			
Totals	200	25-44	2-9	28-32	40	18	23	80

Georgetown (60)

Player	min	fg-a	3fg-a	ft-a	reb	ast	pf	tp
Magee	32	3-9	0-1	4-7	8	3	4	10
Crawford	33	4-10	0-0	2-5	9	1	4	10
Wilson	20	2-10	0-0	2-4	3	0	3	6
Wright	38	4-16	2-7	0-0	4	5	4	10
Rodgers	31	3-18	2-11	5-7	4	2	3	13
Brown	2	0-0	0-0	0-0	0	0	0	0
White	1	0-0	0-0	0-0	0	0	0	0
McBride	8	1-1	0-0	0-0	2	0	1	2
Williams	13	2-2	1-1	0-0	0	1	1	5
Powell	8	0-1	0-1	0-0	1	0	2	0
Reese	8	1-3	0-0	2-2	3	0	1	4
Roche	6	0-2	0-2	0-0	0	0	1	0
Team					2			
Totals	200	20-72	5-23	15-25	36	12	24	60
Notre Dam Georgetow	-	37 43 16 44	Ξ	80 60				

FG Pct: Notre Dame 56.8, Georgetown 27.8. 3-PT FG Pct: Notre Dame 22.2, Georgetown 21.7. FT Pct: Notre Dame 87.5, Georgetown 60.0. <u>Turnovers</u>: Notre Dame 18, Georgetown 12. Blocked Shots: Notre Dame 5 (Peters, Novosel 2), Georgetown Steals: Notre Dame 4 (Novosel 2), Georgetown 9 (Wright 3) Attendance: 2.119.

NOTES: Notre Dame improves to 5-1 this season against ranked opponents ... this was the second time this season the Fighting Irish had played Top 25 opponents in consecutive games, and both times Notre Dame won each end of this ranked doubleheader ... Notre Dame's 16-1 start ties the second-best record after 17 games in school history ... the current 13-game Fighting Irish winning streak is fifth-longest in school history ... Notre Dame posted its 13th win of the season by 20 points or more ... the Fighting Irish had four or more double-figure scorers for the ninth time this year ... Notre Dame collected at least 40 rebounds for the 10th time in the past 11 games ... the Fighting links set season lows with 44 field goal attempts and four steals ... Notre Dame shot better than 50 percent from the field for the ninth time this year, topping the 55-percent level for the fifth time ... Notre Dame also scored at least 80 points for the 11th time this season Georgetown produced a Fighting Irish opponent season-low with 12 turnovers, while the Hoyas' 23 three-point attempts tied an opponent season high ... Notre Dame held its opponent to 61 points or fewer for the 14th time this season ... the Fighting Irish also kept their opponent to a sub-.300 field goal percentage for the eighth time this year, including the fifth time in six games ... Notre Dame rises to 25-3 all-time against Georgetown, the second-

most wins against one opponent in school history (Marquette-31) ... the Fighting Irish also are 10-2 all-time at McDonough Arena, returning to the win column in Washington, D.C., for the first time since Jan. 19, 2008 (a 104-86 victory over Georgetown) ... Notre Dame has held the Hoyas to fewer than 70 points in 20 of the 23 BIG EAST Conference matchups, going 20-0 in these games ... Notre Dame held Georgetown to a season-low 16 points in ... Notre Dame held Georgetown to a season-low 16 points in the first half ... Novosel scored in double figures for the 24th consecutive game, tying Beth Morgan (Feb. 10, 1994-Jan. 19, 1995) for the second-longest streak in school history ... Novosel also jumped one spot into 18th place on the Fighting Irish career scoring list with 1,253 points, passing Mary Beth Schueth (1,233 points from 1981-85) ... Peters moved up to 27th place on the Notre Dame all-time scoring chart with 1,036 points, passing Mollie Peirick (1,034 points from 1994-98) ... Diggins scored at least 20 points for the eighth time this year (third in four games) and the 24th time in her career, rising to eighth place in school history and breaking a tie in that category with Shari Matvey (1979-83) and Heidi Bunek (1985-89) ... Diggins also jumped to seventh place in the Fighting Irish record books with 391 career seventh place in the Fighting Irish record books with 391 career assists, passing former teammate Melissa Lechlitner (388 from 2006-10) ... Mallory appeared in her 129th career game, tying for ninth place on the Notre Dame career games played list.



[]]];{]=]]{]]

#2 Notre Dame 76, Cincinnati 50 January 14, 2012 Fifth Third Arena (Cincinnati, Ohio)

Notre Da	me (76	5)						
Player	min	fg-a	3fg-a	ft-a	reb	ast	pf	tp
Peters	23	8-12	0-0	1-3	6	2	3	17
Diggins	25	1-5	0-0	2-3	7	11	1	4
Novosel	26	7-11	2-2	5-5	4	1	1	21
Mallory	27	1-5	0-3	0-0	3	0	2	2
McBride	18	3-6	0-0	1-1	1	2	3	7
Holloway	11	0-1	0-0	0-0	2	2	0	0
Achonwa	19	4-8	0-1	0-0	1	1	1	8
Miller	17	0-1	0-0	0-0	1	2	2	0
Turner	13	1-6	0-2	2-2	0	0	4	4
Wright	14	2-3	0-0	2-2	7	0	0	6
Braker	7	2-3	0-0	3-4	2	0	1	7
Team					3			
Totals	200	29-61	2-8	16-20	37	21	18	76
Pittsburg	h (50)							

Pittsburgn	(50)							
Player	min	fg-a	3fg-a	ft-a	reb	ast	pf	tp
Turner	23	2-5	0-0	1-3	5	1	2	5
Chisholm	34	2-10	0-1	3-6	5	0	3	7
Cook	21	1-2	1-2	0-0	2	2	1	3
Reaves	30	3-11	2-4	0-0	1	1	4	8
Hollins	38	6-11	0-0	2-4	4	4	4	14
Lovett	29	2-6	0-1	2-2	0	2	2	6
Banks	3	1-2	0-0	0-0	2	0	0	2
Jamison	1	0-0	0-0	0-0	0	0	0	0
Randolph	20	2-3	0-0	1-1	3	1	0	5
Hamilton	1	0-0	0-0	0-0	0	0	0	0
Team					8			
Totals	200	19-50	3-8	9-16	30	11	16	50
Notre Dame Cincinnati	•	42 34 21 29	Ξ	76 50				

FG Pct: Notre Dame 47.5, Cincinnati 38.0. <u>3-PT FG Pct</u>: Notre Dame 25.0, Cincinnati 37.5. <u>FT Pct</u>: Notre Dame 80.0, Cincinnati 56.3. <u>Turnovers</u>: Notre Dame 12, Cincinnati 22. <u>Blocked Shots</u>: Notre Dame 5 (Achonwa 3), Cincinnati 3. <u>Etaels</u>: Notre Dame 12 (Diggins 4), Cincinnati 7 (Chisholm 3). <u>Attendance</u>: 2,906.

NOTES: Notre Dame's 17-1 record ties for the second-best 18-game start in school history ... the Fighting Irish open BIG EAST Conference play with a 5-0 record for the first time since starting 2000-01, and the the fifth time in school history ... Note Dame's 14-game winning streak is fifth-longest in school history, and longest since a 15-game streak to open the 2009-10 season ... the Fighting Irish registered their 14th 20-point win of the season, and hold their opponent to 50 points or fewer for the 11th time this year ... the Fighting Irish move to 8-0 all-time against Cin-In Syear ... the righting insh move to a-b an-inter against on-cinnati (4-0 at home, 4-0 on the road), with the Bearcats joining Providence (19-0) as the two BIG EAST opponents Notre Dame has never lost to ... the margin was the second-largest in the series with Cincinnati, topped only by a 73-41 Fighting Irish win on Feb. 2, 2008, also at Fifth Third Arena ... Notre Dame has held the Bearcats to 50 points of fewer in the past five series games ... the Fighting Irish rise to 75-16 (.824) all-time against Ohio schools, including a 32-7 (.821) record on the road ... Notre Dame is 17-2 (.895) all-time when playing in the city of Cincinati ... the Fight-ing Irish forced at least 20 opponent turnovers for the 13th time proceeding the played of the total to this year ... Notre Dame recorded at least 20 assists for the 10th time this season ... this marked just the second time all season the Fighting Irish did have at least three players score in double figures (the other was an 80-58 win over Southern California on Nov. 25 at the Junkanoo Jam in Freeport, Bahamas) ... Novosel scored in double figures for the 25th consecutive game, taking over sole possession of second place on the Fighting Irish charts ... Novosel also posted her third consecutive 20-point game, giving her six this season (13 in her career) and making her the second Notre Dame player this year to record three consecutive 20-point outings (Diggins also pulled off that feat against Hartford, at #1 Baylor and against Southern California from Nov. 17-25)

... Diggins logged her third double-digit assist game of the year (and fourth of her career), tying her season high with 11 assists ... Diggins is the first Fighting Irish player with three double-digit assist games in one season since 2004-05 when Megan Duffy had four games with 10+ assists ... Diggins also delivered her 400th career assist (she now has 402), becoming the seventh player in school history to reach that milestone ... Braker scored a season-high seven points ... Mallory appeared in her 130th career game, tying for sixth place in school history.





Pittsburgh

Notre Dame

#2 Notre Dame 120, Pittsburgh 44 January 17, 2012 Purcell Pavilion (Notre Dame, Ind.)

Pittsburg	h (44)							
Player	min	fg-a	3fg-a	ft-a	reb	ast	pf	tp
Dunn	18	2-3	0-0	0-1	0	0	1	4
Logan	26	3-8	0-0	1-2	3	0	2	7
Kiesel	34	1-8	0-3	0-0	1	2	2 2	2 2
Dowd	31	1-4	0-3	0-0	0	0	2	2
Anderson	26	5-11	0-3	4-5	3	2 2	2	14
Davis	28	2-10	0-1	4-4	1	2	2	8
Porter	13	0-1	0-0	0-0	1	0	4	0
Golden	24	3-3	0-0	1-1	3	0	2	7
Team					5			
Totals	200	17-48	0-10	10-13	17	6	17	44
Notre Daı Player	min	fg-a	3fg-a	ft-a				
				ii-a	reb	ast	pf	tp
Peters	18	9-13	0-0	2-2	3	<u>ast</u> 1	_ pf 0	<u>tp</u> 20
Diggins	18	9-13	0-0	2-2	3 4 4	1 9 4	0 2 1	20
Diggins Novosel Mallory	18 24 18 21	9-13 3-7	0-0 0-2	2-2 5-5	3 4 4 3	1 9	0	20 11
Diggins Novosel Mallory McBride	18 24 18	9-13 3-7 4-8	0-0 0-2 2-4	2-2 5-5 3-4	3 4 4 3	1 9 4 4 0	0 2 1 2 0	20 11 13
Diggins Novosel Mallory McBride Holloway	18 24 18 21 15 18	9-13 3-7 4-8 4-5 5-7 1-3	0-0 0-2 2-4 2-3 1-1 0-0	2-2 5-5 3-4 1-1 0-0 0-0	3 4 4 3 2 3	1 9 4 0 3	0 2 1 2 0 1	20 11 13 11 11 2
Diggins Novosel Mallory McBride Holloway Achonwa	18 24 18 21 15 18 17	9-13 3-7 4-8 4-5 5-7 1-3 8-9	0-0 0-2 2-4 2-3 1-1 0-0 2-3	2-2 5-5 3-4 1-1 0-0 0-0 1-3	3 4 3 2 3 7	1 9 4 4 0 3 3	0 2 1 2 0 1 3	20 11 13 11 11 2 19
Diggins Novosel Mallory McBride Holloway Achonwa Miller	18 24 18 21 15 18 17 16	9-13 3-7 4-8 4-5 5-7 1-3 8-9 1-3	0-0 0-2 2-4 2-3 1-1 0-0 2-3 0-0	2-2 5-5 3-4 1-1 0-0 0-0 1-3 1-1	3 4 3 2 3 7 6	1 9 4 4 0 3 3 3	0 2 1 2 0 1 3 1	20 11 13 11 11 2 19 3
Diggins Novosel Mallory McBride Holloway Achonwa Miller Turner	18 24 18 21 15 18 17 16 20	9-13 3-7 4-8 4-5 5-7 1-3 8-9 1-3 6-8	0-0 0-2 2-4 2-3 1-1 0-0 2-3 0-0 2-4	2-2 5-5 3-4 1-1 0-0 0-0 1-3 1-1 0-0	3 4 3 2 3 7 6 2	1 9 4 0 3 3 3 3 3	0 2 1 2 0 1 3 1 2	20 11 13 11 11 2 19 3 14
Diggins Novosel Mallory McBride Holloway Achonwa Miller Turner Wright	18 24 18 21 15 18 17 16 20 21	9-13 3-7 4-8 4-5 5-7 1-3 8-9 1-3 6-8 5-7	0-0 0-2 2-4 2-3 1-1 0-0 2-3 0-0 2-4 0-0	2-2 5-5 3-4 1-1 0-0 0-0 1-3 1-1 0-0 1-1	3 4 3 2 3 7 6 2 4	1 9 4 4 0 3 3 3 2	0 2 1 2 0 1 3 1 2 1	20 11 13 11 11 2 19 3 14 11
Diggins Novosel Mallory McBride Holloway Achonwa Miller Turner Wright Braker	18 24 18 21 15 18 17 16 20	9-13 3-7 4-8 4-5 5-7 1-3 8-9 1-3 6-8	0-0 0-2 2-4 2-3 1-1 0-0 2-3 0-0 2-4	2-2 5-5 3-4 1-1 0-0 0-0 1-3 1-1 0-0	3 4 3 2 3 7 6 2 4 2	1 9 4 0 3 3 3 3 3	0 2 1 2 0 1 3 1 2	20 11 13 11 11 2 19 3 14
Peters Diggins Novosel Mallory McBride Holloway Achonwa Miller Turner Wright Braker Team Totals	18 24 18 21 15 18 17 16 20 21	9-13 3-7 4-8 4-5 5-7 1-3 8-9 1-3 6-8 5-7	0-0 0-2 2-4 2-3 1-1 0-0 2-3 0-0 2-4 0-0	2-2 5-5 3-4 1-1 0-0 1-3 1-1 0-0 1-1 1-1	3 4 3 2 3 7 6 2 4	1 9 4 4 0 3 3 3 2	0 2 1 2 0 1 3 1 2 1 1 1	20 11 13 11 11 2 19 3 14 11

FG Pct: Pittsburgh 35.4, Notre Dame 64.9. <u>3-PT FG Pct</u>: Pittsburgh 0.0, Notre Dame 52.9. <u>FT Pct</u>: Pittsburgh 76.9, Notre Dame 83.3. <u>Turnovers</u>: Pittsburgh 26, Notre Dame 9. <u>Blocked Shots</u>: Pittsburgh 1, Notre Dame 1. <u>Steals</u>: Pittsburgh 4, Notre Dame 14 (Wright 3). <u>Attendance</u>: 8,600.

- 44 - 120

19 25

66

NOTES: Notre Dame set/tied six school records during the win — most field goals made (also a BIG EAST regular season record), margin of victory in BIG EAST game and most players in double figures (tied) ... the 120 points also represented the fourth-highest point total ever in a BIG EAST regular season game and most since Jan. 6, 1998 (Connecticut defeated Providence, 126-48 in Storrs, Conn.) ... this is the first time the Fighting Irish have had multiple 100-point games in a season since they did it twice in 1998-99 (the only other time Notre Dame now has the top two single-game point totals in the nation this season ... Pittsburgh is the fourth different BIG EAST opponent the Fighting Irish have scored 100 points against since joining the conference in 1995-96 ... Notre Dame tops the 100-point mark at home for the first time since Nov. 15, 2009 (a 102-57 win over Arkansas-Pine Bluff) and does so in BIG EAST play for the first since Jan. 19, 2008 (104-86 at Georgetown) ... the Fighting Irish shot .649 from the field, the sixth-best field goal percentage in school history (most ever in BIG EAST action), and most since a solo-leccord 38 handouts against Marquette on Dec. 21, 1990 ... Notre Dame's 76-point margin of victory ties for the third-largest in school history ... the Fighting Irish hote-exponent in a single game since Feb. 25, 1389 (Kavier - 15) ... ther Eighting Irish hote-fore BIG EAST play, the first since addition to the season-high nine three-point BIG EAST play. In the Fighting Irish hote date server in BIG EAST action), and most since a school-record 38 handouts against Marquette on Dec. 21, 1990 ... Notre Dame's 76-point margin of victory ties for the third-largest in school history un in school history. The Eighting Irish held their opponent without a three-point field goal precentage in school history in the Fighting Irish held their opponent without a three-point field goal precentage in school history ... the Eighting Irish held their opponent un in school bistory. The Bighting Irish held t

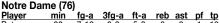
NCAA national championship game against Texas A&M (21 points) ... Diggins had at least seven assists and zero turnovers in a game for the second time this year ... Diggins delivered at least seven assists in a game for the ninth time this year, and second consecutive game ... Novosel extended her streak of doublefigure scoring games to 26 in a row, still the second-longest in school history ... Mallory appeared in her 131st career game, tying for third-most in school history.

30



#2 Notre Dame 76, Villanova 43 January 21, 2012 Purcell Pavilion (Notre Dame, Ind.)

Player	min	fg-a	3fg-a	ft-a	reb	ast	pf	tp
Kimmel	16	1-2	1-2	0-0	1	1	3	3
Burford	23	2-5	0-3	0-0	0	4	3	4
Sweeney	15	5-10	0-1	0-1	4	0	4	10
Roberts	35	6-9	2-4	0-0	6	0	1	14
Carey	14	0-2	0-1	0-0	2	4	1	0
Holeman	15	0-5	0-0	0-1	1	0	1	0
Kane	27	0-4	0-1	1-2	3	3	1	1
Pearson	26	1-2	0-1	1-2	4	1	1	3
Suhey	3	0-1	0-1	0-0	0	0	0	0
_eer	26	4-7	0-1	0-0	1	1	3	8
Team					3			
Fotals	200	19-47	3-15	2-6	25	14	18	43



Peters	22	7-12	0-0	5-8	6	2	1 19	
Diggins	25	9-15	0-1	2-2	3	4	0 20	
Novosel	27	2-6	0-1	6-6	3	2	0 10	
Mallory	26	2-4	0-1	0-0	2	3	04	
McBride	21	1-7	0-0	6-6	6	2	48	
Holloway	7	0-1	0-0	0-0	0	0	1 0	
Achonwa	10	0-2	0-0	1-2	3	1	1 1	
Miller	21	0-2	0-0	0-0	6	1	3 0	
Turner	19	1-4	0-2	0-0	1	0	32	
Wright	11	1-1	0-0	0-1	2	0	02	
Braker	11	3-4	0-0	4-4	5	0	2 10	
Team					5			
Totals	200	26-58	0-5	24-29	42	15	15 76	
Villanova Notre Dame	•	16 27 44 32	Ξ	43 76				

FG Pct: Villanova 40.4, Notre Dame 44.8. 3-PT FG Pct: Villanova 20.0, Notre Dame 0.0. FT Pct: Villanova 33.3, Notre Dame 82.8. Turnovers: Villanova 20, Notre Dame 9. Blocked Shots: Villanova 2 (Leer 2), Notre Dame 4 (Braker 2). <u>Steals</u>: Villanova 6 (Pearson 2), Notre Dame 10 (Miller 3). <u>Attendance</u>: 9,149 (*sellout*).

NOTES: Notre Dame extends its winning streak to 16 games the third-longest in school history and longest since 2000-01 when the Fighting Irish opened that season on a school-record 23-game winning streak ... that 2000-01 campaign also marked the last time Notre Dame began a BIG EAST season with a record of 7-0 or better (currently the fourth-best start in school history) – in '00-01, the Fighting Irish opened conference play with a 12-0 record ... the Fighting Irish forced at least 20 opponent turnovers for the 15th time this season (Villanova came into the game leading the nation with just 11.9 turnovers per game, but had nine at halftime) ... conversely, Notre Dame tied its season low with nine turnovers, a mark it set four days ago against Pittsburgh — the last time the Fighting Irish had consecutive games with 10 turnovers or fewer was Dec. 8 & 11, 2010, when they had 10 apiece in wins at Providence and at home against Creighton ... the Fighting Irish improve to 18-10 all-time against Villanova (9-2 at home), winning their third consecutive game against the Wildcats (something neither side had done in the series since Notre Dame won a series-long six in a row from March 1, 1998-Dec. 6, 2000) ... Notre Dame was held without a three-point field goal for the first time since Jan. 29, 2011, when it went 0-for-4 at Villanova ... Braker tied her career high with 10 points, matching the mark she first set on Nov. 26, 2010, against IUPUI at Purcell Pavilion - Braker is the 10th different Notre Dame player to score in double figures this year ... Novosel extended her streak of consecutive games scoring in double figures to 27 in a row, second-longest in school history ... Diggins posted her team-high eighth 20-point game of the season and the 25th of her career (eighth in school history) ... Diggins moved up to 14th place on Notre Dame's all-time scoring list with 1,391 points, passing Shari Matvey (1,371 from 1979-83) ... Novosel rose to 7th of the team the Thistor kink and the 1000 for the 1000 for the 1000 for the team the Thistory (1,371 from 1979-83) ... Novosel rose to 7th of the team the Thistor kink and the 1000 for the 10000 17th place on the Fighting Irish career scoring list with 1,297 points, passing Megan Duffy (1,290 from 2002-06) ... Novosel also moved into fourth place in school history with 390 career free throws made, passing Alicia Ratay (387 from 1999-2003) ... Peters assumed sole possession of third place on the Fighting Irish all-time blocked shot chart with 168, breaking out a tie with laccurating Batteast (187 from 2001-05) ... Malpoy appagred Irish all-time blocked shot chart with 168, breaking out a tie with Jacqueline Batteast (167 from 2001-05) ... Mallory appeared in her 132nd career game, tying current Notre Dame assistant coach Niele Ivey (1996-2001) for second on the school's career games played list ... head coach Muffet McGraw registered win No. 575 in her 25th season at Notre Dame ... the Fighting Irish drew their fourth sellout of the season (all in the past six games), as well as their 15th sellout in the past three years and the 21st in school bietory. in school history



#2 Notre Dame 72, #7/9 Tennessee 44 January 23, 2012 Purcell Pavilion (Notre Dame, Ind.)

Tennessee	e (44)							
Player	min	fg-a	3fg-a	ft-a	reb	ast	pf	tp
Manning	12	0-3	0-0	0-0	2	0	1	Ó
Johnson	28	3-12	0-0	3-10	9	1	1	9
Massengale	35	1-3	1-2	0-1	1	4	2	3
Simmons	28	5-15	1-3	2-3	2	0	1	13
Stricklen	28	2-10	1-3	0-0	7	3	2	5
Bass	4	0-0	0-0	0-0	0	0	1	0
Williams	3	0-1	0-0	0-0	0	0	1	0
Burdick	18	2-6	0-0	0-0	5	2	3	4
Spani	9	0-2	0-0	0-0	2	1	0	0
Harrison	9	0-0	0-0	2-2	0	0	1	2
Baugh	26	4-9	0-0	0-0	6	1	3	8
Team					1			
Totals	200	17-61	3-8	7-16	35	12	16	44

Notre Dam	ne (7	2)						
Player	min	fg-a	3fg-a	ft-a	reb	ast	pf	tp
Peters	34	8-13	0-0	0-0	16	6	1	16
Diggins	37	10-17	5-7	2-3	5	5	3	27
Novosel	23	2-8	0-2	0-1	1	3	3	4
Mallory	28	0-4	0-3	1-2	1	2	1	1
McBride	38	7-12	0-0	3-3	6	5	0	17
Holloway	2	0-0	0-0	0-0	0	0	0	0
Achonwa	11	3-4	0-0	1-2	3	3	4	7
Miller	9	0-0	0-0	0-0	2	1	3	0
Turner	3	0-0	0-0	0-0	0	0	0	0
Wright	10	0-0	0-0	0-0	1	0	1	0
Braker	5	0-1	0-0	0-0	1	0	0	0
Team					8			
Totals	200	30-59	5-12	7-11	44	25	16	72
Tennessee Notre Dame	•	18 26 28 44	Ξ	44 72				

FG Pct: Tennessee 27.9, Notre Dame 50.8. 3-PT FG Pct: Tennessee 37.5, Notre Dame 41.7. FT Pct: Tennessee 43.8, Notre Dame 63.6. Turnovers: Tennessee 19, Notre Dame 19. Blocked Shots: Tennessee 4 (Baugh 2), Notre Dame 5 (Peters 3). Steals: Tennessee 8 (Johnson, Massengale, Burdick 2), Notre Dame 11 (Diggins 4). Attendance: 9,149 (sellout).

NOTES: Notre Dame is just the second school ever to defeat both Connecticut and Tennessee in consecutive seasons, duplicating the feat first pulled off by North Carolina in 2005-06 (77-54 vs. Connecticut, 75-63 vs. Tennessee) and 2006-07 (82-76 vs. Connecticut, 70-57 vs. Tennessee) ... the Fighting Irish move to 6-1 against ranked opponents this season, including a 4-1 mark against top-10 teams (all of which were ranked No. 8 or higher in the Associated Press poll at tipoff) ... Notre Dame posts its largest win ever against a top-10 opponent, besting the 84-57 victory it recorded against No. 6/4 Duke on Nov. 21, 1998, at Purcell Pavilion ... the Fighting Irish also set a school record for fewest points allowed to a top-10 opponent, with the old mark coming on Jan. 6, 2001, in a 67-46 win over No. 9/10 Rutgers at Purcell Pavilion ... Notre Dame earns its second consecutive series win against Tennessee after losing its first 20 meetings with the Lady Vols – the victory also was its first in nine series games at Purcell Pavilion ... Tennessee's 44 points were the fewest scored by the Lady Vols in head coach Pat Summitt's career ... the 28-point margin of defeat was the second-largest in the Summitt era ... Notre Dame has won seven of its last eight meetings with SEC opponents, including both this year against top-10 SEC foes ... Notre Dame reaches the 20-win mark faster than any team in school history (in terms of calendar date), hitting that milestone eight days earlier than the 2000-01 Fighting Irish squad (Jan. 31, 2001 - 64-44 win at home over Providence) ... the Fighting Irish a school record with their 14th game of the season holding the opponent to 50 points or fewer (including the past four) ... Peters logged her fourth double-double of the year (15th of her career), adding a career-high 16 rebounds and career-best six assist ... Peters is the first Notre Dame player with 15 points/15 rebounds in a game since Jan. 31, 2009, when Lindsay Schrader piled up 19 points and 15 rebounds against Cincinnati ...







#2 Notre Dame 71, St. John's 56 January 28, 2012 Carnesecca Arena (Jamaica, N.Y.)

Notre Dar	ne (71	1)						
Player	mìn	íg-a	3fg-a	ft-a	reb	ast	pf	tp
Peters	34	8-12	0-0	2-2	15	2	4	18
Diggins	38	9-15	0-2	6-8	2	6	1	24
Novosel	34	6-17	1-2	2-2	5	2	3	15
Mallory	26	1-4	0-2	0-0	3	3	3	2
McBride	33	2-9	1-1	3-4	11	2	1	8
Holloway	1	0-0	0-0	0-0	0	0	0	0
Achonwa	18	2-5	0-0	0-0	3	0	0	4
Miller	10	0-2	0-0	0-0	1	0	2	0
Turner	2	0-0	0-0	0-0	0	0	1	0
Wright	1	0-0	0-0	0-0	0	0	0	0
Braker	3	0-0	0-0	0-0	0	0	1	0
Team					9			
Totals	200	28-64	2-7	13-16	49	15	16	71

St. John's	(56)							
Player	min	fg-a	i 3fg-a	<u>ft-a</u>	reb	ast	pf	tp
Stevens	33	5-11	0-0	0-1	2	3	4	10
Nwachukwu	22	2-8	0-0	0-0	4	1	1	4
McKenith	32	4-11	1-3	0-0	7	4	4	9
McPherson	31	3-12	2 0-3	2-2	4	1	3	8
Smith	36	4-8	0-0	2-2	5	2	3	10
Thompson	8	0-2	0-0	3-4	2	0	0	3
Brown	6	0-0	0-0	0-0	0	0	0	0
Blanding	1	0-0	0-0	0-0	0	0	0	0
Langley	17	2-5	1-1	1-1	1	0	2	6
Jones	1	0-0	0-0	0-0	0	0	0	0
Harris	13	2-5	2-3	0-0	1	0	0	6
Team					3			
Totals	200	22-6	2 4-10	8-10	29	11	17	56
Notre Dame St. John's)		28 — 33 —	71 56				

FG Pct: Notre Dame 43.8, St. John's 35.5. <u>3-PT FG Pct</u>: Notre Dame 28.6, St. John's 40.0. FT Pct: Notre Dame 81.3, St. John's 80.0. <u>Turnovers</u>: Notre Dame 19, St. John's 17. <u>Blocked</u> Shots: Notre Dame 9 (Peters 5), St. John's 6 (Nwachukwu 4). <u>Steals</u>: Notre Dame 11 (Peters 4), St. John's 9 (McPherson 4). <u>Attendance</u>: 1,808.

NOTES: The Fighting Irish reach the midpoint of the BIG EAST Conference season undefeated for the fourth time since joining the BIG EAST in 1995-96, and the first time since 2000-01 ... Notre Dame improves to 21-3 all-time against St. John's, earning its first win at Carnesecca Arena since Feb. 17, 2004 (a 69-56 triumph) ... the Fighting Irish are 51-5 (.911) all-time against teams from the state of New York, including a 19-4 (.826) record on the road

The State of New York, including a 19–4 (320) record of the Yoad ... the Fighting Irish grabbed 49 rebounds, their highest total in BIG EAST play this year and the 14th time in the past 16 games they have piled up at least 40 rebounds ... prior to the Jan. 23 rennessee game, Notre Dame had gone more than three years without a player recording a 15-point/15-rebound game — now it has had a player do so in consecutive games ... Peters is the first Notre Dame player to post consecutive 15-point/15-rebound games, as well as consecutive 15-rebound games since Dec. 21 & 30, 1992, when Leitilia Bowen had 16 points and 15 rebounds against Georgetown ... Peters is the first Fighting Irish player with two 15-rebound games in one season-nigh five blocked shots, the fifth time in her career she has posted a five-block outing ... Peters moved to ninth place on Notre Dame's career rebounding list with 750 boards, passing Shari Matve (742 from 1979-83) ... for the second time this season, Diggins has strung together three consecutive 20-point games, following up on her 20-point later against No. 7/9 Tennessee ... Diggins rose to 11th place on Notre Dame's all-time scoring list with 1,442 points, passing Jam in the U.S. Virgin Islands ... Diggins rose to 11th place on Notre Dame's all-time scoring list with 1,442 points, passing Jam in the U.S. Virgin Islands ... Diggins rose to 11th place on Notre Dame's all-time scoring list with 1,412 points, passing Jam in the U.S. Virgin Islands ... Diggins rose to 11th place on Notre Dame's all-time scoring list with 1,412 points, passing Margaret Nowlin (1,312 from 1988-92) ... Mallory played in her 134th career game, two shy of the school record set by her former teammate. Endeca Bruszewski, from 2007-10.



#2 Notre Dame 71, #13/14 Rutgers 41 January 31, 2012 Louis Brown Athletic Center (Piscataway, N.J.)

Player	min	fg-a	3fg-a	ft-a	reb	ast	pf	tp
Peters	26	4-9	0-0	2-2	17	4	1	10
Diggins	32	6-11	3-5	3-4	1	3	2	18
Novosel	15	2-7	1-1	1-2	3	2	2	6
Mallory	30	3-8	1-5	2-2	2	4	2	9
McBride	35	3-6	1-2	6-6	10	4	1	13
Holloway	2	0-0	0-0	0-0	0	0	0	0
Achonwa	24	6-8	0-0	3-4	7	0	1	15
Miller	13	0-3	0-0	0-1	2	2	1	0
Turner	15	0-6	0-3	0-0	3	0	1	0
Wright	7	0-0	0-0	0-0	3	0	0	0
Braker	3	0-0	0-0	0-0	1	0	0	0
Team					3			
Totals	200	24-58	6-16	17-21	52	19	11	71

nulgero (H	•7							
Player	min	fg-a	3fg-a	ft-a	reb	ast	pf	tp
Evans	23	0-2	0-0	0-0	2	1	1	Ó
Oliver	26	5-11	1-1	6-8	9	1	3	17
Laney	27	1-4	0-0	2-2	3	1	3	4
Davis	26	1-6	0-0	0-0	2	0	3	2
Canty	29	3-8	0-0	0-0	2	2	0	6
Wheeler	27	4-10	0-5	0-0	2	0	1	8
Speed	9	0-1	0-0	0-0	2	0	2	0
Richardson	11	1-2	0-0	0-0	0	1	1	2
Sykes	22	1-9	0-1	0-0	1	0	2	2
Team					1			
Totals	200	16-53	1-7	8-10	24	6	16	41
Notre Dame Rutgers		40 31 23 18		71 41				

FG Pct: Notre Dame 41.4, Rutgers 30.2, 3-PT FG Pct: Notre Dame 37.5, Rutgers 14.3. FT Pct: Notre Dame 81.0, Rutgers 80.0. Turnovers: Notre Dame 17, Rutgers 17. Blocked Shots: Notre Dame 2 (Peters 2), Rutgers 8 (Oliver, Wheeler 2). Steals: Notre Dame 9 (Novosel, Mallory, McBride 2), Rutgers 9 (Canty 3). Attendance: 3,530.

NOTES: Notre Dame improves to 7-1 against ranked opponents this season, including a 4-1 record away from home (3-1 on the floor of a Top 25 opponent) ... four of the seven Fighting Irish wins over ranked opponents have been by 20 points or more, including three by at least 28 points (two of those three on the road — 66-38 at No. 12/14 Purdue on Dec. 10; 71-41 at No. 13/14 Rutgers) ... the 30-point margin is the largest for Notre Dame ever on the home court of an Associated Press Top 25 opponent, topping the 28-point spread at Purdue earlier this year ... the margin also is the largest for the Fighting Irish against an AP Top 25 opponent since Feb. 25, 2004, when they defeated No. 21/19 Miami (Fla.), 93-58 at Purcell Pavilion ... Notre Dame sets a school record by holding its opponent to 50 points or fewer for the 15th time this year (old mark was 14, set last season) ... Notre Dame earns its third consecutive win in the series with Rutgers, the first time the Fighting Irish have ever posted three wins in a row over the Scarlet Knights ... Notre Dame picks up its second consecutive win over Rutgers at the Louis Brown Athletic Center, the first time the Fighting Irish have downed the Scarlet Knights on back-to-back visits to Piscataway, N.J., since March 1, 1999 and Feb. 19, 2000 ... Notre Dame posts its largest margin of victory in the series with Rutgers and holds the Scarlet Knights to their lowest point total in the series... Notre Dame 52 rebounds were the most it has piled up in BIG EAST play this year, topping the 49-rebound effort at St. John's on Jan. 28 ... Notre Dame completes the month of January undefeated for the first time since 2000-01, and the fifth time in the 25-year Muffet McGraw era ... Peters posted her third consecutive double-double, the first Fighting Irish player to pull off that feat since March 21-27, 2004, when Jacqueline Batteast had three in a row in the NCAA Championship ... Peters also chalked up her third consecutive games in one season, with Katryna Gaither the last to do so i



#2 Notre Dame 90, #RV/23 DePaul 70 February 5, 2012 Purcell Pavilion (Notre Dame, Ind.)

DePaul (7	0)							
Player	min	fg-a	3fg-a	ft-a	reb	ast	pf	tp
Penny	38	8-12	0-0	8-9	6	1	1	24
Harry	37	10-15	0-0	0-0	9	2	2	20
Martin	34	3-18	0-4	3-3	0	2	4	9
Hrynko	30	3-9	2-5	1-2	3	9	4	9
Ortiz	31	1-2	0-1	0-0	4	2	1	2
Reynolds	20	3-6	0-2	0-0	3	2	0	6
Rogowski	10	0-0	0-0	0-0	0	1	0	0
Team					5			
Totals	200	28-62	2-12	12-14	30	19	12	70

Notre Dame (90)

Noue Dan	ie (3	U)							
Player	min	fç	-a	3fg-a	ft-a	reb	ast	pf	tp
Peters	20	5	-8	0-0	1-1	7	2	2	11
Diggins	24	4	-7	0-0	3-4	2	10	1	11
Novosel	27	8-	12	3-4	2-2	5	5	0	21
Mallory	27	5	-8	4-6	0-0	1	4	2	14
McBride	29	3-	10	0-2	1-2	4	1	2	7
Holloway	10	0	-1	0-0	0-0	0	0	1	0
Achonwa	14	6	-8	0-0	4-4	5	2	1	16
Miller	18	1	-1	0-0	0-0	3	1	1	2
Turner	18	2	-3	2-3	0-0	1	0	0	6
Wright	10	1	-2	0-0	0-0	1	0	1	2
Braker	3	0	-0	0-0	0-0	1	0	1	0
Team						1			
Totals	200	35	-60	9-15	11-13	31	25	12	90
DePaul Notre Dame	ł	31 56	39 34	Ξ	70 90				

FG Pct: DePaul 45.2, Notre Dame 58.3. <u>3-PT FG Pct</u>: DePaul 16.7, Notre Dame 60.0. <u>FT Pct</u>: DePaul 85.7, Notre Dame 84.6. <u>Turnovers</u>: DePaul 21, Notre Dame 18. <u>Blocked Shots</u>: DePaul 1, Notre Dame 5 (Peters 3). <u>Steals</u>: DePaul 8 (Harry 3), Notre Dame 13 (Mallory 4). <u>Attendance</u>: 9,149 (sellout).

NOTES: Notre Dame's 20-game winning streak ties for the secondlongest in school history (1999-2000) ... Notre Dame also logged its 20th consecutive home victory (longest since 2003-04) ... the Fighting Irish match the best 24-game record in school history (also 23-1 in 2000-01) ... for the 16th time in its 17 seasons as a BIG EAST member, Notre Dame has posted double-digit wins in conference play (lone exception was 8-8 record in 2005-06) ... Notre Dame's current 10-game BIG EAST win streak is its longest since 2000-01 (12 in a row) ... Notre Dame is 8-1 against ranked opponents this season, including a 4-0 record at home ... the Fighting Irish reach the 90-point mark for a school-record ninth time this year, topping the previous standard set last season ... DePaul still leads the all-time series with Notre Dame, 19-17, although the Fighting Irish have won six of the past seven in the series — they also are 10-6 against the Blue Demons at Purcell Pavilion (where they have won seven of their last eight matchups)

... this was just the third time in the last nine meetings (and fifth in 13 series games) that the Notre Dame DePaul contest was decided by double digits ... Notre Dame had five double-figure scorers for the seventh time this year, and improves to 47-4 (.922) with at least four double-figure scorers during the past three seasons ... Notre Dame shot better than 55 percent from the field for the seventh time this season ... DePaul's. 452 field goal percentage was second-highest by a Fighting Irish opponent this year (.470 by Baylor on Nov. 20) ... the 70 points were the most allowed by Notre Dame shot beat than 52 percent from the field to the seventh time this season ... DePaul's. 452 field goal percentage was second-high 60 percent from the three-point line, and tied its season heigh 60 percent from the three-point line, and tied its season best with nine three-pointers made ... Diggins registered her third double-double of the season, and fifth of her career, with 11 points and 10 assists ... Diggins also chalked up her fourth double-digit assist game of the season, the most by a Fighting Irish place on Notre Dame's all-time scoring list with 1,471 points, and 10 assists ... Diggins took over sole possession of 10th place on Notre Dame's all-time scoring list with 1,471 points, did (2007-11) ... Mallory had a season-high 14 points and tied her season heigh 14 points and tied her season best with four three-pointers made ... McGraw recorded her 579 th win at Notre Dame (579-212): 125 seasons), tying the late longtime Fighting Irish men's tennis/wrestling coach Tom Fallon (579-268-4 combined record in those two sports from 1957-87) for the second-most wins by any coach in the Fighting Irish sellout of the season, tying the school record for sellouts in one year first set in 2009-10 - it's also the 17th sellout for the Fighting Irish the past three seasons and 23rd in program history.







32

#2 Notre Dame 74, Syracuse 55 February 7, 2012 Carrier Dome (Syracuse, N.Y.)

ĺ]] ; { ᢓ | *[* ! []] [[

6		4		•	-			•
Notre Dar	ne (74	1)						
Player	min	fg-a	3fg-a	ft-a	reb	ast	pf	tp
Peters	26	8-13	0-0	5-7	16	2		21
Diggins	32	3-9	0-4	5-6	6	5	2	11
Novosel	30	3-12	1-3	0-0	4	3 2	1	7
Mallory	38	3-7	1-5	0-0	1	2	1	7
McBride	37	8-15	0-1	3-3	4	1		19
Achonwa	23	3-8	0-0	1-2	8	1	3	7
Miller	2 7	0-0	0-0	0-0	0	0	0	0
Turner		1-4	0-3	0-0	1	0	0	2
Wright	5	0-0	0-0	0-0	1	0	2	0
Team					6			
Totals	200	29-68	2-16	14-18	47	14	14	74
-								
Syracuse								
Player	min	fg-a	3fg-a	ft-a	reb			tp
Hemingway	33	2-13	0-0	11-12	5	2		15
Tyson-Thoma		3-15	0-5	2-2	8	1	3	8
Alexander	21	5-10	0-0	1-1	5	0		11
Hall	27	0-4	0-1	0-0	5	2	2	0
Coffey	34	1-3	1-1	0-0	0	1	3	3
Taft	7	1-3	1-3	0-0	0	1	1	3
Williams	1	0-0	0-0	0-0	0	0	0	0 7
Bullard	21	3-5	0-0	1-2	2	1	1 1	
Leary	19	3-8	0-0	2-2	6	0	I	8
Team Totals	200	18-61	2-10	17-19	6 37	8	17	55
Iotais	200	10-01	2-10	17-19	31	0	17	55
Notre Dam		38 36	-	74				
Syracuse		19 36	_	55				

FG Pct: Notre Dame 42.6, Syracuse 29.5. <u>3-PT FG Pct</u>: Notre Dame 12.5, Syracuse 20.0. FT Pct: Notre Dame 77.8, Syracuse 99.5. <u>Turnovers</u>: Notre Dame 20, Syracuse 23. <u>Blocked Shots</u>: Notre Dame 7 (Peters 4), Syracuse 1. <u>Steals</u>: Notre Dame 16 (Mallory 5), Syracuse 13 (Tyson-Thomas 6). Attendance: 998.

NOTES: Notre Dame extends its current winning streak to 21 games, now standing alone as the second-longest run in school history behind only a 23-game winning streak to open the 2000-01 season ... the Fighting Irish also match that 2000-01 club for the best record after 25 games in school history (24-1) ... Notre Dame earns its ninth consecutive road win, its longest success string earns its ninth consecutive road win, its longest success string on opponents' home courts since a 10-game road winning streak from Nov. 17, 2000-Feb. 14, 2001 ... the Fighting Irish have won 11 consecutive BIGEAST games, their longest regular-season league winning streak since a 12-0 start to begin the 2000-01 BIG EAST slate ... Notre Dame improves to 7-0 this season when playing the second of two games in three days ... Notre Dame is 52-5 (.912) all-time against New York schools, including a 20-4 (.833) record on the road ... Notre Dame moves to 25-2 all-time against Swracuse (21-0) nBIG EAST require researon play) and nicks un record on the road ... Notre Dame moves to 25-2 all-time against Syracuse (21-0 in BIG EAST regular-season play) and picks up its 12th consecutive win over the Orange, matching the longest winning streak in the series (also 1990-2002) ... the Fighting Irish are 12-1 all-time against Syracuse on the road, having won the past 12 visits to central New York (including all four at the Carrier Dome) ... Syracuse becomes the third opponent against which Notre Dame has at least 25 series wins, joining Marquette (31) and Georgetoure (26). the matrin of victory was the largest for Notre Dame has at least 25 series wins, joining Marquette (31) and Georgetown (25) ... the margin of victory was the largest for the Fighting Irish at Syracuse since Jan. 21, 2004, when Notre Dame defeated the Orange, 64-35 at old Manley Field House (this is the largest winning margin for the Fighting Irish in four visits to the Carrier Dome) ... Notre Dame has scored at least 70 points in 22 of the 27 series games against Syracuse, including eight of the past nine ... the Fighting Irish finished with a +10 pobunding margin accent the two providence accurate in the PIC rebounding margin against the top rebounding squad in the BIG EAST and one of the top-10 board crews in the country (Syracuse entered with a league-leading 47.7 rpg. — second-best in the nation — and a +11.7 rebounding margin that was seventh-best in the nation) ... Syracuse's 11-0 run in the second half was the longest string of consecutive points against Notre Dame this season, topping Kentucky's 9-0 run on Dec. 18 ... Peters is the fifth Fighting Irish player ever to register four 15-rebound games in one season, and the first since Katryna Gaither also had four in 1966-97... it also was the third 15-point/15-rebound game of the year for Peters, the most by a Notre Dame player in a single season since 1996-97, when Gaither tied the school record with season since 1996-97, when Gaither tied the school record with four 15-point/15-rebound games ... Peters and McBride both set season-high scoring totals ... Mallory set a school record by playing in her 137th career game, topping the old Fighting Irish standard of 136 games by Bruszewski from 2007-11 ... head coach Muffet McGraw earned her 580th victory since coming to Notre Dame in 1987-88 (580-212, .732 in 25 seasons), moving her into sole possession of second place on the Fighting Irish athletics all-time coaching wins list ahead of the late former men's athletics all-time coaching wins list ahead of the late former men's tennis/wrestling head coach Tom Fallon (579-268-4 combined record from 1957-87).







5-4 • Freshman • Guard Plainfield, III. • Montini Catholic Nicknames: Whit, Shorty Major: First Year of Studies

As a Freshman (2011-12): Scored first career points during 22 minutes of action against Indiana State with a five-point effort and three steals • grabbed a pair of rebounds with two steals and six points in a win over Hartford • season-best four rebounds and four assists with two steals in a home rout of Marquette • four points, two assists and a pair of steals vs. UCF • two rebounds and two assists at Cincinnati.

	Career Highs
	Points
	Rebounds 4 vs. Marquette (12/7/11)
	Assists 4 vs. Marquette (12/7/11)
	Field Goals2 (three times) last vs. UCF (12/20/11)
	Field Goal Attempts 6 vs. Indiana State (11/13/11)
	3-Point Field Goals1 vs. Indiana State (11/13/11)
	3-Point Field Goal Attempts
	Free Throws 2 vs. Hartford (11/17/11)
	Free Throw Attempts 4 at Seton Hall (1/4/12)
	Steals 3 vs. Indiana State (11/13/11)
	Blocked Shots
	Minutes Played 22 vs. Indiana State (11/13/11)
	Tidbits
	Double-doubles
PF 13 13	0 21 21 0 15 25 1.2
PF	
	ie not ie bit ou ito Avg

Holloway													- -			— .	-			• •					-
Year	GP	GS	Min	Avg	FG	FGA	Pct	FG	FGA	Pct	FT	FTA	Pct	Off	Def	Tot	Avg	PF	FO	Ast	<u>T0</u>	Blk	Stl	Pts	Avg
2011-12	21	0	217	10.3	10	35	.286	1	7	.143	4	10	.400	5	20	25	1.2	13	0	21	21	0	15	25	1.2
TOTAL	21	0	217	10.3	10	35	.286	1	7	.143	4	10	.400	5	20	25	1.2	13	0	21	21	0	15	25	1.2
		•								.140	-			•	20	20	1.5	10	Ŭ			v	10	20	1.2
Holloway		•						.)						•	LU			10				Ū			
Holloway Year		•	Statis	tics (BIG		games	,	FGA	Pct	FT	FTA	Pct	Off	Def	Tot	Avg	PF	FO		то				Avg
	's Car	reer	Statis	tics (BIG	EAST	games	,	, FGA 1			-													

Holloway's 201	11-12 Gan	ne-b	oy-Ga	me l	Result	s																		
Opponent	Date	GS	Min	FG	FGA	Pct	3FG	FGA	Pct	FT	FTA	Pct	Off	Def	Tot	Avg	PF	FO	Α	то	Blk	Stl	Pts	Avg
AKRON	11/11/11		8	0	1	.000	0	1	.000	0	0	.000	0	0	0	0.0	0	0	2	0	0	1	0	0.0
INDIANA STATE	11/13/11		22	2	6	.333	1	3	.333	0	0	.000	0	1	1	0.5	3	0	0	3	0	3	5	2.5
HARTFORD	11/17/11		14	2	3	.667	0	1	.000	2	2	1.000	1	1	2	1.0	0	0	1	0	0	2	6	3.7
vs USC	11/25/11		4	1	3	.333	0	0	.000	0	0	.000	1	0	1	1.0	0	0	0	0	0	0	2	3.3
PENN	12/02/11		17	1	5	.200	0	1	.000	0	0	.000	1	1	2	1.2	0	0	0	2	0	1	2	3.0
at Creighton	12/04/11		12	0	0	.000	0	0	.000	1	2	.500	1	0	1	1.2	1	0	1	0	0	0	1	2.7
MARQUETTE	12/07/11		15	0	3	.000	0	1	.000	0	0	.000	0	4	4	1.6	4	0	4	2	0	2	0	2.3
at Purdue	12/10/11		4	0	1	.000	0	0	.000	0	0	.000	0	2	2	1.6	0	0	0	1	0	0	0	2.0
KENTUCKY	12/18/11		0	0	0	.000	0	0	.000	0	0	.000	0	0	0	1.4	0	0	0	0	0	0	0	1.8
UCF	12/20/11		21	2	3	.667	0	0	.000	0	0	.000	1	0	1	1.4	2	0	2	1	0	2	4	2.0
LONGWOOD	12/28/11		18	1	2	.500	0	0	.000	0	0	.000	0	2	2	1.5	0	0	2	0	0	0	2	2.0
at Mercer	12/30/11		20	0	2	.000	0	0	.000	0	2	.000	0	3	3	1.6	0	0	3	4	0	2	0	1.8
at Seton Hall	01/04/12		11	0	0	.000	0	0	.000	1	4	.250	0	1	1	1.5	0	0	1	2	0	0	_1_	1.8
at Georgetown	01/10/12		0	0	0	.000	0	0	.000	0	0	.000	0	0	0	1.4	0	0	0	0	0	0	0	1.6
at Cincinnati	01/14/12		11	0	1	.000	0	0	.000	0	0	.000	0	2	2	1.5	0	0	2	2	0	0	0	1.5
PITTSBURGH	01/17/12		18	1	3	.333	0	0	.000	0	0	.000	0	3	3	1.6	1	0	3	1	0	1	2	1.6
VILLANOVA	01/21/12		7	0	1	.000	0	0	.000	0	0	.000	0	0	0	1.5	1	0	0	0	0	0	0	1.5
TENNESSEE	01/23/12		2	0	0	.000	0	0	.000	0	0	.000	0	0	0	1.4	0	0	0	0	0	0	0	1.4
at St. John's	01/28/12		1	0	0	.000	0	0	.000	0	0	.000	0	0	0	1.3	0	0	0	1	0	1	0	1.3
at Rutgers	01/31/12		2	0	0	.000	0	0	.000	0	0	.000	0	0	0	1.3	0	0	0	0	0	0	0	1.3
DEPAUL	02/05/12		10	0	1	.000	0	0	.000	0	0	.000	0	0	0	1.2	1	0	0	2	0	0	0	1.2
TOTAL		0	217	10	35	.286	1	7	.143	4	10	.400	5	20	25	1.2	13	0	21	21	0	15	25	1.2



TOTAL

43 41 1309 30.4 205 468

Skylar Diggins

5-9 • Junior • Guard South Bend, Ind. • Washington Nickname: Sky Major: Management-Entrepreneurship

As a Junior (2011-12): Ranks fourth in BIG EAST in scoring (16.5 ppg.), as well as first in the league in assists (5.8 apg 14th in nation) and assist/turnover ratio (2.35 Assists	 2011-12 Honors: USBWA Player of the Year Midseason List • Wooden Award Midseason Top 20 List AP Preseason All-American • ESPN.com Preseason All-American • BIG EAST Preseason Player of the Year Candidate for State Farm Wade Trophy and Naismith Trophy • Preseason All-BIG EAST (<i>unanimous</i>) Two-time BIG EAST Player of the Week (Nov. 21, Jan. 9) • Preseason WNIT All-Tournament Team Junkanoo Jam (Freeport Division) All-Tournament Team BIG EAST Weekly Honor Roll (Nov. 28, Jan. 2, Jan. 30) 	Career Highs Points
six contests • named BIG EAST Player of the Week (Nov. 21) after averaging 21.0 points, 6.0 assists and 3.3 steals per game with a .544 field goal percentage (31-of- 57), .864 free throw percentage (19-of-22) and 1.5 assist-to-turnover ratio in leading Notre Dame to a runner-up finish in the Preseason WNIT • had 21 points and season- high eight assists vs. Akron • tallied 14 points (6-9 FG), seven assists (no turnovers) and six steals against Indiana State • piled up 22 points (9-14 FG), six assists and four steals against Hartford • had season-high 27 points in Preseason WNIT title game at #1 Baylor • scored 22 points with five steals vs. USC • tallied 19 points and eight rebounds vs. #7/6 Duke, including game-tying layup with 13.9 seconds left • totaled five assists and five steals against Penn • matched season high with eight assists at Creighton • filled the stat sheet against Marquette to open BIG EAST play with 17 points, seven assists and six of Notre Dame jayer since 2001 to dish out at least seven assists in four straight contests • scored 14 points in 16 minutes vs. UCF • good for another double-double with 11 points and 10 assists in only 18 minutes of action against Longwood • had 21 points in 16 minutes at Mercer, becoming the first Fighting Irish player in seven years not to miss a shot from the floor (8-8 FG, 1-1 3FG, 4-4 FT) • perfect from the line (6-6 FT) and scored 14 points in 21 minutes at Seton Hall • recorded team-high 22 points - 16 of which came in the second half and overtime - to help hand #2 Connecticut its first BIG EAST defeat since 2008 • also had game- high four steals as the Irish forced the Huskies to commit a season-high 27 turnovers en route to being named the BIG EAST Player of the Week for the second time on the season • scored over 20 points for the third time in four outings with 22 points (7-12	first in the league in assists (5.8 apg 14th in nation) and assist/turnover ratio (2.35 - 12th in nation), fourth in steals (2.4 spg.), third in free throw percentage (.828) and	vs. Oklahoma (3/26/11) Field Goals13
Note Darlie to a full-ite-rup initis in the Freseason WNT * Inde 2 points and season- high eight assists vs. Akron • tallied 14 points (6-9 FG), seven assists (no turnovers) and six steals against Indiana State • piled up 22 points (9-14 FG), six assists and four steals against Hartford • had season-high 27 points in Preseason WNIT title game at #1 Baylor • scored 22 points with five steals vs. USC • tallied 19 points and eight rebounds vs. #7/6 Duke, including game-tying layup with 13.9 seconds left • totaled five assists and five steals against Penn • matched season high with eight assists at Creighton • filled the stat sheet against Marquette to open BIG EAST play with 17 points, seven assists and six of Notre Dame's 18 steals • had more assists (7) than Purdue's entire team (5) while scoring nine points with six rebounds against the 12th- ranked Boilermakers • registered third career double-double with 16 points and 11 assists vs. #8/7 Kentucky, becoming the first Notre Dame player since 2001 to dish out at least seven assists in four straight contests • scored 14 points in 16 minutes vs. UCF • good for another double-double with 11 points and 10 assists in only 18 minutes of action against Longwood • had 21 points in 16 minutes at Mercer, becoming the first Fighting Irish player in seven years not to miss a shot from the floor (8-8 FG, 1-1 3FG, - to help hand #2 Connecticut is first BIG EAST defeat since 2008 • also had game high four steals as the Irish forced the Huskies to commit a season-high 27 turnovers en route to being named the BIG EAST Player of the Week for the second time on the season • scored over 20 points for the third time in four outings with 22 points (7-12vs. UcLA (11/18/10	six contests • named BIG EAST Player of the Week (Nov. 21) after averaging 21.0 points, 6.0 assists and 3.3 steals per game with a .544 field goal percentage (31-of-57), .864 free throw percentage (19-of-22) and 1.5 assist-to-turnover ratio in leading	last vs. UCLA (11/18/10)
rebounds vs. #7/6 Duke, including game-tying layup with 13.9 seconds left • totaled five assists and five steals against Penn • matched season high with eight assists at Creighton • filled the stat sheet against Marquette to open BIG EAST play with 17 points, seven assists and six of Notre Dame's 18 steals • had more assists (7) than Purdue's entire team (5) while scoring nine points with six rebounds against the 12th- ranked Boilermakers • registered third career double-double with 16 points and 11 assists vs. #8/7 Kentucky, becoming the first Notre Dame player since 2001 to dish out at least seven assists in four straight contests • scored 14 points in 16 minutes vs. UCF • good for another double-double with 11 points and 10 assists in only 18 minutes of action against Longwood • had 21 points in 16 minutes at Mercer, becoming the first Fighting Irish player in seven years not to miss a shot from the floor (8-8 FG, 1-1 3FG, 4-4 FT) • perfect from the line (6-6 FT) and scored 14 points in 21 minutes at Seton Hall • recorded team-high 22 points - 16 of which came in the second half and overtime high four steals as the Irish forced the Huskies to commit a season-high 27 turnovers en route to being named the BIG EAST Player of the Week for the second time on the season • scored over 20 points for the third time in four outings with 22 points (7-12	high eight assists vs. Akron • tallied 14 points (6-9 FG), seven assists (no turnovers) and six steals against Indiana State • piled up 22 points (9-14 FG), six assists and four steals against Hartford • had season-high 27 points in Preseason WNIT title game	vs. Tennessee (1/23/12) 3-Point Field Goal Attempts
points, seven assists and six of Notre Dame's 18 steals • had more assists (7) than Purdue's entire team (5) while scoring nine points with six rebounds against the 12th- ranked Boilermakers • registered third career double-double with 16 points and 11 assists vs. #8/7 Kentucky, becoming the first Notre Dame player since 2001 to dish out at least seven assists in four straight contests • scored 14 points in 16 minutes vs. UCF • good for another double-double with 11 points and 10 assists in only 18 minutes of action against Longwood • had 21 points in 16 minutes at Mercer, becoming the first Fighting Irish player in seven years not to miss a shot from the floor (8-8 FG, 1-1 3FG, 4-4 FT) • perfect from the line (6-6 FT) and scored 14 points in 21 minutes at Seton Hall • recorded team-high 22 points - 16 of which came in the second half and overtime - to help hand #2 Connecticut its first BIG EAST defeat since 2008 • also had game- high four steals as the Irish forced the Huskies to commit a season-high 27 turnovers en route to being named the BIG EAST Player of the Week for the second time on the season • scored over 20 points for the third time in four outings with 22 points (7-12	rebounds vs. #7/6 Duke, including game-tying layup with 13.9 seconds left • totaled five assists and five steals against Penn • matched season high with eight assists at	last at DePaul (2/28/11)
at least seven assists in four straight contests • scored 14 points in 16 minutes vs. UCF • good for another double-double with 11 points and 10 assists in only 18 minutes of action against Longwood • had 21 points in 16 minutes at Mercer, becoming the first Fighting Irish player in seven years not to miss a shot from the floor (8-8 FG, 1-1 3FG, 4-4 FT) • perfect from the line (6-6 FT) and scored 14 points in 21 minutes at Seton Hall • recorded team-high 22 points - 16 of which came in the second half and overtime to help hand #2 Connecticut its first BIG EAST defeat since 2008 • also had game- high four steals as the Irish forced the Huskies to commit a season-high 27 turnovers en route to being named the BIG EAST Player of the Week for the second time on the season • scored over 20 points for the third time in four outings with 22 points (7-12	points, seven assists and six of Notre Dame's 18 steals • had more assists (7) than Purdue's entire team (5) while scoring nine points with six rebounds against the 12th- ranked Boilermakers • registered third career double-double with 16 points and 11	Steals7
 4-4 FT) • perfect from the line (6-6 FT) and scored 14 points in 21 minutes at Seton Hall recorded team-high 22 points - 16 of which came in the second half and overtime to help hand #2 Connecticut its first BIG EAST defeat since 2008 • also had game- high four steals as the Irish forced the Huskies to commit a season-high 27 turnovers en route to being named the BIG EAST Player of the Week for the second time on the season • scored over 20 points for the third time in four outings with 22 points (7-12 	at least seven assists in four straight contests • scored 14 points in 16 minutes vs. UCF • good for another double-double with 11 points and 10 assists in only 18 minutes of action against Longwood • had 21 points in 16 minutes at Mercer, becoming the first	last at St. John's (1/28/12) Minutes Played
high four steals as the Irish forced the Huskies to commit a season-high 27 turnovers en route to being named the BIG EAST Player of the Week for the second time on the season • scored over 20 points for the third time in four outings with 22 points (7-12 5-assist games	 4-4 FT) • perfect from the line (6-6 FT) and scored 14 points in 21 minutes at Seton Hall recorded team-high 22 points - 16 of which came in the second half and overtime 	Tidbits Double-doubles
	high four steals as the Irish forced the Huskies to commit a season-high 27 turnovers en route to being named the BIG EAST Player of the Week for the second time on the season • scored over 20 points for the third time in four outings with 22 points (7-12	20-point games 27 30-point games 1 Double-figure rebound games 2 5-assist games 43

2010-11 39 38 1226 31.4 202 468 .432 36 108 .333 145 198 .732 42 114 156 4.0 72 0 186 155 17 75 585 15.0 2011-12 25 25 705 28.2 143 273 .524 21 56 .375 106 128 .828 26 48 74 3.0 42 0 146 62 12 61 413 16.5 TOTAL 99 93 2959 29.9 514 1126 .456 92 264 .348 362 468 .774 116 257 373 3.8 194 0 444 314 52 226 1482 15.0 Diggins' Career Statistics (BIG EAST games) GP GS Min Avg FG FGA Pct FG FGA PF FO Ast TO Stl Pts Avg Year Pct FT FTA Pct Off Def Tot Avg Blk 2009-10 16 15 479 29.9 76 172 .442 17 49 .347 53 70 .757 21 38 59 3.7 41 0 50 39 7 36 222 13.9 .308 98 34 63 6 2010-11 <u>16 15 507 31.7 71 179</u> .397 12 39 75 .765 21 55 76 4.8 0 73 32 229 14.3 11 11 323 29.4 58 117 2011-12 .496 8 26 .308 50 60 .833 10 25 35 3.2 15 0 64 25 5 25 174 15.8

228

.781

52

118 170

.325 178

90

0

187 127

18

93 625 14.5

4.0

.438 37 114

(continued) rebounds at Cincinnati • posted 20 points and four assists during a home victory vs. Villanova • matched a season-high mark with 27 points (including career-high 5-7 3FG) and added five rebounds, five assists and four steals in a home blowout win over #7 Tennessee • hit 9 of 15 shots from the field to total 24 points and had six assists while matching a career-best three blocks at St. John's • game-high 18 points at #13/14 Rutgers including three three-pointers during a 22-6 first-half spurt • third double-double of the season came behind 11 points and 10 assists vs. #23 DePaul (her fourth double-digit assist game of the season, the most by a Fighting Irish player in one year since 2004-05) • 11 points and five assists at Syracuse.

Diggins' 2011-	Diggins' 2011-12 Game-by-Game Results																							
Opponent	Date	GS	Min	FG	FGA	Pct	3FG	FGA	Pct	FT	FTA	Pct	Off	Def	Tot	Avg	PF	FO	Α	то	Blk	Stl	Pts	Avg
AKRON	11/11/11	*	33	7	14	.500	1	3	.333	6	8	.750	2	0	2	2.0	2	0	8	5	2	2	21	21.0
INDIANA STATE	11/13/11	*	20	6	9	.667	1	1	1.000	1	1	1.000	1	0	1	1.5	1	0	7	0	0	6	14	17.5
HARTFORD	11/17/11	*	23	9	14	.643	0	2	.000	4	4	1.000	0	0	0	1.0	2	0	6	4	0	4	22	19.0
at Baylor	11/20/11	*	36	9	20	.450	1	3	.333	8	9	.889	3	1	4	1.8	4	0	3	7	0	1	27	21.0
vs USC	11/25/11	*	30	7	14	.500	1	3	.333	7	7	1.000	0	0	0	1.4	2	0	3	0	0	5	22	21.2
vs Duke	11/26/11	*	37	5	12	.417	1	3	.333	8	10	.800	2	6	8	2.5	3	0	3	4	0	1	19	20.8
PENN	12/02/11	*	22	3	8	.375	0	2	.000	2	3	.667	0	2	2	2.4	1	0	5	1	0	5	8	19.0
at Creighton	12/04/11	*	26	4	5	.800	0	1	.000	0	0	.000	0	0	0	2.1	2	0	8	3	2	2	8	17.6
MARQUETTE	12/07/11	*	25	6	11	.545	1	2	.500	4	4	1.000	2	1	3	2.2	0	0	7	3	0	6	17	17.6
at Purdue	12/10/11	*	31	4	8	.500	0	1	.000	1	2	.500	1	5	6	2.6	1	0	7	3	1	1	9	16.7
KENTUCKY	12/18/11	*	37	5	12	.417	1	1	1.000	5	8	.625	1	1	2	2.5	2	0	11	3	0	0	16	16.6
UCF	12/20/11	*	16	4	5	.800	0	0	.000	6	6	1.000	1	3	4	2.7	1	0	2	0	1	1	14	16.4
LONGWOOD	12/28/11	*	18	4	10	.400	1	2	.500	2	3	.667	4	1	5	2.8	1	0	10	1	1	3	11	16.0
at Mercer	12/30/11	*	16	8	8	1.000	1	1	1.000	4	4	1.000	0	0	0	2.6	2	0	4	1	0	1	21	16.4
at Seton Hall	01/04/12	*	21	3	6	.500	2	2	1.000	6	6	1.000	0	2	2	2.6	0	0	3	2	0	1	14	16.2
<u>CONNECTICUT</u>	01/07/12	*	42	7	19	.368	2	5	.400	6	8	.750	0	2	2	2.6	2	0	2	2	1	4	22	16.6
at Cincinnati	01/14/12	*	25	1	5	.200	0	0	.000	2	3	.667	2	5	7	2.8	1	0	11	2	0	4	4	16.2
PITTSBURGH	01/17/12	*	24	3	7	.429	0	2	.000	5	5	1.000	1	3	4	2.9	2	0	9	0	0	2	11	15.9
VILLANOVA	01/21/12	*	25	9	15	.600	0	1	.000	2	2	1.000	1	2	3	2.9	0	0	4	0	1	2	20	16.1
TENNESSEE	01/23/12	*	37	10	17	.588	5	7	.714	2	3	.667	1	4	5	3.0	3	0	5	5	0	4	27	16.6
at St. John's	01/28/12	*	38	9	15	.600	0	2	.000	6	8	.750	0	2	2	3.0	1	0	6	3	3	0	24	17.0
at Rutgers	01/31/12	*	32	6	11	.545	3	5	.600	3	4	.750	1	0	1	2.9	2	0	3	2	0	1	18	17.0
DEPAUL	02/05/12	*	24	4	7	.571	0	0	.000	3	4	.750	1	1	2	2.8	1	0	10	3	0	2	11	16.8
at Syracuse	02/07/12	*	32	3	9	.333	0	4	.000	5	6	.833	2	4	6	3.0	2	0	5	3	0	2	11	16.5
TOTAL		25	705	143	273	.524	21	56	.375	106	128	.828	26	48	74	3.0	42	0	146	62	12	61	413	16.5
1																								



Madison Cable

5

5-11 • Freshman • Guard Mt. Lebanon, Pa. • Mt. Lebanon Nickname: Maddie Major: First Year of Studies

As a Freshman (2011-12): Will miss the remainder of the season after suffering	ig a				reer H	lighs		
stress fracture in her left foot during the preseason.		Points.						
		Rebour	nds					
		Assists						
		Field G	oals					
		Field G	oal At	tempt	S			
		3-Point	Field	Goals				
		3-Point	Field	Goal	Att			
		Free Th	nrows.					
		Free Th	nrow A	ttemp	ts			
		Steals.						
		Blocke	d Shot	ts				
		Minute	s Playe	ed				
					Tidbit			
		20-poir	nt gam	nes				
		5-block	k game	es				
		5-steal	game	s			·····	
Cable's 2011-12 Game-by-Game Results								
Opponent Date GS Min FG FGA Pct 3FG FGA Pct FT FTA Pct Off Def Tot Av	vg Pl	FO	Α	то	Blk	Stl	Pts	Avg
		-	-	-	-	-	-	-
Cable's Career Statistics (all games)								
Year GP GS Min Avg FG FGA Pct FG FGA Pct FT FTA Pct Off Def Tot Av 2011-12	vg Pl	FO -	Ast -	<u>-</u>	Blk -	Stl	Pts -	Avg
		-	-	-	-	-	-	-
Cable's Career Statistics (BIG EAST games)								
Year GP GS Min Avg FG FGA Pct FG FGA Pct FT FTA Pct Off Def Tot Av	vg Pl	FO	Ast	то				Avg
<u>2011-12 </u>		-	-	-	-	-	-	-



Natalie Achonwa

NATALIE UH•CHAWN•WUH 6-3 • Sophomore • Forward Guelph, Ontario • St. Mary's Catholic Nickname: Ace Major: Undeclared

Career Highs

2011-12 Honors: BIG EAST Weekly Honor Roll (Feb. 6)

11

As a So in league	-		-		-								-	-		-	•		Points.						20 12/4/11)
recoveri	-					-	-						•						Rebour	nds					13
practice										-							-	r							1/21/10)
which yi																			\ o o i o t o						F
and sev							•							•					ASSISTS						5 1/12/10)
high 20 11 poin	-	•																							
collecte							-										-		ield G	oals					B (twice)
time in f					-								-	•							las	st vs. F	rittsd	urgh (1/17/12)
in a hon 13 point	ne w	in o	ver	Long	ywoo	• bc	conn	ecte	ed o	n nin	e of	f 10 fi	ree th	nrows	s whi	le to	taling	g F	ield G	oal At	•				e times) 12/4/11)
Connec	ticut	and	l pro	duce	ed fo	our po	oints,	, fou	ır ret	ooun	ds a	nd th	ree a	ssists	s in 2	0 mi	nute	s g	R-Point	Field	Goals	:			2
of action			•										-					а	, 1 0111	i iciu					2 1/17/12)
career-b										-	-				-										
• dropp																		-	3-Point	Field	Goal A				3 1/17/12)
in just 1				•			•						•									v5. r	TILSD	urgii (1/17/12)
record s #13/14		•											-						Free Th	rows.					9
perform	-			-										-			-	-				a	t Mer	cer (1)	2/30/11)
points a					au	- pc	55100	30	1301	ingi	i tyi		gintit		143 6		50 001		ree Th	row A	ttemp	ots		10) (twice)
p = e a																									2/30/11)
																			Stople						
																		ľ	oleais.						
																		E	Blocked	d Shot					3 (twice)
																					lċ	ist at t		mau (1/14/12)
																		ľ	Vinutes	s Play	ed				28
																						v	s. UC	LA (1	1/18/10)
																						Tidbit	s		
																					les				1
																									21
																			•	-					1 2
																		Ę	-assis	t gam	es				1
			.																						
Achonwa					· · ·		Det	F0	FC 4	Det		ГТА	Det	0 #	Def	T-4	A	DE	F0	Ant	то	DIL	64	Dto	A
Year 2010-11	<u> </u>	0		Avg 18.3			Pct .566	2	FGA 4	Pct .500	FT 44	 77	Pct .571	0ff 86	122	Tot 208	Avg 5.3	PF 73	2	<u>Ast</u> 44	64	Blk 17		Pts 270	Avg 6.9
2011-12	22	1	368	16.7	76	129	.589	2	8	.250	41	60	.683	41	63	104	4.7	41	0	28	35	19	12	195	8.9
TOTAL	61	1	1081	17.7	188	327	.575	4	12	.333	85	137	.620	127	185	312	5.1	114	2	72	99	36	44	465	7.6
Achonwa	's Cai	reer	Stati	stics	BIG	EAST	games	s)																	
Year		GS		Avg				FG	FGA	Pct	FT	FTA	Pct	Off	Def		Avg	PF	FO	Ast		Blk		Pts	Avg
<u>2010-11</u> 2011-12	<u>16</u> 11	<u>0</u> 1		<u>17.7</u> 17.4	41 39	<u>80</u> 65	.513 .600	1	<u>3</u> 5	<u>.333</u> .400	<u>23</u> 14	<u>42</u> 20	.548 .700	<u>30</u> 20	<u>49</u> 30	<u>79</u> 50	<u>4.9</u> 4.5	<u>26</u> 18	<u>0</u> 0	<u>15</u> 14	23 20	<u>5</u> 8	<u>6</u> 7	<u>106</u> 94	<u>6.6</u> 8.5
TOTAL	27	1		17.4			.600 .552	2	8 8	.400 .375	37	<u>62</u>	.700 .597	<u>50</u>	<u>79</u>	129	4.5 4.8	44	0	29	<u>43</u>	。 13		94 200	7.4

Achonwa's 20 ⁻	11-12 Gan	ne-k	oy-Ga	me	Resul	ts																		
Opponent	Date	GS	Min	FG	FGA	Pct	3FG	FGA	Pct	FT	FTA	Pct	Off	Def	Tot	Avg	PF	FO	Α	то	Blk	Stl	Pts	Avg
at Baylor	11/20/11		12	0	2	.000	0	1	.000	0	0	.000	1	3	4	4.0	2	0	0	1	0	0	0	0.0
vs USC	11/25/11		19	4	6	.667	0	0	.000	0	0	.000	0	1	1	2.5	3	0	1	4	0	0	8	4.0
vs Duke	11/26/11		21	0	3	.000	0	0	.000	0	1	.000	1	6	7	4.0	3	0	0	0	0	1	0	2.7
PENN	12/02/11		13	3	8	.375	0	1	.000	1	2	.500	2	5	7	4.8	1	0	0	1	0	0	7	3.8
at Creighton	12/04/11		18	8	11	.727	0	0	.000	4	5	.800	0	4	4	4.6	2	0	1	1	2	0	20	7.0
MARQUETTE	12/07/11		15	3	5	.600	0	1	.000	0	0	.000	1	0	1	4.0	2	0	1	3	1	1	6	6.8
at Purdue	12/10/11		21	3	8	.375	0	1	.000	5	6	.833	3	3	6	4.3	2	0	2	4	2	0	11	7.4
KENTUCKY	12/18/11		19	5	6	.833	0	0	.000	5	6	.833	4	1	5	4.4	3	0	2	1	2	0	15	8.4
UCF	12/20/11		18	5	9	.556	0	0	.000	2	6	.333	3	5	8	4.8	2	0	2	0	0	1	12	8.8
LONGWOOD	12/28/11		13	4	5	.800	0	0	.000	0	2	.000	3	2	5	4.8	0	0	1	1	2	2	8	8.7
at Mercer	12/30/11		12	2	2	1.000	0	0	.000	9	10	.900	3	1	4	4.7	1	0	2	1	3	0	13	9.1
at Seton Hall	01/04/12		13	3	6	.500	0	0	.000	1	1	1.000	2	2	4	4.7	2	0	1	1	1	0	7	8.9
<u>CONNECTICUT</u>	01/07/12	*	20	2	2	1.000	0	0	.000	0	0	.000	0	4	4	4.6	2	0	3	1	1	0	4	8.5
at Georgetown	01/10/12		18	2	4	.500	0	0	.000	3	4	.750	0	7	7	4.8	2	0	1	3	1	0	7	8.4
at Cincinnati	01/14/12		19	4	8	.500	0	1	.000	0	0	.000	1	0	1	4.5	1	0	1	2	3	2	8	8.4
PITTSBURGH	01/17/12		17	8	9	.889	2	3	.667	1	3	.333	4	3	7	4.7	3	0	3	1	0	1	19	9.1
VILLANOVA	01/21/12		10	0	2	.000	0	0	.000	1	2	.500	0	3	3	4.6	1	0	1	0	0	0	1	8.6
TENNESSEE	01/23/12		11	3	4	.750	0	0	.000	1	2	.500	1	2	3	4.5	4	0	3	1	0	1	7	8.5
at St. John's	01/28/12		18	2	5	.400	0	0	.000	0	0	.000	0	3	3	4.4	0	0	0	1	0	1	4	8.3
at Rutgers	01/31/12		24	6	8	.750	0	0	.000	3	4	.750	3	4	7	4.6	1	0	0	4	0	1	15	8.6
DEPAUL	02/05/12		14	6	8	.750	0	0	.000	4	4	1.000	2	3	5	4.6	1	0	2	2	1	0	16	9.0
at Syracuse	02/07/12		23	3	8	.375	0	0	.000	1	2	.500	7	1	8	4.7	3	0	1	2	0	1	7	8.9
TOTAL		1	368	76	129	.589	2	8	.250	41	60	.683	41	63	104	4.7	41	0	28	35	19	12	195	8.9



12 Fraderica Miller

FRUH•DARE•UH•KUH MILLER 5-10 • Senior • Guard Atlanta, Ga. • The Marist School Nickname: Fred Major: Marketing / Film, TV & Theater

As a Senior (2011-12): Had career-high seven steals in season opener vs. Akron • posted second career double-figure scoring game with 10 points (plus six rebounds and four steals) in Preseason WNIT quarterfinal win over Indiana State • sparked school record-tying 18-point second-half rally vs. #7/6 Duke by helping hold three starting Blue Devil guards (Shay Selby, Chloe Wells, Chelsea Gray) to a combined six points on 2-for-14 shooting with four turnovers in final 20 minutes • matched a career high with three assists vs. Marquette • scored 10 of Notre Dame's 40 bench points while chipping in five rebounds, three assists and five steals against Longwood • made first career start in homecoming game at Mercer with a career-high 11 rebounds in 27 minutes of action • two steals and two assists at Cincinnati • six rebounds and three steals vs. Villanova.

Points
Rebounds
Assists 3 (six times) last vs. Pittsburgh (1/17/12)
Field Goals5 vs. Arkansas-Pine Bluff (11/15/09)
Field Goal Attempts8 (twice) last vs. Longwood (12/28/11)
3-Point Field Goals
3-Point Field Goal Attempts
Free Throws4 (twice) last at Mercer (12/30/11)
Free Throw Attempts6 (twice) last at Mercer (12/30/11)
Steals
Blocked Shots1 (four times) last at Mercer (12/30/11)
Minutes Played27 at Mercer (12/30/11)
Tidbits Double-doubles - Double-figure scoring games 3 20-point games - Double-figure rebound games 2

5-steal games 6

Career Highs

Miller's C	areer	Stat	เรแตร	ialiu	anc	3/																			
Year	GP	GS		. 0	FG	FGA	Pct	FG	FGA	Pct	FT	FTA	Pct	Off	Def	Tot	Avg	PF	FO	Ast	то	Blk	Stl	Pts	Avg
2008-09	23	0	92	4.0	8	11	.727	0	0	.000	1	5	.200	6	7	13	0.6	25	0	8	5	0	15	17	0.7
2009-10	15	0	118	7.9	16	23	.696	0	0	.000	5	10	.500	16	14	30	2.0	13	0	9	17	2	16	37	2.5
2010-11	33	0	318	9.6	22	51	.431	0	0	.000	19	32	.594	27	42	69	2.1	47	0	25	25	2	48	63	1.9
2011-12	23	1	339	14.7	19	46	.413	0	0	.000	12	19	.632	29	41	70	3.0	56	2	31	34	2	43	50	2.2
TOTAL	94	1	867	9.2	65	131	.496	0	0	.000	37	66	.561	78	104	182	1.9	141	2	73	81	6	122	167	1.8
Miller's C	areer		istics	(BIG	EAS	ST gan	nes)												_						1.8 Ava
Miller's C Year		1 Stat GS 0	istics		EAS	ST gan			0 FGA 0	.000 Pct	37 FT 0	66 FTA 0	.561 Pct	78 0ff 2	104 Def 4	182 Tot 6	1.9 Avg 0.5	141 PF 10	2 FO 0	73 Ast	81 TO 2	6 Blk 0	122 Stl 7	167 Pts	Avg
	areer GP	GS	istics Min	(BIG Avg	EAS FG	T gan FGA	nes) Pct	FG	FGA	Pct		FTA	Pct	Off	Def	Tot	Avg	PF	FO	Ast				Pts	Avg 0.3
Miller's C Year 2008-09 2009-10	areer GP	GS 0	istics Min 43	6 <i>(BIG</i> Avg 3.3	EAS FG	T gan FGA	nes) Pct .667	FG 0	FGA 0	Pct .000	FT	FTA 0	Pct .000	Off 2	Def 4	Tot 6	Avg 0.5	PF 10	FO	Ast 5				Pts 4	Avg 0.3 2.0
Miller's C Year 2008-09	GP 13	GS 0 0	istics Min 43 5	6 (BIG Avg 3.3 5.0	EAS FG	5 <i>T gan</i> FGA 3	nes) Pct .667 .000	FG 0	FGA 0 0	Pct .000 .000	FT 0 2	FTA 0 2	Pct .000 1.000	Off 2 0	Def 4	Tot 6 0	Avg 0.5 0.0	PF 10 0	FO 0 0	Ast 5 0	TO 2 0		Stl 7 2	Pts 4 2	1.8 Avg 0.3 2.0 1.3 0.9

Miller's 2011-1	2 Game-l	oy-G	ame	Res	ults																			
Opponent	Date	GS	Min	FG	FGA	Pct	3FG	FGA	Pct	FT	FTA	Pct	Off	Def	Tot	Avg	PF	FO	Α	то	Blk	Stl	Pts	Avg
AKRON	11/11/11		16	2	3	.667	0	0	.000	0	0	.000	0	1	1	1.0	4	0	2	3	0	7	4	4.0
INDIANA STATE	11/13/11		20	4	5	.800	0	0	.000	2	4	.500	3	3	6	3.5	3	0	3	0	0	4	10	7.0
HARTFORD	11/17/11		19	0	0	.000	0	0	.000	1	2	.500	0	3	3	3.3	4	0	2	2	0	3	1	5.0
at Baylor	11/20/11		16	0	1	.000	0	0	.000	1	2	.500	1	5	6	4.0	5	1	0	1	0	1	1	4.0
vs USC	11/25/11		6	1	2	.500	0	0	.000	0	0	.000	0	0	0	3.2	2	0	1	0	0	1	2	3.6
<u>vs Duke</u>	11/26/11		12	0	0	.000	0	0	.000	0	0	.000	1	1	2	3.0	2	0	0	1	0	0	0	3.0
PENN	12/02/11		11	0	1	.000	0	0	.000	0	0	.000	1	1	2	2.9	1	0	0	1	0	0	0	2.6
MARQUETTE	12/07/11		17	1	2	.500	0	0	.000	0	0	.000	1	1	2	2.8	2	0	3	2	0	1	2	2.5
at Purdue	12/10/11		12	1	3	.333	0	0	.000	1	1	1.000	2	0	2	2.7	5	1	2	1	0	3	3	2.6
KENTUCKY	12/18/11		8	0	1	.000	0	0	.000	0	0	.000	1	1	2	2.6	2	0	0	0	0	1	0	2.3
UCF	12/20/11		16	1	3	.333	0	0	.000	0	0	.000	3	1	4	2.7	2	0	1	3	1	0	2	2.3
LONGWOOD	12/28/11		20	4	8	.500	0	0	.000	2	2	1.000	4	1	5	2.9	3	0	3	1	0	5	10	2.9
at Mercer	12/30/11	*	27	2	4	.500	0	0	.000	4	6	.667	3	8	11	3.5	3	0	2	3	1	3	8	3.3
at Seton Hall	01/04/12		21	0	0	.000	0	0	.000	0	0	.000	2	1	3	3.5	4	0	2	4	0	2	0	3.1
at Georgetown	01/10/12		12	1	1	1.000	0	0	.000	0	0	.000	0	0	0	3.3	1	0	0	1	0	0	2	3.0
at Cincinnati	01/14/12		17	0	1	.000	0	0	.000	0	0	.000	0	1	1	3.1	2	0	2	0	0	2	0	2.8
<u>PITTSBURGH</u>	01/17/12		16	1	3	.333	0	0	.000	1	1	1.000	3	3	6	3.3	1	0	3	2	0	2	3	2.8
VILLANOVA	01/21/12		21	0	2	.000	0	0	.000	0	0	.000	1	5	6	3.4	3	0	1	3	0	3	0	2.7
TENNESSEE	01/23/12		9	0	0	.000	0	0	.000	0	0	.000	0	2	2	3.4	3	0	1	0	0	1	0	2.5
<u>at St. John's</u>	01/28/12		10	0	2	.000	0	0	.000	0	0	.000	0	1	1	3.3	2	0	0	2	0	3	0	2.4
at Rutgers	01/31/12		13	0	3	.000	0	0	.000	0	1	.000	2	0	2	3.2	1	0	2	0	0	1	0	2.3
DEPAUL	02/05/12		18	1	1	1.000	0	0	.000	0	0	.000	1	2	3	3.2	1	0	1	4	0	0	2	2.3
at Syracuse	02/07/12		2	0	0	.000	0	0	.000	0	0	.000	0	0	0	3.0	0	0	0	0	0	0	0	2.2
TOTAL		1	339	19	46	.413	0	0	.000	12	19	.632	29	41	70	3.0	56	2	31	34	2	43	50	2.2



1 Devereaux Peters

DEV•ER•OH PETERS 6-2• 5th-Year Sr. • Forward Chicago, III. • Fenwick Nickname: Dev Major: Graduate Studies

2011-12 Honors: USBWA Player of the Year Midseason List • AP Preseason All-American (honorable mention) • Candidate for State Farm Wade Trophy, Wooden Award and Naismith Trophy • Preseason All-BIG EAST Team • BIG EAST Player of the Week (Jan. 23) • BIG EAST Weekly Honor Roll (Jan. 30)

As a Fifth-Year Senior (2011-12): Ranks fourth in BIG EAST in field goal percentage (.581), rebounding (8.6 rpg.) and blocked shots (1.4 bpg) • 25th in scoring (12.3 ppg.) and 14th in steals (2.1 spg) • scored in double figures in season's first two games with Akron (10) and Indiana State (14) • grabbed six of eight rebounds on the offensive glass against Hartford • dodged foul trouble to collect eight points and seven rebounds vs. USC • hit six of nine shots and made each of her four free throws for 16 points in a home win over Penn • nearly notched a double-double at Creighton with 10 points and nine rebounds, reversing those numbers one game later vs. Marguette with nine points and 10 rebounds • chalked up first double-double of the season (and 12th of her career) with 16 points and a game-high 11 rebounds at #12 Purdue second consecutive double-double came in a home win against #8/7 Kentucky after collecting 13 points, 13 rebounds and season-high three blocks • piled up 11 points, seven rebounds and two steals vs. UCF • joined Notre Dame's 1,000-point club while nabbing a third double-double in four outings after posting 19 points and 10 rebounds vs. Longwood • eight points and 10 rebounds with three steals at Seton Hall • outsanding all-around performance in a home win against #2 Connecticut with nine points, seven rebounds, five assists and two steals • posted 10 points and eight rebounds in a road win at #18/17 Georgetown • went 8-for-12 from the field at Cincinnati for 17 points to go along with six rebounds, two assists, two blocks and two steals • set the pace in dominating win over Pittsburgh with season-high 20 points (9-13 FG) in just 18 minutes • posted 19 points against Villanova, including 17 in the first half when she single-handedly outscored the Wildcats, 17-16 to earn BIG EAST Player of the Week (Jan. 23) honors • logged fourth double-double of the season behind 16 points, 16 rebounds and career-best six assists vs. #7/9 Tennessee (first Notre Dame player since January 2009 with at least 15 points and 15 rebounds in a game) • second consecutive double-double came in the form of an 18-point, 15-rebound outing at St. John's to become the first Irish player to post consecutive 15-point/15-rebound games since Letitia Bowen did so in 1992 • added season-high five blocks and four steals against the Red Storm • dominated #13/14 (continued)

Career Highs Points 23 vs. New Hampshire (11/12/10) Rebounds..... 17 at Rutgers (1/31/12) Assists......6 (twice) last vs. Tennessee (1/23/12) Field Goals 11 vs. New Hampshire (11/12/10) Field Goal Attempts 17 at Purdue (12/10/11) Three-Point Field Goals-Three-Point Field Goal Attempts 1 at Syracuse (1/30/10) Free Throws 8 at Richmond (1/2/08) Free Throw Attempts 10 (twice) last vs. Syracuse (2/1/11) Steals 7 vs. Villanova (1/16/08) Blocked Shots..... 6 (twice) last vs. Louisville (3/6/11) at DePaul (2/28/11) Tidbits Double-doubles 18 Double-figure scoring games...... 62 20-point games..... 6 Double-figure rebound games 22 5-block games 5 5-steal games 3

Peters' Career Statistics (all games)

Year	GP	GS	Min	Avg	FG	FGA	Pct	FG	FGA	Pct	FT	FTA	Pct	Off	Def	Tot	Avg	PF	FO	Ast	то	Blk	Stl	Pts	Avg
<u>2007-08</u>	23	2	468	20.3	82	157	.522	0	0	.000	42	56	.750	57	72	129	5.6	78	5	23	40	45	39	206	9.0
<u>2008-09</u>	3	1	61	20.3	11	16	.688	0	0	.000	0	3	.000	3	10	13	4.3	6	0	5	4	6	5	22	7.3
<u>2009-10</u>	25	0	455	18.2	67	139	.482	0	1	.000	33	60	.550	48	91	139	5.6	69	0	27	30	30	34	167	6.7
<u>2010-11</u>	39	39	953	24.4	195	329	.593	0	0	.000	75	103	.728	128	165	293	7.5	96	3	63	71	68	66	465	11.9
2011-12	25	25	552	22.1	129	222	.581	0	0	.000	50	74	.676	82	134	216	8.6	60	2	51	51	36	52	308	12.3
TOTAL	115	67	2489	21.6	484	863	.561	0	1	.000	200	296	.676	318	472	790	6.9	309	10	169	196	185	196	1168	10.2
<u>Peters' C</u> Year	areer GP	Stat GS	tistics Min	s (BIG Avg		0	nes) Pct	FG	FGA	Pct	FT	FTA	Pct	Off	Def	Tot	Avg	PF	FO	Ast	то	Blk	Stl	Pts	Avg
				-				FG 0	FGA 0	Pct .000	FT 22	FTA 29	Pct .759	Off 18	Def 34	Tot 52	Avg 5.8	PF 37	FO 4	Ast 8	TO 15	Bik 13	Stl 16		Avg 9.1
Year	GP		Min	Åvg	FG	FGA	Pct							-		-				-					
Year 2007-08	GP 9	GS 2	Min 161	Avg 17.9	FG 30	FGA 58	Pct .517			.000	22	29	.759	18	34	52	5.8	37	4	8	15	13	16	82	9.1
Year 2007-08 2009-10	GP 9 16	GS 2 0	Min 161 297 425	Avg 17.9 18.6	FG 30 42	FGA 58 84	Pct .517 .500	0		.000 .000	22 25	29 39	.759 .641	18 30	34 62	52 92	5.8 5.8	37 45	4 0	8 12	15 20	13 18	16 19	82 109	9.1 6.8

Rutgers with career-best 17 rebounds along with 15 points • the effort against the Scarlet Knights made her the first Fighting Irish player to record three consecutive double-doubles since Jacqueline Batteast did so during the 2004 NCAA Tournament • the third straight 15-rebound game was a feat that no Notre Dame player has accomplished since Feb. 16-24, 1979, when Jane Politiski did so during the program's AIAW Division III era • good for 11 points, three blocks and two steals with seven rebounds vs. #23 DePaul • notched fourth double-double and fourth 15-rebound game in five outings with a season-high 21 points and 16 boards (plus four blocks) at Syracuse.

Peters' 2011-12 Game-by-Game Results

Opponent	Date	GS	Min	FG	FGA	Pct	3FG	FGA	Pct	FT	FTA	Pct	Off	Def	Tot	Ava	PF	FO	Α	то	Blk	Stl	Pts	Avg
AKRON	11/11/11	*	28	5	9	.556	0	0	.000	0	2	.000	3	5	8	8.0	3	0	4	7	1	4	10	10.0
INDIANA STATE	11/13/11	*	16	6	9	.667	0	0	.000	2	2	1.000	1	3	4	6.0	2	0	3	0	0	6	14	12.0
HARTFORD	11/17/11	*	18	1	6	.167	0	0	.000	5	8	.625	6	2	8	6.7	2	0	2	2	1	3	7	10.3
at Baylor	11/20/11	*	26	3	10	.300	0	0	.000	0	0	.000	3	5	8	7.0	4	0	2	3	2	1	6	9.3
vs USC	11/25/11	*	13	4	5	.800	0	0	.000	0	0	.000	2	5	7	7.0	3	0	0	2	0	0	8	9.0
vs Duke	11/26/11	*	11	1	2	.500	0	0	.000	2	2	1.000	1	1	2	6.2	5	1	0	1	1	0	4	8.2
PENN	12/02/11	*	18	6	9	.667	0	0	.000	4	4	1.000	3	3	6	6.1	0	0	2	1	0	0	16	9.3
at Creighton	12/04/11	*	22	5	7	.714	0	0	.000	0	0	.000	4	5	9	6.5	1	0	2	0	1	4	10	9.4
MARQUETTE	12/07/11	*	23	4	8	.500	0	0	.000	1	2	.500	2	8	10	6.9	1	0	1	4	1	2	9	9.3
at Purdue	12/10/11	*	27	8	17	.471	0	0	.000	0	0	.000	3	8	11	7.3	3	0	0	2	0	3	16	10.0
KENTUCKY	12/18/11	*	27	5	8	.625	0	0	.000	3	8	.375	5	8	13	7.8	5	1	2	0	3	0	13	10.3
UCF	12/20/11	*	14	5	11	.455	0	0	.000	1	4	.250	4	3	7	7.8	2	0	1	3	1	2	11	10.3
LONGWOOD	12/28/11	*	18	9	13	.692	0	0	.000	1	2	.500	4	6	10	7.9	1	0	2	1	2	4	19	11.0
at Mercer	12/30/11	*	10	2	2	1.000	0	0	.000	2	2	1.000	0	2	2	7.5	3	0	2	2	0	3	6	10.6
at Seton Hall	01/04/12	*	24	2	3	.667	0	0	.000	4	4	1.000	1	9	10	7.7	1	0	1	1	0	3	8	10.5
CONNECTICUT	01/07/12	*	30	3	7	.429	0	0	.000	3	5	.600	4	3	7	7.6	4	0	5	4	0	2	9	10.4
at Georgetown	01/10/12	*	24	3	4	.750	0	0	.000	4	4	1.000	2	6	8	7.6	4	0	1	2	2	0	10	10.4
at Cincinnati	01/14/12	*	23	8	12	.667	0	0	.000	1	3	.333	3	3	6	7.6	3	0	2	2	2	2	17	10.7
PITTSBURGH	01/17/12	*	18	9	13	.692	0	0	.000	2	2	1.000	1	2	3	7.3	0	0	1	1	1	1	20	11.2
VILLANOVA	01/21/12	*	22	7	12	.583	0	0	.000	5	8	.625	4	2	6	7.3	1	0	2	0	1	2	19	11.6
TENNESSEE	01/23/12	*	34	8	13	.615	0	0	.000	0	0	.000	5	11	16	7.7	1	0	6	2	3	2	16	11.8
at St. John's	01/28/12	*	34	8	12	.667	0	0	.000	2	2	1.000	4	11	15	8.0	4	0	2	5	5	4	18	12.1
at Rutgers	01/31/12	*	26	4	9	.444	0	0	.000	2	2	1.000	7	10	17	8.4	1	0	4	1	2	0	10	12.0
DEPAUL	02/05/12	*	20	5	8	.625	0	0	.000	1	1	1.000	3	4	7	8.3	2	0	2	0	3	2	11	12.0
at Syracuse	02/07/12	*	26	8	13	.615	0	0	.000	5	7	.714	7	9	16	8.6	4	0	2	5	4	2	21	12.3
TOTAL		25	552	129	222	.581	0	0	.000	50	74	.676	82	134	216	8.6	60	2	51	51	36	52	308	12.3



Turner's Career Statistics (all games)



5-8 • Junior • Guard Joilet, III. • Marian Catholic Nickname: K.T. Major: Psychology

Career Highs

As a Junior (2011-12): Logged over 20 minutes of action in five of first seven contests of the campaign • totaled six points and four assists in 20 minutes against Hartford • grabbed a career-high five rebounds against Penn • dished out season-high five assists at Creighton • opened the BIG EAST portion of the schedule vs. Marquette with season-high eight points and three assists • scored 13 points (career-best-tying 3 3FG) with game-high four assists and three steals vs. UCF • eight points and four steals vs. Longwood • had a career day at Mercer with 17 points while connecting on a trio of three-pointers • returned to double figures against Pittsburgh with 14 points on one of best shooting days of her career (6-8 FG, 2-4 3FG) • played 18 minutes and made two three-pointers for six points vs. #23 DePaul.

rd ve	Points.						17 2/30/11)
tte ng our	Rebour	nds					5 12/2/11)
on its	Assists						6 2/30/10)
nd	Field G	oals					6 1/17/12)
	Field G	oal Att					13 2/28/11)
	3-Point	Field	Goals			•	e times) 2/30/11)
	3-Point	Field					9 2/28/11)
	Free Th	irows.					6 2/30/11)
	Free Th	Irow A	ttemp				7 2/30/11)
	Steals.			last v	s. IUF	PUI (1	5 (twice) 1/26/10)
	Blocked	d Shot					1 (twice) 12/4/11)
	Minutes	s Playe	ed				28 1/26/10)
				Tidbit	s		
	Double	-doub					
		•		00			5
		•					 5
		•					2
PF	FO	Ast	то	Bik	Stl	Pte	Avg
8	0	18	12	0	7	39	1.9
13	0	65	50	1	31	105	27

Year	GP	GS	Min Avg	FG	FGA	Pct	FG	FGA	Pct	FT	FTA	Pct	Off	Def	Tot	Avg	PF	FO	Ast	то	Blk	Stl	Pts	Avg
2009-10	21	0	128 6.1	15	36	.417	3	16	.188	6	10	.600	1	14	15	0.7	8	0	18	12	0	7	39	1.9
2010-11	39	0	617 15.8	31	103	.301	19	59	.322	24	29	.828	4	39	43	1.1	43	0	65	50	1	31	105	2.7
2011-12	25	0	379 15.2	35	111	.315	19	67	.284	10	11	.909	8	27	35	1.4	38	0	29	15	1	20	99	4.0
	05	^	4404 40 0	04	050	204	44	140	000	40	50	.800	13	80	93	1.1	89	0	112	77	2	58	243	2.9
<u>TOTAL</u> Turner's C	85 areer	0 rSta	<u>1124 13.2</u>	-	250 ST da	.324 mes)	41	142	.289	40		.000	10					•			-			
Turner's C	areer	Sta	tistics (Bl	G EA	ST ga	mes)							-			_								
<u>Turner's C</u> Year		r Sta GS	tistics <i>(Bl</i> Min Avg	G EA FG	<u>ST ga</u> FGA	mes) Pct		FGA	Pct	FT	FTA	Pct	Off	Def	Tot	Avg	PF	FO	Ast	то	Blk	Stl		Avg
Turner's C	areer	Sta	tistics (Bl	G EA	ST ga	mes)							-			_								
Turner's C Year 2009-10	areer	r Sta GS	tistics <i>(Bl</i> Min Avg	G EA FG	<u>ST ga</u> FGA	mes) Pct			Pct		FTA	Pct	Off	Def	Tot	Avg								Avg
<u>Turner's C</u> Year	Career GP	r Sta GS 0	tistics (Bl Min Avg 31 2.8	G EA FG 3 14	<u>ST ga</u> FGA 10	mes) Pct .300	FG 0	FGA 4	Pct .000	FT	FTA 2	Pct .500	Off 0	Def 5	Tot 5	Avg 0.5	PF 2	FO 0	Ast 4	TO 2			Pts 7	Avg 0.6

Turner's 2011-	12 Game	-by-	Game	Res	sults																			
Opponent	Date	GS	Min	FG	FGA	Pct	3FG	FGA	Pct	FT	FTA	Pct	Off	Def	Tot	Avg	PF	FO	Α	то	Blk	Stl	Pts	Avg
AKRON	11/11/11		20	1	5	.200	0	2	.000	0	0	.000	1	0	1	1.0	1	0	2	0	0	1	2	2.0
INDIANA STATE	11/13/11		21	1	4	.250	1	3	.333	2	2	1.000	0	0	0	0.5	0	0	2	0	0	1	5	3.5
HARTFORD	11/17/11		22	2	6	.333	2	4	.500	0	0	.000	1	2	3	1.3	3	0	4	0	0	0	6	4.3
at Baylor	11/20/11		3	0	1	.000	0	1	.000	0	0	.000	0	0	0	1.0	1	0	0	0	0	0	0	3.3
vs USC	11/25/11		20	2	5	.400	1	4	.250	0	0	.000	0	0	0	0.8	2	0	0	1	0	0	5	3.6
vs Duke	11/26/11		4	0	0	.000	0	0	.000	0	0	.000	1	0	1	0.8	0	0	0	1	0	0	0	3.0
PENN	12/02/11		25	0	6	.000	0	3	.000	0	0	.000	0	5	5	1.4	2	0	1	0	0	1	0	2.6
at Creighton	12/04/11		18	0	3	.000	0	2	.000	0	0	.000	0	0	0	1.3	2	0	5	1	1	2	0	2.3
MARQUETTE	12/07/11		22	3	8	.375	2	4	.500	0	0	.000	0	2	2	1.3	2	0	3	1	0	2	8	2.9
at Purdue	12/10/11		11	1	2	.500	0	1	.000	0	0	.000	0	3	3	1.5	2	0	0	2	0	2	2	2.8
KENTUCKY	12/18/11		7	1	2	.500	0	1	.000	0	0	.000	0	0	0	1.4	1	0	1	1	0	2	2	2.7
UCF	12/20/11		27	5	12	.417	3	8	.375	0	0	.000	0	2	2	1.4	1	0	4	1	0	3	13	3.6
LONGWOOD	12/28/11		25	3	13	.231	2	9	.222	0	0	.000	0	3	3	1.5	2	0	1	1	0	4	8	3.9
at Mercer	12/30/11		23	4	6	.667	3	4	.750	6	7	.857	0	3	3	1.6	3	0	1	2	0	0	17	4.9
at Seton Hall	01/04/12		22	1	5	.200	1	3	.333	0	0	.000	1	3	4	1.8	3	0	1	1	0	0	3	4.7
CONNECTICUT	01/07/12		8	0	2	.000	0	1	.000	0	0	.000	0	0	0	1.7	0	0	0	1	0	0	0	4.4
at Georgetown	01/10/12		4	0	0	.000	0	0	.000	0	0	.000	0	0	0	1.6	2	0	1	0	0	0	0	4.2
at Cincinnati	01/14/12		13	1	6	.167	0	2	.000	2	2	1.000	0	0	0	1.5	4	0	0	0	0	0	4	4.2
PITTSBURGH	01/17/12		20	6	8	.750	2	4	.500	0	0	.000	0	2	2	1.5	2	0	3	1	0	1	14	4.7
VILLANOVA	01/21/12		19	1	4	.250	0	2	.000	0	0	.000	0	1	1	1.5	3	0	0	0	0	0	2	4.6
TENNESSEE	01/23/12		3	0	0	.000	0	0	.000	0	0	.000	0	0	0	1.4	0	0	0	0	0	0	0	4.3
at St. John's	01/28/12		2	0	0	.000	0	0	.000	0	0	.000	0	0	0	1.4	1	0	0	0	0	0	0	4.1
at Rutgers	01/31/12		15	0	6	.000	0	3	.000	0	0	.000	3	0	3	1.4	1	0	0	1	0	0	0	4.0
DEPAUL	02/05/12		18	2	3	.667	2	3	.667	0	0	.000	1	0	1	1.4	0	0	0	0	0	0	6	4.0
at Syracuse	02/07/12		7	1	4	.250	0	3	.000	0	0	.000	0	1	1	1.4	0	0	0	0	0	1	2	4.0
TOTAL		0	379	35	111	.315	19	67	.284	10	11	.909	8	27	35	1.4	38	0	29	15	1	20	99	4.0



21

Natalie Novosel

NATALIE KNOW•VUH•SELL 5-11 • Senior • Guard Lexington, Ky. • Lexington Catholic Nickname: Nasty Major: Anthropology

 2011-12 Honors: USBWA Player of the Year Midseason List • Wooden Award Midseason Top 20 List • Lowe's Senior CLASS Award Finalist • Candidate for State Farm Wade Trophy and Naismith Trophy Preseason All-BIG EAST • Junkanoo Jam (Freeport Division) MVP • Preseason WNIT All-Tournament Team • BIG EAST Player of the Week (Dec. 19) • BIG EAST Weekly Honor Roll (Jan. 16) As a Senior (2011-12): Leading the BIG EAST in three-point field goal percentage (.448) • ninth in BIG EAST in scoring at 14.9 points per game and fifth in free throw percentage (.821) • scored in double figures in 22 games this season (27-game streak 	Career Highs Points
dating back to last year was second-longest in school history before ending Jan. 23 vs. #7/9 Tennessee) • tallied 1,000th career point on a free throw in second half of win over Indiana State • scored 20 points against Hartford on near-perfect shooting (6-7 FG, 2-2 3FG, 6-6 FT) • had career-high 28-point outburst (11-15 FT) with five rebounds at #1 Baylor in Preseason WNIT final • good for 17 points (11-14 FT) against	last vs. DePaul (2/6/12) Field Goal Attempts
USC • added 15 points vs. #7/6 Duke in the Junkanoo Jam title game, while also banking in the game-winner from the foul line at the buzzer • totaled 14 points against Penn • had 17 points (6-8 FG, 5-5 FT) at Creighton • chalked up 11 points in 11 minutes vs. Marquette • posted 17 points with five rebounds at #12 Purdue • scored team-high 23 points (7-13 FG, 8-8 FT) against #8/7 Kentucky • 12 points and three	3-Point Field Goal Attempts
assist came in a home rout of UCF • matched a career-high with three buckets made from long range vs. Longwood • 13 points and five rebounds at Mercer, followed by a 13-point output at Seton Hall • totaled 20 points, three assists, three steals and sank 10 of 11 free throw attempts - including all six in overtime - during a home win over #2 Connecticut • filled the box score against #18/17 Georgetown with 21 points, seven rebounds, five assists, two steals and matched a career-best with two blocks • made	Free Throw Attempts 15 at Baylor (11/20/11) Steals 7 vs. New Hampshire (11/12/10)
7-11 FG at Cincinnati (including first six of the game, along with 2-2 3FG and 5-5 FT) for game-high 21 points • hit 6-of-6 free throws and scored 10 points vs. Villanova • scored 15 points at St. John's • fired in a trio of three-pointers while going 8-for-12 from the field vs. #23 DePaul, finishing with a team-high 21 points while adding five assists.	Blocked Shots2 (five times) last at Georgetown (1/10/12) Minutes Played41 vs. Connecticut (1/7/12) Tidbits
	Double-doubles - Double-figure scoring games

Novosel's Career Statistics (all games)

Year	GP	GS	Min	Avg	FG	FGA	Pct	FG	FGA	Pct	FT	FTA	Pct	Off	Def	Tot	Avg	PF	FO	Ast	то	Blk	Stl	Pts	Avg
2008-09	31	0	638	20.6	74	150	.493	1	10	.100	65	90	.722	44	45	89	2.9	57	0	47	60	3	45	214	6.9
2009-10	35	4	527	15.1	59	138	.428	7	20	.350	51	67	.761	26	51	77	2.2	48	0	61	60	7	47	176	5.0
2010-11	39	39	1102	28.3	187	414	.452	31	75	.413	183	232	.789	47	110	157	4.0	64	1	75	102	11	75	588	15.1
2011-12	25	25	621	24.8	125	271	.461	26	58	.448	96	117	.821	30	62	92	3.7	39	1	57	54	10	31	372	14.9
TOTAL	130	68	2888	22.2	445	973	.457	65	163	.399	395	506	.781	147	268	415	3.2	208	2	240	276	31	198	1350	10.4
	100	00	2000																						
<u>Novosel's</u> Year	Care		tatist		BIG E		<u>ames)</u> Pct	FG	FGA	Pct	FT	FTA	Pct	Off	Def	Tot	Avg	PF	FO	Ast	то	Blk	Stl	Pts	Avg
Novosel's	Care	er S	tatist	ics (E	BIG E		/	FG	FGA	Pct .000	FT 34	FTA 48	Pct .708	Off 22	Def 22	Tot 44	Avg 2.8	PF 34	FO 0	Ast 28	TO 30	Blk 2	Stl 29	Pts 118	Avg 7.4
Novosel's Year	Care GP	er S GS	tatist Min	ics (E Avg	BIG E F G	FGA	Pct		FGA 1 5	-			-	-	-	-			-	-			-	-	
Novosel's Year 2008-09	Care GP 16	er S GS 0	tatist Min 341	ics (E Avg 21.3	BIG E FG 42	FGA 85	Pct .494	0	1	.000	34	48	.708	22	22	44	2.8	34	0	28	30	2	29	118	7.4
Novosel's Year 2008-09 2009-10	Care GP 16 16	er S GS 0	tatist Min 341 233	ics (E Avg 21.3 14.6	BIG E FG 42 28	FGA 85 61	Pct .494 .459	0 2	1 5	.000 .400	34 16	48 21	.708 .762	22 10	22 18	44 28	2.8 1.8	34 16	0	28 23	30 23	2	29 13	118 74	7.4 4.6

Oppopopt	Date	GS	Min	FG	FGA	Pct	3FG	FGA	Pct	FT	FTA	Pct	Off	Def	Tot	Ava	PF	FO	Α	то	Blk	Stl	Pts	Avg
Opponent AKBON	<u>Date</u> 11/11/11	*	25	<u>-ru</u> 5	14	.357	<u>3ru</u> 0	3	.000	<u></u> 3	6	.500	1	2	3	Avg 3.0	2	0	 1	4	0	<u>3u</u> 2	13	13.0
INDIANA STATE	11/13/11	*	23	3	10	.300	- 0	3	.333	3	4	.750	0	2	2	2.5		0	6	4	0	<u> </u>	10	11.5
HARTFORD	11/17/11	*	21	6	7	.857	2	2	1.000	6	6	1.000	0	2	2	2.3	1	0	0	3	2	1	20	14.3
at Baylor	11/20/11	*	35	8	18	.444	1	5	.200	11	15	.733	4	1	5	3.0	5	1	1	3	0	1	28	17.8
vs USC	11/25/11	*	23	3	10	.300	0	2	.000	11	14	.786	1	2	3	3.0	3	0	1	1	0	3	17	17.6
vs Duke	11/26/11	*	32	6	20	.300	1	3	.333	2	5	.400	1	3	4	3.2	1	0	0	1	0	2	15	17.2
PENN	12/02/11	*	23	5	9	.556	1	3	.333	3	4	.750	0	0	0	2.7	1	0	2	1	0	3	14	16.7
at Creighton	12/04/11	*	23	6	8	.750	0	1	.000	5	5	1.000	1	3	4	2.9	2	0	1	1	0	1	17	16.8
MARQUETTE	12/04/11	*	11	5	9	.556	0	1	.000	1	1	1.000	0	3	3	2.9	3	0	3	2	0		11	16.1
at Purdue	12/10/11	*	26	6	10	.600	1	1	1.000	4	5	.800	2	3	5	3.1	0	0	3	3	0	0	17	16.2
KENTUCKY	12/18/11	*	30	7	13	.538	1	2	.500	8	8	1.000	5	2	7	3.5	4	0	1	8	2	1	23	16.8
UCF	12/20/11	*	17	4	7	.571	2	2	1.000	2	2	1.000	0	2	2	3.3	1	0	3	1	1	1	12	16.4
LONGWOOD	12/28/11	*	20	4	7	.571	3	5	.600	0	0	.000	1	2	3	3.3	0	0	2	1	0	2	11	16.0
at Mercer	12/30/11	*	19	6	10	.600	0	0	.000	1	1	1.000	1	4	5	3.4	0	0	1	1	0	1	13	15.8
at Seton Hall	01/04/12	*	17	6	10	.600	1	1	1.000	0	0	.000	2	1	3	3.4	0	Ő	2	1	0	0	13	15.6
CONNECTICUT	01/07/12	*	41	5	20	.250	0	1	.000	10	11	.909	2	3	5	3.5	1	0	3	5	0	3	20	15.9
at Georgetown	01/10/12	*	36	6	8	.750	2	4	.500	7	8	.875	1	6	7	3.7	4	0	5	3	2	2	21	16.2
at Cincinnati	01/14/12	*	26	7	11	.636	2	2	1.000	5	5	1.000	2	2	4	3.7	1	0	1	0	0	0	21	16.4
PITTSBURGH	01/17/12	*	18	4	8	.500	2	4	.500	3	4	.750	1	3	4	3.7	1	0	4	1	0	0	13	16.3
VILLANOVA	01/21/12	*	27	2	6	.333	0	1	.000	6	6	1.000	0	3	3	3.7	0	0	2	1	0	0	10	16.0
TENNESSEE	01/23/12	*	23	2	8	.250	0	2	.000	0	1	.000	0	1	1	3.6	3	0	3	2	0	1	4	15.4
at St. John's	01/28/12	*	34	6	17	.353	1	2	.500	2	2	1.000	1	4	5	3.6	3	0	2	3	1	0	15	15.4
at Rutgers	01/31/12	*	15	2	7	.286	1	1	1.000	1	2	.500	1	2	3	3.6	2	0	2	2	0	2	6	15.0
DEPAUL	02/05/12	*	27	8	12	.667	3	4	.750	2	2	1.000	2	3	5	3.7	0	0	5	2	1	2	21	15.2
at Syracuse	02/07/12	*	30	3	12	.250	1	3	.333	0	0	.000	1	3	4	3.7	1	0	3	3	1	2	7	14.9
TOTAL		25	621	125	271	.461	26	58	.448	96	117	.821	30	62	92	3.7	39	1	57	54	10	31	372	14.9



Brittany Mallory

5-10 • 5th-Year Sr. • Guard Baltimore, Md. • McDonogh School Nicknames: Britt, Chip, Mom Major: Graduate Studies

Caroor Highs

As a Fifth-Year Senior (2011-12): Tied for fourth in BIG EAST in steals (2.4 spg.) and ranks 14th in three-point field goal percentage (.338) • had five steals in opener vs. Akron • tied Purcell Pavilion record by going 4-for-4 from the three-point line (12 points) against Hartford • scored six points while adding four rebounds and three steals in Junkanoo Jam final vs. #7/6 Duke • matched her career high with six steals at Creighton • perfect from the field in BIG EAST opener against Marquette (including 3-for-3 from three-point land) for 11 points • recorded four steals at #12/14 Purdue handed out three assists while scoring seven points against UCF
 also had four steals against Longwood • 11 points, four steals and three assists at Mercer • posted nine points against #2 Connecticut with three rebounds and a pair of steals in a career-high 40 minutes played • locked down #18/17 Georgetown's Sugar Rodgers with a defensive effort that held the BIG EAST's leading scorer to 13 points on 3-for-18 shooting • chalked up 11 points (4-5 FG, 2-3 3FG) and four assists in victory over Pittsburgh • career-high two blocks vs. #7/9 Tennessee • posted nine points (seven in the opening six minutes) and four assists with a pair of steals at #13/14 Rutgers blitzed #23 DePaul with season-high 14 points (matching a season-best with four 3FG) along with four assists and four steals in 27 minutes against the Blue Demons • team-high five steals at Syracuse while also setting program record for games played in a career (137).

Points
Rebounds
Assists 10 vs. Rutgers (2/12/11)
Field Goals7 (three times) last vs. Oklahoma (3/26/11)
Field Goal Attempts
3-Point Field Goals
3-Point Field Goal Attempts 10 vs. Oklahoma (3/26/11)
Free Throws
Free Throw Attempts
Steals 6 (twice) at Creighton (12/4/11)
Blocked Shots
Minutes Played 40 vs. Connecticut (1/7/12)
Tidbits
Double-doubles 1 Double-figure scoring games 30 20-point games 2 Double-figure rebound games - 5-block games 7 5-steal games 10

Mallory's	Caree	er St	atisti	cs (al	gan	nes)																		
Year	GP	GS	Min	Avg	FG	FGA	Pct	FG FGA	Pct	FT	FTA	Pct	Off	Def	Tot	Avg	PF	FO	Ast	то	Blk	Stl	Pts	Avg
2007-08	33	0	533	16.2	64	187	.342	34 122	.279	46	57	.807	26	46	72	2.2	52	0	29	36	3	42	208	6.3
2008-09	7	3	154	22.0	21	45	.467	7 20	.350	8	13	.615	5	18	23	3.3	15	0	20	9	1	11	57	8.1
2009-10	35	2	676	19.3	76	206	.369	28 91	.308	49	66	.742	32	74	106	3.0	62	0	79	56	5	61	229	6.5
2010-11	37	35	1021	27.6	83	194	.428	45 112	.402	50	68	.735	19	64	83	2.2	76	1	101	64	1	77	261	7.1
2011-12	25	25	683	27.3	52	128	.406	26 77	.338	18	26	.692	6	54	60	2.4	46	0	60	46	5	61	148	5.9
TOTAL	137	65	3067	22.4	296	760	.389	140 422	.332	171	230	.743	88	256	344	2.5	251	1	289	211	15	252	903	6.6
Mallory's	Caree	er St	atisti	cs (Bl	G EA	AST ga	ames)																	
Year	GP	GS	Min	Avg	FG	FGA	Pct	FG FGA	Pct	FT	FTA	Pct	Off	Def	Tot	Avg	PF	FO	Ast	то	Blk	Stl	Pts	Avg
2007-08	16	0	246	15.4	30	73	.411	21 55	.382	24	30	.800	9	15	24	1.5	24	0	14	20	2	16	105	6.6
2009-10	16	2	320	20.0	25	90	.278	10 40	.250	26	32	.813	13	29	42	2.6	29	0	36	26	3	30	86	5.4
2010-11	16	16	466	29.1	41	82	.500	22 47	.468	17	24	.708	8	25	33	2.1	36	0	49	34	1	36	121	7.6
2011-12	11	11	317	28.8	29	59	.492	13 36	.361	5	5	1.000	1	27	28	2.5	23	0	31	20	2	21	76	6.9
TOTAL	59	29	1349	22.9	125	304	.411	66 178	.371	72	91	.791	31	96	127	2.2	112	0	130	100	8	103	388	6.6

Mallory's 2011	-12 Game	e-by-	Gam	e Re	sults																			
Opponent	Date	GS	Min	FG	FGA	Pct	3FG	FGA	Pct	FT	FTA	Pct	Off	Def	Tot	Avg	PF	FO	Α	то	Blk	Stl	Pts	Avg
AKRON	11/11/11	*	22	1	4	.250	0	2	.000	0	0	.000	0	2	2	2.0	1	0	2	5	0	5	2	2.0
INDIANA STATE	11/13/11	*	14	2	3	.667	2	2	1.000	2	2	1.000	1	0	1	1.5	1	0	0	1	0	2	8	5.0
HARTFORD	11/17/11	*	26	4	4	1.000	4	4	1.000	0	0	.000	0	3	3	2.0	1	0	1	1	0	2	12	7.3
at Baylor	11/20/11	*	32	1	6	.167	0	5	.000	0	0	.000	1	3	4	2.5	4	0	4	1	0	2	2	6.0
vs USC	11/25/11	*	33	1	2	.500	1	2	.500	4	4	1.000	0	3	3	2.6	1	0	1	0	0	2	7	6.2
vs Duke	11/26/11	*	37	2	7	.286	1	4	.250	1	2	.500	1	3	4	2.8	3	0	1	2	0	3	6	6.2
PENN	12/02/11	*	22	1	3	.333	0	2	.000	0	3	.000	0	4	4	3.0	1	0	0	1	0	2	2	5.6
at Creighton	12/04/11	*	30	1	4	.250	1	1	1.000	0	0	.000	1	1	2	2.9	2	0	4	4	0	6	3	5.3
MARQUETTE	12/07/11	*	23	4	4	1.000	3	3	1.000	0	0	.000	0	2	2	2.8	1	0	3	2	1	2	11	5.9
at Purdue	12/10/11	*	32	1	6	.167	0	4	.000	0	0	.000	0	2	2	2.7	2	0	2	1	0	4	2	5.5
KENTUCKY	12/18/11	*	37	2	10	.200	1	3	.333	1	2	.500	0	4	4	2.8	3	0	2	2	0	2	6	5.5
UCF	12/20/11	*	18	3	5	.600	1	2	.500	0	2	.000	1	0	1	2.7	0	0	3	0	0	1	7	5.7
LONGWOOD	12/28/11	*	17	1	6	.167	1	4	.250	0	0	.000	0	0	0	2.5	1	0	4	2	1	4	3	5.5
at Mercer	12/30/11	*	18	3	5	.600	1	3	.333	4	4	1.000	0	1	1	2.4	2	0	3	1	0	4	11	5.9
at Seton Hall	01/04/12	*	25	2	5	.400	1	4	.250	0	0	.000	0	5	5	2.5	2	0	3	1	0	2	5	5.8
CONNECTICUT	01/07/12	*	40	3	5	.600	1	2	.500	2	2	1.000	1	2	3	2.6	4	0	1	3	1	2	9	6.0
at Georgetown	01/10/12	*	34	1	4	.250	0	2	.000	0	0	.000	0	3	3	2.6	4	0	4	0	0	1	2	5.8
at Cincinnati	01/14/12	*	27	1	5	.200	0	3	.000	0	0	.000	0	3	3	2.6	2	0	0	1	0	0	2	5.6
PITTSBURGH	01/17/12	*	21	4	5	.800	2	3	.667	1	1	1.000	0	3	3	2.6	2	0	4	1	0	1	11	5.8
VILLANOVA	01/21/12	*	26	2	4	.500	0	1	.000	0	0	.000	0	2	2	2.6	0	0	3	2	0	1	4	5.8
TENNESSEE	01/23/12	*	28	0	4	.000	0	3	.000	1	2	.500	0	1	1	2.5	1	0	2	5	2	1	1	5.5
at St. John's	01/28/12	*	26	1	4	.250	0	2	.000	0	0	.000	0	3	3	2.5	3	0	3	3	0	1	2	5.4
at Rutgers	01/31/12	*	30	3	8	.375	1	5	.200	2	2	1.000	0	2	2	2.5	2	0	4	3	0	2	9	5.5
DEPAUL	02/05/12	*	27	5	8	.625	4	6	.667	0	0	.000	0	1	1	2.5	2	0	4	1	0	4	14	5.9
at Syracuse	02/07/12	*	38	3	7	.429	1	5	.200	0	0	.000	0	1	1	2.4	1	0	2	3	0	5	7	5.9
TOTAL		25	683	52	128	.406	26	77	.338	18	26	.692	6	54	60	2.4	46	0	60	46	5	61	148	5.9



McBride's Career Statistics (all games)

Min Avg FG FGA

670 26.8 115 227

27 1122 25.5 183 349

104 20.8 11

303 27.5

407 25.4

68 122

20

99

59 119

48

452 23.8

McBride's Career Statistics (BIG EAST games) GP GS Min Avg FG FGA

Pct

.557 4 17

507 9

.524

Pct

.550 1 1

.485

.496 6 12

FG FGA

13 47

FG FGA

5 11

30

Pct FT FTA

.235 25

.300 58 67

.277 83

Pct FT FTA

1.000 5

.455

.500 36

31

Pct

.862

.866

.865

Pct

.833

.912

.900

29

96

6

34

40

Off

20

39

59

Off

5

17

22

Def Tot

43 63

86 125

129 188

Def Tot

12

46

58 80

17

63

Ava

3.3

5.0

4.3

Avg

3.4

5.7

5.0 32

GP GS

0

10

10

19 4

25 23

44

5

11

16

Year

2010-11

2011-12

TOTAL

Year

2010-11

2011-12

TOTAL



5-11 • Sophomore • Guard Erie, Pa. • Villa Maria Academy Nickname: K-Mac **Major: Undeclared**

As a Sophomore (2011-12): Ranks fourth on team (13th in BIG EAST) with .507 field goal percentage • also fourth on team in scoring (11.9 ppg.) • second in BIG EAST in overall free throw percentage (.866) • piled up 15 points, four steals and seven boards against Akron • had near-perfect shooting day (6-7 FG, 2-2 3FG, 2-2 FT) en route to 16 points against Indiana State • came back from first-half foul trouble to chip in 13 points and two steals in Preseason WNIT final at #1 Baylor • scored 12 points in Junkanoo Jam title game against #7/6 Duke, including key offensive rebound and free throw in final minute as Irish completed school record-tying 18-point comeback win • pulled down a career-high nine rebounds (five offensive) in win over Penn • one point short (19) of matching her career-high mark vs. Marquette (8-9 FG, 1-1 3FG, 2-2 FT) • dropped 17 points in a home win over #8/7 Kentucky • went 5-for-6 from the field for 11 points with three assists and three steals to help the Irish defeat UCF • checked out with 11 points and three steals at Mercer • hit 6-of-7 shots from the field and totaled 14 points at Seton Hall • registered first career double-double with 10 points and career-high 12 rebounds in a home win over #2 Connecticut — also made game-tying layup with 20.2 seconds left in regulation and clinching basket with 1:01 left in overtime • scored in double figures for the fifth straight time with 16 points and seven rebounds at #18/17 Georgetown • drained each of her six free throw attempts and pulled down game-high six rebounds in a home win over Villanova • scored 17 points (including nine of team's first 11 on 4-4 FG) while adding six rebounds and career-best five assists in 38 minutes vs. #7 Tennessee • snatched 11 caroms and scored eight points at St. John's • second double-double of the season came at #13/14 Rutgers (13 points, 10 rebounds) • erupted season high-tying 19 points (8-15 FG) at Syracuse.

	Details			reer H			00
n	Points.						20 2/30/10)
)) ;	Rebour	nds					12 (1/7/12)
 <	Assists.			vs. Te	ennes	ssee (5 1/23/12)
	Field G						9 2/30/10)
	Field G	oal Att	empt				15 (2/7/12)
;	3-Point						2 (twice) 1/13/11)
5	3-Point	Field	Goal				4 1/25/11)
1	Free Th	rows.					7 1/10/12)
5	Free Th	row A	ttemp				7 2/30/11)
	Steals						4 1/11/11)
	Blocked	d Shot				``	re times) (1/7/12)
	Minutes	s Playe	ed				38 1/23/12)
	Double 20-poin Double	-figure It gam -figure t game	es es rebor es	ng gar und ga	mes ames		2 24 1 3 1
PF	-	Ast	то	Blk	Stl	Pts	Avg
<u>22</u> 48		<u>29</u> 51	<u>33</u> 46	<u>3</u> 4	<u>18</u> 37	<u>165</u> 297	<u>8.7</u> 11.9
40 70		80	40 79	4 7	<u>55</u>	<u>462</u>	10.5
PF	FO	Ast 6	TO 12	Bik 0	Stl 2	Pts 28	Avg 5.6
21	0	22	19	3	16	132	12.0

31

0 28 3

18 160 10.0

McBride's 201	1-12 Gam	e-by	/-Gar	ne R	esults	;																		
Opponent	Date	GS	Min	FG	FGA	Pct	3FG	FGA	Pct	FT	FTA	Pct	Off	Def	Tot	Avg	PF	FO	Α	то	Blk	Stl	Pts	Avg
AKRON	11/11/11	*	23	6	11	.545	1	1	1.000	2	3	.667	4	3	7	7.0	2	0	1	2	0	4	15	15.0
INDIANA STATE	11/13/11	*	20	6	7	.857	2	2	1.000	2	2	1.000	1	0	1	4.0	2	0	2	2	0	2	16	15.5
HARTFORD	11/17/11	*	24	6	9	.667	0	1	.000	2	3	.667	2	5	7	5.0	0	0	3	2	0	0	14	15.0
at Baylor	11/20/11	*	27	6	13	.462	1	3	.333	0	0	.000	3	1	4	4.8	3	0	0	1	0	2	13	14.5
vs USC	11/25/11	*	32	2	10	.200	0	4	.000	2	2	1.000	0	5	5	4.8	3	0	2	0	0	0	6	12.8
vs Duke	11/26/11	*	33	4	9	.444	0	2	.000	4	5	.800	0	1	1	4.2	2	0	1	1	1	1	12	12.7
PENN	12/02/11	*	24	5	11	.455	0	0	.000	0	0	.000	5	4	9	4.9	4	0	3	3	0	2	10	12.3
at Creighton	12/04/11	*	27	3	11	.273	0	2	.000	3	3	1.000	0	2	2	4.5	1	0	2	1	0	0	9	11.9
MARQUETTE	12/07/11	*	20	8	9	.889	1	1	1.000	2	2	1.000	1	3	4	4.4	3	0	1	1	0	1	19	12.7
at Purdue	12/10/11	*	28	3	6	.500	0	1	.000	0	0	.000	1	3	4	4.4	4	0	3	3	0	1	6	12.0
KENTUCKY	12/18/11	*	35	7	10	.700	0	1	.000	3	4	.750	1	2	3	4.3	3	0	3	7	0	0	17	12.5
UCF	12/20/11	*	18	5	6	.833	0	0	.000	1	1	1.000	3	3	6	4.4	0	0	3	3	0	3	11	12.3
LONGWOOD	12/28/11	*	21	4	8	.500	0	1	.000	0	0	.000	2	4	6	4.5	0	0	1	0	0	2	8	12.0
at Mercer	12/30/11		17	3	5	.600	0	1	.000	5	7	.714	0	1	1	4.3	3	0	0	1	0	3	11	11.9
at Seton Hall	01/04/12	*	26	6	7	.857	1	1	1.000	1	1	1.000	0	2	2	4.1	2	0	3	4	0	1	14	12.1
CONNECTICUT	01/07/12		35	4	12	.333	0	2	.000	2	3	.667	2	10	12	4.6	2	0	4	3	1	3	10	11.9
at Georgetown	01/10/12	*	36	5	11	.455	0	0	.000	6	6	1.000	0	7	7	4.8	2	0	2	4	0	0	16	12.2
at Cincinnati	01/14/12	*	18	3	6	.500	0	0	.000	1	1	1.000	0	1	1	4.6	3	0	2	2	0	1	7	11.9
PITTSBURGH	01/17/12	*	15	5	7	.714	1	1	1.000	0	0	.000	1	1	2	4.4	0	0	0	0	0	1	11	11.8
VILLANOVA	01/21/12	*	21	1	7	.143	0	0	.000	6	6	1.000	4	2	6	4.5	4	0	2	0	0	1	8	11.7
TENNESSEE	01/23/12	*	38	7	12	.583	0	0	.000	3	3	1.000	0	6	6	4.6	0	0	5	1	0	1	17	11.9
at St. John's	01/28/12	*	33	2	9	.222	1	1	1.000	3	4	.750	3	8	11	4.9	1	0	2	1	0	1	8	11.7
at Rutgers	01/31/12	*	33	3	6	.500	1	2	.500	6	6	1.000	4	6	10	5.1	1	0	4	1	0	2	13	11.8
DEPAUL	02/05/12	*	29	3	10	.300	0	2	.000	1	2	.500	0	4	4	5.0	2	0	1	2	0	2	7	11.6
at Syracuse	02/07/12	*	37	8	15	.533	0	1	.000	3	3	1.000	2	2	4	5.0	1	0	1	1	2	3	19	11.9
TOTAL		23	670	115	227	.507	9	30	.300	58	67	.866	39	86	125	5.0	48	0	51	46	4	37	297	11.9





MARR•KEE•SHUH WRIGHT 6-2 • Freshman • Forward Des Moines, Iowa • Des Moines East Nickname: Kish Major: First Year of Studies

2011-12 Honors: BIG EAST Freshman of the Week (Jan. 2)	Career Highs
2011-12 Honors: BIG EAST Freshman of the Week (Jan. 2) As a Freshman (2011-12): Debuted with 12 points (5-10 FG) and seven rebounds against Akron • first career double-double came against Indiana State with 14 points (6-9 FG) and game-high 11 rebounds while adding two blocks • snared game-high eight rebounds in Junkanoo Jam win over USC • sank 5-6 FT against Penn • blocked two shots during a home rout of Marquette • scored eight points and pulled down four rebounds vs. Longwood • scored a career-high (and game-best) 24 points on 10-of-12 shooting and collected four rebounds in 20 minutes of action at Mercer • named BIG EAST Freshman of the Week (Jan. 2) after averaging 16.0 points and 4.0 rebounds with a. 542 FG% in two games that week • went 5-for-6 at the FT line during a road win over Seton Hall • six points and seven rebounds at Cincinnati • tallied 11 points and season highs of three steals and two assists in win over Pittsburgh.	Career Highs Points 24 at Mercer (12/30/11) Rebounds 11 vs. Indiana State (11/13/11) Assists 2 (three times) last vs. Pittsburgh (1/17/12) Field Goals 10 at Mercer (12/30/11) Field Goal Attempts 12 (twice) last at Mercer (12/30/11) 3-Point Field Goals - 3-Point Field Goal Attempts - Free Throws 5 (twice) last at Seton Hall (1/4/12) Free Throw Attempts 7 vs. Indiana State (11/13/11) Steals 3 vs. Pittsburgh (1/17/12) Blocked Shots 2 (twice) vs. Marquette (12/7/11) Minutes Played 29 vs. Indiana State (11/13/11) Tidbits Double-doubles 1 Double-figure scoring games 1 Double-figure rebound games 1
	5-block games
Wright's Career Statistics (all games)	
Year GP GS Min Avg FG FGA Pct FG FGA Pct FT FTA Pct Off Def Tot Avg P 2011-12 25 0 311 12.4 38 80 .475 0 0 .000 36 53 .679 28 44 72 2.9 24 TOTAL 25 0 311 12.4 38 80 .475 0 0 .000 36 53 .679 28 44 72 2.9 24	6 0 11 18 7 9 112 4.5
Wright's Career Statistics (BIG EAST games)	
Year GP GS Min Avg FG FGA Pct FG FGA Pct FT FTA Pct Off Def Tot Avg P 2011-12 11 0 107 9.7 10 19 .526 0 0 .000 12 14 .857 8 18 26 2.4 5 TOTAL 11 0 107 9.7 10 19 .526 0 0 .000 12 14 .857 8 18 26 2.4 5	<u>5 0 5 7 2 6 32 2.9</u>

Wright's 2011-	12 Game	-by-	Game	Res	sults																			
Opponent	Date	GS	Min	FG	FGA	Pct	3FG	FGA	Pct	FT	FTA	Pct	Off	Def	Tot	Avg	PF	FO	Α	то	Blk	Stl	Pts	Avg
AKRON	11/11/11		19	5	10	.500	0	0	.000	2	2	1.000	5	2	7	7.0	2	0	2	0	0	1	12	12.0
INDIANA STATE	11/13/11		29	6	9	.667	0	0	.000	2	7	.286	4	7	11	9.0	1	0	2	2	2	0	14	13.0
HARTFORD	11/17/11		22	1	6	.167	0	0	.000	4	6	.667	1	1	2	6.7	1	0	0	0	1	0	6	10.7
at Baylor	11/20/11		13	1	1	1.000	0	0	.000	2	2	1.000	0	0	0	5.0	2	0	1	0	1	1	4	9.0
vs USC	11/25/11		15	0	0	.000	0	0	.000	1	4	.250	3	5	8	5.6	2	0	0	3	0	0	1	7.4
vs Duke	11/26/11		12	0	2	.000	0	0	.000	0	1	.000	1	1	2	5.0	2	0	0	1	0	0	0	6.2
PENN	12/02/11		15	1	3	.333	0	0	.000	5	6	.833	1	1	2	4.6	2	0	0	0	0	0	7	6.3
at Creighton	12/04/11		16	1	2	.500	0	0	.000	2	2	1.000	0	4	4	4.5	4	0	0	2	0	0	4	6.0
MARQUETTE	12/07/11		17	1	3	.333	0	0	.000	4	4	1.000	1	2	3	4.3	0	0	2	0	2	1	6	6.0
at Purdue	12/10/11		4	0	1	.000	0	0	.000	0	0	.000	0	0	0	3.9	0	0	0	1	0	0	0	5.4
KENTUCKY	12/18/11		0	0	0	.000	0	0	.000	0	0	.000	0	0	0	3.5	0	0	0	0	0	0	0	4.9
UCF	12/20/11		15	0	3	.000	0	0	.000	0	0	.000	1	0	1	3.3	2	0	0	1	1	0	0	4.5
LONGWOOD	12/28/11		14	3	12	.250	0	0	.000	2	4	.500	4	0	4	3.4	0	0	0	0	0	0	8	4.8
at Mercer	12/30/11		20	10	12	.833	0	0	.000	4	5	.800	0	4	4	3.4	2	0	1	0	0	1	24	6.1
at Seton Hall	01/04/12		11	0	3	.000	0	0	.000	5	6	.833	1	1	2	3.3	1	0	1	3	0	0	5	6.1
CONNECTICUT	01/07/12		9	0	0	.000	0	0	.000	0	0	.000	0	3	3	3.3	0	0	0	1	0	0	0	5.7
at Georgetown	01/10/12		1	0	0	.000	0	0	.000	0	0	.000	0	0	0	3.1	0	0	0	0	0	0	0	5.4
at Cincinnati	01/14/12		14	2	3	.667	0	0	.000	2	2	1.000	3	4	7	3.3	0	0	0	0	0	1	6	5.4
PITTSBURGH	01/17/12		21	5	7	.714	0	0	.000	1	1	1.000	1	3	4	3.4	1	0	2	1	0	3	11	5.7
VILLANOVA	01/21/12		11	1	1	1.000	0	0	.000	0	1	.000	1	1	2	3.3	0	0	0	1	0	0	2	5.5
TENNESSEE	01/23/12		10	0	0	.000	0	0	.000	0	0	.000	0	1	1	3.2	1	0	0	1	0	0	0	5.2
at St. John's	01/28/12		1	0	0	.000	0	0	.000	0	0	.000	0	0	0	3.0	0	0	0	0	0	0	0	5.0
at Rutgers	01/31/12		7	0	0	.000	0	0	.000	0	0	.000	0	3	3	3.0	0	0	0	0	0	0	0	4.8
DEPAUL	02/05/12		10	1	2	.500	0	0	.000	0	0	.000	1	0	1	3.0	1	0	0	1	0	1	2	4.7
at Syracuse	02/07/12		5	0	0	.000	0	0	.000	0	0	.000	0	1	1	2.9	2	0	0	0	0	0	0	4.5
TOTAL		0	311	38	80	.475	0	0	.000	36	53	.679	28	44	72	2.9	26	0	11	18	7	9	112	4.5



Braker's Career Statistics (all games)

26 0

21 0

47 0

Year

2010-11

2011-12

TOTAL

GP GS Min Avg FG FGA

149 5.7

180 8.6

329 7.0

12 34

14 31

<u>26 65</u>

Pct FG FGA

.353 0 0

.452 0 0

.400 0 0

Pct

.000 17

.000 34 44

.000 51

FT

FTA

36

80



ARIEL BREAK•ERR 6-1 • Sophomore • Forward Grosse Pointe Woods, Mich. Grosse Pointe North Nickname: Earl Major: Undeclared

As a Sophomore (2011-12): Finished with three points, five rebounds and two blocks against Indiana State • scored four points with four rebounds vs. Hartford • tossed in season-high six points in BIG EAST opener vs. Marquette • tied career high with four steals and four free throws made while grabbing seven rebounds in win over UCF • matched a career-high with three blocks and set a personal-best with nine rebounds vs. Longwood • had four points and eight rebounds at Mercer • scored seven points in seven minutes at Cincinnati • collected five points against Pittsburgh • went 4-for-4 from the charity stripe and matched a career-best with 10 points to help the Fighting Irish down visiting Villanova.

s	Delate			reer H		-	0 (4
n	Points.						0 (twice) 1/21/12)
ur ●							
ls ts	Rebour	ıds					9 2/28/11)
4 g	Assists.						ur times) 2/30/11)
	Field G	oals					4 (twice) 2/20/10)
	Field G	oal Att	empt				6 1/26/10)
	Three-F	Point F	ield G	ioals			
	Three-F	Point F	ield G	ioal At	temp	ıts	
	Free Th	rows.					e times) 1/21/12)
	Free Th		•				8 (1/2/11)
	Steals						4 (twice) 2/20/11)
	Blocked	d Shot					3 (twice) 2/28/11)
	Minutes						7 (twice) 1/13/11)
			les				
	20-poin	it gam	es				2
		game	es				
PF		Ast	то	Blk	Stl	Pts	Avg
<u>17</u> 17		7 7	9 21	<u>14</u> 9	<u>13</u> 10	41 62	<u>1.6</u> 3.0
34		14	30	23	23	103	<u>2.2</u>
PF		Ast	TO	Blk	Stl	Pts	Avg 0.4
12	0	2	4	3	5	5	0.4

Braker's C	Caree	r Sta	tistic	s (Bl	<u>G EA</u>	ST ga	mes)																		
Year	GP	GS	Min	Avg	FG	FGA	Pct	FG	FGA	Pct	FT	FTA	Pct	Off	Def	Tot	Avg	PF	FO	Ast	то	Blk	Stl	Pts	Avg
2010-11	14	0	63	4.5	0	7	.000	0	0	.000	5	13	.385	8	12	20	1.4	12	0	2	4	3	5	5	0.4
2011-12	8	0	60	7.5	10	14	.714	0	0	.000	12	16	.750	8	8	16	2.0	12	0	2	9	3	2	32	4.0
TOTAL	22	0	123	5.6	10	21	.476	0	0	.000	17	29	.586	16	20	36	1.6	24	0	4	13	6	7	37	1.7

Pct

.472

.773

.638

Off

25

28

<u>53</u>

Def Tot

31 56

30 58

61 114

Avg

2.2

2.8

2.4

Braker's 2011-	12 Game	-by-	Game	Re	sults																			
Opponent	Date	GS	Min	FG	FGA	Pct	3FG	FGA	Pct	FT	FTA	Pct	Off	Def	Tot	Avg	PF	FO	Α	то	Blk	Stl	Pts	Avg
AKRON	11/11/11		6	1	3	.333	0	0	.000	0	0	.000	1	1	2	2.0	1	0	0	1	0	2	2	2.0
INDIANA STATE	11/13/11		17	0	0	.000	0	0	.000	3	4	.750	2	3	5	3.5	0	0	0	1	2	0	3	2.5
HARTFORD	11/17/11		10	1	2	.500	0	0	.000	2	4	.500	1	3	4	3.7	1	0	2	0	0	0	4	3.0
vs USC	11/25/11		5	0	1	.000	0	0	.000	2	2	1.000	1	1	2	3.3	1	0	0	0	0	0	2	2.8
vs Duke	11/26/11		1	0	0	.000	0	0	.000	0	0	.000	0	0	0	2.6	0	0	0	0	0	0	0	2.2
PENN	12/02/11		10	0	3	.000	0	0	.000	3	4	.750	2	0	2	2.5	0	0	0	0	1	1	3	2.3
at Creighton	12/04/11		8	1	2	.500	0	0	.000	2	2	1.000	1	1	2	2.4	0	0	0	2	0	0	4	2.6
MARQUETTE	12/07/11		12	2	2	1.000	0	0	.000	2	4	.500	1	2	3	2.5	4	0	1	2	1	0	6	3.0
at Purdue	12/10/11		4	0	0	.000	0	0	.000	0	0	.000	0	0	0	2.2	0	0	0	0	0	0	0	2.7
KENTUCKY	12/18/11		0	0	0	.000	0	0	.000	0	0	.000	0	0	0	2.0	0	0	0	0	0	0	0	2.4
UCF	12/20/11		20	0	1	.000	0	0	.000	4	6	.667	4	3	7	2.5	1	0	1	4	0	4	4	2.5
LONGWOOD	12/28/11		16	1	3	.333	0	0	.000	2	2	1.000	4	5	9	3.0	0	0	0	1	3	0	4	2.7
at Mercer	12/30/11		18	0	1	.000	0	0	.000	4	4	1.000	3	5	8	3.4	1	0	2	2	0	1	4	2.8
at Seton Hall	01/04/12		9	1	1	1.000	0	0	.000	2	3	.667	0	2	2	3.3	2	0	0	1	0	0	4	2.9
at Cincinnati	01/14/12		7	2	3	.667	0	0	.000	3	4	.750	2	0	2	3.2	1	0	0	1	0	0	7	3.1
PITTSBURGH	01/17/12		12	2	4	.500	0	0	.000	1	1	1.000	1	1	2	3.1	1	0	1	0	0	1	5	3.3
VILLANOVA	01/21/12		11	3	4	.750	0	0	.000	4	4	1.000	3	2	5	3.2	2	0	0	2	2	1	10	3.6
TENNESSEE	01/23/12		5	0	1	.000	0	0	.000	0	0	.000	1	0	1	3.1	0	0	0	1	0	0	0	3.4
at St. John's	01/28/12		3	0	0	.000	0	0	.000	0	0	.000	0	0	0	2.9	1	0	0	0	0	0	0	3.3
DEPAUL	02/05/12		3	0	0	.000	0	0	.000	0	0	.000	1	0	1	2.8	1	0	0	1	0	0	0	3.0
TOTAL		0	180	14	31	.452	0	0	.000	34	44	.773	28	30	58	2.8	17	0	7	21	9	10	62	3.0



Head Coach Muffet McGraw

25th season at Notre Dame 580-212 (.732) 30th season overall 668-253 (.725) Saint Joseph's (Pa.) '77

"If we searched for an entire year, I don't think we would find anyone better suited for our program."

With those words, former Notre Dame athletics director **Gene Corrigan** announced the hiring of **Muffet McGraw** as the third head coach of the Fighting Irish women's basketball program on May 18, 1987. Corrigan may not have realized it at the time, but he also ushered in an era of unparalleled success in women's basketball at Notre Dame, brought to life on the shoulders of a 5-foot-6 dynamo who accepts nothing less than the very best from herself, her players and her program.

Ask anyone familiar with women's basketball about McGraw and her Notre Dame program and inevitably, you'll hear the same two words — consistency and excellence. And it's no wonder, when you consider what McGraw and the Fighting Irish have achieved in the past quarter-century:

- The 2001 NCAA Championship, defeating Purdue in the title game, 68-66. McGraw is one of only eight active Division I coaches to guide her team to a national title.
- Two trips in the NCAA Division I national championship game, adding a berth in the 2011 final against Texas A&M. McGraw is one of just seven active Division I coaches (and 11 all-time) with multiple appearances in the NCAA national championship game — and one of only four active Division I coaches with multiple title-game berths AND a national championship to her credit.
- Three trips to the NCAA Women's Final Four (1997, 2001 and 2011). McGraw is one of just nine active Division I coaches to lead her team to three Women's Final Four appearances.
- Nine NCAA Sweet 16 trips, all in the past 15 seasons (1997-2011). The Fighting Irish are one of only eight programs in the nation that can make that claim.
- Ranks ninth among active NCAA Division I coaches with 668 career wins (reaching the 600-win milestone on Jan. 19, 2010, at Louisville in her 839th game, at the time tying for 10th-fastest to 600 wins in Division I history) and 18th among active Division I coaches with a .725 all-time winning percentage.
- 22 seasons with 20-or-more victories, including 18 in the past 19 years (1993-2012). Notre Dame also has posted eight 25-win seasons and three 30-win campaigns in the past 15 years (1997-2011).
- 18 NCAA tournament appearances, including a current string of 16 consecutive NCAA tournament berths (the sixth-longest active run of consecutive appearances and 10th-longest streak at any time in NCAA tournament history). During this current streak (1996-2011), Notre Dame has won at least one NCAA postseason game 14 times.
- 82 wins over ranked opponents, including 70 in the past 14 seasons alone (1998-2012). In addition, 27 of those wins have come against top-10 opponents, including six against top-five teams and three against No. 1-ranked squads.
- 230 appearances in the Associated Press Top 25 poll (including an active school-record streak of 91 consecutive weeks in the AP poll). McGraw is 11th among active Division I coaches and 20th all-time in terms of AP poll appearances (through the Feb. 6, 2012 poll). Notre Dame also has spent 117 weeks ranked among the top 10 teams in the nation, all in the past 14 seasons (1997-2012).
- 13 top-four finishes in the BIG EAST Conference during Notre Dame's first 16 years in that league (1995-96 through 2010-11). The Fighting Irish also won a share of the 2001 BIG EAST regular-season title.
- 15 consecutive top-20 recruiting classes, dating back to the incoming class of 1997 (and including the incoming class of 2011, ranked as high as No. 9 in the nation). Notre Dame is one of just three programs in the nation that owns an active streak of that length.
- Ranks second on the all-time wins list (regardless of sport) in the 125-year history of Fighting Irish athletics, trailing only former men's/women's fencing coach Michael DeCicco (774-80 combined record from 1962-95), passing the late men's tennis/wrestling coach Tom Fallon (579-268-4 combined from 1957-87) with a 74-55 win at Syracuse on Feb. 7, 2012.
- Far and away the winningest basketball coach (men's or women's) in school history, with noted men's skipper **Digger Phelps** second on that list (393 wins).
- A perfect 100-percent graduation rate for all players entering the program since 1987 who have completed their athletic and academic eligibility at Notre Dame (a spotless 64-for-64 success rate, including two 2011-12 fifth-year players who earned their diplomas in May 2011). The Fighting Irish have posted a perfect 100-percent NCAA Graduation Success Rate (GSR) score in each of the past five years, and they are one of only four programs in the country to record a perfect GSR and play for the national title in the same season.

Add it all up and you have the framework for a Hall of Fame career. And, on June 11, 2011, that's exactly what McGraw became, as she officially was the first Notre Dame representative to be inducted into the Women's Basketball Hall of Fame, an accomplishment now immortalized with a banner hanging in Purcell Pavilion.

Still, with all of those accomplishments in hand, McGraw has shown no signs of slowing down any time soon. In July 2008, the veteran head coach signed a contract extension that will keep her patrolling the Irish sidelines through the 2014-15 campaign.

"For nearly 25 years, Muffet has led our program with integrity and passion, and, of course, to much success," said **Rev. John I. Jenkins, C.S.C.**, Notre Dame's president. "As we look forward to many more years together, I am confident that the excellence she has achieved on and off the court will continue."

Under McGraw's guidance, the past 17 seasons (1995-96 to 2011-12) have been the most successful in Notre Dame's history. Since joining the BIG EAST prior to that '95-96 season, the Fighting Irish have compiled an impressive 421-132 (.761) record, including a sparkling 212-63 (.771) regular-season mark in conference play, the second-best winning percentage in BIG EAST history. Notre Dame also has averaged nearly 25 victories per year during that span, with three 30-win seasons and eight 25-win campaigns to its credit. The Fighting Irish have won at least one NCAA Tournament game 14 times in the past 16 years, advancing to the Sweet 16 nine times (1997, 1998, 2000, 2001, 2003, 2004, 2008, 2010, 2011), the Final Four three times (1997, 2001 and 2011), the NCAA national championship twice (2001 and 2011) and winning the 2001 NCAA title.

Success for McGraw also has meant coaching great players. During her illustrious career, the Notre Dame skipper has coached 13 All-Americans, including 2001 consensus National Player of the Year **Ruth Riley**, and three Fighting Irish players who have returned in 2011-12 — guards **Skylar Dig**ins and **Natalie Novosel**, and forward **Devereaux Peters**. McGraw also has worked with seven players who have been selected for USA Basketball National Teams, with those players going on to win a total of 12 medals (highlighted by Riley's gold with the '04 U.S. Olympic Team). In addition, McGraw has coached 24 players who have earned all-conference recognition a total of 51 times, including 18 first-team picks who have been chosen a total of 30 times, and has helped shape several other national award winners, namely two Frances Pomeroy Naismith award recipients (**Niele Ivey** in 2001, **Megan Duffy** in 2006) and 2002 United States Basketball Writers Association (USBWA) National Freshman of the Year **Jacqueline Batteast**.

Another sign of McGraw's success has been her ability to prepare her players for the next level. No less than 22 Notre Dame cagers have gone on to play professionally (domestically or overseas), including nine who either have been drafted or signed as free agents with WNBA teams. The past 11 seasons have seen the greatest influx of Fighting Irish talent into the WNBA, with seven Notre Dame players having been selected in the league's annual draft since 2001. Four of those players — Riley, Ivey, **Kelley Siemon** and **Ericka Haney** — were starters on the '01 NCAA championship team, and five of the recent Fighting Irish WNBA draftees (Riley, Ivey, Batteast, Duffy and **Charel Allen**) earned All-America status during their careers at Notre Dame.

Dedicated to helping grow and further the sport in any way possible, McGraw has groomed 13 of her former players and/or assistant coaches who currently are serving on basketball staffs at either the high school or college level. Of those 13 proteges, five presently are Division I head coaches — 1988 Notre Dame graduate **Sandy Botham** (Wisconsin-Milwaukee), 1997 Notre Dame graduate and the school's all-time leading scorer **Beth (Morgan) Cunningham** (Virginia Commonwealth), **Bill Fennelly** (lowa State), **Kevin McGuff** (Washington) and 1991 Notre Dame graduate **Coquese Washington** (Penn State). McGuff and Washington (along with current Fighting Irish associate coach **Carol Owens**) comprised McGraw's assistant coaching staff on Notre Dame's 2001 NCAA national championship squad, while McGuff and Owens also were on staff for the Fighting Irish during their run to the 1997 NCAA Women's Final Four.

A native of West Chester, Pa., McGraw earned her bachelor's degree in sociology from Saint Joseph's University (Pa.) in 1977. Following graduation, she coached for two seasons at Archbishop Carroll High School (50-3 record) in the Philadelphia suburb of Radnor, and two more at her alma mater as an assistant coach under **Jim Foster** (now the head coach at Ohio State). In 1982, McGraw was named head coach at Lehigh University, her teams finishing 88-41 (.683) during her five-year tenure.

McGraw and her husband, **Matt**, celebrated their 34th wedding anniversary in 2011 and make their home in Granger, Ind. They are the proud parents of 21-yearold son **Murphy**, who now is in his senior year at Indiana University.