# 2017-18 WOMEN'S BASKETBALL



_		
	Date	Thurday, Feb. 22
Ĕ	Time	7 p.m
A	Location	Notre Dame, Ind.
L.	Venue	
ð	Capacity	
5	Series Record	ND leads 9-1
o	Last Meeting	

### *2017-18 SCHEDULE*

DATE		
DATE	OPPONENT	RESULT/TIPOFF
11/10	vs. Wagner	W, 99-32
11/13	vs. Auburn	W, 72-63
11/17	vs. USC Upstate	
11/19	vs. UCF	W, 86-69
11/23	vs. Drexel^	W, 79-67
11/24	vs. Butler^	L, 77-79
11/25	vs. West Virginia	^ L, 61-79
11/30	at Illinois%	W, 96-49
12/3	vs. Radford	W, 99-32
12/6	vs. Maryland Eas	tern Shore W, 72-63
12/10	at Chattanooga	W, 87-56
12/12	at Monmouth	W, 86-69
12/16	vs. High Point	W, 79-67
12/28	vs. NC State*	L, 77-79
12/31	vs. Boston Colleg	ge* W, 89-59
1/7	at Louisville*	L, 56-67
1/11	vs. Pittsburgh*	W, 89-66
1/14	at Florida State*	L, 62-107
1/18	vs. Duke*	L, 75-86
1/21	at Virginia*	L, 61-52
1/25	vs. Georgia Tech	* W, 68-62
1/28	vs. Miami*	L, 78-82
2/1	at Syracuse*	W, 73-64
2/7	at North Carolina	* W, 90-74
2/11	vs. Virginia*	L, 62-64
2/15	at Wake Forest*	L, 73-56
2/18	vs. Clemson*	W, 53-45
2/22	at Notre Dame*	7 p.m.
2/25	at Miami*	4 p.m.
F	eb 28-March 4 AC	C Tournament

Feb 28-March 4 ACC Tournament ^ Paradise Jam in Melbourne, Fla.

% Big Ten/ACC Challenge

\* ACC conference game

### VIRGINIA TECH BY THE NUMBERS ...

**32.** Points scored by junior guard Taylor Emery against UVA on Feb. 11, a Virginia Tech record in ACC games at Cassell Coliseum.

14 • Games with 20 or more points by Emery. She sits at fifth in the conference in scoring at 18.1 points per game. Those 14 games tie her for second most in the league.

**403** • Field goals made in the career of Regan Magarity. She averages 13.9 points per game and 9.6 rebounds this season and has recorded 13 doubledoubles.

**37** • Wins by second year head coach Kenny Brooks, which ranks third for a Virginia Tech coach in their first



### **FINAL STRECTH**

 Tech sits at 6-8 in ninth place in the ACC with three four regular season games remaining.

 Tech's two remaining games pit them against, Notre Dame and Miami for the second time this season.

 The Hokies seek a third straight trip to the postseason, following appearances in the WNIT in 2016 and 2017. Last season the Hokies made it to the quarterfinals, before getting knocked out by eventual champion Michigan.

### DON'T LET HER GET GOING

• Taylor Emery scored 30 points for the second time in ACC play on against Virginia. She had a personal 15-point run to start the fourth quarter, igniting the Hokies' comeback.

• Emery has 14 games of 20-plus points and leads Tech at 18.1 points per game.

• A junior college transfer, Emery has been a starter since day one this season. She is shooting better than 50 percent from the field, 40 percent from the 3-point arc and 86 percent from the free throw line.

### CAPTAIN CAMP

• The Hokies have been boosted by the return of Rachel Camp this season after earning a redshirt with an injury in 2016-17.

 Camp, Kenny Brooks' "Swiss Army Knife" has played almost every spot on the floor this season, filling in for the injured Alexis Jean at the four spot, and taking over ball handling responsibilities Jan. 11 vs Pitt.

• Camp averages 7.6 points, 5.1 rebounds and 1.4 assists on the season. She recorded a double-double in her first start of the season at the Paradise Jam against No. 11 West Virginia. Camp totaled 15 points and 11 rebounds.

In the win over Clemson, Camp led the Hokies with 18 points.

 Camp was named a captain for Tech in the middle of the season, joining Regan Magarity.

### DANGEROUS AT EVERY SPOT

• The Hokies are shooting 32.4 percent from the 3-point line this season as a team and have made 214 triples, the second most in the ACC (Syracuse 253).

 Nearly all of the Hokies are capable of stepping out beyond the arc and with dangerous freshman Aisha Sheppard the Gatorade Player of the Year for Washington DC is coming off of the bench.

### A VIRGINIA TECH WIN WOULD BE.....

• The program's first over a ranked team since defeating No. 17 Tennessee in 2016 - a span of 10 straight games.

Tech's first win over a top 10 program since upending No. 8
Tennessee in 2015 in Knoxville, Tennessee.

• The Hokies' first ranked league win since winning in Chapel Hill, North Carolina over No. 11 North Carolina in 2014.

- The first top 10 ACC win since defeating No. 8 Maryland in 2012.
- Notre Dame's first home loss in 22 games.

### **REGAN MAGARITY JOINS ELITE COMPANY**

 Forward Regan Magarity put her name in conversation with some of the Virginia Tech greats on Jan. 28, 2018 when she scored her 1,000 point of her career. She became the 26th woman to in program history to reach that milestone.

• She is just the seventh player to reach 1,000 points and record 700 rebounds in a career.

• The redshirt junior is averaging 14.1 points and 9.7 rebounds per game on the season. Her 14 double-doubles tie her for the most in the conference.

### VT RECORD BOOK - 1,000 PTS & 700 REBOUNDS

	Player	Points	Rebs	Years
1.	Renee Dennis	1,791	792	1983-87
2.	Tere Williams	1,750	853	1997-01
З.	leva Kublina	1,647	845	2000-04
4.	Jenny Root	1,582	815	1991-95
5.	Erin Gibson	1,117	752	2001-05
6.	Kerri Gardin	1,061	784	2002-06
7.	Regan Magarity	1,066	766	2014-pres.

### KEY SCORING STATS ON HOKIES, IRISH

 The Hokies rank fourth in the ACC in scoring at 75 points per game, while the Irish rank first at 84.9 ppg.

AC	C LEADERS -	SCORING	OFFENSE	, 2017-18
	Teams	PPG	ACC	Overall
1.	Notre Dame	84.9	13-1	25-2
2.	Florida State	83.3	10-3	22-4
3.	Louisville	78.0	13-1	27-2
4.	Virginia Tech	75.0	5-8	16-10
5.	North Carolina	73.9	4-10	14-13
10		CODINC	DEEENGE	9017 10

### ACC CHARTS - SCORING DEFENSE, 2017-18

	Teams	PPG	ACC	Overall
8.	Virginia Tech	63.2	6-8	17-10
9.	Florida State	63.4	10-3	22-4
10	. Miami	63.6	9-5	19-8
11	. Syracuse	65.3	7-6	19-7
12	Notre Dame	66.3	13-1	25-2

### **KENDYL BROOKS KEEPS IT 100**

• Only a sophomore, Kendyl Brooks has eclipsed 100 made 3-pointers in her career.

• Her 117 made triples rank seventh all-time in Virginia Tech women's basketball history.

• This season Brooks leads the Hokies with 55 made 3-pointers and is shooting .313 from beyond the arc.

### **HEADING BACK TO GREENSBORO**

 In 2018, the ACC Tournament will once again be held in Greensboro, North Carolina at the Greensboro Coliseum (capacity 23,000)

• Last season, the Tournament was held in Conway, South Carolina on the campus of Coastal Carolina University.

### **HOKIE HEADLINES**

Rayna DuBose, a former Virginia Tech basketball player recently had a feature story produced on her by the Hokie Vision staff, the video production arm of Virginia Tech Athletics.
A quadrapule amputee, DuBose continues to inspire young people in her role as a basketball coach in Maryland.



**ACC**: 6-8

HOME: 11-4

### THE COACHING MATCHUP

Virginia Tech	School	Notre Dame
Kenny Brooks	Coach	Muffett McGraw
James Madison (1992)	Alma Mater	Saint Joseph's (1977)
36-24 (Second Season)	Record at School	
373-146 (16th Season)	Overall Record	
1-1 <b>R</b>	ecord vs. Opponent at current so	chool

#### **VIRGINIA TECH VS. NOTRE DAME: INSIDE THE SERIES**

• The Irish have won each of the last five meetings, inlcuding each matchup since joining the ACC in 2013.

Tech's last triumph in the series was in 2003 when the Hokies won a 53-50 game at Cassell Coliseum.
Last season the seventh ranked Irish won 76-59 in Blacksburg. Arike Ogunowale recorded a double-double with 16 points and 10 rebounds, leading four Notre Dame players in double figures.
Chanette Hicks had 14 points and seven rebounds and Regan Magarity tallied 13 points and 10 rebounds for the Hokies.

Games Played in this seri Overall Record: 1-9 Last five meetings: 0-5 (b		Series Started: 2000 Home: 1-3 Neutral: 0-1	<b>Away:</b> 0-5
Date	Ranked VT/Opp	Location	Score
Thu., Feb 2, 2017	NR / 7	Blacksburg, Va.	L, 59-76
Sun., Jan 24, 2016	18/3	Notre Dame, Ind.	L, 41-80
Thu., Jan 29, 2015	NR / 4	Blacksburg, Va.	L, 50-74
Thu., Jan 30, 2014	NR / 2	Notre Dame, Ind.	L, 48-74
Sat., Jan 10, 2004	16 / NR	Notre Dame, Ind.	L, 40-53
Total Points (Average) Average Most Points Scored Fewest Points Scored	<b>Tech</b> 516 52 64 (2000) 40 (2003)	Opponent 688 69 80 (2015) 50 (2002)	

### WHAT IS A HOKIE?

• That's the most frequently asked question regarding Virginia Tech athletics. The answer leads back to 1896 when Virginia Agricultural and Mechanical College changed its name to Virginia Polytechnic Institute.

• With the change came the necessity for writing a new cheer and a contest for such a purpose was held by the student body. Senior O.M. Stull won first prize for his "Old Hokie" yell which still is used today.

• Later, when asked if "Hokie" had any special meaning, Stull explained the words he used had no hidden or symbolic meaning, but had been thought up in an effort to get attention.

• Hokie soon became a nickname for all Tech teams and for those people loyal to Tech athletics.

• Following is the "Old Hokie" yell in its original form:

Hoki, Hoki, Hoki, Hoki Hy! Tech! Tech! V.P.I.! Sola-Rex Sola-Rah Polytech-Vir-gin-i-a!! Rae, Ri, V.P.I.

### JUST VIRGINIA TECH, PLEASE

• While the full name of the school is Virginia Polytechnic Institute and State University, the school is commonly referred to as "Virginia Tech."

 Founded in 1872, as Virginia Agricultural and Mechanical College, the university changed its named to Virginia Polytechnic Institute in 1896.

• Fans of the athletic department, as well as media covering the Hokies, shortened the name to VPI, but it eventually became Virginia Tech.

• The "State University" was added in 1970 to bring the official title to what it is today.

Those covering Hokie athletics are asked to refer to the university as simply "Virginia Tech."

### BROADCAST INFORMATION

Television ACC Network Extra
Play-by-PlayNik Valdiserri
Analyst
Sideline
Local Radio Virginia Tech IMG Sports
Play-by-Play Andrew Allegretta
In Stadium Broadcast 105.3 FM
Digital Hokie Sports & TuneIn
(VT feed: free on downloaded apps)

### ACC STANDINGS

Team	Conf.	<b>Overall</b>
Louisville	13-1	27-2
Notre Dame	13-1	25-2
Florida State	10-4	22-5
NC State	10-4	21-6
Duke	10-5	21-7
Miami	9-5	19-8
Virginia	9-5	16-11
Syracuse	8-6	20-7
Virginia Tech	6-8	17-10
Georgia Tech	5-9	16-11
North Carolina	4-10	14-13
Wake Forest	4-10	12-15
Pittsburgh	2-12	10-17
Boston College	2-12	7-20
Clemson	1-14	11-17

### QUICK FACTS

Location:Blacksburg, Va. Founded:
Enrollment: 31,000+
President: Dr. Tim Sands
Director of Athletics: Whit Babcock
Nickname: Hokies
Colors:Chicago Maroon & Burnt Orange
Home Court: Cassell Coliseum
Head Coach: Kenny Brooks – 2nd season
2016 Record:

### WHO TO CONTACT

### STRATEGIC COMMUNICATIONS OFFICE

21 Beamer Way Room 460, Jamerson Athletic Center Blacksburg, Va. 24061 Office: (540) 231-6726 • Fax: (540) 231-6984

#### Virginia Tech Women's Basketball Contact

Requests for Coaches, Players Assistant, Strategic Communications Carter Brown 804.551.0457 | cart315@vt.edu

AP POLL		
Team	Overall	Points
1. Connecticut (32)	26-0	800
2. Mississippi State	28-0	765
3. Baylor	25-1	735
4. Louisville	27-2	688
5. Notre Dame	25-2	686
6. Texas	22-4	632
7. South Carolina	22-5	597
8. Oregon	24-4	587
9. Florida State	22-4	521
10. UCLA	21-5	501
11. Missouri	22-5	488
12. Oregon State	21-6	443
13. Maryland	22-5	367
14. Ohio State	22-6	359
15. Tennessee	21-6	358
16. Stanford	19-9	319
17. Texas A&M	20-8	247
17. South Florida	22-5	229
19. Georgia	21-5	214
20. Duke	20-7	184
21. NC State	21-6	132
22. Green Bay	23-3	106
23. Belmont	26-3	98
24. LSU	18-7	87
25. Oklahoma State		73
Receiving Votes: Min		
29, Mercer 19, Miam	,	
12, Iowa 11, Michiga		
ia 7, Gonzaga 5, Qui		
Michigan 3, Oklahom		
Nebraska 3, Syracus	e 1, USC 1	

#### COACHES POLL

GUAGHES PULL				
Team	Overall	Points		
1. Connecticut (32)	25-0	800		
2. Mississippi State	26-0	766		
3. Baylor	23-1	733		
4. Notre Dame	23-2	685		
5. Louisville	25-2	680		
6. Texas	20-4	633		
7. UCLA	21-4	593		
8. South Carolina	20-5	572		
9. Maryland	22-3	548		
	23-4	532		
11. Tennessee	21-4	470		
12. Florida State	21-4	451		
13. Missouri	20-5	390		
14. Oregon State		359		
15. Green Bay	22-2	292		
16. Duke	20-6	277		
17. Ohio State	20-6	272		
17. Texas A&M	19-7	267		
19. Georgia	21-4	216		
20. Stanford	18-8	209		
21. South Florida	20-5	201		
22. Oklahoma State		115		
23. Michigan	20-7	110		
24. DePaul	20-6	48		
25. NC State	20-6	41		
Receiving Votes: Mic				
Gulf Coast 25, DePaul 24, Miami 22, LSU				
21, Central Michigan 12, Belmont 10,				
West Virginia 10, Virginia 8, Marquette 8,				
Buffalo 7, Purdue 6, Houston 3, Minneso-				
ta 2, Alabama 1, Quii	nnipiac 1, [	Dayton 1		

### EMERY HONORED AS PLAYER OF THE WEEK

 Junior guard Taylor Emery was named the ACC's Player of the Week on February 12 following her 32 point performance against Virginia.

• She also helped the Hokies earn a road win at North Carolina scoring 25 points as Tech beat the Tar Heels 90-74.

 $\hfill \hfill \hfill$ 

is fifth in the conference in scoring at 18.0 points per game.

### HICKS IN THE RECORD BOOK

• Junior guard Chanette Hicks, a preseason All-ACC performer and Nancy Lieberman Award Watch List member has ascended the charts in several categories this season.

• She became the 25th player to reach 1,000 points in the ACC opener against NC State.

• Hicks has also set the Virginia Tech record for career steals, pssing Taquia Brittingham's mark of 252 on Dec. 10 at Chattanooga.

• The Norfolk, Virginia native is up to second in career assists.

### WOMEN'S BASKETBALL HISTORY

All-Time Tech Record (1976- ; 42 seasons)           Overall
Neutral sites
Televised games 55-80
Overtime games 22-23
When ranked 58-34
Opponent ranked 29-142
Both teams ranked2-12
VT ranked higher 58-34
Opponent ranked higher 27-130
<u>Tech</u> Opp.
Total points
Average
Most Points Scored117 (1986)108 (1977)
Fewest Points Scored 26 (2012) 12 (2014)*
Largest Margin of Victory 99 (1919) 71 (1973)
Smallest Margin of Victory 1 (2014)1 (2016) *exhibition vs Washington & Lee

#### **Misc. figures**

Most wins in a season
NCAA Appearances (last) 9 (2006)
WNIT Appearances (last) 5 (2017)
2016-17 Record 20-14
2017 Postseason WNIT Quarterfinals
Starters returning/lost
Letterwinners returning/lost7/4
Newcomers
2016-17 ACC record/finish4-12/11

### Hokies climbing the charts A look at how some current Hokies stack up in the all-time records at Virginia Tech

#### STEALS (CAREER)

1.	CHANETTE HICKS	288	
2.	Taiqua Brittingham	252	
3.	Amy Wetzel	235	
4.	Lisa Witherspoon	219	
5.	Kirby Copeland	190	
6. Laura Gaskins 1			
	Sandy Berry	175	
8.	Carrie Mason	173	
9.	Dawn Chris	164	
10.	Lisa Leftwich	161	
	ASSISTS (CAREER)		
1.	Lisa Witherspoon	635	
2.	CHANETTE HICKS	443	
3.	Maureen Donovan	410	
4.	Amy Wetzel	399	
5.	Laura Haskins	389	
6.	Sandy Berry	380	
7.	Lisa Leftwich	371	
8.	Terri Garland	369	
9.	Carrie Mason	364	
10.	Vanessa Panousis	341	
3-F	POINT FIELD GOALS MADE (C	AREER)	
1.	Vanessa Panousis	269	

2.	Carrie Mason	200
3.	Lindsay Biggs	188
4.	Sarah Hicks	157
5.	Hannah Young	139
6.	Jeni Garber	127
7.	KENDYL BROOKS	117
8.	Monet Tellier	101
9.	Samantha Hill	85
10.	Dayna Sonovick	83

### **BLOCKED SHOTS (CAREER)**

1.	leva Kublina	256
2.	Susan Valvius	204
3.	Kim Seaver	136
4.	Taijah Campbell	135
5.	Jenny Root	133
6.	Erin Gibson	122
8.	REGAN MAGARITY	115
7.	Michelle Bain	109
9.	Amber Hall	105
10.	Kerri Gardin	91

### **REBOUNDS (CAREER)**

1.	Tere Williams	855
2.	leva Kublina	845
3.	Jenny Root	815
4.	Renee Dennis	792
5.	Kerri Gardin	784
6.	REGAN MAGARITY	766
7.	Erin Gibson	752
8.	Tammie Edwards	658
9.	Utahya Dye	645
10.	Susan Walvius	644

### THE LAST TIME IT HAPPENED

	AFFENED
THE TEAM	
Five scored in double figures	vs Pitt (1/11/18)
Six scored in double figures	vs Delaware State (12/30/16)
	1 03 vs High Point (11/11/07)
10+ made 3-point FG13 vs North Carolina (2/7/	
55-59% from the field	.581 at Miami (2/11/08)
60%+ from the field	.652 vs Wake Forest (2/22/09)
50+ points in the first half	53 vs Pitt (1/11/18)
50+ points in second half	56 vs North Carolina (2/7/18)
Won by 30-39 points	50 at Monmouth (12/12/17)
Won by 40-49 points	48 vs Maryland Eastern Shore
	(12/6/17)
Won by 50-59 points 50 at Monmouth (12/12/17	
Won by 60+ points 67 vs Wagner (11/10/17	
Had 15+ steals 16 vs Boston College (1/3/16	)
Scored 30+Taylor Emery (32) vs Virginia (2/11/1	
Scored 35+Brittany Cook (36) at Miami (2/11/08	
Two scored 20+ vs North Carolina (2/7/18	)
Taylor Emery (25), Regan Magarity (24) One scored 30, one score 20+vs Western Caroli	
	na (12/14/14)
Rachel Camp (33) and Vanessa Panousis (24) Three score 20+ vs Old Dominion (12/3/03	<b>`</b>
leva Kublina and Dawn Chriss (21), Erin Gibson	•
Two score 25+ vs Oklahoma State (12/20/94	
Christi Osbourne (27) and Jenny Root (25)	,
Back-to-back 20-point games Taylor Emer	
20 at Wake Forest, 32 vs Virginia,	3
Had 3 consecutive 20+ games Taylor Emer	N .
20 at Wake Forest, 32 vs Virginia, 25 at UNC	,
Had 20+ points, 10+ reboundsRegan Magarity (	28 & 12) vs Radford (12/3/17)
Had 30+ points, 10+ reboundsRachel Camp (33	
vs Western Carolina (12/14/14)	
Had 30+ points, 15+ reboundsUtahya Drye (30	& 16)
vs USC Upstate (2/2/09)	
Scored 20 points off the bench 20, Vanessa Pan	ousis at NC State (2/12/17)
Two had double-doubles at Illinois (11/30/17	)
Regan Magarity (20 points, 10 rebounds), Chane	tte Hicks (20 points, 13 assists)
Three had double-doublesvs North Carolina (1/2	2/17)
Regan Magarity (24 pts, 17 reb), Sidney Cook (1	6 pts, 13 reb), Chanette Hicks
(10pts, 10 assists)	
Had 15+ reboundsRegan Magarity (16) at Bosto	n College (2/26/17)
Had 20+ reboundsKerri Gardin (21) vs UVA (2/1	3/05)
Two had 10+ rebounds vs Monmouth (12/12/17	)
Regan Magarity (11) and Michelle Berry (11)	
Three had 10+ rebounds vs UMES (11/16/14	)
Taijah Campbell (10), Regan Magarity (10), Rach	• • •
Had 10+ assistsChanette Hicks (13) at Illinois (1	
Had 5+ stealsChanette Hicks (6) vs High Point (	
Had 5+ blocksRegan Magarity (6) vs Clemson (3	•
Made 10+ field goalsTaylor Emery (12) vs Duke	
Made 10+ free throwsTaylor Emery (10) vs UCF	
Made 5+ 3-pointersTaylor Emery (30) vs Duke (1	
Two made 5+ 3-pointersvs George Mason (11/1	5/15)

### 2017-18 VIRGINIA TECH ROSTERS

#	NAME	POS	#	NAME	VL	POS	HT	YR	HOMETOWN	HS/LAST SCHOOL
1	Taylor Emery	G	55	Celeste Akoro	-	F/C	6' 2"	Fr.	O'Fallon, III.	O'Fallon Township
2	Aisha Sheppard	G	20	Michelle Berry	-	F	6' 1"	r-So.	Miami, Fla.	Miami Country Day/Cal State Fullerton
3	Diandra DaRosa	G	40	Erinn Brooks	2	F	5' 10"	Jr.	Union Hall, Va.	Franklin County
10	Kendyl Brooks	G	10	Kendyl Brooks	1	G	5' 10"	So.	Harrisonburg, Va.	Spotswood
11	Regan Magarity	F	23	Rachel Camp	2	G	5' 10"	r-Jr.	Forest City, N.C.	East Rutherford
12	Chanette Hicks	G	3	Diandra DaRosa	1	G	5' 6"	Sr.	Pawtucket, R.I.	William E. Tolman/ASA College
14	Kaela Kinder	G	1	Taylor Emery	-	G	5' 10"	Jr.	Tampa, Fla.	Freedom/Gulf Coast State
20	Michelle Berry	F	12	Chanette Hicks	2	G	5' 6"	Jr.	Norfolk, Va.	Maury
	Sierra Votaw	F	25	Alexis Jean	-	F	6' 1"	Jr.	Port St. Lucie, Fla.	Treasure Coast/Palm Beach State
23	Rachel Camp	G	14	Kaela Kinder	1	G	5' 10"	So.	Inwood, N.Y.	Christ the King
25	Alexis Jean	F	11	Regan Magarity	2	F	6' 3"	r-Jr.	Norkopping, Sweden	Igelstavikens Gymnasium
40	Erinn Brooks	F	2	Aisha Sheppard	-	G	5' 9"	So.	Alexandria, Va.	St. John's HS
55	Celeste Akoro	F/C	22	Sierra Votaw	-	F	6' 1"	Fr.	Harrells, N.C.	Harrells Christian HS

### STAFF

Kenny Brooks Head Coach Britney Anderson Assistant Coach Jennifer Brown Assistant Coach Shawn Poppie Assistant Coach Greg Werner Strength and Conditioning Coach Tim Clark Director of Operations Erin Cash Athletic Trainer
Erin CashAthletic Trainer

### PRONUNCIATION GUIDE

AISHA Sheppard	Asia
DIANDRA DaRosa	Dee-on-druh
KENDYL Brooks	Kendall
REGAN Magarity	Ray-gan
CHANETTE Hicks	Shuh-net
KAELA KINDER	Kayla Kin-der
Sierra VOTAW	Vote-aw
CELESTE AKORO Sell-e	est A-core-oh

### WHERE THE HOKIES COME FROM

RHODE ISLAND	
NEW YORK	
SWEDEN	1

### HOKIES BY CLASS

SENIORS1
JUNIORS 6
SOPHOMORES 3
FRESHMEN3



## KENNY BROOKS © COACHBROOKSVT HEAD COACH - 2ND SEASON



### THE BROOKS FILE

Coaching Exp.: 16th	season, 2nd at Tech
Head Coach:16th	season, 2nd at Tech
Record at Tech:	
Record at JMU:	
Overall Record:	
Hometown:	Waynesboro, Va.
High School:	Waynesboro (1987)
College:	JMU (1992)
Playing Exp:	JMU (1988-91)
Family:	Wife – Chrissy
Children – Kendyl, Ch	lloe, Gabby, Nicholas

### COACHING HISTORY

Year	School	Position
2016-	Virginia Tech	Head Coach
2003-16	JMU	Head Coach
2002-03	JMU	Inter. Head Coac
1998-02	JMU	Assistant Coach
1994-98	VMI	Men's Ast. Coach

### POST SEASON SUCCESS

2017	WNIT Qtrs	Virginia Tech
2016	NCAA 1st Rd.	JMU
2015	NCAA 1st Rd.	JMU
2014	NCAA 2nd Rd.	JMU
2013	WNIT Qtrs	JMU
2012	WNIT Runner Up	JMU
2011	NCAA 1st Rd.	JMU
2010	NCAA 1st Rd.	JMU
2009	WNIT 2nd Rd.	JMU
2008	NCAA 3rd Rd.	JMU
2007	NCAA 1st Rd.	JMU
2006	WNIT 1st Rd.	JMU

### MOST TECH COACHING WINS

### OVER FIRST TWO SEASONS

<u>Coach</u>	Wins	Seasons
1. Bonnie Hendrickson	50	1997-99
2. Beth Dunkenberger	38	2004-06
3. Kenny Brooks	37	2016-
4. Carol Alfano	26	1978-80
5. Dennis Wolff	17	2011-13
6. Carolyn Owen	8*	1977-78
7. John Wetzel	7*	1976-77
*Only completed one se	ason as	head coach

Brooks joined the Hokies after an impressive 14-season stint as head coach at James Madison University where he compiled a record of 337-122 (.756), making him the winningest coach in that school's history. Brooks guided the Dukes to 11 consecutive postseason appearances, including six NCAA bids and five trips to the WNIT. Under his direction in 2015-16, JMU compiled a 27-6 record, including a 17-1 mark in conference play, as the Dukes made a third straight trip to the NCAA tournament.

Over 11 seasons at JMU, Brooks' squads never won fewer than 24 games, averaging 26.3 wins per year over that span. The Dukes won three consecutive (2014, 2015, 2016) Colonial Athletic Association championships under Brooks' tutelage and captured five conference titles over a seven season span. He was named CAA Coach of the Year for a fourth time in 2015-16, while his student-athletes also garnered CAA Player and Rookie of the Year honors.

Brooks registered winning campaigns in 13 of his 14 seasons in Harrisonburg, ascending to No. 23 in the AP Top 25 and No. 21 in the USA Today Coaches Poll in 2014-15 as his squad tied a school record with 29 victories. In 2013-14, he led the Dukes to their first NCAA Tournament victory since 1991 when his 11th-seeded Dukes knocked off sixth-seeded Gonzaga 72-63 in the first round. In 2007, the Dukes earned an at-large bid to the NCAA Tournament, marking only the second time a CAA team had received an at-large berth.

Under Brooks, James Madison tallied six CAA Players of the Year, three Rookies of the Year and two Defensive Players of the Year. The Dukes also earned 31 All-CAA selections, 11 Defensive team and 10 All-Rookie team selections during his tenure.

The Waynesboro, Virginia, native, has coached three WNBA Draft picks, including first-round pick Tamera Young and most recently (April 2016) second-round selection Jazmon Gwathmey, in addition to three other players who have signed professional contracts.

A 1992 graduate of James Madison, he played three seasons under legendary coach Lefty Driesell and made two NIT appearances while earning a degree in business management. He began his coaching career as a part-time assistant for the 1993-94 JMU men's squad that won the CAA Tournament and advanced to the NCAA tournament.

After four seasons as an assistant for the men's program at VMI (1994-98), he moved back to his alma mater as a men's assistant from 1998-2002. He was named interim women's head coach on Dec. 6, 2002 before taking over those duties on a full-time basis on March 21, 2003.

The Hokies Under Brooks Home	<u>2017-18</u>	Tech
Home	11-4	25-10
Road	5-4	11-11
Neutral	1-2	1-3
In non-conference games	11-2	27-4
In ACC games		
Won opening tip	7-2	19-4
Lost opening tip	10-8	18-20
Brooks' Record When		
Leading after the 1st quarter	9-1	24-9
Trailing after the 1st quarter	6-9	10-15
Tied after the 1st quarter	2-0	3-0
Leading at halftime	12-0	28-3
Trailing at halftime	4-8	8-19
Tied at halftime	1-2	1-2
Leading after 3rd quarter	14-0	32-1
Trailing after 3rd guarter	3-8	5-21
Tied after 3rd quarter		
Scores first	10-4	20-11
Opponent scores first	7-6	17-13
In games decided by less than 5 p	ots 0-3	5-4
In games decided by 6-10 points	4-2	10-8
In games decided by 11-15 point	s 1-1	3-2
In games decided by 16-20 point	s 3-3	5-6
In games decided by 21+ points.		14-4
In overtime games	0-0	1-0
Brooks' Team's High & Low W	ater Marks	
Largest halftime lead		
Largest halftime deficit		
Most points scored in a half		58
Fewest points scored in a half		9
Most points scored		99
Fewest points scored		27
Opponent most points scored	107	107
Opponent fewest points scored		32
Highest scoring quarter		39
Lowest scoring quarter		2
Opponent highest scoring quarter	r 31	32
Opponent lowest scoring quarter	4	4
Brooks' Teams For		
Day Games	6-6	16-13
Night Games (5 p.m. tip-off or late	er)11-4	
Monday Games	1-0	4-0
Tuesday Games	1-0	2-0
Wednesday Games	2-0	5-2
Thursday Games		
Friday Games		
Saturday Games		
Sunday Games		
Wearing White		
Wearing Maroon		
Wearing Orange		4-3
Wearing Black	1-3	2-6
Prouting Diaok		0

 FORMER PLAYERS IN THE PROS Brooks has guided several players to the pro ranks

 Tamera Young (JMU '08): Drafted in the First Round of the WNBA Draft

 Lauren Okafor (JMU '11): Drafted in the Third Round of the WNBA Draft

 Other palyers to sign professional contracts include:

 • Dawn Evans (JMU '11)

 • Toia Giggetts (JMU '15)

 • Sidney Cook (VT '17)

` '	00 · · · ·	2	•	
<ul> <li>Tarik Hislop (JMU '13)</li> </ul>	<ul> <li>Vanessa Panousis (VT '17)</li> </ul>			
<ul> <li>Kirby Burkholder (JMU '14)</li> </ul>	<ul> <li>Sami Hill (VT '17)</li> </ul>			

## **CASSELL COLISEUM** A TRUE HOME COURT ADVANTAGE




### CARILION CLINIC COURT

The court at Cassell Coliseum received a makeover during the summer months in 2017. Three iconic campus landmarks, Torgersen Bridge, Burruss Hall and the Pylons are depicted on the court, in addition to a Hokie Stone design surrounding the playing surface. Featured prominently near midcourt is the logo of Carilion Clinic, a proud supporter of Virginia Tech Athletics. The court was named Carilion Clinic Court at Cassell Coliseum as part of the partnership between Carilion Clinic and Virginia Tech Athletics.

### **CASSELL COLISEUM** FAST FACTS

Capacity	
Seasons of Women's Basketball	42nd
Virginia Tech record	395-195
Record under Kenny Brooks	25-10



### CASSELL COLISEUM - HOME OF THE HOKIES

For more than half a century, Cassell Coliseum has provided Virginia Tech with one of the greatest home venues in all of college sports. Winning has been the norm in the facility since its opening in 1961, and Cassell is perhaps even more exciting today than ever in its history.

Cassell serves as the home to Virginia Tech women's basketball, volleyball and wrestling programs, and in 2010-11, the Virginia Tech athletics department celebrated Cassell's 50th anniversary by bringing back many of the former great players and coaches in various sports who have played in the arena. Also, the first men's basketball team ever to play in Cassell was recognized.

Construction for the main portion of Cassell began in 1961, and though not completed, the Tech men's basketball team opened the arena on Jan. 3, 1962, with a 91-67 victory over Alabama. The team played in the building for two years before workers from T.C. Brittain and Company of Decatur, Ga., finished the building in December of 1964 at a cost of \$2.7 million.

For years, the arena was called the Virginia Tech Coliseum. But on September 17, 1977, Virginia Tech officials and friends dedicated the coliseum in honor of the late Stuart K. Cassell, who spearheaded the project. In the late 1950s, Cassell, who was the chief business officer at the time and later became the vice president of the school, saw the need for a new basketball arena to replace the outdated War Memorial Gymnasium, and he eventually managed to get the state legislature to approve the building of the 8,000-seat arena. Cassell, though, found a seat manufacturer that made seats a little smaller than normal seats and squeezed an extra 2,000 seats into the building, bringing the capacity to 10,000.

Since that time, Cassell Coliseum has undergone many renovations and additions to make it the building it is today. The latest addition came in the fall of 2013 when Tech officials hired Panasonic to install two new video scoreboards with high-definition LED displays on each end of the arena. The scoreboards are 18 feet high and 29 feet wide – more than double the size of the previous video scoreboards – and enhance the fan experience. Combined with a new video scoreboard for Lane Stadium, the Hokies' football home, and a new control room, the project cost nearly \$7 million.

Other improvements have been made. Prior to the 2003-04 season, the concourse area was renovated and now features more accessible concession areas, new flooring, video monitors that allow fans to watch the action when not in the arena and the addition of Hokie stone to many of the entrances to the seating area. In 2001-02, the seats were stripped of their original paint and refinished to retain their natural wood look. In 1996-97, workers replaced the roof of the facility and installed structural access to the heating and lighting systems. They also restored and resealed the exterior concrete walls and buttresses.

Through new projects, renovations and maintenance reserve projects, Cassell Coliseum has undergone approximately \$10 million in improvements over the past decade.

The athletics department has taken out some seats to make room for more seating for the handicapped, and also renovations in certain areas forced the need to eliminate some seating. The capacity of the building now sits at nearly 9,275.

Cassell Coliseum today ranks as one of the most difficult places for opposing teams to play and is considered one of the best home environments in all of college sports.



2017-18 (junior) - Recorded 22 points on 7 for 8 shooting from the field against Boston College ... Scored seven points against NC State in her ACC debut ... Recorded 16 points in the Hokies' win over High Point ... Tallied 25 points, including a 15-point first quarter against Monmouth ... Had nine points and five rebounds against Chattanooga ... Scored 19 points against Maryland Eastern Shore ... Recorded 10 points and seven rebounds against Radford ... Scored nine points against Illinois ... Added seven points against West Virginia ... Shot 9-of-9 from the free throw line en route to 20 points against Butler ... Scored 25 points on 10-for-14 shooting against Drexel in the Paradise Jam ... Tallied 21 points including 10-of-10 from the free throw line versus UCF ... Recorded seven points in the win over USC Upstate ... Poured in 20 points against Auburn ... Recorded 20 points and four 3-pointers in the season opener against Wagner.

#### **CAREER STATISTICS**

Year	GP GS	Made-Att	PCT.	Made-Att	PCT.	Made-Att	PCT.	OFF	DEF	Total	AVG.	Tot.	AVG.	то	BLK	STL	Tot. AVG	. Min
2017-18	27 27	168-339	.496	53-132	.402	97-1112	.866	45	80	125	4.6	46	1.7	32	14	29	496 18.0	886

АІЗПА
SHEPPARD
5-FOOT-9
FRESHMAN
GUARD
ALEXANDRIA, VIRGINIA
ST. JOHN'S HIGH SCHOOL



2017-18 Single-game highs	AS A HOKIE
14 (3x), last at UNC (2/07/18)POINTS	SAME
25 vs MDES (12/06/17)MINUTES	SAME
5 at Monmouth (12/12/17)FG MADE	SAME
11 vs Wagner (11/10/17) FG ATT FG ATT	SAME
4 (4x), last at UNC (2/07/18)	SAME
10 vs USC Upstate (11/17/17)3FG ATT	SAME
4 at Illinois (11/30/17) FT MADE	SAME
10 (2x), last vs UCF (11/19/17)FT ATT	
4 vs Radford (12/03/17)REBOUNDS	SAME
4 at Illinois (11/30/17) ASSISTS	SAME
3 at Monmouth (12/12/17)BLOCKS	SAME
2 (4x), last at Monmouth (12/12/17). STEALS	SAME

2017-18 (freshman): Scored 11 points against Boston College ... Tallied nine points in her ACC debut against NC State ... Scored eight points as the Hokies defeated High Point ... Hit four 3-pointers and tallied 14 points and three blocks against Monmouth ... Tallied nine points against The Shore ... Recorded seven points in the win over Radford ... Scored 13 points and dished out four assists against Illinois ... Scored 13 points on 4-of-6 shooting from beyond the arc against Butler ... Scored seven points versus UCF ... Hit four triples against USC Upstate and had 14 total points ... Tallied 11 points in the win over Auburn ... Recorded 10 points in her collegiate debut against Wagner.

High School: Lettered at St. John's Catholic High School for coach Jonathan Scribner ... MVP Award at She's Got Game and Art Turner Tournaments ... First Team WCAC ... Second Team D.C. All-Tournament ... All-USA Washington D.C. First Team ... Gatorade Player of the Year for Washington D.C. ... All-Metro Player of the Year ... USA Today High School All-American ... ESPN Hoop Gurlz 5-star recruit.

Year	GP G	S Made-Att	PCT.	Made-Att	PCT.	Made-Att	PCT.	OFF	DEF	Total	AVG.	Tot.	AVG.	то	BLK	STL	Tot. A	AVG.	Min
2017-18	<b>27</b> 1	63-166	.380	46-128	.359	17-21	.810	4	29	33	1.2	28	1.0	42	15	17	189	7.0	458

## DIANDRA DAROSA

5-FOOT-6 SENIOR GUARD PAWTUCKET, RHODE ISLAND ASA COLLEGE



2017-18 Single-game highs		AS A HOKIE
	POINTS	9 at NC State (2/12/17)
-	MINUTES	
	FG MADE	4 at NC State (2/12/17)
	FG ATT	
	3FG MADE	1 at UCF (11/19/16)
	3FG ATT	
	FT MADE	
	FT ATT	
	REBOUNDS	2 (4x), last vs Lou. (2/09/17)
	ASSISTS	3 vs Delaware St (12/30/16)
	BLOCKS	
	STEALS	1 (2x), last at Pitt (2/16/17)

2016-17 (junior)

- Played in 13 games, making one start
- Averaged 2.7 points, 0.8 rebounds, and 0.5 assists in 8.2 minutes per game

Prior to Virginia Tech

Attended ASA College... Averaged 14.1 points, 5.4 assists and 3.6 rebounds per game, helping the Avengers to the NJCAA Division I National Championship Tournament for the third consecutive season... During high school, earned Gatorade Player of the Camp at Syracuse camp during junior season.

#### **CAREER STATISTICS**

Year	GP	GS	Made-Att	PCT.	Made-Att	PCT.	Made-Att	PCT.	OFF	DEF	Total	AVG.	Tot.	AVG.	то	BLK	STL	Tot.	AVG.	Min
2016-17	13	1	13-37	.351	1-10	.100	8-10	.800	3	8	11	0.8	7	0.5	6	2	2	35	2.7	106
2017-18	-	-	-	-	-	-	-	-	-	-	-	-	-	-	-	-	-	-	-	-
Career	13	1	13-37	.351	1-10	.100	8-10	.800	3	8	11	0.8	7	0.5	6	2	2	35	2.7	106

KENDYL 2017-18 Single-game highs...... ... AS A HOKIE 14 at Chattanooga (12/10/17)...... .POINTS. .... 23 at Boston College (2/26/17) 38 vs WVU (11/25/17) ..... ...MINUTES ...... BROOKS 4 (3x), last vs MDES (12/06/17) ......FG MADE .. ...7 at Boston College (2/26/17) 11 at Chattanooga (12/10/17)..... ..... FG ATT.... ....14 vs Gardner-Webb (12/05/17) 4 (5x), last vs High Point (12/16/17)3FG MADE ...... .....7 at Boston College (2/26/17) 5-FOOT-10 10 vs MDES (12/06/17)..... .. 3FG ATT.... .. FT MADE. SOPHOMORE 3 at Wake Forest (2/15/18)... ... 3 at Wake Forest (2/15/18) 4 at Wake Forest (2/15/18). ..FT ATT .. ... 4 at Wake Forest (2/15/18) **GUARD** 5 (2x), last vs MDES (12/06/17) ...... REBOUNDS ... ..... 5 (3x), last vs Radford (12/03/17) .4 vs Notre Dame (2/02/17) 3 at Monmouth (12/12/17) .... ASSISTS. HARRISONBURG, VIRGINIA 2 at Monmouth (12/12/17) ..... .BLOCKS .... **SPOTSWOOD** 2 vs Wagner (11/10/17) ..... ... STEALS ..... .....2 (3x), last vs Wagner (11/10/17)

2017-18 (sophomore): Knocked down her 100th career 3-point field goal of her career against Boston College ... Scored 12 points against High Point ... Knocked down three triples against Monmouth ... Recorded a season best 14 points against Chattanooga ... Hit four 3's against Maryland Eastern Shore ... Grabbed a career-best five rebounds against Radford ... Scored six points and had four rebounds against Illinois ... Record six points in the games against West Virginia and Butler ... Knocked in two 3-pointers against Drexel ... Scored nine points against UCF ... Hit four triples against USC Upstate ... Had six points in the win over Auburn ... Hit four triples against Wagner.

2016-17 (freshman): Appeared in 32 games with four starts... Was third in the ACC among freshmen in 3-pointers made this season with 62... Set the Virginia Tech freshman class record for most 3-pointers in a season... Tallied 23 points on 7-of-12 from outside the arc, tying the second most threes in a game in program history and tying the most in a ACC game at Boston College... The seven treys also ties her for fourth overall and first in ACC contests this season for a single-game... Had 11 points at Penn State in the Sweet 16 of the WNIT with a trio of 3-pointers... Had first career start against Louisville... Knocked down five 3-pointers at Duke... Hit three 3-pointers for nine points at Auburn... Had 11 points and three rebounds against Bowling Green... Tallied 10 points and grabbed three boards in win over Gardner-Webb... Had two 3-pointers at Charleston for six points... Knocked down a trio of 3-pointers and a jumper for 11 points at UCF... Recorded six points and two blocks in collegiate debut versus Presbyterian.

Year	GP	GS	Made-Att	PCT.	Made-Att	PCT.	Made-Att	PCT.	OFF	DEF	Total	AVG.	Tot.	AVG.	то	BLK	STL	Tot.	AVG.	Min
2016-17	32	4	67-215	.312	62-188	.330	4-9	.444	14	47	61	1.9	18	0.6	26	4	11	200	6.3	721
2017-18	27	23	56-181	.309	55-176	.313	6-9	.667	10	44	54	2.0	22	0.8	20	4	11	173	6.4	688
Career	59	27	123-396	.311	117-364	.321	10-18	.556	24	91	115	1.9	40	0.7	46	8	22	373	6.3	1409



2017-18 Single-game highs	AS A HOKIE
28 vs Radford (12/03/17)POINTS	
40 vs Virginia (2/11/18)MINUTES	
11 vs Radford (12/03/17)FG MADE	12 vs George Mason (11/14/14)
22 vs Radford (12/03/17) FG ATT FG ATT	
2 (4x), last vs MDES (12/06/17) 3FG MADE	4 vs Nebraska (12/01/16)
6 vs Butler (11/24/17)3FG ATT	
6 (2x), last vs MDES (12/06/17) FT MADE	7 at Providence (11/23/14)
8 vs Drexel (11/23/17)FT ATT	9 at Providence (11/23/14)
13 (2x) last at UNC (2/07/18) REBOUNDS	
2 (3x), last vs WVU (11/25/17) ASSISTS	
4 vs USC Upstate (11/17/17)BLOCKS	6 vs Clemson (3/01/17)
4 vs WVU (11/25/17) STEALS	5 vs Boston College (1/03/16)

2017-18 (junior): Tallied a double-double with 14 points and 11 rebounds as the Hokies defeated Boston College ... Scored 17 points against NC State ... Recorded 17 points and 11 rebounds against High Point ... Tallied a doubledouble against Monmouth wirh 10 points and 11 rebounds ... Scored 14 points and had 10 rebounds in the win at Chattanooga ... Recorded 20 points against The Shore ... Set a new career-high with 28 points against Radford, also tallying a double-double with 12 rebounds ... Recorded a double-double with 20 points and 10 rebounds against Illinois ... Had 18 points, six rebounds and four steals against West Virginia ... Tallied 13 points and 11 rebounds against Butler ... Scored 12 points against Drexel ... Tallied a second consecutive double-double against UCF (12 points, 10 rebounds) ... Recorded a double-double versus USC Upstate with 16 points and 11 rebounds ... Recorded 12 points against Wagner.

#### **CAREER STATISTICS**

Year	GP	GS	Made-Att	PCT.	Made-Att	PCT.	Made-Att	PCT.	OFF	DEF	Total	AVG.	Tot.	AVG.	то	BLK	STL	Tot. AVG.	Min
2014-15	5	5	29-51	.569	0-3	.000	12-20	.600	16	37	53	10.6	9	1.8	15	8	3	70 14.0	153
2015-16	24	19	61-151	.404	8-34	.235	46-64	.719	54	84	138	5.8	20	0.8	61	15	24	176 7.3	557
2016-17	33	33	174-341	.510	33-95	.347	65-95	.684	122	194	316	9.6	32	1.0	82	51	25	446 13.5	1101
2017-18	27	27	139-321	.433	28-92	.304	68-98	.694	88	171	259	9.6	36	1.3	78	41	29	374 13.9	908
Career	89	84	403-864	.466	69-224	.308	191-277	.690	280	486	766	8.6	97	1.1	236	115	81	1066 12.0	2719

CHANETTE HICKS 5-FOOT-6 JUNIOR GUARD NORFOLK, VIRGINIA MAURY



2017-18 Single-game highs		AS A HOKIE
20 at Illinois (11/30/17)	POINTS	
40 vs UCF (11/19/17)	MINUTES	
10 at Illinois (11/30/17)	FG MADE	
17 at Illinois (11/30/17)	FG ATT	
1 (4x), last vs Georgia Tech (1/	25/18)3FG ATT	
8 vs USC Upstate (11/17/17)	FT MADE	9 vs Miami (2/23/17)
8 (2x), last vs UCF (11/19/17)	FT ATT	
7 at Illinois (11/30/17)	REBOUNDS	
13 at Illinois (11/30/17)	ASSISTS	
2 (2x), last vs Drexel (11/23/17	)BLOCKS	
6 (3x), last vs High Point (12/1)	6/17). STEALS	

2017-18 (junior): Dished out seven assists against Boston College while scoring 14 points ... Scored 14 points in the ACC opener against NC State ... Recorded a season-high 21 points, six steals and six assists against High Point ... Tallied 11 points and eight assists against Monmouth ... Had 13 points and two steals at Chattanooga, breaking the program record for steals in a career with 253 ... Recorded eight assists in the win over The Shore ... Had 12 points in the win over Radford ... Recorded 20 points, 13 assists, seven rebounds and six steals against Illinois ... Recorded nine points, four rebounds and four assists against West Virginia ... Recorded a double-double with 12 points and 12 assists against Butler ... Tallied 19 points, six assists and six steals against Drexel ... Recorded 15 points, eight assists and three steals versus UCF ... Had 12 points and four steals in the win over USC Upstate ... Tallied 14 points and four steals in the season opening win against Wagner.

Year	GP GS	Made-Att	PCT.	Made-Att	PCT.	Made-Att	PCT.	OFF	DEF	Total	AVG.	Tot.	AVG.	то	BLK	STL	Tot. AVG.	Min
2015-16	32 27	104-245	.424	1-7	.143	64-119	.538	36	94	130	4.1	134	4.2	89	8	91	273 8.5	954
2016-17	34 33	204-451	.452	7-38	.184	133-208	.639	23	103	126	3.7	178	5.2	97	17	123	548 16.1	1122
2017-18	23 16	102-218	.468	0-4	.000	74-110	.673	18	58	76	3.3	131	5.7	74	10	74	278 12.1	638
Career	89 76	410-914	.449	8-49	.163	271-437	.620	77	255	332	3.7	443	5.0	260	35	288	1099 12.3	2714



2017-18 (sophomore): Pulled down three rebounds against Radford ... Recorded six points and six rebounds against West Virginia ... Scored two points and had one assist versus UCF ... Pulled down four rebounds against USC Upstate ... Had two points and two rebounds against Wagner.

2016-17 (freshman): Appeared in 34 games for the Hokies... Tallied four points, three rebounds and an assist in the WNIT quarterfinals at Michigan... Had five rebounds versus Wake Forest... Tallied 10 points against Delaware St.... Pulled down 12 rebounds against Gardner-Webb... Added five points, three rebounds and an assist against Nebraska... Tallied five points, eight rebounds and four steals at Charleston... Grabbed seven rebounds versus Presbyterian.. Had two points, four rebounds, two assists and a block in collegiate debut against UNC Asheville.

#### CAREER STATISTICS

Year	GP	GS	Made-Att	PCT.	Made-Att	PCT.	Made-Att	PCT.	OFF	DEF	Total	AVG.	Tot.	AVG.	то	BLK	STL	Tot.	AVG.	Min
2016-17	34	0	28-71	.394	3-7	.429	6-17	.353	37	64	101	3.0	13	0.4	20	9	7	65	1.9	354
2017-18	14	0	7-19	.368	0-4	.000	11-15	.733	13	17	30	2.1	9	0.6	14	5	5	25	1.8	148
Career	48	0	35-90	.389	3-11	.273	17-32	.531	50	81	131	2.7	22	0.5	34	14	12	90	1.9	502

## MICHELLE BERRY

**REDSHIRT SOPHOMORE** 

FORWARD MIAMI, FLORIDA CAL STATE FULLERTON HOKIES


2017-18 Single-game highs	AS A HOKIE
15 vs Boston College (12/31/17)POINTS	AME
25 vs MDES (12/06/17)SINUTES	AME
7 vs Boston College (12/31/17)FG MADE	AME
11 vs Boston College (12/31/17) FG ATT	AME
1 (4x), vs vs Boston College (12/31/17)3FG MADE	AME
3 vs NC State (12/28/17)	AME
4 at Illinois (11/30/17) FT MADE	AME
10 (2x), last vs UCF (11/19/17)FT ATT	AME
4 vs Radford (12/03/17) REBOUNDS	AME
3 (2x), last at Monmouth (12/12/17) ASSISTS	AME
2 (3x), last vs BC (12/31/17)BLOCKS	AME
2 (2x), last vs Radford (12/03/17) STEALS	AME

2017-18 (sophomore): Pulled down 11 rebounds against Radford ... Scored 10 points and grabbed nine rebounds at Illinois ... Had three rebounds against Drexel ... Recorded six points and seven rebounds against USC Upstate ... Had four points and four rebounds versus Auburn ... Tallied 11 points and eight rebounds in her Virginia Tech debut against Wagner.

2016-17: Sat out due to NCAA transfer rules.

Prior to Virginia Tech: Attended Cal State Fullerton for freshman season where she appeared in and started 29 games... Averaged 14.5 points and 9.1 rebounds per game... Earned All-Big West Honorable Mention Team and All-Freshman Team... Played for Miami Country Day High School where she was a two-year letterwinner and helped the team to a pair of state titles... Averaged 14 points and 13 rebounds per game as a senior... Also played varsity soccer, earning First Team All-League honors.

Year	GP	GS	Made-Att	PCT.	Made-Att	PCT.	Made-Att	PCT.	OFF	DEF	Total	AVG.	Tot.	AVG.	то	BLK	STL	Tot.	AVG.	Min
2016-17	0	0	0-0	.000	0-0	.000	0-0	.000	0	0	0	0	0	0	0	0	0	0	0	0
2017-18	27	7	41-118	.347	4-18	.222	27-39	.692	44	107	151	5.6	16	0.6	35	6	14	113	4.2	493
Career	27	7	41-118	.347	4-18	.222	27-39	.692	44	107	151	5.6	16	0.6	35	6	14	113	4.2	493



High School: Ranked a three-star recruit by ESPN HoopGurlz ... Earned four letters at Burke South Central HS for coach Ron Determan ... Two-time All-Conference ... Played one year at Harrells Christian under Wayne Cannady ... Conference Player of the Year ... All-State ... All-Conference ... Played club ball for Dorian Williams and Hoop Dreams ... Also competed in cross-country, softball and volleyball.

Personal: Sierra Ann Votaw ... Born Aug. 19, 1997 ... Daughter of Troy Votaw and Ann Schwader ... Has three siblings; Dakota, Shayenn and Scarlett ... Cousin Morgan Johnson was a two-time Second Team All-Big Ten selection at the University of Iowa ... undeciced on a major.

#### **CAREER STATISTICS**

Year	GP	GS	Made-Att	PCT.	Made-Att	PCT.	Made-Att	PCT.	OFF	DEF	Total	AVG.	Tot.	AVG.	то	BLK	STL	Tot.	AVG.	Min
2017-18	0	0	0-0	.000	0-0	.000	0-0	.000	0	0	0	0	0	0	0	0	0	0	0	0

RACHEL CAMP 5-FOOT-10 REDSHIRT-JUNIOR GUARD FOREST CITY, NC EAST RUTHERFORD



2017-18 Single-game highs		AS A HOKIE
18 at Illinois (11/30/17)	POINTS	
33 vs WVU (11/25/17)	MINUTES	
7 at Illinois (11/30/17)	FG MADE	13 vs Western Carolina (12/14/14)
14 vs WVU (11/25/17)	FG ATT	
3 at Illinois (11/30/17)	3FG MADE	
4 at Illinois (11/30/17)	3FG ATT	7 (2x), last vs Virginia (1/01/15)
4 vs WVU (11/25/17)	FT MADE	
7 vs WVU (11/25/17)	FT ATT	15 vs East Tennessee St (11/29/14)
11 vs WVU (11/25/17)	REBOUNDS	
2 (2x) last at Monmouth (12/12/	'17). ASSISTS	6 vs Western Carolina (12/14/14)
1 vs MDES (12/06/17)	BLOCKS	2 at Pitt (2/12/15)
2 (4x), last at Monmouth (12/12	/17). STEALS	3 vs Radford (12/21/14)

2017-18 (redshirt junior): Scored seven points and grabbed six rebounds in the win over Boston College ... Scored six points and grabbed seven rebounds against High Point ... Tallied six points, four rebounds and two steals versus Monmouth ... Had five points at Chattanooga ... Recorded six points against The Shore ... Scored four points against Radford ... Tallied 18 points and six rebounds in the win over Illinois ... Recorded a double-double in her first start of the season against West Virginia, with 15 points and 11 rebounds ... Had seven points and four rebounds against Butler ... Recorded seven points, six rebounds and two steals against Drexel ... Scored a bucket against UCF ... Tallied seven points versus USC Upstate ... Scored two points and pulled down four rebounds against Auburn ... Tallied 10 points and six rebounds against Wagner.

Year	GP	GS	Made-Att	PCT.	Made-Att	PCT.	Made-Att	PCT.	OFF	DEF	Total	AVG.	Tot.	AVG.	то	BLK	STL	Tot.	AVG.	Min
2014-15	32	28	127-322	.394	22-79	.278	88-127	.693	76	102	178	5.6	58	1.8	92	8	21	364	11.4	886
2015-16	27	3	41-101	.406	7-28	.250	46-57	.807	21	53	74	2.7	17	0.6	41	1	13	135	5.0	383
2016-17	0	0	0-0	.000	0-0	.000	0-0	.000	0	0	0	0	0	0	0	0	0	0	0	0
2017-18	27	17	73-184	.397	12-48	.250	46-67	.687	59	79	138	5.1	38	1.4	58	6	18	204	7.6	662
Career	86	48	241-607	.397	41-155	.265	180-251	.717	156	234	390	4.5	113	1.3	191	15	52	703	8.2	1931




2017-18 (junior): Scored three points and grabbed five rebounds against Boston College ... Logged 13 minutes versus NC State after sitting out for seven games due to injury ... Scored six points and had nine rebounds against Butler ... Recorded a double-double (10 points, 12 rebounds) against Drexel ... Scored 18 points and had six rebounds versus UCF ... Recorded 19 points, eight rebounds, three assists, three blocks and three steals against USC Upstate ... Had 11 points and 14 rebounds against Auburn ... Scored 16 points and pulled down four rebounds against Wagner.

Prior to Virginia Tech: Played at Palm Beach State in 2016-17, starting 26 games, averaging 19.6 points and 9.8 rebounds ... Was named the Southern Conference Player of the Year ... First Team All-American ... Was an All-Tournament Selection ... Played for Kennesaw State in 2015-16, playing in 20 games averaging 3.3 points and 2.7 rebounds.

#### CAREER STATISTICS

Year	GP	GS	Made-Att	PCT.	Made-Att	PCT.	Made-Att	PCT.	OFF	DEF	Total	AVG.	Tot.	AVG.	то	BLK	STL	Tot.	AVG.	Min
2017-18	20	17	60-157	.382	16-59	.271	24-39	.615	30	89	119	6.0	19	1.0	35	15	13	160	8.0	480



2017-18 (junior): Has seen time in the wins over UCF, USC Upstate and Wagner.

2016-17 (sophomore): Appeared in 18 games with one start for the Hokies... Grabbed two rebounds against Miami... Had first career start at Georgia Tech... Recorded five points against Delaware State... Had four points versus Central Connecticut State... Tallied two points against Presbyterian.

2015-16 (freshman): Appeared in five games ... Made collegiate debut vs. College of Charleston... Scored her first collegiate points vs. Charleston ... Grabbed a rebound against Furman ... Also appeared in games against Wofford, Morgan State and Clemson.

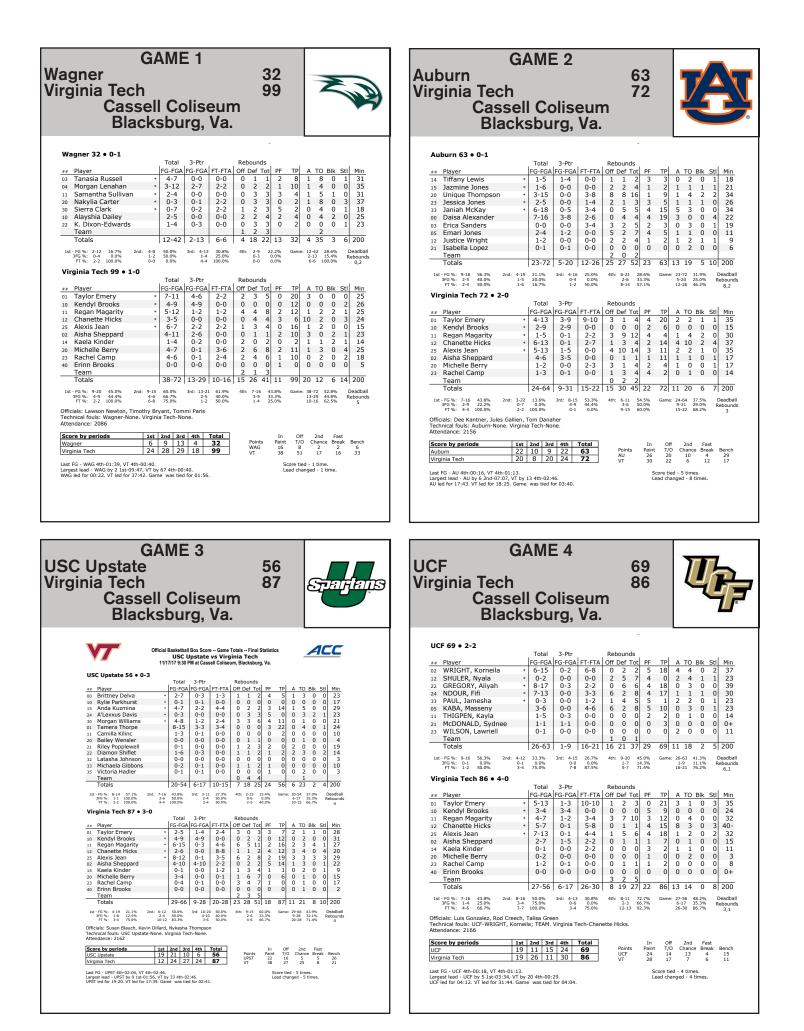
Year	GP	GS	Made-Att	PCT.	Made-Att	PCT.	Made-Att	PCT.	OFF	DEF	Total	AVG.	Tot.	AVG.	то	BLK	STL	Tot.	AVG.	Min
2015-16	5	0	1-2	.500	0-0	.000	0-0	.000	0	1	1	0.2	0	0.0	0	0	0	2	0.4	7
2016-17	18	1	6-18	.333	0-0	.000	3-4	.750	7	9	16	0.9	0	0.0	7	0	0	15	0.8	81
2017-18	11	0	0-1	.000	0-0	.000	1-2	.500	1	1	2	0.2	0	0.0	2	0	0	1	0.1	39
Career	34	1	7-21	.333	0-0	.000	4-6	.667	8	11	19	0.6	0	0.0	9	0	0	18	0.5	127

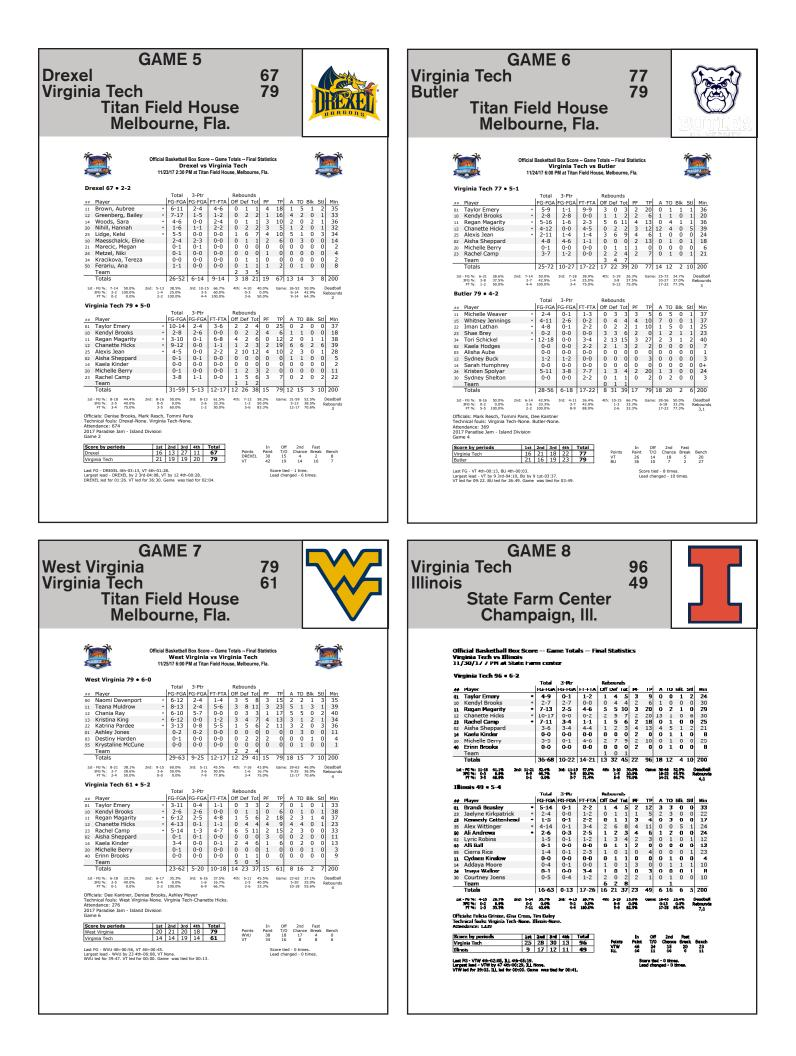
#### **CELESTE** 2017-18 Single-game highs. AS A HOKIE ..POINTS ... SAME MINUTES ... SAME **AKORO** FG MADE SAME SAME .FG ATT.. 3FG MADE. SAME 6-FOOT-2 3FG ATT... SAME SAME FRESHMAN FT MADE. FT ATT SAME FORWARD/CENTER REBOUNDS SAME ASSISTS SAME **O'FALLON, ILLINOIS** BLOCKS. SAME HOKIES **O'FALLON TOWNSHIP** STEALS. SAME

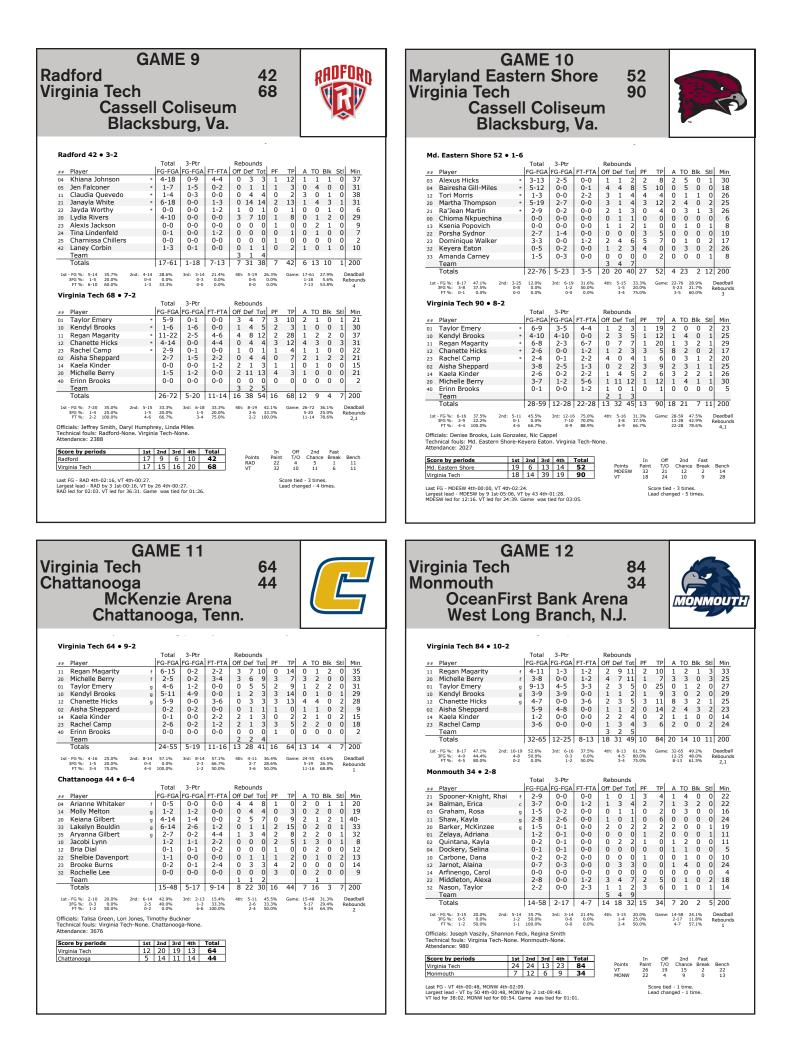
High School: Tabbed a three-star recruit by ESPN HoopGurlz and ranks 14th among post players... Was a Southwestern third team all-conference selection and is a two-time All-State Honorable Mention honoree... Averaged nine points, nine rebounds and five blocks per game as a junior... Second Team All-STL/Southern III. after leading the region in blocks... Set an all-time record with 14 blocks in a playoff game... Played club ball for Best Choice United and led the team to victory at the Brandon Clay Summer Invitational... Helped the team to the finals at Deep South Classic... Was a U-17 Olympic Trials finalist in 2016 and was a third round finalist at the U-16 trials in 2015.

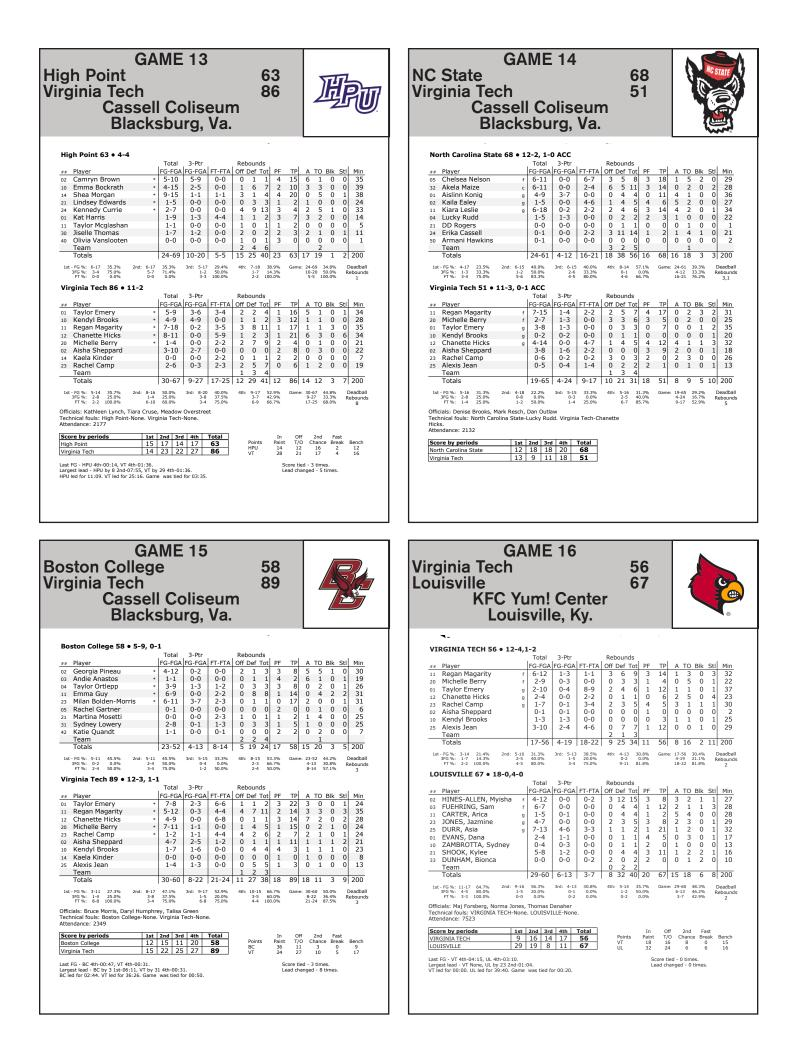
Personal: Celestine Abigale Akoro ... Born June 15, 1999 ... Daughter of Ian and Melanie Akoro ... Has two sibling Isabelle and Ben ... Mother played basketball at Chester High where she still holds the all-time scoring, rebound and blocks records and went on to play at John Logan and Pittsburg State ... Father played in Kenya before coming to the U.S. to compete for Pittsburg State ... Plans to major in pharmacy.

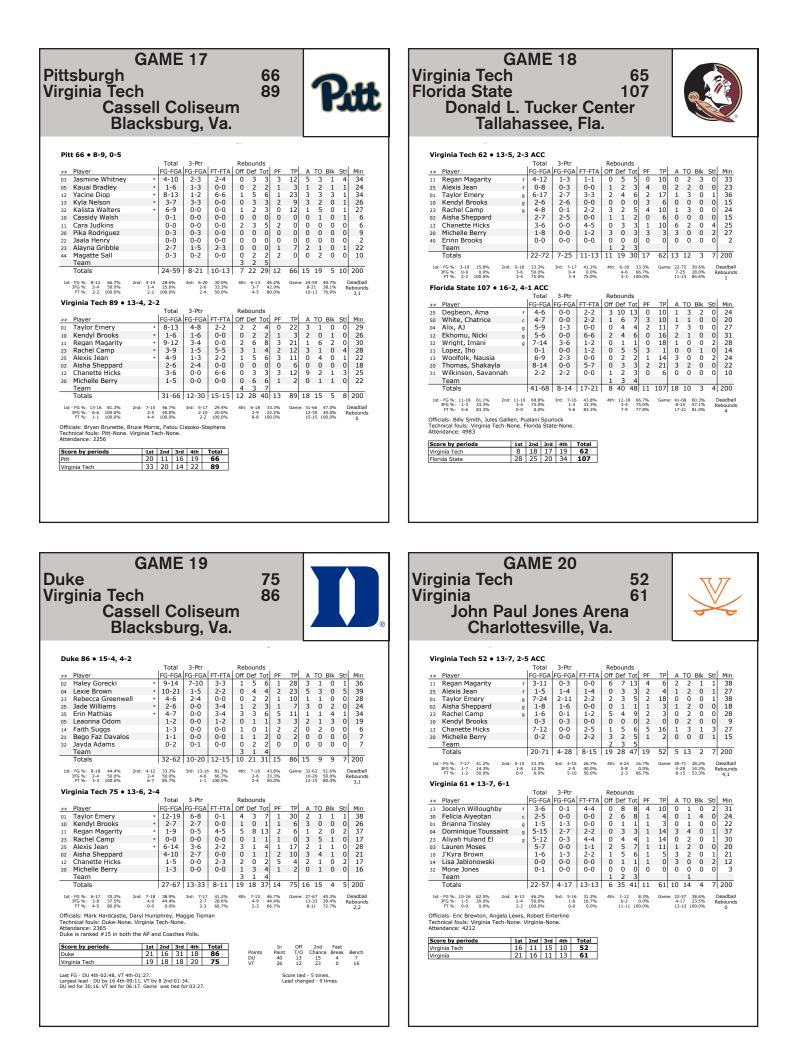
Year	GP	GS	Made-Att	PCT.	Made-Att	PCT.	Made-Att	PCT.	OFF	DEF	Total	AVG.	Tot.	AVG.	то	BLK	STL	Tot.	AVG.	Min
2017-18	0	0	0-0	.000	0-0	.000	0-0	.000	0	0	0	0	0	0	0	0	0	0	0	0











**GAME 21 GAME 22** 62 Georgia Tech Miami 82 Virginia Tech 68 Virginia Tech 68 **Cassell Coliseum Cassell Coliseum** Blacksburg, Va. Blacksburg, Va. Georgia Tech 62 • 13-8, 2-6 Miami 82 • 15-7, 5-4 Total 3-Ptr 3-Ptr Rebounds Total Rebounds TO Blk 3 0 2 0 2 0 0 2 3 2 3 2 TP 6 2 12 Stl 0 0 0 0 Player Elo Edeferioka A TO 1 1 1 0 Min 29 14 23 31 34 8 22 8 29 2 2 Player Endia Banks Min 22 23 29 16 29 25 18 7 28 3 ## 11 13 TO BI PF TP 4 5 7 22 A 2 3 3 0 0 *# #* 0 0 1 2 1 1 4 4 2 Shaneese Bailey Mykea Gray Lorela Cubaj Chanin Scott 04 24 1 2 05 33 Francesca Pan 5 12 0 3 21 Emese Hof Erykah Davenport 0 Kierra Fletcher 1 30 00 12 13 Keyanna Harris Sarah Mortensen Taylor Mason 4-5 3-5 1-3 1-1 2-3 1-1 4-5 0-0 0-0 8 10 000 00 Imani Tilford 2 13 1 3 0 2 8 0 Kaylan Pugh Breanna Brown 8 3 14 0 0 1 2 0 2 2 3 0 0 01 12 1 8 3 0 2 15 0 0 1 1 0 3 0 1 0 20 Kelsey Marshall 51 Serena-Lynn Geldof 5-10 0-1 Zaire O'Neil 2-7 0-0 2-2 0-2 0 21 Zaire O'Iven 55 Antonia Peresson 1 0 1 1 0 0 2 2 36 17 Team Totals Team Totals 7-16 25-33 14 22 62 9 9 4 3 200 25-56 82 10 15 4 6 200 
 1st - FG %:
 5-15
 33.3%
 2nd:
 8-22
 36.4%

 3FG %:
 1-3
 33.3%
 0-1
 0.0%

 FT %:
 1-2
 50.0%
 1-1
 100.0%
 3rd: 9-17 52.9% 0-0 0.0% 3-6 50.0% 4th: 6-21 0-1 0-6 Deadball Rebounds 
 1st - FG %:
 7-17
 41.2%
 2nd:
 7-13
 53.8%

 3FG %:
 2-2
 100.0%
 4-6
 66.7%

 FT %:
 4-7
 57.1%
 9-13
 69.2%
 3rd: 8-16 50.0% 1-4 25.0% 2-2 100.0% 4th: 3-10 30.0% 0-4 0.0% 10-11 90.9% 28.6% 0.0% 0.0% 28-75 37.3% 1-5 20.0% 5-15 33.3% 25-56 44.6% 7-16 43.8% 25-33 75.8% Deadball Rebounds Virginia Tech 68 • 14-7, 3-5 Virginia Tech 78 • 14-8, 3-6 Total 3-Ptr Total 3-Ptr Rebounds Rebounds 
 Stl
 Min

 0
 36

 0
 23

 1
 34

 0
 35

 1
 21

 0
 15

 1
 29

 0
 4

 0
 3

 FG-FGA
 FG-FGA
 FT-FTA
 Off
 Def
 Tot

 8-15
 2-5
 5-6
 2
 0
 2

 5-14
 0-4
 2-3
 5
 7
 12

 A
 TO
 Blk
 Stl
 Min

 1
 1
 1
 1
 37

 2
 3
 1
 1
 38

 0
 2
 0
 0
 11

 2
 0
 1
 0
 20

 FG-FGA
 FG-FGA
 FT-FTA
 Off
 Def
 Tot
 PF

 6-12
 1-4
 1-2
 2
 6
 8
 1

 1-5
 1-5
 0-0
 0
 0
 0
 3
 Player
 Taylor Emery
 Regan Magarity
 Michelle Berry Player Taylor Emery Kendyl Brooks TO Blk 3 1 0 0 PF TP ## 01 10 TP А 23 12 6-12 1-5 5-9 9-15 14 3 17 25 3 1 1 3 1 0 8095213121 

 3
 7
 12
 1
 12
 2
 3
 1
 1

 1
 2
 3
 5
 2
 4
 2
 0
 1
 0

 2
 3
 5
 2
 4
 2
 0
 1
 0

 1
 3
 4
 0
 11
 2
 0
 0
 0

 1
 1
 2
 1
 6
 0
 0
 0
 0

 3
 6
 2
 4
 4
 5
 0
 3

 2
 3
 5
 2
 4
 4
 5
 0
 3

 3-4 6-7 0-0 1-1 5-8 0-0 0-0 0-2 2-4 3-9 4-8 11 20 33 19 4-6 1-4 5 1 0-1 0-1 0-0 0-0 11 Regan Magarity Rachel Camp 4 3 5 2 3 2 4 2 5 2 2 1 2 1 0 23 Rachel Camp 23 0-5 2-7 4-7 25 02 214 25 Alexis Jean 02 Aisha Sheppard 1-5 3-7 1-2 0-0 Alexis Jean 0-1 1-5 0 0 2 0 2 0 Aisha Shennard 10 Kendyl Brooks 12 Chanette Hicks 0-0 0-0 Chanette Hicks Kaela Kinder Michelle Berry 0-0 0-0 0-1 13 0 0 2-5 2-5 18 2 2 0 12 14 0-1 0-0 0-2 0 0 2-12 0 1 0 Team Totals 2 3 26-69 8-29 8-11 17 31 5 48 12 20 68 11 12 9 5 200 Team Totals 27-62 8-26 16-22 13 19 32 24 78 11 16 3 200 5 4th: 6-12 50.0% 2-6 33.3% 5-7 71.4% Game: 26-69 37.7% 8-29 27.6% 8-11 72.7% 
 1st - FG %:
 9-17
 52.9%
 2nd:
 5-21
 23.8%
 3rd:
 6-19
 31.6%

 3FG %:
 3-6
 50.0%
 1-8
 12.5%
 2-9
 22.2%

 FT %:
 0-0
 0.0%
 1-2
 50.0%
 2-2
 100.0%
 Deadball Rebounds 1st - FG %: 6-17 35.3% 3FG %: 2-10 20.0% FT %: 0-0 0.0% 2nd: 5-12 41.7% 1-6 16.7% 5-7 71.4% 3rd: 9-18 50.0% 3-6 50.0% 6-8 75.0% 4th: 7-15 46.7% 2-4 50.0% 5-7 71.4% 27-62 43.5% 8-26 30.8% 16-22 72.7% Deadball Rebounds Officials: Joseph Vaszily, Mark Resch, Erika Harriman-Camarota Technical fouls: Georgia Tech-None. Virginia Tech-None. Attendance: 2179 Officials: Karen Preato, Kathleen Lynch, Dawn Marsh Technical fouls: Miami-None. Virginia Tech-None. Attendance: 2878 
 1st
 2nd
 3rd
 4th
 Total

 12
 17
 21
 12
 62

 21
 12
 16
 19
 68
 Score by periods Off T/O 18 7 2nd Fast Chance Break 23 2 13 2 In Paint 46 30 Points GT VT Bench 25 21 
 1st
 2nd
 3rd
 4th
 Total

 20
 27
 19
 16
 82

 14
 16
 27
 21
 78
 Score by periods In Paint 30 26 2nd Fast Chance Break 17 5 12 3 Georgia Off T/O 19 11 Points UM VT Bench 38 Virginia Tech Miam Virginia Tech Last FG - GT 4th-00:18, VT 4th-04:28. Largest lead - GT by 5 3rd-01:59, VT by 11 2nd-09:03. GT led for 07:11. VT led for 30:46. Game was tied for 02:03 Score tied - 3 times. Lead changed - 4 times Last FG - UM 4th-03:17, VT 4th-00:08. Largest lead - UM by 17 2nd-00:28, VT by 2 1st-08:57. UM led for 36:52, VT led for 00:20, Game was tied for 02:37. Score tied - 1 time. Lead changed - 1 time **GAME 23** GAME 24 Virginia Tech 73 Virginia Tech 90 64 North Carolina 74 Syracuse Carrier Dome Carmichael Arena Chapel Hill, N.C. Syracuse, N.Y. Virginia Tech 90 • 16-8, 5-6 ACC Virginia Tech 73 • 15-8, 4-6 ACC Total 3-Ptr Rebounds 3-Ptr Rebounds 
 A TO
 Blk
 Stl
 Min

 4
 7
 0
 1
 30

 1
 2
 0
 0
 17

 2
 0
 0
 1
 37

 3
 0
 0
 0
 33

 1
 1
 0
 128

 0
 1
 1
 0
 14

 2
 2
 0
 3
 21
 FG-FGA FG-FGA FT-FTA Off Def Tot PF FG-FGA FG-FGA FT-FTA Off Def Tot Player PF TP ## Player TP A TO Blk Stl Min \*\* 
 Def Tot

 13
 13

 3
 5

 4
 5

 2
 3

 3
 4

 2
 2

 3
 5

 0
 0

 2
 2

 A
 IO
 Bik

 4
 3
 1

 0
 3
 1

 6
 2
 0

 1
 1
 0

 3
 3
 0

 0
 1
 0

 2
 1
 0

 2
 1
 0
 0-2 0-1 2-6 3-10 2-4 0-2 0-0 3-5 0-3 3-5 2-7 1-1 4-7 0-0 5-6 1-2 6-6 0-0 4-4 0-0 3-3 Rachel Camp 11 Regan Magarity 25 Alexis Jean 01 Taylor Emery 8-11 1-8 8-15 24 3 25 23 25 1-6 2-4 2-6 0-0 4-6 1-2 2-6 0-0 6-7 8 3 7 4 6 1 2 2 2 1 2 0 4 10 4 9 4 10 1 0 0 0 0 3 0 0 0 2 1 1 1 3 0 3 1 2 1 1 32 21 37 35 27 Alexis Jean Taylor Emery 7-18 20 10 12 1 3 2 4 2-7 3-4 5-8 2-4 10 Kendyl Brooks 3-10 4-11 10 Kendyl Brooks Rachel Camp 6 11 1 11 Regan Magarity 23 0 0 1 2 14 7 0 1 1 1 8 Aisha Sheppard Michelle Berry 0 1 23 24 02 Aisha Sheppard 0-2 6-11 0 02 Chanette Hicks 18 20 40 Erinn Brooks Team Totals 0 0 0 2 7 32 Kaela Kinder Michelle Berry 0-0
2-6 0-0 0-0 1-2 0-0 0 0 0 0 0 2 0-0 0-0 0-0 0 0 0 0 0 1 29-57 13-28 19-21 39 11 90 16 14 2 7 200 Team 8 56 17 25-68 7-25 16-29 18 38 73 13 14 5 200 Totals 4th: 6-12 50.0% 1-5 20.0% 11-12 91.7% 
 1st - FG %:
 7-18
 38.9%
 2nd:
 5-10
 50.0%

 3FG %:
 4-9
 44.4%
 2-5
 40.0%

 FT %:
 1-1
 100.0%
 3-4
 75.0%
 3rd: 11-17 64.7% 6-9 66.7% 4-4 100.0% Game 29-57 50.9% 13-28 46.4% 19-21 90.5% Deadball Rebounds Game: 25-68 36.8% 7-25 28.0% 16-29 55.2% 
 1st - FG %:
 5-20
 25.0%
 2nd:
 6-15
 40.0%

 3FG %:
 0-7
 0.0%
 3-5
 60.0%

 FT %:
 0-4
 0.0%
 3-4
 75.0%
 3rd: 6-16 37.5% 4-9 44.4% 5-8 62.5% 4th: 8-17 47.1% 0-4 0.0% 8-13 61.5% Deadball Rebounds North Carolina 74 • 14-10, 4-7 ACC Syracuse 64 • 17-6, 5-5 ACC Total 3-Ptr Rebound 
 PF
 TP

 3
 4

 3
 18

 3
 5

 2
 14

 1
 20

 1
 4

 1
 3

 1
 6

 0
 0
 Total 3-Ptr Rebounds FG-FGA FG-FGA FT-FTA Off Def Tot PF FG-FGA FG-FGA FT-FTA Off Def Tot 
 Off Def Tot

 0 ff Def Tot

 5

 6

 11

 4

 9

 13

 2

 0

 4

 1

 5

 0

 2

 0

 3

 2

 0

 0

 0

 1

 2

 3

 3

 3

 3

 3

 3

 3

 3

 3

 3

 3

 4

 1

 3

 3

 3

 3

 4

 5

 5

 6

 7

 1

 1

 1

 1

 1

 1

 1

 1

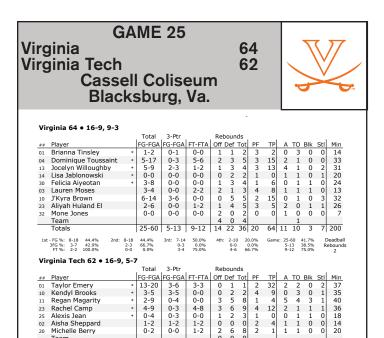
 <tr ## Player A TO Blk Stl Min 27 Player TP A TO Blk Stl Min 30 Murray, Jaei,... 44 Bailey, Janelle 01 Koenen, Taylor Murray, Jaelynn 0-0 2-2 0-0 3 6 7 13 1 1 0 2 0 1 2 0 0 1 0 3 6 0 2 2 0 2-3 0-0 88 0-0 2-5 1-9 0-6 1-9 0-0 0-0 4-11 0-3 0-0 1-3 1-8 2-5 22 Amaya Finklea-Guity 32 Miranda Drummond 8-19 3-7 2-7 1-2 0-0 7 0 0 0 0 0 1 2 0 0 21 36 37 38 28 11 2 21 6 37 24 / 13
1 1
4 5
2 3
0 0
0 0
2 2
0 0
3 3 2-8 1 0 13 0 2 0 Digna Strautmane Tiana Mangakahia Gabrielle Cooper 8-20 6-19 1-11 Cherry, Jamie Kea, Paris Jones, Jocelyn 3-3 2-5 0-0 24 35 40 8 10 22 04 8 3 1 3 3 1 0000 020 3-5 4-4 0-0 0-0 0-0 0-0 0-0 0-0 20 16 1 2 3 1 0 0 0 5-15 8-17 1 2 5 0 0 0 0 0 1 0 0 0 0 0-0 0 2-2 3 0 0 0-0 0-0 4-11 0-0 0-0 0-0 0 0 0 0 1 0 0 0 0 0 0 0 01 Raven Fox Chelayne Bailey 15 20 Smith, Olivia Church, Leah 1-2 2-5 1-2 2-5 0 1 1 25 02 23 Isis Young 44 Jasmine Nwajei 12 1 1 34 Van Nes, Naomi 0-0 0-0 0 3 Team Totals 0-3 0 30-71 7-10 Team Totals 7-23 11 22 33 15 74 14 12 0 7 200 24-78 8-43 64 17 11 8-11 1 7 200 3rd: 7-16 43.8% 0-2 0.0% 1-2 50.0% 1st - FG %: 6-17 35.3% 3FG %: 1-5 20.0% FT %: 5-6 83.3% 2nd: 8-18 44.4% 3-7 42.9% 0-0 0.0% 4th: 9-20 45.0% 3-9 33.3% 1-2 50.0% Game: 30-71 42.3% 7-23 30.4% 7-10 70.0% Deadball Rebounds 1st - FG %: 5-20 25.0% 3FG %: 0-7 0.0% FT %: 2-2 100.0% 2nd: 7-22 31.8% 1-11 9.1% 1-3 33.3% 3rd: 5-18 27.8% 2-12 16.7% 3-4 75.0% 4th: 7-18 38.9% 5-13 38.5% 24-78 30.8% 8-43 18.6% 8-11 72.7% Deadball Rebounds Officials: Eric Brewton, Bryan Enterline, Gina Cross Technical fouls: Virginia Tech-None. North Carolina-None. Attendance: 2744 Officials: Billy Smith, Norma Jones, Tiara Cruse Technical fouls: Virginia Tech-None. Syracuse-None. Attendance: 1416 
 1st
 2nd
 3rd
 4th
 Total

 19
 15
 32
 24
 90

 18
 19
 15
 22
 74
 Score by periods Score by periods 
 1st
 2nd
 3rd
 4th
 Total

 10
 18
 21
 24
 73

 12
 16
 15
 21
 64
 Virginia Tech North Carolina Virginia Tech Svracuse



1-2 0-0

23-51 7-23 0 0 9 22 0 31 16

9-15

 Ist - FG %:
 4-14
 28.6%
 2nd:
 4-10
 40.0%
 3rd:
 7-13
 53.8%
 4th:
 8-14
 57.1%
 Game:
 23-51
 45.1%
 Deadball

 3FG %:
 0-6
 0.0%
 1-4
 25.0%
 3-8
 37.5%
 3-5
 60.0%
 7-23
 30.4%
 Rebounds

 FT %:
 2-2
 100.0%
 2-4
 50.0%
 0-0
 0.0%
 5-9
 55.6%
 9-15
 60.0%
 7

5 200

5

62 11 13

In Off 2nd Fast Points Paint T/O Chance Break Bench VA 20 16 23 2 28 VT 16 16 10 4 5

Score tied - 1 time. Lead changed - 2 times.

02 Aisha Sheppard 20 Michelle Berry

Officials: Jules Gallien, Kevin Sparrock, Talisa Green Technical fouls: Virginia-None. Virginia Tech-None. Attendance: 2733 Commonwealth Clash Game

Last FG - VA 4th-00:38, VT 4th-02:06. Largest lead - VA by 23 3rd-05:00, VT by 3 4th-01:41. VA led for 36:50. VT led for 01:28. Game was tied for 01:42.

 Score by periods
 1st
 2nd
 3rd
 4th
 Total

 Virginia
 21
 18
 17
 8
 64

 Virginia Tech
 10
 11
 17
 24
 62

Team Totals

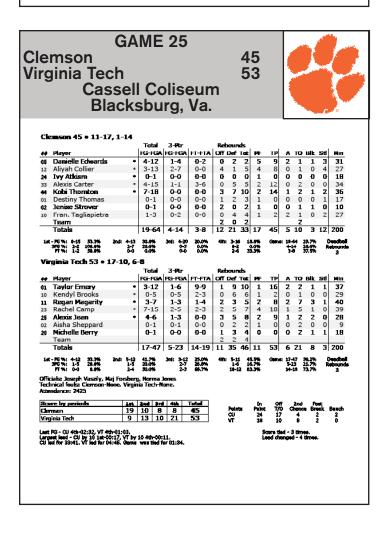
Virginia Tech 56 • 16-:												
	10, 5-	-8 ACC Total	3-Ptr		Del	oounc	le.					
## Player			FG-FGA	ET ETA		Def 1		F ТР	A	то		Stl Min
11 Regan Magarity	f	6-13	0-1	1-1	4			2 13	1	4	1	0 37
25 Alexis Jean	f	3-5	2-3	0-0	1	4	5		0	1	1	2 24
01 Taylor Emery	g	9-17	1-5	1-2	1	2		L 20	2	3	1	4 39
10 Kendyl Brooks	q	0-5	0-5	3-4	0	1		2 3	2	0	0	0 28
23 Rachel Camp	q	2-7	0-0	1-1	1	Ō		5	2	6	Ö	0 37
02 Aisha Sheppard	3	1-5	1-5	0-0	0	1		L 3	0	3	Ő	0 19
20 Michelle Berry		2-4	0-1	0-0	3	0	3 (		0	0	0	0 13
40 Erinn Brooks		0-0	0-0	0-0	0	0	0 (	0 0	0	0	0	0 3
Team					2	3	5					
Totals		23-56	4-20	6-8	12	18	30	7 56	7	17	3	6 200
1st - FG %: 5-19 26.3% 2nd 3FG %: 1-9 11.1% FT %: 0-0 0.0%	: 4-13 0-3 1-1	30.8% 0.0% 100.0%	3rd: 7-11 2-4 4-6	63.6% 50.0% 66.7%	4th:	7-13 1-4 1-1	53.8% 25.0% 100.0%	6	e: 23- 4-2 6-	2 2	1.1% 0.0% 5.0%	Deadba Rebound 1
Wake Forest 73 • 12-1		Total FG-FGA	3-Ptr FG-FGA		Off	Dound Def 1	fot P			то		Stl Min
41 Elisa Penna	f	9-16	2-4	0-0	0	3	3		1	0	0	4 38
44 Ona Udoh	f	2-4	0-0	0-0	2	2		2 4	0	2	1	0 12
02 Amber Campbell 05 Gina Conti	g	6-12 1-5	0-1	0-0 0-0	1	1		3 12 ) 2	1 10	5	1	2 35 1 24
14 Alex Sharp	g	7-14	0-1	0-0	4	-	11 0		5	2	0	2 38
				0-0		0	0 0					0 1
		0-0	0-0	0-0	0				1 0	0	0	
00 Maya Banks		0-0	0-0	0-0	0	3	4 0		0	0	0	1 25
00 Maya Banks							4 (			-		
00 Maya Banks 11 Ivana Raca		3-5	2-4	1-2	1	3	4 (	) 9 L 0	2	1	Ō	1 25
<ul> <li>Maya Banks</li> <li>Ivana Raca</li> <li>Raegyn Branch</li> <li>Tyra Whitehead Team</li> </ul>		3-5 0-2 6-9	2-4 0-1 0-0	1-2 0-0 0-0	1 0 5 3	3 1 4 1	4 ( 1 : 9 4	) 9 L 0 4 12	2 0 1	1 0 2	0 1 0	1 25 0 6 1 21
<ul> <li>Maya Banks</li> <li>Ivana Raca</li> <li>Raegyn Branch</li> <li>Tyra Whitehead</li> </ul>		3-5 0-2	2-4 0-1	1-2 0-0	1 0 5	3 1 4 1	4 0	) 9 L 0 4 12	2 0 1	1	0 1 0	1 25 0 6
00 Maya Banks 11 Ivana Raca 21 Raegyn Branch 42 Tyra Whitehead Team Totals	: 11-18 2-3 0-0	3-5 0-2 6-9	2-4 0-1 0-0	1-2 0-0 0-0	1 0 5 3 16	3 1 4 1	4 ( 1 : 9 4	) 9 L 0 4 12 L 73	2 0 1	1 0 2 12	0 1 0	1 25 0 6 1 21
00         Maya Banks           11         Ivana Raca           21         Raegyn Branch           42         Tyra Whitehead           Team         Totals           3r6 %: 15         200%           776: 15         200%           776: 15         200%           76: 15         200%           76: 15         200%           76: 15         200%           76: 15         200%           76: 15         200%           76: 15         200%           76: 15         200%           76: 15         200%           76: 15         200%           76: 15         200%           76: 15         200%           76: 15         200%           76: 15         200%           76: 15         200%           76: 15         200%           76: 15         200%           76: 16         15           76: 17         16           76: 17         16           76: 18         16           76: 18         16           76: 18         16           76: 18         16           76	: 11-18 2-3 0-0 Smith, Jone. W	3-5 0-2 6-9 34-67 61.1% 66.7% 0.0% Pualani S /ake Fore 2nd 3rc	2-4 0-1 0-0 3rd: 6-15 1-3 0-0 purlock st-None.	1-2 0-0 0-0 1-2 40.0% 33.3% 0.0%	1 0 5 3 16	3 1 4 1 22 <sup>8-15</sup> 0-3 1-2	4 ( 1 3 9 4 38 1 53.39 0.09 50.09	) 9 L 0 4 12 L 73 Gam	2 0 1 20 e: 34- 1- 1-	1 0 2 12 67 5 4 2 2 5	0 1 0 3 0.7% 8.6% 0.0%	1 25 0 6 1 21 11 200 Deadba Rebound 0
00 Maya Banks 11 Ivana Raca 21 Raegyn Branch 42 Tyra Whitehead Team Totals 15:-FC%: 0-19 47.4%, 2nd 15:-FC%: 0-10 47.4\%, 2nd 15:-FC%: 0-10 4	: 11-18 2-3 0-0 Smith, Jone. W	3-5 0-2 6-9 34-67 61.1% 66.7% 0.0% Pualani S /ake Fore	2-4 0-1 0-0 3rd: 6-15 1-3 0-0 purlock st-None.	1-2 0-0 0-0 1-2 40.0% 33.3% 0.0%	1 0 5 3 16	3 1 4 1 22 <sup>8-15</sup> 0-3	4 0 1 2 9 4 38 12 53.39 0.09 50.09 1 50.09	0 9 L 0 4 12 L 73 6 Gam	2 0 1 20 e: 34-1 1-	1 0 2 12	0 1 0 3 0.7% 8.6% 0.0%	1 25 0 6 1 21 11 200 Deadba Rebourn 0

56

 $\sqrt{7}$ 

**GAME 25** 

Virginia Tech



### Virginia Tech Basketball Virginia Tech Combined Team Statistics (as of Feb 18, 2018) All games

		RECORD:			ov	<b>ERA</b>	LL	н	ОМЕ		A	WAY	,		NEU	TRA	۱L	_				
		ALL GAMES			1	17-10			11-4			5-4			1	-2		-				
		CONFERENC				6-8			4-4			2-4			0	-0						
		NON-CONFE	RENC	E		11-2			7-0			3-0			1	-2						
					Total		3-Poir	nt	F-Thro	w		Rebou	inds									
##	Player	gp-gs	min	avg	fg-fga	fg%		3fg%	ft-fta	ft%	off	def	tot	avg	pf	dq	а	to	blk	etl	pts	avg
01	Taylor Emery	<u>9p 90</u> 27-27	886			.496		.402	97-112	.866	45	80	125	4.6	42	0	46	32	14	29	486	18.0
02	Aisha Sheppare		458	17.0				.359	17-21	.810	4	29	33	1.2	41	1	28	42	15	17	189	7.0
10	Kendyl Brooks	27-23	688	25.5	56-181	.309	55-176	.313	6-9	.667	10	44	54	2.0	51	1	22	20	4	11	173	6.4
11	Regan Magarity	y 27-27	908	33.6	139-321	.433	28-92	.304	68-98	.694	88	171	259	9.6	59	0	36	78	41	29	374	13.9
12	Chanette Hicks	23-16	638	27.7	102-218	.468	0-4	.000	74-110	.673	18	58	76	3.3	69	3	131	74	10	74	278	12.1
14	Kaela Kinder	14-0	148	10.6	7-19	.368	0-4	.000	11-15	.733	13	17	30	2.1	15	0	9	14	5	5	25	1.8
20	Michelle Berry	27-7	493	18.3	41-118	.347	4-18	.222	27-39	.692	44	107	151	5.6	39	0	16	35	6	14	113	4.2
23	Rachel Camp	27-17	662	24.5	73-184	.397	12-48	.250	46-67	.687	59	79	138	5.1	57	0	38	58	6	18	204	7.6
25	Alexis Jean	20-17	480	24.0	60-157	.382	16-59	.271	24-39	.615	30	89	119	6.0	43	0	19	35	15	13	160	8.0
40	Erinn Brooks	11-0	39	3.5	0-1	.000	0-0	.000	1-2	.500	1	1	2	0.2	4	0	0	2	0	0	1	0.1
	Team										55	50	105									
	Total	27	5400		709-1704	.416	214-661	.324	371-512	.725	367	725	1092	40.4	420	5	345	390	116	210	2003	74.2
	Opponents	27	5400		652-1667	.391	138-462	.299	264-386	.684	325	672	997	36.9	471	-	320	438	99	178	1706	63.2

TEAM STATISTICS	VT	OPP	_	Date	Opponent		Score	Att.
SCORING	2003	1706		11/10/17	WAGNER	W	99-32	2086
Points per game	74.2	63.2		11/13/17	AUBURN	W	72-63	2156
Scoring margin	+11.0	-		11/17/17	USC UPSTATE	W	87-56	2162
FIELD GOALS-ATT	709-1704	652-1667		11/19/17	UCF	W	86-69	2166
Field goal pct	.416	.391		11/23/17	vs Drexel	W	79-67	674
3 POINT FG-ATT	214-661	138-462		11/24/17	vs Butler	L	77-79	369
3-point FG pct	.324	.299		11/25/17	vs West Virginia	L	61-79	276
3-pt FG made per game	7.9	5.1		11/30/17	at Illinois	W	96-49	1339
FREE THROWS-ATT	371-512	264-386		12/03/17	RADFORD	W	68-42	2388
Free throw pct	.725	.684		12/06/17	MD. EASTERN SHORE	W	90-52	2027
F-Throws made per game	13.7	9.8		12/10/17	at Chattanooga	W	64-44	3676
REBOUNDS	1092	997		12/12/17	at Monmouth	W	84-34	980
Rebounds per game	40.4	36.9		12/16/17	HIGH POINT	W	86-63	2177
Rebounding margin	+3.5	-	*	12/28/17	NORTH CAROLINA STATE	L	51-68	2132
ASSISTS	345	320	*	12/31/17	BOSTON COLLEGE	W	89-58	2349
Assists per game	12.8	11.9	*	1/7/18	at LOUISVILLE	L	56-67	7523
TURNOVERS	390	438	*	01/11/18	PITT	W	89-66	2256
Turnovers per game	14.4	16.2	*	01/14/18	at Florida State	L	62-107	4983
Turnover margin	+1.8	-	*	01/18/18	DUKE	L	75-86	2365
Assist/turnover ratio	0.9	0.7	*	01/21/18	at Virginia	L	52-61	4212
STEALS	210	178	*	01/25/18	GEORGIA TECH	W	68-62	2179
Steals per game	7.8	6.6	*	01/28/18	MIAMI	L	78-82	2878
BLOCKS	116	99	*	02/01/18	at Syracuse	W	73-64	1416
Blocks per game	4.3	3.7	*	02/07/18	at North Carolina	W	90-74	2744
ATTENDANCE	34479	28677	*	02/11/18	VIRGINIA	L	62-64	2733
Home games-Avg/Game	15-2299	9-3040	*	02/15/18	at Wake Forest	L	56-73	485
Neutral site-Avg/Game	-	3-440	*	02/18/18	CLEMSON	W	53-45	2425
Score by Periods 1st	2nd 3rd 4t	h Totals	*.	Conference	aame			
Virginia Tech 443		9 2003			0			
Opponents 459	427 398 42	2 1706						

### Virginia Tech Basketball Virginia Tech Combined Team Statistics (as of Feb 18, 2018) Conference games only

		RECORD:			ov	<b>ERA</b>	LL	н	ОМЕ		A	WAY	,		NEU.	TRA	۱L	_				
		ALL GAMES				6-8			4-4			2-4			0	-0						
		CONFERENC	E			6-8			4-4			2-4			0	-0						
		NON-CONFE	RENC	Έ		0-0			0-0			0-0			0.	-0						
					Total		3-Poir	nt	F-Thro	w		Rebou	inds									
##	Player	gp-gs	min	avg	fg-fga	fg%		3fg%	ft-fta	ft%	off	def	tot	avg	pf	dq	а	to	blk	stl	pts	avg
01	Taylor Emery	<u> </u>	497	35.5		.476	30-81	.370	50-57	.877	22	49	71	5.1	21	0	26	19	6	17	278	19.9
02	Aisha Sheppar		226	16.1	29-80	.363	20-63	.317	5-7	.714	2	14	16	1.1	17	0	11	16	6	4	83	5.9
10	Kendyl Brooks	14-10	345	24.6	18-76	.237	18-75	.240	6-9	.667	3	23	26	1.9	26	0	13	9	2	4	60	4.3
11	Regan Magarity	y 14-14	485	34.6	68-157	.433	16-52	.308	26-37	.703	45	89	134	9.6	33	0	24	47	19	17	178	12.7
12	Chanette Hicks	10-3	251	25.1	36-86	.419	0-1	.000	37-51	.725	9	22	31	3.1	32	3	41	25	4	28	109	10.9
14	Kaela Kinder	3-0	14	4.7	0-0	.000	0-0	.000	1-2	.500	1	1	2	0.7	3	0	1	2	0	0	1	0.3
20	Michelle Berry	14-4	258	18.4	20-66	.303	2-10	.200	7-9	.778	23	42	65	4.6	17	0	6	18	4	5	49	3.5
23	Rachel Camp	14-13	401	28.6	38-98	.388	6-27	.222	34-48	.708	33	41	74	5.3	33	0	30	39	5	9	116	8.3
25	Alexis Jean	14-11	317	22.6	28-96	.292	12-46	.261	12-22	.545	13	53	66	4.7	26	0	9	23	11	7	80	5.7
40	Erinn Brooks	3-0	6	2.0	0-0	.000	0-0	.000	0-0	.000	0	0	0	0.0	0	0	0	0	0	0	0	0.0
	Team										27	27	54									
	Total	14	2800		336-867	.388	104-355	.293	178-242	.736	178	361	539	38.5	208	3	161	198	57	91	954	68.1
	Opponents	14	2800		380-890	.427	80-238	.336	137-195	.703	170	373	543	38.8	220	-	190	187	51	97	977	69.8

TEAM STATISTICS	VT	OPP	_	Date	Opponent		Score	Att.
SCORING	954	977	*	12/28/17	NORTH CAROLINA STATE	L	51-68	2132
Points per game	68.1	69.8	*	12/31/17	BOSTON COLLEGE	W	89-58	2349
Scoring margin	-1.6	-	*	1/7/18	at LOUISVILLE	L	56-67	7523
FIELD GOALS-ATT	336-867	380-890	*	01/11/18	PITT	W	89-66	2256
Field goal pct	.388	.427	*	01/14/18	at Florida State	L	62-107	4983
3 POINT FG-ATT	104-355	80-238	*	01/18/18	DUKE	L	75-86	2365
3-point FG pct	.293	.336	*	01/21/18	at Virginia	L	52-61	4212
3-pt FG made per game	7.4	5.7	*	01/25/18	GEORGIA TECH	W	68-62	2179
FREE THROWS-ATT	178-242	137-195	*	01/28/18	MIAMI	L	78-82	2878
Free throw pct	.736	.703	*	02/01/18	at Syracuse	W	73-64	1416
F-Throws made per game	12.7	9.8	*	02/07/18	at North Carolina	W	90-74	2744
REBOUNDS	539	543	*	02/11/18	VIRGINIA	L	62-64	2733
Rebounds per game	38.5	38.8	*	02/15/18	at Wake Forest	L	56-73	485
Rebounding margin	-0.3	-	*	02/18/18	CLEMSON	W	53-45	2425
ASSISTS	161	190						
Assists per game	11.5	13.6	*	- Conference	game			
TURNOVERS	198	187			-			
Turnovers per game	14.1	13.4						
Turnover margin	-0.8	-						
Assist/turnover ratio	0.8	1.0						
STEALS	91	97						
Steals per game	6.5	6.9						
BLOCKS	57	51						

BLUCKS			5	1	51
Blocks per game			4.	.1	3.6
ATTENDANCE			1931	7	21363
Home games-Avg/Ga	ame		8-241	5	6-3560
Neutral site-Avg/Gan	ne			-	0-0
Score by Periods	1st	2nd	3rd	4th	Totals
Virginia Tech	207	208	257	282	954
Virginia Tech Opponents	207 264	208 251	257 223	282 239	954 977

3.6

21363

6-3560 0-0

### Virginia Tech Basketball Virginia Tech Team Game-by-Game (as of Feb 19, 2018) All games

### TEAM STATISTICS

				Total		3-Point	ers	Free th	rows		Rebou	inds								
Opponent	Date	Score		fg-fga	pct	3fg-fga	pct	ft-fta	pct	off	def	tot	avg	pf	а	t/o	blk	stl	pts	avg
WAGNER	11/10/17	99-32	W	38-72	.528	13-29	.448	10-16	.625	15	26	41	41.0	11	20	12	6	14	99	99.0
AUBURN	11/13/17	72-63	W	24-64	.375	9-31	.290	15-22	.682	15	30	45	43.0	22	11	20	6	7	72	85.5
USC UPSTATE	11/17/17	87-56	W	29-66	.439	9-28	.321	20-28	.714	23	28	51	45.7	18	11	21	8	10	87	86.0
UCF	11/19/17	86-69	W	27-56	.482	6-17	.353	26-30	.867	8	19	27	41.0	22	13	14	0	8	86	86.0
vs Drexel	11/23/17	79-67	W	31-59	.525	5-13	.385	12-17	.706	12	26	38	40.4	15	12	15	3	10	79	84.6
vs Butler	11/24/17	77-79	L	25-72	.347	10-27	.370	17-22	.773	17	22	39	40.2	20	14	12	2	10	77	83.3
vs West Virginia	11/25/17	61-79	L	23-62	.371	5-20	.250	10-18	.556	14	23	37	39.7	15	8	16	2	7	61	80.1
at Illinois	11/30/17	96-49	W	36-68	.529	10-22	.455	14-21	.667	13	32	45	40.4	22	18	12	4	10	96	82.1
RADFORD	12/03/17	68-42	W	26-72	.361	5-20	.250	11-14	.786	16	38	54	41.9	16	12	9	4	7	68	80.6
MD. EASTERN SHORE	12/06/17	90-52	W	28-59	.475	12-28	.429	22-28	.786	13	32	45	42.2	13	18	21	7	11	90	81.5
at Chattanooga	12/10/17	64-44	W	24-55	.436	5-19	.263	11-16	.688	13	28	41	42.1	16	13	14	4	7	64	79.9
at Monmouth	12/12/17	84-34	W	32-65	.492	12-25	.480	8-13	.615	18	31	49	42.7	10	20	14	10	11	84	80.2
HIGH POINT	12/16/17	86-63	W	30-67	.448	9-27	.333	17-25	.680	12	29	41	42.5	12	14	12	3	7	86	80.7
NORTH CAROLINA STAT	12/28/17	51-68	L	19-65	.292	4-24	.167	9-17	.529	10	21	31	41.7	18	8	9	5	10	51	78.6
BOSTON COLLEGE	12/31/17	89-58	W	30-60	.500	8-22	.364	21-24	.875	11	27	38	41.5	18	18	11	3	9	89	79.3
at LOUISVILLE	1/7/18	56-67	L	17-56	.304	4-19	.211	18-22	.818	9	25	34	41.0	11	8	16	2	11	56	77.8
PITT	01/11/18	89-66	W	31-66	.470	12-30	.400	15-15	1.000	12	28	40	40.9	13	18	15	5	8	89	78.5
at Florida State	01/14/18	62-107	L	22-72	.306	7-25	.280	11-13	.846	11	19	30	40.3	17	13	12	3	7	62	77.6
DUKE	01/18/18	75-86	L	27-67	.403	13-33	.394	8-11	.727	19	18	37	40.2	14	16	15	4	5	75	77.4
at Virginia	01/21/18	52-61	L	20-71	.282	4-28	.143	8-15	.533	19	28	47	40.5	19	5	13	2	7	52	76.2
GEORGIA TECH	01/25/18	68-62	W	26-69	.377	8-29	.276	8-11	.727	17	31	48	40.9	12	11	12	9	5	68	75.8
MIAMI	01/28/18	78-82	L	27-62	.435	8-26	.308	16-22	.727	13	19	32	40.5	24	11	16	5	3	78	75.9
at Syracuse	02/01/18	73-64	W	25-68	.368	7-25	.280	16-29	.552	18	38	56	41.1	17	13	14	1	5	73	75.7
at North Carolina	02/07/18	90-74	W	29-57	.509	13-28	.464	19-21	.905	7	32	39	41.0	11	16	14	2	7	90	76.3
VIRGINIA	02/11/18	62-64	L	23-51	.451	7-23	.304	9-15	.600	9	22	31	40.6	16	11	13	5	5	62	75.8
at Wake Forest	02/15/18	56-73	L	23-56	.411	4-20	.200	6-8	.750	12	18	30	40.2	7	7	17	3	6	56	75.0
CLEMSON	02/18/18	53-45	W	17-47	.362	5-23	.217	14-19	.737	11	35	46	40.4	11	6	21	8	3	53	74.2
Virginia Tech		2003		709-1704	.416	214-661	.324	371-512	.725	367	725	1092	40.4	420	345	390	116	210	2003	74.2
Opponents		1706		652-1667	.391	138-462	.299	264-386	.684	325	672	997	36.9	471	320	438	99	178	1706	63.2

Games played: 27 Points/game: 74.2 FG Pct: 41.6 3FG Pct: 32.4 FT Pct: 72.5 Rebounds/game: 40.4 Assists/game: 12.8 Turnovers/game: 14.4 Assist/turnover ratio: 0.9 Steals/game: 7.8 Blocks/game: 4.3

### Virginia Tech Basketball Virginia Tech Player High/Low Analysis (as of Feb 19, 2018) All games

### Virginia Tech - INDIVIDUAL GAME HIGHS

Points	32		Taylor Emery vs Virginia (02/11/18)
Points	32		Taylor Emery vs Duke (01/18/18)
	28		Regan Magarity vs Radford (12/03/17)
	25		Taylor Emery at North Carolina (02/07/18)
	25		Rachel Camp vs Miami (01/28/18)
	25		Taylor Emery at Monmouth (12/12/17)
	25		Taylor Emery vs Drexel (11/23/17)
Field Goals Made	13		Taylor Emery vs Virginia (02/11/18)
Tield Goals Made	12		Taylor Emery vs Duke (01/18/18)
Field Goal Att.	24		Taylor Emery at Virginia (01/21/18)
Field Goal Att.	24		Regan Magarity vs Radford (12/03/17)
FG Pct (min 5 made)	.875	(7-8)	Taylor Emery vs Boston College (12/31/17)
i G Pet (iiiii 5 iiiade)	.875	(6-7)	Alexis Jean vs Wagner (11/10/17)
3-Point FG Made	.857	(0-7)	Taylor Emery vs Duke (01/18/18)
5-Folit FG Made	4		Aisha Sheppard at North Carolina (02/07/18)
	4		Regan Magarity vs Miami (01/28/18)
	4		Taylor Emery vs Pitt (01/11/18)
	4		Kendyl Brooks vs High Point (12/16/17)
	4		
			Taylor Emery at Monmouth (12/12/17)
	4		Aisha Sheppard at Monmouth (12/12/17)
	4		Kendyl Brooks at Chattanooga (12/10/17)
	4		Kendyl Brooks vs Md. Eastern Shore (12/06/17)
	4		Aisha Sheppard vs Butler (11/24/17)
	4		Aisha Sheppard vs USC Upstate (11/17/17)
	4		Kendyl Brooks vs USC Upstate (11/17/17)
	4		Taylor Emery vs Wagner (11/10/17)
2 Doint EC Att	4 11		Kendyl Brooks vs Wagner (11/10/17)
3-Point FG Att.	10		Taylor Emery at Virginia (01/21/18)
	10		Kendyl Brooks at Syracuse (02/01/18)
			Kendyl Brooks vs Md. Eastern Shore (12/06/17)
2 Dt EC Dat (min 2 made)	10	(2, 2)	Aisha Sheppard vs USC Upstate (11/17/17)
3-Pt FG Pct (min 2 made)	1.000	(2-2)	Alexis Jean vs Wagner (11/10/17)
Fue a Thussue Made	.800	(4-5)	Taylor Emery at Monmouth (12/12/17)
Free Throws Made	10		Taylor Emery vs UCF (11/19/17)
	9		Taylor Emery vs Clemson (02/18/18)
	9		Taylor Emery vs Butler (11/24/17)
Fue a Thusau Att	9		Taylor Emery vs Auburn (11/13/17)
Free Throw Att.	10		Taylor Emery vs UCF (11/19/17)
ET Det (min 2 mede)	10	(10, 10)	Taylor Emery vs Auburn (11/13/17)
FT Pct (min 3 made)	1.000	(10-10)	Taylor Emery vs UCF (11/19/17)
	1.000	(9-9)	Taylor Emery vs Clemson (02/18/18)
	1.000	(9-9)	Taylor Emery vs Butler (11/24/17)
	1.000	(8-8)	Chanette Hicks vs USC Upstate (11/17/17)
	1.000	(6-6)	Taylor Emery at North Carolina (02/07/18)
	1.000	(6-6)	Chanette Hicks vs Pitt (01/11/18)
	1.000	(6-6)	Taylor Emery vs Boston College (12/31/17)
	1.000	(5-5)	Rachel Camp vs Pitt (01/11/18)
	1.000	(4-4)	Rachel Camp at North Carolina (02/07/18)
	1.000	(4-4)	Regan Magarity vs Boston College (12/31/17)
	1.000	(4-4)	Rachel Camp vs Boston College (12/31/17)
	1.000	(4-4)	Taylor Emery vs Md. Eastern Shore (12/06/17)
	1.000	(4-4)	Chanette Hicks vs Radford (12/03/17)
	1.000	(4-4)	Aisha Sheppard at Illinois (11/30/17)

### Virginia Tech Basketball Virginia Tech Team High/Low Analysis (as of Feb 19, 2018) All games

### Virginia Tech - TEAM GAME HIGHS

POINTS	99		WAGNER (11/10/17)
	96		at Illinois (11/30/17)
	90		at North Carolina (02/07/18)
	90		MD. EASTERN SHORE (12/06/17)
	89		PITT (01/11/18)
	89		BOSTON COLLEGE (12/31/17)
FIELD GOALS MADE	38		WAGNER (11/10/17)
	36		at Illinois (11/30/17)
FIELD GOAL ATTEMPTS	72		at Florida State (01/14/18)
TILLED GOAL ATTENT TO	72		RADFORD (12/03/17)
	72		vs Butler (11/24/17)
	72		WAGNER (11/10/17)
FIELD GOAL PERCENTAGE	.529	(36-68)	at Illinois (11/30/17)
TIEED GOALTERGENTAGE	.528	(38-72)	WAGNER (11/10/17)
3 PT FIELD GOALS MADE	13	(30 / 2)	at North Carolina (02/07/18)
	13		DUKE (01/18/18)
	13		WAGNER (11/10/17)
3 PT FG ATTEMPTS	33		DUKE (01/18/18)
STITEATERITS	31		AUBURN (11/13/17)
3 PT FG PERCENTAGE	.480	(12-25)	at Monmouth (12/12/17)
STITUTERCENTAGE	.464	(12 23) (13-28)	at North Carolina (02/07/18)
FREE THROWS MADE	26	(15 20)	UCF (11/19/17)
	20		MD. EASTERN SHORE (12/06/17)
FREE THROW ATTEMPTS	30		UCF (11/19/17)
	29		at Syracuse (02/01/18)
FREE THROW PERCENTAGE	1.000	(15-15)	PITT (01/11/18)
	.905	$(19 \cdot 13)$ (19 - 21)	at North Carolina (02/07/18)
REBOUNDS	56	(15 21)	at Syracuse (02/01/18)
REDOUNDS	54		RADFORD (12/03/17)
ASSISTS	20		at Monmouth (12/12/17)
A331313	20		WAGNER (11/10/17)
STEALS	14		WAGNER (11/10/17)
STERES	11		at LOUISVILLE (1/7/18)
	11		at Monmouth (12/12/17)
	11		MD. EASTERN SHORE (12/06/17)
BLOCKED SHOTS	10		at Monmouth (12/12/17)
DEOCRED SHOTS	9		GEORGIA TECH (01/25/18)
TURNOVERS	21		CLEMSON (02/18/18)
TORNOVERS	21		MD. EASTERN SHORE (12/06/17)
	21		USC UPSTATE (11/17/17)
FOULS	24		MIAMI (01/28/18)
10013	24		at Illinois (11/30/17)
	22		UCF (11/19/17)
	22		AUBURN (11/13/17)
	22		

## **TELEVISION/RADIO ROSTER**



Junior guard No. 1 Taylor Emery Tampa, Florida



r-Junior forward No. 11 Regan Magarity Norrkoping, Sweden



Freshman guard No. 2 Aisha Sheppard Tampa, Florida



Junior guard No. 12 Chanette Hicks Norfolk, Virginia



Senior guard No. 3 Diandra DaRosa Pawtucket, Rhode Island



Sophomore guard No. 14 Kaela Kinder Inwood, New York



Sophomore guard No. 10 Kendyl Brooks Harrisonburg, Virginia



r-Sophomore forward No. 20 Michelle Berry Miami, Florida



Freshman forward No. 22 Sierra Votaw Harrells, North Carolina



r-Junior guard No. 23 Rachel Camp Forest City, North Carolina



Junior forward No. 25 Alexis Jean Port St. Lucie, Florida



Junior forward No. 40 Erinn Brooks Union Hall, Virginia



Freshman forward/center No. 55 Celeste Akoro O'Fallon, Illinois



**Kenny Brooks** 



**Britney Anderson** 



**Jennifer Brown** 



Shawn Poppie