


2017-18 NOTRE DAME WOMEN'S LACROSSE HISTORY AND RECORDS PACKET



1997

Won 5, Lost 4 Coach: Tracy Coyne

Captains: Mara Grace, Tara Pierce, Eileen Regan

3/12	vs. Fairfield (Ashland, Va.)	W	18-11
3/14	at Gannon	W	17-8
3/19	at Vanderbilt	L	13-20
3/21	Denver	W	15-4
3/24	Stanford	W	19-13
3/29	at Duquesne	W	15-4
3/31	vs. Davidson (Pittsburgh, Pa.)	L	8-21
4/6	Ohio State	L	7-11
4/13	at St. Joseph's	L	10-21

1998

Won 7, Lost 6 Coach: Tracy Coyne Captains: Kerry Callahan, Mara Grace, Eileen Regan

3/9	at UC Davis		W	12-4
-,,				
3/10	at Stanford		W	16-13
3/13	at Denver		W	19-5
3/18	Colgate		L	6-15
3/22	Vanderbilt		L	6-19
3/24	Duquesne		W	17-9
3/27	at Davidson		W	18-11
3/29	at #5 Duke		L	5-19
4/4	at Ohio State		W	10-9
4/11	Syracuse		L	9-20
4/19	Gannon		W	20-10
4/24	at Columbia		L	11-12
4/25	at Harvard		L	9-18
		1999		

Won 9, Lost 6 Coach: Tracy Coyne Captain: Kerry Callahan

3/8	vs. Boston College (Fairfax, Va.)	W	13-9
3/11	vs. Richmond (St. Petersburg, Fla.)	W	14-13 (20T
3/17	at Gannon	W	20-10
3/23	at #19 Syracuse	L	11-18
3/26	Ohio State	L	12-15
3/28	Connecticut	W	18-9
4/3	at Villanova	W	15-9
4/5	at Pennsylvania	W	11-4
4/9	Davidson	W	18-2
4/11	Denver	W	21-6
4/13	at #19 Vanderbilt	L	9-18
4/16	#3 Duke	L	5-14
4/18	#16 Yale	L	10-14
4/23	at Harvard	L	10-15
4/24	vs. Columbia (Cambridge, Mass.)	W	13-5



1997 Notre Dame Women's Lacrosse Team

Front Row (I-r): Stephanie Fox, Jennifer Lamprecht, Meg Bowman, Kelly Gleason, Amy McGann, Michele Costello, Kerry Callahan, Debbie Prisinzano, Holly Michael. Middle Row (I-r): Eileen Regan, Mara Grace, Cara Buchanan, Assistant Coach Kirsten Wagner, Head Coach Tracy Coyne, Assistant Coach Liz Downing, Tara Pierce, Catherine Simmons, Kathryn Cavanaugh. Back Row (I-r): Volunteer assistant coach Ben Harries, senior manager Megan McLaughlin, Margaret Cholis, Jessica Grom, Amy Grace, Beth Murray, Colleen Reilly, Andrea Alloco, Carla Fornelos, Megan Sch

2000 Won 5, Lost 10 Coach: Tracy Coyne

Captains: Kathryn Lam, Lael O'Shaughnessy, Kathryn Perrella

2001							
4/29	at #19 Rutgers	L	7-14				
4/24	Harvard	L	10-12				
4/22	Columbia	W	15-4				
4/15	vs. #14 Yale (Durham, N.C.)	L	3-16				
4/13	at #4 Duke	L	3-15				
4/9	at Boston College	W	13-10				
4/8	at Connecticut	L	7-17				
4/5	at #6 Georgetown	L	4-14				
4/2	#13 Vanderbilt	L	6-10				
3/25	at Johns Hopkins	L	7-9				
3/23	at Ohio State	L	9-10				
3/16	vs. #16 Syracuse (Cocoa Beach, Fla.)	L	3-9				
3/12	Richmond	W	14-13				
3/10	Ohio	W	22-3				
3/5	at Denver	W	18-7				

Won 10, Lost 5 (4-2 in BIG EAST)

Coach: Tracy Covne Captains: Kathryn Lam, Lael O'Shaughnessy, Alicea Mocor

	Alissa Moser		
3/2	at #8 James Madison	L	4-15
3/13	at Virginia Tech*	W	19-8
3/17	at Boston College*	W	8-7
3/18	at Harvard	W	8-3
3/25	Denver	W	20-2
3/27	at Ohio	W	18-9
3/31	vs. #17 Delaware (Nashville, Tenn.)	W	13-11
4/1	at Vanderbilt	L	9-11
4/8	Connecticut*	W	19-5
4/13	at #4 Duke	1	4-16

4/16 at #7 Yale

hmitt, Kerry Audley, athletic trainer Bucky Wilson.								
4/22	#5 Georgetown*	L	7-17					
4/25	Ohio State n/m	W	18-12					
4/29	Rutgers*	W	12-8					
5/5	at #11 Syracuse*	L	10-13					
*BIG EAST Game								

2002

Won 13, Lost 5 (5-1 in BIG EAST) Coach: Tracy Coyne

Captains: Tina Fedarcyk, Kathryn Lam, Alissa Moser

3/3	Ohio	W	15-3
3/10	at Stanford	W	10-5
3/14	vs. George Mason (Winter Park, Fla.)	W	10-8
3/17	Boston College*	W	14-5
3/19	#10 Cornell	L	9-10 (ot)
3/26	Delaware	W	9-7
3/30	Virginia Tech*	W	15-4
4/3	#7 Syracuse*	W	12-7
4/6	at Connecticut*	W	12-9
4/9	at #15 Ohio State	L	11-12
4/12	#7 Duke	L	9-10 (3ot)
4/14	#12 Yale	W	11-8
4/20	at #2 Georgetown*	L	8-17
4/25	at Northwestern	W	11-3
4/28	at Rutgers*	W	9-2
5/3	#10 Vanderbilt	W	10-9 (ot)
5/9	#12 Ohio State #	W	11-7
5/12	at #1 Princeton %	1	5-11

*BIG EAST Game

9-6

NCAA First Round (Notre Dame, Ind.) % NCAA Quarterfinals (Princeton, N.J.)

	2003				2005				200	07	
Won 8, Lost 7 (4-2 in BIG EAST) Coach: Tracy Coyne Captains: Elizabeth Knight, Kelly McCardell		-	Won 3, Lost 12 (1-4 in BIG EAST) Coach: Tracy Coyne Captains: Carol Dixon, Jess Mikula, Lindsay			Won 11, Lost 6 (3-2 in BIG EAST) Coach: Tracy Coyne Captains: Kaki Orr, Lena Zentgraf,					
3/2	at #9 Cornell	·	5-13		Shaffer		•		Caitlin M	Kinney	·
3/11	at Ohio	W	19-4	2/27	at Ohio	W	16-10	2/18	vs. #12 James Madison (Cha	lottesville.Va.)W	10-9 (3ot)
3/15	at Boston College*	W	13-12	3/3	#3 Northwestern	Ĺ	11-18	2/24	#18 Stanford	W	12-11 (2ot)
3/18	vs. #13 Yale (at Orlando, Fla.)	Ĺ	6-7	3/6	at Cornell	Ĺ	8-11	3/1	#1 Northwestern	Ĺ	10-18
3/25	#16 Ohio State	L	9-12	3/9	at Vanderbilt	L	9-10 (ot)	3/4	at #11 Cornell	W	13-9
3/29	at Virginia Tech*	W	16-13	3/13	at #16 James Madison	L	5-10	3/10	at Canisius	W	18-8
4/2	at #8 Syracuse*	L	6-9	3/22	California	W	18-10	3/14	vs. #18 Yale *	W	9-7
4/5	#19 Connecticut*	W	15-7	3/26	at Boston College*	L	9-10 (ot)	3/18	at #12 Syracuse*	L	13-16
4/11	at #3 Duke	L	7-10	4/1	Connecticut*	L	10-13	3/21	Ohio State	W	16-9
4/13	#16 Stanford	L	13-14 (2ot)	4/3	Rutgers*	W	12-9	3/25	at Loyola (MD)*	W	11-1
4/19	#5 Georgetown*	L	15-16 (ot)	4/8	#2 Duke	L	8-11	3/30	#19 Connecticut*	W	12-11
4/22	Davidson	W	18-6	4/10	Stanford	L	5-6	4/1	Duquesne	W	15-7
4/26	Northwestern	W	13-9	4/16	#3 Georgetown*	L	6-14	4/5	#4 Duke	L	10-20
4/27	#20 Rutgers*	W	13-6	4/24	at #11 Johns Hopkins	L	9-10	4/7	California	W	16-11
5/1	at #15 Vanderbilt	W	22-11	4/30	at #13 Syracuse*	L	9-14	4/14	#9 Georgetown*	W	13-8
*BIG E	AST Game			5/7	Ohio State	L	10-14	4/18	at #14 Vanderbilt	L	9-13
	2004			*BIG E	AST Game			4/21	#18 Rutgers*	L	7-8
	Won 12, Lost 5 (4-2 in I	BIG EAS	T)	# NCA	A First Round (Evanston, III.)		4/27	#10 Georgetown @	L	10-12
	Coach: Tracy Coy		-,		2006				AST Game		
C	aptains: Andrea Kinnik, M		Simon		Won 15, Lost 4 (4-1 i	n BIG EAS	T)	@ BIG	i EAST Semifinals (at Syı	acuse, N.Y.)	
2/27	at California	W			Coach: Tracy C		•		200	08	
2/29	at #15 Stanford	W	12-11 (ot) 16-5	Capt	ains: Carol Dixon, Crysti F		a Zentgraf		Won 12, Lost 7 (4	-1 in BIG EAS	T)
3/7	#19 Cornell	W	20-7	2/24	at California	W	23-11		Coach: Tra		
3/10	vs. #2 Duke \$	W	11-9	2/26	at #20 Stanford	W	12-11 (2ot)		Captains: Caitlin McK	inney, Becky	Ranck
3/14	vs. #6 James Madison \$	W	9-7	3/3	Ohio	W	18-6	2/15	Canisius	W	22-10
3/2	Virginia Tech*	W	18-11	3/5	#18 Cornell	W	17-15	2/17	Duquesne	W	16-4
3/28	Boston College*	W	17-7	3/8	Lehigh	W	20-4	2/24	at Ohio State	W	14-11
4/3	at Connecticut*	W	14-8	3/12	#16 James Madison	W	12-11	3/2	at Stanford	ï	9-13
4/6	Ohio University	W	13-8	3/16	#19 Loyola (Md.) (Wellington		13-9	3/6	vs. Oregon #	Ĺ	13-14
4//10	at Ohio State	W	14-6	3/18	at #1 Northwestern	, L	12-21	3/8	vs. California ^	W	18-8
4/17	at #5 Georgetown*	Ľ	7-9	3/25	Canisius	W	18-2	3/13	Delaware	W	16-8
4/20	at #11 Northwestern	Ĺ	5-9	3/31	at Connecticut*	W	13-9	3/16	#6 Syracuse*	Ľ	13-16 (2ot)
4/23	#9 Johns Hopkins	Ĺ	12-13	4/5	at Ohio State	W	13-6	3/22	Loyola (Md.)*	W	13-10
4/25	at Rutgers*	Ĺ	6-7	4/9	at #4 Duke	Ĺ	10-11	3/25	at Hofstra	W	14-13
5/1	#14 Syracuse*	W	13-11	4/15	at #4 Georgetown*	Ĺ	10-11 (2ot)	3/29	at Connecticut*	W	18-11
5/8	#11 Vanderbilt	W	11-8	4/23	at Rutgers*	W	13-8	4/2	at #7 Duke	W	12-8
5/13	at #8 Northwestern #	Ľ	8-10	4/29	#13 Syracuse*	W	11-10	4/9	at #1 Northwestern	ï.	2-16
	ando, Fla.		0 10	5/7	Vanderbilt	W	12-11	4/12	at#7 Georgetown*	W	10-8
	AST Game			5/14	#10 Cornell \$	W	16-8	4/16	#13 Vanderbilt	L	6-9
	A First Round (Evanston, III.)			5/20	#4 Georgetown %	W	12-9	4/20	at Rutgers*	W	20-9
	(======,,			5/27	vs. #7 Dartmouth &	Ĺ	8-14	4/25	#7 Georgetown @	Ĺ	14-15 (3ot)
					EAST Game	-		5/3	#15 Cornell	W	15-11
					A First Round Game (at Notre Da	ame, Ind.)		5/11	at#1 Northwestern \$	Ľ	7-15
					NA Quarterfinals (at Notre Dame				-West Challenge (at San Di		. 15
					% NCAA Semifinals (at Notice Parie, Inc.)				i-West Challenge (at Pasad		
				3.1101					EAST Game		
									EAST Semifinals (at Notre	Dame, Ind.)	
									A First Round (at Evanston		
								,		7	

ц	u	E,
П	N	Ц,
T	7	Г

	2009			2011			2013				
	Won 16, Lost 5 (5-2 in BIG EAST)			Won 10, Lost 9 (6-2 in BIG EAST)				Won 12, Lost 5 (5-3 in BIG EAST)			
	Coach: Tracy Coyne				Coach: Tracy	Coyne		Coach: Christine Halfpenny			
	Captains: Shannon Burke, Jill	ian	Byers	(Captains: Shaylyn Blane	y, Jackie D	oherty	(aptains: Jenny Granger,	, Margaret	t Smith
2/14	at Duquesne	W	22-7	2/11	at California	W	20-6	2/16	at Stanford	W	12-10
2/20	#1 Northwestern	L	5-21	2/13	at #13 Stanford	L	12-13	2/27	#13 Ohio State	W	13-8
2/22	Ohio State	W	14-11	2/19	#2 Northwestern	L	11-14	3/2	at Duquesne	W	10-8
2/28	Stanford	W	17-8	2/27	at Duquesne	W	12-10	3/5	Detroit	W	22-1
3/7	at #13 Dartmouth	W	16-11	3/10	Ohio State	L	8-13	3/9	Boston University	W	16-11
3/10	vs. #15 James Madison (Orlando, Fla.)	W	16-12	3/15	Boston University	W	14-5	3/13	at Vanderbilt	W	12-11
3/14	Hofstra	W	17-15	3/20	Cornell	L	5-6 (20T)	3/22	#19 Rutgers*	W	9-6
3/17	Rutgers*	W	18-9	3/27	at Hofstra	L	9-10	3/24	Villanova*	W	14-2
3/22	California	W	20-4	4/1	Rutgers*	W	11-6	4/5	at Louisville*	W	16-15 (20T)
3/27	#6 Georgetown*	L	12-14	4/3	#5 Loyola (Md.)*	L	10-13	4/7	at Cincinnati*	W	13-6
3/29	#13 Loyola (MD)*	W	16-13	4/8	Villanova*	W	15-4	4/12	#17 Loyola (Md.)*	L	13-14 (20T)
4/3	at Cincinnati*	W	16-5	4/10	at #13 Syracuse*	L	7-12	4/14	#8 Georgetown*	W	13-12
4/5	at Louisville*	W	20-8	4/16	Connecticut*	W	15-5	4/19	at #5 Syracuse*	L	8-11
4/11	at #9 Syracuse*	L	13-14	4/20	at #17 Vanderbilt	L	10-12 (OT)	4/21	at #19 Connecticut*	L	7-10
4/15	at #12 Vanderbilt	L	11-18	4/23	#16 Georgetown*	W	13-10	4/24	#4 Northwestern	L	8-10
4/18	Connecticut*	W	20-5	4/29	at Louisville*	W	16-15	4/27	Marquette	W	14-5
4/24	vs. #8 Syracuse @	W	16-10	5/1	at Cincinnati*	W	17-6	5/10	vs. #20 Stanford&	L	7-8
4/26	vs. #7 Georgetown @	W	12-10	5/5	at #16 Georgetown@	W	15-12	*BIG E	AST Game		
5/2	at #19 Cornell	W	11-9	5/7	vs. #9 Loyola@	L	10-12	& NCA	A First/Second Round Champio	nship (Evans	ton, III.)
5/10	#12 Vanderbilt \$	W	19-13	*BIG E	AST Game				2014	. (. ,
5/16	at #3 North Carolina &	Ĺ	10-16	@ BIG	EAST Championship (at Washi	naton, D.C.)		_	Won 10, Lost 9 (2	5 in ACC)	
	EAST Game	-			2012				Coach: Christine H		
	EAST Championship (at Washington, D	(C.)		_			T)	Cant			
-	A First Round (at Notre Dame, Ind.)	,		Won 13, Lost 5 (6-2 in BIG EAST) Coach: Christine Halfpenny			Captains: Julia Giorgio, Molly Shawhan, Margaret Smith, Barbara Sullivan				
	AA Quarterfinals (at Chapel Hill, N.C.)			(2	ptains: Maggie Tamasit		Cullivan		,		
	2010			Ca	Jordy Shoen		Juliivali,	2/12	Cincinnati	W	25-1
_	Won 11, Lost 7 (6-2 in BIG	EVC	T\		•			2/15	#17 Boston College*	L	10-15
	Coach: Tracy Coyne	LHJ	1)	2/19	#6 Stanford	W	17-14	2/22	#12 Stony Brook	W	8-7
c	aptains: Shaylyn Blaney, Rach	ما د،	IORKOKO	2/25	vs. Duquesne	W	17-7	2/27	at #1 North Carolina*	L	9-19
	Gina Scioscia, Maggie Zer			3/4	at #10 Ohio State	W	16-7	3/2	at Virginia Tech*	W	18-9
	•••	-		3/10	at Boston University	W	14-11	3/5	at #4 Northwestern	W	9-8
2/23	at Hofstra	W	13-12	3/13	vs. Yale\$	W	15-9	3/8	Louisville*	W	12-9
2/27	Duquesne	W	15-10	3/17	vs. #16 Cornell^	W	17-13	3/11	at Richmond	W	13-6
3/7	#20 Dartmouth	L	8-12	3/24	Louisville*	W	13-11	3/15	at #2 Maryland*	L	10-16
3/13	at California	W	14-12 (ot)	3/30	at Rutgers*	W	13-12	3/19	Marquette	W	12-5
3/20	at #11 Boston University	W	7-6 (2ot)	4/1	at #15 Loyola (Md.)*	L	11-17	3/23	at Villanova	W	17-8
3/24	#12 Vanderbilt	L	9-10	4/5	#3 Syracuse*	L	10-16	3/29	#11 Stanford	L	10-11
3/27	Louisville*	W	11-9	4/7	Villanova*	W	18-5	4/5	#16 Virginia*	L	8-13
3/30	at #1 Northwestern	L	5-15	4/14	Connecticut*	W	16-9	4/11	#7 Duke*	W	12-10
4/3	at #15 Georgetown*	L	10-12	4/18	#18 Vanderbilt	W	12-11		at #13 Ohio State	L	9-12
4/5	at #13 Loyola (MD*)	W	11-10	4/21	at #15 Georgetown*	W	7-6 (20T)	4/19	#1 Syracuse*	L	10-18
4/9	Villanova*	W	16-0	4/25	at #1 Northwestern	L	7-17	4/24	vs. #1 Syracuse@	L	11-16
4/11	#7 Syracuse*	W	6-5	4/28	Cincinnati*	W	22-2	5/9	High Point&	W	18-4
4/17	Cincinnati*	W	15-5	5/3	vs. #12 Loyola (Md.)@	L	9-11	5/11	#9 Duke&	L	8-10
4/22	at #18 Ohio State	W	12-11	5/12	vs. #1 Northwestern&	L	7-12	*ACC (
4/24	at Rutgers*	L	11-12 (ot)	1	y Beach, Fla.				Championship (at Chestnut Hil		
5/1	at Connecticut*	W	16-9		ndo, Fla. Wide World of Sports	i		& NCA	A First/Second Round Champio	nship (Notre	Dame, Ind.)
5/6	vs. #11 Syracuse @	L	11-12 (4ot)	1	AST Game						
5/15	at #2 Northwestern \$	L	7-19		EAST Championship (at Syracu						
* BIG I	AST Game			& NCA	A First/Second Round Champi	onship (Evans	ton, III.)				

MEAR RESULTS

2015

	Duibuius	umrum		
2/13	at Cincinnati		W	14-5
2/15	Detroit		W	17-5
2/20	at #19 Stanford		L	10-12
2/22	at California		W	17-7
3/1	at #5 Duke*		L	3-17
3/6	at #3 Boston College*		L	6-15
3/10	at #18 SBU		L	5-9
3/14	Virginia Tech*		W	15-8
3/21	#15 Ohio State		W	13-5
3/25	at Marquette		W	18-8
3/29	#3 North Carolina*		L	8-9
4/4	at #4 Virginia*		W	14-4
4/7	at #7 Syracuse*		W	12-11(OT
4/12	Michigan		W	21-12
4/16	#7 Northwestern		L	9-10
4/19	#14 Louisville*		L	8-10
4/23	#5 Virginia@		W	7-6
4/24	#2 North Carolina@		L	4-18
5/8	#14 Ohio State&		W	13-11
5/10	at #9 Northwestern&		L	11-16
*ACC Ga	ame	@ ACC Championship		
& NCAA	Championship			

2016

Won 14, Lost 7 (4-3 in ACC) Coach: Christine Halfpenny Captains: Brie Custis, Stephanie Peragallo, Barbara Sullivan, Stephanie Toy

2/6	at Jacksonville	W	18-5
2/13	#15 Stanford	W	13-9
2/21	#9 Boston College*	W	14-4
2/26	Colorado	W	14-4
2/28	California	W	21-2
3/5	at #11 Louisville*	L	9-10 (OT)
3/8	at Virginia Tech*	W	19-10
3/9	Liberty	W	25-2
3/13	#7 Princeton	W	16-11
3/19	#9 Virginia*	W	16-4
3/26	#5 Syracuse*	L	11-12
3/28	at Marquette	W	17-9
4/3	at #3 North Carolina*	L	8-14
4/10	at #13 Northwestern	L	12-17
4/16	#13 Duke*	W	10-9 (OT)
4/18	#5 USC	L	4-5
4/23	at #9 Ohio State	W	17-9
4/28	vs. #8 Louisville@	W	12-10
4/29	vs. #4 Syracuse@	L	5-9
5/15	#10 Northwestern&	W	15-3
5/21	at #3 North Carolina&	L	6-10
*ACC G	ame	@ ACC Champi	ionship
& NCA	A Championship 2016		

Won 14, Lost 7 (4-3 in ACC)

2017

Won 11, Lost 8 (4-3 in ACC) Coach: Christine Halfpenny Captains: Casey Pearsall, Cortney Fortunato, Katherine Eilers, Alex Dalton

2/5	Northwestern	L	13-14
2/10	Liberty	W	18-2
2/11	Detroit	W	24-9
2/14	Marquette	W	21-9
2/18	at Michigan	W	12-5
2/23	at Elon	W	16-7
2/26	at Duke*	W	12-11
3/4	Louisville*	W	9-7
3/7	Ohio State	W	16-13
3/11	at Princeton	L	8-14
3/15	at Towson	L	11-14
3/18	at Virginia*	L	5-15
3/26	at Syracuse*	W	16-7
4/2	North Carolina*	L	9-16
4/6	at Kennesaw State	W	24-4
4/15	Virginia Tech*	W	13-9
4/22	at Boston College*	L	10-16
4/27	Boston College@	L	14-17
5/12	Cornell&	L	7-12
*ACC G	ame	@ ACC Champio	nship
& NCAA	Championship		'

All-Time Series Records

										/	٠.		Jenes necore												
Team		0ve	erall			Home			Away		N	eutral	Team		0	verall			Home			Away		N	eutral
	W	L	Pct.	W	L	Pct.	W	L	Pct.	W	L	Pct.		W	L	Pct.	W	L	Pct.	W	L	Pct.	W	L	Pct.
Boston College	7	5.	.583	3	1	.750	3	3	.500	1	0	1.000	Johns Hopkins	0	3	.000	0	1	.000	0	2	.000	0	0	.000
Boston University	4	0 1.	.000	2	0	1.000	2	0	1.000	0	0	.000	Kennesaw State	1	0	1.000	0	0	.000	1	0	1.000	0	0	.000
California	10	0 1.	.000	4	0	1.000	5	0	1.000	1	0	1.000	Lehigh	1	0	1.000	1	0	1.000	0	0	.000	0	0	.000
California-Davis	1	0 1.	.000	0	0	.000	1	0	1.000	0	0	.000	L iberty	2	0	1.000	2	0	1.000	0	0	.000	0	0	.000
Canisius	3	0 1.	.000	2	0	1.000	1	0	1.000	0	0	.000	Louisville	8	2	.800	4	1	.800	3	1	.750	1	0	1.000
Cincinnati	7	0 1.	.000	3	0	1.000	4	0	1.000	0	0	.000	Loyola (Md.)	5	4	.555	3	2	.600	1	1	.500	1	2	.333
Colgate	0	1.	.000	0	0	.000	0	1	.000	0	0	.000	Marquette	5	0	1.000	3	0	1.000	2	0	1.000	0	0	.000
Colorado	1	0 1.	.000	1	0	1.000	0	0	.000	0	0	.000	Maryland	0	1	.000	0	0	.000	0	1	.000	0	0	.000
Columbia	2	1.	.667	1	0	1.000	0	1	.000	1	0	1.000	Michigan	2	0	1.000	1	0	1.000	1	0	1.000	0	0	.000
Connecticut	12	3.	.800	5	1	.833	7	2	.778	0	0	.000	North Carolina	0	7	.000	0	2	.000	0	3	.000	0	2	.000
Cornell	7	5.	.583	4	1	.800	2	3	.400	1	0	1.000	Northwestern	4	18	.181	1	7	.125	2	10	.167	1	1	.500
Dartmouth	1	2 .	.333	0	1	.000	1	0	1.000	0	1	.000	Ohio	7	0	1.000	4	0	1.000	3	0	1.000	0	0	.000
Davidson	3	1.	.750	2	0	1.000	1	0	1.000	0	1	.000	Ohio State	15	8	.652	7	5	.583	7	3	.850	1	0	1.000
Delaware	3	0 1.	.000	2	0	1.000	0	0	.000	1	0	1.000	Oregon	0	1	.000	0	0	.000	0	0	.000	0	1	.000
Denver	5	0 1.	.000	3	0	1.000	2	0	1.000	0	0	.000	Pennsylvania	1	0	1.000	0	0	.000	1	0	1.000	0	0	.000
Detroit	3	0 1.	.000	3	0	1.000	0	0	.000	0	0	.000	Princeton	1	2	.333	1	0	1.000	0	2	.000	0	0	.000
Duke	5	11 .	.312	2	5	.286	2	6	.250	1	0	1.000	Richmond	3	0	1.000	1	0	1.000	1	0	1.000	1	0	1.000
Duquesne	9	0 1.	.000	5	0	1.000	4	0	1.000	0	0	.000	Rutgers	10	4	.714	6	1	.857	4	3	.571	0	0	.000
Elon	1	0 1.	.000	0	0	.000	1	0	1.000	0	0	.000	St. Joseph's	0	1	.000	0	0	.000	0	1	.000	0	0	.000
Fairfield	1	0 1.	.000	0	0	.000	0	0	.000	1	0	1.000	Stanford	10	7	.588	5	3	.625	5	3	.625	0	1	.000
Gannon	3	0 1.	.000	1	0	1.000	2	0	1.000	0	0	.000	Stony Brook	1	1	.500	1	0	1.000	1	1	.500	1	0	1.000
George Mason	1	0 1.	.000	0	0	.000	0	0	.000	1	0	1.000	Syracuse	7	17	.291	4	5	.444	2	8	.200	1	4	.250
Georgetown	8	11 .	.421	4	5	.444	3	5	.375	1	1	.500	Towson	0	1	.000	0	0	.000	0	1	.000	0	0	.000
Harvard	1	3.	.250	0	1	.000	1	2	.333	0	0	.000	USC	0	1	.000	0	1	.000	0	0	.000	0	0	.000
High Point	1	0 1.	.000	1	0	1.000	0	0	.000	0	0	.000	Vanderbilt	7	11	.389	5	4	.556	2	7	.222	0	0	.000
Hofstra	2	1.	.667	1	0	1.000	1	1	.500	0	0	.000	Villanova	6	0	1.000	3	0	1.000	3	0	1.000	0	0	.000
Jacksonville	1	0 1.	.000	0	0	.000	1	0	1.000	0	0	.000	Virginia	3	2	.600	1	1	.500	1	1	.500	1	0	1.000
James Madison	4	2 .	.667	1	0	1.000	0	2	.000	3	0	1.000	Virginia Tech	8	0	1.000	4	0	1.000	4	0	1.000	0	0	.000
													Yale	4	3	.571	1	1	.500	1	0	1.000	2	2	.500
													T	201	10	1 .									

Teams in **bold** are 2018 opponents



SHAYLYN BLANEY Midfield . Stony Brook.

New York

2011 All-American Second Team IWLCA ΔII-American

2010 All-American

· Second Team IWLCA All-American

2009 All-American

 Second Team IWLCA All-American

Second Team IWLCA All-

• Third Team Warrior/Inside

Third Team womenslacrosse.

Lacrosse All-American

com All-American

2006 All-American

Second Team IWI CA All-

• Third Team Warrior/Inside

Lacrosse All-American

Second Team womensla-

crosse.com All-American

· First Notre Dame freshman

named All-American

American

American



ANDREA KINNIK

Midfield/Defender. • West Chester, Pennsylvania 2004 All-American

- Third Team Warrior/Inside Lacrosse All-American
- · Third Team womenslacrosse.com All-American
- 2003 All-American
- · Third Team womenslacrosse.com All- American



SHANNON BURKE

JILLIAN BYERS

2009 All-American

First Team IWLCA All-

com All-American

American

2008 All-American

Second Team IWLCA All-

Defense • Timonium, Maryland 2009 All-American

- First Team IWLCA All-American
- Second Team womenslacrosse.com All-American

Attack • Northport, New York

First Team womenslacrosse.



KATHRYN LAM

Defense • Plainsboro, New Jersey

2002 All-American

- · Second team IWLCA All-American
- Second team Warrior/Inside Lacrosse All-American



CAITLIN McKINNEY Midfield/Attack • Lafavette Hill, Pennsylvania 2008 All-American

- First Team IWI CA All-American
- · First Team womenslacrosse. com All- American
- 2007 All-American · Second Team IWLCA All-American
- Third Team Warrior/Inside Lacrosse All-American Second Team womensla-
- crosse.com All-American 2006 All-American
- · Third Team IWLCA All-American
- · Third Team Warrior/Inside Lacrosse All-American
- · Third Team womenslacrosse. com All-American



• Second Team Warrior/Inside

- Lacrosse All-American Third Team womenslacrosse.
- com All-American 2007 All-American

ALEX DALTON Midfield • Needham, Massachusetts

2015 All-American



ABBY OWEN

Midfield • Briarcliff Manor, New York 2004 All-American

- · Third Team IWLCA All-American
- Third Team Warrior/Inside Lacrosse All-American



2017 All-American Second Team IWLCA All-American



JACKIE DOHERTY

Defense • Ellicott City, Maryland 2011 All-American

- First Team IWLCA All-American 2010 All-American
- · First Team IWLCA All-American



CASEY PEARSALL

Midfield • Wilton, Connecticut 2017 All-American

- First Team IWI CA All-American • Tewaaraton Award Watch List
- 2016 All-American • Third Team IWI CA All-American





GINA SCIOSCIA

Attack • Summit, New Jersey 2009 All-American

Second Team IWLCA All-American

• Third Team womenslacrosse.com All-American



CRYSTI FOOTE

Midfield/Attack • Suffern. NewYork 2006 All-American

- First Team IWLCA All-American
- First Team Warrior/Inside
- Lacrosse All- American First Team womenslacrosse.
- com All- American 2005 All-American

2017 All-American

2016 All-American

Second Team IWI CA All-

Tewaaraton Award Nominee

First Team IWLCA All-American

New York

American

CORTNEY FORTUNATO

Attack/ Midfield • Northport.

- 2015 All-American
- First Team IWLCA All-
- Tewaaraton Award Nominee
- · First Team Womenslax com All-American

• Third Team IWLCA All-

· First two-time IWLCA All-American in program's

Finished career as Notre

Dame's leader in games

played, goals, assists and

American

points.

- American
- 2014 All-American
- Third Team IWLCA All-American



DANIELLE SHEARER

Midfield/Attack • Hampstead, Maryland 2003 All-American

- Third Team Warrior/Inside Lacrosse All-American 2002 All-American
- Second Team IWLCA All-American
- Second Team Warrior/Inside Lacrosse All-American



MEREDITH SIMON Midfield/Attack • Flemington,

New Jersey

- 2004 All-American First Team IWI CA All-
- **American** Second Team Warrior/Inside
- Lacrosse All-American · Second Team womenslacrosse. com All-American
- First Notre Dame women's
- lacrosse player to be named first team All-American



• Tewaaraton Award Nominee





MARGARET SMITH Midfield • Westminster, Maryland 2012 All-American

- Third Team IWLCA All-American
- Third Team Synapse Sports All-American



BARBARA SULLIVAN Defender • Garden City, New York 2016 All-American

- First Team IWLCA All-American Tewaaraton Award Finalist
- 2015 All-American • First Team IWLCA All-American • Tewaaraton Award Finalist
- 2013 All-American
- First Team IWLCA All-American
- First Team WomensLax.com All-American
- · First Team Synapse Sports All-American



MAGGIE TAMASITIS Attack • Boyertown, Pennsylvania 2012 All-American Second Team IWLCA All-American • Third Team Synapse Sports All-American 2011 All-Américan • Third Team IWLCA All-American



JEN WHITE Goalkeeper • Annapolis, Maryland 2003 All-American • Third Team IWLCA All- American

Notre Dame Women's Lacrosse in the NCAA Championship

The Notre Dame Fighting Irish women's lacrosse team has advanced to the NCAA tournament 10 times since the 2002 campaign, highlighted by the 2006 appearance in the national semifinals in Boston, Massachusetts.

In just 20 seasons as a Division I program, Notre Dame women's lacrosse has become a major player on the national lacrosse scene.

The Irish first appeared in the tournament following the 2002 season and hosted their first-ever tournament game versus Ohio State, taking an 11-7 win over the Buckeyes. That win moved Notre Dame into the quarterinals on the road at Princeton. The Tigers ended the Irish season with an 11-5 loss at the hands of the eventual national champions.

After just missing the tournament in 2003, Notre Dame was back again in 2004 and would travel to Midwest-rival Northwestern in the first round. The Wildcats handed the Irish a 10-8 loss in their second tourney appearance.

In 2006, the Irish returned to the NCAA Tournament, recording the biggest turnaround in NCAA history, going from 3-12 in '05 to 15-4, a +10 change. That helped the Irish get their second-erome NCAA game as they played host to Cornell. Notre Dame responded with a 16-8 win to advance to the quarterfinals for the second time in program history. That game would also be at Moose Krause Stadium against fourth-ranked Georgetown, a team the Irish had never beaten. That seven-game losing streak came to an end as the Irish handed the Hoyas at 2-9 loss to move on to the NCAA finals, helds at Boston University. In the semifinals, the Irish faced Dartmouth and saw the most successful season in the

Notre Dame's NCAA Championship Results 2002 – Quarterfinals

#7 Notre Dame 11, #12 Ohio State 7 #1 Princeton 11, #7 Notre Dame 5 **2004 – First Round** #8 Northwestern 10, #9 Notre Dame 8

2006 – Semifinals #7 Notre Dame 16, #10 Cornell 8

#7 Notre Dame 12, #4 Georgetown 9
#8 Dartmouth 14, #7 Notre Dame 8
2008 – First Round
#1 Northwestern 15, #10 Notre Dame 7

2009 – Quarterfinals #6 Notre Dame 19, #12 Vanderbilt 13 #3 North Carolina 16, #6 Notre Dame 10

2010 – First Round #2 Northwestern 19, #14 Notre Dame 7 2012 – First Round #2 Northwestern 12, #8 Notre Dame 7

2013 – First Round #20 Stanford 8, #9 Notre Dame 7 2014 – Second Round

#14 Notre Dame 18, High Point 4
#9 Duke 10, #14 Notre Dame 8
2015 — Second Round
#12 Notre Dame 13, #14 Objo State 1

#12 Notre Dame 13, #14 Ohio State 11 #9 Northwestern 16, #12 Notre Dame 11 **2016 – Quarterfinals**

#6 Notre Dame 15, #10 Northwestern 3 #3 North Carolina 10, #6 Notre Dame 6 **2017 – First Round** #12 Cornell 12, #15 Notre Dame 7 program's history come to an end as the Big Green downed Notre Dame, 14-8, to move on to the finals against Northwestern.

For the first time in the program's history, the Irish advanced to the NCAAs in three consecutive seasons, doing so from 2008-10. in 2010, they traveled to Evanston, Illinois, where they dropped a 19-7 decision to Northwestern. That followed a trip to the quarterfinals in 2009 and a first round loss to Northwestern in 2008.

Following a year's absence, the Irish returned to the NCAAs in 2012, losing to eventual national champion Northwestern, 12-7 in Evanston.

Notre Dame returned to Evanston in 2013, but faced Stanford in the first round. The Irish rallied from a 6-3 second-half deficit to take a 7-6 lead with five minutes remaining in regulation. The Cardinal would answer with a pair of goals in the final two minutes to grab an 8-7 victory.

Last season, Notre Dame was selected as a topeight seed nationally and was awarded the privilege of hosting its first and second round games. It marked the fourth time that the Irish had played host to the NCAAs and the first since 2006.

The Irish defeated Big South champion High Point, 18-4, in the first round before falling, 10-8, to Duke in the second round.

2002 NCAA Tournament – First Round

#7 Notre Dame 11, #12 Ohio State 7 May 9, 2002 • Notre Dame, Ind.

Making their first-ever NCAA Tournament appearance, the Notre Dame Fighting Irish opened at home against 12th-ranked Ohio State and had to battle back from a three-goal deficit in the second half to pull out an 11-7 win over the Buckeyes.

Sophomore Meredith Simon led the way with three goals and two assists while Alissa Moser, Natalie Loftus and Kassen Delano each scored two goals in



Jen White led Notre Dame to the NCAA quarterfinals in 2002. She recorded 11 saves in a win over Ohio State and 11 more in the 11-5 loss to Princeton in the auarterfinals.

the victory. Lauren Cochran led Ohio State with three goals while Regina Oliver had a pair for the Buckeyes.

Ohio State led 5-3 at halftime and had a 7-4 lead with 20 minutes left when the Irish offense went into gear, scoring the final seven goals of the game for the 11-7 win

Notre Dame fired 30 shots on goal to Ohio State's 25. Irish goalkeeper Jen White made 11 saves in the victory while Erin Forquer surrendered 11 goals while making 14 saves.

The win moved the Irish into the quarterfinals against top-ranked Princeton.

#12 Ohio State	5	2	- 7
#7 Notre Dame	3	8	- 11

Scoring (goal-assist)

Ohio State: Cochran (3-0); Oliver (2-0); Bounds (1-1); Mirick (1-0).

Notre Dame: Simon (3-2); Loftus (2-1); Moser (2-0); Delano (2-0);

Weille (1-1); Shearer (1-1); Scarola (0-1).

Goalkeepers (min.; goals against; saves)

Ohio State: Forquer (60:00, 11 goals, 14 saves) **Notre Dame:** White (60:00, 7 goals, 11 saves)

Team Statistics	OSU	ND
Total Shots	25	30
Free Position Shots	1	6
Shots on Goal	15	25
Draw Control	12	10
Ground Balls	17	30

2002 NCAA Tournament – Quarterfinals #1 Princeton 11, #7 Notre Dame 5

May 12, 2002 • Princeton, N.J.

The Notre Dame women's lacrosse team saw its dream season come to an end in Princeton, N.J., as the Irish fell to top-ranked Princeton, 11-5, in an NCAA Quarterfinal contest.

The loss ended Notre Dame's season with a 13-5 record, the best in the program's six-year history. Princeton advanced to the NCAA semifinals with the victory.

Princeton's offense was led by Whitney Miller, Lauren Simone and Charlotte Kenworthy as each player recorded three goals and two assists for five points in the game. The Irish got two goals each from Danielle Shearer and Meredith Simon while Natalie Loftus had a single goal.

The Tigers jumped out to a 5-1 lead in the first half as Notre Dame goalkeeper Jen White made several big saves to keep the game close.

Second-half goals by Loftus and Simon would cut the lead to 6-3, but that would be as close as the Irish would get in the 11-5 loss.

The Tigers outshot the Irish, 36-20, in the game. White made 11 saves for Notre Dame while Sarah Kolodner had five saves in the victory.

#7	Notre Dame	1	4	-	5
#1	Princeton	5	6	_	11

Scoring (goal-assist)

Notre Dame: Shearer (2-0); Loftus (1-1); Simon (2-0); Weille (0-1).

Princeton: Kenworthy (3-2); Miller (3-2); Simone (3-2); Hogan (1-1); Biles (1-0); Hammerberg (0-1).

Goalkeepers (min.; goals against; saves) Notre Dame: White (60:00, 11 goals, 11 saves) **Princeton:** Kolodner (60:00, 5 goals, 5 saves)

Team Statistics	ND	PU
Total Shots	20	36
Free Position Shots	6	3
Shots on Goal	10	22
Draw Control	8	10
Ground Balls	20	26

2004 NCAA Tournament -First Round

#8 Northwestern 10, #9 Notre Dame 8 May 13, 2004 · Evanston, III.

Notre Dame made its second appearance in the NCAA Tournament in 2004 and the Irish faced one of their biggest rivals, the Northwestern Wildcats.

The two teams met at Lakeside Field where the Wildcats rallied from a 6-4 halftime deficit to pull out a 10-8 win to advance to the NCAA Ouarterfinals.

The Irish were led offensively by senior midfielder Kassen Delano who equaled a career-best four-point game on three goals and an assist. Crysti Foote scored two goals and added an assist in the loss.

Northwestern's Kristen Kjellman matched Delano with three goals and an assist while Laura Glassanos had three goals of her own to pace the Wildcats.

The Irish led 3-1 on goals by Kristen Gaudreau, Lauren Fischer and Foote only to see the Wildcats



Kassen Delano had a career-best four-point game (3q, 1a) as Notre Dame lost a tough, 10-8 decision at Northwestern in the 2004 NCAA Tournament.



Jill Byers led the Irish to the auarterfinals of the 2009 NCAA Championship during her final season. In two games she scored nine goals and had two assists against No. 12 Vanderbilt and No. 3 North Carolina.

score three goals in a 1:04 span to make it 4-3. Delano scored the final three goals of the half to send the game to the intermission with Notre Dame leadina 6-4.

Two goals by Northwestern's Aly Josephs early in the second half tied the game at 6-6. Abby Owen scored her only goal of the game with just over 21 minutes left to put Notre Dame ahead for the final time at 7-6.

Kjellman then sandwiched a pair of goals around Albrecht's second goal of the game to make it 9-7 with 8:15 left. Foote scored her second of the day with 6:25 left on the clock to narrow the Northwestern lead to 9-8. Glassanos closed out the scoring with 1:25 left for the 10-8 win.

The Irish out shot Northwestern by a 19-18 margin. Carol Dixon had seven saves while Ashley Gersuk finished with six in the game.

#9 Notre Dame	6	2	- 8
#8 Northwestern	4	6	- 10

Scoring (goal-assist)

Notre Dame: Delano (3-1); C. Foote (2-1); Owen (1-1); Fischer (1-1); Simon (0-2); Gaudreau (1-0).

Northwestern: Kjellman (3-1); Glassanos (3-0); Josephs (2-0); Albrecht (2-0); Boege (0-1).

Goalkeepers (min.; goals against; saves) Notre Dame: Dixon (60:00, 10 goals, 7 saves) Northwestern: Gersuk (60:00, 8 goals, 6 saves)

Team Statistics Total Shots Free Position Shots Shots on Goal Draw Control Ground Balls	ND 19 3 14 10	NU 18 3 17 10 15
Ground Balls	19	15

2006 NCAA Tournament -First Round

#7 Notre Dame 16, #10 Cornell 8 May 14, 2006 • Notre Dame, Ind.

After a year away, Notre Dame women's lacrosse returned to the NCAA Tournament, opening at Moose Krause Stadium, versus Cornell.

The Irish scored early and often in dispatching the Big Red by a 16-8 score. Senior Crysti Foote and freshman Jillian Byers led Notre Dame with four goals and a pair of assists each, improving the Irish to 14-3 on the year. The win advanced Notre Dame to the guarterfinals versus No. 4 Georgetown.

Caitlin McKinney added three goals while Heather Ferguson and Kaki Orr scored twice and Brittany Fox scored a solo goal in the win.

Carol Dixon paced the Irish defense as she made 12 saves in the game.

Noelle Dowd led Cornell (12-4) with four goals on the afternoon, Allison McKeown, Allison Schindler, Mimi Baveye and Courtney Farrell scored single goals for the Bia Red.

Cornell jumped out to an early 3-0 lead over the first 8:19 of the game. Following the third goal, head coach Tracy Covne called a timeout to settle her team down. The strategy worked as Foote scored a little over a minute later to start the Irish on a 10-1 run that would give Notre Dame a six-goal lead early in the second half.

The lead would reach 11-5 early in the second half before Cornell got a pair of goals at 18:07 and 16:56 to cut the Irish lead to 11-7. Notre Dame then ran off the next five goals in a seven-minute span to make it 16-7. Dowd would close the scoring with 1:33 left for the final of 16-8.

Notre Dame out shot Cornell by a 29-26 margin. Maggie Fava made eight saves while giving up 15 goals. Mary Montague gave up one goal on the only shot she would face.

The win marked the 200th victory of Irish head coach Tracy Coyne's career.

#10 Cornell	4	4	- 8
#7 Notre Dame	8	8	- 16

Scoring (goal-assist)

Cornell: Dowd (4-0); McKeown (1-0); Schindler (1-0); Bavaye (1-0);

Farrell (1-0); Schmidlapp (0-1); Simmons (0-1). Notre Dame: C. Foote (4-2); Byers (4-2); McKinnev (3-0): H.

Ferguson (2-1); Orr (2-0); Fox (1-0); Carpenter (0-1); Murphy (0-1).

Goalkeepers (min.; goals against; saves)
Cornell: Fava (53:05, 15 goals, 8 saves)

Montague (6:55, 1 goal, 0 saves)

Notre Dame: Dixon (60:00, 8 goals, 12 saves)

Team Statistics ND CII Total Shots 26 29 Free Position Shots 5 6 Shots on Goal 20 24 Draw Control 13 **Ground Balls** 17

2006 NCAA Tournament - Quarterfinals

#7 Notre Dame 12, #4 Georgetown 9 May 20, 2006 • Notre Dame, Ind.

For six years, the Georgetown Hoyas stood in the way of the Notre Dame women's lacrosse team in its attempt to win a BIG EAST Conference title.

Three times, including the 2006 season, the Irish finished second to the Hoyas in the league with their lone conference loss coming at Georgetown. Now, only the Hoyas stood in the way of Notre Dame in its bid to advance to the NCAA Finals in Boston, Mass.

Things would be different this time around thanks to the trio of Crysti Foote, Jillian Byers and Caitlin McKinney who combined for nine goals and six assists to lead the Irish to their first win in eight tries against the Hoyas, a 12-9 NCAA quarterfinal victory, that sent the Irish on to the NCAA semifinals at Boston University.

Mary Carpenter, Jane Stoeckert and Heather Ferguson also scored for Notre Dame in the upset victory.

Georgetown got three goals each from Coco Stanwick and Schuyler Sutton while Lucy Poole, Paige Andrews and Courtney Hubschman each scored once



Notre Dame's first-ever win against Georgetown on May 20, 2006 sent the Irish to the 2006 NCAA Finals in Boston, Mass.

for the Hoyas, who fell to 14-4 for the season.

The Irish got off to a fast start, taking a 4-1 lead less than 14 minutes into the game as Byers scored Notre Dame's first three goals on the way to a five-point game (3q, 2a).

Georgetown roared back, scoring the next five goals to take a 6-4 lead and Foote's goal for the Irish with 1:32 left in the first half cut the Hoyas' lead to one at 6-5.

Notre Dame came out fast in the second half and tied the game when Ferguson converted on a free-position goal at 28:35 to make it 6-6.

Stanwick scored her second of the afternoon at 26:18 to restore the Georgetown lead at 7-6. The score would stay that way until 20:57 when McKinney scored her first goal of the half on a free-position shot to even the score at 7-7.

Stanwick gave Georgetown its final lead of the game (8-7) when she scored at 18:47. From there, the potent Notre Dame attack took over as the Irish scored four straight goals — one by McKinney, one by Carpenter and two by Foote — to make it 11-8. Sutton scored with 7:37 left to make it 11-9 and McKinney closed the scoring with her third goal with 4:08 left in the game.

For the game, the Irish out shot Georgetown 26-18 and allowed just seven shots in the second half. Carol Dixon made three saves for Notre Dame while Koch had eight saves for the Hoyas.

#4 Georgetown	6	3	_	9
#7 Notre Dame	5	7	-	12

Scoring (goal-assist)

Georgetown: Stanwick (3-2); Sutton (3-0); Poole (1-1); Zorzi (0-2); Andrews (1-0); Hubschman (1-0).

Notre Dame: C. Foote (3-4); Byers (3-2); McKinney (3-1); Carpenter

(1-1); Stoeckert (1-0); H. Ferguson (1-0).

Goalkeepers (min.; goals against; saves)
Georgetown: Koch (60:00, 12 goals, 8 saves)
Notre Dame: Dixon (60:00, 9 goals, 3 saves)

Team Statistics	GU	ND
Total Shots	18	26
Free Position Shots	2	4
Shots on Goal	1	20
Draw Control	11	13
Ground Balls	15	21

2006 NCAA Tournament - Semifinals

#7 Dartmouth 14, #6 Notre Dame 8 May 26, 2006 • Boston, Mass.

Notre Dame saw its dream season come to an end in the NCAA semifinals at Boston University's Nickerson Field as the Irish were defeated by the Dartmouth Big Green, 14-8, in front of a crowd A,701. The loss ended Notre Dame's finest season ever at 15-4 while Dartmouth moved on to face Northwestern in the NCAA title game.

As usual, the Irish were paced by All-American and Tewaaraton Trophy finalist Crysti Foote who had

three goals and two assists in her final game for the Irish. Caitlin McKinney added three goals of her own and Heather Ferguson scored twice on the evening.

Dartmouth was led by Whitney Douthett with four goals and two assists and Kristen Zimmer also had six points with three goals and three assists. Casey Hazel, Sarah Szefi and Kristen Barry each had two goals to round out the Big Green scoring.

Known for its stingy defense, Dartmouth took the play to the Irish early in the game, scoring the first four goals. Douthett scored twice with Szefi and Zimmer contributing a goal each in the first eight minutes.

McKinney and Foote answered for the Irish, cutting the lead to 4-2. A Dartmouth goal made it 5-2 but Foote scored again with less than seven minutes left in the half to make it 5-3. Kristen Barry's goal at 27:28 gave the Big Green a 6-3 lead at the half.

Dartmouth got off to a fast start in the second half, scoring the first three goals to make it 9-3.

McKinney and Ferguson scored 3:10 apart to make it 9-5 but again Dartmouth scored three straight to open a seven-goal lead. Foote scored her third of the game to make it 12-6 only to see Hazel and Leibovitz close the Big Green scoring with under six minutes left to run the lead to 14-6. McKinney (her third) and Ferguson (her second) each scored in the last minute of the game for the 14-8 final.

Dartmouth out shot Notre Dame, 25-19. Carol Dixon finished with six saves while Devon Wills had four stops for the Big Green.

#7 Dartmouth	,	6	8	_	14
#6 Notre Dame		3	5	_	8

Scoring (goal-assist)

Dartmouth: Douthett (4-2); Zimmer (3-3); Hazel (2-2); Szefi (2-1); Barry (2-0); Leibovitz (1-0).

Notre Dame: C. Foote (3-2); McKinney (3-1); H. Ferguson (2-0).

Goalkeepers (min.; goals against; saves)
Dartmouth: Wills (60:00, 8 goals, 4 saves)
Notre Dame: Dixon (60:00, 14 goals, 6 saves)

Team Statistics	DC	ND
Total Shots	25	19
Free Position Shots	3	4
Shots on Goal	20	12
Draw Control	11	13
Ground Balls	18	14

2008 NCAA Tournament – First Round

#1 Northwestern 15, #10 Notre Dame 7 May 11, 2008 • Evanston, III.

The Notre Dame women's lacrosse team ran into a second-half Northwestern buzz-saw that saw the Wildcats snap a 5-5 halftime tie and outscore the Irish, 10-2, on the way to a 15-7 win in the first-round NCAA Tournament game at Lakeside Field.

Northwestern's Hannah Nielsen scored five of her six goals and teammate Hilary Bowen got five (2g, 3a) of her game-high eight points (5g, 3a) in the



Crysti Foote's brilliant behind-the-back goal was one of three she scored in her final game at Notre Dame, an NCAA semifinal loss to Dartmouth (14-8) on May 26, 2006 at Boston University's Nickerson Field.

second half to pace the Wildcat attack.

Sophomore Gina Scioscia led Notre Dame with three goals in the contest while senior Heather Ferguson had two goals and an assist. Juniors Alicia Billings and Jane Stoeckert each scored once while junior Shannon Burke had the first two-assist game of her career.

The loss ended 10th-ranked Notre Dame's season with a 12-7 record. Northwestern, ranked first in the IWLCA poll improved to 18-1 on the year. Ferguson and Bowen traded goals to start the game and it would remain 1-1 until the 19:29 mark when Ferguson converted a feed from Burke, whipping a shot over Morgan Lathrop's right shoulder for a 2-1 Irish lead.

Notre Dame's lead would go to 3-1 when Scioscia scored her first goal of the game at 10:35.

The teams traded goals when Nielsen got her first of six at 8:56 only to see Stoeckert score 29 seconds later for a 4-2 lead.

Northwestern knotted the score with goals from Bowen and Matthews to make it 4-4 with 3:42 left in the first half. Billings put the Irish ahead 5-4 at 3:19 but Bowen tied the game with nine seconds left in the half for a 5-5 score.

The second half belonged to the Wildcats as they ran off the first four goals of the stanza to take a 9-5 lead with 20:50 remaining and cruised to the 15-7

The win was the seventh consecutive win for Northwestern in the all-time series with Notre Dame and was the second time that the Wildcats have eliminated the Irish in NCAA Tournament play as they also did it in 2004.

#10 Notre Dame	5	2	_	7
#1 Northwestern	5	10	_	15

Scoring (goal-assist)

Notre Dame: Scioscia (3-0); H. Ferguson (2-1); Burke (0-2), Stoeckert (1-0); Billings (1-0). Northwestern: Bowen (5-3); Nielsen (6-1); Dowd (2-0); Donohue (1-1); Matthews (1-0); Frank (0-1).

Goalkeepers (min.; goals against; saves)

Notre Dame: Goodman (60:00, 15 goals, 9

Northwestern: Lathrop (60:00, 7 goals, 8

Team Statistics	ND	NU
Total Shots	19	33
Free Position Shots	3	4
Shots on Goal	15	24
Draw Control	13	11
Ground Balls	13	22

2009 NCAA Tournament -First Round

#6 Notre Dame 19. #12 Vanderbilt 13 May 10, 2009 · Notre Dame, Ind.

The Notre Dame women's lacrosse team put its high-powered offense on display as they ran past Vanderbilt, 19-13, in the opening round of the NCAA women's lacrosse tournament at Alumni Field.

Three Irish players - Kailene Abt, Jillian Byers and Gina Scioscia - had five-point games with Abt and Byers scoring four goals with one assist and Scioscia getting three goals with a pair of assists. Shaylyn Blanev added four goals of her own in helping the Irish advance to NCAA Quarterfinals. Jackie Doherty scored twice while Ansley Stewart and Maggie Tamasitis each got on the scoresheet with one goal

Vanderbilt was lead by Carter Foote with five points (1g, 4a) while Ally Carey and Sarah Downing had three goals each. Cara Giordano and Allie Frank scored twice for the Commodores while Katherine Denkler and Laura Keenan had one goal each.

The victory improved the Irish to 16-4 on the year with the 16 wins being a new school record. Vanderbilt's season came to an end at 10-7.

The two teams started the game slowly, trading goals over the first 16:50 of the game on the way to a 4-4 tie. From there, the Irish went on the offensive, scoring nine of the final 12 goals of the first half for a 13-7 halftime lead.

Abt took over the first five minutes of the second half as she had a hand in three consecutive goals on the way to a 16-7 lead. Byers' fourth goal of the game made it 17-7. From there, Vanderbilt would out score Notre Dame, 6-2, over the final 20:26 of the game for the final score of 19-13.

In the game, the Irish out shot the Commodores by a 34-22 margin. Vanderbilt goalkeeper Natalie Wills had six saves in the game while, Erin Goodman had five in the game.

#12 Vanderbilt	7	6	_	13
#6 Notre Dame	13	6	_	19

Scoring (goal-assist)

Vanderbilt: Foote (1-4); Carey (3-1); Downing (3-0); Giordano (2-0); Frank (2-0); Denkler (1-0); Keenan (1-0).

Notre Dame: Byers (4-1); Abt (4-1); Scioscia (3-2); Blaney (4-0); Doherty (2-1); Stewart (1-0); Tamasitis (1-0); Keena (0-1).

Goalkeepers (min.; goals against; saves)

Vanderbilt: Wills (60:00, 19 goals, 6 saves) Notre Dame: Goodman (60:00, 13 goals, 5

Team Statistics	VU	ND
Total Shots	22	34
Free Position Shots	6	4
Shots on Goal	18	25
Draw Control	17	18
Ground Balls	18	24

2009 NCAA Tournament – Quarterfinals

#3 North Carolina 16, #6 Notre Dame 10 May 16, 2009 • Chapel Hill, N.C.

The Notre Dame women's lacrosse team saw its 2009 season come to an end at the hands of the North Carolina Tar Heels in the second round of the NCAA Tournament played at hot, muggy Fetzer Field on the UNC campus on a Saturday afternoon.

The Tar Heels used a balanced attack, strong goalkeeping and a stingy defense as they held the Irish to just 10 goals in a 16-10 loss.

Senior Jillian Byers, playing in her final game for Notre Dame, led the Irish with five goals and one assist, including all four Notre Dame goals in the second half. Kailene Abt scored twice while Kaitlin Keena added a goal and two assists. Junior Gina Scioscia and Jackie Doherty added a goal and an assist in the game. Sophomore Ansley Stewart assisted on a pair of goals.

North Carolina's balanced attack featured three players with three goals each as Corey Donohue, Jenn Russell and Megan Bosica led the Tar Heels offense. Kristen Carr and Chelsea Brooks each had two goals with Laura Zimmerman, Kristen Taylor and Katie Brooks adding a goal each. Taylor added three assists while Russell had one to lead Carolina with four-point games.

The Tar Heels out shot the Irish, 34-28, in the game. Junior goalkeeper Logan Ripley made 12 saves in the game while Erin Goodman had nine stops in the Irish goal.

The loss ended one of the best campaigns in the Notre Dame program's history as the Irish finished the year with a 16-5 overall record.

#6 Notre Dame	6	4	_	10
#3 North Carolina	8	8	_	16

MARIA-MINITOURNAMENT HISTORY

Scoring (goal-assist)

Notre Dame: Byers (5-1); Keena (1-2); Abt (2-0); Stewart (0-2); Scioscia (1-1); Doherty (1-1).

North Carolina: Russell (3-1); Kr. Taylor (1-3); Bosica (3-0); Donohue (3-0); Carr (2-0); Parks (2-0); Zimmerman (1-0); Brooks (1-0).

Goalkeepers (min.; goals against; saves)
Notre Dame: Goodman (60:00, 16 goals, 9

North Carolina: Ripley (60:00, 10 goals, 12 saves)

Team Statistics	ND	UNC
Total Shots	28	34
Free Position Shots	6	3
Shots on Goal	22	25
Draw Control	12	16
Ground Balls	4	5

2010 NCAA Tournament – First Round

#2 Northwestern 19, #14 Notre Dame 7 May 15, 2010 • Evanston, III.

The Notre Dame women's lacrosse team advanced to the NCAA Tournament for the third consecutive season, a first in the program's 14-year history. The Irish stay was short though as their season ended with a first round loss at Northwestern's Lakeside Field in Evanston, III.

The Wildcats snapped a 3-3 first-half tie by out scoring the Irish, 8-1, over the final 17 minutes of the first half to take an 11-4 lead at the break on the way to a 19-7 victory.

Northwestern got eight-point games from Katrina Dowd (5g, 3a) and Shannon Smith (4g, 4a) with Erin Fitzgerald (three goals), Danielle Spencer and Ali Cassera (two each) scoring multiple goals on the way to the win.

Notre Dame was led by Gina Scioscia, who closed out her Irish career, with a goal and three assists. Jenny Granger added a pair of goals with Megan Sullivan, Ansley Stewart, Maggie Tamasitis and Kailene Abt getting one goal each.

The Wildcats out shot the Irish, 39-21, in the game. Notre Dame goaltender Ellie Hilling made nine saves in her first NCAA Tournament game. Brianne Lomanto gave up six goals in 52-48 while making seven saves in the game. Darby St. Clair-Barrie played the final 7:12, giving up one goal while making one save

The loss closed out the Irish season with an 11-7 overall record

#14 Notre Dame	4	3	_	7
#2 Northwestern	11	8	-	19

Scoring (goal-assist)

Notre Dame: Scioscia (1-3); Granger (2-0); Sullivan (1-1); Stewart (1-0); Tamasitis (1-0); Abt (1-0), Keena (0-1).

Northwestern: Dowd (5-3); Smith (4-4); Fitzgerald (3-1); Spencer (2-0); Cassera (2-0); Matthews (1-0); Frank (1-0); Macaluso (0-1).

Goalkeepers (min.; goals against; saves)

Notre Dame: Hilling (60:00, 19 goals, 9 saves) Northwestern: Lomanto (52:48, 6 goals, 7 saves)

St. Clair-Barrie (7:12, 1 goal, 1 save)

Team Statistics	ND	NU
Total Shots	21	39
Free Position Shots	4	6
Shots on Goal	15	28
Draw Control	9	18
Ground Balls	15	22

2012 NCAA Tournament – First Round

#2 Northwestern 12, #8 Notre Dame 7 May 12, 2012 • Evanston, III.

The No. 8 Notre Dame women's lacrosse team saw its first season under head coach Christine Halfpenny come to an end on Saturday afternoon at Northwestern's Lakeside Field, as the No. 2 Wildcats defeated the Irish, 12-7. The Irish end the season with a 13-5 record, a mark that is one of the best in school history.

In a game that was in doubt until the very end, the Wildcats used the draw (15-5) to control the possession for much of the game, as they outscored the Irish 7-4 in the second half to hold on for the win. Their last two goals came against an empty net as hely Irish added an extra defender to try and get the ball back. The Wildcats piled up 25 shots compared to 15 for the Irish, and also scooped up 19 ground balls to Notre Dame's 14.

Leading the way for the Irish were junior Betsy Mastropieri and sophomore Kaitlyn Brosco, who each tallied a pair of goals. In her last game, Maggie Tamasitis scored a goal and dished out a pair of assists. Also scoring goals were Caitlin Gargan and Margaret Smith.

Northwestern was led by Erin Fitzgerald's hat trick, while Lacey Vigmostad and Taylor Thomton scored two goals each. Alyssa Leonard dominated the draw control for the Wildcats, as she faced off gainst the Irish and collected eight, often times out of the air. Thornton led the way with five ground balls. Goalie Brianne LoManto picked up her 18th win, as she allowed seven goals while stopping five shots.

Despite only collecting two draws in nine opportunities, the Irish trailed by only two goals at halftime, 5-3. Notre Dame was helped by a ferocious defense that forced Northwestern into 11 turnovers. When the Irish did have the ball they were hurt by nine turnovers, many after forcing a Northwestern turnover. However, the Irish were efficient around the goal, scoring their three goals on only seven shots, while the Wildcats took 13 shots to score their five goals. The 5-3 margin put the Irish squarely in the game after trailing 12-3 just three weeks ago against the Wildcats at the half.

In the second half the two squads traded goals until the Wildcats went on a 3-0 run from 17:52 to

11:39 to go up 10-5. The Irish cut the lead to 10-7 with 5:18 left after goals from Brosco and Mastropieri, but could get no closer.

The contest marked the final game in an Irish uniform for eight Notre Dame student-athletes. Seeing their final action were Tamasitis, Megan Sullivan, Kate Newall, Jordy Shoemaker, Flannery Nangle, Brittany Mallory, Kristin DeRespiris and Kelly Driscoll

Tamasitis ends her career as the Irish leader in assists with 151. She is also fourth in points with 228. The Boyertown, Pa., product and senior teammate M. Sullivan end their careers tied for second for most games played with 76.

#8	Notre Dame	3	4	_	7
#2	Northwestern	5	7	-	12

Scoring (goal-assist)

Notre Dame: Mastropieri, Betsy (2-0); Brosco, Kaitlyn (2-0); Tamisitis, Maggie (1-2); Gargan, Caitlin (1-0); Smith, Margaret (1-0); Granger, Jenny (0-1).

Northwestern: Fitzgerald, Erin (3-0); Vigmostad, Lacey (2-0); Thornton, Taylor (2-0); Smith, Shannon (1-2); Russo, Jessica (1-0); Macaluso, Amanda (1-0); Leonard, Alyssa (1-0); Mupo, Kara (1-0), DeRonda, Kat (0-1).

Goalkeepers (min.; goals against; saves) Notre Dame: Hilling (58:17, 12 goals, 4 saves)

Murray (1:43, 0 goals, 0 saves)
Northwestern: Lomanto (52:48, 6 goals, 7

saves)

Team Statistics Total Shots Free Position Shots	ND 15 1-1	NU 25 3-4
Shots on Goal	14	16
Draw Control	5	15
Ground Balls	14	19

2013 NCAA Tournament – First Round

#20 Stanford 8, #9 Notre Dame 7 May 10, 2013 • Evanston, III.

A Hannah Farr free position goal with four seconds remaining in regulation completed a Stanford comeback that overshadowed a late Notre Dame rally as the Cardinal advanced to the second round of the NCAA Championship with an 8-7 win over the Irish Friday night at Northwestern's Lakeside Field.

Having trouble on the offensive end all day, the Irish trailed 6-3 after a Julia Burns goal with 17:06 left in the second half gave the Cardinal a three goal lead. However, Notre Dame didn't give up as it put together a remarkable comeback. Having scored only three goals in the game's first 49 minutes, the Irish offense came alive as they proceeded to score four goals in the next six minutes to take a 7-6 lead with 5:07 remaining in the game.

Junior Lindsay Powell got the comeback started with an eight-meter goal at 11:15. Senior Betsy

Mastropieri came off the bench and scored the next two goals for Notre Dame, putting one in on her own accord, while receiving help from Powell on the other. Both goals came within 1:22. With the score tied at six, junior Kaitlyn Brosco gave Notre Dame its first lead since the game's opening minutes as she swiveled around and powered the ball past Stanford goalie Lvndsev Munoz.

The Cardinal didn't give up though as they took possession with under two minutes remaining and were rewarded as Lucy Dikeou scored her third goal of the game to knot the score at seven.

Stanford again regained possession with under a minute remaining and caught a break as shooting space was called on the Irish defense with seven seconds remaining in the game. That penalty gave Farr a free position attempt to win the game. She capitalized, finding the back of the net with just four seconds remaining in regulation.

"Obviously it's incredibly disappointing to have a first round NCAA Tournament exit," said head coach Christine Halfpenny. "After fighting incredibly hard all game, especially in the final 11 minutes, it's disappointing to have such an evenly contested game decided on an eight-meter goal with seven seconds

"The fight, heart and execution shown in the last 11 minutes of the game in the comeback attempt will certainly help build a foundation for the young players on this year's team for them to remember and build off of for next season."

#20	Stanford	4	4	-	8
#9	Notre Dame	2	5	-	7

Scoring (goal-assist)

Stanford: Dikeou, Lucy (3-0); Farr, Hannah (2-0); Burns, Julia (2-0; Kim, Anna (1-0), Fraser, Kyle (0-1).

Notre Dame: Powell, Lindsay (2-1); Mastropieri, Betsy (2-0); Gargan, Caitlin (1-0); Brosco, Kaitlyn (1-0); Toy, Stephanie (1-0).

Goalkeepers (min.; goals against; saves) Stanford: Munoz (60:00, 7 goals, 6 saves) **Notre Dame:** Hilling (60:00, 8 goals, 6 saves)

Team Statistics	SU	ND
Total Shots	20	17
Free Position Shots	2-5	2-3
Shots on Goal	14	13
Draw Control	10	7
Ground Balls	12	15

2014 NCAA Tournament -First Round

#14 Notre Dame 18, High Point 4 May 9, 2014 • Notre Dame, Ind.

Cortney Fortunato (six points), Kaitlyn Brosco (five points) and Rachel Sexton (four goals) all scored at least a hat trick as the No. 8-seed Notre Dame women's lacrosse team cruised to an 18-4 win over High Point in the first round of the NCAA Women's Lacrosse Championship at Arlotta Stadium.

The Irish remain perfect all-time in postseason play on their home field at 5-0. The 18 goals are the second-most the team has ever scored in NCAA Tournament play, eclipsed only by a 19-13 win over Vanderbilt on May 10, 2009. It was by far the largest margin of NCAA Tournament victory ever for the Irish as the 14 goals easily surpassed the eight-goal margin in a 16-8 win over Cornell on May 14, 2006. Fortunato's six points tonight are the most in the NCAAs for a Notre Dame player since Jillian Byers had five goals and an assist in a 16-10 loss at North Carolina in the 2009 quarterfinals.

Against the Panthers (15-5), Notre Dame wasted little time taking control of the contest. The Irish scored each of the game's first seven goals, including tallies on each of the team's first three shots. Casey Pearsall grabbed the game's opening draw and it led to an unassisted goal by Brosco at 29:11. Just under a minute later, Sexton converted a Fortunato pass into a goal at 28:15. Brosco scored again, this time on a free position shot, at 26:51 and momentum was all on the Irish side. Kiera McMullan would score twice, Sexton would add her second and Fortunato her first of three goals on the night in the game-opening 7-0 run. High Point scored two of the next three goals, coming off of the sticks of Kendyl Gardner and Sara Kuhlman, to make the score 7-2 at 7:25.

Notre Dame scored four times in the first half's final 4:37 to take a 12-2 lead into the locker rooms at halftime. Two of goals were by Sexton, giving her a career-high-tying four in the game's opening 29:43 alone. The Irish also scored the first four goals of the second half to make it an 8-0 run in all and hold a 16-2 advantage. Fortunato scored twice in this string as a part of her three-goal, three-assist, six-point night. It was the freshman phenom's ninth hat trick of the year. The Irish are now 8-1 when Fortunato collects a hat trick.

The two teams scored twice each over the game's final 16:18 to account for the 18-4 final score. Stephanie Toy and Shauna Pugliese picked up the late goals for Notre Dame while Kuhlman got her second for the Panthers and Alec Perry scored as well.

Liz O'Sullivan got the win in net for Notre Dame, playing the first 51:51 and making four saves while allowing four goals. Allie Murray played the last 8:09 and made two saves without allowing a score. Julie Burns started in net for High Point and went 25:23 while Hayley Peets played the remaining 34:37. Both netminders allowed nine goals and made five saves.

Notre Dame enjoyed a 34-15 edge in shots on the night and a 25-18 ground ball advantage. High Point won the battles in the center circle, winning 15 draws to Notre Dame's nine. The Panthers were hindered by 26 turnovers, however while Notre Dame committed iust 15.

	High Point	2	2	-	4
#14	Notre Dame	12	6	_	18

Scoring (goal-assist)

High Point: Kuhlman (2-0), Perry (1-0), Gardner (1-0), Carroll (0-1), Meier (0-1).

Notre Dame: Fortunato (3-3), Brosco (3-2), Sexton (4-0), Gargan (2-1), McMullan (2-1), Toy (2-0), Pugliese (1-0), Custis (1-0), Pearsall (0-1). Goalkeepers (min.; goals against; saves) High Point: Burns (25:23, 9 goals, 5 saves)

Peets (34:37, 9 goals, 5 saves) Notre Dame: O'Sullivan (51:51, 4 goals, 4 saves) Murray (8:09, 0 goals, 2 saves)

Team Statistics	HP	ND
Total Shots	15	34
Free Position Shots	0-4	3-3
Shots on Goal	10	28
Draw Control	15	9
Ground Balls	18	25

2014 NCAA Tournament – Second Round

#9 Duke 10, #14 Notre Dame 8 May 11, 2014 · Notre Dame, Ind.

Rachel Sexton netted a hat trick for a No. 8-seed Notre Dame women's lacrosse team that was unrelenting in its attempt to even the score against Duke in an NCAA second round game at Arlotta Stadium, but the Irish couldn't quite get over the hump as the Blue Devils came away 10-8 victors. It was Notre Dame's first loss all-time in six NCAA Tournament home games as the Irish finish their season at 10-9.

Senior All-American candidate Margaret Smith made a defensive statement in her final collegiate appearance, causing five turnovers, gathering five ground balls and controlling four draws. Smith's final ground ball was her 64th of the season, breaking Holly Manthei's school record of 63 set back in 1998. During the game, she also broke the Notre Dame career record for caused turnovers, passing Jackie Doherty (2008-11) and ending her decorated career with 122 for the Irish.

Along with Sexton's hat trick, Brie Custis also had a three-point game with the sophomore scoring twice and adding an assist to accompany three draw controls, a caused turnover and one ground ball. Senior Lindsay Powell scored a pair of goals for Notre Dame as well. Sexton scored a total of seven goals in the team's two NCAA Tournament games after netting four in Friday night's win over High Point.

Duke posted some big offensive individual numbers as Maddy Morrissey scored four goals and assisted on two more while Kerrin Maurer had three goals and an assist. Kelsey Duryea made 11 saves in the Blue Devil net, several of them in crucial situations late in the game to maintain Duke's lead.

Notre Dame wasted no time in opening the scoring. Casey Pearsall controlled the opening draw and just 23 seconds into play, Sexton scored on a free position. Duke equalized just 23 seconds later though when Morrissey scored at 29:14. The first half of the opening stanza would be a low scoring one as over the next 16 minutes of play the only goal would come from Custis whose unassisted strike gave Notre Dame a 2-1 lead at 21:19. Once Brigid Smith scored from Maurer at 13:10, however, it triggered a five-goal Duke run that gave the Blue Devils a 4-2 lead at intermission and a 6-2 advantage by the 25:35 mark of the second half when Maurer completed her hat trick.

The teams traded each of the next four goals,

MACHINET OURNAMENT HISTORY

eventually making the score 8-4 for Duke with 17:07 left to play. Caitlin Gargan broke that run when she scored her 30th goal of the year, off of a Lauren Sullivan feed, at 21:44. Morrissey got that back on a free position shot at 19:04. Notre Dame responded with a Custis goal, set up by Stephanie Toy, at 17:49 but 42 seconds later Taylor Trimble scored for the Blue Devils

Notre Dame mounted it's signature late-game rally at that point, scoring each of the next three goals to make the score 8-7. Powell scored on a free position at 13:34, followed by an unassisted Sexton goal at 11:53 and a second Powell strike, this one with a helper from Custis, at 8:29. Morrissey gave Duke some breathing room with a goal at 4:50 and, following a lengthy stall, the Blue Devils got an insurance goal from Smith with 27 seconds to play. Unfazed, as usual, Custis controlled the ensuing draw and Sexton tallied on a free position with 15 seconds to play, making it a 10-8 game, but Duke would get the final draw and hang on for the win.

Reflecting the tight nature of the game, shots were 21-20 for Notre Dame, ground balls went 22-18 for Duke, draw controls were 12-8 for Notre Dame and the Blue Devils committed more turnovers, 18-16. Liz O'Sullivan made five saves in the Notre Dame net, four of them in the second half.

The Irish should return strong in 2015. Of the team's 12 most frequent starters in 2014, 11 of them are set to return. Players who accounted for 295 of the team's 334 points scored (88-percent) will be wearing the Irish uniform in 2015 as well.

#9	Duke	4	6	_	10
#14	Notre Dame	2	6	_	8

Scoring (goal-assist)

Duke: Morrissey (4-2), Maurer (3-1), Smith (2-0), Trimble (1-0), Landon (0-1), Smesko (0-1), Trees (0-1).

Notre Dame: Sexton (3-0), Custis (2-1), Powell (2-0), Gargan (1-0), L. Sullivan (0-1), Toy (0-1).

Goalkeepers (min.; goals against; saves)

Duke: Duryea (60:00, 8 goals, 11 saves) **Notre Dame:** O'Sullivan (60:00, 10 goals, 5 saves)

Team Statistics Total Shots	DU 20	ND 21
Free Position Shots	1-3	3-5
Shots on Goal Draw Control	15 8	19 12
Ground Balls	22	18

2015 NCAA First Round

#12 Notre Dame 13, #14 Ohio State 11 May 8, 2015 • Evanston, III.

Ohio State's women's lacrosse team raced out to a 7-4 lead late in the first half but a resilient Notre Dame squad scored seven straight goals to seize control of their NCAA tournament first round matchup late Friday night and roll to a 13-11 victory at Northwestern's Lakeside Field.

Scoring the first six goals of the second half

against the Buckeyes (13-8), the Irish (11-8) earned themselves a matchup with the homestanding Wildcats at 1 p.m. CDT on Sunday in the tournament's second round and a matchup of the top two teams in the Midwest

Cortney Fortunato compiled a robust stat line for the Irish, scoring twice, adding two assists, controlling four draws, scooping up three ground balls and causing a turmover. The four draw controls matched her career high

Along with Fortunato, Annaheim also had a fourpoint night on two goals and two assists. Stephanie Toy netted a hat trick while freshman Molly Cobb chipped in three assists. Cobb entered tonight with just two assists spread over 15 games played. A team which relies heavily on its starters, the Irish got five points off of its bench tonight with Cobb's three assists and Kiera McMullan's two goals. Sexton had a goal and an assist. This year, Notre Dame is 10-2 when Sexton picks up at least two points and just 1-6 when she is held to one or zero points.

Tonight marked Notre Dame's first win this year when trailing at the half and could not have come at a better time than in the NCAA tournament.

The two teams had met on March 21 at Notre Dame's Arlotta Stadium with a similar result - a close first half and then an Irish runaway in the second half. Notre Dame won that first meeting 13-5 after leading 3-2 at intermission. Tonight the Buckeye led 7-5 at halftime but eight second-half goals pushed the Irish over the top.

One category which made a significant difference in the game on Friday night was Notre Dame's draw controls, leading the Buckeyes 18-8, going 9-4 in both half. Barbara Sullivan led the way with eight draw controls, one shy of her own school single-game record sum of nine.

Liz O'Sullivan made seven saves in the Irish net while Tori DeScenza made 10 stops for the Buckeyes. Stephanie Peragallo caused a pair of turnovers playing in front of O'Sullivan.

The Buckeyes drew first blood on a Molly Wood free position goal but Notre Dame scored each of the next three goals over a 1:15 burst to take a 3-1 advantage. After the initial Buckeye goal, Brie Custis controlled the ensuing draw for the Irish. At the offensive end, Sexton found Fortunato for the goal, knotting the score at 1-1. Just nine second later, the Irish were on the board again. Annaheim controlled the draw and rushed up field, feeding McMullan for a goal. The Irish made it a 3-1 game when Toy rolled off of a defender and scored unassisted.

Ohio State scored six of the next seven goals, sandwiched around a Annaheim goal from Fortunato, to take a 7-4 edge by the time 8:11 left in the first half. Notre Dame got one of the goals back before intermission when McMullan scored on a free position with 7:56 to qo, making it a 7-5 score at halftime.

The six-goal run to open the second half began when Custis set up Toy 1:05 into the half. Notre Dame forced the fourth and final tie of the game at 7-7 just 48 seconds later. Fortunato controlled the draw and dished to Katherine Eilers, a native of neighboring Winnteka, Illinois, who found the back of the net against the Buckeyes. The Irish took the lead for good three minutes later on Fortunato's 56th goal of the

year. Sexton, Annaheim and Caitlin Gargan would also add goals for Notre Dame in this run that upped the Irish lead to 11-7.

Ohio State snapped the seven-goal Irish run on a Mary Kate Faccina free position goal at 17:42 of the second half, the first Buckeye goal in 21:29 of game action. It remained an 11-8 Irish lead until a crazy final 3:05 in which the Irish scored a pair of empty net goals but the Buckeyes continued to fight on the offensive end. Five goals were scored in those final 3:05, three of them by Ohio State, accounting for the 13-11 final.

Katie Chase, Cian Dabrowski and Wood each scored a pair of goals for Ohio State.

#14	Ohio State	7	4	-	11
#12	Notre Dame	5	8	-	13

Scoring (goal-assist)

Ohio State: Chase (2-0), Dabrowski (2-0), Wood (2-0), Porretto (1-1), Facchina (1-1), Hodgson (1-1), Cifarelli (1-0), Ayers (1-0).

Notre Dame: Toy (3-0), Fortunato (2-2), Annaheim (2-2), McMullan (2-0), Sexton (1-1), Gargan (1-0), Dalton (1-0), Eilers (1-0), Cobb (0-3), Custis (0-1).

Goalkeepers (min.; goals against; saves)

Ohio State: DeScenza (59:33, 12 goals, 10 saves)

Notre Dame: O'Sullivan (60:00, 11 goals, 7 saves)

Team Statistics	OSU	ND
Total Shots	23	27
Free Position Shots	4-6	1-2
Draw Controls	8	18
Ground Balls	14	12

2015 NCAA Tournament – Second Round

#8 Northwestern 16, #12 Notre Dame 11 May 10, 2015 • Evanston, III.

A nine-goal second half offensive burst tore open a game that had been tied at halftime and pushed No. 8 seed Northwestern (14-6) past Notre Dame (11-9), 16-11, in an NCAA Tournament second round game on Sundav at the Wildcats' Lakeside Field.

Heidi Annaheim and Rachel Sexton each had a hat trick and an assist to pace Notre Dame on offense. Iris goalkeeper Liz O'Sullivan made 10 saves and senior Caitlin Gargan scored twice and added an assist for a three-point game.

Gargan crossed the 20-point plateau on the season during the game, giving the Irish a school-record nine players this spring with at least 20 points. Eight of those nine (all but Gargan) will return to the Irish in 2016 led by Cortney Fortunato who scored 56 goals and added 20 assists for 76 points in a 2015 season that will likely net her All-America accolades. Overall, players who accounted for 312 of Notre Dame's 336 points this year (93 percent) are expected back in 2016

Tewaaraton Award finalist Barbara Sullivan controlled four draws in the game today with a pair of

caused turnovers and a ground ball. She finishes the season with a school-record 85 draw controls while her 36 caused turnovers will likely continue to top the Atlantic Coast Conference.

The Wildcats scored five of the second half's first six goals to take command of the contest and ultimately earn a quarterfinal matchup next weekend at top-seeded Maryland. Kaleigh Craig and Selena Lasota both scored five goals for Northwestern while Sheila Nesselbush added four more tallies.

The Irish got on the scoreboard first when Sexton set up Gargan for a goal just 1:01 into the game. After Northwestern tied the score, Notre Dame scored twice in a row to take a 3-1 lead. Annaheim struck first, picking the top corner on a free position shot. Gargan then sent a great pass from behind the net to Molly Cobb for the freshman's first career goal. Cobb had a goal and three assists in the team's two NCAA tournament games after compiling just two assists over her 15 regular season games played.

Northwestern tied the score at 3-3, but a threegoal run by the Irish gave Notre Dame a 6-3 cushion when 5:50 remained in the first half. Sexton and Brie Custis scored on free position shots to make it 5-3. Notre Dame's final goal in the stretch was one of its prettiest of the season. After Stephanie Toy gathered a lengthy rebound of a shot off of the crossbar, Toy initiated a tic-tac-toe passing play by dishing off to Kiera McMullan by the near post who connected with Sexton at the far post for the goal.

After the Wildcats tied the score at 6-6 with 57 seconds left in the half, Notre Dame responded just 14 seconds later to go back on top, 7-6. Fortunato controlled the draw and fed Annaheim for the second of her three goals in the game. Craig scored five seconds before halftime though, sending the teams to the break deadlocked at 7-7.

Northwestern scored five of the second half's first six goals to turn the game around and take a 12-8 lead. The lone goal for the Irish came when Annaheim scored on a feed from Casey Pearsall who played sparingly in the second half. It was Pearsall's first appearance since suffering an ankle injury on April 16 and her physical two-way presence had been sorely missed in the interim.

A free position goal by Sexton and a tally from Alex Dalton, set up by Annaheim, got the Irish to within three goals at 13-10 with 11:09 to play, but Northwestern did not allow the Irish to draw closer. Gargan scored, unassisted, with 3:18 to play but it was sandwiched between four Wildcat goals to account for the 16-11 final score. Senior All-American candidate Margaret Smith made a defensive statement in her final collegiate appearance, causing five turnovers, gathering five ground balls and controlling four draws. Smith's final ground ball was her 64th of the season, breaking Holly Manthei's school record of 63 set back in 1998. During the game, she also broke the Notre Dame career record for caused turnovers, passing Jackie Doherty (2008-11) and ending her decorated career with 122 for the Irish.

#12	Notre Dame	7	4	-	11
#8	Northwestern	7	9	-	16

Scoring (goal-assist)

Notre Dame: Sexton (3-1), Annaheim (3-1), Gargan (2-1), Dalton (1-0), Cobb (1-0), Custis (1-0), Fortunato (0-1), McMullan (0-1), Pearsall

Northwestern: Craig (5-0), Lasota (5-0), Nesselbush (4-0), Esposito (1-1), Fredericks (1-0), Wessels (0-2), Carroll (0-1).

Goalkeepers (min.; goals against; saves) Notre Dame: O'Sullivan (60:00, 16 goals, 10

Northwestern: Bianco (60:00, 11 goals, 2

Team Statistics	ND	NU
Total Shots	17	28
Free Position Shots	4-5	3-4
Draw Control	12	17
Ground Balls	11	19

2016 NCAA Tournament -Second Round

#6 Notre Dame 15, #10 Northwestern 3 May 15, 2016 • Notre Dame, Ind.

Sunday morning, thousands of Notre Dame students became Notre Dame alumni as they received their degrees. Hours later, 11 senior student-athletes and one graduate student on Notre Dame's women's lacrosse team ensured that their time at Notre Dame will continue as the Irish matriculated onto the NCAA quarterfinals for the first time since 2009.

The sixth-seeded Irish (14-6) outshot Northwestern 21-5 in the first half and outscored the Wildcats 8-0 in the second half en route to a 15-3 demolition of one of the sport's standard-bearers in an NCAA second round matchup at Arlotta Stadium.

Cortney Fortunato and Grace Muller both scored four goals to pace the Irish offense while the Notre Dame defense caused 16 turnovers (led by three apiece from Barbara Sullivan and Brie Custis) and held the Wildcats to a season-low 16 shots.

By scoring on just three goals it is the best scoring defensive performance against Northwestern since May 3, 2003, when Syracuse downed the Wildcats, 14-3, prior to the purple-clad northsiders claiming their seven national titles in eight years. The 12-goal defeat matches the worst in Northwestern's lengthy NCAA Championship history. The scope of the victory is only enhanced by the foe it came against as the Irish improved to 6-1 all-time in home NCAA play.

Notre Dame controlled the game on Sunday from start to finish, opening the game on a 4-0 run and closing it on a 9-0 run which was punctuated by seven second half saves from goalkeeper Samantha Giacolone.

Sullivan, now a Tewaaraton Award finalist for the second consecutive year, controlled five draws and collected three ground balls to accompany her three turnovers. She also stood front and center in an Irish defense that held an opponent to less than five goals for the school-record eighth time this year.

#10 Northwestern	3	0	_	3
#6 Notre Dame	7	8	-	15

Scoring (goal-assist)

Northwestern: Esposito (1-1), Lasota (1-0), Craig (1-0), Fredericks (0-1).

Notre Dame: Fortunato (4-1), C. Pearsall (2-3), Muller (4-0), McMullan (2-1), Sexton (2-0), Ortega (0-2), Toy (1-0).

Goalkeepers (min.; goals against; saves)

Northwestern: Weisse (60:00, 15 goals, 10

Notre Dame: Giacolone (56:52, 3 goals, 8 saves), Fantozzi (3:08, 0 goals, 1 save)

Team Statistics	NU	ND
Total Shots	16	35
Draw Control	9	11
Ground Balls	20	22

2016 NCAA Tournament – **Ouarterfinals**

#3 North Carolina 10, #6 Notre Dame 6 May 21, 2016 · Chapel Hill, N.C.

Cortney Fortunato and Kiera McMullan each scored twice and Samantha Giacolone made six saves. but it was not enough as Notre Dame saw its 2016 season come to a close with a hard-fought 10-6 loss in the NCAA Quarterfinals at ACC rival and third-ranked North Carolina on Saturday afternoon at Fetzer Field.

The Fighting Irish knotted the game at 3-3 on Alex Dalton's lone goal of the game with 10:36 remaining in the first half. However, UNC responded by netting three of the final four goals in the opening stanza to take a 6-4 lead into the dressing room. The Tar Heels then scored the first two goals of the second half before Notre Dame pulled within 8-5 on Fortunato's second tally of the day with 19:03 to play, but UNC's Molly Hendrick answered with a goal 52 seconds later and the Fighting Irish could not get closer than three scores the rest of the afternoon.

Notre Dame finished with a slim 21-19 edge in total shots, although North Carolina held a 16-14 advantage in shots on goal. Each team scooped 15 ground balls, while the Fighting Irish forced 13 UNC turnovers, committing 12 on their own.

Molly Cobb added the other goal for Notre Dame, while Marie McCool scored three goals and Hendrick added a pair of scores to lead North Carolina, UNC goalkeeper Megan Ward made eight saves between the pipes for the Tar Heels.

"The first thing you have to look at is (UNC goalkeeper) Megan Ward was outstanding today," Notre Dame head coach Christine Halfpenny said. "She was all over us. She turned away multiple point-blank opportunities and I think when your goalie is hot like that ... that's something that we struggled with today, adjusting our shooting and going 6-for-21, that's just a tough day out for us. We got our looks and just didn't finish them out today."

#6	Notre Dame	4	2	_	6
#3	North Carolina	6	4	_	10

Scoring (goal-assist)

Notre Dame: McMullan (2-0), Fortunato (2-0), Dalton (1-0), Cobb (1-0).

North Carolina: McCool (3-0), Hazar (1-2), Hendrick (2-0), Messinger (1-1), Tracy (1-0), Reed (1-0), Devlin (1-0).

Goalkeepers (min.; goals against; saves)

Notre Dame: Giacolone (60:00, 10 goals, 6 saves)

North Carolina: Ward (60:00, 6 goals, 8 saves)

Team Statistics	ND	UNC
Total Shots	21	19
Shots on Goal	14	16
Draw Control	8	10
Ground Balls	15	15

2017 NCAA Tournament – First Round

#12 Cornell 12, #15 Notre Dame 7 May 12, 2017 • Princeton, N.J.

Cortney Fortunato had two goals and 10 shots as the Irish fell to Cornell by a final score of 12-7 during the first round of the NCAA tournament.

Notre Dame led for much of the first half, going up 2-0 just over six minutes into the game. Shortly after the Big Red tied it at two a piece, Notre Dame took the lead for nearly the remainder of the half. Cornell tied it up again at five with just 1:39 remaining in the half. It was the last time the Irish would see the lead.

The second half was all Cornell, scoring three goals in less than six minutes to start the half, two of which came just 12 seconds apart. The Irish would try to rally, scoring two more goals to cut Cornell's lead to wo (9-7) but again, the Big Red were just too much for the Irish and did not allow another goal against in the final 10 minutes of play.

In total, Notre Dame goalkeeper Samantha Giacolone saved nine shots, while Cornell's Renee Poullott saved 10.

The Irish were out shot 32-25 but held the advantage in caused turnovers with a narrow 8-7 margin. Draw control was all Cornell as they doubled that of the Irish, 14-7.

"We had a great, collective fight out there but couldn't gain enough draws in the second half to put ourselves in position to win," Notre Dame head coach Christine Halfpenny said.

Notre Dame is 7-5 all-time against Cornell and 7-12 in the NCAA tournament.

Notre Dame	5	2	-	7
Cornell	5	7	-	12

Scoring (goal-assist)

Notre Dame: Fortunato (2-0), Pearsall (1-1), Annaheim (1-1), Muller (1-0), Lynch (1-0) Cornell: Ellis (3-0), Reed (3-0), Dickson (2-2), Farinholt (2-1), Gilbert (1-1), Phillips (1-0)

Goalkeepers (min.; goals against; saves)
Notre Dame: Giacolone (60:00, 12 goals, 9

Notre Dame: Glacolone (60:00, 12 goals, 9 saves)

Cornell: Poullott (60:00, 7 goals, 10 saves)

Team Year-by-Year Statistics

Year	W	L	Pct.	GPG	APG	PPG	SPG	GAA	SV/G	GB/G	DC/G	CT/G
1997	5	4	.556	13.56	4.89	18.44	38.33	12.56	10.78	21.89	14.33	
Opponents	,	7	.550	12.56	4.67	17.22	28.89	13.56	12.22	15.33	13.89	
1998	7	6	.538	12.15	5.62	17.77	31.54	12.62	11.92	24.92	13.23	
Opponents	•	•		12.62	4.92	17.54	29.85	12.15	13.31	22.00	13.69	
1999	9	6	.600	13.33	6.33	19.67	34.73	11.19	11.67	22.73	13.47	
Opponents				10.53	3.73	14.27	28.80	14.60	10.33	22.67	12.53	
2000	5	10	.333	9.40	4.80	14.20	26.20	10.87	12.93	27.40	12.67	
Opponents				10.87	3.20	14.07	26.60	9.40	10.33	25.07	10.93	
2001	10	5	.667	11.80	4.27	13.73	28.73	9.53	8.93	19.13	12.06	
Opponents				10.87	3.20	14.07	26.60	9.40	10.33	25.07	10.93	
2002	13	5	.722	10.61	4.17	14.77	23.22	7.49	9.11	28.66	10.72	
Opponents				7.61	2.44	10.06	22.83	10.44	10.38	19.77	10.44	
2003	8	7	.533	12.66	6.87	19.53	31.26	9.74	10.47	24.47	12.80	
Opponents				9.93	3.13	13.07	25.67	12.42	9.27	23.20	11.80	
2004	12	5	.706	12.05	5.35	17.40	26.23	8.54	8.82	25.94	11.71	11.00
Opponents 2005	_	- 12	200	8.59	2.76	11.35	22.47	12.05	12.12	18.71	11.00	7.64
2005	3	12	.200	9.67	4.40	14.07	26.33	11.05	9.00	22.53	11.47	10.40
Opponents	45	_	700	11.20	4.06	15.27	26.40	9.54	10.20	19.67	11.47	7.80
2006	15	4	.789	13.84 9.84	7.58 3.63	21.42 13.47	31.00 26.21	9.72 13.67	9.53 9.53	21.95	14.37 11.47	11.37 7.89
Opponents 2007	11	6	.647	12.00	6.47	18.47	28.11	10.32	9.53 8.65	18.84 18.12	13.24	7.89 9.88
	11	0	.04/	10.47	3.82	14.29	25.71	11.83	12.00	16.59	11.47	9 .88 8.41
Opponents 2008	12	7	.632	13.26	6.47	19.73	31.63	10.84	9.16	18.84	14.31	12.00
Opponents	12	,	.032	11.00	4.00	15.00	26.79	13.07	11.63	16.05	11.11	7.53
2009	16	5	.762	15.29	7.14	22.43	33.33	11.10	8.10	21.00	14.62	10.52
Opponents	10	,	./ 02	11.10	4.10	15.20	25.19	15.29	10.90	16.19	13.81	6.29
2010	11	7	.611	10.94	5.00	15.94	28.10	9.73	7.27	18.44	11.78	10.27
Opponents	•••	•		10.05	4.50	14.55	23.71	10.59	10.38	19.67	11.61	9.28
2011	10	9	.526	12.11	6.05	18.16	30.11	9.58	7.11	19.16	11.74	9.90
Opponents				9.68	3.21	12.90	22.90	11.98	9.00	15.80	10.58	6.53
2012	13	5	.722	13.39	5.94	19.33	28.50	10.42	8.83	16.50	12.61	9.38
Opponents				10.56	3.88	14.44	26.30	13.21	8.39	16.83	13.50	7.83
2013	12	5	.706	12.18	6.24	18.41	26.94	8.57	7.71	19.12	11.88	11.12
Opponents				8.71	3.47	12.18	22.88	11.99	8.59	17.68	11.18	8.94
2014	10	9	.526	12.05	5.53	17.57	27.84	10.37	7.21	21.42	11.47	10.53
Opponents 0				10.37	4.16	14.53	22.79	12.05	8.68	17.63	12.84	7.00
2015	11	9	.550	11.25	5.55	16.8	26.7	9.90	6.7	16.7	12.7	11.25
Opponents				9.90	4.00	13.9	21.4	11.25	8.7	16.05	10.35	7.25
2016	14	7	.667	13.43	6.62	20.04	31.2	8.00	6.76	20.00	12.57	14.00
Opponents				8.00	2.76	10.76	19.3	13.43	9.14	17.19	10.67	8.7 2016
2017	11	8	.578	12.47	4.84	15.10	28.68	10.1	9.36	16.44	10.07	9.05
Opponents				10.1	4.68	14.78	26.68	12.47	10.1	16.68	12.36	7.41
Team Sta	itisti	cs			ND	Cor.	1,,,,,,,	7.0		.,,==		

Opponents	10.1	4.68	14./8
Team Statistics		ND	Cor.
Total Shots		25	32
Shots on Goal		17	21
Draw Control		7	14
Ground Balls		7	14

All-Time N	All-Time Notre Dame NCAA Statistic								GP	G	A	PTS	GB	DC	
								Maggie Tamasitis	4		2	5	1	0	0
Player	GP	G	A	PTS	GB		CT	Kerry Van Shura	4	0	0	0	2	0	1
Brie Custis	7	4	2	6	4	4	9	Mary Carpenter	3	1	2	3	5	4	0
Katherine Eilers	7	1	0	1	9	4	3	Emily Conner		0	0	0	0	0	1
Cortney Fortunato	7	13	8	21	4	10	7	Kassen Delano	3	5	1	6	6	2	0
Stephanie Toy	7	8	1	9	7	2	6	Lauren Fenlon	3	0	0	0	9	1	2
Shannon Burke	6	0	2	2	8	10	6	Lauren Fischer	3	1	1	2	3	0	0
Jillian Byers	6	16	6	22	4	11	2	Emma Claire Fontenot	3	0	0	0	0	1	1
Alex Dalton	6	3	0	3	13	9	9	Jenny Granger	3	2	1	3	3	1	2
Leah Gallagher	6	0	0	0	2	1	1	Kristin Hopson	3	0	0	0	7	0	3
Kiera McMullan	6	8	3	11	7	0	4	Andrea Kinnik	3	0	0	0	4	2	2
Casey Pearsall	6	3	5	8	6	6	3	Beth Koloup	3	0	0	0	5	3	2
Stephanie Perragallo	6	0	0	0	11	0	7	Betsy Mastropieri	3	4	0	4	2	1	0
Barbara Sullivan	6	0	0	0	16	20	11	Alissa Moser	3	2	0	2	4	3	2
Heidi Annaheim	5	6	4	10	1	2	1	Meghan Murphy	3	0	1	1	2	0	1
Molly Cobb	5	3	3	6	4	0	4	Kaki Orr	3	2	0	2	7	6	4
Caitlin Gargan	5	8	2	10	6	2	0	Nikki Ortega	3	0	3	3	0	0	0
Rachel Sexton	5	12	1	13	5	0	1	Lindsay Powell	3	4	1	5	1	0	0
Kailene Abt	4	7	1	8	2	8	1	Austin Pruitt	3	0	0	0	0	1	0
Alicia Billings	4	1	0	1	5	1	1	Meredith Simon	3	5	4	9	8	3	2
Shaylyn Blaney	4	4	0	4	2	7	3	Ansley Stewart	3	2	2	4	1	0	0
Kaitlyn Brosco	4	6	2	8	2	1	2	Sydney Cardozo	2	0	1	1	0	0	0
Jackie Doherty	4	3	2	5	13	6	6	Jenn Casadonte	2	0	0	0	0	0	0
Heather Ferguson	4	7	2	9	3	2	3	Caroline Dovle	2	0	0	0	1	0	0
Meaghan Fitzpatrick	4	0	0	0	5	1	3	Tina Fedarcyk	2	0	0	0	6	2	0
Crysti Foote	4	12	9	21	7	5	2	Sydney Flynn	2	Ö	0	Õ	Õ	0	Õ
Julia Giorgio	4	0	0	0	2	0	3	Maureen Henwood	2	0	0	0	5	0	0
Rachel Guerrera	4	0	0	0	2	1	1	Elizabeth Knight	2	0	0	0	1	0	0
Hannah Hartman	4	0	0	0	1	0	1	Kathryn Lam	2	0	0	0	5	5	0
Kaitlin Keena	4	1	4	5	3	4	1	Natalie Loftus	2	3	2	5	6	1	2
Caitlin McKinney	4	9	2	11	5	2	1	Danielle Lukish	2	0	0	0	1	ò	0
Katherine McManus	4	0	0	0	1	0	0	Samantha Lynch	2	1	0	ĭ	i	ĭ	1
Grace Muller	4	5	0	5	3	4	1	Kelly McCardell	2	0	0	0	1	0	1
		-	•	-	3	3		Jaimie Morrison	2	0	0	0	0	0	0
Kate Newall	4	0	0	0			0	Flannery Nangle	2	0	0	0	0	0	0
Michelle Phillips	4	0	0	0	2	0	0	Hannah Rees	2	0	0	0	0	0	0
Becky Ranck	4	0	0	0	3	4	7	Anne Rilev	2	0	0	0	2	0	0
Gina Scioscia	4	8	6	14	1	1	0			•	•		_	•	
Molly Shawhan	4	0	0	0	1	0	1	Kate Scarola	2	0	1	1	1	0	0
Margaret Smith	4	1	0	1	9	8	9	Jordy Shoemaker	2	0	0	0	0	0	1
Jane Stoeckert	4	2	0	2	3	5	1	Eleanor Wielle	2	1	2	3	2	1	0
Lauren Sullivan	4	0	1	1	0	0	0	Lena Zentgraf	2	0	0	0	1	2	0
Megan Sullivan	4	1	1	2	3	0	0	Maggie Zentgraf	2	0	0	0	1	2	2

Player	GP	G	Α	PTS	GB	DC	CT	
Bridget Bowers	1	0	0	0	0	0	0	
Savannah Buchanan	1	0	0	0	0	0	0	
Brie Custis	1	1	0	1	0	0	1	
Megan deMello	1	0	0	0	0	0	0	
Grace Dooley	1	0	0	0	1	0	0	
Elizabeth Driscoll	1	0	0	0	0	0	0	
Kelly Driscoll	1	0	0	0	0	0	0	
Lindsay Ferguson	1	0	0	0	0	0	0	
Brittany Fox	1	1	0	1	0	0	0	
Kristen Gaudreau	1	1	0	1	2	0	1	
Bridget Higgins	1	0	0	0	0	0	1	
Katie Killeen	1	0	0	0	0	0	0	
Brittany Mallory	1	0	0	0	0	0	0	
Mary McGrath	1	0	0	0	1	0	0	
Jess Mikula	1	0	0	0	0	0	1	
Abby Owen	1	1	1	2	1	1	1	
Hannah Proctor	1	0	0	0	0	0	0	
Shauna Pugliese	1	1	0	1	0	0	0	
Kathleen Roe	1	0	0	0	2	0	0	
Lindsay Schaffer	1	0	0	0	1	0	2	
c "								

Goalkeepers

Player	GP	W-L-T	GA	SVS	SV%	GAVG	GB
Carol Dixon	4	2-2-0	41	28	.406	10.25	9
Liz O'Sullivan	4	2-2-0	41	26	.388	10.00	2
Erin Goodman	3	1-2-0	44	23	.343	14.67	11
Ellie Hilling	3	0-3-0	39	19	.328	13.13	4
Sam Giacolone	3	1-2-0	25	23	.479	8.33	8
Allie Murray	2	0-0-0	0	2	1.000	0.00	1
Jen White	2	1-1-0	18	19	.514	9.00	4
Nicole Fantozzi	1	0-0-0	0	1	1.000	0.00	0

Name	Years	Gms	G	Α	Pts	GB	DC	Pos.	Hometown
Kailene Abt ****	2008-11	75	108	27	135	73	91	M	Huntington, N.Y.
Andrea Allocco	1997	0	0	0	0	0	0	D	Columbia, Md.
Sydney Anderson	2017-present	4	0	0	0	0	0	D	Durham, N.C.
Heidi Annaheim ****	2014-17	54	59	29	88	48	20	Α	Kinnelon, N.J.
Kerry Audley *	1997-98	10	0	0	0	7	4	M	Vienna, Va.
Anne Barthleme	2003	1	0	0	0	0	0	D	Lutherville, Md.
Jen Berarducci	2000-01	4	0	0	0	1	0	D	Sykesville, Md.
Amelia Bernier	2010	2	0	1	1	0	0	M	Strafford, Pa.
Cece Biagini	2017-present	3	0	0	0	0	0	M	Chevy Chase, Md.
Alicia Billings ***	2006-08	54	22	14	36	81	38	M/D	Potomac, Md.
Shaylyn Blaney ****	2008-11	77	162	26	188	137	1165	M/A	Stony Brook, N.Y.
Caitlin Blazic	2000	1	0	0	0	0	0	D	Valley Forge, Pa.
Jackie Bowers ***	2002-05	42	27	21	48	44	25	Α	Springfield, Pa.
Meg Bowman	1997-98	5	0	0	0	1	0	D/M	Arlington, Mass.
Maria Brooks	2007	2	0	0	0	0	0	Α	Timonium, Md.
Kaitlyn Brosco ****	2011-14	65	70	39	109	33	28	M	Shoreham, N.Y.
McKenzie Brown ***	2010-13	31	14	3	17	11	39	M	Greenwood Village, Colo.
Cara Buchanan *	1997	9	24	8	32	16	25	M	Potomac, Md.
Savannah Buchanan*	2017-present	19	19	10	29	33	45	M	Baltimore, Md.
Shannon Burke ****	2006-09	70	22	7	29	129	124	M/D	Baltimore, Md.
Jillian Byers ****	2006-09	76	262	74	336	88	154	M/A	Northport, N.Y.
Courtney Calabrese **	1998-99	28	69	9	78	29	16	Α	Darien, Conn.
Kerry Callahan ***	1997-99	37	83	63	146	54	29	Α	Churchville, Pa.
Sydney Cardozo ***	2015-present	29	5	3	8	13	9	A/M	Richmond, Va.
Janel Carey	2010	2	0	0	0	0	0	M/D	Pittsburgh, Pa.
Mary Carpenter ***	2005-07	51	28	14	42	72	54	M	Rochester, N.Y.

Name	Years	Gms	G	Α	Pts	GB	DC	Pos.	Hometown
Maddie Carr	2017-present	4	0	0	0	0	0	M	Rockville, MD
Jenn Casadonte **	2015-present	20	9	1	10	12	12	M	Dix Hills, N.Y.
Kathryn Cavanaugh *	1997	6	1	2	3	1	1	M	Longmont, Colo.
Margaret Cholis **	1997-98	13	2	0	2	12	2	D/M	Bethesda, Md.
Molly Cobb ***	2015-present	54	23	13	36	39	22	M	Towson, Md.
Emily Conner ****	2010-13	70	3	0	3	45	15	D	Alexandria, Va.
Maura Costello *	2002-05	6	0	0	0	1	0	M	Manhasset, N.Y.
Michelle Costello	1997	3	0	0	0	0	0	D	Putnam Valley, N.Y.
Kristen Cousins	2011-13	9	3	1	4	0	1	D	Glen Ridge, N.J.
Francie Crowell	2010	2	0	0	0	0	0	M/D	Seal Beach, Calif.
Abi Cullinan ***	2015-present	18	4	1	5	0	0	Α	Pittsford, N.Y.
Brie Custis ****	2013-16	77	22	28	50	93	52	M	Salisbury, Md.
Alex Dalton ****	2014-17	70	36	15	41	139	120	M	Needham, Mass.
Kassen Delano ****	2001-04	62	50	17	67	86	70	M/D	Alexandria, Va.
Lauren deMello	2006-08	6	1	0	1	3	0	A	Manlius, N.Y.
Meghan deMello *	2003-06	20	0	0	0	1	0	М	Manlius, N.Y.
Kristin DeRespiris *	2009-12	11	0	0	0	1	2	D	Locust Valley, N.Y.
Margie Dillenburg	1998	2	0	1	1	1	3	A	Pittsburgh, Pa.
Angela Dixon ****	2000-03	48	37	24	61	27	6	A	Pennsauken, N.J.
Carol Dixon ****	2003-06	56	0	0	0	117	0	GK	Pennsauken, N.J.
Jackie Doherty ****	2008-11	73	21	18	39	177	112	M/D	Ellicott City, Md.
Kelly Donnelly	2017-present	5	0	0	0	2	1	M	Indianapolis, Ind.
Anne Dooley	2017-present 2015	1	0	0	0	0	0	M	Chicago, III.
Grace Dooley **	2013	33	11	1	12	19	25	M	
									Chicago, III.
Caroline Doyle ***	2015-present	23	0	0	0	7	1	D	Towson, Md.
Maura Doyle ****	1998-01	55	47	20	67	52	72	A/M	Cockeysville, Md.
Elizabeth Driscoll **	2012-15	8	0	0	0	0	0	A	Westport, Conn.
Kelly Driscoll ***	2009-12	27	10	3	13	3	2	D	Andover, Mass.
Katherine Eilers ****	2014-17	77	9	4	13	81	46	М	Winnetka, III.
Tina Fedarcyk ****	1999-02	63	10	6	16	177	96	D/M	Millersville, Md.
Lauren Fenlon ***	2008-11	66	1	1	2	74	13	D	Dayton, Md.
Heather Ferguson ****	2005-08	70	57	35	92	65	37	M/A	Newtown Sq., Pa.
Lindsey Ferguson **	2005-08	37	0	0	0	29	4	M/D	Newtown Sq., Pa.
Lauren Fischer ***	2001-04	52	64	20	84	71	6	Α	Pittsburgh, Pa.
Meaghan Fitzpatrick ****	2004-07	65	0	2	2	100	35	D	Farmingdale, N.Y.
Sydney Flynn **	2016-present	25	0	0	0	20	21	M	Louisville, Ky.
Emma Claire Fontenot*	2014-present	33	3	2	5	11	4	M	Eden Prairie, Minn.
Crysti Foote ****	2003-06	66	161	76	237	101	103	M/A	Suffern, N.Y.
Julie Foote *	2005-08	16	4	2	6	5	2	Α	Suffern, N.Y.
Cassie Ford	2017-present	6	1	2	3	1	0	M/A	Summit, N.J.
Carla Fornelos *	1997	9	2	1	3	15	8	M	Telford, Pa.
Cortney Fortunato ****	2014-17	79	225	86	311	106	52	Α	Northport, N.Y.
Brittany Fox **	2003-06	29	28	8	36	13	2	Α	Annapolis, Md.
Stephanie Fox **	1997-98	21	26	11	37	13	1	Α	Bethesda, Md.
Leah Gallagher ****	2012-15	69	0	0	0	54	3	М	Radnor, Pa.
Caitlin Gargan ****	2012-15	70	75	32	107	46	22	М	Rocky Point, N.Y.
Kelly Gaudreau	2006-07	9	2	0	2	0	2	M/A	Annapolis, Md.
Kristen Gaudreau **	2001-04	42	14	2	16	51	17	A/D	Annapolis, Md.
Julia Giorgio ***	2011-14	39	1	0	1	15	11	A	Greenwich, Conn.
Kelly Gleason	1997	0	0	0	0	0	0	A	Santa Barbara, Calif.
,		5	0						
Amy Grace	1997-98			0	0	2	0	D/M	Plandome, N.Y.
Mara Grace **	1997-98	22	26	9	35	37	70	М	Plandome, N.Y.
Jenny Granger ****	2010-13	70	89	49	138	48	53	M	East Setauket, N.Y.
Jessica Grom **	1997-98	22	3	0	3	39	9	D/M	Long Valley, N.J.
Rachel Guerrera ***	2007-10	59	0	0	0	80	15	D	Wantagh, N.Y.
Caroline Hamilton	1998	3	0	0	0	1	0	D	Setauket, N.Y.
Hannah Hartman ***	2013-16	43	6	4	10	24	8	M/D	Cockeysville, Md.
Maureen Henwood ****	1999-02	62	15	11	26	126	56	D/M	Marlton, N.J.
Bridget Higgins ***	2001-05	42	0	0	0	24	3	D	Wilton, Conn.
Kristin Hopson ***	2004-07	55	0	0	0	60	13	D	Radnor, Pa.
Kaitlin Keena ****	2008-11	76	53	43	96	78	80	M	Vienna, Va.
Katie Killeen *	2003-06	20	0	0	0	7	2	D	Manhasset, N.Y.

ALL-TIME REGULER N

									· FIGUITURY HEIGH	44
Name	Years	Gms	G	A	Pts	GB	DC	Pos.	Hometown	
Andrea Kinnik ***	2001-04	56	6	4	10	123	50	M/D	West Chester, Pa.	
Elizabeth Knight ****	2000-03	55	0	1	1	37	10	D	Baltimore, Md.	
Beth Koloup ***	2006-09	49	4	2	6	58	46	M/D	Phoenix, Md.	
Kathryn Lam ****	1999-02	63	14	3	17	193	90	D	Plainsboro, N.J.	
Jennifer Lamprecht * Sarah LeSueur ****	1997-98	9	0 1	0 2	0	6 87	0 21	D D	Blue Bell, Pa.	
	1998-01	52 16	3	0	3	8/ 1	1	M/A	Garden City, N.Y.	
Meredith Locasto ** Natalie Loftus ****	2008-11 1999-02	63	3 76	33	3 109	1 116	63	A/M	Pittsburgh, Pa. Baltimore, Md.	
Lisa Lombardi	2002-03	4	2	0	2	4	0	M	Milton, Mass.	
Caitlin Lucas	2005-06	3	1	1	2	0	2	M/A	Baldwin, N.Y.	
Danielle Lukish	2013-16	10	0	0	0	2	0	D	Lutherville, Md.	
Samantha Lynch **	2016-present	32	41	4	45	19	37	M	Huntington, N.1	,
Brittany Mallory *	2012	6	1	0	1	3	1	A/M	Sykesville, Md.	
Holly Manthei *	1998	12	1	6	7	63	14	M	Burnsville, Minn.	
Kate Marotta *	2002	12	5	1	6	5	1	M	Columbus, Ohio	
Jesse Masinko*	2017-present	16	12	5	7	9	1	A	Roswell, Ga.	
Betsy Mastropleri ****	2010-13	63	52	8	60	21	7	A	Richmond, Va.	
Erin McBride*	2017-present	18	4	3	7	4	4	М	Marietta, Ga.	
Kelly McCardell ****	2000-03	63	15	5	20	100	22	M/D	West Chester, Pa.	
Amy McGann *	1997	5	1	0	1	3	1	A/M	Gales Ferry, Conn.	
Annemarie McGrath	2006	3	0	0	0	1	0	M/D	Wayne, Pa.	
Mary McGrath ***	2003-05	42	27	13	40	24	1	A	Bryn Mawr, Pa.	
Caitlin McKinney ****	2005-08	70	152	80	232	97	49	Α	Lafayette Hill, Pa.	
Katherine McManus	2013-16	37	0	0	0	15	0	M/D	Sharon, Mass.	
Kiera McMullan ***	2013-16	72	71	49	111	58	17	Α	West Nyack, N.Y.	
Holly Michael **	1997-98	15	9	4	13	5	5	Α	Aliquippa, Pa.	
Olivia Mikkelsen	2015	6	0	0	0	0	1			
Jess Mikula ***	2002-05	46	3	1	2	79	39	D	Chester, Md.	
Molly Miner	2003-04	2	0	0	0	1	0	D	Englewood, Colo.	
Morgan Molinari	2003	1	0	0	0	0	0	Α	Manhasset, N.Y.	
Jaimie Morrison ***	2010-13	53	72	30	102	23	9	Α	Yorktown Hts., N.\	Y.
Alissa Moser ****	1999-02	62	67	18	85	115	126	A/M	North Wales, Pa.	
Grace Muller ***	2014-17	76	84	12	96	56	37	Α	Ruxton, Md.	
Meghan Murphy ***	2004	54	49	30	79	47	22	M	Centennial, Colo.	
Flannery Nangle **	2010-12	19	2	2	4	5	3	M/A	Auburn, N.Y.	
Kate Newall ****	2009-12	69	6	6	12	58	48	M/D	Middlesex, Englar	nd
Mia Novic *	2001-04	14	2	2	4	10	6	Α	Murrysville, Pa.	
Lael O'Shaughnessy ****	1998-01	56	122	68	190	92	74	Α	Alexandria, Va.	
Megan O'Shaughnessy	2004-05	2	0	0	0	0	0	Α	Englewood, Colo.	
Kaki Orr ***	2004-07	53	40	15	55	82	110	M	Darien, Conn.	
Nikki Ortega **	2016-present	40	39	32	71	30	6	Α	Centereach, N.Y	
Abby Owen **	2001-04	34	49	21	70	53	35	М	Briarcliff Manor, N	l.Y.
Casey Pearsall ****	2014-2017	73	84	78	162	109	170	М	Wilton, Conn.	
Makenna Pearsall*	2017-present	13	6	2	8	14	8	M/D	Wilton, Conn.	
Stephanie Peragallo ****	2013-16	77	0	2	2	126	17	D	Hauppauge, N.Y.	.,
Kathryn Perrella **	1998-2000	43	55	26	81	53	30	A	Valley Cottage, N.	Υ.
Michele Phillips ***	2013-16	36	3	6	9	9	4	A	Alexandria, Va.	
Tara Pierce *	1997	8	13	4	17	7	1	A	New Canaan, Con	n.
Meredith Potempa	2000	2	0	0	0	0	0	D	Hunt Valley, Md.	,
Lindsay Powell **	2011-14	37	65	10	75	20	34	M/A	Honeoye Falls, N.Y	
Debbie Prisinzano **	1997-98	22	0	0	0	33	4	D	Vienna, Va.	
Hannah Proctor **	2016-present	25	1	0	1	26	7	D	Radnor, Pa.	
Austin Pruitt	2013-16	29	0	1	1	1	4	D	Richmond, Va.	
Shauna Pugliese ***	2012-15	32	15	9	24	5	5	A	Webster, N.Y.	
Becky Ranck ****	2005-08	66	0	0	0	76	33	D	Radnor, Pa.	
Julie Ravis	2000-02	7	0	1	1	2	1	A	Pottstown, Pa.	_
Anne Riley ****	2000-03	63	37	9	46	54	40	M/A	Marblehead, Mass	5.
Hannah Rees* Eileen Regan **	2014-17	14 22	0	0	0	2	1	D	Sykesville, Md.	
,	1997-98	22	24	7	31	64	43	M	Katonah, N.Y.	
Colleen Reilly * Kathleen Roe	1997	9	5	1	6	8	28 1	A	Manhasset, N.Y.	
Katnieen Koe Kimberly Rubeis	2017-present 1999	6 7	0 0	0 0	0 0	4 1	1 0	M D	Denver, Colo.	
Meghan Ryan	2008	2	0	0	0	0	2	M	Syracuse, N.Y. Norwalk, Conn.	
INICUITALI DVALL	ZUUŌ		U	U	U	U		IVI	INDERVALK, COLLI,	

Name	Years	Gms	G	Α	Pts	GB	DC	Pos.	Hometown
Corey Samperton	2003-04	4	3	0	3	7	1	Α	Bethesda, Md.
Katherine Scarola ***	1999-02	42	11	13	24	33	13	A/M	Windsor, Conn.
Megan Schmitt ***	1997-99	36	0	0	0	46	9	D	Yorktown, Va.
Haley Schultz	2017-present	5	0	0	0	0	0	M	Burnt Hills, N.Y.
Gina Scioscia ****	2007-10	62	116	106	222	42	25	Α	Summit, N.J.
Rachel Sexton ***	2013-16	66	116	29	145	45	7	Α	Sudbury, Mass.
Lindsay Shaffer **	2003-05	34	7	2	9	35	14	M/D	Seneca Falls, N.Y.
Molly Shawhan ****	2011-14	65	5	2	7	39	16	M	Fulton, Md.
Danielle Shearer ****	2000-03	63	130	66	196	120	76	M/A	Hampstead, Md.
Jordy Shoemaker ***	2009-12	52	3	0	3	40	9	M/D	Marblehead, Mass.
Meredith Simon ****	2001-04	64	109	49	158	123	90	M/A	Flemington, N.J.
Margaret Smith ****	2011-14	72	28	4	32	168	151	M	Westminster, Md
Ansley Stewart ***	2008-11	58	70	25	95	24	20	M/A	Alexandria, Va.
Jane Stoeckert ***	2006-08	54	52	31	83	34	56	M	Mendham, N.J.
Barbara Sullivan ****	2012-16	82	4	8	12	189	271	D	Garden City, N.Y.
Lauren Sullivan ***	2011-14	33	47	5	52	6	0	Α	Winchester, Mass.
Megan Sullivan ****	2009-12	76	53	10	63	88	64	M	Winchester, Mass.
Maggie Tamasitis ****	2009-12	76	77	151	228	43	5	M/A	Boyertown, Pa.
Stephanie Toy ****	2013-16	77	60	25	85	78	22	M	Moorestown, N.J.
Michelle Tremblay *	2010-12	6	0	0	0	2	0	D	Tonka Bay, Minn.
Rachel Turk **	1999-00	28	0	1	1	25	5	D	Ambler, Pa.
Kerry Van Shura ****	2003-06	59	3	1	4	68	38	M/D	Bel Air, Md.
Eleanor Weille ***	2000-03	48	25	25	50	53	34	M	Garden City, N.Y.
Maureen Whitaker ***	1999-02	24	10	6	16	12	3	Α	Doylestown, Pa.
Lena Zentgraf ***	2003, 2005-07	39	28	30	58	73	49	M/D	Charlottesville, Va.
Maggie Zentgraf ***	2008-10	46	8	4	12	12	20	Α	Charlottesville, Va.

			All-Time Goall	keeper Roster			
Name	Years	Gms	GA	Sv.	Sv. Pct.	GAA	Hometown
Jennifer Blum*	2015	6	15	6	.286	12.56	
Adele Bruggeman**	2011-13	8	8	5	.385	5.38	Cincinnati, Ohio
Kristin DeRespiris	2009-12	1	1	0	.000	26.28	Locust Valley, N.Y.
Carol Dixon ****	2003-06	56	517	486	.485	9.82	Pennsauken, N.J.
Tara Durkin *	2000-01	24	164	186	.531	11.19	Jenkintown, Pa.
Samantha Giacolone*	2016-present	40	363	321	.469	10.59	Manorville, N.Y.
Erin Goodman ***	2006-09	59	597	477	.444	10.64	Cortlandt Manor, N.Y.
Nicole Fantozzi	2016	5	4	1	.200	7.71	Brecksville, Ohio
Grace Steffens	2017-present	5	2	5	.714	.400	Huntington, N.Y.
Ellie Hilling ****	2010-13	71	676	528	.439	9.77	Rochester, N.Y.
Katie Linhares	2004-05	3	2	2	.500	9.00	Greenwick, Conn.
Carrie Marshall **	1998-01	31	294	309	.512	11.74	Colorado Springs, Colo.
Allie Murray ***	2012-14	23	127	104	.450	9.87	Exton,Pa.
Beth Murray **	1997-98	15	87	85	.494	12.04	Rockville, Md.
Liz O'Sullivan *	2014-15	34	271	184	.404	7.97	New Canaan, Conn.
Catherine Simmons *	1997	8	55	40	.421	12.83	Baltimore, Md.
Jen White ***	2000-03	53	409	432	.514	8.79	Annapolis, Md.
Amy Winik	2008-09	11	25	11	.306	11.74	Freehold, N.J.

Bold = Current Player

^{*} indicates monograms won.

ALL HIME JEKS	DET INDINIDERS		Fighting Irish 🔣
00	8	Cortney Fortunato ('14-'17)	Mary Veith ('06-'07)
Catherine Simmons ('97)	Kelly Gleason ('97)	16	Jordy Shoemaker ('09-'12)
Carrie Marshall ('99)	Caroline Hamilton ('98)	Tara Pierce ('97)	Hannah Hartman ('13)
Jen White ('00-'03)	Maureen Henwood ('99-'02)	Courtney Calabrese ('98,-99)	Casey Pearsall ('14-'17)
0	Lena Zentgraf ('03-'07)	Abby Owen ('01-'04)	25
Carrie Marshall ('98)	Kaitlin Keena ('08-'11)	Becky Ranck ('05-'08)	Meg Bowman ('97-'98)
1	Stephanie Peragallo ('13-'16)	Kate Newall ('09-'12)	Kathryn Lam ('99-'02)
Cara Buchanan ('97)	Savannah Buchanan (*17)	Michele Phillips ('13-'16)	Kristen Cousins ('12-'13)
Holly Manthei ('98)	9	Cassie Ford ('17)	Rory Byrne ('15-'16)
Kate Marotta ('01-'02)	Jessica Grom ('97-98)	17	26
Caitlin McKinney ('05-'08)	Katherine Scarola ('00-'02)	Debbie Prisinzano ('97-'98)	Kathryn Cavanaugh ('97)
Maggie Tamasitis ('09-'12)	Kerry Van Shura ('03-'06)	Tina Fedarcyk ('99-'02)	Anne Riley ('00-'03)
Kiera McMullan ('13-'16)	Blair Santaspirt ('07)	Meghan deMello ('03-'06)	Lauren Fenlon ('08-'11)
Maddie Carr ('17)	Amelia Bernier ('09-'10)	Maggie Zentgraf ('07-'10)	Katherine McManus ('13-'16)
2	Grace Dooley ('12-'13)	Lauren Sullivan ('11-'14)	Sydney Flynn ('17)
Stephanie Fox ('97-'98)			27
· · · · · · · · · · · · · · · · · · ·	Sydney Cardozo ('15-'17)	Barbara Sullivan ('15-'16)	
Jen Berarducci ('00-'01)	10	Sydney Anderson (*17)	Meredith Simon ('01-'04)
Brittany Fox ('03-'06)	Megan Schmitt ('97-'99)	18	Jane Stoeckert ('06-'08)
Maria Brooks ('07)	Tara Durkin ('00-'01)	Meredith Potempa ('00-'01)	Molly Shawhan ('11-'14)
Meredith Locasto ('08-'11)	Lisa Lombardi ('02-'05)	Crysti Foote ('03-'06)	Abi Cullinan ('15-'17)
Caitlin Gargan ('12-'13)	Alicia Billings ('06-'08)	Lindsay Powell ('11-'14)	28
Hannah Hartman ('14-'16)	Janel Carey ('09-'10)	Caroline Doyle ('15-'17)	Emily Conner ('10-'13)
Kelly Donnelly ('17)	Leah Gallagher ('12-'15)	19	Hannah Rees ('14-'17)
3	Hannah Proctor ('16-'17)	Eleanor Weille ('00-'03)	29
Mara Grace ('97-'98)	11	Megan O'Shaughnessy ('04)	Kassen Delano ('01-'04)
Katherine Scarola ('99)	Amy Grace ('97-'98)	Annemarie McGrath ('06)	Shaylyn Blaney ('08-'11)
Danielle Shearer ('00-'03)	Mia Novic ('01-'04)	Rachel Guerrera ('07-'10)	Barbara Sullivan ('12-'14)
Kristin Hopson ('04-'07)	Caitlin Lucas ('05-'06)	Julia Giorgio ('11-'14)	30
Jackie Doherty ('08-'11)	Meg Ryan ('07-'08)	Makenna Pearsall ('16-'17)	Carla Fornelos ('97)
Shauna Pugliese ('12-'15)	Kelly Driscoll ('09-'12)	20	Kristen Gaudreau ('01-'04)
Nikki Ortega ('16-'17)	Austin Pruitt ('13-'16)	Caitlin Blazic ('00)	Grace Dooley ('11)
4	Erin McBride ('17)	Maura Costello ('02-'05)	Nicole Fantozzi ('16)
Carrie Marshall ('00-'01)	12	Kelly Gaudreau (06,07)	Cece Biagini ('17)
Lindsey Shaffer ('02-'05)	Holly Michael ('97-'98)	Michelle Tremblay ('10-'12)	31
Jill Byers ('06-'09)	Natalie Loftus ('99-'02)	Katherine Eilers ('14-'15)	Amy McGann ('97)
Kaitlyn Brosco ('11-'14)	Katie Killeen ('03-'05)	Jenn Casadonte ('16-'17)	Julie Ravis ('00-'02)
Emma Claire Fontenot ('15-'17)	Gina Scioscia ('07-'10)	21	Kaki Orr ('04-'07)
5	Betsy Mastropieri ('11-'13)	Margaret Cholis ('97)	Francie Crowell ('10)
Kerry Callahan ('97-'99)	Alex Dalton ('14-'17)	Sarah LeSueur ('98-'01)	32
Kelly McCardell ('00-'03)	13	Molly Miner ('03-'04)	Colleen Reilly ('97)
Meghan Murphy ('04-'07)	Andrea Alloco ('97)	Shannon Burke ('06-'09)	Margie Dillenburg ('98)
Ansley Stewart ('08-'11)	Margaret Cholis ('98)	McKenzie Brown ('10-'13)	Alissa Moser ('99-'02)
Rachel Sexton ('13-'16)	Andrea Kinnik ('01-'04)	Grace Muller ('14-'17)	Mary McGrath ('03-'05)
Jesse Masinko (*17)	Julie Foote ('05-'08)	22	Betsy Mastropieri ('10)
6	Jenny Granger ('10-'13)	Kerry Audley ('97-'98)	Kristen Cousins ('11)
Michele Costello ('97)	Caitlin Gargan ('14-'15)	Maureen Whitaker ('99-'02)	Brittany Mallory ('12)
Maura Doyle ('98-'01)	Katherine Eilers ('16-'17)	Morgan Molinari ('03-'04)	Brie Custis ('13-'16)
Anne Barthelme ('03)	14	Megan O'Shaughnessy ('05)	33
Heather Ferguson ('05-'08)	Lael O'Shaughnessy ('98-'01)	Beth Koloup ('06-'09)	Beth Murray ('97-'98)
Megan Sullivan ('09-'12)	Corey Samperton ('03-'04)	Margaret Smith ('11-'14)	Rachel Turk ('99-'01)
		_	, ,
Stephanie Toy ('13-'16)	Mary Carpenter ('05-'07)	Molly Cobb ('15-'17)	Jess Mikula ('02-'05)
Kathleen Roe ('17)	Jaimie Morrison ('10-'13)	23	Erin Goodman ('06-'09)
7	Heidi Annaheim ('14-'17)	Angela Dixon ('00-'03)	Ellie Hilling ('10-'13)
Eileen Regan ('97-'98)	15	Meaghan Fitzpatrick ('04-'07)	Jennifer Blum ('15)
Kimberly Rubeis ('99)	Jennifer Lamprecht ('97-'98)	Kailene Abt ('08-'11)	Samantha Lynch ('16-'17)
Lauren Fischer ('01-'04)	Elizabeth Knight ('00-'03)	Elizabeth Driscoll ('12-'15)	Grace Steffens (*17)
Lindsey Ferguson ('05-'08)	Katie Linhares ('04-'05)	Samantha Giacolone ('16-'17)	Bold = Current Player
Flannery Nangle ('09-'12)	Lauren deMello ('06-'08)	24	
Danielle Lukish ('13-'16)	Kristin DeRespiris ('09-'12)	Kathryn Perrella ('98-'00)	
Halov Cchultz (/17)	1	Jackio Rowers ('02-'05)	

Jackie Bowers ('02-'05)

Haley Schultz ('17)

34
Carol Dixon ('02-'06)
Amy Wink ('07-'09)
Adele Bruggeman ('11-'13)
Emma Claire Fontenot ('14)
Anne Dooley ('15)
35
Bridget Higgins ('01-'05)
Liz O'Sullivan ('14-'16)
36
Sydney Flynn ('16)
Grace Steffens ('17)
39
Olivia Mikkelsen ('15)
99
Allie Murray ('12-'14)

Bold = Current Player

Team Records

Most Points/Home Game

37 — California, February 28, 2016 (21 goals, 16 assists)

36 - Cincinnati, February 12, 2014

(25 goals, 11 assists)

Most Points/Away Game

35 – at California, February 24, 2006 (23 goals, 12 assists)

Most Points/Season

471 - 2009

Most Goals/Home Game

25 - Liberty, March 9, 2016

25 - Cincinnati, February 12, 2014

Most Goals/Away Game

24 – at Kennesaw State, April 6, 2017

Most Goals/Season

321 - 2009

Most Assists/Home Game

16 - California, February 28, 2016

Most Assists/Away Game

15 – at Jacksonville, February 6, 2016

Most Assists/Season

150 - 2009

Most Shots/Home Game

50 - Detroit Mercy, February 11, 2017

Most Shots/Away Game

49 – at Duquesne, Feb. 14, 2009

Most Shots/Season

700 - 2009

Most Ground Balls/Home Game

38 - Columbia, April 22, 2000

Most Ground Balls/Away Game

38 - vs. Yale (Durham, NC), April 15, 2000

38 – at California, Feb. 11, 2011

Most Ground Balls/Season

516 - 2002

Most Draw Controls/Home Game

22 - Liberty, March 9, 2016

22 – Detroit Mercy, February 11, 2017

Most Draw Controls/Away Game

21 - at Hofstra, March 25, 2008

Most Draw Controls/Season

307 - 2009

Fewest Goals Allowed/Home Game

0 – Villanova, April 9, 2010

Fewest Goals Allowed/Away Game

Fastest Goal/First Half

:06 - Cara Buchanan, at Davidson, March 31, 1997

Fastest Goal/Second Half

:12 - Kerry Callahan, at Fairfield, March 11, 1997

Individual Records

Individual Records

Most Points/Home Game
Jillian Byers7-5-12
April 18, 2009 Connecticut
Lael O'Shaughnessy 6-3-9
March 28, 1999Connecticut
Kerry Callahan 6-3-9
March 24, 1997Stanford
Jillian Byers5-4-9
March 8, 2006Lehigh
Crysti Foote5-4-9
Most Points/Road Game
Crysti Foote9-2-11
February 24, 2006 at California
Cortney Fortunato8-3-11
March 6, 2017 at Kennesaw State
Kerry Callahan 3-6-9
March 17, 1998at Gannon
Crysti Foote5-4-9
March 31, 2006 at Connecticut
Crysti Foote5-4-9
April 23, 2006at Rutgers
Maggie Tamasitis5-4-9
March 10, 2012at Boston Univ.
Jaimie Morrison4-5-9
April 5, 2013 at Louisville
Maggie Tamasitis1-8-9
April 14, 2012 at Connecticut
Most Points/Half
Jillian Byers5-4-9
April 18, 2009 Connecticut (first half)
April 10, 2007 connecticut (mst hun)
Most Goals/Game
Crysti Foote9
February 24, 2006 at California
Most Goals/Home Game
Cortney Fortunato 8
March 14, 2015 Virginia Tech
Most Goals/Away Game
Crysti Foote9
February 24, 2006 at California
, ,

.ort	iey Fortunato	
Λ	larch 6, 2017	at Kennesa

Most Goals/Half

Cortney Fortunato6	Most Assists/Road Game
March 6, 2017 at Kennesaw State	Maggie Tamasitis
(first half)	April 14, 2012
Danielle Shearer	
April 27, 2003 Rutgers (first half)	Most Assists/Half
Danielle Shearer	Maggie Tamasitis
May 5, 2001 at Syracuse (second half)	Feb. 19, 2012 Stanf
Courtney Calabrese 6	Maggie Tamasitis
April 19, 1998 vs. Gannon (first half)	April 28, 2012 Cincini
Most Assists/Game	Most Saves/Game
Maggie Tamasitis8	Carol Dixon
April 14, 2012 at Connecticut	April 9, 2006
•	Carrie Marshall
Most Assists/Home Game	April 24, 1998
Maggie Tamasitis6	Tara Durkin
Feb. 19, 2012Stanford	April 2, 2000
Maggie Tamasitis6	
April 28, 2012Cincinnati	Most Saves/Home Game
Maggie Tamasitis6	Tara Durkin
April 16, 2011 Connecticut	April 2, 2000
Gina Scioscia 6	

March 17, 2009 Rutgers

Maggie Tamasitis	8
April 14, 2012	. at Connecticut
, ,	
Most Assists/Half	
Maggie Tamasitis	5
Feb. 19, 2012 Star	nford (first half)
Maggie Tamasitis	5
April 28, 2012 Cincii	nnati (first half)
Most Saves/Game	
Carol Dixon	22
April 9, 2006	at Duke
Carrie Marshall	20
Anril 24 1998	at Columbia

April 2, 2000	variac
Most Saves/Home Game	

Tara Durkin	20
April 2, 2000	Vanderbilt


Adading TrisME RECORDS

Т	Fighting Irish IL ILCO
Most C	aves/Away Game
	ixon22
	il 9, 2006 at Duke
Λμι	11 7, 2000 at buke
Most 6	iround Balls/Game
	lanthei10
	il 25, 1998vs. Harvard
-	w York, N.Y.)
(IVC	w rork, w.r.,
Most D	Praw Controls/Game
	earsall10
	ch 6, 2017 at Kennesaw State
	,
Most C	aused Turnovers/Game
Barbara	a Sullivan (2x)7
Mar	rch 13, 2016 Princeton
Shaylyr	n Blaney 7
Apr	il 17, 2010Cincinnati
-	
Freshr	nan Scoring Leaders
	an Byers (2006) 54-24-78
	ney Fortunato (2014) 46-17-63
	ylyn Blaney (2008) 43-9-52
	rtney Calabrese (1998) 38-3-41
	0'Shaughnessy (1998) 27-14-41
	lyn Brosco (2011) 32-8-40
	lin McKinney (2005) 28-12-40
	ti Foote (2003) 27-11-38
9. Nik	ki Ortega (2016) 21-14-35
	4. 1
	g Streaks
	Tamasitis51 games
	0-4/21/12 - 58g-122a-180 pts.)
	McKinney51 games
	05-4/9/08 - 124g-61a-185 pts.)
	ioscia37 games
	19-5/16/10 - 88g-64a-152 pts.)
	e Shearer36 games)1-5/1/03 - 85g-51a-136 pts.)
	Byers30 games
	7 - 4/9/08 - 120g-19a-139 pts.)
	oote29 games
(1/22/0	05-5/26/06100g-52-152)
	allahan29 games
	97-4/24/99 - 66q-53a-119 pts.)
	th Simon28 games
	03-5/13/04 - 68g-35a-103 pts.)
	Shaughnessy27 games
	3-4/5/00 - 78q-29a-107 pts.)
	Byers 21 games
	19 - 5/16/09 - 83g-28a-111 pts.)
(-, / 0	-,, 00g 20a 111 pos./

	Year-By-Year Leaders		2011	Maggie Tamasitis	67	2002	Alissa Moser
Goals			2010	Gina Scioscia	63	2001	Alissa Moser
2017	Cortney Fortunato	57	2009	Jillian Byers	111	2000	Alissa Moser
2016	Cortney Fortunato	56	2008	Jillian Byers	81	1999	Tina Fedarcyk
2015	Cortney Fortunato	64	2007	Jillian Byers	66	1998	Mara Grace
2014	Cortney Fortunato	46	2006	Crysti Foote	114	1997	Mara Grace
2013	Jenny Granger	31	2005	Crysti Foote	50	Cause	d Turnovers
2012	Lindsay Powell	44	2004	Meredith Simon	74	2017	Savannah Buchanan
2011	Shaylyn Blaney	35	2003	Danielle Shearer	61	2016	Barbara Sullivan
2010	Shaylyn Blaney	40	2002	Danielle Shearer	59	2015	Barbara Sullivan
2009	Jillian Byers	83	2001	Lael O'Shaughnessy	52	2014	Magaret Smith
2008	Jillian Byers	67	2000	Lael O'Shaughnessy	33	2013	Barbara Sullivan
2007	Jillian Byers	58	1999	Lael O'Shaughnessy	69	2012	Barbara Sullivan
2006	Crysti Foote	74	1998	Kerry Callahan	50	2011	Jackie Doherty
2005	Crysti Foote	34	1997	Cara Buchanan	32	2010	Jackie Doherty
2004	Meredith Simon	46	Groun	d Balls		2009	Shannon Burke
2003	Danielle Shearer	35	2017	Samantha Giacolone	45	2008	Shannon Burke
2002	Danielle Shearer	39	2016	Barbara Sullivan	48	2007	Lena Zentgraf
2001	Danielle Shearer	35	2015	Alex Dalton	43	2006	Becky Ranck
2000	Lael O'Shaughnessy	27	2014	Magaret Smith	64	2005	Jess Mikula
1999	Lael O'Shaughnessy	50	2013	Barbara Sullivan	57	2004	Andrea Kinnik
1998	Courtney Calabrese	38	2012	Barbara Sullivan	40	2003	Andrea Kinnik
1997	Cara Buchanan	24	2011	Jackie Doherty	56	2002	Tina Fedarcyk
Assists	1		2010	Jackie Doherty	53	2001	Tina Fedarcyk
2017	Casey Pearsall	26	2009	Shannon Burke	60	2000	Kathryn Lam
2016	Cortney Fortunato	27	2008	Erin Goodman	41	1999	Tina Fedarcyk
2015	Cortney Fortunato	20	2007	Erin Goodman	43	1998	Holly Manthei
2014	Cortney Fortunato	17	2006	Mary Carpenter	51	.,,,	,
2013	Jenny Granger	22	2005	Carol Dixon	38		Year-By-Year
2012	Maggie Tamasitis	59	2004	Andrea Kinnik	56		Goalkeeping Leaders
2011	Maggie Tamasitis	46	2003	Andrea Kinnik	44		s Played
2010	Maggie Tamasitis	26	2002	Kathryn Lam	58	2017 9	Samantha Giacolone
2009	Gina Scioscia	43	2001	Tina Fedarcyk	42	2016 9	Samantha Giacolone
2008	Gina Scioscia	35	2000	Kathryn Lam	62		iz O'Sullivan
2007	Lena Zentgraf	22	1999	Kathryn Lam	38	2014 A	Allie Murray
2006	Crysti Foote	40	1998	Holly Manthei	63		Y
2005	Crysti Foote	16	1997	Eileen Regan	32	0	- L ap.
2004	Meredith Simon	28		-			/96
2003	Danielle Shearer	26		Controls			
2002	Danielle Shearer	20	2017	Casey Pearsall	58		
2001	Lael O'Shaughnessy	28	2016	Barbara Sullivan	65		Rish
2000	Kathryn Perrella	11	2015	Barbara Sullivan	85		₹ (35)
1999	Kerry Callahan	32	2014	Magaret Smith	47		X
1998	Kerry Callahan	20	2013	Barbara Sullivan	67	9.	
1997	Kerry Callahan	11	2012	Margaret Smith	47		A STATE OF THE PARTY OF THE PAR
			2011	Shaylyn Blaney	39		()
Points			2010	Shaylyn Blaney	37		
2017	Cortney Fortunato	78	2009	Jillian Byers	55 52		
2016	Cortney Fortunato	76	2008	Jillian Byers	52 51		45
2015	Cortney Fortunato	91	2007	Kaki Orr	51	Alissa M	oser ('02) led the Irish in draw o
2014	Cortney Fortunato	63	2006	Crysti Foote	44		aight seasons ('00-'02) and gra
2013	Jenny Granger	53	2005	Crysti Foote	28	the all-	time leader in that category
2012	Maggie Tamasitis	82	2004	Meredith Simon	33	,	second all-time with 126 dray
			2003	Danielle Shearer	33	in her ca	reer.

ear eaders

one one



in draw controls for) and graduated as category. She is 126 draw controls in her career.

Adahar TrisME RECORDS

2013 Ellie Hilling	17	2006 Carol Dixon	1,154:12	1997 Beth Murray .496
2012 Ellie Hilling	17	2005 Carol Dixon	902:08	Coals Against Average
2011 Ellie Hilling	19	2004 Carol Dixon	1,022:32	Goals Against Average 2017 Samantha Giacolone 11.19
2010 Ellie Hilling	18	2003 Jen White	797:00	2016 Samantha Giacolone 7.97
2009 Erin Goodman	21	2002 Jen White	1,097:45	2015 Jennifer Blum 12.56
2008 Erin Goodman	19	2001 Jen White	804:19	
2007 Erin Goodman	17	2000 Tara Durkin	783:19	·
2006 Carol Dixon	19	1999 Carrie Marshall	847:25	2013 Ellie Hilling 8.81 2012 Ellie Hilling 10.89
2005 Carol Dixon	15	1998 Carrie Marshall	629:00	_
2004 Carol Dixon	17	1997 Beth Murray	282:41	
2003 Jen White	15	Cause		2010 Ellie Hilling 9.69 2009 Erin Goodman 11.11
2002 Jen White	18	Saves 2017 Samantha Gicolone	180	
2001 Jen White	15			2008 Erin Goodman 10.74
2000 Tara Durkin	15	2016 Samantha Giacolone	141	2007 Erin Goodman 10.32
1999 Carrie Marshall	15	2015 Liz O'Sullivan	128	2006 Carol Dixon 9.98
1998 Carrie Marshall	13	2014 Allie Murray	81	2005 Carol Dixon 11.04
1997 Catherine Simmons	8	2013 Ellie Hilling	139	2004 Carol Dixon 8.57
Beth Murray	8	2012 Ellie Hilling	145	2003 Jen White 9.86
W		2011 Ellie Hilling	131	2002 Jen White 7.49
Wins 2017 Samantha Giacolone		2010 Ellie Hilling	131	2001 Jen White 9.25
	11	2009 Erin Goodman	161	2000 Tara Durkin 11.11
2016 Samantha Giacolone	14	2008 Erin Goodman	172	1999 Carrie Marshall 11.19
2015 Liz O'Sullivan	11	2007 Erin Goodman	142	1998 Carrie Marshall 11.52
2014 Allie Murray	7	2006 Carol Dixon	185	1997 Beth Murray 12.32
2013 Ellie Hilling	11	2005 Carol Dixon	134	Single Season Leaders
2012 Ellie Hilling	12	2004 Carol Dixon	149	Games Played
2011 Ellie Hilling	10	2003 Jen White	133	1. 26 players (2009 & 2016) 21
2010 Ellie Hilling	11	2002 Jen White	164	1. 20 players (2005 & 2010) 21
2009 Erin Goodman	16	2001 Jen White	124	Goals
2008 Erin Goodman	12	2000 Tara Durkin	176	1. Jillian Byers (2009) 83
2007 Erin Goodman	11	1999 Carrie Marshall	158	2. Crysti Foote (2006) 74
2006 Carol Dixon	15	1998 Carrie Marshall	135	3. Jillian Byers (2008) 67
2005 Carol Dixon	3	1997 Beth Murray	58	4. Cortney Fortunato (2016) 64
2004 Carol Dixon	12	Save Percentage		5. Jillian Byers (2007) 58
2003 Jen White	8	2017 Samantha Giacolone	.453	6. Cortney Fortunato (2017) 57
2002 Jen White	13	2016 Samantha Giacolone	.462	7. Cortney Fortunato (2015) 56
2001 Jen White	10	2015 Liz O'Sullivan	.412	8. Jillian Byers (2006) 54
2000 Tara Durkin	5	2014 Allie Murray	.426	9. Gina Scioscia (2009) 53
1999 Carrie Marshall	9	2013 Ellie Hilling	.465	10. Lael O'Shaughnessy (1999) 50
1998 Carrie Marshall	7	2012 Ellie Hilling	.449	lo. Laci o Shaughnessy (1999) 30
1997 Catherine Simmons	5	2011 Ellie Hilling	.423	Assists
		2010 Ellie Hilling	.421	1. Maggie Tamasitis (2012) 59
Minutes		2009 Erin Goodman	.426	2. Maggie Tamasitis (2011) 46
		2008 Erin Goodman	.454	3. Gina Scioscia (2009) 43
2016 Samantha Giacolone	1,233:56	2007 Erin Goodman	.444	4. Crysti Foote (2006) 40
2015 Liz O'Sullivan	1,134:22	2006 Carol Dixon	.492	5. Gina Scioscia (2008) 35
2014 Allie Murray	616:23	2005 Carol Dixon	.447	6. Kerry Callahan (1999) 32
2013 Ellie Hilling	946:35	2004 Carol Dixon	.505	7. Jillian Byers (2009) 28
2012 Ellie Hilling	980:36	2003 Jen White	.504	Meredith Simon (2004) 28
2011 Ellie Hilling	1,110:44	2002 Jen White	.545	Lael O'Shaughnessy (2001) 28
2010 Ellie Hilling	1,114:03	2001 Jen White	.500	10. Cortney Fortunato (2016) 27
2009 Erin Goodman	1,171:55	2000 Tara Durkin	.548	
2008 Erin Goodman	1,117:21	1999 Carrie Marshall	.526	
2007 Erin Goodman	1,034:44	1998 Carrie Marshall	.485	
		1770 Curric Marshall		



Tina Fedarcyk ('02) was the backbone of the Irish defense from 1999-02. A two-time all-BIG EAST standout, she finished her career first in caused turnovers (107), second in ground balls (177) and second in draw controls (96).

Points

1.	Crysti Foote (2006)	114
2.	Jillian Byers (2009)	111
3.	Gina Scioscia (2009)	96
4.	Cortney Fortunato (2016)	91
5.	Maggie Tamasitis (2012)	82
6.	Jillian Byers (2008)	81
7.	Jillian Byers (2006)	78
	Cortney Fortunato (2017)	78
9.	Cortney Fortunato (2015)	76
10.	Meredith Simon (2004)	74

Ground Balls

diou	divalia balis					
1.	Margaret Smith (2014)	64				
2.	Holly Manthei (1998)	63				
3.	Kathryn Lam (2000)	62				
4.	Shannon Burke (2009)	60				



Goalkeeper Carol Dixon finished her Irish career as the all-time leader in games played (56), minutes played (3,157:36) and saves (486). She was second in wins (30) and goals-against average (9.82).

5.	Kathryn Lam (2002)	58
6.	Barbara Sullivan (2013)	57
	Tina Fedarcyk (2000)	57
8.	Jackie Foherty (2011)	56
	Andrea Kinnik (2004)	56
10.	Jackie Doherty (2010)	53
	Jackie Doherty (2009)	53
Draw	Controls	
1.	Barbara Sullivan (2015)	85
2.	Barbara Sullivan (2013)	67

Draw	Controls	
1.	Barbara Sullivan (2015)	85
2.	Barbara Sullivan (2013)	67
3.	Barbara Sullivan (2016)	65
4.	Casey Pearsall (2017)	58
5.	Jillian Byers (2009)	55
6.	Jillian Byers (2008)	52
7.	Shannon Burke (2008)	51
	Kaki Orr (2007)	51
9.	Margaret Smith (2014)	47
	Margaret Smith (2012)	47

Caused	lurnovers	
1.	Barbara Sullivan (2016)	55
2.	Jackie Doherty (2011)	46
3.	Shannon Burke (2009)	44
4.	Margaret Smith (2014)	43
5.	Jackie Doherty (2010)	40
6.	Shaylyn Blaney (2011)	39
7.	Shaylyn Blaney (2010)	36
	Barbara Sullivan (2015)	36
9.	Kathryn Lam (2000)	35
10.	Barbara Sullivan (2013)	34
	Andrea Kinnik (2004)	34

Single-Season Goalkeeping Leaders

Games

1.	Samantha Giacolone (2016)	21
	Erin Goodman (2009)	
2.	Liz O'Sullivan (2015)	20
4.	Samantha Giacolone (2017)	19
	Ellie Hilling (2011)	19
	Erin Goodman (2008)	19
	Carol Dixon (2006)	19
8.	Ellie Hilling (2010)	18
	Jen White (2002)	18
10.	Ellie Hilling (2013)	17
	Ellie Hilling (2012)	17
	Erin Goodman (2007)	17
	Carol Dixon (2004)	17

Wins

1.	Erin Goodman (2009)	16
2.	Carol Dixon (2006)	15
3.	Samantha Giacolone (2016)	14
4.	Jen White (2002)	13
5.	Ellie Hilling (2012)	12


	Erin Goodman (2008)	12
	Carol Dixon (2004)	12
8.	Samantha Giacolone (2017)	11
	Liz O'Sullivan (2015)	11
	Ellie Hilling (2013)	11
	Ellie Hilling (2010)	11
	Erin Goodman (2007)	11

Minutes Played				
1.	S. Giacolone (2016)	1,233:56		
2.	Erin Goodman (2009)	1,171:55		
3.	Liz O'Sullivan (2015)	1,134:22		
4.	Erin Goodman (2008)	1,117:21		
5.	Ellie Hilling (2010)	1,114:03		
6.	Carol Dixon (2006)	1,111:54		
7.	S. Giacolone (2017)	1,111:10		
7.	Ellie Hilling (2011)	1,110:44		
8.	Jen White (2002)	1,097:45		
9.	Erin Goodman (2007)	1,034:44		
10.	Carol Dixon (2004)	1,022:32		

1.	Samantha Giacolone	180
2.	Carol Dixon (2006)	179
3.	Tara Durkin (2000)	176
4.	Carrie Marshall (1999)	175
5.	Erin Goodman (2008)	172
6.	Jen White (2002)	164
7.	Erin Goodman (2009)	161
8.	Carol Dixon (2004)	149
9.	Ellie Hilling (2012)	145
10.	Erin Goodman (2007)	142

Save Percentage

1.	Tara Durkin (2000)	.548
2.	Jen White (2002)	.545
3.	Carrie Marshall (1999)	.526
4.	Carol Dixon (2004)	.505



Jillian Byers closed her Notre Dame career as the program's all-time leader in goals (262) and points (336). She is fifth all-time in assists (74).

Adding TrisME RECORDS

7.

Lael O'Shaughnessy (1998-01) 68

5.	Jen White (2003)	.504	8.	Danielle Shearer (2000-03)	66		areer Goalkeeping Lea	ders
6.	Jen White (2001)	.500	9.	Kerry Callahan (1997-99)	63		es Played	71
7.	Carol Dixon (2006)	.492	Poin	ts		1.	Ellie Hilling (2010-13)	71
8.	Carrie Marshall (1998)	.485	1.	Jillian Byers (2006-09)	336	2.	Erin Goodman (2006-09)	59
9.	Ellie Hilling (2013)	.465	2.	Cortney Fortunato (2014-17)	311	3.	Carol Dixon (2002-06)	56
10.	Samantha Giacolone (2016	0).462	3.	Crysti Foote (2003-06)	237	4.	Jen White (2000-03)	53
Goal	s Against Average		4.	Caitlin McKinney (2005-08)	232	5.	Samantha Giacolone	40
1.	Jen White (2002)	7.49	5.	Maggie Tamasitis (2009-12)	228	6.	Carrie Marshall (1998-00)	31
2.	Samantha Giacolone (2016	6)7.97	6.	Gina Scioscia (2007-10)	222	7.	Liz O'Sullivan (2014-)	24
3.	Carol Dixon (2004)	8.57	7.	Danielle Shearer (2000-03)	196	^	Tara Durkin (2000-01)	24
4.	Ellie Hilling (2013)	8.81	8.	Lael O'Shaughnessy (1998-01)	190	9.	Allie Murray (2012-14)	23
5.	Jen White (2001)	9.25	9.	Shaylyn Blaney (2008-11)	188	10.	Beth Murray (1997-98)	15
6.	Ellie Hilling (2011)	9.67	10.	Casey Pearsall (2014-17)	162	Wins		
7.	Ellie Hilling (2010)	9.69	Gran	nd Balls		1.	Ellie Hilling (2010-13)	44
8.	Jen White (2003)	9.86	1.	Kathryn Lam (1999-02)	193	2.	Erin Goodman (2006-09)	39
9.	Carol Dixon (2006)	9.98	1. 2.	-	188	3.	Jen White (2000-03)	31
10.	Erin Goodman (2007)	10.32	2. 3.	Barbara Sullivan (2012-16)	177	4.	Carol Dixon (2002-06)	30
	6		٥.	Tina Fedarcyk (1999-02) Jackie Doherty (2008-11)	177	5.	Samantha Giacolone (20	016-) 25
_	Career Leaders		5.	, , , , ,		6.	Carrie Marshall (1998-00)	16
	es Played			Margaret Smith (2011-14)	168 139		Liz O'Sullivan (2014-2016)	14
1.	Barbara Sullivan (2012-16)	82	6.	Alex Dalton (2014-17)	139	8.	Allie Murray (2012-14)	9
2.	Cortney Fortunato (2014-17)	79	0	Shannon Burke (2006-09)	137	9.	Tara Durkin (2000-01)	5
3.	Katherine Eilers (2014-17)	77	8.	Shaylyn Blaney (2008-11)			Catherine Simmons (1997)	5
	Brie Custis (2013-16)	77	9.	Erin Goodman (2006-09)	128			
	Stephanie Peragallo (2013-16		10.	Maureen Henwood (1999-02)	126	_	tes Played	4 4 5 4 5 0
	Stephanie Toy (2013-16)	77	Drau	, Controls		1.	•	4,151:58
•	Shaylyn Blaney (2008-11)	77	1.	Parhara Cullivan (2012, 16)	260	2.		3,366:18
8.	Grace Muller (2014-17)	76	1. 2.	Barbara Sullivan (2012-16)	269 170	3.		3,157:36
	Jillian Byers (2006-09)	76	2. 3.	Casey Pearsall (2014-17)	165	4.	Jen White (2000-03)	2,789:15
	Kaitlin Keena (2008-11)	76		Shaylyn Blaney (2008-11)	154	5.		1,657:59
	Megan Sullivan (2009-12)	76	4.	Jillian Byers (2006-09)		6.	Carrie Marshall (1998-00)	•
	Maggie Tamasitis (2009-12)	76	5.	Margaret Smith (2011-14)	151	7.		,233:56
Goal	s		6. 7.	Alissa Moser (1999-02)	126 124	8.	Tara Durkin (2000-01)	783:19
1.	Jillian Byers (2006-09)	262		Shannon Burke (2006-09)		9.	Allie Murray (2012-14)	772:00
2.	Cortney Fortunato (2014-17)	225	8.	Alex Dalton (2014-17)	120	10.	Beth Murray (1997-98)	282:41
3.	Shaylyn Blaney (2008-11)	162	9. 10.	Jackie Doherty (2008-11)	112 110	_		
4.	Crysti Foote (2003-06)	161	10.	Kaki Orr (2004-07)	110	Save	5	
5.	Caitlin McKinney (2005-08)	152	Caus	ed Turnovers		1.	Ellie Hilling (2010-13)	528
6.	Danielle Shearer (2000-03)	130	1.	Barbara Sullivan (2012-16)	59	2.	Carol Dixon (2002-06)	486
7.	Lael O'Shaughnessy (1998-01)) 122	2.	Margaret Smith (2011-14)	122	3.	Erin Goodman (2006-09)	477
8.	Rachel Sexton (2013-16)	116	3.	Jackie Doherty (2008-11)	117	4.	Jen White (2000-03)	432
	Gina Scioscia (2007-10)	116	4.	Shaylyn Blaney (2008-11)	113	5.	Samantha Giacolone(20	
10.	Meredith Simon (2001-04)	109	5.	Tina Fedarcyk (1999-02)	107	6.	Carrie Marshall (1998-00)	309
			6.	Shannon Burke (2006-09)	106	7.	Tara Durkin (2000-01)	186
Assis		151	7.	Stephanie Peragallo (2013-16)	102	8.	Allie Murray (2012-14)	104
1.	Maggie Tamasitis (2009-12)	151	8.	Becky Ranck (2005-08)	83	9.	Beth Murray (1997-98)	85
2.	Gina Scioscia (2007-10)	106		Kathryn Lam (1999-02)	83	10.	Liz O'Sullivan (2014-)	56
3.	Cortney Fortunato (2014-17)	86	10.	Maureen Henwood (1999-02)	75		· · · · /	
4.	Caitlin McKinney (2005-08)	80						
5.	Casey Pearsall (2014-17)	78						
5.	Crysti Foote (2003-06)	76						
6.	Jillian Byers (2006-09)	74						

Save Percentage (Min. 50 Saves)						
1.	Tara Durkin (2000-01)	.531				
2.	Jen White (2000-03)	.514				
3.	Carrie Marshall (1998-00)	.512				
4.	Beth Murray (1997-98)	.494				
5.	Carol Dixon (2002-06)	.485				
6.	Samantha Giacolone(2016-) .457					
7.	Allie Murray (2012-14)	.450				
8.	Erin Goodman (2006-09)	.444				
9.	Ellie Hilling (2010-13)	.439				
	(,					
Goa	ıls-Against Average (Min. 50					
Goa 1.	•					
_	ıls-Against Average (Min. 50	Saves) 8.79				
1.	uls-Against Average (Min. 50 Jen White (2000-03)	Saves) 8.79				
1. 2.	ols-Against Average (Min. 50 Jen White (2000-03) Samantha Giacolone (20	8.79 16-)9.58				
1. 2. 3.	Jen White (2000-03) Samantha Giacolone (20 Ellie Hilling (2010-13)	8.79 16-)9.58 9.77				
1. 2. 3. 4.	Jen White (2000-03) Samantha Giacolone (20 Ellie Hilling (2010-13) Carol Dixon (2002-06)	8.79 16-)9.58 9.77 9.82				
1. 2. 3. 4. 5.	Jen White (2000-03) Samantha Giacolone (20 Ellie Hilling (2010-13) Carol Dixon (2002-06) Allie Murray (2012-14)	8.79 16-)9.58 9.77 9.82 9.87				

o Dougontago (Min. EO Cayos)

Bold = Current Player

9.

Canadian National Teams				
2016	Crysti Foote (World Cup)			
2009	Crysti Foote (World Cup, bronze medal)			
	Julie Foote (World Cup, bronze medal)			
2005	Tracy Coyne, head coach (World Cup)			
	Crysti Foote (World Cup)			
2001	Tracy Coyne, head coach (World Cup)			

Carrie Marshall (1998-2001) 11.74

United States National Teams

2016	Cortney Fortunato (World Cup Training Team)			
2015	Samantha Giacolone (Under-19 Team)			
	Nikki Ortega (Under-19 Team)			
	Hannah Proctor (Under-19 Team)			

2011 Jillian Byers (U.S. National Senior Team) Barbara Sullivan (Under-19 Team) Allie Murray (Under-19 Team)

2010 Jillian Byers (U.S. National Elite Team)

2009 Jillian Byers (Developmental Team)

2008 Jillian Byers (Developmental Team)

2007 Shaylyn Blaney (Under-19 Team)

Kailene Abt (Under-19 Team) Lauren Fenlon (Under-19 Team)

2006 Caitlin McKinney (Developmental Team)

2005 Caitlin McKinney (Developmental Team)

2003 Danielle Shearer (Developmental Team)

Meaghan Fitzpatrick (Under-19 Team) 2002 Brooke Crawford (Developmental Team)

Kathryn Lam (Developmental Team) Jen Newitt (Developmental Team)

Danielle Shearer (Developmental Team)

2001 Danielle Gallagher (World Cup Team) Kathryn Lam (Developmental Team)

2000 Liz Downing (U.S. National Elite Team)

1999 Kelly McCardell (Under-19 Team)

1998 Liz Downing (U.S. National Elite Team)

1997 Liz Downing (U.S. National Elite Team) Liz Downing (alternate - World Cup Team) 1996 Liz Downing (U.S. National Elite Team)

IWLCA Attack Player of the Year

2006 Crysti Foote

Inside Lacrosse Defender of the Year

2014 Margaret Smith (co-player)

WomensLax.com Rookie of the Year

2014 Cortney Fortunato

IWLCA Coach of the Year

2006 Tracy Coyne

Inside Lacrosse All-America Team

2014 Margaret Smith (first team)

WomensLax.com All-America Team

2014 Margaret Smith **Cortney Fortunato**

Inside Lacrosse All-Rookie Team

2014 Cortney Fortunato Alex Dalton



Four-time monogram winner Lael O'Shaughnessy graduated in 2001 as Notre Dame's all-time leader in goals (122), assists (68) and points (190).

MANAGES & AWARDS

IWLCA/US Lacrosse All-America Team

2017 Casey Pearsall (first team)
Cortney Fortunato (second team)

2016 Cortney Fortunato (first team) Barbara Sullivan (first team) Casey Pearsall (third team)

2015 Cortney Fortunato (first team)
Barbara Sullivan (first team)
Alex Dalton (second team)
Casey Pearsall (third team)

2014 Margaret Smith (first team)
Cortney Fortunato (third team)

2013 Barbara Sullivan (first team)

2012 Maggie Tamasitis (second team) Margaret Smith (third team)

2011 Jackie Doherty (first team) Shaylyn Blaney (second team) Maggie Tamasitis (third team)

2010 Jackie Doherty (first team) Shaylyn Blaney (second team)

2009 Shannon Burke (first team)
Jillian Byers (first team)
Shaylyn Blaney (second team)
Gina Scioscia (second team)

2008 Caitlin McKinney (first team) Jillian Byers (second team)



Four-time monogram winner Kathryn Lam became one of Notre Dame's first All-Americans following the 2002 season as she was selected a second-team IWLCA All-American following her senior year.

2007 Jillian Byers (second team)

2006 Crysti Foote (first team)
Jillian Byers (second team)
Caitlin McKinney (third team)

2005 Crysti Foote (third team)

2004 Meredith Simon (first team) Andrea Kinnik (second team) Abby Owen (third team)

2003 Jen White (third team)

2002 Kathryn Lam (second team)
Danielle Shearer (second team)

LAXPOWER All-America Team

2014 Margaret Smith (first team)
Cortney Fortunato (third team)

IWLCA All-Academic Team

2017

2013 McKenzie Brown, Adele Bruggeman

2012 Kelly Driscoll, McKenzie Brown, Adele Bruggeman

2011 Kelly Driscoll, Meredith Locasto

2010 Lauren Fenlon, Rachel Guerrera, Meredith Locasto, Maggie Zentgraf

2009 Rachel Guerrera, Beth Koloup

2008 Erin Goodman, Jane Stoeckert

2007 Kristin Hopson, Meghan Murphy, Mary Carpenter, Caitlin McKinney

2006 Kristin Hopson, Meghan Murphy

2005 Bridget Higgins, Lindsay Shaffer

2004 Lauren Fischer, Mia Novic, Lindsay Shaffer

2003 Angela Dixon, Lauren Fischer

2001 Tina Fedarcyk, Kathryn Lam

2000 Sarah LeSeuer

1998 Kerry Callahan, Debra Prisinzano

IWLCA/US Lacrosse All-Region West/Midwest Teams

2017 Cortney Fortunato (first team)
Casey Pearsall (first team)
Alex Dalton (second team)

2016 Cortney Fortunato (first team)
Casey Pearsall (first team)
Barbara Sullivan (first team)
Brie Custis (second team)
Alex Dalton (second team)

2015 Alex Dalton (first team)
Cortney Fortunato (first team)
Casey Pearsall (first team)
Barbara Sullivan (first team)

Rachel Sexton (first team)

Stephanie Peragallo (second team)

2014 Margaret Smith (first team)



Goalkeeper Jen White ('03) was a third-team IWLCA All-American in 2003. She graduated as Notre Dame's all-time leader in games played by a goalie (53), wins (31), minutes (2,789:15), saves (432) and goals-against average

Cortney Fortunato (first team)

Alex Dalton (second team)

2013 Ellie Hilling (first team)

Margaret Smith (first team)

Barbara Sullivan (first team)

Jenny Granger (second team)

Stephanie Pergallo (second team)

2012 Maggie Tamasitis (first team)

Margaret Smith (first team)

Barbara Sullivan (first team)

Lindsay Powell (second team) Megan Sullivan (second team)

2011 Shaylyn Blaney (first team)

Jackie Doherty (first team)

Maggie Tamasitis (first team)

Kaitlyn Brosco (second team)

Lauren Fenlon (second team)

2010 Shaylyn Blaney (first team)

Jackie Doherty (first team)

Gina Scioscia (first team)'

Kailene Abt (second team)

Rachel Guerrera (second team)

2009 Shaylyn Blaney (first team)

Shannon Burke (first team)

Jillian Byers (first team)

Gina Scioscia (first team)

Rachel Guerrera (second team)

Shaylyn Blaney (first team)

Jillian Byers (first team)

Caitlin McKinney (first team) Shannon Burke (second team)

Becky Ranck (second team)

2007 Jillian Byers (first team)

Caitlin McKinney (first team)

Lena Zentgraf (first team)

Meaghan Fitzpatrick (second team)

Kaki Orr (second team)

2006 Jillian Byers (first team) Crysti Foote (first team)

Caitlin McKinney (first team)

Mary Carpenter (second team)

Carol Dixon (second team)

Meaghan Fitzpatrick (second team)

IWLCA/US Lacrosse All-Region Mid-Atlantic Teams

2005 Crysti Foote (first team)

Meaghan Fitzpatrick (second team)

Caitlin McKinney (second team)

Lena Zentgraf (second team)

2004 Andrea Kinnik (first team)

Abby Owen (first team)

Meredith Simon (first team)

Crysti Foote (second team)

2003 Crysti Foote (first team)

Andrea Kinnik (first team)

Danielle Shearer (first team)

Meredith Simon (second team)

Jen White (second team)

2002 Kathryn Lam (first team)

Danielle Shearer (first team)

Tina Fedarcyk (second team)

Natalie Loftus (second team)

2001 Lael O'Shaughnessy (first team)

Kathryn Lam (second team)

2000 Kathryn Lam (first team)

Lael O'Shaughnessy (second team)

1999 Lael O'Shaughnessy (second team)

IWLCA National Offensive Player of the Week

2016 Rachel Sexton (April 20)

IWLCA National Defensive Player of the Week

2017 Samantha Giacolone (March 29)

IWLCA Community Awareness Award

2007 Meghan Murphy

		2016	Samantha Giacolone (February 23)
	Yeardley Reynolds Love Unsung Hero Award	2015	Liz O'Sullivan (co-player of the week; April 7)
2015	Katherine McManus	2014	Allie Murray (March 11)
2014	Molly Shawhan		
2013	Molly Shawhan		ACC Defensive Player of the Year
		2016	Barbara Sullivan
	Tewaaraton Trophy Finalist	2015	Barbara Sullivan
2016	Barbara Sullivan		
2015	Barbara Sullivan		All-ACC Tournament Teams
2009	Jillian Byers	2016	Barbara Sullivan
2006	Crysti Foote		Samantha Giacolone
		2014	Caitlin Gargan
	Tewaaraton Trophy Nominee		
2017	Cortney Fortunato		All-ACC Academic Team
2016	Barbara Sullivan	2016	Brie Custis
	Cortney Fortunato		Alex Dalton
2015	Barbara Sullivan		Cortney Fortunato
	Cortney Fortunato		Casey Pearsall
2014	Margaret Smith		Rachel Sexton
2013	Barbara Sullivan	2014	Alex Dalton
2012	Maggie Tamasitis		Cortney Fortunato
2009	Shaylyn Blaney		Caitlin Gargan
	Jillian Byers		
2008	Jillian Byers		BIG EAST Attack Player of the Year
	Caitlin McKinney	2009	Jillian Byers (co)
2006	Crysti Foote	2006	,
2004	Meredith Simon	2004	Meredith Simon (co)
	All ACCT		DIC FACT M: JC - L.J Cal V
2017	All-ACC Teams	2000	BIG EAST Midfielder of the Year
2017	Cortney Fortunato (first team)	2008	Caitlin McKinney
	Casey Pearsall (first team)	2004	Abby Owen
2016	Alex Dalton (second team)	2002	Danielle Shearer BIG EAST Coach of the Year
2010	Cortney Fortunato (first team) Barbara Sullivan (first team)	2000	
		2006	Tracy Coyne Tracy Coyne
	Casey Pearsall (second team) Rachel Sexton (second team)		
	,	2004	Tracy Coyne
2015	Stephanie Toy (second team) Barbara Sullivan (first team)		All-BIG EAST Conference Teams
2013	Cortney Fortunato (second team)	2013	
2014	Margaret Smith (second team)	2013	Ellie Hilling (first team)
2014	Margaret Strikti (Second teatri)		
	ACC Offensive Player of the Week		Margaret Smith (first team) Barbara Sullivan (first team)
2017	Cortney Fortunato (February 14)		Jaimie Morrison (second team)
2017	Cortney Fortunato (February 23)	2012	Maggie Tamasitis (first team)
2010	Cortney Fortunato (February 9)	2012	Margaret Smith (first team)
2015	Cortney Fortunato (Pebluary 9)		Barbara Sullivan (second team)
	Cortney Fortunato (April 7) Cortney Fortunato (March 11)		
2014	COLUNCY POLITICALO (MATCH 11)		Lindsay Powell (second team) Megan Sullivan (second team)
	ACC Defensive Player of the Week	2011	Shaylyn Blaney (first team)
2017	Samantha Giacolone (March 28)	2011	Jackie Doherty (first team)
201/	Samantha Giacolone (March 7)		Maggie Tamasitis (first team)
	Alex Dalton (February 28)		Kailene Abt (second team)
	AICA DAILUII (FEDIUALY 20)		וימווכווב אטנ (אבנטווע נפמווו)

All-BIG EAST Tournament Teams Kaitlyn Brosco (second team) 2010 Shavlyn Blaney (first team) Maggie Tamasitis 2012 Jackie Doherty (first team) 2011 Shaylyn Blaney Gina Scioscia (first team) Jackie Doherty Kailene Abt (second team) Kaitlin Keena Rachel Guerrera (second team) Maggie Tamasitis 2009 Shavlyn Blaney (first team) 2010 Shavlyn Blaney Shannon Burke (first team) Ellie Hilling Jillian Byers (first team) Gina Scioscia Gina Scioscia (second team) 2009 Kailene Abt 2008 Jillian Byers (first team) Shannon Burke Caitlin McKinney (first team) Jillian Byers Shaylyn Blaney (second team) Frin Goodman Rachel Guerrera Shannon Burke (second team) Becky Ranck (second team) Gina Scioscia 2007 Jillian Byers (first team) 2008 Shaylyn Blaney Meaghan Fitzpatrick (first team) Caitlin McKinney Caitlin McKinney (first team) Kaki Orr (second team) **BIG EAST Offensive Player of the Week** Lena Zentgraf (second team) 2012 Maggie Tamasitis (Feb. 20) 2006 Jillian Byers (first team) 2010 Shaylyn Blaney (April 12) Crysti Foote (first team) 2009 Jillian Byers (April 20) Caitlin McKinney (first team) Gina Scioscia (March 23) Mary Carpenter (second team) Jillian Byers (March 9) Meaghan Fitzpatrick (second team) 2008 Jillian Byers (March 31) 2005 Crysti Foote (first team) 2007 Jillian Byers (April 2) Caitlin McKinney (second team) Jillian Byers (March 5) Jess Mikula (second team) Caitlin McKinney (Feb. 26) Lena Zentgraf (second team) 2006 Crysti Foote (April 3) 2004 Andrea Kinnik (first team) Crysti Foote (March 6) Abby Owen (first team) Crysti Foote (Feb. 27) Meredith Simon (first team) 2005 Crysti Foote (April 4) Lauren Fischer (second team) Crysti Foote (Feb. 28) Crysti Foote (second team) **BIG EAST Defensive Player of the Week** 2013 Margaret Smith (March 4) Jess Mikula (second team) Danielle Shearer (first team) Ellie Hilling (March 5) 2003 2012 Meredith Simon (first team) 2010 Jackie Doherty (April 12) Kelly McCardell (second team) Ellie Hilling (March 29) Abby Owen (second team) Ellie Hilling (March 22) Jen White (second team) Rachel Guerrera (April 6) 2002 Natalie Loftus (first team) Erin Goodman (March 2) Danielle Shearer (first team) 2008 Shannon Burke (April 21) Jen White (first team) Kailene Abt (March 24) Tina Fedarcyk (second team) 2007 Meaghan Fitzpatrick (April 16) Alissa Moser (second team) Alicia Billings (April 2) 2001 Tina Fedarcyk (first team) 2006 Kaki Orr (May 8) Lael O'Shaughnessy (first team) Carol Dixon (April 10) Alissa Moser (second team) 2005 Jess Mikula (Feb. 28)

BIG EAST Tournament Most Outstanding Player

2009 Erin Goodman

BIG EAST Weekly Honor Roll

Jaimie Morrison (March 4) 2013 Jaimie Morrison (March 11)

Barbara Sullivan (March 11) 2007 Jillian Byers (April 23) Caitlin McKinney (April 16) Barbara Sullivan (March 18) Jenny Granger (March 25) Jane Stoeckert (April 9) Ellie Hilling (March 25) Caitlin McKinney (March 25) Jaimie Morrison (April 8) Erin Goodman (March 25) Barbara Sullivan (April 8) Caitlin McKinney (March 19) Ellie Hilling (April 15) Jillian Byers (March 12) Margaret Smith (April 29) Shannon Burke (March 12) Meaghan Fitzpatrick (Feb. 26) 2012 Margaret Smith (Feb. 27) Maggie Tamasitis (March 12) **BIG EAST Academic All-Stars** Jaimie Morrison (March 19) Maggie Tamasitis (March 26) Kailene Abt ('10, '11) Margaret Smith (April 2) Amelia Bernier ('10) Barbara Sullivan (April 9) Alicia Billings ('06, '08) Maggie Tamasitis (April 16) Shavlyn Blaney ('10) Megan Sullivan (April 23) Jackie Bowers ('03, '04) Ellie Hilling (April 23) Kaitlyn Brosco ('13) Lindsay Powell (April 30) McKenzie Brown ('10, '11, '12, '13) Adele Bruggeman ('11, '12, '13) 2011 Jenny Granger (May 2) Kaitlyn Brosco (April 25) Shannon Burke ('09) Jackie Doherty (April 25) Jillian Byers ('08, '09) Jackie Doherty (April 18) Janel Carev ('10) Margaret Smith (April 11) Mary Carpenter ('05, '06, '07) Jackie Doherty (April 4) Emily Conner ('10, '12, '13) Shaylyn Blaney (March 28) Maura Costello ('05) Jackie Doherty (March 21) Francie Crowell ('10) Shaylyn Blaney (Feb. 28) Kassen Delano ('01, '03, '04) Megan Sullivan (Feb. 28) Meghan deMello ('05, '06) Maggie Tamasitis (Feb. 21) Kristin DeRespiris ('10, '11, '12) Angela Dixon ('01, '02, '03) 2010 Gina Scioscia (May 3) Gina Scioscia (April 19) Carol Dixon ('05, '06) Shavlyn Blaney (April 19) Jackie Doherty ('11) Shaylyn Blaney (March 15) Maura Doyle ('01) Kailene Abt (March 8) Elizabeth Driscoll ('13) Shaylyn Blaney (March 1) Kelly Driscoll ('10, '11, '12) 2009 Shaylyn Blaney (April 13) Tina Fedarcyk ('01, '02) Lauren Fenlon ('09, '10, '11) Jillian Byers (April 6) Gina Scioscia (March 30) Heather Ferguson ('05, '06, '07, '08) Shannon Burke (March 23) Lindsey Ferguson ('08) Jillian Byers (March 16) Lauren Fischer ('02, '03, '04) Jillian Byers (March 2) Meaghan Fitzpatrick ('04, '05, '06, '07) 2008 Jillian Byers (April 21) Crysti Foote ('03, '05, '06) Shaylyn Blaney (April 14) Julie Foote ('08) Erin Goodman (April 7) Brittany Fox ('05, 06) Shaylyn Blaney (April 7) Caitlin Gargan ('12, '13) Jillian Byers (March 24) Kristen Gaudreau ('03, '04) Caitlin McKinney (March 17) Julia Giorgio ('11, '12, '13) Becky Ranck (March 10) Erin Goodman ('07, '08, '09) Jillian Byers (March 10) Jenny Granger ('12, '13) Jillian Byers (March 3) Rachel Guerrera ('08, '09, '10) Jillian Byers (Feb. 25) Hannah Hartman ('13) Shannon Burke (Feb. 25) Maureen Henwood ('01, '02)

1997 Kerry Callahan Francis Patrick O'Connor Award 2008 Caitlin McKinney 2002 Award (Top defensive player) 2017 **Christopher Zorich Award** 2016 Barbara Sullivan Maggie Zentgraf Barbara Sullivan 2015 2007 Meghan Murphy 2014 Margaret Smith 2013 Barbara Sullivan Byron V. Kanaley Award 2012 Barbara Sullivan 2007 Meghan Murphy 2011 Jackie Doherty Kerry Callahan 1999 2010 Jackie Doherty 2009 Shannon Burke North-South Senior All-Star Game Margaret Smith 2014 **Unsung Hero Award** Jenny Granger/Ellie Hilling 2013 2014 Stephanie Toy/Leah Gallagher 2012 Jordy Shoemaker/Megan Sullivan 2013 Betsy Mastropieri Shannon Burke/Jillian Byers/Erin Goodman 2009 2012 Adele Bruggeman 2008 Caitlin McKinnev/Becky Ranck 2011 Lauren Fenlon 2004 Andrea Kinnik/Meredith Simon 2010 Lauren Fenlon 2003 Jen White 2009 Jackie Doherty 2002 Kathryn Lam/Tina Fedarcyk Lael O'Shaughnessy 2001 **Most Improved Player Award** Kerry Callahan 1999 2017 U.S. Lacrosse National Tournament 2016 Molly Cobb **Great Lakes Teams** 2015 Heidi Annaheim 2005 Crysti Foote/Julie Foote/Lindsey Ferguson 2014 Casey Pearsall Caitlin McKinney/Becky Ranck 2013 Caitlin Gargan 2004 Jackie Bowers/Meaghan Fitzpatrick/Kristin Hopson 2012 Lauren Sullivan /Julia Giorgio Katie Killeen/Lena Zentgraf 2011 Jaimie Morrison 2003 Jackie Bowers/Brooke Crawford/Jen Newitt 2010 Megan Sullivan Danielle Shearer/Jen White/Lena Zentgraf 2009 **Ansley Stewart** 2002 Danielle Gallagher/Maureen Henwood/Kathryn Lam Danielle Shearer/Jen White 2000 Angela Dixon/Liz Downing/Maureen Henwood Elizabeth Knight/Kathryn Lam/Kelly McCardell Alissa Moser/Lael O'Shaughnessy/Danielle Shearer 1999 Liz Downing/Kathryn Lam/Alissa Moser Lael O'Shaughnessy 1998 Lael O'Shaughnessy **Bold** = Current Player