

JAN	UAKY		
26	Sat.	vs. U.S. National Team# (Orlando, Fla.)	10 a.m.
26	Sat.	vs. Jacksonville (exhibition) (Orlando, Fla.)	5 p.m.
FEB	RUARY		
2	Sat.	DETROIT (exhibition)	7 p.m.
16	Sat.	at Duke	1 p.m.
24	Sun.	at Penn State	Noon
MAR	RCH		
2	Sat.	NORTH CAROLINA	Noon
9	Sat.	HOFSTRA	Noon
16	Sat.	at Denver% (ESPN3)	6:30 p.m.
20	Wed.	OHIO STATE	4 p.m.
24	Sun.	at Rutgers*	1 p.m.
30	Sat.	ST. JOHN'S*	1 p.m.

24 <b>30</b>	Sun. <b>Sat.</b>	at Rutgers* ST. JOHN'S*	1 p.m. <b>1 p.m.</b>
APR	IL		
2	Tue.	vs. Marquette	4 p.m.
		(Loyola High School • Chicago, III.)	
7	Sun.	at Providence*	1 p.m.
14	Sun.	GEORGETOWN* (ESPNU)	11 a.m.
20	Sat.	VILLANOVA* (ESPNU)	2 p.m.
27	Sat.	vs. Syracuse*^ (ESPNU)	6:30 p.m.

(East Rutherford, N.J.)

#### MAY Thur. BIG EAST Semifinals (Villanova, Pa.) 2 p.m./4:30 p.m. BIG EAST Final (Villanova, Pa.) Noon 11/12 Sat./Sun. NCAA Championship (First Round) TBD Campus Sites 18/19 Sat./Sun. NCAA Championship (Quarterfinals) TBD College Park, Md./Indianapolis, Ind. NCAA Championship (Semifinals) TBD

Philadelphia, Pa. (Lincoln Financial Field) NCAA Championship (Final)

Philadelphia, Pa. (Lincoln Financial Field)

TBD

LACROSSE

All times local to site

Home games in **BOLD CAPS** # - Champion Challenge

% - Whitman's Sampler Mile High Classic (Sports Authority Field at Mile High)

\* - BIG EAST game

^ - Konica Minolta Big City Classic (MetLife Stadium)



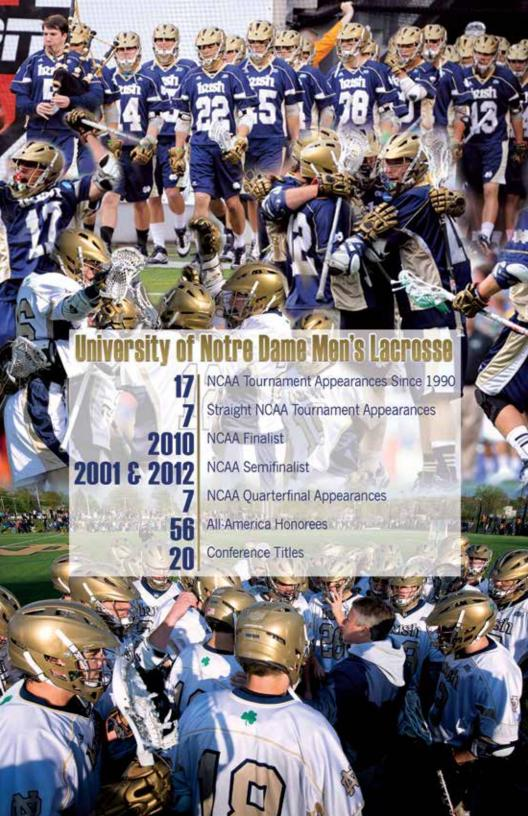
# NOTRE DAME FIGHTING IN 18 18 H



MATT MILLER SENIOR • DEFENSEMAN 2012 USILA ALL-AMERICA (HONORABLE MENTION)

**JOHN KEMP** SENIOR • GOALKEEPER 2012 USILA ALL-AMERICA (FIRST TEAM) 2012 BIG EAST GOALKEEPER OF THE YEAR

MINIS LACROSSI



# Table of Contents

#### INTRODUCTION

Media Information/Quick Facts	-5 -7
2012 NCAA Semifinalists	
SEASON PREVIEW	
Season Preview10-1	
Numerical Roster1	12
Roster Breakdown1	13
Series vs. 2013 Opponents	14
STUDENT-ATHLETES	
Tyler Andersen1	
Pat Cotter	17
Quinn Cully1	18
Ryan Foley 1	19
John Kemp19-2	
Tyler Kimball	
David Miller2	
Matt Miller	24
Steve Murphy	
Sean Rogers26-2	
Andy Will/Alex Eaton	
Tyler Brenneman	29
Brian Buglione/Matthew Collins	30
Westy Hopkins	31
Jim Marlatt3	
Ryan Mix	33
Liam O'Connor3	34
Stephen O'Hara/Chris Prevoznik	35
John Scioscia/Michael Shepardson3	36
Ryan Smith/Logan Connolly	37
Will Corrigan/Will Gilmartin3	
Conor Doyle	39
Conor Kelly/Connor McCollough	10
Jack Near/Nick Ossello4	11
Kyle Runyon/Henry Williams4	
Trevor Brosco/Edwin Glazener/Adam Goins 4	
Bobby Gray/Matt Kavanagh/Matt Landis	
Andrew Larrabee/Eddy Lubowicki/Cole Riccardi 4	45

Jack Sheridan/Thomas Stephan/Kyle Trolley ..... 46

COACHING STAFF	
Head Coach Kevin Corrigan	48-51
Assistant Coach Gerry Byrne	
Assistant Coach Matt Karweck	
Jason Lamb (Operations)	
Men's Lacrosse Support Staff	56
2012 SEASON IN REVIEW	
2012 Honors & Awards	58
2012 Statistics	
2012 Box Scores	
Nicholas Beattie	68
Jake Brems	69
Devon Dobson	70
Ben Ashenburg/Andrew Gleason	71
Eric Keppeler	72
Max Pfeifer	73
Kevin Randall	74
Colt Power/Michael Rogers	
Bobby Smith	76
HISTORY & RECORDS	
History	
Yearly Statistics	
All-Americans	
Rich O'Leary Tribute	84
2001 National Semifinalists	85
2010 National Finalists	86
2012 National Semifinalists	
NCAA Tournament History	88-93
Point Records	94
Goal Records	95
Assist Records	96
Goalie Records	97
Miscellaneous Records	98-99
Season Records	100
National Honors & Awards	101
University Honors & Awards	102
All-Midwest Lacrosse	103
Great Western Lacrosse League	
BIG EAST	105
All-Time Lineups	106-109
All-Time Roster	110-115
All-Time Numbers	116-117
Yearly Results	118-121
All-Time Series	122
Series vs. Opponents	

Irish on National Teams......128 University of Notre Dame......131 University Leadership......132-133 Academic Excellence ......134-135

#### MEDIA INFORMATION

The Notre Dame Athletics Media Relations Office is always interested in assisting members of the media in their coverage of Irish men's lacrosse. Publicity and media information for Notre Dame men's lacrosse is handled by assistant media relations director Sean Carroll.

Photographs, feature ideas and results are always available from the Notre Dame Athletics Media Relations office. For information and interviews, call Carroll at (574) 631-2664, e-mail him at carroll.64@nd.edu, or view the official website of the Notre Dame athletic department at UND.com.

#### **CREDITS**

The Notre Dame Men's Lacrosse Guide was written and edited by assistant media relations director Sean Carroll with editorial assistance from media relations assistant Lizzie Mikes.

Graphic design and page layout by Cathy Scholz, C Graphics. Inside and outside cover design by Cathy Scholz, C Graphics.

Photographic contributions by Mike Bennett and Lighthouse Imaging, Matt Cashore, John Strohsacker, TD Paulius, Heather Gollatz, Linda Dunn, Pete LaFleur, Bill Jones, Mark Wellman, Greg Wall, Philip Langford, Terrell Lloyd, Marcus Snowden, Brian Lee/Chicago Machine, John Heisler, Bobbie Arlotta, Brother Charles McBride and Peter Davitt.





#### Print Media

#### The Observer

www.ndsmcobserver.com LaFortune Student Center Notre Dame, IN 46556 (574) 631-7471 Fax (574) 631-6927

#### **South Bend Tribune**

www.southbendtribune.com 225 West Colfax Avenue South Bend, IN 46626 (574) 235-6316 Fax (574) 235-6091

#### **Notre Dame Scholastic**

www.nd.edu/~scholast LaFortune Student Center Notre Dame, IN 46556 (574) 631-7569 Fax (574) 631-9648

#### Irish Sports Report

www.irishsports.com 225 West Colfax Avenue South Bend, IN 46626 (574) 235-6161 Fax (574) 239-2646

#### Blue & Gold Illustrated

www.blueandgold.com 1605 North Home Mishawaka, IN 46545 (574) 255-9800 Fax (574) 255-9700

#### Irish Eyes Magazine

21 Merriam Way Upton, MA 01568 (574) 255-9780 (Skwarcan) (508) 529-6781 (Tieuli) Fax (508) 519-6553

#### **Associated Press**

South Bend Tribune Building 225 West Colfax Avenue South Bend, IN 46626 (574) 288-1649 Fax (574) 236-1765

#### Inside Lacrosse

www.insidelacrosse.com 621 East Pratt Street, Ste. 200 Baltimore, MD 21202 (410) 369-0730

#### Lacrosse Magazine

www.lacrosse.org 13 W. University Parkway Baltimore, MD 21210 (410) 235-6882 Fax (410) 366-6735

#### Lax.com

www.lax.com 8224 Red Oak Lane Orland Park, IL 60462 (708) 710-9283

#### Television

#### WNDU-TV - NBC

(Jeff Jeffers/Angelo Di Carlo) P.O. Box 1616 South Bend, IN 46634 (574) 631-1616/1239 Fax (574) 631-2916

#### WSBT-TV/Radio - CBS

(Pete Byrne/David McCoy) 1301 E. Douglas Road Mishawaka, IN 46545 (574) 233-3141 Fax (574) 288-6630

#### WSJV-TV - FOX

(Dean Huppert/Allison Hayes) 59096 County Road 7 South Elkhart, IN 46514 (574) 679-4545 or 293-9227 Fax (574) 294-1324

#### WHME-TV (LeSEA)

(Chuck Freeby/Bob Nagle) 61300 Ironwood Rd. South Bend, IN 46614 (574) 291-8200 Fax (574) 291-9043

#### **CBS College Sports**

Chelsea Piers, Pier 62 New York, NY 10011 (212) 342-8700 Fax (212) 342-8899

#### Radio

#### WHME TV/Radio

(Bob Nagle/Chuck Freeby) 61300 Ironwood Road South Bend, IN 46625 (574) 291-8200 Fax (574) 291-9043

#### WVFI-AM Radio

University of Notre Dame P.O. Box 532 Notre Dame, IN 46556 (574) 631-5379

#### WDND-ESPN Radio 1620

3371 Cleveland Rd. Ext. Ste. 310 South Bend, IN 46628 (574) 273-9300 Fax (574) 273-9090

#### Organizations

#### Fighting Irish Digital Media (FIDM) UND.com

Joyce Center Notre Dame, IN 46556 (574) 631-2235

#### BIG EAST Conference

(Sara Naggar) 15 Park Row West Providence, RI 02903 www.bigeast.org snaggar@bigeast.org (401) 453-0660

# Irish Lacrosse on the Web

Twitter: @NDlacrosse
Coaching Tips: @ndlaxtips
Facebook: facebook.com/ndlacrosse
YouTube: www.youtube.com/ndlaxtv
Athletics Web Site: UND.com

Irish Lax Camps: www.irishlaxcamps.com

#### Men's Lacrosse Quick Facts

# University Information Notre Dan

Location	Notre Dame, IN 46556
Founded	1842
Enrollment	8,371 (undergrad.), 11,733 (total)
Nickname	Fighting Irish
	Gold and Blue
Conference	BIG EAST

#### Home Field

Outdoor	Arlotta Stadium (2,500/turf
Indoor	Loftus Sports Center (turf
President	Rev. John I. Jenkins, C.S.C
Athletics Director	Jack Swarbrick
Sr. Associate A.D./Men's Lac	rosseJohn Heisle
Athletic Department Phone	(574) 631-6107

#### Men's Lacrosse Coaching Staff

Head Coach	Kevin Corrigan (Virginia '81)
Corrigan's Office Phone	(574) 631-5108
Record at Notre Dame	230-109 (.678)/24 seasons
Career Record	240-124 (.659)/26 seasons
Assistant Coach	Gerry Byrne
(7th	Season; UMass-Amherst '86)
Byrne's Office Phone	(574) 631-8554
Assistant Coach	Matt Karweck
	(1st Season; Notre Dame '06)
Karweck's Office Phone	(574) 631-9046
Operations	Jason Lamb
Operations Office Phone	(574) 631-8816

#### Athletics Media Relations

Address	112 Joyce Center
	Notre Dame, IN 46556-5678
Sr. Assoc. Athletic Dir./Med	ia RelationsJohn Heisler
Media Relations Director	Bernie Cafarelli
Assistant Director/Men's La	crosse Contact Sean Carroll
Media Relations Office Pho	ne(574) 631-7516
Carroll's Office Phone	(574) 631-2664
Carroll's Cell Phone	(574) 340-2177
Carroll's E-mail	Carroll.64@nd.edu
Carroll's Twitter	@NDsidSean
Media Relations Fax	(574) 631-7941
Website	UND.com



# Irish Lacrosse Experience

#### **Playing Across the Country**

Over the past two-plus decades, the Notre Dame men's lacrosse program has showcased itself all over the United States.

In 1990, Notre Dame and Air Force squared off in the first-ever NCAA Division I men's lacrosse game in the state of California. Notre Dame returned to the Golden State in 2005 to face North Carolina in the First Four Invitational in Carson. In the fall of 2010, the Fighting Irish played Johns Hopkins during the San Francisco Fall Lacrosse Classic.

Notre Dame and Army met in a 2008 fall ball contest in Minnesota.

The Fighting Irish headed to Atlanta, Ga. during the 2008 campaign to face Dartmouth and the Irish returned to the Peach State the following season and took on Loyola in Powder Springs. Both of those contests were part of the Southern Showdown.

The Fighting Irish played in Texas during the 2009 and 2010 seasons. In 2009, Notre Dame and Vermont clashed in the Patriot Cup in Dallas. Notre Dame met Fairfield during the 2010 campaign in Houston. That contest was part of the Beating Cancer With a Stick Lacrosse Classic. The Fighting Irish opened the 2011 season against Duke at the Sunshine Classic in Jacksonville, Florida.



#### Networking

A fall networking trip to New York City has become a tradition for the Fighting Irish program. During the University's fall break, head coach Kevin Corrigan and members of his staff have taken the team's upperclassmen to The Big Apple for a day of networking. During their trips, the group has met with Notre Dame alumni and others who work at key companies in the city. Stops along the way have included the New York Stock Exchange, BlackRock, MTV and NASDAQ. When the Notre Dame squad traveled out West in the fall of 2010 to play Johns Hopkins in the San Francisco Fall Lacrosse Classic, the Irish juniors and seniors visited Google and EA Sports for additional networking opportunities.

The coaching staff also has taken members of the team to Chicago to explore even more professional business opportunities.



#### **Foreign Trips**

In order to enhance the student-athlete experience, the Notre Dame men's lacrosse program has traveled four times internationally. The team journeyed to Ireland in 1995, England/Ireland/Wales in 2001, the Czech Republic in 2005 and Japan in 2010. The Fighting Irish squad has competed in games and conducted clinics during their time in the foreign lands.

Czech Republic (2005)



Japan (2010)





#### **Big Stage**

The Notre Dame men's lacrosse program routinely plays in top-notch venues. Here are some of the major stadiums the Irish have played in recently:

Stadium • City • Pro/College Home Venue (League)

Gillette Stadium • Foxborough, Mass. • New England Patriots (NFL) 2011 NCAA Quarterfinals vs. Duke (L, 5-7) 2012 NCAA Semifinals vs. Loyola (L, 5-7)

MetLife Stadium • East Rutherford, N.J. • New York Giants and Jets (NFL) 2012 Konica Minolta Big City Classic vs. St. John's (W, 13-6)

M&T Bank Stadium • Baltimore, Md. • Baltimore Ravens (NFL) 2010 Konica Minolta Face-Off Classic vs. Loyola (W, 11-9) 2010 NCAA Semifinals vs. Cornell (W, 12-7) 2010 NCAA Final vs. Duke (L, 5-6 0T)

Everbank Field • Jacksonville, Fla. • Jacksonville Jaguars (NFL) 2011 vs. Duke (W. 12-7)

Ohio Stadium (The Horseshoe) • Columbus, Ohio • Ohio State Football 2009 vs. Ohio State (W, 14-8)

Invesco Field at Mile High • Denver, Colo. • Denver Broncos (NFL) 2009 vs. Denver (W, 10-8)

Toyota Park • Bridgeview, III. • Chicago Fire (MLS) 2008 vs. Denver (L, 8-9)

Home Depot Center • Carson, Calif. • Los Angeles Galaxy (MLS) 2005 First Four Invitational vs. North Carolina (W, 9-7) Home Depot Center

M&T Bank









#### **Helping Humanity**

The Notre Dame men's lacrosse program is heavily involved in helping the local and international communities.

In December of 2010, the Fighting Irish men's lacrosse and men's basketball teams worked together with Notre Dame student government and a host of departments across the campus to sponsor the Playing for Peace 3v3 Basketball Tournament (bottom). The tournament's purpose was to raise awareness for peace in Sudan. The event also featured a Stand With Sudan peace rally. Later that month, a delegation from the University of Notre Dame that included Kevin Dugan, a former Irish lacrosse player and the team's Operations Assistant at that time, and then junior defenseman Jake Brems spent time in Washington, D.C. (right) and Baltimore, Md. to further the school's commitment to peace in Sudan by advocating for full implementation of the Comprehensive Peace Agreement in Sudan.

The group had meetings with key policymakers and non-governmental organizations. Among the stops on the trip were the White House, the State Department, Senator Richard Lugar's (Ind.) office Congressman Joe Donnelly's (Ind.) office and Catholic Relief Services (CRS) Headquarters.

The Playing for Peace initiative seeks to use the platform of sport to transcend boundaries and bring people together in the pursuit of peace, justice and human understanding. Along with the work to help Sudan, the Irish program routinely does service work in the South Bend area to promote a more peaceful society.

## **Facilities**

#### **Arlotta Stadium**

Arlotta Stadium is the home for the Notre Dame men's and women's lacrosse programs. Construction of the facility began in August of 2008 and it held its first event on October 16, 2009 as the Notre Dame men's team played the Iroquois National Team in an exhibition contest. The official stadium dedication was held on October 17. 2009.

The stadium features over 2,000 seats, lights, an artificial-turf field, locker rooms, player lounges, restrooms and concession areas.

The state-of-the-art facility is named after Notre Dame graduate John Arlotta, president and chief executive officer of Denver-based Coram Inc. He and his wife Bobbie pledged the lead gift toward the stadium, which was built to the east of the Joyce Center as part of the University's new athletics quadrangle. The Arlotta children - Mindy, Andy and Jon - also pledged an additional gift from The Arlotta Family Foundation toward the project. In addition to their generous donation, alumni and friends of the lacrosse programs donated over two million dollars.



The field is a top-notch artificial surface.



Arlotta Stadium opened its doors in October of 2009. The exterior displays banners of former Irish greats.



Arlotta Stadium features over 2,000 permanent seats. Additional seating is available on a grass berm opposite of the stands

The men's lacrosse player lounge, which is adjacent to the locker room, has flat-screen televisions along with abundant seating for studying and relaxing.



The press box has over 20 seats for media and support staff along with

three broadcast booths.

The official Arlotta Stadium dedication was held on October 17, 2009.





Regis McDermott ('09), head coach Kevin Corrigan, assistant coach Brian Fisher, John Arlotta, assistant coach Gerry Byrne, Alex Wharton ('08) and Joey Kemp ('08) at the groundbreaking ceremonies for Arlotta Stadium on April 18, 2008.

John and Bobbie Arlotta

#### **Notre Dame's** Year-By-Year Home Record

icui	by ical fibilic ficcol	u
Year	W	L
1981	2	4
1982	5	1
1983	5	1
1984	4	0
1985	5	1
1986	3	1
1987	2	1
1988	3	2
1989	3	1
1990	6	1
1991	2	4
1992	7	1
1993	6	1
1994	5	0
1995	5	0
1996	2	3
1997	6	0
1998	3	2
1999	6	1
2000	4	2
2001	6	0
2002	2	4
2003	5	1
2004	4	2
2005	2	1
2006	6	0
2007	6	0
2008	6	0
2009	6	1
2010	4	2
2011	6	0
2012	6	1

143 39 Total (.786)Winning percentage

#### **Loftus Sports Center**

The Loftus Sports Center, combined with Arlotta Stadium, gives the University of Notre Dame some of the top lacrosse facilities in the country. Constructed in 1988, the Loftus Sports Center is one of just six indoor facilities in the country that plays host to Division I men's lacrosse games.

The Loftus Sports Center provides Notre Dame with one of the top multi-purpose indoor facilities in the nation. The Meyo Field is permanently marked for lacrosse competition and is used as a backup site for games and practice in the event of inclement weather.

The building is named after John R. Loftus of St. Charles, III., a 1949 graduate of the University, Loftus is chief executive of JRL, a real estate, investment and construction firm. Loftus is also a member of the Notre Dame Monogram Club, having played on the varsity basketball team in 1944, 1948 and 1949.

The field and surrounding track are named for Ray and Marie Meyo of Brecksville, Ohio. Meyo, who graduated from Notre Dame in 1964, is president and chief executive officer of Telxon Corp. in Akron, Ohio.

In addition to the Meyo Track and Field in the Loftus Center, the Irish lacrosse squad also benefits from the Haggar Fitness Center located in the facility. Equipped with more than 40,000 pounds of free weights, it is considered by national strength coaches to be one of the largest, and finest, college training facilities in the

Loftus Sports Center saw its first intercollegiate lacrosse action on April 27, 1988, when Notre Dame posted a 10-7 victory over Michigan State.



The Isban Auditorium within the Guglielmino Athletics Complex provides an ideal setting for team meetinas. The auditorium can seat up to 150 people in large chairback seats.



The Haggar Fitness Center, which is shared by both the Loftus Center and the Guglielmino Athletics Complex, features 25,000 square feet of strength and conditioning space with state-of-the art weight equipment, a 50-yard Mondo track for speed training, a 45-yard by 18-yard Prestige Turf athletic surface for team workouts and an updated sound and lighting system that features six plasma television screens.

The Loftus Sports Center, one of the six indoor facilities in the country that plays host to Division I men's lacrosse games, is the site of Irish lacrosse games when inclement weather precludes them from being contested outdoors.



#### **IRISH REFLECTIONS**

#### **DAVEY LEACH '09**

#### Midfielder • Captain of the 2009 team

"When I first walked onto Notre Dame's campus as a slightly overweight 19 year old I had no idea what to expect from my next four years. From the moment I entered the locker room at the back of the Joyce Center, Notre Dame began to shape me into the person I am today. The tools and contacts I developed during my four years on the lacrosse team will stay with me the rest of my life. Not a day goes by when I do not think back to times I spent with my 40 best friends on and off the field. I loved every minute I was at Notre Dame, and I still love every teammate I had at Notre Dame."

#### PETER CHRISTMAN '09

#### Midfielder • Captain of the 2009 team

"The individuals within an undergraduate institution who catalyze the learning processwho teach students how to think critically and act independently—are what differentiates great universities from the rest. Whether it's the teachers, advisors, coaches, administrators, or students themselves. Notre Dame is distinguished by the people within it. This defining characteristic is often described as the Notre Dame family. It's a term that is used quite loosely but, nonetheless, represents both the solidarity of the University's community and, more importantly, the ability of those within the community to influence the decisions and actions of others for the better long after they have departed South Bend. To this day, it is the people of Notre Dame who bring out the best in me—who challenge me to push further and faster. And for that I am, and will forever be. indebted."

#### DAVE CASHEN '97

#### Defenseman • Academic All-American

"Nowhere in the country could I have found such a good education and a school surrounded by students who love their school, what it stands for and most of all their classmates. I was able to combine this with four years of competitive lacrosse on a team nationally-ranked, well-coached and most of all, created by 35 teammates devoted to each other on and off the field. It is a great feeling to have 35 friends always to support, encourage and entertain you."







#### MIKE IORIO '95

#### Defenseman • Three-time All-American

"Notre Dame lacrosse provided me with four years of fun and excitement, and it continues to be a part of my life. As a freshman in 1992, I was a part of the team that had the program's first top-10 win. By my senior year, we had accomplished what no other NCAA Division I men's lacrosse team had ever done - the No. 12 seed knocked off the No. 5 seed in the first round of the NCAA Tournament. In the four years that came between these two historic Notre Dame lacrosse events, I received a great education, developed the teamwork and time management skills that I utilize every day in the banking world and built friendships that will last me a lifetime."

#### JIMMY KEENAN '98

# Midfielder • Three-time honorable mention All-American


"The decision to attend Notre Dame and play lacrosse there has turned out to be the most gratifying decision of my life thus far. This unique University fulfilled all I could have wished for as a high school senior. As a school, it offers everything from academics to athletics to nightlife and a campus atmosphere that can only be summed up with the cliche 'Notre Dame Family.' The experience, memories and friends that I have accumulated over my four years there have really defined who I am today. Playing lacrosse at Notre Dame, with its tradition and history, was certainly the proudest and most memorable experience for me. The team and the University will always remain a part of my life for it is truly a family."

#### **KEVIN O'CONNOR '89**

# Midfielder/Defenseman • Captain of the 1989 team

"As a candidate for United States Congress, I was amazed at the amount of attention given by the media and voters to my having served as captain of the lacrosse team at the University of Notre Dame. Indeed, of all the activities in which I have been involved, my experience as a lacrosse player at Notre Dame was the most valuable in the campaign. The traits that make Notre Dame athletics special in the eyes of the public — sportsmanship, integrity and success — are of equal value in the political arena."

# UNIVERSITY OF NOTRE DAME Fighting Irish



Senior Steve Murphy is among a deep group of Fighting Irish midfielders. Murphy has not missed a game during his Notre Dame career and has 20 goals and 12 assists in 47 career outings.

# Irish Bring Back Talent, Depth And Experience For 2013 Campaign

Notre Dame returns eight starters, including three All-America honorees, from semifinalist finish.

Coming off the program's second NCAA Championship Weekend appearance in three seasons, the Notre Dame men's lacrosse team is primed to make it back to the big stage Memorial Day Weekend thanks to a deep and talented roster. The Fighting Irish welcome back eight starters, including five in the attack and midfield, from last season's squad that went 13-3, won the BIG EAST regular-season title and finished as national semifinalists

"I like that we have a lot of different elements of what I think you need to be successful," Notre Dame head coach Kevin Corrigan said. "We're athletic, we have a great work ethic and we have experience at every position. We're good where you need to be, in the goal. We have a lot of different guys who can make plays. That's a pretty good place to start when you're putting a team together."

First team All-American and 2012 BIG EAST Goalkeeper of the Year John Kemp is back in the cage for his senior season. Kemp ranked first nationally last season in both goals-against average (6.27) and save percentage (.637).

#### **BIG EAST** Preseason Coaches' Poll

- 1. NOTRE DAME
- 2. Syracuse
- 3. St. John's
- 4. Villanova
- 5. Georgetown
- Rutgers 6.
- Providence
  - **TEAM INFORMATION**

Starters Returning/Lost: 8/2 Monogram Winners Returning/Lost: 20/11

Newcomers: 13

2013 Captains

Quinn Cully (Sr./M)

Ryan Foley (Sr./M)

Matt Miller (Sr./D)

Sean Rogers (Sr./A)

#### Preseason All-Americans (Inside Lacrosse)

John Kemp (Sr./G) - First Team Jim Marlatt (Jr./M) - Second Team Matt Miller (Sr./D) - Third Team

#### **Preseason All-BIG EAST Honorees**

BIG EAST Preseason Co-Defensive Player of the Year John Kemp (Sr./G)

Preseason All-BIG EAST Team

John Kemp (Sr./G)

Jim Marlatt (Jr./M)

Matt Miller (Sr./D)

Sean Rogers (Sr./A)

Westy Hopkins (Jr./A)

#### 2012 Record

13-3 (6-0/1st in BIG EAST) NCAA Semifinalist (L, 5-7 to Loyola)

"John Kemp had a terrific year last year," Corrigan said. "He's probably as good as anyone out there, but he has to go back out there and do it again and he knows that. He has unbelievable poise and confidence in the cage and has the perfect mentality for a goalie. He has a short memory. He doesn't linger on the great saves and he doesn't linger on the goals. He just moves on to the next play every time."

Two starters — senior Matt Miller and junior Stephen O'Hara — are back in front of Kemp in the close defensive unit, but the Irish will have a key hole to fill with the loss of first team All-American and '12 BIG EAST Defensive Player of the Year Kevin Randall, who was a three-year

Miller and O'Hara started every game last season and helped the Fighting Irish rank first nationally in scoring defense (6.31 gpg) and man-down defense (.892). Notre Dame is the only team to finish in the top five nationally in scoring defense in each of the last six seasons. Miller earned honorable mention All-America accolades last season in addition to being second team all-BIG EAST.

"Defensively, we're still looking for a few answers," Corrigan said. "We lost some guys both up top and on close defense. We're looking for the answers and aren't quite sure yet who exactly will step in there or if it'll be by committee. We feel good that we have the experience of Matt Miller, Stephen O'Hara and (long-stick midfielder) Tv Andersen. So that's not a terrible place to be."

Three starters on attack, including '12 first team all-BIG EAST pick Sean Rogers, are back for the Fighting Irish. Rogers, a fifth-year senior, has posted a team-high goal total in each of the last two seasons, including a 22-goal

"Sean Rogers brings a lot of experience and he has always been a guy that has been poised," Corrigan said. "Sean has a lot of maturity to him beyond the fact that he's a fifth-year senior. He'll be the leader of our offense in a lot of ways."

Junior Westy Hopkins and sophomore Conor Doyle are the other returning starters in the attack. Hopkins registered 18 goals and seven assists last season, while Doyle compiled 13 goals and seven assists. In all, the Irish welcome back 83 percent of their goals scored from last

"Westy Hopkins has a knack for scoring big goals," Corrigan said. "We're able to put him in better situations now because of the people we have around him. I think he's getting more of the right kind of opportunities and that's going to be good for him."

The attack will also feature talented freshman Matt Kayanagh, who helped the United States win the Under-19 World Championship this past summer. Kavanagh was named tournament MVP and the most outstanding attackman of the event.

"Matt Kavanagh is terrific," Corrigan said. "He is different than a lot of freshman because he has a lot of skills. He's good inside and he's good outside. He's good with the ball and he's good without the ball. Matt can score and he can distribute."

A key cog in the midfield is junior Jim Marlatt, who made his college debut last season after missing his entire freshman campaign due to injury. Marlatt had an impressive first season with the Irish as he tallied 19 goals and a team-high 12 assists en route to honorable mention All-America accolades. He also was named first team all-BIG EAST.

"Jim Marlatt is probably our best shooter from the midfield," Corrigan said. "He stretches the defense and that puts a lot of pressure on the defense."

The Fighting Irish used three midfield lines last season and eight of those nine players are back. Senior Ryan Foley joins Marlatt as a returnee on the first midfield line. Foley posted 13 goals and eight assists last season.

"I think Ryan Foley is playing the most complete lacrosse of his career," Corrigan said. "He's doing a little bit of everything. He can invert, he can score, he can feed the ball and play off the ball."

Notre Dame also boasts a talented defensive midfield both at the short-stick and long-pole. Headlining the short-stick group is senior Quinn Cully, while fellow senior Tyler Andersen is the top returnee at the long-stick position. Notre Dame also welcomes Maryland transfer David Miller to the short-stick unit. David, the older brother of Matt Miller, graduated from Maryland and will use his final season of eligibility with the Fighting Irish.

"We have a lot of competition for spots in the midfield," Corrigan said. "We have depth and experience. We have to find out what roles we are going to play guys in. The new rules are going to make it a challenge too because we aren't quite sure yet if you can get your d-middies on and off effectively".

The Fighting Irish also welcome back both of their primary faceoff guys in junior Liam O'Connor and sophomore Nick Ossello. O'Connor went 94-for-189 (.497) last season, while Ossello was 53-for-102 (.520).

"Liam O'Connor has become not just our faceoff quy, but he's a better field player now than he's ever been", Corrigan said. "He can stay out there and play offense and defense. He's not a guy we're afraid to have out on the field like a lot of faceoff guys. He has all the skills for the game and that makes him valuable."

"Nick Ossello is another terrific athlete. He's strong, fast and physical. He brings that to the game along with a passion that's valuable to us as well."

Here's a further breakdown of the 2013 Notre Dame squad ...

#### ATTACK

The trio of Rogers, Hopkins and Doyle has combined for 82 starts during their college careers. They also have teamed up to post 103 goals in six combined seasons.

Along with the veterans, the Fighting Irish will rely on the rookie Kavanagh and juniors Ryan Mix and John Scioscia. Mix scored three goals last season and he gives the Irish a presence in the crease. Scioscia has not played significant minutes yet for the Irish, but the coaching staff thinks he will have an impact on this season's team.

"Each of these guys (Rogers, Hopkins and Doyle) does something different well and that's a good thing," Corrigan said. "Right now we have a bit of a logiam with



about six guys that are really competing for the playing time (in the attack). However that plays out, it'll be good

Notre Dame will miss the services of junior Alex Eaton, who is out for the season with an injury. He registered two goals and one assist last season as part of the team's man-up unit.

Sophomores Kyle Runyon and Logan Connolly bring good skills to the offensive end of the field and will provide quality depth. Corrigan also feels there is a chance Runyon could see time in the midfield. Freshman Eddy Lubowicki is another talented attackman that has a bright future at Notre Dame.

#### MIDFIELD

Just like the attack, Notre Dame's midfield also boasts talent, depth and experience. Last season, the Fighting Irish used three midfield lines, but Corrigan isn't sure if he will go that route this year.

"I don't know (if we'll use three midfield lines)," Corrigan said. "That's something that evolved in the early part of last season. We'll see if that same dynamic is in play. We haven't made a decision about that."

Sophomore Will Corrigan is likely to join Marlatt and Foley on the first midfield. Corrigan, the son of the Irish head coach, was a key factor on Notre Dame's third midfield line last season as he tallied five goals and one

"Will Corrigan brings a variety of skills just like Ryan Foley," the Irish head coach said. "He can do a lot of different things. When you put a scorer like Jim (Marlatt) with two guys who do a lot of things on-ball and off-ball that can be an effective group. He can also go down and play good defense. He's just a good decision maker with the ball and that's always valuable."

Seniors Steve Murphy and Tyler Kimball will be the anchors of Notre Dame's second midfield once again this season. In '12, Murphy registered five goals and seven assists, while Kimball compiled two goals and two assists. Kimball was hurt during the fall season, but is back healthy and ready to go this spring.

"Steve Murphy is poised to have a big year," Corrigan said. "He's worked very hard. He's probably our most dynamic one-on-one dodger. That's a good thing to have because you need to have someone to get buy their guy and Steve is a guy that can consistently do that.

"I'd love to see Ty Kimball have the breakout year that I think he's capable of having. It's just a matter of him finding that poise in the moment and finishing that shot or that play that he puts himself in the position to make. He does a good job of putting himself in a position to make plays now it's just matter of finishing those plays. If he does, he can be a very impactful guy for us."

Fellow senior Pat Cotter will miss the entire '13 campaign due to an injury. Cotter produced six goals and two assists from the third midfield last season.

Jack Near, a sophomore, played in every game during his rookie season as part of Notre Dame's talented defensive midfield. Corrigan will use Near as a two-way midfielder this season and thinks he has a bright future

"Jack Near is a terrific athlete," Corrigan said. "He's going to play on a regular midfield and get some twoway run. That's going to allow him to expand his game offensively. He's probably our best athlete in the midfield. His speed and athleticism are valuable to us in a lot of ways."

Even with Near moving to a two-way midfielder role, Corrigan really likes what he has at the short-stick defensive midfielder position.

"I don't know if there will be a better group of shortstick d-middies as those two (Quinn Cully and David Miller)," Corrigan said. "David Miller's attitude and work ethic have been terrific. He is really committed to making this a big year for him and the team.

"Quinn Cully has been a great leader this year. He has been working hard. He has played major minutes for us in that role. We feel really good about where we are

Cully, Foley, Rogers and Matt Miller will captain the

Junior Tyler Brenneman has played significant minutes during his first two seasons at Notre Dame. He was on the third line last season and Corrigan likes the way he makes others around him better. Another veteran in the midfield group is senior Andy Will.

Sophomores Connor McCollough and Will Gilmartin figure to be factors in the midfield rotation this season.

Notre Dame features five freshman midfielders. Trevor Brosco brings a variety of skills to the field, including the ability to faceoff. Cole Riccardi is a big, physical athlete that has shown a lot of improvement already in his college career.

Bobby Gray has switched from attack to midfield. Corrigan is not sure if this will be a permanent move or one just for his rookie season, but he feels it will help with Grav's development.

Fellow freshmen Kyle Trolley and Adam Goins have been hampered by injuries, but bring athleticism and skill to the midfield position. Trolley is Notre Dame's firstever Canadian player.

#### DEFENSE

The main question for the Fighting Irish defense will be who will occupy the third spot down low. Juniors Brian Buglione, Michael Shepardson and Chris Prevoznik all are candidates for that job.

"Brian Buglione is another big, physical player and he brings an intelligence and a discipline to the field," Corrigan said. "Chris Prevoznik is probably the most dynamic player up for the spot. He flies around the field and looks to make plays. He brings a lot of passion to the game. Michael Shepardson is physically gifted. He is big, strong and fast. He is starting to figure out how we need him to play and work as a unit."

Sophomore Henry Williams will back up Andersen at the long-stick midfielder position. Williams can also shift down to close defense if needed. Juniors Matthew Collins and Ryan Smith also add depth to the long-pole group. However, Collins will most likely see time as a short-stick defensive midfielder this season.

The Fighting Irish welcome four freshmen to the defensive unit. Matt Landis can play either up top or down low and could very well see significant minutes during his rookie campaign. Jack Sheridan, Thomas Stephan and Edwin Glazener are the other newcomers in the defense.

#### GOALIE

Backing up John Kemp will be sophomore Conor Kelly, who did not play in a game during his rookie season.

"Conor Kelly keeps getting better," Corrigan said. "He's had some absolutely brilliant days in the preseason. We have a lot of confidence in Conor as he backs up John. We know he'll be able to step up whether it's now, if something should happen, or next year."

Freshman Andrew Larrabee adds further depth to the goalie position. Corrigan has been very pleased with what he's seen out of Larrabee.

"Andrew Larrabee has been a pleasant addition to our team," the Notre Dame head coach said. "He can really save the ball and that's the first job for the goalie. He's learning to do everything that it takes to be a goalie. He does the main job very, very well."

#### Nike/Inside Lacrosse Preseason Top 20

- 1. Lovola
- 2. Maryland
  - NOTRE DAME Duke
- 3. 4.
  - Johns Hopkins
- 5. 6.
  - Cornell 7. **North Carolina**
  - 8. Denver
  - Virginia 9.
  - 10. Lehiah
  - 11. Colgate
  - 12. Svracuse
- Massachusetts 13.
- 14. Princeton
- Penn State 15.
- 16. Fairfield
- 17. Hofstra
- 18. Bucknell
- Yale 19.
- 20. Ohio State

**Bold** indicates 2013 Irish opponents

#### USILA Preseason Coaches' Top 20

- 1. Lovola
- 2. Maryland
- 3. NOTRE DAME
- 4t. Johns Hopkins
- 4t. **North Carolina**
- 6. Duke
- Virginia 7.
- 8. Cornell
- 9. Denver
- 10. Colgate
- 11. Lehigh
- 12. Massachusetts
- 13. Svracuse
- 14. Princeton
- 15. Penn State
- Fairfield 16.
- 17. Yale
- 18. Bucknell
- 19. Ohio State
- 20. Hofstra

**Bold** indicates 2013 Irish opponents

# **Numerical Roster**

No.	Name	Pos.	Yr.	Ht.	Wt.	Hometown/High School	Alphab	etical Roster
1	John Kemp**	G	Sr.	5-9	170	Potomac, MD/Georgetown Prep	<b>•</b> 27	Tyler Andersen
2	John Scioscia	Α	Jr.	5-6	155	Summit, NJ/Summit	13	Tyler Brenneman
3	Will Gilmartin	М	So.	6-1	173	Nesconset, NY/St. Anthony's/Lawrenceville	34	Trevor Brosco
4	Stephen O'Hara*	D	Jr.	6-1	195	West Chester, PA/St. Joe's Prep	25	Brian Buglione
5	Jim Marlatt*	M	Jr.	6-1	180	Clarksville, MD/River Hill	42	Matthew Collins
						· · · · · · · · · · · · · · · · · · ·	21	Logan Connolly
6	Chris Prevoznik	D	Jr.	5-11	185	Mountain Lakes, NJ/Mountain Lakes	17 11	Will Corrigan Pat Cotter
7	Michael Shepardson	D	Jr.	6-2	215	Winter Park, FL/Saint Andrews	41	Quinn Cully
8	Alex Eaton*	Α	Jr.	5-10	190	Bridgewater, NJ/Bridgewater Raritan	28	Conor Doyle
9	Matt Miller*	D	Sr.	6-1	195	Warrenton, VA/Notre Dame Academy	8	Alex Eaton
10	David Miller	M	Sr.	6-3	200	Warrenton, VA/Notre Dame Academy/Maryland	15	Ryan Foley
11	Pat Cotter**	М	Sr.	6-3	205	Olney, MD/Georgetown Prep	3	Will Gilmartin
12	Westy Hopkins**	A	Jr.	6-0	180	Newtown, PA/LaSalle College HS/Lawrenceville	30	Edwin Glazener
13	Tyler Brenneman**	M	Jr.	6-2	200	East Hampton, NY/East Hampton	36	Adam Goins
14	Ryan Smith	LSM/D	Jr.	6-1	185	Summit, NJ/St. Peter's Prep	44	Bobby Gray
							12 50	Westy Hopkins
15	Ryan Foley***	М	Sr.	5-10	175	Glen Ridge, NJ/Delbarton	26	Matt Kavanagh Conor Kelly
16	Steve Murphy***	М	Sr.	6-2	195	Shirley, NY/William Floyd	1	John Kemp
17	Will Corrigan*	M	So.	5-10	178	South Bend, IN/St. Joseph's	19	Tyler Kimball
18	Sean Rogers***	Α	Sr.	6-0	190	New Hyde Park, NY/Holy Trinity	43	Matt Landis
19	Tyler Kimball**	M	Sr.	6-2	205	Phoenix, MD/Gilman	49	Andrew Larrabee
20	Nick Ossello*	M/F0	So.	6-1	185	Wheat Ridge, CO/Wheat Ridge	38	Eddy Lubowicki
21	Logan Connolly	Α	So.	5-10	153	Davidsonville, MD/St. Mary's	5	Jim Marlatt
22	Jack Near*	M	So.	6-3	175	Bronxville, NY/Bronxville	23	Connor McCollough
23	Connor McCollough	M	So.	6-4	190	Charlottesville, VA/St, Anne's-Belfield	10 9	David Miller Matt Miller
23	Kyle Runyon	A	50. So.	6-1	164	Coronado, CA/Coronado	33	Ryan Mix
	, ,						16	Steve Murphy
25	Brian Buglione	D	Jr.	6-4	210	Vestal, NY/Vestal	22	Jack Near
26	Conor Kelly	G	So.	6-0	178	St. Davids, PA/Haverford	31	Liam O'Connor
27	Tyler Andersen**	LSM/D	Sr.	6-1	190	Wayne, PA/Radnor	4	Stephen O'Hara
28	Conor Doyle*	Α	So.	5-11	161	Towson, MD/Gilman	20 6	Nick Ossello Chris Prevoznik
29	Andy Will	M	Sr.	6-0	180	Olney, MD/Bullis	45	Cole Riccardi
30	Edwin Glazener	D	Fr.	6-4	215	La Jolla, CA/The Bishop's School	18	Sean Rogers
31	Liam O'Connor**	M/F0	Jr.	6-0	190	Haverford, PA/The Haverford School	24	Kyle Runyon
32	Henry Williams	LSM/D	So.	6-1	179	Potomac, MD/Georgetown Prep	2	John Scioscia
33	Ryan Mix*	Α	Jr.	5-11	190	Newport Beach, CA/Corona del Mar	7	Michael Shepardson
34	Trevor Brosco	М	Fr.	5-9	185	Shoreham, NY/Shoreham-Wading River	48	Jack Sheridan
35	Thomas Stephan	D	Fr.	6-0	175	Chatham, NJ/Chatham	14 35	Ryan Smith Thomas Stephan
36	Adam Goins	М	Fr.	5-11	190	Berwyn, PA/Conestoga	46	Kyle Trolley
38	Eddy Lubowicki	A	Fr.	6-0	180	Somerset, NJ/St. Joseph's (Metuchen)	29	Andy Will
	•	M	Sr.	6-0	200		32	Henry Williams
41	Quinn Cully***					Duxbury, MA/Duxbury		
42	Matthew Collins	M/D	Jr.	6-2	195	Bethesda, MD/Georgetown Prep	Dronung	iation Guide
43	Matt Landis	LSM/D	Fr.	6-2	195	Pelham, NY/Pelham Memorial		iativii dulue
44	Bobby Gray	A/M	Fr.	6-2	190	San Rafael, CA/St. Ignatius College Prep/Deerfield Acad.	Buglione	Boo-glee-own
45	Cole Riccardi	M	Fr.	6-3	210	Madison, NJ/Delbarton	Larrabee	Lare-uh-bee
46	Kyle Trolley	M	Fr.	6-1	175	Peterborough, Ontario/Culver Academy (IN)	Lubowicki	Lou-bo-wi-key
48	Jack Sheridan	D	Fr.	5-11	190	West Chester, PA/Malvern Prep	Ossello	Oh-sell-oh
49	Andrew Larrabee	G	Fr.	5-9	165	Bedford, NY/Byram Hills	Prevoznik	Prev-oz-nick
50	Matt Kavanagh	Α	Fr.	5-8	170	Rockville Centre, NY/Chaminade/Hotchkiss	Scioscia	So-shuh
	ž					•		

## ronunciation Guide

Head Coach: Kevin Corrigan (25th season, Virginia '88) Assistant Coach: Gerry Byrne (7th season, UMass-Amherst '86) Assistant Coach: Matt Karweck (1st season, Notre Dame '06) Volunteer Assistant Coach: Kevin Anderson (Loyola-Md. '93)

Operations: Jason Lamb Athletic Trainer: Mandy Merritt \* - denotes monograms earned

#### BY STATE/COUNTRY

#### Fifth-Year Seniors (2)

David Miller (M) Sean Rogers (A)

#### Seniors (9)

Tyler Andersen (LSM/D) Pat Cotter (M) Quinn Cully (M) Ryan Foley (A) John Kemp (G) Tyler Kimball (M) Matt Miller (D) Steve Murphy (M)

### Andy Will (M) Juniors (13)

Tyler Brenneman (M) Brian Buglione (D) Matthew Collins (M) Alex Eaton (A) Westy Hopkins (A) Jim Marlatt (M) Rvan Mix (A) Liam O'Connor (M/FO) Stephen O'Hara (D) Chris Prevoznik (D) John Scioscia (A) Michael Shepardson (D) Ryan Smith (D)

#### Sophomores (10)

Logan Connolly (A) Will Corrigan (M) Conor Dovle (A) Will Gilmartin (M) Conor Kelly (G) Connor McCollough (M) Jack Near (M) Nick Ossello (M/FO) Kvle Runvon (A) Henry Williams (LSM)

#### Freshmen (12)

Trevor Brosco (M) Edwin Glazener (D) Adam Goins (M) Bobby Gray (A/M) Matt Kavanagh (A) Matt Landis (LSM/D) Andrew Larrabee (G) Eddy Lubowicki (A) Cole Riccardi (M) Jack Sheridan (D) Thomas Stephan (D) Kyle Trolley (M)

#### Attack (10)

Sean Rogers (Sr.) Alex Eaton (Jr.) Westy Hopkins (Jr.) Rvan Mix (Jr.) John Scioscia (Jr.) Logan Connolly (So.) Conor Doyle (So.) Kvle Runvon (So.) Matt Kavanagh (Fr.) Eddy Lubowicki (Fr.)

#### Midfield (21)

Pat Cotter (Sr.) Quinn Cully (Sr.) Ryan Foley (Sr.) Tyler Kimball (Sr.) David Miller (Sr.) Steve Murphy (Sr.) Andy Will (Sr.) Tyler Brenneman (Jr.) Matthew Collins (Jr.) Jim Marlatt (Jr.) Liam O'Connor (Jr.) Will Corrigan (So.) Nick Ossello (So.) Connor McCollough (So.) Will Gilmartin (So.) Jack Near (So.) Trevor Brosco (Fr.) Adam Goins (Fr.)

#### LSM (4)

Bobby Gray (Fr.)

Cole Riccardi (Fr.)

Kyle Trolley (Fr.)

Tyler Andersen (Sr.) Ryan Smith (Sr.) Henry Williams (So.) Matt Landis (Fr.)

#### Defense (8)

Matt Miller (Sr.) Brian Buglione (Jr.) Stephen O'Hara (Jr.) Chris Prevoznik (Jr.) Michael Shepardson (Jr.) Edwin Glazener (Fr.) Jack Sheridan (Fr.) Thomas Stephan (Fr.)

#### Goal (3)

John Kemp (Sr.) Conor Kelly (So.) Andrew Larrabee (Fr.)

#### California (4)

Edwin Glazener **Bobby Gray** Ryan Mix Kyle Runyon

#### Colorado (1)

Nick Ossello

#### Florida (1)

Michael Shepardson

#### Indiana (1)

Will Corrigan

#### Marvland (9)

Matthew Collins Logan Connolly Pat Cotter Conor Doyle John Kemp Tyler Kimball Jim Marlatt Andy Will Henry Williams

#### Massachusetts (1)

Quinn Cully

#### New Jersev (8)

Alex Eaton Ryan Foley Eddy Lubowicki Chris Prevoznik Cole Riccardi John Scioscia Rvan Smith Thomas Stephan

#### New York (10)

Tyler Brenneman Trevor Brosco **Brian Buglione** Will Gilmartin Matt Kavanagh Matt Landis Andrew Larrabee Steve Murphy Jack Near Sean Rogers

#### Pennsylvania (7)

Tyler Andersen Adam Goins Westy Hopkins Liam O'Connor Stephen O'Hara Conor Kelly Jack Sheridan

#### Virginia (3)

Connor McCollough David Miller Matt Miller

#### Canada (1)


Kyle Trolley

# Series vs. 2013 Opponents

	Denver	(12-2)	• •		I	Marquett	۱۸-۸ م	١		2-27-05	University Park, PA	W	14-6	10-21
H· 6-1/Δ·	6-1/N: 1-1	(13-3)				First Mee				2-26-06	Notre Dame, IN	W	8-4	12-14
Date	Site		Score	Rank	i list meeting				2-25-07	University Park, PA	W	11-8	11-	
4-20-92	Denver, CO	W	25-4			North Carol	ina (4	-6)		2-24-08 2-22-09	Notre Dame, IN University Park, PA	W	15-9 13-8	5- 8-
3-8-98	Colo. Springs, CO	W	12-7	9-	H: 2-2/A	: 1-4/N: 1-0				2-22-09	Notre Dame, IN	W	12-8	3-
3-5-99 3-11-00	Notre Dame, IN Denver, CO	W W	17-9 12-8	19- 15-	3-5-95	Chapel Hill, NC	L	8-11	17-7	2-27-11	University Park, PA	W	6-2	3-
4-7-01	Notre Dame, IN	W	16-6	7-	4-13-96	Notre Dame, IN	L	10-11	7-5	2-26-12	Notre Dame, IN	L-ot	3-4	2-20
3-30-02	Denver, CO	W	15-8	,	3-8-03 3-14-04	Chapel Hill, NC Notre Dame, IN	W L	10-8 11-14	11-12 5-9		D	(2.0)		
3-30-03	Notre Dame, IN	W	9-8	13-	3-14-04	Carson, CA	W	9-7	14-10		Providence	(3-0)		
4-11-04	Denver, CO	W		18-17	3 12 03	(Home Depot Cente		,,	11.10	H: 2-0/A 4-17-10	: <b>1-0/N: 0-0</b> Notre Dame, IN	W	11-3	
4-7-05 4-14-06	Notre Dame, IN Denver, CO	L L	6-9 5-8	11- 9-18	3-11-06	Notre Dame, IN	W	9-7	12-	4-17-10	Providence, RI	W	14-3	1-
4-15-07	Notre Dame, IN	W	14-6	11-	3-10-07	Chapel Hill, NC	L	8-11	14-15	4-7-12	Notre Dame, IN	W	9-1	6-
4-5-08	Bridgeview, IL	Ĺ	8-9	7-19	3-8-08	Chapel Hill, NC	L	6-8	5-4					
4-11-09	Denver, CO	W	10-8	4-	3-8-09 5-6-11	Notre Dame, IN Chapel Hill, NC	W L-ot	9-7 8-9	7-3 3-12		Rutgers (	5-2)		
2 16 10	(Invesco Field at N Notre Dame, IN	Mile High) W	14-7	9-	3-0-11	спарет піп, пс	L-OL	0-9	3-12		: 3-0/N: 0-0			
3-16-10 3-12-11	Denver, CO	W	10-9	3-14		Ohio State	(28-9	)		3-9-94 3-21-98	Piscataway, NJ Notre Dame, IN	W-ot L	8-7 12-13	17-15 13-
3-18-12	Notre Dame, IN	W-3ot	10-9	7-9	H: 14-3/	A: 11-6/N: 3-0				3-9-01	Piscataway, NJ	W	9-4	7-18
	5.1	(4.6)			4-16-81	Notre Dame, IN	L	6-9		3-9-02	Notre Dame, IN	W	11-6	20-
	Duke (	(4-6)			4-30-81 3-21-82	Columbus, OH	L W	9-10		3-27-10	Notre Dame, IN	L	8-10	8-
	2-4/N: 1-2		F 43		4-15-82	Baltimore, MD Columbus, OH	L	14-10 10-14		3-27-11 3-25-12	Piscataway, NJ Notre Dame, IN	W	8-3 12-9	3- 6-
3-19-83 3-21-84	Durham, NC Durham, NC	L L	5-13 5-8		4-28-82	Notre Dame, IN	W	21-13		3-23-12	Notic Daine, in	VV	12-9	0-
3-21-85	Durham, NC	Ĺ	4-18		4-6-83	Columbus, OH	L-ot	10-11			St. John's	(4-1)		
4-9-93	Durham, NC	Ĺ	7-13	12-9	4-28-84	Notre Dame, IN	W	17-4		H: 2-0/A	: 1-0/N: 1-1	. ,		
5-13-95*	Durham, NC	W	12-10		5-1-85	Columbus, OH	W	10-4		4-19-09	Notre Dame, IN	W	12-2	3-
2-20-10	Durham, NC	W	11-7	9-2	4-30-86 5-2-87	Notre Dame, IN Columbus, OH	W	13-9 16-11		4-24-10	Queens, NY	W	13-6	15-
5-31-10* 2-20-11	Baltimore, MD Jacksonville, FL	L-ot W	5-6 12-7	14-5 6-5	4-30-88	Notre Dame, IN	ï	4-6		4-16-11	Notre Dame, IN	W	10-7	2-
5-22-11*	Foxborough, MA	L	5-7	4-5	4-29-89	Columbus, OH	Ī	5-7		4-1-12	East Rutherford, NJ (MetLife Stadium)	W	13-6	6-
2-18-12	Notre Dame, IN	W	7-3	9-2	4-28-90	Notre Dame, IN	W	14-11		5-3-12@	. ,	L	7-8	2-
		<i>(</i> )			4-27-91 4-25-92	Columbus, OH Notre Dame, IN	W	11-7			,			_
	Georgeto	wn (5-7)			4-23-92	Columbus, OH	W	12-6 11-7	16-	l	Syracuse (	(1-5)		
	3-4/N: 0-2	***	17.0		4-23-94	Notre Dame, IN	W	19-10	15-		0-2/N: 0-2			
3-15-82 3-25-84	Washington, DC Washington, DC	W W	17-8 11-5		5-6-95	Columbus, OH	W	19-7	13-	5-26-01*		L	5-12	4-2
3-11-89	Hempstead, NY	Ľ	7-9		5-4-96	Notre Dame, IN	W	13-4	11-	3-11-04 5-18-08*	Syracuse, NY Ithaca, NY	L L	13-19 9-11	5-3 5-3
3-14-92	Washington, DC	Ĺ	6-10		5-3-97 4-2-98	Columbus, OH Notre Dame, IN	W	20-9 12-2	9- 19-	5-1-10	Notre Dame, IN	į	6-12	12-2
4-3-93	Notre Dame, IN	W		14-15	4-14-99	Columbus, OH	Ľ	4-5	14-	4-30-11	Syracuse, NY	L	8-11	1-4
3-12-94	Washington, DC	Ļ	8-18	17-12	4-1-00	Notre Dame, IN	W	13-4	15-	4-28-12	Notre Dame, IN	W	8-6	3-17
4-11-98 4-10-99	Washington, DC Notre Dame, IN	L L	7-13 8-12	20-12 14-8	4-1-01	Columbus, OH	W	13-4	t7-		Villanova (	11 [\		
5-16-99	Towson, MD	Ĺ	10-14		5-4-02	Notre Dame, IN	W	7-3	-19 15 10	U. F 1/A	: 6-2/N: 0-2	11-3)		
4-11-10	Washington, DC	L	8-11	19-9	4-6-03 3-31-04	Columbus, OH Notre Dame, IN	L L	5-11 8-9	15-19 13-17	3-21-87	Long Island, NY	L	6-7	
4-10-11	Notre Dame, IN	W	7-6	2-	4-29-05	Columbus, OH	W	16-5		3-10-90	Villanova, PA	Ĺ	5-13	
4-15-12	Washington, DC	W	9-7	6-	4-29-06	Notre Dame, IN	W	10-8	15-	3-30-91	Notre Dame, IN	L	9-15	
	Hofstra	(7-7)			4-28-07	Columbus, OH	W	12-6	10-20	3-7-92	Philadelphia, PA	L	10-14	
H· 4-7/A·	3-5/N: 0-0	(, ,			4-27-08 5-4-08^	Notre Dame, IN Birmingham, MI	W	17-12 9-2	7-9 6-10	3-19-95	(Franklin Field) Notre Dame, IN	W	15-7	17-
3-9-91	Hempstead, NY	L	5-10	-16	4-25-09	Columbus, OH	W	14-8	3-	3-12-96	Villanova, PA	W	8-2	15-
3-28-92	Notre Dame, IN	W	12-9	-19	. 25 07	(Ohio Stadium)			-	3-13-99	Villanova, PA	W	14-10	19-
3-6-93	Hempstead, NY	W	9-8		5-3-09^	Birmingham, MI	W	16-7	2-	4-19-00	Notre Dame, IN	W	17-9	12-
4-4-97	Notre Dame, IN Notre Dame, IN	W	10-9	13-4 -9	3-20-10	Notre Dame, IN	W-ot		9-	3-28-05	Villanova, PA	W	11-7	9-
5-2-98 4-3-99	Hempstead, NY	W L-ot	8-4 9-10	13-15	3-23-11	Notre Dame, IN Columbus, OH	W	8-7 8-7	3-20 6-	3-14-06 4-3-07	Villanova, PA Notre Dame, IN	W	10-7 15-5	11- 13-
3-26-00	Notre Dame, IN	L	7-8	13-12	3-21-12	Columbus, on	VV	0-7	0-	3-4-08	Villanova, PA	W	16-6	5-
3-24-01	Hempstead, NY	L	10-11	2-		Penn State	e (14-5	<b>i</b> )		3-31-09	Notre Dame, IN	W	9-7	3-
3-23-02	Notre Dame, IN	Ļ		18-12	H: 7-2/A:	: 7-3/N: 0-0	-	-		4-3-10	Villanova, PA	L	8-9	15-13
3-21-03	Hempstead, NY	L	8-9 10 11		3-18-89	University Park, PA		1-9		4-2-11	Notre Dame, IN	W	12-8	2-8
3-24-04 3-26-05	Notre Dame, IN Hempstead, NY	W W-2ot	9-8	15-13 9-13	2-27-94	Notre Dame, IN	W		17-17	4-21-12	Villanova, PA	W	10-7	4-11
3-25-06	Hempstead, NY	L	5-13	11-5	2-26-95	University Park, PA			17-16 14 16	Note: Rar	ık column has Notre Da	me's nat	ional rar	nkina at
3-10-12	Hempstead, NY	W-ot	6-5	7-19	2-28-97 3-1-98	University Park, PA Notre Dame, IN	W	9-5 14-9	14-16 13-14		ame followed by oppor			
					2-28-99	University Park, PA		8-13	19-22	at time o	fgame.			-
					2-27-00	Notre Dame, IN	W	10-4	14-13		Tournament			
					2-25-01	University Park, PA		10-8	11-18		. Tournament AST Tournament			
					2-24-02 2-23-03	Notre Dame, IN University Park, PA	L-ot W	9-10 10-9	11-16 17-16	₩ - DIG L	ioi ioumunicht			
					2-23-03	Notre Dame, IN	W		11-17					
						,								

# UNIVERSITY OF NOTRE DAME

# Fighting Irish



Attackman Sean Rogers is back with the Irish for a fifth season. He has posted a team-high goal total in each of the last two seasons.



#27 TYLER ANDERSEN

Senior • LSM/Defenseman 6-1 • 190 Wayne, Pennsylvania

Radnor High School

功

Can play at long-stick midfielder or in the close defense . . . has played in 24 career games . . . has earned two monograms . . . 27 ground balls and one career goal . . . limited because of injury during his rookie campaign . . . has a knack for making plays . . . has worked hard to make himself a good one-on-one defender . . . a good leader on the field

AS A JUNIOR (2012): Played in all 16 games ... part of an Irish defensive unit that ranked first nationally in goals-against average (6.31) ... scored one goal and picked up a career-high 20 ground balls ... scored his first career goal in an 8-7 win at Ohio State ... the tally gave the Irish a 2-1 lead over the Buckeyes in the first quarter ... picked up a career-high three ground balls in a 9-7 victory at Georgetown ... matched his career-best ground ball total with three in a 13-7 win over Yale in the first round of the NCAA Championship ... earned his second monogram.

AS A SOPHOMORE (2011): Played in six games ... picked up four ground balls ... helped the Irish defense rank second nationally by allowing just 6.57 goals per game ... matched a then career-best total with two ground balls in a 10-7 win over St. John's ... earned his first monogram.

AS A FRESHMAN (2010): Played in two games during his rookie season ... battled a leg injury during his freshman campaign ... picked up three ground balls ... grabbed a season-high two ground balls during an 11-3 win over Providence ... picked up one ground ball in a 13-6 win at St. lohn's

PREP AND PERSONAL: Two-sport letterwinner in football and lacrosse at Radnor High School ... earned varsity letters in both sports in each of



his final three years ... served as team captain of both squads his senior year ... named to the 2009 all-state team ... two-time all-league selection ... also a two-time all-Delaware County and all-Main-Line pick ... selected as his team's defensive MVP ... two-time team captain ... led his team in ground balls his final three seasons ... established school record for ground balls in a career ... was named MVP, as well as a member of the all-

conference and all-county teams junior year in lacrosse and both junior and senior seasons in football ... was a member of the Radnor Recreation Department ... son of Ric and Gretchen Andersen ... father played football for Bucknell University ... has one sibling ... enrolled in the Mendoza College of Business as a marketing major.

	ANDERSEN'S CAREER STATISTICS											
Year	GP/GS	G	A	Pts.	GB	Shots	Sh Pct.	SOG	P/Min	UpG	DnG	
2010	2/0	0	0	0	3	0	.000	0	0-0:00	0	0	
2011	6/0	0	0	0	4	1	.000	1	0-0:00	0	0	
2012	16/0	1	0	1	20	2	.500	2	2-1:00	0	0	
Totals	24/0	1	0	1	27	3	.333	3	2-1:00	0	0	

#### ANDERSEN'S CAREER HIGHS

Goals: 1 (Ohio State'12)
Assists: --

Points: 1 (Ohio State '12)

**GB:** 3, twice (Georgetown '12, Yale ^ '12)

^ - NCAA Tournament



#11 PAT COTTER

Senior • Midfielder
6-3 • 205
Olney, Maryland
Georgetown Prep



#### **HONORS & AWARDS**

• BIG EAST Academic All-Star (2012)

Has played in 37 career games, including three starts . . . 16 points on 11 goals and five assists . . . seven ground balls . . . two monograms . . . possesses good all-around skills . . . a smart and fundamentally sound player . . . a good two-way midfielder . . . very poised with the ball . . . one of four Georgetown Prep alums on the Notre Dame squad.

AS A JUNIOR (2012): Played in all 16 games and tallied a career-high six goals . . . also had two assists and two ground balls ... was on the third midfield line for the Irish ... began a career-best three-game goal streak with a tally in an 8-7 win at Ohio State . . . the score gave the Irish a 6-4 lead over the Buckeyes late in the third quarter . . . put Notre Dame up 2-0 in the early stages of a 12-9 win over Rutgers . . . deposited Notre Dame's final goal in a 13-6 victory over St. John's at the Konica Minolta Big City Classic ... registered another three-game goal streak, which began with a tally in a 10-7 win at Villanova ... that goal put the Irish up 7-4 in the fourth quarter ... gave Notre Dame a 4-0 advantage in the second guarter of an 8-6 triumph of Syracuse that clinched the BIG EAST regular-season title for the Irish . . . registered the team's first goal in an 8-7 setback to St. John's in the semifinals of the BIG EAST Championship . . . had a career-high two assists in a 13-7 win over Yale in the first round of the NCAA Championship ... earned his second monogram.

AS A SOPHOMORE (2011): Played in all 14 games, including three starts, and registered five goals and three assists . . . picked up five ground

balls . . . scored his first collegiate goal, in addition to first career assist, in a 12-7 season-opening win over Duke . . . earned his first career start against Drexel, an 11-7 Irish victory . . . also started against Denver and North Carolina . . . scored goals in back-to-back wins over Denver (10-9) and Ohio State (8-7) . . . had an assist in BIG EAST road wins over Rutgers (8-3) and Providence (14-3) . . . picked up two ground balls in a 9-8 overtime set-back at North Carolina . . . deposited a career-high two goals in a 13-6 triumph of Penn in the first round of the NCAA Championship . . . earned his first monogram.

AS A FRESHMAN (2010): Played in seven games during his rookie season ... took three shots ... saw action against Loyola (W, 11-9), Denver (W, 14-7), Ohio State (W, 7-6 in overtime), Rutgers (L, 10-8), Villanova (L, 9-8), Providence (W, 11-3) and St. John's (W, 13-6).

PREP AND PERSONAL: Under Armour All-American ... an Under Armour Senior All-American Classic participant . . . a USL high school All-American ... a two-sport athlete at Georgetown Prep, earning a combined seven varsity letters in football (3) and lacrosse (4) ... Georgetown Prep went 20-3 during his senior season in lacrosse en route to winning their league and finishing 13th nationally ... team went 83-7 during his four-year career . . . helped Georgetown Prep go undefeated and finish nationally ranked, all on the way to capturing a conference, regional and state championships his freshman year ... team achieved national ranking during his sophomore and junior campaigns as well ... was chosen as team captain for both football and lacrosse teams as a senior . . . participated as a member of the Under Armour Underclassmen team in 2007 and 2008 . . . first team all-state in 2008 and 2009 ... two-time member of the Maryland Free State lacrosse team . . . notched 30 goals, 20 assists and 75 ground balls as a senior ... 2009 conference (IAC) champions in lacrosse . . . was No. 4 prospect according to the Inside Lacrosse rising senior list ... high school teammate of fellow Irish senior John Kemp ... three-year starter in football at running back and linebacker ... has two siblings ... son of George and Jean Cotter ... father played rugby at Holy Cross and grandfather, Tom, played baseball for lona ... enrolled in the Mendoza College of Business as a management consulting major.

COTTER GAME-BY-GAME												
Opp. (* games started)	G/A	Pts.	Shots	GB								
2010												
Played in seven games (0 c	ı, 0 a, 0	gb)										
2011		•										
vs. Duke	1/1	2	2	0								
at Penn State	0/0	0	3	0								
Drexel*	0/0	0	1	0								
at Denver*	1/0	1	3	1								
Ohio State	1/0	1	2	0								
at Rutgers	0/1	1	0	1								
Villanova	0/0	0	1	0								
Georgetown	0/0	0	2	0								
St. John's	0/0	0	4	0								
at Providence	0/1	1	4	0								
at Syracuse	0/0	0	0	0								
at North Carolina*	0/0	0	1	2								
Penn^	2/0	2	2	1								
vs. Duke^	0/0	0	0	0								
2012												
Duke	0/0	0	0	0								
Penn State	0/0	0	0	0								
at Drexel	0/0	0	0	0								
at Hofstra	0/0	0	0	0								
Denver	0/0	0	0	1								
at Ohio State	1/0	1	1	0								
Rutgers	1/0	1	2	0								
vs. St. John's	1/0	1	2	0								
Providence	0/0	0	0	0								
at Georgetown	0/0	0	0	0								
at Villanova	1/0	1	1	1								
Syracuse	1/0	1	1	0								
vs. St. John's%	1/0	1	1	0								
Yale^	0/2	2	1	0								
vs. Virginia^	0/0	0	0	0								
vs. Loyola^	0/0	0	1	0								





	COTTER'S CAREER STATISTICS											
Year	GP/GS	G	A	Pts.	GB	Shots	Sh Pct.	SOG	P/Min	UpG	DnG	
2010	7/0	0	0	0	0	3	.000	1	0-0:00	0	0	
2011	14/3	5	3	8	5	25	.200	10	0-0:00	1	0	
2012	16/0	6	2	8	2	10	.600	8	1-0:30	0	0	
Totals	Totals 37/3 11 5 16 7 38 .289 19 1-0:30 1 0											

#### **COTTER'S CAREER HIGHS**

Goals: 2 (Penn^'11)
Assists: 2 (Yale^'12)
Points: 2, three times (MR: Yale^'12)

**GB:** 2 (North Carolina '11)

^ - NCAA Tournament; \* - BIG EAST Tournament



#**41** QUINN CULLY

Senior • Midfielder 6-0 • 200 Duxbury, Massachusetts

**Duxbury High School** 

功

#### **HONORS & AWARDS**


• Team Captain (2013)

Will serve as one of four team captains during his senior season ... a short-stick defensive midfielder that has been a major factor for the Irish since his freshman season ... has appeared in all 47 games during his Fighting Irish career ... three monograms ... has one goal, one assist and 26 ground balls ... brings a strong and physical presence to the field ... a quick learner ... gives the team a lot of flexibility and versatility ... has improved in transition and on offense ... a good leader.

AS A JUNIOR (2012): Played in all 16 games and helped the Irish defense rank first nationally by allowing just 6.31 goals per game ... Notre Dame also boasted the nation's top man-down defense (.892) ... scored one goal and picked up eight ground balls ... tallied his first career goal in the Penn State contest ... tied a career-high total of two ground balls on three occasions ... received his third monogram.

AS A SOPHOMORE (2011): Played in all 14 games ... a key presence for an Irish defense that ranked second nationally by allowing just 6.57 goals per game ... notched one assist and picked up six ground balls ... registered his first collegiate point with an assist in a 10-9 victory at Denver ... matched a career-high total with two ground balls in a 7-6 league win over Georgetown ... collected his second monogram.

AS A FRESHMAN (2010): Took the field in all 17 games during his rookie campaign ... picked up 12 ground balls ... picked up a season-high two ground balls in a 13-6 win over St. John's ...



forced two turnovers to help the Irish take down Maryland, 7-5, in the quarterfinals of the NCAA Championship ... won 1-of-2 faceoffs during a 12-7 besting of Cornell during the NCAA semifinals ... earned a monogram.

PREP AND PERSONAL: U.S. Lacrosse All-American ... four-year lacrosse player at Duxbury High School ... four-time Division I state champion ... 2009 Boston Globe Massachusetts Lacrosse Player of the Year ... captained his high school team during his senior season ... 2009 Boys' Lacrosse All-Northeast Region Team honorable mention ... team MVP as a senior ... Patriot League All-Star in 2008 and 2009... named the team's most valuable midfielder as a senior ... 2009 Eastern Mass All-Star ... member of Top Gun Clams Lacrosse ... named variety rookie of the year ... four-year football player at Duxbury ... Super Bowl champion in 2008 ... named defensive player of the year in football as a senior along with being a Patriot League all-star ... played hockey for two seasons ... Boston Globe Gold Key Scholastic Art Award in 2009 ... an honor roll student ... son of Robert and Kim Cully ... enrolled in the Mendoza College of Business as a marketing and design major.

	CULLY'S CAREER STATISTICS												
Year	GP/GS	G	A	Pts.	GB	Shots	Sh Pct.	SOG	P/Min	UpG	DnG	F0	F0%
2010	17/0	0	0	0	12	4	.000	3	4-3:00	0	0	1-2	.500
2011	14/0	0	1	1	6	1	.000	1	2-1:00	0	0	0-0	.000
2012	16/0	1	0	1	8	1	1.000	1	1-1:00	0	0	0-0	.000
Totals	47/0	1	1	2	26	6	.167	5	7-5:00	0	0	1-2	.500

#### **CULLY'S CAREER HIGHS**

Goals: 1 (Penn State '12) Assists: 1 (Denver '11)

**Points:** 1, twice (Denver'11 & Penn State'12) **GB:** 2, six times (MR: Virginia^'12)

∧ - NCAA Tournament



#15 RYAN FOLE

Senior • Midfielder
5-10 • 175
Glen Ridge, New Jersey
Delbarton High School

#### **HONORS & AWARDS**

• Team Captain (2013)

Will serve as one of four team captains during his senior season ... has earned a monogram in each of his first three seasons at Notre Dame ... has played in 41 career games, including 30 starts ... 34 points on 22 goals and 12 assists ... 22 ground balls ... has played at both midfield and attack during his Fighting Irish career ... has a good all-around offensive game ... the coaching staff feels he is playing the most complete lacrosse of his career ... strong and quick and provides a change of pace.

AS A JUNIOR (2012): Started all 16 games on Notre Dame's first midfield line ... posted careerhigh totals in goals (13), assists (8) and points (21) ... picked up nine ground balls ... had an assist in the 7-3 season-opening victory over Duke ... netted two goals in a 4-3 overtime setback to Penn State ... assisted on the goal that tied the game 4-4 with just over a minute remaining in an eventual 6-5 overtime win at Hofstra ... assisted on the game winner in a 10-9 triple-overtime win over Denver ... also scored a goal in the victory over the Pioneers ... began a career-best ninegame goal streak with a one-goal, two-assist performance against Rutgers, a 12-9 Irish win . . . notched one goal and one assist in the 13-6 victory over St. John's at the Konica Minolta Big City Classic ... scored one goal in wins against Providence (9-1), Georgetown (9-7) and Villanova (10-7) ... produced two goals and one assist in an 8-6 win over Syracuse that clinched the BIG EAST regularseason title for the Irish ... kept the goal streak going with a tally in an 8-7 setback to St. John's in the semifinals of the BIG EAST Championship ... registered a goal and an assist in a 13-7 win over Yale in the first round of the NCAA Championship ... put Notre Dame up 9-8 midway through the fourth quarter of a 12-10 win over Virginia in the quarterfinals of the NCAA Championship ... earned his third monogram.

AS A SOPHOMORE (2011): A starter in all 14 games ... posted eight goals and four assists ... picked up a career-best 11 ground balls ... scored a goal in back-to-back wins over Penn State (6-2) and Drexel (11-7) ... came up big in a 10-9 win at Denver by tallying a career-high three goals ... netted a goal in an 8-3 victory at Rutgers in the BIG EAST opener ... notched first career assist in a 12-8 win over Villanova ... had a goal in a 10-7 besting of St. John's ... two assists in a 14-3 victory at Providence ... scored a goal in an 11-8 setback at Syracuse . . . assisted on a goal in a 13-6 triumph of Penn in the first round of the NCAA Championship ... picked up two ground balls versus Drexel and St. John's ... earned his second monogram.

AS A FRESHMAN (2010): Played in 11 games during his rookie season ... came on strong towards the end of the season ... one goal and picked up two ground balls ... saw his first action during the sixth game of the season, a 14-7 win over Denver ... played in the final nine contests of the season ... scored a goal and picked up a ground ball in an 11-3 win over Providence ... earned a monogram.

PREP AND PERSONAL: Three-year letterwinner in lacrosse . . . team captain as a senior . . . first team all-area, all-league and all-state ... selected to New Jersey state all-star game ... Under Armour Underclassmen All-America game MVP ... named Morris County Scholar-Athlete of the Year ... Morris County champions ... member of two non-public state championship teams ... earned three letters in football ... New Jersey tournament of champions runner-up as a junior in football ... first-team all-conference and allcounty at wide receiver and cornerback ... received football team's MVP award as a senior . . . high honors student ... an AP art student in high school . . . son of Gene and Jane Foley . . . enrolled in the College of Arts and Letters as an economics maior.

FOLEY GAME-BY-GAME											
Opp. (* games started)	G/A	Pts.	Shots	GB							
2010											
Played in 11 games (1 g, 0	a, 2 gb	)									
2011	_										
vs. Duke*	0/0	0	2	1							
at Penn State*	1/0	1	6	1							
Drexel*	1/0	1	5	2							
at Denver*	3/0	3	5	0							
Ohio State*	0/0	0	1	0							
at Rutgers*	1/0	1	4	1							
Villanova*	0/1	1	0	1							
Georgetown*	0/0	0	0	1							
St. John's*	1/0	1	3	2							
at Providence*	0/2	2	4	1							
at Syracuse*	1/0	1	4	1							
at North Carolina*	0/0	0	1	0							
Penn*^	0/1	1	4	0							
vs. Duke*^	0/0	0	1	0							
2012											
Duke*	0/1	1	4	2							
Penn State*	2/0	2	5	0							
at Drexel*	0/0	0	4	0							
at Hofstra*	0/1	1	2	0							
Denver*	1/1	2	2	1							
at Ohio State*	0/0	0	1	0							
Rutgers*	1/2	3	3	0							
vs. St. John's*	1/1	2	3	0							
Providence*	1/0	1	1	1							
at Georgetown*	1/0	1	3	2							
at Villanova*	1/0	1	4	0							
Syracuse*	2/1	3	4	0							
vs. St. John's*%	1/0	1	2	0							
Yale*^	1/1	2	4	1							
vs. Virginia*^	1/0	1	3	0							
vs. Loyola*^	0/0	0	4	2							

^ - NCAA Tournament % - BIG EAST Tournament



	FOLEY'S CAREER STATISTICS											
Year	GP/GS	G	A	Pts.	GB	Shots	Sh Pct.	SOG	P/Min	UpG	DnG	
2010	11/0	1	0	1	2	14	.071	4	0-0:00	0	0	
2011	14/14	8	4	12	11	40	.200	25	0-0:00	0	0	
2012	16/16	13	8	21	9	49	.265	23	0-0:00	0	0	
Totals	Totals 41/30 22 12 34 22 103 .214 52 0-0:00 0 0											

#### **FOLEY'S CAREER HIGHS**

Goals: 3 (Denver'11)

Assists: 2, twice (Providence'11 & Rutgers'12)
Points: 3, three times (MR: Syracuse'12)
GB: 2, five times (MR: Loyola^'12)



#**1** John Kemp

Senior • Goalie 5-9 • 170 Potomac, Maryland

Georgetown Prep



#### **HONORS & AWARDS**

- USILA First Team All-America (2012)
- USILA Honorable Mention All-America (2011)
- Ensign C. Markland Kelly, Jr. Award (2012)
- BIG EAST Defensive Player of the Year (2012)
- All-BIG EAST First Team (2012)
- · All-BIG EAST Second Team (2011)
- NCAA Championship All-Tournament Team (2012)
- Tewaaraton Award Nominee (2012)

Two-time USILA All-America honoree ... earned first team All-America accolades as a junior after receiving honorable mention All-America honors as a sophomore ... 2012 BIG EAST Goalkeeper of the Year ... two-time all-BIG EAST performer ... has a 25-8 career record with a 6.52 goals-against average and a .616 save percentage ... two monograms ... a very poised player who is hard to rattle ... has a good all-around game ... good at clearing the ball ... a leader on the defense ... comes from an athletic family that has produced several NCAA Division I athletes ... younger brother of former Notre Dame All-America goalie Joey Kemp (class of 2008) ... one of four Georgetown Prep alums on the Notre Dame squad.

AS A JUNIOR (2012): Received first team All-America honors from the United States Intercollegiate Lacrosse Association (USILA) ... earned the Ensign C. Markland Kelly, Jr. Award, which is presented annually to the nation's top goalie ... BIG EAST Goalkeeper of the Year along with earning first team all-league accolades ... ranked first nationally in goals-against average (6.27) and save percentage (6.37) ... was 11th nationally in saves pergame (11.06) ... made 177 saves ... a Tewaaraton Award nominee ... was 13-3 and played all but seven minutes between

the pipes for the Irish . . . picked up 38 ground balls ... he and the Irish defense allowed seven or fewer goals in 12 of the team's 16 games ... notched 10 or more saves in 10 of the 16 games ... had 14 saves and allowed just three goals in a 7-3 season-opening win over Duke ... made a career-high 18 saves in a 4-3 overtime setback to Penn State . . . surrendered just five goals apiece in back-to-back 6-5 road wins against Drexel and Hofstra (OT) . . . stopped 17 shots in an 8-7 victory at Ohio State ... allowed just one goal in 52:44 of action in a 9-1 win over Providence . . . registered 13 saves in a 9-7 triumph at Georgetown ... held Syracuse to just six goals and made 11 saves in an 8-6 victory that clinched the BIG EAST regularseason title for the Irish ... totaled 39 saves in three NCAA Championship contests ... had 12 stops in the 13-7 first-round win over Yale and then made 14 saves in a 12-10 triumph of Virginia in the guarterfinals ... recorded 13 saves in a 7-5 setback to Loyola in the semifinals ... selected to the NCAA Championship All-Tournament Team . . . earned his second monogram.

AS A SOPHOMORE (2011): Earned honorable mention All-America honors from the USILA ... second team all-BIG EAST . . . started all 14 games for the Fighting Irish and posted an 11-3 record . . . ranked second nationally in goals-against average (6.60) and fourth in save percentage (.602) ... collected 139 saves ... made a career-high 14 saves in a 12-7 season-opening victory over Duke ... only allowed two goals and made eight saves in a 6-2 win at Penn State ... stopped 13 shots in a 10-9 triumph at Denver ... gave up just three tallies and made 10 saves in an 8-3 win at Rutgers in the BIG EAST opener ... that was the first of a four-game stretch with a double-digit save total ... had 11 stops in a 12-8 besting of Villanova ... registered 12 saves in a 7-6 victory over Georgetown . . . made 11 stops in a 10-7 win over St. John's . . . his seventh double-digit save total of the season came at North Carolina where he made 12 stops in a 9-8 overtime setback ... played a career-high 61:03 and picked up a career-high five ground balls against the Tar Heels ... made nine saves and allowed just six goals in a 13-6 win over Penn in the first round of the NCAA Championship ... earned his first monogram.

**AS A FRESHMAN (2010):** Played in four games, including two starts, during his rookie campaign ... played 175:25 between the pipes

KEMP GAN	IE-BY	-GAME		
Opp. (* games started)	GA	Saves	GB	Min.
(only games played are list	ted)			
2010				
Rutgers	5	8	1	30:00
at Villanova*	9	10	4	60:00
at Georgetown	5	6	0	30:00
Providence*	3	5	1	55:25
2011				
vs. Duke*	7	14	1	60:00
at Penn State*	2	8	1	60:00
Drexel*	7	9	2	60:00
at Denver*	9	13	3	60:00
Ohio State*	7	5	0	60:00
at Rutgers*	3	10	4	60:00
Villanova*	8	11	3	60:00
Georgetown*	6	12	0	60:00
St. John's*	7	11	4	60:00
at Providence*	3	8	2	54:45
at Syracuse*	11	9	1	60:00
at North Carolina*	9	12	5	61:03
Penn*^	6	9	0	60:00
vs. Duke*^	7	8	1	60:00
2012				
Duke*	3	14	3	60:00
Penn State*	4	18	1	63:58
at Drexel*	5	9	5	60:00
at Hofstra*	5	8	1	61:19
Denver*	9	7	5	69:25
at Ohio State*	7	17	4	60:00
Rutgers*	9	7	0	60:00
vs. St. John's*	6	10	1	60:00
Providence*	1	7	1	52:44
at Georgetown*	7	13	4	60:00
at Villanova*	7	10	2	59:29
Syracuse*	6	11	5	60:00
vs. St. John's*%	8	7	2	60:00
Yale*^	7	12	2	60:00
vs. Virginia*^	10	14	0	60:00
vs. Loyola*^	7	13	2	60:00

^ - NCAA Tournament % - BIG EAST Tournament

... totaled 29 saves and allowed 22 goals for a 7.52 goals-against average and a .569 save percentage ... picked up six ground balls ... his first action of the season against Rutgers when he replaced an injured Scott Rodgers ... played the entire second half in the 10-8 setback to the Scarlet Knights ... made eight saves and allowed five goals to Rutgers ... made his first career start in the next contest, a 9-8 setback at Villanova ... made a season-high 10 saves and picked up four ground balls against the Wildcats ... played the entire second half during an 11-8 setback at Georgetown ... stopped six shots and surrendered five goals versus the Hovas ... notched his

	KEMP'S CAREER STATISTICS											
Year	GP/GS	W-L	Time	GA	GAA	Saves	Pct.	GB				
2010	4/2	1-2	175:25	22	7.52	29	.569	6				
2011	14/14	11-3	835:48	92	6.60	139	.602	27				
2012	16/16	13-3	966:55	101	6.27	177	.637	38				
Totals	34/32	25-8	1978:08	215	6.52	345	.616	71				

#### **KEMP'S CAREER BESTS**


Saves: 18 (Penn State '12)

Fewest Goals Allowed (full game): 2 (Penn State '11) Minutes Played: 69:25 (Denver '12)

GB: 5, four times (MR: Syracuse'12)

first career win as he only allowed three goals and made five saves in an 11-3 besting of Providence ... played the first 55:25 against the Friars.

PREP AND PERSONAL: Under Armour All-American . . . Under Armour Senior Classic participant ... U.S. Lacrosse All-American ... recipient of the Tim Wynne Award as the 'Outstanding Goalie in the State of Maryland' . . . garnered the Ensign C. Markland Kelly, Jr. Memorial Award as the 'Outstanding Maryland High School Lacrosse Player' . . . selected to the Toyota High School 'All-Tewaaraton Team' ... first team all-state ... named the Washington D.C. area player of the year by The Washington Post ... first team all-Met ... tabbed as the county player of the year and first team all-county ... team MVP and captain at Georgetown Prep ... first team all-conference (IAC) ... had a career save percentage of 71 percent and a career goals-against average of 3.58 . . . was a member of the undefeated and top-ranked team nationally during his freshman lacrosse season ... team went on to capture conference and state titles as well ... saw lacrosse team finish nationally-ranked sophomore (4th) and junior (21st) years ... served as team captain for both hockey and lacrosse teams senior year ... was selected as honorable mention All-Metro DC area as well as being named second team All-Maryland in lacrosse as a junior ... Under Armour Underclassmen regional team in 2008 ... part of the Maryland Freestate team ... played both hockey and lacrosse at Georgetown Prep, earning varsity letters every year in both sports ... was a member of the German National Honor Society ... high school teammate of Irish classmate Pat Cotter ... brother, Joey, was a three-time All-American in goal for the Irish from 2005-08 ... has six siblings ... sisters Julie, Erin and Liz were swimmers for Miami (Fla.), Towson and Florida, respectively ... brother, CJ, was a lacrosse goalie at Fairfield . . . son of Robert and Cheryl Kemp . . . father played football at William and Mary under former Notre Dame head coach Lou Holtz ... enrolled in the Mendoza College of Business as a finance major.





#19 TYLER KIMBALL

Senior • Midfielder 6-2 • 205 Phoenix, Maryland

Gilman School

1/1

#### **HONORS & AWARDS**

• BIG EAST Academic All-Star (2010, 2011)

Has played in 27 career games . . . three goals and four assists . . . three ground balls . . . two monograms . . . missed a good portion of the fall season due to injury, but has worked hard getting himself back in the mix in the midfield rotation . . . a very hard worker and talented athlete . . . a physical player . . . brings an attacking mentality to the team . . . high lacrosse IQ . . . has developed a good skill set.

AS A JUNIOR (2012): Played in all 16 games ... was on Notre Dame's second midfield line ... tallied two goals and two assists ... scored the goal that gave the Irish a 5-3 lead in an eventual 6-5 win at Drexel ... tallied the goal that put Notre Dame up 9-5 in a 10-7 victory at Villanova ... had an assist in an 8-7 setback to St. John's in the semifinals of the BIG EAST Championship ... assisted on the goal that put the Irish up 6-4 in a 12-10 win over Virginia in the quarterfinals of the NCAA Championship ... earned his second monogram.

AS A SOPOHOMORE (2011): Played in four games ... registered two points on one goal and one assist ... assisted on a goal in an 11-7 win over Drexel in the home opener ... saw time in a 10-9 victory at Denver ... picked up a ground ball in a 14-3 road win at Providence ... scored his first collegiate goal in a 9-8 overtime setback at North Carolina ... earned his first monogram.

AS A FRESHMAN (2010): Played in seven games during his rookie season ... assisted on one goal ... picked up one ground ball and forced one turnover ... made his collegiate debut during

the fourth game of the season, a 7-6 overtime loss at Drexel . . . assisted on a goal in a 10-8 setback versus Fairfield . . . forced a turnover during the 7-6 overtime win over Ohio State . . . his final action of the season came during a 13-6 win at St. John's . . . also played against Denver (W, 14-7), Rutgers (L, 10-8) and Providence (W, 11-3).

PREP AND PERSONAL: Prep team ranked first nationally ... netted two goals in the 2007 Under Armour underclassman game ... ranked 73rd overall and 23rd-ranked midfielder in Inside Lacrosse Power 100 ... tallied 16 goals and 12 assists as a senior . . . two-time first team all-Baltimore and first team all-Examiner in football . . . two-time honorable mention all-state on the gridiron in addition to being all-conference . . . led the team in touchdowns, rushing yards and passing vards during his senior season ... selected to Baltimore Touchdown Club Senior all-star game ... played football at the Naval Academy prep during the fall of 2008 and was the second-leading scorer on the team ... attended same high school as former Irish lacrosse player Alex Wharton ('08) ... enrolled in the Mendoza College of

KIMBALL GAME-BY-GAME										
Opp. (* games started)	G/A	Pts.	Shots	GB						
2010										
Played in 7 games (0 g, 1	1 a, 1 gb)									
2011										
Played in 4 games (1 g, 1	1 a, 1 gb)									
2012										
Duke	0/0	0	4	0						
Penn State	0/0	0	1	0						
at Drexel	1/0	1	2	0						
at Hofstra	0/0	0	2	0						
Denver	0/0	0	0	0						
at Ohio State	0/0	0	0	0						
Rutgers	0/0	0	2	0						
vs. St. John's	0/0	0	1	0						
Providence	0/0	0	1	0						
at Georgetown	0/0	0	2	0						
at Villanova	1/0	1	1	1						
Syracuse	0/0	0	0	0						
vs. St. John's%	0/1	1	2	0						
Yale^	0/0	0	1	0						
vs. Virginia^	0/1	1	0	0						
vs. Loyola^	0/0	0	2	0						
^ - NCAA Tournament										

% - BIG EAST Tournament

Business as a finance major ... boasts a 3.203 cumulative GPA.



KIMBALL'S CAREER STATISTICS											
Year	GP/GS	G	A	Pts.	GB	Shots	Sh Pct.	SOG	P/Min	UpG	DnG
2010	7/0	0	1	1	1	3	.000	3	1-1:00	0	0
2011	4/0	1	1	2	1	5	.200	3	0-0:00	0	0
2012	16/0	2	2	4	1	21	.095	8	1-0:30	0	0
Totals	Totals 27/0 3 4 7 3 29 .103 14 2-1:30 0 0										

#### KIMBALL'S CAREER HIGHS

Goals: 1, three times (MR: Villanova '12)
Assists: 1, four times (MR: Virginia^'12)
Points: 1, seven times (MR: Virginia^'12)
GB: 1, three times (MR: Villanova '12)

^ - NCAA Tournament



#10 DAVID MILLER

Senior • Midfielder
6-3 • 200
Warrenton, Virginia

Notre Dame Academy/Maryland

功

Entering his first season at Notre Dame after transferring from Maryland ... graduated from the University of Maryland and was on the Terrapin roster for four seasons ... did not play during his sophomore season at Maryland due to an injury ... saw action in 30 games at Maryland and notched one assist and 13 ground balls ... the Irish coaching staff really likes his work ethic and commitment to making this a special season ... older brother of Irish senior defenseman Matt Miller

AS A SENIOR AT MARYLAND (2012): Two ground balls in 12-6 win over Hartford . . . earned his first career point in a 10-7 win over Duke . . . two ground balls in 17-4 win over Marist . . . one ground ball and one caused turnover in 11-5 win over Villanova . . . one ground ball in 11-10 loss at North Carolina . . . helped hold the Blue Jays scoreless for final 29:17 in 9-6 win at Johns Hopkins . . . one ground ball in 10-9 win at No. 7 seed Lehigh in first round of NCAA tournament . . . one ground ball in 9-3 loss to No. 1 seed Loyola in title game of the NCAA Championship.

AS A JUNIOR AT MARYLAND (2011): Returned to action, playing both long pole and short stick, in 16-4 win over Detroit Mercy . . . had one ground ball and a caused turnover versus the Titans . . . played strictly short-stick in 20-8 win over Georgetown . . . had one ground ball and one caused turnover versus the Hoyas . . . one ground ball in 12-8 win over Bellarmine . . . caused one turnover in 15-6 win over UMBC.. . caused one turnover in 11-4 win over St. Joseph's.

AS A SOPHOMORE AT MARYLAND (2010): Did not play due to injury.

AS A FRESHMAN AT MARYLAND (2009): Made his collegiate debut in 18-3 win over Presbyterian . . . two ground balls in 15-6 win over Binghamton.


PREP AND PERSONAL: A 2007 U.S. Lacrosse High School All-American ... was a tryout invitee for the 2008 U.S. Under-19 national team ... ranked the No. 32 freshman midfielder in the nation according to Inside Lacrosse ... ranked the 87th overall recruit by Inside Lacrosse ... No. 51 on the Sports Illustrated Takkle 100 ... missed most of his senior season at Notre Dame Academy due to injury ... scored 10 goals with 12 assists and due groundballs in seven games ... was still named honorable mention All-Met by the Washington Post ... totaled 179 goals in his four seasons for the Dragons, including a single-season record 86

as a junior in 2007 . . . led Notre Dame to the 2007 Division II VISAA (Virginia Independent Schools Athletic Association) title . . . was named championship MVP after scoring four goals and adding an assist in the 8-7 win over Highland . . . two-time first team All-MILL (Maryland Independent Lacrosse League) honoree . . . son of Eric and Nancy Miller . . . older brother of Matt, a senior defenseman on the Irish roster . . . graduated from letters and sciences at the University of Maryland . . . currently taking graduate courses . . . posted a 3.333 GPA during his first semester at Notre Dame.



	MILLER'S CAREER STATISTICS											
Year	GP/GS	G	Α	Pts.	GB	Shots	Sh Pct.	SOG	P/Min	UpG	DnG	
2009^	5/0	0	0	0	2	0	.000	0	0-0:00	0	0	
2010^						Did Not Play						
2011^	7/0	0	0	0	3	1	.000	0	0-0:00	0	0	
2012^	18/0	0	1	1	8	2	.000	2	0-0:00	0	0	
Totals	30/0	0	1	1	13	3	.000	2	0-0:00	0	0	

^ - at Maryland



#### **HONORS & AWARDS**

- Team Capatin (2013)
- USILA Honorable Mention All-America (2012)
- All-BIG EAST Second Team (2012)
- BIG EAST Academic All-Star (2010, 2011, 2012)

Will serve as one of four team captains during his senior season . . . will start in the close defense for the second straight season . . . received honorable mention All-America accolades and all-BIG EAST honors during his junior season . . . has played in 18 career games, including 16 starts . . . one assist . . . 30 ground balls . . . earned a monogram during his junior campaign . . . a quick learner who has improved physically . . . a good leader . . . older brother, David, is a fifth-year senior midfielder for the Irish.

AS A JUNIOR (2012): Earned honorable mention All-America honors from the United States Intercollegiate Lacrosse Association (USILA) ... second team all-BIG EAST . . . started all 16 games in the close defensive unit for the Irish ... Notre Dame's dominant defense led the nation in goalsagainst average (6.31) along with boasting the top man-down defense (.892) ... had one assist and 30 ground balls ... picked up a career-high five ground balls against St. John's in the semifinals of the BIG EAST Championship ... matched the career-high ground ball total versus Virginia in the quarterfinals of the NCAA Championship ... assisted on Notre Dame's fourth goal in a 7-5 setback to Loyola in the semifinals of the NCAA Championship ... that was his first career point ... earned his first monogram.

**AS A SOPHOMORE (2011):** Played in one game . . . saw time in a 14-3 win at Providence.

**AS A FRESHMAN (2010):** Saw action in one game during his rookie season . . . took the field during the 11-3 win over Providence.

PREP AND PERSONAL: A four-year varsity letterwinner with the lacrosse team at Notre Dame Academy . . . switched from midfielder to defense during sophomore year . . . tallied seven goals and nine assists during his senior season along with compiling 120 ground balls and 64 takeaways . . . named team MVP during his senior campaign . . . selected to The Washington Post all-Met second team in 2009 in addition to being a Washington Post all-Extra first team . . . first team Maryland Independent Lacrosse League . . . . named all-conference and all-state on the way to

leading team to a conference and state championship during sophomore campaign . . . also earned
all-conference honors and a conference championship junior year . . . named team captain for his
senior season . . . participated in the Under
Armour underclassmen game as a member of the
DC team . . . was a member of the National Honor
Society . . . nominated as school president for
student government . . . son of Eric and Nancy
Miller . . . mother played lacrosse at Lynchburg . . .
one sibling . . . brother, David, played lacrosse at
Maryland and joints Matt on the Irish roster for the
2013 season . . . enrolled in the Mendoza College
of Business as a finance major . . has a 3.158
cumulative GPA.




	MILLER'S CAREER STATISTICS											
Year	GP/GS	G	A	Pts.	GB	Shots	Sh Pct.	SOG	P/Min	UpG	DnG	
2010	1/0	0	0	0	0	0	.000	0	0-0:00	0	0	
2011	1/0	0	0	0	0	0	.000	0	0-0:00	0	0	
2012	16/16	0	1	1	30	1	.000	0	2-1:00	0	0	
Totals	18/16	0	1	1	30	1	.000	0	2-1:00	0	0	

#### MILLER'S CAREER HIGHS

Goals:

Assists: 1 (Loyola^'12)
Points: 1 (Loyola^'12)

**GB:** 5, twice (St. John's\*'12 & Virginia^'12)
^ - NCAA Tournament; \* - BIG EAST Tournament



Has been a major contributor for the Irish since his freshman season . . . has played in all 47 games during his Fighting Irish career, tallying 32 points on 20 goals and 12 assists . . . 18 ground balls . . . has earned three monograms . . . arguably the team's most dynamic dodger . . . is a force at the midfield position . . . brings a physical presence to the field . . . a lefty . . . sees the field well.

AS A JUNIOR (2012): Played in all 16 games on Notre Dame's second midfield line ... tallied a career-high 12 points on five goals and a careerbest seven assists . . . five ground balls . . . notched an assist in a 10-9 triple-overtime victory over Denver ... his goal put the Irish up 4-1 in a 12-9 triumph of Rutgers ... assisted on Notre Dame's fifth goal and tallied the team's 12th goal in a 13-6 win over St. John's in the Konica Minolta Big City Classic ... assisted on the score that knotted the game 1-1 in an eventual 9-7 victory over Georgetown ... registered a career-high two assists in a 10-7 victory at Villanova . . . his tally put Notre Dame up 5-2 in the third quarter of the 8-6 win over Syracuse that clinched the regular season BIG EAST title for the Irish ... came up huge in the 12-10 triumph of Virginia in the quarterfinals of the NCAA Championship as he tallied a career-high four points on two goals and two assists ... both the goal and assist totals matched career-best efforts . . . his first goal gave the Irish a 6-4 advantage in the second guarter, while his second tally put the team up 8-7 in the fourth quarter ... received his third monogram.

AS A SOPHOMORE (2011): Played in all 14 games on Notre Dame's second midfield unit ... had 10 points on six goals and four assists ... scored first goal of the season in the home opener, an 11-7 win over Drexel ... had assists in back-to-

back victories over Ohio State (8-7) and Rutgers (8-3) ... matched a then career-high total with two points on a goal and an assist in a 12-8 win over Villanova ... had a goal in three straight Irish BIG EAST wins over Georgetown (7-6), St. John's (10-7) and Providence (14-3) ... produced a two-point effort with a goal and an assist in a 13-6 triumph of Penn in the first round of the NCAA Championship ... earned his second monogram.

AS A FRESHMAN (2010): Played in every game during his rookie campaign ... tallied nine goals and one assist ... picked up seven ground balls ... scored a season-high two goals in the season opener, an 11-7 win at Duke ... deposited a goal in an 11-9 triumph of Loyola ... registered a goal in the 14-7 victory over Denver ... scored one goal in losses to Villanova (9-8) and Georgetown (11-8) ... tallied a goal in an 11-3 win over Providence ... matched a season-high point total of two with a goal and an assist in a 13-6 win at St. John's ... registered a goal in a 12-7 win over Cornell in the semifinals of the NCAA Championship ... earned a monogram.

PREP AND PERSONAL: Under Armour All-American . . . Under Armour Senior Classic participant ... U.S. Lacrosse All-American ... U.S. Lacrosse National Senior Showcase . . . three-time first team all-county in lacrosse ... gold medalist at the 2008 Empire State games . . . all-Long Island ... tallied over 200 career goals ... scored 46 goals as a senior in an injury-shortened season . . . picked up 130 ground balls during his final prep campaign ... holds every record at William Floyd for ground balls, goals, assists and faceoff wins . . . three-time all-county and three-time all-division ... North vs. South Senior Showcase invitee ... 2009 USILA preseason All-American ... named a top-five player on Long Island according to Newsday . . . three-time all-division and academic all-division in football at quarterback and wide receiver . . . first team all-state in football . . . also two-time all-county and all-Long Island on the gridiron . . . received Boomer Esiason Award as the best quarterback on Long Island ... Boomer Esiason Classic starting quarterback ... Tony Cachia Award as the outstanding football player in Suffolk County ... amassed 2,200 all-purpose yards as a senior (1,150 passing, 1,050 rushing) and 12 total touchdowns (13 passing, 12 rushing) ... three-time Long Island champions in football ... football team ranked 20th nationally during his junior campaign ... received the Dellacave

MURPHY GA	ME-B	Y-GAN	ΛE	
Opp. (* games started)	G/A	Pts.	Shots	GB
2010	W/A	10.	JIIVO	u,
at Duke	2/0	2	2	0
Penn State	0/0	0	2	1
	1/0	1	6	1
vs. Loyola at Drexel	0/0	0	2	0
vs. Fairfield	0/0	0	2	0
Denver	1/0	1	4	0
Ohio State	0/0	0	0	0
Rutgers	0/0	0	0	0
at Villanova	1/0	1	4	1
at Georgetown	1/0	1	3	0
Providence	1/0	1	6	0
at St. John's	1/1	2	2	1
Syracuse	0/0	0	2	0
at Princeton^	0/0	0	4	0
vs. Maryland^	0/0	0	1	0
vs. Cornell^	1/0	1	1	2
vs. Duke^	0/0	0	0	0
	0/0	U	U	U
2011		_	_	_
vs. Duke	0/0	0	2	0
at Penn State	0/0	0	0	0
Drexel	1/0	1	4	1
at Denver	0/0	0	2	0
Ohio State	0/1	1	3	0
at Rutgers	0/1	1	1	0
Villanova	1/1	2	1	0
Georgetown	1/0	1	5	1
St. John's	1/0	1	7	0
at Providence	1/0	1	3	0
at Syracuse	0/0	0	3	0
at North Carolina	0/0	0	2	1
Penn^	1/1	2	2	0
vs. Duke^	0/0	0	2	3
2012		_		_
Duke	0/0	0	4	0
Penn State	0/0	0	2	1
at Drexel	0/0	0	1	0
at Hofstra	0/0	0	1	0
Denver	0/1	1	3	0
at Ohio State	0/0	0	0	0
Rutgers	1/0	1	5	2
vs. St. John's	1/1	2	3	0
Providence	0/0	0	3	0
at Georgetown	0/1	1	3	1
at Villanova	0/2	2	0	0
Syracuse	1/0	1	2	1
vs. St. John's%	0/0	0	0	0
Yale^	0/0	0	0	0
vs. Virginia^	2/2	4	2	0
vs. Loyola^	0/0	0	0	0
^ - NCAA Tournament				
% - BIG EAST Tournament				

Award for the top athlete in Suffolk County (all-

	MURPHY'S CAREER STATISTICS												
Year	GP/GS	G	A	Pts.	GB	Shots	Sh Pct.	SOG	P/Min	UpG	DnG		
2010	17/0	9	1	10	7	37	.243	21	1-1:00	0	0		
2011	14/0	6	4	10	6	37	.162	21	2-1:30	0	0		
2012	16/0	5	7	12	5	29	.172	11	1-0:30	0	0		
Totals	47/0	20	12	32	18	103	.194	53	4-3:00	0	0		

sport award) ... son of Steven and Lisa Murphy ... enrolled in the Mendoza College of Business as a finance major.

MURPHY'S CAREER HIGHS	
Goals: 2, twice (Duke'10 & Virginia^'12)	
Assists: 2, twice (Villanova '12 & Virginia ^ '12)	
Points: 4 (Virginia ^ '12)	
<b>GB:</b> 3 (Duke^ '11)	
^ - NCAA Tournament	



#**18** SEAN ROGERS

Senior • Attackman
6-0 • 190

New Hyde Park, New York

Holy Trinity

#### **HONORS & AWARDS**

- Team Captain (2013)
- All-BIG EAST First Team (2012)

Returns to the Fighting Irish for a fifth season ... will serve as one of four team captains during the 2013 campaign ... first team all-BIG EAST in 2012 ... has played in 48 career games, including 45 starts in the Irish attack ... 74 points on 54 goals and 20 assists ... all of those offensive figures are the most for any returning Notre Dame player ... 46 ground balls ... has earned three monograms ... a key veteran player for the Irish and a leader on the attack unit ... a lefty ... a very poised and mature player ... due to an injury he was limited to just one game during his freshman season.

AS A SENIOR (2012): Earned unanimous first team all-BIG EAST honors ... started all 16 games and led the Irish with a career-high 22 goals ... also had eight assists ... his 30 points were a career-best total ... picked up a career-high 24 ground balls ... notched seven multiple-goal games . . . two-time BIG EAST Offensive Player of the Week (3/5, 4/23) ... also named to the league's weekly honor roll twice (3/19, 3/26) ... scored two goals, including the game winner late in the fourth guarter, in a 6-5 win at Drexel ... tallied three goals and one assist in a 6-5 overtime victory at Hofstra ... netted the game winner in overtime in the win over the Pride ... scored the game-winning goal in the third straight contest as he deposited the decisive tally in a 10-9 tripleovertime victory over Denver ... had two goals and a career-high four ground balls against the Pioneers . . . gave the Irish a 3-2 lead in the second guarter of an 8-7 win at Ohio State ... scored a career-high four goals in a 12-9 besting of Rutgers ... assisted on two goals in a 9-1 win over Providence . . . had one goal and one assist in a 9-7 victory at Georgetown ... produced three goals and one assist in a 10-7 win at Villanova ... all three goals against the Wildcats came during an 8-0 Irish run ... registered one goal and two assists in an 8-6 win over Syracuse that clinched the BIG EAST regular-season title for the Irish ... tallied two goals and one assist in a 13-7 victory over Yale in the first round of the NCAA Championship ... netted two goals in a 12-10 triumph of Virginia in the quarterfinals of the NCAA Championship ... scored one goal in a 7-5 setback to Loyola in the NCAA semifinals ... received his third monogram.

AS A JUNIOR (2011): A starter in all 14 games ... tied for the team lead in points (25) and goals (18) . . . also had seven assists . . . notched a point in every game of the season ... picked up 14 ground balls ... netted two goals in the 12-7 season-opening victory over Duke ... had an assist in a 6-2 win at Penn State . . . registered two goals in back-to-back wins over Drexel (11-7) and Denver (10-9) ... also had two assists against the Pioneers ... had a season-high three goals in an 8-7 triumph of Ohio State . . . deposited the game winner against the Buckeyes with just 33 seconds remaining . . . notched four points on one goal and a career-high three assists in an 8-3 win at Rutgers in the season opener ... scored a goal in a 12-8 besting of Villanova . . . two tallies in a 7-6 victory over Georgetown ... had a goal in consecutive wins over St. John's (10-7) and Providence (14-3) ... scored a goal in setbacks at Syracuse (11-8) and North Carolina (9-8 in OT) . . . found the back of the net in a 13-6 win over Penn in the first round of the NCAA Championship ... had an assist in a 7-5 loss to Duke in the guarterfinals of the NCAA Championship . . . two ground balls on three occasions (Providence, Syracuse, North Carolina) ... earned his second monogram.

AS A SOPHOMORE (2010): Had a breakout season as he played in all 17 games and was a starter in 15 of those contests ... registered 14 goals and five assists ... picked up eight ground balls ... scored a goal, scooped a ground ball and forced two turnovers in the 12-8 win over Penn State ... had three goals and two assists in a 14-7

ROGERS GA	ME-B\	-GAN	IE.	
Opp. (* games started)	G/A	Pts.	Shots	GB
2009	W/A	10.	Jilots	QD.
Played in one game				
2010				
at Duke*	0/0	0	2	0
Penn State*	1/0	1	1	1
vs. Loyola*	0/0	0	1	1
at Drexel*	0/0	0	0	1
vs. Fairfield*	0/0	0	3	0
Denver*	3/2	5	5	0
Ohio State*	0/0	0	2	0
Rutgers*	0/0	0	0	0
at Villanova	0/0	0	2	0
at Georgetown	0/1	1	0	0
Providence*	2/0 2/0	2	2	2
at St. John's* Syracuse*	1/0	1	1	0
at Princeton*^	0/0	0	0	0
vs. Maryland*^	3/0	3	5	2
vs. Cornell*^	1/1	2	5	0
vs. Duke*^	1/1	2	4	1
2011				
vs. Duke*	2/0	2	2	1
at Penn State*	0/1	1	1	1
Drexel*	2/0	2	4	0
at Denver*	2/2	4	3	0
Ohio State*	3/0	3	6	1
at Rutgers*	1/3	4	3	1
Villanova*	1/0	1	4	1
Georgetown*	2/0	2	2	1
St. John's* at Providence*	1/0 1/0	1	3 4	0
at Syracuse*	1/0	1	2	2
at North Carolina*	1/0	1	3	2
Penn*^	1/0	i	3	1
vs. Duke*^	0/1	1	1	i
2012				
Duke*	0/0	0	4	2
Penn State*	0/0	0	3	0
at Drexel*	2/0	2	5	3
at Hofstra*	3/1	4	9	1
Denver*	2/0	2	8	4
at Ohio State*	1/0	1	2	0
Rutgers*	4/0	4	6	3
vs. St. John's*	0/0	0	1	1
Providence*	0/2	2	3	3
at Georgetown*	1/1	2 4	7 9	1
at Villanova* Syracuse*	3/1 1/2	3	4	2
vs. St. John's*%	0/0	0	1	0
Yale*^	2/1	3	2	1
vs. Virginia*^	2/0	2	3	i
vs. Loyola*^	1/0	1	3	2
^ - NCAA Tournament				

	ROGERS' CAREER STATISTICS												
Year GP/GS G A Pts. GB Shots Sh Pct. SOG P/Min UpG Dno											DnG		
2009	1/0	0	0	0	0	1	.000	1	0-0:00	0	0		
2010	17/15	14	5	19	8	35	.400	26	0-0:00	0	0		
2011	14/14	18	7	25	14	41	.439	30	0-0:00	0	0		
2012	16/16	22	8	30	24	70	.314	43	3-2:30	2	0		
Totals	48/45	54	20	74	46	147	.367	100	3-2:30	2	0		


ROGERS' CAREER HIGHS
Goals: 4 (Rutgers '12)
Assists: 3 (Rutgers '11)
Points: 5 (Denver'10)
<b>GB:</b> 4 (Denver '12)

% - BIG EAST Tournament

win over Denver ... assisted on a goal during an 11-8 setback at Georgetown ... scored two goals and scooped up two ground balls in an 11-3 besting of Providence ... deposited two goals in a 13-6 win at St. John's ... posted a goal against Syracuse, a 12-6 setback ... had three goals in a 7-5 win over Maryland in the quarterfinals of the NCAA Championship ... produced one goal and one assist in a 12-7 besting of Cornell in the semifinals of the NCAA Championship ... notched one goal, one assist and one ground ball in national title game versus Duke, a 6-5 overtime loss ... earned a monogram.

AS A FRESHMAN (2009): Appeared in one game ... made his Fighting Irish debut in a 19-7 win over Dartmouth ... attempted one shot against the Big Green ... had limited playing time due to an injury.

PREP AND PERSONAL: All-conference and All-Long Island selection as senior ... named conference attackman of the year as a senior compiling 53 goals and 63 assists for a total of 116 points ... notched a 12-point game ... totaled over 300 career points . . . led his team to a Class A Championship in the CHSAA ... selected as an Under Armour All American . . . an Inside Lacrosse Top-20 Rising Junior, Top-50 Rising Senior and Top-100 Incoming Freshman ... ranked in New York Newsday's Top-50 players ... a four-year letterwinner in lacrosse at Holy Trinity ... an allconference and all-Long Island selection as a junior ... named the conference's attackman of the year as a junior by totaling 32 goals and 59 assists for 91 points . . . registered a 10-point game that season ... team captain as a senior ... two-time Long Empire member and a two-time gold-medal winner ... participated in the Town of Hempstead League all-star game ... a three-year starter in basketball ... son of Robert and Barbara Rogers ... graduated from the Mendoza College of Business in the spring of 2012 with a finance degree . . . currently taking graduate courses.





#### **HONORS & AWARDS**

• BIG EAST Academic All-Star (2010, 2011, 2012)

Switched from attack to midfield prior to his sophomore season . . . has battled through injuries during his Notre Dame career . . . a hard worker . . . coaching staff feels he has a better

chance of creating opportunities from the midfield position ... will look to see his first career game action during his senior campaign.

**AS A JUNIOR (2012):** Did not see game action.


**AS A SOPHOMORE (2011):** Did not see game action.

AS A FRESHMAN (2010): Did not see action.

PREP AND PERSONAL: Two-sport athlete in football and lacrosse for The Bullis School ... earned a varsity letter all four seasons in lacrosse and final three years in football ... three-year starter in lacrosse ... tallied 37 goals and 21 assists as a senior en route to being selected first team all-state and honorable mention all-metropolitan ... also named first team all-county, all-

gazette and all-conference (IAC) ... competed in the Maryland state senior game ... received MVP award for his high school squad after leading the team in points ... tallied 85 goals and 44 assists during his prep career ... selected team captain for senior campaign in lacrosse ... named to adidas All-America team as well as the Baltimore Elite Lacrosse all-star team for lacrosse in 2008 ... named defensive MVP in football after junior season ... three-year starter at running back and outside linebacker ... member of the National Honor Society ... has one sibling ... son of Michael and Debra Will ... brother, Brian, played lacrosse at Georgetown University ... enrolled in the Mendoza College of Business as a finance major has a 3.341 cumulative GPA.

	WILL'S CAREER STATISTICS												
Year	GP/GS	G	A	Pts.	GB	Shots	Sh Pct.	SOG	P/Min	UpG	DnG		
2010						Did Not Play							
2011						Did Not Play							
2012						Did Not Play							



#### **HONORS & AWARDS**

• BIG EAST Academic All-Star (2012)

Has played in 11 career games, totaling three points on two goals and one assist ... played on Notre Dame's man-up offense during his sophomore season ... one ground ball ... has earned one monogram ... a lefty ... a strong finisher ... continues to develop as an all-around player.

AS A SOPHOMORE (2012): Appeared in 11 games and registered two goals and one assist ... played on Notre Dame's man-up unit ... attempted seven shots and picked up one ground ball ... scored a man-up goal in his collegiate debut, a 10-9 triple-overtime victory over Denver

... the tally against the Pioneers put the Irish up 6-3 in the second quarter ... deposited the game's final goal in a 9-1 besting of Providence ... had a career-high three shots against the Friars ... picked up his first career assist in a 7-5 setback to Loyola in the semifinals of the NCAA Championship ... earned his first monogram.

**AS A FRESHMAN (2011):** Did not see game action during his rookie campaign.

PREP AND PERSONAL: Two-time All-American . . . earned four varsity letters in lacrosse at Bridgewater Raritan ... captained the team as a senior in addition to earning team MVP honors ... led the team in scoring three times ... firstteam all-state selection during his junior and senior seasons ... first-team all-area and firstteam all-county ... group IV state champions in addition to being the two-time state runner up . . . selected to the New Jersey all-star game ... selected to play in the Champion High School Showcase ... two-time member on the Garden State team ... Somerset County scholar-athlete ... son of Gilman and Lynne Eaton ... father played lacrosse at Bowdoin College . . . has a sister, Jenny ... enrolled in Notre Dame's Mendoza College of Business as a finance major.

#### EATON'S CAREER HIGHS

Goals: 1, twice (Denver'12 & Providence'12)
Assists: 1 (Loyola^'12)

Points: 1, three times (MR: Loyola^'12)

GB: 1 (St. John's\* '12)

^ - NCAA Tournament; \* - BIG EAST Tournament

Opp. (* games started)	G/A	Pts.	Shots	G
2012				
Duke		d Not P		
Penn State	Dio	d Not P	lay	
at Drexel	Dio	d Not P	lay	
at Hofstra	Dio	d Not P	lay	
Denver	1/0	1	1	(
at Ohio State	Dio	d Not P	lay	
Rutgers	0/0	0	0	(
vs. St. John's	0/0	0	1	(
Providence	1/0	1	3	(
at Georgetown	0/0	0	1	(
at Villanova	0/0	0	0	(
Syracuse	0/0	0	0	(
vs. St. John's%	0/0	0	0	
Yale^	0/0	0	0	(
vs. Virginia^	0/0	0	1	(
vs. Loyola^	0/1	1	0	(

	EATON'S CAREER STATISTICS												
Year	GP/GS	G	A	Pts.	GB	Shots	Sh Pct.	SOG	P/Min	UpG	DnG		
2011						Did Not Play							
2012	11/0	2	1	3	1	7	.286	2	0-0:00	1	0		
Totals	11/0	2	1	3	1	7	.286	2	0-0:00	1	0		



#13 TYLER BRENNEMAN

Junior • Midfielder 6-2 • 200

East Hampton, New York
East Hampton High School

**HONORS & AWARDS** 

- NCAA Elite 89 Award (2012)
- BIG EAST Academic All-Star (2011, 2012)

Has played in 20 games . . . three points on one goal and two assists . . . earned the 2012 NCAA Elite 89 Award . . . boasts the top GPA on the team (3.825) . . . a smart player who can fit in to a lot of different roles on the team . . . makes other players around him better . . . a lefty.

AS A SOPHOMORE (2012): Played in 12 games and tallied one goal and two assists ... became the program's first recipient of the NCAA's Elite 89 Award, which goes to the player with the top GPA on a team that reached the national semifinals ... was on Notre Dame's third midfield line . . . did not play in the first four games of the season . . . made his season debut in a 10-9 tripleovertime victory over Denver ... attempted a career-high four shots against the Pioneers ... scored his first career goal in an 8-7 win at Ohio State ... the goal against the Buckeyes put the Irish up 7-4 early in the fourth quarter . . . assisted on Notre Dame's final goal in an 8-6 victory over Syracuse that clinched the BIG EAST regular-season title for the Irish ... that was his first career assist . . . also assisted on a goal in an 8-7 setback to St. John's in the semifinals of the BIG EAST Championship . . . earned his second monogram.

AS A FRESHMAN (2011): Played in eight contests during his rookie campaign and earned a monogram ... made his collegiate debut in an 11-7 win over Drexel.

PREP AND PERSONAL: Earned a total of eight varsity letters in lacrosse, basketball and

volleyball at East Hampton High School ... received four varsity letters in lacrosse ... concluded his high school career with 176 points on 71 goals and 105 assists ... tallied 72 points as a senior ... selected all Suffolk County as a junior and senior and earned Academic All-America status as a senior ... team captain as junior and senior . . . selected to the 20-man roster to represent Suffolk County in the Lacrosse Rising Senior Showcase . . . named by Newsday as one of top 75 lacrosse players on Long Island in 2010 . . . earned two varsity letters as a two year starter at guard in basketball ... copped all-division recognition as a senior in basketball as he led the team in points, assists, blocked shots and steals ... basketball team advanced to New York state quarterfinals

during his junior season ... basketball team captain as senior ... earned two varsity letters as a two-year starter in volleyball ... captained the volleyball team during his senior campaign ... an all-county volleyball player as a junior and senior ... set East Hampton record with 42 kills in a match against Sachem East during his senior season ... received the Paul Yuska Award as the top male athlete at East Hampton High School ... older brother, Zach, played for the Irish from 2008-11 and was an All-American ... son of Timothy and Deborah Brenneman ... enrolled in the College of Arts and Letters as an economics and political science major ... boasts a team-best 3.825 cumulative GPA.



	BRENNEMAN'S CAREER STATISTICS												
Year	GP/GS	G	A	Pts.	GB	Shots	Sh Pct.	SOG	P/Min	UpG	DnG		
2011	8/0	0	0	0	0	1	.000	0	0-0:00	0	0		
2012	12/0	1	2	3	0	14	.071	7	1-1:00	0	0		
Totals	20/0	1	2	3	0	15	.067	7	1-1:00	0	0		

#### **BRENNEMAN'S CAREER HIGHS**

Goals: 1 (Ohio State'12)

Assists: 1, twice (Syracuse'12 & St. John's\*'12)

Points: 1, three times (MR: St. John's\*'12)

GB: --

\* - BIG EAST Tournament



A candidate to start in the close defense this season . . . has appeared in two games during his Fighting Irish career . . . has worked extremely hard in the weight room and on the field . . . a big and physical presence in the Irish defensive unit.


AS A SOPHOMORE (2012): Appeared in two games ... made his collegiate debut in a 9-1 win over Providence ... also saw time in a 9-7 victory at Georgetown.

**AS A FRESHMAN (2011):** Did not see game action during his rookie campaign.

PREP AND PERSONAL: A three-year starter in lacrosse and football (tight end and linebacker) at Vestal High School ... captained both teams during his senior season ... a U.S. Lacrosse high school All-American ... an all-state, all-division I and all-section honoree in lacrosse ... named team MVP as a senior ... Southern Tier Athletic Conference (STAC) all-star ... picked up 120 ground balls, scored one goal and dished out 15

assists as a senior ... member of the Under Armour All-American Underclassman team in 2009 ... Empire State Games Central team in 2008 ... four-time New York State Scholar-Athlete and four-time New York State Academic Honor Roll member ... three-year member of the National Honor Society and National Society for High School Scholars ... son of Ray and Kathy Buglione ... father played baseball at Georgetown ... older brother, Dana, played football at College of the Holy Cross in Worchester, Mass. ... younger brother, Cameron, is a sophomore defenseman on the Bucknell lacrosse team ... enrolled in the Mendoza College of Business as a finance major.

	BUGLIONE'S CAREER STATISTICS												
Year	GP/GS	G	A	Pts.	GB	Shots	Sh Pct.	SOG	P/Min	UpG	DnG		
2011						Did Not Play							
2012	2/0	0	0	0	0	0	.000	0	0-0:00	0	0		
Totals	2/0	0	0	0	0	0	.000	0	0-0:00	0	0		



Gives the Irish valuable depth at either the long-pole or short-stick defensive midfielder positions . . . aiming to be in the short-stick rotation this season . . . has played in one career game . . . a smart and athletic player . . . understands what

the team is trying to accomplish at the defensive end of the field ... one of four Georgetown Prep alums on Notre Dame's roster.

**AS A SOPHOMORE (2012):** Played in one game ... made his Fighting Irish debut in a 9-1 triumph of Providence.

**AS A FRESHMAN (2011):** Did not see game action during his rookie campaign.

**PREP AND PERSONAL:** A two-sport athlete at Georgetown Prep ... earned four letters in lacrosse and three in football ... helped Georgetown Prep to three conference (IAC) titles in

lacrosse ... team achieved national rating all four years of his playing career ... member of the Maryland Free State team ... ranked as the 28th best incoming midfielder, and 91st overall prospect, by Inside Lacrosse ... played safety and wide receiver in football ... named all-league (MIAA), all-county and honorable mention all-state in football ... recorded seven interceptions in mine games during senior year ... son of Steve and Carin Collins ... father played football at the University of Delaware ... has three siblings ... enrolled in Notre Damés Mendoza College of Business as a management consulting major.

	COLLINS' CAREER STATISTICS												
Year	GP/GS	G	A	Pts.	GB	Shots	Sh Pct.	SOG	P/Min	UpG	DnG		
2011						Did Not Play							
2012	1/0	0	0	0	0	0	.000	0	0-0:00	0	0		
Totals	1/0	0	0	0	0	0	.000	0	0-0:00	0	0		



## #12 WESTY HOPKINS

Junior • Attackman 6-0 • 180 Newtown, Pennsylvania

LaSalle College H.S./Lawrenceville School (PG)

1/1

#### **HONORS & AWARDS**

BIG EAST Academic All-Star (2011, 2012)

Has been a major force for the Irish in his first two seasons . . . has played in all 30 games during his Notre Dame career . . . 22 starts in the Irish attack . . . has registered 43 points on 36 goals and seven assists . . . 36 ground balls . . . has earned two monograms . . . one of the top students on the team . . . will carry a nine-game goal streak into the 2013 season . . . has a knack for scoring big goals.

AS A SOPHOMORE (2012): Posted another solid campaign for the Irish ... started all 16 games in the Irish attack and ranked third on the team in goals (18) and points (25) ... had seven assists . . . the point and assist totals were careerbest marks, while the goal figure matched the output from his freshman season ... had three multiple-goal games, including two hat tricks . . . had at least one point in all but one game (Rutgers) ... picked up a career-best 25 grounds balls ... tallied a goal and an assist in the 7-3 season-opening victory over Duke ... assisted on a score in a 4-3 overtime setback to Penn State . . . scored a goal in three straight Irish victories over Drexel (6-5), Hofstra (6-5 in OT) and Denver (10-9 in 30T) . . . also had a career-high two assists versus the Pioneers ... picked up a career-high five ground balls in the win at Hofstra ... notched an assist in an 8-7 win at Ohio State ... started a career-best nine-game goal streak with a tally in a 13-6 win over St. John's at the Big City Classic . . . posted a career-high four points on three goals and one assist in a 9-1 besting of Providence ... scored one goal in consecutive wins over Georgetown (9-7), Villanova (10-7) and Syracuse

(8-6) ... also had an assist versus the Orange ... matched a career-high total with three goals in an 8-7 setback to St. John's in the semifinals of the BIG EAST Championship ... scored first-quarter goals in NCAA Championship victories over Yale (13-7) in the first round and Virginia (12-10) in the quarterfinals ... tallied a team-best two goals in a 7-5 defeat to Loyola in the semifinals of the NCAA Championship ... earned his second monogram.


AS A FRESHMAN (2011): Had a good rookie season with the Fighting Irish . . . played in all 14 games, including six starts ... his 18 goals were tied for the team lead ... had six multiple-goal games . . . scored at least one goal in the first five games of the season ... picked up 11 ground balls ... netted two goals in his collegiate debut, a 12-7 season-opening win over Duke ... had one goal in a 6-2 victory at Penn State ... two tallies in an 11-7 besting of Drexel ... one goal in back-toback wins over Denver (10-9) and Ohio State (8-7) ... notched first career hat trick in a 12-8 win over Villanova ... first career start came against St. John's, a 10-7 Irish victory ... scored a goal in an 11-8 setback at Syracuse ... deposited two goals in a 9-8 overtime setback at North Carolina ... found the back of the net twice in a 13-6 win over Penn in the first round of the NCAA Championship ... led the Irish with three goals in a 7-5 loss to Duke in the quarterfinals of the NCAA Championship . . . earned a monogram.

PREP AND PERSONAL: Coming off a postgraduate year at The Lawrenceville School ... ranked as the fourth-best post-graduate player in the country by Inside Lacrosse . . . tallied 35 goals and 22 assists for a team-best 57 points in 20 games at Lawrenceville ... received the 2010 Marshall H. Chambers Lacrosse Trophy (team MVP) at Lawrenceville ... team was the 2010 New Jersev State Interscholastic Athletic Association champions . . . also lettered in basketball at Lawrenceville ... 2010 Trenton Times All-Prep Player of the Year ... team captain at Lawrenceville ... earned five varsity letters in lacrosse at La Salle College High School ... combined for 87 goals, 56 assists in 58 games during his junior and senior seasons at La Salle ... 2008-09 first-team All-Catholic League ... 2009 Academic All-American . . . La Salle won the state title in 2008 and 2009 ... the 2008 squad was ranked No. 1 nationally according to Lacrosse Magazine . . . 2009 team was ranked eighth in the

HOPKINS G	AME-B	Y-GAI	ΜE	
Opp. (* games started)	G/A	Pts.	Shots	GB
2011				
vs. Duke	2/0	2	4	0
at Penn State	1/0	1	1	2
Drexel	2/0	2	5	1
at Denver	1/0	1	2	1
Ohio State	1/0	1	3	0
at Rutgers	0/0	0	1	0
Villanova	3/0	3	6	2
Georgetown	0/0	0	1	0
St. John's*	0/0	0	3	0
at Providence*	0/0	0	2	0
at Syracuse*	1/0	1	3	0
at North Carolina*	2/0	2	3	1
Penn*^	2/0	2	4	1
vs. Duke*^	3/0	3	4	3
2012				
Duke*	1/1	2	6	2
Penn State*	0/1	1	5	1
at Drexel*	1/0	1	4	0
at Hofstra*	1/0	1	4	5
Denver*	1/2	3	4	0
at Ohio State*	0/1	1	2	2
Rutgers*	0/0	0	5	3
vs. St. John's*	1/0	1	5	0
Providence*	3/1	4	6	0
at Georgetown*	1/0	1	3	4
at Villanova*	1/0	1	2	2
Syracuse*	1/1	2	2	0
vs. St. John's*%	3/0	3	7	3
Yale*^	1/0	1	1	0
vs. Virginia*^	1/0	1	6	2
vs. Loyola*^	2/0	2	7	1
^ - NCAA Tournament				

^ - NCAA Tournament % - BIG EAST Tournament

country according to Inside Lacrosse ... son of Doug Hopkins and Joy Sill-Hopkins ... enrolled in Notre Dame's Mendoza College of Business as a finance major ... boasts a 3.697 cumulative GPA.



#### HOPKINS' CAREER HIGHS

Goals: 3, four times (MR: St. John's\*'12)

Assists: 2 (Denver'12)
Points: 4 (Providence'12)
GB: 5 (Hofstra'12)
\* - BIG FAST Tournament

	HOPKINS' CAREER STATISTICS											
Year	GP/GS	G	A	Pts.	GB	Shots	Sh Pct.	SOG	P/Min	UpG	DnG	
2011	14/6	18	0	18	11	42	.429	34	0-0:00	0	0	
2012	16/16	18	7	25	25	69	.261	45	1-0:30	0	0	
Totals	30/22	36	7	43	36	111	.324	79	1-0:30	0	0	



#5 JIM MARLATT

Junior • Midfielder
6-1 • 180

Clarksville, Maryland
River Hill High School

#### **HONORS & AWARDS**

- USILA Honorable Mention All-America (2012)
- All-BIG EAST First Team (2012)BIG EAST Academic All-Star (2011, 2012)

Coming off a stellar sophomore season after missing his entire freshman campaign due to injury ... received honorable mention All-America honors from the USILA as a sophomore ... a first team all-BIG EAST pick in 2012 ... has appeared in 16 career games, all starts ... has notched 31 points on 19 goals and 12 assists ... 11 ground balls ... will likely be on the first midfield line again this season ... arguably the team's best shooter from the midfield position ... stretches the defense ... is an elusive dodger ... finishes the ball well.

AS A SOPHOMORE (2012): Registered an outstanding first season of game action for the Irish ... earned honorable mention All-America honors and was a first team all-BIG EAST selection ... started all 16 games on the team's first midfield line . . . recorded a team-high 31 points on 19 goals and a team-best 12 assists ... picked up 11 ground balls ... had six multiple-goal games, including two hat tricks . . . five man-up goals . . . scored two goals in his collegiate debut, a 7-3 win over Duke ... deposited a score in a 6-5 win at Drexel ... posted two goals and two assists in a 6-5 overtime triumph at Hofstra ... tied the Hofstra contest, 4-4, on a goal with just over a minute remaining and then assisted on the game winner in overtime ...was named the BIG EAST Offensive Player of the Week for his performance against the Pride ... notched two goals and one assist in a 10-9 triple-overtime victory over Denver

... also had two goals and one assist in a 12-9 win over Rutgers ... scored three goals in a span of 1:19 in a 13-6 win over St. John's at the Konica Minolta Big City Classic . . . was named the game's MVP . . . recorded one goal and two assists in a 9-1 win over Providence . . . scored a goal in a 9-7 victory at Georgetown ... dished out a season-high three assists in a 10-7 win at Villanova ... scored the game's first goal in an 8-6 triumph of Syracuse that clinched the BIG EAST regular-season title for the Irish ... posted a season-high five points on three goals and two assists in a 13-7 besting of Yale in the first round of the NCAA Championship ... assisted on a score in a 12-10 win over Virginia in the NCAA semifinals ... deposited a goal in a 7-5 setback to Loyola in the semifinals of the NCAA Championship . . . earned his first monogram.

**AS A FRESHMAN (2011):** Did not see game action during his rookie campaign due to injury.

PREP AND PERSONAL: An Under Armour All-American ... scored two goals for the South team in the Under Armour All-American game ... ranked 46th overall in the class of 2010 by Inside Lacrosse ... listed as the 15th best midfielder in the class of 2010 according to Inside Lacrosse ... tallied 74 goals and 39 assists in addition to picking up 112 ground balls in leading River Hill High School to the Maryland state title game during his senior season ... finished with 199 goals and 97 assists during his high school career ... named the Howard County player of the year as a senior ... a

2/0 0/0 1/0 2/2 2/1 0/0 2/1	2 0 1 4 3 0	3 4 3 7 8 2	1 0 0 1 1
0/0 1/0 2/2 2/1 0/0	0 1 4 3 0	4 3 7 8 2	1 0 0
1/0 2/2 2/1 0/0	1 4 3 0	3 7 8 2	0
2/2 2/1 0/0	4 3 0	7 8 2	1
2/1 0/0	3	8 2	1
0/0	0	2	
-, -		_	1
2/1	-		
Z/ I	3	3	2
3/0	3	6	0
1/2	3	2	0
1/0	1	3	1
0/3	3	1	1
1/0	1	2	0
0/0	0	5	0
3/2	5	5	0
0/1	1	4	2
1/0	1	2	1
	1/2 1/0 0/3 1/0 0/0 3/2 0/1	1/2 3 1/0 1 0/3 3 1/0 1 0/0 0 3/2 5 0/1 1	1/2 3 2 1/0 1 3 0/3 3 1 1/0 1 2 0/0 0 5 3/2 5 5 0/1 1 4

% - NCAA Iournament % - BIG EAST Tournament

U.S. High School All-American . . . named secondteam all-metro by the Baltimore Sun and second team All-Washington Post . . . a Kelly Award finalist . . . a three-time first-team All-Howard County selection . . . two-time Maryland Freestate team member . . . was on two Under Armour Underdassman Baltimore teams . . son of Geoff and Jane Marlatt . . . has four younger siblings, Katie, Emily, Colleen and Bobby . . . enrolled in Notre Damés Mendoza College of Business as a finance major . . . has a 3.371 cumulative GPA.



MARLATT'S CAREER STATISTICS											
Year	GP/GS	G	Α	Pts.	GB	Shots	Sh Pct.	SOG	P/Min	UpG	DnG
2011						Did Not Play					
2012	16/16	19	12	31	11	60	.317	42	0-0:00	5	0
Totals	16/16	19	12	31	11	60	.317	42	0-0:00	5	0

#### MARLATT'S CAREER HIGHS

**Goals:** 3, twice (St. John's '12 & Yale ^ '12)

Assists: 3 (Villanova '12)
Points: 5 (Yale^'12)

GB: 2, twice (Rutgers '12 & Virginia ^ '12)

∧ - NCAA Tournament



#33 RYAN

Junior • Attackman 5-11 • 190

Newport Beach, California Corona del Mar High School *i***7** 

#### **HONORS & AWARDS**

• BIG EAST Academic All-Star (2011, 2012)

Has played in 16 career games, totaling three goals . . . one ground ball . . . has earned one monogram . . . has really developed since coming to Notre Dame . . . a crease player that does a good job at catching and finishing with the ball . . . gives the Irish options on offense . . . has worked hard physically to put himself in a position to contribute.

AS A SOPHOMORE (2012): Played in all 16 games as a reserve attackman ... scored three goals ... attempted seven shots and picked up one ground ball ... scored a goal in his collegiate debut, a 7-3 season-opening victory over Duke ... his tally against the Blue Devils put the Irish up 3-2 in the second quarter and they never relinquished the lead ... deposited a goal in a 9-1 win over Providence ... scored in a 9-7 win at Georgetown ... his tally against the Hoyas sliced the Irish deficit to three (5-2) in the third quarter ... earned his first monogram.

**AS A FRESHMAN (2011):** Did not see game action during his rookie campaign.

PREP AND PERSONAL: A two-time U.S. Lacrosse All-American . . . ranked as the 36th best attackman in the class of 2010 according to Inside Lacrosse . . . racked up 322 points on 202 goals and 120 assists during his high school career . . . as a senior, tallied 102 points on 80 goals and 22 assists en route to being named the Pacific Coast League Player of the Year and the Orange County Player of the Year . . . also copped first-team alleague (Pacific Coast League) and all-county (Orange County) honors . . . 2010 Orange County Register Player of the Year . . . voted team captain



twice by his teammates ... received the Gratzinger Scholarship Award, which is the team award for leadership ... a U.S. Lacrosse Academic All-American ... two-time Pacific Coast League champion and two-time CIF finalists at Corona del Mar ... as a junior, registered 102 points on 6d goals and 36 assists ... voted as the team's most valuable attackman ... received first-team all-league and all-county accolades as a junior ... played in the 2009 Under Armour Underclassman games for the Midwest team ... competed at 2008 Adrenaline High Rollers and the 2009 California Gold ... played at the 2009 Champ Camp with the SoCal Surf Dawgs ... son of G.W.

MIX'S CAREER HIGHS

Goals: 1, three times (MR: Georgetown '12)
Assists: --

**Points:** 1, three times (MR: Georgetown '12)

GB: 1 (Virginia ^ '12) ^ - NCAA Tournament

MIX'S CAREER STATISTICS GP/GS Pts. SOG Shots Sh Pct. P/Min UpG DnG Year Did Not Play 2011 2012 16/0 0-0:00 Totals .429 0-0:00

and Mary Mix ... father played and coached lacrosse at Penn ... mother competed in volley-ball at UC Santa Barbara ... has two younger brothers, Casey and Kyle ... enrolled in Notre Dame's Mendoza College of Business as an information technology major ... carries a 3.149 cumulative GPA.

MIX GAME-BY-GAME											
Opp. (* games started)	G/A	Pts.	Shots	GB							
2012											
Duke	1/0	1	1	0							
Penn State	0/0	0	1	0							
at Drexel	0/0	0	0	0							
at Hofstra	0/0	0	1	0							
Denver	0/0	0	0	0							
at Ohio State	0/0	0	0	0							
Rutgers	0/0	0	0	0							
vs. St. John's	0/0	0	0	0							
Providence	1/0	1	1	0							
at Georgetown	1/0	1	3	0							
at Villanova	0/0	0	0	0							
Syracuse	0/0	0	0	0							
vs. St. John's%	0/0	0	0	0							
Yale^	0/0	0	0	0							
vs. Virginia^	0/0	0	0	1							
vs. Loyola^	0/0	0	0	0							
^ - NCAA Tournament											
% - BIG EAST Tournamer	nt										



#### **HONORS & AWARDS**

BIG EAST Academic All-Star (2011, 2012)

A major factor for the Fighting Irish at the faceoff position during his first two seasons, going 182-for-348 (.523) ... has played in 28 career games ... four points on three goals and one assist ... 84 ground balls ... two monograms ... has battled injuries during his Notre Dame career ... has developed into a good all-around midfielder ... good at making adjustments in his game ... has a high lacrosse IQ.

AS A SOPHOMORE (2012): Played in 14 games and split the team's faceoff duties ... was 94-for-189 (.497) in faceoff attempts . . . scooped up a team-best - and career-high - 43 ground balls ... posted four points on three goals and one assist ... attempted seven shots ... was 6-for-11 in faceoffs in the 7-3 season-opening win over Duke ... scored his first career goal in an 8-7 win at Ohio State ... the tally against the Buckeyes put the Irish up 8-6 with 2:15 left to play ... netted a goal and picked up four ground balls in a 12-9 win over Rutgers ... made it three straight games with a goal as he deposited a tally in a 13-6 win over St. John's at the Big City Classic . . . went 9-for-16 in faceoffs against the Red Storm in addition to scooping up four ground balls ... matched a career-high total of eight ground balls and won a career-high 14 faceoffs (on 18 attempts) in an 8-7 setback to St. John's in the semifinals of the BIG EAST Championship . . . won faceoff attempts and assisted on a goal in a 7-5 loss to Loyola in the semifinals of the NCAA Championship . . . also had four ground balls versus Loyola ... earned his second monogram.

AS A FRESHMAN (2011): Had a very productive freshman season at the faceoff position ... ranked 18th nationally with a .553 faceoff winning percentage (88-for-159) ... picked up a teamhigh 41 ground balls ... went 7-for-11 in faceoffs in his collegiate debut, a 12-7 season-opening win over Duke ... also had five ground balls against the Blue Devils ... went 10-for-17 in the faceoff circle and scooped up seven ground balls in an 11-7 triumph of Drexel ... registered a seasonbest winning percentage by going 13-for-16 (.813) in an 8-7 victory over Ohio State ... matched a season-high total with 13 faceoff victories (in 21 attempts) in a 14-3 win at Providence ... went 12-for-19 and picked up a season-high eight ground balls in an 11-8 setback at Syracuse ... was 7-for-9 against Duke in a 7-5 loss in the guarterfinals of the NCAA Championship ... earned a monogram.

PREP AND PERSONAL: An Under Armour All-American ... two-time All-American ... ranked 33rd in the class of 2010 by Inside Lacrosse ... ranked as the 10th best midfielder in the class of 2010 according to Inside Lacrosse . . . tallied 35 goals and 10 assists in addition to winning 73 percent of his faceoff attempts during his senior season . . . two-time all-Philadelphia selection . . . two-time All-Delco ... two-time all-conference (Inter Ac) ... team won Inter Ac (Inter-Academic League) championships in 2009 and 2010 ... squad also captured Inter Ac Tournament in 2009 and 2010 ... two-time All-Eastern Pennsylvania Scholastic Lacrosse Association . . . son of Michael and Ellen O'Connor ... mother attended Notre Dame and was a member of the tennis team ... brother, Rory, played lacrosse at the University of

O'CONNOR GAME-BY-GAME												
Opp. (* games started)	G/A	Pts.	GB	FO								
2011												
vs. Duke	0/0	0	5	7-11								
at Penn State	0/0	0	2	4-8								
Drexel	0/0	0	7	10-17								
at Denver	0/0	0	2	2-9								
Ohio State	0/0	0	3	13-16								
at Rutgers	0/0	0	0	3-9								
Villanova	0/0	0	2	4-10								
Georgetown	0/0	0	4	6-11								
St. John's	0/0	0	0	4-8								
at Providence	0/0	0	4	13-21								
at Syracuse	0/0	0	8	12-19								
at North Carolina	0/0	0	2	2-8								
Penn^	0/0	0	0	1-3								
vs. Duke^	0/0	0	2	7-9								
2012												
Duke	0/0	0	3	6-11								
at Drexel	0/0	0	3	6-14								
at Hofstra	0/0	0	3	7-15								
Denver	0/0	0	0	1-9								
at Ohio State	1/0	1	3	4-13								
Rutgers	1/0	1	4	9-18								
vs. St. John's	1/0	1	4	9-16								
at Georgetown	0/0	0	2	6-15								
at Villanova	0/0	0	3	3-7								
Syracuse	0/0	0	3	8-17								
vs. St. John's%	0/0	0	8	14-18								
Yale^	0/0	0	2	4-11								
vs. Virginia^	0/0	0	1	5-12								
vs. Loyola^	0/1	1	4	12-13								
^ - NCAA Tournament												

^ - NCAA Tournament % - BIG EAST Tournament

Vermont ... enrolled in Notre Dame's Mendoza College of Business as a finance major ... has a 3.296 cumulative GPA.



	O'CONNOR'S CAREER STATISTICS												
Year	GP/GS	G	A	Pts.	GB	Shots	Sh Pct.	SOG	P/Min	UpG	DnG	F0	FO Pct.
2011	14/0	0	0	0	41	5	.000	2	2-1:30	0	0	88-159	.553
2012	14/0	3	1	4	43	7	.429	5	2-2:00	0	0	94-189	.497
Totals	28/0	3	1	4	84	12	.250	7	4-3:30	0	0	182-348	.523


#### O'CONNOR'S CAREER HIGHS

Goals: 1, three times (MR: St. John's '12)

Assists: 1 (Loyola ^ '12)

**Points:** 1, four times (MR: Loyola^'12) **GB:** 8, twice (Syracuse'11 & St. John's\*'12)

^ - NCAA Tournament; \* - BIG EAST Tournament



#### **HONORS & AWARDS**

BIG EAST Academic All-Star (2011, 2012)

Will start in the close defense for the second straight season . . . has played in 16 career games . . . 39 ground balls . . . has earned one mono-

gram . . . key part of Notre Dame's stingy defense . . . a smart and steady player . . . brings a very mature and physical presence to the field . . . one of the top students on the Fighting Irish squad.

AS A SOPHMORE (2012): Produced a solid season for the Fighting Irish ... started all 16 games in the close defense and helped the Irish rank first nationally in scoring defense (6.31 gpg) and man-down defense (.892) ... picked up 39 ground balls ... scooped up a season-high fixed ground balls in an 8-7 win at Ohio State ... picked up four ground balls in wins over Rutgers (12-9), St. John's (13-6), Syracuse (8-6) and Yale (13-7) ... received his first monogram.

**AS A FRESHMAN (2011):** Did not see game action during his rookie campaign.

PREP AND PERSONAL: Four-year starter in lacrosse at St. Joe's Prep ... received All-America honors from the United States Intercollegiate Lacrosse Association (USILA) as a senior ... ranked 63rd overall in the class of 2010 by Inside Lacrosse ... ranked as the 18th best defenseman in the

class of 2010 according to Inside Lacrosse ... three-time all-state selection (sophomore, junior and senior) . . . earned All-Catholic League honors his final three seasons after being an honorable mention pick as a freshman . . . copped team MVP award twice ... served as a team captain during his junior and senior seasons ... two-year starter in football at fullback and linebacker ... as a senior, he earned first-team All-Catholic (multipurpose) and was a second-team choice at linebacker ... an honorable mention All-Catholic selection in football during his junior season ... named the scholar-athlete of the league . . . son of Tom and Maria O'Hara . . . father played basketball at Rider University ... enrolled in the Mendoza College of Business as a finance major . . . boasts a 3.581 cumulative GPA.

#### O'HARA'S CAREER HIGHS

Goals: --Assists: --Points: --

**GB:** 5 (Ohio State '12)

	O'HARA'S CAREER STATISTICS													
Year	GP/GS	G	A	Pts.	GB	Shots	Sh Pct.	SOG	P/Min	UpG	DnG			
2011						Did Not Play								
2012	16/16	0	0	0	39	0	.000	0	1-1:00	0	0			
Totals	16/16	0	0	0	39	0	.000	0	1-1:00	0	0			



# #6 CHRIS PREVOZNIK

Junior • Defenseman
5-11 • 185

Mountain Lakes, New Jersey

Mountain Lakes High School



A candidate to start in the close defense this season . . . has appeared in one career game . . . a scrappy and tough player who can get the ball off the ground . . . flies around the field and looks to make plays . . . brings a lot of passion to the game.

**AS A SOPHOMORE (2012):** Appeared in one game ... made his collegiate debut in a 9-1 win over Providence.

**AS A FRESHMAN (2011):** Did not see game action during his rookie campaign.

PREP AND PERSONAL: Played lacrosse and football at Mountain Lakes High School . . . copped first-team All-Morris County and second-team all-state accolades during his senior season of lacrosse . . . received the Hugh Chambers award in lacrosse . . . earned second-team All-Morris County honors

as a junior . . . lacrosse team won the New Jersey tournament of champions in 2007 and 2008 . . . two-time state champion (Group 1) in football (2008 and 2009) . . . earned all-conference, allarea and all-county recognition in football during his senior campaign . . . named the team's best offensive and defensive lineman as a senior . . . son of Michael and Joyce Prevoznik . . his father, aunt, uncle, grandfather and great grandfather all attended Notre Dame . . . enrolled in the Mendoza College of Business as a finance major.

	PREVOZNIK'S CAREER STATISTICS												
Year	GP/GS	G	Α	Pts.	GB	Shots	Sh Pct.	SOG	P/Min	UpG	DnG		
2011						Did Not Play							
2012	1/0	0	0	0	0	0	.000	0	0-0:00	0	0		
Totals	1/0	0	0	0	0	0	.000	0	0-0:00	0	0		

# Student-Athletes



#### **HONORS & AWARDS**

• BIG EAST Academic All-Star (2012)

Has seen action in one career game ... one ground ball ... figures to play a role in the Fighting Irish attack this season ... continues to raise the overall level of his game ... has a well-rounded skill set.

AS A SOPHOMORE (2012): Played in one game ... made his Fighting Irish debut in a 9-1 victory over Providence ... picked up one ground ball against the Friars.

**AS A FRESHMAN (2011):** Did not see game action during his rookie campaign.

PREP AND PERSONAL: Earned three varsity letters in lacrosse at Summit High School ... set school scoring record with 231 points ... earned All-America honors as a senior ... ranked as the 33rd best attackman in the class of 2010 according to Inside Lacrosse ... received all-state accolades twice ... three-time all-conference, all-division and all-county in lacrosse ... represented New Jersey at 2008 and 2009 Under Armour under-classman tournament ... led high school team in

scoring as a sophomore and senior . . . during his junior season, he helped Summit to a 22-1 record and the state title along with a top-10 national ranking . . . captained his high school team as a senior and helped them to a second straight state title with a 23-0 record and a top-five national ranking . . . Summit set the New Jersey record with 45 consecutive wins . . . also lettered in soccer and track . . . graduated Magna Cum Laudo son of John and Michele Scioscia . . . sister, Gina, is a 2010 Notre Dame graduate and was a lacrosse All-American for the Irish . . . sister, Amy, attended Loyola University in Baltimore . . . enrolled in the Mendoza College of Business as a finance major . . . has a 3.209 cumulative GPA.

	SCIOSCIA'S CAREER STATISTICS												
Year	GP/GS	G	A	Pts.	GB	Shots	Sh Pct.	SOG	P/Min	UpG	DnG		
2011						Did Not Play							
2012	1/0	0	0	0	1	0	.000	0	0-0:00	0	0		
Totals	1/0	0	0	0	1	0	.000	0	0-0:00	0	0		



HONORS & AWARDS	
BIG EAST Academic All-Star (2012)	

A physically gifted player who is a candidate to start in the close defense this season ... is big, strong and fast ... has played in one career game.


**AS A SOPHOMORE (2012):** Saw action in one contest ... made his collegiate debut in a 9-1 besting of Providence.

**AS A FRESHMAN (2011):** Did not see game action during his rookie campaign.

**PREP AND PERSONAL:** Played long-stick midfielder and defense for Saint Andrews High

School ... an all-state defenseman ... tallied five goals and six assists during his senior season ... two-time state champion ... helped Saint Andrews gain a nationally ranking of 12th ... earned South Florida athlete of the week honors ... competed with Team Florida for two summers ... received two varsity letters in football ... son of Michael and Carole Shepardson ... father was a swimmer at Notre Dame ... enrolled in the College of Arts and Letters as a psychology major ... has a 3.036 cumulative GPA.

	SHEPARDSON'S CAREER STATISTICS												
Year	GP/GS	G	A	Pts.	GB	Shots	Sh Pct.	SOG	P/Min	UpG	DnG		
2011						Did Not Play							
2012	1/0	0	0	0	0	0	.000	0	0-0:00	0	0		
Totals	1/0	0	0	0	0	0	.000	0	0-0:00	0	0		



#### **HONORS & AWARDS**

• BIG EAST Academic All-Star (2012)

Has played in one game during his Irish career ... joined the team as a walk-on during his sophomore year ... gives the Irish depth at the longstick midfielder position ... good at picking up

ground balls  $\dots$  a good athlete with speed  $\dots$  has a great attitude and work ethic that is great for the team

AS A SOPHOMORE (2012): Played in one game during his first season with the Fighting Irish . . . made his Notre Dame debut in a 9-1 win over Providence.

**AS A FRESHMAN (2011):** Was not a member of the Notre Dame squad.

**PREP AND PERSONAL:** Played attack and midfield at St. Peter's Prep... tallied 224 points on 78 goals and 146 assists during his high school career... picked up 184 ground balls ... had five three-goal games and two four-goal games dur-

ing his career ... registered 30 goals, 32 assists and 74 ground balls during his senior season as he helped the Marauders to a 14-5 record, including a perfect 8-0 mark in conference play ... notched 21 goals, 53 assists and 37 ground balls during his junior campaign ... posted 63 points on 18 goals and 45 assists in addition to picking up 44 ground balls as a sophomore ... St. Peter's posted a 13-5 record during his sophomore season ... had nine goals, 16 assists and 29 ground balls in helping St. Peter's to a 12-5 record as a freshman ... one of six New Jersey natives on the Fighting Irish roster ... enrolled in the Mendoza College of Business as a finance major ... boasts a 3.240 cumulative GPA.

SMITH'S CAREER STATISTICS											
Year	GP/GS	G	Α	Pts.	GB	Shots	Sh Pct.	SOG	P/Min	UpG	DnG
2011						Did Not Play					
2012	1/0	0	0	0	0	0	.000	0	0-0:00	0	0
Totals	1/0	0	0	0	0	0	.000	0	0-0:00	0	0



Played in one game during his rookie season ... has a great sense for the game ... gives the team depth at the attack ... possesses good skills ... has made great progress since coming to Notre Dame.

AS A FRESHMAN (2012): Played in one game ... made his Fighting Irish debut in a 9-1 win over Providence.

PREP AND PERSONAL: A three-time letterwinner at St. Mary's High School ... tallied 135 points on 62 goals and 73 assists during his high school career ... earned all-state honors during his junior and senior campaigns ... copped allcity accolades his sophomore, junior and senior easons ... an all-county performer ... team captain as a senior ... ranked No. 50 on the Inside Lacrosse Top 50 Young Gun list for his class heading into his senior campaign ... team was nationally ranked according Inside Lacrosse in 2010 and 2011 ... member of the Maryland Free State Team and the Warrior Top 40 game ... Blue Chip Camp participant ... 2011 Vail Shootout All-Star Team ... lettered in soccer during his sophomore year at St. Mary's ... attended same high school as former Notre Dame lacrosse All-American Grant Krebs ... member of the National Honor Society, Spaneistal Club ... son of Brian and Roxanne Connolly ... grandfather, Patrick Connolly, played lacrosse at Loyola College ... has an older sister, Lindsay ... enrolled in the Mendoza College of Business.

CONNOLLY'S CAREER STATISTICS												
Year	GP/GS	G	A	Pts.	GB	Shots	Sh Pct.	SOG	P/Min	UpG	DnG	
2012	1/0	0	0	0	0	0	.000	0	0-0:00	0	0	
Totals	1/0	0	0	0	0	0	.000	0	0-0:00	0	0	

# Student-Athletes



Coming off a freshman season in which he played in all 16 games and recorded five goals and one assist . . . four ground balls . . . can faceoff . . . earned a monogram as a freshman . . . likely to play on the team's first midfield line this season . . . a versatile player that makes smart decisions with the ball . . . a good defensive player.

AS A FRESHMAN (2012): Had a solid first season with the Irish ... played in all 16 games and tallied five goals and one assist ... attempted 22 shots and picked up four ground balls ... played on Notre Dame's third midfield line ... notched his first career goal and assist in a 12-9 win over Rutgers ... put Notre Dame up 7-5 when he tallied a goal with just six seconds left in the third quarter of a 13-6 triumph of St. John's at the Big City Classic ... deposited the team's sixth goal in a 10-7 triumph at Villanova ... tallied the game's final goal in an 8-6 victory over Syracuse that clinched the BIG EAST regular-season title for the Irish ... scored Notre Dame's 10th goal in a

13-7 besting of Yale in the first round of the NCAA Championship . . . earned a monogram.

PREP AND PERSONAL: A four-year letterwinner in lacrosse at St. Joseph's High School . . . earned Under Armour All-America honors during his junior campaign in addition to being named the Indiana Player of the Year ... three-time allstate and all-conference selection ... copped team MVP honors on three occasions . . . two-time team captain . . . St. Joseph's was the state runnerup in 2010 ... squad won the conference and regional championship during his freshman and iunior seasons ... earned four varsity letters in tennis at St. Joseph's ... an all-state performer in tennis during his senior season as he advanced to the state quarterfinals ... copped all-conference honors four times and was team MVP twice in tennis ... three-time tennis team captain ... cousins Lena and Maggie Zentgraf played for the Notre Dame women's lacrosse team ... cousin Patrick Corrigan plays basketball at Hampden-Sydney College ... son of Kevin and Lis Corrigan ... father is the Notre Dame men's lacrosse head coach ... grandfather, Gene, was the athletic director at Notre Dame from 1981-87 and played collegiate lacrosse at Duke ... has two younger sisters, Sidney and Natale ... enrolled in the College of Arts and Letters as a psychology major ... has a 3.093 cumulative GPA.

CORRIGAN GA	ME-E	BY-GA	ME	
Opp. (* games started) 2012	G/A	Pts.	Shots	GB
Duke	0/0	0	2	0
Penn State	0/0	0	1	0
at Drexel	0/0	0	0	0
at Hofstra	0/0	0	1	1
Denver	0/0	0	1	1
at Ohio State	0/0	0	1	0
Rutgers	1/1	2	3	1
vs. St. John's	1/0	1	2	0
Providence	0/0	0	1	0
at Georgetown	0/0	0	1	0
at Villanova	1/0	1	3	0
Syracuse	1/0	1	1	0
vs. St. John's%	0/0	0	2	0
Yale^	1/0	1	1	1
vs. Virginia^	0/0	0	1	0
vs. Loyola^	0/0	0	1	0
^ - NCAA Tournament % - BIG EAST Tournament				

#### **CORRIGAN'S CAREER HIGHS**

Goals: 1, five times (MR: Yale^'12) Assists: 1 (Rutgers'12) Points: 2 (Rutgers'12) GB: 1, four times (MR: Yale^'12)

^ - NCAA Tournament

	CORRIGAN'S CAREER STATISTICS												
Year	GP/GS	G	Α	Pts.	GB	Shots	Sh Pct.	SOG	P/Min	UpG	DnG		
2012	16/0	5	1	6	4	22	.227	15	0-0:00	0	0		
Totals	16/0	5	1	6	4	22	.227	15	0-0:00	0	0		



Played in one game during his freshman season ... will compete for playing time during his sophomore season ... a strong and athletic player ... can do a lot of things on the field ... gives valuable depth to the midfield position. AS A FRESHMAN (2012): Appeared in one game ... made his Notre Dame debut in a 9-1 victory over Providence.

PREP AND PERSONAL: Lettered twice in lacrosse at St. Anthony's before playing a post-graduate season at Lawrenceville School ... notched 33 goals and 16 assists during the 2011 season at Lawrenceville ... was a part of back-to-back state championships at St. Anthony's ... earned all-conference honors as a senior at St. Anthony's ... two-time conference champion with St. Anthony's ... St. Anthony's was nationally ranked during his junior and senior seasons ... from the same area as current Irish players Sean

Rogers and Steve Murphy . . . is the second member of the Notre Dame squad to play at Lawrenceville, joining Westy Hopkins . . . member of the National Honor Society . . . lettered in football as a running back during his junior season at St. Anthony's and his year at Lawrenceville . . . son of Robert and Nancy Gilmartin . . . father played collegiate lacrosse at Hofstra and Maryland and was a part of the Terrapins 1975 national championship squad . . . uncle, Thomas Gilmartin, won a lacrosse national title in 1990 with Syracuse . . . has an older sibling, Kelsey . . . enrolled in the Mendoza College of Business.

	GILMARTIN'S CAREER STATISTICS												
Year	GP/GS	G	A	Pts.	GB	Shots	Sh Pct.	SOG	P/Min	UpG	DnG		
2012	1/0	0	0	0	0	0	.000	0	0-0:00	0	0		
Totals	1/0	0	0	0	0	0	.000	0	0-0:00	0	0		



#28
CONOR
DOYLE

Sophomore • Attackman 5-11 • 161 Towson, Maryland

Gilman School

1**7** 

Had a solid freshman season with the Irish as he played in all 16 games, including 15 starts in the Irish attack . . . has registered 20 points on 13 goals and seven assists . . . 13 ground balls . . . earned a monogram during his rookie campaign . . . a very talented player that brings versatility to the Irish attack.

AS A FRESHMAN (2012): Was a major contributor for the Fighting Irish during his rookie campaign . . . played in all 16 games, including 15 starts . . . registered 13 goals and seven assists . . . attempted 43 shots and picked up 13 ground balls ... notched his first career goal and assist in a 6-5 win at Drexel ... assisted on the goal that put the Irish up 5-4 with 12 seconds left in an eventual 6-5 overtime victory at Hofstra ... tallied Notre Dame's fourth goal in a 10-9 triple-overtime win over Denver . . . recorded a goal and an assist in an 8-7 victory at Ohio State . . . tallied a season-high three points on two goals and one assist in a 13-6 besting of St. John's at the Big City Classic ... deposited two goals in a 9-1 win over Providence ... dished out a season-best two assists in a 9-7 victory at Georgetown ... the first assist was on the goal that put the Irish up for good in the fourth quarter ... tallied the team's first goal in a 10-7 win at Villanova . . . that goal sliced into Villanova's 4-0 lead and started an 8-0 run for the Irish ... assisted on a goal in an 8-6 win over Syracuse . . . tallied two goals in an 8-7 setback to St. John's in the semifinals of the BIG EAST Championship ... scored twice in a 13-7 triumph of Yale in the first round of the NCAA Championship ... his goal put Notre Dame up 2-0 in a 12-10 victory over Virginia in the NCAA quarterfinals ... picked up a seasonhigh three ground balls in the Virginia contest ... earned a monogram.

PRFP AND PERSONAL: Lettered three seasons in lacrosse at the Gilman School . . . an Under Armour and U.S. Lacrosse All-American as a senior ... tallied 32 goals and 33 assists during his senior campaign . . . first team all-state during his senior season after copping second-team honors as a junior ... two-time all-conference selection and two-time conference champion ... all-city performer as a junior and senior . . . ranked No. 11 on the Inside Lacrosse Top 50 Young Gun list for his class heading into his senior campaign ... team was nationally ranked during his sophomore and senior seasons ... 2011 Varsity Sports Network Lacrosse Player of the Year . . . 2011 Baltimore Sun Lacrosse Player of the Year ... 2011 Towson Times Co-Player of the Year . . . 2010 Warrior Top 40 MVP ... 2011 C. Markland Kelly Award finalist ... 2011 C. Markland Kelly Independent North Division winner ... team captain during his senior season ... earned two varsity letters in football as a safety and guarterback at the Gilman School ... captained the football squad as a senior ... lettered in basketball as a freshman . . . son of Kevin and Grace Doyle ... father competed in cross country/track at the College of William & Mary . . . mother played soccer at William & Mary ... has

Opp. (* games started) 2012	G/A	Pts.	Shots	Gl
Duke	0/0	0	1	0
Penn State*	0/0	0	4	2
at Drexel*	1/1	2	2	0
at Hofstra*	0/1	1	1	1
Denver*	1/0	1	3	2
at Ohio State*	1/1	2	3	(
Rutgers*	0/0	0	2	1
vs. Št. John's*	2/1	3	2	(
Providence*	2/0	2	5	(
at Georgetown*	0/2	2	5	1
at Villanova*	1/0	1	4	1
Syracuse*	0/1	1	1	1
vs. St. John's*%	2/0	2	4	(
Yale*^	2/0	2	2	•
vs. Virginia*^	1/0	1	2	3
vs. Loyola*^	0/0	0	2	(

four siblings ... brother, Kevin, played lacrosse at Navy, while his other older brother, Jack, plays lacrosse at Harvard ... hails from the same high school as his Irish teammate Tyler Kimball ... enrolled in the Mendoza College of Business.



	DOYLE'S CAREER STATISTICS												
Year	GP/GS	G	A	Pts.	GB	Shots	Sh Pct.	SOG	P/Min	UpG	DnG		
2012	16/15	13	7	20	13	43	.302	29	2-2:00	1	0		
Totals	16/15	13	7	20	13	43	.302	29	2-2:00	1	0		

#### **DOYLE'S CAREER HIGHS**

Goals: 2, four times (MR: Yale^'12) Assists: 2 (Georgetown'12) Points: 3 (St. John's'12) GB: 3 (Virginia^'12) ^ - NCAA Tournament

# Student-Athletes



#### **HONORS & AWARDS**

BIG EAST Academic All-Star (2012)

A terrific talent at the goalie position . . . continues to improve and has a bright future at Notre Dame . . . coaching staff has a lot of confidence in him . . . did not play during his freshman season

... provides valuable depth and is an asset at practice ... competes every day ... has outstanding ability and a good temperament for the goalie position.

AS A FRESHMAN (2012): Did not see game action.

PREP AND PERSONAL: A three-year letter-winner at The Haverford School ... an Under Armour All-American ... was an Under Armour Underclassman All-American ... ranked as the nation's top goalie in his class by Inside Lacrosse ... was the No. 43 ranked player overall on the Young Gun list ... posted a 4.77 goals-against average and made 166 saves as a senior ... led his team to a 23-0 record and a No. 1 national ranking in 2011 ... named the Delco Times Player of the Year ... All-EPSLA selection ... two-time first

team All-Inter-Ac and earned MVP honors in 2011 ... two-time All-Delco performer ... helped squad win back-to-back All-Inter-Ac titles ... competed at the Nike Blue Chip Camp ... 2010 EPSLA Showcase ... 2010 All-Inter-Ac first team ... 2010 All-Delco second team ... 2010 All-Main Line second team ... lettered as a junior and senior in basketball as a guard at The Haverford School ... received the Coach's Award during his junior campaign in basketball ... captained the basketball team during his senior season ... earned a letter during his freshman season in cross country ... member of the National Spanish Honor Society . . . son of Robert and Mary Kelly . . . has an older and younger sibling ... enrolled in the Mendoza College of Business ... has a 3.116 cumulative GPA.

		KELLY'S CAREER STATISTICS										
Year	GP/GS	W-L	Time	GA	GAA	Saves	Pct.	GB				
2012				Did Not Pla	V							



# HONORS & AWARDS • BIG EAST Academic All-Star (2012)

Appeared in one game during his freshman campaign ... coaching staff feels he has a lot of potential ... will continue to develop physically


and gain confidence in his attacking abilities ... has the chance to become a good two-way midfielder ... has struggled with injuries during his time at Notre Dame.

AS A FRESHMAN (2012): Played in one game ... made his Notre Dame debut in a 9-1 triumph of Providence ... had one shot against the Friars.

PREP AND PERSONAL: Played two seasons at Albemarle High School before transferring to St. Anne's-Belfield, where he played three years ... played attack as a freshman and sophomore before moving to midfield ... adidas All-American ... earned all-state honors as a sophomore ...

copped all-conference accolades and was an allcity selection twice ... team captain as a junior and senior ... St. Anne's-Belfield squad captured state title during his sophomore season at the school ... three-time conference champion ... registered 74 goals and 36 assists during his two seasons at Albemarle ... from the same area as current Fighting Irish player Max Pfeifer ... son of Marc and Karla McCollough ... has two younger brothers, Ryan and Michael ... member of the Spanish Honor Society ... born September 21, 1991 ... enrolled in the Mendoza College of Business ... has a 3.128 cumulative GPA.

	McCOLLOUGH'S CAREER STATISTICS											
Year	GP/GS	G	Α	Pts.	GB	Shots	Sh Pct.	SOG	P/Min	UpG	DnG	
2012	1/0	0	0	0	0	1	.000	0	0-0:00	0	0	
Totals	1/0	0	0	0	0	1	.000	0	0-0:00	0	0	



#### **HONORS & AWARDS**

BIG EAST Academic All-Star (2012)

Was a key contributor for the Irish during his freshman season as he played in all 16 games as a short-stick defensive midfielder ... earned a monogram as a freshman ... likely to see more time this season as a two-way midfielder ... a


very good athlete ... his speed and athleticism gives the Irish a valuable presence in the midfield.

AS A FRESHMAN (2012): Had a solid rookie campaign with the Irish ... played in all 16 games as a short-stick defensive midfielder ... helped Notre Dame boast the nation's top defensive unit as the Irish allowed just 6.31 goals per game ... scored one goal and picked up 18 ground balls ... attempted seven shots ... picked up a season-high three ground balls in a 9-1 win over Providence ... netted his first career goal in a 13-7 win over Yale in the first round of the NCAA Championship ... that tally gave the Irish a 4-0 lead over the Bulldogs in the opening quarter ... earned a monogram.

**PREP AND PERSONAL:** Lettered in lacrosse all four years at Bronxville High School ... earned all-city and all-conference honors as a sophomore

and junior ... team MVP as a sophomore ... captained the Bronxville squad during his senior campaign ... team won conference championship in 2010 and 2011 ... lettered in football during his junior and senior years ... played quarterback, safety and wide receiver ... was an all-conference performer during both of those football campaigns ... helped his football squad to and undefeated season and the state title as a senior ... two-time conference and regional champion in football ... football team captain as a senior . . . earned a varsity letter and all-conference recognition in basketball as a sophomore and senior ... son of John and Liza Near ... has an older sister, Raleigh, and a younger sister, Colby ... enrolled in the Mendoza College of Business ... has a 3.015 cumulative GPA.

				١	IEAR'S C	AREER STA	TISTICS				
Year	GP/GS	G	Α	Pts.	GB	Shots	Sh Pct.	SOG	P/Min	UpG	DnG
2012	16/0	1	0	1	18	7	.143	2	2-1:00	0	0
Totals	16/0	1	0	1	18	7	.143	2	2-1:00	0	0



A major factor in Notre Dame's faceoff unit . . . played in 14 games as a freshman and went 53-for-102 (.520) in faceoff attempts . . . 26 ground balls . . . earned a monogram as a freshman . . . can play on the wing or as a defensive midfielder . . . a good athlete . . . a strong, fast and physical player . . . has the skills to develop into a two-way midfielder.

AS A FRESHMAN (2012): Split the team's faceoff duties ... played in 14 games and was 53-for-102 (.520) in faceoff attempts ... picked up 26 ground balls ... attempted five shots ...

won a season-high 10 faceoffs (on 16 attempts) in a 10-9 triple-overtime victory over Denver . . . also picked up a season-high seven ground balls against the Pioneers . . . was a combined 8-for13 in faceoffs in wins over Ohio State and Rutgers . . . was 9-for-14 in the faceoff circle in a 10-7 triumph at Villanova . . . won eight of 14 faceoff attempts in a 12-10 besting of Virginia in the quarterfinals of the NCAA Championship . . . earned a monogram.

PREP AND PERSONAL: Three-time all-conference performer in lacrosse at Wheat Ridge High School ... received all-state accolades as a junior and senior ... team captain as a junior ... squad won the conference title during his senior campaign ... a starter in the 2010 and 2011 all-state lacrosse game ... missed most of his senior campaign with an injury ... as a junior, led his team in points (49) and ground balls (114) ... also a football standout at Wheat Ridge ... copped all-state, all-city and all-conference honors during his senior season of football ... team MVP and team captain during his senior campaign of football ... football won the state title and received a national ranking during his sophomore season ... the team cap-

OSSELLO	OSSELLO GAME-BY-GAME											
Opp. (* games started)	G/A	Pts.	GB	F0								
2012												
Duke	0/0	0	0	0-2								
Penn State	0/0	0	3	5-10								
at Drexel	0/0	0	0	0-1								
at Hofstra	0/0	0	0	0-0								
Denver	0/0	0	7	10-16								
at Ohio State	0/0	0	1	3-6								
Rutgers	0/0	0	1	5-7								
vs. St. John's	0/0	0	0	1-6								
Providence	0/0	0	1	4-9								
at Georgetown	0/0	0	0	2-4								
at Villanova	0/0	0	5	9-14								
Yale^	0/0	0	0	5-12								
vs. Virginia^	0/0	0	7	8-14								
vs. Loyola^	0/0	0	1	1-1								
^ - NCAA Tournament												

tured the state title at Invesco Field at Mile High ... was invited to play in the all-state football game ... 2010 conference MVP in football ... first team All-Colorado defensive back ... son of Steve and Lynnea Ossello ... has two siblings ... his aunt, Stella Ossello, attended Notre Dame ... enrolled in the Mendoza College of Business.

					055	SELLO'S	CAREER	STATI	STICS				
Year	ear GP/GS G A Pts. GB Shots Sh Pct. SOG P/Min UpG DnG FO FO Pct.												FO Pct.
2012	14/0	0	0	0	26	5	.000	1	1-0:30	0	0	53-102	.520
Totals	14/0	0	0	0	26	5	.000	1	1-0:30	0	0	53-102	.520

# Student-Athletes



#### **HONORS & AWARDS**


• BIG EAST Academic All-Star (2012)

Appeared in one game as a freshman . . . gives the Irish key depth in the attacking unit and could also play in the midfield . . . an elusive player . . . continues to develop his game . . . brings a great attitude to the team and is a hard worker.

AS A FRESHMAN (2012): Played in one contest ... made his Fighting Irish debut in a 9-1 win over Providence ... attempted two shots and picked up one ground ball against the Friars.

PREP AND PERSONAL: A four-year letterwinner in lacrosse at Coronado High School ... 2010 All-American ... a two-time all-city and all-conference selection ... captained the Coronado squad during his junior season ... Coronado squad captured the 2009 state title ... team achieved a national ranking in 2009 ... conference champion in lacrosse ... Adrenaline Showcase (2009, 2010) ... Adrenaline High Rollers (2008-10) ... Adrenaline Thallenge (2008-10) ... Sonoma Shootout participant ... a four-year starter on the Coronado soccer team ... was the only male at Coronado High School to play varsity in two sports during his freshman season ... three-time Coronado High School Athlete of the Year ... National Honor Society ... class secretary ... son of Dan and Sue Runyon ... has two older sisters, Samantha and Rebecka ... enrolled in the Mendoza College of Business.

	RUNYON'S CAREER STATISTICS											
Year	GP/GS	G	A	Pts.	GB	Shots	Sh Pct.	SOG	P/Min	UpG	DnG	
2012	1/0	0	0	0	1	2	.000	0	0-0:00	0	0	
Totals	1/0	0	0	0	1	2	.000	0	0-0:00	0	0	



#### **HONORS & AWARDS**

• BIG EAST Academic All-Star (2012)

Coaching staff feels he will see time at both long-stick midfielder and close defense this season ... brings a lot of energy and excitement to the game ... good at picking up ground balls ... fits

in well with the defensive unit ... saw action in three games during his freshman season at the long-stick midfielder position ... has a great motor and has picked things up quickly ... has a very bright future at Notre Dame ... one of four players on the Notre Dame roster from Georgetown Pren

AS A FRESHMAN (2012): Played in three games as a long-stick midfielder ... made his Fighting Irish debut in a 13-6 win over St. John's in the Big City Classic ... also saw playing time in wins over Providence (9-1) and Georgetown (9-7).

**PREP AND PERSONAL:** A four-year letterwinner at Georgetown Prep . . . team captain as a senior . . . earned second team all-state honors as a senior . . . all-conference and all-county performer during his senior campaign ... squad earned a national ranking during his final three seasons ... three-time conference champion (2009-11) ... two-time regional champion (2009 & 2010) ... member of the Maryland Freestate Team ... hails from the same high school as current Fighting Irish players Jake Brems, John Kemp, Pat Cotter and Matthew Collins . . . son of Ned and Megan Williams ... oldest of five children ... cousin, Jake Haley, plays lacrosse at Georgetown . . . cousin, Quinn Haley, plays lacrosse at Maryland ... cousin, Robert Posniewski, plays lacrosse at Princeton ... cousin, Anthony Fulham, plays lacrosse at Dartmouth . . . enrolled in the Mendoza College of Business ... has a 3.239 cumulative GPA.


	WILLIAMS' CAREER STATISTICS												
Year	GP/GS	G	Α	Pts.	GB	Shots	Sh Pct.	SOG	P/Min	UpG	DnG		
2012	3/0	0	0	0	0	0	.000	0	0-0:00	0	0		
Totals	3/0	0	0	0	0	0	.000	0	0-0:00	0	0		



Has the ability to be a good two-way midfielder ... can also help in the faceoff game ... makes really good decisions on the field ... can dodge, get ground balls and play solid defense.

PREP AND PERSONAL: Ranked No. 49 on the Inside Lacrosse "Power 100 Freshmen" rankings ... rated as the 17th best midfielder in the class of 2012 by Inside Lacrosse ... a five-time letter winner at Shoreham-Wading River High School ... played on the varsity squad since the eighth grade ... three-time team captain ... the first sophomore to ever be named captain at Shoreham-Wading River ... as a senior, he helped Shoreham-Wading River win the Suffolk County Class "C", the Long Island Class "C" and the New York State Class "C" Championships en route to earning All-America honors from US Lacrosse and was named Suffolk County Class "C" MVP ... in addition, he was selected all-county, all-division

and was named to MSG Varsity first team allmetro (N.Y., N.J., Conn.) ... earned a spot on Newsday's First Team All-Long Island in 2012 ... helped Shoreham-Wading River to the Suffolk County Class "B" title during his junior campaign ... selected to tryout for the 2012 U.S. U-19 squad ... missed a good portion of his junior season due to injury ... received all-county and all-division accolades as a sophomore and was chosen to play on the Empire Top 50 Showcase . . . selected to the all-star teams at the three events he attended that summer: Hot Beds, Mayerik Showtime and King of the Hill . . . was one of only five sophomores to be named to MSG Varsity Super 75 (top players on Long Island) ... son of James and Patricia Brosco ... older sister, Kaitlyn, plays for the Notre Dame women's lacrosse team ... enrolled in Notre Dame's First Year of Studies program.



A big, athletic defenseman who will look to develop physically during his freshman year ... provides solid depth to the Fighting Irish defensive unit ... has a bright future at Notre Dame.

PREP AND PERSONAL: Rated as the 39th best defenseman in the class of 2012 by Inside Lacrosse ... earned All-America honors during his senior season ... a four-year letter winner at The Bishop's School ... two-time conference player of the year in addition to being named to the all-San

Diego team twice ... captained his squad during his junior and senior seasons ... team defensive MVP ... played under former Notre Dame lacrosse player Steve Sepeta ... Adrenaline Showcase and High Rollers participant ... an honor roll student ... son of Chris and Ann Glazener ... has a younger brother, Davis ... enrolled in Notre Dame's First Year of Studies program ... posted a 3.510 GPA during his first semester at Notre Dame.



Brings good skill and athleticism to the Notre Dame midfield unit ... a good two-way midfielder ... has battled injuries during the early portion of the spring season.

PREP AND PERSONAL: A three-year letter winner at Conestoga High School ... helped squad to three Pennsylvania Interscholastic Athletic Association (PIAA) state titles (2010, 2011, 2012) and a three-year record of 72-6 ... Conestoga was ranked in the top 10 nationally during the 2010, 2011 and 2012 seasons ... first team all-conference as a senior along with being All-Eastern Pa Scholastic Lacrosse Association (EPSLA) and second team All-Mainline ... Nike Blue Chip participant and two-time Maverik

Showtime Camp All-Star ... started for the Conestoga football team during his sophomore and junior years and was an all-conference defensive back as a junior ... received the 2012 Ryan Paul Weidler Scholar Athlete Memorial Award at Conestoga High School ... lacrosse team's recipient of the 2012 Herzlich Family Award ... National Achievement Scholar ... member of the National Honor Society ... All-School Scholar ... AP Scholar with Honor ... High School Peer Tutor ... son of Chris and Melissa Goins ... has a younger sister, Grace ... enrolled in Notre Dame's First Year of Studies program ... registered a 3.364 GPA during his first semester at Notre Dame.

# Student-Athletes



Freshman • Attackman / Midfielder 6-2 • 190 San Rafael. California

St. Ignatius College Prep

Deerfield Academy (PG)

Coming off a post-graduate year at Deerfield Academy ... will probably be switched from attack to midfield for his freshman season ... coaching staff feels that is best for his development and is not sure if it will be a permanent move ... will bring maturity, both physically and in every other way, to his freshman campaign following the post-graduate year.

**PREP AND PERSONAL:** Rated as the 19th best post-graduate recruit in the class of 2012 by Inside Lacrosse . . . spent his post-graduate year at Deerfield Academy in Connecticut . . . received

All-America honors during his junior and senior seasons at St. Ignatius ... team captain during his senior season at St. Ignatius along with receiving the John M. Senyard Award (team MVP) ... first team all-WCAL during his final two seasons at St. Ignatius ... Adrenaline All-American in 2011 ... 2008 Adrenaline All-Star Team ... Nike Blue Chip ... 2010 Gait Cup All-Star Team ... Under Armour All-American Midwest Team ... also played football at Deerfield Academy ... son of Bill and Suzy Gray ... enrolled in Notre Dame's First Year of Studies program.



#**50**MATT
KAVANAGH

功

Freshman • Attackman 5-8 • 170

Rockville Centre, New York
Chaminade/Hotchkiss (PG)

Will play a major role in the Notre Dame attack during his rookie season . . . a very talented player that brings a variety of skills to the field . . . good both inside and outside . . . good both with and without the ball . . . can finish really well . . . did a post-graduate year at Hotchkiss.

PREP AND PERSONAL: Ranked as the top post-graduate recruit for the class of 2012 by Inside Lacrosse ... won gold medal with Team USA at the 2012 Federation of International Lacrosse (FIL) Under-19 World Championships in Turku, Finland during the summer of 2012 ... was named tournament MVP and most outstanding attackman at the U-19 world championships in addition to being on the all-tournament team ... lead Team USA with 20 goals, in addition to 11 assists, at the U-19 tournament ... Under Armour

Underclassman All-American ... spent a postgraduate year at Hotchkiss ... team MVP at Chaminade during his senior campaign ... led Chaminade in scoring during his junior and senior seasons . . . attackman of the year in New England West 1 . . . Newsday first team all-Long Island . . . MSG Varsity first team all-Tri State ... Catholic High School Athletic Association (CHSAA) attackman of the year as a senior in addition to earning CHSAA all-league honors as a junior and senior . . . played Junior A hockey for NY Applecore in the Eastern Junior Hockey League (EJHL) ... son of Kevin and Mary Kavanagh ... has four brothers (Kevin, Brendan, Patrick and Christopher) and one sister (Colleen) ... enrolled in Notre Dame's First Year of Studies program.



#43 MATT LANDIS

Freshman • LSM/Defenseman 6-2 • 195 Pelham, New York

Pelham Memorial

17

Will make a push to see playing time during his freshman campaign . . . a physically imposing player . . . brings a lot of energy to the defensive unit . . . can play either down low or up top.

PREP AND PERSONAL: Ranked No. 66 on the Inside Lacrosse "Power 100 Freshmen" rankings ... rated as the 18th best defenseman in the class of 2012 by Inside Lacrosse ... played four seasons of varsity lacrosse at Pelham Memorial High School ... earned All-America and first-team all-state honors during his senior season ... four-time Westchester County All-League ... Westchester County All-League ... Westchester County All-Section as a junior and senior ... captained his squad during his final two campaigns ... also a standout on the Pelham Memorial football and hockey teams ... named Pelham Memorial's 2012 Athlete of the Year ... third team all-New York State linebacker during his junior season ... Westchester County All-League in foot-

ball as a sophomore and junior in addition to being Westchester County All-Section in 2011 ... was the football team's defensive MVP as a sophomore and junior ... played four seasons of hockey at Pelham Memorial ... earned first team all-state (Division II) accolades in hockey as a junior and senior ... received the 2012 Russ Simons Sportsmanship Award (only one award per conference) ... two-time hockey team captain ... three-time Westchester County All-League and two-time Westchester County All-Section on the ice ... a high honor roll student ... National Science Honor Society ... very active in community service activities while at Pelham High School ... son of Robert and Norma Landis ... enrolled in Notre Dame's First Year of Studies program ... posted a 3.412 GPA during his first semester at Notre Dame.



#**49**ANDREW
LARRABEE

Freshman • Goalie 5-9 • 165 Bedford, New York

Byram Hills

1/1

Coaching staff really likes what he brings to the goalie position ... very good at stopping the ball ... continues to improve all aspects of his game ... provides very good depth to the goalie unit

PREP AND PERSONAL: Ranked as the nation's 15th best goalie in the class of 2012 by Inside Lacrosse . . . a four-year letter winner at Byram Hills High School . . . A played in 62 games, including 57 starts, over four seasons . . . notched single-season school records for wins (15 in 2011), saves (233 in 2011) and team goals-against average (5.0 in 2012) . . . his 730 career saves also are arecord at Byram Hills . . . also scored one goal and had eight assists in addition to picking up 144 ground balls . . . did not surrender a double-digit goal total during his senior season . . . three-time all-section, all-league and all-county . . . 2011

Journal News Westchester County Goaltender of the Year . . . MSG Varsity First Team All-Region as a junior ... three-time team captain ... helped team post a 15-5 record and advance to the sectional finals during his junior campaign ... team appeared in the sectional semifinals during his freshman and senior seasons ... received the 2010 Byram Hills Coaches Award ... selected to the Section 1 Exceptional Senior Showcase ... participated in the Jake Reed Blue Chip Camp ... Maverik Showtime All-Star and Hotbeds All-Star ... lettered in ice hockey as a freshman and sophomore ... son of Leonard Larrabee III and Susan Larrabee . . . has an older sister, Rebecca . . . enrolled in Notre Dame's First Year of Studies program ... produced a 3.600 GPA during his first semester at Notre Dame.



#38 EDDY LUBOWICKI

Freshman • Attackman 6-0 • 180 Somerset, New Jersey

St. Joseph's (Metuchen)

1/1

Coaching staff really likes his potential . . . has a bright future at Notre Dame . . . has all-around skills . . . is skilled with the ball and smart off the ball . . . one of three very solid attackmen in the Fighting Irish freshman class.

PREP AND PERSONAL: Rated as the 33rd best attackman in the class of 2012 by Inside Lacrosse ... played on the St. Joseph's varsity squad for four seasons ... copped All-America and all-state honors during his junior and senior seasons ... tallied 417 career points, including 105

during his senior campaign . . . two-time team captain . . . Champion All-American participant . . . competed in the 2011 Under Armour Underclassmen Games . . . also captained the football squad at St. Joseph's . . . member of the National Honor Society and the German National Honor Society . . . son of Ed and Beth Lubowicki . . has a younger sister, Shelby . . . enrolled in Notre Dame's First Year of Studies program . . . posted a 3.157 GPA during his first semester at Notre Dame.



#**45** COLE RICCARDI

Freshman • Midfielder 6-3 • 210 Madison, New Jersey

Delbarton

1/1

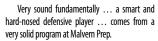
A big, physical and athletic player . . . coaching staff really likes the improvement he's made since coming to campus . . . is starting to figure out how he can be effective on the field . . . has a lot of potential.

PREP AND PERSONAL: Three-year letter winner at Delbarton ... earned first-team allstate honors during his senior campaign as he helped his Delbarton team capture the state title ... team also was the runner-up in the Tournament of Champions ... played in the Champion All-American Showcase in the summer of 2012 ... selected to the Pitt-Fitch Division All-Star Team during his senior year ... also lettered three seasons in football at Delbarton ... football souad won the state title during his senior cam-

paign . . . started two seasons at tight end and linebacker . . . captained both his lacrosse and football teams as a senior . . . first-team all-area in football during his senior season . . . also copped first-team all-conference accolades in football . . . earned the Morris County Scholar-Athlete Award as a senior . . . played club lacrosse for the Patriot Elite with fellow incoming Notre Dame freshman Thomas Stephan . . . son of Richard and Cameron Riccardi . . father played lacrosse and football at the University of Virginia and was a teammate of trish head coach Kevin Corrigan on the Cavalier lacrosse squad . . has one older sister, Maclain . . . enrolled in Notre Dame's First Year of Studies program.

# Student-Athletes





PREP AND PERSONAL: Earned three letters in lacrosse at Malvern Prep... copped All-America honors from US Lacrosse during his senior season ... also received All-Inter Ac, All-Eastern Pennsylvania Scholastic Lacrosse Association (EPSLA) and first-team All-Main Line accolades as a senior ... team captain during his senior season

... Under Armour Underclassman All-American
... as a junior, he collected All-Inter Ac, All-EPSLA
and second-team All-Main Line honors ... lettered in football at Malvern Prep during his junior
year ... member of the National Honor Society
... National Merit Scholar-Commended ... son of
Jerry and Mary Ann Sheridan ... has an older sister (Corynn) and two younger brothers (Michael
and Joseph) ... enrolled in Notre Dame's First Year
of Studies program ... notched a 3.373 GPA during his first semester at Notre Dame.



A very smart and driven player ... will look to improve physically ... a hard-nosed player ... a diligent and focused defenseman.

PREP AND PERSONAL: A three-year letter winner at Chatham High School ... earned all-state, all-conference and all-county accolades during his senior season ... team captain and team MVP as a senior ... lead team in ground balls during his senior season ... helped lead Chatham to the 2012 New Jersey State Interscholastic Athletic Association (NJSIAA) Group II title and the Morris County Tournament semifinals ... 2012 New Jersey all-star game participant ... earned Star-Ledger athlete-of-the-week honors ... participated in the Under Armour Underclassmen Games ... played club lacrosse for the Patriot Elite with fellow incoming Notre Dame freshman Cole Riccardi ... varsity letter winner in basketball at

Chatham ... basketball squad captured the conference and county championships during his senior season ... received the Coaches Award as a senior . . . four varsity letters in soccer at Chatham ... helped guide the soccer squad to 72 wins in a four-year span ... two-time team captain in soccer ... earned all-state, all-conference and allcounty honors in soccer during his junior and senior seasons . . . soccer team won the 2011 state title ... voted team MVP in soccer as a senior ... member of the National Honor Society and Future Business Leaders of America club ... representative of athletics on student advisory committee . . . son of Karl and Patricia Stephan ... has an older brother, Christian, and an older sister, Emily ... enrolled in Notre Dame's First Year of Studies program.

#46
KYLE
TROLLEY

Freshman • Midfielder
6-1 • 175
Peterborough, Ontario
Culver Academy (Ind.)


Possesses good athleticism ... has good offensive skills ... the first Canadian player in the Notre Dame program ... has struggled with injuries during the early portion of the spring season.

PREP AND PERSONAL: Ranked No. 96 on the Inside Lacrosse "Power 100 Freshmen" rankings ... rated as the 30th best midfielder in the class of 2012 by Inside Lacrosse ... played for Canada at the 2012 Federation of International Lacrosse (FIL) Under-19 World Championships in Turku, Finland ... Canada won the silver medal at the U-19 world championships ... played lacrosse for three seasons at Culver Military Academy (Ind.) ... was named the 2010 Indiana Offensive Player of the Year as he helped Culver to the state title ... member of Team Ontario that captured the 2010 Canadian National Championship ... won the 2012 North American Elite League title with Culver ... three-year member of the Peterborough Junior "A" Lakers ... played hockey for three seasons while at Culver ... team captain of the hockey squad during his senior season ... son of Kent and Leanne Trollev ... enrolled in Notre Dame's First Year of Studies program.

#### **NOTRE DAME** FRESHMAN RECORDS Pat Walsh 2003 27 Points (Midfielder) Rob Tobin 1993 Points (Defenseman) Justin Shav 1982 Chris Dusseau 1996 Goals 29 Goals (Midfielder) 13 Ed Lamb 1990 Goals (Defenseman) 5 Justin Shay 1982 32 Pat Walsh 2003 Assists (Midfielder) 15 Rob Tobin 1993 Assists (Defenseman) Justin Shay 1982 3 **Ground Balls** 61 D.J. Driscoll 2003 Ground Balls (Goaltender) 52 Alex Cade 1995 218 Saves Rob Simpson 1982 Save Percentage .652 Joey Kemp 2005 735 1997 Goals-Against Average Ryan Jewell Victories (Goaltender) 9 Alex Cade 1995 Minutes Played (Goaltender) 724:28 Alex Cade 1995

# UNIVERSITY OF NOTRE DAME

# Fighting Irish



Coaching Staff

Head coach Kevin Corrigan and his staff have guided the Irish to seven straight NCAA Championship appearances, including trips to Championship Weekend twice in the last three seasons.

# Head Coach



Kevin Corrigan is set to begin his 25th season on the Fighting Irish sideline in 2013. Since his arrival on campus in 1988, Corrigan has built Notre Dame into one of the premier men's lacrosse programs in the country. He boasts a 230-109 (.678) record during his impressive Notre Dame tenure.

Inheriting a program that had never earned a berth in the NCAA Championship, Corrigan has made the Irish a staple in the postseason. His tenure has been highlighted by three trips to Championship Weekend, including two appearances in the last three seasons. Notre Dame made the program's first-ever appearance in the national title game in 2010 and the Irish were national semifinalists in 2001 and 2012. Notre Dame has finished as NCAA quarterfinalists four times under Corrigan (1995, 2000, 2008, 2011).

Notre Dame has garmered 17 invitations to the NCAA Championship since 1990, including a current run of seven straight trips, which is a program-best streak. The Fighting Irish have received a national seed and a firstround home game four times in the past five years.

Corrigan's Irish squads have won 16 conference titles, including the 2012 BIG EAST regular-season champion-ship, and have finished in the top 20 of the national rankings in 19 of the last 20 campaigns. Notre Dame has been adept at winning big games under Corrigan, registering 77 victories over nationally-ranked opponents, including 23 vs. top-10 foes.

At least one Irish player has gamered All-America accolades in each of the last 20 years, with 32 individuals earning a total of 56 All-America honors. A programrecord six players received All-America citations in 2011.

The Fighting Irish also have hauled in numerous amounts of all-conference hardware under Corrigan's direction. Notre Dame was a member of the Great Western Lacrosse League (GWLL) from 1994-2009 and during that time, six Irish players were named the GWLL Player of the Year. Notre Dame student-athletes gained all-GWLL accolades on 94 occasions, an average of nearly six per season. Corrigan was named the GWLL coach of the year fives times, including in 2009, which was the final season for the conference.

#### **CAREER RECORD:**

240-124 (.659), 26 years

**RECORD AT NOTRE DAME:** 

230-109 (.678), 24 years

BIG EAST COACH OF THE YEAR:

GWLL COACH OF THE YEAR:

1994, 1996, 2001, 2007, 2009

In the first three seasons of BIG EAST Conference play, Notre Dame has garnered 17 all-league honors. David Earl became the first Irish player to capture a major postseason award from the conference as he was selected the 2011 BIG EAST Midfielder of the Year. Three such awards came Notre Dame's way in 2012 as John Kemp was named the conference's goalkeeper of the year, Kevin Randall took home the defensive player of the year award and Corrigan was tapped as the BIG EAST coach of the year for the first time. That upped his conference coach of the year award tally to six.

Moving to the BIG EAST was not the only significant change for the Fighting Irish in 2010 as the team began play in its state of the art facility, Arlotta Stadium. Playing in a top-level league and in the multi-million dollar stadium will help Corrigan keep the Notre Dame program among the nation's best for years to come.

The last five seasons have witnessed the Fighting Irish achieve unprecedented success within the program and cement itself as one of the nation's top teams. Since the depinning of the 2008 campaign, the Irish rank fourth nationally in wins (63) and they are fifth in winning percentage (.788).

In 2008, Notre Dame played host to an NCAA tournament game for the first time in program history. The 2009 campaign featured the Irish posting the first undefeated regular season (13-0) in program history before extending their record to a school-best 15-0 in the GWLL tournament. Notre Dame reached the NCAA title game for the first time in school history in '10 and followed that up by achieving the No. 1 national ranking during the '11 regular season. Notre Dame checked off another program-first in 2012 by winning the BIG FAST regular-season title for the first time. The Irish posted a perfect 6-0 league mark and went 13-3 overall. The Fighting Irish boasted the nation's top defense in '12 by allowing just 6.31 goals per game. That signified the fourth consecutive season that Notre Dame finished first or second nationally in team defense. The Irish also had the nation's top man-down defense in 2012 (1892).

Kemp earned All-America accolades for the second straight season, while Randall joined him on the United States Intercollegiate Lacrosse Association (USILA) first team. Midfielder Jim Marlatt and defenseman Matt Miller received honorable mention All-America citations. Those four student-athletes were among the six from Notre Dame that copped all-BIG EAST accolades for the season.

Kemp's first team All-America nod earned him the Ensign C. Markland Kelly, Jr. Award, which is presented annually to the nation's top goalie. He joined his older brother Joey, the 2008 recipient, as the only other Notre Dame player to cop the award. They are the only brother duo to receive the award, which has been presented since 1949. The Kemp duo is among five Notre Dame goalies that have received All-America honors under Corrigan's tutelage.

Notre Dame gamered the No. 4 seed for the '12 NCAA Championship. That seeding matched a program best that the Irish also earned the previous season. The '12 tournament run began with a 13-7 home victory over Yale and then the Irish knocked off fifth-seeded Virginia, 12-10, in the quarterfinals to advance to the national

Year	School		W	L	Pct.		
1985	Randolph-Mac	on	5	6	.454		
1986	Randolph-Mac	on	5	9	.357		
Two-Y	ear Totals	10	15	.400			
.,					Final		
Year	School	W	Ĺ	Pct.	Rank	Conference	NCAA Tourn.
1989	Notre Dame	7	6	.538		1-2 GLC	 1 · D
1990	Notre Dame	9	7	.563	17	3-0 GLC/1st	1st Round
1991	Notre Dame	7	7	.500		2-1 GLC	
1992	Notre Dame	10	5	.667		2-1 GLC/1st	1st Round
1993	Notre Dame	11	3	.786	15	3-0 GLC/1st	1st Round
1994	Notre Dame	10	2	.833	14	3-0 GWLL/1st	1st Round
1995	Notre Dame	9	5	.643	15	4-0 GWLL/1st	Quarterfinals
1996	Notre Dame	9	4	.692	11	4-0 GWLL/1st	1st Round
1997	Notre Dame	9	3	.750	9	3-0 GWLL/1st	1st Round
1998	Notre Dame	5	7	.417	20	2-1 GWLL	
1999	Notre Dame	8	6	.571	14	3-1 GWLL/T-1st	1st Round
2000	Notre Dame	10	4	.714	13	5-0 GWLL/1st	Quarterfinals
2001	Notre Dame	14	2	.875	4	5-0 GWLL/1st	Semifinals
2002	Notre Dame	5	8	.385		4-1 GWLL/T-1st	
2003	Notre Dame	9	5	.643	18	4-1 GWLL/T-1st	
2004	Notre Dame	7	5	.583	12	4-1 GWLL	
2005	Notre Dame	7	4	.636	19	3-2 GWLL	
2006	Notre Dame	10	5	.667	17	3-2 GWLL	1st Round
2007	Notre Dame	11	4	.733	11	5-0 GWLL/1st	1st Round
2008	Notre Dame	14	3	.824	5	4-1 GWLL*/T-1st	Quarterfinals
2009	Notre Dame	15	1	.938	2	5-0 GWLL*/1st	1st Round
2010	Notre Dame	10	7	.588	3	2-4 BE/T-4th	Final
2011	Notre Dame	11	3	.786	8	5-1 BE/2nd	Quarterfinals
2012	Notre Dame	13	3	.813	5	6-0 BE/1st	Semifinals
	ar Totals ar Career Recor	230 d 240	109 124	.678 .659		16 regular-season titles	17 appearance

\* - GWLL tournament champion



Kevin Corrigan vs. All Opponent

semifinals for the third time in school history. A 7-5 setback to Loyola, the eventual champion, ended Notre Dame's bid for its first national title.

Corrigan has taken the Fighting Irish program to a level where they are in serious contention for the NCAA crown year in and year out. He has changed the mindset of how Notre Dame is viewed on the national landscape of college lacrosse. Corrigan and his staff have helped grow the sport of lacrosse in the state of Indiana and all over the Midwest by conducting clinics and showcasing a top-10 team that fans in the region are able to come and watch

The work that Corrigan has done in shaping Notre Dame into one of the top lacrosse programs in the country has not gone unnoticed. In 2009, he was honored with the Frenchy Julien Service Award from the USILA. The award is presented in honor of former Chief Referee, Joseph R. "Frenchy" Julien for outstanding and continuous service to the sport.

Corrigan has continued the tradition of academic success for the Notre Dame men's lacrosse program. Since first competing on the varsity level in 1981, every Irish lacrosse senior has graduated. Three players since 1997 have gained Academic All-America honors. A total of 14 Notre Dame student-athletes have been named Scholar All-Americans by the USILA during Corrigan's tenure.

In 2012, Randall was named a USILA Scholar All-American, a Senior CLASS Award finalist and he received the BIG EAST Scholar-Athlete Sport Excellence Award. In addition, sophomore Tyler Brenneman became the first lrish player to earn the Elite 89 Award, which is presented to the player with the highest grade-point average from all of the teams that advanced to the national semifinals.

#### What his teams have done ...

- 2010 NCAA finalist
- 2001 & 2012 NCAA semifinalist
- 1995, 2000, 2008, 2011 NCAA quarterfinalist
- 17 NCAA Championship berths
- 16 regular-season conference titles (12 GWLL, 3 Great Lakes Conference, 1 BIG EAST)
- GWLL Tournament champion (2008 & 2009)
- 20 finishes in the national top 20, including 19 in the last 20 seasons
- 77 wins over ranked opponents, including 23 vs. top-10 teams

#### What his Notre Dame players have done ...

- Earned All-America honors 56 times, including at least once in each of the last 20 years
- 2010 NCAA Championship Most Outstanding Player (Scott Rodgers)
- Six GWLL Player of the Year honors
- Three BIG EAST Player of the Year honors
- Earned all-conference honors 133 times
- · Earned Academic All-America honors three times
- Participated in STX North/South All-Star Classic 18 times
- Played on national teams seven times
- Gone on to professional careers on 34 occasions

Many of the best players in Notre Dame history have played under Corrigan, as his graduates include each of the top five point scorers in the program's history, six of the top seven goal scorers and each of the top six players on the career assist list.

Playing beyond the college level has been a reality for a number of Corrigan's players. Thirty-four have been a member of a professional team in either Major League Lacrosse or the National Lacrosse League.

Six of his Irish players, including current freshman Matt Kavanagh, have earned spots on United States national teams. Five of those players have come away with gold medals, including defenseman D.J. Driscoll at the '10 Federation of International Lacrosse (FIL) World Championship in Manchester, England. Kavanagh helped the U.S. capture the 2012 FIL Under-19 World Championship with a 10-8 victory over Canada, which featured fellow Irish freshman Kyle Trolley. Kavanagh was named tournament MVP and the most outstanding attackman of the event.

It certainly did not take Corrigan long to place Notre Dame on the national lacrosse map. After leading the Irish to a 7-6 record in his first season, 1989, Corrigan's 1990 squad made history by gaining the school's firstever USILA national ranking (17th in the final poll) and earning Notre Dame's first invitation to the NCAA Championship.

In 1992, Notre Dame went 10-5 and made its second appearance in the NCAAs, winning the Great Lakes Conference championship and the West Region bid for the second time in three seasons.

The 1993 campaign saw the Irish make their third trip to the NCAA tournament and finish with a then program-record of 11 victories (11-3). Defenseman Mike Iorio became the first player in Irish history to be named an All-American, copping third-team honors. Corrigan wound up the season with an invitation to coach the North team in the North-South All-Star Game. His North squad took home a 28-16 victory.

In 1994, Corrigan guided the Irish to their third straight conference title — and the first for the newly-formed GWLL — Notre Dame posted a 10-2 overall mand clinched an NCAA bid. He also was selected GWLL coach of the year for the second time in three seasons.

His '94 team also boasted two All-America honorees in GWLL player of the year Lorio and attackman Randy Colley, marking the first time in the program's history that multiple Irish players were named in the same year. Corrigan helped Notre Dame reach new heights in '95, notching its first-ever NCAA tournament win in a come-from-behind 12-10 victory at Duke, which marked the first time a team from the West had won an NCAA game. Notre Dame's season culminated with an appearance in the NCAA tournament quarterfinals, where the Irish lost to eventual national runner-up Maryland, 14-11. The Irish finished the '95 campaign with a 9-5 record and the Irish won their fourth straight league championship along the way.

Lorio and Colley, the '95 GWLL player of the year, both earned All-America honors again. Lorio was a second-team honoree, as he became Notre Dame's first three-time All-American, while Colley earned honorable-mention accolades for the second consecutive year and finished his career as the school's all-time leading scorer. His 273 points (173 G, 100 A) were 87 better than the previous lish record.

For the first time in school history, three Notre Dame players earned All-America honors in the same season in '96, as Todd Rassas (D) was a third-team selection and

Kevin Corrigan vs. All Opp	onents
Adelphi	1-1
Air Force	20-1
Albany	1-0
Army	3-1
Bellarmine	4-0
Brown	2-0
Bucknell	2-0
Butler Canisius	13-1 4-0
Colgate	1-0
Cornell	1-5
Dartmouth	6-2
Delaware	1-0
Denison	3-1
Denver	12-3
Drexel	4-0
Duke	4-3
Fairfield	4-2
Georgetown	4-7
Guilford	1-1
Hampden-Sydney	0-2
Hartford	2-0
Harvard	7-3
Hobart Hofstra	6-1 <b>7-7</b>
Johns Hopkins	1-7
Kenvon	2-0
Lake Forest	4-0
Lehigh	4-0
Loyola (Md.)	5-13
Lynchburg College	2-0
Maryland	1-4
Maryland-Baltimore County	3-1
Massachusetts	1-4
Michigan State	5-3
Mt. St. Mary's	2-3
New Hampshire	2-0
New Haven	1-1
North Carolina	4-6
<b>Ohio State</b> Ohio Wesleyan	<b>21-4</b> 1-5
Pennsylvania	3-2
Penn State	13-5
Pfeiffer	1-0
Potsdam	0-1
Princeton	1-1
Providence	3-0
Quinnipiac	6-0
Radford	2-0
Roanoke	0-2
Rutgers	5-1
St. Bonaventure	1-0
St. John's	3-1
St. Mary's (Md.)	1-1
San Diego State	1-0
Stony Brook	1-1
Syracuse Vormont	<b>1-4</b> 1-0
Vermont Villanova	1-0 <b>11-2</b>
Virginia	2-4
Virginia Virginia Military Institute	1-1
Virginia Tech	2-0
William & Mary	0-2
Wooster	3-0
Yale	1-0
2013 opponents in bold	240-124

49

# Head Coach



Jimmy Keenan (M) and Alex Cade (G) were tabbed honorable mention. Notre Dame also cracked the national top 10 for the first time ever, climbing to seventh in the USILA poll in mid-April.

Notre Dame concluded the 1997 season ranked ninth, which was the program's highest final ranking at the time. That campaign saw Notre Dame earn its firstever victory over a top-five opponent as the Irish defeated #4 Hofstra, 10-9, at Moose Krause Stadium en route to a 9-3 overall record.

In 1998, Rassas was named the GWLL player of the year and became the school's second three-time All-American when he earned third-team honors. Keenan was an honorable-mention selection that same season for the third consecutive year.

A year later, attackman Chris Dusseau finished his career as Notre Dame's second all-time leading goal scorer (113), while being named honorable mention All-America.

Corrigan and the Irish upset fifth-ranked Loyola, 15-13, in the first round of the 2000 NCAA tournament to advance to the quarterfinals for the second time in program history where they fell to fourth-ranked Johns Hopkins, 15-11. Notre Dame finished the season 10-4 and undefeated in the GWLL.

In 2001, Notre Dame beat perennial powers Virginia (11-8) and Loyola (10-7) on the road as the Irish started the season 5-0. The only blemish on their regular-season schedule was an 11-10 overtime loss at Hofstra. After concluding the regular season with a 12-1 mark, Notre Dame was awarded the fifth seed in the 12-team championship field, marking the first NCAA seeding in Irish history. A 12-7 first-round victory over Bucknell and a triumph against fourth-seeded Johns Hopkins (13-9) sent the Fighting Irish to Championship Weekend for the first time in program history. Notre Dame's journey ended with a 12-5 loss to Syracuse in the semifinals in Piscataway, N.J. The Irish concluded the campaign with a 14-2 record and ranked fourth nationally, which was the highest final ranking for the Irish at that time. The 14 victories established a program record.

A then program-record five players earned USILA All-America honors in '01, with attackman Tom Glatzel becoming the school's first-ever first-team selection, as well as one of five finalists for the Tewaaraton Trophy, given to the nation's top player. Goalie Kirk Howell copped second team All-America accolades while midfielder Steve Bishko was a third-team selection. In addition, attackman David Ulrich, the GWLL player of the year, and defenseman Mike Adams were named to the honorable mention list.

Adams also became the program's third CoSIDA Academic All-American, when he garnered first-team honors in the '01 men's spring at-large program.

The accomplishments of the '01 team were even more impressive considering they came when the Irish program lacked any grant-in-aid scholarships. Shortly thereafter, it was announced by then athletics director Kevin White that all Notre Dame programs would begin a process of offering the maximum number of grants-in-aid allowed by the NCAA, making future trips to the final four by the Irish lacrosse team a greater possibility.

Notre Dame went 5-8 in 2002, but bounced back with a 9-5 mark in 2003 and won a share of a fifth consecutive GWLL title, but Just missed an at-large bid to the NCAA tournament. Attackman Pat Walsh became thirst player in school history to earn All-America honors as a freshman as he was an honorable mention pick in '03.

The Fighting Irish posted a 7-5 mark in 2004 and then went 7-4 in 2005. Walsh copped All-America honors for the third straight season in '05, as he was an honorable mention selection along with Driscoll, who also was named the GWLL defensive player of the year. Freshman goalie Joey Kemp led the nation with a 0.652 save percentage.

In 2006, the Fighting Irish returned to the NCAA tournament for the first time since their trek to the semifinals in '01. The Irish fell to top-ranked, and evalual national champion Virginia, 14-10 in the first round. The four-point margin was the closest outcome for the Cavaliers during their four-game run to the title and the second-closest margin over the course of their undefeated campaign. Notre Dame finished with a 10-5 overall record and the Irish were second in the GWLL with a 3-2 league mark.

Driscoll was named to the USILA All-America second team and Kemp was an honorable mention pick. The duo also was among the five Irish players named to the all-GWLL first team. That marked the fourth time that Notre Dame had placed at least five student-athletes on the all-GWLL first team. The Fighting Irish put a school-record seven on the list in '01 and '09.

The 2007 season saw the Fighting Irish notch an 11-4 record, including a perfect 5-0 mark in the league to win their 10th GWLL title and their first outright championship since '01. Not Dame made its second straight trip to the NCAA Championship, yet history repeated itself as the Irish fell to eventual national champion Johns Hookins. 11-10, in an overtime thriller.

Accolades were abundant for the '07 Irish as they boasted five All-America honorees in Kemp, Will Yeatman (A), Brian Hubschmann (A/M), Sean Dougherty (D) and Michael Podgajny (M). A total of eight Notre Dame student-athletes earned all-GWLL recognition. The Fighting Irish swept all of the major GWLL postseason awards for the '07 season. Corrigan was tabbed the GWLL coach of the year for the fourth time, while Kemp was named the GWLL player of the year and Yeatman was selected as the newcomer of the year. Following a 12-6 win at 0 hio State that dinched the '07 GWLL title for the Irish, Corrigan was named the US Lacrosse national coach of the week.

A significant accomplishment for Corrigan and the Notre Dame program occurred in 2008 when the Irish earned the No. 6 seed for the NCAA Championship and were able to host an NCAA tournament game for the first time ever. The Fighting Irish made the most of their home-field advantage by topping Colgate 8-7 in overtime. Syracuse, the eventual national champion, upended the Irish, 11-9, in the quarterfinals in Ithaca, N.Y. Notre Dame went 14-3 overall and finished the season ranked fifth in the final USIAA poll.

The Fighting Irish captured their second straight GWLL regular-season title in '08 as they were among a three-way tie atop the league standings with a 4-1 mark. Notre Dame garnered the top seed for the inauguk GWLL postseason tournament and the Irish took home the hardware with victories over Quinnipiac and Ohio State in Birmingham, Mich.

Four Irish players - Kemp, Dougherty, Podgajny and Ryan Hoff (A) - were tabbed as All-Americans in '08. Kemp became the first goalie in program history to mamed a first team All-American and he received the Kelly Award for Outstanding Goalie in Division I from the USILA. Those four Fighting Irish players were among six that received all-GWLL honors that season.

The Irish ranked fifth nationally in '08 in both goals scored per game (12.09) and goals allowed per game (7.04). Hoff became just the second player in program history to notch back-to-back 40-goal seasons. He tallied 40 as a sophomore and followed it with 41 during his junior campaign. Hoff concluded his career in '09 second on Notre Dame's all-time goals scored list with 134 tallies.

With Kevin Corrigan entering his 25th season as head coach of the Fighting Irish men's lacrosse program in 2013, he is the 12th coach in Notre Dame history to guide a team for at least 25 seasons. Here is a breakdown of the longest coaching tenures in Notre Dame history . . .

	Coach	Sport	Seasons
1.	Jake Kline	Baseball	42 (1934-75)
2.	Joe Piane	Track/Cross Country	38 (1975-present)
3.	Mike DeCicco	Fencing	34 (1962-95)
4.	Tim Fallon	Wrestling	32 (1955-87)
5.	Tom Fallon	Men's Tennis	31 (1957-87)
6.	Rev. George Holderith, C.S.C.	Men's Golf	29 (1933-61)
7.	Tim Welsh	Men's Swimming & Diving	28 (1985-present)
8.	Dennis Stark	Men's Swimming & Diving	27 (1958-85)
9t.	Muffet McGraw	Women's Basketball	26 (1987-present)
9t.	Bobby Bayliss	Men's Tennis	26 (1987-present)
11t.	Tim Connelly	Women's Cross Country	25 (1988-present)
11t.	Kevin Corrigan	Men's Lacrosse	25 (1989-present)

The '09 campaign was a record-setting one for Corrigan and the Fighting Irish. Along with establishing program records for wins (15) and winning percentage (.938), Notre Dame ranked first among all NCAA Division I teams in goals-against average (6.19) and winning percentage. Goalie Scott Rodgers was first nationally in goals-against average (6.14) and save percentage (.663).

In addition to being named the '09 GWLL player of the year, Rodgers was one of five Irish players to garner All-America honors. Joining him on the USILA third team were Hoff and Regis McDermott (D), Sam Barnes (D) and Grant Krebs (M) were honorable mention picks. Those five student-athletes were among seven to receive first-team all-league accolades.

After completing a 13-0 regular season in '09, the lrish defeated Quinnipiac and Ohio State to capture their second straight GWLL tournament title. That was the 15th conference title for Corrigan during his Notre Dame tenure. The Irish received the No. 7 seed for the '09 NCAA Championship and hosted a postseason game for the second straight season, yet fell to Maryland, 7-3, in the first round.

The Irish began play in the BIG EAST Conference in '10. After posting a 7-6 regular-season record (2-4 BIG EAST), Notre Dame made the most of its NCAA tournament at-large berth.

The Fighting Irish knocked off three straight top-10 foes en route to the national title game. The journey began at sixth-ranked Princeton in the first round. After downing the Tigers 8-5, Notre Dame defeated No. 3 Maryland, 7-5, to advance to the national semifinals at M&T Bank Stadium in Baltimore. Md.

The sensational run continued as the Irish bested seventh-ranked Cornell, 12-7, to set up a clash with Duke in the final. Notre Dame opened the '10 season with an 11-7 win at then #2 Duke, yet the Blue Devils prevailed in the second meeting by taking the back-and-forth contest 6-5 in overtime.


Rodgers was named the Most Outstanding Player of the NCAA Championship, becoming just the fifth player to earn that honor from a team that did not win the title Rodgers and the Notre Dame defense allowed just 23 agoals (5.75 per game) in four tournament contests. For the season, the Irish ranked second nationally in team defense by surrendering just 7.53 goals per game.

Rodgers and Krebs both earned their second All-America citation, while Zach Brenneman (M), Earl and Kevin Ridgway (D) were first-time honorees.

In 2011, the Fighting Irish defense finished second nationally for the second consecutive season by allowing just 6.57 goals per game. Notre Dame is the only school in NCAA Division I to finish in the top-five nationally in scoring defense in each of the last six seasons.

Notre Damés 9-0 start in '11 helped the team eam the No. 1 national ranking in both the Nike/Inside Lacrosse media poll and the USILA coaches' poll on April 18. The Irish would improve to 10-0 before suffering their first loss of the campaign.

For the fourth time in program history, Notre Dame garnered a national seed for the NCAA Championship. The Irish were seeded fourth, which signified the highest seed in school history, and they played host to Penn in the first round. The Fighting Irish topped the Quakers, 13-6. The seven-goal margin of victory was the largest ever for the Irish in an NCAA tournament contest, while the 13 goals are tied for the most scored by Notre Dame in an NCAA game.



The Corrigan family (left to right) Will, Natale, Kevin, Lis, Sidney

The win over Penn propelled Corrigan and the Fighting Irish into the quarterfinals of the NCAA Championship for the sixth time in program history. Unfortunately for Notre Dame, it would be déjà vu as Duke avenged a 12-7 season-opening loss to the Irish by capturing a 7-5 quarterfinal victory. The Irish finished the '11 season with an 11-3 mark.

Earland Ridgway both were first team All-Americans in '11, while Brenneman, Barnes, Kemp and Andrew Irving (LSM) rounded out the program-record total of honorees. Earl, the midfielder of the year, headlined a group of six all-BIG EAST performers for the Fighting Irish.

Corrigan not only has seen his teams excel on the field but also in the community. Another piece of hardware that the '08 Irish squad received was the Trophy Award at Notre Dame's seventh annual O.S.C.A.R.S. (Outstanding Student-Athletes Celebrating Achievements and Recognition Showcase). Established by the Office of Student Welfare and Development at Notre Dame, The Trophy Award annually recognizes an athletic team that has demonstrated its commitment and dedication to the community through unparalleled community service to Notre Dame and South Bend. Irish have been very active in the South Bend area, including mentorship programs at various local schools.

Corrigan has made the student-athlete experience special for the players that have competed for him at Notre Dame. The program has embarked on four foreign trips since '95. The treks have been to such countries as Ireland, England, Wales, Czech Republic and - most recently - Japan in the summer of 2010.

Another special experience for the student-athletes are the networking trips to New York City. In the fall, Corrigan takes team members from the junior and serious classes to the Big Apple to explore networking opportunities with Notre Dame alumni. The group has visited such places as the New York Stock Exchange, BlackRock and NASDAQ. Corrigan also has taken similar trips to San Francisco and Chicago. The San Francisco trip occurred in the fall of 2010 as the Irish were on the West Coast to play Johns Hookins.

Part of the student-athlete experience that Corrigan likes to provide his players is the opportunity to compete in different areas of the United States. In recent seasons Notre Dame has played in California, Georgia, Texas, Florida and Minnesota.

Corrigan was acknowledged for his contributions to the Irish lacrosse program when Notre Dame's Monogram Club awarded him an honorary monogram in 2000.

An assistant at Virginia for two years, Corrigan became just the second head coach in Notre Dame's history on Aug. 23, 1988.

A graduate of the University of Virginia, Corrigan assisted the Cavaliers during both the 1987 and '88 seasons under head coach Jim "Ace" Adams.

During a three-year playing career at Virginia, Corrigan scored five goals and registered six assists. He played in 20 games as a midfielder. In his sophomore season in 1979, the Cavaliers reached the NCAA final before losing to Johns Hopkins in overtime.

This is Corrigan's second stint as a head coach. He directed Randolph-Macon College (Va.), a Division III program, for two seasons, compiling a 10-15 record in 1985 and 1986. He previously served as an assistant at Randolph-Macon during the 1984 campaign.

Corrigan also served as an assistant at Notre Dame during the 1983 season and at Western Albemarie (Va.) High School in 1982. He is the son of former Notre Dame athletic director Gene Corrigan, who retired in '97 as the commissioner of the Atlantic Coast Conference. The elder Corrigan played collegiate lacrosse at Duke and guided the Virginia and Washington & Lee lacrosse programs. He was inducted into the Lacrosse Hall of Fame in February of 1994.

Kevin's brother Tim was a three-time monogram winner as a midfielder at Notre Dame from 1984-86. Two of Kevin's other brothers, David and Brian, also served as assistants under former Irish head lacrosse coach flow. Another brother, Eugene "Boo", was Notre Dame's associate athletics director for corporate relations and marketing from 2004-08. Boo now is the Director of Athletics at the United States Military Academy.

When not coaching, Corrigan still remains active by participating in various lacrosse clinics and camps and is a member of the South Bend Regional Sports Commission. He and his wife, Lis, reside in South Bend with their three children - Will, Sidney and Natale. Will is a sophomore on the Flohting Irish men's lacrosse squad.

# **Assistant Coach**



Gerry Byrne enters the seventh season of his second stint as an assistant coach for the Notre Dame men's lacrosse team in 2013. In 2007, Byrne returned to the Fighting Irish program, where he served as an assistant from 1989-91. Prior to his return to Notre Dame, he was the head coach at Saint Anselm College in Manchester, N.H. from 2003-06.

The Fighting Irish have enjoyed tremendous success since Byrne rejoined the staff. Notre Dame has posted a 74-21 record (.779) and the Irish have earned an NCAA tournament berth all six seasons. The Fighting Irish have advanced to Championship Weekend twice in the past three seasons, including the program's first national title game appearance in 2010.

Notre Dame is coming off a national semifinalist finish in 2012. Byrne also helped the Irish reach the quarterfinals in 2008 and 2011. Notre Dame received one of the eight national seeds and a first-round home game during the '08, '09, '11 and '12 tournaments.

Byrne's work has not gone unnoticed as he was named the 2011 Intercollegiate Men's Lacrosse Coaches Association (IMLCA) National Assistant Coach of the Year for NCAA Division I.

During Byrne's most recent stint on campus, Notre Dame captured three Great Western Lacrosse League (GWLL) regular-season titles and two GWLL tournament championships before the Fighting Irish moved to the BIG EAST in 2010 and won that league's regular-season crown in 2012. Notre Dame head coach Kevin Corrigan along with Byrne and fellow assistant coach Brian Fisher received the GWLL coaching staff of the year award in 2007 and 2009 and the BIG EAST award in 2012.

Notre Dame has produced 29 All-America and 39 all-conference selections along with 21 Major League Lacrosse (MLL) draft picks over the past six seasons.

The Fighting Irish have reaped the benefits of Byrne's defensive knowledge. Over the last six seasons under Byrne's direction, the Notre Dame defense has been one of the best in the nation. The Irish are the only team in NCAA Division I to finish in the top five nationally in scoring defense in each of those six campaigns.

Notre Dame produced the nation's top defense in 2009 by allowing a program-record 6.19 goals per game. In 2012, the Fighting Irish boasted the MCAKs top overall defense (6.31 gpg) and man-down defense (.892). The Irish were second in team defense in '11 (6.57) and '10 (7.53), fourth in '07 (6.66) and fifth in '08 (7.04).

Since the beginning of the '07 season (a span of 95 games), the Irish have limited opponents to seven goals or fewer 66 times. Notre Dame has limited foes to four goals or fewer 16 times during that stretch.

The last five seasons have witnessed the Fighting Irish achieve unprecedented success within the program and cement itself as one of the nation's top teams. Since the beginning of the '08 campaign, the Irish rank fourth nationally in wins (63) and they are fifth in winning percentage (.788).

In '08, Notre Dame played host to an NCAA tournament game for the first time in program history. The '09 campaign featured the Irish posting the first undefeated regular season (13-0) in program history before extending their record to a school-best 15-0 in the GWLL tournament. Notre Dame reached the NCAA title game for the first time in school history in '10 and followed that up by achieving the No. 1 national ranking during the '11 regular season.

Notre Dame checked off another program-first in 2012 by winning the BIG EAST regular-season title for the first time. The Irish finished the season with a 13-3 overall record and a perfect 6-0 mark in league play.

Notre Dame garnered the No. 4 seed for the '12 NCAA Championship. That seeding matched a program best that the Irish also earned the previous season. The

'12 tournament run began with a 13-7 home victory over Yale and then the Irish knocked off fifth-seeded Virginia, 12-10, in the quarterfinals to advance to the national semifinals for the third time in school history. A 7-5 setback to Loyola, the eventual champion, ended Notre Dame's bid for its first national title.

Junior goalie John Kemp and senior defenseman Kevin Randall earned first team All-America honors from the United States Intercollegiate Lacrosse Association (USILA) in '12. That duo also took home BIG EAST awards as Kemp was named the conference's goalkeeper of the year and Randall was tapped as the defensive player of the year. They were among six Irish student-athletes that copped all-BIG EAST accolades. Also in that group were midfielder Jim Marlatt and defenseman Matt Miller, who were honorable mention All-America honorees in '17.

Randall, who was picked by the Charlotte Hounds in the '12 MLL Draft, also was a finalist for the Lowe's Senior CLASS Award, a USILA Scholar All-American and received the BIG EAST Scholar-Athlete Sport Excellence Award.

Kemp's first team All-America citation earned him the Ensign C. Markland Kelly, Jr. Award, which is presented annually to the nation's top goalie. He joined his older brother Joey, the 2008 recipient, as the only other Notre Dame player to cop the award. They are the only brother duo to receive the award, which has been presented since 1949.

The No. 1 ranking was not the only program standard established during the '11 season. Notre Dame also produced a program-record six USILA All-America honorese. Midfielder David Earl and defenseman Kevin Ridgway both were first team All-Americans, making it the first time Notre Dame ever had two first team All-Americans in the same season. Zach Brenneman (M), Sam Barnes (D), Andrew Irving (LSM) and John Kemp (G) rounded out the honorees. Earl, the league's midfielder of the year, headlined a group of six All-BIG EAST performers for the Fighting Irish. Barnes, Brenneman, Earl, Irving and Ridgway also were selected in the '11 MLL Draft.

Notre Dame's 9-0 start in '11 helped the team earn the No. 1 national ranking in both the Nike/Inside Lacrosse media poll and the USILA coaches' poll on April 18. The Irish would improve to 10-0 before suffering their first loss of the campaign.

The Irish were seeded fourth for the '11 NCAA Championship and they played host to Penn in the first round. The Fighting Irish topped the Quakers, 13-6. The seven-goal margin of victory was the largest ever for the Irish in an NCAA tournament contest.

The win over Penn set up a quarterfinal showdown with Duke. The Blue Devils avenged a 12-7 season-opening loss to the Irish with a 7-5 victory. The Irish finished the '11 campaign with an 11-3 mark and ranked eighth in the final Nike/Inside Lacrosse poll.

Stout defense was a key reason why the Fighting Irish had unprecedented success in the '10 NCAA Championship. Notre Dame took down five top-10 foes during the '10 campaign, including three straight during the run to the national title game. After a 7-6 regular season, the Fighting Irish earned an at-large berth to the NCAAs and a trip to sixth-ranked Princeton in the first round. After downing the Tigers, 8-5, Notre Dame defeated No. 3 Maryland, 7-5, to advance to the national semifinals at M&T Bank Stadium in Baltimore, Md.

The sensational run continued as the Irish bested seventh-ranked Cornell 12-7 to set up a showdown with Duke in the final. Notre Dame opened the '10 season with an 11-7 win at then No. 2 Duke, yet the Blue Devils prevailed in the second meeting by taking the back-and-forth contest 6-5 in overtime.



The Byrne family: (left to right) Pierre, Gerry, Brandon, Tracy and Rory

Senior goalie Scott Rodgers was named the Most Outstanding Player of the '10 NCAA Championship, becoming just the fifth player to earn that honor from a team that did not win the title. Rodgers and the Note Dame defense allowed just 23 goals (5.75 per game) during the four games of the tournament. For the season, Rodgers ranked first nationally in save percentage (.605) and was third in goals-against average (.7.56).

Ridgway and Brenneman joined Rodgers on the NCAA Championship all-tournament team and they were three of the five Fighting Irish players to earn both honorable mention All-America honors from the USILA adl-conference accolades during the first season of BIG EAST lacrosse. Earl and Grant Krebs (M) joined the trio by receiving both national and league recognition.

The '09 Irish squad posted the first undefeated regular season in program history and finished with an overall record of 15-1. The win total and winning percentage (.938) from that campaign are program records. Notre Dame received the '09 GWLL coaching staff of the year award, making it the second time in three seasons that the Irish staff garnered the accolade.

The Fighting Irish had five players receive All-America honors in '09. Among the All-America selections were Rodgers, who also was named the GW/LL Player of the Year, and defensemen Barnes and Regis McDermott. Those three were among a group of eight Irish players that copped all-GWLL accolades during the season. The Long Island Lizards selected McDermott in the third round of the '09 MLL Draft.

After completing a 13-0 regular season, the Irish defeated Quinnipiac and Ohio State to capture their second consecutive GWLL tournament. The Irish received the No. 7 seed for the 2009 NCAA Championship, yet fell to Maryland, 7-3, in the first round.

In '08, Notre Dame compiled a 14-3 record, including a 4-1 GWLL mark to tie for first. The sixth-seeded Fighting Irish made the most of their first-ever NCAA tournament home game by defeating Colgate 8-7 in overtime to

advance to the quarterfinals, where they were topped by eventual national champion Syracuse, 11-9. Notre Dame concluded the season ranked fifth in the final USILA poll.

The Irish defense came through when it counted most during the '08 campaign. In the title game of the inaugural GWLL tournament, Notre Dame, behind a stellar effort from senior goalie Joey Kemp, shut down #10 Ohio State in a 9-2 triumph to give the Irish the title. On the season, Notre Dame held its competition to six goals or fewer eight times.

Four Irish players, including Kemp and defenseman Sean Dougherty, were tabbed as All-Americans in '08. Kemp became the first goalie in Irish history to be named a first-teamer and Dougherty was a third-team pick. Fellow defenseman Ross Zimmerman received first team all-GWLL honors as he helped the Irish to a three-way tie for the league's regular-season title. In all, six Irish players gamered all-league accolades in '08. Following the season, Dougherty, Kemp and Zimmerman all were drafted into the MLL.

Another piece of hardware that the '08 Irish squad received was the Trophy Award at Notre Dame's seventh annual O.S.C.A.R.S. (Outstanding Student-Athletes Celebrating Achievements and Recognition Showcase). Established by the Office of Student Welfare and Development at Notre Dame, The Trophy Award annually recognizes an athletic team that has demonstrated its commitment and dedication to the community through unparalleled community service to Notre Dame and South Bend. The Irish have been very active in the South Bend area, including a mentorship programs at various schools in the area.

In his first season back with the Irish in '07, Byme helped guide a Notre Dame defensive unit that held opponents to a then program-record 6.66 goals per game, which ranked fourth nationally. The defense played a large role in the Irish posting an 11-4 record overall, including a perfect 5-0 conference mark to win its first outright GWLL title since 2001.

The '07 season saw five Fighting Irish players earn All-America honors. Juniors Dougherty and Kemp were two of those honorees that helped to bolster the stingy Notre Dame defense. Kemp also was named the GWLL Player of the Year and was selected to the all-league first team along with Dougherty, while Zimmerman was tabbed as a second-team all-GWLL performer. The Irish coaching staff also was recognized as the GWLL's staff of the year

Byrne graduated cum laude from UMass Amherst in 1986 with a degree in economics. He was a two-year starter and a three-year letterman in addition to being an in 1986. He was a starter in two NCAA tournament games, including the '86 quarterfinals versus Johns Hopkins.

He earned his MBA from Notre Dame, where he also worked as defensive coordinator for the Fighting Irish. Byrne helped Notre Dame earn its first NCAA tournament berth during the 1990 campaign as the Irish posted a 9-7 record, including a perfect 3-0 mark in the MLA's Great Lakes Conference, which gave them the league title.

Byrne was a four-time All-United States Club Lacrosse Association member with the Brine Lacrosse Club. He was also invited to tryout with the U.S. National Team on three occasions (1989, 1997, 2001), which placed him among the top-30 defenseme in the nation. Other playing accolades for Byrne include being named an All-Lakel Placid Classic performer on 11 occasions and an All-Vail Shootout competitor nine times.

One of his signature years as a player came in '97. That season he was named a Vail Shootout All-Star in the Elite Division along with copping Vail Shootout MVP honors in the Masters Division. Byrne also was named the Lake Placid Tournament Defensive MVP in the Elite Division and was chosen as the Masters Division MVP. Finally, he was invited to the National Team Selection Camp and was the USCLA/Empire League Player of the Year for the Syracuse Lacrosse Club.

Byrne was inducted into the U.S. Lacrosse Hall of Fame — New England Chapter — in 1999 and was the 2001 New Hampshire High School Coach of the Year while at Souhegan High School. He was drafted by the New York Saints of the National Lacrosse League (NLL) in 1991 and played for them in 1992. Byrne also was drafted by the Rochester Knighthawks of the NLL as a defensive forward and went on to win a World Championship with them in 1997.

He continued his professional career following a three-year retirement when the Boston Cannons of the MLL drafted him in 2000. Byrne played for the Cannons from 2000-02, while having the distinction of being the oldest active player in the league at that time. He played in the inaugural MLL Final Four in '01 and made another appearance there the following season.

In addition to his duties at Saint Anselm, Byrne stayed active in the sporting world in several other ways. He served as managing director at Kiltegan Marketing Group, which is an integrated sports marketing services company with clients such as Reebok and the MLL. Byrne also has spent time as the director of marketing for Cybex International and Birne, a major manufacturer of lacrosse equipment. He also owns the Premier Players Lacrosse Camps and is the founder of the Texas Top-99.

Byrne is a native of Levittown, N.Y., where he was an All-Long Island Catholic League lacrosse player at Chaminade High School before his graduation in 1982. He and his wife, Dr. Tracy Byrne, a practicing OB/GYN and a 1990 graduate of Notre Dame, are the parents of three children, Rory, Pierre and Brandon.



# **Assistant Coach**



Matt Karweck, a 2006 Notre Dame graduate, was named assistant coach for the Fighting Irish men's lacrosse team in August of 2012. Karweck played for the Irish from 2003-06 and brings six years of coaching experience with him to his alma mater.

Karweck comes to Notre Dame from Merrimack College, where he spent one season as an assistant coach/offensive coordinator at the NCAA Division II school located in North Andover, Mass. The Warriors posted a 13-3 record in '12 and reached the title game of the Northeast-10 Conference tournament. The Warriors, who were ranked fifth nationally during the season, produced three All-Americans, including the player of the year. Karweck also taught an exercise science lab during the fall semester at Merrimack.

"I'm really excited about Matt coming back," Notre Dame head coach Kevin Corrigan said. "It's great to have one of our former players coming back into the program. As a player, Matt always brought great enthusiasm and a contagious work ethic. He's a guy that really loves Notre Dame and our program. Matt also loves to get on the field and work with the players. He's going to be a tremendous asset to us, especially in working with our younger players."

Prior to his stint at Merrimack, Karweck was an assistant coach at the University of Detroit-Mercy for one season. He was the offensive coordinator for the Titans during the 2011 campaign and helped the second-year program to a 6-10 mark after it went 3-12 in its first season of NCAA Division I play. Detroit also earned its first-ever berth in the Metro Atlantic Athletic Conference (MAAC) tournament and advanced to the title game.

Karweck was the head coach of Indiana University's club lacrosse program from 2007-10. The squad competed in the Men's Collegiate Lacrosse Association (MCLA). He led Indiana to 25 wins in three seasons and was named the 2009 Great Rivers Lacrosse Conference Coach of the Year. While at Indiana, he earned a Master of Science degree in kinesiology and owned and ran Overtime Lacrosse, a summer camp program.

Karweck earned four monograms and tallied 60 goals and 30 assists in 52 games during his playing career at Notre Dame. He received first team all-Great Western Lacrosse League honors as a senior after copping second-team accolades during his junior campaign. Karweck served as one of the senior captains during his final sea-

son. He graduated with a degree in psychology from Notre Dame's College of Arts and Letters.

After graduating from Notre Dame, Karweck competed professionally in England for one season with the Sheffield Steelers in the English Lacrosse Premiership. The Steelers captured the 2006 Bath Eights Tournament Championship. While in England, he also served as a men's lacrosse coach at Sheffield University, and taught lacrosse in the surrounding area for the English Lacrosse Association.

He returned to the United States and played two seasons for the Chicago Machine in Major League Lacrosse.

"It is a dream come true for me to be coaching at Notre Dame," Karweck said. "Not only am I returning to my alma mater, but I also have the privilege to learn from two of the best coaches in the game today, coach Corrigan and coach (Gerry) Byrne. I look forward to contributing to the continued success of the men's lacrosse program. I am extremely honored and proud to again be a part of the Fighting Irish family."

Karweck, a native of Penn Yan, N.Y., attended Penn Yan Academy. He led the team to the Section V Class C High School title all four seasons, as well as the state title in 2001. His wife, Dr. Andrea Karweck, a 2005 graduate of Notile Dame, is currently completing her fellowship in child clinical psychology at Boston Children's Hospital in Boston, Mass.



Matt Karweck earned four monograms with the Irish from 2003-06. He played in 52 career games and tallied 60 goals and 30 assists from his midfield position.





Jason Lamb joined the University of Notre Dame men's lacrosse operations staff in February of 2012. Lamb came to Notre Dame from Adams State College in Colorado.

Lamb was hired as the Director of Lacrosse at Adams State College (ASC) in February of 2010 to oversee the start-up of the ASC men's and women's lacrosse programs. In 2011, the Grizzly men and women opened their inaugural season as members of the newly formed Western Intercollegiate Lacrosse Association (WILA).

During the summer of '11, Lamb was invited to join the Denver Outlaws of Major League Lacrosse as a summer assistant coach. His connection with the Outlaws helped lead to an opportunity for the Grizzlies to play WILA rival Colorado Mesa at Mile High Stadium during the spring of '11.

Prior to his stint at ASC, Lamb was the head coach of the Brigham Young University men's lacrosse team from 1995-2009. At BYU, he posted a 213-69 (.755) record and guided the club program to three Men's Collegiate Lacrosse Association (MCLA) championships and claimed seven Rocky Mountain Lacrosse Conference titles. Lamb was named the 2006 MCLA Coach of the Year and he served as the president of that organization from 1997-2013.

In his position at Notre Dame, Lamb is in charge of the logistics surrounding the team's travel, film, equipment, scheduling, sponsorship, camps/clinics and will also help with improving the experience of the players.

Lamb and his wife, Megan, have five children, Emily, Derek, Devan, Jacob and Shawn.



Volunteer assistant coach Kevin Anderson (left) and Jason Lamb.

# Men's Lacrosse Support Staff



Volunteer Assistant Coach



Media Relations



Steve Sollman

Academic Counseling



Sr. Associate Athletics Director (Men's Lacrosse Administrator)



Mandy Merritt

Sports Medicine



Darin Ottaviani
Marketing Coordinator


Not Pictured:

Bryce Karasiak

Strengh and Conditioning



# UNIVERSITY OF NOTRE DAME Fighting Irish



A 12-10 victory over Virginia sent Notre Dame to Championship Weekend for the second time in three seasons. The Irish finished the 2012 season with a 13-3 record, which included a 6-0 BIG EAST mark.

# **2012 Notre Dame Men's Lacrosse Final Statistics**

OPPONENTS	16	101	66	167	504	.200	280	.556	4	430	36-27.5
TOTALS	16	138	69	207	513	.269	303	.591	9	447	37-27.5
42-Matthew Collins	1-0	0	0	0	0	.000	0	.000	0	0	0-0:00
44-Ben Ashenburg	1-0	0	0	0	0	.000	0	.000	0	0	0-0:00
36-Kyle Runyon	1-0	0	0	0	2	.000	0	.000	0	1	0-0:00
35-Will Gilmartin	1-0	0	0	0	0	.000	0	.000	0	0	0-0:00
25-Brian Buglione	2-0	0	0	0	0	.000	0	.000	0	0	0-0:00
23-Connor McCollough	1-0	0	0	0	1	.000	0	.000	0	0	0-0:00
21-Logan Connolly	1-0	0	0	0	0	.000	0	.000	0	0	0-0:00
14-Michael Rogers	1-0	0	0	0	0	.000	0	.000	0	0	0-0:00
7-Michael Shepardson	1-0	0	0	0	0	.000	0	.000	0	0	0-0:00
6-Chris Prevoznik	1-0	0	0	0	0	.000	0	.000	0	0	0-0:00
5-Colt Power	1-0	0	0	0	0	.000	0	.000	0	0	0-0:00
2-John Scioscia	1-0	0	0	0	0	.000	0	.000	0	1	0-0:00
40-Andrew Gleason	6-0	0	0	0	0	.000	0	.000	0	0	1-0:30
32-Henry Williams	3-0	0	0	0	0	.000	0	.000	0	0	0-0:00
39-Kevin Randall	15-15	0	0	Ö	0	.000	0	.000	Ö	20	5-4:30
22-Devon Dobson	16-0	0	0	0	4	.000	3	.750	0	32	6-4:00
20-Nick Ossello	14-0	0	0	Ö	5	.000	1	.200	Ö	26	1-0:30
9-Matt Miller	16-16	0	1	1	1	.000	0	.000	0	30	2-1:00
4-Stephen O'Hara	16-16	0	0	0	0	.000	0	.000	0	39	1-1:00
50-Ryan Smith	1-0	0	0	Ö	0	.000	0	.000	Ö	0	0-0:00
1-John Kemp	16-16	0	0	0	0	.000	0	.000	0	38	0-0:00
38-Jack Near	16-0	1	0	1	7	.143	2	.286	0	18	2-1:00
13-Tyler Brenneman	12-0	i	2	3	14	.071	7	.500	0	0	1-1:00
41-Quinn Cully	16-0	1	0	1	1	1.000	1	1.000	0	8	1-1:00
27-Tyler Andersen	16-0	1	0	i	2	.500	2	1.000	0	20	2-1:00
19-Tyler Kimball	16-0	2	2	4	21	.095	8	.381	0	1	1-0:30
B-Alex Eaton	11-0	2	1	3	7	.286	2	.286	1	1	0-0:00
10-Bobby Smith	16-1	2	0	2	8	.250	6	.750	0	36	3-1:30
3-Nicholas Beattie	6-1	3	0	3	5	.600	5	1.000	0	4	0-0:00
33-Ryan Mix	16-0	3	0	3	7	.429	6	.857	0	1	0-0:00
31-Liam O'Connor	14-0	3	1	4	7	.429	5	.714	0	43	2-2:00
16-Steve Murphy 17-Will Corrigan	16-0 16-0	5 5	1	6	29 22	.172	15	.379 .682	0	5 4	0-0:00
		-	7	8 12	10 29	.600 .172	8 11	.800 .379	0		1-0:30
24-Eric Keppeler 11-Pat Cotter	15-0 16-0	7 6	1 2	8	24 10	.600	8	.542 .800	0	2	1-0:30
45-Max Pfeifer	16-16	11	-	20 8	45	.244 .292	26 13	.578 .542	0	16 19	0-0:00 0-0:00
28-Conor Doyle	16-15	13	7	20	43	.302	29	.674	1	13	2-2:00
15-Ryan Foley	16-16	13	8	21	49	.265	23	.469	0	9	0-0:00
12-Westy Hopkins	16-16	18	7	25	69	.261	45	.652	0	25	1-0:30
26-Jim Marlatt	16-16	19	12	31	60	.317	42	.700	5	11	0-0:00
18-Sean Rogers	16-16	22	8	30	70	.314	43	.614	2	24	3-2:30
#-Name	GP-GS	G	A	Pts.	Sh	Sh%	SOG	SOG%	Up	GB	Pen-Mi

#-Name	GP-GS	Minutes	GA	GAAvg	Saves	Pct	W	L
1-John Kemp	16-16	966:55	101	6.27	177	.637	13	3
5-Colt Power	1-0	7:16	0	0.00	2	1.000	0	0
TOTALS	16	974:11	101	6.22	179	.639	13	3
OPPONENTS	16	974:11	138	8.50	165	.545	3	13

FACEOFFS		
#-Name	W-L	Pct.
31-Liam O'Connor	94-189	.497
20-Nick Ossello	53-102	.520
17-Will Corrigan	1-5	.200
TOTALS	148-296	.500
MAN-UP OPPORTUNITI	ES ND	OPP
Goals-Opportunities	12-40	5-27
Conversion Percentage	.300	.185
CLEARS	222-248	239-270

.895

GOALS BY PERIOD	1st	2nd	3rd	4th	OT/OT2/OT3	Total
Notre Dame	29	29	31	47	1/0/1	138
Opponents	24	26	22	28	1/0/0	101
SHOTS BY PERIOD	1st	2nd	3rd	4th	OT/OT2/OT3	Total
Notre Dame	116	129	121	141	3/1/2	513
Opponents	114	120	121	139	8/2/0	504

.885

Clear Pct.

Overall: 13-3 H: 6-1, A: 5-0, N: 2-2 BIG EAST: 6-0 (1st) NCAA Semifinalist

**BIG EAST Regular Season Champion** 

2/18	(9) DUKE (2)	W, 7-3
2/26	(2) PENN STATE (20)	L, 3-4 (ot)
3/3	(9) at Drexel (18)	W, 6-5
3/10	(7) at Hofstra (19)	W, 6-5 (ot)
3/18	(7) DENVER (9)	W, 10-9 (3ot)
3/21	(6) at Ohio State	W, 8-7
3/25	(6) RUTGERS *	W, 12-9
4/1	(6) vs. St. John's *\$	W, 13-6
4/7	(6) PROVIDENCE *	W, 9-1
4/15	(6) at Georgetown *	W, 9-7
4/21	(4) at Villanova (11) *	W, 10-7
4/28	(3) SYRACUSE (17) *	W, 8-6

#### BIG EAST Championship (Villanova, Pa.) Semifinal

5/3 (2) vs. St. John's L. 7-8

#### NCAA Championship

## 

	FIRST KOUNA	
5/13	(4) YALE (11)	W, 13-7
	Quarterfinal (Chester, F	Pa.)
5/20	(4) vs. Virginia (5)	W, 12-10
	Semifinal (Foxborough, N	lass.)
5/26	(4) vs. Loyola (1) #	L, 5-7

Home games in **BOLD** CAPS \* - BIG EAST game

\$ - Big City Classic (East Rutherford, N.J.)

#### Conference **Overall** W L Pct. W L Pct. School 1. NOTRE DAME 6 0 1.000 13 3 .813 2. Villanova 4 2 .667 8 .533 3 3 .500 9 .529 3. Syracuse 8 .533 St. John's 3 3 .500 8 7

2012 BIG EAST Standings

Georgetown 3 3 .500 1 5 .167 6. Rutgers 6 9 .400 Providence 1 5 .167 2 12 .143

7

.538 6

## 2012 Notre Dame **USILA All-Americans**

John Kemp (Jr., G) - First Team Kevin Randall (Sr., D) - First Team Matt Miller (Jr., D) - Honorable Mention Jim Marlatt (So., M) - Honorable Mention

#### **BIG EAST AWARDS**

Attack Player of the Year Kevin Cunningham, Villanova Defensive Players of the Year Kevin Randall, Notre Dame Midfielder of the Year Will Mangan, Rutgers Goalkeeper of the Year John Kemp, Notre Dame Coach of the Year Kevin Corrigan, Notre Dame

All-BIG EAST First Team John Kemp, Notre Dame, Jr., G Jim Marlatt, Notre Dame, So., M \*Kevin Randall, Notre Dame, Sr., D \*Sean Rogers, Notre Dame, Sr., A Will Mangan, Rutgers, Sr., M Dillon Ayers, St. John's, Jr., LSM Kieran McArdle, St. John's, So., A Kevin Drew, Syracuse, Sr., SSDM \*Brian Megill, Syracuse, Jr., D Matt Bell, Villanova, Sr., M \*Chris Creighton, Villanova, Sr., D \*Kevin Cunningham, Villanova, Sr., A Jack Rice, Villanova, Jr., A \* - unanimous selection All-BIG EAST Second Team Zack Angel, Georgetown, Sr., M Brian Casey, Georgetown, Jr., A

Gerry Reilly, Georgetown, Sr., SSDM Matt Miller, Notre Dame, Jr., D Max Pfeifer, Notre Dame, Sr., M Terence Leach, St. John's, Sr. M Jeff Lowman, St. John's, Jr., G Bobby Eilers, Syracuse, Sr., M JoJo Marasco, Syracuse, Jr., M Tommy Palasek, Syracuse, Sr., A Thomas Croonquist, Villanova, So., F/O John LoCascio, Villanova, So., LSM

# Michael Vigilante, Villanova, Sr., M C. MARKLAND KELLY AWARD

John Kemp, Jr., G

#### NCAA CHAMPIONSHIP ALL-TOURNAMENT TEAM

John Kemp, Jr., G

TEWAARATON AWARD NOMINEE John Kemp, Jr., G

**USILA SCHOLAR ALL-AMERICA TEAM** 

Kevin Randall, Sr., D **BIG EAST SCHOLAR-ATHLETE** 

SPORT EXCELLENCE AWARD Kevin Randall, Sr., D

SENIOR CLASS AWARD FINALIST Kevin Randall, Sr., D

> **NCAA ELITE 89 AWARD** Tyler Brenneman, So., M

#### Irish in the BIG EAST & NCAA Rankings

	Statistic	BIG EAST	NCAA
John Kemp			
Goals-Against Average	6.27	1st	1st
Save Percentage	.637	1st	1st
Saves Per Game	11.06	2nd	11th
Team	Statistic	BIG EAST	NCAA
Scoring Defense	6.31	1st	1st
Man-Down Defense	.892	1st	1st
Winning Percentage	.813	1st	4th
Scoring Margin	+2.31	1st	13th

#### INDIVIDUAL HIGHS

Points	5	Jim Marlatt	vs. Yale∧
Goals	4	Sean Rogers	vs. Rutgers
Assists	3	Jim Marlatt	at Villanova
Shots	9	Sean Rogers	at Villanova
	9	Sean Rogers	at Hofstra
SOG	6	Jim Marlatt	vs. St. John's
	6	Jim Marlatt	vs. Denver
GB	8	Liam O'Connor	vs. St. John's
FO Won	14	Liam O'Connor	vs. St. John's*
Saves	18	John Kemp	vs. Penn State

	TEAM HIGHS	LOWS
Goals	13 vs. Yale^	3 vs. Penn State
	13 vs. St. John's	
Assists	8 vs. Yale^	1 vs. Penn State
		1 at Drexel
<b>Points</b>	21 vs. Yale^	4 vs. Penn State
Shots	41 vs. Rutgers	21 at Ohio State
	41 vs. Denver	21 vs. Syracuse
SOG	25 vs. Rutgers	11 at Drexel
GB	38 vs. Rutgers	15 vs. Providence
FO Won	14 vs. Rutgers	5 vs. Penn State
	14 vs. St. John's*	5 vs. Providence
F0%	.929 (13-14)	.357 (5-14)
	vs. Loyola^	vs. Providence
Saves	18 vs. Penn State	7 (three times)
Penaltie	<b>s</b> 4 vs. Penn State	0 vs. Duke

#### OPPONENT HIGHS LOWS

4 vs. Yale∧

Goals	10 Virginia^	1 Providence
Assists	9 Virginia^	1 (three times)
Points	19 Virginia ^	2 Providence
Shots	41 Ohio State	18 Providence
GB	39 Yale^	17 Providence
FO Won	14 Denver	1 Loyola^
	14 Yale^	
F0%	.643 (9-14)	.071 (1-14)
	Providence	Loyola^
Saves	18 Penn State	4 Yale^
Penaltie	s 6 Georgetown	1 (five times)

 NCAA Tournament \* - BIG EAST Tournament



#### #2 DUKE 3 **#9 NOTRE DAME 7** February 18, 2012



Arlotta Stadium • Notre Dame, Ind.

Team	1	2	3	4	Total
Duke (1-1)	1	1	0	1	3
Notre Dame (1-0)	0	4	1	2	7

## Scoring Summary

#### First Quarter

DU 1: Josh Dionne (1) from Jordan Wolf (1), 12:41

#### Second Quarter

DU 2: Jordan Wolf (1) unassisted, 10:42

ND 1: Nicholas Beattie (1) unassisted, 9:28 ND 2: Westy Hopkins (1) from Max Pfeifer (1), 3:57

ND 3: Ryan Mix (1) from Max Pfeifer (2), 3:17

ND 4: Jim Marlatt (1) from Westy Hopkins (1), 2:15

#### Third Ouarter

ND 5: Max Pfeifer (1) unassisted, 5:10

#### **Fourth Quarter**

ND 6: Jim Marlatt (2) from Ryan Foley (1), 5:59

ND 7: Max Pfeifer (2) unassisted, 1:05

DU 3: CJ Costabile (1) unassisted, 0:18

#### Individual Scoring (goals-assists)

Duke: Jordan Wolf 1-1, Josh Dionne 1-0, CJ Costabile 1-0

Notre Dame: Max Pfeifer 2-2, Jim Marlatt 2-0, Westy Hopkins 1-1, Nicholas

Beattie 1-0, Ryan Mix 1-0, Ryan Foley 0-1

#### Gnalies

Duke: Dan Wigrizer (L, 58:47, 16 saves, 6 GA)

Kyle Turri (1:13, 0 saves, 1 GA)

Notre Dame: John Kemp (W, 60:00, 14 saves, 3 GA)

#### **Ground Balls**

Duke: CJ Costabile 5, Chris Hipps 4, Christian Walsh 3, Dan Wigrizer 3, Bill Conners 2, David Lawson 2, Will Haus 2, Josh Dionne 1, Justin Turri 1, Robert Rotanz 1, Michael Manley 1, Jake Tripucka 1, Ben Belmont 1

Notre Dame: John Kemp 3, Bobby Smith 3, Liam O'Connor 3, Nicholas Beattie 2, Westy Hopkins 2, Sean Rogers 2, Ryan Foley 2, Kevin Randall 2, Devon Dobson 2, Jack Near 2, Jim Marlatt 1, Stephen O'Hara 1, Matt Miller 1

Duke: CJ Costabile 6-10, Henry Meyer 1-1, Greg DeLuca 0-2 Notre Dame: Liam O'Connor 6-11, Nick Ossello 0-2

Team Stats	DU	ND
Shots	37	38
Ground Balls	27	26
Faceoffs	7-13	6-13
Clears	20-27	21-22
EMO	0-0	0-3
Saves	16	14
Penalties	3/3:00	0/0:00

Attendance: 2.053

#### GAME#2



## #20 PENN STATE 4 #2 NOTRE DAME 3 (OT)

February 26, 2012 Arlotta Stadium • Notre Dame, Ind.

Team	1	2	3	4	OT	Total
Penn State (2-1)	0	2	0	1	1	4
Notre Dame (1-1)	1	1	0	1	0	3

## Scoring Summary

#### First Quarter

ND 1: Quinn Cully (1) from Westy Hopkins (1), 11:57

#### Second Quarter

ND 2: Ryan Foley (1) unassisted, 11:22 PSU 1: Michael Richards (1) unassisted, 9:01 PSU 2: Drew Roper (1) unassisted, 2:40

#### Third Quarter

No Scorina

#### **Fourth Quarter**

PSU 3: Matthew Mackrides (1) from Tom LaCrosse (1), 7:50 ND 3: Ryan Foley (2) unassisted, 3:31

#### **Overtime**

PSU 4: Matthew Mackrides (2) unassisted, 0:02

#### Individual Scoring (goals-assists)

Penn State: Matthew Mackrides 2-0, Drew Roper 1-0, Michael Richards 1-0, Tom LaCrosse 0-1

Notre Dame: Ryan Foley 2-0, Quinn Cully 1-0, Westy Hopkins 0-1

#### Goalies

Penn State: Austin Kaut (W, 63:58, 18 saves, 3 GA) Notre Dame: John Kemp (L, 63:58, 18 saves, 4 GA)

## **Ground Balls**

Penn State: Austin Kaut 4, Nick Dolik 3, Jack Forster 2, Ryan Link 2, Jack Donnelly 2, Drew Roper 2, Michael Richards 2, Matthew Mackrides 2, Shane Sturgis 1, Gavin Ahern 1, Danny Henneghan 1, Kessler Brown 1, Steven Bogert 1, Tom LaCrosse 1, Ryne Sternberg 1, JP Burnside 1 Notre Dame: Nick Ossello 3, Conor Doyle 2, Stephen O'Hara 2, Matt Miller 2, Tyler Andersen 2, Westy Hopkins 1, Jim Marlatt 1, Kevin Randall 1, John Kemp 1, Bobby Smith 1, Steve Murphy 1, Devon Dobson 1, Eric

#### Faceoffs

Penn State: Danny Henneghan 5-10 Notre Dame: Nick Ossello 5-10

Keppeler 1, Quinn Cully 1

Team Stats	PSU	ND
Shots	33	32
Ground Balls	27	20
Faceoffs	5-10	5-10
Clears	19-24	20-22
EM0	0-4	0-2
Saves	18	18
Penalties	2/2:00	4/3:00

Attendance: 1,426



#### **#9 NOTRE DAME 6** #18 DREXEL 5 March 3, 2012



Vidas Field • Philadelphia, Pa.

Team	1	2	3	4	Total
Notre Dame (2-1)	0	1	4	1	6
Drexel (1-3)	2	0	1	2	5

#### Scoring Summary

#### **First Quarter**

DU 1: Ben McIntosh (1) from Brendan Glynn (1), 13:08 (UP)

DU 2: Clifton Simeon (1) from Ryan Belka (1), 7:00

#### **Second Quarter**

ND 1: Conor Dovle (1) unassisted, 12:23

#### Third Ouarter

ND 2: Jim Marlatt (1) unassisted, 13:30

ND 3: Sean Rogers (1) from Conor Doyle (1), 7:47

ND 4: Westy Hopkins (1) unassisted, 5:09

DU 3: Aaron Prosser (1) from Kevin Stockel (1), 3:33

#### ND 5: Tyler Kimball (1) unassisted, 2:06 **Fourth Quarter**

DU 4: Aaron Prosser (2) from Brendan Glynn (2), 13:09

DU 5: Robert Church (1) from Kyle Bergman (1), 6:18

ND 6: Sean Rogers (2) unassisted, 4:42

### Individual Scoring (goals-assists)

Notre Dame: Sean Rogers 2-0, Conor Doyle 1-1, Westy Hopkins 1-0, Jim Marlatt 1-0, Tyler Kimball 1-0

Drexel: Aaron Prosser 2-0, Robert Church 1-0, Clifton Simeon 1-0, Ben McIntosh 1-0, Brendan Glynn 0-2, Kyle Bergman 0-1, Kevin Stockel 0-1, Rvan Belka 0-1

Notre Dame: John Kemp (W, 60:00, 9 saves, 5 GA) Drexel: Mark Manos (L. 60:00, 5 saves, 6 GA)

Notre Dame: John Kemp 5, Sean Rogers 3, Bobby Smith 3, Liam O'Connor 3, Kevin Randall 2, Devon Dobson 2, Stephen O'Hara 1, Matt Miller 1, Max Pfeifer 1, Eric Keppeler 1, Tyler Andersen 1, Quinn Cully 1

Drexel: Robert Church 4, Frank Tufano 3, Deven Thomas 3, Matt Dusek 2, Chris Farguhar 2, Kevin Stockel 2, Mark Manos 1, Dana Wilber 1, Brian Teuber 1, Kyle Bergman 1, Jared Boudreau 1, Andrew Collins 1, Ryan Belka 1, Ben McIntosh 1, Tyler Houchins 1

Notre Dame: Liam O'Connor 6-14, Nick Ossello 0-1

Drexel: Deven Thomas 7-13, Donald Dalton 1-1, Chris Frederick 1-1

Team Stats	ND	DU
Shots	25	30
Ground Balls	24	25
Faceoffs	6-15	9-15
Clears	19-22	13-14
EM0	0-1	1-3
Saves	9	5
Penalties	3/2:00	1/0:30

Attendance: 1,048

#### GAME#4



## **#7 NOTRE DAME 6** #19 HOFSTRA 5 (OT)



March 10, 2012

Team	1	2	3	4	OT.	Total
Notre Dame (3-1)	1	2	0	2	1	6
Hofstra (2-3)	1	0	2	2	0	5

#### Scoring Summary

#### First Quarter

ND 1: Jim Marlatt (1) from Sean Rogers (1), 5:11 HU 1: Ian Braddish (1) from Adrian Sorichetti (1), 3:28

#### **Second Quarter**

ND 2: Sean Rogers (1) from Jim Marlatt (1), 14:05

ND 3: Westy Hopkins (1) unassisted, 9:10

#### Third Quarter

HU 2: Lance Yapor (1) unassisted, 9:09 HU 3: Lance Yapor (2) unassisted, 5:34

## Fourth Quarter

HU 4: Lance Yapor (3) unassisted, 5:17

ND 4: Jim Marlatt (2) from Ryan Foley (1), 1:02

ND 5: Sean Rogers (2) from Conor Doyle (1), 0:12 HU 5: Torin Varn (1) from Adrian Sorichetti (1), 0:04

#### Overtime 0

ND 6: Sean Rogers (3) from Jim Marlatt (2), 2:41

#### Individual Scoring (goals-assists)

Notre Dame: Sean Rogers 3-1, Jim Marlatt 2-2, Westy Hopkins 1-0, Ryan Foley 0-1, Conor Doyle 0-1

Hofstra: Lance Yapor 3-0, Ian Braddish 1-0, Torin Varn 1-0, Adrian Sorichetti 0-2

#### Goalies

Notre Dame: John Kemp (W, 61:19, 8 saves, 5 GA) Hofstra: Andrew Gyozden (L. 61:19, 7 saves, 6 GA)

Notre Dame: Westy Hopkins 5, Liam O'Connor 3, Matt Miller 2, Kevin Randall 2, Devon Dobson 2, John Kemp 1, Sean Rogers 1, Conor Doyle 1, Max Pfeifer 1, Will Corrigan 1, Tyler Andersen 1

Hofstra: Andrew Gvozden 5, Steve Romano 4, Lance Yapor 3, John Antoniades 3, Ryan Rielly 3, Adrian Sorichetti 1, Michael Hamilton 1, A.J. Leary 1

#### Faceoffs

Notre Dame: Liam O'Connor 7-15 Hofstra: John Antoniades 8-15

Team Stats	ND	HU
Shots	31	28
Ground Balls	20	21
Faceoffs	7-15	8-15
Clears	18-18	15-16
EM0	0-1	0-2
Saves	8	7
Penalties	2/1:00	1/1:00

Attendance: 4,144



#### #9 DENVER 9 **#7 NOTRE DAME 10 (30T)**

March 18, 2012



Arlotta Stadium • Notre Dame, Ind.

Team	1	2	3	4	OT.	0T2	OT3	Tota
Denver (4-2)	1	3	2	3	0	0	0	9
Notre Dame (4-1)	2	5	1	1	0	0	1	10
			_					

#### Scoring Summary

#### First Quarter

DU 1: Paul Danko (1) from Alex Demopoulos (1), 11:58 (UP)

ND 1: Jim Marlatt (1) from Westy Hopkins (1), 10:24

ND 2: Rvan Foley (1) unassisted, 2:28

#### Second Quarter

ND 3: Sean Rogers (1) from Jim Marlatt (1), 12:34 (UP)

ND 4: Conor Doyle (1) unassisted, 12:25

ND 5: Eric Keppeler (1) from Steve Murphy (1), 11:02

DU 2: Mark Matthews (1) unassisted, 10:20

DU 3: Alex Demopoulos (1) from Jeremy Noble (1), 9:46

ND 6: Alex Eaton (1) from Westy Hopkins (2), 5:14 (UP) DU 4: Alex Demopoulos (2) from Mark Matthews (1), 3:44

ND 7: Max Pfeifer (1) unassisted, 0:31

#### **Third Quarter**

ND 8: Westy Hopkins (1) unassisted, 8:24

DU 5: Cameron Flint (1) from Mark Matthews (2), 6:33

DU 6: Jeremy Noble (1) from Mark Matthews (3), 2:08

# Fourth Quarter

DU 7: Mark Matthews (2) from Eric Law (1), 9:30

DU 8: Wes Berg (1) unassisted, 8:50

ND 9: Jim Marlatt (2) from Max Pfeifer (1), 7:31

DU 9: Jeremy Noble (2) unassisted, 6:17

#### Overtime 1

No Scorina

#### Overtime 2

No Scoring

#### Overtime 3

ND 10: Sean Rogers (2) from Ryan Foley (1), 2:35

#### Individual Scoring (goals-assists)

Denver: Mark Matthews 2-3, Alex Demopoulos 2-1, Jeremy Noble 2-1, Paul Danko 1-0, Wes Berg 1-0, Cameron Flint 1-0, Eric Law 0-1

Notre Dame: Jim Marlatt 2-1, Sean Rogers 2-0, Westy Hopkins 1-2, Ryan Foley 1-1, Max Pfeifer 1-1, Conor Doyle 1-0, Alex Eaton 1-0, Eric Keppeler 1-0, Steve Murphy 0-1

#### Goalies

Denver: Jamie Faus (68:00, 11 saves, 9 GA); Troy Orzech (L, 1:25, 0 saves,

Notre Dame: John Kemp (W, 69:25, 7 saves, 9 GA)

Denver: Cameron Flint 6, Jeremy Noble 6, Jamie Faus 4, Chase Carraro 3, Matt Kramer 3, Eric Law 2, Drew Babb 2, Mike Riis 2, Mark Matthews 1, Alex Demopoulos 1, Carson Cannon 1, Nick Gorman 1, Henry Miketa 1

Notre Dame: Nick Ossello 7, John Kemp 5, Sean Rogers 4, Max Pfeifer 3, Conor Doyle 2, Stephen O'Hara 2, Kevin Randall 2, Bobby Smith 2, Devon Dobson 2, Eric Keppeler 2, Tyler Andersen 2, Ryan Foley 1, Jim Marlatt 1, Pat Cotter 1, Will Corrigan 1

#### Faceoffs

Denver: Chase Carraro 14-25

Notre Dame: Nick Ossello 10-16, Liam O'Connor 1-9

Team Stats	DU	ND
Shots	39	41
Ground Balls	33	37
Faceoffs	14-25	11-25
Clears	17-19	17-18
EM0	1-2	2-3
Saves	11	7
Penalties	3/3:00	2/1:30
Attendance: 3,187		





## #6 NOTRE DAME 8 **OHIO STATE 7**



March 21, 2012 Jesse Owens Memorial Stadium Columbus, Ohio

Team	1	2	3	4	Total	
Notre Dame (5-1)	2	1	3	2	8	
Ohio State (3-5)	2	0	2	3	7	
Scoring Summary						

## First Quarter

ND 1: Conor Doyle (1) unassisted, 10:43

OSU 1: David Planning (1) from Nick Liddil (1), 6:10

ND 2: Tyler Andersen (1) unassisted, 3:13

OSU 2: Adam Trombley (1) from Dominique Alexander (1), 1:03

#### Second Quarter

ND 3: Sean Rogers (1) from Westy Hopkins (1), 4:30

#### Third Quarter

ND 4: Max Pfeifer (1) from Conor Doyle (1), 9:43

OSU 3: Logan Schuss (1) unassisted, 7:32

ND 5: Max Pfeifer (2) unassisted, 3:33

OSU 4: Jesse King (1) unassisted, 2:17

ND 6: Pat Cotter (1) unassisted, 1:12

#### **Fourth Quarter**

ND 7: Tyler Brenneman (1) unassisted, 10:42

OSU 5: Jesse King (2) from Logan Schuss (1), 6:07

OSU 6: Turner Evans (1) from Logan Schuss (2), 2:22

ND 8: Liam O'Connor (1) unassisted, 2:15

OSU 7: Reegan Comeault (1) from Tyler Frederick (1), 0:19

## Individual Scoring (goals-assists)

Notre Dame: Max Pfeifer 2-0, Conor Doyle 1-1, Sean Rogers 1-0, Liam O'Connor 1-0, Pat Cotter 1-0, Tyler Brenneman 1-0, Tyler Andersen 1-0, Westy Hopkins 0-1

Ohio State: Jesse King 2-0, Logan Schuss 1-2, Turner Evans 1-0, Reegan Comeault 1-0, David Planning 1-0, Adam Trombley 1-0, David Planning 1-0, Nick Liddil 0-1, Tyler Frederick 0-1, Dominique Alexander 0-1

#### Goalies

Notre Dame: John Kemp (W. 60:00, 17 saves, 7 GA) Ohio State: Greg Dutton (L, 60:00, 7 saves, 8 GA)

Notre Dame: Stephen O'Hara 5, John Kemp 4, Bobby Smith 3, Liam O'Connor 3, Westy Hopkins 2, Devon Dobson 2, Jack Near 2, Jim Marlatt 1, Kevin Randall 1, Nick Ossello 1, Tyler Andersen 1

Ohio State: Shawn Kaplan 5, Greg Dutton 4, Jesse King 3, Kevin Mack 3, Joe Bonanni 2, Darius Bowling 2, Mike Smail 1, Tyler Frederick 1, Logan Schuss 1, Dominique Alexander 1, Keenan Ochwat 1, Adam Trombley 1, Reegan Comeault 1, Joe Meurer 1, Matt Kawamoto 1, Michael Italiano 1, Patrick Toohey 1, Dan Wertz 1

#### Faceoffs

Notre Dame: Liam O'Connor 4-13, Nick Ossello 3-6

Ohio State: Shawn Kaplan 12-19

Team Stats	ND	OSU
icaiii Stats	NV	030
Shots	21	41
Ground Balls	25	31
Faceoffs	7-19	12-19
Clears	14-19	11-12
EM0	0-3	0-3
Saves	17	7
Penalties	3/2:30	3/1:30

Attendance: 932



#### RUTGERS 9 #6 NOTRE DAME 12 March 25, 2012



Arlotta Stadium • Notre Dame, Ind.

Team	1	2	3	4	Total
Rutgers (4-5)	1	4	3	1	9
Notre Dame (6-1)	5	2	2	3	12

#### Scoring Summary

#### **First Quarter**

ND 1: Jim Marlatt (1) unassisted, 13:36

ND 2: Pat Cotter (1) from Will Corrigan (1), 8:16

RU 1: Will Mangan (1) from Nick DePaolera (1), 6:33

ND 3: Liam O'Connor (1) unassisted, 6:25

ND 4: Steve Murphy (1) unassisted, 3:52

ND 5: Eric Keppeler (1) unassisted, 0:49

#### Second Quarter

ND 6: Ryan Foley (1) from Jim Marlatt (1), 11:09

RU 2: Michael Diehl (1) unassisted, 10:18

RU 3: Will Mangan (2) from Nicholas Zerrillo (1), 8:14

ND 7: Will Corrigan (1) unassisted, 5:23

RU 4: Zachary Zenda (1) unassisted, 3:17

RU 5: Nick DePaolera (1) from Scott Klimchak (1), 2:29

#### **Third Quarter**

RU 6: Scott Klimchak (1) from Will Mangan (1), 13:16

ND 8: Sean Rogers (1) unassisted, 10:22

RU 7: Scott Klimchak (2) from Nick DePaolera (2), 5:25

ND 9: Sean Rogers (2) unassisted, 3:33 (UP)

RU 8: Nick DePaolera (2) unassisted, 0:16

#### **Fourth Quarter**

ND 10: Jim Marlatt (2) from Ryan Foley (1), 13:27

ND 11: Sean Rogers (3) unassisted, 12:11

ND 12: Sean Rogers (4) from Ryan Foley (2), 3:12

RU 9: Michael Diehl (2) unassisted, 2:38

#### Individual Scoring (goals-assists)

Rutgers: Nick DePaolera 2-2, Scott Klimchak 2-1, Will Mangan 2-1, Michael Diehl 2-0, Zachary Zenda 1-0, Nicholas Zerrillo 0-1

Notre Dame: Sean Rogers 4-0, Jim Marlatt 2-1, Ryan Foley 1-2, Will Corrigan 1-1, Pat Cotter 1-0, Steve Murphy 1-0, Eric Keppeler 1-0, Liam O'Connor 1-0

#### Gnalies

Rutgers: Steven Lusby (L, 60:00, 13 saves, 12 GA)

Notre Dame: John Kemp (W, 60:00, 7 saves, 9 GA)

#### Ground Balls

Rutgers: Will Mangan 4, Nick Contino 3, Joseph Nardella 3, Jacob Fradkin 2, Brian Goss 2, Nick DePaolera 1, Michael Diehl 1, Anthony Terranova 1, Andrew Parrilla 1, Kevin Hover 1

Notre Dame: Stephen O'Hara 4, Bobby Smith 4, Liam O'Connor 4, Westy Hopkins 3, Sean Rogers 3, Max Pfeifer 3, Matt Miller 3, Eric Keppeler 3, Jim Marlatt 2, Steve Murphy 2, Quinn Cully 2, Conor Doyle 1, Kevin Randall 1, Will Corrigan 1, Nick Ossello 1, Jack Near 1

#### Faceoffs

Rutgers: Joseph Nardella 11-22, Blake Burkhart 0-3 Notre Dame: Liam O'Connor 9-18, Nick Ossello 5-7

Team Stats	RU	ND	
Shots	30	41	
Ground Balls	19	38	
Faceoffs	11-25	14-25	
Clears	17-19	15-20	
EM0	0-3	1-2	
Saves	13	7	
Penalties	2/1:00	3/2:30	

Attendance: 1.844

#### GAME#8



#### #6 NOTRE DAME 13 ST. JOHN'S 6



Konica Minolta Big City Classic April 1, 2012

MetLife Stadium • East Rutherford, N.J.

Team	1	2	3	4	Total
Notre Dame (7-1)	2	1	4	6	13
St. John's (5-4)	1	3	1	1	6

## Scoring Summary

#### First Quarter

ND 1: Westy Hopkins (1) unassisted, 14:00

SJ 1: Kevin Cernuto (1) unassisted, 3:00 ND 2: Conor Doyle (1) unassisted, 2:09

#### Second Quarter

SJ 2: Harry Kutner (1) from Terence Leach (1), 14:14

SJ 3: Ryan Fitzgerald (1) from Kieran McArdle (1), 6:44

ND 3: Eric Keppeler (1) unassisted, 5:09

SJ 4: Ryan Fitzgerald (2) from Kevin Cernuto (1), 0:07

#### Third Ouarter

ND 4: Ryan Foley (1) unassisted, 14:15

ND 5: Eric Keppeler (2) from Steve Murphy (1), 11:29

ND 6: Conor Doyle (2) unassisted, 5:54

SJ 5: Terence Leach (1) from Kieran McArdle (2), 5:07

ND 7: Will Corrigan (1) unassisted, 0:06

#### **Fourth Quarter**

ND 8: Jim Marlatt (1) from Conor Doyle (1), 12:34 (UP)

ND 9: Jim Marlatt (2) from Ryan Foley (1), 11:51

ND 10: Jim Marlatt (3) unassisted, 11:15

ND 11: Liam O'Connor (1) unassisted, 11:08

ND 12: Steve Murphy (1) unassisted, 5:57

ND 13: Pat Cotter (1) unassisted, 4:20

SJ 6: Kieran McArdle (1) unassisted, 3:36

#### Individual Scoring (goals-assists)

Notre Dame: Jim Marlatt 3-0, Conor Doyle 2-1, Eric Keppeler 2-0, Ryan Foley 1-1, Steve Murphy 1-1, Westy Hopkins 1-0, Pat Cotter 1-0, Will Corrigan 1-0. Liam O'Connor 1-0

**St. John's:** Ryan Fitzgerald 2-0, Kieran McArdle 1-2, Kevin Cernuto 1-1, Terence Leach 1-1, Harry Kutner 1-0

#### Goalies

Notre Dame: John Kemp (W, 60:00, 10 saves, 6 GA) St. John's: Jeff Lowman (L, 60:00, 10 saves, 13 GA)

#### **Ground Balls**

Notre Dame: Devon Dobson 6, Stephen O'Hara 4, Bobby Smith 4, Liam O'Connor 4, Matt Miller 2, Jack Near 2, Sean Rogers 1, John Kemp 1, Kevin Randall 1, Eric Keppeler 1

St. John's: Dillon Ayers 9, Terence Leach 3, Ryan Fitzgerald 2, Jordan Rothman 2, Connor Mullen 2, Kieran McArdle 1, Colin Keegan 1, Kevin Cernuto 1, Harrison Freid 1, Joe Addona 1, Jeff Lowman 1, Matt Hurst 1, Brandon Ayers 1, Andrew Viscusi 1, Keith Switzer 1

#### Faceoff

Notre Dame: Liam O'Connor 9-16, Nick Ossello 1-6

St. John's: Jordan Rothman 12-22

Team Stats	ND	SJ
Shots	36	28
Ground Balls	26	28
Faceoffs	10-22	12-22
Clears	15-16	13-15
EMO	1-2	0-2
Saves	10	10
Penalties	2/1:00	2/1:00

Attendance: 25.934



## GAME#9 **PROVIDENCE 1** #6 NOTRE DAME 9 April 7, 2012



Arlotta Stadium • Notre Dame, Ind.

Team	1	2	3	4	Total
Providence (1-9)	0	1	0	0	1
Notre Dame (8-1)	2	2	2	3	9
	Scori	ng Summ	ary		

#### First Quarter

ND 1: Jim Marlatt (1) from Westy Hopkins (1), 9:54 (UP)

ND 2: Westy Hopkins (1) from Sean Rogers (1), 8:47

#### Second Quarter

ND 3: Westy Hopkins (2) unassisted, 12:51

PC 1: Peter Wujciak (1) from Jake Nolan (1), 11:57 ND 4: Ryan Mix (1) from Jim Marlatt (1), 7:07

#### **Third Quarter**

ND 5: Westy Hopkins (3) from Jim Marlatt (2), 13:12

ND 6: Conor Doyle (1) from Sean Rogers (1), 7:35

#### **Fourth Ouarter**

ND 7: Rvan Foley (1) from Max Pfeifer (1), 12:53

ND 8: Conor Dovle (2) unassisted, 12:00

ND 9: Alex Eaton (1) unassisted, 3:16

#### Individual Scoring (goals-assists)

Providence: Peter Wujciak 1-0, Jake Nolan 0-1

Notre Dame: Westy Hopkins 3-1, Conor Doyle 2-0, Jim Marlatt 1-2, Ryan Foley 1-0, Alex Eaton 1-0, Ryan Mix 1-0, Sean Rogers 0-2, Max Pfeifer 0-1

Providence: Christian Dzwilewski (L, 54:25, 11 saves, 8 GA); Tyler Himes (2:19, 0 saves, 1 GA); Peter Badgley (3:16, 1 save, 0 GA)

Notre Dame: John Kemp (W, 52:44, 7 saves, 1 GA); Colt Power (7:16, 2 saves, 0 GA)

#### **Ground Balls**

Providence: Jake Nolan 3, Andrew Bromley 3, Sean Wright 2, Andrew Sypek 2, Greg Fitzmaurice 2, Zachary Rogers 1, Samuel Butts 1, Nicholas Martone 1, Giancarlo Sangiacomo 1, Jake Jacevicius 1

Notre Dame: Sean Rogers 3, Jack Near 3, Ryan Foley 1, Stephen O'Hara 1, Matt Miller 1, John Kemp 1, John Scioscia 1, Nick Ossello 1, Devon Dobson 1, Eric Keppeler 1, Kyle Runyon 1

#### Faceoffs

Providence: Andrew Bromley 5-8, Ryan Shaw 4-6 Notre Dame: Nick Ossello 4-9, Will Corrigan 1-5

Team Stats	PC	ND
Shots	18	37
Ground Balls	17	15
Faceoffs	9-14	5-14
Clears	15-18	22-23
EMO	0-3	1-1
Saves	12	9
Penalties	1/0:30	3/3:30

Attendance: 2.031

#### GAME#10



## #6 NOTRE DAME 9 **GEORGETOWN 7**

April 15, 2012 Multi-Sport Field • Washington, D.C.



Team	1	2	3	4	Total	
Notre Dame (9-1)	1	0	3	5	9	
Georgetown (5-6)	2	3	0	2	7	
Scoring Summary						

#### First Quarter

GU 1: Francis McDonough (1) from Jason McFadden (1), 13:02

ND 1: Eric Keppeler (1) from Steve Murphy (1), 6:16

GU 2: Travis Comeau (1) from Zac Guy (1), 5:23

#### Second Quarter

GU 3: Zac Guy (1) unassisted, 11:45

GU 4: Zack Angel (1) unassisted, 10:15

GU 5: Gerry Reilly (1) unassisted, 6:47

#### Third Quarter

ND 2: Ryan Mix (1) from Sean Rogers (1), 9:23

ND 3: Westy Hopkins (1) unassisted, 8:09

ND 4: Bobby Smith (1) unassisted, 0:01

#### **Fourth Quarter**

ND 5: Max Pfeifer (1) unassisted, 13:56

ND 6: Jim Marlatt (1) from Conor Doyle (1), 12:35 (UP)

ND 7: Eric Keppeler (2) unassisted, 11:08

GU 6: Jason McFadden (1) unassisted, 8:13

ND 8: Ryan Foley (1) from Conor Doyle (2), 4:15

ND 9: Sean Rogers (1) from Max Pfeifer (1), 1:52

GU 7: Zack Angel (2) from Jeff Fountain (1), 0:57

## Individual Scoring (goals-assists)

Notre Dame: Eric Keppeler 2-0, Sean Rogers 1-1, Max Pfeifer 1-1, Westy Hopkins 1-0, Ryan Foley 1-0, Jim Marlatt 1-0, Bobby Smith 1-0, Ryan Mix 1-0, Conor Doyle 0-2, Steve Murphy 0-1

**Georgetown:** Zack Angel 2-0, Zac Guy 1-1, Jason McFadden 1-1, Travis Comeau 1-0, Francis McDonough 1-0, Gerry Reilly 1-0, Jeff Fountain 0-1

#### Goalies

Notre Dame: John Kemp (W, 60:00, 13 saves, 7 GA)

Georgetown: Matt Winter (L, 57:57, 10 saves, 9 GA); CT Fisher (2:03, 0 saves, 0 GA)

### **Ground Balls**

Notre Dame: Devon Dobson 6, Westy Hopkins 4, John Kemp 4, Tyler Andersen 3, Ryan Foley 2, Stephen O'Hara 2, Matt Miller 2, Bobby Smith 2, Eric Keppeler 2, Liam O'Connor 2, Jack Near 2, Sean Rogers 1, Conor Doyle 1, Jim Marlatt 1, Steve Murphy 1

Georgetown: Brian Tabb 5, Bobby Boyle 3, Travis Comeau 2, Zack Angel 2, Chris Nourse 2, Kurt Watkinson 2, Patrick Schmitz 2, Joe Bucci 2, John Urbank 2, Jason McFadden 1, Brennan Bicknese 1, Matt Winter 1, Patrick Murray 1, Francis McDonough 1, Neil McGroarty 1, Gerry Reilly 1

Notre Dame: Liam O'Connor 6-15, Nick Ossello 2-4

Georgetown: Brian Tabb 11-17, Patrick Murray 0-1, Tyler Knarr 0-1

Team Stats	ND	GU
Shots	39	33
Ground Balls	35	29
Faceoffs	8-19	11-19
Clears	20-24	21-21
EM0	1-6	0-3
Saves	13	10
Penalties	3/2:00	6/5:00

Attendance: 2,913



#### #4 NOTRE DAME 10 #11 VILLANOVA 7 April 21, 2012



Villanova Stadium • Villanova, Pa.

Team	1	2	3	4	Total
Notre Dame (10-1)	1	1	4	4	10
Villanova (8-5)	4	0	0	3	7

#### Scoring Summary

#### First Quarter

VU 1: Jack Rice (1) from C.J. Small (1), 13:57

VU 2: Max Hart (1) unassisted, 11:25

VU 3: Kevin Cunningham (1) unassisted, 8:32

VU 4: Nick Doherty (1) from Kevin Cunningham (1), 4:55

ND 1: Conor Doyle (1) unassisted, 4:18

#### Second Quarter

ND 2: Sean Rogers (1) from Steve Murphy (1), 8:57

#### Third Quarter

ND 3: Max Pfeifer (1) from Jim Marlatt (1), 14:36

ND 4: Sean Rogers (2) from Jim Marlatt (2), 13:47

ND 5: Sean Rogers (3) from Jim Marlatt (3), 9:56

ND 6: Will Corrigan (1) unassisted, 6:58

#### Fourth Ouarter

ND 7: Pat Cotter (1) unassisted, 14:17

ND 8: Ryan Foley (1) unassisted, 11:07

VU 5: C.J. Small (1) from Will Casertano (1), 10:42

ND 9: Tyler Kimball (1) from Steve Murphy (2), 10:16

VU 6: Chris Piccirilli (1) from Kevin Cunningham (2), 10:07

VU 7: Max Hart (2) unassisted, 9:18

ND 10: Westy Hopkins (1) from Sean Rogers (1), 1:21

#### Individual Scoring (goals-assists)

Notre Dame: Sean Rogers 3-1, Westy Hopkins 1-0, Conor Doyle 1-0, Ryan Foley 1-0, Max Pfeifer 1-0, Pat Cotter 1-0, Will Corrigan 1-0, Tyler Kimball 1-0, Jim Marlatt 0-3, Steve Murphy 0-2

Villanova: Max Hart 2-0, Kevin Cunningham 1-2, C.J. Small 1-1, Jack Rice 1-0, Chris Piccirilli 1-0, Nick Doherty 1-0, Will Castertano 0-1

Notre Dame: John Kemp (W, 60:00, 10 saves, 7 GA) Villanova: Dan Gutierrez (L, 60:00, 7 saves, 10 GA)

Notre Dame: Nick Ossello 5, Stephen O'Hara 3, Liam O'Connor 3, Westy Hopkins 2, Kevin Randall 2, John Kemp 2, Bobby Smith 2, Eric Keppeler 2, Jack Near 2, Quinn Cully 2, Conor Doyle 1, Jim Marlatt 1, Max Pfeifer 1, Pat Cotter 1, Tyler Kimball 1, Devon Dobson 1, Tyler Andersen 1

Villanova: John Locascio 5, Thomas Croonquist 4, Dan Gutierrez 4, Matt Bell 3, Nick Doherty 3, CJ Burke 2, Kevin Cunningham 1, Michael Vigilante 1, Ryan McDonagh 1, Max Hart 1, Eric Gartner 1, Chris Piccirilli 1, Christopher Conrov 1

#### Faceoffs

Notre Dame: Nick Ossello 9-14, Liam O'Connor 3-7 Villanova: Thomas Croonquist 5-11, Nolan Vihlen 4-10

Team Stats	ND	VU
Shots	32	26
Ground Balls	32	28
Faceoffs	12-21	9-21
Clears	19-19	20-20
EM0	0-1	0-1
Saves	10	7
Penalties	1/0:30	1/0:30

Attendance: 5.807

#### GAME#12



## #17 SYRACUSE 6 **#3 NOTRE DAME 8**

April 28, 2012



Arlotta Stadium • Notre Dame, Ind.

Team	1	2	3	4	Total
Syracuse (7-7)	0	0	3	3	6
Notre Dame (11-1)	3	1	2	2	8

# Scoring Summary

#### First Quarter

ND 1: Jim Marlatt (1) from Max Pfeifer (1), 13:22

ND 2: Westy Hopkins (1) unassisted, 4:31

ND 3: Ryan Foley (1) from Sean Rogers (1), 0:17

#### Second Quarter

ND 4: Pat Cotter (1) from Westy Hopkins (1), 8:18

#### Third Quarter

SU 1: Tim Desko (1) from JoJo Marasco (1), 7:07

SU 2: Joe Moore (1) unassisted, 4:51

ND 5: Steve Murphy (1) from Sean Rogers (2), 3:16

SU 3: JoJo Marasco (1) from Bobby Eilers (1), 0:33

ND 6: Ryan Foley (2) from Conor Doyle (1), 0:01

#### Fourth Quarter

SU 4: JoJo Marasco (2) unassisted, 14:20

ND 7: Sean Rogers (1) from Ryan Foley (1), 13:15

SU 5: Tim Desko (2) from Bobby Eilers (2), 9:37

SU 6: Bobby Eilers (1) from Tommy Palasek (1), 7:43

ND 8: Will Corrigan (1) from Tyler Brenneman (1), 7:10

#### Individual Scoring (goals-assists)

Syracuse: JoJo Marasco 2-1, Tim Desko 2-0, Bobby Eilers 1-2, Joe Moore 1-0, Tommy Palasek 0-1

Notre Dame: Ryan Foley 2-1, Sean Rogers 1-2, Westy Hopkins 1-1, Jim Marlatt 1-0, Pat Cotter 1-0, Steve Murphy 1-0, Will Corrigan 1-0, Conor Doyle 0-1, Max Pfeifer 0-1, Tyler Brenneman 0-1

Syracuse: Bobby Wardwell (L, 60:00, 9 saves, 8 GA) Notre Dame: John Kemp (W, 60:00, 11 saves, 6 GA)

#### **Ground Balls**

Syracuse: Bobby Wardwell 5, Kevin Drew 4, Matt Harris 3, Tommy Palasek 2, David Hamlin 2, Brian Megill 2, Ricky Buhr 2, Tim Desko 1, Steve lanzito 1, Brandon Mullins 1, Billy Ward 1, Ryan Barber 1, Ralph D'Agostino 1

Notre Dame: John Kemp 5, Stephen O'Hara 4, Liam O'Connor 3, Sean Rogers 2, Matt Miller 2, Bobby Smith 2, Tyler Andersen 2, Conor Doyle 1, Kevin Randall 1, Steve Murphy 1, Eric Keppeler 1

Syracuse: Ricky Buhr 5-7, Ralph D'Agostino 2-5, Brian Megill 2-3, Drew Jenkins 0-1, Mike Messina 0-1

Notre Dame: Liam O'Connor 8-17

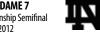
Team Stats	SU	ND
Shots	31	21
Ground Balls	26	24
Faceoffs	9-17	8-17
Clears	15-20	15-19
EMO	1-2	0-1
Saves	9	11
Penalties	1/1:00	2/1:30

Attendance: 4,522



## ST. JOHN'S 8

#### **#2 NOTRE DAME 7 BIG EAST Championship Semifinal**



May 3, 2012 Villanova Stadium • Villanova, Pa.

Team	1	2	3	4	Total
St. John's (8-6)	2	3	3	0	8
Notre Dame (11-2)	1	1	1	4	7

#### Scoring Summary

#### First Quarter

SJ 1: Colin Keegan (1) from Kieran McArdle (1), 12:06

SJ 2: Kieran McArdle (1) unassisted, 9:08

ND 1: Pat Cotter (1) from Tyler Brenneman (1), 6:45

#### Second Quarter

ND 2: Conor Doyle (1) unassisted, 14:31 (UP)

SJ 3: Kieran McArdle (2) from Terence Leach (1), 13:34

SJ 4: Charlie Holenstein (1) from Kieran McArdle (2), 11:09

SJ 5: Harry Kutner (1) from Colin Keegan (1), 6:48

#### **Third Quarter**

SJ 6: Kieran McArdle (3) from Colin Keegan (2), 12:58

ND 3: Westy Hopkins (1) unassisted, 10:14

SJ 7: Ryan Fitzgerald (1) from Kieran McArdle (3), 6:16

SJ 8: Terence Leach (1) from Kieran McArdle (4), 0:48 (UP)

#### Fourth Quarter

ND 4: Ryan Foley (1) unassisted, 13:06

ND 5: Westy Hopkins (2) from Tyler Kimball (1), 12:11

ND 6: Conor Doyle (2) unassisted, 5:04

ND 7: Westy Hopkins (3) unassisted, 2:53

#### Individual Scoring (goals-assists)

St. John's: Kieran McArdle 3-4, Colin Keegan 1-2, Terence Leach 1-1, Ryan Fitzgerald 1-0, Harry Kutner 1-0, Charlie Holenstein 1-0

Notre Dame: Westy Hopkins 3-0, Conor Doyle 2-0, Ryan Foley 1-0, Pat

Cotter 1-0, Tyler Brenneman 0-1, Tyler Kimball 0-1

#### Gnalies

St. John's: Jeff Lowman (W. 60:00, 13 saves, 7 GA) Notre Dame: John Kemp (L, 60:00, 7 saves, 8 GA)

St. John's: Harrison Freid 4, Dillon Avers 4, Kevin Cernuto 2, Terence Leach 2, Harry Kutner 2, Joe Addona 2, Colin Keegan 1, Ryan Fitzgerald 1, Mark DiFrangia 1, Jeff Lowman 1, Matt Hurst 1, Brandon Ayers 1, Andrew Viscusi 1. Charlie Holenstein 1

Notre Dame: Liam O'Connor 8, Matt Miller 5, Westy Hopkins 3, Max Pfeifer 3, John Kemp 2, Bobby Smith 2, Devon Dobson 2, Tyler Andersen 2, Stephen O'Hara 1, Kevin Randall 1, Nicholas Beattie 1, Alex Eaton 1, Eric Keppeler 1

St. John's: Jordan Rothman 4-18 Notre Dame: Liam O'Connor 14-18

Team Stats	SJU	ND
Shots	27	33
Ground Balls	24	32
Faceoffs	4-18	14-18
Clears	17-19	7-9
EM0	1-1	1-2
Saves	13	7
Penalties	2/1:30	1/0:30

Attendance: 3,415

#### GAME#14



#### #11 YALE 7 #4 NOTRE DAME 13

Arlotta Stadium • Notre Dame, Ind.

NCAA Championship First Round May 13, 2012

Team	1	2	3	4	Total
Yale (11-5)	2	2	1	2	7
Notre Dame (12-2)	4	2	4	3	13
Scoring Summary					

#### First Ouarter

ND 1: Sean Rogers (1) from Jim Marlatt (1), 13:20

ND 2: Westy Hopkins (1) from Pat Cotter (1), 9:57

ND 3: Conor Doyle (1) unassisted, 8:05 ND 4: Jack Near (1) unassisted, 6:56

YU 1: Deron Dempster (1) from Matt Gibson (1), 4:07

YU 2: Brandon Mangan (1) unassisted, 2:45

#### Second Quarter

ND 5: Conor Doyle (2) unassisted, 13:50

YU 3: Deron Dempster (2) from Matt Gibson (2), 12:42

YU 4: Deron Dempster (3) from Matt Gibson (3), 7:41

ND 6: Sean Rogers (2) from Max Pfeifer (1), 0:08

#### Third Ouarter

ND 7: Rvan Foley (1) unassisted, 11:53

ND 8: Jim Marlatt (1) unassisted, 7:50

ND 9: Jim Marlatt (2) from Max Pfeifer (2), 4:13 (UP)

ND 10: Will Corrigan (1) from Pat Cotter (2), 1:16 YU 5: Deron Dempster (4) from Matt Gibson (4), 0:41 (UP)

#### **Fourth Quarter**

YU 6: Brandon Mangan (2) from Mark Dobrosky (1), 6:36

ND 11: Nicholas Beattie (1) from Jim Marlatt (2), 5:56

ND 12: Jim Marlatt (3) from Ryan Foley (1), 5:15

YU 7: Matt Gibson (1) unassisted, 4:00

ND 13: Max Pfeifer (1) from Sean Rogers (1), 1:10

#### Individual Scoring (goals-assists)

Yale: Deron Dempster 4-0, Brandon Mangan 2-0, Matt Gibson 1-4, Mark Dobrosky 0-1

Notre Dame: Jim Marlatt 3-2, Sean Rogers 2-1, Conor Dovle 2-0, Max Pfeifer 1-2, Ryan Foley 1-1, Westy Hopkins 1-0, Nicholas Beattie 1-0, Will Corrigan 1-0, Jack Near 1-0, Pat Cotter 0-2

#### Goalies

Yale: Jack Meyer (L, 40:47, 4 saves, 9 GA); Eric Natale (19:13, 0 saves, 4 GA) Notre Dame: John Kemp (W, 60:00, 12 saves, 7 GA)

Yale: Dylan Levings 10, Matt Gibson 5, Peter Johnson 4, Mark Dobrosky 4, Brandon Mangan 2, Matt Miller 2, Harry Kucharczyk 2, Alex Otero 2, Colin Flaherty 2, Deron Dempster 2, Greg Mahony 1, Ryan McCarthy 1, Michael McCormack 1, Jimmy Craft 1

Notre Dame: Stephen O'Hara 4, Devon Dobson 4, Bobby Smith 3, Eric Keppeler 3, Tyler Andersen 3, Max Pfeifer 2, Kevin Randall 2, John Kemp 2, Liam O'Connor 2, Sean Rogers 1, Conor Doyle 1, Ryan Foley 1, Matt Miller 1, Will Corrigan 1, Jack Near 1

#### Faceoffs

Yale: Dylan Levings 14-23

Notre Dame: Nick Ossello 5-12, Liam O'Connor 4-11

Team Stats	YU	ND
Shots	37	23
Ground Balls	39	31
Faceoffs	14-23	9-23
Clears	13-16	20-21
EM0	1-4	1-2
Saves	4	12
Penalties	3/2:00	4/2:00
Attendance 1 FO2		

Attendance: 1.503



#### #5 VIRGINIA 10 #4 NOTRE DAME 12

NCAA Championship Quarterfinal May 20, 2012



PPL Park • Chester, Pa.

Team	1	2	3	4	Total
Virginia (12-4)	3	1	2	4	10
Notre Dame (13-2)	3	3	0	6	12

#### **Scoring Summary**

#### **First Quarter**

ND 1: Max Pfeifer (1) unassisted, 13:38

ND 2: Conor Doyle (1) unassisted, 11:25

VA 1: Colin Briggs (1) from Matt White (1), 10:30

ND 3: Westy Hopkins (1) from Max Pfeifer (1), 4:24

VA 2: Chris Bocklet (1) from Steele Stanwick (1), 3:38

VA 3: Rob Emery (1) unassisted, 1:19

#### Second Quarter

VA 4: Rob Emery (2) from Steele Stanwick (2), 9:08

ND 4: Max Pfeifer (2) from Jim Marlatt (1), 7:07

ND 5: Sean Rogers (1) from Steve Murphy (1), 4:12

ND 6: Steve Murphy (1) from Tyler Kimball (1), 2:16

#### Third Quarter

VA 5: Chris Bocklet (2) from Pat Harbeson (1), 4:26

VA 6: Owen Van Arsdale (1) from Steele Stanwick (3), 2:10

## Fourth Quarter

ND 7: Bobby Smith (1) unassisted, 14:42

VA 7: Steele Stanwick (1) from Chris LaPierre (1), 14:31

ND 8: Steve Murphy (2) from Eric Keppeler (1), 12:35

VA 8: Colin Briggs (2) from Steele Stanwick (4), 11:03

ND 9: Ryan Foley (1) unassisted, 7:41

ND 10: Eric Keppeler (1) from Steve Murphy (2), 4:13

ND 11: Sean Rogers (2) unassisted, 3:25

ND 12: Max Pfeifer (3) unassisted, 1:36

VA 9: Matt White (1) from Steele Stanwick (5), 1:19

VA 10: Steele Stanwick (2) from Matt White (2), 0:59

#### Individual Scoring (goals-assists)

**Virginia:** Steele Stanwick 2-5, Chris Bocklet 2-0, Rob Emery 2-0, Colin Briggs 2-0, Matt White 1-2, Owen Van Arsdale 1-0, Pat Harbeson 0-1, Chris LaPierre 0-1

**Notre Dame:** Max Pfeifer 3-1, Steve Murphy 2-2, Sean Rogers 2-0, Eric Keppeler 1-1, Westy Hopkins 1-0, Conor Doyle 1-0, Ryan Foley 1-0, Bobby Smith 1-0, Jim Marlatt 0-1, Tyler Kimball 0-1

#### Goalies Virginia: F

Virginia: Rob Fortunato (L. 60:00, 8 saves, 12 GA)

Notre Dame: John Kemp (W, 60:00, 14 saves, 10 GA)

#### Ground Balls

Virginia: Chris Clements 5, Chris LaPierre 5, Chris Bocklet 4, Rob Emery 3, Bobby Hill 3, Harry Prevas 2, Scott McWilliams 2, Wyatt Melzer 2, Matt White 1, Steele Stanwick 1, Matt Lovejoy 1, Ryan Tucker 1, Owen Van Arsdale 1
Notre Dame: Nick Ossello 7, Matt Miller 5, Conor Doyle 3, Bobby Smith 3, Westy Hopkins 2, Jim Marlatt 2, Max Pfeifer 2, Stephen O'Hara 2, Quinn Cully 2, Sean Rogers 1, Kevin Randall 1, Devon Dobson 1, Eric Keppeler 1, Liam O'Connor 1, Ryan Mix 1

#### Faceoffs

Virginia: Ryan Benincasa 12-23, Mick Parks 1-3
Notre Dame: Nick Ossello 8-14, Liam O'Connor 5-12

Team Stats	UVA	ND
Shots	38	35
Ground Balls	31	34
Faceoffs	13-26	13-26
Clears	16-16	14-15
EM0	0-1	0-3
Saves	8	14
Penalties	3/2:30	1/1:00
A I 10 770		

Attendance: 10,770

#### GAME#16



#### #4 NOTRE DAME 5 #1 LOYOLA 7



NCAA Championship Semifinal May 26, 2012 Gillette Stadium • Foxborough, Mass.

Team	1	2	3	4	Tota
Notre Dame (13-3)	1	2	0	2	5
Loyola (17-1)	2	3	2	0	7

#### Scoring Summary

#### First Quarter

LU 1: Eric Lusby (1) from Chris Layne (1), 11:26

ND 1: Jim Marlatt (1) from Alex Eaton (1), 7:31 (UP)

LU 2: Eric Lusby (2) unassisted, 3:21

#### **Second Quarter**

LU 3: Davis Butts (1) from Eric Lusby (1), 12:59

LU 4: Eric Lusby (3) from Justin Ward (1), 10:47 ND 2: Westy Hopkins (1) unassisted, 2:10

ND 3: Nicholas Beattie (1) from Liam O'Connor (1), 2:04

LU 5: Josh Hawkins (1) unassisted, 0:03

## Third Quarter

LU 6: Eric Lusby (4) from Mike Sawyer (1), 14:39

LU 7: Eric Lusby (5) unassisted, 11:40

#### **Fourth Quarter**

ND 4: Sean Rogers (1) from Matt Miller (1), 7:18

ND 5: Westy Hopkins (2) unassisted, 6:28

#### Individual Scoring (goals-assists)

Notre Dame: Westy Hopkins 2-0, Sean Rogers 1-0, Jim Marlatt 1-0, Nicholas Beattie 1-0, Matt Miller 0-1, Alex Eaton 0-1, Liam O'Connor 0-1 Loyola: Eric Lusby 5-1, Davis Butts 1-0, Josh Hawkins 1-0, Mike Sawyer 0-1, Justin Ward 0-1, Chris Layne 0-1

#### Goalies

Notre Dame: John Kemp (L, 60:00, 13 saves, 7 GA) Loyola: Jack Runkel (W, 60:00, 15 saves, 5 GA)

#### **Ground Balls**

Notre Dame: Liam O'Connor 4, Stephen O'Hara 3, Matt Miller 3, Jack Near 3, Ryan Foley 2, Sean Rogers 2, John Kemp 2, Bobby Smith 2, Tyler Andersen 2, Westy Hopkins 1, Jim Marlatt 1, Kevin Randall 1, Nicholas Beattie 1, Nick Ossello 1

Loyola: Joe Fletcher 7, Scott Ratliff 4, Dylan Grimm 3, Sean O'Sullivan 2, Jack Runkel 2, Eric Lusby 1, Davis Butts 1, Josh Hawkins 1, Pat Byrnes 1, Nikko Pontrello 1, Phil Dobson 1, Pat Laconi 1

#### Farenffs

**Notre Dame:** Liam O'Connor 12-13, Nick Ossello 1-1 **Loyola:** J.P. Dalton 1-12, Scott Ratliff 0-2

Team Stats	ND	LU
Shots	28	28
Ground Balls	28	25
Faceoffs	13-14	1-14
Clears	15-18	19-20
EMO	1-2	0-3
Saves	13	15
Penalties	3/3:00	2/1:30

Attendance: 31,774

# **Graduated Seniors**



#3 NICHOLAS BEATTIE

Attackman 5-9 • 175 Columbus, Ohio

Worthington Kilbourne High School

17

#### **HONORS & AWARDS**

• Team Captain (2012)

Served as a team captain during his senior season . . . played in 41 career games, including 23 starts . . . tallied 40 points on 28 goals and 12 assists . . . 25 ground balls . . . missed a good portion of his senior season with a knee injury . . . earned three monograms.

AS A SENIOR (2012): One of three team captains ... played in six games, including one start ... missed a good portion of the season due to a knee injury ... notched three goals and four ground balls . . . started the season opener against Duke but suffered the knee injury on the play in which scored the team's first goal of the campaign ... the tally sliced Notre Dame's deficit to one and the Irish went on to defeat the Blue Devils, 7-3 ... missed the next nine games due to the injury ... returned to action in the 10-7 win over Villanova ... scored his second goal of the season in a 13-7 win over Yale in the first round of the NCAA Championship ... pulled Notre Dame back to within one goal (4-3) with a tally in the second quarter of a 7-5 setback to Loyola in the semifinals of the NCAA Championship ... earned his third

AS A JUNIOR (2011): Played in all 14 games, including 10 starts . . . tallied nine points on eight goals and one assist . . . picked up six ground balls . . . netted a goal in a 6-2 win at Penn State . . . assisted on a score in an 11-7 triumph of Drexel . . . put the Irish up 8-7 midway through the third quarter in an eventual 10-9 win at Denver . . . scored goals in back-to-back BIG EAST victories

against Rutgers (8-3) and Villanova (12-8) ... matched a career-high total two goals in a 14-3 win at Providence ... also registered two goals in a 13-6 triumph of Penn in the first round of the NCAA Championship ... earned his second monogram.

AS A SOPHOMORE (2010): Played in 13 games, including 12 starts ... missed four games due to injury ... compiled career-high totals in goals (11) and assists (8) ... also picked up a career-best 11 ground balls . . . scored a goal in the 11-7 season-opening victory at Duke ... tallied a career-high two goals to help the Irish down Penn State, 12-8 ... picked up a ground ball and forced one turnover in an 11-9 triumph of Loyola ... opened BIG EAST play with one goal and one assist in a 10-8 setback to Rutgers ... one goal and two assists in an 11-8 loss at Georgetown . . . two goals and one assist in an 11-3 victory over Providence ... also picked up ground balls to help the Irish down the Friars . . . notched a goal and an assist in a 13-6 win at St. John's ... registered another three-point game with one goal and two assists in a 12-6 loss to Syracuse . . . upped his goal streak to six games in wins over Princeton (8-5) and Maryland (7-5) in the first two rounds of the NCAA Championship . . . saw his point streak reach seven games with an assist in a 12-7 besting of Cornell in the semifinals of the NCAA Championship ... earned his first monogram.

AS A FRESHMAN (2009): Played in eight games ... tallied nine points on six goals and three assists ... picked up four ground balls ... scored a goal in his collegiate debut, a 19-7 win over Dartmouth . . . also picked up one ground ball against the Big Green ... produced a five-game goal streak beginning with a tally in a 10-2 triumph of Quinnipiac ... also assisted on a goal against the Bobcats ... registered a goal and an assist in a 12-2 victory over St. John's . . . deposited a goal in a 14-8 win at Ohio State in a return to his home state . . . recorded a goal and an assist along with picking up two ground balls in a 7-4 besting of Quinnipiac in the semifinals of the GWLL tournament ... tallied a goal in a 16-7 win over Ohio State in the title game of the conference tournament.

**PREP AND PERSONAL:** A three-time all-state performer in lacrosse at Worthington Kilbourne ... first-team all-state selection as a junior and

senior, and was a second-team choice as a sophomore . . . as a junior and senior, he was named first team all-Midwest and was named to the all-Midwest second team his sophomore campaign ... three-time all-conference honoree ... tabbed as team offensive MVP as a junior and senior... twotime team captain ... Ohio Capital Conference Player of the Year, OHSLA Division 1 Attackman of the Year and All-American his senior season... ranks second in career goals (149), third in career assists (79), and second in career points (228) at Worthington Kilbourne ... holds the sophomore points record (57) at Worthington Kilbourne ... tallied 105 points his senior season, team was state runner-up... participated in the Top Star Fabulous Forty and the Top-205 All-Star games . . . also competed in the U.S. Lacrosse Senior Showcase ... named to the Takkle.com Top 100 Players in the nation and Inside Lacrosse magazine's #100 overall recruit... during his sophomore lacrosse season, he played former Irish lacrosse player Colin Igoe ... a quarterback on his high school football team ... member of the National Honor Society ... son of Dr. James and Judith Beattie . . . both parents attended The Ohio State University ... graduated from the Mendoza College of Business in May of 2012 with a degree in information technology management major ... finished with a 3.063 cumulative GPA.



## BEATTIE'S CAREER HIGHS

Goals: 2, four times (MR: Penn^'11)
Assists: 2, twice (Georgetown'10 & Syracuse'10)
Points: 3, three times (MR: Syracuse'10)

GB: 3 (Providence '10)

Goal Streak: six games (Georgetown-Maryland^'10)
Point Streak: seven games (Georgetown-Cornell^'10)

^ - NCAA Tournament

	BEATTIE'S CAREER STATISTICS										
Year	GP/GS	G	Α	Pts.	GB	Shots	Sh Pct.	SOG	P/Min	UpG	DnG
2009	8/0	6	3	9	4	12	.500	8	0-0:00	0	0
2010	13/12	11	8	19	11	40	.275	24	1-0:30	1	0
2011	14/10	8	1	9	6	27	.296	16	0-0:00	1	0
2012	6/1	3	0	3	4	5	.600	5	0-0:00	0	0
Totals	41/23	28	12	40	25	84	.333	53	1-0:30	2	0



#30 JAKE BREMS

Defenseman
6-0 • 190
Kensington, Maryland
Georgetown Prep

Missed his entire senior season due to injury ... played in 28 career games, including two starts ... two monograms ... 26 ground balls ... also battled through injuries during his sophomore season.

**AS A SENIOR (2012):** Did not play due to injury . . . received his second monogram.

AS A JUNIOR (2011): Played in all 14 games, including two starts ... scooped up 18 ground balls ... helped the Fighting Irish defense rank second nationally with a 6.57 goals-against average ... earned his first career start in an 8-7 win over Ohio State ... picked up a career-high four ground balls against the Buckeyes ... also started the next contest, an 8-3 win over Rutgers in the BIG EAST opener ... collected his first monogram.

AS A SOPHOMORE (2010): Limited to just six games due to injury ... picked up five ground balls ... grabbed a season-high two groundballs and forced a turnover in an 11-8 setback at Georgetown ... picked up a ground ball in an 8-5 win over Princeton in the first round of the NCAA Championship ... played against Duke in the national title game ... also saw time against Villanova, Providence and St. John's.

AS A FRESHMAN (2009): Played in eight games ... picked up three ground balls ... made collegiate debut in a 19-7 win over Dartmouth ... collected two ground balls in a 10-2 triumph of Quinnipiac ... picked up a ground ball in a 16-7 victory over Ohio State in the title game of the GWLL tournament.

**PREP AND PERSONAL:** Four-year varsity letterwinner in lacrosse ... high school team was ranked in the national top-25 every season and

finished No. 1 in the country his sophomore season . . . made the Under Armour Underclassmen game twice . . . member of the 2007 Maryland Freestate Team . . . named first team all-county as a senior . . . earned best defensive player award for his high school team as a senior . . . competed in the Maryland Senior All-Star Game . . . Academic All-American during his senior year ... member of the National Honor Society ... son of Bill and Marybeth Brems ... has four siblings ... two older sisters attended Notre Dame ... graduated from the College of Science in May of 2012 with a science business degree ... finished with a 3 483 cumulative GPA



	BREMS' CAREER STATISTICS										
Year	GP/GS	G	A	Pts.	GB	Shots	Sh Pct.	SOG	P/Min	UpG	DnG
2009	8/0	0	0	0	3	0	.000	0	1-1:00	0	0
2010	6/0	0	0	0	5	0	.000	0	0-0:00	0	0
2011	14/2	0	0	0	18	0	.000	0	1-0:30	0	0
2012	2012 Did Not Play (Injured)										
Totals	28/2	0	0	0	26	0	.000	0	2-1:30	0	0

BREMS' CAREER HIGHS	
Goals:	
Assists:	
Points:	
<b>GB:</b> 4 (Ohio State '11)	

# **Graduated Seniors**



#22 DEVON DOBSON

Midfielder
6-1 • 180
New Milford, Connecticut

New Milford High School

功

A short-stick defensive midfielder ... appeared in 37 career games ... two monograms ... one assist and 56 ground balls ... battled through injuries during his first two seasons.


AS A SENIOR (2012): Played in all 16 games ... picked up a career-high 32 ground balls ... key part of an Irish defensive unit that ranked first nationally by allowing just 6.31 goals per game ... Notre Dame also boasted the nation's top mandown defense (0.892) ... collected a career-best six ground balls in BIG EAST wins over St. John's and Georgetown ... received his second monogram.

AS A JUNIOR (2011): Played in all 14 games ... notched one assist ... picked up 22 ground balls ... helped the Notre Dame defense rank second nationally by surrendering just 6.57 goals per game ... recorded his first career point with an assist in an 11-7 win over Drexel ... scooped up three ground balls in three games (Penn State, Providence, Duke) ... earned his first monogram.

AS A SOPHOMORE (2010): Played in two games ... went 1-for-5 in faceoffs ... saw his first action of the season during an 11-3 victory over Providence ... also played in a 13-6 win at St. John's.

AS A FRESHMAN (2009): Played in five games ... collected two ground balls ... made Irish debut in a 19-7 win over Dartmouth ... picked up two ground balls against the Big Green ... also saw time in wins over Denver, Quinnipiac, St. John's and Ohio State.

PREP AND PERSONAL: A two-time all-state selection in lacrosse at New Milford High School ... has earned four varsity letters ... four-time all-conference, three-time team MVP and two-time team captain ... one conference champion-ship ... is the all-time leading scorer at New Milford with 235 goals ... also has 108 assists for 343 total points ... holds the New Milford record for single-season scoring as he tallied 71 goals and 44 assists in 2007 ... has experience at the faceoff circle ... played in the Connecticut Super Juniors all-star



game and the Connecticut all-star game in 2006 ... attended a post-graduate year at Choate Rosemary Hall in Wallingford, Conn., where he was named MVP ... named midfielder of the year of the New England Prep School 2008 season ... younger brother, Phil, plays lacrosse at Loyola ... is the son of Phil and Janice Dobson ... graduated from the Mendoza College of Business in May of 2012 with a finance degree ... finished with a 3.055 cumulative GPA.

#### DOBSON'S CAREER HIGHS

Goals: --

Assists: 1 (Drexel '11)
Points: 1 (Drexel '11)
GB: 6, twice (MR: Georgetown '12)

				D	OBSC	ON'S CAF	REER STAT	TISTIC!	5			
Year	GP/GS	G	A	Pts.	GB	Shots	Sh Pct.	SOG	P/Min	UpG	DnG	F0
2009	5/0	0	0	0	2	0	.000	0	1-0:30	0	0	0-0
2010	2/0	0	0	0	0	0	.000	0	0-0:00	0	0	1-5
2011	14/0	0	1	1	22	3	.000	3	4-2:30	0	0	0-0
2012	16/0	0	0	0	32	4	.000	3	6-4:00	0	0	0-0
Totals	37/0	0	1	1	56	7	.000	6	11-7:00	0	0	1-5



Appeared in five games ... earned a monogram during his senior season.

**AS A SENIOR (2012):** Played in one game . . . saw time in a 9-1 BIG EAST win over Providence . . . received his first monogram.

Pts.

0

A

GB

77

GP/GS G

4/0

1/0

Year

2009

2010

2011

Totals

ASHENBURG'S CAREER STATISTICS

Shots

Did Not Play Did Not Play Sh Pct.

.000

000

SOG

P/Min

0-0:00

0-0:00

0-0:00

UpG

DnG

0

0

**AS A JUNIOR (2011):** Did not see game action.

**AS A SOPHOMORE (2010):** Did not see game action.

AS A FRESHMAN (2009): Appeared in four games . . . made his collegiate debut in a 19-7 win over Dartmouth . . . also saw time in wins over Quinnipiac, St. John's and Ohio State . . . attempted one shot.

PREP AND PERSONAL: Earned four letters in both lacrosse and soccer at Christian Brothers Academy ... captain and MVP in both lacrosse and soccer during his senior season ... New York State Section 3 Class C Sectional lacrosse champions in 2006 and 2007 at Christian Brothers Academy ... New York State Class C lacrosse finalist in 2006 and quarterfinalist in 2007 ... leading goal scorer as a senior (42 goals) ... totaled 62 points (42g, 20a) as a senior ... team leader in ground balls as a senior (122) ... all-

conference player as a junior and senior ... allcentral New York second-team midfielder as a senior . . . alternate for the Central Empire lacrosse team in 2007 ... selected to the New York State Section 3 exceptional senior all-star lacrosse team in 2008 . . . Nike/Graphtex blue chip lacrosse camp participant in 2006 and 2007 ... New York State Section 3 Class A Sectional soccer champion in 2006 at Christian Brothers Academy ... New York State Class A Regional soccer champion and final four participant in 2006 ... a four-year starter in soccer ... all-conference soccer player as a sophomore, junior and senior ... all-central New York second team in soccer as a senior ... son of Robert and Alicia Ashenburg ... has one older brother and two older sisters ... born Dec. 28, 1989, in Fayetteville, N.Y. . . . graduated from the College of Arts and Letters in May of 2012 with a political science degree ... finished with a 3.637 cumulative GPA.

	#40 ANDF GLEA	
Midfielder 5-11 • 180		

Roswell, Georgia

Roswell High School

A short-stick defensive midfielder . . . played in 11 career games and earned one monogram.

AS A SENIOR (2012): Played in a career-high six games ... part of a stout Notre Dame defensive unit that ranked first in goals-against average (6.31) and man-down defense (.892) ... gave the Irish valuable depth at the short-stick midfielder position ... received his first monogram.

**AS A JUNIOR (2011):** Did not see game action.

AS A SOPHOMORE (2010): Played in three games ... picked up one ground ball in a 7-6 overtime victory against Ohio State ... helped the Irish down Providence 11-3 ... also saw time in a 13-6 win at St. John's.

AS A FRESHMAN (2009): Played in two games ... made his collegiate debut in a 19-7 win over Dartmouth ... also saw time in a 12-2 victory over St. John's.

PREP AND PERSONAL: Played varsity lacrosse for three seasons and varsity basketball for two seasons at Roswell High School ... a three-time all-state midfielder and named as one of three captains his senior season ... named his team's most valuable player following his senior season of lacrosse ... son of James and Melissa Gleason ... father is a graduate of Franklin and Marshall and received his MBA from Notre Dame ... mother is a graduate of the University of Delaware ... graduated from the Mendoza College of Business in May of 2012 with a finance degree ... finished with a 3.757 cumulative GPA

	GLEASON'S CAREER STATISTICS													
Year GP/GS G A Pts. GB Shots Sh Pct. SOG P/Min DnG GWG														
2009	2009 2/0 0 0 0 0 0 .000 0 0-0:00 0										0			
2010	3/0	0	0	0	1	0	.000	0	0-0:00	0	0			
2011						Did Not Play								
2012														
Totals	Totals 11/0 0 0 0 1 0 .000 0 0-0:00 0 0													

### **Graduated Seniors**



#24 ERIC KEPPELER

Midfielder
6-0 • 180


Baldwin, Maryland
Dulaney High School

Played in 56 career games ... three monograms ... tallied 20 points on 13 goals and seven assists ... picked up 47 ground balls.

AS A SENIOR (2012): Played in 15 games and scored a career-high seven goals . . . was on Notre Dame's second midfield line . . . picked up a careerbest 19 ground balls ... one assist ... scored to give the Irish a 5-1 lead in an eventual 10-9 tripleovertime win over Denver . . . also put Notre Dame up 5-1 in a 12-9 win over Rutgers in the BIG EAST opener ... deposited a career-high two goals in a 13-6 win over St. John's at the Konica Minolta Big City Classic ... his first tally tied the game 3-3, while the second score put the Irish up 5-4 ... matched the career-best goal total with two scores in a 9-7 victory at Georgetown ... registered a goal and an assist in a 12-10 triumph of Virginia in the guarterfinals of the NCAA Championship ... assisted on the goal that put Notre Dame on top 8-7 in the fourth quarter and then gave the Irish a 10-8 lead over the Cavaliers with just over four minutes remaining ... matched a career-high total with three ground balls versus Yale and Rutgers ... earned his third monogram.

AS A JUNIOR (2011): Played in all 14 games ... posted a career-high 10 points on five points and a career-best five assists ... 16 ground balls ... tallied a goal in a 6-2 win at Penn State ... notched a goal and an assist in an 11-7 triumph of Drexel ... deposited a goal in wins over Ohio State (8-7) and Villanova (12-8) ... assisted on goals in wins over Georgetown (7-6) and Providence (14-3) ... collected an assist in a 9-8 overtime setback at North Carolina ... assisted on a goal in a 13-6 besting of Penn in the first round of the NCAA Championship ... also had three ground balls against the Quakers ... scored a goal in a 7-5 loss to Duke in the quarterfinals of the NCAA Championship ... received his second monogram.

AS A SOPHOMORE (2010): Played in all 17 games . . . registered one assist . . . picked up eight ground balls . . . assisted on a goal in the 11-7 season-opening victory at Duke . . . picked up one ground ball in wins over Loyola (11-9) and Ohio



State (7-6) ... forced one turnover in the NCAA quarterfinal win over Maryland (7-5) ... scooped another ground ball in the 12-7 triumph of Cornell in the semifinals of the NCAA Championship ... earned his first monogram.

AS A FRESHMAN (2009): Played in 10 games ... tallied one goal and picked up four ground balls ... attempted two shots ... made his Notre Dame debut in a 19-7 victory over Dartmouth ... scored a goal in a 10-2 win over Quinnipiac ... collected a career-high two ground balls in a 7-4 besting of Quinnipiac in the semifinals of the GWLL tournament.

PREP AND PERSONAL: A four-year letterwinner in both lacrosse and soccer at Dulaney High School ... lacrosse state champion as a freshman and senior ... lacrosse squad captured the conference and regional titles during his freshman,

#### **KEPPELER'S CAREER HIGHS**

Goals: 2, twice (MR: Georgetown'12) Assists: 1, seven times (MR: Virginia^'12) Points: 2, four times (MR: Virginia'12^) GB: 3, four times (MR: Yale^'12)

^ - NCAA Tournament

sophomore, junior, and senior seasons ... named an All-American as a junior ... also was an allconference, all-county, and all-city selection that season in addition to being the team MVP  $\dots$ registered 53 goals and 81 assists through his first three prep seasons ...team captain of lacrosse squad senior year ... in seven games of senior year registered 14 goals and 18 assists before injury ended season ... played in the 2006 and 2007 Free State All-Star games ... 2007 Under Armour Underclassman All-Star Team ... participated in the 2008 U.S. men's under-19 National Team tryouts as a junior ... C. Markland Kelly Award finalist in lacrosse his junior season ... allconference in soccer sophomore season ... an all-state, all-city/county, and all-conference performer in soccer during his junior and senior campaigns ... team captain and MVP of his soccer squad as a senior . . . from the same high school as his former Notre Dame teammates Chip Lanser and Ryan Hoff . . . son of Mark and Betsy Keppeler ... graduated from the Mendoza College of Business in May of 2012 with a degree in finance ... finished with a 3.695 cumulative GPA.

EER STATISTICS

	KEPPELER'S CAREER STATISTICS													
Year	GP/GS	G	A	Pts.	GB	Shots	Sh Pct.	SOG	P/Min	UpG	DnG			
2009	10/0	1	0	1	4	2	.500	2	0-0:00	0	0			
2010	17/0	0	1	1	8	15	.000	5	2-1:30	0	0			
2011	14/0	5	5	10	16	26	.192	15	3-1:30	0	0			
2012	15/0	7	1	8	19	24	.292	13	0-0:00	0	0			
Totals	Totals 56/0 13 7 20 47 67 .194 35 5-3:00 0 0													



### #45 MAX PFEIFER

Midfielder
6-0 • 185
Crozet, Virginia
Western Albemarle

#### **HONORS & AWARDS**

- All-BIG EAST Second Team (2012)
- Team Captain (2012)

Served as a team captain during his senior season ... earned four monograms ... copped all-BIG EAST honors as a senior ... played in 58 career games, including 44 starts on Notre Dame's first midfield line ... tallied 56 points on 31 goals and 25 assists ... 35 ground balls.

AS A SENIOR (2012): One of three team captains ... a starter in all 16 games ... posted career-high totals in goals (11), assists (9) and points (20) ... also picked up a career-best 16 ground balls . . . earned second team all-BIG EAST honors . . . matched a career-high total with four points on two goals and two assists in the 7-3 season-opening win over Duke ... was named to the BIG EAST Weekly Honor Roll for his performance against the Blue Devils . . . notched a goal and an assist in a 10-9 triple-overtime victory over Denver ... deposited two goals in an 8-7 win at Ohio State . . . assisted on a score in a 9-1 besting of Providence ... posted one goal and one assist in a 9-7 victory at Georgetown . . . tallied the goal that knotted the game 5-5 in the early stages of the fourth guarter against the Hoyas ... assisted on the team's first goal in an 8-6 win over Syracuse that clinched the BIG EAST regular-season title for the Irish . . . notched one goal and two assists in a 13-7 victory over Yale in the first round of the NCAA Championship ... tied a career-high mark with four points on three goals and one assist in a 12-10 triumph of Virginia in the quarterfinals of the NCAA Championship ... picked up a career-



high three ground balls on three separate occasions during the season (St. John's, Rutgers, Denver) . . . received his fourth monogram.

AS A JUNIOR (2011): Played in 13 games, including 11 starts ... missed one game due to injury ... posted 17 points on nine goals and eight assists ... picked up 10 ground balls ... scored a goal in the season-opening 12-7 win over Duke ... tallied a goal in a 6-2 victory at Penn State ... dished out three assists in an 11-7 triumph of Drexel . . . notched a goal and an assist in an 8-3 win at Rutgers in the BIG EAST opener . . . also posted a goal and an assist in a 7-6 besting of Georgetown ... his goal against the Hovas was the game winner, a man-up tally with 2:33 left . . . assisted on the score that gave the Irish a 6-5 lead earlier in the fourth guarter versus the Hoyas ... deposited a goal in a 10-7 win over St. John's ... posted a hat trick in a 14-3 road victory against Providence . . . had an assist in an 11-8 setback at Syracuse ... missed the North Carolina game, a 9-8 overtime defeat, due to injury . . . notched an assist in a 13-6 win over Penn in the first round of the NCAA Championship ... produced a goal and an assist in a 7-5 loss to Duke in the guarterfinals of the NCAA Championship ... picked up two ground balls on three occasions (Penn State, Villanova, Syracuse) ... earned his third monoaram.

AS A SOPHOMORE (2010): Started all 17 games ... tallied 10 goals and eight assists ... seven ground balls ... totaled one goal and one assist in a 12-8 win over Penn State ... scored a goal in an 11-9 win over Loyola ... tallied a career-high four goals in a 7-6 overtime loss at Drexel ... notched a goal, an assist and two ground balls in a 10-8 setback to Fairfield ... assisted on two goals in a 14-7 triumph of Denver

... posted an assist and picked up a ground ball in a 7-6 overtime win against Ohio State ... scored a goal in a 9-8 loss at Villanova ... registered an assist in the 11-3 win over Providence ... had a goal and an assist in a 13-6 besting of St. John's ... assisted on a goal in a 12-6 loss to Syracuse ... scored a goal in a 7-5 win over Maryland in the quarterfinals of the NCAA Championship.

AS A FRESHMAN (2009): Played in 12 games ... registered a goal and two ground balls ... attempted 10 shots ... made his collegiate debut in the season opener, a 10-9 win over Loyola ... tallied a goal in a 12-2 win over St. John's ... picked up a ground ball in wins over North Carolina and Denver.

PREP AND PERSONAL: A lacrosse standout at Western Albemarle ... a four-year letterwinner ... named the district and regional player of the year as a junior and senior along with being an all-Central Virginia selection ... four-time all-district and all-region ... earned team MVP honors as a sophomore, junior and senior . . . has a schoolrecord 185 goals and 141 assists ... four-time district champion . . . team captured regional title during his freshman, junior and senior campaigns ... a two-year letterwinner in football as a receiver and defensive back ... team MVP his senior year ... son of Phillip and Donna Pfeifer ... brother, Ted, played lacrosse at Stevens Tech ... from the same area as former Irish lacrosse players Stedman Oakey (1997-2000) and Bo Perriello (1990-93) ... graduated from the Mendoza College of Business in May of 2012 with a finance degree . . . finished with a 3.328 cumulative GPA.

#### PFEIFER'S CAREER HIGHS

Goals: 4 (Drexel'10)
Assists: 3 (Drexel'11)

Points: 4, three times (MR: Virginia^'12) GB: 3, three times (MR: St. John's\*'12)

- ^ NCAA Tournament
  \* BIG FAST Tournament
- PFEIFER'S CAREER STATISTICS Year GP/GS G A Pts. GB Shots Sh Pct. SOG P/Min UpG DnG 2009 0 12/0 2 10 .100 6 0-0:00 N 2010 17/17 10 8 18 7 42 238 16 0-0.00 0 2011 13/11 9 8 17 10 37 .243 18 0-0:00 3 0 2012 16/16 11 20 16 45 .244 26 0-0:00 0 0 Totals 58/44 35 134 .231 0-0:00

### **Graduated Seniors**



#39 KEVIN RANDALL

Defenseman
6-2 • 205
Penfield, New York
Penfield High School

#### **HONORS & AWARDS**

- USILA All-America First Team (2012)
- BIG EAST Defensive Player of the Year (2012)
- All-BIG EAST First Team (2012)
- BIG EAST Scholar-Athlete Sports Excellence Award (2012)
- USILA Scholar All-American (2012)
- Byron V. Kanaley Award (2012)
- Team Captain (2012)
- 2012 MLL Draft Pick Charlotte
- Seventh Round (49th Overall Selection)


A first team All-American as a senior . . . 2012 BIG EAST Defensive Player of the Year and a unanimous first team all-league pick . . . served as a team captain during his senior season . . . played in 54 career games, including 48 starts . . . earned three monograms . . . picked up 55 ground balls . . . selected by the Charlotte Hounds in the seventh round (49th overall pick) of the 2012 MLL Draft.

AS A SENIOR (2012): Started all 15 games in which he played ... named a first team All-American by the United States Intercollegiate Lacrosse Association (USILA) ... BIG EAST Defensive Player of the Year and was a unanimous first team all-BIG EAST pick ... a finalist for the Lowe's Senior CLASS Award ... a USILA Scholar All-American ... received Notre Dame's Byron V. Kanaley Award, which is the most prestigious honor awarded to a Notre Dame student-athlete ... recipient of the BIG EAST Scholar-Athlete Sport Excellence Award ... one of three team captains ... key part of a Fighting Irish defensive unit that ranked first nationally by giving up just 6.31 goals per game . . . the Irish held teams to seven goals or fewer 12 times during the season . . . Notre Dame also ranked first nationally in man-down defense (.892) . . . the Irish allowed just three goals in the 7-3 season-opening victory over Duke . . . selected to the BIG EAST Weekly Honor Roll on March 5 for his performance in a 6-5 win at Drexel . . . missed the Providence game due to injury . . . that was the only contest he missed in his final three seasons . . . picked up a season-high two ground balls on six separate occasions . . . earned his third monogram.

AS A JUNIOR (2011): A starter in all 14 games ... key cog in Notre Dame's defense that ranked second nationally by allowing 6.57 goals per game ... the Fighting Irish defense allowed seven goals or fewer 10 times during the season ... picked up 10 ground balls ... had three ground balls in the 12-7 season-opening win over Duke ... the stort lirish defense surrendered just two goals in a 6-2 win at Penn State in the second game of the season ... the Notre Dame defense allowed just three goals in BIG EAST wins over Rutgers and Providence ... earned his second monogram.

AS A SOPHOMORE (2010): A starter in all 17 games ... a key reason why the Notre Dame defense ranked second nationally with a 7.53 goals-against average ... the Irish defense allowed only 23 goals (5.75 per game) during the four games of the NCAA Championship ... picked up 22 ground balls ... forced 11 turnovers ... picked up two ground balls and caused one turnover in the 11-7 season-opening win over Duke ... scooped up two ground balls and forced two turnovers in an 11-9 triumph of Loyola ... picked up two ground balls and forced a turnover in an 11-3 win over Providence ... helped the Irish down St. John's 13-6 by forcing two turnovers ... picked up a ground ball and caused two turnovers in a 7-5 win over Maryland in the guarterfinals of the NCAA Championship ... earned his first monogram.

AS A FRESHMAN (2009): Played in eight games and made two starts ... picked up three ground balls ... helped Notre Dame rank first among all NCAA Division I schools with a program-record 6.19 goals-against average ... the Fighting Irish did not allow more than nine goals in a game and surrendered six goals or fewer on six occasions ... made his collegiate debut in a 10-9 win over Loyola in the season opener ... started the Vermont and Bellarmine contests in place of an

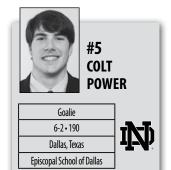


injured Regis McDermott ... picked up a ground ball in wins over Dartmouth, Bellarmine and Ohio State in the title game of the GWLL Tournament.

PREP AND PERSONAL: Earned letters in lacrosse, soccer, basketball and football at Penfield High School ... lacrosse squad captured the conference and regional championship by posting a 19-2 record during his sophomore season . . . team won the Section V crown that season as he started every game on the defense, which allowed just 5.9 goals per game ... was an all-conference selection as a sophomore, junior and senior ... an allcity performer as a junior and senior when he collected 52 groundballs ... named a New York State Scholar-Athlete as a sophomore, junior, and senior . . . member of the Western Region Empire State Games team that won the bronze medal ... captain his senior season ... team MVP and Academic All-American as a senior ... member of the National Honor Society and was class vice president ... son of Greg and Julia Randall ... brother, Tim, played lacrosse at Cornell, while sister, Kate, played field hockey at Cornell ... graduated from the College of Engineering in May of 212 with a degree in civil engineering . . . finished with a 3.561 cumulative GPA.

	RANDALL'S CAREER STATISTICS												
IMITARIES CHIEFII SINIISTICS													
Year	GP/GS	G	A	Pts.	GB	Shots	Sh Pct.	SOG	P/Min	UpG	DnG		
2009	8/2	0	0	0	3	0	.000	0	0-0:00	0	0		
2010	17/17	0	0	0	22	0	.000	0	4-3:30	0	0		
2011	14/14	0	0	0	10	0	.000	0	0-0:00	0	0		
2012													
Totals													

RANDALLS' CAREER HIGHS	
Goals:	
Assists:	
Points:	
<b>GB:</b> 3, twice (MR: Duke '11)	



Appeared in four games during his Irish career ... totaled 29:30 on the field and made 12 saves, while allowing three goals ... one ground ball ... earned one monogram.

AS A SENIOR (2012): Played in one game . . . saw time in the 9-1 BIG EAST victory over Providence . . . played 7:16 against the Friars and made two saves . . . earned his first monogram.

AS A JUNIOR (2011): Did not see game action.

**AS A SOPHOMORE (2010):** Did not see game action.

AS A FRESHMAN (2009): Appeared in three games totaling 22:14 in game action . . . made 10 saves and allowed three goals . . . picked up one ground ball . . . made his collegiate debut in 10-2 win over Quinnipiac . . . played 9:33 against the Bobcats and surrendered one goal while making two saves . . . played 3:20 against 5t. John's and did not allow a goal, while making four saves . . . also made four saves and gave up two goals in 9:21 of action in a 16-7 triumph of Ohio State in the title game of the GWLL Tournament.

PREP AND PERSONAL: A four-year letter-winner in lacrosse at Episcopal School of Dallas ... also earned three letters in football ... team captain of lacrosse team as a senior ... an all-city selection in lacrosse as a junior and a senior ... was all-conference as a sophomore and a senior ... two-time team MVP ... senior year was all-state and also was nominated for All-America honors ... member of state championship squad his junior year and state runner-up squad his freshman, sophomore, and senior years ... named the overall MVP of the Division I state

tournament during his junior season . . . that same season, he was named the defensive MVP of the North District Tournament ... team captured regional championship during his sophomore and junior seasons and conference championship during senior season ... posted a 70.21 save percentage his junior year with a 5.44 goals-against average ... averaged 12.8 saves per game that season ... had a 75.00 save percentage during the playoffs as a junior ... participated in the 2007 Top-205 All-Star game and the 2006 North District All-Star game . . . was a part of the 2006 and 2007 Team Dallas All-Star team ... member of the National Honor Society ... team captain of his football team as a senior ... football squad won the conference championship during both his junior and senior years ... received Strength and Conditioning Award as a senior ... received AP Scholar recognition ... son of Van and Barby Power ... father participated in golf and track and field at Mississippi . . . mother was a swimmer at Hendrix ... uncle, Frank Power, played football at Mississippi State . . . graduated from the Mendoza College of Business in May of 2012 with a degree in management consulting . . . finished with a 3.266 cumulative GPA.

#### POWER'S CAREER HIGHS

Saves: 4, twice (St. John's '09 & Ohio State! '09)
Minutes Played: 9:33 (Quinnipiac '09)
! - GWLL Tournament

	POWER'S CAREER STATISTICS												
Year	GP/GS	W-L	Time	GA	GAA	Saves	Pct.	GB					
2009	3/0	0-0	22:14	3	8.10	10	.769	1					
2010			[	id Not Play									
2011			[	id Not Play	•								
2012	1/0	0-0	7:16	0	0.00	2	1.000	0					
Totals	4/0	0-0	29:30	3	6.10	12	.800	1					

#14
MICHAEL
ROGERS

Midfielder
6-0 • 205
Annapolis, Maryland
DeMatha Catholic

Was hampered by injuries during most of his Notre Dame career ... played in one game ... earned a monogram during his senior season.

**AS A SENIOR (2012):** Made his collegiate debut in a 9-1 BIG EAST victory over Providence ... received his first monogram.

AS A JUNIOR (2011): Did not see game action.

AS A SOPHOMORE (2010): Did not see game action.

**AS A FRESHMAN (2009):** Did not see game action during his rookie season.

PREP AND PERSONAL: A four-year lacrosse letterwinner at DeMatha Catholic ... three-time conference champion and all-conference performer ... team captain during his junior and senior seasons ... 2008 DeMatha Lacrosse Leadership Award ... 2008 U.S. Army Reserve National Scholar/Athlete Award ... 2007 team MVP ... 2006 DeMatha lacrosse underclassman of the year ... twice selected to Under Armour Underclassman Team ... ... netted two goals in the 2007 Under Armour all-star game ... 2007 and 2008 Washington Post All-Metro team ... named to the Maryland All-State team ... participated in the state all-star game ... named to 2007 and 2008 Baltimore-Washington D.C. High

School Tewaaraton Trophy watch list ... tallied 97 goals and 61 assists during his high school career ... registered a five-goal game against conference rival Gonzaga at M&T Bank Stadium in Baltimore, Md. during his sophomore season ... netted two goals in the 2007 Under Armour all-star game ... from the same high school as former Notre Dame standouts Steve and Taylor Clagett ... born in Washington, D.C. ... son of Michael and Rita Rogers ... has three siblings ... sister, Katie, played lacrosse for Washington College ... uncle, Brian Rogers, played basketball at South Dakota and American International ... member of the National Honor Society in high school ... graduated from the Mendoza College of Business with a finance degree ... finished with a 3.021 cumulative GPA.

	ROGERS' CAREER STATISTICS													
Year	GP/GS	G	A	Pts.	GB	Shots	Sh Pct.	SOG	P/Min	UpG	DnG			
2009						Did Not Play								
2010						Did Not Play								
2011						Did Not Play								
2012	1/0	0	0	0	0	0	.000	0	0-0:00	0	0			
Totals	1/0	0	0	0	0	0	.000	0	0-0:00	0	0			

### **Graduated Seniors**



#10 BOBBY SMITH



Played in 54 career games ... earned three monograms ... a long-stick midfielder ... tallied six points on two goals and four assists ... picked up 70 ground balls during his career.

AS A SENIOR (2012): Played in all 16 games ... started one game at close defense ... vital part of an Irish defensive unit that ranked first nationally by surrendering just 6.31 goals per game ... Notre Dame also ranked first nationally in man-down defense (.892) . . . scored two goals ... picked up a career-high 36 ground balls ... named to the BIG EAST Weekly Honor Roll for his efforts in a 13-6 win over St. John's at the Konica Minolta Big City Classic ... tallied his first career goal in a 9-7 win at Georgetown ... that tally came with one second left in the third quarter to bring the Irish to within one goal (5-4) ... scored to give Notre Dame a 7-6 lead in the early stages of the fourth quarter in a 12-10 triumph of Virginia in the guarterfinals of the NCAA Championship ... picked up a career-high four ground balls against Rutgers and St. John's ... earned his third monogram.

AS A JUNIOR (2011): Played in all 14 games ... registered three points on a career-high three assists ... scooped up 18 ground balls ... helped the Irish defense rank second nationally by allowing just 6.57 goals per game ... notched an assist in a 7-6 win over Georgetown ... picked up three ground balls against the Hoyas ... posted a career-high two assists in a 13-6 triumph of Penn in the first round of the NCAA Championship ... also had three ground balls versus the Quakers ... received his second monogram.

**AS A SOPHOMORE (2010):** Played in 15 games ... picked up 13 ground balls ... scooped



up three ground balls in the 11-9 win over Loyola ... scooped up two ground balls during the 7-5 win over Maryland in the quarterfinals of the NCAA Championship ... picked up a ground ball in a 12-7 besting of Cornell in the NCAA semifinals ... earned his first monogram.

AS A FRESHMAN (2009): Played in nine games ... tallied one assist and three ground balls ... made his Irish debut in a 19-7 win over Dartmouth ... picked up one ground ball against the Big Green ... scooped up a ground ball in a 10-4 triumph of Air Force ... assisted on a goal in a 10-2 victory at Quinnipiac ... collected a ground ball in a 16-7 besting of Ohio State in the title game of the GWLL Tournament.

PREP AND PERSONAL: An Under Armour All-American ... named the New Jersey prep player of the year in 2008 ... combined to earn seven letters in lacrosse and ice hockey at


Lawrenceville School ... lacrosse squad won back-to-back state titles during his sophomore and junior seasons ... the team was nationallyranked during both of those campaigns, which included an undefeated record of 20-0 in 2006 . . . team went 37-1 during that two-year span ... two-time conference champion ... tabbed by Inside Lacrosse magazine as one of the 'Top 50 Rising Seniors in the Nation ... made the Nike Blue Chip Top 114 lacrosse team ... also a standout in hockey as a forward ... chosen by the Philadelphia Flyers' Keith Primeau to be on the New Jersey Prep Hockey All-State Team ... high school hockey team won the Empire Cup during his junior season ... competed in water polo during his freshman season ... son of Frederick and Jeanne Smith ... graduated from the Mendoza College of Business in May of 2012 with a finance degree ... finished with a 3.484 cumulative GPA.

	SMITH'S CAREER STATISTICS												
Year	GP/GS	G	A	Pts.	GB	Shots	Sh Pct.	SOG	P/Min	UpG	DnG		
2009	9/0	0	1	1	3	0	.000	0	1-0:30	0	0		
2010	15/0	0	0	0	13	3	.000	1	0-0:00	0	0		
2011	14/0	0	3	3	18	2	.000	0	2-1:30	0	0		
2012	16/1	2	0	2	36	8	.250	6	3-1:30	0	0		
Totals	Totals 54/1 2 4 6 70 13 .154 7 6-3:30 0 0												

SMITH'S CAREER HIGHS
Goals: 1, twice (MR: Virginia^'12)
Assists: 2 (Penn^'11)
Points: 2 (Penn^'11)
<b>GB:</b> 4, twice (MR: St. John's '12)
^ - NCAA Tournament

# UNIVERSITY OF NOTRE DAME

# Fighting Irish



History & Records

A unique tradition to the Notre Dame men's lacrosse program is the playing of the bagpipes. Prior to each game, the Fighting Irish take the field as one of their teammates plays the instrument. The tradition was started by Sean Meehan in the late 1990's and has been passed down ever since.

### **History**

#### All-Time **Assistant Coaches**

Mark Tallmadge 1981-82 Kevin Corrigan 1983 Austin Henry 1984-85 David Cerny 1987-88

Gerry Byrne 1989-91, 2007-present Mark Vita 1990-91 Kevin Lawler 1990-91 Wally Stack 1991 Chris Burdick 1992-93 Chip Castro 1992-93 Kevin Gates 1992-93 Matt Gleason 1992-93 Tim Shea 1994-96 Paul Shea 1994-95 Jim Busse 1995 Brian Mayglothing 1996

Kevin Anderson 1997-2006 Steve Ciccarone 1997 Jim Finlay 1998-99 Will DeRiso 2000

Matt Rienzo 2001 Dave Campbell 2002-03 Steve Bishko 2004 (v) Guy Van Arsdale 2004

Dave Cornell 2005-06 Brian Fisher 2007-12

Matt Karweck 2012-present



The only two head coaches in the history of the Notre Dame men's lacrosse program are the late Rich O'Leary (left) and Kevin Corrigan, seen here during the 2004 season. O'Leary passed away in July of 2009.

#### **Head Coaches**



Rich O'Leary 64-42 (.604) 1981-88



**Kevin Corrigan** 230-109 (.678) 1989-present

32-Year	Totals	294	151	.661		20 titles	17 appearances
2012	Kevin Corrigan	13	3	.813	5th	6-0 (1st)	Semifinals
2011	Kevin Corrigan	11	3	.786	5th	5-1 (2nd)	Quarterfinals
2010	Kevin Corrigan	10	7	.588	20th	2-4 (4th)	Finalist
2009	Kevin Corrigan	15	1	.938	2nd	5-0 (1st)*	First Round
2008	Kevin Corrigan	14	3	.824	5th	4-1 (T-1st)*	Quarterfinals
2007	Kevin Corrigan	11	4	.733	11th	5-0 (1st)	First Round
2006	Kevin Corrigan	10	5	.667	17th	3-2 (2nd)	First Round
2005	Kevin Corrigan	7	4	.636	19th	3-2 (3rd)	
2004	Kevin Corrigan	7	5	.583	12th	4-1 (2nd)	
2003	Kevin Corrigan	9	5	.643	18th	4-1 (T-1st)	
2002	Kevin Corrigan	5	8	.385		4-1 (T-1st)	
2001	Kevin Corrigan	14	2	.875	4th	5-0 (1st)	Semifinals
2000	Kevin Corrigan	10	4	.714	13th	5-0 (1st)	Quarterfinals
1999	Kevin Corrigan	8	6	.571	14th	3-1 (T-1st)	First Round
1998	Kevin Corrigan	5	7	.417	20th	2-1 (2nd)	
1997	Kevin Corrigan	9	3	.750	9th	3-0 (1st)	First Round
1996	Kevin Corrigan	9	4	.692	11th	4-0 (1st)	First Round
1995	Kevin Corrigan	9	5	.643	15th	4-0 (1st)	Quarterfinals
1994	Kevin Corrigan	10	2	.833	14th	3-0 (1st)	First Round
1993	Kevin Corrigan	11	3	.786	15th	3-0 (1st); 3-1	First Round
1992	Kevin Corrigan	10	5	.667		2-1 (1st); 4-1	First Round
1991	Kevin Corrigan	7	7	.500	-	2-1; 4-2	
1990	Kevin Corrigan	9	7	.562	17th	3-0 (1st); 5-2	First Round
1989	Kevin Corrigan	7	6	.538		1-2; 4-3	
1988	Rich O'Leary	10	4	.714		3-1 (T-1st); 5-3	
1987	Rich O'Leary	6	5	.545		3-1 (2nd); 4-3	
1986	Rich O'Leary	9	4	.692		5-1: 7-2	
1985	Rich O'Leary	9	7	.562		5-0 (1st); 7-2	
1984	Rich O'Leary	9	3	.750		8-1 (1st)	
1983	Rich O'Leary	6	7	.461		5-4	
1982	Rich O'Leary	9	6	.600		7-3 (1st)	
1981	Rich O'Leary	6	6	.500		5-5	
Year	Coach	W	L	Pct.	Rank	Conference	NCAA

Notes: Notre Dame competed in the Midwest Lacrosse Association from 1981-93, including the MLA's Great Lakes Conference from 1985-93. During those years, the GLC record is listed first, followed by MLA record. Notre Dame was a member of the Great Western Lacrosse League from 1994-2009. Notre Dame joined the BIG EAST Conference in 2010. The rankings are from the season's final United States Intercollegiate Lacrosse Association listing.

#### Notre Dame in the USILA National Rankings

First Ranking: T-17th; final 1990 Highest Ranking: 1st, 2011 Highest Final Ranking: 2nd, 2009 Highest Preseason Ranking: 7th, 2011

Years Ranked in USILA Poll: 21: 1990, '93, '94, '95, '96, '97, '98, '99, 2000, '01, '02, '03, '04, '05, '06,

'07, '08, '09, '10, '11, '12

**Years Ranked in USILA Top 15:** 20 in a row: 1993, '94, '95, '96, '97, '98, '99, 2000, '01, '02, '03, '04, '05, '06, '07, '08, '09, '10, '11, '12

**Years Ranked in USILA Top 10:** 14: 1996, '97, '98, 2001, '03, '04, '05, '06, '07, '08, '09, '10, '11, '12

Years Ranked in USILA Top 5: 7: 2001, '04, '08, '09, '10, '11, '12

Years Ranked in USILA Preseason Poll: 19: 1994-17th, 1995-17th, 1996-12th, 1997-14th, 1998-9th, 1999-19th, 2000-14th, 2001-11th, 2002-11th, 2003-17th, 2004-8th, 2005-14th, 2006-12th, 2007-11th, 2008-8th, 2009-T-9th, 2010-9th, 2011-7th, 2012-9th

**Years Ranked in USILA Final Poll:** 19: 1990-17th, 1993-15th, 1994-14th, 1995-15th, 1996-11th, 1997-9th, 1999-14th, 2000-13th, 2001-4th, 2003-18th, 2004-12th, 2005-19th, 2006-17th, 2007-11th, 2008-5th, 2009-2nd, 2010-20th, 2011-5th, 2012-5th

Note: The final USILA poll is traditionally released prior to the NCAA Tournament. At times the preseason poll has been released after some teams have played games.

<sup>\* -</sup> won GWLL tournament.

**Year-By-Year Statistics** 

						Year Stat						
Year		G	Goals	A	P	Shots	Saves	P/Min.	GB	C-F	EM	FOW
1981	Notre Dame	12	114	68	182	456	241	85-75:30	455	254-98	25-54	116
	Opponents	12	115	60	175	543	168	94-82:00	458	227-89	17-64	160
1982	Notre Dame	15	182	124	306	585	253	131-111:30	659	290-135	31-62	192
1002	Opponents	15	173	92	265	51	246	99-89:30	562	259-103	27-76	192
1983	Notre Dame	13	166	88	254	412	197	96-85:30	640	_	24-63	202
1984	Opponents Notre Dame	13 12	128 144	<u>56</u> 70	186 214	388 418	237 207	95-76:00 89-79:00	579 402		24-70 25-69	124 114
1904	Opponents	12	88	70 49	137	356	190	97-89:30	416		12-76	110
1985	Notre Dame	16	169	89	258	502	230	83-74:00	703		30-81	170
1703	Opponents	16	143	80	223	462	210	111-92:00	706	_	22-61	153
1986	Notre Dame	13	136	73	209	505	184	80-69:30	790	303-145	22-58	200
.,,,,	Opponents	13	121	58	179	466	180	83-71:00	718	271-132	22-52	111
1987	Notre Dame	11	124	86	210	380	143	65-55:30	592	187-85	26-76	132
	Opponents	11	107	57	164	411	134	81-71:00	519	196-89	12-61	270
1988	Notre Dame	14	140	92	236	501	191	69-57:00	549	77-167	19-94	149
	Opponents	14	112	61	171	407	146	78-77:30	505	80-184	19-79	285
1989	Notre Dame	13	113	64	177	463	139	70-63:30	503	106-57	16-76	121
	Opponents	13	99	42	141	352	200	85-79:00	506	117-64	23-63	122
1990	Notre Dame	16	166	85	252	674	204	89-77:00	809	304-94	19-89	191
1001	Opponents Nation Department	16	165	76	241	565	223	98-75:30	629	292-187	28-77	194
1991	Notre Dame	14	145	81	226	574	206	54-54:30	709	266-137	19-73	176
1992	Opponents Notre Dame	14 15	143 211	76 149	219 360	521 684	158 222	67-64:30 75-61:00	553 815	274-192 364-126	20-61 31-89	161 219
1772	Opponents	15	118	54	162	494	216	89-76:30	672	241-222	16-75	155
1993	Notre Dame	14	188	116	304	659	174	82-60:30	817	367-116	28-71	180
1773	Opponents	14	142	70	212	554	216	80-64:30	759	346-146	17-74	159
1994	Notre Dame	12	158	94	252	507	162	82-72:00	577	395-114	22-59	153
	Opponents	12	127	71	198	449	182	66-57:00	537	309-171	26-86	155
1995	Notre Dame	14	164	94	258	569	181	64-52:00	661	284-92	30-78	135
	Opponents	14	114	68	182	463	181	64-58:30	513	257-230	19-67	173
1996	Notre Dame	13	127	66	193	500	177	52-43:30	544	302-92	24-82	116
	Opponents	13	94	49	143	377	187	84-63:30	429	240-109	7-64	132
1997	Notre Dame	12	135	92	227	409	141	59-50:30	543	271-74	28-76	162
	Opponents	12	107	55	162	368	141	75-62:30	502	240-127	17-55	113
1998	Notre Dame	12	110	71	181	352	166	44-34:30	470	194-59	14-65	124
1000	Opponents	12	104	64	168	386	146	65-56:00	519	210-73	13-44	123
1999	Notre Dame	14 14	145 122	91 60	236 191	471 451	165	43-36:30	464 453	256-68	20-69	167
2000	Opponents Notre Dame	14	157	69 89	246	451 546	<u>165</u> 156	69-52:30 54-43:30	611	213-104 270-124	15-43 27-69	148 192
2000	Opponents	14	127	70	197	444	185	76-65:00	519	270-124	17-55	135
2001	Notre Dame	16	189	96	285	679	194	55-45:30	623	339-89	25-83	182
2001	Opponents	16	111	69	180	539	200	83-65:00	579	290-133	13-55	167
2002	Notre Dame	13	109	59	168	371	161	29-31:00	453	281-159	14-44	129
	Opponents	13	103	59	162	373	113	45-36:30	471	270-64	7-29	130
2003	Notre Dame	14	145	93	238	500	152	35-28:50	626	323-75	19-51	140
	Opponents	14	107	55	162	460	151	52-41:30	546	261-87	9-34	161
2004	Notre Dame	12	150	95	245	544	164	48/38:00	474	227-62	19-53	132
	Opponents	12	111	58	169	420	168	54/40:30	497	199-95	17-48	168
2005	Notre Dame	11	131	79	210	424	180	40/33:30	404	196-61	18-39	151
	Opponents	11	94	60	154	434	130	40/33:00	399	202-60	14-39	113
2006	Notre Dame	15	136	96	232	497	164	33/26:00	518	237-63	14-56	171
2007	Opponents	15	115	72	187	494	179	57/48:30	522	250-102	7-33	131
2007	Notre Dame	15 15	175	103	278	575	173	46/35:30	550	269-67	29-58	177
2000	Opponents Notre Dame	15	100	120	160	481	171	61/49:30	495	254-86	12-44	147
2008	Notre Dame Opponents	17 17	206 120	120 66	326 186	678 534	197 221	36/32:00 69/58:30	543 493	324-80 340-78	29-65 15-36	241 143
2009	Notre Dame	16	176	101	277	662	197	28/22:30	603	302-69	23-60	184
2007	Opponents	16	99	60	159	505	205	60/48:00	535	304-80	7-27	147
2010	Notre Dame	17	155	70	225	582	195	37/27:00	463	286-62	21-71	185
_0.0	Opponents	17	128	72	200	511	184	75/59:00	486	289-59	9-36	156
2011	Notre Dame	14	132	65	197	493	140	28/18:30	369	222-26	12-40	152
	Opponents	14	92	42	134	411	158	40/29:30	354	239-31	5-27	122
2012	Notre Dame	16	138	69	207	513	179	37/27:30	447	271-34	9-35	148
2012												148

### All-Americans

#### United States Intercollegiate Lacrosse Association All-America Honorees

- 1993 Mike Iorio (D, So.), Third Team
   1994 Mike Iorio (D, Jr.), Third Team
   Randy Colley (A, Sr.), Honorable Mention
- 1995 Mike Iorio (D, Sr.), Second Team Randy Colley (A, Sr.), Honorable Mention
- 1996 Todd Rassas (D, So.), Third Team
  Alex Cade (G, So.), Honorable Mention
  Jimmy Keenan (M, So.), Honorable Mention
- Todd Rassas (D, Jr.), Second Team
   Jimmy Keenan (M, Jr.), Honorable Mention
   Todd Rassas (D. Sr.), Third Team
- Jimmy Keenan (M, Sr.), Honorable Mention
  1999 Chris Dusseau (A, Sr.), Honorable Mention
- 2000 Tom Glatzel (A, Jr.), Honorable Mention
  David Ulrich (A, Jr.), Honorable Mention
- 2001 Tom Glatzel (A, Sr.), First Team Kirk Howell (G, Sr.), Second Team Steve Bishko (M, Sr.), Third Team Mike Adams (D, Sr.), Honorable Mention David Ulrich (A, Sr.), Honorable Mention
- 2002 A.J. Wright (D. Sr.), Honorable Mention
- 2003 Pat Walsh (A, Fr.), Honorable Mention
- 2004 Pat Walsh (A, So.), Third Team
- 2005 D.J. Driscoll (D, Jr.) Honorable Mention
- Pat Walsh (A, Jr.), Honorable Mention
  2006 D.J. Driscoll (D, Sr.) Second Team
- 2007 Brian Hubschmann (M/A, Sr.) Honorable Mention
  Sean Dougherty (D, Jr.) Honorable Mention
  Joey Kemp (G, Jr.) Honorable Mention
  Michael Podgajny (M, Jr.) Honorable Mention
  Will Yeatman (A, Fr.) Honorable Mention

Joev Kemp (G. So.) Honorable Mention

- 2008 Joey Kemp (G, Sr.) First Team
  Sean Dougherty (D, Sr.) Third Team
  Michael Podgajny (M, Sr.) Honorable Mention
  Ryan Hoff (A, Jr.) Honorable Mention
- 2009 Ryan Hoff (A, Sr.) Third Team Regis McDermott (D, Sr.) Third Team Scott Rodgers (G, Sr.) Third Team Sam Barnes (D, Jr.) Honorable Mention Grant Krebs (M, Jr.) Honorable Mention
- 2010 Grant Krebs (M, Sr.) Honorable Mention Scott Rodgers (G, Sr.) Honorable Mention Zach Brenneman (M, Jr.) Honorable Mention David Earl (M, Jr.) Honorable Mention Kevin Ridgway (D, Jr.) Honorable Mention
- 2011 David Earl (M, Sr.) First Team
  Kevin Ridgway (D, Sr.) First Team
  Zach Brenneman (M, Sr.) Second Team
  Sam Bames (D, Sr.) Honorable Mention
  Andrew Irving (LSM, Sr.) Honorable Mention
  John Kemp (G, So.) Honorable Mention
- 2012 John Kemp (G, Jr.) First Team
  Kevin Randall (D, Sr.) First Team
  Jim Marlatt (M, So.) Honorable Mention
  Matt Miller (D, Jr.) Honorable Mention




### Mike lorio

Defense Chester, N.J. Mendham H.S. USILA Third Team 1993, 1994 USILA Second Team

1995

Year	GP	G	A	Pts.	GB
1992	15	0	0	0	58
1993	14	3	4	7	45
1994	12	6	2	8	55
1995	14	1	1	2	37
Totals	55	10	7	17	195



### Randy Colley

Attack Wilton, Conn. Wilton H.S. USILA Honorable

Mention 1994-95

Year	GP	G	A	Pts.	GB
1992	15	43	28	71	33
1993	14	48	23	71	61
1994	12	33	24	57	30
1995	14	49	25	74	47
Totals	55	173	100	273	171



### Todd Rassas

Defense Northfield, III. Loyola Acad. USILA Second Team

1997 USILA Third Team 1996, 1998

Year	GP	G	Α	Pts.	GB
1995	13	0	0	0	33
1996	13	0	2	2	41
1997	12	1	0	1	68
1998	12	1	1	2	52
Totals	50	2	3	5	194



### Alex Cade

Goal North Potomac, Md. Landon School USILA Honorable Mention 1996

<u>Year</u>	GP	GA	Svs.	Pct.	Time	GAA
1995	13	92	158	.632	724:28	7.62
1996	13	88	169	.658	737:45	7.16
1997	12	98	133	.576	663.37	8.86
1998	12	101	161	.615	679:00	8.92
Totals	50	379	621	.621	2804:50	8.11



### Jimmy Keenan

Midfield Floral Park, N.Y. Chaminade H.S. USILA Honorable Mention

1996-98

Year	GP	G	Α	Pts.	GB
1995	14	5	3	8	23
1996	13	15	19	34	59
1997	12	12	28	40	42
1998	12	22	13	35	40
Totals	51	54	63	117	164



### Chris Dusseau

Attack Columbus, Ohio Upper Arlington H.S. USILA Honorable Mention 1999

Year	GP	G	Α	Pts.	GB
1996	13	29	2	31	17
1997	12	29	5	34	16
1998	12	24	2	26	14
1999	14	33	2	35	15
Totals	51	115	11	126	62



David Ulrich

Attack Baltimore, Md. Boys' Latin H.S. USILA Honorable Mention 2000-01

Year	GP	G	Α	Pts.	GB
1998	12	16	18	34	13
1999	14	17	31	48	41
2000	14	17	32	49	50
2001	16	20	29	49	56
Totals	56	70	110	180	160



### Tom Glatzel

Attack Ellicott City, Md. Boys' Latin H.S. USILA First Team 2001

USILA Honorable
Mention
2000

		(58)		2000		
<u>Year</u>	GP	G	Α	Pts.	GB	
1998	7	2	1	3	6	
1999	14	26	15	41	30	
2000	14	38	18	56	61	
2001	16	40	27	67	46	
Totals	51	106	61	167	143	



### Kirk Howell

Goal Nashville, Tenn. Montgomery Bell Acad.

**USILA Second Team** 2001

Year	GP	GA	Svs.	Pct.	Time	GAA
1998	3	3	5	.625	41:00	4:39
1999	14	118	160	.576	825:54	8.57
2000	14	119	153	.563	821:00	8.70
2001	16	105	180	.632	891:34	7.07
Totals	47	345	498	.591	2579:28	8.03



### Steve **Bishko**

Midfield West Islip, N.Y. West Islip H.S. USILA Third Team 2001

Year	GP	G	Α	Pts.	GB
1998	13	0	3	3	27
1999	14	16	8	24	40
2000	14	17	6	23	44
2001	16	19	5	34	69
Totals	56	52	22	74	180




### Mike **Adams**

Defense Wilton, Conn. Wilton H.S.

USILA Honorable Mention 2001

Year	GP	G	Α	Pts.	GB
1998	6	0	0	0	1
1999	14	0	0	0	37
2000	14	3	0	3	43
2001	16	0	1	1	37
Totals	50	3	1	4	118



### A.J. Wright

Defense Timonium, Md. Lovola Blakefield H.S.

USILA Honorable Mention 2002

Year	GP	G	Α	Pts.	GB
1999	2	0	0	0	0
2000	14	0	0	0	26
2001	16	0	0	0	28
2002	12	0	0	0	31
Totals	45	0	0	0	85



### Pat Walsh

Attack

Wantagh, N.Y. Wantagh H.S. USILA Third Team 2004

USILA Honorable Mention 2003, 2005

Year	G۲	G	A	Pts.	GB
2003	14	20	32	52	33
2004	12	21	26	47	20
2005	11	21	22	43	19
2006	15	22	28	50	28
Totals	52	84	108	192	100



### D.J. Driscoll

Defense Downington, Pa. Malvern Prep USILA Second Team

**USILA Honorable** Mention 2005

<u>Year</u>	GP	G	A	Pts.	GB
2003	14	1	0	1	61
2004	12	0	0	0	37
2005	10	0	0	0	37
2006	15	0	2	2	67
Totals	51	1	2	3	202



### Joey Kemp

Goal

Potomac, Md. Georgetown Prep USILA First Team 2008

**USILA Honorable** Mention 2006 & 2007

<u>Year</u>	GP	GA	Svs.	Pct.	Time	<u>GAA</u>
2005	11	70	131	.652	502:40	8.36
2006	15	108	159	.596	859:57	7.54
2007	15	96	153	.614	849:03	6.78
2008	17	109	190	.635	978:06	6.69
Totals	58	383	633	.623	3189:46	7.20

### All-Americans



Sean **Dougherty** Defense

Malvern, Pa. Malvern Prep **USILA Third Team** 

2008 USILA Honorable Mention 2007

Year	GP	G	Α	Pts.	GB
2005	11	0	0	0	14
2006	15	0	0	0	41
2007	15	1	0	1	33
2008	17	0	0	0	38
Totals	58	1	0	1	126



### **Brian** Hubschmann

Attack/Midfield Short Hills, N.J. Delbarton

USILA Honorable Mention 2007

Year	GP	G	A	Pts.	GB
2003	12	3	3	6	7
2004	11	18	11	29	20
2005			DNP		
2006	15	31	19	50	24
2007	15	27	12	39	20
Totals	53	79	45	124	71



### Ryan Hoff

Attack Baldwin, Md.

Dulaney **USILA Third Team** 2009

**USILA Honorable** Mention 2008

Year	GP	G	A	Pts.	GB
2006	15	21	1	22	10
2007	15	40	4	44	27
2008	17	41	4	45	13
2009	16	32	3	35	27
Totals	63	134	12	146	77



# Michael

**Podgajny** Midfield Ridley Park, Pa.

Ŕidley USILA Honorable Mention 2007 & 2008

Year	GP	G	A	Pts.	GB
2005	11	10	6	16	10
2006	11	7	8	15	6
2007	15	26	13	39	63
2008	16	25	9	34	50
Totals	53	68	36	104	129



## Will Yeatman

Attack San Diego, Calif.

Rancho Bernardo **USILA Honorable** Mention 2007

Year	GP	G	Α	Pts.	GB
2007	15	21	25	46	27
Totals	15	21	25	46	27



# Regis

McDermott Defense

Amityville, N.Y. Chaminade USILA Third Team 2009

Year	GP	G	A	Pts.	GB
2006	15	0	0	0	24
2007	15	0	1	1	20
2008	17	0	0	0	37
2009	14	0	0	0	53
Totals	61	0	1	1	134



### Scott **Rodgers**

Goal Wantagh, N.Y.

MacArthur USILA Third Team 2009

**USILA Honorable** Mention 2010

> Time GΔΔ

icui	<u> </u>	un.	<i>343</i> .		IIIIIC	<u>unn</u>
2006	2	3	3	.500	21:23	8.42
2007	5	4	20	.833	51:57	4.62
2008			Dio	Not P	lay	
2009	16	95	187	.663	928:28	6.14
2010	15	105	161	.605	833:13	7.56
Totals	38	207	371	647	1835-01	6 77



### Sam **Barnes**

Defense Branford, Conn.

Branford **USILA Honorable** Mention 2009 & 2011

Year	GP	G	Α	Pts.	GB
2007	5	0	0	0	0
2008	17	0	0	0	18
2009	16	0	1	1	28
2010		Did	Not Play	/-Injury	
2011	14	0	0	0	14
Totals	52	0	1	1	60



### Grant Krebs

Midfield

Annapolis, Md. St. Mary's

USILA Honorable Mention 2009 & 2010

Year	GP	G	Α	Pts.	GB
2007	12	3	1	4	8
2008	17	26	9	35	24
2009	16	29	9	38	34
2010	17	24	4	28	26
Totals	62	82	23	105	92



David Earl Midfield Simsbury, Conn. Westminster School USILA First Team 2011 USILA Honorable Mention 2010

Year	GP	G	A	Pts.	GB
2008	15	2	3	5	34
2009	16	12	3	15	44
2010	17	22	6	28	49
2011	14	15	10	25	30
Totals	62	51	22	73	157



# Zach Brenneman

East Hampton, N.Y.
East Hampton
USILA Second Team

2011 USILA Honorable Mention 2010

Year	GP	G	Α	Pts.	GB
2008	17	10	2	12	3
2009	16	17	7	24	25
2010	17	29	13	42	12
2011	12	16	6	22	11
Totals	62	72	28	100	51



### Kevin Ridgway

Defense Kensington, Md. Georgetown Prep USILA First Team

2011 USILA Honorable Mention 2010

Year	GP	G	A	Pts.	GB
2008	11	0	0	0	2
2009	16	0	0	0	24
2010	17	0	0	0	21
2011	12	0	0	0	13
Totals	56	0	0	0	60



### Andrew Irving

LSM

McLean, Va. The Hotchkiss School USILA Honorable Mention 2011

Year	GP	G	A	Pts.	GB
2008	10	1	0	1	20
2009	16	1	2	3	51
2010	17	3	2	5	76
2011	10	3	3	6	20
Totals	53	8	7	15	167



### John Kemp

Goalie Potomac, Md. Georgetown Prep USILA First Team 2012

USILA Honorable Mention 2011

<u>Year</u>	GP	GA	Svs.	Pct.	Time	GAA
2010	4	22	29	.569	175:25	7.52
2011	14	92	139	.602	835:48	6.60
2012	16	101	177	.637	966:55	6.27
Totals	34	215	345	.616	1978:08	6.52



### Kevin Randall

Defense Penfield, N.Y. Penfield

USILA First Team 2012

Year	GP	G	A	Pts.	GB
2009	8	0	0	0	3
2010	17	0	0	0	22
2011	14	0	0	0	10
2012	15	0	0	0	20
Totalc	5/1	Λ	Λ	Λ	55



### Matt Miller

Defense Warrenton, Va. Notre Dame

Academy
USILA Honorable
Mention
2012

Year	GP	G	Α	Pts.	GB
2010	1	0	0	0	0
2011	1	0	0	0	0
2012	16	0	1	1	30
Totals	18	0	1	1	30



### Jim Marlatt

Midfielder

Clarksville, Md. River Hill

USILA Honorable Mention 2012

Year	GP	G	Α	Pts.	GB	
2011	DNP-Injured					
2012	16	19	12	31	11	
Totals	16	19	12	31	11	

### Rich O'Leary

### A Remembrance Of Former Irish Coach Rich O'Leary



Names like Ara Parseghian, Digger Phelps, Dan Devine, and Lou Holtz dot the list of those who numbered as University of Notre Dame athletic department colleagues and associates of longtime athletics staffer Rich O'Leary.

While those more high-profile varsity coaches found their names in headlines, 0'Leary — who lost his battle with cancer July 17, 2009 — quietly went about impacting day-to-day athletic lives all over campus for 37 years.

Hired by Moose Krause and Dominic "Nappy" Napolitano back when the department was known as Non-Varsity Athletics, O'Leary served as director of intramurals and club sports for the Office of Recreational Sports (commonly known as RecSports).


For nearly four decades he played a major role in defining athletic opportunities for, literally, thousands of Notre Dame students, faculty and staff members.

Many of those who participated in the programs he helped shape probably never knew him. Those who did worked hand in hand with a self-effacing administrator who was more than comfortable in his behind-the-scenes role.

After Napolitano died in 1986, O'Leary became the key organizer for the famed Bengal Bouts, the signature event for Notre Dame's college boxing club. After a brief lull in popularity, the Boards have drawn more participants in recent years than ever before — even leading to a women's version known as the Baraka Bouts.

Like Ara, Digger, Dan and Lou, Rich had his own seat in the varsity coaches' locker room in the bowels of the Athletic and Convocation Center. A standout lacrosse player in his college days, he first took over the Notre Dame men's club program then continued as head coach for eight more years (only one season losing more than they won) after the team achieved varsity status in 1981.

The new Arlotta Lacrosse Stadium that opened its doors in October '09 has the O'Leary name attached to the men's team room that sits adjacent to the locker area. That's because O'Leary's former players thought so much of their mentor that their financial contributions — unbeknownst to O'Leary — made that possible.



Current Irish lacrosse coach Kevin Corrigan, who took over O'Leary's position in 1989, took his predecessor on a golf-cart tour of that area just weeks before his death.

Even more telling are the e-mail tributes that came from O'Leary's former players, many from the far more casual and informal club sport days. Way back when in a different culture for club-level athletics, O'Leary wasn't too far removed from his charges to understand they shared adult beverages on occasion. Yet it's obvious more than a few of his players cast him as something of a father figure during their on-campus growing years.

Their tributes make you laugh and cry at the same time:

From Jim Scarola '78 — "I learned from Rich that great leaders are not defined by titles or positions they have held, but rather by the impact they have had on the people around them."

From John McLachlan '87 — "Rich would tell us, 'If you play your best game and they play their worst game, you're still going to lose.'It wasn't an overly inspirational pep talk, but unfortunately it was accurate once or twice a year."

From Brian McKeon'85: "Rich was a decent and humble soul who rarely raised his voice in anger and quietly nudged his players to meet their full potential. That is the mark of a leader."

And, from Mike Lynch '82 "Rich is what my dad used to call a gentleman's gentleman. A guy you

look up to. A guy you want to have a beer with and tell a joke to. A guy with a huge heart, a pure sense of humor and a ton of class. Quite simply, I love the guy."

The O'Learys (including wife Linda) have been friends to dozens of athletic department staffers over the years — offering access to everything from the backyard pool of their Cedar Street home (facetiously known as the "Cedar Club"), to home-cooked meals for the young, old and in between, to large social extravaganzas such as the Home Olympics.

Rich lost a kidney some years ago, and he quietly reached out to others on campus and in the community fighting kidney disease — including former Notre Dame athletic director Mike Wadsworth — to share his experiences.

He possessed a dry, low-key wit. Yet, as unassuming as he could be, he'd also be the one to do cannonballs into the pool and drive his beloved little MG (with the top down) around South Bend.

When you left the O'Leary home, even when disease was getting the best of him, Rich always walked you to your car and thanked you for coming, as if it was his privilege to have spent time with you.

Little did we realize we were the lucky ones.

-John Heisler

(Senior Associate Athletics Director for Media and Broadcast Relations at Notre Dame)



#### **First Round**

(5) Notre Dame 12, Bucknell 7 Michie Stadium • West Point, N.Y.

#### **Quarterfinals**

(5) Notre Dame 13, (4) Johns Hopkins 9 Byrd Stadium • College Park, Md.

#### **Semifinals**

(1) Syracuse 12, (5) Notre Dame 5 Yurcak Field • Piscataway, N.J.

() - indicates tournament seed











### 2010 National Finalist





### **NCAA Tournament History**

#### **Notre Dame NCAA Championship Results**

Overall Record: 11-17 Home 3-1/Away 3-8/Neutral 5-8

#### 1990

First Round (Cambridge, Mass.)
(5) Harvard 9, ND 3

#### 1992

**First Round** (Baltimore, Md.) (5) Johns Hopkins 15, ND 7

#### 1993

**First Round** (Charlottesville, Va.) (5) Virginia 19, ND 9

#### 1994

First Round (Charlottesville, Va.) (5) Virginia 23, ND 4

#### 1995

First Round (Durham, N.C.)
ND 12, (5) Duke 10
Quarterfinals (College Park, Md.)
(4) Maryland 14, ND 11

#### 1996

*First Round* (Annapolis, Md.) (7) Johns Hopkins 12, ND 7

#### 1997

First Round (Towson, Md.) (6) Loyola 21, ND 5

#### 1999

First Round (Towson, Md.) (5) Georgetown 14, ND 10

#### 2000

First Round (Baltimore, Md.)
ND 15, (6) Loyola 13
Quarterfinals (Baltimore, Md.)
(4) Johns Hopkins 15, ND 11

#### 2001

First Round (West Point, N.Y.)
(5) ND 12, Bucknell 7
Quarterfinals (College Park, Md.)
(5) ND 13, (4) Johns Hopkins 9
Semifinals (Piscatawav, N.J.)

(1) Syracuse 12, (5) ND 5

#### 2006

First Round (Charlottesville, Va.)
(1) Virginia 14, ND 10

#### 2007

First Round (Baltimore, Md.)
(3) Johns Hopkins 11, ND 10 (ot)

#### 2008

First Round (Notre Dame, Ind.)
(6) ND 8, Colgate 7 (ot)
Quarterfinals (Ithaca, N.Y.)
(3) Syracuse 11, (6) ND 9

#### 2009

First Round (Notre Dame, Ind.)
Maryland 7, (7) ND 3

#### 2010

ND 8, (6) Princeton 5 **Quarterfinals** (Princeton, N.J.)

ND 7, (3) Maryland 5 **Semifinals** (Baltimore, Md.)

ND 12, (7) Gyroell 7

First Round (Princeton, N.J.)

ND 12, (7) Cornell 7

Final (Baltimore, Md.)
(5) Duke 6, ND 5 (ot)

#### 2011

First Round (Notre Dame, Ind.)
(4) ND 13, Penn 6

**Quarterfinals** (Foxborough, Mass.) (5) Duke 7, (4) ND 5

#### 2012

First Round (Notre Dame, Ind.) (4) ND 13, Yale 7 Quarterfinals (Chester, Pa.)

(4) ND 12, (5) Virginia 10

Semifinals (Foxborough, Mass.)
(1) Loyola 7, (4) ND 5

Note - Tournament seed in parenthesis

#### 1990 NCAA Tournament – First Round

#### (5) Harvard 9, Notre Dame 3 May 16, 1990 • Cambridge, Mass.

Notre Dame	0	0	0	3	3
(5) Harvard	3	2	1	3	9

#### Scoring (goals-assists) —

ND: Carey 2-0; Quigley 1-0; McHugh 0-1

**HU:** Cavuoti 3-1; Linehan 1-1; Reilly 2-0; Donovan 0-2; Dolan 1-0; Dodge 1-0; Rogers 1-0

	ND	пи
Shots	28	34
Faceoffs Won	5	11
Saves	Parent 11	Miller 14
Ground Balls	63	53
Clears/Fails	12/8	14/7
Man-Up	0 of 5	1 of 3
Penalties	3-2:30	4-3:0

#### 1992 NCAA Tournament – First Round

#### (5) Johns Hopkins 15, Notre Dame 7 May 10, 1992 • Baltimore, Md.

Notre Dame	0	0	4	3	7
(5) Johns Hopkins	3	4	4	4	15

Scoring (goals-assists) -

ND: Colley 3-0; Lamb 1-0, Perriello 1-0; Mayglothling 1-0; Snyder 1-0, Carroll 0-1; Ahmuty 0-1; O'Brien 0-1

JHU: Wright 4-0; Riordan 3-2; Wills 3-3; Lukac 2-0; Piccola 2-0; Jacobs 1-0; Burns 0-1

	ND	JHU
Shots	41	47
Faceoffs Won	16	10
Saves	Parent 11	Giardina 21
	Jewell 9	Banks 1
	Finn 0	
Ground Balls	41	52
Clears/Fails	21/5	29/6
Man-Up	0 of 1	2 of 2
Penalties	2-1:30	1-1:00



Chris Parent made 11 saves in Notre Dame's first NCAA Championship appearance, a 9-3 setback at Harvard.

### **NCAA Tournament History**

#### 1993 NCAA Tournament – First Round

#### (5) Virginia 19, Notre Dame 9 May 15, 1993 • Charlottesville, Va.

Notre Dame	0	2	4	3	9
(5) Virginia	7	5	3	4	19

Scoring (goals-assists) —

ND: Colley 3-2; Sutton 2-2; Snyder 1-0; Erickson 1-0; Mahoney 1-0; Iorio 1-0 UVA: Whitely 4-3; Pehlke 4-1; Traynor 3-1; Kamrath 3-0; Dixon 1-1; Falk 1-1; Driggs 1-1; Fox 1-0; Wilson 1-0; McQuaid 0-1; Crisp 0-1

Shots Faceoffs Won Saves	ND 36 13 Jewell 2 Parent 5 Finn 9	<b>UVA</b> 52 17 Ireland11
Ground Balls	38	46
Clears/Fails	21/6	29/6
Man-Up	2 of 10	1 of 6
Penalties	6-5:30	10-7:30

#### 1994 NCAA Tournament – First Round

#### (5) Virginia 23, Notre Dame 4 May 14, 1994 • Charlottesville, Va.

Notre Dame	1	1	1	1	4
(5) Virginia	5	6	8	4	23

Scoring (goals-assists) —

ND: Snyder 2-0; Colley 1-1; Iorio 1-0; Pett 0-1; Gallagher 0-1

**UVA:** Whitely 2-3; Fox 3-0; Nugent 1-3; Miller 1-3; Watson 1-2; Jones 1-1; Dausch 0-1; LaVerghetta 2-1; Vaughn 2-0; Traynor 3-0; Mueller 1-0; Johnson 1-0; Hoaq 1-0; Birch 1-0; Dixon 1-0; Kniqht 2-0

	ND	UVA
Shots	18	55
Faceoffs Won	11	28
Saves	Jewell 6	Ireland 3
	Sullivan 4	Durling 6
Ground Balls	36	78
Clears/Fails	18/15	28/2
Man-Up	1 of 5	1 of 3
Penalties	2-2:30	5-4:30

### 1995 NCAA Tournament – First Round

### Notre Dame 12, (5) Duke 10 May 13, 1995 • Durham, N.C.

Notre Dame	3	1	4	4	12
(5) Duke	3	4	0	3	10

Scoring (goals-assists) —

**ND:** Colley 5-1; Kearney 3-0; DeRiso 1-0; Pett 1-0; Keenan 1-0; Erickson 1-0; Sutton 0-4; Gilfillan 0-1

**DU:** Harrison 2-0; Heavey 2-1; Allen 2-0; Fay 1-0; Gonella 1-2; Moscatelli 1-0: Whitten 1-0: Ogelsby 1-0

,	Ĭ ND	DU
Shots	46	40
Faceoffs Won	9	17
Saves	Cade 18	Manning 21
Ground Balls	49	57
Clears/Fails	18/11	36/7
Man-Up	4 of 8	1 of 2
Penalties .	2-2:00	8-3:30

#### 1995 NCAA Tournament – Quarterfinals

### (4) Maryland 14, Notre Dame 11 May 20, 1995 • College Park, Md.

Notre Dame	0	1	4	6	11
(4) Maryland	4	4	2	4	14

Scoring (goals-assists) —

**ND:** Colley 3-3; Erickson 2-0; Kearney 2-0; Bialous 1-1; Sutton 1-0; Keenan 1-0; Hayes 1-0; Pett 0-2; Gifillan 0-1

**UM:** McGuire 2-0; Hilgartner 2-1; Fulks 2-1; Hahn 2-0; Chomo 1-4; Brothers 1-0; Whipple 1-0; Bullen 1-0; Bordi 1-2; Ruhl 1-0; Hanna 0-1; Niemi 0-1: Farmer 0-1

	ND	UM
Shots	40	42
Faceoffs Won	13	15
Saves	Cade 15	Doughtery 16
Ground Balls	53	56
Clears/Fails	16/9	36/7
Man-Up	1 of 10	3 of 6
Penalties	6-4:00	10-7:30

#### 1996 NCAA Tournament – First Round

### (7) Johns Hopkins 12, Notre Dame 7 May 12, 1995 • Annapolis, Md.

Notre Dame	2	2	2	1	7
(7) Johns Hopkins	2	3	2	5	12

Scoring (goals-assists) -

**ND:** Keenan 1-4; Dusseau 2-0; DeRiso 1-1; Reid 1-0; Hayes 1-0; Erickson 1-0; Gilfillan 0-1

JHU: Marchant 4-0; Mar 0-3; Evans 0-2; Denihan 2-0; Kruger 1-1; Colbert 1-0; Bond 1-0; O'Kelly 1-0; Gagliardi 0-1

ND JHU Shots 35 42 Faceoffs Won 9 13 Cade 21 Saves Marcus 13 **Ground Balls** 41 28 Clears/Fails 24/5 24/5 Man-Up 1 of 3 2 of 5 Penalties 3-2:30 5-4:00

### 1997 NCAA Tournament – First Round

#### (6) Loyola 21, Notre Dame 5 May 11, 1997 • Towson, Md.

Notre Dame	1	2	2	0	5
(6) Loyola	5	6	4	6	21

Scoring (goals-assists)—

**ND:** Webster 2-0; Oakey 1-0; Sargent 1-0; Owen 1-0; Taylor 0-1; DeRiso 0-1

LC: Schindler 7-1; Goettleman 4-2; Shearer 3-3; O'Shea 2-3; Frye 3-0; Fuker 1-0: Conway 1-0: Geographs 0-1: Vizzarrondo 0-1

Euker 1-0; Conway 1-0; Georgalas 0-1; Vizcarrondo 0-1

ND
LC
Shots
31
50

Shots	31	50
Faceoffs Won	14	16
Saves	Cade 9	Brown 17
	Bolyard 3	Gaiser 3
Ground Balls	54	58
Clears/Fails	11/8	24/4
Man-Up	1 of 4	3 of 3
Penalties	3-2:30	4-3:30

#### 1999 NCAA Tournament – First Round

### (5) Georgetown 14, Notre Dame 10 May 16, 1999 • Towson, Md.

Notre Dame	3	4	0	3	10
(5) Georgetown	4	3	3	4	14

#### Scoring (goals-assists) —

**ND:** D. Ulrich 1-3; Owen 3-0; T. Ulrich 0-3; Dusseau 2-0; Glatzel 2-0; Bishko 1-1; Flandina 1-0

**GU:** Flick 4-1; Henehan 3-2; McCavera 1-2; Gamble 2-0; Dusseau 1-1; Urick 1-1: Doyle 1-0: Wagner 1-0

•	ND	GU			
Shots	35	39			
Faceoffs Won	15	11			
Saves	Howell 13	Hole 15			
Ground Balls	32	30			
Clears/Fails	17/3	15/5			
Man-Up	1 of 4	3 of 4			
Penalties	4-3:30	4-3:00			

#### 2000 NCAA Tournament – First Round

#### Notre Dame 15, (6) Loyola 13 May 14, 2000 • Baltimore, Md.

Notre Dame	6	4	2	3	15
(6) Loyola	2	3	2	6	13

#### Scoring (goals-assists) —

**ND:** Glatzel 4-3; Young 2-0; Oakey 1-1; Flandina 1-1; Harvey 1-1; D. Ulrich 1-2; Adams 1-0; Bishko 1-0; Fiamingo 1-0; Higgins 1-0; T. Ulrich 1-0

LC: T. Goettelmann 7-0; Horsey 2-0; Prout 1-0; G. Goettelmann 1-0; Mascarella 1-0: Battista 1-0: Haas 0-2

	ND	LC
Shots	39	39
Faceoffs Won	17	15
Saves	Howell 15	Bloomquist 8
Ground Balls	56	43
Clears/Fails	21/14	25/6
Man-Up	3 of 5	1 of 3
Penalties	3-2:00	5-4:00

### 2000 NCAA Tournament – Quarterfinals

# (4) Johns Hopkins 15, Notre Dame 11 May 21, 2000 • Baltimore, Md.

Notre Dame	3	3	2	3	11
(4) Johns Hopkins	3	5	7	0	15

#### Scoring (goals-assists) —

**ND:** T. Ulrich 3-0; Bishko 2-1; Harvey 2-0; Young 2-0; Flandina 1-2; Glatzel 1-1; Oakey 0-2; D. Ulrich 0-2

**JHU:** D. Denihan 4-4; Benson 3-0; C. Denihan 3-0; Shaberly 3-1; Doneger 1-3; Frattarola 1-0; Muir 0-1

	ND	JHU
Shots	37	48
Faceoffs Won	11	18
Saves	Howell 11	Carcaterra 12
Ground Balls	44	47
Clears/Fails	22/27	21/31
Man-Up	2 of 5	2 of 3
Penalties	3-2:30	5-5:00

#### 2001 NCAA Tournament – First Round

#### (5) Notre Dame 12, Bucknell 7 May 13, 2001 • West Point, N.Y.

Bucknell	1	1	3	2	7
(5) Notre Dame	1	6	2	3	12

#### Scoring (goals-assists)—

**BU:** Fletchet 3-0; Cheng 1-1; Lane 1-1; Hogue 1-0; Geraghty 1-0; Juelis 0-1 **ND:** Glatzel 1-3; Bishko 2-0; Harvey 2-0; D. Ulrich 2-0; Young 2-0; T.

DII

Ulrich 1-1; Flandina 1-0; Ryan 1-0

	110	D0
Shots	46	25
Faceoffs Won	17	6
Saves	Howell 8	Sussman 11
	Antol 0	
Ground Balls	41	25
Clears/Fails	30/3	27/6
Man-Up	2 of 4	0 of 2
Penalties	2-1:30	4-3:00

#### 2001 NCAA Tournament – Quarterfinals

#### (5) Notre Dame 13, (4) Johns Hopkins 9 May 20, 2001 • College Park, Md.

5) Notre Dame	4	3	1	5	13
4) Johns Hopkins	3	2	3	1	9

#### Scoring (goals-assists) -

**ND:** Glatzel 4-1; Harvey 3-0; Flandina 2-1; Wells 2-0; Bishko 1-1; T. Ulrich 0-2; D. Ulrich 1-0; Ryan 0-1

**JHU:** Benson 3-1; Ford 1-2; Doneger 2-0; Hanna 1-0; McDermott 1-0; Muir 1-0; Boland 0-1; Wedin 0-1

	ND	JHU
Shots	47	29
Faceoffs Won	14	11
Saves	Howell 17	Scherr 13
Ground Balls	28	40
Clears/Fails	18/6	15/5
Man-Up	0 of 5	1 of 1
Penalties	1-1:00	5-3:00

#### 2001 NCAA Tournament – Semifinals

#### (1) Syracuse 12, (5) Notre Dame 5 May 26, 2001 • Piscataway, N.J.

(5) Notre Dame	2	1	1	1	5
(1) Syracuse	4	5	2	1	12

#### Scoring (goals-assists) —

**ND:** D. Ulrich 1-2; Harvey 2-0; Frigon 1-0; Young 1-0; T. Ulrich 0-1

**SU:** Springer 6-0; Powell 0-4; Banks 0-3; Solliday 2-0; Vallone 1-0; Wright 1-0; Hogan 1-0; Januszkiewicz 1-0;

1

### **NCAA Tournament History**

#### 2006 NCAA Tournament – First Round

#### (1) Virginia 14, Notre Dame 10 May 13, 2006 • Charlottesville, Va.

Notre Dame	1	3	3	3	10
(1) Virginia	3	4	5	2	14

#### Scoring (goals-assists) —

ND: Hoff 3-0; Hubschmann 2-1; Karweck 2-1; Liva 2-0; Christman 1-1; Walsh 0-3: Driscoll 0-1

**UVA:** Ward 4-1; Dixon 3-1; Glading 2-3; Thompson 1-2; Poskay 1-1; Giannone 1-0: Billings 1-0: Morrissey 1-0: Rubeor 0-2.

didinione i o, billings	. 0,	. 0/
	ND	UVA
Shots	34	50
Faceoffs Won	16	12
Saves	Kemp 20	Turner 10
Ground Balls	41	53
Clears/Fails	20/3	24/2
Man-Up	3 of 5	1 of 2
Penalties	2-1:30	5-4:00

#### 2007 NCAA Tournament – First Round

#### (3) Johns Hopkins 11, Notre Dame 10 (OT) May 12, 2007 • Baltimore, Md.

Notre Dame	3	1	3	3	0	10
(3) Johns Hopkins	2	5	2	1	1	11

#### Scoring (goals-assists) -

**ND:** Podgajny 4-0, Hubschmann 3-2, Hoff 2-0, Vecchio 1-0, Yeatman 0-2, Leach 0-1

JHU: Byrne 3-0, Rabil 2-2, Christopher 2-0, Peyser 1-0, Kimmel 1-0, Boyle 1-0, Dabrowski 1-0, Huntley 0-3, Bryan 0-1

	ND	JHU
Shots	43	36
Faceoffs Won	7	17
Saves	Kemp 8	Schwartzman 14
Ground Balls	35	38
Clears/Fails	17/7	18/2
Man-Up	1 of 3	0 of 0
Penalties	0-0:00	3-2:00

#### 2008 NCAA Tournament – First Round

# (6) Notre Dame 8, Colgate 7 (OT) May 11, 2008 • Notre Dame, Ind.

Colgate	3	2	1	1	0	7
(6) Notre Dame	1	1	2	3	1	8

#### Scoring (goals-assists) -

CU: Kevin Colleluori 2-0, Zack Craumer 1-2, Brandon Corp 1-1, Matt Lalli 1-1, Ian Murphy 1-0, Joshua Back 1-0, Rob Bosco 0-1

ND: Alex Wharton 1-1, Ryan Hoff 1-0, Grant Krebs 1-0, Michael Podgajny 1-0, Peter Christman 1-0, Adam Felicetti 1-0, Neal Hicks 1-0, Zach Brenneman 1-0, Dan Gibson 0-1

	CU	ND
Shots	23	40
Faceoffs Won	6	12
Saves	Harrington 18	Kemp 8
Ground Balls	33	22
Clears/Fails	22/4	19/4
Man-Up	1 of 3	1 of 2
Penalties	2-1:00	3-2:00

#### 2008 NCAA Tournament – Quarterfinals

#### (3) Syracuse 11, (6) Notre Dame 9 May 18, 2008 • Ithaca, N.Y.

(6) Notre Dame	1	1	6	1	9
(3) Syracuse	3	3	1	4	11

#### Scoring (goals-assists) —

ND: Alex Wharton 2-2, Michael Podgajny 2-1, Peter Christman 2-1, Ryan Hoff 1-0, Grant Krebs 1-0, Zach Brenneman 1-0, Duncan Swezey 0-1, Neal Hicks 0-1

SU: Dan Hardy 3-1, Steven Brooks 2-0, Mike Leveille 1-2, Kenny Nims 1-1, Matt Abbott 1-1, Greg Niewieroski 1-0, Patrick Perritt 1-0, Stephen Keogh 1-0

	ND	SU
Shots	34	48
Faceoffs Won	7	17
Saves	Kemp 20	Galloway 11
Ground Balls	19	27
Clears/Fails	15/3	13/3
Man-Up	1 of 2	2 of 2
Penalties	2-1:30	2-2:00

#### 2009 NCAA Tournament – First Round

#### Maryland 7, (7) Notre Dame 3 May 10, 2009 • Notre Dame, Ind.

Maryland	2	2	2	1	7
(7) Notre Dame	1	0	1	1	3

#### Scoring (goals-assists) —

**UM:** Dan Groot 2-0, Grant Catalino 1-0, Jeremy Sieverts 1-0, Rob Morrison 1-0, Adam Sear 1-0, Joe Cummings 1-0, Will Yeatman 0-2, Ryan Young 0-2, Warren Hansen 0-1

ND: Grant Krebs 1-0, Zach Brenneman 1-0, Peter Christman 1-0, Neal Hirks 0-1

	UM	ND
Shots	33	34
Faceoffs Won	4	9
Saves	Phipps 9	Rodgers 14
Ground Balls	31	26
Clears/Fails	20/0	10/5
Man-Up	0 of 1	0 of 4
Penalties	4-3:00	1-1:00



The Irish celebrate after Peter Christman's overtime game winner in an 8-7 triumph of Colgate in the first round of the 2008 NCAA Championship.

#### 2010 NCAA Tournament – First Round

#### Notre Dame 8, (6) Princeton 5 May 16, 2010 • Princeton, N.J.

Notre Dame	1	2	3	2	8
(6) Princeton	1	3	1	0	5

#### Scoring (goals-assists) —

ND: David Earl 5-0, Grant Krebs 1-1, Nicholas Beattie 1-0, Andrew Irving 1-0, Neal Hicks 0-1

**PU:** Jack McBride 2-3, Rob Engelke 2-0, Paul Barnes 1-0, Jimmy Davis 0-1

	ND	PU
Shots	31	37
Faceoffs Won	8	8
Saves	Rodgers 14	Fiorito 11
Ground Balls	25	33
Clears/Fails	17/2	16/3
Man-Up	0 of 3	0 of 1
Penalties	1-0:30	3-2:00

#### 2010 NCAA Tournament – Quarterfinals

#### Notre Dame 7, (3) Maryland 5 May 22, 2010 • Princeton, N.J.

Notre Dame	4	1	2	0	7
(3) Maryland	1	2	1	1	5

#### Scoring (goals-assists) —

ND: Sean Rogers 3-0, Nicholas Beattie 1-0, Grant Krebs 1-0, Max Pfeifer 1-0, David Earl 1-0, Neal Hicks 0-1, Zach Brenneman 0-1, Mike Creighton 0-1

**UM:** Travis Reed 1-1, Jake Bernhardt 1-0, Joe Cummings 1-0, Scott Larue 1-0, John Haus 1-0, Will Yeatman 0-1, Ryan Young 0-1

	NU	UM
Shots	28	33
Faceoffs Won	10	5
Saves	Rodgers 8	Phipps 13
Ground Balls	31	24
Clears/Fails	24/2	23/2
Man-Up	1 of 2	0 of 1
Penalties	2-1:30	3-2:30

#### 2010 NCAA Tournament – Semifinals

#### Notre Dame 12, (7) Cornell 7 May 29, 2010 • Baltimore, Md.

Notre Dame	3	3	2	4	12
(7) Cornell	1	2	2	2	7

#### Scoring (goals-assists) —

ND: Neal Hicks 4-0, Zach Brenneman 3-0, Sean Rogers 1-1, Grant Krebs 1-0, Adam Felicetti 1-0, Andrew Irving 1-0, Steve Murphy 1-0, Nicholas Beattie 0-1, David Earl 0-1, Colin Igoe 0-1

**CU:** Steven Mock 3-0, Ryan Hurley 2-1, Ross Gillum 1-1, Roy Lang 1-0, Rob Pannell 0-2, David Lau 0-2, Jack Dudley 0-1

	ND	ĆU	
Shots	32	40	
Faceoffs Won	11	12	
Saves	Rodgers 16	Fiore 10	
Ground Balls	31	39	
Clears/Fails	19/5	18/0	
Man-Up	2 of 4	1 of 3	
Penalties	3-2:00	5-3:00	

#### 2010 NCAA Tournament – Final

# (5) Duke 6, Notre Dame 5 (OT) May 31, 2010 • Baltimore, Md.

Notre Dame	2	0	2	1	0	5
(5) Duke	2	1	1	1	1	6

#### Scoring (goals-assists) —

ND: Zach Brenneman 3-0, David Earl 1-2, Sean Rogers 1-1

**DU:** Zach Howell 2-1, Steve Schoeffel 2-0, Justin Turri 1-0, C.J. Costabile 1-0, Max Quinzani 0-1, Ned Crotty 0-1

	NU	טע
Shots	31	33
Faceoffs Won	8	7
Saves	Rodgers 15	Wigrizer 5
Ground Balls	22	26
Clears/Fails	12/4	14/1
Man-Up	0 of 2	0 of 1
Penalties	1-0:30	2-1:00

#### 2011 NCAA Tournament – First Round

#### (4) Notre Dame 13, Penn 6 May 14, 2011 • Notre Dame, Ind.

Penn	2	3	0	1	6
(4) Notre Dame	4	4	2	3	13

#### Scoring (goals-assists) -

**UP:** Dan Savage 1-1, Rob Fitzpatrick 1-0, Al Kohart 1-0, John Conneely 1-0, Will Amling 1-0, Morgan Griff 1-0

ND: Colin Igoe 3-1, Zach Brenneman 2-1, Nicholas Beattie 2-0, Westy Hopkins 2-0, Pat Cotter 2-0, Steve Murphy 1-1, Sean Rogers 1-0, Bobby Smith 0-2, Ryan Foley 0-1, David Earl 0-1, Eric Keppeler 0-1, Max Pfeifer 0-1

	UP	ND
Shots	24	41
Faceoffs Won	6	17
Saves	Freeney 14	Kemp 9
Ground Balls	23	27
Clears/Fails	20/0	20/1
Man-Up	0 of 2	1 of 2
Penalties	2-1:00	2-1:30

### 2011 NCAA Tournament – Quarterfinals

#### (5) Duke 7, (4) Notre Dame 5 May 22, 2011 • Foxborough, Mass.

(5) Duke	1	2	1	3	7
(4) Notre Dame	3	0	1	1	5

#### Scoring (goals-assists) —

**DU:** Justin Turri 2-0, Christian Walsh 1-1, David Lawson 1-1, Robert Rotanz 1-0, Jordan Wolf 1-0, Tucker Virtue 1-0

**ND:** Westy Hopkins 3-0, Max Pfeifer 1-1, Eric Keppeler 1-0, Sean Rogers 0-1, Zach Brenneman 0-1, Colin Igoe 0-1

	DU	ND
Shots	28	34
Faceoffs Won	5	11
Saves	Wigrizer 14	Kemp 8
Ground Balls	18	27
Clears/Fails	15/2	9/0
Man-Up	0 of 2	1 of 2
Penalties	2-1:30	2-1:00

#### 2012 NCAA Tournament – First Round

#### (4) Notre Dame 13, Yale 7 May 13, 2012 • Notre Dame, Ind.


Yale	2	2	1	2	7
(4) Notre Dame	4	2	4	3	13

#### Scoring (goals-assists) -

YU: Deron Dempster 4-0, Brandon Mangan 2-0, Matt Gibson 1-4, Mark Dobrosky 0-1

ND: Jim Marlatt 3-2, Sean Rogers 2-1, Conor Doyle 2-0, Max Pfeifer 1-2, Ryan Foley 1-1, Westy Hopkins 1-0, Nicholas Beattie 1-0, Will Corrigan 1-0, Jack Near 1-0, Pat Cotter 0-2

	YU	ND
Shots	37	23
Faceoffs Won	14	9
Saves	Meyer 4	Kemp 12
	Natale 0	
<b>Ground Balls</b>	39	31
Clears/Fails	13/3	20/1
Man-Up	1 of 4	1 of 2
Penalties	3-2:00	4-2:00



Max Pfeifer tallied six goals and five assists in nine career NCAA Championship games. He had three goals and one assist in a 12-10 win over Virginia in the 2012 quarterfinals.

#### 2012 NCAA Tournament – Quarterfinals

### (4) Notre Dame 12, (5) Virginia 10 May 20, 2012 • Chester, Pa.

(5) Virginia	3	1	2	4	10
(4) Notre Dame	3	3	0	6	12

#### Scoring (goals-assists) —

UVA: Steele Stanwick 2-5, Chris Bocklet 2-0, Rob Emery 2-0, Colin Briggs 2-0, Matt White 1-2, Owen Van Arsdale 1-0, Pat Harbeson 0-1, Chris LaPierre 0-1

ND: Max Pfeifer 3-1, Steve Murphy 2-2, Sean Rogers 2-0, Eric Keppeler 1-1, Westy Hopkins 1-0, Conor Doyle 1-0, Ryan Foley 1-0, Bobby Smith 1-0, Jim Marlatt 0-1, Tyler Kimball 0-1

	UVA	ND
Shots	38	35
Faceoffs Won	13	13
Saves	Fortunato 8	Kemp 14
Ground Balls	31	34
Clears/Fails	16/0	14/1
Man-Up	0 of 1	0 of 3
Penalties	1-1:00	3-2:30

#### 2012 NCAA Tournament – Semifinals

#### (1) Loyola 7, (4) Notre Dame 5 May 26, 2012 • Foxborough, Mass.

4) Notre Dame	1	2	0	2	5
1) Loyola	2	3	2	0	7

#### Scoring (goals-assists) —

ND: Westy Hopkins 2-0, Sean Rogers 1-0, Jim Marlatt 1-0, Nicholas Beattie 1-0, Matt Miller 0-1, Alex Eaton 0-1, Liam O'Connor 0-1

**LU:** Eric Lusby 5-1, Davis Butts 1-0, Josh Hawkins 1-0, Mike Sawyer 0-1, Justin Ward 0-1, Chris Layne 0-1

	ND	LU
Shots	28	28
Faceoffs Won	13	1
Saves	Kemp 13	Runkel 15
Ground Balls	28	25
Clears/Fails	15/3	19/1
Man-Up	1 of 2	0 of 3
Penalties	3-3:00	2-1:30

### Point Records

#### **Team Point Records**

Most Points/Game: 46 at Denver (25 goals, 21 assists), April 20, 1992

Most Points/Home Game: 45 vs. Mount Union (28 goals, 17 assists), April 9, 1983; 45 vs. Lake Forest (26 goals, 19 assists), March 18, 1992; 40 vs. Wittenberg (26 goals, 14 assists), April 26, 1987

Most Points/Opponent's Field: 46 at Denver (25 goals, 21 assists), April 20, 1992 Most Points/By Opponent: 40, Loyola (27 goals, 13 assists), March 20, 1982

Most Points/Season: 360 (211 goals, 149 assists), 1992

Most Points Allowed/Season: 265 (173 goals, 92 assists), 1982 Fewest Points/Season: 163 (109 goals, 54 assists), 2002 Fewest Points Allowed/Season: 134 (92 goals, 42 assists), 2011

#### Most Points/Game

Name	Date	Opponent	G	Α	Pts
John Olmstead	March 29, 1988	at Michigan	4	5	9
John Olmstead	April 21, 1988	at Wittenberg	2	7	9
Mike Sullivan	March 3, 1990	vs. Canisius	3	6	9
Mike Sullivan	April 6, 1991	at Denison	3	6	9
Randy Colley	March 13, 1993	vs. New Hampshire (N)	7	2	9
Randy Colley	April 9, 1994	vs. Adelphi	5	4	9
Randy Colley	April 8, 1995	vs. Harvard	5	4	9
Randy Colley	April 13, 1995	vs. Air Force	5	4	9
	Most Po	oints/Home Game			

#### Onnonent

Hullic	Dutc	oppolicit	•		
Mike Sullivan	March 3, 1990	vs. Canisius	3	6	9
Randy Colley	April 9, 1994	vs. Adelphi	5	4	9
Randy Colley	April 8, 1995	vs. Harvard	5	4	9
Randy Colley	April 13, 1995	vs. Air Force	5	4	9

#### Most Points/Road Game


Name	Date	Opponent	G	Α	Pts
John Olmstead	March 29, 1988	at Michigan	4	5	9
John Olmstead	April 21, 1988	at Wittenberg	2	7	9
Mike Sullivan	April 6, 1991	at Denison	3	6	9

#### Most Points/Losing Effort

Name	Date	Opponent	G	Α	Pts
Bob Trocchi	April 23, 1983	at Wooster	2	5	7
John McLachlan	March 18, 1987	at Washington & Lee	4	3	7
	Onnonen	t/Most Points/Game			

#### Upponent/Most Points/Game

Name	Date	Opponent	G	A	Pts
Andy John	May 9, 1982	Denison	9	2	11



John Olmstead became the first Notre Dame player ever to score nine points in a game, netting five goals and assisting on four others against Michigan in 1988. Less than a month later, he had nine points again, this time versus Wittenberg.

#### Most Points/Season

Overall: 74, Randy Colley (49 g, 25 a), 1995 Freshman: 52, Pat Walsh (20 g, 32 a), 2003 **Sophomore:** 71, Randy Colley (43 q, 28 a), 1992 Junior: 71, Randy Colley (48 g, 23 a), 1993 Senior: 74, Randy Colley (49 g, 25 a), 1995

#### Most Points/Season/By a Midfielder

Overall: 54, Bill Bonde, 1982 Freshman: 27, Rob Tobin, 1993 Sophomore: 35, Grant Krebs, 2008 Junior: 44, Brian Mayglothling, 1992 Senior: 54, Bill Bonde, 1982

#### Most Points/Season/By a Defenseman

Overall: 9, Justin Shay, 1985 Freshman: 8, Justin Shay, 1982 Sophomore: 7, Mike Iorio, 1993 Junior: 8, Mike Iorio, 1994 Senior: 9, Justin Shay, 1985

#### Most Points/Career

Overall: 273, Randy Colley (173 g, 100 a), 1991-95 By a Midfielder: 117, Jimmy Keenan (54 g, 63 a), 1995-98 By a Defenseman: 24, Justin Shay (16 q, 8 a), 1982-85

	Player	Yrs	Gm	G	Α	Pts.
1.	Randy Colley	91-95	55	173	100	273
2.	Pat Walsh	03-06	52	84	108	192
3.	Mike Sullivan	89-92	58	97	88	185
4.	David Ulrich	98-01	56	70	110	180
5.	Tom Glatzel	98-01	51	106	61	167
6.	Joe Franklin	83-86	53	119	42	161
7.	John Olmstead	86-89	50	83	63	146
	Ryan Hoff	06-09	63	134	12	146
9.	Bob Trocchi	83-85	38	84	59	143
10.	Robbie Snyder	91-94	55	95	47	142
11.	Chris Dusseau	96-99	51	115	11	126
12.	Steve Pearsall	81-84	46	72	53	125
13.	Brian Hubschmann	03-07	53	79	45	124
14.	Tom Grote	83-86	49	60	62	122
15.	Jimmy Keenan	95-98	51	54	63	117
16.	Willie Sutton	91-95	57	59	56	115
17.	Brian McHugh	87-90	51	77	34	111
18.	Grant Krebs	07-10	62	82	23	105
19.	Michael Podgajny	05-08	53	68	36	104
	Duncan Swezey	06-09	58	56	48	104

Individual Point Leaders/Career

#### **Individual Point Leaders/Season**

	Player	Yrs	G	A	Pts.	
1.	Randy Colley	1995	49	25	74	
2.	Randy Colley	1992	43	28	71	
	Randy Colley	1993	48	23	71	
4.	Tom Glatzel	2001	40	27	67	
5.	Steve Linehan	1982	42	22	64	
6.	Bob Trocchi	1985	32	27	59	
	Mike Sullivan	1991	32	27	59	
8.	Mike Sullivan	1992	32	26	58	
	Tom Grote	1986	29	29	58	
	John Olmstead	1988	33	25	58	
11.	Randy Colley	1994	33	24	57	

#### Yearly Individual Point Leaders

Year	Player	G	A	Pts.	
1981	Mike Lynch	20	11	31	
1982	Steve Linehan	42	22	64	
1983	Bob Trocchi	16	20	36	
1984	Bob Trocchi	36	12	48	
1985	Bob Trocchi	32	27	59	
1986	Tom Grote	29	29	58	
1987	John McLachlan	19	29	48	
1988	John Olmstead	33	25	58	
1989	John Olmstead	22	17	39	
1990	Mike Sullivan	20	*32	52	
1991	Mike Sullivan	32	27	59	
1992	Randy Colley	43	28	71	
1993	Randy Colley	48	23	71	
1994	Randy Colley	33	24	57	
1995	Randy Colley	*49	25	*74	
1996	Jimmy Keenan	15	19	34	
1997	Will DeRiso	18	25	43	
1998	Jimmy Keenan	22	13	35	
1999	David Ulrich	17	31	48	
2000	Tom Glatzel	38	18	56	
2001	Tom Glatzel	40	27	57	
2002	Dan Berger	21	4	25	
	John Flandina	10	15	25	
2003	Pat Walsh	20	32	52	
2004	Pat Walsh	21	26	47	
2005	Pat Walsh	21	22	43	
2006	Pat Walsh	22	28	50	
	Brian Hubschmann	31	19	50	
2007	Will Yeatman	21	25	46	
2008	Alex Wharton	21	32	53	
2009	Neal Hicks	25	18	43	
2010	Zach Brenneman	29	13	42	
2011	Sean Rogers	18	7	25	
	David Earl	15	10	25	
2012	Jim Marlatt	19	12	31	

\* - Denotes school record **Bold** indicates current player



#### **Team Goal Records**

Most Goals/Game: 28 vs. Mount Union, 28-4, April 9, 1983

Most Goals/Home Game: 28 vs. Mount Union, 28-4, April 9, 1983; 26 vs. Lake Forest, 26-3, March 18, 1992;

26 vs. Wittenberg, 26-1, April 26, 1987

Most Goals/Road Game: 25 at Denver, 25-4, April 20, 1992 Most Goals/Losing Effort: 16 vs. Wooster, 22-16, April 21, 1985 Most Goals Allowed/Game: 27 at Loyola, 27-10, March 20, 1982 Most Goals/Both Teams: 38 vs. Wooster, 22-16, April 21, 1984

Most Goals/Season: 211, 1992 Most Goals Allowed/Season: 173, 1982 Fewest Goals/Season: 109, 2002 Fewest Goals Allowed/Season: 88, 1984

#### **Individual Goal Records**

Most Goals/Game			
Name	Date	Opponent	Goals
Randy Colley	March 13, 1993	vs. New Hampshire (N)	7
Ryan Hoff	March 13, 2007	at Drexel	7
Most Goals/Home Ga	me		
Name	Date	Opponent	Goals
Joe Franklin	April 19, 1986	vs. Denison	6
Mike Quigley	March 3, 1990	vs. Canisius	6
Jon Harvey	April 19, 2000	vs. Villanova	6
Ryan Hoff	February 24, 2008	vs. Penn State	6
Most Goals/Road Gan	ne		
Name	Date	Opponent	Goals
Ryan Hoff	March 13, 2007	at Drexel	7
Steve Linehan	March 20, 1982	at Loyola	6
John McLachlan	April 13, 1985	at Wooster	6
Joe Franklin	May 4, 1985	at Michigan State	6
Randy Colley	April 2, 1994	at Hobart	6
Randy Colley	April 29, 1995	at Michigan State	6
Jimmy Keenan	March 8, 1998	at Air Force	6
Chris Dusseau	April 24, 1999	at Massachusetts	6
Pat Walsh	March 26, 2005	at Hofstra	6
Ryan Hoff	May 5, 2007	at Quinnipiac	6
Most Goals/Neutral G	iame		
Name	Date	<b>Opponent</b>	Goals
Dandy Collay	March 12 1002	us Nour Hammshira /Daston	Mass \ 7

Name	Date	Opponent	Goals
Randy Colley	March 13, 1993	vs. New Hampshire (Boston, Mass.)	7

#### Most Goals/Losing Effort

Name	Date	Opponent	Goals
Steve Linehan	March 20, 1982	at Loyola	6
Opponents/Most Go	als/Game		
Name	Date	School	Goals

#### Andri John

Andy John	May 9, 1982	Denison	9
Most Goals/Season			
Overall: 49, Randy C	olley, 1995		
Freshman: 29, Chris	Dusseau, 1996	Sophomore: 43, Randy	Colley, 1992

Senior: 49, Randy Colley, 1995

#### Freshman: 29, Chris Dusseau, 1996 Junior: 48, Randy Colley, 1993 Most Goals Per Game/Season

3.50, Randy Colley, 1995; 3.43, Randy Colley, 1993

#### Most Goals/Season/By a Midfielder

**Overall:** 40, Bill Bonde, 1982 **Freshman:** 13, Ed Lamb, 1990

Freshman: 13, Ed Lamb, 1990

Junior: 29, Grant Krebs, 2009; 29, Zach Brenneman, 2010

Sophomore: 26, Grant Krebs, 2008
Senior: 40, Bill Bonde, 1982

Most Goals/Season/By a Defenseman

Overall: 9, Justin Shay, 1985

Freshman: 5, Justin Shay, 1982

Junior: 8, Mike Iorio, 1994

Senior: 9, Justin Shay, 1985

New Scale Groups

#### Most Goals/Career

Overall: 173, Randy Colley, 1991-95 By a Midfielder: 82, Grant Krebs, 2007-10 By a Defenseman: 16, Justin Shay, 1982-85 By a Goaltender: 1, Kirk Howell, 1997-2001

Note-**bold** indicates current player

	Individual Goa	l Leaders/C	areer	
Pla	yer	Yrs	Goals	
1.	Randy Colley	1992-95	173	
2.	Ryan Hoff	2006-09	134	
3.	Joe Franklin	1983-86	119	
4.	Chris Dusseau	1996-99	115	
5.	Tom Glatzel	1998-01	106	
6.	Mike Sullivan	1989-92	97	
7.	Robbie Snyder	1991-94	95	
8.	Bob Trocchi	1983-85	84	
	Pat Walsh	2003-06	84	
10	. John Olmstead	1986-89	83	
11	. Grant Krebs	2007-10	82	
12	. Brian Hubschmann	2003-07	79	
13	. Brian McHugh	1987-90	77	
14	. Dan Berger	2001-04	74	
	Individual Goal	Leaders/So	eason	

# Player Year Goals 1. Randy Colley 1995 49 2. Randy Colley 1993 48 3. Randy Colley 1992 43 4. Steve Linehan 1982 42

4. Steve Linehan 2008 41 Ryan Hoff 40 6. Bill Bonde 1982 Joe Franklin 1985 40 Tom Glatzel 2001 40 40 Rvan Hoff 2007 38 10. Tom Glatzel 2000 11. Bob Trocchi 36 1984 12. Robbie Snyder 1994 34

Chris Dusseau 1999 33

Yearly Individual Goal Leaders

1994

1988

33

33

13. Randy Colley

John Olmstead

rearry marviadar dour Leader				
	Year	Player	Pos.	Goals
	1981	Mike Lynch	Att	20
	1982	Steve Linehan	Att	42
	1983	Joe Franklin	Att	27
	1984	Bob Trocchi	Att	36
	1985	Joe Franklin	Att	40
	1986	Joe Franklin	Att	31
	1987	John Olmstead	Att	20
	1988	John Olmstead	Att	33
	1989	John Olmstead	Att	22
	1990	Brian McHugh	Att	32
	1991	Mike Sullivan	Att	32
	1992	Randy Colley	Att	43
	1993	Randy Colley	Att	48
	1994	Robbie Snyder	Att	34
	1995	Randy Colley	Att	49
	1996	Chris Dusseau	Att	29
	1997	Chris Dusseau	Att	29
	1998	Chris Dusseau	Att	24
	1999	Chris Dusseau	Att	33
	2000	Tom Glatzel	Att	38
	2001	Tom Glatzel	Att	40
	2002	Dan Berger	Att	21
	2003	Dan Berger	Att	32
	2004	Pat Walsh	Att	21
	2005	Jim Morrison	Att	25
	2006	Brian Hubschmann	Att	31
	2007	Ryan Hoff	Att	40
	2008	Ryan Hoff	Att	41
	2009	Ryan Hoff	Att	32
	2010	Zach Brenneman	Mid	29
	2011	Sean Rogers	Att	18
		Westy Hopkins	Att	18
	2012	Sean Rogers	Att	22

**Bold** indicates current player

### **Assist Records**

#### Team Assist Records

Most Assists/Game: 21 at Denver, April 20, 1992

Most Assists/Home Game: 19 vs. Lake Forest, March 18, 1992; 17 vs. Mount Union, April 9, 1983

Most Assists/Opponent's Field: 21 at Denver, April 20, 1992 Most Assists/By Opponent: 14, Ohio Wesleyan, April 3, 1981

Most Assists/Losing Effort: 8 vs. Ashland, April 18, 1981; vs. Ohio Wesleyan, April 3, 1982; vs. Villanova, March 7, 1992; vs. Loyola (Md.), March 15, 1997; vs. John Hopkins, May 21, 2000; vs. Air Force, April 16, 2006 Most Assists/Season: 149, 1992

Most Assists Allowed/Season: 92, 1982 Fewest Assists/Season: 64, 1989

Fewest Assists Allowed/Season: 42, 1989 & 2011

#### **Individual Assist Records**

Most Assists/Gamo

MOST ASSISTS/Game			
Name	Date	Opponent	Assists
John Olmstead	April 21, 1988	at Wittenberg	7
Most Assists/Home Gar	ne		
Name	Date	Opponent	Assists
Mike Sullivan	March 3, 1990	vs. Canisius	6
Mike Sullivan	April 6, 1991	vs. Denison	6
Most Assists/Road Gam	ne e		
Name	Date	Opponent	Assists
John Olmstead	April 21, 1988	at Wittenberg	7

#### Most Assists/Neutral Game

Name	vale	opponent	Maaiata
Matt Howell	March 23, 2003	vs. Hartford (Hempstead, N.Y.)	6
Opponent/Most Assists/G	ame		
Name	Date	School	Assists
Rich Franz	April 20, 1991	Ohio Wesleyan	6
Steve Marohl	March 11, 1992	Maryland-Baltimore Co.	6

#### Most Assists/Season

Overall: 32, Mike Sullivan, 1990; David Ulrich, 2000; Pat Walsh, 2003; Alex Wharton, 2008

Freshman: 32, Pat Walsh, 2003Sophomore: 32, Mike Sullivan, 1990Junior: 32, David Ulrich, 2000Senior: 32, Alex Wharton, 2008

#### Most Assists/Season/By a Midfielder

Overall: 28, Jimmy Keenan, 1997 Freshman: 15, Rob Tobin, 1993 Junior: 28, Jimmy Keenan, 1997

Junior: 28, Jimmy Keenan, 1997

Most Assists/Season/By a Defenseman


Overall: 6, Doug Spencer, 1988 and 1989

Freshman: 3, Justin Shay, 1982

Sophomore: 4, Mike Iorio, 1993

Freshman: 3, Justin Shay, 1982 Junior: 6, Doug Spencer, 1988 Most Assists/Career

Overall: 110, David Ulrich, 1998-2001 By a Midfielder: 56, Will Sutton, 1991-95 By a Defenseman: 12, Doug Spencer, 1986-89



Mike Sullivan finished the 1990 season with 32 assists, setting a record that has been equaled three times since then, but not surpassed.

Sophomore: 19, Jimmy Keenan, 1996

Senior: 6, Doug Spencer, 1989

Pla	<i>y</i> er	Yrs.	Assists
1.	David Ulrich	1998-01	110
2.	Pat Walsh	2003-06	108
3.	Randy Colley	1991-95	100
4.	Mike Sullivan	1989-92	88
5.	John Olmstead	1986-89	63
	Jimmy Keenan	1995-98	63
7.	Tom Grote	1983-86	62
8.	Bob Trocchi	1983-85	59
9.	Will Sutton	1991-95	56
10.	Steve Pearsall	1981-84	53

#### **Individual Assist Leaders/Season**

iliaiviaaai 733i.	t Leuders,	Jeason
Player	Year	Assists
1. Mike Sullivan	1990	32
David Ulrich	2000	32
Pat Walsh	2003	32
Alex Wharton	2008	32
5. David Ulrich	1999	31
6. Steve Pearsall	1982	29
Tom Grote	1986	29
John McLachlan	1987	29
David Ulrich	2001	29
10. Randy Colley	1992	28
Jimmy Keenan	1997	28
Pat Walsh	2006	28
13. Mike Sullivan	1991	27
Bob Trocchi	1985	27

#### **Yearly Individual Assist Leaders**

IEai	iy illulviddal <i>i</i>	43313f FE	aucis
Year	Player	Pos.	Assists
1981	Mike Lynch	Att	11
1982	Steve Pearsall	Att/Mid	29
1983	Bob Trocchi	Att	20
1984	Joe Franklin	Att	12
	Bob Trocchi	Att	12
1985	Bob Trocchi	Att	27
1986	Tom Grote	Att	29
1987	John McLachlan	Att	29
1988	John Olmstead	Att	25
1989	John Olmstead	Att	17
1990	Mike Sullivan	Att	32
1991	Mike Sullivan	Att	27
1992	Randy Colley	Att	28
1993	Randy Colley	Att	23
1994	Randy Colley	Att	24
1995	Randy Colley	Att	25
1996	Jimmy Keenan	Mid	19
1997	Jimmy Keenan	Mid	28
1998	David Ulrich	Att	18
1999	David Ulrich	Att	31
2000	David Ulrich	Att	32
2001	David Ulrich	Att	29
2002	John Flandina	Mid	15
2003	Pat Walsh	Att	32
2004	Pat Walsh	Att	26
2005	Pat Walsh	Att	22
2006	Pat Walsh	Att	28
2007	Will Yeatman	Att	25
2008	Alex Wharton	Att	32
2009	Duncan Swezey	Att	20
2010	Neal Hicks	Att	14
2011	David Earl	Mid	10
2012	Jim Marlatt	Mid	12
<b>Bold</b> indi	cates current player		

### Goalie Records

#### **Team Save Records**

Most Saves/Game: 31, at Loyola, March 20, 1982

Most Saves/Home Game: 23, vs. Michigan State, April 22, 1981; vs. Ohio State, April 28, 1982

Most Saves/Road Game: 31 at Loyola, March 20, 1982; 29 at Loyola, March 17, 1990

Most Saves/Losing Effort: 31 at Loyola, March 20, 1982 Most Opponent Saves/Game: 36, Denison, April 21, 1982

Most Saves/Season: 253, 1982

Most Opponent Saves/Season: 246, 1982 Fewest Saves/Season: 139, 1989

Fewest Opponent Saves/Season: 130, 2005

#### Individual Save Records

#### Most Saves/Game

iviost Javes/ da				
Name	Date	Opponent	Saves	Result
Chris Parent	March 17, 1990	at Loyola	29	L, 3-18
Most Saves/Ho	me Game			
Name	Date	Opponent	Saves	Result
Tim Michels	April 22, 1981	vs. Michigan State	23	W, 8-5
Most Saves/Ro	ad Game			
Name	Date	Opponent	Saves	Result
Chris Parent	March 17, 1990	at Loyola	29	L, 3-18
Most Saves/Los	sing Effort			
Name	Date	Opponent	Saves	Result
Chris Parent	March 17, 1990	at Loyola	29	L, 3-18
Opponent/Mos	t Saves/Game			
Name	Date	Opponent	Saves	Result
Mutscheller	April 21, 1982	Denison	36	Denison 15, ND 10
Most Saves/Sea	ason			
Overall: 231, Tir	n Michels, 1981			
Freshman: 218	, Rob Simpson, 1982	Sophomore: 173		1, 1986

Freshman: 218, Rob Simpson, 1982 Junior: 177, John Kemp, 2012

#### Other Goalie Records

Senior: 231, Tim Michels, 1981

### SEASON SAVE PERCENTAGE (min. 50 saves)

Name	Year	GA	Saves	Save P
Rob Simpson	1984	72	164	.695
Tim Michels	1981	110	231	.677
Matt McQuillan	1988	82	163	.665
Scott Rodgers	2009	95	187	.663
Ryan Jewell	1992	43	83	.659
SEASON GO	ALS-AGA	INST	AVERAGI	*
ne	Year	GA	Minutes	GAA
	Rob Simpson Tim Michels Matt McQuillan Scott Rodgers Ryan Jewell SEASON GO	Rob Simpson 1984 Tim Michels 1981 Matt McQuillan 1988 Scott Rodgers 2009 Ryan Jewell 1992 SEASON GOALS-AGA	Rob Simpson         1984         72           Tim Michels         1981         110           Matt McQuillan         1988         82           Scott Rodgers         2009         95           Ryan Jewell         1992         43           SEASON GOALS-AGAINST	Rob Simpson         1984         72         164           Tim Michels         1981         110         231           Matt McQuillan         1988         82         163           Scott Rodgers         2009         95         187           Ryan Jewell         1992         43         83           SEASON GOALS-AGAINST AVERAGI

Nar	me	Year	GA	Minutes	GAA
1.	Scott Rodgers	2009	95	928:28	6.14
2.	John Kemp	2012	101	966:55	6.27
3.	John Kemp	2011	92	835:48	6.60
4.	Joey Kemp	2008	109	978:06	6.69
5.	Joey Kemp	2007	96	849:03	6.78
SEASON VICTORIES					

#### Year Record Scott Rodgers 2009 15-1 Kirk Howell 2001 14-2 Joey Kemp 2008 14-3 John Kemp 2012 13-3 2007 Joey Kemp 2011 John Kemp

	SEASON MINUTES PLAYED*					
Name		Year	Minutes			
1.	Joey Kemp	2008	978:06			
2.	John Kemp	2012	966:55			
3.	Scott Rodgers	2009	928:28			
4.	Kirk Howell	2001	891:34			
5.	Joev Kemp	2006	859:57			

# SEASON GROUND BALLS

Na	me	rear	UD
1.	Alex Cade	1998	71
2.	Kirk Howell	2001	65
3.	Kirk Howell	2000	57
4.	Alex Cade	1995	52
5.	Scott Rodgers	2009	47

CAREER SAVE PERCENTAGE (min. 100 saves)							
Nar	Name Years GA Saves Save Pct.						
1.	Tim Michels	1981	110	231	.677		
2.	Scott Rodgers	2006-10	207	371	.642		
3.	Matt McQuillan	1985-88	262	454	.634		
4.	Stewart Crosland	2001-05	240	398	.624		
5.	Pat Poletti	1982-84	78	129	.623		
	Joev Kemp	2005-08	383	633	.623		

Note-bold indicates current player

	CAREER GOALS-AGAIN	ST AVE	RAGE*
Name	Years	GA	Minut

Name		Years	GA	Minutes	GAA	
1.	John Kemp	2010-prese	nt 215	1978:08	6.52	
2.	Scott Rodgers			1835:01	6.77	
3.	Joey Kemp		383	3189:46	7.20	
4.	Nick Antol	2001-03	104	782:23	7.98	
5.	Kirk Howell	1998-2001	345	2579:28	8.02	
CAREER VICTORIES						

#### Name Record Years loev Kemn 2005-08 40-14

2.	Kirk Howell	1998-2001	32-12
	Alex Cade	1995-98	32-18
4.	John Kemp	2010-present	25-8
5.	Scott Rodgers	2006-10	24-6
	Chris Parent	1990-93	24-14

#### CAREER WINNING PERCENTAGE (min. 10 wins) Name Years Record Pct. 846 Pat Poletti 1982-84 2. Scott Rodgers 2006-10 24-6 .800 John Kemp 3. 2010-present 25-8 .758 2005-08 40-14 .741 Joey Kemp .733 Matt McQuillan 1985-88 22-8

	CAREER A	MINUTES PLAYED*	
Na	me	Years	Minutes
1.	Joey Kemp	2005-08	3189:46
2.	Alex Cade	1995-98	2804.50
3.	Kirk Howell	1998-2001	2578:28
4.	John Kemp	2010-present	1978:08
5.	Scott Rodgers	2006-10	1835:01
		GAMES STARTED	

CAKEEK GAMES STAKTED					
Naı	me	Years	Start		
1.	Joey Kemp	2005-08	56		
2.	Alex Cade	1995-98	50		
3.	Kirk Howell	1998-2001	44		
4.	Rob Simpson	1982-85	38		
	Chris Parent	1990-93	38		
	CAREEF	R GROUND BALLS			

#### Years

Name

1.	Alex Cade	1995-98	208
2.	Kirk Howell	1998-2001	160
3.	Joey Kemp	2005-08	124
4.	Ryan Jewell	1992-95	86
5.	Chris Parent	1990-93	77
	Stewart Crosland	2001-05	77
* - i	indicates records incor	nplete prior to 1991.	

**Individual Save Leaders/Career** Player Years Saves 1. Joey Kemp 2005-08 633 2. Rob Simpson 1982-85 623 3. Alex Cade 1995-98 621 Kirk Howell 1997-01 498 5. Matt McOuillan 1985-86, 88 452 6. Chris Parent 1990-93 416 7. Stewart Crosland 2001-04 398 8. Scott Rodgers 2006-10 371 9. John Kemp 2010-present 345 10. Ryan Jewell 1992-94 342 11. Tim Michels 1981 231 12. Jeff Glazier 1986-89 209 13 Tom Duane 1989-90 141

#### Individual Save Leaders/Season

iliulviuuul Juve Leuuelij Jeujoli			
Player	Year	Saves	
1. Tim Michels	1981	231	
<ol><li>Bob Simpson</li></ol>	1982	218	
<ol><li>Joey Kemp</li></ol>	2008	190	
<ol> <li>Scott Rodgers</li> </ol>	2009	187	
<ol><li>Kirk Howell</li></ol>	2001	180	
6. John Kemp	2012	177	
7. Matt McQuillan	1986	173	
8. Alex Cade	1996	169	
9. Rob Simpson	1984	164	
10. Matt McQuillan	1988	161	
Alex Cade	1998	161	
Stewart Crosland	2004	161	
Scott Rodgers	2010	161	
14. Kirk Howell	1999	160	
15. Joey Kemp	2006	159	

#### Yearly Individual Save Leaders

iy illulvluual Save i	.caucis
Player	Saves
Tim Michels	231
Rob Simpson	218
Rob Simpson	129
Rob Simpson	164
Matt McQuillan	118
Matt McQuillan	173
Jeff Glazier	138
Matt McQuillan	163
Tom Duane	80
Chris Parent	139
Chris Parent	106
Chris Parent	131
Ryan Jewell	106
Ryan Jewell	141
Alex Cade	158
Alex Cade	169
Alex Cade	133
Alex Cade	161
Kirk Howell	160
Kirk Howell	153
Kirk Howell	180
Nick Antol	119
Stewart Crosland	154
Stewart Crosland	161
Joey Kemp	131
Joey Kemp	159
Joey Kemp	153
Joey Kemp	190
Scott Rodgers	187
Scott Rodgers	161
John Kemp	139
John Kemp tes current player	177
	Player Tim Michels Rob Simpson Rob Simpson Rob Simpson Matt McQuillan Matt McQuillan Jeff Glazier Matt McQuillan Tom Duane Chris Parent Chris Parent Chris Parent Ryan Jewell Ryan Jewell Alex Cade Alex Cade Alex Cade Alex Cade Alex Cade Ikirk Howell Kirk Howe

### Miscellaneous Records

#### Miscellaneous Team Records

Most Games Played/Season: 17, 2008 (14-3); 17, 2010 (10-7)

Most Wins/Season: 15, 2009 (15-1)

Longest Winning Streak: 15, 2/14/09-5/3/09 Longest Home Winning Streak: 25, 4/29/05-4/19/09 Longest Conference Winning Streak: 19, 4/15/93-4/2/98 Longest Conference Home Winning Streak: 17, 4/23/94-4/18/01

Most Losses/Season: 8, 2002 (5-8)

Fewest Wins: 5, 1998 and 2002 (5-7, 5-8)

Fewest Losses: 1, 2009 (15-1)

**Consecutive Winning Seasons:** 10, 2003-12

**Largest Margin of Victory:** 25 (26-1), vs. Wittenberg, 4/26/87; 24 (28-4), vs. Mount Union, 4/9/83; 23 (26-3), vs. Lake Forest, 3/18/92

#### **Ground Ball Records**

**Most Ground Balls/Game:** 90 vs. UMBC, 3/20/93; 88 vs. Butler, 3/29/93; 87 at Denver, 4/20/92; 80 vs. Ohio Wesleyan, 4/17/93; 80 vs. Stony Brook, 4/13/92; 80 vs. Mount St. Mary's, 4/11/92; 79 vs. New Hampshire, 3/19/94

Most Ground Balls By Opponent/Game: 79, Ohio Wesleyan, 4/17/93; 79, Hobart, 3/27/93

Most Ground Balls/Season: 817, 1993

Most Ground Balls Allowed/Season: 759, 1993

#### **Shot Records**

Most Shots/Game: 77, vs. Mount Union, 4/10/85 Most Shots By Opponent/Game: 73, Loyola, 3/20/82

Most Shots/Season: 684, 1992

Most Shots By Opponent/Season: 565, 1990

#### Extra-Man Records

Most Goals with Extra Man/Season: 31, 1982 and 1992 Most Attempts with Extra Man/Season: 89, 1992

Most Opponent Goals with Extra Man/Season: 27, 1981 and 1990 Most Opponent Attempts with Extra Man/Season: 86, 1994

Highest Extra-Man Percentage/Season: .500 (31-of-62), 1982; .500 (29-of-58), 2007

Highest Opponent Extra-Man Percentage/Season: .417 (15-of-36), 2008

#### Faceoffs

Most Faceoffs Won/Game: 24, vs. Ohio State, 4/27/08; 24, at Denver, 4/29/92

Most Faceoffs Won By Opponent/Game: 28, Virginia, 5/14/94
Most Faceoffs Attempted/Game: 39 at Virginia, 5/14/94

Most Faceoffs Won/Season: 241, 2008

Most Faceoffs Won By Opponent/Season: 194, 1990 Highest Percentage/Season: .643 (200-111), 1986

Highest Percentage Opponent/Season: .580 (160-116), 1981



Midfielder Tim Corrigan — the younger brother of Irish head coach Kevin Corrigan — collected 83 ground balls in 1986, a total that has been surpassed just three times in Notre Dame history.



Midfielder Billy Ahmuty finished his career in 1994 with 280 ground balls, the most-ever by a Notre Dame player.

#### Individual Ground Ball Leaders/Career

	Leaders/Career			
Player		Yrs	GB	
1.	Billy Ahmuty	1991-94	280	
2.	John Capano	1988-91	253	
3.	Kevin Higgins	1997-2000	250	
4.	Taylor Clagett	2005-08	239	
5.	Will Sutton	1991-95	216	
6.	Alex Cade	1995-98	204	
7.	D.J. Driscoll	2003-06	202	
8.	Mike Iorio	1992-95	195	
9.	Todd Rassas	1995-98	194	
10.	. Steve Bishko	1998-2001	180	
11.	. Pete Gillin	1988,90-91	174	
12	. Randy Colley	1991-95	171	
13.	. E. MacAnaney	1988-91	170	
14	. Chad DeBolt	1999-2002	168	
15.	. Mike Quigley	1987-90	167	

### Individual Ground Ball Average

Leauers/ Career					
yer	Years	G	GB	Avg.	
Kevin Higgins	1997-2000	42	250	5.95	
Billy Ahmuty	1991-94	55	280	5.09	
Taylor Clagett	2005-08	54	239	4.43	
	<b>yer</b> Kevin Higgins Billy Ahmuty	yer Years Kevin Higgins 1997-2000 Billy Ahmuty 1991-94	yer         Years         G           Kevin Higgins         1997-2000         42           Billy Ahmuty         1991-94         55	yer         Years         G         GB           Kevin Higgins         1997-2000         42         250           Billy Ahmuty         1991-94         55         280	yer         Years         G         GB         Avg.           Kevin Higgins         1997-2000         42         250         5.95           Billy Ahmuty         1991-94         55         280         5.09

#### Individual Ground Ball Leaders/Season

yer	Year	GB	
John Capano	1991	101	
Billy Ahmuty	1993	98	
Tom Grote	1986	90	
John Franklin	1986	83	
Tim Corrigan	1986	83	
Kevin Higgins	1999	83	
Pete Gillen	1990	82	
	John Capano Billy Ahmuty Tom Grote John Franklin Tim Corrigan Kevin Higgins	John Capano 1991 Billy Ahmuty 1993 Tom Grote 1986 John Franklin 1986 Tim Corrigan 1986 Kevin Higgins 1999	

#### Yearly Individual Ground Ball Leaders

Ground Ball Leaders			
Year	Player	Pos.	GB
1986	Tom Grote	Att	90
1987	Dave O'Neill	Mid	58
1988	Art Brady	Mid	49
1989	John Capano	Mid	45
1990	Pete Gillen	Mid	82
1991	John Capano	Mid	101
1992	Billy Ahmuty	Mid	78
1993	Billy Ahmuty	Mid	98
1994	Billy Ahmuty	Mid	63
1995	Will Sutton	Mid	65
1996	Jimmy Keenan	Mid	59
1997	Ken Yanicky	Mid	76
1998	Kevin Higgins	Mid	79
1999	Kevin Higgins	Mid	83
2000	Kevin Higgins	Mid	71
2001	Steve Bishko	Att	67
2002	Chad DeBolt	Mid	51
2003	D.J. Driscoll	Def	61
2004	Steve Clagett	Mid	43
	Brennan Creaney	Def	43
2005	Taylor Clagett	Mid	64
2006	D.J. Driscoll	Def	67
2007	Taylor Clagett	Mid	63
	Michael Podgajny	Mid	63
2008	Taylor Clagett	Mid	63
2009	Regis McDermott	Def	53
2010	Andrew Irving	LSM	76
2011	Liam O'Connor	Mid	41
2012	Liam O'Connor	Mid	43

l	er Game	oints P	P	
Rk	PPG	Year	Rk	
1.	24.00	1992	1.	
	21.71	1993	2.	
3.	20.42	2004	3.	
4.	20.40	1982	4.	
5. 6.	er Game	ssists P	Δ	
7.				
8.	APG	Year	Rk	
9.	9.93	1992	1.	
10.	8.29	1993	2.	
10.	8.27	1982	3.	
M	7.92	2004		
	7.83	1994	5.	
Rk	7.82	1987	6.	
1.	7.67	1997	7.	
2.	er Game	Saves Po	9	
4.	SPG	Year	Rk	
5.	20.08	1981	1.	
G	17.25	1984	2.	
	16.87	1982	3.	
Rk				
1.	Faceoff Winning			
2.	Percentage			
3				

Percentage			
Rk	Year	F0	
1.	1986	.643 (200-311)	
2.	2008	.628 (241-384)	
3.	1983	.620 (202-326)	
4.	1997	.589 (162-275)	
5.	2000	.587 (192-327	
6.	1992	.586 (219-374)	

Faceoffs Won			
Rk	Year	FO	
1.	2008	241	
2.	1992	219	
3.	1983	202	

Faceoffs Attempted			
Rk	Year	F0	
1.	1988	434	
2.	1987	402	
3.	1990	385	
4.	2008	384	
5.	1982	382	
6.	1992	374	
7.	2001	349	

### Ground Balls Per Game

Rk	Year	GB
1.	1986	60.77
2.	1992	54.33
3.	1987	53.82
4.	1991	50.64
5.	1990	50.56
6.	1983	49.23
7.	1994	48.08

#### Man-Up Offense EM0 Rk Year 1982 .500 (31-62) 2007 .500 (29-58) 1981 3. .463 (25-54) 4. 2005 .462 (18-39) 5. 2008 .446 (29-65) 6. 1993 .394 (28-71) .391 (27-69) 7. 2000 8. 1995 .385 (30-78) 9. 2009 .383 (23-60) 10. 1983 .381 (24-63) **Man-Down Defense** Year Opp. EMO Rk 1. 2012 .108 (4-37) 2. 1996 .109 (7-64) 3. 1984 .158 (12-76) 4. 2011 .185 (5-27)

<b>Ground Ball Margin</b>				
Rk	Year	Games		
1.	1990	+11.25		
2.	1991	+11.14		
3.	1995	+10.57		
4.	1992	+9.53		
5.	1996	+8.85		

.197 (12-61)

1987

	Clears		
Rk	Year	Clears	
1.	1994	395	
2.	1993	367	
3.	1992	364	
4.	2001	339	
5.	2008	324	
Class Damanta sa			

_ (	Clear Percentage			
Rk	Year	Pct.		
1.	2011	.895 (222-248)		
2.	2012	.889 (271-305)		
3.	2010	.822 (286-348)		
4.	2009	.814 (302-371)		
5.	2003	.812 (323-398)		

Low Opponent Clear Percentage

Rk	Year	Pct.
1.	1988	.303 (80-264)
2.	1992	.521 (241-463)
3.	1995	.527 (257-487)
4.	1991	.588 (274-466)
5.	1990	.589 (292-479)

# Shots Per Game Rk Year SPG

47.1

1. 1993

2.	. 1992	45.6		
3.	2004	45.3		
4.	. 2001	42.4		
5.	. 1994	42.3		
	Po	nalties		
_	- r chartes			
RI	k Year	Penalties		
<b>RI</b>		Penalties 131		
	. 1982			
1.	. 1982 . 1983	131		
1.	. 1982 . 1983	131 96		
1.	. 1982 . 1983 . 1990 1984	131 96 89		

### Penalty Minutes

Rk	Year	Minutes
1.	1982	111:30
2.	1983	85:30
3.	1984	79:00
4.	1990	77:00
5.	1981	75:30

#### **Most Games Played**

Rk	Year	Games
1.	2010	17
	2008	17
3.	2012	16
	2009	16
	2001	16
	1990	16
	1985	16

### **Fewest Games Played**

Rk	Year	Games
1.	1987	11
	2005	11
3.	2004	12
	1998	12
	1994	12
	1984	12
	1981	12

Individual Games Played/Career			
Nar	me	Years	Games Played
1.	Kelly McKenna	2007-10	64
2.	Peter Christman	2006-09	63
	Ryan Hoff	2006-09	63
4.	Grant Krebs	2007-10	62
	Zach Brenneman	2008-11	62
	David Earl	2008-11	62
7.	Regis McDermott	2006-09	61
	Neal Hicks	2007-10	61
9.	Mike Sullivan	1989-92	58
	Ed Lamb	1990-93	58
	Sean Dougherty	2005-08	58
	Joey Kemp	2005-08	58
	Ross Zimmerman	2005-08	58
	Duncan Swezey	2006-09	58
	Mike Creighton	2007-10	58
	Max Pfeifer	2009-12	58

Goalies			
Nar	ne	Years	Games Played
1.	Joey Kemp	2005-08	58
2.	Alex Cade	1995-98	50
3.	Kirk Howell	1997-2001	47
4.	Chris Parent	1990-93	46
5.	Ryan Jewell	1992-95	39
6.	Stewart Crosland	2002-05	38
	Scott Rodgers	2006-10	38
8.	Matt McQuillan	1985-86, '88	37



Dave Barnard led the Irish in ground balls in 1990 for a team that averaged a school-record 11.25 more per game than its opponents.



Kelly McKenna played in a program-record 64 games from 2007-2010.

### Season Records



Defenseman Regis McDermott helped Notre Dame to a program-best 15 victories in 2009 while posting a school-record 6.19 goals-against average. He earned third team All-America honors that season.

Wins		
Rk	Year	Wins
1.	2009	15
2.	2001	14
	2008	14
4.	2012	13
5.	1993	11
	2007	11
	2011	11
8.	10 wins on six occasions	

Winning Percentage		
Rk	Year	Percentage
1.	2009 (15-1)	938
2.	2001 (14-2)	
3.	1994 (10-2)	833
4.	2008 (14-3)	
5.	2012 (13-3)	813
6.	1993 (11-3)	
	2011 (11-3)	786
8.	1984 (9-3)	
	1997 (9-3)	
10.	2007 (11-4)	733
	Goals	

Goals		
Rk	Year	Goals
1.	1992	211
2.	2008	206
3.	2001	189
4.	1993	188
5.	1982	182
6.	2009	176
7.	2007	175
8.	1985	169
9.	1983	166
	1990	166
	Goals Per (	Game

Quais rei Vallie		
Rk	Year	GPG
1.	1992	14.1
2.	1993	13.4
3.	1994	13.2
4.	1983	12.8
5.	2004	12.5
6.	1982	12.1
	2008	12.1
8.	1984	12.0
9.	2005	11.9
10.	2001	11.8

Fewest Goals Allowed			
Rk	Year	Goals Allowed	
1.	1984	88	
2.	2011	92	
3.	1996	94	
	2005	94	
5.	1989	99	
	2009	99	
7.	2007	100	
8.	2012	101	
9.	2002	103	
10.	1987	107	
	1997	107	
	2003	107	
Ea	wort Goals A	llowed Dar Came	

Fewest Goals Allowed Per Game			
Rk	Year	GPG	
1.	2009	6.19	
2.	2012	6.31	
3.	2011	6.57	
4.	2007	6.67	
5.	2001	6.94	
6.	2008	7.06	
7.	1996	7.23	
8.	1984	7.33	
9.	2010	7.53	
10.	1989	7.62	

Goal Margin			
Rk	Year	Margin	
1.	1992	+6.2	
2.	2008	+5.1	
3.	2007	+5.0	
4.	2001	+4.9	
5.	2009	+4.8	
6.	1984	+4.7	
7.	1995	+3.6	
8.	2005	+3.4	
9.	1993	+3.3	
	2004	+3.3	

Assists		
Rk	Year	Assists
1.	1992	149
2.	1982	124
3.	2008	120
4.	1993	116
5.	2007	103
6.	2009	101
7.	2001	96
	2006	96
9.	2004	95
10.	1994	94
	1995	94

Total Points		
Rk	Year	Total Points
1.	1992	360
2.	2008	326
3.	1982	306
4.	1993	304
5.	2001	285
6.	2007	278
7.	2009	277
8.	1985	258
	1995	258
10.	1983	254
	Sho	ots
Rk	Year	Shots

Year	Shots
1992	684
2001	679
2008	678
1990	
2009	662
1993	659
	1992 2001 2008 1990

7.	1982	585
	2010	
9.	2007	575
10.	1991	574

Saves		
Year	Saves	
1982	253	
1981	241	
1985	230	
1992	222	
1984	207	
1991	206	
1990	204	
1983	197	
2008	197	
2009	197	
	Year 1982	

Ground Balls			
Year	Ground Balls		
1993	817		
1992	815		
1990	809		
1986	790		
1991	709		
1985	703		
1995	661		
1982	659		
1983	640		
2003	626		
	Year 1993		

Extra-Man Goals			
Rk	Year	Goals	
1.	1982	31	
	1992	31	
3.	1985	30	
	1995	30	
5.	2007	29	
	2008	29	
7.		28	
		28	
9.	2000	27	
10		74	



Attackman Randy Colley – the school's all-time leading scorer with 273 points – was the top offensive player (43 G, 28 A) on the 1992 squad that still holds Irish records for goals, assists, points, and shots in a season.

2004

Brennan Creaney, Matt Howell

2009

Peter Christman, Ryan Hoff

Nat	ional Honors & Aw	aras		П
	NCAA Championship	I	National Statistical Leaders	1998
Most 0	utstanding Plaver	Team		Todd Rassas - Third Team
2010	Scott Rodgers, G	1996	Man-Down Defense (.891)	Jimmy Keenan - Honorable Mention
All-Tou	rnament Team	2009	Defense (6.19 GAA)	´ 1999
2010	Zach Brenneman, M		Winning Percentage (15-1, .938)	Chris Dusseau - Honorable Mention
	Kevin Ridgway, D	2012	Defense (6.31 GAA)	2000
	Scott Rodgers, G		Man-Down Defense (.892)	Tom Glatzel - Honorable Mention
2012	John Kemp, G	Individ	lual	David Ulrich - Honorable Mention
	CoSIDA Academic All-Americans	1996	Alex Cade, GAA (.658)	2001
First Te	am	2005	Joey Kemp, Save Percentage (.652)	Tom Glatzel - First Team
2001	Mike Adams	2009	Scott Rodgers, GAA (6.14)	Kirk Howell - Second Team Steve Bishko - Third Team
Second	l Team		Scott Rodgers, Save Percentage (.663)	Mike Adams - Honorable Mention
2000	Steve Fiamingo	2010	Scott Rodgers, Save Percentage (.605)	David Ulrich - Honorable Mention
1997	Dave Cashen	2012	John Kemp, GAA (6.27)	2002
	Tewaaraton Trophy		John Kemp, Save Percentage (.637)	A.J. Wright - Honorable Mention
Nomin		Kelly <i>i</i>	Award for Most Outstanding Goalie in	2003
2001	Tom Glatzel, Sr., A	2000	NCAA Division I Lacrosse	Pat Walsh - Honorable Mention
2001	David Ulrich, Sr., A	2008	Joey Kemp	2004
2004	Pat Walsh, So., A	2012	John Kemp	Pat Walsh - Third Team
2005	Pat Walsh, Jr., A		Senior CLASS Award	2005
2008	Joey Kemp, Sr., G	2009	Ryan Hoff, A Finalist	D.J. Driscoll - Honorable Mention
2009	Scott Rodgers, Sr., G	2010	Scott Rodgers, G Finalist	Pat Walsh - Honorable Mention
2011	Zach Brenneman, Sr., M	2012	Kevin Randall, D Finalist	2006
	David Earl, Sr., M		USILA Scholar All-Americans	D.J. Driscoll - Second Team
2012	Kevin Ridgway, Sr., M John Kemp, Jr., G		1999	Joey Kemp - Honorable Mention
Watch			Chris Dusseau	2007
2004	Pat Walsh, So., A		2001	Sean Dougherty - Honorable Mention Brian Hubschmann - Honorable Mention
2005	Pat Walsh, Jr., A		Mike Adams	Joey Kemp - Honorable Mention
2006	Pat Walsh, Sr., A		Kirk Howell	Michael Podgajny - Honorable Mention
2008	Joey Kemp, Sr., G		2002	Will Yeatman - Honorable Mention
2009	Ryan Hoff, Sr., A		Chad DeBolt	2008
2010	Sam Barnes, Sr., D		A.J. Wright	Joey Kemp - First Team
	Grant Krebs, Sr., M		<b>2006</b> D.J. Driscoll	Sean Dougherty - Third Team
	Scott Rodgers, Sr., G		Pat Walsh	Ryan Hoff - Honorable Mention
2011	Zach Brenneman, Sr., M		2008	Michael Podgajny - Honorable Mention
	David Earl, Sr., M		Joey Kemp	2009
	Kevin Ridgway, Sr., M		Michael Podgajny	Ryan Hoff - Third Team
2012	John Kemp, Jr., G		2009	Regis McDermott - Third Team
	STX North/South All-Star		Peter Christman	Scott Rodgers - Third Team
	Classic Participants	_	Ryan Hoff	Sam Barnes - Honorable Mention
	1985		2010	Grant Krebs - Honorable Mention <b>2010</b>
	Justin Shay		Scott Rodgers	Zach Brenneman - Honorable Mention
	1993		2011	David Earl - Honorable Mention
	Chris Parent		David Earl	Grant Krebs - Honorable Mention
	Kevin Corrigan, Head Coach (North) <b>1994</b>		<b>2012</b> Kevin Randall	Kevin Ridgway - Honorable Mention
	Rob Snyder		REVIII RAIIUAII	Scott Rodgers - Honorable Mention
	1995			2011
	Randy Colley, Will Sutton	Uni	ted States Intercollegiate Lacrosse	David Earl - First Team
	Mike Iorio		Association (USILA)	Kevin Ridgway - First Team
	1996		All-Americans	Zach Brenneman - Second Team
	Todd Bialous		1993	Sam Barnes - Honorable Mention
	1997		Mike Iorio - Third Team	Andrew Irving - Honorable Mention
	Dave Cashen		<b>1994</b> Mike Iorio - Third Team	John Kemp - Honorable Mention <b>2012</b>
	1998		Randy Colley - Honorable Mention	John Kemp - First Team
	Alex Cade, Todd Rassas		1995	Kevin Randall - First Team
	<b>1999</b> Chris Dusseau, Brad Owen		Mike Iorio - Second Team	Jim Marlatt - Honorable Mention
	2000		Randy Colley - Honorable Mention	Matt Miller - Honorable Mention
	Stedman Oakey		1996	
	2002		Todd Rassas - Third Team	
	John Flandina, A.J. Wright		Alex Cade - Honorable Mention	
	2004		limmy Keenan - Honorable Mention	

Jimmy Keenan - Honorable Mention

1997

Todd Rassas - Second Team

Jimmy Keenan - Honorable Mention

### **University Honors & Awards**



Byron V. Kanaley



Robert Williamson 1993



Peter Christman 2009



Kevin Randall 2012

The Byron V. Kanaley Award is the most prestigious honor awarded to a Notre Dame student-athlete. It has been presented each year since 1927 at commencement exercises and honors senior monogram athletes who have been exemplary as students and leaders. The award is selected by the Faculty Board on Athletics and is named in honor of a 1904 Notre Dame graduate who was a member of the Irish baseball team as an undergraduate. Kanaley went on to a successful banking career in Chicago and served the University in the Alumni Association and as a lay trustee from 1915 until his death in 1960. Notre Dame men's lacrosse boasts three recipients of the Kanaley Award (Robert Williamson 1993, Peter Christman 2009, Kevin Randall 2012).



Chris Zorich



Dan Scolaro 2008

#### The Christopher Zorich Award

This award recognizes the contributions of Notre Dame student-athletes to the University community and the community at-large. The award, which is presented annually each spring, bears the name of Christopher Zorich, two-time football All-American and 1991 graduate of the University of Notre Dame. Dan Scolaro became the first men's lacrosse recipient of the award when he garnered the honor in 2008. Scolaro was instrumental to the men's lacrosse team's mentorship program at middle schools in the South Bend area. The team's involvement with mentoring local youth and participating in other community service projects was recognized by the Notre Dame Athletic Department with the presentation of the 2008 Trophy Award (see below).



While the support of the South Bend/Michiana community has been a key ingredient to the success of the Fighting Irish at home over the years, the Notre Dame players have routinely given back to the local community. In 2008, the Fighting Irish men's lacrosse team was recognized with The Trophy Award at Notre Dame's seventh annual O.S.C.A.R.S. (Outstanding Student-Athletes Celebrating Achievements and Recognition Showcase). Established by the Office of Student Welfare and Development at Notre Dame, The Trophy Award annually recognizes an athletic team that has demonstrated its commitment and dedication to the community through unparalleled community service to Notre Dame and South Bend. The team is seen here receiving the Trophy Award in '08.

#### All-MLA Great Lakes Conference

#### 1985

Bob Trocchi, A, 1st team Joe Hart, M, 1st team Tim Corrigan, M, 1st team John Wilson, M, 1st team Justin Shay, D, 1st team Rob Simpson, G, 1st team Joe Franklin, A, 2nd team Mike Rice, D, 2nd team

#### 1986

Tom Grote, A, 1st team Joe Franklin, A, 1st team Tim Corrigan, M, 1st team Dave O'Neill, M, 1st team Mike Rice, D, 1st team Jim Shields, A, 2nd team Wally Stack, D, 2nd team Matt McQuillan, G, 2nd team

#### 1987

John McLachlan, A, 1st team Dave O'Neill, M, 1st team Wally Stack, D, 1st team

#### 1988

John Olmstead, A, 1st team Tom Lanahan, M, 1st team John McNicholas, M, 1st team Doug Spencer, D, 1st team Matt McQuillan, G, 1st team Mike Quigley, M, 2nd team

#### 1989

John Olmstead, A, 1st team Doug Spencer, DM, 1st team Kevin O'Connor, D, 1st team Mike Quigley, M, 1st team John Capano, M, 2nd team Dave Barnard, D, 2nd team

#### All-Midwest Lacrosse Association

#### 1981

Maurice Beshlian, D, 1st team Dan Pace, M, 2nd team Steve Pearsall, A, 2nd team Mike Lynch, A, Honorable Mention Bill Bonde, M, Honorable Mention

#### 1983

Dan Pace, M, 1st team Justin Shay, D, 1st team Joe Franklin, A, 2nd team Bob Trocchi, A, 2nd team Justin Driscoll, M, 2nd team Keyin Smith. M. Honorable Mention

#### 1984

Mark Steranka, M, 1st team Justin Shay, D, 1st team Bob Trocchi, A, 2nd team Tom Grote, M, 2nd team Steve Pearsall, A, Honorable Mention Tim Corrigan, M, Honorable Mention Rob Simpson, G, Honorable Mention

#### 1985

Bob Trocchi, A, 1st team Justin Shay, D, 1st team Joe Hart, M, 1st team Tim Corrigan, M, 2nd team John Wilson, M, 2nd team Rob Simpson, G, Honorable Mention

#### 1986

Joe Franklin, A, 2nd team Tom Grote, A, 2nd team Tim Corrigan, M, 2nd team Dave O'Neill, M, 2nd team Mike Rice, D, 2nd team Wally Stack, D, 2nd team

#### 1987

Wally Stack, D, 1st team John McLachlan, A, 2nd team Tom Lanahan, M, 2nd team

#### 1988

John Olmstead, A, 2nd team Doug Spencer, D, 2nd team John McNicholas, M, Honorable Mention Tom Lanahan, M, Honorable Mention Matt McQuillan, G, Honorable Mention

#### 1989

John Olmstead, A, 1st team Kevin O'Connor, D, 1st team John Capano, M, 2nd team Dave Barnard, D, 2nd team Doug Spencer, DM, Honorable Mention

#### 1990

Dave Barnard, D, 1st team Mike Sullivan, A, 1st team Mike Quigley, M, 2nd team Brian McHugh, A, Honorable Mention Dave Carey, M, Honorable Mention Mike Stevens, D, Honorable Mention

#### 1991

Mike Sullivan, A, 1st team Brian Mayglothling, M 1st team Dave Barnard, D, 1st team Ed Lamb, M, Honorable Mention

#### 1992

Kevin Corrigan, Coach of the Year Randy Colley, A, 1st team Mike Sullivan, A, 1st team Brian Mayglothling, M 1st team Doug Murray, D, 2nd team Chris Parent, G, 2nd team

#### 1993

Willie Sutton, M, 1st team Randy Colley, A, 1st team Mike Iorio, D, 1st team Robbie Snyder, A, 2nd team



The Fighting Irish were part of the Midwest Lacrosse Association during their early years as a varsity program. Notre Dame moved into the Great Western Lacrosse League in 1994.

### Great Western Lacrosse League

#### Irish in GWLL Play

Overall Record: 61-10 (.859)

Regular Season Championships: 12 (1994-97,

1999-2003, 2007-09)

**GWLL Tournament Record\*:** 4-0

Tournament Championships: 2 (2008 & 2009)

Home Record: 33-3 (.917) Longest Winning Streak:

16 (4/16/94-4/2/98); 13 (3/11/00-4/7/02)

Longest Home Winning Streak:

17 (4/23/94-4/18/01)

Year	W-L	Place	Tourn.*
1994	3-0	1st	
1995	4-0	1st	
1996	4-0	1st	
1997	3-0	1st	
1998	2-1	2nd	
1999	3-1	T-1st	
2000	5-0	1st	
2001	5-0	1st	
2002	4-1	T-1st	
2003	4-1	T-1st	
2004	4-1	2nd	
2005	3-2	3rd	
2006	3-2	2nd	
2007	5-0	1st	
2008	4-1	T-1st	1st
2009	5-0	1st	1st
* - GWII Po	ctcascon Tou	irnament he	an in 2008

- GWLL Postseason Tournament began in 2008

#### Irish Maior Awardwinners Coach of the Year (5) 1994 Kevin Corrigan 1996 Kevin Corrigan 2001 Kevin Corrigan 2007 Kevin Corrigan 2009 Kevin Corrigan Player of the Year (6) 1994 Mike Iorio, Jr., D 1995 Randy Colley, Sr., A 1998 Todd Rassas, Sr., D David Ulrich, Sr., A 2001 2007 Joey Kemp, Jr., G Scott Rodgers, Sr., G 2009 Defensive Player of the Year (1) 2005 D.J. Driscoll, Jr. Rookie of the Year (3) 2003 Pat Walsh, A 2005 Joey Kemp, G

Four-Time All-GWLL First Team (2) Chris Dusseau, A (1996-99) Pat Walsh, A (2003-06)

Will Yeatman, A

2007

#### 1994

Kevin Corrigan, Coach of the Year Mike Iorio, Player of the Year Bill Ahmuty, M, 1st Team Randy Colley, A, 1st Team Mike Iorio, D, 1st Team Robbie Snyder, A, 1st Team Chris Bury, D, 2nd Team Ryan Jewell, G, 2nd Team 1995

Randy Colley, Player of the Year Chris Bury, D, 1st Team Alex Cade, G, 1st Team Randy Colley, A, 1st Team Mike Iorio, D, 1st Team Will Sutton, M, 1st Team Jason Pett, M, 2nd Team 1996

Kevin Corrigan, Coach of the Year Alex Cade, G, 1st Team Chris Dusseau, A, 1st Team Jimmy Keenan, M, 1st Team Todd Rassas, D. 1st Team Todd Bialous, D. 2nd Team Tony Reid, M, 2nd Team 1997

Alex Cade, G, 1st Team Dave Cashen, D. 1st Team Will DeRiso, A, 1st Team Chris Dusseau, A, 1st Team Jimmy Keenan, M, 1st Team Todd Rassas, D, 1st Team Burke Hayes, M, 2nd Team 1998

Todd Rassas, Player of the Year Chris Dusseau, A, 1st Team Jimmy Keenan, M, 1st Team Todd Rassas, D, 1st Team 1999

Chris Dusseau, A, 1st Team David Ulrich, A, 1st Team Laurence Galli, D. 1st Team 2000

Mike Adams, D, 1st Team Steve Bishko, M, 1st Team Tom Glatzel, A. 1st Team David Ulrich, A, 1st Team

Joey Kemp, Alex Wharton and head coach Kevin Corrigan receive the trophy for winning the inaugural GWLL Tournament in 2008. The Fighting Irish also won the tournament in 2009.

#### All-Great Western Lacrosse League

2001 Kevin Corrigan, Coach of the Year David Ulrich, Player of the Year Mike Adams, D, 1st Team Steve Bishko, M., 1st Team Tom Glatzel, A, 1st Team Kirk Howell, G, 1st Team David Ulrich, A. 1st Team Todd Ulrich, M, 1st Team A.J. Wright, D, 1st Team John Flandina, M, 2nd Team John Souch, LSM, 2nd Team 2002

Dan Berger, A 1st Team John Flandina, M, 1st Team Devin Ryan, M, 1st Team A.J. Wright, D, 1st Team 2003

Pat Walsh, A, Rookie of the Year Dan Berger, A, 1st Team Brian Giordano, M, 1st Team Pat Walsh, A, 1st Team Stewart Crosland, G, 2nd Team D.J. Driscoll, D. 2nd Team John Souch, D, 2nd Team Travis Wells, M, 2nd Team

#### 2004

D.J. Driscoll, D. 1st Team Brian Giordano, M, 1st Team Matt Howell, A, 1st Team Pat Walsh, A, 1st Team Brennan Creaney, D, 2nd Team Brian Hubschmann, M, 2nd Team 2005

D.J. Driscoll, Defensive Player of the Year Joey Kemp, Rookie of the Year D.J. Driscoll, D, 1st Team Pat Walsh, A. 1st Team Matt Karweck, A/M, 2nd Team Joey Kemp, G, 2nd Team Jim Morrison, A, 2nd Team

#### 2006

D.J. Driscoll, D, 1st Team Brian Hubschmann, A, 1st Team Matt Karweck, A/M, 1st Team Joey Kemp, G, 1st Team Pat Walsh, A. 1st Team

#### 2007

Sean Dougherty, D, 1st Team Ryan Hoff, A, 1st Team Joey Kemp, G, 1st Team Will Yeatman, A, 1st Team Brian Hubschmann, A/M, 2nd Team Michael Podgajny, M, 2nd Team Lucius Polk, M, 2nd Team Ross Zimmerman, D, 2nd Team

#### 2008

Sean Dougherty, D, 1st Team Joey Kemp, G, 1st Team Michael Podgajny, M, 1st Team Ross Zimmerman, D. 1st Team Ryan Hoff, A, 2nd Team Alex Wharton, A, 2nd Team

#### 2009

Sam Barnes, D. 1st Team Peter Christman, M, 1st Team Ryan Hoff, A, 1st Team Grant Krebs, M, 1st Team Regis McDermott, D, 1st Team Scott Rodgers, G, 1st Team Duncan Swezey, A, 1st Team Neal Hicks, A, 2nd Team

### **BIG EAST Conference**

#### Irish in BIG EAST Play

**Overall Record:** 13-5 (.722) Home Record: 7-2 (.778)

Longest Winning Streak: 6 (3/25/12-current) Longest Home Winning Streak: 6 (4/2/11-current)

Year	W-L	Place	
2010	2-4	T-4th	
2011	5-1	2nd	
2012	6-0	1st	

ı	lrish Major Awardwinners
2012	<b>Defensive Player of the Year</b> Kevin Randall, Sr., D
2012	<b>Goalkeeper of the Year</b> John Kemp, Jr.
2011	<b>Midfielder of the Year</b> David Earl, Sr.
2012	<b>Coach of the Year</b> Kevin Corrigan

#### Irish All-BIG EAST Honorees

#### 2010

Zach Brenneman, M, 1st Team Scott Rodgers, G, 2nd Team David Earl, M, 2nd Team Grant Krebs, M, 2nd Team Kevin Ridgway, D, 2nd Team

#### 2011 David Earl, Midfielder of the Year

Sam Barnes, D, 1st Team Zach Brenneman, M, 1st Team David Earl, M, 1st Team Kevin Ridgway, D, 1st Team Andrew Irving, LSM, 2nd Team John Kemp, G, 2nd Team

#### 2012

#### Kevin Randall, Defensive Player of the Year John Kemp, Goalkeeper of the Year Kevin Corrigan, Coach of the Year

John Kemp, G, 1st Team Jim Marlatt, M, 1st Team Kevin Randall, D, 1st Team Sean Rogers, A, 1st Team Matt Miller, D. 2nd Team Max Pfeifer, M, 2nd Team

#### **BIG EAST Scholar-Athlete Sport Excellence** Award

2012 Kevin Randall

2010		
	BIG EAST	<b>Overall</b>
Syracuse	6-0	13-2
Georgetown	5-1	9-5
Villanova	4-2	10-5
NOTRE DAME	2-4	10-7
Rutgers	2-4	6-8
St. John's	2-4	5-9
Providence	0-6	0-14
2011		
	BIG EAST	<b>Overall</b>
Syracuse	6-0	15-2
NOTRE DAME	5-1	11-3
Georgetown	4-2	7-7
Villanova	3-3	11-5
St. John's	2-4	4-10
Rutgers	1-5	6-9
Drouidonco	0.6	2 12

#### **BIG EAST Standings**

	201
all	Villa
2	Semi
	(4) S
5	
7	()-t
1	
1	

Overall

	BIG EAST	0veral
Syracuse	6-0	15-2
NOTRE DAME	5-1	11-3
Georgetown	4-2	7-7
Villanova	3-3	11-5
St. John's	2-4	4-10
Rutgers	1-5	6-9
Providence	0-6	3-12
2012		

#### 2012

2010

	BIG EAST	<b>Overal</b>
NOTRE DAME	6-0	13-3
Villanova	4-2	8-7
Syracuse	3-3	9-8
St. John's	3-3	8-7
Georgetown	3-3	7-6
Rutgers	1-5	6-9
Providence	1-5	2-12

#### **BIG EAST Championship**

nova, Pa. ifinals St. John's 8, (1) Notre Dame 7


tournament seed

#### **BIG EAST Offensive** Player of the Week

Zach Brenneman (M) (2/21/11) David Earl (M) (4/18/11) Jim Marlatt (M) (3/12/12) Sean Rogers (A) (3/28/11, 3/5/12, 4/23/12)

#### **BIG EAST Deffensive** Player of the Week

John Kemp (G) (4/11/11, 4/18/11, 2/20/12, 4/16/12, 4/30/12) Kevin Ridgway (D) (2/28/11) Scott Rodgers (G) (2/22/10, 4/26/10)



Ryan Foley tallied two goals and one assist in an 8-6 win over Syracuse that clinched the 2012 BIG EAST regularseason title for the Fighting Irish.

### All-Time Lineups

1981	- W	on 6,	Lost 6
------	-----	-------	--------

	1901 - WOII O, LOST O				
Cap	Captains: Moe Beshlian, Carl Lunblad, Tim Michels				
Α	_	Mike Lynch (Jr., 6-3, 192)	20 G, 11 A		
Α	_	Steve Linehan (Jr., 5-9, 148)	17 G, 10 A		
Α	_	Steve Pearsall (Fr., 6-1, 175)	13 G, 8 A		
М	_	Carl Lunblad (Sr., 5-9, 155)	10 G, 6 A		
		Dan Pace (So., 5-10, 155)			
М	_	Dan Charhut (Sr., 6-3, 175)	5 G, 4 A		
D	_	Maurice Beshlian (Sr., 5-10, 185)			
D	_	Dave Lewis (Jr., 6-1, 175)			
D	_	Rich Wickel (Jr., 6-1, 175)			
G	_	Tim Michels (Sr., 5-10, 170)	231 saves		
Top Subs: A Gerald Levesque, Fr., (10 G, 4 A); M Bill Bonde, Jr., (14 G, 8 A); M Kevin Campion, Sr.,					
(6 G. 2 A); M Bob Durgin, Sr., (4 G. 4 A); D Sean Corscadden, So.					

#### 1982 - Won 9, Lost 6

		1902 - WUII 9, LUST 0	
Cap	tains	Dave Lewis, Mike Lynch	
Mid	lwest	Lacrosse Association University Division Champions	
Α	_	Mike Lynch (Sr., 6-3, 200)	11 G, 3 A
Α	_	Steve Linehan (Sr., 5-9, 148)	42 G, 22 A
Α	_	Steve Pearsall (So., 6-1, 175)	23 G, 29 A
М	_	Dan Pace (Jr., 5-10, 155)	15 G, 18 A
М	_	Bill Bonde (Sr., 6-4, 210)	40 G, 14 A
М	_	Mark Farino (Sr., 5-0, 150)	4 G, 6 A
D	_	Dave Lewis (Sr., 6-1, 175)	,
D	_	Justin Shay (Fr., 6-1, 175)	5 G, 3 A
		Pat Jank (Śr., 5-10, 155)	•
		Rob Simpson (Fr., 6-0, 175)	218 saves
		A Gerald Levesque, So., (13 G, 12 A); M Mike Quinn, So., (9 G, 3	
		vin Smith, So., (4 G, 3 A); D Sean Corscadden, Jr.; G Pat Poletti, I	

#### 1983 - Won 6, Lost 7

Cap	tains	: Sean Corscadden, Tracy Cotter, Dan Pace		
Α	_	Bob Trocchi (So., 6-0, 155)	16 G, 20 A	
Α	_	Steve Pearsall (Jr., 6-1, 190)	18 G, 8 A	
Α	_	Joe Franklin (Fr., 5-9, 150)	27 G, 6 A	
М	_	Dan Pace (Sr., 5-10, 155)	15 G, 15 A	
M	_	Kevin Smith (Jr., 5-9, 165)	10 G, 3 A	
M	_	Justin Driscoll (Sr., 5-10, 170)	21 G, 6 A	
D	_	Sean Corscadden (Sr., 5-10, 175)		
D	_	Justin Shay (So., 6-2, 185)	4 G, 1 A	
D	_	Steve Cloud (So., 6-0, 185)		
G	_	Rob Simpson (So., 6-0, 175)	129 save	
		: A Tom Grote, Fr., (13 G, 14A); M Mike Quinn, Jr., (7 G); N		
Α.				

Dwayne Hicks, So., (3 G, 3A); D Mike Rice, Fr.; G Pat Poletti, So., (68 saves)

#### 1984 - Won 9, Lost 3

Car	Captains: Steve Pearsall, Mike Quinn, Kevin Smith			
	Midwest Lacrosse Association Champions			
		Steve Pearsall (Sr., 6-2, 195)	18 G, 8 A	
Α	_	Bob Trocchi (Jr., 6-0, 170)	36 G, 12 A	
Α	_	Joe Franklin (So., 5-10, 160)	21 G, 12 A	
M	_	Mark Steranka (So., 5-11, 165)	21 G, 12 A	
M	_	Tim Corrigan (So., 6-0, 180)	6 G, 1 A	
M	_	Kevin Smith (Sr., 5-8, 160)	4 G, 1 A	
		Justin Shay (Jr., 6-2, 195)	1G, 1 A	
		Mike Rice (So., 5-11, 185)		
D	_	Wally Stack (Fr., 5-7, 143)		
G	_	Rob Simpson (Jr., 6-0, 175)	164 saves	
-	CL.	AD C       C (C C A) MANUA O :   C (C C) MAI	11 . 1 /7 ( 3 4) 44	

Top Subs: A Don Gayhardt, So., (6 G, 6 A); M Mike Quinn, Sr., (5 G); M Joe Hart, Jr., (7 G, 2 A); M Tom Grote, So., (14 G, 11 A); **D** Dwayne Hicks, Jr., (2 G, 3 A); **G** Pat Poletti, Jr., (26 saves)

#### 1985 - Won 9, Lost 7

		1703 WOIL 7, EUSC 7	
Ca	ptains	: Justin Shay, Bob Trocchi	
ML	A Grea	at Lakes Conference Champions	
Α	_	Bob Trocchi (Sr., 6-0, 180)	32 G, 27 A
Α	_	Joe Franklin, (Jr., 5-9, 155)	40 G, 11 A
		John McLachlan (So., 5-4, 130)	
M	_	Joe Hart (Sr., 6-1, 195)	7 G, 2 A
M	_	John Wilson (Sr., 5-7, 150)	3 G, 3 A
M	_	Mark Steranka (Jr., 5-11, 165)	8 G
D	_	Justin Shay (Sr., 6-2, 200)	6 G, 3 A
D	_	Mike Rice (Jr., 5-11, 185)	
D	_	Wally Stack (So., 5-7, 150)	
G	_	Rob Simpson (Sr., 6-0, 180)	112 saves
Top	Subs	: A Jim Shields, Sr., (3 G, 5 A); M Tim Corrigan, Jr., (7 G, 6 A); M	Dave O'Neill, So., (4 G, 2
A);	M Tom	Grote, Jr., (4 G, 8 A); D Dwayne Hicks, Sr., (1 A); G Matt McQuil	lan, Fr., (118 saves)
			, ,,

#### 1986 - Won 9, Lost 4

Cap	otains	: IOM Grote, MIKE KICE	
MĹ	A Grea	at Lakes Conference Champions	
Α	_	Jim Shields (Jr., 6-1, 185)	14 A
Α	_	Tom Grote (Sr., 6-0, 195)	29 A
Α	_	Joe Franklin (Sr., 5-10, 160)	13 A
М	_	Tim Corrigan (Sr., 6-0, 195)	2 A
М	_	Dave O'Neill (Jr., 5-7, 145)11 G,	2 A
М	_	Tony Rettino (Sr., 6-0, 180)	.2 G
D	_	Jim Fallon (Sr., 6-3, 195)	
D	_	Mike Rice (Sr., 5-11, 185)	
D	_	Wally Stack (Jr., 5-7, 150)	
G	_	Matt McQuillan (So., 5-10, 150)	aves
Top	Subs	: A John Olmstead, Fr., (8 G, 4 A); M John McNicholas, So., (2 G, 2 A); M John Burtis	s, So.
100	1 / \ .	M Tom Langhan Co. (AC. 2A), D Diele Milano, Iv. C Tom Fredericks Co. (11 cause)	

(6G, 1A); M Tom Lanahan, So., (4 G, 2 A); D Dick Milone, Jr.; G Tom Fredericks, So., (11 saves)

#### 1987 - Won 6, Lost 5

		1707 11011 0, 2030 3				
Captains: Dave O'Neill, Wally Stack						
Α	_	Jim Shields (Sr., 6-1, 185)	6 G, 3 A			
Α	_	John McLachlan (Sr., 5-4, 130)	19 G, 29 A			
Α	_	John Olmstead (So., 6-2, 190)	20 G, 17 A			
М	_	Dave O'Neill (Sr., 5-7, 160)	13 G, 6 A			
М	_	Art Brady (Jr., 5-8, 165)	7 G, 2 A			
М	_	John McNicholas (Jr., 6-3, 195)	9 G, 10 A			
D	_	Wally Stack (Sr., 5-7, 145)				
D	_	James Fallon (Sr., 6-3, 205)	2 A			
D	_	Dick Milone (Sr., 6-0, 170)				
G	_	Jeff Glazier (Fr., 5-11, 180)	138 saves			
Top Subs: A Jeff Shay, Jr., (7 G, 2 A); M Dave Kidder, So., (3 G,); M Tom Lanahan, Jr., (11 G, 5 A); M						
		L F (FC 3 N) BD (C (4.0)				

Mike Quigley, Fr., (5 G, 2 A); **D** Doug Spencer, So., (1 G)

#### 1988 - Won 10, Lost 4

#### Captains: Tom Lanahan, John McNicholas, Art Brady MLA Great Lakes Conference Tri-Champions — John McNicholas (Sr., 6-3, 195) ....... 16 G, 15 A M М M D Doug Spencer (Jr., 6-0, 185) .......6 A Randy McDonald (Sr., 5-8, 150) D Kevin O'Connor (Jr., 6-1, 165) — Matt McQuillan (Sr., 5-10, 155) .....

Top Subs: A Dave Carey, So., (9 G, 7 A); M John Capano, Fr., (4 G, 1 A); M Dave Kidder, Jr., (4 G, 1 A); M Mike Quigley, So., (9 G, 4 A); D Kevin O'Connor, Jr.; G Jeff Glazier, So., (28 saves)

### All-Time Lineups

#### 1989 - Won 7, Lost 6

Cap	otains	: John Olmstead, Kevin O'Connor, Doug Spencer	
Α.	_	John Olmstead (Sr., 6-1, 192)	22 G, 17 A
Α	_	Brian McHugh (Jr., 6-2, 170)	18 G, 14 A
Α	_	Dave Carey (Jr., 6-0, 180)	5 G, 1 A
M	_	Mike Quigley (Jr., 5-10, 170)	12 G, 6 A
M	_	John Capano (So., 5-11, 155)	10 G, 8 A
M	_	Chris Nelson (Fr., 5-10, 165)	10 G, 7 A
D	_	Dave Barnard (So., 6-2, 185)	1 G, 15 GB
		Mike Stevens (Jr., 6-4, 195)	
D	_	Kevin O'Connor (Sr., 6-1, 180)	19 GB
G	_	Tom Duane (Fr., 6-0, 160)	80 saves
Top	Subs	: A Rob Lynn, Jr., (8 G, 2 A); A Mike Sullivan, Fr., (13 G,3 A); DM Dou	ug Spencer, Sr., (2 G, 6
A);	DM Ea	mon McAnaney, So., (1 G, 37 GB); <b>DM</b> Kevin Patrick, Fr. (1 G, 35 GB)	G Jeff Glazier, Jr., (59
sav	es)		

1990 - Won 9, Lost 7	
Captains: Dave Carey, Mike Quigley	_
NCAA Tournament First Round	
MLA Great Lakes Conference Champions	
A — Mike Sullivan (So., 5-8, 170)	
A — Brian McHugh (Sr., 6-3, 170)32 G, 8	
A — Mike Sennett (Jr., 5-7, 170)11 G, 3	A
M — Mike Quigley (Sr., 5-10, 170)19 G, 3 .	Α
M — John Capano (Jr., 5-11, 165)	Α
M — Brian Mayglothling (Fr., 6-2, 190)11 G, 12	A
D — Dave Barnard (Jr., 6-2, 190)1 A, 57 G	
D — Mike Stevens (Sr., 6-4, 200)	iB
D — Eamon McAnaney (Jr., 6-0, 185)50 G	iB
G — Chris Parent (Fr., 5-7, 160)	es
Top Subs: A Brian Schirf, Jr., (8 G, 1 A); A Bo Perriello, Fr., (6 G, 3 A); M Dave Carey, Sr., (14 G,10 I	A);
M Ed Lamb, Fr., (13 G, 2 A); M Chris Nelson, So., (5 G, 1 A); <b>D</b> Pete Gillin, Jr., (1G, 82 GB); <b>G</b> To	om
Duane, So., (65 saves)	

#### 1991 - Won 7, Lost 7

Ca	ptains	: Dave Barnard, Eamon McAnaney, Mike Sennett		
Α	_	Mike Sullivan (Jr., 5-8, 177)	20 G, 32 A	
Α	_	Brian Schirf (Jr., 5-10, 168)	32 G, 8 A	
Α	_	Robbie Snyder (Fr., 5-7, 201)	10 G, 6A	
М	_	Brian Mayglothling (So., 6-1, 179)	11 G, 12 A	
М	_	John Capano (Sr., 5-11, 170)	8 G, 5 A, 101 GB	
М	_	Ed Lamb (So., 5-10, 162)	17 G, 5 A	
D	_	Dave Barnard (Jr., 6-2, 188)	1A, 57 GB	
D	_	Doug Murray (Jr., 5-10, 176)	44 GB	
D	_	Eamon McAnaney (Jr., 6-0, 183)	50 GB	
G	_	Chris Parent (Fr., 5-6, 175)	139 saves	
To	Top Subs: A Bo Perriello, So., (2 G, 1 A); A Mike Sennett, Sr., (5 G, 1 A); M Willie Sutton, Fr., (5 G,			
5 A	); <b>M</b> W	illie Ahmuty, Fr., (4 G, 1 A); M Chip Lonsdale, So., (54 GB) ; G	Pat Finn, So., (97 saves)	

#### 1992 - Won 10, Lost 5

Captains: Doug Murray, Chris Nelson, Brian Schirf, Mike Sullivan
NCAA Tournament First Round
mac all c c d d

NC/	VCAA Tournament First Round				
ML	A Grea	t Lakes Conference Champions			
A	_	Randy Colley (So., 6-2, 194)	43 G, 28 A		
A	_	Mike Sullivan (Sr., 5-8, 177)	32 G, 26 A		
A	_	Robbie Snyder (Jr., 5-7, 201)	21 G, 11 A		
М	_	Brian Mayglothling (Jr., 6-1, 179)	25 G, 19 A		
М	_	Willie Sutton (Jr., 5-9, 143)	9 G, 14 A, 63 GB		
М	_	Brian Schirf (Sr., 5-10, 168)	16 G, 6 A		
D	_	Doug Murray (Sr., 5-10, 176)	69 GB		
		Mike Iorio (Fr., 6-2, 200)			
D	_	Garrett Reilly (Jr., 6-0, 202)	44 GB		
G	_	Chris Parent (Jr., 5-6, 175)	131 saves		
G	_	Ryan Jewell (Fr., 5-8, 150)	83 saves		
Ton	Suhe	A Ro Perriello Ir (8 G 4 A) A Steve Manley So (	6 G A A) · M Chris Nelson Sr (A G A		

A); M Willie Ahmuty, So., (8 G, 5 A); M Chip Lonsdale, Jr., (56 GB); D Kevin Murphy, Fr., (29 GB); D Todd Bialous, Fr., (24 GB); G Pat Finn, Jr., (10 saves)

#### 1993 - Won 11, Lost 3

Cap	tains:	Ed Lamb, Chris Parent, Bo Perriello			
NCA	NCAA Tournament First Round				
ML	A Grea	t Lakes Conference Champions			
Α	_	Randy Colley (Jr., 6-2, 194)	48 G, 23 A		
Α	_	Robbie Snyder (Jr., 5-7, 201)	31 G, 11 A		
Α	_	Kevin Mahoney (So., 6-0, 187)	18 G, 6 A		
М	_	Ed Lamb (Sr., 5-10, 162)	5 G, 13 A		
М	_	Willie Sutton (Jr., 5-9, 143)	9 G, 14 A, 63 GB		
М	_	Billy Ahmuty (Jr., 5-8, 151)	5 G, 7 A, 98 GB		
D	_	Garrett Reilly (Jr., 6-0, 202)	28 GB		
D	_	Mike Iorio (Jr., 6-2, 200)	3 G, 4 A, 45 GB		
D	_	Billy Gallagher (So., 5-11, 190)	2 A, 57 GB		
G	_	Ryan Jewell (So., 5-8, 150)	106 saves		
		A Ro Perriello Sr (5 G 4 A): A Mark Hevamer Ir (7 G			

G); M Rob Tobin, Fr., (12 G, 15 A); M Kevin Lynyak, So., (3 G, 1 A); D Chris Bury, So.; D Pete Snyder, So.; G Chris Parent, Sr., (40 saves)

#### 1994 - Won 10, Lost 2

		1774 - WUII IV, LUST Z	
		Billy Ahmuty, Randy Colley, Will Sutton	
NC	AA Tou	ırnament First Round	
GW	LL Cha	ampions	
Α	_	Randy Colley (Sr., 6-3, 215)	33 G, 24 A
Α	_	Robbie Snyder (Sr., 6-0, 185)	34 G, 19 A
Α	_	Brian Gilfillan (So., 5-9, 168)	13 G, 9 A
M	_	Bill Ahmuty (Sr., 5-9, 162)	11 G, 4A, 63 GB
M	_	Bill Hogan, (Fr., 6-3, 195)	12 G, 14 A
M	_	Kevin Mahoney (Jr., 6-0, 187)	5 G, 7 A
D	_	Mike Iorio (Sr., 6-2, 215)	6 G, 2 A, 55 GB
D	_	Bill Gallagher (Jr., 5-11, 190)	0 G, 3 A, 38 GB
D	_	Chris Bury (Jr., 5-11, 172)	1 A, 45 GB
	_		
Top	Subs	: A Marc Hexamer, Sr., (1 G, 1 A); M Jason Pett, Jr., (5 G, 5	
A):I	M Mike	Maroney, So., (4 G. 2 A): M Marc Pasquale, Jr., (4 G.): M A	nthony Reid. Fr., (4 G): M Kevi

Lynyak, Jr., (1 G); Greg Glenday, So., (3 A, 58 GB); M Andy Scollan, Jr., (19 GB); D Pete Synder, Jr., (17 GB)

#### 1995 - Won 9, Lost 5

NCA	NCAA Tournament Quarterfinalist				
GW	LL Cha	nmpions			
		Randy Colley (Sr. , 6-2, 194)			
Α	_	Brian Gilfillan (Jr., 5-9, 172)	14 G, 11 A		
Α	_	Tim Kearney (So., 5-10, 170)	22 G, 5 A		
M	_	Will Sutton (Sr., 5-9, 143)	23 G, 23 A, 65 GB		
M	_	Marc Pasquale (Sr., 5-7, 145)	5 G, 2 A		
M	_	Jason Pett (Sr., 6-4, 170)	10 G, 3 A		
D	_	Mike Iorio (Sr., 6-2, 200)	1 G, 1 A, 37 GB		
D	_	Bill Gallagher (Sr., 5-11, 180)	0 G, 1 A, 54 GB		
D	_	Chris Bury (Sr., 5-11, 172)	0 G, 0 A, 30 GB		
G	_	Alex Cade (Fr., 5-8, 170)	158 saves		

Top Subs: A Will DeRiso, So., (4 G, 1A); A Kevin Mahoney, Jr., (4 G, 7 A); M Burke Hayes, Fr., (7 G, 3 A); M J.T. Tremante, Jr., (3 G, 4 A); M Jimmy Keenan, Fr., (5 G, 3 A); M Brian Erickson, Jr., (3 G, 1 A); M Andy Scollan, Sr., (12 GB); D Dave Cashen, So., (12 GB); D Todd Rassas, Fr., (33 GB); D Pete Synder,

#### 1996 - Won 9, Lost 4

Captains: Todd Bialous, Brian Erickson, Greg Glenday NCAA Tournament First Round

Captains: Randy Colley, Billy Gallagher, Mike Iorio

#### **GWLL Champions**

Α	_	Will DeRiso (Jr , 5-4, 160)	12 G, 10A
Α	_	Chris Dusseau (Fr., 6-3 185)	29 G, 2A
Α	_	Brian Gilfillan (Sr., 5-9, 172)	10 G, 10A
M	_	Jimmy Keenan (So., 6-0, 170)	15 G, 19 A, 59 GB
M	_	Tony Reid (Jr., 6-0, 200)	18 G, 2A
M	_	Burke Hayes (So., 6-2, 183)	10G, 0A
D	_	Todd Bialous (Gr., 6-2, 180)	56 GB
D	_	Dave Cashen (Jr., 6-1, 185)	35 GB
D	_	Todd Rassas (So., 6-2, 180)	41 GB
		Alex Cade (So., 5-8, 170)	
_			

Top Subs: A Kevin Mahoney, Sr., (5 G, 5 A); M J.T. Tremante, Sr., (7 G, 5 A); M Mike Maroney, Sr., (8 G, 3 A); M Brian Erickson, Sr., (8 G, 3 A); M Joe Bialous, Fr., (4 G, 2 A); M Brian Erickson, Sr., (3 G, 1 A); M Andy Scollan, Sr., (25 GB); D Laurence Galli, Fr., (9 GB)

#### 1997 - Won 9, Lost 3

Captains: Alex Cade, Dave Cashen, Will DeRiso, Jimmy Keenan

#### NCAA Tournament First Round

GWLL		

un	WEL CHAMPIONS				
Α	_	Will DeRiso (Jr., 5-4, 160)	18 G, 25 A		
Α	_	Chris Dusseau(So., 6-3, 190)	29 G, 5 A		
Α	_	Ned Webster (Jr., 6-0, 185)	13 G, 18 A		
М	_	Jimmy Keenan (Jr., 6-0, 180)	12 G, 28 A, 42 GB		
М	_	Brad Owen (So., 6-2, 190)	10 G, 0 A		
M	_	Burke Hayes (Jr., 6-2, 185)	23 G, 3 A		
D	_	Adam Sargent (Jr., 6-0, 198)	55 GB		
D	_	Dave Cashen (Sr., 6-1, 185)	31 GB		
D	_	Todd Rassas (Jr., 6-2, 195)	68 GB		
G	_	Alex Cade (Jr., 5-8, 165)	133 saves		

Top Subs: A Stedman Oakey, Fr., (8 G, 2 A); A Ben Savage, So., (4 G, 3A); M Dan Butler, Jr., (4 G, 2A); M Stephen Taylor, So., (5 G, 1A); M Ken Yanicky, Fr., (3 G, 2 A, 76 GB); M Kevin Higgins, Fr., (1 G, 17 GB); D Laurence Galli, So., (1 G, 8 GB); D Eddie Stohlman, Jr., (1 A, 7 GB); D David Biddison, So., (2 GB): D Steve Sepeta, So., (5 GB)

#### 1998 - Won 5, Lost 7

Cap	otains	: Alex Cade, Burke Hayes, Jimmy Keenan, Will DeRiso	
Α	_	Chris Dusseau (Jr., , 6-3, 207)	24 G, 2A
Α	_	David Ulrich (Fr., 5-8, 150)	16 G, 18 A
Α	_	Stedman Oakey (So., 6-0, 192)	7 G, 7 A
M	_	Jimmy Keenan (Sr., 6-0, 180)	22 G, 13 A, 40 GB
M	_	Brad Owen (Jr., 6-2, 190)	5 G, 0 A
M	_	Burke Hayes (Sr., 6-2, 185)	6 G, 9 A
D	_	David Biddison (Jr., 6-2, 190)	22 GB
D	_	Laurence Galli (Jr., 6-4, 195)	31 GB
D	_	Todd Rassas (Sr., 6-2, 195)	52 GB
G	_	Alex Cade, (Sr., 5-8, 165)	161 saves
_		' '- !!	

Top Subs: A Ben Savage, Sr., (8 G, 2 A); A Tom Glatzel, Fr., (2 G, 1 A); M Dan Butler, Sr., (7 G, 1 A); M Revere La Noue, Jr., (4 G, 3 A); M Todd Ulrich, Fr., (4 G, 3 A); M Stephen Taylor, Jr., (2 G, 1 GB); M Steve Bishko, Fr., (O G, 3 A); M Kevin Higgins, So., (79 GB); M Connor Pett, Fr., (2 G); D Eddie Stohlman, Sr., (6 GB); D Mike Adams, Fr., (1 GB), D Mike Pfeffer, So., (12 GB); D Steve Sepeta, Jr., (5 GB)

#### 1999 - Won 8, Lost 6

#### Captains: David Biddison, Chris Dusseau NCAA Tournament First Round

#### **GWLL Champions**

Α	_	David Ulrich (So. , 5-8, 150)	17 G, 31 A
Α	_	Tom Glatzel (So., 6-2, 170)	26 G, 15 A
Α	_	Chris Dusseau (Sr., 6-3, 207)	33 G, 2 A
M	_	Todd Ulrich (So., 5-9, 155)	13 G, 12 A,
		Steve Bishko (So., 6-2, 188)	
		Brad Owen (Sr., 6-2, 190)	
D	_	David Biddison (Sr., 6-2, 190)	0 G, O A, 17 GB
		Laurence Galli (Sr., 5-11, 175)	
D	_	Mike Adams (So., 6-2, 195)	0 G, O A, 37 GB
G	_	Kirk Howell (Jr., 6-1, 180)	160 saves
_			

Top Subs: A John Flandina, Fr., (11 G, 6A); A Ned Webster, Sr., (0 G, 4 A); A Jon Harvey, (1 G, 2A); A Ben Savage, Sr., (3 G, 0 A); M Stedman Oakey, Jr., (6 G, 3 A); M Kevin Higgins, Jr., (0 G, 3 A, 83 GB); M Revere La Noue, Sr., (2 G, 1 A); M Sean Meehan, Sr., (1 G, 2A); M Chris Young, So., (2 G, 1A); M Chad DeBolt, Fr., (2 G, 0 A); D Ray Cross, Sr., (0 G, 0A); D Aaron McCann, So., (0 G, 0 A); D Steve Sepeta, Sr., (0 G, 0 A)

#### 2000 - Won 10, Lost 4

#### Captains: Patrick Darcy, Steve Fiamingo, Kevin Higgins, Kirk Howell

#### **NCAA Tournament Quarterfinalist**

GWI	l (ha	mpions	

a s s	LL CIII	anipions	
Α	_	Tom Glatzel (Jr. , 6-2, 170)	38 G, 18 A, 61 GB
Α	_	David Ulrich (Jr., 5-8, 158)	17 G, 32 A, 50 GB
Α	_	John Harvey (Jr., 5-10, 176)	28 G, 1 A
M	_	Todd Ulrich (Jr., 5-9, 155)	9 G, 9 A
M	_	Stedman Oakey (Sr., 6-1, 187)	9 G, 11 A
M	_	Chris Young (Jr., 5-9, 172)	12 G, 2 A
D	_	A.J. Wright (So., 6-3, 202)	0 G, OA, 26 GB
D	_	Mike Adams (Jr., 6-2, 195)	3 G, O A, 43 GB
D	_	Steve Fiamingo (Sr., 5-8, 230)	2 G, O A, 35 GB
		Kirk Howell (Šr., 6-1, 180)	
Ton	Suhe	A Owen Asplundh So. (3 G). A Keith Parendo Sr. (3 A). M S	teve Richko Ir (17 G. 6 A)

M John Flandina, So., (8 G, 6A); M Devin Ryan, So. (6 G, 1A); M Kevin Higgins, Sr., (1 G, 2 A, 71 GB); M Chad DeBolt, So., (43 GB); D Joe Nejman, Fr., (1 G); D John Souch, Fr., (1 A, 23 GB); D Dave Rubano, Sr., (11 GB); G Patrick Darcy, Sr., (3 saves)

#### 2001 - Won 14, Lost 2

#### Captains: Mike Adams, Kirk Howell, Tom Glatzel, David Ulrich

#### NCAA Tournament Semifinalist

### GWLL Champions

Α	_	Tom Glatzel (Sr. , 6-2, 186)	40 G, 27 A, 46 GB
A	_	David Ulrich (Sr., 5-8, 160)	20 G, 29 A, 56 GB
A	_	John Harvey (Sr., 5-9, 189)	30 G, 3 A, 26 GB
M	_	Steve Bishko (Sr., 6-2, 187)	19 G, 5 A, 69 GB
M	_	John Flandina (Jr., 5-10, 176)	20 G, 7 A, 20 GB
M	_	Devin Ryan (Jr., 6-2, 207)	15 G, 2 A, 10 GB
D	_	Mike Adams (Sr., 6-2, 193)	1 A, 37 GB
D	_	A.J. Wright (Jr., 6-3, 202)	28 GB
D	_	Mike Pfeffer (Sr., 6-0, 186)	3 GB
G	_	Kirk Howell (Sr., 6-1, 178)	180 saves

Top Subs: M Todd Ulrich, Sr., (18 G, 9 A, 28 GB); M Chris Young, Sr., (12 G, 9 A, 25 GB); M Travis Wells, So., (3 G, 1 A, 8 GB), M Kyle Frigon, So., (2 G, 1 A); A Owen Asplundh, Jr., (2 G, 0 A); M Steve Clagett, Fr., (1 G, 0 A); M Eric Simon, So., (0 G, 1 A); D Mickey Blum, Fr., (0 G, 0 A); D Chris Fallon, Jr., (0 G, 0 A), M Nick Petcoff, Fr., (0 G, 0 A); D John Souch, So., (0 G, 0 A)

#### 2002 - Won 5, Lost 8

#### Captains: Chad DeBolt, John Flandina, Devin Rvan, A.J. Wright

GWLL Co-Champions				
A	_	Owen Asplundh (Sr., 6-2, 213)	6 G, O A, 27 GB	
A	_	Dan Berger (So., 5-11, 160)	21 G, 4 A, 20 GB	
		Brian Giordano (Fr., 6-2, 180)		
		John Flandina (Sr., 5-10, 176)		
M	_	Kyle Frigon (Jr., 5-10, 160)	11 G, 6 A, 27 GB	
M	_	Devin Ryan (Sr., 6-2, 207)	17 G, 5 A, 11 GB	
D	_	Mickey Blum (So., 6-2, 195)	25 GB	
D	_	Eric Simon (Jr., 6-2, 200)	1 G, 36 GB	
D	_	A.J. Wright (Sr., 6-3, 202)	31 GB	
		Nick Antol (Jr., 5-7, 159)		
Γnn	Suhs	M Travis Wells Ir (10 G 5 A 15 GR) M Matt Malakoff Fr (4 G	8 A 17 GR) · A Chri	

Richez, Fr. (6 G, 4A, 27 GB); M, Steve Clagett, So., (6 G, 28 GB); M Chad DeBolt, Sr., (1 G, 51 GB); M John Mulflur So., (1 G); M Owen Mulford, So., (1 G, 10 GB); M Nick Petcoff, So., (5 GB), M Brennan Creaney, So., (17 GB), **G** Stewart Crosland, So., (42 saves)

#### 2003 - Won 9, Lost 5

#### Captains: John Souch, Steve Clagett, Travis Wells, Eric Simon

GWLL Tri-Champions	
A – Patrick Walsh (Fr., 5-10, 170)	20 G, 32 A, 33 GB
A – Dan Berger (Jr., 5-11, 160)	32 G, 2 A, 25 GB
A – Matt Howell (Jr., 5-9, 150)	15 G, 19 A, 18 GB
M – Steve Clagett (Jr., 5-10, 175)	7 G, 1 A, 38 GB
M – Matt Karweck (Fr., 5-11, 170)	14 G, 7 A, 24 GB
M – Brian Giordano (So., 6-2, 185)	13 G, 5 A, 23 GB
D – Mickey Blum (Jr., 6-2, 195)	23 GB
D – Eric Simon (Sr., 6-2, 205)	57 GB
D – Brennan Creaney (Jr., 6-0, 175)	
G – Stewart Crosland (Jr., 6-1, 185)	154 saves
Top Subs: M Travis Wells, Sr., (14 G, 7 A, 24 GB): D John Souch, Sr., (1 A, 25 G	GB): M Owen Mulford.

Jr., (10 G, 3 A, 12 GB); M Matt Ryan, Fr., (4 G, 4 A, 24 GB); A Kyle Frigon, Sr., (4 G, 3 A, 19 GB); D D.J. Driscoll, Fr., (1 G, 61 GB); A/M Brian Hubschmann, Fr., (3 G, 3 A, 7 GB); M Chris Richez, So., (4 G, 2 A, 26 GB); M Drew Peters, Fr., (4 G, 1 A, 20 GB); G Nick Antol, Sr., (18 saves)

#### 2004 - Won 7, Lost 5

Captains: None			
Α	_	Pat Walsh (So., 5-10, 185)	21 G, 26 A, 20 GB
Α	_	Dan Berger (Sr., 5-11, 160)	20 G, 3 A, 16 GB
Α	_	Matt Howell (Sr., 5-9, 150)	20 G, 17 A, 23 GB
M	_	Brian Hubschmann (So., 6-4, 200)	18 G, 11 A, 20 GB
M	_	Matt Ryan (So., 6-0, 165)	7 G, 10 A, 39 GB
M	_	Brian Giordano (Jr., 6-2, 190)	18 G, 6 A, 15 GB
D	_	Brennan Creaney (Sr., 6-0, 175)	43 GB
D	_	D.J. Driscoll (So., 6-4, 195)	37 GB
D	_	Mickey Blum (Sr., 6-2, 195)	1 G, 15 GB

G — Stewart Crosland (Sr., 6-2, 195)......161 saves, 9.08 GAA, .599, 31 GB **Top Subs: M** Matt Karweck, So., (15 G, 5 A, 20 GB); **M** Steve Clagett, Sr., (7 G, 3 A, 43 GB); A Brian Boyle, Fr., (2 G, 4 A); M Chris Richez, Jr., (3 G, 2 A, 22 GB); M Owen Mulford, Sr., (2 G, 2 A); M Drew Peters, So., (2 G, 1 A, 13 GB); M Frank Matarazzo, Jr., (2 G, 22 GB, 47-127 FO); D Joey Rallo, Fr., (15 GB); M Bill Liva, Fr., (14 GB); M Chris Masterson, Sr.; M Craig Bishko, Jr., (24 GB, 65-136 FO); M Brandon Schultheis, So., (6 GB)

22 G 20 A 12 GR

#### 2005 - Won 7, Lost 4

#### 2006 - Won 10 Lost 5

	2000 - WOII 10, LOSE 3			
Cap	otains	: D.J. Driscoll, Drew Peters		
NCA	AA Tou	ırnament First Round		
Α	_	Pat Walsh (Sr., 5-8, 183)	22 G, 28 A, 28 GB	
Α	_	Brian Hubschmann (Sr., 6-5, 198)	31 G, 19 A, 24 GB	
Α	_	Ryan Hoff (Fr., 5-11, 203)	21 G, 1 A, 10 GB	
M	_	Matt Karweck (Sr., 5-10, 181)	22 G, 6 A, 10 GB	
M	_	Matt Ryan (Sr., 6-0, 168)	8 G, 9 A, 32 GB	
M	_	Bill Liva (Jr., 5-11, 188)	10 G, 8 A, 29 GB	
D	_	Sean Dougherty (So, 6-0, 176)	41 GB	
		D.J. Driscoll (Sr., 6-4, 199)		
D	_	Joey Rallo (Jr., 6-0, 186)	12 GB	
G	_	Joey Kemp (So., 5-11, 171)	159 saves, 7.54 GAA, .596, 28 GB	
Top Subs: A Peter Christman, Fr., (5 G, 5 A, 12 GB); A Duncan Swezey, Fr., (3 G, 3 A); M Drew Peters,				
	•			

Sr., (2 G, 3 A, 29 GB); M Michael Podgajny, So., (7 G, 8 A, 6 GB); M Taylor Clagett, So., (126-205 FO, 49 GB); M Brandon Schultheis, Sr., (8 GB); M Brannon Halvorsen, Jr., (16 GB); M Ryan Cunn, Jr., (1 G, 12 GB); M Lucius Polk, Jr., (4 G, 3 A, 24 GB); D Ross Zimmerman, So., (23 GB); D Regis McDermott, Fr., (24 GB)

#### 2007 - Won 11, Lost 4 Captains: Brian Hubschmann, Joey Kemp, Bill Liva

•••	cuptums onan naoscimam, socy nemp, om Eva				
NC	NCAA Tournament First Round				
GW	GWLL Champions				
Α	_	Ryan Hoff (So., 5-11, 203)	40 G, 4 A, 27 GB		
Α	_	Will Yeatman (Fr., 6-6, 260)	21 G, 25 A, 27 GB		
Α	_	Alex Wharton (Jr., 5-11, 160)	8 G, 10 A, 7 GB		
М	_	Brian Hubschmann (Sr., 6-5, 198)	27 G, 12 A, 20 GB		
М	_	Michael Podgajny (Jr., 6-0, 183)	26 G, 13 A, 63 GB		
М	_	Lucius Polk (Sr., 6-2, 186)	18 G, 9 A, 21 GB		
D	_	Sean Dougherty (Jr., 6-0, 176)	1 G, 33 GB		

Joey Rallo (Sr., 6-0, 186) ..... — Joey Kemp (Jr., 5-11, 171) ..... ......153 saves, 6.78 GAA, .614, 42 GB Top Subs: A Peter Christman, So., (6 G, 2 A, 15 GB); A Duncan Swezey, So., (9 G, 8 A, 6 GB); M Bill Liva, Sr., (2 G, 1 A, 16 GB); M Grant Krebs, Fr., (3 G, 1 A, 8 GB); M Davey Leach, So., (3 G, 2 A, 14 GB); M Ryan Cunn, Sr., (2 G, 6 A, 22 GB); M Taylor Clagett, Jr., (164-289 FO, 63 GB); D Mike Creighton, Fr., (1 G, 14 GB); **D** Regis McDermott, So., (1 A, 20 GB); **D** John Duffy, Sr., (8 GB)

#### 2008 - Won 14, Lost 3

Captains: Joey Ker	np, Alex Wharton
NCAA Tournamen	t Quarterfinalist
GWLL Tri-Champi	ons

GWLL Tournament Champions				
Α	_	Duncan Swezey (Jr., 6-2, 198)	22 G, 17 A, 15 GB	
Α	_	Ryan Hoff (Jr., 5-11, 203)	41 G, 4 A, 13 GB	
Α	_	Alex Wharton (Sr., 5-11, 160)	21 G, 32 A, 10 GB	
M	_	Grant Krebs (So., 5-8, 170)	26 G, 9 A, 24 GB	
M	_	Michael Podgajny (Sr., 6-0, 183)	25 G, 9 A, 50 GB	
M	_	Peter Christman (Jr., 5-10, 160)	14 G, 20 A, 15 GB	
D	_	Sean Dougherty (Sr., 6-0, 192)	0 G, O A, 38 GB	
D	_	Regis McDermott (Jr., 5-11, 193)	0 G, O A, 37 GB	
D	_	Ross Zimmerman (Sr., 6-2, 189)	0 G, O A, 39 GB	
G	_	Joey Kemp (Sr., 5-11, 171)	190 saves, 6.69 GAA, .635, 29 GB	
Ton Subse A Matt Ciamballa So. (7.6. 0.4. 3 GR): M Dan Gibson Ir (6.6. 6.4. 9 GR): M Noal Hicks				

Top Subs: A Matt Ciambella, So., (7 G, 0 A, 3 GB); M Dan Gibson, Jr., (6 G, 6 A, 9 GB); M Neal Hicks, So., (12 G, 6 A, 7 GB); M Zach Brenneman, Fr., (10 G, 2 A, 3 GB); M Adam Felicetti, So., (2 G, 0 A, 9 GB); M Taylor Clagett, Sr., (3 G, 1 A, 63 GB, 203-328 FO); M Kelly McKenna, So., (3 G, 2 A, 27 GB); M Davey Melera, Jr., (2 G, 3 A, 21 GB); M David Earl, Fr., (2 G, 3 A, 34 GB); M Patrick Maloney, Fr., (1 G, 1 A, 3 GB); **D** Mike Creighton, So., (2 G, 2 A, 26 GB); **D** Sam Barnes, So., (0 G, 0 A, 18 GB)

#### 2009 - Won 15, Lost 1

Captains: Peter Christman, Regis McDermott, Davey Melera, Scott Rodgers

NCA	A TOUTHAINEIN FIIST NOUNG
GW	LL Regular-Season Champion
GW	LL Tournament Champions

Duncan Swezev (Sr. 6-1 200)

/1		Duncan Sweecy (Si., O 1, 200)	
Α	_	Neal Hicks (Jr., 5-11, 180)	25 G, 18 A, 40 GB
Α	_	Ryan Hoff (Sr., 5-11, 200)	32 G, 3 A, 27 GB
М	_	Grant Krebs (Jr., 5-8, 180)	29 G, 9 A, 34 GB
М	_	Zach Brenneman (So., 6-3, 215)	17 G, 7 A, 25 GB
М	_	Peter Christman (Sr., 5-11, 175)	15 G, 18 A, 26 GB
D	_	Regis McDermott (Sr., 6-0, 210)	0 G, O A, 53 GB
		Sam Barnes (Jr., 6-2, 205)	
D	_	Kevin Ridgway (So., 6-6, 215)	0 G, O A, 24 GB
		Scott Rodgers (Sr., 6-4, 254)1	
Ton	Suhs	A Matt Ciambella Ir (4 G 2 A 7 GR): A Nicholas Re	attie Fr (6 G 3 A 4 GR) M Dan

Gibson, Sr., (2 G, 3 A, 5 GB); M Kelly McKenna, Jr., (3 G, 4 A, 11 GB); M David Earl, So., (12 G, 3 A, 44 GB); M-FO Jake Marmul, So., (2 G, 1 A, 33 GB); M-FO Trever Sipperly, Jr., (0 G, 1 A, 27 GB); DM Adam Felicetti, Jr., (1 G, 2 A, 5 GB); DM Davey Melera, Sr., (1 G, 0 A, 13 GB); LSM Andrew Irving, So., (1 G,

#### 2010 - Won 10, Lost 7

Cap	otains	: Mike Creighton, Neal Hicks, Kelly McKenna, Scott Rodg	ers
NC	ΑΑ Τοι	ırnament Finalist	
A	_	Neal Hicks (Sr., 5-11, 180)	23 G, 14 A, 20 GB
A	_	Sean Rogers (So., 6-0, 190)	14 G, 5 Å, 8 GB
Α	_	Nicholas Beattie (So., 5-9, 175)	11 G, 8 A, 11 GB
М	_	Grant Krebs (Sr., 5-8, 180)	24 G, 4 A, 26 GB
М	_	Zach Brenneman (Sr., 6-3, 215)	29 G, 13 A, 12 GB
М	_	Max Pfeifer (So., 6-0, 185)	10 G, 8 Å, 7 GB
		Mike Creighton (Sr., 6-0, 180)	
		Kevin Ridgway (Jr., 6-6, 215)	
		Kevin Randall (So., 6-2, 205)	
		Scott Rodgers (Sr., 6-4, 254)16	
-		16 1 1 6 (76 61 060) 116 11 1 5 (	

Top Subs: A Colin Igoe, Sr. (7 G, 6 A, 8 GB); M Steve Murphy, Fr. (9 G, 1 A, 7 GB); M Eric Keppeler, So. (0 G, 1 A, 8 GB); M David Earl, Jr. (22 G, 6 A, 49 GB); DM Adam Felicetti, Sr. (1 G, 0 A, 6 GB); DM Kelly McKenna, Sr. (O G, O A, 6 GB); DM Quinn Cully, Fr. (O G, O A, 12 GB); LSM Andrew Irving, Jr. (3 G, 2 A, 76 GB); **FO** Trever Sipperly, Sr. (0 G, 0 A, 67 GB, .557 FO%)

#### 2011 - Won 11, Lost 3

#### Captains: Zach Brenneman, David Earl, Andrew Irving, Kevin Ridgway NCAA Tournament Quarterfinalist

Α	_	Nicholas Beattie (Jr., 5-9, 175)	8 G, 1 A, 6 GB
Α	_	Ryan Foley (So., 5-10, 175)	8 G, 4 A, 11 GB
Α	_	Sean Rogers (Jr., 6-0, 190)	18 G, 7 A, 14 GB
M	_	Zach Brenneman (Sr., 6-3, 215)	16 G, 6 A, 11 GB
M	_	David Earl (Sr., 6-1, 180)	15 G, 10 A, 30 GB
M	_	Max Pfeifer (Jr., 6-0, 185)	9 G, 8 A, 10 GB
D	_	Sam Barnes (Sr., 6-2, 205)	0 G, O A, 14 GB
D	_	Kevin Ridgway (Sr., 6-6, 215)	0 G, O A, 13 GB
		Kevin Randall (Jr., 6-2, 205)	
G	_	John Kemp (So., 5-9, 170)	139 saves, 6.60 GAA, .602, 27 GB

Top Subs: A Colin Igoe, Sr. (16 G, 4 A, 10 GB); A Westy Hopkins, Fr. (18 G, 0 A, 11 GB); A Edison Parzanese, Sr. (4 G, 2 A, 4 GB); M Pat Cotter, So. (5 G, 3 A, 5 GB); M Steve Murphy, So. (6 G, 4 A, 6 GB); M Eric Keppeler, Jr. (5 G, 5 A, 16 GB); D Jake Brems, Jr. (0 G, 0 A, 18 GB); DM Quinn Cully, So. (0 G, 1 A, 6 GB); DM Devon Dobson, Jr. (0 G, 1 A, 22 GB); LSM Andrew Irving, Sr. (3 G, 3 A, 20 GB); LSM Bobby Smith, Jr. (0 G, 3 A, 18 GB); FO Jake Marmul, Sr. (0 G, 2 A, 31 GB, .557 FO%); FO Liam O'Connor, Fr. (0 G, 0 A, 41 GB, .553 FO%)

#### 2012 - Won 13, Lost 3

#### Captains: Nicholas Beattie, Max Pfeifer, Kevin Randall

NC	AA IOL	Irnament Semifinalist	
Α	_	Westy Hopkins (So., 6-0, 180)	18 G, 7 A, 25 GB
Α	_	Sean Rogers (Sr., 6-0, 190)	22 G, 8 A, 24 GB
Α	_	Conor Doyle (Fr., 5-11, 161)	13 G, 7 A, 13 GB
M	_	Ryan Foley (Jr., 5-10, 175)	13 G, 8 A, 9 GB
M	_	Jim Marlatt (So., 6-1, 180)	19 G, 12 A, 11 GB
M	_	Max Pfeifer (Sr., 6-0, 185)	11 G, 9 A, 16 GB
D	_	Stephen O'Hara (So., 6-1, 195)	0 G, 0 A, 39 GB
D	_	Matt Miller (Jr., 6-1, 195)	0 G, 1 A, 30 GB
D	_	Kevin Randall (Sr., 6-2, 205)	0 G, 0 A, 20 GB
G	_	John Kemp (Jr., 5-9, 170)	177 saves, 6.27 GAA, .637, 38 GB
-			

Top Subs: A Nicholas Beattie, Sr. (3 G, 0 A, 4 GB); A Ryan Mix, So. (3 G, 0 A, 1 GB); M Steve Murphy Jr. (5 G, 7 A, 5 GB); M Tyler Kimball, Jr. (2 G, 2 A, 1 GB); M Eric Keppeler, Sr. (7 G, 1 A, 19 GB); M Pat Cotter, Jr. (6 G, 2 A, 2 GB); M Tyler Brenneman, So. (1 G, 2 A, 0 GB); M Will Corrigan, Fr. (5 G, 1 A, 4 GB); DM Devon Dobson, Sr. (O G, O A, 32 GB); DM Quinn Cully, Jr. (1 G, O A, 8 GB); DM Jack Near, Fr. (1 G, 0 A, 18 GB); LSM Bobby Smith, Sr. (2 G, 0 A, 36 GB); LSM Tyler Andersen, Jr. (1 G, 0 A, 20 GB); FO Liam O'Connor, So. (3 G, 1 A, 43 GB, .497 FO%); FO Nick Ossello, Fr. (0 G, 0 A, 26 GB, .520 FO%)

# All-Time Roster

No.	Name	Years	Gms	G	A	P	GB	Pos.	Hometown	High School
11/30	Mike Adams****	1998-01	50	3	1	4	118	DEF	Wilton, CT	Wilton
27	Billy Ahmuty****	1991-94	55	28	17	45	280	MID	Glen Head, NY	Chaminade
37/20	Ryan Alexander	2009-10	3	0	0	0	0	ATT	Hempstead, NY	Hotchkiss
27	Tyler Andersen**	2010-12	24	1	0	1	27	DEF/LSM	Wayne, PA	Radnor
29/44	Ben Ashenburg*	2009-12	5	0	0	0	0	MID	Fayetteville, NY	Christian Brothers Academy
2/45	Owen Asplundh** Rick Aznar-Beane	1999-02 1998	29 1	11 0	0	11 0	12 0	ATT Def	Bryn Athyn, PA	Acad. of New Church
28 37	Dave Barnard****	1988-91	55	2	1	3	122	DEF	Carthage, NY New Canaan, CT	Carthage Cent Fairfield Prep
32/40	Sam Barnes***	2007-11	52	0	i	1	60	DEF	Branford, CT	Branford
9/39	Jamie Bauersmith	1995-98	8	Ö	ò	Ö	2	MID	King of Prussia, PA	Germantown Academy
38/3	Nicholas Beattie***	2009-12	41	28	12	40	25	ATT	Columbus, OH	Worthington Kilbourne
4	Tim Bemer*	2008-11	13	0	0	0	1	DEF	Strafford, PA	Malvern Prep
4/28	Dan Berger***	2001-04	45	74	9	83	76	ATT	Phoenix, MD	Boys' Latin
18	Greg Bellon	1982-84	-	0	1	1	0	DEF/ATT	Port Washington, NY	Paul Schreiber
31	Maurice Beshlian*	1981	-	0	0	0	0	DEF	Massapequa, NY	Massaoequa
1	Joe Bialous*	1996-97	13	4	2	6	22	MID	Mendham, NJ	West Morris
28	Todd Bialous****	1992-96	40 40	3	2	5 0	150 43	DEF Def	Mendham, NJ	West Morris Gilman
37 27/34	David Biddison*** Craig Bishko***	1996-99 2002-05	53	0	1	1	45 53	MID	Baltimore, MD West Islip, NY	West Islip
17	Steve Bishko****	1998-01	56	52	22	74	180	MID	West Islip, NY	West Islip
40	Mickey Blum***	2001-04	51	1	0	1	75	DEF	Garden City, NY	Garden City
35	Bill Bonde**	1981-82	-	54	22	76	0	MID	Barrington, RI	Barrington
36	David Bone	2000	2	0	0	0	0	ATT	Upper Nyack, NY	Nyack
16	Jim Boylan	1987	3	3	0	3	0	ATT	N. Laudérdale, FL	Pinecrest
28	Brian Boyle*	2004	12	2	4	6	4	ATT	Derry, NH	Pinkerton Academy
25/6	Art Brady***	1985-88	37	16	3	19	126	MID	Loudonville, NY	Shaker
16	Mark Brady*	1988	13	1	0	1	10	MID	West Chester, PA	Malvern Prep
30	Jake Brems**	2009-12	28	0	0	0	26	DEF	Kensington, MD	Georgetown Prep
38	Mike Brennan*	1987	10 <b>20</b>	0 <b>1</b>	1	1 <b>3</b>	12 <b>0</b>	DEF <b>MID</b>	Easton, MD	Mt. St. Joseph
	Tyler Brenneman**  Zach Brenneman***	<b>2011-12</b> 2008-11	62	72	<b>2</b>	100	51	MID	East Hampton, NY East Hampton, NY	East Hampton East Hampton
20	Scott Brenton	1984-85	-	0	0	0	0	MID	Fairfield, CT	Roger Ludlowe
25	Brian Buglione	2011-12	2	ŏ	ŏ	ŏ	Ŏ	DEF	Vestal, NY	Vestal
25	Dan Burns*	1982-85	-	1	1	2	Ö	MID	Buffalo, NY	Park School
15	Doug Burns	1994-96	7	1	Ó	1	5	ATT	Fayetteville, NY	Fayette-Manlius
17/27	John Burtis***	1985-88	43	10	4	14	49	MID	Binghamton, NY	Vestal
13	Chris Bury***	1992-95	44	0	2	2	82	DEF	Bernardsville, NJ	Delbarton
10	Dan Butler**	1995-98	29	11	3	14	17	MID	Babylon, NY	Babylon
8	Brendan Cahill****	1986-89	49	1	0	1	44	DEF	Birmgham, MI	Brother Rice
11	Chuck Calderaro	1982						DEF	Kings Park, NY	Kings Park
23 38	James Calcagini Tom Calcagnini	1984 1984	_	0	1	1	0	MID MID	North Haven, CT	Hopkins Grammer Hopkins Grammer
20	Sean Callinan	2007-08	7	0	0	0	1	DEF	North Haven, CT Madison, CT	Deerfield Academy
10	Kevin Campion*	1981	-	6	2	8	Ö	MID	Huntington, NY	Huntington
32	John Capano****	1988-91	56	31	15	46	252	MID	Westfield, NJ	Westfield
47/12	Dave Caperna*	2005-08	15	0	0	0	4	DEF	Fallston, MD	Gilman School
12/41	Paul Cappelli*	2001-04	9	0	0	0	0	ATT	Garden City, NY	Garden City
45	Dave Carey*	1987-90	41	29	20	49	72	ATT/MID	Sudbury, MA	Lincoln-Sudbury
10	Bob Carillo**	1983-85	-	8	2	10	0	MID	Huntington, NY	Huntington
32	Mark Carolin	1992	22			12	20	MD	Birmingham, MI	Brother Rice
17/27	Tom Carroll**	1990-93	33	7	6	13	30	MID Def	Washington, DC	Gonzaga College
31 6	Dave Cashen**** Mike Catenacci*	1994-97 1994-95	51 6	0	0	0	86 4	MID	Chester, NJ Westfield, NJ	Delbarton Westfield
30	Dan Charhut*	1981	-	5	4	9	0	MID	Northfield, IL	New Trier West
12	Paul Chen	1996-97	8	1	0	1	5	ATT	Amherst, NH	Souhegan
	Jon Chiarieri	1994	2	0	0	0	1	MID	New Rochelle, NY	Iona Prep
44	Peter Christman****	2006-09	63	40	45	85	68	MID/ATT	Simsbury, CT	Westminster School
17/26/15	Matt Ciambella**	2007-10	39	11	2	13	11	ATT	Orchard Park, NY	Orchard Park
10/36	Steve Clagett****	2001-04	54	21	4	25	116	MID	Chesapeake Beach, MD	DeMatha Catholic
36/22/23	Taylor Clagett****	2005-08	54	5	3	8	239	MID	Chesapeake Beach, MD	DeMatha Catholic
18	Chad Clay	1992	-	0	0	0	0	DEF	Annapolis, MD	Annapolis
36	Steve Cloud**	1982-85	- 13	0	1	1	0	DEF	Collinsville, CT	Avon Old Farms
4 33	Glenn Cocoman* Andrew Coleman	1989-90	12	2	1 0	3 0	12 0	MID MID	Levittown, NY	Division Ave. James Madison
7/16	Randy Colley****	2001-02 1991-95	6 55	0 173	100	u 273	u 171	ATT	Vienna, VA Wilton, CT	James Madison Wilton
42	Matthew Collins	2011-12	1	0	0	0	0	MID	Bethesda, MD	Georgetown Prep
21	Logan Connolly	2011-12	i	Ö	0	Ö	0	ATT	Davidsonville, MD	St. Mary's
8	Tom Connor*	2008-11	6	1	0	1	4	ATT/MID	Greenwich, CT	Brunswick School
2	Tim Corrigan***	1984-86	-	24	9	33	0	MID	Granger, IN	Albemarie
17	Will Corrigan*	2012	16	5	1	6	4	MID	South Bend, IN	St. Joseph's
26	Sean Corscadden***	1981-83	-	0	0	0	0	DEF	Springfield, VA	Lake Braddock
23/11	Pat Cotter**	2010-12	37	11	5	16	7	MID	Olney, MD	Georgetown Prep
21	Tracy Cotter***	1981-83	-	6	2	8	0	MID	Dearborn, MI	St. Alphosis
10	Bob Cozzie	1982						MID	Waterton, NY	Immaculate Heart



No	Nama	Voore	Cmc	c	٨	P	GB	Pos.	Uamataun	High Cohool
No. 7/29	Name Brennan Creaney***	Years 2001-04	<b>Gms</b> 30	<b>G</b> 0	<b>A</b> 0	0	62	DEF	Hometown Baltimore, MD	High School Loyola Blakefield
9	Mike Creighton****	2007-04	58	5	5	10	104	DEF	Malvern, PA	Malvern Prep
25	Ray Cross**	1996-99	29	0	0	0	21	DEF	College Station, TX	Wilton
18/39	Kevin Cullinan*	1985-87	27	3	1	4	31	ATT/MID	Wilson, CT	Wilton
15	Kevin Cullinane*	2006-09	19	1	2	3	8	MID	Southport, CT	Fairfield Prep
41	Quinn Cully***	2010-12	47	1	1	2	26	MID	Duxbury, MA	Duxbury
23	Ryan Cunn**	2004-07	37	6	6	12	37	MID	West Islip, NY	West Islip
3	John DaCosta	1990	3	0	0	0	4	ATT	Pittsburgh, PA	Mt. Lebanon
21	Chad DeBolt***	1999-02	51	4	0	4	168	MID	Waterloo, NY	Waterloo
3/8	Will DeRiso****	1994-97	37	35	37	72	42	ATT	Cold Spring Harbor, NY	Cold Spring Harbor
22	Devon Dobson**	2009-12	37	0	1	1	56	MID	New Milford, CT	New Milford
42	John Doughtery	1999	1	0	0	0	0	MID	Gladwynne, PA	Episcopal Academy
10 <b>28</b>	Sean Dougherty**** Conor Dovle*	2005-08 <b>2012</b>	58 <b>16</b>	1 <b>13</b>	0 <b>7</b>	1 <b>20</b>	126 <b>13</b>	DEF <b>att</b>	Malvern, PA <b>Towson, MD</b>	Malvern Prep School <b>Gilman</b>
31/21	D.J. Driscoll****	2012	51	1	2	3	202	DEF	Downingtown, PA	Malvern Prep School
32	Justin Driscoll*	1983	-	21	6	27	0	MID	Huntington Station, NY	Holy Family
32/38	John Duffy*	2004-07	14	0	Õ	0	10	DEF	Columbus, OH	St. Charles Prep School
8	Justin DuFour	1993	4	1	Ō	1	1	MID	Rockville, MD	Georgetown Prep.
30	Kevin Dugan*	2000-01	12	2	0	2	4	MID	Avon-by-the-Sea, NJ	Christian Brothers
17	Bob Durgin*	1981	-	4	4	8	0	MID	Falls Church, VA	Copiague
2	Chris Dusseau****	1996-99	51	115	11	126	62	ATT	Columbus, OH	Upper Arlington
30/33	David Earl****	2008-11	62	51	22	73	157	MID	Simsbury, CT	Westminster School
7/8	Alex Eaton*	2011-12	11	2	1	3	1	ATT	Bridgewater, NJ	Bridgewater Raritan
30	Jamie Engels	1982	27	17	12	20	rr	MID	Ada, MI	Forest Hills
24 29	Brian Erickson**** Sean Erickson	1993-96 1997-99	37 2	17 0	12 0	29 0	55 0	MID MID	Wilton, CT Wilton, CT	Wilton Wilton
29	Chris Fallon**	1997-99	29	0	0	0	16	DEF	Swathmore, PA	Episocopal Academy
30/37	Jim Fallon****	1984-87	37	0	3	3	55	DEF	New City, NY	Clarksworth North
8	Mark Farino**	1981-82	-	5	6	11	0	MID	Norfolk, VA	Princess Anne
3/43	Colin Fatti**	2002-05	27	10	2	12	11	MID	Skaneateles, NY	Skaneateles
5/1/3	Adam Felicetti***	2007-10	52	4	2	6	23	MID	Doylestown, PA	Central Bucks East
18	Steve Fiamingo**	1997-00	34	2	0	2	42	DEF	Cincinnati, OH	Moeller
5	John Flandina****	1999-02	57	44	32	76	62	ATT/MID	West Islip, NY	West Islip
16/23/41	Brian Flatley	1998-00, 2002	10	0	0	0	3	MID	Port Jefferson, NY	Comsewogue
3/19	John Flickinger	1986-87	15	0	2	2	12	ATT	West Hartford, CT	Loomis Chaffee Prep
26/15 11	Ryan Foley*** Joe Franklin****	2010-12 1002-04	41	22 110	12	34 161	<b>22</b> 0	ATT/MID Att	Glen Ridge, NJ	<b>Delbarton</b>
11 14	Anson Fraser*	1983-86 2005-08	22	119 0	42 0	161 0	9	MID	Lindenhurst, NY Summit, NJ	Lindenhurst Summit
1/38	Tom Fredericks	1985-86	-	0	0	0	Ó	DEF	Waltham, MA	Waltham
15/45	Mike Fries*	2000-03	8	0	0	0	1	DEF	Oakton, VA	Oakton
25	Kyle Frigon***	2001-03	37	17	7	20	34	MID	Salem, MA	Loomis Chaffee Prep
13	Laurence Galli****	1996-99	49	1	0	1	44	DEF	Garden City, NY	Garden Çity
19/22/9	Billy Gallagher***	1992-95	47	0	6	6	161	DEF	Philadelphia, PA	Penn Center
24	Don Gayhardt*	1984	-	6	6	12	0	ATT	Annapolis, MD	
17/31										St. Mary's
	Brian Gilfillan***	1993-96	42	38	30	68	96	ATT	Huntington Station, NY	Walt Whitman
19	Pete Gillin***	1993-96 1988,90-91	44	38	30	68	174	MID	Huntington Station, NY Avon, CT	Walt Whitman Kingswood-Oxford
35	Pete Gillin*** Will Gilmartin	1993-96 1988,90-91 <b>2012</b>	44 <b>1</b>	38 3 <b>0</b>	30 3 <b>0</b>	68 6 <b>0</b>	174 <b>0</b>	MID <b>MID</b>	Huntington Station, NY Avon, CT <b>Nesconset, NY</b>	Walt Whitman Kingswood-Oxford St. Anthony's/Lawrenceville
<b>35</b> 5	Pete Gillin*** <b>Will Gilmartin</b> Joe Gladue*	1993-96 1988,90-91 <b>2012</b> 1981	44 <b>1</b> -	38 3 <b>0</b> 0	30 3 0 1	68 6 <b>0</b> 1	174 <b>0</b> 0	MID <b>MID</b> Att	Huntington Station, NY Avon, CT Nesconset, NY Baltimore, MD	Walt Whitman Kingswood-Oxford St. Anthony's/Lawrenceville Mt. St. Joseph
<b>35</b> 5 14/42	Pete Gillin***  Will Gilmartin Joe Gladue* Tom Glatzel****	1993-96 1988,90-91 <b>2012</b> 1981 1998-2001	44 <b>1</b> - 51	38 3 0 0 106	30 3 0 1 61	68 6 0 1 167	174 <b>0</b> 0 143	MID <b>MID</b> ATT ATT	Huntington Station, NY Avon, CT Nesconset, NY Baltimore, MD Ellicott City, MD	Walt Whitman Kingswood-Oxford <b>St. Anthony's/Lawrenceville</b> Mt. St. Joseph Boys Latin
35 5 14/42 43/40	Pete Gillin***  Will Gilmartin Joe Gladue* Tom Glatzel**** Andrew Gleason*	1993-96 1988,90-91 <b>2012</b> 1981 1998-2001 2009-12	44 <b>1</b> - 51 11	38 0 0 106 0	30 3 0 1 61 0	68 6 0 1 167 0	174 <b>0</b> 0 143 1	MID <b>MID</b> Att Att MID	Huntington Station, NY Avon, CT Nesconset, NY Baltimore, MD Ellicott City, MD Roswell, GA	Walt Whitman Kingswood-Oxford <b>St. Anthony's/Lawrenceville</b> Mt. St. Joseph Boys Latin Roswell
35 5 14/42 43/40 4/37	Pete Gillin*** Will Gilmartin Joe Gladue* Tom Glatzel**** Andrew Gleason* Greg Glenday***	1993-96 1988,90-91 <b>2012</b> 1981 1998-2001	44 <b>1</b> - 51	38 3 0 0 106	30 3 0 1 61	68 6 0 1 167	174 <b>0</b> 0 143	MID <b>MID</b> ATT ATT	Huntington Station, NY Avon, CT Nesconset, NY Baltimore, MD Ellicott City, MD	Walt Whitman Kingswood-Oxford St. Anthony's/Lawrenceville Mt. St. Joseph Boys Latin Roswell Long Beach
35 5 14/42 43/40	Pete Gillin***  Will Gilmartin Joe Gladue* Tom Glatzel**** Andrew Gleason*	1993-96 1988,90-91 <b>2012</b> 1981 1998-2001 2009-12 1993-96	44 <b>1</b> - 51 11	38 3 0 0 106 0	30 3 0 1 61 0 4	68 6 0 1 167 0 6	174 0 0 143 1 130	MID MID ATT ATT MID MID	Huntington Station, NY Avon, CT Nesconset, NY Baltimore, MD Ellicott City, MD Roswell, GA Lido Beach, NY	Walt Whitman Kingswood-Oxford <b>St. Anthony's/Lawrenceville</b> Mt. St. Joseph Boys Latin Roswell
35 5 14/42 43/40 4/37 3 36 35/25	Pete Gillin*** Will Gilmartin Joe Gladue* Tom Glatzel**** Andrew Gleason* Greg Glenday*** Dan Gibson**** Brian Giordano**** John Greaney**	1993-96 1988,90-91 <b>2012</b> 1981 1998-2001 2009-12 1993-96 2006-09 2002-05 2004-07	44 1 51 11 51 46 48 33	38 3 0 0 106 0 2 9 55 7	30 3 0 1 61 0 4 9 25 5	68 6 0 1 167 0 6 18 80 12	174 0 0 143 1 130 16 61 11	MID ATT ATT MID	Huntington Station, NY Avon, CT Nesconset, NY Baltimore, MD Ellicott City, MD Roswell, GA Lido Beach, NY Germantown, TN Princeton, NJ Babylon, NY	Walt Whitman Kingswood-Oxford St. Anthony's/Lawrenceville Mt. St. Joseph Boys Latin Roswell Long Beach Memphis Univ. School Hun School Babylon
35 5 14/42 43/40 4/37 3 36 35/25 47	Pete Gillin*** Will Gilmartin Joe Gladue* Tom Glatzel**** Andrew Gleason* Greg Glenday*** Dan Gibson*** Brian Giordano*** John Greaney** Connor Greissing	1993-96 1988,90-91 <b>2012</b> 1981 1998-2001 2009-12 1993-96 2006-09 2002-05 2004-07 2009	44 1 51 11 51 46 48 33 0	38 3 0 0 106 0 2 9 55 7 0	30 3 0 1 61 0 4 9 25 5	68 6 0 1 167 0 6 18 80 12 0	174 0 0 143 1 130 16 61 11 0	MID MID ATT ATT MID MID MID MID MID MID MID MID MID DEF	Huntington Station, NY Avon, CT Nesconset, NY Baltimore, MD Ellicott City, MD Roswell, GA Lido Beach, NY Germantown, TN Princeton, NJ Babylon, NY Hudson, OH	Walt Whitman Kingswood-Oxford St. Anthony's/Lawrenceville Mt. St. Joseph Boys Latin Roswell Long Beach Memphis Univ. School Hun School Babylon Western Reserve
35 5 14/42 43/40 4/37 3 36 35/25 47 3	Pete Gillin*** Will Gilmartin Joe Gladue* Tom Glatzel**** Andrew Gleason* Greg Glenday*** Dan Gilson*** Brian Giordano**** John Greaney** Connor Greissing Tom Grote****	1993-96 1988,90-91 <b>2012</b> 1981 1998-2001 2009-12 1993-96 2006-09 2002-05 2004-07 2009	44 1 51 11 51 46 48 33 0	38 3 0 106 0 2 9 55 7 0 60	30 3 0 1 61 0 4 9 25 5 0	68 6 0 1 167 0 6 18 80 12 0	174 0 0 143 1 130 16 61 11 0	MID MID ATT ATT MID	Huntington Station, NY Avon, CT Nesconset, NY Baltimore, MD Ellicott City, MD Roswell, GA Lido Beach, NY Germantown, TN Princeton, NJ Babylon, NY Hudson, OH Simsbury, CT	Walt Whitman Kingswood-Oxford St. Anthony's/Lawrenceville Mt. St. Joseph Boys Latin Roswell Long Beach Memphis Univ. School Hun School Babylon Western Reserve Simsbury
35 5 14/42 43/40 4/37 3 36 35/25 47 3 20	Pete Gillin*** Will Gilmartin Gilmar	1993-96 1988,90-91 <b>2012</b> 1981 1998-2001 2009-12 1993-96 2006-09 2002-05 2004-07 2009 1983-86 1992	44 1 51 11 51 46 48 33 0	38 3 0 106 0 2 9 55 7 0 60 1	30 3 0 1 61 0 4 9 25 5 0 62 0	68 6 0 1 167 0 6 18 80 12 0 122 1	174 0 0 143 1 130 16 61 11 0 90 2	MID MID ATT ATT MID	Huntington Station, NY Avon, CT Nesconset, NY Baltimore, MD Ellicott City, MD Roswell, GA Lido Beach, NY Germantown, TN Princeton, NJ Babylon, NY Hudson, OH Simsbury, CT Englewood, CO	Walt Whitman Kingswood-Oxford St. Anthony's/Lawrenceville Mt. St. Joseph Boys Latin Roswell Long Beach Memphis Univ. School Hun School Babylon Western Resever Simsbury Kent
35 5 14/42 43/40 4/37 3 36 35/25 47 3 20 35	Pete Gillin*** Will Gilaue* Tom Glatzel*** Andrew Gleason* Greg Glenday*** Dan Gilsson*** Brian Giordano**** John Greaney** Connor Greissing Tom Gret*** Mike Hagerty*	1993-96 1988,90-91 2012 1981 1998-2001 2009-12 1993-96 2006-09 2002-05 2004-07 2009 1983-86 1992 2002-05	44 1 - 51 11 51 46 48 33 0 - 3 2	38 0 0 106 0 2 9 55 7 0 60 1	30 3 0 1 61 0 4 9 25 5 0 62 0	68 6 0 1 167 0 6 18 80 12 0 122 1 0	174 0 0 143 1 130 16 61 11 0 90 2 0	MID MID ATT ATT MID	Huntington Station, NY Avon, CT Nesconset, NY Baltimore, MD Ellicott City, MD Roswell, GA Lido Beach, NY Germantown, TN Princeton, NJ Babylon, NY Hudson, OH Simsbury, CT Englewood, CO Niskayuna, NY	Walt Whitman Kingswood-Oxford St. Anthony's/Lawrenceville Mt. St. Joseph Boys Latin Roswell Long Beach Memphis Univ. School Hun School Babylon Western Reserve Simsbury Kent Niskayuna
35 5 14/42 43/40 4/37 3 36 35/25 47 3 20 35 11/43	Pete Gillin*** Will Gilmartin Joe Gladue* Tom Glatze!*** Andrew Gleason* Greg Glenday*** Dan Gibson*** Brian Giordano**** John Greaney** Connor Greissing Tom Grote*** Dan Gutrich Mike Hagerty* Brannon Halvorsen**	1993-96 1988,90-91 2012 1981 1998-2001 2009-12 1993-96 2006-09 2002-05 2004-07 2009 1983-86 1992 2002-05 2004-07	44 1 - 51 11 51 46 48 33 0 - 3 2 28	38 0 0 106 0 2 9 55 7 0 60 1 0	30 3 0 1 61 0 4 9 25 5 0 62 0 0	68 6 0 1 167 0 6 18 80 12 0 122 1 0 1	174 0 0 143 1 130 16 61 11 0 90 2 0 30	MID MID ATT ATT MID MID MID MID MID MID MID MID DEF ATT/MID MID DEF DEF	Huntington Station, NY Avon, CT Nesconset, NY Baltimore, MD Ellicott City, MD Roswell, GA Lido Beach, NY Germantown, TN Princeton, NJ Babylon, NY Hudson, OH Simsbury, CT Englewood, CO Niskayuna, NY Lake Oswego, OR	Walt Whitman Kingswood-Oxford St. Anthony's/Lawrenceville Mt. St. Joseph Boys Latin Roswell Long Beach Memphis Univ. School Hun School Babylon Western Reserve Simsbury Kent Niskayuna Lakeridge
35 5 14/42 43/40 4/37 3 36 35/25 47 3 20 35 11/43 17	Pete Gillin*** Will Gilmartin Joadue* Tom Glatzel*** Andrew Gleason* Greg Glenday*** Brian Giordano*** John Greaney** Connor Gressing Tom Grotz*** Dan Gutrich Mike Hagerty* Brannon Halvorsen** Joe Hart****	1993-96 1988,90-91 2012 1981 1998-2001 2009-12 1993-96 2006-09 2002-05 2004-07 2009 1983-86 1992 2002-05 2004-07 1982-85	44 1 - 51 11 51 46 48 33 0 - 3 2 28	38 3 0 106 0 2 9 55 7 0 60 1 0 0 32	30 3 0 1 61 0 4 9 25 5 0 62 0 0 1 13	68 6 0 1 167 0 6 18 80 12 0 122 1 0 1 45	174 0 0 143 1 130 16 61 11 0 90 2 0 30 0	MID MID ATT ATT MID MID MID MID MID MID MID MID MID DEF ATT/MID MID DEF DEF MID MID	Huntington Station, NY Avon, CT Nesconset, NY Baltimore, MD Ellicott City, MD Roswell, GA Lido Beach, NY Germantown, TN Princeton, NJ Babylon, NY Hudson, OH Simsbury, CT Englewood, CO Niskayuna, NY Lake Oswego, OR Cold Spring Harbor, NY	Walt Whitman Kingswood-Oxford St. Anthony's/Lawrenceville Mt. St. Joseph Boys Latin Roswell Long Beach Memphis Univ. School Hun School Babylon Western Reserve Simsbury Kent Niskayuna Lakeridge Huntington
35 5 14/42 43/40 4/37 3 36 35/25 47 3 20 35 11/43 17 26/37	Pete Gillin*** Will Gilmartin Jill Gilmartin G	1993-96 1988,90-91 2012 1981 1998-2001 2009-12 1993-96 2006-09 2002-05 2004-07 2009 1983-86 1992 2002-05 2004-07 1982-85 2000-02	44 1 - 51 11 51 46 48 33 0 - 3 2 28 - 5	38 3 0 106 0 2 9 55 7 0 60 1 0 32 0	30 3 0 1 61 0 4 9 25 5 0 62 0 0 1 13	68 6 0 1 167 0 6 18 80 12 0 122 1 0 1 45	174 0 0 143 1 130 16 61 11 0 90 2 0 30 0	MID MID ATT ATT MID MID MID MID DEF ATT/MID MID DEF DEF MID DEF	Huntington Station, NY Avon, CT Nesconset, NY Baltimore, MD Ellicott City, MD Roswell, GA Lido Beach, NY Germantown, TN Princeton, NJ Babylon, NY Hudson, OH Simsbury, CT Englewood, CO Niskayuna, NY Lake Oswego, OR Cold Spring Harbor, NY Rochester Hills, MI	Walt Whitman Kingswood-Oxford St. Anthony's/Lawrenceville Mt. St. Joseph Boys Latin Roswell Long Beach Memphis Univ. School Hun School Babylon Western Reserve Simsbury Kent Niskayuna Lakeridge Huntington Brother Rice
35 5 14/42 43/40 4/37 3 36 35/25 47 3 20 35 511/43 17 26/37 6/19/36	Pete Gillin*** Will Gilmartin Jio Gilmartin Jio Gilmartin Tom Glatzel*** Andrew Gleason* Greg Glenday*** Dan Gilson*** John Greaney** Connor Greissing Tom Grote*** Dan Gutrich Mike Hagerty* Brannon Halvorsen** Joe Hart**** Timothy Brooks Hartnett Jon Harvey***	1993-96 1988,90-91 2012 1981 1998-2001 2009-12 1993-96 2006-09 2002-05 2004-07 2009 1983-86 1992 2002-05 2004-07 1982-85 2000-02 1998-2001	44 1 - 51 11 51 46 48 33 0 - 3 2 28 - 5 46	38 3 0 0 106 0 2 9 55 7 0 60 1 0 32 0 59	30 3 0 1 61 0 4 9 25 5 0 62 0 0 1 13 0 6	68 6 0 1 167 0 6 18 80 12 0 122 1 0 1 45 0 65	174 0 0 143 1 130 16 61 11 0 90 2 0 30 0 1 58	MID MID ATT ATT MID MID MID MID MID MID MID DEF ATT/MID DEF DEF MID DEF ATT ATT MID DEF DEF MID DEF MID DEF	Huntington Station, NY Avon, CT Nesconset, NY Baltimore, MD Ellicott City, MD Roswell, GA Lido Beach, NY Germantown, TN Princeton, NJ Babylon, NY Hudson, OH Simsbury, CT Englewood, CO Niskayuna, NY Lake Oswego, OR Cold Spring Harbor, NY Rochester Hills, MI Winchester, MA	Walt Whitman Kingswood-Oxford St. Anthony's/Lawrenceville Mt. St. Joseph Boys Latin Roswell Long Beach Memphis Univ. School Hun School Babylon Western Reserve Simsbury Kent Niskayuna Lakeridge Huntington Brother Rice Phillips Exeter Academy
35 5 14/42 43/40 4/37 3 36 35/25 47 3 20 35 11/43 17 26/37 6/19/36	Pete Gillin*** Will Gilmartin Joacus Gladue* Tom Glatzel**** Andrew Gleason* Greg Glenday*** Brian Giordano**** John Greaney** Connor Greissing Tom Grote*** Dan Gutrich Mike Hagerty* Brannon Halvorsen** Joe Hart**** Joe Harte*** Brimothy Brooks Hartnett Jon Harvey*** Burke Hayes****	1993-96 1988,90-91 2012 1981 1998-2001 2009-12 1993-96 2006-09 2002-05 2004-07 2009 1983-86 1992 2002-05 2004-07 1982-85 2000-02 1998-2001 1995-98	44 1 - 51 11 51 46 48 33 0 - 3 2 28 - 5	38 3 0 0 106 0 2 9 55 7 0 60 1 0 32 0 59 46	30 3 0 1 61 0 4 9 25 5 0 62 0 0 1 13	68 6 0 1 167 0 6 18 80 12 0 122 1 0 1 45	174 0 0 143 1 130 16 61 11 0 90 2 0 30 0	MID MID ATT ATT MID MID MID MID DEF ATT/MID MID DEF DEF MID DEF	Huntington Station, NY Avon, CT Nesconset, NY Baltimore, MD Ellicott City, MD Roswell, GA Lido Beach, NY Germantown, TN Princeton, NJ Babylon, NY Hudson, OH Simsbury, CT Englewood, CO Niskayuna, NY Lake Oswego, OR Cold Spring Harbor, NY Rochester Hills, MI Winchester, MA Chevy Chase, MD	Walt Whitman Kingswood-Oxford St. Anthony's/Lawrenceville Mt. St. Joseph Boys Latin Rosvell Long Beach Memphis Univ. School Hun School Babylon Western Reserve Simsbury Kent Niskayuna Lakeridge Huntington Brother Rice Phillips Exeter Academy Landon
35 5 14/42 43/40 4/37 3 36 35/25 47 3 20 35 511/43 17 26/37 6/19/36	Pete Gillin*** Will Gilmartin Jio Gilmartin Jio Gilmartin Tom Glatzel*** Andrew Gleason* Greg Glenday*** Dan Gilson*** John Greaney** Connor Greissing Tom Grote*** Dan Gutrich Mike Hagerty* Brannon Halvorsen** Joe Hart**** Timothy Brooks Hartnett Jon Harvey***	1993-96 1988,90-91 2012 1981 1998-2001 2009-12 1993-96 2006-09 2002-05 2004-07 2009 1983-86 1992 2002-05 2004-07 1982-85 2000-02 1998-2001	44 1 - 51 11 51 46 48 33 0 - 3 2 28 - 5 46 51	38 3 0 0 106 0 2 9 55 7 0 60 1 0 32 0 59	30 3 0 1 61 0 4 9 25 5 0 0 0 1 13 0 6 15	68 6 0 1 167 0 6 18 80 12 0 122 1 0 1 45 0 65 61	174 0 0 143 1 130 16 61 11 0 90 2 0 30 0 1 58 124	MID MID ATT ATT MID MID MID MID MID DEF ATT/MID DEF DEF MID DEF ATT MID	Huntington Station, NY Avon, CT Nesconset, NY Baltimore, MD Ellicott City, MD Roswell, GA Lido Beach, NY Germantown, TN Princeton, NJ Babylon, NY Hudson, OH Simsbury, CT Englewood, CO Niskayuna, NY Lake Oswego, OR Cold Spring Harbor, NY Rochester Hills, MI Winchester, MA	Walt Whitman Kingswood-Oxford St. Anthony's/Lawrenceville Mt. St. Joseph Boys Latin Roswell Long Beach Memphis Univ. School Hun School Babylon Western Reserve Simsbury Kent Niskayuna Lakeridge Huntington Brother Rice Phillips Exeter Academy
35 5 14/42 43/40 4/37 3 36 35/25 47 3 20 35 11/43 17 26/37 6/19/36 19/37 1/38 1/19/29	Pete Gillin*** Will Gilmartin Joe Gladue* Tom Glatzel**** Andrew Gleason* Greg Glenday*** Dan Gilsson*** Brian Giordano**** John Greaney** Connor Greissing Tom Gret*** Dan Gutrich Mike Hagerty* Brannon Halvorsen** Joe Hart*** Brimothy Brook Hartnett Jon Harvey*** Burke Hayes*** Mark Healy Mark Healy Mark Healy Dwayne Hicks***	1993-96 1988,90-91 2012 1981 1998-2001 2009-12 1993-96 2006-09 2002-05 2004-07 2009 1983-86 1992 2002-05 2004-07 1982-85 2000-02 1998-2001 1995-98 1986-88 1991-94	44 1 - 51 11 51 46 48 33 0 - 2 28 - 5 46 51 17 35	38 3 0 106 0 2 9 55 7 0 60 1 0 32 0 59 46 2 13 5	30 3 0 1 61 0 4 9 25 5 0 62 0 0 1 13 0 6 15 1 8 7	68 6 0 1 167 0 6 18 80 12 0 122 1 0 6 5 6 6 1 8 0 1 2 1 2 1 2 1 2 1 1 2 1 2 1 1 2 1 1 2 1 1 2 1 1 2 1	174 0 0 143 1 130 16 61 11 0 90 2 0 30 0 1 58 124 5 18	MID MID ATT MID MID MID MID MID MID MID MID DEF ATT/MID MID DEF ATT MID DEF ATT MID	Huntington Station, NY Avon, CT Nesconset, NY Baltimore, MD Ellicott City, MD Roswell, GA Lido Beach, NY Germantown, TN Princeton, NJ Babylon, NY Hudson, OH Simsbury, CT Englewood, CO Niskayuna, NY Lake Oswego, OR Cold Spring Harbor, NY Rochester Hills, MI Winchester, MA Chevy Chase, MD Syosset, NY New Canaan, CT Freeport, NY	Walt Whitman Kingswood-Oxford St. Anthony's/Lawrenceville Mt. St. Joseph Boys Latin Roswell Long Beach Memphis Univ. School Hun School Babylon Western Reserve Simsbury Kent Niskayuna Lakeridge Huntington Brother Rice Phillips Exeter Academy Landon Syosset New Canaan Freeport
35 5 14/42 43/40 4/37 3 3 6 35/25 47 3 20 35 11/43 17 26/37 6/19/36 19/37 1/38 1/19/29 30 11/28	Pete Gillin*** Will Gilmartin John Gladue* Tom Glatzel*** Andrew Gleason* Greg Glenday*** Brian Giordano**** John Greaney** Connor Gressing Tom Grote*** Dan Gutrich Mike Hagerty* Brannon Halvorsen** Joe Hart*** Timothy Brooks Hartnett John Harvey** Burke Hayes*** Mark Healy Mark Hexamer** Dwayne Hick*** Neal Hick****	1993-96 1988,90-91 2012 1981 1998-2001 2009-12 1993-96 2006-09 2002-05 2004-07 2009 1983-86 1992 2002-05 2004-07 1982-85 2000-02 1998-2001 1995-98 1986-88 1991-94 1983-85 2007-10	44 1 - 51 11 51 46 48 33 0 - 3 2 28 - 5 46 51 11 7 35 6 17 35 6	38 3 0 106 0 2 9 55 7 0 60 1 0 32 0 59 46 2 1 3 5 6 6 6 7 8 8 8 9 9 9 9 9 9 9 9 9 9 9 9 9	30 3 0 1 61 0 4 9 25 5 0 62 0 0 1 13 0 6 15 1 8 7 39	68 6 0 1 167 0 6 6 18 80 12 0 1222 1 0 65 661 3 21 12 100	174 0 0 143 1 130 16 61 11 0 90 2 0 30 0 1 58 124 5 18 0 72	MID MID ATT ATT MID MID MID MID MID MID DEF ATT/MID MID DEF ATT/MID MID DEF ATT MID	Huntington Station, NY Avon, CT Nesconset, NY Baltimore, MD Ellicott City, MD Roswell, GA Lido Beach, NY Germantown, TN Princeton, NJ Babylon, NY Hudson, OH Simsbury, CT Englewood, CO Niskayuna, NY Lake Oswego, OR Cold Spring Harbor, NY Rochester Hills, MI Winchester, MA Chevy Chase, MD Syosset, NY New Canaan, CT Freeport, NY Atlanta, GA	Walt Whitman Kingswood-Oxford St. Anthony's/Lawrenceville Mt. St. Joseph Boys Latin Roswell Long Beach Memphis Univ. School Hun School Babylon Western Reserve Simsbury Kent Niskayuna Lakeridge Huntington Brother Rice Phillips Exeter Academy Landon Syosset New Canaan Freeport Lovett School
35 5 14/42 43/40 4/37 3 36 35/25 47 3 20 35 11/42 26/37 6/19/36 19/37 1/38 1/19/29 30 11/28 44	Pete Gillin*** Will Gilmartin Joadue* Tom Glatzel*** Andrew Gleason* Greg Glenday*** Brian Giordano*** John Greaney** Connor Greissin Tom Grotz*** Dan Gutrich Mike Hagerty* Brannon Halvorsen** John Harvey*** Timothy Brooks Hartnett Jon Harvey*** Mark Healyes*** Mark Heayes*** Mark Heavener** Dwayne Hikds*** Kevin Higgins****	1993-96 1988,90-91 2012 1981 1998-2001 2009-12 1993-96 2006-09 2002-05 2004-07 1983-86 1992 2002-05 2004-07 1982-85 2000-02 1998-2001 1995-98 1991-94 1983-85 2007-10 1997-2000	44 1 - 51 11 51 46 48 33 0 - 3 2 28 - 5 46 51 117 35 - 61 42	38 3 0 0 106 0 2 9 55 7 0 60 1 0 0 32 0 32 0 46 2 13 55 55 7 0 60 10 10 10 10 10 10 10 10 10 1	30 3 0 1 61 0 0 4 9 25 5 0 0 0 1 13 0 6 15 1 8 7 39 7	68 6 0 1 167 0 6 18 80 12 0 122 1 0 6 6 13 2 1 1 1 1 1 1 1 1 1 1 1 1 1	174 0 0 143 1 130 16 61 11 0 90 2 0 30 0 1 58 124 5 18 0 72 250	MID MID ATT ATT MID MID MID MID MID DEF ATT/MID MID DEF ATT MID MID DEF ATT MID MID ATT MID	Huntington Station, NY Avon, CT Nesconset, NY Baltimore, MD Ellicott City, MD Roswell, GA Lido Beach, NY Germantown, TN Princeton, NJ Babylon, NY Hudson, OH Simsbury, CT Englewood, CO Niskayuna, NY Lake Oswego, OR Cold Spring Harbor, NY Rochester Hills, MI Winchester, MA Chevy Chase, MD Syosset, NY New Canaan, CT Freeport, NY Atlanta, GA Wilton, CT	Walt Whitman Kingswood-Oxford St. Anthony's/Lawrenceville Mt. St. Joseph Boys Latin Roswell Long Beach Memphis Univ. School Hun School Babylon Western Reserve Simsbury Kent Niskayuna Lakeridge Huntington Brother Rice Phillips Exeter Academy Landon Syosset New Canaan Freeport Lovett School Wilton
35 5 14/42 43/40 4/37 3 36 35/25 47 3 20 35 11/47 26/37 6/19/36 19/37 1/38 1/19/29 30 11/28 44 11	Pete Gillin*** Will Gilmartin Join Gladue* Tom Glatzel**** Andrew Gleason* Greg Glenday*** Dan Gilsson*** Birian Giordano**** John Greaney** Connor Greissing Tom Grote*** Dan Gutrich Mike Hagerty* Brannon Halvorsen** Joe Hart**** Burke Hayes*** Mark Healy Hick*** Neal Hick*** Neal Hick*** Neal Hicke*** Steve Hoev*	1993-96 1988,90-91 2012 1981 1998-2001 2009-12 1993-96 2006-09 2002-05 2004-07 2009 1983-86 1992 2002-05 2004-07 1982-85 2000-02 1998-2001 1995-98 1986-88 1991-94 1983-85 2007-10 1997-2000	44 1 - 51 11 51 46 48 33 0 - 3 2 28 - 5 46 51 17 35 6 6 6 6 6 6 6 6 7 8 7 8 8 8 8 8 8 8 8 8 8 8 8 8	38 3 0 0 106 0 2 9 55 7 0 60 1 0 0 32 0 55 7 0 60 1 1 1 1 1 1 1 1 1 1 1 1 1	30 3 0 1 61 0 0 4 9 25 5 0 0 62 0 0 1 13 0 6 15 1 8 7 7 0	68 6 0 1 167 0 6 18 80 12 0 1222 1 0 1 45 0 6 6 6 6 13 2 1 10 0 0 0 0 0 0 0 0 0 0 0 0 0 0 0 0	174 0 0 143 1 130 16 61 11 0 90 2 0 30 0 0 1 1 5 18 18 18 19 19 19 19 19 19 19 19 19 19	MID MID ATT ATT MID MID MID MID MID MID MID DEF ATT/MID MID DEF MID DEF ATT MID ATT MID	Huntington Station, NY Avon, CT Nesconset, NY Baltimore, MD Ellicott City, MD Roswell, GA Lido Beach, NY Germantown, TN Princeton, NJ Babylon, NY Hudson, OH Simsbury, CT Englewood, CO Niskayuna, NY Lake Oswego, OR Cold Spring Harbor, NY Rochester Hills, MI Winchester, MA Chevy Chase, MD Syosset, NY New Canaan, CT Freeport, NY Atlanta, GA Wilton, CT Huntington, NY	Walt Whitman Kingswood-Oxford St. Anthony's/Lawrenceville Mt. St. Joseph Boys Latin Roswell Long Beach Memphis Univ. School Hun School Babylon Western Reserve Simsbury Kent Niskayuna Lakeridge Huntington Brother Rice Phillips Exeter Academy Landon Syosset New Canaan Freeport Lovett School Wilton Huntington
35 5 14/42 43/40 4/37 3 36 35/25 47 3 20 35 11/43 17 26/37 6/19/36 19/37 1/38 1/19/29 30 11/28 44 11 127	Pete Gillin*** Will Gilmartin Joan Glatzel*** Andrew Glesson* Greg Glenday*** Dan Gibson*** Brian Giordano**** John Greaney** Dan Gutrich Mike Hagerty* Brannon Halvorsen** Joe Hart**** Timothy Brooks Hartnett Jon Harvey** Burke Hayes*** Mark Healy Mark Hevamer** Neal Hickc**** Neal Hickc*** Neal Hickc** Neal H	1993-96 1988,90-91 2012 1981 1998-2001 2099-12 1993-96 2006-09 2002-05 2004-07 2009 1983-86 1992 2002-05 2004-07 1982-85 2000-02 1998-2001 1995-98 1986-88 1991-94 1981-85 2007-10 1997-2000	44 1 - 51 11 51 46 48 33 0 - 3 2 28 - 5 46 51 17 35 - 61 42 - 63	38 3 0 0 106 0 2 9 55 7 0 60 1 0 32 0 32 0 1 6 6 1 1 1 1 1 1 1 1 1 1 1 1 1	30 3 0 1 61 0 4 9 25 5 0 62 0 0 1 13 0 6 15 15 16 16 16 16 16 16 16 16 16 16	68 6 0 1 167 0 6 18 80 12 0 122 1 0 6 6 13 3 21 10 9 0 146	174 0 0 143 1 130 16 61 11 10 90 2 0 0 1 5 18 18 0 72 2 2 0 0 77	MID MID ATT ATT MID MID MID MID MID MID MID DEF ATT/MID MID DEF ATT MID ATT MID MID ATT	Huntington Station, NY Avon, CT Nesconset, NY Baltimore, MD Ellicott City, MD Roswell, GA Lido Beach, NY Germantown, TN Princeton, NJ Babylon, NY Hudson, OH Simsbury, CT Englewood, CO Niskayuna, NY Lake Oswego, OR Cold Spring Harbor, NY Rochester Hills, MI Winchester, MA Chevy Chase, MD Syosset, NY New Canaan, CT Freeport, NY Atlanta, GA Wilton, CT Huntington, NY Baldwin, MD	Walt Whitman Kingswood-Oxford St. Anthony's/Lawrenceville Mt. St. Joseph Boys Latin Roswell Long Beach Memphis Univ. School Hun School Babylon Western Reserve Simsbury Kent Niskayuna Lakeridge Huntington Brother Rice Phillips Exeter Academy Landon Syosset New Canaan Freeport Lovett School Wilton Huntington Huntington Dulaney
35 5 14/42 43/40 4/37 3 36 35/25 47 3 20 35 11/43 17 26/37 6/19/36 19/37 1/38 1/19/29 30 11/28 44 11 27 20	Pete Gillin*** Will Gilmartin Jon Glatzel*** Andrew Gleason* Greg Glenday*** Brian Giordano**** John Greaney** Connor Gressing Tom Grotz*** Dan Glutch Mike Hagerty* Brannon Halvorsen** Joh Hart*** Timothy Brooks Hartnett Jon Harrey*** Mark Heayen** Mark Heayen** Wark Hexamer** Lowayee Hick*** Weal Hick*** Kevin Higgins*** Steve Hoey* Ryan Hoff**** Bill Hogan*	1993-96 1988,90-91 2012 1981 1998-2001 2009-12 1993-96 2006-09 2002-05 2004-07 2009 1983-86 1992 2002-05 2004-07 1982-85 2000-02 1998-2001 1995-98 1986-88 1991-94 1983-85 2007-10 1997-2000 19981 2006-09	44 1 - 51 11 46 48 33 0 - 3 2 28 - 5 46 47 48 51 46 48 51 46 48 51 46 48 51 46 47 48 51 46 47 48 48 48 48 48 48 48 48 48 48	38 3 0 0 106 0 2 9 55 7 0 60 1 0 0 32 0 0 32 1 6 6 1 0 0 0 0 0 0 0 0 0 0 0 0 0	30 3 0 1 61 0 4 9 25 5 0 62 0 0 1 13 0 6 1 18 7 39 7 0 1 1 1 1 1 1 1 1 1 1 1 1 1	68 6 0 1 167 0 6 18 80 12 0 1 122 1 0 1 45 0 65 61 3 21 100 9 0 1100 9 1100 9 1100 1100 1100 9 1100 1	174 0 0 143 1 130 16 61 11 0 90 0 30 0 1 5 18 18 19 10 10 10 10 10 10 10 10 10 10	MID MID ATT ATT MID MID MID MID MID DEF ATT/MID MID DEF ATT/MID MID DEF ATT MID MID MID ATT MID MID MID MID ATT MID	Huntington Station, NY Avon, CT Nesconset, NY Baltimore, MD Ellicott City, MD Roswell, GA Lido Beach, NY Germantown, TN Princeton, NJ Babylon, NY Hudson, OH Simsbury, CT Englewood, CO Niskayuna, NY Lake Oswego, OR Cold Spring Harbor, NY Rochester Hills, MI Winchester, MA Chevy Chase, MD Syosset, NY New Canaan, CT Freeport, NY Atlanta, GA Wilton, CT Huntington, NY Baldwin, MD Pt. Lookout, NY	Walt Whitman Kingswood-Oxford St. Anthony's/Lawrenceville Mt. St. Joseph Boys Latin Roswell Long Beach Memphis Univ. School Hun School Hun School Babylon Western Reserve Simsbury Kent Niskayuna Lakeridge Huntington Brother Rice Phillips Exeter Academy Landon Syosset New Canaan Freeport Lovett School Wilton Huntington Dulaney Canterbury
35 5 14/42 43/40 4/37 3 36 35/25 47 3 20 35 11/42 26/37 6/19/36 19/37 1/38 1/19/29 30 11/22 44 11 27 20 20 20 20 20 20 20 20 20 20	Pete Gillin*** Will Gilmartin Jone Gladue* Tom Glatzel**** Andrew Gleason* Greg Glenday*** Brian Giordano*** John Greaney** Connor Greeissing Tom Grote*** Dan Gutrich Mike Hagerty* Brannon Halvorse** Jone Hart*** Timothy Brooks Hartnett Jon Harvey*** Mark Heayes*** Mark Heayes*** Mark Heayes*** Mark Heayes*** Kevin Higign*** Steve Hoey* Ryan Hoff**** Sill Hogan* Westy Hopkins***	1993-96 1988,90-91 2012 1981 1998-2001 2009-12 1993-96 2006-09 2002-05 2004-07 1983-86 1992 2002-05 2004-07 1982-85 2000-02 1998-2001 1995-98 1991-94 1983-86 1991-94 1983-85 2007-10 1997-2000 1981 2006-09 1994-95 2011-12	44 1 - 51 11 46 48 33 0 - 5 46 48 33 0 - 5 46 47 48 51 46 48 51 46 47 48 51 51 51 51 51 51 51 51 51 51	38 3 0 0 106 0 2 9 555 7 0 60 1 0 0 32 0 59 46 2 13 5 61 2 0 134 154 154 154 154 154 154 154 15	30 3 0 1 61 0 4 9 25 5 0 62 0 0 1 13 0 6 15 1 8 7 7 0 12 2 7	68 6 0 1 167 0 6 18 80 12 0 122 1 0 1 45 65 61 3 21 120 9 0 146 17 18 18 18 18 18 18 18 18 18 18	174 0 0 143 1 130 16 61 111 0 90 0 30 0 1 5 18 18 0 72 250 0 77 77 75 15 36	MID MID ATT ATT MID MID MID MID MID DEF ATT/MID MID DEF ATT MID MID DEF ATT MID MID MID ATT MID MID ATT MID MID ATT	Huntington Station, NY Avon, CT Nesconset, NY Baltimore, MD Ellicott City, MD Roswell, GA Lido Beach, NY Germantown, TN Princeton, NJ Babylon, NY Hudson, OH Simsbury, CT Englewood, CO Niskayuna, NY Lake Oswego, OR Cold Spring Harbor, NY Rochester Hills, MI Winchester, MA Chevy Chase, MD Syosset, NY New Canaan, CT Freeport, NY Atlanta, GA Wilton, CT Huntington, NY Baldwin, MD Pt Lookout, NY Newtown, PA	Walt Whitman Kingswood-Oxford St. Anthony's/Lawrenceville Mt. St. Joseph Boys Latin Roswell Long Beach Memphis Univ. School Hun School Babylon Western Reserve Simsbury Kent Niskayuna Lakeridge Huntington Brother Rice Phillips Exeter Academy Landon Syosset New Canaan Freeport Lovett School Wilton Huntington Huntington Ganterbury Landon Lovett School Wilton Huntington Lovett School Wilton Huntington Lovett School Wilton Huntington Lovett School Wilton Huntington Lovett School
35 5 14/42 43/40 4/37 3 36 35/25 47 3 20 35 11/43 17 26/37 6/19/36 19/37 1/38 1/19/29 30 11/28 44 11 27 20	Pete Gillin*** Will Gilmartin Jon Glatzel*** Andrew Gleason* Greg Glenday*** Brian Giordano**** John Greaney** Connor Gressing Tom Grotz*** Dan Glutch Mike Hagerty* Brannon Halvorsen** Joh Hart*** Timothy Brooks Hartnett Jon Harrey*** Mark Heayen** Mark Heayen** Wark Hexamer** Lowayee Hick*** Weal Hick*** Kevin Higgins*** Steve Hoey* Ryan Hoff**** Bill Hogan*	1993-96 1988,90-91 2012 1981 1998-2001 2009-12 1993-96 2006-09 2002-05 2004-07 2009 1983-86 1992 2002-05 2004-07 1982-85 2000-02 1998-2001 1995-98 1986-88 1991-94 1983-85 2007-10 1997-2000 19981 2006-09	44 1 - 51 11 46 48 33 0 - 3 2 28 - 5 46 47 48 51 46 48 51 46 48 51 46 48 51 46 47 48 51 46 47 48 48 48 48 48 48 48 48 48 48	38 3 0 0 106 0 2 9 55 7 0 60 1 0 0 32 0 0 32 1 6 6 1 0 0 0 0 0 0 0 0 0 0 0 0 0	30 3 0 1 61 0 4 9 25 5 0 62 0 0 1 13 0 6 1 18 7 39 7 0 1 1 1 1 1 1 1 1 1 1 1 1 1	68 6 0 1 167 0 6 18 80 12 0 1 122 1 0 1 45 0 65 61 3 21 100 9 0 1100 9 1100 9 1100 1100 1100 9 1100 1	174 0 0 143 1 130 16 61 11 0 90 0 30 0 1 5 18 18 19 10 10 10 10 10 10 10 10 10 10	MID MID ATT ATT MID MID MID MID MID DEF ATT/MID MID DEF ATT/MID MID DEF ATT MID MID MID ATT MID MID MID MID ATT MID	Huntington Station, NY Avon, CT Nesconset, NY Baltimore, MD Ellicott City, MD Roswell, GA Lido Beach, NY Germantown, TN Princeton, NJ Babylon, NY Hudson, OH Simsbury, CT Englewood, CO Niskayuna, NY Lake Oswego, OR Cold Spring Harbor, NY Rochester Hills, MI Winchester, MA Chevy Chase, MD Syosset, NY New Canaan, CT Freeport, NY Atlanta, GA Wilton, CT Huntington, NY Baldwin, MD Pt. Lookout, NY	Walt Whitman Kingswood-Oxford St. Anthony's/Lawrenceville Mt. St. Joseph Boys Latin Roswell Long Beach Memphis Univ. School Hun School Hun School Babylon Western Reserve Simsbury Kent Niskayuna Lakeridge Huntington Brother Rice Phillips Exeter Academy Landon Syosset New Canaan Freeport Lovett School Wilton Huntington Dulaney Canterbury

# All-Time Roster

No.	Name	Years	Gms	G	A	P	GB	Pos.	Hometown	High School
26	Brian Hubschmann****	2003-07	53	55	36	91	58	ATT/MID	Short Hills, NJ	Delbarton
31	Colin Igoe**	2008-11	35	26	12	38	22	ATT	Columbus, OH	Worthington Kilbourne
35	Mike Iorio****	1992-95	55	10	7	17	195	DEF	Chester, NJ	Mendham
50	Andrew Irving****	2008-11	53	8	7	15	167	LSM	McLean, VA	The Hotchkiss School
3	Pat Jank**	1981-82	- 1	1	0	1	0	DEF	Watertown, NY	Immaculate Heart Central
33 17	Chris Jarvis Matt Karweck****	2003 2003-06	1 52	0 60	0 30	0 90	0 78	MID MID	St. Louis, MO Penn Yan, NY	DeSmet Jesuit Penn Yan Academy
8/19	Tim Kearney*	1994-95	18	23	6	29	76 37	ATT	Lutherville, MD	Calvert Hall
14/30	Jimmy Keenan****	1995-98	51	54	63	117	164	MID	Floral Park, NY	Chaminade
30	John Kennedy	1988	-	0	0	0	0	MID	Babylon, NY	Babylon
34	Donald Keough	2011	0	0	0	0	0	DEF	Rye, NY	Rye/Westminster School
24	Eric Keppeler***	2009-12	56	13	7	20	47	MID	Baldwin, MD	Dulaney
27	David Kidder**	1986-88	24	7	2	9	26	MID	Wilton, CT	Wilton
19	Tyler Kimball**	2010-12	27	3	4	7	3	MID	Phoenix, MD	Gilman
<u>18</u> 12	Owen Knott* Grant Krebs****	1994 2007-10	9 62	1 82	23	105	92	MID MID	Towson, MD	Calvert Hall
29	John Krueger	1985	3	62 1	0	105	NA	MID	Annapolis, MD Vail, CO	St. Mary's Battle Mountain
12	Ed Lamb****	1990-93	58	48	31	79	135	MID	Manlius, NY	Fayette-Manlius
25	Chip Lanser*	2007-10	16	0	0	Ő	7	DEF	Parkton, MD	Dulaney
44	Tyler Krummenacher*	2002-05	10	2	0	2	6	MID	St. Louis, MO	MICDS
- 8	Revere La Noue**	1996,98-99	28	6	4	10	23	MID	Baltimore, MD	Mt. St. Joseph
24/9	Thomas Lanahan****	1985-88	54	39	18	57	136	MID	Huntington, NY	Cold Spring Harbor
15	Brian Larimer	1999	1	0	0	0	0	DEF	Bloomfield, MI	Brother Rice
32	Bill Leisen	1993	4	0	0	0	2	DEF	Uniondale, NY	Kellenberg Memorial
39	Matt Leisen*	1999-02	15	23	0	39	5	DEF ATT	East Meadow, NY	Chaminade Mantrilla Trum
6 16	Jerry Levesque** Dave Lewis**	1981-82 1981-82	-	0	16 0	0	0	DEF	Pine Brook, NJ Morris Plains, NJ	Montville Twp. Delbarton
25	Steve Linehan**	1981-82	-	59	32	91	0	ATT	Lexington, KY	Henry Clay
4/47	Bill Liva***	2004-07	47	14	9	23	66	MID	Bryn Mawr, PA	Malvern Prep School
36	Mike Livingston*	1990-91	16	0	Ó	0	19	ATT	Islip, NY	Islip
30	Chip Lonsdale***	1990-93	52	2	1	3	149	MID	Lutherville, MD	St. Paul's School for Boys
34	Carl Lunblad*	1981	-	10	6	16	0	MID	Baltimore, MD	McDonogh
2	Mike Lynch*	1981-82	-	31	14	45	0	ATT	Mendham, NJ	Delbarton
15	Rob Lynn*	1987-90	36	14	5	19	37	ATT	Huntington, NY	Huntington
14/39 28/29	Kevin Lynyak** Mark Macheca	1992-95 1990-91	35 10	9	3	12 3	32 4	MID MID	New Vernon, NJ Kenilworth. IL	Delbarton New Trier Twp.
19	Kurt MacLaurin	2000	2	0	0	0	0	MID	Columbus, OH	Upper Arlington
5/15	Kevin Mahoney****	1993-96	52	35	28	63	98	ATT	Chatham, NJ	Delbarton
15/30	Matt Malakoff***	2002-05	40	14	15	29	35	ATT	Bay Shore, NY	Bay Shore
6	Billy Maloney*	2008-11	8	1	0	1	1	MID	Bethesda, MD	Georgetown Prep
39/29	David Maloney	1982-84						DEF	Latham, NY	Shaker
18/17	Patrick Maloney**	2008-11	31	1	1	2	3	MID	Bethesda, MD	Georgetown Prep
21/22	Steve Manley***	1991-94	42	24	15	39	37	ATT	Springfield, PA	Springfield
<b>26</b> 21	Jim Marlatt* Jake Marmul**	<b>2011-12</b> 2008-11	<b>16</b> 32	<b>19</b> 2	<b>12</b> 3	<b>31</b> 5	<b>11</b> 66	MID MID	<b>Clarksville, MD</b> Livonia, MI	River Hill Detroit Catholic Central
12/36	Mike Maroney****	1993-96	48	17	6	23	50	MID	Manlius, NY	Fayette-Manlius
32	Chris Masterson*	2001-04	16	ĭ	0	0	6	MID	West Hempstead, NY	Chaminade
19/14	Frank Matarazzo***	2002-05	24	2	0	2	39	MID	Franklin Lakes, NJ	Bergen Catholic
31	Taylor Matthews*	2002-05	11	0	0	0	2	DEF	St. Louis, MO	MICDS
39	Joe Mattio	1990	4	0	0	0	1	DEF	Deer Park, NY	Deer Park
26	Brian Mayglothing***	1990-92	44	60	41	101	159	MID	Wilton, CT	Wilton
13/18	Eamon McAnaney****	1988-91	57	2	0	2	170	DEF	New York, NY	Hill School
33 <b>23</b>	Aaron McCann* Connor McCollough	1998-99 <b>2012</b>	12 <b>1</b>	0 <b>0</b>	0 <b>0</b>	0 <b>0</b>	5 <b>0</b>	DEF <b>MID</b>	Ellicott City, MD  Charlottesville, VA	Orchard Park <b>St. Anne's-Belfield</b>
14	Mike McCusker	1982	•	U	U	U	U	MID	Yorktown, NY	Yorktown
16/20	Regis McDermott****	2006-09	61	0	1	1	134	DEF	Amityville, NY	Chaminade
35	Randy McDonald**	1985-88	27	1	0	1	45	DEF	Geneva, NY	Geneva
31	Brian McHugh***	1987-90	51	77	34	111	121	ATT	Parsippany, NJ	Delbarton
9	Brian McKeon*	1982-84	-	2	3	5	0	ATT	Auburn, NY	Auburn
13	Kelly McKenna****	2007-10	64	6	7	13	60	MID	Penfield, NY	Penfield
9/18	John McLachlan*	1985-87	26	37	38	75	33	ATT	Syracuse, NY	West Genesee
4	Marty McManus*	1981-83	- [1	0	1	1	112	MID	Toledo, OH	St. John's Cold Spring Harbor
33 22	John McNicholas**** Brendan Max	1985-88 1987	51 3	38 0	32 0	70 0	112 4	MID MID	Lloyd Harbor, NY South Bend, IN	Cold Spring Harbor John Adams
19	Davey Melera***	2006-09	52	6	5	11	51	MID	Timonium, MD	Boys' Latin School
26	Sean Meehan*	1996-99	21	1	2	3	16	MID	Smithtown, NY	Smithtown
37/23/9	Matt Miller*	2010-12	18	Ó	1	í	30	DEF	Warrenton, VA	Notre Dame Academy
34	Dick Milone**	1984,86-87	22	0	0	0	59	DEF	Rye, NY	Groton School
35	Joe Minutoli	1990-91	3	0	0	0	1	MID	San Rafael, CA	San Marin
36/33	Ryan Mix*	2011-12	16	3	0	3	1	ATT	Newport Beach, CA	Corona del Mar
34/38	Jim Morrison	2002-05	16	26	7	33	38	ATT	Fulton, MD	Mt. St. Joseph
48	Dan Mortell	2009	4	0	0	0	0	ATT	Glenview, IL	Loyola Academy
15 5/18	Mike Moser John Mulflur**	1991 2001-04	9 20	0	0 1	0	2 8	DEF MID	Safety Harbor, FL Easton, MD	King Park Peter & Paul
J/ 10	JOHN MUHIUF	ZUU 1-U4	20	2	ı	3	ō	MIIA	EdSLUII, IVID	reter & Paul



N.	Nama	Vanue	<b>C</b>	,		n	CD.	Dec	Uomotoum.	Winh Cahool
No.	Name	Years 2001.04	Gms	<u>G</u>	A_	P 10	GB	Pos.	Hometown Ocean City, MD	High School
42	Owen Mulford****	2001-04	45 -	13	5 0	18	29 0	MID MID	Ocean City, MD	Loyola Blakefield
19 11	John Murphy* Kevin Murphy**	1981 1991-94	41	0	0	0	47	DEF	New Canaan, CT Wilton, CT	New Canaan Wilton
16	Steve Murphy***	2010-12	47	20	12	32	18	MID	Shirley, NY	William Floyd
11/24	Doug Murray**	1989-92	41	0	1	1	117	MID	Colorado Springs, CO	Rampart
21	Scott Musa**	1989-92	33	0	0	0	39	MID	Endwell, NY	Maine-Endwell
38	Jack Near*	2012	16	1	0	1	18	MID	Bronxville, NY	Bronxville
20	Chuck Neff*	1981	-	0	1	i	0	MID	Elmhurst, IL	Immaculate Conception
25	Joe Nejman	2000	4	1	0	i	1	DEF	Meadowbrook, PA	Penn Charter
14	Chris Nelson****	1989-92	55	23	16	39	82	MID	Rochester, NY	Irondequoit
36	Dave Notarangelo	1995	1	0	0	0	02	DEF	Lutherville, MD	St. Paul's
4/6	Stedman Oakey****	1997-2000	52	30	23	53	34	ATT	Charlottesville, VA	St. Anne's
23	Frank O'Brien*	1985-87	12	8	1	9	0	ATT	Albany, NY	Albany Academy
4	Tom O'Brien **	1990-93	38	9	4	13	41	MID	Stony Brook, NY	Ward Mellville
10	Kevin O'Connor***	1986-89	41	Ó	0	0	78	MID/DEF	West Hartford, CT	Hall
48/31	Liam O'Connor**	2011-12	28	3	1	4	84	MID	Haverford, PA	The Haverford School
36	Mike O'Connor	1994	2	0	Ö	0	0	DEF	Bethesda, MD	Georgetown Prep
5	Dave O'Neill***	1984-87	40	30	11	41	125	ATT/MID	Peabody, MA	Peabody
37/4	Stephen O'Hara*	2011-12	16	Õ	Ö	Ö	39	DEF	West Chester, PA	St. Joe's Prep
8	Patrick O'Toole	2004-07	6	Ö	0	0	2	ATT	Hudson, OH	Hudson
36	Andy Oatway	1985-87	8	0	0	0	0	DEF	New Canaan, CT	New Canaan
29	John Olmstead****	1986-89	50	83	63	146	123	ATT	Corning, NY	Corning-Painted Post W.
42	Dean Omori	1982-83	-	0	0	0	0	DEF	Annandale, VA	Annandale
9	Chris Onderdonk*	1993-95	14	4	Ö	4	10	ATT	Chestnut Ridge, NY	Green Meadow
20	Nick Ossello*	2012	14	Ó	Ŏ	Ó	26	MID	Wheat Ridge, CO	Wheat Ridge
9/23	Brad Owen***	1996-99	36	31	3	34	48	MID	Amherst, NH	Souhegan
33/24	Dan Pace***	1981-83	-	41	41	82	0	MID	Summit, NJ	Delbarton
13/12	Tom Pace	1982-84	_	0	0	0	Ö	MID	Summit, NJ	Delbarton
16	Steve Panos*	2003-06	15	Ö	Ö	Ö	21	MID	Arnold, MD	Broadneck
16/38	Keith Parendo*	1999-2000	4	2	Ö	2	3	ATT	Mineola, NY	Mineola
9	Edison Parzanese*	2011	14	4	2	6	4	ATT	Edgartown, MA	Martha's Vineyard/Holy Cross
1/25	Marc Pasquale***	1992-95	43	13	5	18	48	MID	Fayette-Manlius, NY	Fayettevile-Manilus
38/18	Kevin Patrick**	1989-91	23	1	0	1	57	MID	Schenectady, NY	Deerfield Acad.
33/27	Steve Pearsall****	1981-84	-	72	53	125	0	ATT/MID	Greenlawn, NY	Harbor Field
6	Bo Perriello****	1990-93	55	21	12	33	32	ATT	lvy, VA	St. Anne's Bellfield
22/34	Nick Petcoff****	2001-04	43	0	1	1	37	MID	Troy, MI	Detroit Country Day
15	Connor Pett*	1998	10	2	0	2	2	MID	Ellicott City, MD	Glénels
33/37	Jason Pett**	1992-94,95	34	16	8	24	48	MID	Ellicott City, MD	Glenels
18	Drew Peters****	2003-06	52	13	9	22	84	MID	Babylon, NY	Babylon
20	Mike Pfeffer***	'97-98, '00-01	37	0	0	0	20	DEF	Wilton, CT	Wilton
45	Max Pfeifer****	2009-12	58	31	25	56	35	MID	Crozet, VA	Western Albemarle
15	Ed Phillips*	1985	16	0	0	0	0	DEF	St. Louis, MO	St. Louis Priory
34/28	Michael Podgajny****	2005-08	53	68	36	104	129	MID	Ridley Park, PA	Ridley
50	Lucius Polk****	2004-07	48	30	14	44	54	MID	Washington, DC	St. Albans
8	George Porter	1983-84						MID	Reisterstown, MO	Loyola
49/6	Chris Prevoznik	2011-12	1	0	0	0	0	DEF	Mountain Lakes, NJ	Mountain Lakes
14	Kevin Quigley*	1981	-	0	0	0	0	MID	Auburn, NY	Auburn
22/14	Mike Quigley****	1987-90	54	45	15	60	167	MID	Kings Park, NY	Kings Park
28	Mike Quinn****	1981-84	-	22	4	26	0	MID	Penn Van, NY	Penn Van
7/30	Joey Rallo****	2004-07	51	0	0	0	79	DEF	Cockeysville, MD	Boys' Latin_
39	Kevin Randall***	2009-12	54	0	0	0	55	DEF	Penfield, NY	Penfield
27	Todd Rassas****	1995-98	50	2	3	5	194	DEF	Northfield, IL	Loyola Acad.
41	Tom Regan	1982						ATT	Convent Station, NJ	Delbarton
22/26	Anthony Reid***	1994-96	38	24	2	26	29	MID	Pittsburgh, PA	Sewickey
3	Garrett Reilly***	1991-94	47	0	0	0	81	DEF	Wilton, CT	Wilton
14	Tony Rettino****	1983-86	-	10	3	13	54	MDI	Huntington Station, NY	Walt Whitman
16	Mike Rice*	1983-86	-	0	0	0	48	DEF	Geneva, NY	Geneva
2/17	Chris Richez****	2002-05	50	15	10	25	63	MID	Freeport, NY	Freeport
4/8	Mike Richtsmeier	2000-01	9	0	0	0	4	ATT	Durham, NC	Durham Academy
35	Kevin Ridgway****	2008-11	56	0	0	0	60	DEF	Kensington, MD	Georgetown Prep
22	Hani Rimlawi	2001	6	0	0	0	2	DEF	Fayetteville, NY	Fayette-Manlius
21	Mark Rizzieri*	1986-88	28	3	0	3	7	ATT/MID	Geneva, NY	Geneva
41/14	Michael Rogers*	2009-12	1	0	0	0	0	MID	Annapolis, MD	DeMatha
18	Sean Rogers***	2009-12	48	54	20	74	46	ATT	New Hyde Park, NY	Holy Trinity
20	Kevin Rooney***	1982-85	-	25	4	29	0	MID/ATT	Convent Station, NJ	Delbarton
40	Dave Roop	1982	21	,		10	34	DEF	Geln Arm, MD	Dulaney
5	Chris Rowley**	1988-90	36	6	4	10	26	ATT/MID	Auburn, NY	Auburn
22/42	Dave Rubano*	1997-2000	20	0	0	0	12	DEF	West Islip, NY	West Islip
<b>36</b>	Kyle Runyon	2012	1	0	0	0	0	ATT	Coronado, CA	Coronado
3/30	Devin Ryan****	1999-02	45	39	8	47	35	MID	Kensington, MD	Gonzaga College
9	Matt Ryan****	2003-06	51	30	33	63	118	MID	Ridley Park, PA	Ridley
20	Jeff Salamon*	1987,89-90	22	0	0	0	7	DEF	Long Valley, NJ	West Morris
34/22	Warren Sanger* Andy Santoriello**	1986,88-89	29	0	0	0	16	DEF	Manhasset, NY	Chaminade
12	Anuy Santoffello	1998-01	27	1	0	1	7	MID	Westfield, NJ	The Pingry School

# All-Time Roster

No.	Name	Years	Gms	G	A	P	GB	Pos.	Hometown	High School
25/39	Brian Sapp	1982-83						MID	Annandale, VA	Lake Braddock
4/44/25	Adam Sargent*	1995-97	5	1	2	3	65	DEF	Rochester, NY	Brightants
16	Ben Savage**	1996-99	35	15	5	20	13	ATT AND/DEE	Ellicott City, MD	Mt. Hebror
13/37 26/30	Brandon Schultheis*** Dan Scolaro*	2003-06 2005-08	38 17	0	0	0	23 8	MID/DEF DEF/ATT	Babylon, NY	Babylor Lavala Academi
23	Brian Schirf***	1989-92	49	50	13	63	128	MID	Lake Forest, IL Sudburv. MA	Loyola Academy Lincoln-Sudbury
45	Kevin Schoneck	2002	0	0	0	0	0	DEF	Miami, FL	Miami Palmetto
36	Dan Schmitt*	2008-11	3	Õ	Ö	Ö	Ö	DEF	Palatine, IL	Fremo
38/2	John Scioscia	2011-12	1	Ö	Ö	Ö	1	ATT	Summit, NJ	Summit
23	Andy Scollan***	1993-96	43	1	0	1	60	MID	Auburn, NY	Auburn
27	Lance Scott	1989	5	0	0	0	0	DEF	Denver, CO	East Manua
21	Mike Seaman*	1995-98	13	2	5	7	2	MID	Springfield, PA	Springfield
34	Pete Senger****	1990-93	56	4	1	5	36	DEF	Cape Elizabeth, ME	Cape Elizabeth
40/14	Mike Sennett***	1989-91	41	18	4	22	27	ATT AND/DEE	Bloomfied Hills, MI	Brother Rice
35 5/39	Stephen Sepeta*** James Severin	1996-99 2003-06	39 8	0	0	0	30	MID/DEF DEF	Duxbury, MA Bayville, NY	Duxbury Chaminade
8	Chris Sfarzo**	1991-92	o 27	3	3	6	14	MID	Merrick, NY	Calhar
13/31	Jeff Shav**	1985-88	25	21	7	28	28	MID/ATT	Carlisle, MA	Concord-Carlisle
22	Justin Shay****	1982-85	-	16	8	24	0	DEF	Carlisle, MA	Concord-Carlisle
37	Will Shearer	2002	0	0	Ō	0	0	MID	Hampstead, MD	Boys' Latin
47/7	Michael Shepardson	2011-12	1	0	0	0	0	DEF	Winter Park, FL	Saint Andrews
26	Jim Shields**	1984-87	38	42	24	66	36	ATT	Canton, NY	Cantor
5/15	Mike Shulof	1997-98	3	1	0	1	1	ATT	Wilton, CT	Wilton
23/32	Eric Simon***	2000-03	42	1	1	2	107	DEF	Flemington, NJ	Hunterdon Centra
7/6	Trever Sipperly**	2007-10	36	0	1	1	95	MID	Greenwich, NY	Greenwich
10 27	Bobby Smith*** Kevin Smith***	2009-12 1981-84	54	2 19	4 7	6 26	70 0	LSM/DEF MID	Woodbine, NJ	Lawrenceville School Smithtown East
50	Ryan Smith	2012	1	0	0	20 <b>0</b>	0	DEF	St. James, NY <b>Summit, NJ</b>	St. Peter's Pren
43/46	Sloan Smith*	2005-08	15	2	1	3	3	ATT/MID	Concord, NH	Phillips Exeter Academy
29/38	Pete Snyder***	1992-95	41	1	Ö	1	52	DEF	White Plains, NY	White Plains
33	Robbie Snyder****	1991-94	55	96	47	143	127	ATT	Geneva, NY	Geneva
8/26	John Souch****	2000-03	57	0	2	2	137	DEF	Watertown, NY	Immaculate Heart Centra
12	Doug Spencer****	1986-89	48	5	12	17	119	DEF	Dix Hills, NY	Half Hollow High West
4	Wally Stack****	1984-87	40	0	0	0	90	DEF	Levittown, NY	Levittown
37	J.R. Stahl*	2004-05	11	0	1	1	10	DEF	Sparks, MD	Boys' Latin
15/32	Mark Steranka**	1984-85	- 27	13	5	18	0	MID	Winchester, MA	Winchester
33/19 32/18	Mike Stevens** Eddie Stohlman**	1987,89-90 1995-98	37 26	0	0 2	0 2	65 17	DEF DEF	Homer, NY Fairfax, VA	Home Paul V
29	Dan Straka	2002-04	11	1	1	2	4	ATT	Upper Arlington, OH	Upper Arlington
37/32	John Sullivan	1982-83	"	'	'	2	7	MID	Hauppagua, NY	St. Anthony's
7	Mike Sullivan****	1989-92	58	97	88	185	125	MID/ATT	Farmington, MI	Catholic Centra
41/38	William Sullivan	2003-04	0	0	0	0	0	DEF	Babylon, NY	Chaminade
10	Will Sutton****	1991-93,95	57	59	56	115	216	MID	Edgewater, MD	St. Mary's
2	Duncan Swezey****	2006-09	58	56	48	104	34	ATT	Ambler, PA	Hatboro-Horsham
31	Jeff Taddeo	1991-92	9	3	2	5	1	ATT	Penfield, NY	Penfield
7	Stephen Taylor**	1996-98	21	7	2	9	21	MID	Rockville Center, NY	Chaminade
20 16	John Titterton* Rob Tobin*	1989 1993	13 14	0 12	0 15	0 27	18 32	MID MID	Huntington, NY	Cold Spring Harbon
28	Steve Tomasso	1986	14	12	IJ	ZI	32	MID	Annapolis, MD Schenectady, NY	Jeremy Colonie Centra
2	JT. Tremante****	1993-96	43	14	13	27	59	MID	Wilton, CT	Wilton
6	Bob Tripp	1983	-	0	0	0	0	MID	Pittsford, NY	McQuaid Jesuit
41/14/2	Taylor Tripucka**	2008-11	37	0	0	0	7	MID	Mountain Lakes, NJ	Mountain Lakes
45	Bob Trocchi***	1983-85	-	84	59	143	0	ATT	Sudbury, MA	Lincoln-Sudbury
25	Matt Umscheid	1990-91	8	0	0	0	2	DEF	Winchester, MA	Winchester
7/40	David Ulrich****	1998-2001	56	70	110	180	160	ATT	Baltimore, MD	Boys Latin
10/34	Todd Ulrich****	1998-2001	52	44	33	77	84	MID	Baltimore, MD	Boys Latin
6	Vince Vitale	1988	5	1	0	1	2	ATT	Auburn, NY	Auburn
18 13/34/38	Brett Vecchio* William Veranka	2007 1982-83, 1985	12 6	3 1	0	5 1	5	MID DEF	Lloyd Harbor, NY Somers, CT	Cold Spring Harboi Somers
35/37	John Walsh*	1982-84	-	0	0	0	0	DEF	Huntington, NY	Holy Family
6	Pat Walsh****	2003-06	52	84	108	192	100	ATT	Wantagh, NY	Wantagh
34	Jim Walters	2009-10	0	0	0	0	0	MID	East Hanover, NJ	Delbartor
4/16	Ned Webster**	1995-97-99	23	13	23	36	35	ATT	Baltimore, MD	Boys' Latin
5	Byran Welch	1997	3	0	0	0	1	MID	Wellesley, MA	Deerfield Academy
19/15	Travis Wells***	2000-03	48	27	13	40	51	MID	Severna Park, MD	St. Joseph's
29	Alex Wharton**	2005-08	43	31	44	75	26	ATT	Baltimore, MD	Gilman Schoo
18	Rich Wickel**	1981-82	-	0	0	0	0	DEF	Weehawken, NJ	Delbartor
29	Andy Will	2010-12	0	0	0	0	0	ATT	Olney, MD	Bullis
32	Henry Williams	2012	3 16	0	0	0	0	LSM	Potomac, MD	Georgetown Prep
5/4	Rob Williamson* Chris Wilson	1990-93 1982-84	16	11	0	1	13	DEF MID	Denver, CO Baldwin, NY	Aor Academy Baldwir
				8	5	13	0	MID	Bloomfield Hills, MI	Detroit Country Day
29/5 19	Inhn Wilson****									
19 12	John Wilson**** Bob Winn	1982-85 1984-85	-	0	)	13	U	DEF	Kenmore, NY	Kenmore West



No.	Name	Years	Gms	G	A	P	GB	Pos.	Hometown	High School
15	Rick Wozniak	1983						ATT	Syracuse, NY	Bishop Ludden
9/32	A.J. Wright***	1999-2002	45	0	0	0	85	DEF	Timonium, MD	Loyola Blakefield
32	William Zoccola*	1981	-	0	0	0	0	MID	Memphis, TN	Christian Brothers
28	Ken Yanicky*	1997	12	3	2	5	76	MID	Rochester, NY	Pittsford
22	Will Yeatman*	2007-08	15	21	25	46	27	ATT	San Diego, CA	Rancho Bernardo
43	Chris Young****	1998-2001	52	26	12	38	72	MID	Camillus, NY	West Genesee
15	Joe Zonies	1984	-	1	0	1	-	MID	Wyomissing, PA	The Hill
29	Tim Zaino	1993	5	0	0	0	5	MID	Fairfield, CT	Fairfield Prep
33	Ross Zimmerman****	2005-08	58	0	1	1	106	DEF	Utica, MI	Brother Rice

#### Goalies

No.	Name	Years	Gms	GA	Sv.	Sv. Pct.	GB	Hometown	High School
1	Nick Antol**	2000-03	22	107	151	.585	40	Baldwin, MD	Loyola Blakefield
17	Jeff Bolyard	1996-97	4	8	8	.500	5	Pittsford, NY	Pittsford Mendon
25/6	Art Brady***	1985-88	1	0	5	1.000	126	Loudonville, NY	Shaker
11	Alex Cade****	1995-98	50	379	621	.621	208	N. Potomac, MD	Landon School
11/44	Stewart Crosland****	2001-05	38	240	398	.624	77	Bethesda, MD	Landon School
28/3/30	Patrick Darcy*	1997-2000	7	13	8	.381	5	Uniondale, NY	Kellenberg Memorial
31/21	Bill Delaney	2006-07	0	0	0	.000	0	Skaneateles, NY	Skaneateles
6	Tim Dempsey	1987						Arlington, VA	Gonzaga College Prep
11/6	Tom Duane**	1989-90	18	111	145	.566	44	Flemington, NJ	Hunterdon Central
39	Mark English	1983						New Kensington, PA	Valley
2	Pat Finn*	1990-93	20	88	135	.605	16	Timonium, MD	Loyola Blakefield
38	Tom Fredericks	1985-86	3	10	11	.524	0	Waltham, MA	. Waltham
11	Jeff Glazier**	1987-89	25	184	225	.550	51	Rochester, NY	Irondequoit
16	Ben Harries	1994						Severma Park, MD	Severn
9	Jim Hennigan	1981	NA	0	2	1.000	0	Livingston, NJ	Delbarton
45	Daniel Hickey	2003-06	4	7	7	.500	0	Garden City, NY	Chaminade
31/8	Kirk Howell***	1997-2001	47	345	498	.591	160	Nashville, ŤN	Montgomery Bell Academy
40	Ryan Jewell***	1992-95	39	255	342	.573	86	Sudbury, MA	Lincoln-Sudbury
37	Conor Doyle	2012	0	0	0	.000	0	St. Davids, PA	Haverford
1	Joey Kemp****	2005-08	58	383	633	.623	124	Potomac, MD	Georgetown Prep
1	John Kemp**	2010-12	34	215	345	.616	71	Potomac, MD	Georgetown Prep
9	Brian McKeon*	1982-84	NA	2	17	.895	0	Auburn, NY	Auburn
7	Matt McQuillan***	1985-86,88	37	262	454	.634	0	East Meadow, NY	East Meadow
22	Tim Michels*	1981	NA	110	231	.677	0	Baltimore, MD	St. Paul's
46	Brendan Moore**	2007-11	12	13	12	.480	0	Charlotte, NC	Providence
1	Chris Parent****	1990-93	46	289	416	.590	67	Fairfield, CT	Fairfield Prep.
31	Pat Poletti***	1981-84	NA	78	129	.623	0	Worthington, OH	Worthington
5	Colt Power	2009-12	4	3	12	.800	1	Dallas, TX	Episcopal School of Dallas
20	Sean Quigley	2002-05	4	4	6	.600	3	Rockville Centre, NY	Chaminade
42	Scott Rodgers**	2006-10	38	207	371	.642	69	Wantagh, NY	MacArthur
41	Dan Schnorr	2002	0	0	0	0	0	Sudbury, MA	Lincoln Sudbury
1	Rob Simpson****	1982-85	NA	383	623	.619	0	Port Jefferson, NY	Comsewogue
1	Robert Stewart*	1981	NA	5	8	.615	0	Edina, MN	Edina East
34	Brian Sullivan	1993-96	14	30	41	.577	5	Bridgewater, NJ	Bridgewater-Raritan

<sup>\*—</sup> Denotes number of monograms earned **Bold** indicates active players

List does not include current freshmen/newcomers

# **All-Time Numbers**

Tom Fredericks, 1986	1	John Harvey, 2000-01		Ed Lamb, 1990-93		Jeff Bolyard, 1996-97	
Mark Healy, 1987-88		Pat Walsh, 2003-06		Mike Maroney, 1994-96		Steve Bishko, 1998-01	
Mark Hexamer, 1994		Trever Sipperly, 2007		Paul Chen, 1996-97		Chris Richez, 2002	
Marc Pasquale, 1995		Billy Maloney, 2008-11		Andy Santoriello, 1998-01		Matt Karweck, 2003-06	
Joe Bialous, 1996-97		Chris Prevoznik, 2012		Paul Cappelli, 2002-04		Matt Ciambella, 2007-08	
Nick Antol, 2000-03		Mike Sullivan, 1989-92	7	Dave Caperna, 2005-06		Patrick Maloney, 2009-11	
Mat Howell, 2004		Randy Colley, 1993-95		Grant Krebs, 2007-10		Will Corrigan, 2012	
Joey Kemp, 2005-08		Stephen Taylor, 1996-98		Westy Hopkins, 2011-12		Rich Wickel, 1981-82	18
Adam Felicetti, 2009		David Ulrich, 1999-2001		Tom Pace, 1984	13	Greg Bellon, 1982-84	
John Kemp, 2010-12	_	Brennan Creaney, 2002-04 Joey Rallo, 2005-07		William Veranka, 1985		John McLachlan, 1985	
Mike Lynch, 1981-82	2	Trever Sipperly, 2008-10		Eamon McAnaney, 1989-91 Chris Bury, 1992-95		Kevin Cullinan 1986-87	
Tim Corrigan, 1984-86 Pat Finn, 1990-93		Alex Eaton, 2011		Laurence Galli, 1996-99		Eamon McAnaney, 1988 Kevin Patrick, 1989	
J.T. Tremante, 1993-96		Michael Shepardson, 2012		Matt Howell, 2001-03		Chad Clay, 1992	
Chris Dusseau, 1996-99		Brendan Cahill, 1986-89	_	Brandon Schultheis, 2004-06		Owen Knott, 1994	
Owen Asplundh, 2000-02		Justin DuFour, 1993	8	Kelly McKenna, 2007-10		Steve Fiamingo, 1997-00	
Chris Richez, 2003-05		Mark Farino, 1981-82		Tyler Brenneman, 2011-12		John Mulfur, 2001-02	
Duncan Swezey, 2006-09		Will DeRiso 1994		Kevin Quigley, 1981	14	Drew Peters, 2003-06	
Taylor Tripucka, 2010-11		Revere La Noue, 1996, 98-99		Mike McCusker, 1982	14	Brett Vecchio, 2007	
John Scioscia, 2012		Patrick O'Toole, 2004		Tony Rettino, 1983-86		Patrick Maloney, 2008	
John DaCosta, 1990	3	George Porter, 1983-84		Mike Quigley 1987		Sean Rogers, 2009-12	
Tom Grote, 1983-86	٠,	Chris Sfarzo, 1991-92		Mike Sennett, 1988		John Murphy, 1981	19
John Flickinger 1987		Tim Kearney, 1995		Chris Nelson, 1989-92		John Wilson, 1982-85	17
Pat Jank, 1981-82		Mike Richtsmeier 2000		Kevin Lynyak, 1993-95		John Flickinger, 1986	
Garrett Reilly, 1991-94		John Souch, 2001-03		Jimmy Keenan, 1996-98		Mike Stevens 1987	
Will DeRiao 1995-97		Patrick O'Toole, 2005-07		Tom Glatzel, 1999-01		Pete Gillin, 1988, 90-91	
Devin Ryan, 2000-2002		Tom Connor, 2008-11		Frank Matarazzo, 2002-03		Billy Gallagher, 1992	
Collin Fatti, 2003-05		Alex Eaton, 2012		Anson Fraser, 2005-08		Mark Hexamer, 1993	
Dan Gibson, 2006-09		Jim Hennigan, 1981	9	Taylor Tripucka, 2009		Tim Kearney 1994	
Adam Felicetti, 2010		Brian McKeon, 1982-84		Michael Rogers, 2011-12		Burke Hayes, 1996-98	
Nicholas Beattie, 2011-12		John McLachlan, 1987		Rick Wozniak, 1983	15	John Harvey, 1999	
Marty McManus, 1981-83	4	Billy Gallagher, 1992		Joe Zonies, 1984		Kurt MacLaurin, 2000	
Wally Stack, 1984-87		Jamie Bauersmith, 1996-98		Ed Phillips, 1985		Travis Wells, 2001-03	
Glenn Cocoman, 1989		Thomas Lanahan, 1985		Rob Lynn, 1987-90		Frank Matarazzo, 2004-05	
Rob Williamson, 1990		A.J. Wright, 2000-02		Mike Moser, 1991		Davey Melera, 2006-09	
Tom O'Brien, 1991-93		Matt Ryan, 2003-06		Kevin Mahoney, 1993		Tyler Kimball, 2010-12	
Greg Glenday, 1994-96		Mike Creighton, 2007-10		Doug Burns, 1994-96		Chuck Neff, 1981	20
Ned Webster, 1997-99		Edison Parzanese, 2011		Mike Shulof, 1997		Kevin Rooney, 1982-85 Jeff Salamon, 1987, 89-90	
Stedman Oakey, 2000 Mike Richtsmeier 2001		Matt Miller, 2012 Kevin Campion, 1981	10	Connor Pett, 1998		John Kennedy, 1988	
Dan Berger, 2003-04		Bob Cozzie, 1982	10	Brian Larimer, 1999 Travis Wells, 2000		John Titterton, 1989	
Bill Liva, 2005-07		Bob Carillo, 1983-85		Mike Fries, 2001-03		Dan Gutrich, 1992	
Tim Bemer, 2008-11		Kevin O'Connor, 1986-89		Matt Malakoff, 2004-05		Bill Hogan, 1994-95	
Stephen O'Hara, 2012		Tom O'Brien, 1990		Kevin Cullinane, 2006-09		Mike Pfeffer, 1997-98, 2000-0	)1
Joe Gladue, 1981	5	Will Sutton, 1991-93, 95		Matt Ciambella, 2010		Sean Quigley, 2005	
Chris Wilson, 1982-83	٠ ا	Dan Butler, 1995-98		Ryan Foley, 2011-12		Regis McDermott, 2006	
Dave O'Neill, 1984-87		Todd Ulrich, 1999-2001		Dave Lewis, 1981-82	16	Sean Callinan, 2007-08	
Chris Rowley, 1988-90		Steve Clagett, 2002-04		Mike Rice, 1983-86		Ryan Alexander, 2010	
Rob Williamson, 1991-93		Sean Dougherty, 2005-08		Jim Boylan, 1987		Nick Ossello, 2012	
Kevin Mahoney, 1994-96		Bobby Smith, 2009-12		Mark Brady, 1988		Tracy Cotter, 1981-83	21
Byran Welch, 1997		Steve Hoey, 1981	11	Randy Colley, 1991-92		Scott Brenton, 1984-85	
John Flandina, 1999-01		Chuck Calderaro, 1982		Rob Tobin, 1993		Mark Rizzieri, 1986-88	
John Mulfur, 2003-04		Joe Franklin, 1983-86		Ben Harries, 1994		Scott Musa, 1989-92	
James Severin, 2005-06		Jeff Glazier, 1987-89		Ned Webster, 1995		Steve Manley, 1993-94	
Adam Felicetti, 2007-08		Tom Duane 1990		Ben Savage, 1996-99		Mike Seaman, 1995-98	
Colt Power, 2009-12	_	Kevin Murphy, 1991-94		Keith Parendo, 2000		Chad DeBolt, 1999-02	
Art Brady, 1985	6	Alex Cade, 1995-98		Brian Flatley, 2002		D.J. Driscoll 2003-05	
Mike Catenacci, 1994-95		Mike Adams, 1999-01		Steve Panos, 2003-06		Bill Delaney, 2006	
Tim Dempsey, 1987		Stewart Crosland, 2002-05		Regis McDermott, 2007-09		Jake Marmul, 2008-11	
Jerry Levesque, 1981-82		Brannon Halvorsen, 2006-07		Steve Murphy, 2010-12	17	Logan Connolly, 2012 William Shay, 1982-85	
Bo Perriello, 1990-93 Bob Tripp, 1983		Neal Hicks, 2008-10 Pat Cotter, 2011-12		Bob Durgin, 1981 Joe Hart, 1982-85	17	Warren Sanger, 1986	22
Vince Vitale, 1988		Tom Pace, 1982-83	12	John Burtis 1986-88		Brendan Max, 1987	
Tom Duane, 1989		Bob Winn, 1984-85	12	Tom Carroll, 1991-93		Steve Manley, 1991-1992	
Stedman Oakey, 1997-1999		Doug Spencer, 1986-89		Billy Gilfillan, 1994-96		Billy Gallagher, 1993	
		3g spence, 1700 07				,	


Anthony Reid, 1995-1996	
Mike Quigley, 1988-90	
Dave Rubano, 1998-2000	
Hani Rimlawi, 2001	
Nick Petcoff, 2002-04	
Taylor Clagett, 2005	
Will Yeatman, 2007-08	
Devon Dobson, 2009-12	
James Calcagini, 1984	23
Frank O'Brien 1985-87	
Brian Schirf, 1989-92	
Andy Scollan, 1993-96	
Brian Flatley, 1999-00	
Eric Simon, 2001-03	
Ryan Cunn, 2004-07	
Taylor Clagett, 2008	
Pat Cotter, 2010	
Matt Miller, 2011	
Connor McCollough, 2012	
Don Gayhardt, 1984	24
Thomas Lanahan, 1986-88	
Doug Murray, 1989-92	
Brian Erickson, 1993-96	
Adam Sargent, 1997	
Eric Keppeler, 2009-12	
Art Brady, 1986-88	25
Steve Linehan, 1981-82	23
Dan Burns, 1982-85	
Brian Sapp, 1983	
Matt Umscheid, 1990-91	
Marc Dagualo, 1990-91	
Marc Pasquale, 1992-94 Adam Sargent, 1995	
Ray Cross, 1996-99	
Joe Nejman, 2000	
Kyle Frigon, 2001-03	
John Greaney, 2004-05	
Chip Lanser, 2007-10	
Brian Buglione, 2011-12	
Sean Corscadden, 1981-83	26
Jim Shields, 1984-87	
Brian Mayglothing, 1990-92	
Anthony Reid, 1994	
Sean Meehan, 1996-99	
John Souch, 2000	
	1-02
Timothy Brooks Hartnett, 200	1-02
Timothy Brooks Hartnett, 200 Brian Hubschmann, 2003-07	1-02
Timothy Brooks Hartnett, 200 Brian Hubschmann, 2003-07 Dan Scolaro, 2008	1-02
Timothy Brooks Hartnett, 200 Brian Hubschmann, 2003-07 Dan Scolaro, 2008 Matt Ciambella, 2009	1-02
Timothy Brooks Hartnett, 200 Brian Hubschmann, 2003-07 Dan Scolaro, 2008 Matt Ciambella, 2009 Ryan Foley, 2010	1-02
Timothy Brooks Hartnett, 200 Brian Hubschmann, 2003-07 Dan Scolaro, 2008 Matt Ciambella, 2009 Ryan Foley, 2010 Jim Marlatt, 2011-12	
Timothy Brooks Hartnett, 200 Brian Hubschmann, 2003-07 Dan Scolaro, 2008 Matt Ciambella, 2009 Ryan Foley, 2010 Jim Marlatt, 2011-12 Steve Pearsall, 1981	1-02
Timothy Brooks Hartnett, 200 Brian Hubschmann, 2003-07 Dan Scolaro, 2008 Matt Ciambella, 2009 Ryan Foley, 2010 Jim Marlatt, 2011-12 Steve Pearsall, 1981 Kevin Smith, 1981-84	
Timothy Brooks Hartnett, 200 Brian Hubschmann, 2003-07 Dan Scolaro, 2008 Matt Ciambella, 2009 Ryan Foley, 2010 Jim Marlatt, 2011-12 Steve Pearsall, 1981 Kevin Smith, 1981-84 John Burtis 1985	
Timothy Brooks Hartnett, 200 Brian Hubschmann, 2003-07 Dan Scolaro, 2008 Matt Ciambella, 2009 Ryan Foley, 2010 Jim Marlatt, 2011-12 Steve Pearsall, 1981 Kevin Smith, 1981-84 John Burtis 1985 David Kidder, 1986-88	
Timothy Brooks Hartnett, 200 Brian Hubschmann, 2003-07 Dan Scolaro, 2008 Matt Ciambella, 2009 Ryan Foley, 2010 Jim Marlatt, 2011-12 Steve Pearsall, 1981 Kevin Smith, 1981-84 John Burtis 1985 David Kidder, 1986-88	
Timothy Brooks Hartnett, 200 Brian Hubschmann, 2003-07 Dan Scolaro, 2008 Matt Ciambella, 2009 Ryan Foley, 2010 Jim Marlatt, 2011-12 Steve Pearsall, 1981 Kevin Smith, 1981-84 John Burtis 1985 David Kidder, 1986-88 Lance Scott, 1989 Tom Carroll, 1990	
Timothy Brooks Hartnett, 200 Brian Hubschmann, 2003-07 Dan Scolaro, 2008 Matt Ciambella, 2009 Ryan Foley, 2010 Jim Marlatt, 2011-12 Steve Pearsall, 1981 Kevin Smith, 1981-84 John Burtis 1985 David Kidder, 1986-88 Lance Scott, 1989 Tom Carroll, 1990 Billy Ahmuty, 1991-94	
Timothy Brooks Hartnett, 200 Brian Hubschmann, 2003-07 Dan Scolaro, 2008 Matt Ciambella, 2009 Ryan Foley, 2010 Jim Marlatt, 2011-12 Steve Pearsall, 1981 Kevin Smith, 1981-84 John Burtis 1985 David Kidder, 1986-88 Lance Scott, 1989 Tom Carroll, 1990 Billy Ahmuty, 1991-94	
Timothy Brooks Hartnett, 200 Brian Hubschmann, 2003-07 Dan Scolaro, 2008 Matt Ciambella, 2009 Ryan Foley, 2010 Jim Marlatt, 2011-12 Steve Pearsall, 1981 Kevin Smith, 1981-84 John Burtis 1985 David Kidder, 1986-88 Lance Scott, 1989 Tom Carroll, 1990 Billy Ahmuty, 1991-94	
Timothy Brooks Hartnett, 200 Brian Hubschmann, 2003-07 Dan Scolaro, 2008 Matt Ciambella, 2009 Ryan Foley, 2010 Jim Marlatt, 2011-12 Steve Pearsall, 1981 Kevin Smith, 1981-84 John Burtis 1985 David Kidder, 1986-88 Lance Scott, 1989 Tom Carroll, 1990	
Timothy Brooks Hartnett, 200 Brian Hubschmann, 2003-07 Dan Scolaro, 2008 Matt Ciambella, 2009 Ryan Foley, 2010 Jim Marlatt, 2011-12 Steve Pearsall, 1981 Kevin Smith, 1981-84 John Burtis 1985 David Kidder, 1986-88 Lance Scott, 1989 Tom Carroll, 1990 Billy Ahmuty, 1991-94 Todd Rassas, 1995-98 Chris Fallon, 1999-02	
Timothy Brooks Hartnett, 200 Brian Hubschmann, 2003-07 Dan Scolaro, 2008 Matt Ciambella, 2009 Ryan Foley, 2010 Jim Marlatt, 2011-12 Steve Pearsall, 1981 Kevin Smith, 1981-84 John Burtis 1985 David Kidder, 1986-88 Lance Scott, 1989 Tom Carroll, 1990 Billy Ahmuty, 1991-94 Todd Rassas, 1995-98 Chris Fallon, 1999-02 Craig Bishko, 2003-05	
Timothy Brooks Hartnett, 200 Brian Hubschmann, 2003-07 Dan Scolaro, 2008 Matt Ciambella, 2009 Ryan Foley, 2010 Jim Marlatt, 2011-12 Steve Pearsall, 1981 Kevin Smith, 1981-84 John Burtis 1985 David Kidder, 1986-88 Lance Scott, 1989 Tom Carroll, 1990 Billy Ahmuty, 1991-94 Todd Rassas, 1995-98 Chris Fallon, 1999-02 Craig Bishko, 2003-05 Ryan Hoff, 2006-09 Tyler Andersen, 2010-12 Mike Quinn, 1981-84	27
Timothy Brooks Hartnett, 200 Brian Hubschmann, 2003-07 Dan Scolaro, 2008 Matt Ciambella, 2009 Ryan Foley, 2010 Jim Marlatt, 2011-12 Steve Pearsall, 1981 Kevin Smith, 1981-84 John Burtis 1985 David Kidder, 1986-88 Lance Scott, 1989 Tom Carroll, 1990 Billy Ahmuty, 1991-94 Todd Rassas, 1995-98 Chris Fallon, 1999-02 Craig Bishko, 2003-05 Ryan Hoff, 2006-09 Tyler Andersen, 2010-12 Mike Quinn, 1981-84	
Timothy Brooks Hartnett, 200 Brian Hubschmann, 2003-07 Dan Scolaro, 2008 Matt Ciambella, 2009 Ryan Foley, 2010 Jim Marlatt, 2011-12 Steve Pearsall, 1981 Kevin Smith, 1981-84 John Burtis 1985 David Kidder, 1986-88 Lance Scott, 1989 Tom Carroll, 1990 Billy Ahmuty, 1991-94 Todd Rassas, 1995-98 Chris Fallon, 1999-02 Craig Bishko, 2003-05 Ryan Hoff, 2006-09 Tyler Andersen, 2010-12	27
Timothy Brooks Hartnett, 200 Brian Hubschmann, 2003-07 Dan Scolaro, 2008 Matt Ciambella, 2009 Ryan Foley, 2010 Jim Marlatt, 2011-12 Steve Pearsall, 1981 Kevin Smith, 1981-84 John Burtis 1985 David Kidder, 1986-88 Lance Scott, 1989 Tom Carroll, 1990 Billy Ahmuty, 1991-94 Todd Rassas, 1995-98 Chris Fallon, 1999-02 Craig Bishko, 2003-05 Ryan Hoff, 2006-09 Tyler Andersen, 2010-12 Mike Quinn, 1981-84 Steve Tomasso, 1986	27

Ken Yanicky, 1997	
Rick Aznar-Beane, 1998	
Dan Berger, 2001-02	
Brian Boyle, 2004	
Michael Podgajny, 2005	
Neal Hicks, 2007	
Zach Brenneman, 2008-11 Conor Doyle, 2012	
David Maloney, 1982-83	
Chris Wilson, 1984	29
John Krueger, 1985	
John Olmstead, 1986-89	
Mark Macheca 1990	
Mark Hexamer, 1991-92	
Tim Zaino, 1993	
Pete Snyder, 1995	
Sean Erickson, 1997-99	
Brennan Creaney, 2001	
Dan Straka, 2002-04	
Alex Wharton, 2005-08 Ben Ashenburg, 2009	
Andy Will, 2010-12	
Dan Charhut, 1981	30
Jamie Engels, 1982	30
Dwayne Hicks, 1983-85	
Jim Fallon, 1986-87	
Chip Lonsdale, 1990-93	
Jimmy Keenan, 1995	
Mike Adams, 1998	
Devin Ryan, 1999	
Kevin Dugan, 2000-01	
Matt Malakoff, 2002-03	
Joey Rallo, 2004	
Dan Scolaro, 2005-07 David Earl, 2008	
Jake Brems, 2009-12	
Maurice Beshlian, 1981	31
Brian McHugh, 1987-90	31
Jeff Taddeo, 1991-92	
Billy Gilfillan, 1993	
Dave Cashen, 1994-97	
Taylor Matthews, 2002-05	
D.J. Driscoll, 2006	
Bill Delaney, 2007	
Colin Igoe, 2008-11	
Liam O'Connor, 2012	
William Zoccola, 1981 John Sullivan, 1982	32
Justin Driscoll, 1983	
Mark Steranka, 1984	
John Capano, 1988-91	
Mark Carolin, 1992	
Bill Leisen, 1993	
A.J. Wright, 1999	
Eric Simon, 2000	
Chris Masterson, 2001-04	
John Duffy, 2005-07	
Sam Barnes, 2008-11	
Henry Williams, 2012	
Steve Pearsall, 1982-84	33
John McNicholas, 1985-88	
Mike Stevens, 1989-90	
Robbie Snyder, 1991-94 Jason Pett, 1995	
Aaron McCann, 1998-99	
Andrew Coleman, 2001-02	

Chris Jarvis, 2003	
Ross Zimmerman, 2005-08	
David Earl, 2009-11	
Ryan Mix, 2012	_
Carl Lunblad, 1981	34
William Veranka, 1983	
Dick Milone, 1984, 86-87	
Warren Sanger, 1988-1989	
Pete Senger, 1990-93	
Todd Ulrich, 1998 Nick Petcoff, 2001	
Craig Bishko, 2002	
Jim Morrison, 2003-05	
Michael Podgajny, 2006-08	
Jim Walters, 2009-10	
Donald Keough, 2011	
John Walsh, 1983-84	35
Joe Minutoli, 1990-91	"
Mike Iorio, 1992-95	
Stephen Sepeta, 1996-99	
Bill Bonde, 1981-82	
Randy McDonald, 1985-88	
Mike Hagerty, 2002-05	
John Greaney, 2006-07	
Kevin Ridgway, 2008-11	
Will Gilmartin, 2012	
Steve Cloud, 1982-85	36
Andy Oatway, 1985-87	
Mike Livingston, 1990-91	
Mike Maroney, 1993 Mike O'Connor, 1994	
Dave Notarangelo, 1995 John Harvey, 1998	
David Bone, 2000	
Steve Clagett, 2001	
Brian Giordano, 2002-05	
Taylor Clagett, 2006-07	
Dan Schmitt, 2008-10	
Ryan Mix, 2011	
Kyle Runyon, 2012	
John Walsh, 1982	37
Jim Fallon, 1984-85	
John Sullivan, 1987	
Dave Barnard, 1988-91 Greg Glenday, 1993	
Jason Pett, 1992, 94	
Burke Hayes, 1995	
David Biddison, 1996-99	
Timothy Brooks Hartnett, 2000 Will Shearer, 2002	
Brandon Schulteis, 2003	
J.R. Stahl, 2004-05	
Ryan Alexander, 2009	
Matt Miller, 2010	
Stephen O'Hara, 2011	
William Veranka, 1982	38
Tom Calcagnini, 1984	30
Tom Fredericks, 1985	
Mark Healy, 1986	
Mike Brennan, 1987	
Kevin Patrick, 1990-91	
Pete Synder, 1992-94	
Keith Parendo, 1999	
William Sullivan, 2003	
Jim Morrison, 2002	
John Duffy, 2004	

N: 1   D   W: 2000 40	
Nicholas Beattie, 2009-10	
John Scioscia, 2011 Jack Near, 2012	
Brian Sapp, 1982	
Mark English, 1983	39
David Maloney, 1984	
Kevin Cullian 1985	
Joe Mattio, 1990	
Kevin Lynyan, 1992	
Jamie Bauersmith, 1995	
Matt Leisen, 1999-02	
James Severin, 2004	
Kevin Randall, 2009-12	
Dave Roop, 1982	40
Mike Sennett, 1989-91	
Ryan Jewell, 1992-95	
David Ulrich, 1998	
Mickey Blum, 2001-04	
Sam Barnes, 2007	
Brant Howell, 2008-10	
Dan Schmitt, 2011	
Andrew Gleason, 2012	
Tom Regan, 1982	41
Brian Flatley, 1998	
Paul Cappelli, 2001	
William Sullivan, 2004 Taylor Tripucka, 2008	
Michael Rogers, 2009	
Quinn Cully, 2010-12	
Dave Rubano, 1997	42
Tom Glatzel, 1998	42
John Doughtery, 1999	
Owen Mulford, 2001-04	
Scott Rodgers, 2006-10	
Matthew Collins, 2011-12	
Tim Wolf, 1982	43
Chris Young, 1998-2001	
Collin Fatti, 2002	
Brennan Halvorsen, 2004-05	
Sloan Smith, 2006-08	
Andrew Gleason, 2009-11	
Adam Sargent, 1996	44
Kevin Higgins, 1997-2000	
Stewart Crossland, 2001	
Tyler Krummenacher, 2002-0	)5
Peter Christman, 2006-09	
Ben Ashenburg, 2010-12	
Bob Trocchi, 1983-85	45
Dave Carey, 1987-90	
Owen Asplundh, 1999	
Mike Fries, 2000	
Kevin Schoneck, 2002	
Daniel Hickey, 2003-06	
Max Pfeifer, 2010-12	46
Sloan Smith, 2005	46
Brendan Moore, 2007-11	
Bill Liva, 2004	47
Dave Caperna, 2007-08 Connor Greissing, 2009	
<b>J</b> .	
Michael Shepardson, 2011 Liam O'Connor, 2011	48
Chris Prevoznik, 2011	49
Lucius Polk, 2004-07	
Andrew Irving, 2008-11	50
Ryan Smith, 2012	
.,	

## **Yearly Results**



Attackman Joe Franklin was the top offensive player in the first decade of Notre Dame varsity lacrosse, finishing his career in 1986 with 119 goals and 42 assists.

#### 1981

#### (6-6, MLA: 5-5) Coach: Rich O'l eary

Coacii	COACH: NICH O Lealy						
Captai	ns: Moe Beshlian, Carl Lunbl	ad, Tim Mich	els				
3/14	Radford	Α	W	17	5		
3/20	Morgan State	Α	L/ot	12	13		
4/3	Ohio Wesleyan +	Н	L	5	17		
4/5	Denison +	Н	L	4	16		
4/8	Michigan State +	Α	W	12	4		
4/11	Wooster+	Α	W	6	5		
4/16	Ohio State +	Н	L	6	9		
4/18	Ashland +	Н	L	9	10		
4/22	Michigan State +	Н	W	8	5		
4/25	Kenyon +	Н	W/ot	10	9		
4/30	Ohio State +	Α	L	9	10		

#### 1982

Ashland +

#### (9-6, MLA: 7-3) **MLA University Division Champions**

Coach	: Rich O'Leary		•		
	ins: Dave Lewis, Mike Lynch				
3/15	Georgetown	Α	W	17	8
3/17	Mt. St. Mary's	Α	L	4	14
3/20	Loyola	Α	L	10	27
3/21	Ohio State	N	W	14	10
	(Baltimore, Md.)				
3/31	Michigan State +	Α	W	9	4
4/3	Ohio Wesleyan +	Α	L	9	12
4/8	Ashland +	Н	W	12	7
4/10	Wooster +	Н	W	12	6
4/15	Ohio State +	Α	L	10	14
4/17	Kenyon +	Н	W	17	8
4/21	Denison +	Н	L	10	15
4/24	Ashland +	Α	W	17	9
4/28	Ohio State +	Н	W	21	13
5/1	Michigan State +	Н	W	11	7
5/9	Denison	Α	L	9	19
	(MLA Championship)				

#### 1983

#### (6-7 MI A· 5-4)

	(0-7,1	VILM. J-4)
Coach:	: Rich O'Leary	
Captai	ns: Sean Corscadden, Tracy	Cotter, Dan Pa
2/12	Valo	

3/13	Yale	A	L	5	17
3/19	Duke	A	L	5	13
3/26	Kenyon +	Н	W	15	5
3/27	Lake Forest	Н	W	15	7
4/2	C.W. Post	Α	L	6	15
4/6	Ohio State +	Α	L/ot	10	11
4/9	Mt. Union +	Н	W	28	4
4/12	Michigan State +	Α	W	7	6
4/16	Ohio Wesleyan +	Н	L	12	14
4/19	Wittenberg +	Н	W	18	1
4/21	Wooster +	A	L	16	22
4/23	Denison +	Α	L	10	11
4/30	Oherlin +	Н	W	19	2

#### 1984

#### (9-3, MLA: 8-1) **MLA Champions**

#### Coach: Rich O'Leary Captains: Steve Pearsall, Mike Quinn, Kevin Smith

3/21	Duke	A	L	5	8
3/23	William & Mary	A	L	6	16
3/25	Georgetown	A	W	11	5
3/31	Kenyon +	A	W	17	7
4/4	Lake Forest +	A	W	11	5
4/7	Ohio Wesleyan +	A	L	5	12
4/10	Mt. Union +	A	W	15	0
4/14	Wooster +	Н	W	11	6
4/18	Wittenberg +	A	W	23	4
4/25	Denison +	Н	W	12	11
4/28	Ohio State +	Н	W	17	4
5/5	Michigan State +	Н	W	11	10

#### 1985

#### (9-7, GLC: 5-0, MLA: 7-2) **MLA Great Lakes Conference Champions**

#### Coach: Rich O'Leary Captains: Justin Shay, Bob Trocchi

4/28

5/1

5/4

Wittenberg +

Ohio State +

Michigan State +

3/18	Vermont	A	W	8	6
3/21	Duke	A	L	4	18
3/23	Loyola	A	L	7	13
3/24	New Hampshire	N	L	3	12
	(Baltimore, Md.)				
3/27	Lake Forest +	Н	W	9	2
3/30	Kenyon ~	Н	W	14	8
4/3	Radford	Н	W	11	7
4/6	Holy Cross	A	L	7	8
4/8	Stony Brook	A	L/ot	12	13
4/10	Mt. Union +	Н	W	23	2
4/13	Wooster ∼	A	W	15	10
4/20	Denison ~	A	L	9	16
4/27	Ohio Wesleyan ~	Н	L	4	16

18 3

10 4

15

#### 1986

#### (9-4, GLC: 5-1, MLA: 7-2)

#### **MLA Great Lakes Conference Champions**

#### Coach: Rich O'Leary Captains: Tom Grote, Mike Rice

Lapta	aptanis. Ioni diote, mine nice							
3/14	VMI	A	W	15	9			
3/26	Washington & Lee	A	L	9	13			
3/28	Radford	A	W	9	6			
3/31	William & Mary	A	L	3	12			
1/5	Wooster ~	Н	W	11	7			
1/11	Mt. Union +	A	W	17	6			
1/12	Kenyon ~	A	W	11	7			
1/15	Lake Forest +	A	W	7	6			
1/19	Denison ~	Н	W	14	11			
1/25	Wittenberg +	A	W	11	6			
1/26	Ohio Wesleyan ~	A	L	5	17			
1/30	Ohio State +	Н	W	13	9			
:b	Michigan Ctata	Ш	- 1	11	12			

#### 1987

### (6-5, GLC: 3-1, MLA: 4-3)

COACH:	NICII O LEGIY				
Captain	s: Dave O'Neill, Wally Stack				
3/16	Radford	Α	W	12	3
3/18	Washington & Lee	Α	L	10	13
3/21	Villanova	N	L	6	7
	(Long Island, N.Y.)				
3/28	Colgate	N	W	11	10
	(Geneva, N.Y.)				
4/11	Kenyon ~	Α	W	15	11
4/15	Lake Forest +	Н	W	10	4
4/18	Denison ~	Α	L	8	14
4/25	Ohio Wesleyan ~	Н	L	5	17
4/26	Wittenberg +	Н	W	26	1
4/29	Michigan State +	Α	L	5	16
5/2	Ohio State +	Α	W	16	11

#### 1988

#### (10-4, GLC: 3-1, MLA: 5-3) MLA Great Lakes Conf. Tri-Champions

### Coach: Rich O'Leary

Captair	<b>is:</b> Tom Lanahan, John McNichol	as, Art Br	ady		
3/15	Colorado College	Α	W	10	7
3/17	Air Force	Α	L	8	14
3/29	Colorado	N	W	15	3
	(Colorado Springs, Colo.)				
3/26	Wooster ~	Н	W	14	4
3/29	Michigan	Α	W	17	7
4/1	Lake Forest	Α	W	11	6
4/9	Kenyon ~	Α	W/ot	7	6
4/13	Lake Forest +	Н	W	11	7
4/19	Denison ~	Н	L	6	14
4/21	Wittenberg +	Α	W	14	6
4/23	Ohio Wesleyan ~	Α	L	1	17
4/27	Michigan State +	Н	W	10	7
4/30	Ohio State +	Н	L	4	6

	19	89					199	2					199	5			
Coach:	( <b>7-6, GLC: 1</b> - Kevin Corrigan	-2, MLA: 4	-3)				(10-5, GLC: 2-1 NCAA Tournamer						(9-5, GWL NCAA Tournament		rfinali	st	
	<b>ns:</b> John Olmstead, Kevin O'	Connor, Doug	Spencer				Great Lakes Confer			ns			GWLL Cha		·······	•	
3/8	Stony Brook	A	Ĺ	7	8	Coach	: Kevin Corrigan					Coach	: Kevin Corrigan				
3/11	Georgetown	N	L	7	9	Capta	<b>ins:</b> Doug Murray, Chris Nelson,	Brian Schi	rf, Mike S	ullivan		Captai	<b>ins:</b> Randy Colley, Billy Gallaghe	er, Mike Ior	0		
2/40	(Hempstead, N.Y.)					3/1	St. Bonaventure	Н	W	23	4	2/26	(17) Penn State (16)	Α	L	14	
3/18	Penn State	A	L	1	9	3/7	Villanova	N	L	10	14	3/5	(17) North Carolina (7)	A	L	8	
3/19	Lehigh	N	W	10	8		(Philadelphia Lacrosse Classic		,			3/12	(17) UMBC	A	W	11	
2/25	(State College, Pa.)		w	17		3/11	UMBC	A	L	7	13	3/14	(17) Princeton (4)	N	L	4	
3/25 3/29	Hartford Air Force	H H	W	17 10	4 7	3/14	Georgetown	A	L	6	10	3/19	(17) Villanova	H	W	15	
3/29 4/1	Wooster ~	П A	W	8	7	3/18	Lake Forest	Н	W	26	3	3/26	(17) Hobart (18)	Н	W	10	
4/1	Kenyon ~	H	W	0 14	7	3/28	Hofstra (19)	H	W	12	9	4/1	(17) Butler +	H	W	7	
4/12	Lake Forest +	A	W	14	1	3/31	Ohio Wesleyan ~	A	W	11	5	4/8	(17) Harvard (15)	Н	W	15	
4/15	Denison ~	A	W	8	5	4/4 4/11	Denison ~ Mt. St. Mary's	H	W	17 13	5 3	4/13 4/22	(14) Air Force +	H A	W L	16 9	
4/22	Ohio Wesleyan ~	H	ï	5	18	4/11	,	Н	W	14	3	4/22	(11) Massachusetts (14) (14) Michigan State +	A	W	13	
4/26	Michigan State +	Ä	Ĺ	7	9	4/13	Stony Brook Air Force +	П A	W	15	3 10	5/6	(14) Michigan State + (13) Ohio State +	A	W	13 19	
4/29	Ohio State +	A	Ĺ	5	7	4/10	Air Force + Denver	A	W	25	4	5/13	(15) Duke (5)	A	W	12	
1/2/			-	,	,	4/25	Ohio State +	Н	W	12	6	3/13	(NCAA Tournament 1st Roun		VV	12	
	19	90				5/1	Michigan State +	H	L	13	14	5/20	(15) Maryland (4)	iu) A	L	11	
	(9-7, GLC: 3-	-0, MLA: 5	-2)			5/10	Johns Hopkins (5)	A	i	7	15	3/20	(NCAA Tournament Quarterf			- 11	
	NCAA Tournam		-			3/10	(NCAA Tournament 1st Roun			,	IJ						
	Great Lakes Conf												199	6			
Coach:	Kevin Corrigan						199	3					(9-4, GWL	L: 4-0)			
	ns: Dave Carey, Mike Quigley	ı					(11-3, GLC: 3-0	, MLA: 3	3-1)				NCAA Tournamei		Round		
3/3	Canisius	Н	W	19	7		NCAA Tournamer						GWLL Cha				
3/6	Radford	Н	W	10	8		Great Lakes Confer	ence Ch	ampio	ns		Coach	: Kevin Corrigan				
3/10	Villanova	Α	L	5	13	Coach	: Kevin Corrigan		р				ins: Todd Bialous, Brian Ericksor	n. Grea Gle	ndav		
3/17	Loyola (3)	Α	L	3	18		<b>ins:</b> Ed Lamb, Chris Parent, Bo P	erriello				3/2	(12) Loyola (6)	,, н Н	, L	7	
3/18	Adelphi	N	L	5	16	2/27	Canisius	Н	W	21	5	3/9	(16) UMBC	N	W	14	
	(Baltimore, Md.)					3/6	Hofstra	Α	W	9	8	3/12	(15) Villanova	Α	W	8	
3/24	Wooster ∼	Н	W	12	8	3/11	Mt. St. Mary's	Α	W	15	11	3/16	(15) Air Force +	Α	W	13	
3/30	Air Force	N	W	12	11	3/13	New Hampshire	N	W	17	7	3/23	(12) Butler +	Α	W	11	
	(San Diego, Calif.)					3/20	UMBC (19)	Н	W	16	4	3/30	(12) Hobart (15)	Α	W/ot	6	
3/31	San Diego St.	A	W	18	10	3/27	(16) Hobart	Н	W/ot	15	14	4/6	(11) Harvard (12)	Α	W/ot	7	
4/4	Kenyon ~	A	W	11	3	3/29	(16) Butler	Н	W	22	11	4/8	(11) Dartmouth (20)	A	W	14	
4/7	Denison ~	H	L	6	7	4/3	(14) Georgetown (15)	Н	W	13	10	4/13	(7) North Carolina (5)	Н	L	10	
4/10	Lake Forest +	H	W	22	8	4/9	(12) Duke (9)	A	L	7	13	4/20	(6) Massachusetts (15)	Н	L	5	
4/14	Cornell (16)	A	L L	8	14	4/15	(16) Air Force +	Н	W	12	9	4/27	(11) Michigan State +	Н	W	12	
4/21 4/28	Ohio Wesleyan ~	A H	W	6 14	16 11	4/17	(16) Ohio Wesleyan ~	Н	L	8	13	5/4	(11) Ohio State +	Н	W	13	
4/28 5/2	Ohio State + Michigan State +	Н	W	12	6	4/24	(16) Ohio State +	A	W	11	7	5/12	(11) Johns Hopkins (9)	. N	. L	7	
5/16	(17) Harvard (5)	A	L	3	9	5/1	(16) Michigan State +	A	W	13	11		(NCAA Tournament 1st Roun	d; Annapo	is, Md.)		
J/ 10	(NCAA Tournament 1st Ro		L	J	,	5/15	(15) Virginia (5)	A	L	9	19		199	7			
							199	4					(9-3, GWL	I • 5-U/			_
	19	91					(10-2, GW	1:3-0)					NCAA Tournamei		Suund		
	(7-7, GLC: 2-	-1, MLA: 4	-2)				NCAA Tournamer		Round				GWLL Cha		tounu		
	Kevin Corrigan						GWLL Chai		iouiiu			Coach	: Kevin Corrigan	iiipiviis			
Captai	<b>ns:</b> Dave Barnard, Eamon Mo	cAnaney, Mike	e Sennet	t		Coach	: Kevin Corrigan	iipioiis					<b>ins:</b> Alex Cade, Dave Cashen,Wil	II DeRiso li	mmv Ke	enan	
3/2	Canisius	H	W	14	8		<b>ins:</b> Billy Ahmuty, Randy Colley,	Will Sutto	n			2/28	(14) Penn State (16)	A A	W	9	
3/9	Hofstra (16)	A	L	5	10	2/27	(17) Penn State (17)	H	W	12	9	3/11	(14) Delaware	A	W	15	
3/13	Radford	N	W	13	7	3/9	(17) Rutgers (15)	A	W/ot		7	3/15	(15) Loyola (13)	Ä	ï	11	
	(Charlottesville, Va.)					3/12	(17) Georgetown (12)	A	L	8	15	3/22	(14) Dartmouth	H	W	15	
3/16	Mt. St. Mary's	A	L	9	12	3/19	(17) New Hampshire	Н	W	14	4	3/29	(14) Hobart (12)	H	W/ot	10	
3/23	Loyola (3)	H	L	4	20	4/2	(16) Hobart	N	W	12	8	4/4	(13) Hofstra (4)	H	W	10	
3/27	Air Force	H	W	14	8		(Albany, N.Y.)					4/9	(8) Butler (19) +	Н	W	13	
3/30	Villanova	H	L	9	15	4/4	(16) Canisius	Α	W	14	7	4/17	(9) Air Force +	H	W	9	
4/6	Denison ~	A	W	15	10	4/9	(16) Adelphi	Н	W	16	15	4/20	(9) Massachusetts (11)	A	Ĺ	5	
4/13	Cornell (15)	H	L	3	10	4/12	(15) Butler	A	W	18	10	4/27	(10) Harvard (16)	Ĥ	W	13	
4/16	Wooster ~	A	W	13	7	4/16	(15) Air Force +	A	W	20	8	5/3	(9) Ohio State +	A	W	20	
4/20	Ohio Wesleyan ~	H	L	9	14	4/23	(15) Ohio State +	Н	W	19	10	5/11	(9) Loyola (6)	N	L	5	
4/23	Lake Forest +	A	W	18	4	4/29	(16) Michigan State +	Н	W*	12	11		(NCAA Tournament 1st Roun	d; Towson,	Md.)		
4/27	Ohio State +	A	W	11	7	5/14	(14) Virginia (5)	Α	L	4	23	1		,	,		
5/4	Michigan State +	A	L	8	10		(NCAA Tournament 1st Roun	d)				1					
						1											

### **Yearly Results**

	199	8					200	)1		
	(5-7, GWL	L: 2-1)					(14-2, GW	LL: 5-0)		
oach	: Kevin Corrigan						NCAA Tourname	nt Semif	inalist	
pta	<b>ins:</b> Alex Cade, Burke Hayes, Jim	nmy Keenar	n, Todd R	assas			GWLL Cha	mpions		
1	(13) Penn State (14)	H	W	14	9	Coach	: Kevin Corrigan			
8	(9) Denver	N	W	12	7		ins: Mike Adams, Kirk Howell, 1	om Glatzel.	David U	rio
9	(9) Air Force +	A	W	12	6	2/25	(11) Penn State (18)	Α.	W	
14	(11) Loyola (10)	N	L	8	16	3/4	(10) Pennsylvania	H	W	
21	(13) Rutgers	Н	L	12	13	3/9	(7) Rutgers (18)	Ä	W	
28	(18) Hobart (15)	N	L	7	11	3/14	(6) Virginia (7)	Ä	W	
2	(19) Ohio State +	Н	W	12	2	3/18	(6) Loyola (5)	Ä	W	
5	(19) Butler (15) +	Α	L	5	6	3/24	(2) Hofstra	Ä	L/ot	
11	(20) Georgetown (12)	A	L	7	13	4/1	(t7) Ohio State +	Ä	W	
19	Massachusetts (10)	Н	L	7	8	4/7	(7) Denver +	Ĥ	W	
25	Harvard (17)	A	Ĺ	6	9	4/9	(6) Air Force +	H	W	
2	Hofstra (9)	H	W	8	4	4/14	(6) Army	H	W	
	.,	_				4/18	(5) Butler +	H	W	
	199	9				4/22	(5) Fairfield +	Ä	W	
	(8-6, GWL	L: 3-1)				4/28	(3) Harvard	Н	W	
	NCAA Tourname		hund			5/13	(4) Bucknell (10)*	N	W	
	GWLL Tri-Ch					)/13	(NCAA Tournament 1st Rour			
a ch	: Kevin Corrigan	anipion	,			5/20	(4) Johns Hopkins (3)	iu, westi u N	W. W.	
	ins: David Biddison, Chris Dusse	au.				3/20	(NCAA Tournament Quarter			
рца 28	(19) Penn State (22)	au A	L	8	13	5/26	(4) Syracuse (2)	iliai, colley N	C   C   C   C   C   C   C   C   C   C	
5	(19) Denver +	Ĥ	W	17	9	3/20	(NCAA Tournament Semifina		-	
7	(19) Air Force +	H	W	16	2		(NCAA IOUIIIAIIICIIL JEIIIIIIII	ii, r istataw	ау, іч.л.,	
3	(19) Villanova	A	W	14	10		200	)2		
	. ,	A	Ľ	8	10		(5-8, GW	11.41		
20 27	(17) Loyola (1)	H	W	-					_	
	(17) Hobart	n H	W	10	8		GWLL Co-Cl	iampion	S	
30	(13) Butler (19) +		L/ot	8	7 10		: Kevin Corrigan			
3	(13)Hofstra (15)	A		8			ins: Chad DeBolt, John Flandin			rıç
10	(14) Georgetown (8)	H	L	-	12	2/24	(11) Penn State (16)	H	L/ot	
14	(14) Ohio State +	A	L	4	5	3/2	(11)Pennsylvania	A	L	
17	(14) Army	H	W	15	7	3/9	(20) Rutgers	Н	W	
24	(15) Massachusetts	A	W	9	7	3/12	(19) Virginia (4)	A	L	
	(13) Harvard	H	W	9	8	3/16	(19) Loyola (3)	Н	L/2ot	
6	(14) Georgetown (5)	, N	L	10	14	3/23	(18) Hofstra (12)	Н	L	
	(NCAA Tournament 1st Roun	a; lowson,	Ma.)			3/30	Denver +	A	W	
	200	0				4/2	Air Force +	A	W	
						4/7	Butler +	A	W	
	(10-4, GW					4/13	(20) Army	A	L	
	NCAA Tournament		finalis	t		4/21	Fairfield +	Н	L	
	GWLL Cha	mpions				4/27	Harvard	A	L/ot	
	: Kevin Corrigan					5/4	Ohio State (19) +	Н	W	
	ins: Patrick Darcy, Steve Fiamin						200	)3		
27	(14) Penn State (13)	H	W	10	4					
4	(12) Pennsylvania	A	L	7	10		(9-5, GWI			
11	(15) Denver +	A	W	12	8	١.,	GWLL Tri-Cl	nampion	S	
13	(14) Air Force +	A	W	10	6		: Kevin Corrigan			
18	(14) Loyola (3)	Н	L	2	12		ins: Steve Clagett, Eric Simon, J			
26	(13) Hofstra (12)	Н	L	7	8	2/23	(17) Penn State (16)	A	W	
1	(15) Ohio State +	H	W	13	4	3/1	(17) Pennsylvania (23)	Н	W	
3	(14) Butler +	A	W	12	11	3/8	(11) North Carolina (12)	A	W	
5	(13) Army (17)	A	W	10	5	3/11	(9) Virginia (1)	N	L	
9	(12) Villanova	Н	W	17	9		(Alexandria, Va.)			
2	(12) Fairfield +	Н	W	20	12	3/15	(9) Loyola (11)	Н	L	
0	(12) Harvard	Α	W	11	10	3/21	(11) Hofstra (t15)	A	L	
4	(13) Loyola (5)	N	W	15	13	3/23	(11) Hartford	N	W	
	(NCAA Tournament 1st Roun	d; Baltimor	e, Md.)				(Hempstead, N.Y.)			
1	(13) Johns Hopkins (4)	Α	L	11	15	3/30	(13) Denver +	Н	W	
	(NCAA Tournament Quarterf	inal; Baltim	ore, Md.			4/6	(15) Ohio State (19) +	A	ï	
		,	,			4/10	(20) Butler +	H	W	
						4/12	(20) Air Force +	H	W	
						4/19	(19) Fairfield +	Ä	W	
						4/26	(17) Harvard	H	W	

#### 2004

#### (7-5, GWLL: 4-1) Coach: Kevin Corrigan Captains: None (11) Penn State (17) 2/29 17 (5) Syracuse (3) 13 19 (5) North Carolina (9) 3/14 11 14 (10) Loyola (16) 3/20 L 13 3/24 (15) Hofstra (13) 19 11 3/31 (13) Ohio State (17) + 8 9 4/4 (13) Dartmouth 10 3 4/9 (18) Air Force + 12 2 4/11 (18) Denver (17) + 12 4/15 (14) Butler + W 15 5 4/18 (14) Fairfield + W 16 (12) Maryland (3) L/2ot 8 9

#### 2005

#### (7-4, GWLL: 3-2)

Coach	: Kevin Corrigan				
Captai	i <b>ns:</b> Stewart Crosland, Brian Gio	rdano, Jim	Morrison,	Chris I	Richez
3/2	(10) Penn State (21)	Α	W	14	6
3/5	(9) Cornell (10)	Α	L	10	11
3/12	(14) North Carolina (10)	N	W	9	7
	(The First 4 Invitational/Carso	n, Calif.)			
3/19	(9) Butler +	Н	W	22	6
3/26	(9) Hofstra (13)	A	W/2ot	9	8
3/28	(9) Villanova	A	W	11	7
4/2	(9) Dartmouth (19)	A	L	9	10
4/7	(11) Denver +	Н	L	6	9
4/10	(11) Air Force +	Н	W/ot	14	13
4/17	(14) Fairfield (20) +	Α	L	11	12
4/29	Ohio State	+A	W	16	5



Steve Fiamingo was a team captain on the 2000 Irish squad that captured the GWLL title and advanced to the quarterfinals of the NCAA Championship.

10

5/3

(18) Maryland (4)

	2000	6				4/27	(7) Ohio State (9)+	Н	W	17	12	1.	2011				
_	(10-5, GWL					5/2	(6) Quinnipiac	N	W	10	6		(11-3, BIG EAS	T: 5-1	)		
	NCAA Tournamen		Onund				(GWLL Semifinal; Birmingha						NCAA Tournament 0			ct	
Coach	Kevin Corrigan	LIHSLI	wuiiu			5/4	(6) Ohio State (10)	N	W	9	2	Coach	Kevin Corrigan	uui te	ı ııııuıı.		
	ns: D.J. Driscoll, Drew Peters						(GWLL Final; Birmingham, M			_	_		ns: Zach Brenneman, David Earl,	Kevin Ri	idoway A	Indrew	Irvina
2/26	(12) Penn State (14)	Н	W	8	4	5/11	(5) Colgate (10)	H	W/ot	8	7	2/20	(6) Duke (5)	N	W	12	7
3/4	(12) Cornell (8)	N	L	6	9		(NCAA Tournament 1st Roun			_		2/20	(Jacksonville, Fla.)		**	12	,
3/4	(Lisle, III.)	IN	L	U	,	5/18	(5) Syracuse (3)	N	L	9	11	2/27	(3) Penn State	A	W	6	2
3/11	(12) North Carolina	Н	W	9	7		(NCAA Tournament Quarterf	inal; Ithaca,	, N.Y.)20	09		3/6	(4) Drexel (16)	Н	W	11	7
3/14	(11) Villanova	A	W	10	7		200	19				3/12	(3) Denver (14)	Ä	W	10	9
3/18	(11) Bellarmine	A	W	8	2	I —						3/23	(3) Ohio State (20)	Н	W	8	7
3/25	(11) Hofstra (5)	A	Ľ	5	13		(15-1, GW					3/27	(3) Rutgers+	Ä	W	8	3
3/29	(11) Brown	Н	W	11	5		NCAA Tournamei	nt First F	Round			4/2	(2) Villanova+ (8)	Н	W	12	8
4/2	(11) Dartmouth	Н	W	8	7		GWLL Regular-Sea	ason Cha	mpio	n		4/10	(2) Georgetown+	H	W	7	6
4/2	(8) Butler +	A	W	9	8		<b>GWLL Tourname</b>	ent Chan	npion			4/16	(2) St. John's+	H	W	10	7
4/0 4/14	(9) Denver (18) +	A	L	5	8	Coach	Kevin Corrigan		•			4/23	(1) Providence+	A	W	14	3
4/14	(9) Air Force +	A	L	8	9	Captai	ns: Peter Christman, Regis McD	Dermott, Da	vey Mele	era, Scot	tt	4/30	(1) Syracuse (4)+	A	Ľ	8	11
4/10	( )	N	W	10	7	Rodger	S		•			5/6	(3) North Carolina (12)	Ā	L/ot	8	9
4/23	(17) Lehigh	IN	VV	10	1	2/14	(7) Loyola (17)	N	W	10	9	5/14	(4) Penn (16)	H	W	13	6
4/20	(Washington, D.C.)		W	10	8		(Powder Springs, Ga.)					3/14	(NCAA Tournament 1st Round)	11	VV	IJ	U
4/29	(15) Ohio State +	H		10		2/22	(8) Penn State	Α	W	13	8	5/22	(4) Duke (5)	N	L	5	7
5/6	(15) Quinnipiac +	H	W	19	7	2/28	(8) Dartmouth	Н	W	19	7	3/22	(NCAA Tournament Quarterfina				,
5/13	(15) Virginia (1)	n A	L	10	14	3/8	(7) North Carolina (3)	Н	W	9	7		(NCAA IVUIIIdiliciit Qualteriiid	, I UXDUI	io,uyii ima	133./	
	(NCAA Tournament 1st Round	1)				3/12	(4) Bucknell	N	W	10	6						
	2007	7					(Bethesda, Md.)						2012				
_						3/21	(3) Vermont	N	W	13	7		/12 2 DIC EAG	T. 6 0	١١		
	(11-4, GWL					3/2.	(Dallas, Texas)				•		(13-3, BIG EAS				
	NCAA Tournamen		Round			3/25	(3) Bellarmine +	Н	W	11	6	١.,	NCAA Tournament	semit	ınalist		
	GWLL Chan	npions				3/31	(3) Villanova	H	W	9	7		Kevin Corrigan				
	Kevin Corrigan					4/4	(3) Air Force +	H	W	10	4		ns: Nicholas Beattie, Max Pfeifer,				
Captai	<b>ns:</b> Brian Hubschmann, Joey Ker	mp, Bill Li				4/11	(4) Denver +	Ä	W	10	8	2/18	(9) Duke (2)	Н	W	7	3
2/17	(11) Loyola (13)	Н	W	9	7	4/18	(3) Quinnipiac +	Ä	W	10	2	2/26	(2) Penn State (20)	Н	L/ot	3	4
2/25	(11) Penn State	Α	W	11	8	4/19	(3) St. John's	Ĥ	W	12	2	3/3	(9) Drexel (18)	A	W	6	5
3/3	(8) Cornell (4)	N	L	8	13	4/25	(3) Ohio State +	A	W	14	8	3/10	(7) Hofstra (19)	Α	W/ot	6	5
	(Hewlett, N.Y.)					5/1		N	W	7	4	3/18	(7) Denver (9)	Н	W/3ot	10	9
3/10	(14) North Carolina (15)	Α	L	8	11	3/1	(2) Quinnipiac		VV	1	4	3/21	(6) Ohio State	Α	W	8	7
3/13	(16) Drexel (19)	Α	W	16	5	F/2	(GWLL Semifinal; Birmingha		14/	10	7	3/25	(6) Rutgers+	Н	W	12	9
3/17	(16) Dartmouth	Α	L	6	7	5/3	(2) Ohio State	N	W	16	7	4/1	(6) St. John's+	N	W	13	6
3/20	(19) Bellarmine +	Н	W	11	3	F/10	(GWLL Final; Birmingham, M			3	7		(Big City Classic; East Rutherfor	J, N.J.)			
3/31	(17) Brown	Α	W	11	3	5/10	(2) Maryland (13)	Н	L	3	1	4/7	(6) Providence+	Н	W	9	1
4/3	(13) Villanova	H	W	15	5		(NCAA Tournament 1st Roun	10)				4/15	(6) Georgetown+	Α	W	9	7
4/13	(11) Air Force +	H	W	16	4		201	0				4/21	(4) Villanova (11)+	Α	W	10	7
4/15	(11) Denver +	H	W	14	6	I —			,			4/28	(3) Syracuse (17)+	Н	W	8	6
4/21	(11) Lehigh	H	W	14	2		(10-7, BIG E					5/3	(2) St. John's	N	L	7	8
4/28	(10) Ohio State (20)+	A	W	12	6		NCAA Tourname	nt Runn	er-Up				(BIG EAST Semifinal; Villanova,	Pa.)			
5/5	(8) Quinnipiac +	Ä	W	14	9		Kevin Corrigan					5/13	(4) Yale (11)	Н	W	13	7
5/12	(9) Johns Hopkins (5)*	A	L/ot	10	11		<b>ns:</b> Mike Creighton, Neal Hicks,						(NCAA Tournament 1st Round)				
3/12	(NCAA Tournament 1st Round		Ljot		""	2/20	(9) Duke (2)	A	W	11	7	5/20	(4) Virginia (5)	N	W	12	10
	(near tournament is nound	",				2/28	(3) Penn State	Н	W	12	8		(NCAA Tournament Quarterfina		r. Pa.)		
	2008	8				3/6	(3) Loyola (10)	N	W	11	9	5/26	(4) Loyola (1)	N		5	7
	(14-3, GWL	I · /L-1\					(Face-Off Classic; Baltimore,	Md.)					(NCAA Tournament Semifinal; F	oxborou	ah. Mass	.)	
Coach	Kevin Corrigan	L. 7°1)				3/9	(3) Drexel (20)	A	L/ot	6	7		,		J,	,	
	ns: Joey Kemp, Alex Wharton					3/13	(3) Fairfield	N	L	8	10						
		A	W	7	6	1	(Houston, Texas)					Numhe	r in parentheses to the right of op	oonent i	indicates	its nati	ional
2/16	(5) Loyola (17)				_	3/16	(9) Denver	Н	W	14	7		at time of game and number to l				
2/24	(5) Penn State	H	W	15	9	3/20	(9) Ohio State	Н	W/ot		6	idilkill	or anic or game and number to		rare Danill	. J I dIIN	···y·
3/1	(6) Albany (13)	H	W	7	6	3/27	(8) Rutgers+	Н	L	8	10	⊥_ind	icates conference game				
3/4	(5) Villanova	A	W	16	6	4/3	(15) Villanova+ (13)	A	Ĺ	8	9		icates Conierence game icates Midwest Lacrosse Associati	ישכח חו	hut not	Great I	aker
3/8	(5) North Carolina (4)	A	L	6	8	4/11	(19) Georgetown+ (9)	A	Ĺ	8	11		icales midwest Lacrosse Associatii Pice game	ıı yanıt	, vut IIVL	uical l	avc)
3/15	(7) Dartmouth	N	W	19	7	4/17	Providence+	Ĥ	W	11	3	Connection	nice yaine				
	(Atlanta, Ga.)				,	4/24	(15) St. John's+	A	W	13	6						
3/25	(7) Drexel (11)	H	W	13	6	5/1	(12) Syracuse +(2)	H	ï	6	12						
3/29	(7) Bellarmine+	A	W	19	7	5/16	(14) Princeton (6)	Ä	W	8	5						
4/5	(7) Denver (19)+	N	L	8	9	3/10	(NCAA Tournament 1st Roun		"	U	,						
	(Bridgeview, III.)					5/22	(14) Maryland (3)	iu) N	W	7	5						
4/18	(10) Quinnipiac+	Н	W	16	6	3/22	(NCAA Tournament Quarterfi				J						
4/20	(10) Lehigh	Α	W	14	7	5/29	(14) Comell (7)	inai; Prince N	UII, NJ., W	12	7						
4/22	(7) Air Force+	Α	W	13	5	3/29	(14) WIIICII (/)	N	VV.	12	1	1					

N L/ot 5

(NCAA Tournament Semifinal; Baltimore, Md.)

(NCAA Tournament Final; Baltimore, Md.)

4/22

(7) Air Force+

A W 13 5

5/31

(14) Duke (5)

	NCAA IVUIIIAIIIEIIL Q	uai tci	IIIIaiis		
Coach	: Kevin Corrigan				
Captai	ins: Zach Brenneman, David Earl, I	Kevin Ri	dgway, A	ndrew	Irving
2/20	(6) Duke (5)	N	W	12	7
	(Jacksonville, Fla.)				
2/27	(3) Penn State	Α	W	6	2
3/6	(4) Drexel (16)	Н	W	11	7
3/12	(3) Denver (14)	Α	W	10	9
3/23	(3) Ohio State (20)	Н	W	8	7
3/27	(3) Rutgers+	Α	W	8	3
4/2	(2) Villanova+ (8)	Н	W	12	8
4/10	(2) Georgetown+	Н	W	7	6
4/16	(2) St. John's+	Н	W	10	7
4/23	(1) Providence+	Α	W	14	3
4/30	(1) Syracuse (4)+	Α	L	8	11
5/6	(3) North Carolina (12)	Α	L/ot	8	9
5/14	(4) Penn (16)	Н	W	13	6
	(NCAA Tournament 1st Round)				
5/22	(4) Duke (5)	N	L	5	7
	/AICA A Taumamant Ouartarfinal	. Faulas		٠.١	

Capta	ins: Nicholas Beattie, Max Pfeifer,	Kevin R	andall		
2/18	(9) Duke (2)	Н	W	7	3
2/26	(2) Penn State (20)	Н	L/ot	3	4
3/3	(9) Drexel (18)	Α	W	6	5
3/10	(7) Hofstra (19)	Α	W/ot	6	5
3/18	(7) Denver (9)	Н	W/3ot	10	9
3/21	(6) Ohio State	Α	W	8	7
3/25	(6) Rutgers+	Н	W	12	9
4/1	(6) St. John's+	N	W	13	6
	(Big City Classic; East Rutherfor	d, N.J.)			
4/7	(6) Providence+	Н	W	9	1
4/15	(6) Georgetown+	Α	W	9	7
4/21	(4) Villanova (11)+	Α	W	10	7
4/28	(3) Syracuse (17)+	Н	W	8	6
5/3	(2) St. John's	N	L	7	8
	(BIG EAST Semifinal; Villanova,	Pa.)			
5/13	(4) Yale (11)	Н	W	13	7
	(NCAA Tournament 1st Round)				

# **All-Time Series**

•	the Conferer All-Time	
	All-Time	Corrigan vs.
America East	9-3	8-2 (8-2)
ACC	11-21	11-18 (11-18)
BIG EAST	13-6	13-6 (13-6)
CAA	23-13	20-13 (20-13)
ECAC	42-33	37-29 (36-29)
Great Western	77-15	71-9 (71-9)
Independent (Div. I)	2-6	2-6 (2-6)
lvy League	21-14	21-13 (21-13)
Metro Atlantic	7-2	7-4 (6-1)
Patriot League	11-2	10-1 (10-1)

<sup>( )</sup> indicates record as Notre Dame head coach



Notre Dame and Ohio State have met every season since the Irish became a varsity program in 1981.

Opponent         Game         Game         W-L         ND         Opp         vs.           Adelphi         1990         1994         1-1         25         24         1-1 (1-1)           Air Force         1988         2009         20-2         275         144         20-1 (20-1)           Albany         2008         2008         1-0         7         6         1-0 (1-0)           Army         1999         2002         3-1         50         36         3-1 (3-1)           Ashland         1981         1982         3-1         54         38         0-0           Bellarmine         2006         2009         4-0         49         18         4-0 (4-0)           Brown         2006         2007         2-0         22         88         2-0 (2-0)           Butler         1993         2006         13-1         175         94         13-1 (13-1)           Canisius         1990         1994         4-0         68         27         4-0 (4-0)           Cologate         1987         2008         2-0         19         17         1-0 (1-0)           Colorado Coll.         1988         1988         1-0		First	Last		Scor	ina	Corrigan
Adelphi         1990         1994         1-1         25         24         1-1 (1-1)           Air Force         1988         2009         20-2         275         144         20-1 (20-1)           Albany         2008         2008         1-0         7         6         1-0 (1-0)           Army         1999         2002         3-1         50         36         3-1 (3-1)           Ashland         1981         1982         3-1         54         38         0-0           Bellarmine         2006         2009         4-0         49         18         4-0 (4-0)           Brown         2006         2007         2-0         22         88         2-0 (2-0)           Buther         1993         2006         13-1         175         94         13-1 (13-1)           Canisius         1990         1994         4-0         68         27         4-0 (4-0)           Cologate         1987         2008         2-0         19         17         1-0 (1-0)           Colorado Coll.         1988         1988         1-0         15         3         0-0           Colorado Coll.         1988         1988         1-0	Opponent	Game	Game	W-L		•	•
Air Force         1988         2009         20-2         275         144         20-1 (20-1)           Albany         2008         2008         1-0         7         6         1-0 (1-0)           Army         1999         2002         3-1         50         36         3-1 (3-1)           Ashland         1981         1982         3-1         54         38         0-0           Bellarmine         2006         2009         4-0         49         18         4-0 (4-0)           Brown         2006         2007         2-0         22         8         2-0 (2-0)           Bucknell         2001         2009         2-0         22         13         2-0 (2-0)           Buttler         1993         2006         13-1         175         94         13-1 (13-1)         13-1	Adelphi			1-1			
Albany 2008 2008 1-0 7 6 1-0 (1-0) Army 1999 2002 3-1 50 36 3-1 (3-1) Ashland 1981 1982 3-1 50 36 3-1 (3-1) Ashland 1981 1982 3-1 54 38 0-0 Bellarmine 2006 2007 2-0 22 8 2-0 (2-0) Bucknell 2001 2009 2-0 22 13 2-0 (2-0) Bucknell 2001 2009 2-0 22 13 2-0 (2-0) Butler 1993 2006 13-1 175 94 13-1 (13-1) (13-	Air Force	1988	2009	20-2	275	144	
Army         1999         2002         3-1         50         36         3-1 (3-1)           Ashland         1981         1982         3-1         54         38         0-0           Bellarmine         2006         2009         4-0         49         18         4-0 (4-0)           Brown         2006         2007         2-0         22         8         2-0 (2-0)           Bucknell         2001         2009         2-0         22         13         2-0 (2-0)           Butler         1993         2006         13-1         175         94         13-1 (13-1)           Canisius         1990         1994         4-0         68         27         4-0 (4-0)           Cologate         1987         2008         2-0         19         17         1-0 (1-0)           Colorado Coll.         1988         1988         1-0         15         3         0-0           Colorado Coll.         1988         1988         1-0         10         7         0-0           Colos School/Mines         1988         1988         1-0         10         7         0-0           Comell         1990         2010         1-5         <	Albany	2008	2008	1-0	7	6	. ,
Ashland 1981 1982 3-1 54 38 0-0 0 Bellammine 2006 2009 4-0 49 18 4-0 (4-0) Brown 2006 2007 2-0 22 8 2-0 (2-0) Buther 1993 2006 13-1 175 94 13-1 (13-1) Canisius 1990 1994 4-0 68 27 4-0 (4-0) Golgate 1987 2008 2-0 19 17 1-0 (1-0) Colo. School/Mines 1988 1988 1-0 15 3 0-0 Colorado Coll. 1988 1988 1-0 10 7 0-0 Colo. School/Mines 1988 1988 1-0 10 7 0-0 Colo. School/Mines 1980 1988 1-0 15 3 0-0 Comell 1990 2010 1-5 47 64 1-5 (1-5) Dartmouth 1996 2009 6-2 100 59 6-2 (6-2) Delaware 1997 1997 1-0 15 14 1-0 (1-0) Denison 1981 1992 5-8 128 154 3-1 (3-1) Denver 1992 2012 13-3 197 127 13-3 (13-3) Drexel 2007 2012 4-1 52 30 4-1 (4-1) Duke 1983 2012 4-6 73 92 4-3 (4-3) Earlfeld 2000 2010 4-3 91 61 4-3 (4-3) Earlfeld 2000 2010	Army	1999	2002	3-1	50	36	
Brown 2006 2007 2-0 22 8 2-0 (2-0) Bucknell 2001 2009 2-0 22 13 2-0 (2-0) Bucknell 2001 2009 2-0 22 13 2-0 (2-0) Bucknell 1993 2006 13-1 175 94 13-1 (13-1) Canisius 1990 1994 4-0 68 27 4-0 (4-0) Cologate 1987 2008 2-0 19 17 1-0 (1-0) Colorado 1988 1988 1-0 15 3 0-0 Colorado Coll. 1988 1988 1-0 15 3 0-0 Colorado Coll. 1988 1988 1-0 10 7 0-0 Colorado Coll. 1988 1988 1-0 12 8 0-0 Comell 1990 2010 1-5 47 64 1-5 (1-5) C.W. Post 1983 1983 0-1 6 15 0-0 Dartmouth 1996 2009 6-2 1000 59 6-2 (6-2) Delaware 1997 1997 1-0 15 14 1-0 (1-0) Delaware 1997 1997 1-0 15 14 1-0 (1-0) Dension 1981 1992 5-8 128 154 3-1 (3-1) Denver 1992 2012 13-3 197 127 13-3 (13-3) Drexel 2007 2012 4-1 52 30 4-1 (4-1) Duke 1983 2012 4-6 73 92 4-3 (4-3) Georgetown 1982 2012 5-7 111 120 4-8 (3-7) Guilford 1989 2003 2-0 34 7 2-0 (2-0) Harrford 1989 2003 2-0 34 7 2-0 (2-0) Harrford 1989 2003 2-0 34 7 2-0 (2-0) Harrford 1993 1999 6-1 70 62 6-1 (6-1) Hofstra 1993 1999 6-1 70 62 6-1 (6-1) Hofstra 1993 1999 6-1 70 62 6-1 (6-1) Hofstra 1993 1999 10-0 131 71 2-0 (2-0) Lake Forest 1983 1992 11-0 146 53 4-0 (4-0) Lehigh 1989 2008 4-0 48 24 4-0 (4-0) Lehigh 1989 2008 4-0 48 24 4-0 (4-0) Lehigh 1989 2001 1-4 33 45 1-4 (1-4) Maryland-Baltimore Co. 1992 1996 3-1 48 23 3-1 (3-1)	Ashland	1981	1982	3-1	54	38	
Brown 2006 2007 2-0 22 8 2-0 (2-0) Bucknell 2001 2009 2-0 22 13 2-0 (2-0) Buttler 1993 2006 13-1 175 94 13-1 (13-1) Canisius 1990 1994 4-0 68 27 4-0 (4-0) Colorado 1988 1988 1-0 15 3 0-0 Colorado Coll. 1988 1988 1-0 15 3 0-0 Colorado Coll. 1988 1988 1-0 10 7 0-0 Colorado Coll. 1988 1988 1-0 12 8 0-0 Comell 1990 2010 1-5 47 64 1-5 (1-5) C.W. Post 1983 1983 0-1 6 15 0-0 Dartmouth 1996 2009 6-2 100 59 6-2 (6-2) Delaware 1997 1997 1-0 15 14 1-0 (1-0) Delaware 1997 1997 1-0 15 14 1-0 (1-0) Denison 1981 1992 5-8 128 154 3-1 (3-1) Denver 1992 2012 13-3 197 127 13-3 (13-3) Drexel 2007 2012 4-1 52 30 4-1 (4-1) Duke 1983 2012 4-6 73 92 4-3 (4-3) Georgetown 1982 2012 5-7 111 120 4-8 (3-7) Guilford 0-0 0 0 0 1-1 (0-0) Hampden-Sydney 0-0 0 0 0 0-2 (0-0) Hartford 1989 2003 2-0 34 7 2-0 (2-0) Hartford 1999 2003 2-0 34 7 2-0 (2-0) Hartford 1999 2003 2-0 34 7 2-0 (2-0) Hartford 1999 2003 7-3 102 79 7-3 (7-3) Hobart 1993 1999 6-1 70 62 6-1 (6-1) Hofstra 1991 2012 7-7 124 130 7-7 (7-7) Holy Cross 1985 1985 0-1 7 8 0-0 Lohns Hopkins 1992 2007 1-4 48 62 1-4 (1-4) Lehigh 1989 2008 4-0 48 24 4-0 (4-0) Lehigh 1989 2008 4-0 48 24 4-0 (4-0) Lehigh 1989 2001 1-4 33 45 1-4 (1-4) Maryland-Baltimore Co. 1992 1996 3-1 48 23 3-1 (3-1)	Bellarmine	2006	2009	4-0	49	18	4-0 (4-0)
Bucknell         2001         2009         2-0         22         13         2-0 (2-0)           Butler         1993         2006         13-1         175         94         13-1 (13-1)           Canisius         1990         1994         4-0         68         27         4-0 (4-0)           Cologate         1987         2008         2-0         19         17         1-0 (1-0)           Colorado Coll.         1988         1988         1-0         15         3         0-0           Colo. School/Mines         1988         1988         1-0         10         7         0-0           Comell         1990         2010         1-5         47         64         1-5 (1-5)           Cornell         1990         2010         1-5         47         64         1-5 (1-5)           Cown Post         1983         1983         0-1         6         15         0-0           Dartmouth         1996         2009         6-2         100         59         6-2 (6-2)           Delaware         1997         1997         1-0         15         14         1-0 (1-0)           Denison         1981         1992         5-8	Brown	2006	2007	2-0	22	8	
Butler 1993 2006 13-1 175 94 13-1 (13-1) Canisius 1990 1994 4-0 68 27 4-0 (4-0) Colgate 1987 2008 2-0 199 17 1-0 (1-0) Colorado 1988 1988 1-0 15 3 0-0 Colorado Coll. 1988 1988 1-0 15 3 0-0 Colorado Coll. 1988 1988 1-0 10 7 0-0 Colo. School/Mines 1988 1988 1-0 12 8 0-0 Comell 1990 2010 1-5 47 64 1-5 (1-5) Comell 1990 2010 1-5 47 64 1-5 (1-5) Datrmouth 1996 2009 6-2 100 59 6-2 (6-2) Delaware 1997 1997 1-0 15 14 1-0 (1-0) Denison 1981 1992 5-8 128 154 3-1 (3-1) Denison 1981 1992 5-8 128 154 3-1 (3-1) Drexel 2007 2012 13-3 197 127 13-3 (13-3) Drexel 2007 2012 4-1 52 30 4-1 (4-1) Duke 1983 2012 4-6 73 92 4-3 (4-3) Duke 1983 2012 4-6 73 92 4-3 (4-3) Califord 1982 2012 5-7 111 120 4-8 (3-7) Califord 1989 2003 2-0 34 7 2-0 (2-0) Harrford 1993 1999 6-1 70 62 6-1 (6-1) Hobstra 1991 2012 7-7 124 130 7-7 (7-7) Holy Cross 1985 1985 0-1 7 8 0-0 131 71 2-0 (2-0) Lake Forest 1983 1992 11-0 146 53 4-0 (4-0) Lehigh 1989 2008 4-0 48 24 4-0 (4-0) Lehigh 1985 2012 6-14 151 250 6-12 (6-12) Lynchburg	Bucknell	2001	2009	2-0	22	13	2-0 (2-0)
Canisius         1990         1994         4-0         68         27         4-0 (4-0)         Cologate         1987         2008         2-0         19         17         1-0 (1-0)         Colorado         1988         1-8         1-0         15         3         0-0         0-0         Colorado Coll.         1988         1988         1-0         10         7         0-0         0-0         Colo. School/Mines         1988         1988         1-0         10         7         0-0         0-0         Comell         1990         2010         1-5         47         64         1-5 (1-5)         0-0         Daztrmouth         1996         2009         6-2         100         59         6-2 (6-2)         Deal Daztrmouth         1996         2009         6-2         100         59         6-2 (6-2)         Deal Daztrmouth         1997         1997         1-0         15         14         1-0 (1-0)         Deal Daztrmouth         1997         1997         1-0         15         14         1-0 (1-0)         Deal Daztrmouth         1997         1997         1-0         15         14         1-0 (1-0)         Deal Daztrmouth         1997         1997         1-0         15         14         1-0 (1-0)         Daztrmouth </td <td>Butler</td> <td>1993</td> <td>2006</td> <td>13-1</td> <td>175</td> <td>94</td> <td></td>	Butler	1993	2006	13-1	175	94	
Colorado         1988         1988         1-0         15         3         0-0           Colorado Coll.         1988         1988         1-0         10         7         0-0           Colo. School/Mines         1988         1988         1-0         10         7         0-0           Comell         1990         2010         1-5         47         64         1-5 (1-5)           CW. Post         1983         1983         0-1         6         15         0-0           Derison         1997         1997         1-0         15         14         1-0 (1-0)           Denison         1981         1992         5-8         128         154         3-1 (3-1)           Denison         1981         1992         5-8         128         154         3-1 (3-1)           Denver         1992         2012         1-3         197         127         13-3 (13-3)           Drexel         2007         2012         4-1         52         30         4-1 (4-1)           Duke         1983         2012         4-6         73         92         4-3 (4-3)           Georgetown         1982         2012         5-7	Canisius		1994	4-0	68	27	
Colorado         1988         1988         1-0         15         3         0-0           Colorado Coll.         1988         1988         1-0         10         7         0-0           Colo. School/Mines         1988         1988         1-0         12         8         0-0           Comell         1990         2010         1-5         47         64         1-5 (1-5)           C.W. Post         1983         1983         0-1         6         15         0-0           Derison         1997         1997         1-0         15         14         1-0 (1-0)           Denison         1981         1992         5-8         128         154         3-1 (3-1)           Denison         1981         1992         5-8         128         154         3-1 (3-1)           Denver         1992         2012         1-3         197         127         13-3 (13-3)           Drexel         2007         2012         4-1         52         30         4-1 (4-1)           Duke         1983         2012         4-6         73         92         4-3 (4-3)           Georgetown         1982         2012         5-7 <td< td=""><td>Colgate</td><td>1987</td><td>2008</td><td>2-0</td><td>19</td><td>17</td><td>1-0 (1-0)</td></td<>	Colgate	1987	2008	2-0	19	17	1-0 (1-0)
Colo. School/Mines         1988         1988         1-0         12         8         0-0           Cornell         1990         2010         1-5         47         64         1-5 (1-5)           CW Post         1983         1983         0-1         6         15         0-0           Dartmouth         1996         2009         6-2         100         59         6-2 (6-2)           Delaware         1997         1997         1-0         15         14         1-0 (1-0)           Denison         1981         1992         5-8         128         154         3-1 (3-1)           Denver         1992         2012         4-1         52         30         4-1 (4-1)           Duke         1983         2012         4-6         73         92         4-3 (4-3)           Bairfield         2000         2010         4-3         91         61         4-3 (4-3)           Georgetown         1982         2012         5-7         111         120         4-8 (3-7)           Guilford          -0         0         0         1-1 (0-0)           Harrord         1989         2003         7-3         102	Colorado	1988	1988	1-0	15	3	
Cornell         1990         2010         1-5         47         64         1-5 (1-5)           C.W. Post         1983         1983         0-1         6         15         0-0           Dartmouth         1996         2009         6-2         100         59         6-2 (6-2)           Delaware         1997         1997         1-0         15         14         1-0 (1-0)           Denison         1981         1992         5-8         128         154         3-1 (3-1)           Denver         1992         2012         13-3         197         127         13-3 (13-3)           Drexel         2007         2012         4-1         52         30         4-1 (4-1)           Duke         1983         2012         4-6         73         92         4-3 (4-3)           Fairfield         2000         2010         4-3         91         61         4-3 (4-3)           Fairfield         2000         2012         5-7         111         120         48 (3-7)           Guilford          -0         0         0         0-2 (0-0)           Hartford         1989         2003         2-0         34	Colorado Coll.	1988	1988	1-0	10	7	0-0
C.W. Post 1983 1983 0-1 6 15 0-0 0 Dartmouth 1996 2009 6-2 100 59 6-2 (6-2) Delaware 1997 1-0 15 14 1-0 (1-0) Denison 1981 1992 5-8 128 154 3-1 (3-1) Denver 1992 2012 13-3 197 127 13-3 (13-3) Drexel 2007 2012 4-1 52 30 4-1 (4-1) Duke 1983 2012 4-6 73 92 4-3 (4-3) Georgetown 1982 2012 5-7 111 120 4-8 (3-7) Guilford 0-0 0 0 0 1-1 (0-0) Hampden-Sydney 0-0 0 0 0 1-1 (0-0) Hartford 1989 2003 2-0 34 7 2-0 (2-0) Hartford 1999 2003 7-3 102 79 7-3 (7-3) Hobart 1993 1999 6-1 70 62 6-1 (6-1) Hofstra 1991 2012 7-7 124 130 7-7 (7-7) Holy Cross 1985 1985 0-1 7 8 0-0 Johns Hopkins 1992 2007 1-4 48 62 1-4 (1-4) Keryon 1981 1990 10-0 131 71 2-0 (2-0) Lake Forest 1983 1992 11-0 146 53 4-0 (4-0) Lehigh 1989 2008 4-0 48 24 4-0 (4-0) Leynoburg 00 0 0 2-2 (0-0) Maryland 1995 2010 1-4 33 34 5 1-4 (1-4) Maryland 1995 2010 1-4 33 34 5 1-4 (1-4) Maryland Maryland 1995 2010 1-4 33 34 5 1-4 (1-4) Maryland-Baltimore Co. 1992 1996 3-1 48 23 3-1 (3-1)	Colo. School/Mines	1988	1988	1-0	12	8	0-0
Dartmouth         1996         2009         6-2         100         59         6-2 (6-2)           Delaware         1997         1997         1-0         15         14         1-0 (1-0)           Denison         1981         1992         5-8         128         154         3-1 (3-1)           Denver         1992         2012         13-3         197         127         13-3 (13-3)           Drexel         2007         2012         4-1         52         30         4-1 (4-1)           Duke         1983         2012         4-6         73         92         4-3 (4-3)           Fairfield         2000         2010         4-3         91         61         4-3 (4-3)           Guilford           0-0         0         0         1-1 (0-0)           Harrford         1989         2003         2-0         34         7         2-0 (2-0)           Harvard         1993         1999         6-1         70         62         6-1 (6-1)           Hobstra         1991         2012         7-7         124         130         7-7 (7-7)           Holy Cross         1985         1985         0-1	Cornell	1990	2010	1-5	47	64	1-5 (1-5)
Delaware         1997         1997         1-0         15         14         1-0 (1-0)           Denison         1981         1992         5-8         128         154         3-1 (3-1)           Denver         1992         2012         13-3         197         127         13-3 (13-3)           Dricel         2007         2012         4-1         52         30         4-1 (4-1)           Duke         1983         2012         4-6         73         92         4-3 (4-3)           Fairfield         2000         2010         4-3         91         61         4-3 (4-3)           Georgetown         1982         2012         5-7         111         120         4-8 (3-7)           Glifford           0-0         0         0         0-2 (0-0)           Harroff         1989         2003         2-0         34         7         2-0 (2-0)           Harvard         1990         2003         7-3         102         79         7-3 (7-3)           Hobstra         1991         2012         7-7         124         130         7-7 (7-7)           Holy Cross         1985         1985         0-1	C.W. Post	1983	1983	0-1	6	15	0-0
Denison         1981         1992         5-8         128         154         3-1 (3-1)           Denver         1992         2012         13-3         197         127         13-3 (13-3)           Drexel         2007         2012         4-1         52         30         4-1 (4-1)           Duke         1983         2012         4-6         73         92         43 (4-3)           Bairfield         2000         2010         4-3         91         61         4-3 (4-3)           Georgetown         1982         2012         5-7         111         120         4-8 (3-7)           Guilford          -0         0         0         0         1-1 (0-0)           Harrord         1989         2003         2-0         34         7         2-0 (2-0)           Hobart         1993         1999         6-1         70         62         6-1 (6-1)           Hofstra         1991         2012         7-7         124         130         7-7 (7-7)           Holy Cross         1985         1985         0-1         7         8         0-0           Johns Hopkins         1992         2007         1-4	Dartmouth	1996	2009	6-2	100	59	6-2 (6-2)
Denver         1992         2012         13-3         197         127         13-3 (13-3)           Drexel         2007         2012         4-1         52         30         4-1 (4-1)           Duke         1983         2012         4-6         73         92         4-3 (4-3)           Fairfield         2000         2010         4-3         91         61         4-3 (4-3)           Georgetown         1982         2012         5-7         111         120         4-8 (3-7)           Guilford           0-0         0         0         1-1 (0-0)           Harrord         1989         2003         2-0         34         7         2-0 (2-0)           Harrord         1990         2003         2-0         34         7         2-0 (2-0)           Hobart         1993         1999         6-1         70         62         6-1 (6-1)           Hofstra         1991         2012         7-7         124         130         7-7 (7-7)           Holy Cross         1985         1985         0-1         7         8         0-0           Johns Hopkins         1992         2007         1-4	Delaware	1997	1997	1-0	15	14	1-0 (1-0)
Drexel         2007         2012         4-1         52         30         4-1 (4-1)           Duke         1983         2012         4-6         73         92         4-3 (4-3)           Fairifield         2000         2010         4-3         91         61         4-3 (4-3)           Georgetown         1982         2012         5-7         111         120         48 (3-7)           Guilford           0-0         0         0         1-1 (0-0)           Hartford         1989         2003         2-0         34         7         2-0 (2-0)           Hartrord         1989         2003         2-0         34         7         2-0 (2-0)           Harvard         1990         2003         7-3         102         79         7-3 (7-3)           Hobart         1993         1999         6-1         70         62         6-1 (6-1)           Hofstra         1991         2012         7-7         124         130         7-7 (7-7)           Holy Cross         1985         1985         0-1         7         8         0-0           Lehingh         1981         1990         10-0         1	Denison	1981	1992	5-8	128	154	3-1 (3-1)
Duke         1983         2012         4-6         73         92         4-3 (4-3)           Fairfield         2000         2010         4-3         91         61         4-3 (4-3)           Georgetown         1982         2012         5-7         111         120         4-8 (3-7)           Guilford           0-0         0         0         1-1 (0-0)           Hampden-Sydney           0-0         0         0         0-2 (0-0)           Harrord         1989         2003         2-0         34         7         2-0 (2-0)           Harvard         1990         2003         7-3         102         79         7-3 (7-3)           Hobstra         1991         2012         7-7         124         130         7-7 (7-7)           Holy Cross         1985         1985         0-1         7         8         0-0           Johns Hopkins         1992         2007         1-4         48         62         1-4 (1-4)           Kenyon         1981         1990         10-0         131         71         2-0 (2-0)           Lehigh         1982         2012         6-14	Denver	1992	2012	13-3	197	127	13-3 (13-3)
Fairfield         2000         2010         4-3         91         61         4-3 (4-3)           Georgetown         1982         2012         5-7         111         120         4-8 (3-7)           Guilford           0-0         0         0         1-1 (0-0)           Harrford         1989         2003         2-0         34         7         2-0 (2-0)           Harvard         1990         2003         7-3         102         79         7-3 (7-3)           Hobstr         1993         1999         6-1         70         62         6-1 (6-1)         6-1         70         62         6-1 (6-1)         7-7 (7-7)         7-7 (7-7)         190         19	Drexel	2007	2012	4-1	52	30	4-1 (4-1)
Georgetown         1982         2012         5-7         111         120         4-8 (3-7)           Guilford           0-0         0         0         1-1 (0-0)           Hampden-Sydney           0-0         0         0         0-2 (0-0)           Hartford         1989         2003         2-0         34         7         2-0 (2-0)           Harvard         1990         2003         7-3         102         79         7-3 (7-3)           Hobstrt         1993         1999         6-1         70         62         6-1 (6-1)           Hofstra         1991         2012         7-7         124         130         7-7 (7-7)           Holy Cross         1985         1985         0-1         7         8         0-0           Johns Hopkins         1992         2007         1-4         48         62         1-4 (1-4)           Kenyon         1981         1990         10-0         131         71         2-0 (2-0)           Lake Forest         1983         1992         11-0         146         53         4-0 (4-0)           Lehigh         1982         2012         6-14 <td>Duke</td> <td>1983</td> <td>2012</td> <td>4-6</td> <td>73</td> <td>92</td> <td>4-3 (4-3)</td>	Duke	1983	2012	4-6	73	92	4-3 (4-3)
Guilford 0-0 0 0 1-1 (0-0) Hampden-Sydney 0-0 0 0 0 0-2 (0-0) Hartford 1989 2003 2-0 34 7 2-0 (2-0) Harvard 1990 2003 7-3 102 79 7-3 (7-3) Hobart 1993 1999 6-1 70 62 6-1 (6-1) Hofstra 1991 2012 7-7 124 130 7-7 (7-7) Holy Cross 1985 1985 0-1 7 8 0-0 Johns Hopkins 1992 2007 1-4 48 62 1-4 (1-4) Keryon 1981 1990 10-0 131 71 2-0 (2-0) Lake Forest 1983 1992 11-0 146 53 4-0 (4-0) Lehigh 1989 2008 4-0 48 24 4-0 (4-0) Lehigh 1980 2012 6-14 151 250 6-12 (6-12) Lynchburg 0-0 0 0 0 2-0 (0-0) Maryland 1995 2010 1-4 33 45 1-4 (1-4) Maryland-Baltimore Co. 1992 1996 3-1 48 23 3-1 (3-1)	Fairfield	2000	2010	4-3	91	61	4-3 (4-3)
Hampden-Sydney 0-0 0 0 0 0-2 (0-0) Hartford 1989 2003 2-0 34 7 2-0 (2-0) Hartford 1990 2003 7-3 102 79 7-3 (7-3) Hobart 1993 1999 6-1 70 62 6-1 (6-1) Hofstra 1991 2012 7-7 124 130 7-7 (7-7) Holy Cross 1985 1985 0-1 7 8 0-0 10hts Hopkins 1992 2007 1-4 48 62 1-4 (1-4) Kenyon 1981 1990 10-0 131 71 2-0 (2-0) Lake Forest 1983 1992 11-0 146 53 4-0 (4-0) Lehigh 1989 2008 4-0 48 24 4-0 (4-0) Leyola 1982 2012 6-14 151 250 6-12 (6-12) Lynchburg 0-0 0 0 0 2-0 (0-0) Maryland Baltimore Co. 1992 1996 3-1 48 23 3-1 (3-1)	Georgetown	1982	2012	5-7	111	120	4-8 (3-7)
Hartford 1989 2003 2-0 34 7 2-0 (2-0) Harvard 1990 2003 7-3 102 79 7-3 (7-3) Hobart 1993 1999 6-1 70 62 6-1 (6-1) Hofstra 1991 2012 7-7 124 130 7-7 (7-7) Holy Cross 1985 1985 0-1 7 8 0-0 Johns Hopkins 1992 2007 1-4 48 62 1-4 (1-4) Kenyon 1981 1990 10-0 131 71 2-0 (2-0) Lake Forest 1983 1992 11-0 146 53 4-0 (4-0) Lehigh 1989 2008 4-0 48 24 4-0 (4-0) Loyola 1982 2012 6-14 151 250 6-12 (6-12) Lynchburg 0-0 0 0 2-0 (0-0) Maryland 1995 2010 1-4 33 45 1-4 (1-4) Maryland-Baltimore Co. 1992 1996 3-1 48 23 3-1 (3-1)	Guilford			0-0	0	0	1-1 (0-0)
Harvard 1990 2003 7-3 102 79 7-3 (7-3) Hobart 1993 1999 6-1 70 62 6-1 (6-1) <b>Hofstra 1991 2012 7-7 124 130 7-7 (7-7)</b> Holy Cross 1985 1985 0-1 7 8 0-0 10/hors Hopkins 1992 2007 1-4 48 62 1-4 (1-4) Kenyon 1981 1990 10-0 131 71 2-0 (2-0) Lake Forest 1983 1992 11-0 146 53 4-0 (4-0) Lehigh 1989 2008 4-0 48 24 4-0 (4-0) Leyola 1982 2012 6-14 151 250 6-12 (6-12) Lynchburg 0-0 0 0 2-0 (0-0) Waryland 1995 2010 1-4 33 45 1-4 (1-4) Maryland Baltimore Co. 1992 1996 3-1 48 23 3-1 (3-1)	Hampden-Sydney			0-0	0		
Hobart         1993         1999         6-1         70         62         6-1 (6-1)           Hofstra         1991         2012         7-7         124         130         7-7 (7-7)           Holy Cross         1985         1985         0-1         7         8         0-0           Johns Hopkins         1992         2007         1-4         48         62         1-4 (1-4)           Kenyon         1981         1990         10-0         131         71         2-0 (2-0)           Lake Forest         1983         1992         11-0         146         53         4-0 (4-0)           Lehigh         1989         2008         4-0         48         24         4-0 (4-0)           Lynchburg          0-0         0         0         0         2-0 (0-0)           Maryland         1995         2010         1-4         33         45         1-4 (1-4)           Maryland-Baltimore Co.         1992         1996         3-1         48         23         3-1 (3-1)	Hartford						2-0 (2-0)
Hofstra         1991         2012         7-7         124         130         7-7 (7-7)           Holy Cross         1985         1985         0-1         7         8         0-0           Johns Hopkins         1992         2007         1-4         48         62         1-4 (1-4)           Kenyon         1981         1990         10-0         131         71         2-0 (2-0)           Lake Forest         1983         1992         11-0         146         53         4-0 (4-0)           Lehigh         1989         2008         4-0         48         24         4-0 (4-0)           Loyola         1982         2012         6-14         151         250         6-12 (6-12)           Lynchburg           0-0         0         0         0         0         0         0         0         0         0         0         0         0         0         0         0         0         0         0         1-4 (1-4)           Maryland         1995         2010         1-4         33         45         1-4 (1-4)           Maryland-Baltimore Co.         1992         1996         3-1         48	Harvard	1990	2003	7-3	102	79	7-3 (7-3)
Holy Cross 1985 1985 0-1 7 8 0-0 0 Johns Hopkins 1992 2007 1-4 48 62 1-4 (1-4) Kenyon 1981 1990 10-0 1311 71 2-0 (2-0) Lake Forest 1983 1992 11-0 146 53 4-0 (4-0) Lehigh 1989 2008 4-0 48 24 4-0 (4-0) Leyola 1982 2012 6-14 151 250 6-12 (6-12) Lynchburg 0-0 0 0 0 2-0 (0-0) Maryland 1995 2010 1-4 33 45 1-4 (1-4) Maryland-Baltimore Co. 1992 1996 3-1 48 23 3-1 (3-1)	Hobart						6-1 (6-1)
Johns Hopkins         1992         2007         1-4         48         62         1-4 (1-4)           Kenyon         1981         1990         10-0         131         71         2-0 (2-0)           Lake Forest         1983         1992         11-0         146         53         4-0 (4-0)           Lehigh         1989         2008         4-0         48         24         4-0 (4-0)           Loyola         1982         2012         6-14         151         250         6-12 (6-12)           Lynchburg           0-0         0         0         2-0 (0-0)           Maryland         1995         2010         1-4         33         45         1-4 (1-4)           Maryland-Baltimore Co.         1992         1996         3-1         48         23         3-1 (3-1)	Hofstra						7-7 (7-7)
Kenyon         1981         1990         10-0         131         71         2-0 (2-0)           Lake Forest         1983         1992         11-0         146         53         4-0 (4-0)           Lehigh         1989         2008         4-0         48         24         4-0 (4-0)           Loyola         1982         2012         6-14         151         250         6-12 (6-12)           Lynchburg           0-         0-         0         2-0 (0-0)           Maryland         1995         2010         1-4         33         45         1-4 (1-4)           Maryland-Baltimore Co.         1992         1996         3-1         48         23         3-1 (3-1)	Holy Cross	1985	1985	0-1	7	-	0-0
Laké Forest     1983     1992     11-0     146     53     4-0 (4-0)       Lehigh     1989     2008     4-0     48     24     4-0 (4-0)       Loyola     1982     2012     6-14     151     250     6-12 (6-12)       Lynchburg       0-0     0     0     2-0 (0-0)       Maryland     1995     2010     1-4     33     45     1-4 (1-4)       Maryland-Baltimore Co.     1992     1996     3-1     48     23     3-1 (3-1)	Johns Hopkins						1-4 (1-4)
Lehigh         1989         2008         4-0         48         24         4-0 (4-0)           Loyola         1982         2012         6-14         151         250         6-12 (6-12)           Lynchburg           0-0         0         0         2-0 (0-0)           Maryland         1995         2010         1-4         33         45         1-4 (1-4)           Maryland-Baltimore Co.         1992         1996         3-1         48         23         3-1 (3-1)	Kenyon						
Loyola         1982         2012         6-14         151         250         6-12 (6-12)           Lynchburg           0-0         0         0         2-0 (0-0)           Maryland         1995         2010         1-4         33         45         1-4 (1-4)           Maryland-Baltimore Co.         1992         1996         3-1         48         23         3-1 (3-1)	Lake Forest						4-0 (4-0)
Lynchburg           0-0         0         0         2-0 (0-0)           Maryland         1995         2010         1-4         33         45         1-4 (1-4)           Maryland-Baltimore Co.         1992         1996         3-1         48         23         3-1 (3-1)	Lehigh						
Maryland         1995         2010         1-4         33         45         1-4 (1-4)           Maryland-Baltimore Co.         1992         1996         3-1         48         23         3-1 (3-1)	Loyola						. ,
Maryland-Baltimore Co. 1992 1996 3-1 48 23 3-1 (3-1)	Lynchburg						
	Maryland						
Massachusetts 1995 1999 1-4 35 39 1-4 (1-4)							
	Massachusetts	1995	1999	1-4	35	39	1-4 (1-4)

	First	Last		Sco	ring	Corrigan
Opponent	Game	Game	W-L	ND	Opp	VS.
Michigan	1988	1988	1-0	17	7	0-0
Michigan State	1981	1996	13-5	189	147	5-3 (5-3)
Morgan State	1981	1981	0-1	12	13	0-0
Mt. St. Mary's	1982	1993	2-2	41	40	2-3 (2-1)
Mt. Union	1983	1986	4-0	83	12	0-0
New Hampshire	1985	1994	2-1	34	23	2-0 (2-0)
New Haven			0-0	0	0	1-1 (0-0)
North Carolina	1995	2011	4-6	88	93	4-6 (4-6)
Oberlin	1983	1983	1-0	19	2	0-0
Ohio State	1981	2012	28-9	433	273	22-4 (22-4)
Ohio Wesleyan	1981	1993	1-12	85	188	1-5 (1-4)
Pennsylvania	2000	2011	3-2	50	36	3-2 (3-2)
Penn State	1989	2012	14-5	196	147	10-3 (10-3)
Pfeiffer			0-0	0	0	1-0 (0-0)
Potsdam			0-0	0	0	0-1 (0-0)
Princeton	1995	2010	1-1	12	11	1-1 (1-1)
Providence	2010	2012	3-0	34	7	3-0 (3-0)
Quinnipiac	2006	2009	6-0	76	34	6-0 (6-0)
Radford	1981	1991	6-0	72	36	2-0 (2-0)
Roanoke			0-0	0	0	0-2 (0-0)
Rutgers	1994	2012	5-2	68	52	5-2 (5-2)
St. Bonaventure	1992	1992	1-0	23	4	1-0 (1-0)
St. John's	2009	2012	4-1	55	29	4-1 (4-1)
St. Mary's (Md.)			0-0	0	0	1-1 (0-0)
San Diego State	1990	1990	1-0	18	10	1-0 (1-0)
Stony Brook	1985	1992	1-2	19	21	1-1 (1-1)
Syracuse	2001	2012	1-5	49	71	1-5 (1-5)
Vermont	1985	2009	2-0	21	13	1-0 (1-0)
Villanova	1987	2012	11-5	175	133	11-3 (11-3)
Virginia	1993	2012	2-5	57	93	2-5 (2-5)
VMI	1986	1986	1-0	15	9	1-1 (0-0)
Virginia Tech			0-0	0	0	2-0 (0-0)
Washington & Lee	1986	1987	0-2	19	26	0-0
William & Mary	1984	1986	0-2	9	28	0-2 (0-0)
Wittenberg	1983	1988	6-0	109	21	0-0
Wooster	1981	1991	9-1	118	82	3-0 (3-0)
Yale	1983	2012	1-1	18	24	1-0 (1-0)
B. I.I. It is appeared.						

**Bold** indicates 2013 Irish opponent ( ) indicates record as Notre Dame head coach

# Series vs. Opponents

**Note:** Rank column has Notre Dame's national ranking at time of game followed by opponent's national ranking at time of game.

\* - NCAA Tournament; ^ - GWLL Tournament

# - BIG EAST Tournament

#### Adelphi (1-1)


H: 1-0/A: (	0-0/N: 0-1			
Date	Site		Score	Rank
3-18-90	Baltimore, MD	L	5-16	
4-9-94	Notre Dame, IN	W	16-15	16-

#### Air Force (20-2)

	: 8-2/N: 1-0		_	
Date	Site		Score	Rank
3-17-88	Colo. Springs, CO	L	8-14	
3-29-89	Notre Dame, IN	W	10-7	
3-30-90	San Diego, CA	W	12-11	
3-27-91	Notre Dame, IN	W	14-8	
4-18-92	Colo. Springs, CO	W	15-10	
4-15-93	Notre Dame, IN	W	12-9	19-
4-16-94	Colo. Springs	W	20-8	15-
4-13-95	Notre Dame, IN	W	16-5	14-
3-16-96	Colo. Springs, CO	W	13-8	15-
4-17-97	Notre Dame, IN	W	9-4	9-
3-9-98	Colo. Springs, CO	W	12-6	9-
3-7-99	Notre Dame, IN	W	16-2	19-
3-13-00	Colo. Springs, CO	W	10-6	14-
4-9-01	Notre Dame, IN	W	13-2	6-
2-02	Colo. Springs, CO	W	9-3	
4-12-03	Notre Dame, IN	W	13-4	20-
4-9-04	Colo. Springs, CO	W	12-2	18-
4-10-05	Notre Dame, IN	W-ot	14-13	11-
4-16-06	Colo. Springs, CO	L	8-9	9-
4-13-07	Notre Dame, IN	W	16-4	11-
4-22-08	Colo. Springs, CO	W	13-5	7-
4-4-09	Notre Dame, IN	W	10-4	3-

#### Albany (1-0)

H: 1-0/A: 0-0/N: 0-0					
Date	Site		Score	Rank	
3-1-08	Notre Dame, IN	W	7-6	6-13	



Duncan Swezey netted four goals in Notre Dame's 7-6 win over #13 Albany during the 2008 season.

#### Army (3-1)

H: 2-0/A: 1-0/N: 0-0					
Date	Site		Score	Rank	
4-17-99	Notre Dame, IN	W	15-7	14-	
4-15-00	West Point, NY	W	10-5	13-17	
4-14-01	Notre Dame, IN	W	17-13	6-	
4-13-02	West Point, NY	L	8-11	20-	

#### Ashland (3-1)

H: 1-1/A: 2-0/N: 0-0					
Date	Site		Score	Rank	
4-18-81	Notre Dame, IN	L	9-10		
5-2-81	Ashland, OH	W	16-12		
4-8-82	Notre Dame, IN	W	12-7		
4-24-82	Ashland, OH	W	17-9		

#### Bellarmine (4-0)

	Deliamine (+ v)					
H: 2-0/A: 2-0/N: 0-0						
Date	Site		Score	Rank		
3-18-06	Louisville, KY	W	8-2	11-		
3-20-07	Notre Dame, IN	W	11-3	19-		
3-29-08	Louisville, KY	W	19-7	7-		
3-25-09	Notre Dame, IN	W	11-6	3-		
	-	/a a)				

#### Brown (2-0)

H: I-U/A:	I-U/N: U-U			
Date	Site		Score	Rank
3-29-06	Notre Dame, IN	W	11-5	11-
3-31-07	Providence, RI	W	11-3	17-

#### Bucknell (2-0)

H: 0-0/A: 0	)-0/N: 2-0			
Date	Site		Score	Rank
5-13-01*	West Point, NY	W	12-7	4-10
3-12-09	Bethesda, MD	W	10-6	4-

#### Butler (13-1)

5-1/N: 0-0			
Site		Score	Rank
Notre Dame, IN	W	22-11	16-
Indianapolis, IN	W	18-10	15-
Notre Dame, IN	W	7-4	17-
Indianapolis, IN	W	11-3	12-
Notre Dame, IN	W	13-10	8-19
Indianapolis, IN	L	5-6	19-15
Notre Dame, IN	W	8-7	13-19
Indianapolis, IN	W	12-11	14-
Notre Dame, IN	W	12-3	5-
Indianapolis, IN	W	12-8	
Notre Dame, IN	W	9-2	20-
Indianapolis, IN	W	15-5	14-
Notre Dame, IN	W	22-6	9-
Indianapolis, IN	W	9-8	8-
	Site Notre Dame, IN Indianapolis, IN Notre Dame, IN	Site Notre Dame, IN W Indianapolis, IN W Notre Dame, IN W Notre Dame, IN W Notre Dame, IN W Notre Dame, IN W Indianapolis, IN W Notre Dame, IN W Indianapolis, IN W Notre Dame, IN W Notre Dame, IN W Indianapolis, IN W Notre Dame, IN W Indianapolis, IN W Notre Dame, IN W Notre Dame, IN W Notre Dame, IN W	Site         Score           Notre Dame, IN         W         22-11           Indianapolis, IN         W         7-4           Indianapolis, IN         W         11-3           Notre Dame, IN         W         13-10           Indianapolis, IN         W         8-7           Indianapolis, IN         W         8-7           Indianapolis, IN         W         12-11           Notre Dame, IN         W         12-3           Indianapolis, IN         W         9-2           Indianapolis, IN         W         9-2           Indianapolis, IN         W         22-6

#### Canisius (4-0)

	1-0/N: 0-0		_		
Date	Site		Score	Rank	
3-3-90	Notre Dame, IN	W	19-7		
3-2-91	Notre Dame, IN	W	14-8		
2-27-93	Notre Dame, IN	W	21-5		
4-4-94	Buffalo, NY	W	14-7	16-	
Colgato (2-0)					

#### Colgate (2-0)

H: 1-0/A:	0-0/N: 1-0			
Date	Site		Score	Rank
3-28-87	Geneva, NY	W	11-10	
5-11-08*	Notre Dame, IN	W-ot	8-7	8-7

#### Colorado (1-0)

H: 0-0/A: <b>Date</b>	Colorado Co 1-0/N: 0-0 Site	nege	( I-U)	Rank
3-29-88	Colo. Springs, CO	W U = =	15-3	
Date	Site		Score	Rank
H: 0-0/A:	0-0/N: 1-0			

#### Colorado School of the Mines (1-0)

10-7

3-15-88 Colo. Springs, CO

H: 0-0/A:	: 1-0/N: 0-0			
Date	Site		Score	Rank
3-13-88	Golden, CO	W	12-8	

#### Cornell (1-5)

H: 0-1/A:	0-2/N: 1-2			
Date	Site		Score	Rank
4-14-90	Ithaca, NY	L	8-14	-16
4-13-91	Notre Dame, IN	L	3-10	-15
3-5-05	Ithaca, NY	L	10-11	9-10
3-4-06	Benedictine, IL	L	6-9	12-8
3-3-07	Hewlett, NY	L	8-13	8-4
5-29-10*	Baltimore, MD	W	12-7	14-7
J-27-10	Daitilliole, MD	٧V	12-7	14-7

#### C.W. Post (0-1)

Π. U-U/A.	U- I/N. U-U			
Date	Site		Score	Rank
4-2-83	Brookville, NY	L	6-15	

#### Dartmouth (6-2)

H: 4-0/A:	1-2/N: 1-0			
Date	Site		Score	Rank
-8-96	Hanover, NH	W	14-13	11-20
3-22-97	Notre Dame, IN	W	15-5	14-
4-4-04	Notre Dame, IN	W	10-3	13-
4-2-05	Hanover, NH	L	9-10	9-19
4-2-06	Notre Dame, IN	W	8-7	11-
3-17-07	Hanover, NH	L	6-7	16-
3-15-08	Atlanta, GA	W	19-7	7-
2-28-09	Notre Dame, IN	W	19-7	8-

#### Delaware (1-0)

H: 0-0/A:	1-0/N: 0-0			
Date	Site		Score	Rank
3-11-97	Newark, DE	W	15-14	14-

#### Denison (5-8)

H: 3-4/A: 2-4/N: 0-0

Date	Site		Score	Rank
4-5-81	Notre Dame, IN	L	4-16	
4-21-82	Notre Dame, IN	L	10-15	
5-9-82	Granville, OH	L	9-19	
4-23-83	Granville, OH	L	10-11	
4-25-84	Notre Dame, IN	W	12-11	
4-20-85	Granville, OH	L	9-16	
4-19-86	Notre Dame, IN	W	14-11	
4-18-87	Granville, OH	L	8-14	
4-19-88	Notre Dame, IN	L	6-14	
4-15-89	Granville, OH	W	8-5	
4-7-90	Notre Dame, IN	L	6-7	
4-6-91	Granville, OH	W	15-10	
4-4-92	Notre Dame, IN	W	17-5	

# Series vs. Opponents



Academic All-American Dave Cashen helped Notre Dame to one of its biggest regular-season upsets in school history, a 10-9 win against #4 Hofstra in

venv	er (	[13	(3)

H: 6-1/A: 6	5-1/N: 1-1			
Date	Site		Score	Rank
4-20-92	Denver, CO	W	25-4	
3-8-98	Colo. Springs, CO	W	12-7	9-
3-5-99	Notre Dame, IN	W	17-9	19-
3-11-00	Denver, CO	W	12-8	15-
4-7-01	Notre Dame, IN	W	16-6	7-
3-30-02	Denver, CO	W	15-8	
3-30-03	Notre Dame, IN	W	9-8	13-
4-11-04	Denver, CO	W	14-12	18-17
4-7-05	Notre Dame, IN	L	6-9	11-
4-14-06	Denver, CO	L	5-8	9-18
4-15-07	Notre Dame, IN	W	14-6	11-
4-5-08	Bridgeview, IL	L	8-9	7-19
4-11-09	Denver, CO	W	10-8	4-
	(Invesco Field at I	Mile High)		
3-16-10	Notre Dame, IN	W	14-7	9-
3-12-11	Denver, CO	W	10-9	3-14
3-18-12	Notre Dame, IN	W-3ot	10-9	7-9
	_			

#### Drexel (4-1)

2-1/N: 0-0		_	
Site		Score	Rank
Philadelphia, PA	W	16-5	16-19
Notre Dame, IN	W	13-6	7-11
Philadelphia, PA	L-ot	6-7	3-20
Notre Dame, IN	W	11-7	4-16
Philadelphia, PA	W	6-5	9-18
	Site Philadelphia, PA Notre Dame, IN Philadelphia, PA Notre Dame, IN	Site Philadelphia, PA W Notre Dame, IN W Philadelphia, PA L-ot Notre Dame, IN W	SiteScorePhiladelphia, PAW16-5Notre Dame, INW13-6Philadelphia, PAL-ot6-7Notre Dame, INW11-7

#### Duke (4-6)

H: 1-0/A: 2	2-4/N: 1-2			
Date	Site		Score	Rank
3-19-83	Durham, NC	L	5-13	
3-21-84	Durham, NC	L	5-8	
3-21-85	Durham, NC	L	4-18	
4-9-93	Durham, NC	L	7-13	12-9
5-13-95*	Durham, NC	W	12-10	15-5
2-20-10	Durham, NC	W	11-7	9-2
5-31-10*	Baltimore, MD	L-ot	5-6	14-5
2-20-11	Jacksonville, FL	W	12-7	6-5
5-22-11*	Foxborough, MA	L	5-7	4-5
2-18-12	Notre Dame, IN	W	7-3	9-2
	Fairfiel	d (Δ-3	١	

#### Fairmeid (4-3)

H: 2-1/A: 2	2-1/N: 0-1				
Date	Site		Score	Rank	
4-22-00	Notre Dame, IN	W	20-12	12-	
4-22-01	Fairfield, CT	W	12-5	5-	
4-21-02	Notre Dame, IN	L	10-11		
3-19-03	Fairfield, CT	W	14-4	19-	

4-18-04	Notre Dame, IN	W	16-7	14-
4-17-05	Fairfield, CT	L	11-12	14-20
3-13-10	Houston, TX	L	8-10	3-

#### Georgetown (5-7)

A/N: 0-2 ite //ashington, DC /ashington, DC empstead, NY /ashington, DC otre Dame, IN /ashington, DC	W W L L	<b>Score</b> 17-8 11-5 7-9 6-10 13-10	<b>Rank</b> 14-15
Ashington, DC Ashington, DC empstead, NY Ashington, DC otre Dame, IN	W L L W	17-8 11-5 7-9 6-10 13-10	
/ashington, DC empstead, NY /ashington, DC otre Dame, IN	W L L W	11-5 7-9 6-10 13-10	14-15
empstead, NY /ashington, DC otre Dame, IN	L L W	7-9 6-10 13-10	14-15
lashington, DC otre Dame, IN	L W	6-10 13-10	14-15
otre Dame, IN	W	13-10	14-15
,	•••		14-15
Jachington DC			
rasinington, DC	L	8-18	17-12
lashington, DC	L	7-13	20-12
otre Dame, IN	L	8-12	14-8
owson, MD	L	10-14	14-5
lashington, DC	L	8-11	19-9
otre Dame, IN	W	7-6	2-
ashington, DC	W	9-7	6-
	otre Dame, IN owson, MD 'ashington, DC otre Dame, IN 'ashington, DC	otre Dame, IN L owson, MD L 'ashington, DC L otre Dame, IN W ashington, DC W	otre Dame, IN L 8-12 owson, MD L 10-14 'ashington, DC L 8-11 otre Dame, IN W 7-6

#### Hartford (2-0)

H: 1-0/A:	0-0/N: 1-0									
Date	Site		Score	Rank						
3-25-89	Notre Dame, IN	W	17-4							
3-23-03 Hempstead, NY		W	17-3	11-						
	Harvard	d (7-3	)							
H: 5-0/A:	H: 5-0/A: 2-3/N: 0-0									

Date	Site		Score	Rank
5-16-90*	Cambridge, MA	L	3-9	17-5
4-8-95	Notre Dame, IN	W	15-10	17-15
4-6-96	Cambridge, MA	W-ot	7-6	11-12
4-27-97	Notre Dame, IN	W	13-5	10-16
4-25-98	Cambridge, MA	L	6-9	-17
5-1-99	Notre Dame, IN	W	9-8	13-
4-30-00	Cambridge, MA	W	11-10	12-
4-28-01	Notre Dame, IN	W	16-4	3-
4-27-02	Cambridge, MA	L-ot	6-7	
4-26-03	Notre Dame, IN	W	16-11	17-

#### Hobart (6-1)

H· 4-0/Δ·	1-0/N: 1-1	,		
Date	Site		Score	Rank
3-27-93	Notre Dame, IN	W-ot	15-14	16-
4-2-94	Albany, NY	W	12-8	16-
3-26-95	Notre Dame, IN	W	10-7	17-18
3-30-96	Geneva, NY	W-ot	6-5	12-15
3-29-97	Notre Dame, IN	W-ot	10-9	14-12
3-28-98	Rochester, NY	L	7-11	18-15
3-27-99	Notre Dame, IN	W	10-8	17-

#### Hofstra (7-7)

		- ( ,								
H: 4-2/A:	H: 4-2/A: 3-5/N: 0-0									
Date	Site		Score	Rank						
3-9-91	Hempstead, NY	L	5-10	-16						
3-28-92	Notre Dame, IN	W	12-9	-19						
3-6-93	Hempstead, NY	W	9-8							
4-4-97	Notre Dame, IN	W	10-9	13-4						
5-2-98	Notre Dame, IN	W	8-4	-9						
4-3-99	Hempstead, NY	L-ot	9-10	13-15						
3-26-00	Notre Dame, IN	L	7-8	13-12						
3-24-01	Hempstead, NY	L	10-11	2-						
3-23-02	Notre Dame, IN	L	5-15	18-12						
3-21-03	Hempstead, NY	L	8-9	11-t15						
3-24-04	Notre Dame, IN	W	19-11	15-13						
3-26-05	Hempstead, NY	W-2ot	9-8	9-13						
3-25-06	Hempstead, NY	L	5-13	11-5						
3-10-12	Hempstead, NY	W-ot	6-5	7-19						

#### Holy Cross (0-1)

H: 0-0	/A: 0-1/N: 0-0			
Date	Site		Score	Ranl
4-6-8	Worcester, MA	L	7-8	

#### Johns Honkins (1.4)

H: 0-0/A: 0	0-3/N: 1-1			
Date	Site		Score	Rank
5-10-92*	Baltimore, MD	L	7-15	-5
5-12-96*	Annapolis, MD	L	7-12	11-9
5-21-00*	Baltimore, MD	L	11-15	13-4
5-20-01*	College Park, MD	W	13-9	4-3
5-12-07*	Baltimore, MD	L-ot	10-11	9-5

#### Kenyon (10-0)

H: 5-0/A:	5-0/N: 0-0			
Date	Site		Score	Ran
4-25-81	Notre Dame, IN	W-ot	10-9	
4-17-82	Notre Dame, IN	W	17-8	
3-26-83	Notre Dame, IN	W	15-5	
3-31-84	Gambier, OH	W	17-7	
3-30-85	Notre Dame, IN	W	14-8	
4-12-86	Gambier, OH	W	11-7	
4-11-87	Gambier, OH	W	15-11	
4-9-88	Gambier, OH	W	7-6	
4-8-89	Notre Dame, IN	W	14-7	
4-4-90	Gambier, OH	W	11-3	

#### Lake Forest (11-0)

H: 6-0/A:	5-0/N: 0-0			
Date	Site		Score	Rank
3-27-83	Notre Dame, IN	W	15-7	
4-4-84	Lake Forest, IL	W	11-5	
3-27-85	Notre Dame, IN	W	9-2	
4-15-86	Lake Forest, IL	W	7-6	
4-15-87	Notre Dame, IN	W	10-4	
4-1-88	Lake Forest, IL	W	11-6	
4-13-88	Notre Dame, IN	W	11-7	
4-12-89	Lake Forest, IL	W	14-1	
4-10-90	Notre Dame, IN	W	22-8	
4-23-91	Lake Forest, IL	W	18-4	
3-18-92	Notre Dame, IN	W	26-3	

#### Lehigh (4-0)

H: 1-0/A: 1-0/N: 2-0									
Date	Site		Score	Rank					
3-19-89	University Park, PA	W	10-8						
4-23-06	Bethesda, MD	W	10-7	17-					
4-21-07	Notre Dame, IN	W	14-2	11-					
5-20-08	University Park, PA	W	14-7	10-					

#### Loyola (6-14)

H: 1-5/A: 3				
Date	Site		Score	Rank
3-20-82	Baltimore, MD	L	10-27	
3-23-85	Baltimore, MD	L	7-13	
3-17-90	Baltimore, MD	L	3-18	-3
3-23-91	Notre Dame, IN	L	4-20	-3
3-2-96	Notre Dame, IN	L	7-14	12-6
3-15-97	Baltimore, MD	L	11-12	15-13
5-11-97*	Towson, MD	L	5-21	9-6
3-14-98	Hempstead, NY	L	8-16	11-10
3-20-99	Baltimore, MD	L	8-10	17-1
3-18-00	Notre Dame, IN	L	2-12	14-3
5-14-00*	Baltimore, MD	W	15-13	13-5
3-18-01	Baltimore, MD	W	10-7	6-5
3-16-02	Notre Dame, IN	L-ot	6-7	19-3
3-15-03	Notre Dame, IN	L	8-9	9-11
3-20-04	Baltimore, MD	L	7-13	10-16

2-17-07	Notre Dame, IN	W	9-7	11-13	3-16-91	Emmitsburg, MD	L	9-12		4-29-06	Notre Dame, IN	W	10-8	15-
2-16-08	Baltimore, MD	W	7-6	5-17	4-11-92	Notre Dame, IN	W	13-3		4-28-07	Columbus, OH	W	12-6	10-20
2-14-09	Powder Springs, (		10-9	7-17	3-11-93	Emmitsburg, MD	W	15-11		4-27-08	Notre Dame, IN	W	17-12	7-9
3-6-10	Baltimore, MD (M&T Bank Stadio	m)	11-9	3-10		Mount Un	ion (4	I-O)		5-4-08^ 4-25-09	Birmingham, MI Columbus, OH	W	9-2 14-8	6-10 3-
5-26-12*	Foxborough, MA	ıllı) L	5-7	4-1	H: 2-0/A·	2-0/N: 0-0		,		4-23-09	(Ohio Stadium)	٧V	14-0	J-
3 20 .2	(Gillette Stadium)		٠,		Date	Site		Score	Rank	5-3-09^	Birmingham, MI	W	16-7	2-
	Marylar	nd (1_/	ı)		4-9-83	Notre Dame, IN	W	28-4		3-20-10	Notre Dame, IN	W-ot	7-6	9-
U·∩ 2/Λ·	0-2/N: 1-0	iu ( i	''		4-10-84	Mount Vernon, OF		15-0		3-23-11 3-21-12	Notre Dame, IN Columbus, OH	W	8-7 8-7	3-20 6-
Date	0-2/N. 1-0 Site		Score	Rank	4-10-85 4-11-86	Notre Dame, IN Mount Vernon, OF	W I W	23-2 17-6		3-21-12				0-
	College Park, MD	L	11-14	15-4		,					Ohio Wesle	yan (1	-12)	
5-3-03	Notre Dame, IN	L	4-10	9-11		New Hamp	snire	(2-1)			1-5/N: 0-0			
5-3-04 5-10-09*	College Park, MD Notre Dame, IN	L-2ot L	8-9 3-7	12-3 2-13	H: 1-0/A: <b>Date</b>	0-0/N: 1-1 <b>Site</b>		Cenro	Rank	<b>Date</b> 4-3-81	Site Notre Dame, IN	L	<b>Score</b> 5-17	Rank
	Princeton, NJ	W	7-5	14-3	3-24-85	Baltimore, MD	L	<b>Score</b> 3-12	nalik	4-3-82	Delaware, OH	Ĺ	9-12	
					3-13-93	Boston, MA	w	17-7		4-16-83	Notre Dame, IN	L	12-14	
	UMBC	(3-1)			3-19-94	Notre Dame, IN	W	14-4	17-	4-7-84	Delaware, OH	Ļ	5-12	
H: 1-0/A: <b>Date</b>	1-1/N: 1-0 <b>Site</b>		Score	Rank		North Caro	lina (	4-6)		4-27-85 4-26-86	Notre Dame, IN Delaware, OH	L L	4-16 5-17	
3-11-92	Baltimore, MD	L	7-13	nank	H: 2-2/A:	1-4/N: 1-0		,		4-25-87	Notre Dame, IN	Ĺ	5-17	
3-20-93	Notre Dame, IN	W	16-4		Date	Site		Score	Rank	4-23-88	Delaware, OH	Ĺ	1-17	
3-12-95	Baltimore, MD	W	11-2		3-5-95	Chapel Hill, NC	L	8-11	17-7	4-22-89	Notre Dame, IN	L	5-18	
3-9-96	Annapolis, MD	W	14-4		4-13-96	Notre Dame, IN	L	10-11	7-5	4-21-90	Delaware, OH	Ļ	6-16	
	Massachus	setts (	1-4)		3-8-03 3-14-04	Chapel Hill, NC Notre Dame, IN	W L	10-8 11-14	11-12 5-9	4-20-91 3-31-92	Notre Dame, IN Delaware, OH	L W	9-14 11-5	
H: 0-2/A:	0-2/N: 0-0				3-14-04	Carson, CA	W	9-7	14-10	4-17-93	Notre Dame, IN	Ľ	8-13	16-
Date	Site		Score	Rank	3 12 03	(Home Depot Cent		,,	11.10	,				
4-22-95	Amherst, MA	L	9-10	11-14	3-11-06	Notre Dame, IN	W	9-7	12-		Pennsylva	ınıa (3	-2)	
4-20-96	Notre Dame, IN	L	5-8	6-15	3-10-07	Chapel Hill, NC	L	8-11	14-15		0-2/N: 0-0			
4-20-97 4-19-98	Amherst, MA Notre Dame, IN	L	5-6 7-8	9-11 -10	3-8-08 3-8-09	Chapel Hill, NC Notre Dame, IN	L W	6-8 9-7	5-4 7-3	Date 3-4-00	<b>Site</b> Philadelphia, PA	L	Score 7-10	Rank 12-
4-24-99	Amherst, MA	W	9-7	15-	5-6-11	Chapel Hill, NC	L-ot	8-9	3-12	3-4-01	Notre Dame, IN	W	10-8	10-
	Michiga	,								3-3-02	Philadelphia, PA	L	6-7	11-
Michigan (1-0)														
<b>□</b> · ∩ ∩/Λ ·		III ( 1-U	')		H. 1 0/A.	Oberlin	1 (1-0	)		3-1-03 5 14 11*	Notre Dame, IN	W	14-5 13-6	17-23
	1-0/N: 0-0	III ( I-U		Rank		0-0/N: 0-0	1 (1-0		Rank		Notre Dame, IN Notre Dame, IN	W	14-5 13-6	1/-23 4-16
H: 0-0/A: <b>Date</b> 3-29-88		W W	Score 17-7	Rank	H: 1-0/A: <b>Date</b> 4-30-83		W (1-0	<b>Score</b> 19-2	Rank					
Date	1-0/N: 0-0 <b>Site</b> Ann Arbor, MI	W	<b>Score</b> 17-7	Rank	Date	0-0/N: 0-0 <b>Site</b> Notre Dame, IN	W	<b>Score</b> 19-2	Rank					
<b>Date</b> 3-29-88	1-0/N: 0-0 Site Ann Arbor, MI Michigan S	W	<b>Score</b> 17-7	Rank	<b>Date</b> 4-30-83	0-0/N: 0-0 <b>Site</b> Notre Dame, IN <b>Ohio Stat</b>	W	<b>Score</b> 19-2	Rank					
<b>Date</b> 3-29-88	1-0/N: 0-0 <b>Site</b> Ann Arbor, MI	W	<b>Score</b> 17-7	Rank	Date 4-30-83 H: 14-3/A	0-0/N: 0-0 <b>Site</b> Notre Dame, IN	W	<b>Score</b> 19-2 <b>-9)</b>						
<b>Date</b> 3-29-88 H: 7-2/A:	1-0/N: 0-0 Site Ann Arbor, MI Michigan S 6-3/N: 0-0	W	Score 17-7 13-5)		<b>Date</b> 4-30-83	0-0/N: 0-0 <b>Site</b> Notre Dame, IN <b>Ohio Stat</b> :: 11-6/N: 3-0	W	<b>Score</b> 19-2	Rank					
Date 3-29-88 H: 7-2/A: Date 4-8-81 4-22-81	1-0/N: 0-0 Site Ann Arbor, MI Michigan S 6-3/N: 0-0 Site East Lansing, MI Notre Dame, IN	W tate (1 W W	Score 17-7 13-5) Score 12-4 8-5		Date 4-30-83 H: 14-3/A Date 4-16-81 4-30-81	0-0/N: 0-0 Site Notre Dame, IN Ohio Stat : 11-6/N: 3-0 Site Notre Dame, IN Columbus, OH	W re (28	Score 19-2 -9) Score 6-9 9-10						
Date 3-29-88 H: 7-2/A: Date 4-8-81 4-22-81 3-31-82	1-0/N: 0-0 Site Ann Arbor, MI Michigan S 6-3/N: 0-0 Site East Lansing, MI Notre Dame, IN East Lansing, MI	W tate (1 W W W	Score 17-7 13-5) Score 12-4 8-5 9-4		H: 14-3/A Date 4-16-81 4-30-81 3-21-82	0-0/N: 0-0 Site Notre Dame, IN Ohio Stat : 11-6/N: 3-0 Site Notre Dame, IN Columbus, OH Baltimore, MD	W e (28	Score 19-2 -9) Score 6-9 9-10 14-10						
Date 3-29-88 H: 7-2/A: Date 4-8-81 4-22-81 3-31-82 5-1-82	1-0/N: 0-0 Site Ann Arbor, MI Michigan S 6-3/N: 0-0 Site East Lansing, MI Notre Dame, IN East Lansing, MI Notre Dame, IN	W tate (1 W W W	Score 17-7 13-5) Score 12-4 8-5 9-4 11-7		H: 14-3/A Date 4-16-81 4-30-81 3-21-82 4-15-82	0-0/N: 0-0 Site Notre Dame, IN Ohio Stat : 11-6/N: 3-0 Site Notre Dame, IN Columbus, OH Baltimore, MD Columbus, OH	W e (28	Score 19-2 -9) Score 6-9 9-10 14-10 10-14						
Date 3-29-88 H: 7-2/A: Date 4-8-81 4-22-81 3-31-82	1-0/N: 0-0 Site Ann Arbor, MI Michigan S 6-3/N: 0-0 Site East Lansing, MI Notre Dame, IN East Lansing, MI	W tate (1 W W W	Score 17-7 13-5) Score 12-4 8-5 9-4		H: 14-3/A Date 4-16-81 4-30-81 3-21-82	0-0/N: 0-0 Site Notre Dame, IN Ohio Stat : 11-6/N: 3-0 Site Notre Dame, IN Columbus, OH Baltimore, MD	W e (28	Score 19-2 -9) Score 6-9 9-10 14-10						
H: 7-2/A:  Date 4-8-81 4-22-81 3-31-82 5-1-82 4-12-83 5-5-84 5-4-85	1-0/N: 0-0 Site Ann Arbor, MI Michigan S 6-3/N: 0-0 Site East Lansing, MI Notre Dame, IN East Lansing, MI Notre Dame, IN East Lansing, MI Notre Dame, IN East Lansing, MI	W tate (1 W W W W W W	Score 17-7 13-5) Score 12-4 8-5 9-4 11-7 7-6 11-10 15-5		H: 14-3/A Date 4-16-81 4-30-81 3-21-82 4-15-82 4-28-82 4-6-83 4-28-84	O-O/N: O-O Site Notre Dame, IN Ohio Stat : 11-6/N: 3-O Site Notre Dame, IN Columbus, OH Baltimore, MD Columbus, OH Notre Dame, IN Columbus, OH Notre Dame, IN	W Ee (28 L U U L W L-ot W	Score 19-2 -9) Score 6-9 9-10 14-10 10-14 21-13 10-11 17-4						
Date 3-29-88 H: 7-2/A: Date 4-8-81 4-22-82 5-1-82 4-12-83 5-5-84 5-4-85 5-3-86	1-0/N: 0-0 Site Ann Arbor, MI Michigan S 6-3/N: 0-0 Site East Lansing, MI Notre Dame, IN East Lansing, MI Notre Dame, IN East Lansing, MI Notre Dame, IN East Lansing, MI Notre Dame, IN Last Lansing, MI Notre Dame, IN	W tate (1 W W W W W W W W L	Score 17-7 13-5) Score 12-4 8-5 9-4 11-7 7-6 11-10 15-5 11-12		H: 14-3/A Date 4-30-83 H: 14-3/A Date 4-16-81 4-30-81 3-21-82 4-15-82 4-28-82 4-6-83 4-28-84 5-1-85	O-O/N: O-O Site Notre Dame, IN Ohio Stat : 11-6/N: 3-O Site Notre Dame, IN Columbus, OH Baltimore, MD Columbus, OH Notre Dame, IN Columbus, OH Notre Dame, IN Columbus, OH	W  Ee (28)  L  W  L  W  L-ot  W  W	Score 19-2 -9) Score 6-9 9-10 14-10 10-14 21-13 10-11 17-4 10-4						
Date 3-29-88 H: 7-2/A: Date 4-8-81 4-22-81 3-31-82 5-1-82 5-1-82 5-5-84 5-4-85 5-3-86 4-29-87	1-0/N: 0-0 Site Ann Arbor, MI Michigan S 6-3/N: 0-0 Site East Lansing, MI Notre Dame, IN East Lansing, MI	W tate (1 W W W W W W W L L	Score 17-7 13-5) Score 12-4 8-5 9-4 11-7 7-6 11-10 15-5 11-12 5-16		H: 14-3/A Date 4-30-83 H: 14-3/A Date 4-16-81 4-30-81 3-21-82 4-15-82 4-28-82 4-6-83 4-28-84 5-1-85 4-30-86	O-O/N: O-O Site Notre Dame, IN Ohio Stat : 11-6/N: 3-O Site Notre Dame, IN Columbus, OH Baltimore, MD Columbus, OH Notre Dame, IN Columbus, OH Notre Dame, IN Columbus, OH Notre Dame, IN Columbus, OH	W Ee (28  L W L W L-ot W W W	Score 19-2 -9) Score 6-9 9-10 14-10 10-14 21-13 10-11 17-4 10-4 13-9						
Date 3-29-88 H: 7-2/A: Date 4-8-81 4-22-81 3-31-82 5-1-82 4-12-83 5-5-84 5-4-85 5-3-86 4-29-87 4-27-88	1-0/N: 0-0 Site Ann Arbor, MI Michigan S 6-3/N: 0-0 Site East Lansing, MI Notre Dame, IN East Lansing, MI Notre Dame, IN	W W W W W W W W W W W W W W W W W W W	Score 17-7 13-5) Score 12-4 8-5 9-4 11-7 7-6 11-10 15-5 11-12 5-16 10-7		H: 14-3/A Date 4-30-83 H: 14-3/A Date 4-16-81 4-30-81 3-21-82 4-15-82 4-28-82 4-6-83 4-28-84 5-1-85 4-30-86 5-2-87	O-O/N: O-O Site Notre Dame, IN Ohio Stat : 11-6/N: 3-O Site Notre Dame, IN Columbus, OH Notre Dame, IN Columbus, OH Notre Dame, IN Columbus, OH Notre Dame, IN Columbus, OH Notre Dame, IN Columbus, OH	W L L W L-ot W W W W W	Score 19-2 -9) Score 6-9 9-10 14-10 10-14 21-13 10-11 17-4 10-4 13-9 16-11						
Date 3-29-88 H: 7-2/A: Date 4-8-81 4-22-81 3-31-82 5-1-82 5-1-82 5-5-84 5-4-85 5-3-86 4-29-87	1-0/N: 0-0 Site Ann Arbor, MI Michigan S 6-3/N: 0-0 Site East Lansing, MI Notre Dame, IN East Lansing, MI	W tate (1 W W W W W W W L L	Score 17-7 13-5) Score 12-4 8-5 9-4 11-7 7-6 11-10 15-5 11-12 5-16		H: 14-3/A Date 4-30-83 H: 14-3/A Date 4-16-81 4-30-81 3-21-82 4-15-82 4-28-82 4-6-83 4-28-84 5-1-85 4-30-86	O-O/N: O-O Site Notre Dame, IN Ohio Stat : 11-6/N: 3-O Site Notre Dame, IN Columbus, OH Baltimore, MD Columbus, OH Notre Dame, IN Columbus, OH Notre Dame, IN Columbus, OH Notre Dame, IN Columbus, OH	W Ee (28  L W L W L-ot W W W	Score 19-2 -9) Score 6-9 9-10 14-10 10-14 21-13 10-11 17-4 10-4 13-9						
H: 7-2/A: Date 4-8-81 4-22-81 5-1-82 4-12-83 5-5-84 5-4-85 4-29-87 4-27-88 4-26-89 5-2-90 5-4-91	1-0/N: 0-0 Site Ann Arbor, MI Michigan S 6-3/N: 0-0 Site East Lansing, MI Notre Dame, IN East Lansing, MI	W W W W W W W L L W L W L W L L	Score 17-7 13-5) Score 12-4 8-5 9-4 11-7 7-6 11-10 15-5 11-12 5-16 10-7 7-9 12-6 8-10		H: 14-3/ <i>H</i> Date 4-16-81 4-30-81 3-21-82 4-15-82 4-6-83 4-28-84 5-1-85 4-30-86 5-2-87 4-30-88	O-O/N: O-O Site Notre Dame, IN Ohio Stat : 11-6/N: 3-O Site Notre Dame, IN Columbus, OH Notre Dame, IN	W L-ot W W U U W W W W W W W W W W W W W W W W	Score 19-2 -9) Score 6-9 9-10 10-14 21-13 10-11 17-4 10-4 13-9 16-11 4-6						
H: 7-2/A:  Date 4-8-81 4-22-83 5-1-82 4-12-83 5-5-84 5-4-85 4-29-87 4-27-88 4-26-89 5-2-90 5-4-91 5-1-92	1-0/N: 0-0 Site Ann Arbor, MI Michigan S 6-3/N: 0-0 Site East Lansing, MI Notre Dame, IN	W W W W W W W L L W L L W L L	Score 17-7 13-5) Score 12-4 8-5 9-4 11-7 7-6 11-10 15-5 11-12 5-16 10-7 7-9 12-6 8-10 13-14	Rank	H: 14-3/A Date 4-16-81 4-30-81 3-21-82 4-15-82 4-6-83 4-28-84 5-1-85 4-30-86 5-2-87 4-30-88 4-22-89 4-28-90 4-27-91	O-O/N: O-O Site Notre Dame, IN Ohio Stat : 11-6/N: 3-O Site Notre Dame, IN Columbus, OH Baltimore, MD Columbus, OH Notre Dame, IN Columbus, OH	W L-ot W W U U W W W W W W W W W W W W W W W W	Score 19-2 -9) Score 6-9 9-10 14-10 10-14 21-13 10-11 17-4 10-4 13-9 16-11 4-6 5-7 14-11 11-7						
H: 7-2/A: Date 4-8-81 4-22-81 3-31-82 4-12-83 5-5-84 5-4-85 6-29-87 4-27-88 4-26-89 5-2-90 5-4-91 5-1-92 5-1-93	1-0/N: 0-0 Site Ann Arbor, MI Michigan S 6-3/N: 0-0 Site East Lansing, MI Notre Dame, IN East Lansing, MI	W W W W W W W L L W L L W L L W W	Score 17-7 13-5) Score 12-4 8-5 9-4 11-7 7-6 11-10 15-5 11-12 5-16 10-7 7-9 12-6 8-10 13-14 13-11	Rank	H: 14-3/A Date 4-16-81 4-30-81 3-21-82 4-15-82 4-6-83 4-28-84 5-1-85 4-30-86 5-2-87 4-30-88 4-29-89 4-28-90 4-27-91 4-25-92	O-O/N: O-O Site Notre Dame, IN Ohio Stat : 11-6/N: 3-O Site Notre Dame, IN Columbus, OH	W L-ot W L-ot W W W W W W W W W W W W W W W W W W W	Score 19-2 -9) Score 6-9 9-10 14-10 10-14 21-13 10-11 17-4 10-4 13-9 16-11 4-6 5-7 14-11 11-7 12-6	Rank					
H: 7-2/A:  Date 4-8-81 4-22-81 3-31-82 4-12-83 5-5-84 4-29-87 4-27-88 5-2-90 5-4-91 5-1-93 4-29-94	1-0/N: 0-0 Site Ann Arbor, MI Michigan S 6-3/N: 0-0 Site East Lansing, MI Notre Dame, IN	W W W W W W W U L W L W U W W W W W W W	Score 17-7 13-5) Score 12-4 8-5 9-4 11-7 7-6 11-10 15-5 11-12 5-16 6-10 7-9 12-6 8-10 13-11 12-11	Rank  16- 16-	H: 14-3/A Date 4-10-81 4-30-81 3-21-82 4-15-82 4-15-82 4-6-83 4-28-84 5-1-85 4-30-86 5-2-87 4-30-88 4-29-89 4-28-90 4-27-91 4-25-92 4-24-93	O-O/N: O-O Site Notre Dame, IN Ohio Stat : 11-6/N: 3-O Site Notre Dame, IN Columbus, OH Baltimore, MD Columbus, OH Notre Dame, IN Columbus, OH	W Ee (28)  L L W L W L-ot W W W W W W W W W W W W W W W W W W W	Score 19-2 -9) Score 6-9 9-10 14-10 10-14 21-13 10-11 17-4 10-4 16-11 4-6 5-7 14-11 11-7 11-17	Rank					
H: 7-2/A: Date 4-8-81 4-22-81 3-31-82 4-12-83 5-5-84 5-4-85 6-29-87 4-27-88 4-26-89 5-2-90 5-4-91 5-1-92 5-1-93	1-0/N: 0-0 Site Ann Arbor, MI Michigan S 6-3/N: 0-0 Site East Lansing, MI Notre Dame, IN East Lansing, MI	W W W W W W W L L W L L W L L W W	Score 17-7 13-5) Score 12-4 8-5 9-4 11-7 7-6 11-10 15-5 11-12 5-16 10-7 7-9 12-6 8-10 13-14 13-11	Rank	H: 14-3/A Date 4-16-81 4-30-81 3-21-82 4-15-82 4-6-83 4-28-84 5-1-85 4-30-86 5-2-87 4-30-88 4-29-89 4-28-90 4-27-91 4-25-92	O-O/N: O-O Site Notre Dame, IN Ohio Stat : 11-6/N: 3-O Site Notre Dame, IN Columbus, OH	W L-ot W L-ot W W W W W W W W W W W W W W W W W W W	Score 19-2 -9) Score 6-9 9-10 14-10 10-14 21-13 10-11 17-4 10-4 13-9 16-11 4-6 5-7 14-11 11-7 12-6	Rank					
H: 7-2/A:  Date 4-8-81 4-22-81 3-31-82 4-12-83 5-5-86 4-29-87 4-27-88 4-26-80 5-4-91 5-1-92 5-1-93 4-29-94	1-0/N: 0-0 Site Ann Arbor, MI Michigan S 6-3/N: 0-0 Site East Lansing, MI Notre Dame, IN	W W W W W W W U L W L W W W W W W W W W	Score 17-7 13-5) Score 12-4 8-5 9-4 11-7 7-6 11-10 10-7 12-6 8-10 13-11 12-11 13-6 12-4	16- 16- 14-	H: 14-3/A Date 4-16-81 4-30-81 3-21-82 4-15-82 4-6-83 4-28-84 5-1-85 4-30-86 5-2-87 4-30-88 4-22-90 4-27-91 4-25-92 4-24-93 4-23-96 5-4-96	O-O/N: O-O Site Notre Dame, IN Ohio Stat : 11-6/N: 3-O Site Notre Dame, IN Columbus, OH Baltimore, MD Columbus, OH Notre Dame, IN Columbus, OH	W Let (28)  L W L W L-ot W W W W W W W W W W W W W W W W W W W	Score 19-2 -9) Score 6-9 9-10 10-14 21-13 10-11 17-4 13-9 16-11 14-10 11-7 12-6 11-7 19-10 119-7 13-4	16- 15- 13- 11-					
H: 7-2/A:  Date 4-8-81 4-22-81 3-31-82 4-12-83 5-5-86 4-29-87 4-27-89 5-2-90 5-4-91 5-1-93 4-29-94 4-29-95 4-26-96	1-0/N: 0-0 Site Ann Arbor, MI Michigan S 6-3/N: 0-0 Site East Lansing, MI Notre Dame, IN	W W W W W W W U L W L W W W W W W W W W	Score 17-7 13-5) Score 12-4 8-5 9-4 11-7 7-6 11-10 10-7 12-6 8-10 13-11 12-11 13-6 12-4	16- 16- 14-	H: 14-3/A Date 4-10-81 4-30-81 3-21-82 4-15-82 4-15-82 4-6-83 4-28-84 5-1-85 4-30-86 5-2-87 4-30-88 4-29-89 4-22-92 4-24-93 4-23-94 5-6-95 5-4-96 5-3-97	O-O/N: O-O Site Notre Dame, IN Ohio Stat  2: 11-6/N: 3-O Site Notre Dame, IN Columbus, OH Baltimore, MD Columbus, OH Notre Dame, IN Columbus, OH	W L-ot W W W W W W W W W W W W W W W W W W W	Score 19-2 -9) Score 6-9 9-10 14-10 10-14 21-13 10-11 17-4 10-4 13-9 16-11 11-7 12-6 11-7 19-10 19-7 20-9	16- 15- 13- 11- 9-					
H: 7-2/A:  Date 4-8-81 4-22-81 3-31-82 5-1-82 4-12-83 5-5-86 4-29-87 4-27-88 5-2-90 5-4-91 5-1-92 5-1-93 4-29-94 4-29-95 4-26-96  H: 0-0/A:	1-0/N: 0-0 Site Ann Arbor, MI Michigan S 6-3/N: 0-0 Site East Lansing, MI Notre Dame, IN	W W W W W W W U L W L W W W W W W W W W	Score 17-7 13-5) Score 12-4 8-5 9-4 11-7 7-6 11-10 15-5 11-12 5-16 10-7 7-9 12-6 8-10 13-14 13-11 13-6 12-4	16- 16- 14- 11-	H: 14-3/A Date 4-16-81 4-30-81 3-21-82 4-15-82 4-28-82 4-8-83 4-28-84 5-1-85 4-30-86 5-2-87 4-30-88 4-29-89 4-27-91 4-25-92 4-24-93 4-23-94 5-6-95 5-3-97 4-2-98	O-O/N: O-O Site Notre Dame, IN Ohio Stat : 11-6/N: 3-O Site Notre Dame, IN Columbus, OH Baltimore, MD Columbus, OH Notre Dame, IN	W  L L W L-ot W W W W W W W W W W W W W W W W W W W	Score 19-2 -9)  Score 6-9 9-10 14-10 10-14 21-13 10-11 17-4 10-4 13-9 16-11 11-7 12-6 11-7 19-10 19-7 13-4	16- 15- 13- 11- 9- 19-					
H: 7-2/A:  Date 4-8-81 4-22-81 3-31-82 4-12-83 5-5-86 4-29-87 4-27-89 5-2-90 5-4-91 5-1-93 4-29-94 4-29-95 4-26-96	1-0/N: 0-0 Site Ann Arbor, MI Michigan S 6-3/N: 0-0 Site East Lansing, MI Notre Dame, IN	W W W W W W W U L W L W W W W W W W W W	Score 17-7 13-5) Score 12-4 8-5 9-4 11-7 7-6 11-10 10-7 12-6 8-10 13-11 12-11 13-6 12-4	16- 16- 14-	H: 14-3/A Date 4-10-81 4-30-81 3-21-82 4-15-82 4-15-82 4-6-83 4-28-84 5-1-85 4-30-86 5-2-87 4-30-88 4-29-89 4-22-92 4-24-93 4-23-94 5-6-95 5-4-96 5-3-97	O-O/N: O-O Site Notre Dame, IN Ohio Stat  2: 11-6/N: 3-O Site Notre Dame, IN Columbus, OH Baltimore, MD Columbus, OH Notre Dame, IN Columbus, OH	W L-ot W W W W W W W W W W W W W W W W W W W	Score 19-2 -9) Score 6-9 9-10 14-10 10-14 21-13 10-11 17-4 10-4 13-9 16-11 11-7 12-6 11-7 19-10 19-7 20-9	16- 15- 13- 11- 9- 19- 14-					
H: 7-2/A:  Date 4-8-81 4-22-81 5-1-82 4-12-83 5-5-86 4-29-87 4-27-88 4-26-89 5-4-91 5-1-92 5-1-92 4-29-95 4-26-96  H: 0-0/A: Date	1-0/N: 0-0 Site Ann Arbor, MI Michigan S 6-3/N: 0-0 Site East Lansing, MI Notre Dame, IN	W W W W W W W W U L W U U U U U U U U U	Score 17-7 13-5) Score 12-4 8-5 9-4 11-7 7-6 11-10 15-5 11-12 5-16 10-7 7-9 12-6 8-10 13-14 13-11 13-6 12-4 1-1) Score 12-13	16- 16- 14- 11-	H: 14-3/A Date 4-16-81 4-30-83 4-15-82 4-15-82 4-28-82 4-6-83 4-28-89 4-28-90 4-27-91 4-25-92 4-24-93 4-23-94 5-6-95 5-4-96 5-3-97 4-2-98 4-14-99	O-O/N: O-O Site Notre Dame, IN Ohio Stat : 11-6/N: 3-O Site Notre Dame, IN Columbus, OH Baltimore, MD Columbus, OH Notre Dame, IN Columbus, OH	W L-ot W W L-ot W W W W W W W W W W W W W W W W W W W	Score 19-2 -9) Score 6-9 9-10 14-10 10-14 21-13 10-11 11-7 12-6 11-7 19-10 19-7 13-4 20-9 12-2 4-5	16- 15- 13- 11- 9- 19-	5-14-11*	Notre Dame, IN	W	13-6	4-16
H: 7-2/A:  Date 4-8-81 4-22-81 3-31-82 5-1-82 4-12-83 5-5-86 4-29-87 4-27-88 5-2-90 5-4-91 5-1-92 4-29-94 4-29-95 4-26-96  H: 0-0/A:  Date 3-20-81	1-0/N: 0-0 Site Ann Arbor, MI Michigan S 6-3/N: 0-0 Site East Lansing, MI Notre Dame, IN East	W W W W W W W W U L W U U U U U U U U U	Score 17-7 13-5) Score 12-4 8-5 9-4 11-7 7-6 11-10 15-5 11-12 5-16 10-7 7-9 12-6 8-10 13-14 13-11 13-6 12-4 1-1) Score 12-13	16- 16- 14- 11-	H: 14-3/A Date 4-16-81 4-30-81 3-21-82 4-15-82 4-15-82 4-8-84 5-1-85 4-30-86 5-2-87 4-30-88 4-29-89 4-28-90 4-27-91 4-25-92 4-24-93 4-23-94 5-6-95 5-4-96 5-3-97 4-2-98 4-14-99 4-11-01 5-4-02	O-O/N: O-O Site Notre Dame, IN Ohio Stat : 11-6/N: 3-O Site Notre Dame, IN Columbus, OH Baltimore, MD Columbus, OH Notre Dame, IN	W  Ee (28)  L  L  W  L  W  W  W  W  W  W  W  W  W	Score 19-2 -99)  Score 6-9 9-10 14-10 10-14 21-13 10-11 11-7 14-11 11-7 19-10 19-7 13-4 20-9 12-2 4-5 13-4 7-3	16- 15- 13- 11- 9- 19- 14- 15- t7- -19	S-14-11**  Nick An	Notre Dame, IN	W	13-6	4-16
H: 7-2/A:  Date 4-8-81 4-22-81 3-31-82 5-1-82 4-12-83 5-5-86 4-29-87 4-27-88 5-2-90 5-4-91 5-1-92 4-29-94 4-29-95 4-26-96  H: 0-0/A:  Date 3-20-81	1-0/N: 0-0 Site Ann Arbor, MI Michigan S 6-3/N: 0-0 Site East Lansing, MI Notre Dame, IN	W W W W W W W W U L W U U U U U U U U U	Score 17-7 13-5) Score 12-4 8-5 9-4 11-7 7-6 11-10 15-5 11-12 5-16 10-7 7-9 12-6 8-10 13-14 13-11 13-6 12-4 1-1) Score 12-13	16- 16- 14- 11-	H: 14-3/A Date 4-16-81 4-30-81 3-21-82 4-15-82 4-6-83 4-28-84 5-1-85 4-30-86 5-2-87 4-30-88 4-22-90 4-27-91 4-25-92 4-24-93 4-23-94 5-6-95 5-4-96 5-3-97 4-2-98 4-11-00 4-1-01	O-O/N: O-O Site Notre Dame, IN Ohio Stat  11-6/N: 3-O Site Notre Dame, IN Columbus, OH	W  Lee (28)  L  W  L  W  L-ot  W  W  W  W  W  W  W  W  W  W  W  W  W	Score 19-2 -9)  Score 6-9 9-10 14-10 10-14 21-13 10-11 17-4 10-4 13-9 14-11 11-7 19-10 19-7 19-10 19-7 4-5 4-5 13-4 20-9 12-2 4-5 13-4	16- 15- 13- 11- 9- 19- 14- 15- t7-	Nick An registere	Notre Dame, IN	W	13-6	4-16  ms that d'01, as

4-14

4-29-05 Columbus, OH

16-5

Penn State (14-5)				Saint Bonaventure (1-0)				Virginia (2-5)						
H: 7-2/A:	7-3/N: 0-0				H: 1-0/A:	0-0/N: 0-0				H: 0-0/A:				
Date	Site		Score	Rank	Date	Site		Score	Rank	Date	Site		Score	Ran
3-18-89	University Park, PA	L	1-9		3-1-92	Notre Dame, IN	W	23-4			Charlottesville, VA	L	9-19	15-
2-27-94	Notre Dame, IN	W	12-9	17-17		San Diego S	tata	(1.0)			Charlottesville, VA	L	4-23	14-
2-26-95	University Park, PA		14-15	17-16			late	(1-0)		3-14-01	Charlottesville, VA	W	11-8	6-7
2-28-97	University Park, PA		9-5	14-16		1-0/N: 0-0		_		3-12-02	Charlottesville, VA	L	5-7	19-
3-1-98	Notre Dame, IN	W	14-9	13-14	Date	Site		Score	Rank	3-11-03	Alexandria, VA	L	8-14	9-1
2-28-99	University Park, PA		8-13	19-22	3-31-91	San Diego, CA	W	18-10			Charlottesville, VA	L	10-14	15-
2-27-00	Notre Dame, IN	W	10-4	14-13		Stony Bro	ok (1	-2)		5-20-12*	Chester, PA	W	12-10	4-5
2-25-01 2-24-02	State College, PA Notre Dame, IN	W L-ot	10-8 9-10	11-18 11-16	U. 1 0/A	0-2/N: 0-0	.,,,,			Vir	ginia Military	Insti	itute (1	-0)
2-24-02	University Park, PA		10-9	17-16	Date	Site		Score	Rank		1-0/N: 0-0			
2-29-04	Notre Dame, IN	W	17-7	11-17	4-8-85	Stony Brook, NY	L-ot	12-13	nuin	Date	Site		Score	Ran
2-27-05	University Park, PA		14-6	10-21	4-8-89	Stony Brook, NY	L	7-8		3-14-86	Lexington, VA	W	15-9	
2-26-06	Notre Dame, IN	W	8-4	12-14	4-13-92	Notre Dame, IN	W	14-3		3 00	•			
2-25-07	University Park, PA	W	11-8	11-							<b>Washington</b>	& Le	e (0-2)	
2-24-08	Notre Dame, IN	W	15-9	5-		St. John	's (4-1	l)		H: 0-0/A:	0-2/N: 0-0			
2-22-09	University Park, PA	W	13-8	8-	H: 2-0/A:	1-0/N: 1-1				Date	Site		Score	Ran
2-28-10	Notre Dame, IN	W	12-8	3-	Date	Site		Score	Rank	3-26-86	Lexington, VA	L	9-13	
2-27-11	University Park, PA	W	6-2	3-	4-19-09	Notre Dame, IN	W	12-2	3-	3-18-87	Lexington, VA	L	10-13	
2-26-12	Notre Dame, IN	L-ot	3-4	2-20	4-24-10	Queens, NY	W	13-6	15-		William & N	lary	(n 2)	
	Princeto	n /1-	1\		4-16-11	Notre Dame, IN	W	10-7	2-			ш	(0-2)	
		11 (1-	''		4-1-12	East Rutherford, NJ	W	13-6	6-		0-2/N: 0-0		_	_
	1-0/N: 0-1				5 2 42"	(MetLife Stadium)			_	Date	Site		Score	Ran
Date	Site		Score	Rank	5-3-12#	Villanova, PA	L	7-8	2-	3-23-84	Williamsburg, VA	L	6-16 3-12	
3-14-95 E 14 10*	Baltimore, MD Princeton, NJ	L W	4-6 8-5	17-4 14-6		Syracus	e (1-5	5)		3-31-86	Williamsburg, VA	L	3-12	
3-10-10	riliceton, NJ	VV	0-0	14-0	H· 1_1/Δ·	0-2/N: 0-2	- (	,			Wittenbu	rg (6	-0)	
	Providen	ce (3·	-0)		Date	Site		Score	Rank	H: 3-0/A:			-	
H: 2-0/A:	1-0/N: 0-0					Piscataway, NJ	L	5-12	4-2	Date	Site		Score	Ran
Date	Site		Score	Rank	3-11-04	Syracuse, NY	Ĺ	13-19	5-3	4-19-83	Notre Dame, IN	W	18-1	
4-17-10	Notre Dame, IN	W	11-3		5-18-08*		L	9-11	5-3	4-18-84	Springfield, OH	W	23-4	
4-23-11	Providence, RI	W	14-3	1-	5-1-10	Notre Dame, IN	L	6-12	12-2	4-28-85	Notre Dame, IN	W	18-3	
4-7-12	Notre Dame, IN	W	9-1	6-	4-30-11	Syracuse, NY	L	8-11	1-4	4-25-86	Springfield, OH	W	11-6	
	0	-10	۵)		4-28-12	Notre Dame, IN	W	8-6	3-17	4-26-87	Notre Dame, IN	W	26-1	
	Quinnipia	IC (D-	·U)			Vermon	+ (2-0	١١		4-21-88	Springfield, OH	W	14-6	
	2-0/N: 2-0		_				t (2-t	"			Wooster	· (Q-1	1	
Date	Site	14/	Score	Rank		1-0/N: 1-0		c	Dl.	II. F 0/A		( ) .	',	
5-6-06	Notre Dame, IN	W	19-7 14-9	15- 8-	Date	Site Dudington VT	W	Score	Rank	H: 5-0/A: -	4-1/N: 0-0 <b>Site</b>		C	D
5-5-07 4-18-08	Hamden, CT South Bend, IN	W	16-6	o- 10-	3-18-85 3-21-09	Burlington, VT Dallas, TX	W	8-6 13-7	3-	4-11-81	Wooster, OH	W	Score 6-5	Ran
4-10-00	(School Field)	VV	10-0	10-	3-21-09	Dalids, IA	VV	13-7	5-	4-11-81	Notre Dame, IN	W	12-6	
5-2-08^	Birmingham, MI	W	10-6	6-		Villanova	a (11-	5)		4-10-82	Wooster, OH	Ľ	16-22	
4-18-09	Hamden, CT	W	10-2	3-	H· 5-1/A·	6-2/N: 0-2				4-14-84	Notre Dame, IN	W	11-6	
5-1-09^	Birmingham, MI	W	7-4	2-	Date	Site		Score	Rank	4-13-85	Wooster, OH	W	15-10	
5 . 0,				-	3-21-87	Long Island, NY	L	6-7		4-5-86	Notre Dame, IN	W	11-7	
	Radford	(6-0	)		3-10-90	Villanova, PA	L	5-13		3-26-88	Notre Dame, IN	W	14-4	
H: 2-0/A:	3-0/N: 1-0				3-30-91	Notre Dame, IN	L	9-15		4-1-89	Wooster, OH	W	8-7	
Date	Site		Score	Rank	3-7-92	Philadelphia, PA	L	10-14		3-24-90	Notre Dame, IN	W	12-8	
3-14-81	Radford, VA	W	17-5			(Franklin Field)				4-16-91	Wooster, OH	W	13-7	
4-3-85	Notre Dame, IN	W	11-7		3-19-95	Notre Dame, IN	W	15-7	17-		Vale /	۱1۱		
3-28-86	Radford, VA	W	9-6		3-12-96	Villanova, PA	W	8-2	15-		Yale (1	1-1)		
3-16-87	Radford, VA	W	12-3		3-13-99	Villanova, PA	W	14-10	19-	H: 1-0/A:			_	_
3-6-90	Notre Dame, IN	W	10-8		4-19-00	Notre Dame, IN	W	17-9	12-	Date	Site		Score	Ran
3-13-91	Charlottesville, VA	W	13-7		3-28-05	Villanova, PA	W	11-7	9-		Baltimore, MD	L	5-17	
	Rutgers	(5-2	)		3-14-06	Villanova, PA	W	10-7	11-	5-13-12*	Notre Dame, IN	W	13-7	4-1
11. 2 2/4		(J Z	,		4-3-07	Notre Dame, IN	W	15-5	13-					
	3-0/N: 0-0		Ce	Darele	3-4-08	Villanova, PA	W	16-6	5-					
<b>Date</b> 3-9-94	<b>Site</b> Piscataway, NJ	W-ot	Score 8-7	<b>Rank</b> 17-15	3-31-09 4-3-10	Notre Dame, IN Villanova, PA	W L	9-7 8-9	3- 15-13					
3-9-94 3-21-98	Notre Dame, IN	W-ot	6-7 12-13	13-	4-3-10	Notre Dame, IN	W	6-9 12-8	2-8					
3-9-01	Piscataway, NJ	W	9-4	7-18	4-21-12		W	10-7	4-11					
3-9-07	Notre Dame IN	W	11-6	7-10 20-	7 21 12	· manova, i ri	**	10 /	7 11					

3-26-86	Site		Score	Kank
	Lexington, VA	L	9-13	
3-18-87	Lexington, VA	L	10-13	
	William & N	lary	(0-2)	
	0-2/N: 0-0			
Date	Site		Score	Rank
3-23-84	Williamsburg, VA	L	6-16	
3-31-86	Williamsburg, VA	L	3-12	
	Wittenbu	rg (6	-0)	
H: 3-0/A:	3-0/N: 0-0			
Date	Site		Score	Rank
4-19-83	Notre Dame, IN	W	18-1	
4-18-84	Springfield, OH	W	23-4	
4-28-85	Notre Dame, IN	W	18-3	
4-25-86	Springfield, OH	W	11-6	
4-26-87	Notre Dame, IN	W	26-1	
4-21-88	Springfield, OH	W	14-6	
	Wooste	r (9-1	)	
H: 5-0/A:	4-1/N: 0-0	,-	,	
Date	Site		Score	Rank
4-11-81	Wooster, OH	W	6-5	
4-10-82	Notre Dame, IN	W	12-6	
4-21-83	Wooster, OH	ï	16-22	
4-14-84	Notre Dame, IN	w	11-6	
4-13-85	Wooster, OH	w	15-10	
4-5-86	Notre Dame, IN	w	11-7	
3-26-88	Notre Dame, IN	w	14-4	
4-1-89	Wooster, OH	W	8-7	
	Notre Dame, IN	W	12-8	
3-24-90 4-16-91	Wooster, OH	W	13-7	
4-10-71	,		13-7	
	Yale (*	1-1)		
	0-0/N: 0-1			Rank
H: 1-0/A:				
Date	Site		Score 5-17	
	<b>Site</b> Baltimore, MD	L	5-17 13-7	4-11

Score Rank

9-19 15-5

4-23 14-5 11-8

Score Rank

Score Rank

5-7 19-4

8-14 9-1

6-7

4-5

11-6 20-

8-10 8-

8-3 3-

12-9 6-

W

L

W

3-9-02 Notre Dame, IN

3-27-10 Notre Dame, IN

3-27-11 Piscataway, NJ

3-25-12 Notre Dame, IN W

#### Jimmy Keenan ('98)

NLL

New York Saints ('99-'00)

MLL

New Jersey Pride ('01-'03)

#### Todd Rassas ('98)

MLL

New Jersey Pride ('03) Chicago Machine ('06)

#### Steve Bishko ('01)

MLL

Rochester Rattlers ('01-'02)

#### David Ulrich ('01)

MLL

Baltimore Bayhawks ('01)

#### Mike Adams ('01)

MLL

Bridgeport Barrage ('02)

#### Tom Glatzel ('01)

MLL

Boston Cannons ('01-'03)

#### Devin Ryan ('02)

MLL

Bridgeport Barrage ('02)

#### Brian Giordano ('05)

MII

Boston Cannons ('05)

#### Pat Walsh ('06)

MLL

Long Island Lizards ('06)

#### D.J. Driscoll ('06)

MLL

Los Angeles Riptide ('06-'08) Chicago Machine ('09) Rochester Rattlers ('10)

NLL

Portland LumberJax ('07)

#### Brian Hubschmann ('07)

MLL

Long Island Lizards ('07-'08)

#### Lucius Polk ('07)

MH

Los Angeles Riptide ('08)

#### Taylor Clagett ('08)

MLL

Los Angeles Riptide ('08)

#### Sean Dougherty ('08)

MLL

Washington Bayhawks ('08)

#### Joey Kemp ('08)

MII

Los Angeles Riptide ('08) Chesapeake Bayhawks ('10, '11) Long Island Lizards (current)

#### Michael Podgajny ('08)

MLL

San Francisco Dragons ('08) Boston Cannons ('09) Denver Outlaws ('10)

#### Ross Zimmerman ('08)

MLL

San Francisco Dragons ('08)

#### Alex Wharton ('08)

MLL

Washington Bayhawks ('08)

#### Ryan Hoff ('09)

MLI

Chicago Machine ('09) Denver Outlaws ('11)

NLL

Rochester Knighthawks ('09)

#### Regis McDermott ('09)

MLL

Long Island Lizards ('09)
Toronto/Hamilton Nationals ('10, 11)

#### Duncan Swezey ('09)

MLL

Denver Outlaws ('10)

#### Neal Hicks ('10)

MLL

Chesapeake Bayhawks ('11-current)

#### Grant Krebs ('10)

Boston Cannons ('10)

Toronto/Hamilton Nationals ('10, '11)

#### Scott Rodgers ('10)

MLL

Toronto/Hamilton Nationals ('10-'11)

NLL

Minnesota Swarm ('10-'11)

#### Zach Brenneman ('11)

MLL

Long Island Lizards ('11)

#### David Earl ('11)

MLL

Hamilton Nationals ('11)

#### Kevin Ridgway ('11)

MLL

Hamilton Nationals ('11) Long Island Lizards (current)

#### Sam Barnes ('11)

MLL

Long Island Lizards ('11) Rochester Rattlers ('11)

#### Andrew Irving ('11)

MLL

Denver Outlaws ('11) Ohio Machine ('11)

#### Kevin Randall ('12)

MLL

Charlotte Hounds ('12)

NLL

Philadelphia Wings ('12)

NLL (National Lacrosse League) MLL (Major League Lacrosse)



Scott Rodgers (above) along with his former Notre Dame teammates David Earl and Kevin Ridgway, helped the Hamilton Nationals to a runner-up finish during the 2011 MLL season. The Nationals fell to the Boston Cannons. 10-9. in the MLL title aame.

### Irish on National Teams

### FIGHTING IRISH IN INTERNATIONAL PLAY

ILF - International Lacrosse Federation
FIL - Federation of International Lacrosse

#### Mike Iorio – Defenseman ('95)

United States 1992 ILF Under-19 World Championship Gold Medal

#### Todd Rassas – Defenseman ('98)

United States 2002 ILF World Championship Gold Medal

2006 ILF World Championship Silver Medal



**Todd Rassas** 

# Pat Walsh – Attackman ('06) United States

2003 ILF Under-19 World Championship Gold Medal

#### D.J. Driscoll – Defenseman ('06)

United States 2010 FIL World Championship Gold Medal



United States 2011, 2012, 2013 Champion Challenge



# Matt Kavanagh – Attackman (\*16)

United States 2012 FIL Under-19 World Championship Gold Medal Tournament MVP

#### Kyle Trolley – Midfielder (\*16)

Canada 2012 FIL Under-19 World Championship Silver Medal



Matt Kavanagh



Pat Walsh

**Scott Rodgers** 



und.com/rockneheritagefund

### GIVE A GIFT and LEAVE A LEGACY

Over 700 student-athletes on 26 varsity teams excelling in academics, spirituality, community service and athletics - all made possible courtesy of the generous alumni, parents and friends who support Notre Dame's first athletics annual fund – the Rockne Heritage Fund.

The culmination of these gifts assists the University in underwriting athletics scholarships that are the lifeblood of every program that wants to recruit the best and the brightest and compete for national championships.

Our work has just begun. Scholarships are one of the largest line items in the athletic department's operating budget, accounting for roughly \$18 million annually.

### Levels of Giving

No minimum donation is required to join the Rockne Heritage Fund. Every gift matters and is impactful. All donors receive a quarterly e-newsletter, an invitation to the RHF Blue/ Gold Tailgate and 2 tickets to the spring football game.

Donors contributing at the recognition society levels
- the **Director's Circle Traditional** level (\$1,500) or **Irish Legends** level (\$5,000, \$10,000 or more) - receive
a corresponding benefits package. More information on
the privileges of membership can be found at our website:
und.com/rockneheritagefund.

### Make a Gift Today

- Send a check payable to the Rockne Heritage Fund;
   P.O. Box 519; Notre Dame, IN 46556.
  - Visit online: supporting.nd.edu and include "Rockne Heritage Fund" in the comments section.
  - Gifts can also be specific to any of the 26 varsity sports - Rockne Softball, Rockne Hockey, Rockne Men's Tennis, etc.
    - · Specify if your employer will match your gift.
      - Notre Dame employees may request a payroll deduction form.
        - All contributions to the Rockne Heritage Fund are credited toward eligibility in the football ticket lottery.

### **Contact Information**

Mary C. Rattenbury, Manager, Rockne Heritage Fund rocknedc@nd.edu · und.com/rockneheritagefund 574.631.9443 · Twitter.com/NDRockneFund

### The BIG EAST Conference

The 2012-13 academic year is the 34th in the history of The BIG EAST Conference as the unique consortium marches on competing at the highest level with integrity and sportsmanship.

The BIG EAST has gone through membership changes since its birth and continues to make strides in improving the quality and depth of the storied league.

The BIG EAST Conference has been always been driven by lofty goals. The outstanding performances of the student-athletes at BIG EAST schools are evidence of the league's proud tradition of success. The league has always been able to boast that many of its best students are also its best athletes. The 2011-12 year was no different.

In the athletic arena, BIG EAST studentathletes again enjoyed success on the national stage. The Georgetown women's cross country team captured its first NCAA Championship. The win by the Hoyas marked the third-straight year a BIG EAST team has won the women's cross country championship, with Villanova winning the past two. The Louisville men's basketball team advanced to the Final Four in New Orleans. Connecticut field hockey reached the NCAA semifinals, as did the Notre Dame men's lacrosse team. The Irish women's basketball team and Syracuse women's lacrosse team each reached the NCAA finals. USF softball reached the Women's College World Series in Oklahoma City, Okla., for the first time in program history.

The BIG EAST placed two teams in the NCAA Women's Final Four for the third time in the last four years as Connecticut joined Notre Dame in Denver, with the Fighting Irish advancing to the national title game for the second-straight year.

BIG EAST student-athletes won five NCAA championships. Sheila Reid won her second-straight NCAA Women's Cross Country title. Syracuse hurdler Jarret Eaton won the 60-meter hurdle championship in the NCAA Indoor Track and Field Championship. Notre Dame won the distance medley relay at the same championship. Georgetown's Emily Infeld won the 3.000-meter run. Carlos Almeida of Louisville won the 200-vard breaststroke at the NCAA Swimming & Diving Championships.

BIG EAST football maintained its national profile as a competitively balanced group. Three BIG EAST teams won bowl games, while the BIG EAST representative in the Bowl Championship Series won its bowl game for the fourth time in the last seven years- a streak that includes wins against the ACC, Big 12 and SEC champions.

The BIG EAST became the nation's largest Division I-A conference in 2005-06 when five new members began competing - the University of Cincinnati, DePaul University, the University of Louisville, Marquette University and the University of South Florida.

BIG EAST institutions reside in 18 of the nation's top 50 largest media markets, including New York, Chicago, Philadelphia, Washington, D.C., Tampa, Pittsburgh, Hartford, Cincinnati and Milwaukee. With its newest members, BIG EAST markets contain more than one-fourth of all television households in the U.S. The BIG EAST will welcome UCF, Houston, Memphis, SMU and Temple in all sports in 2013-14. Temple football will join the league in 2012, with Boise State and San Diego State joining the following year and Navv in 2015.

Since opening its doors in 1979, the league has won 32 national championships in six different sports and 137 student-athletes have won individual national titles through 2011-12.

BIG EAST basketball squads have captured 11 titles in the last 13 years. In 2003-04, Connecticut became the first school in NCAA history to win the men's and women's NCAA basketball titles in the same season. In '02-03, the BIG EAST became the first conference in NCAA history to win the men's and women's titles in the same year when the Syracuse men and the Connecticut women captured their respective national championships. The BIG EAST placed three men's basketball teams in the Final Four in 1985, the only time this has occurred in NCAA history.

Proactive movement has been a signature strategy for the conference that was born in 1979. The BIG EAST continually turns challenges into opportunities to become stronger. The conference currently crowns champions in 24 sports.

The BIG EAST became a reality on May 31, 1979, following a meeting of athletic directors from Providence College, St. John's, Georgetown and Syracuse universities. Seton Hall, Connecticut and Boston College completed the original seven school alliance.

While the membership has both increased and changed, the focus of the BIG EAST has not wavered. The conference reflects a tradition of broad based programs, led by administrators and coaches who place a constant emphasis on academic integrity. Its student athletes own significantly high graduation rates and their record of scholastic achievement notably show a balance between intercollegiate athletics and academics.

Any successful organization has had the good fortune to have outstanding leadership. The BIG EAST primarily was the brainchild of Dave Gavitt, who was the conference's first Commissioner. Michael Tranghese, the league's first full-time employee, and for 11 years the associate to Gavitt, became Commissioner in 1990. In his first year, he administered the formation of The BIG EAST Football Conference. John Marinatto was the third commissioner of the BIG EAST, serving from 2009-2012, after seven years as the conference's senior associate commissioner.

The league has long been considered a leader in innovative concepts in promotion and publicity, particularly regarding television. Those efforts have resulted in unparalleled visibility for BIG EAST student athletes. The conference has enjoyed longstanding relationships with CBS, ESPN, Inc. and ABC.

BIG EAST men's basketball games are regular sellouts at campus and major public arenas, including the annual men's BIG EAST Championship in Madison Square Garden. The women's basketball championship has led all conferences in attendance for the past nine years. Attendance figures also are significant in soccer and baseball.

The BIG EAST has its headquarters in Providence where the conference administers to more than 5,500 student-athletes.

#### **Notre Dame BIG EAST Titles**

Since joining the BIG EAST in 1995-96, Notre Dame has won more conference championships (112) than any other school in the league:

#### Baseball (5) 2002-06

Women's Cross Country (3)

2002, 2003, 2005

Men's Cross Country (5)

1997, 1999, 2001, 2004, 2005

Women's Golf (4)

2004, 2005, 2008, 2011

Men's Golf (8)

1995-97, 2004-06, 2011-12

Women's Lacrosse (1)

2009

Rowing (9)

2004-12

Women's Soccer (11)

1995-2001, 2005, 2006, 2008, 2009

Men's Soccer (3)

1996, 2003, 2012

Softball (6) 1999, 2000, 2002, 2003, 2006, 2009 Women's Swimming and Diving (14) 1997-2010

Men's Swimming and Diving (5)

2005, 2006, 2008, 2009, 2012

Women's Tennis (12)

1996, 1997, 1999, 2001, 2003, 2005, 2006,

2008-12

Men's Tennis (7)

1996, 1999, 2002, 2004, 2005, 2007, 2008

Women's Indoor Track & Field (2)

2002, 2006

Men's Indoor Track & Field (5)

2003, 2005, 2007, 2010, 2012

Women's Outdoor Track & Field (1)

2007


Men's Outdoor Track & Field (8)

2000, 2003, 2004, 2006, 2008-10, 2012

Volleyball (9)

1995-1998, 2000-02, 2004, 2005

### **University of Notre Dame**



hen Father Edward F. Sorin started his school in the northern Indiana wilderness, he had only \$300, three log buildings badly in need of repair and a far-sighted vision of establishing a liberal arts school to meet the growing educational needs of the frontier. He dreamed of building a great university, and in 1842, he founded the University of Notre Dame du Lac.

Over the years, the University of Notre Dame du Lac would evolve into a preeminent place for Catholic thought. While becoming one of the top undergraduate institutions in the country, Notre Dame has also been at the cutting edge of research, including such innovations as the transmission of wireless messages and the development of synthetic rubber. Today researchers are achieving breakthroughs in astrophysics, radiation chemistry, environmental sciences, tropical disease transmission, cancer, robotics, and nanoelectronics.

The University has also stressed residential life, with four-of-five students living on campus in the school's 29 residence halls that serve as the focal point of social, spiritual and athletic activities. Notre Dame is one of a handful of universities with a truly international student body, coming from over 100 nations and all 50 states. Students come to Notre Dame not only to learn how to think, but to learn how to live, keeping faith with the vision of Fr. Sorin.

Notre Dame is one of the few universities to regularly rank in the top 25 in the *U.S. News & World Report* survey of America's best colleges and the National Association of Collegiate Directors of Athletics Directors' Cup standings of the best overall athletics

programs. The University ranks first among all Catholic universities worldwide, according to the 2011 *Times Higher Education* survey and the Mendoza College of Business at Notre Dame boasts the No. 1 undergraduate business program in the nation according to *BusinessWeek* magazine.

### Rev. John I. Jenkins, C.S.C.

**President** 

for Notre Dame to be the Catholic research university for our time an institution that unifies, enlightens and heals by engaging in scholarship of the

first rank while maintaining its distinctive Catholic character and long-time excellence in undergraduate education. During his tenure, Notre Dame has made significant progress toward its research goal, including selection as the

lead partner in the Midwest Institute for Nanoelectronics Discovery, the creation of the Innovation Park research facility, and the construction of Stinson Remick Hall of Engineering.

His commitment to undergraduate

education has been marked by the Notre Dame Forums, yearlong initiatives that have examined important issues such as religion and world conflict, global health, immigration and energy.

ev. John I. Jenkins, C.S.C., is in his second five-year term as the

The University's Catholic identity has been strengthened during 17th president of the University of Notre Dame. His vision is | Father Jenkins' tenure in multiple ways, including the appointment of a coordinator for University life initiatives

and the construction of multimillion-dollar facilities for the Institute for Church Life. including the Center for Social Concerns, and the Institute for Educational Initiatives, which includes the Alliance for Catholic Education.

Father Jenkins earned bachelor's and master's degrees in philosophy from Notre Dame in 1976 and 1978, respectively, and was ordained a priest of the Congregation of Holy Cross in 1983. He holds advanced degrees from Oxford and the Jesuit School of Theology. He is a professor of philosophy and the author of Knowledge and Faith in



A native of Omaha, Neb., Father Jenkins was born Dec. 17, 1953.



Thomas G. Burish Provost



John Affleck-Graves Executive Vice President



Richard C. Notebaert Chairman, Notre Dame **Roard of Trustees** 



Patricia Bellia NCAA Faculty Representative

#### **President Leadership Council**

Rev. John I. Jenkins, C.S.C. President

Thomas G. Burish Provost

John F. Affleck-Graves **Executive Vice President** 

Robert J. Bernhard Vice President for Research

Marianne Corr Vice President and General Counsel

J. Nicholas Entrikin Vice President and Associate Provost for Internationalization

Ann M. Firth President's Chief of Staff

**Erin Hoffmann Harding** Vice President for Student Affairs

Rev. James B. King, C.S.C. Religious Superior of Holy Cross Priests and Brothers at Notre Dame

Ronald Kraemer

Vice President and Chief Information Officer

Rev. William M. Lies, C.S.C.

Vice President for Mission Engagement and Church Affairs

Scott C. Malpass

Vice President and Chief Investment Officer

Christine M. Maziar

Vice President and Senior Associate Provost

Robert K. McOuade

Vice President for Human Resources

Daniel J. Myers

Vice President and Associate Provost

Louis M. Nanni

Vice President for University Relations

Donald B. Pope-Davis

Vice President and Associate Provost

John A. Sejdinaj

Vice President for Finance

Jack Swarbrick

Vice President and Director of Athletics

### **Jack Swarbrick**

#### Vice President • Director of Athletics

ohn B. "Jack" Swarbrick Jr., a University of Notre Dame graduate who rose to national prominence as a lawyer, consultant and executive in the collegiate and Olympic sports industries, is in his fifth year in 2012-13 as vice president and director of athletics at his alma mater.

During his time at Notre Dame Swarbrick has attached his signature to a variety of new initiatives:

- Launching Fighting Irish Digital Media—a major initiative that will deliver better information about and access to Notre Dame and its athletic programs via expanded production and distribution of programming.
- Creation of new community outreach and youth programming functions through student-athlete welfare and
- through student-athlete welfare development office.
- Building of student-athlete programs and services that expand recognition of high academic achievement—and mentor and facilitate career development.
- Meeting the performance needs of Notre Dame student-athletes through establishment of a new sports performance division.
- Reaching out to more former Irish student-athletes, via the Notre Dame Monogram Club and other programs.

The past four years combined have featured a variety of on-and off-the-field Notre Dame athletics successes:

 Number-one rankings for Notre Dame (among Football Bowl Subdivision schools) in the four most recent Graduation Success Rate (GSR) surveys—in 2008 with a 98 for all student-athletes, in 2009 with a 99 (including a 97 score in football that also ranked number one), in 2010

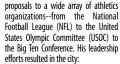
at 99 (including football number one at 96) and again in 2011 at 99 (including football number one at 97).

- 124 All-Americans, 21 Academic All-America selections and five NCAA Post-Graduate Scholarship winners.
- Record involvement in community service hours by Irish student-athletes.
- -- NCAA championships in 2011 in fencing (a men's and women's combined championship) and 2010 in women's soccer.
- NCAA runner-up team finishes in 2012 and 2011 in women's basketball, 2010 in men's lacrosse, 2009 in fencing and 2008 in women's soccer.
- NCAA semifinal appearances in men's lacrosse in 2012, hockey in 2011, women's tennis in both 2009 and 2010 and women's soccer in 2009, plus 2010 and 2012 third-place fencing finishes.
- National coach-of-the-year honors for Randy Waldrum in women's soccer in both 2010 and 2009 and for Mike Brey in men's basketball in 2010-11—to go with a 2011 Hall of Fame induction for women's basketball coach Muffet McGraw and a Hermann Trophy for women's soccer national player of the year Kerri Hanks in 2008.
- Construction of the 5,022-seat Compton Family Ice Arena that opened for the 2011-12 season and features two sheets of ice (one Olympic sized).
   The 2009-10 school year also featured dedications of new facilities for soccer

and lacrosse—as well as opening of the new Purcell Pavilion within the south dome of the Joyce Center.

Born in Yonkers, N.Y., and raised in Yonkers and Bloomington, Ind., Swarbrick is a 1976 magna cum laude graduate of Notre Dame with a bachelor's degree in economics. Upon graduating from Stanford University Law School in 1980, he returned to Indiana to accept a position as an associate in the Indianapolis law firm Baker & Daniels, one of the largest in the state. He was made partner in 1987 and spent 28 years with the firm.

As a member of the Indiana Sports Corporation, including the chairmanship from 1992 to 2001, Swarbrick led many of Indianapolis' successful



- Earning the right to play host to the 2012 Super Bowl in Indianapolis at Lucas Oil Stadium.
- Becoming the home of the National Collegiate Athletic Association (NCAA) national headquarters in 1999.
- Hosting the 1987 Pan American Games, where Swarbrick served as the director of competition.
- Hosting the 1991 World Gymnastics Championships.
- Hosting NCAA Men's Basketball Final Fours and other college championship competitions and a wide array of national and world championships in the Olympic sports.
- Securing rights to host the Big Ten Conference men's and women's basketball tournaments at Conseco Fieldhouse for five consecutive years beginning in 2008

At Baker & Daniels Swarbrick served as general counsel for numerous national governing bodies of Olympic sports, including USA Gymnastics, and as a consultant to various bid cities and host committees for Olympic Games and world championships.

In his work as an advisor to the NCAA, Swarbrick coordinated the men's College Basketball Partnership, an NCAA-led group that addresses the opportunities and challenges the the sport; developed the business plan for the new NBA/NCAA youth basketball enterprise, iHoops; served as a member of the NCAA Division I

Women's Basketball Discussion Group, and chaired the NCAA/USOC task force dedicated to developing proposals to expand sponsorship of Olympic sports among NCAA member institutions.

In 2000 Swarbrick received one of the NCAA's highest honors, The Flying Wedge Award, for his work in establishing Indianapolis as the new home of the NCAA. In 2001 he was honored by the State of Indiana with the Sagamore of the Wabash Award. In 2002 he received the Pathfinder Award from Youthlinks Indiana for his service to youth in the state of Indiana.

Born March 19, 1954, Swarbrick was named Notre Dame's 12th athletics director on July 16, 2008. He and his wife, Kimberly, are the parents of four children: Kate, a 2010 graduate of St. Louis University; Connor, a 2011 graduate of Wake Forest University; Cal, a junior at TCU; and Christopher, a University of Notre Dame sophomore.







## **Notre Dame Dominates in 2012 Individual Sport Graduation Rates**

21 Irish athletic programs post top-rated GSR rates according to NCAA

Twenty-one of the University of Notre Dame's men's and women's athletic programs posted Graduation Success Rate numbers that ranked them best in the nation within their sports (including 19 perfect 100 scores)—and 10 produced federal graduation rates that led all NCAA Football Bowl Subdivision (formerly Division I–A) institutions (including nine perfect 100 scores), according to Notre Dame's institutional research based on 2012 graduation—rate figures released by the NCAA.

All statistics are based on the combined entering classes from 2002 through 2005.

GSR statistics for Irish women's sports featured all 11 perfect 100 scores--in basketball, cross country/track, crew/ rowing, fencing, golf, lacrosse, soccer, softball, swimming, tennis and volleyball.

GSR statistics for Irish men's sports featured eight perfect 100 scores—in baseball, basketball, cross country/track, fencing, golf, hockey, soccer and swimming—plus 97 in football that ranked number one, 96 in lacrosse that ranked number one and 91 in tennis.

All 11 Irish women's programs had GSR rates ranking them first within their sports among the NCAA FBS subset of 120 schools. Ten Irish men's programs had GSR rates ranking them first within their sports:

- Women's basketball at 100 tied for first with 29 other schools.
- Women's cross country/track and field at 100 tied for first with 15 other schools.
- Women's crew/rowing at 100 tied for first with Boston College, Connecticut, Miami (Fla.), North Carolina, Rutgers, USC, Stanford and Syracuse.

- Women's fencing at 100 tied for first with Boston College, Duke, North Carolina, Northwestern, Ohio State and Stanford.
- Women's golf at 100 tied for first with 53 other schools.
- Women's lacrosse at 100 tied for first with 12 other schools.
- Women's soccer at 100 tied for first with 20 other schools.
- Women's softball at 100 tied for first with 29 other schools.
- Women's swimming at 100 tied for first with 20 other schools.
- Women's tennis at 100 finished tied for first with 65 other schools.
- Women's volleyball at 100 ranked tied for first with 43 other schools.
- Baseball at 100 tied for first with Duke and Stanford.
- Men's basketball at 100 tied for first with BYU, Duke, Illinois, Kansas, Utah State, Wake Forest, West Virginia and Western Kentucky.
- Men's cross country/track and field at 100 tied for first — with New Mexico State, Rice, Rutgers, Stanford, Tulane and Vanderbilt.
- Men's fencing at 100 tied for first with Boston College, Duke, North Carolina and Stanford.
- Men's golf at 100 tied for first with 28 other schools.
- Men's hockey at 100 ranked first (tied with Bowling Green).

- Men's soccer at 100 tied for first with Northwestern, Wake Forest and Western Michigan.
- Men's swimming at 100 tied for first with seven other schools.
- Football at 97 finished first (tied with Northwestern).
- Men's lacrosse at 96 finished first (tied with Duke and the U.S. Naval Academy).

Five Irish women's programs had perfect 100 federal rates ranking them first within their sports among the NCAA FBS subset, while one program finished tied for second and another tied for third. Five Irish men's programs had federal rates ranking them first within their sports (four with perfect 100 scores) among the NCAA FBS subset, while one program finished third and two finished in fifth place.

The federal figures showed thatamong Notre Dame's women's sports-crew/rowing, golf, lacrosse, tennis and volleyball achieved 100 percent scores. Women's swimming scored 96 and women's cross country/track scored 95 among other Irish raw federal scores. Among Notre Dame's men's sports--cross country/track, fencing, golf and hockey achieved 100 percent federal scores. Swimming scored 95, lacrosse 93 (ranking first) and tennis 91 among other Irish men's raw federal scores:

- Women's crew/rowing at 100 finished first (tied with Connecticut).
- Women's golf at 100 tied for first with 14 other schools.
- Women's lacrosse at 100 tied for first with North Carolina and Vanderbilt.

- Women's tennis at 100 tied for first with 20 other schools.
- Women's volleyball at 100 tied for first with nine other schools.
- Men's cross country/track and field at 100 ranked tied for first -- with Duke, New Mexico State and Tulane.
- Men's fencing at 100 tied for first with Stanford.
- Men's golf at 100 ranked tied for first with 13 other schools.
- Men's hockey at 100 ranked first followed by Bowling Green (70).
- Men's lacrosse finished first at 93– followed by Duke (92) and Virginia (89).
- Women's cross country/track and field at 95 ranked tied for second (with Stanford) behind Rice (100).

- Women's swimming at 96 tied for third (with Michigan and North Carolina) behind Buffalo and Stanford (at 100) and Missouri (97).
- Men's swimming at 95 stood third behind Miami (Fla.) and Stanford at 100.
- Men's basketball at 83 ranked fifth behind Utah State (100), Oregon and Stanford (both at 90) and UNLV (86).
- Men's soccer at 83 ranked fifth, behind Duke (93), Northwestern and Western Michigan (both at 86) and Michigan (84).
- Football at 83 ranked sixth, behind Boston College and Northwestern (both at 90), Stanford (87), Rice (85) and Penn State (84).
- Baseball at 73 stood tied for sixth (with Purdue) behind Toledo (82), Northwestern (81), Duke and Virginia Tech (both at 75) and Stanford (74).

 Women's soccer at 88 ranked tied for 10th, behind Duke, Maryland, Michigan State and Rice (all at 100), Boston College and Wake Forest (both at 94), Stanford (93) and California and Kansas (both at 90). Bowling Green, Miami (Ohio), Northwestern, Virginia and Wisconsin also stood at 88.

The federal graduation rate methodology used by the Department of Education counts all student-athletes who transfer from or leave an institution for any reason as non-graduates from their initial school, even if they leave in good academic standing.

NCSA Athletic Recruiting announced that the University of Notre Dame is ranked 1st among NCAA Division I universities, and 3rd overall in the 10th Annual NCSA Collegiate Power Rankings.

# University of Notre Dame places 1st amongst Division I colleges and 3rd overall in Comprehensive Study of both Academics and Athletics

NCSA 2012 Power Rankings Study Helps Prospective Student-Athletes Evaluate Strengths of Top College Institutions Around the Country

NCSA Athletic Recruiting's Collegiate 2012 Power Rankings assess the academic and athletics standards of all NCAA athletic programs across the country. The Power Rankings were developed to help prospective student athletes and their families evaluate the particular strengths of the top colleges and universities at the Division I, II and III levels. Fewer than 6% of colleges and universities earn a spot in NCSA Athletic Recruiting's Top 100 for 2012, and the University of Notre Dame is in this elite class.

"The Power Rankings are an objective tool to empower student athletes to find the right fit in a college or university, not only for its athletics, but academics as well," says Strasman, COO and President of NCSA Athletic Recruiting. "Our hope is to educate these student athletes and their parents on the importance of evaluating schools that will provide the education for an enriched, successful career after college, in addition to athletic success." says Strasman.

The Collegiate Power Rankings from NCSA Athletic Recruiting are calculated for each Division I, II and III college and university by averaging student-athlete

graduation rates, academic rankings provided by U.S. News & World Report, and the strength of athletic departments as determined by the Learfield Sports Directors' Cup.

These Power Rankings are only one example of NCSA Athletic Recruiting's commitment to redefining collegiate recruiting. As the leading athletic recruiting network, NCSA connects more than 42,000 college coaches with studentathletes who hope to pursue both higher education and the chance to compete in athletics at the college level.

